





SCHEDULE

2014 ROSTER **PLAYERS** Augustus Brunson

**Dantas** Liston

TABLE OF CONTENTS

## Mayo Clinic Square





The new training center will have two basketball courts, with the Timberwolves and Lynx each having a primary court. It will include additional offices for coaches, scouts and staff, as well as expanded training and workout areas. The space will be accessible to the community with the practice courts being available for youth basketball programs and games.







- Approximately \$20 million investment
- Mortenson Construction is the Construction Manager
- AECOM is the Architect/Engineering Firm
- ICON Venue Group is the Owner's Representative
- 105,000 total square feet
  - · 52.000 Timberwolves & Lvnx Basketball Operations
  - · 23,000 Timberwolves & Lynx Corporate Headquarters
  - · 20,000 Mayo Clinic Space
  - · 7,500 Mayo Clinic and Timberwolves & Lynx Shared Space
  - · 2,000 Timberwolves & Lynx Retail Store
- Two courts
  - · Primary court for Timberwolves
  - · Primary court for Lynx
- Access to the Mayo Sports Medicine Clinic adjacent to the training center
- Open for the 2014-2015 Season
- Modern look and feel
- More functional
- Enhanced, enlarged workout area
- Expanded, improved training area
- Improved team classroom
- Updated technology
- Additional storage
- Natural light
- More transparent for the public
- New Youth Basketball partnership opportunities
- Creates hundreds of jobs
  - · Practice Facility: 600
  - · Total project: 1300



2013 SEASON 2013 PLAYOFFS **HISTORY RECORDS PLAYOFFS PRESEASON OPPONENTS WNBA** 

**COMMUNITY** 

**Additional Rights** 

**MEDIA** 

**ADMINISTRATION** 



#### **SCHEDULE**

TABLE OF CONTENTS

2014 ROSTER

PLAYERS

Augustus

Brunson

Dantas Liston

McCarville

L. Moore
M. Moore

Peters

A. Taylor

Whalen

White Wright

Additional Rights

**ADMINISTRATION** 

**MEDIA** 

2013 SEASON

2013 PLAYOFFS

**HISTORY** 

**RECORDS** 

**PLAYOFFS** 

**PRESEASON** 

**OPPONENTS** 

**WNBA** 

**COMMUNITY** 

## 2014 Schedule













#### **Table of Contents**

#### 600 First Avenue North, Minneapolis, MN 55403

p.  $612.673.8400 \mid f. 612.673.8407$ 

Executive Editor, Ashley Carlson · Editorial Contributors, Paul Swanson · Art Direction and Design, Addie Borgh Senior VP of Marketing & Communications, Ted Johnson · Creative Services Manager, Henry Moore Production & Logistics Manager, John Schissel · Photography, David Sherman, NBA Photos

Copyright © 2014 Minnesota Lynx. All WNBA and team insignias depicted in this publication are the property of WNBA Properties, Inc., and the respective teams and may not be reproduced for commercial purposes without the prior written consent of WNBA Properties, Inc. The information contained in this publication was compiled by the Minnesota Lynx and is provided as a courtesy to our fans and the media. The information may be used for personal or editorial purposes only. Any commercial use of this information is prohibited without the prior written consent of the Minnesota Lynx.

## SCHEDULE TABLE OF CONTENTS

#### 2014 ROSTER

20111103121

PLAYERS

Augustus

Brunson

Dantas

Liston

McCarville

L. Moore

M. Moore

Peters

A. Taylor

Whalen White

Wright

**Additional Rights** 

**ADMINISTRATION** 

**MEDIA** 

2013 SEASON

2013 PLAYOFFS

**HISTORY** 

RECORDS

**PLAYOFFS** 

PRESEASON

**OPPONENTS** 

**WNBA** 

**COMMUNITY** 

PLAYERS	
Seimone Augustus	
Rebekkah Brunson	
Damiris Dantas	
Tricia Liston	
Janel McCarville	
Lindsey Moore	
Maya Moore	
Devereaux Peters	
Asia Taylor	
Lindsay Whalen	
Tan White	
Monica Wright	
Additional Rights	
Additional hights44	
A DA AIN HIGTO ATION	
ADMINISTRATION	
Staff Directory	
Glen Taylor/Limited Partners	
Rob Moor/Chris Wright	
Roger Griffith/Carley Knox50	
Cheryl Reeve	
Jim Petersen/Shelley Patterson/Paige Jackson 52	
Medical Staff	
Lynx Front Office54	
Target Center & AEG Staff	
Prowl	
Arena Map & Pricing57	
MEDIA	
Public Relations/Broadcast	
Media Information/Key Dates 60	
WNBA PR Contacts 61	
Lynx Travel Party	
•	
2013 SEASON	
2013 Roster/Season Stats	
Game-by-Game Stats	
Day-by-Day Stats	
Season Superlatives	
Season Summary	
ocason outlinary	
2012 PLAVOFFC	
2013 PLAYOFFS	
Playoff Stats	
Finals Recap74	
Conference Finals Recap	
Conference Semi-Finals Recap	

HISTORY
2012 Team Roster
2012 Statistics
2011 Team Roster
2011 Statistics
2010 Team Roster
2010 Statistics
2009 Team Roster
2009 Statistics
2008 Team Roster
2008 Statistics
2007 Team Roster
2007 Statistics
2006 Team Roster
2006 Statistics
2005 Team Roster
2005 Statistics
2004 Team Roster
2004 Statistics
2003 Team Roster
2003 Statistics
2002 Team Roster
2002 Statistics
2001 Team Roster
2001 Statistics
2000 Team Roster
2000 Statistics
999 Team Roster
999 Statistics
All-Time Record vs. Eastern Conference
All-Time Record vs. Western Conference
Former Player Stats
ynx Draft History/Lynx Firsts
All-Time Transactions
Historical Dates
RECORDS
ynx Individual Records
ynx Team Highs192
ynx Team Lows
Opponents Individual Records
No. and the Town III also the analysis of the second secon

# RECORDS Lynx Individual Records 190 Lynx Team Highs 192 Lynx Team Lows 193 Opponents Individual Records 194 Opponents Team Highs/Lows 195 Two-Team Records 197 Target Center Records 199 Miscellaneous Records 202 Year-By-Year Leaders 208 Individual Season Highs 211 Career Leaders 212

 Top Games By Lynx.
 213

 Top Games By Opponents.
 214

PLAYOFFS Individual Playoff Records Lynx Playoff Highs/Lows Opponents Individual Playoff Records Opponents Team Playoff Highs/Lows. 2012 Playoffs 2011 Playoffs 2004 Playoffs	217 218 219 220 220
2003 Playoffs	233
PRESEASON 2013 Preseason Info	236
OPPONENTS Atlanta Dream. Chicago Sky. Connecticut Sun Indiana Fever Los Angeles Sparks New York Liberty. Phoenix Mercury. San Antonio Silver Stars Seattle Storm Tulsa Shock Washington Mystics	240 241 242 243 244 245 246 247 248
WNIBA WNBA Directory . 2013 Season Information . 2012 WNBA Leaders . League History & Information . League Milestones . All-Time WNBA Award Winners . All-Time WNBA Leaders . Playoff Format and History . 2013 WNBA Draft . WNBA Community Relations .	252 253 256 257 264 267 268 271
COMMUNITY Lynx Community Initiatives	274



## 2014 Roster

**HEAD COACH: Cheryl Reeve (La Salle)** 

ASSISTANT COACHES: Jim Petersen (Minnesota) Shelley Patterson (Washington State) ATHLETIC TRAINERS: Chuck Barta (Wisconsin La Crosse) Keith Uzpen (Minnesota State, Mankato)

**SCHEDULE** 

TABLE OF CONTENTS

#### 2014 ROSTER

Brunson

Dantas

L. Moore

M. Moore

Peters

A. Taylor

Wright

2013 SEASON

**RECORDS** 

**PLAYOFFS** 

**PRESEASON** 

**OPPONENTS** 

**WNBA** 

**SEIMONE AUGUSTUS** 

#33 REBEKKAH BRUNSON

#32 DAMIRIS DANTAS

#33 TRICIA LISTON

#20 JANEL McCARVILLE **JANEL** 



**#00** 

#22



**PLAYERS** 

Augustus

Liston

McCarville

Whalen

White

**Additional Rights** 

**ADMINISTRATION** 

**MEDIA** 

2013 PLAYOFFS

**HISTORY** 

**COMMUNITY** 



**GUARD** HEIGHT · 6-0 WEIGHT · 166 BIRTHDAY · 04.30.84 YEARS · 8 LOUISIANA STATE 2006



**FORWARD** HEIGHT · 6-2 WEIGHT · 184 BIRTHDAY · 12.11.81 YEARS · 10



**GEORGETOWN 2004** 



**FORWARD** HEIGHT · 6-4 WEIGHT · 190 BIRTHDAY · 11.17.92 YEARS · R BRAZIL



LINDSAY

**FORWARD** HEIGHT · 6-0 WEIGHT · 181 BIRTHDAY · 02.20.91 YEARS · R **DUKE 2014** 



HEIGHT · 6-2 WEIGHT · 218 BIRTHDAY · 11.03.82 YEARS · 7 MINNESOTA 2005



**GUARD** HEIGHT · 5-8 WEIGHT · 148 BIRTHDAY · 06.03.91 YEARS · 1 NEBRASKA 2013



**FORWARD** HEIGHT · 6-0 WEIGHT · 176 BIRTHDAY · 06.11.89 YEARS · 3



**FORWARD** HEIGHT · 6-2 WEIGHT · 170 BIRTHDAY · 10.08.89 YEARS · 2 NOTRE DAME 2012



**FORWARD** HEIGHT · 6-1 WEIGHT · 165 BIRTHDAY · 08.22.91 YEARS · R LOUISVILLE 2014



**GUARD** HEIGHT · 5-9 WEIGHT · 162 BIRTHDAY · 05.09.82 YEARS · 10 MINNESOTA 2004



**GUARD** HEIGHT · 5-7 WEIGHT · 154 BIRTHDAY · 09.27.82 YEARS · 9 MISSISSIPPI STATE 2005



**GUARD** HEIGHT · 5-10 WEIGHT · 170 BIRTHDAY · 07.15.88 YEARS · 4 VIRGINIA 2010





## Seimone Augustus

GUARD · #33 · HT 6-0 · WT 166

SCHEDULE

TABLE OF CONTENTS

2014 ROSTER

#### **PLAYERS**

Augustus

Brunson

Dantas Liston

McCarville

L. Moore

M. Moore

Peters

A. Taylor

Whalen

White Wright

Additional Rights

**ADMINISTRATION** 

**MEDIA** 

2013 SEASON

2013 PLAYOFFS

**HISTORY** 

**RECORDS** 

**PLAYOFFS** 

PRESEASON

**OPPONENTS** 

**WNBA** 

**COMMUNITY** 

**COLLEGE** Louisiana State '06

**EXPERIENCE** WNBA - 8 years

BIRTHDATE April 30, 1984

**BIRTHPLACE** Baton Rouge, La.

HIGH SCHOOL Capital High School (Baton Rouge, La.)

DRAFTED 2006 1st Round / 1st Overall (Minnesota)

**ACQUIRED** 2006 WNBA Draft

#### **NOTABLE**

- WNBA Champion (2013, 2011)
- 2011 WNBA Finals MVP
- All-WNBA First-Team selection (2012)
- All-WNBA Second-Team selection (2006, 2007, 2011, 2013)
- Olympic gold medalist (2012, 2008)
- WNBA All-Star (2013, 2011, 2007, 2006)
- WNBA Player of the Week (2011:3, 2010:1, 2009:1, 2008:1, 2006:1)
- WNBA Player of the Month (July 2011)
- Lynx franchise leader in points (4,188) and field goals (1,673)
- Single-season franchise record holder for points (769)
- Reached 3,000 points in just 151 career games, matching Diana

Taurasi as the fastest ever to the plateau

- One of three players in WNBA history to post a 50/45/85 season (2011)
- 88-time 20+ point games, most in franchise history
- 2006 WNBA Rookie of the Year
- First overall pick in 2006 WNBA Draft

#### **CAREER HIGHS**

**MINUTES:** 43, June 20, 2008 at Detroit FGM: 16, July 29, 2007 at Sacramento FGA: 28, June 24, 2006 vs. New York 3-FGM: 6, Sept. 4, 2012 vs. Los Angeles 3-FGA: 10 (2x), Sept. 4, 2012 vs. Los Angeles FTM: 14, July 9, 2006 vs. San Antonio FTA: 15, July 9, 2006 vs. San Antonio **OFF REBS:** 4 (4x), MR: Aug. 7, 2011 at Los Angeles **DEF REBS:** 8 (3x), MR: Aug. 10, 2010 at San Antonio **REBOUNDS:** 9 (5x), MR: Aug. 31, 2012 vs. Tulsa 10, June 10, 2008 at Connecticut **ASSISTS:** STEALS: 4, July 3, 2008 at Los Angeles **BLOCKS:** 3 (2x), MR: June 14, 2013 at Tulsa **POINTS:** 39, July 29, 2007 at Sacramento





**SCHEDULE** 

2014 ROSTER

**PLAYERS** 

**Augustus** 

Brunson **Dantas** Liston

McCarville

L. Moore

M. Moore

Peters

A. Taylor

Whalen White Wright

TABLE OF CONTENTS

#### Seimone Augustus

GUARD · #33 · HT 6-0 · WT 166

**WNBA STATS** 

Field Goals 3-Point FG Free Throws Rebounds YEAR G-GS MIN FG **FGA** PCT FG **FGA PCT** FT FTA **PCT** OFF. DEF TOT **AST** STL T<sub>0</sub> BLK PTS PPG 06/MIN 34-34 1124 283 620 .456 30 85 .353 165 .897 15 128 50 21 71 18 744 21.9 148 113 07/MIN 34-33 1093 296 583 .508 26 62 .419 151 173 .873 37 99 136 79 41 83 21 769 22.6 08/MIN 31-31 1042 233 496 .470 20 63 .317 105 118 .890 28 92 120 83 32 52 12 591 19.1 6-6 49 86 .570 9 14 .643 21 .905 4 21 25 9 12 13 3 126 21.0 09/MIN 178 19 25-25 .429 36 107 51 .667 9 72 47 17 35 7 422 10/MIN 832 176 410 .336 34 81 16.9 11/MIN 34-34 997 231 458 .504 25 60 .417 64 74 .865 19 101 120 75 30 45 15 551 16.2 29-29 826 192 391 .491 45 103 .437 52 61 .852 16 89 105 72 27 50 6 16.6 12/MIN 481 13/MIN 31-31 922 213 413 .516 20 69 .290 58 66 .879 24 74 98 76 18 45 18 504 16.3 TOTALS 224-223 7017 3457 .484 211 536 .375 631 729 .866 125 661 813 491 198 394 100 4188 18.7 1673

**PLAYOFFS** 

Field Goals 3-Point FG Free Throws Rebounds YEAR G-GS MIN PCT **OFF** TOT **BLK PTS PPG** FG **FGA** FG **FGA PCT** FT FTA **PCT** DEF **AST** STL T<sub>0</sub> 11/MIN 8-8 264 69 131 .527 7 16 .438 31 35 .886 4 32 36 30 7 13 5 176 22.0 12/MIN 9-9 315 61 143 .427 10 34 .294 29 36 .806 6 39 45 19 14 14 3 161 17.9 13/MIN 7-7 224 53 98 .541 3 9 .333 13 19 .684 1 26 27 10 8 12 5 122 17.4

**TOTALS** 24-24 804 183 371 .493 20 59 .339 73 90 .811 11 96 107 59 28 39 14 459 19.1

**Additional Rights** ADMINISTRATION

**MEDIA** 

2013 SEASON

2013 PLAYOFFS

**HISTORY** 

**RECORDS** 

**PLAYOFFS** 

**PRESEASON** 

**OPPONENTS** 

**WNBA** 







#### Seimone Augustus

GUARD · #33 · HT 6-0 · WT 166

#### **Career Transactions**

Drafted by Minnesota in the first round (1st overall) of the 2006 WNBA Draft ... Signed by Minnesota on April 19, 2006 ... Re-signed by the Lynx to a four-year contract on Feb. 9, 2010.

TABLE OF CONTENTS 2014 ROSTER

PLAYERS
Augustus

**SCHEDULE** 

\_

Brunson

Dantas Liston

McCarville

L. Moore
M. Moore

Peters

A. Taylor

Whalen

White Wright

Additional Rights

ADMINISTRATION

MEDIA

2013 SEASON 2013 PLAYOFFS

HISTORY

RECORDS

PLAYOFFS

PRESEASON

OPPONENTS

WNBA

COMMUNITY

**WNBA Career Capsule** 2013: Concluded her eighth season in Minnesota by averaging 16.3 ppg and shooting a career-best 51.6% from the floor... Signed a multi-year contract extension on Sept. 13... Started 31 games, missing three (July 9-13) due to a sprained left ankle suffered July 7 vs. Phoenix... Ranked 9th in the WNBA in scoring, 7th in FG accuracy and 8th in FT accuracy (87.9%) while logging 29.7 mpg... Shot a career-low 29.0% from three-point range, but converted 35.1% (13-for-37) from beyond the arc in her final 16 contests after a 7-for-32 (21.9%) start... Tallied 20+ points on eight occasions, pushing her club-record career total to 96 such outings, and was Minnesota's top scorer six times... Her nine FT attempts Sept. 12 at Los Angeles are a season high, and her most in a road game since July 24, 2008 at Indiana... Grabbed a season-high eight rebounds Aug. 27 at New York; she pulled in 6+ boards five times in August... Dished a season-high six assists Aug. 22 at Connecticut, one of five times she's led; her 2.5 apg this year is the second-best of her career (2.7 in 2008)... Scored the 4000th point of her WNBA career Aug. 16 vs. Tulsa, becoming the 19th player in league history to do so; only Diana Taurasi, Cappie Pondexter and Lauren Jackson required fewer games to reach that mark... Finished with a season-high 29 points in that Aug. 16 vs. Tulsa: she had a team-best 26 points and six assists (in a season-high 39:20) Aug. 11 at Chicago... Started the 2013 WNBA All-Star Game on July 27 in Connecticut. scoring 12 points... Matched her career best with three blocks June 14 at Tulsa; her 27 FG attempts June 8 at Washington were one short of her career high. 2012: Completed her seventh season in the WNBA by again leading the Lynx in scoring... Played in 29 games, missing two (June 6-9) due to a strained right guadriceps and three more (Sept. 9-14) with a sprained right foot... Ranked 9th in the league in scoring (16.6 ppg), 27th in assists (2.5 apg) and among the top 15 in all three shooting categories -- 13th in FG accuracy (49.1%), 4th in three-point accuracy (a career-best 43.7%) and 11th in FT accuracy (85.2%) -- while logging a career-low 28.5 mpg... Her 45 treys made are also a career high; she ran her string of consecutive made three-pointers to eight June 27 vs. Phoenix, one shy of the WNBA record... Drilled a career-high six three-pointers Sept. 4 vs. Los Angeles, part of a game-high 23-point performance; it was her franchise-record 88th career 20+ outing (8th this year, with Minnesota going 8-0)... Moved past Katie Smith (3605) into 1st place on the Lynx' career scoring list in the Sept. 4 game, as well, ending the season with 3684 points... Her nine rebounds Aug. 31 vs. Tulsa tied a career best... Tallied a game-high 23 points Aug. 25 at Atlanta, one of 13 times she was the Lynx' leading scorer... 2011: Wrapped up her sixth season in Minnesota by starting all 34 games for the first time since 2007 (third total)... Again led the Lynx in scoring, averaging 16.2 ppg to rank 8th in the WNBA, while logging a team-high 29.3 mpg (18th in the league)... Also placed among the top 12 in all three shooting categories -- FG accuracy (50.4%, 12th), three-point accuracy (41.7%, 9th) and FT accuracy (86.5%, 10th) -to become only the third player in league history to post a 50/40/85 season (Lauren Jackson, 2007; Penny Taylor, 2010)... Named Western Conference Player of the Month for July, the first such honor of her career; she tallied 19.0 ppg (54.9%) and 3.6 rpg in eight July outings... Earned Western Conference Player of the Week recognition three times (July 25, Aug. 8, Aug. 29), hiking her career total to seven... Was Minnesota's leading scorer on 17 occasions, reaching double figures 30 times... Went over the 3000-point mark Aug. 9 at Phoenix. doing so in her 151st WNBA game to tie Diana Taurasi for the fastest ever to 3000... Finished with a seasonhigh 26 points in that Phoenix game, one of nine 20+ efforts... Collected nine points and three assists in the 2011 WNBA All-Star Game, held July 23 in San Antonio... 2010; Finished her fifth season with the Lynx by averaging a career-low 16.9 ppg (ranking 8th in the WNBA) and shooting a career-low 42.9% from the floor... Started the final 25 games, having missed the first nine after undergoing abdominal surgery on Apr. 24; Minnesota went 11-14 with her in the lineup, following a 2-7 start... Ranked 3rd in the league in minutes played (33.3 mpg) and 32nd in three-point accuracy (33.6%)... Tallied 20+ points on 10 occasions (the Lynx were 8-2), hiking her career total to 71... Made her 1000th career FG on Aug. 10 at San Antonio... Scored the 2500th point of her career Aug. 1 vs. Seattle, reaching that mark in her 120th career game; only Cynthia Cooper (117) required fewer contests... Tallied 36 points July 24 vs. Phoenix, her lone 30+ effort of the year and the 13th of her career; Katie Smith held the previous club record with 12... The 36 points (and 14 FGM) are also Target Center records: Smith scored 34 points on three occasions... Named the WNBA's Western Conference Player of the Week for June 14-20... 2009: Saw her fourth WNBA campaign cut short after suffering a torn anterior cruciate ligament in her left knee June 17 at Phoenix... She underwent surgery on July 7, and was sidelined for the final 28 games... Appeared in six games prior to the injury, averaging 21.0 ppg and 4.2 rpg while shooting a blistering 57.0% from the floor -- including 64.3% (9-for-14) from three-point range -- and 90.5% from the FT line in 29.7 mpg... Named a member of USA Basketball's 2009-12 Women's National Team

on Aug. 17... Racked up a pair of 30-point nights (June 10 vs. Los Angeles, June 16 at Sacramento), boosting her career tally to 12 games with 30+ and matching Katie Smith's franchise record in that category... Named the Western Conference Player of the Week on June 15, the third such honor of her career... 2008; Wrapped up her third season in a Lynx uniform by ranking as the WNBA's 3rd-leading scorer at 19.1 ppg... Started all 31 of her appearances, missing the first game of her WNBA career when a sprained toe on her right foot sidelined her June 28 at San Antonio... Also missed the season's final two games (Sept. 12-14) after sustaining a mild concussion Sept. 9 vs. Indiana... Left that contest in the first quarter, snapping her streak of 88 consecutive double-figure scoring nights, the second-longest such run in WNBA history (Cynthia Cooper, 92)... Scored her 2000th career point July 27 vs. Los Angeles, reaching the mark in her 93rd contest; only Cooper (90) accomplished that feat in fewer games... Earned Western Conference Player of the Week honors on June 2, her second career award... Poured in a season-high 30 points July 19 at San Antonio, her 10th career 30+ night... 2007: Completed her second season with the Lynx by again earning Second Team All-WNBA honors and finishing eighth in the league's Most Valuable Player balloting... Started all 34 games, ranking 2nd (behind only Lauren Jackson) in scoring at 22.6 ppg; her 769 total points surpass her own franchise record (744 in 2006) and mark the second-highest total in league annals (Diana Taurasi 860, 2006)... Became the first player since 1997 (Cynthia Cooper and Eva Nemcova) to finish among the league's top 10 in scoring and all three shooting categories -- 4th in FG accuracy (50.8%), 5th in three-point accuracy (41.9%) and 7th in FT accuracy (87.3%)... Tallied 20+ a club-record 23 times, breaking Katie Smith's previous mark (21 in 2001)... Erupted for a career-high 39 points July 29 at Sacramento, her third 30+ effort of the season and equaling the 9th-best single-game total in WNBA history; the 16 FGM also broke the club record she shared with Smith... Contributed eight points, seven rebounds, two assists and two steals in the 2007 WNBA All-Star Game, played July 15 in Washington, D.C.... Scored her 1000th career point June 16 vs. Los Angeles (doing so in her 46th game), and crossed the 1500-point plateau in the Aug. 19 finale vs. San Antonio... Set a WNBA single-game record for FG accuracy with her 11-for-11 effort June 8 at L.A... 2006: Capped off her first season in Minnesota by garnering Rookie of the Year honors and being named to the All-WNBA Second Team... Started all 34 games, tallying 21.9 ppg; she ranked 2nd in the league in scoring, becoming one of just 10 players in WNBA history to average 20+ ppg over a season... Broke Katie Smith's franchise single-season scoring record (739 points, 2001) in the Aug. 13 finale at Los Angeles... Also set club records for FGs made (283) and attempted (620)... Was Minnesota's top scorer 27 times, tallying 20+ points on 20 occasions... Registered six games with 30 or more, making her the third player in WNBA history to accomplish that feat (Taurasi, Cynthia Cooper)... Scored a season-high 32 points (including a franchise-record 17 in the 3rd quarter) July 30 at New York; she also tallied 32 points vs. San Antonio (July 9), vs. Phoenix (June 18) and vs. Seattle (June 14)... Was the Western Conference's top scorer with 16 points in the 2006 WNBA All-Star Game, held July 12 in New York... Her 28 FGAs June 24 vs. New York are a club single-game high, eclipsing her own mark (26 vs. Seattle, June 14)... Named WNBA Player of the Week on June 5, the first Minnesota player to be honored since Smith.

#### **Plavoffs**

2013: Started all seven playoff games... Averaged 17.4 points and 3.9 rebounds in 32.0 minutes per game... In Game 2 of the Finals, scored 20 points points on 9-of-12 shooting to help the Lynx go up 2-0 in the series over Atlanta... 2012: Averaged 17.9 points and 5.0 rebounds in 35.0 minutes per game while leading the Lynx to a second consecutive WNBA Finals appearance... In Game 2 of the Finals, scored 23 of her 27 points in the second half to help the Lynx finish off a 83-71 win to even the series... 2011: In her first career postseason appearance, led the Lynx to the first WNBA Championship in franchise history, averaging a team-best 22.0 points per game in eight postseason games... Was named 2011 WNBA Finals MVP after averaging 24.7 ppg as the Lynx swept the Atlanta Dream to win the championship... Scored a single-game franchise postseason high 36 points on 11-of-14 shooting in Game 2 of the WNBA Finals against the Dream.

#### International

2012: Won gold at the 2012 Summer Olympics in London; she averaged 7.8 ppg (43.1%) and 2.5 rpg in eight contests for Team USA... 2011: Participated in the USA Basketball-Women's National Team May Training Camp in Las Vegas... 2010: Trained with the USA Basketball Women's National Team in preparation for the 2010 FIBA World Championship for Women... Did not make the final roster... 2009: Named to 2009-12 USA Basketball Women's National Team on Aug. 17, 2009... Forced to sit out fall training camp session due to injury... 2008: A member of the gold medal-winning Team USA at the 2008 Summer Olympics in Beijing, China where she averaged 7.9 ppg (.466 percent), 2.3 rpg and 1.4 apg in eight appearances (17.8 mpg)... Appeared in 22 games for USA Basketball during the 2007-08 winter campaign, scoring 11.1 ppg (.559 percent) with 2.8 rpg... 2007: Won a gold medal at the 2007 FIBA Americas Championship last September in Valdivia, Chile,



#### Seimone Augustus

GUARD · #33 · HT 6-0 · WT 166

SCHEDULE

TABLE OF CONTENTS

2014 ROSTER

#### PLAYERS

Augustus

Brunson

Dantas Liston

McCarville

L. Moore
M. Moore

Peters

A. Taylor

Whalen

White

Wright

Additional Rights

ADMINISTRATION

MEDIA

2013 SEASON

2013 PLAYOFFS

HISTORY

RECORDS PLAYOFFS

**PRESEASON** 

**OPPONENTS** 

WNBA

COMMUNITY

tallying 10.6 ppg (57.1%) and 2.2 rpg in five appearances... 2006: Earned a bronze medal at the 2006 FIBA World Championships in Sao Paulo, Brazil, scoring 4.8 ppg (51.6%) in eight contests... 2005: Member of USA Basketball's gold-medal-winning 2005 World University Games squad (held in Izmir, Turkey)... 2003: A member of the 2003 United States World Championship for Young Women Gold Medal team... Earned MVP of the 2003 FIBA World Championship for Young Women by leading the United States to the Gold Medal by averaging 10.6 ppg, 3.8 rpg and 2.4 spg.

#### **Overseas**

2013-14: Played for Dynamo Kursk in Russia, averaging 14.9 points, 3.4 rebounds and 2.6 assists in 22 Premier League games... Appeared in 12 EuroCup games with Dynamo Kursk, averaging 14.1 points, 4.7 rebounds and 1.8 assists per game... 2012-13: Played with Sparta&K Moscow Region for the second straight season, averaging 14.6 points, 3.9 rebounds and 2.5 assists in 25 Premier League games... Appeared in 15 EuroLeague games with Sparta&K, averaging 13.6 points, 3.5 rebounds and 2.7 assists per game...2011-12: Played for Sparta&K Moscow Region in the Russian League... Appeared in 19 EuroLeague games with Sparta&K, averaging 16.9 points on 48.7 percent shooting... Grabbed 4.6 rebounds and dished out 2.0 assists per game... Led Sparta&K to a 6th place finish in EuroLeague play... Appeared in 26 games during Russian League play... Averaged 13.1 points, 3.8 rebounds and 1.7 assists in 26.1 minutes per game... Led Sparta&K to second place finish in Russian League play... 2010-11: Returned to Galatasaray... In 12 EuroLeague games, averaged 13.8 points and 3.1 rebounds per game... Played in 34 games in the Turkish League, averaging 14.5 points per game while shooting 49.0 percent from the floor... 2009-10: Did not play overseas in order to rehabilitate knee injury suffered during 2009 WNBA season... 2008-09: Appeared in 41 games for Istanbulbased Galatasaray... In 26 games in the Turkish League, averaged 16.2 ppg and 4.1 rpg while shooting 51.0 percent from the floor... Led Galatasaray to the EuroCup Championship, averaging 20.0 ppg and 4.6 rpg in 15 games... Named EuroCup Player of the Year for her efforts... 2007-08: Played for Dynamo Moscow in the Superleague and EuroLeague, posting 16.8 ppg, 5.0 rpg and 2.1 apg in 11 EuroLeague contests while shooting 49.4% from the floor and 15.5 ppg, 3.7 rpg and 1.9 apg while shooting 50.9% in 17 Superleague games... 2006-07: Played for Dynamo Moscow in the Superleague and EuroCup, tallying 13.6 ppg and 3.7 rpg while shooting 54.6% from the floor and 40.3% from long range in 39 outings ... Sparked Dynamo to the EuroCup championship on Apr. 11, as well as a second-place finish in the Russian Superleague's regular season.

#### College

Became the first female athlete at LSU to have jersey retired when on Jan. 24, 2010, the program hung her #33 iersey from the rafters of the Maravich Center, joining the likes of Pete Maravich, Bob Pettit, Rudy Macklin and Shaguille O'Neal... Scored in double digits in 132 of 140 career games (the most in NCAA history), including a school-record 97 straight games... Ended her career at LSU as the school's 2nd-leading scorer (5th in the SEC) all time with 2.702 points... 2005-06: Named the National Player of the Year by the Associated Press... Won the State Farm Wade Trophy, the Naismith Award and the John R. Wooden Award as the nation's top player... Named first-team All-American by the AP the USBWA and the Wooden Award, and earned Kodak All-America honors for the third straight year... Received the Senior C.L.A.S.S. Award... Named the SEC Player of the Year and earned first-team All-SEC honors by the coaches and the A.P.... Finished the season as the NCAA scoring leader with 22.7 ppg... 2004-05: Won the State Farm Wade Trophy, the Naismith Award and the John R. Wooden Women's Award as the nation's top player... Named National Player of the Year by the USBWA and the A.P.... Named the 2004-05 Honda Sports Award winner for basketball... Received the Victor Award as the top female collegiate basketball player... Earned WBCA/Kodak All-America for the second straight year, and was a first-team All-America selection by the Wooden Award, the USBWA and the A.P.... Named the SEC Player of the Year by the coaches and the A.P.... A unanimous first-team All-SEC selection by the coaches and the AP... Finished the year ranked 2nd in the SEC (10th in the NCAA) in scoring (20.1 ppg), 6th in FG percentage (.539) and 2nd in FT percentage (.869)... 2003-04: Named Kodak All-American by the WBCA and third-team All-American by the A.P.... Named first-team All-SEC by the coaches and the A.P.... Named the USA Basketball Female Athlete of the Year... 2002-03: Named the National Freshman of the Year by the USBWA, Basketball Times, www.WOMENSCOLLEGEHOOPS.com and Gballmag.com... SEC Freshman of the Year by both the coaches and the A.P.... Second-Team All-American by Basketball Times... Her 88.8% FT percentage was the best single-season mark in school history.

#### Personal

Born on Apr. 30, 1984, in Baton Rouge, La.... The daughter of Kim and Seymore Augustus... Ranked 6th among 214 student in the senior class at Capitol H.S. in Baton Rouge, carrying a 3.71 GPA in accelerated classes...

Volunteered at the Gus Young Center in Baton Rouge... Received the "Community Service Award" during the 2001 NAACP Freedom Fund Banquet... Enjoys video games, fashion and classic cars, including Chevy Impalas from the 1960s... Named Star Tribune's Sportsperson of the Year for 2011 after leading the Lynx to their first championship in franchise history.



#### Rebekkah Brunson

FORWARD · #32 · HT 6-2 · WT 184

COLLEGE Georgetown '04

**EXPERIENCE** WNBA - 10 years

**BIRTHDATE** December 11, 1981

**BIRTHPLACE** Washington, D.C.

HIGH SCHOOL Oxon Hill High School (Oxon Hill, Md.)

**DRAFTED** 2004 1st Round / 10th Overall (Sacramento)

**ACQUIRED** Via dispersal draft involving former Sacramento Monarchs players - Dec. 14, 2009

#### **NOTABLE**

- WNBA Champion (2013, 2011, 2005)
- WNBA All-Star (2013, 2011, 2007)
- WNBA Player of the Week (2013- 1, 2011 − 2, 2007 − 1)
- WNBA Player of the Month (June 2011)
- WNBA All-Defensive First Team selection (2011)
- WNBA All-Defensive Second Team selection (2013, 2010, 2008, 2007)
- Franchise leader in double-doubles (41)
- Single-season franchise record holder for rebounds (310), offensive rebounds (120) and defensive rebounds (205)
- One of 14 players to record 2,000+ rebounds in a career
- Matched WNBA record with six consecutive double-doubles to open the 2011 season
- Became one of eight players in league history to average a double-double over a full season in 2010

#### **CAREER HIGHS**

 MINUTES:
 43, June 29, 2007 vs. Chicago

 FGM:
 13, Sept. 1, 2009 vs. Connecticut

 FGA:
 18, Sept. 1, 2009 vs. Connecticut

 3-FGM:
 1, June 8, 2013 vs. Washington

 3-FGA:
 1 (2x), MR: June 8, 2013 at Washington

FTM: 10, Aug. 19, 2007 at Phoenix

FTA: 13, Aug. 19, 2007 at Phoenix

OFF REBS: 10, Sept. 7, 2012 vs. Atlanta (2 0T)

DEF REBS: 15, Aug. 28, 2012 vs. San Antonio (0T)

REBOUNDS: 20, Aug. 28, 2012 vs. San Antonio (0T)

ASSISTS: 5 (2x), MR: Aug. 22, 2013 at Connecticut

STEALS: 5, Sept. 10, 2009 vs. San Antonio

 STEALS:
 5, Sept. 10, 2009 vs. San Antonio

 BLOCKS:
 4 (2x), MR: Aug. 15, 2007 vs. San Antonio

 POINTS:
 32, Sept. 1, 2009 vs. Connecticut



TABLE OF CONTENTS

2014 ROSTER

#### PLAYERS

Augustus

Brunson Dantas

Liston

McCarville

L. Moore

M. Moore

Peters

A. Taylor

Whalen

White Wright

Additional Rights

**ADMINISTRATION** 

MEDIA

2013 SEASON

2013 PLAYOFFS

HISTORY

RECORDS

**PLAYOFFS** 

PRESEASON

**OPPONENTS** 

**WNBA** 





**SCHEDULE** 

2014 ROSTER

**PLAYERS** 

Augustus

Brunson

Dantas

Liston

McCarville
L. Moore
M. Moore
Peters
A. Taylor
Whalen
White
Wright

TABLE OF CONTENTS

#### Rebekkah Brunson

FORWARD - #32 - HT 6-2 - WT 184

#### **WNBA STATS**

Field Goals 3-Point FG Free Throws Rebounds YEAR G-GS MIN FG **FGA PCT** FG **FGA PCT** FT FTA **PCT** 0FF DEF TOT **AST** STL T<sub>0</sub> BLK **PTS** PPG 04/SAC 34-1 494 59 140 .421 0 33 46 .717 42 80 122 19 23 29 13 151 4.4 0 ---05/SAC 34-16 722 105 246 .427 0 0 55 92 .598 75 112 187 16 28 42 15 265 7.8 ---06/SAC 34-14 603 94 204 .461 0 0 44 75 .587 77 114 191 17 21 40 15 232 6.8 07/SAC 33-29 932 298 .473 0 .000 96 140 130 295 24 44 58 31 378 141 .686 165 11.5 08/SAC 270 .500 0 0 85 23 36 10.9 30-30 779 135 57 .671 87 126 13 51 20 327 09/SAC 27-17 665 124 255 .486 0 1 .000 83 106 .783 67 123 190 9 40 45 16 331 12.3 10/MIN 30-30 915 273 .429 0 1 .000 106 160 .662 120 190 310 23 36 49 29 340 11.3 117 11/MIN 34-34 938 137 268 .511 0 0 74 .667 96 205 301 40 28 51 18 348 10.2 111 12/MIN 31-31 837 138 273 .505 0 0 76 112 .679 108 169 277 37 37 40 29 352 11.4 ---13/MIN 33-33 965 147 296 .500 1 .000 56 88 .692 89 205 294 50 42 39 29 351 10.6 1 TOTALS 320-235 2,523 7,857 1,197 .474 1 7 .000 680 1,015 .636 891 1,489 2,380 248 335 444 215 3,075 9.6

#### **PLAYOFFS**

,																				
VEAD C.CC MIN			Field Goals				3-Point FG			Free Throws			Rebound	ds						
YEAR	G-GS	MIN	FG	FGA	PCT	FG	FGA	PCT	FT	FTA	PCT	<b>OFF</b>	DEF	TOT	AST	STL	TO	BLK	PTS	PPG
04/SAC	6-0	80	7	20	.350	0	0		5	7	.714	8	9	17	3	2	3	4	19	3.2
05/SAC	8-8	194	25	56	.446	0	0		5	11	.455	13	31	44	10	5	9	4	55	6.9
06/SAC	9-0	154	18	54	.333	0	1	.000	18	28	.643	9	23	32	5	3	9	6	54	6.0
07/SAC	3-3	88	19	31	.613	0	0		7	10	.700	4	15	19	1	3	2	5	45	15.0
11/MIN	8-8	245	34	74	.473	0	0		25	32	.781	27	59	86	12	7	13	5	95	11.9
12/MIN	9-9	294	44	90	.489	0	0		19	24	.792	35	52	87	11	7	19	13	107	11.9
13/MIN	7-7	228	28	56	.500	0	0		18	26	.692	21	50	71	16	5	12	7	74	10.6
TOTALS	50-35	1,283	176	381	.462	0	1	.000	97	138	.703	117	239	356	58	32	67	44	115	9.0

Additional Rights

**ADMINISTRATION** 

MEDIA

2013 SEASON

2013 PLAYOFFS

**HISTORY** 

**RECORDS** 

**PLAYOFFS** 

**PRESEASON** 

**OPPONENTS** 

**WNBA** 







#### Rebekkah Brunson

FORWARD - #32 - HT 6-2 - WT 184

#### **Career Transactions**

Selected by Sacramento in the 1st round (10th overall) of the 2004 WNBA Draft... Re-signed by Sacramento to a four-year contract on Mar. 3, 2008... Acquired by Minnesota in a dispersal draft of former Sacramento players on Dec. 14, 2009... Re-signed by Minnesota to a multi-year contract on Sept. 1, 2011.

#### **WNBA Career Capsule**

2013; Wrapped up her 10th WNBA season and fourth with the Lynx by appearing in 33 games and averaging 10.6 ppg and a team-high 8.9 rpg... Missed the July 16 game vs. Tulsa due to a sore right knee... Shot 49.7% from the floor (12th in the league) and 63.6% from the FT line; she also sank the first three-pointer of her career on June 8 at Washington... Ranked 5th in the league in rebounding, 15th in steals (1.27 spg) and 15th in blocks (0.88 bpg)... Tied her own franchise single-season record (set in 2010) with 12 double-doubles, pushing her overall totals to 41 in a Lynx uniform and 67 for her WNBA career... Eight of her double-doubles were posted on the road, where she netted 13.8 ppg (on 53.9% shooting) and 9.2 rpg... Led Minnesota with a season-high 24 points and 11 rebounds Aug. 22 at Connecticut, adding a career-high five assists; it's her eighth career 20/10 effort... Also went over the 3000-point mark for her career in that Connecticut outing... Totaled 20 points Aug. 6 at San Antonio, one of three 20+ nights; the four steals tied her season best... Started the 2013 WNBA All-Star Game on July 27 in Connecticut, finishing with 11 points and 11 boards... Moved past Tamika Raymond to become Minnesota's leading career rebounder in the July 24 game vs. Phoenix... Led the Lynx with 18 points and 13 boards July 21 at Phoenix... Named Western Conference Player of the Week on June 10... Added 21 points and a season-high 17 rebounds June 8 at Washington. 2012: Wrapped up her ninth WNBA season (third in Minnesota) by starting 31 games, missing two (July 10-12) due to a strained left calf... Averaged 11.4 ppg and 8.9 rpg -- good for 4th in the WNBA -- while playing 27.0 mpg; she also ranked 8th in FG accuracy (50.5%), 5th in blocked shots (0.94 bpg) and 28th in steals (1.19 spg)... Led Minnesota in FT attempts with 112, converting at a 67.9% rate... Totaled 13 points and 19 rebounds over her final four outings (averaging 16.8 mpg), on the heels of an eight-game run (Aug. 21-Sept. 11) in which she notched six double-doubles, averaging 16.4 ppg (53.7%) and 12.4 rpg in 33.6 mpg... Was the Lynx' top scorer four times and leading rebounder on 21 occasions, registering nine point/rebound double-doubles to boost her franchisebest total to 29 and WNBA career tally to 55... Hauled down a career-high 10 offensive rebounds (18 total) Sept. 7 vs. Atlanta, logging a season-high 38:31... Claimed a career-high and franchise-record 20 rebounds Aug. 28 vs. San Antonio, becoming the 15th player in WNBA history to grab 20+ in a game... Also surpassed the 2000-career-rebound plateau in the San Antonio game, becoming the 14th player in league annals to reach that mark... Posted her second straight 20/10 effort (6th career) Aug. 25 in Atlanta, tallying a season-high 21 points with 13 rebounds; she had 20 points and 14 boards Aug. 21 at Seattle... Tied her career best with four assists July 1 at San Antonio, and scored the 2500th point of her career June 17 at Seattle... Totaled 14 points and 13 rebounds in the June 1 victory at Connecticut, and was credited with a season-high three blocks in the May 20 opener vs. Phoenix... 2011: Completed her eighth WNBA season and second with the Lynx, starting all 34 games for the first time in her career... Averaged 10.2 ppg and a team-leading 8.9 ppg (in 27.6 mpg) while shooting a career-high 51.1% from the floor and 66.7% from the FT line... Ranked 3rd in the WNBA in rebounding and 9th in FG accuracy; she broke her own franchise single-season record by pulling down 205 defensive boards... Started the 2011 WNBA All-Star Game on July 23, netting 20 points and nine rebounds... Chosen Western Conference Player of the Week on July 18... Snared a season-high 16 rebounds July 13 vs. Phoenix; she holds the club career record with 20 double-doubles... Named Western Conference Player of the Month for June, the first time a Lynx player has been so honored... The June 24 outing in Seattle halted her run of six straight double-doubles to open the season, tying the WNBA record shared by Lisa Leslie (2003) and Candace Parker (2010)... Had 22 points and 14 rebounds June 9 at Seattle, her fourth career 20/10 effort, and logged a season-high 37:23 vs. Atlanta on June 17... 2010: Completed her first season in Minnesota (seventh in the WNBA) by shattering franchise records in all rebounding categories and being named to the league's All-Defensive Second Team for the third time in four years... Started the season's final 30 games, after being activated from the Suspended List on May 24... Tallied 11.3 ppg (on 42.9% shooting) and a career-high 10.3 rpg, becoming one of just eight players in league history to average a double-double over a full season... Ranked 2nd in the league in rebounding and 1st in offensive boards (4.1 rpg)... Led Minnesota in rebounding 23 times (16 double-digit nights) and ranked 6th in the WNBA with a franchise-record 12 point/ rebound double-doubles... Scored her 2000th career point Aug. 15 vs. San Antonio, and hauled down the 1500th rebound of her career Aug. 20 at Los Angeles... Grabbed a club-record 18 rebounds Aug. 8 vs. New York, surpassing her previous season high of 17 set July 24 vs. Phoenix... Played for the WNBA Stars in the 2010 "Stars at the Sun" game July 10 in Uncasville, Conn... Finished with a game- and season-high 24 points July 8 vs. San Antonio, her third 20/10 effort; she tallied 23 points with 11 rebounds June 4 at Tulsa, and added

21 points with 13 boards June 22 at New York... 2009: Started 17 of 27 games played, averaging a career-

high 12.3 ppg, good for 27th in the league... Hauled in 7.0 rpg (10th best in the league), including five games of 10+ rebounds... Ranked third in the league in offensive rebounds per game (2.5)... Poured in a career-high 32 points on a career-high 13 field goals vs. Connecticut on Sept. 1, 2009... Scored in double-figure 19 times. including the last 17 contests, in which she averaged 15.3 ppg... 2008: Averaged 10.9 ppg (50.0 FG%, 67.1 FT%), 7.1 rpg, 0.4 apg, 1.2 spg, 0.7 bpg, and 26.0 mpg in 30 games played (30 started)... Scored in double figures in 19 games and tallied five double-doubles... 2007: Averaged a career-high 11.5 ppg (47.3 FG%, 68.6 FT%), 8.9 rpg, 0.7 apg, 1.3 spg, 0.9 bpg, and 28.2 mpg through 33 games played (28 started)... Named as a reserve for the 2007 All-Star Game, but could not participate due to injury... WNBA All-Defensive Second Team honoree... Finished the season ranked first in the WNBA in offensive rebounds (130) and second in rebounds per game... Scored in double figures in 21 games and recorded 10 double-doubles... Led the league in offensive rebounds... Scored a career-high 24 points at Phoenix (8/19)... Grabbed a career-high 19 rebounds at San Antonio (8/9)... Recorded a career-high four blocks at San Antonio (8/15)... 2006: Averaged 6.8 ppg (46.1 FG%, 58.7 FT%), 5.6 rpg, 0.5 apg, 0.6 spg, 0.4 bpg and 17.6 mpg through 34 game played (14 started)... Scored a season-high 18 points at Detroit (7/30)... Recorded two double-doubles and scored in double figures eight times... 2005: Averaged 7.8 ppg (42.7 FG%, 59.8 FT%), 5.5 rpg, 0.5 apg, 0.8 spg, 0.4 bpg and 21.2 mpg through 34 game played (16 started)... Scored a season-high 17 points at Los Angeles (8/16)... Grabbed a season-high 14 rebounds vs. Detroit (7/24)... Recorded four double-doubles and scored in double figures 12 times... 2004: Averaged 4.4 ppg (42.1 FG%, 71.7 FT%), 3.6 rpg, 0.6 apg, 0.7 spg, 0.4 bpg, and 14.5 mpg through 34 games played (one started).

#### **Playoffs**

2013:Appeared in all seven games as the Lynx returned to the Finals for the third consecutive season, averaging 10.6 points and 10.1 rebounds per game... Posted 15 points and 12 rebounds in Game 3 of the Finals to help the Lynx to their second franchise WNBA Championship... 2012: Appeared in all nine games as the Lynx returned to the Finals for the second consecutive season, averaging 11.9 points and 9.7 rebounds per game... Scored 22 points and hauled down a game-high 15 rebounds in Game 2 of the Western Conference Semifinals... 2011: Captured her second career WNBA Championship with the Lynx in 2011... Averaged 11.9 points and 10.8 rebounds in 30.6 minutes per contest... Her 10.8 rebounds per game ranked third in the WNBA during the postseason... Scored a single-game postseason career-high 26 points in game one of the WNBA Finals to lead the Lynx to victory... Grabbed a single-game postseason career-high 16 rebounds in game two of the Western Conference Semifinals against San Antonio... 2007: Averaged 15 ppg (.613 FG%, --- 3FG%, .700 FT%), 6.3 rpg, 0.3 apg, 1.0 spg, 1.7 bpg and 29.3 mpg through three playoff games (three started)... 2006: Averaged 6.0 ppg (.333 FG%, .000 3FG%, .643 FT%), 3.6 rpg, 0.6 apg, 0.3 spg, 0.7 bpg and 17.2 mpg in nine playoff games... 2005: Averaged 6.0 ppg (.333 FG%, .000 3FG%, .643 FT%), 3.6 rpg, 0.6 apg, 0.3 spg, 0.7 bpg and 17.2 mpg in nine playoff games... 2005: Averaged 3.2 ppg (.350 FG%, --- 3FG%, .714 FT%), 2.8 rpg, 0.5 apg, 0.7 spg and 13.3 mpg in six playoff contests.

#### International

2011: Participated in the USA Basketball-Women's National Team May Training Camp in Las Vegas... 2010: Added to the 2010-12 USA Women's National Team pool... 2008: Helped the USA Women's National Team earn the gold medal and qualify for the 2008 Beijing Olympics during the FIBA Americas Tournament in Chile... 2003: Won a silver medal with the USA team at the 2003 USA Pan American Games in Santo Domingo, Dominican Republic.

#### uverseas

2013-14: Played her first season with Dynamo Kursk in the Russian Premier League... Appeared in 24 games, averaging 12.9 points, 6.9 rebounds and 1.1 steals per game... Appeared in one EuroCup game, pulling down seven rebounds and recording two assists... 2012-13: Played her first season with USK Praha in the Czech League... Appeared in 29 ZBL games, averaging 16.3 points, 9.0 rebounds and 1.6 steals per game on 53.8% shooting... Won the ZBL Championship with USK Praha... Appeared in 12 EuroLeague games, averaging 12.2 points, 7.2 rebounds per game... 2011-12: Played with Nadezhda Orenburg in the Russian League... Averaged 15.5 points and 9.2 rebounds per game during EuroLeague play... Appeared in 28 games, averaging 27.9 minutes and averaging 14.9 points and 8.5 rebounds in Russian League play... Recorded 33 points and 10 rebounds in the Russian League finale, leading Nadezhda to a third place finish... 2010-11: Spent the offseason in Spain, playing for power Ros Casares... Averaged 15.5 points and 9.2 rebounds per game in leading Ros Casares to the EuroLeague Final Four... Earned EuroLeague All-Star honors... In 30 games in the Spanish League, averaged 16.7 points and 8.8 rebounds per game while shooting .528 percent from the floor.

SCHEDULE

TABLE OF CONTENTS

#### PLAYERS

2014 ROSTER

Augustus

Brunson

Dantas Liston

McCarville

L. Moore

M. Moore

Peters

A. Taylor

Whalen

White Wright

Additional Rights

**ADMINISTRATION** 

MEDIA 2013 SEASON

2013 PLAYOFFS

HISTORY

RECORDS

**PLAYOFFS** 

PRESEASON

OPPONENTS

WNBA



Rebekkah Brunson

FORWARD · #32 · HT 6-2 · WT 184

SCHEDULE

TABLE OF CONTENTS

2014 ROSTER

**PLAYERS** 

Augustus

Brunson

Dantas Liston

McCarville

L. Moore

M. Moore Peters

A. Taylor

Whalen

White Wright

Additional Rights

**ADMINISTRATION** 

MEDIA

2013 SEASON

2013 PLAYOFFS

**HISTORY** 

RECORDS

**PLAYOFFS** 

**PRESEASON** 

**OPPONENTS** 

**WNBA** 

COMMUNITY

2009-10: Spent her second off-season with Italian side Cras Basket Taranto... Averaged 14.7 points and 7.6 rebounds per game in 30 Italian League contests... Also appeared in 12 EuroLeague games, averaging 15.7 points and 8.3 rebounds per game in 29.6 mpg... Played in the 2010 EuroLeague All-Star Game, scoring a team-high 15 points... 2008-09: Did not compete overseas while recovering from injury ... 2007-08: Played for Cras Basket Taranto in Italy, averaging 20 ppg, 14 rpg, 1 apg, 2.2 spg, 0.5 bpg and 33.4 mpg... 2006-07: Played for Dynamo in Russia during the 2006-2007 off-season and averaged 11.2 ppg (.462 FG%, .167 3FG%, .686 FT%), 10.0 rpg, 1.1 apg, 1.4 spg, 0.5 bpg and 23.8 mpg... Won the 2007 FIBA Women's EuroCup... 2005-06: Played for Dexia Namur in Belgium for a second season during the 2005-06 off-season, averaging 34.7 mpg, 17.6 ppg (47.6 FG%), 11.0 rpg and 2.5 spg and played in the 2006 FIBA All-Star Game... 2004-05: Played for Dexia Namur in Belgium during the 2004-05 off-season and averaged 16 ppg and 8.9 rpg.

#### College

Georgetown's all-time leading rebounder (1,093) and single season rebound record holder with 336 (2004)... Ranks second and third in blocked shots for a single season at Georgetown (51 in 2003, 50 in 2004)... Ranks second all-time in career-points (1,762)... 2003-04: Associated Press All-America honorable mention... BIG EAST Defensive Player of the Year... All-BIG EAST First Team... Candidate for Naismith College Basketball Player of the Year award... Led Georgetown in scoring (19.1 ppg), rebounding (12.0 rpg), and blocks (50)... 2002-03: All-BIG EAST First Team... Led the BIG EAST in rebounding (10.7 rpg), ranked second in blocks (1.8 bpg) and ranked seventh in points (16.6 ppg)... 2001-02: All-BIG EAST honorable mention... Led Georgetown in scoring (15.1 ppg) and rebounds (8.5 rpg)... Missed nine games with a stress fracture in her lower right leg... Set two Georgetown records – free throws made and attempted – netting 19-of-20 from the charity stripe vs. GW (12/5/01) and scored a career-high 29 points in that game... 2000-01: BIG EAST Rookie of the Year... All-BIG EAST honorable mention... Led the conference with 13 double-doubles... Became the first freshman to win the BIG EAST rebounding title (9.2 rpg)... Second on the team in scoring (14.8 ppg) and scored 20-plus points six times.

#### Personal

Nickname is Bekky... Born in Washington, D.C.. Has a twin brother... Launched 32 Foundation in 2005, a non-profit corporation based in Maryland (but serves the Washington, D.C. Metropolitan Area) that provides academic and athletic enrichment programs, awards scholarships, initiates programs to spur amateur play and provides mentoring... Loves to buy and remodel houses... First Team All-Met selection her senior year in high school and a third team selection as a junior... Averaged 20.5 points and 15.2 rebounds per game her senior year at OHHS... Her first job was lifeguard duty (for three years)... Favorite TV show is Court TV... Loves to sleep and watch movies, especially scary ones.



#### **Damiris Dantas** -

FORWARD · #34 · HT 6-4 · WT 190

**BIRTHDATE** November 17, 1992

BIRTHPLACE Sao Paulo, Brazil

**DRAFTED** 1st Round / 12th Overall (Minnesota)

**ACQUIRED** 2012 WNBA Draft

**SCHEDULE** 

TABLE OF CONTENTS

2014 ROSTER

PLAYERS

Augustus

Brunson

Dantas Liston

McCarville

moodii riiio

L. Moore
M. Moore

Peters

A. Taylor

Whalen

White

Wright

**Additional Rights** 

**ADMINISTRATION** 

MEDIA

2013 SEASON

2013 PLAYOFFS

**HISTORY** 

**RECORDS** 

**PLAYOFFS** 

**PRESEASON** 

**OPPONENTS** 

WNBA

**COMMUNITY** 

#### **Career Transactions**

Drafted by Minnesota in the 1st round (12th overall) of the 2012 WNBA Draft.

#### **Overseas**

2013-14: Played with Americana in the Brazilian League...Played in 18 games, averaging 11.8 points, 6.8 rebounds and 1.7 steals per game...Shot 51.4% from the field and 83% from the free throw line... 2012-13: Played with Maranhao in the Brazilian league... Appeared in 10 games in the LBF, averaging 12.4 points, 8.7 rebounds per game while shooting 49.5% from the floor... Appeared in 11 games in Paulista play, averaging 11.9 points and 6.9 rebounds per game... 2011-12: Appeared in 25 games with RC Celta Vigo in the Spanish League... Averaged 13.1 points and 7.0 rebounds in 27.2 minutes per game... Shot 38.7 percent from the floor, as well as 62.5 percent from the free throw line... Led the team in both points and rebounds.

#### International

2011: Appeared in the 2011 FIBA Americas Championship with Brazil, averaging 10.2 points and 5.8 rebounds per game... Played with Brazil in the 2011 FIBA U19 Championship, earning tournament MVP honors... Led Brazil with 20.9 points and 12.6 rebounds per contest... Helped lead Brazil to a bronze medal, its first medal at the U19 World Championship... 2010: Appeared in the 2010 FIBA World Championship with Brazil... Averaged 5.7 points and 4.2 rebounds per contest off the bench... Played in the 2010 South American Championship, averaging 11.4 points and 5.2 rebounds... Represented Brazil in the 2010 FIBA Americas U18 Championship, averaging 9.0 points and a team-high 10.6 rebounds... 2009: Averaged 19.7 points and 18.2 rebounds per contest during the 2010 South American U18 Championship.

#### Personal

Born on November 17, 1992,





#### **Damiris Dantas** -

FORWARD - #34 - HT 6-4 - WT 190

#### Compet

TABLE OF CONTENTS
2014 ROSTER

#### PLAYERS

**SCHEDULE** 

Augustus

Brunson

**Dantas** 

Liston

McCarville

L. Moore

M. Moore

Peters

A. Taylor

Whalen

White Wright

Additional Rights

**ADMINISTRATION** 

**MEDIA** 

2013 SEASON

2013 PLAYOFFS

**HISTORY** 

**RECORDS** 

**PLAYOFFS** 

**PRESEASON** 

**OPPONENTS** 

WNBA

COMMUNITY

#### **INTERNATIONAL STATS**

Competition  2013 FIBA Americas Championship for Women 2013 South American Championship for Women 2012 Olympic Women 2011 FIBA Americas Championship 2011 FIBA U19 Championship 2010 FIBA World Championship 2010 South American Championship 2010 FIBA Americas U18 Championship 2009 South American U18 Championship	PPG 10.7 16.2 4 10.2 20.9 5.7 11.4 9.0 19.7	RPG 7.3 10 4.8 5.8 12.6 4.2 5.2 10.6 18.2	APG 1.7 1.8 0.2 1.5 1.4 0.0 0.8 1.0
2009 FIBA U19 World Championship	3.0	1.5	0.0







SCHEDULE

TABLE OF CONTENTS

2014 ROSTER

#### **PLAYERS**

Augustus

Brunson

Dantas

Liston

McCarville

L. Moore

M. Moore

Peters

A. Taylor

Whalen White

Wright

Additional Rights

**ADMINISTRATION** 

**MEDIA** 

2013 SEASON

2013 PLAYOFFS

**HISTORY** 

RECORDS

PLAYOFFS

**PRESEASON** 

**OPPONENTS** 

WNBA

**COMMUNITY** 

#### **Tricia Liston**

FORWARD - #20 - HT 6-0 - WT 181

**COLLEGE** Duke '14

**EXPERIENCE** WNBA - Rookie

BIRTHDATE February 20, 1991

**BIRTHPLACE** Chicago, III.

**HIGH SCHOOL** Fenwick High School

**DRAFTED** Drafted by Minnesota in the 1st round (12th overall) of the 2014 WNBA Draft.

**ACQUIRED** 2014 WNBA Draft

#### **NOTABLE**

- 2014 Associated Press All-American Third Team
- 2014 All-ACC First Team
- 2014 ACC All-Tournament Team
- 2014 John R. Wooden Award Finalist
- 2013 All-ACC Second Team
- 2013 Norfolk Region All-Tournament Team
- 2013 All-ACC Academic Team



17



#### Tricia Liston

FORWARD · #20 · HT 6-0 · WT 181

SCHEDULE

TABLE OF CONTENTS

2014 ROSTER

#### **PLAYERS**

Augustus

Brunson

**Dantas** 

Liston

McCarville

L. Moore

M. Moore Peters

A. Taylor

Whalen

White Wright

Additional Rights

**ADMINISTRATION** 

MEDIA

2013 SEASON

2013 PLAYOFFS

**HISTORY** 

**RECORDS** 

**PLAYOFFS** 

**PRESEASON** 

**OPPONENTS** 

**WNBA** 

CO			

SEASON	G	FGM	FGA	PCT	FTM	FTA	PCT	3PM	3PA	PCT	REB	AST	STL	BL	PTS	AVG
2010-11	32	60	131	.458	29	42	.690	28	72	.388	67	28	19	2	177	5.53
2011-12	33	134	264	.507	72	83	.867	57	124	.459	129	48	42	1	397	12.0
2012-13	36	163	364	.447	81	87	.931	80	172	.465	182	52	35	3	487	13.5
2013-14	35	209	398	.525	98	115	.852	87	181	.480	183	57	20	6	603	17.2
TOTALS	136	566	1157	.489	280	327	.856	252	549	.459	561	185	116	12	1664	12.2







#### **Tricia Liston**

FORWARD - #20 - HT 6-0 - WT 181

#### **Career Transactions**

Drafted by Minnesota in the 1st round (12th overall) of the 2014 WNBA Draft.

#### College

Duke's all-time leader in three-pointers made (252). 2013-14: Knocked down a school-record 87 threepointers...Seventh on the ACC all-time charts with 252 career three-pointers...Led team in scoring (17.2 ppg)... Averaged 17.2 points, 5.2 rebounds and 1.6 assists per game...Played and started all 35 games for the Blue Devils...Recorded 16 games with 20 or more points...Second in NCAA in three-point percentage (48.1%)...Shot 52.5% from the field and 85.2% from the free throw line... 2012-13: Norfolk Region All-Tournament team... All-ACC second team, which was voted on by the coaches...All-ACC Tournament second team...All-ACC Academic team...selected ACC Player of the Week on Feb. 18...started 28 of 36 contests...averaged 13.5 points, 5.1 rebounds, 1.4 assists and 1.0 steals...espnW National Player of the Week on Feb. 18, after a career-high 29 points against Wake Forest...totaled six games with 20 or more points...drained a career-high six trevs against N.C. State in the quarterfinals of the ACC Tournament...in the NCAA stats, ranked No. 3 in three-point field goal percentage (46.5)...ranked 11th in the ACC in scoring, first in free throw percentage, first in three-point field goal percentage (46.5) and fourth in three-point field goals made per game (2.2)...her 80 three-pointers marked a Duke single-season record and were tied for the most hit by an ACC player in 2012-13. 2011-12: Averaged 12.0 points, 3.9 rebounds, 1.5 assists and 1.3 steals...started 17 of 33 games played, including all four in the NCAA Tournament...led Duke with seven games of 20 or more points...drained 57 trevs, which ranked 10th on the Blue Devil charts...led the ACC with a 46.0 three-point field goal ranked second in the ACC with an 86.7 free throw percentage...listed 11th in the ACC in free throw percentage (48.6) ... hit a career-high five three-pointers versus Pittsburgh...averaged 18.8 points, 4.3 rebounds, 1.5 assists and 1.5 steals in the NCAA Tournament...notched seven games with 20 or more points...All-ACC Academic Team selection. 2010-11: Played in 32 games...registered two games started against Virginia and on senior night versus 13th-ranked North Carolina...tallied six steals and a career-high 19 points in the win over Virginia Tech...knocked down 28 treys for a 38.9 percentage behind the arc...her 28 three-pointers ranks as the 10th-highest single-season total for a Duke freshman...averaged 5.5 points per game ... grabbed 67 rebounds and averaged 2.1 boards per game...scored double-digits in eight contests...hit multiple three-pointers in nine games...registered doublefigure scoring in three straight contests against 14th-ranked Maryland, 21st-ranked Florida State and Virginia Tech...hit a career-high 4-of-6 trevs at Virginia...posted 15 points against Albany and Florida State... swiped a career-high six steals and dished a career-high four assists against Virginia Tech...her four trevs at Virginia is tied for the second-most in a single game by a Blue Devil freshman.

#### Personal

Full name is Patricia Maureen Liston...born February 20, 1992 in Chicago, Ill....daughter of Brian and Molly Liston...has three sisters, Brigid, Maura and Clare...her father, Brian, played basketball at Loyola from 1978-82...majoring in psychology along with obtaining a markets and management certificate...an ACC Honor Roll selection as a junior...Two-time Illinois Gatorade High School Player of the Year (2009,2010)...2009 ESPNChicago.com Girls Player of the Year...No. 33 ranked recruit by ESPN Hoopgurlz...Finished her prep career with 2.713 points.

# SCHEDULE TABLE OF CONTENTS 2014 ROSTER

## PLAYERS Augustus

Brunson

Dantas

Liston

McCarville

L. Moore

M. Moore

Peters

A. Taylor

Whalen White

Wright

Additional Rights

**ADMINISTRATION** 

MEDIA

2013 SEASON

2013 PLAYOFFS

**HISTORY** 

**RECORDS** 

**PLAYOFFS** 

PRESEASON

**OPPONENTS** 

**WNBA** 



#### Janel McCarville **CENTER** · #4 · HT 6-2 · WT 218

**COLLEGE** Minnesota '05

**EXPERIENCE** WNBA - 7 years

**BIRTHDATE** November 3, 1982

**BIRTHPLACE** Jefferson City, Mo.

HIGH SCHOOL Collins Hill High School (Suwanee, Ga.)

**DRAFTED** 2005 1st Round / 1st Overall (Charlotte)

**ACQUIRED** Trade with New York (March 1, 2013)

#### **NOTABLE**

POINTS:

- WNBA Champion (2013)
- WNBA Player of the Week (2008 − 2)
- 2007 WNBA Most Improved Player
- First overall pick in 2005 WNBA Draft

#### **CAREER HIGHS**

**MINUTES:** 46, June 26, 2008 vs. Indiana FGM: 14, Sept. 2, 2008 at Houston FGA: 22, June 26, 2008 vs. Indiana 3-FGM: 2 (2x), MR: Aug. 24, 2013 vs. Indiana 3-FGA: 3 (3x), MR: Aug. 24, 2013 vs. Indiana

FTM: 9, July 5, 2008 at Phoenix FTA: 12, July 5, 2008 at Phoenix

**OFF REBS:** 5 (7x), MR: Aug. 14, 2010 vs. Phoenix **DEF REBS:** 10 (3x) MR: Sept. 7, 2013 at Seattle **REBOUNDS:** 13 (2x), MR: June 14, 2010 at Connecticut **ASSISTS:** 7 (2x), MR: Aug. 4, 2013 vs. Seattle STEALS: 4 (4x), June 4, 2010 at Connecticut **BLOCKS:** 4 (3x), Aug. 1, 2009 at Atlanta

33, Sept. 2, 2008 at Houston

SCHEDULE

TABLE OF CONTENTS

2014 ROSTER

**PLAYERS** 

Augustus

Brunson **Dantas** 

Liston

McCarville

L. Moore

M. Moore

Peters

A. Taylor Whalen

White

Wright

**Additional Rights** 

**ADMINISTRATION** 

**MEDIA** 2013 SEASON

2013 PLAYOFFS

**HISTORY** 

**RECORDS** 

**PLAYOFFS** 

**PRESEASON** 

**OPPONENTS** 

**WNBA** 



#### Janel McCarville

**CENTER** · #4 · HT 6-2 · WT 218

#### **WNBA STATS**

Field Goals 3-Point FG Free Throws Rebounds YEAR G-GS MIN FG **FGA** PCT FG **FGA** PCT FT FTA **PCT** 0FF DEF TOT **AST** STL TO BLK **PTS** PPG 05/CHA 28-3 311 17 50 .340 0 0 16 25 .640 32 76 11 12 22 7 50 1.8 ---44 06/CHA 30-3 423 54 118 .458 0 0 28 44 .636 40 65 105 25 17 28 20 136 4.5 ---07/NYL 32-21 677 136 249 .546 0 .000 60 72 .833 45 107 152 36 39 79 20 332 10.4 08/NYL 31-31 816 314 .535 0 8 .000 89 115 .774 52 168 66 45 67 26 425 13.7 168 116 32-32 .502 3 .333 90 107 63 175 41 393 12.3 09/NYL 848 151 301 1 .841 112 88 86 44 10/NYL 34-34 967 127 275 .462 3 11 .273 41 50 .820 66 134 200 74 46 86 23 298 8.8 32 13/MIN 32-32 700 79 162 .488 6 14 .429 37 46 .804 38 99 137 92 42 21 201 6.3 TOTALS 219-156 4,742 732 1,469 .498 10 37 .270 361 459 .786 336 677 1,013 392 232 410 161 1,835 8.4

#### **PLAYERS** Augustus

**SCHEDULE** 

2014 ROSTER

TABLE OF CONTENTS

Brunson

Dantas

Liston

#### McCarville

L. Moore

M. Moore

Peters

A. Taylor

Whalen

White

Wright

**Additional Rights** 

**ADMINISTRATION** 

**MEDIA** 

2013 SEASON

2013 PLAYOFFS

**HISTORY** 

**RECORDS** 

**PLAYOFFS** 

**PRESEASON** 

**OPPONENTS** 

**WNBA** 

**COMMUNITY** 

#### **PLAYOFFS**

			F	ield Goa	ıls	3-Point FG			Free Throws				Rebound							
YEAR	G-GS	MIN	FG	FGA	PCT	FG	FGA	PCT	FT	FTA	PCT	<b>OFF</b>	DEF	TOT	AST	STL	TO	BLK	PTS	PPG
07/NYL	3-3	98	17	41	.415	0	0		8	14	.571	3	14	17	10	8	9	4	42	14.0
08/NYL	6-6	165	35	71	.493	0	2	.000	13	23	.565	6	25	31	8	6	19	9	83	13.8
10/NYL	2-2	63	3	10	.300	0	0		4	4	1.000	8	10	18	8	3	6	2	10	5.0
13/MIN	7-7	172	17	35	.486	1	2	.500	5	8	.625	8	27	35	24	8	17	8	40	5.7
TOTALS	18-18	498	72	157	.459	1	4	.250	30	49	.612	25	76	101	50	25	51	23	175	9.7







## Janel McCarville CENTER · #4 · HT 6-2 · WT 218

#### Career Transactions

Selected by Charlotte Sting as the first overall pick in the 2005 WNBA Draft on April 16, 2005... Selected by the Liberty third overall in the WNBA Dispersal Draft on January 8, 2007... Acquired from New York in a three-team trade on Mar. 1, 2013, along with a 2nd-round pick in the 2014 WNBA Draft from the Tulsa Shock, while sending Candice Wiggins to Tulsa.

#### **WNBA Career Capsule**

2013: Returned to the WNBA following a two-year hiatus, starting 32 games in her first season with the Lynx and seventh overall... Averaged 6.3 ppg, 4.3 rpg and a career-high 2.9 apg, shooting 48.8% from the field and 80.4% from the FT line... Also sank six three-pointers at a 42.9% clip, going 5-for-9 in her final nine outings... Missed two contests (Aug. 8-11) after suffering a concussion Aug. 6 at San Antonio... Grabbed the 1000th rebound of her WNBA career Sept. 12 at Los Angeles... Hauled down a game- and season-high 10 rebounds Sept. 7 at Seattle, the first time she led Minnesota; the 10 defensive boards tied her career best... Collected a season-high-tying 12 points Sept. 4 vs. Los Angeles, one of seven double-figure scoring nights; the Lynx went 13-0 when she tallied 8+ points... Had three blocks Aug. 18 vs. New York, tying a season best (June 1 vs. Connecticut)... Dished a game-high seven assists Aug. 4 vs. Seattle, tying her career best set June 11, 2008 at Atlanta... It was one of three times she led the Lynx; she ranked 2nd among WNBA centers (behind Candace Parker) in assists... Logged a season-high 32:35 on July 21 at Phoenix; she snared nine rebounds July 13 at Tulsa, adding three steals, 2010; Started in all 34 games... Scored 10-plus points 15 times and grabbed 10plus rebounds 3 time... Led the team in points once and in rebounds 14 times... Registered a career high of 5 offensive, 10 defensive rebounds (2X) and 4 steals... 2009: Started in the 32 games she appeared in, missing two games due to an ankle sprain... Scored 10-plus points 15 times and 20-plus points four times... Grabbed five or more rebounds a team-high 19 times... Led the Liberty in scoring six times and rebounds a team-high 10 times... Ranked No. 8 in the WNBA in field goal percentage and No. 9 in blocks per game... 2008: Appeared in and started 31 games, missing three games due to injury... Led the team in scoring and rebounding nine times and assists four times... Posted double figures 24 times, recorded one double-double and pulled down five or more rebounds 18 times... Ranked 2nd in the WNBA for field goal percentage (.535)... Named Eastern Conference Player of the Week by the WNBA on June 16 and September 8... 2007: Appeared in 33 games with 23 starts, led the team in scoring 11 times... Named 2007 WNBA Most Improved Player... Ranked No. 1 fieldgoal shooter in the WNBA with a .546-percentage... Finished in five statistical categories of the League's top 20 leaders, including scoring average, rebounds and free throw percentage... 2006; Saw action in 30 games in 2006 including three starts, averaging 4.5 ppg and 3.5 rpg in 14.0 minutes... Missed three games with inflammation in her back... In the final five games averaged 9.0 points on .500 (19-38) shooting along with 5.8 rebounds and 1.8 assists... Posted three games in double-figures and grabbed five or more rebounds on eight occasions... 2005: Saw action in 28 games in 2005, including three starts, averaging 1.8 ppg, 2.7 rpg and 11.1 minutes... Missed five games due to a lower back sprain.

#### Playoffs

2013:Appeared in all seven games, averaging 5.7 points, 5.3 rebounds and 3.6 assists per game... Posted 10 points, four rebounds and four assists in Game 3 of the Finals as the Lynx won their second WNBA Championship... 2008: Appeared in all six games, averaging team-high 13.8 ppg and 5.2 rpg ... Netted Playoff career-high 21 points in Eastern Conference Finals Game 3 against Detroit... 2007: New York's second leading scorer with 14.0 ppg and 5.7 rpg in the three-game series versus Detroit.

#### **Overseas**

2013-14: Played with CCC Polkowice in Poland... Appeared in 24 games, averaging 11.3 points, 7.1 rebounds and 1.5 assists in 25.1 minutes per game... Appeared in 11 EuroLeague games, averaging 9.8 points and 6.5 rebounds per game... 2012-13: Played with Canik Belediyesi in the TKBL (Turkey)... Appeared in 14 games, averaging 11.9 points, 8.2 rebounds and 1.6 assists in 33.1 minutes per game... 2011-12: Played her second season with Familia Schio in the Italian league, appearing in 29 A1 league games and 18 EuroLeague games... Averaged 9.0 points, 6.0 rebounds and 1.5 assists in A1 League play... Averaged 8.6 points on 54.0% shooting in EuroLeague play... 2010-11: Spent her first season with Familia Schio in the Italian league, averaging 10.2 points and 8.4 rebounds in 29 A1 league games... Appeared in 13 EuroLeague games, averaging 9.8 points and 8.2 rebounds per game... 2009-10: Played with Sparta&K MR in the Russian League, appearing in 13 Rusian league games, averaging 8.1 points and 4.2 rebounds per game... Appeared in all 16 EuroLeague games for Sparta&K, helping lead the team to the EuroLeague title... Averaged 11.0 points and 6.4 rebounds in 25.8 minutes per game... 2008-09: Appeared in 33 games for CSKA in the Russian League, averaging 8.5

points, 5.3 rebounds and 1.3 assists in 23.9 minutes per game... 2007-08: Played nine EuroLeague games with Good Angels Kosice (Slovakia)... Averaged 16.2 points, 8.1 rebounds and 1.0 assists in 34.1 minutes per game... 2006-07: Appeared in 10 EuroCup games with Good Angels Kosice (Slovakia)... Averaged 16.2 points, 10.6 rebounds and 3.3 assists in 34.6 minutes per game.

#### College

Graduated averaging 14.6 ppg and 9.7 rpg, as the school's career field goal percentage shooter (.580) and blocked shots leader (200)... Became the 10th Big Ten player to register more than 1,000 career points (1,835) and 1,000 career rebounds (1,217)... Earned Kodak All-American honors twice... Finalist for the 2005 Wooden Award, Naismith Award and Wade Trophy, named to the 2005 Associated Press All-America Second Team... Was selected as a member of the 2004 Final Four All-Tournament Team after setting an NCAA Tournament record with 75 rebounds... Honored with selections to the All-Big Ten First Team three times... Selected as the 2002 Big Ten Freshman of the Year, the first Gopher to earn the award.

#### Personal

Daughter of Terry and the late Bonnie McCarville... Has an older sister and three older brothers... Nicknames are "J-Mac" and "Nelly"... Majored in history... Grew up on a farm in Steven Points, WI and did not play on a basketball team until eighth grade... Favorite TV shows are The Simpsons and Family Guy... Has a mini pinscher named Loki... Plans to return to the farmlands of Wisconsin when her playing days are over... If she could have a super power. It would be to fiv or be invisible.

SCHEDULE

TABLE OF CONTENTS

2014 ROSTER

#### PLAYERS

Augustus

Brunson

Dantas Liston

McCarville

L. Moore

M. Moore Peters

A. Taylor

Whalen

White Wright

Additional Rights

ADMINISTRATION

MEDIA

2013 SEASON

2013 PLAYOFFS

HISTORY

RECORDS PLAYOFFS

PRESEASON

**OPPONENTS** 

**WNBA** 



## Lindsey Moore GUARD · #00 · HT5-8 · WT 148

**COLLEGE** Nebraska '13

**EXPERIENCE** WNBA - 1 year

BIRTHDATE June 3, 1991

**BIRTHPLACE** Covington, Wash.

DRAFTED 2013 Draft 1st Round / 12th Overall (Minnesota)

**ACQUIRED** 2013 WNBA Draft

SCHEDULE

TABLE OF CONTENTS

2014 ROSTER

#### **PLAYERS**

Augustus

Brunson

Dantas Liston

McCarville

L. Moore

M. Moore

Peters

A. Taylor

Whalen

White Wright

Additional Rights

ADMINISTRATION

MEDIA

2013 SEASON

2013 PLAYOFFS

HISTORY

**RECORDS** 

**PLAYOFFS** 

**PRESEASON** 

**OPPONENTS** 

**WNBA** 

**COMMUNITY** 

#### NOTABLE

• WNBA Champion (2013)

#### CAREER HIGHS

MINUTES: July 2, 2013 at Los Angeles

FGM: 2 (2x), MR: Sept. 12, 2013 at Los Angeles FGA: 5, Sept. 12, 2013 at Los Angeles

**3-FGM:** 1 (3x) ,MR: Sept. 12, 2013 at Los Angeles

**3-FGA:** 3, June 6, 2013 vs. Phoenix **FTM:** 2, June 6, 2013 vs. Phoenix

**FTA:** 2 (2x), MR: June 21, 2013 at Los Angeles

OFF REBS: 0

**DEF REBS:** 3 Sept. 12, 2013 at Los Angeles **REBOUNDS:** Sept. 12, 2013 at Los Angeles

ASSISTS: 3 (3x), MR: Sept. 12, 2013 at Los Angeles STEALS: 1 (3x), MR: Sept. 12, 2013 at Los Angeles

BLOCKS: 0

**POINTS:** 5 (2x), MR: Sept. 12, 2013 at Los Angeles



23



#### **Lindsey Moore** GUARD · #00 · HT 5-8 · WT 148

**WNBA STATS** 

Field Goals 3-Point FG Free Throws Rebounds YEAR G-GS MIN FG **FGA** PCT FG FGA PCT FT FTA **PCT OFF** DEF TOT **AST** STL TO **BLK PTS** PPG 13/MIN 23-0 130 31 .250 3 12 .250 3 .750 0 13 13 24 3 12 0 22 1.0 **TOTALS** 23-0 130 8 31 .250 3 12 .250 3 .750 0 13 13 24 3 12 0 22 1.0

**SCHEDULE** 

TABLE OF CONTENTS

2014 ROSTER

#### **PLAYERS**

Augustus

Brunson

**Dantas** Liston

McCarville

L. Moore

M. Moore

Peters

A. Taylor

Whalen

White Wright

**Additional Rights** 

**ADMINISTRATION** 

**MEDIA** 

2013 SEASON

2013 PLAYOFFS

**HISTORY** 

**RECORDS** 

**PLAYOFFS** 

**PRESEASON** 

**OPPONENTS** 

**WNBA** 

**COMMUNITY** 

#### **PLAYOFFS**

			F	ield Goa	als	3	3-Point FG			Free Throws Rebo				unds								
YEAR	G-GS	MIN	FG	FGA	PCT	FG	FGA	PCT	FT	FTA	PCT	<b>OFF</b>	DEF	TOT	AST	STL	TO	BLK	PTS	PPG		
13/MIN	6-0	37	1	6	.167	0	2	.000	0	0	.000	0	2	2	7	2	4	1	4	0.3		
TOTALS	6-0	37	1	6	.167	0	2	.000	0	0	.000	0	2	2	7	2	4	1	4	0.3		







# Lindsey Moore GUARD · #00 · HT5-8 · WT 148

#### **Career Transactions**

Selected by Minnesota in the 1st round (12th overall) of the 2013 WNBA Draft.

#### **WNBA Career Capsule**

2013: Concluded her rookie WNBA campaign having played in 23 games, drawing nine DNP-CDs... Averaged 1.0 ppg and 1.0 apg in 5.7 mpg, shooting 25.8% from the floor; her playing time jumped to 14.3 mpg over the final three contests... Notched season highs in points (five), rebounds (three) and assists (three) Sept. 12 at Los Angeles; the minute total (16:40) is her second-highest of the year... Totaled 14 assists in her final seven outings (8.8 ast/40) and finished the year with an ast/T0 ratio of 2.00-to-1 (24 ast/12 T0s)... Sank her first three-pointer Aug. 18 vs. New York... Chipped in five points June 21 at Los Angeles, logging a season-best 21:26.

#### **Playoffs**

2013: Appeared in six of Minnesota's seven playoff games as the Lynx won the 2013 WNBA Championship.

#### **Overseas**

2013-14: Played just eight games with La Spezia in Italy...averaged 15.0 points, 4.6 rebounds and 2.0 assists.

#### College

2012-13: One of the nation's top point guards, Lindsey Moore played more minutes (4,360), started more games (132), and won more games (94) than any other Husker in history... A 2013 Nancy Lieberman Award finalist, Moore also earned AP honorable-mention All-America accolades... she was also a preseason candidate for the Wade, Naismith and Wooden national player-of-the-year awards... As a senior, Moore led Nebraska to its second NCAA Sweet 16 by averaging 15.1 points, 3.6 rebounds, 5.7 assists and 1.8 steals... She tied NU's season record with 195 assists while becoming the Huskers' career assist leader with 699... She finished 11th in scoring (1,673), ninth in steals (207) and fourth in career three-pointers (173) at Nebraska... Moore ranked among the top 15 players in the Big Ten in seven categories in 2012-13, including No. 1 in assist-toturnover ratio (2.14-to-1)... She ranked in the top 10 in field goal, three-point field goal and free throw percentage... Recorded her fifth career double-double with 20 points and 10 assists in NU's second-round win at No. 9 Texas A&M March 25... In the 2013 NCAA Tournament, Moore averaged 14.7 points, 5.3 rebounds and 7.7 assists... Moore, whose five career double-doubles included the only triple-double in school history, finishes her career with 25 20-point games, including a pair of 30-point efforts... 2011-12: As a junior, Moore was a member of the Naismith Midseason 32, before earning a spot on the Big Ten All-Tournament Team... She was also a second-team All-Big Ten choice... She ranked No. 2 in the Big Ten in assists (5.1 apg), No. 5 in steals (2.2 spg) and No. 7 in the conference in scoring (15.7 ppg)... 2010-11: Moore earned honorable-mention All-Big 12 honors as a sophomore in 2010-11 after averaging 14.1 points, 3.8 rebounds and a team-leading 5.9 assists per game... She hit 49 three-pointers (.343... She was even better in Big 12 play, averaging 17.0 points, 3.9 rebounds and 5.9 assists... She scored a career-high 33 points against Kansas on Feb. 26, 2011... Moore also produced the first triple-double in school history with 12 points, a career-high 10 rebounds and a career-highmatching 11 assists on Jan. 2, 2011... 2009-10: As a freshman, she helped NU to a 32-2 record, advancing to the school's first NCAA Sweet 16... She earned Big 12 AllFreshman honors while helping the Huskers to the Big 12 regular-season title... She became the first freshman point guard in NCAA history to start every game for a team with an unbeaten regular season... She averaged 6.0 points, 2.1 rebounds and 4.5 assists in 2009-10.

#### Personal

Lindsey is the daughter of Rich and Amy Moore and was born June 3, 1991. She has two older sisters, Chelsea and Erin... Moore majored in communication studies at Nebraska, and during the summer of 2012 she worked as a student-assistant in the Nebraska Media Relations Office... she was a three-time selection to the Big 12 Commissioner's Honor Roll... Favorite color is lime green... Jason Kidd is Lindsey's idol... favorite holiday is Fourth of July... favorite foods are teriyaki and barbeque... favorite Disney movie is "The Little Mermaid"

## SCHEDULE

TABLE OF CONTENTS

## 2014 ROSTER PLAYERS

Augustus

Brunson

Dantas

Liston McCarville

L. Moore

M. Moore

Peters

A. Taylor

Whalen

White Wright

Additional Rights

**ADMINISTRATION** 

MEDIA

2013 SEASON

2013 PLAYOFFS

HISTORY

RECORDS

PLAYOFFS

PRESEASON

**OPPONENTS** 

**WNBA** 



## Maya Moore

FORWARD . #23 · HT 6-0 · WT 176

**COLLEGE** Connecticut '11

**EXPERIENCE** WNBA - 3 years

BIRTHDATE June 11, 1989

**BIRTHPLACE** Jefferson City, Mo.

HIGH SCHOOL Collins Hill High School (Suwanee, Ga.)

DRAFTED 2011 1st Round / 1st Overall (Minnesota)

**ACQUIRED** 2011 WNBA Draft

**SCHEDULE** 

TABLE OF CONTENTS

2014 ROSTER

#### **PLAYERS**

Augustus

Brunson

**Dantas** 

Liston McCarville

L. Moore

M. Moore

Peters

A. Taylor

Whalen White

Wright

**Additional Rights** 

ADMINISTRATION

**MEDIA** 

2013 SEASON

2013 PLAYOFFS

**HISTORY** 

**RECORDS** 

**PLAYOFFS** 

**PRESEASON** 

**OPPONENTS** 

**WNBA** 

**COMMUNITY** 

#### **NOTABLE**

- •WNBA Champion (2013, 2011)
- 2013 WNBA Finals MVP
- All-WNBA First Team selection (2013)
- All-WNBA Second Team selection (2012)
- Olympic gold medalist (2012)
- WNBA All-Star (2013, 2011)
- WNBA Player of the Week (2013- 3 2012 2)
- WBBA Player of the Month (2013 -2)
- Matched WNBA record with five three-pointers in a quarter (Sept. 17, 2012)
- 2011 WNBA Rookie of the Year
- First overall pick in 2011 WNBA Draft

#### **CAREER HIGHS**

**BLOCKS:** 

**MINUTES:** 42, Sept. 7, 2012 vs. Atlanta (20T) FGM: 15, Aug. 24, 2013 vs. Indiana FGA: 21, Aug. 24, 2013 vs. Indiana

3-FGM: 6 (4x), MR: Aug. 18, 2013 vs. New York 3-FGA: (2x) MR: Sept. 11, 2012 at Chicago FTM: 11, July 12, 2012 vs. Tulsa

FTA: 12, July 12, 2012 vs. Tulsa **OFF REBS:** 7, June 19, 2013 at Phoenix

**DEF REBS:** 10, (2x) MR: Sept. 14, 2013 vs. Chicago

**REBOUNDS:** 16, June 19, 2013 at Phoenix **ASSISTS:** 8, Aug. 31, 2012 vs. Tulsa STEALS: 7, Sept. 4, 2012 vs. Los Angeles

3 (2x), MR: Aug. 18, 2013 vs. New York **POINTS:** 35, Aug. 24, 2013 vs. Indiana





# — Maya Moore — FORWARD · #23 · HT 6-0 · WT 176

			F	Field Goa	als	3	3-Point I	FG	Fre	ee Thro	)WS		Rebound	ds						
YEAR	G-GS	MIN	FG	FGA	PCT	FG	FGA	PCT	FT	FTA	PCT	<b>OFF</b>	DEF	TOT	AST	STL	TO	BLK	PTS	PPG
11/MIN	34-34	951	164	374	.439	58	157	.369	63	80	.787	57	100	157	90	48	50	16	449	13.2
12/MIN	34-34	1,011	199	428	.465	73	188	.388	87	99	.879	71	134	205	124	50	62	22	558	16.4
13/MIN	34-34	1,068	233	458	.509	72	159	.453	90	102	.882	59	151	210	101	59	57	33	628	18.5
TOTALS	102-102	3.030	596	1.260	.473	203	504	.403	240	281	.854	187	385	572	315	157	169	71	1.635	16.0

#### 2014 ROSTER **PLAYERS**

TABLE OF CONTENTS

**SCHEDULE** 

Augustus

Brunson

**Dantas** 

Liston

McCarville L. Moore

M. Moore

Peters

A. Taylor

Whalen

White Wright

**Additional Rights** 

**ADMINISTRATION** 

**MEDIA** 

2013 SEASON

2013 PLAYOFFS

**HISTORY** 

**RECORDS** 

**PLAYOFFS** 

**PRESEASON** 

**OPPONENTS** 

**WNBA** 

**COMMUNITY** 

#### **PLAYOFFS**

			F	ield Goa	als	3	3-Point I	-G	Free Throws				Rebound							
YEAR	G-GS	MIN	FG	FGA	PCT	FG	FGA	PCT	FT	FTA	PCT	OFF	DEF	TOT	AST	STL	TO	BLK	PTS	PPG
11/MIN	8-8	223	38	83	.458	14	35	.400	20	29	.690	19	28	47	18	8	15	5	110	13.8
12/MIN	9-9	297	51	119	.429	26	60	.433	21	23	.913	19	28	47	25	9	15	5	149	16.6
13/MIN	7-7	229	52	98	.531	12	30	.400	30	34	.882	13	24	37	19	11	10	3	146	20.9
TOTALS	24-24	749	141	300	.470	24	125	.416	71	86	.826	51	80	131	62	28	10	13	405	16.9







SCHEDULE

TABLE OF CONTENTS
2014 ROSTER

#### PLAYERS

Augustus

Brunson

Dantas

Liston

McCarville

L. Moore

M. Moore

Peters

A. Taylor Whalen

White Wright

Additional Rights

**ADMINISTRATION** 

MEDIA

2013 SEASON

2013 PLAYOFFS

HISTORY

RECORDS

PLAYOFFS

PRESEASON

OPPONENTS

**WNBA** 

COMMUNITY

## - Maya Moore

FORWARD . #23 · HT 6-0 · WT 176

#### Career Transactions

Selected by Minnesota in the 1st round (1st overall) of the 2011 WNBA Draft... Signed on Apr. 14, 2011.

#### **WNBA Career Capsule**

2013: Ended her third season with the Lynx on a high note after being named the WNBA's Western Conference Player of the Month for both August and September... They're the first such honors of her career; she also garnered Player of the Week accolades on three occasions (Aug. 12, Aug. 26, Sept. 16)... Started all 34 contests, running her career total to 102 consecutive games played... Registered career highs in eight of the nine major statistical categories -- and finished among the league's top 20 in each -- highlighted by placing 3rd in the WNBA in scoring (18.5 ppg)... Also ranked 6th in steals (1.74 spg), 12th in blocks (0.97 bpg), 15th in rebounds (6.2 rpg), 17th in assists (3.0) and 8th in minutes (31.4 mpg)... Shot 50.9% from the field (good for 10th), 88.2% from the FT line (7th) and a franchise-record 45.3% from three-point range to break Svetlana Abrosimova's previous club mark (44.6% in 2007)... Drilled 72 treys overall, becoming the first player in WNBA history to lead the league in both three-pointers made and three-point accuracy in the same season... Picked off a season-high five steals Sept. 10 at Seattle, one of nine times she swiped 3+... Scored 25 of her 30 points in the 1st half Aug. 31 vs. Seattle: it's her second career 30+ effort... Poured in a career-high 35 points Aug. 24 vs. Indiana, joining Katie Smith and Seimone Augustus as the only players in Lynx history to score 35+... Netted 26 points, 10 rebounds and six assists Aug. 6 at San Antonio, one of four double-doubles this year (11 career)... Started the 2013 WNBA All-Star Game on July 27 in Connecticut, tallying 14 points... Pulled in a career-high 16 rebounds June 19 at Phoenix, part of the first 25+ point/15+ board effort in club history... Also had 26 points; it was the second time this year (fifth career) she led the Lynx across the board (pts/reb/ast). 2012: Concluded her second year in the WNBA as the Lynx' only player to start all 34 contests... Increased her averages and percentages in all nine major categories from her 2011 Rookie of the Year campaign, and joined Tamika Catchings as the only players to rank among the league's top 30 in every one... Tallied 16.4 ppg (11th), 6.0 rpg (14th), 3.6 apg (14th) and 1.47 spg (16th) while logging a team-high 29.7 mpg... Boosted that to 19.4 ppg, 7.5 rpg, 4.1 apg and 1.65 spg in 31.6 mpg over the final 17 games... Shot 46.5% from the floor, 38.8% from beyond the arc and 87.9% (4th in the WNBA) from the FT line; her 73 treys made are the most by any Lynx player since Katie Smith had 78 in 2003... Collected six double-doubles; she was Minnesota's leading scorer 16 times, top rebounder six times and leader in assists on seven occasions... Scored her 1000th career point in the Sept. 23 finale at San Antonio... Tallied a career-high 29 points Sept. 17 vs. Indiana, matching a WNBA record by hitting five treys in the 3rd quarter... The Sept. 14 outing at Indiana was the third time she led the Lynx across the board (pts/reb/ast)... Named Western Conference Player of the Week twice (Aug. 20, Sept. 10)... Scored 19 of her 23 points after intermission Sept. 7 vs. Atlanta, adding a career-best 12 rebounds in a career-high 41:47... Her seven steals Sept. 4 vs. Los Angeles tied the franchise record: she handed out a career-high eight assists Aug. 31 vs. Tulsa... Scored 28 points July 12 vs. Tulsa, including a club-record 19 in the 2nd quarter; her 11-for-12 effort from the FT line marked career highs in both categories... Swiped five steals June 23 vs. Chicago, and poured in 26 points June 9 at Tulsa, the first of nine 20+ outings... 2011: Started all 34 games during her first season in Minnesota, the WNBA's only rookie to accomplish that feat... Collected 13.2 ppg, 4.6 rpg and 2.6 apg while playing 28.0 mpg; she also ranked 12th in the WNBA in steals (1.41 spg)... Shot 43.9% from the field, 36.9% (58-for-157) from three-point range and 78.8% from the FT line; her accuracy climbed to 49.0% (71-for-145) -- 45.5% (30-for-66) from beyond the arc -- over the final 14 games... Was the Lynx' top scorer seven times, with 23 double-figure nights and five 20+ outings... Scored a game-high 19 points Sept. 4 at New York, one of seven times she led... Named the WNBA's Rookie of the Month for both July and August... Registered her first career double-double Aug. 28 at San Antonio, totaling 19 points and a season-high 12 rebounds... Pumped in a season-high 28 points Aug. 9 at Phoenix; she tied Tamika Catchings' WNBA record by shooting 6-for-6 from beyond the arc... Also swiped five steals at Phoenix. a team season best... Played a season-high 34:51 Aug. 2 vs. Phoenix... Started the 2011 WNBA All-Star Game on July 23 in San Antonio, totaling 10 points and three assists... Dealt a season-high six assists July 29 vs. Seattle, and had nine rebounds July 16 vs. Seattle; Minnesota went 11-0 when she grabbed 6+ boards... Netted 26 points July 9 vs. Connecticut; her six three-pointers were one short of Katie Smith's club singlegame record (at Seattle, June 14, 2003)... Named the 2011 winner of the Honda-Broderick Cup on June 27, the second straight year she's been honored.

#### Playoffs

2013: Led the Lynx to the second WNBA Championship in franchise history, averaging a team-best 20.9 points per game in seven postseason games... was named the 2013 WNBA Finals MVP after averaging 20.0 ppg as the Lynx swept the Atlanta Dream to win the championship... 2012: Averaged 16.6 points, 5.2 rebounds and 2.8 assists in nine postseason games... Shot 43.3% from three-point range and 91.3% from the free-throw line... Scored 20+ points four times in the postseason, including a postseason-high 23 against Indiana in Game 2 of the WNBA Finals... 2011: In her first postseason appearance, averaged 13.8 points and 5.9 rebounds per game as the Lynx won the 2011 WNBA Championship... Started all eight contests, reaching double-figures

scoring in seven games, including scoring 20+ points once... Drained six-of-eight three pointers in game two of the Western Conference Finals to lead the Lynx to their first ever WNBA Finals appearances.

#### International

2012: Earned a gold medal at the 2012 Summer Olympics in London; she averaged 9.0 ppg (46.4%) and 5.6 rpg in eight games (five starts) for Team USA... 2011: Participated in the USA Basketball Women's National Team May Training Camp in Las Vegas... The lone collegiate player on the 2010 Gold Medal Winning United States FIBA World Championship Team... Extensive history with USA Basketball began in 2006 when she captured the Gold Medal at the FIBA Americas U18 Tournament... Also won Gold at the 2009 World University Games and the 2007 FIBA U19 World Championships.

#### Overseas

2013-14: Won a second straight WCBA (China) championship with the Shanxi Flame... Averaged 39.3 points, 11.8 rebounds, 4.8 assists, 4.3 steals in 31 games... Scored a season high 57 points on Dec. 28 against Bayi... Scored 40 or more points 17 times...Pulled down a season high 21 rebounds on Feb. 22 against Zhejiang... 2012-13: Won the WCBA (China) championship with the Shanxi Flame in their first year of existence... Averaged 38.7 points, 12.6 rebounds, 4.5 assists, 3.6 steals in 28 games... Scored 60 points with 13 rebounds on Nov. 10 against Yunnan... Topped the 50-point mark four times during the winter... Recorded a triple double on Feb. 2 in the WCBA Finals, scoring 43 points, grabbing 12 rebounds and dishing out 11 assists... 2011-12: Spent her first winter overseas playing with Ros Casares Valencia in the Spainish LFB... Appeared in 10 games with Ros Casares during EuroLeague play, averaging 12.7 points and 6.2 rebounds per game... Shot 44.8 percent in the field, including 91.7 percent from the free-throw line... Won the EuroLeague title, defeating Rivas Ecopolis 2-0 in the finals... Appeared in 20 games with Ros Casares during LFB play... Averaged 13.1 points, 4.2 rebounds and 3.1 assists in 22.5 minutes per game... Shot 50.0 percent from the floor and 45.3 percent from three-point range during LFB play... Went undefeated in Spanish League play, including defeating Perfumerias Avenida Salamanca for the Spanish League title.

#### College

UConn's career scoring leaders with a total of 3.036 points - surpassing Tina Charles' total of 2.346 on Dec. 5, 2010... Trophy case includes three Wade Trophy Awards (given annually to the nation's best player), two Wooden and Naismith Awards and two National Championship trophies... Became just the second player in NCAA history to be named an All-American four times... Captained the UConn women to an astounding 90 consecutive victories - a total that broke the NCAA record for consecutive wins without a loss... Finished career an incredible 150-4, setting the all-time NCAA mark for career wins - male or female... Shot over 50.0 percent from the floor in each of her four seasons with Connecticut and made 311 three-pointers over her career – second most in school history... Scored at least 20 points 76 times and 30 or more points 12 times in her career... Honored as the 2010 CoSIDA Academic All-American of the Year and as the 2010 BIG EAST Scholar-Athlete of the Year... Moore was also honored as a CoSIDA Academic All-American in 2008-09... Became only the second freshman all-time to be honored as an AP First Team pick in 2007-08... Named to the 2009 WBCA Classic All-Tournament Team as a junior... Honored as the Most Outstanding Player of the 2010 NCAA Tournament and selected to the All-NCAA Tournament Team in 2009... Named Most Outstanding Player of the 2010 NCAA Dayton Regional and of the 2009 NCAA Trenton Regional... Broke the UConn singleseason scoring record with her total of 754 points as a sophomore - besting Kara Wolters' previous record total (694)... A multi-dimensional player who can play any position on the floor... Named 2007-08, 2008-2009 and 2010-11 BIG EAST Player of the Year... Moore was the first freshman ever to be named BIG EAST Player of the Year in 2007-08... 2009 BIG EAST Tournament Most Outstanding Player... Has 50 doubledoubles... Has registered double-figure points in 149 of 154 career games... Became the fastest player to reach the 2,000-point milestone in UConn history and the first junior to do so with 16 points vs. Syracuse (3/7/10)... Became the fastest player to reach the 1.000-point milestone in UConn history, doing so in her 55th career game with 40 points vs. Syracuse (1/17/09), besting previous record of 63 games held by Svetlana Abrosimova... Set UConn and BIG EAST single-game records with 10 three-point field goals vs. Syracuse (1/17/09)... Owns BIG EAST Freshman scoring record with 678 points besting Tamara James (Miami, Fla.) previous BIG EAST freshman record total of 650... The consensus 2007 National High School Player of the Year... Earned the Naismith following both her junior and senior prep seasons, becoming only the second two-time winner of the award... Named as the 2008 Atlanta Sports Awards High School Athlete of the Year... Graduated from high school with a 4.0 grade point average... Two-time McDonald's All-America selection.

#### Personal

Born on June 11, 1989 in Jefferson City, Mo.... The daughter of Mike Dabney, a guard on the Rutgers University men's basketball team that reached the final four 1976, and Kathryn Moore... A Sports Media major at Connecticut... Had her first exposure to basketball at the age of three when mother, Kathryn, mounted a hoop on the back door of their apartment to prevent her from running around the apartment.



#### **Devereaux Peters**

FORWARD · #14 · HT 6-2 · WT 170

**COLLEGE** Notre Dame '12

**EXPERIENCE** WNBA - 2 years

**BIRTHDATE** October 8, 1989

**BIRTHPLACE** Chicago

HIGH SCHOOL Fenwick High School (Oack Park, III.)

DRAFTED 2012 1st Round / 3rd Overall (Minnesota)

**ACQUIRED** 2012 WNBA Draft

2014 ROSTER

TABLE OF CONTENTS

SCHEDULE

PLAYERS

Augustus Brunson

Dantas

Liston McCarville

Wicour villo

L. Moore

M. Moore Peters

. \_ .

A. Taylor Whalen

White

Wright

Additional Rights

**MEDIA** 

ADMINISTRATION

ADMINISTRATIO

2013 SEASON

2013 PLAYOFFS

**HISTORY** 

**RECORDS** 

**PLAYOFFS** 

PRESEASON

. ........

**OPPONENTS** 

WNBA

COMMUNITY

#### **NOTABLE**

- WNBA Champion (2013)
- Third overall pick in the 2012 WNBA Draft
- Led all rookies in field goal percentage (56.0%)

#### CAREER HIGHS

**MINUTES:** 44, Aug. 11, 2013 at Chicago

**FGM:** 6 (3x), MR: June 28, 2013 vs. Los Angeles

FGA: June 28, 2013 vs. Los Angeles

3-FGM: N/A 3-FGA: N/A

FTM: 6, June 21, 2012 vs. New York FTA: 8, June 6, 2012 vs. Seattle

 OFF REBS:
 6 (2x), MR: June 28, 2013 vs. Los Angeles

 DEF REBS:
 8 (2x), MR: Sept. 20, 2012 at Los Angeles

 REBOUNDS:
 13, Sept. 20, 2012 at Los Angeles

ASSISTS: 6, Sept. 21, 2012 at Phoenix STEALS: 3, Aug. 31, 2013 vs. Seattle

BLOCKS: 4 (2x), MR: July 19, 2013 at San Antonio

**POINTS:** 18, June 21, 2012 vs. New York





#### **Devereaux Peters**

FORWARD - #14 - HT 6-2 - WT 170

#### **WNBA STATS**

			Field Goals			3-Point FG			Free Throws			Rebounds								
YEAR	G-GS	MIN	FG	FGA	PCT	FG	FGA	PCT	FT	FTA	PCT	OFF	DEF	TOT	AST	STL	TO	BLK	PTS	PPG
12/MIN	30-2	424	61	109	.560	0	0		36	51	.706	44	69	113	33	14	39	23	158	5.3
13/MIN	34-2	631	59	149	.396	0	0		23	27	.756	52	104	156	37	24	30	34	141	4.1
TOTALS	64-4	1.055	120	258	.465	0	0		59	78	.756	96	173	269	70	38	69	57	130	4.7

## SCHEDULE

TABLE OF CONTENTS

2014 ROSTER

#### **PLAYERS**

Augustus

Brunson

**Dantas** 

Liston

#### McCarville

L. Moore

M. Moore

Peters

#### . - .

A. Taylor

Whalen

White

Wright

Additional Rights

**ADMINISTRATION** 

MEDIA

2013 SEASON

2013 PLAYOFFS

HISTORY

**RECORDS** 

**PLAYOFFS** 

**PRESEASON** 

**OPPONENTS** 

**WNBA** 

**COMMUNITY** 

#### **PLAYOFFS**

			rieia Goals			3-Point FG			Free Inrows				Rebound	JS						
YEAR	G-GS	MIN	FG	FGA	PCT	FG	FGA	PCT	FT	FTA	PCT	<b>OFF</b>	DEF	TOT	AST	STL	TO	BLK	PTS	PPG
12/MIN	9-0	62	5	12	.417	0	1	.000	2	3	.667	5	11	16	3	4	6	5	12	1.3
13/MIN	7-0	115	13	24	.524	13	24	.542	0	0		8	17	25	7	7	6	7	27	3.9
TOTALS	10-0	177	18	36	.500	0	1	.000	3	5	.600	13	28	41	10	11	12	12	39	2.4







## Devereaux Peters FORWARD - #14 - HT 6-2 - WT 170

#### Career Transactions

Drafted by Minnesota in the 1st round (3rd overall) of the 2012 WNBA Draft... Signed on April 29, 2012.

#### **WNBA Career Capsule**

2013: Wrapped up her second season in the WNBA by playing in all 34 games... Started the Aug. 11-16 contests, running her career total to four; her 83:41 of playing time in that span is the second-highest twogame haul in club history... Averaged 4.1 ppg and a career-best 4.6 rpg in 18.6 mpg; she ranked 11th in the league and tops on Minnesota in blocks (1.00 bpg)... Shot 39.6% from the floor and 85.2% from the FT line... Grabbed a game- and season-high 10 rebounds Sept. 7 at Seattle, the fifth time she led the Lynx... Averaged 6.6 rpg over her final seven contests (13.4 per 40); she'd grabbed 6.4 reb/40 in the prior 16 games... Led the Lynx with eight rebounds Aug. 16 vs. Tulsa, adding a season-high five assists... Logged a career-high 44:49 at Chicago on Aug. 11, the most by any Lynx player since Katie Smith in 2001... Added 13 points July 19 at San Antonio, her second double-digit scoring night; the four blocks tied her career high and were a team season best... Pulled in 10 rebounds July 7 vs. Phoenix and scored a season-high 14 points June 28 vs. Los Angeles. 2012: Finished her rookie WNBA season by appearing in 30 games, missing three (July 7-12) due to a broken left hand suffered July 5 at Los Angeles... Averaged 5.3 ppg and 3.8 rpg while logging 14.1 mpg; she led all rookies in FG accuracy (56.0%) and shot 70.6% from the FT line... Reached double figures in three of the final five contests (seven total), averaging 10.4 ppg (57.4%), 9.0 rpg and 2.00 bpg in 28.6 mpg in those five... Made her first start of the year Sept. 21 at Phoenix, leading the Lynx in rebounds and assists (a season-high six); her four blocks match a team season high... Collected her first double-double (17 points/13 rebounds) on Sept. 20 at Los Angeles; the rebound total equals the most by any Lynx player aside from Rebekkah Brunson since 2008... Dealt 23 assists after the Olympic break (4.1 per 40), and shot 62.5% (25-for-40) from the floor in her final seven contests... Hauled down nine rebounds July 1 at San Antonio, and tallied a season-high 18 points June 21 vs. New York... Committed five TOs June 23 vs. Chicago... Added 14 points and four assists June 6 vs. Seattle.

#### **Plavoffs**

2013:Appeared in all seven games for the Lynx, averaging 3.9 points and 3.4 rebounds per game as the Lynx won the 2013 WNBA Championship. 2012: Appeared in all nine games for the Lynx, averaging 1.3 points and 1.8 rebounds in 6.9 minutes per game.

#### International

2011: Made USA Basketball debut in summer of 2011 with USA World University Games Team, helping pace the United States to a 6-0 record and the gold medal at World University Games in Shenzhen, China... Had an impressive showing as the leading American scorer off the bench (and fourth overall) with 10.0 points per game... Fourth on the team in rebounding (5.3 rpg.), and ranked among the top 10 in the entire tournament in field goal percentage (fifth at .560, second-best on team) and blocked shots (ninth with team-high 1.0 bog).

#### **Overseas**

2013-14: Played for Dynamo-Guvd Novosibirsk in Russia...Appeared in 24 Premier League games where she averaged 13.9 points, 8 rebounds and 1.5 assists per game...Played in six EuroCup games, averaging 14.3 points and 7.3 rebounds per game...Finished 9th in league in scoring average (13.2 ppg)... 2012-13: Appeared in seven games for Gesam Gas Lucca in LegA (Italy), averaging 10.9 points and 9.1 rebounds per game... Averaged 2.4 steals and 0.9 blocks per game.

#### College

Only fourth player in last 10 years (2001-02 through 2011-12) to have multiple seasons with 60 blocks, 60 steals and 60 assists, joining Tennessee's Candace Parker (2006-07 and 2007-08), Minnesota's Janel McCarville (2003-04 and 2004-05) and Appalachian State's Anna Freeman (2009-10 and 2011-12)... First Fighting Irish player to register 1,000 points, 500 rebounds, 200 blocks, 200 steals and 200 assists in her career... Appears in the top 10 on five of Notre Dame's career statistical lists — blocked shots (2nd - 227), rebounds (5th - 937), field goal percentage (7th - .550), steals (9th - 222) and double-doubles (9th - 23)... Stands 17th in school history with 1,319 career points... 2011-12: Only player in country (and just the second in the past decade) to register 75 blocks, 75 steals and 75 assists in a single season — other to accomplish that was Tennessee's Candace Parker in 2007-08 (Duquesne's Damian Saunders was only men's player to have a 75-75-75 season in last 10 years, doing so in 2009-10)... Her 363 total rebounds are second-most for one season in school history (368 by Katryna Gaither in 1996-97)... Only BIG EAST player to rank among

top 10 in conference in the three major defensive categories this season — first in rebounding/42nd in nation (9.3 rpg.) third in blocked shots/40th in nation (2.0 bpg) and 10th in steals (2.0 spg)... Registered four games with 15 points & 15 rebounds and seven 15-rebound games (both tying school records first set in 1977-78)... 2010-11: Ranked third on team in scoring (career-high 11.9 ppg) and tops in rebounding (7.5 rpg), blocks (1.7 bpg; 68 total), field goal percentage (.593; fifth in nation) and double-doubles (career-high 10; most by ND player since 2003-04)... Fourth in steals (1.7 spg.; 66 total)... Only player in the nation with 65 blocks and 65 steals on the season... Joined Connecticut's Maya Moore as the only players to rank in top 15 in BIG EAST in three major defensive categories of rebounds, blocks and steals... 2009-10: Got late start to season while finishing rehabilitation protocol from her second knee surgery... Played in 25 games... Logged 6.7 points per game... Ranked second on team in rebounding (5.6 rpg) and led team in blocks (1.2 bpg)... 2008-09: Appeared in three games (one start), averaging 7.3 points and 4.3 rebounds per game with .688 field goal percentage and six blocks (2.0 per game)... Injured left knee at Boston College, later diagnosed as seasonending torn anterior cruciate ligament (ACL)... Played in less than 30 percent of team's games and thus did not lose a year of athletic eligibility... Underwent successful two-part corrective surgery in February and May 2009... 2007-08: Saw action in 23 games (two starts), averaging 9.0 points and 5.6 rebounds per game with team-leading 1.96 blocks per game, and .522 field goal percentage... Posted 45 blocks, the third-highest total ever by an Irish freshman... Made college debut vs. Miami (Ohio), coming off the bench to register six points, eight rebounds and game-high five blocks in 15 minutes... Scored 11 points and grabbed five rebounds in 13 minutes vs. No. 15 Pittsburgh on Feb. 10 before suffering left knee injury at 13:44 mark of second half; injury later confirmed to be a season-ending torn anterior cruciate ligament (ACL)... Underwent successful

#### Personal

corrective surgery in April 2008.

Born Oct. 8, 1989, in Chicago... First name pronounced DEV-er-OH... Daughter of Denise Gladden-Peters and R. Delacey Peters, Jr... Uncle, Tom Seabron, was defensive end/linebacker on Michigan football team (1975-78) and later was chosen by San Francisco 49ers in fifth round of 1979 National Football League draft... Received her bachelor's degree in film, television & theater from Notre Dame's College of Arts and Letters in May 2011.

**SCHEDULE** 

TABLE OF CONTENTS

2014 ROSTER
PLAYERS

Augustus

Brunson

**Dantas** 

Liston McCarville

L. Moore

M. Moore

Peters

A. Taylor

Whalen

White Wright

Additional Rights

**ADMINISTRATION** 

MEDIA 2013 SEASON

2013 PLAYOFFS

HISTORY

RECORDS

PLAYOFFS

PRESEASON

**OPPONENTS** 

**WNBA** 



Asia Taylor
FORWARD • #31 • HT 6-1 • WT 165

SCHEDULE

TABLE OF CONTENTS

2014 ROSTER

**PLAYERS** 

Augustus

Brunson

Dantas Liston

McCarville

1110000111111

L. Moore
M. Moore

Peters

A. Taylor

Whalen

White Wright

Additional Rights

**ADMINISTRATION** 

MEDIA

2013 SEASON

2013 PLAYOFFS

**HISTORY** 

**RECORDS** 

**PLAYOFFS** 

**PRESEASON** 

**OPPONENTS** 

WNBA

**COMMUNITY** 

**EXPERIENCE** WNBA - Rookie

**COLLEGE** Louisville '14

**BIRTHDATE** August 22, 1991

**BIRTHPLACE** Columbus, Ohio

**DRAFTED** Drafted by Minnesota in the 3rd round (36th overall) of the 2014 WNBA Draft.

**ACQUIRED** 2014 WNBA Draft

#### **NOTABLE**

- 2014 American Athletic Conference Most Improved Player
- 2014 All-AAC First Team

#### **CAREER TRANSACTIONS**

Drafted by Minnesota in the 3rd round (36th overall) of the 2014 WNBA Draft.

#### COLLEGE

2013-14: Named to the All-American Athletic Conference First Team as well as the conference's Most Improved Player... Played and started in all 38 games for the Cardinal...Second on the team in scoring (10.8 ppg)...Averaged 10.8 points, a team-leading 7.2 rebounds and 2 assists per game...Shot 49.7% from the field and 75.8% from the free throw line... Averaged third-most minutes on the team (23.4 mpg)...Set career highs against Rutgers on Feb. 23 with 25 points and 15 rebounds...Recorded five double-doubles on the season...Posted a career-high three blocked shots against UConn on Feb. 9, 2012-13; Did not play due to injury, received medical redshirt, 2011-12; Saw action in 32 games, starting 20...Led the team in offensive rebounds with 71...Ranked second on the team in total rebounds with 152...Had the fourth best field goal percentage, connecting on 47.9 percent...Set a career-high with four steals against Kentucky...Dished out a career-high four assists against Seton Hall...Collected a career-high 13 rebounds against St. John's...Tied a career-high with two blocks against Providence and Seton Hall...Tied a career-high in free throws made with six against Villanova...Tied a career-high in minutes played (34) against Seton Hall...Scored 14 points and grabbed nine rebounds against Villanova...Recorded doubledoubles against DePaul with 12 points and 10 rebounds and against St. John's with 10 points and 13 rebounds...Finished the year averaging 5.6 points and 4.8 rebounds per game. 2010-11: Saw action in 31 games for the Cardinals, starting in 18...Scored a career-high 16 points against Notre Dame...Knocked down a career-high seven field goals against Notre Dame...Pulled down a career-high 12 rebounds against Gonzaga...Collected a career-high three steals against Notre Dame and Villanova...Scored 10 points and pulled down 12 rebounds against Gonzaga for her first career double-double...Scored double figures against Notre Dame and Gonzaga...Finished the season averaging 3.9 points and 3.3 rebounds per game. 2009-10: Saw action in 31 games, starting in 10 games...Earned a spot in the starting lineup in the month of February... Scored a career-high 14 points against Marquette...Pulled down a career-high eight rebounds against Marquette...Blocked a career-high two shots against Tennessee...Scored in double figures in three games...Dished out a career-high three assists against Old Dominion...Finished the season averaging 4.3 points and 2.6 rebounds per game.

#### DEBCONV

Columbus, Ohio native...Birthdate is Aug. 22, 1991...Mother is Felicia Taylor...Major is sports administration...Second team Division 1 Ohio All-State selection her senior year at Whetstone High School after averaging 29.3 points and 17.1 rebounds a game...Member of Whetstone High School's Hall of Fame...High school's team MVP all four years.





TABLE OF CONTENTS

## **Asia Taylor**

FORWARD · #31 · HT 6-1 · WT 165

#### COLLEGE STATS

		F	ield Go	als	3	-Point i	FG	Fi	ee Thr	ows					
YEAR	G	FG	FGA	PCT	FG	FGA	PCT	FT	FTA	PCT	RPG	APG	BPG	PTS	PPG
2009-10	31	47	130	.344	3	22	.174	40	65	.600	2.6	0.6	0.3	133	4.3
2010-11	37	43	102	.422	1	3	.333	25	53	.640	3.4	0.7	0.1	119	4.1
2011-12	32	68	142	.479	0	0		43	61	.705	4.8	1.0	0.3	180	5.6
2012-13															
2013-14	38	145	292	.497	0	1	.000	119	157	.758	7.2	2.0	0.6	409	10.8
TOTALS	130	303	666	.455	5	28	.179	234	336	.696	2.5	1.1	0.2	841	6.5

PLAYERS

**SCHEDULE** 

2014 ROSTER

Augustus

Brunson

Dantas Liston

McCarville

L. Moore

M. Moore

Peters

A. Taylor

Whalen

White Wright

Additional Rights

**ADMINISTRATION** 

MEDIA

2013 SEASON

2013 PLAYOFFS

**HISTORY** 

**RECORDS** 

**PLAYOFFS** 

**PRESEASON** 

**OPPONENTS** 

**WNBA** 







**Lindsay Whalen** GUARD · #13 · HT5-9 · WT162

**COLLEGE** Minnesota '04

**EXPERIENCE** WNBA - 10 years

**BIRTHDATE** May 9, 1982

**BIRTHPLACE** Hutchinson, Minn.

HIGH SCHOOL Hutchinson High School (Hutchinson, Minn.)

**DRAFTED** 2004 1st Round / 4th Overall (Connecticut)

**ACQUIRED** Trade with Connecticut January 12, 2010

#### **NOTABLE**

- WNBA Champion (2013, 2011)
- All-WNBA First-Team selection (2013, 2011, 2008)
- All-WNBA Second-Team selection (2012)
- Olympic gold medalist (2012)
- WNBA All-Star (2013, 2011, 2006, 2004)
- WNBA Player of the Week (2010 − 1, 2008 − 2, 2007 − 1, 2005 − 1)
- WNBA Peak Performer for assists (2012, 2011, 2008)
- WNBA Player of the Month (August 2011)
- Lynx franchise leader for assists (758)
- Single-season franchise record holder for assists (199)

- One of six players in WNBA history with 3,000 points, 1,000 rebounds and 1,000 assists in a career

#### **CAREER HIGHS**

**MINUTES:** 42, Aug. 7, 2010 at Chicago FGM: 13, July 24, 2007 vs. Detroit FGA: 23, July 11, 2013 at Indiana 3-FGM: 4, July 26, 2005 vs. Indiana 3-FGA: 7, June 6, 2009 vs. Washington FTM: 13, July 13, 2008 at Washington FTA: 16, July 13, 2008 at Washington **OFF REBS:** 6, Sept. 17, 2012 vs. Indiana **DEF REBS:** 10, June 17, 2007 vs. Chicago **REBOUNDS:** 12, June 7, 2009 at New York **ASSISTS:** 14, Sept. 4, 2013 vs. Los Angeles STEALS: 5 (4X), MR: June 16, 2009 at Chicago **BLOCKS:** 2 (2X), MR: Sept. 4, 2011 at New York **POINTS:** 33 (2X), MR: July 13, 2008 at Washington



**SCHEDULE** 

**PLAYERS** Augustus

Brunson

**Dantas** 

Liston

McCarville

L. Moore

M. Moore

Peters

A. Taylor

Whalen

White

TABLE OF CONTENTS

2014 ROSTER

Wright **Additional Rights** 

**ADMINISTRATION MEDIA** 

2013 SEASON

2013 PLAYOFFS

**HISTORY** 

**RECORDS PLAYOFFS** 

**PRESEASON** 

**OPPONENTS** 

**WNBA** 



## **Lindsay Whalen**

GUARD · #13 · HT 5-9 · WT 162

Free Throws

Rebounds

#### **WNBA STATS**

YEAR G-GS MIN FG **FGA** PCT FG **FGA PCT** FT FTA **PCT OFF** DEF TOT **AST** STL T<sub>0</sub> BLK PTS PPG 04/CONN 31-30 946 83 183 .454 20 57 .351 89 122 .730 21 90 148 39 94 0 275 8.9 69 05/CONN 34-34 1047 135 290 .466 16 46 .348 125 156 .801 29 99 128 172 42 89 2 411 12.1 06/CONN 33-33 861 88 226 .389 8 62 .129 112 124 .903 17 105 122 153 34 79 2 296 9.0 333 18 86 .209 158 .785 33 162 73 75 3 07/CONN 34-34 1,040 156 .468 124 129 169 454 13.4 306 27 33 45 08/CONN 31-31 908 141 .461 80 .338 126 157 .803 141 174 166 58 1 435 14.0 2014 ROSTER 09/CONN 34-34 1,000 141 328 .430 22 83 .265 115 129 .891 40 116 156 156 43 63 5 419 12.3 31 10/MIN 33-33 134 327 .410 15 66 .227 133 148 .899 100 131 46 76 5 12.6 1,110 184 416 **PLAYERS** 11/MIN 34-34 956 179 350 .511 17 42 .405 89 122 .730 30 89 119 199 37 75 5 13.6 464 12/MIN 33-33 891 148 293 .505 13 26 .500 72 99 .727 30 107 137 178 23 68 6 381 11.5 13/MIN 34-34 1,005 198 407 .486 1 9 .111 108 138 .783 22 126 148 197 26 74 2 505 14.9

.282

3-Point FG

#### **PLAYOFFS**

TOTALS 331-330

9,770

1,403

3,043

.461

157

557

			Field Goals			3-Point FG			Free Throws			Rebounds								
YEAR	G-GS	MIN	FG	FGA	PCT	FG	FGA	PCT	FT	FTA	PCT	<b>OFF</b>	DEF	TOT	AST	STL	TO	BLK	PTS	PPG
04/CONN	8-8	255	30	65	.462	4	11	.364	43	53	.811	5	13	18	41	11	17	3	107	13.4
05/CONN	7-7	220	19	57	.333	3	15	.200	37	48	.771	6	18	24	23	6	20	1	78	11.1
06/CONN	5-5	154	19	56	.339	7	21	.333	18	25	.720	3	16	19	11	4	18	1	63	12.6
07/CONN	3-3	110	14	43	.326	3	13	.231	9	10	.900	2	19	21	15	1	11	0	40	13.3
08/CONN	3-3	90	12	30	.400	1	12	.250	13	15	2867	3	11	14	12	4	7	0	40	13.3
11/MIN	8-8	256	38	82	.463	2	7	.286	18	22	.818	8	21	29	30	12	20	4	96	12.0
12/MIN	9-9	278	45	103	.437	3	9	.333	27	31	.871	10	24	34	38	9	24	0	120	13.3
13/MIN	7-7	205	25	61	.410	0	1	.000	18	29	.621	5	27	32	33	6	17	0	68	9.7
TOTAL S	50-50	1.568	202	497	406	25	89	281	183	233	785	42	149	191	203	53	134	q	612	127

1,093 1,353

808.

286

1,081

1,367

1,722

408

751

31

4,056

12.3



Field Goals



**SCHEDULE** 

TABLE OF CONTENTS

Augustus

Brunson

**Dantas** Liston

McCarville

L. Moore M. Moore

Peters

A. Taylor

Whalen

White

Wright

**Additional Rights** 

**ADMINISTRATION** 

**MEDIA** 

2013 SEASON

2013 PLAYOFFS

**HISTORY** 

**RECORDS** 

**PLAYOFFS** 

**PRESEASON** 

**OPPONENTS** 

**WNBA** 



#### **Lindsay Whalen** GUARD . #13 . HT 5-9 . WT 162

#### Career Transactions

Chosen by Connecticut in the 1st round (4th overall) of the 2004 WNBA Draft... Re-signed by Connecticut to a three-year contract on Feb. 19, 2008... Acquired from Connecticut on Jan. 12, 2010, along with a 1st-round pick (2nd overall) in the 2010 WNBA Draft, in exchange for Renee Montgomery and a 1st-round pick (1st overall) in the 2010 WNBA Draft... Re-signed by Minnesota to a three-year contract on Aug. 12, 2010.

TABLE OF CONTENTS

McCarville L. Moore

**SCHEDULE** 

2014 ROSTER

**PLAYERS** 

Augustus

Brunson

**Dantas** 

Liston

M. Moore

Peters

A. Taylor

Whalen White

Wright **Additional Rights** 

ADMINISTRATION

MEDIA 2013 SEASON 2013 PLAYOFFS **HISTORY** RECORDS

**PLAYOFFS PRESEASON** 

**OPPONENTS WNBA** 

COMMUNITY

**WNBA Career Capsule** 2013: Completed her fourth season in Minnesota (10th in the WNBA) by starting all 34 games for the fifth time in her career... Signed a multi-year contract extension on Sept. 6... Tallied a career-best 14.9 ppg, 4.4 rpg and 5.8 apg while playing 29.6 mpg; she shot 48.6% from the floor and 78.3% from the FT line... Topped the Lynx in FTs made (108) and attempted (138). but got to the line only 43 times in 17 games following the All-Star Break after taking 95 trips in the first 17... Ranked 15th in the league in scoring, 3rd in assists and 14th in FG accuracy: she also led the WNBA in ast/T0 ratio at 2.66-to-1 (197 ast/74 T0)... Scored a game-high 23 points in the Sept. 14 finale vs. Chicago, her eighth 20+ effort of the season (Minnesota went 8-0 in those contests) and the 10th time she led the Lynx... Scored the 4000th point of her WNBA career Sept. 7 at Seattle... Shot 59.2% (45-for-76) over her final seven outings, after a six-game dip at 34.8% (23-for-66)... Handed out a career-high 14 assists Sept. 4 vs. Los Angeles, tying Noelle Quinn's franchise record (Aug. 19, 2007 vs. San Antonio)... Grabbed a season-high 10 rebounds (in a season-high 41:31) Aug. 11 at Chicago, part of her first point/rebound double-double in a Lynx uniform and the sixth of her career... Put in eight points in the 2013 WNBA All-Star Game, held July 27 in Connecticut... Notched a season-high 25 points and 11 assists July 13 at Tulsa; it's the second 25+ point/10+ assist game of her career and one of just eight in WNBA history... Scored 12 of her game-high 23 points in the final six minutes of the July 11 victory at Indiana... Dished 10 assists June 6 vs. Phoenix, the first of four double-digit nights this season. 2012: Completed her ninth WNBA season (third with the Lynx) by leading the league in assists for the second straight year (5.4 apg)... Started 33 games, missing the Sept. 20 contest at Los Angeles due to illness; it was her first DNP since June 6, 2010 vs. Indiana... Contributed 11.5 ppg and 4.2 rpg in 27.0 mpg, the league's leading rebounder among point guards... Topped 50% from the floor for the second straight year (50.5%), ranking 9th in the WNBA; she went 13-for-26 from three-point range, but hit a career-low 72.7% from the FT line... Moved past Katie Smith atop the Lynx' all-time assist leader board Aug. 19 vs. Tulsa, and dealt her 1500th career assist Sept. 9 at San Antonio... Led Minnesota with eight rebounds Sept. 17 vs. Indiana (including a career-high six on the offensive end)... Sank the game-winning basket with :01.6 to play Sept. 14 at Indiana, her second buzzer-beater this year (May 30 at Washington) and third for the Lynx... Snagged nine rebounds Sept. 7 vs. Atlanta, her high total in a Lynx uniform; she also logged a season-high 38:20... Totaled 76 ast/22 TOs in 14 games following the Olympic break (3.45-to-1), finishing 2nd in the league overall (2.62-to-1)... Chipped in 19 points Aug. 31 vs. Tulsa, the third time she's led... Led all scorers with 25 points June 23 vs. Chicago, her second 20+ effort... Put in 29 points June 15 at Phoenix, the most by any Lynx player since Seimone Augustus' 36-point effort in 2010... Dished 10 assists June 9 at Tulsa, her lone double-figure performance of the year: Minnesota went 14-0 when she handed out 6+ assists... 2011: Wrapped up her eighth WNBA season and second with the Lynx by starting all 34 games... Averaged 13.6 ppg, 3.5 rpg and a career-best (and league-leading) 5.9 apg while playing 28.1 mpg... Shot a career-high 51.1% from the floor -- good for 8th in the league, and tops among guards... Her 199 assists for the season broke her own franchise record of 184 set a year ago; she ranked 2nd in the WNBA in assist/T0 ratio (2.65-to-1)... Netted the third 20-point/10-assist outing of her career (all with the Lynx) on Sept. 8 vs. Chicago: it's the first time in WNBA history a player has tallied 20+ points, 10+ assists and zero turnovers in a game... Chosen Western Conference Player of the Month for August, the first such honor of her career... Scored her 3000th career point Aug. 9 at Phoenix, becoming the sixth player in league history with 3000 points, 1000 rebounds and 1000 assists... Sank the game-winning jumper with :01.5 to play July 31 at San Antonio, capping a 23-point effort that saw her register season highs in rebounds (seven) and steals (four)... Netted four points, five rebounds and six assists in the 2011 WNBA All-Star Game, held July 23 in San Antonio... Grabbed her 1000th rebound July 16 vs. Seattle... 2010; Completed her seventh season in the WNBA (first with the Lynx) by starting 33 games, missing the June 6 contest vs. Indiana due to illness... Averaged a then-career-high and then-franchise-record 5.6 apg (ranking 3rd in the league), breaking the previous mark of 4.4 apg shared by Teresa Edwards (2003) and Noelle Quinn (2007)... Led the Lynx with 21 points and 12 assists Aug. 15 vs. San Antonio, her second career 20+ point/10+ assist effort (both this year) and fourth double-double of the season... Tallied season highs of 27 points and 12 assists Aug. 3 vs. Connecticut, one of six times she was Minnesota's top scorer... Named Western Conference Player of the Week for Aug. 2-8, the fifth such honor of her career... Played for the WNBA Stars in the 2010 "Stars at the Sun" contest July 10 in Uncasville, Conn.... Scored her 2500th career point July 24 vs. Phoenix, and registered the 1000th assist of her career June 10 at Phoenix... Saw her season-opening run of 41 consecutive made FTs

ended June 4 at Tulsa; including last year, the streak reached 54 (the 2nd-longest in league history)... 2009: Started all 34 games for the Sun in 2009, averaging 11.6 points, 4.2 rebounds, 4.9 assists and 1.4 steals in 29.4 minutes per game... Connected on .430 percent of her shots and shot .891 percent from the line... Her 4.6 assists per game was good for fifth-best in the league... Hauled in career-best 12 rebounds on June 7th, 2009 vs. New York... 2008: Narrowly edged for league MVP (276.79-242.08) by Los Angeles rookie Candace Parker in closest vote ever after most complete season of her career... Became just the second player in league history to average at least 10 points, five rebounds and five assists for a season, joining Nikki Teasley... Led the WNBA in assists average with 5.4 per game... Set new single-season career highs for made field goals (141), made threes (26) and made free throws (126)... Became the all-time franchise assist leader on July 1st. collecting her 738th assist to pass Shannon Johnson... Reached 800 career assists against Chicago (9/5)... Tied her career-high with 33 points at Washington (7/13)... Had 23 double-figure games, including 12 straight to open the season... Scored her 1,500th career point against New York (5/30)... 2007: Led the league in total assists (169)... Finished tied for the league lead in assist average (5.0) with Becky Hammon despite playing six more games... Averaged a career-best 13.4 points per game... Set new single-season highs for steals (73), rebounds (162), defensive rebounds (129), offensive rebounds (33) and made field goals (156)... Scored a career-high 33 points against Detroit (7/24), the most points ever scored by a Sun player in regulation... Set a franchise mark for made field goals (13) in the same game... Collected her 500th career assist at Minnesota (6/13)... Scored her 1000th career point in the season opener at Washington (5/19)... Registered the fourth double-double of her career with 12 points and 10 rebounds against Chicago (6/17)... Ranked 10th or higher in the WNBA in 12 different statistical categories... 2006: Played limited minutes through the early part of the season after undergoing surgery to repair ligaments in her left ankle on January 10th... Assist average (4.6) was fourth best in the WNBA... Free throw percentage of 90.3 was a career high and the third best in the league... Made first career start in the WNBA All-Star game... Had a career-high 105 defensive rebounds... 2005: Followed up a productive rookie season with improvement in almost every statistical category... Led the team with career highs in assists (172), made free throws (125) and free throw attempts (156)... Assist total was the second best single-season total in franchise history... Became the first Sun player since Nykesha Sales (July 2004) to have consecutive 20-point games... Earned the first WNBA Player of the Week Award of her career on June 27th... Underwent surgical procedure during the 2005 off-season (1/10/06) to tighten ligaments in her left ankle... 2004: Voted by fans onto the 2004 WNBA All-Star roster... Started 30 of 31 games she played in, missing three due to a strep throat... Ranked fifth in WNBA, first among rookies, in assist average (4.8)... Ranked sixth in WNBA in assist total (148)... Set a single-game franchise record with 13 assists at Detroit (6/27), while scoring 10 points for her first WNBA double-double... Set franchise records for most assists in two consecutive games (23), three consecutive games (30) and four consecutive games (40).

#### **Plavoffs**

2013:Captured her second career WNBA Championship with the Lynx, averaging 9.7 points, 4.6 assists and 4.6 rebounds per game in all seven postseason contests... Scored 15 points, dished out five assists and grabbed three rebounds as teh Lynx swept the Dream in the WNBA Finals... 2012: Led the Lynx back to the WNBA Finals for the second consecutive season, averaging 13.3 points, 4.2 assists and 3.8 rebounds per game... Scored 20+ points twice in the postseason, including scoring a game-high 20 points in Game 1 of the Western Conference Semifinals against Seattle... 2011: Captured her first career WNBA Championship with the Lynx, averaging 12.0 points, 3.8 assists and 3.6 rebounds per game in eight postseason contests... Scored 18 points, grabbed seven rebounds and dished out four assists as the Lynx swept the Mercury in the Western Conference Finals... Set a career single-game postseason high with four steals against San Antonio on 9/20 as the Lynx advanced to the Western Conference Finals... 2008: Averaged 13.3 points, 4.6 rebounds and four assists in three games against New York... Led the Sun with 19 points, and also had seven rebounds in Game 3 (9/22)... Made 13-of-15 free throws in the series... 2007: Averaged 13.3 points, 7.0 rebounds and 5.0 assists per game... Recorded bookend double-doubles in the playoffs, collecting 13 points and 10 assists in Game 1 against Indiana (8/23) and 21 points and a team-high 10 rebounds in Game 3 at Indiana (8/27)... Was 9-of-10 from the free throw line during the series.... 2006; Averaged 12.6 ppg. 3.8 rpg and 2.2 apg... Led the team in scoring during the Eastern Conference Semifinals against Washington, averaging 18.5 points... 2005: Scored 27 points in Game 2 of the Eastern Conference Semifinals against Detroit, tving her own franchise playoff record with 15 made free throws while setting a new mark for free throw attempts (17)... Averaged 16.5 points. 3.5 assists and 4.5 rebounds during sweeps of Detroit and Indiana... Suffered fracture in tibial plateau of her left leg during Game 2 of the Eastern Conference Finals against Indiana... Sprained ankle in Game 1 of WNBA Finals... Averaged just four points and three assists per game in the WNBA Finals, sitting out Game 2 because of her injuries... 2004: Established a WNBA playoff record against Washington Mystics (9/27) with 11 made free throws in a half during the Eastern Conference Semifinals...



2014 ROSTER

**PLAYERS** 

Augustus

Brunson

**Dantas** 

Liston

McCarville

L. Moore

M. Moore

Peters A. Taylor

Whalen

White

Wright

MEDIA

**HISTORY** 

RECORDS

**PLAYOFFS PRESEASON** 

**Additional Rights** 

ADMINISTRATION

2013 SEASON

2013 PLAYOFFS

TABLE OF CONTENTS

**Lindsay Whalen** GUARD . #13 . HT 5-9 . WT 162

#### International

2012: Helped Team USA win gold at the 2012 Summer Olympics in London: she averaged 8.0 ppg (53.3%) and 2.4 apg in eight outings... 2011: Participated in the USA Basketball Women's National Team May Training Camp in Las Vegas... 2010: Captured the Gold Medal at the 2010 FIBA World Championship for Women... In nine games with Team USA, averaged 5.9 points, 2.1 rebounds and 1.6 assists per game... 2009; Named to the U.S. Women's Fall Training Camp roster but could not participate due to injury... 2003: Member of the 2003 USA World Championship for Young Women team that won the gold in Croatia... 2002: Won gold medal as member of the 2002 USA World Championship for Young Women Qualifying team.

UMMC in Ekaterinburg, Russia.

#### College

Galvanized state of Minnesota behind the women's program, which rose to national prominence during her storied career... Average attendance at women's basketball games grew from 1.087 during her freshman season to 9,866 her senior year... Became Minnesota's all-time leading scorer on January 25, 2004 against Michigan State, surpassing 1994 Wade Trophy Winner Carol Ann Shudlick... Finished career with 2,285 points, fifth-best in Big Ten history... Holds Minnesota career records in points, scoring average, games in double figures, free throws made and free throw percentage... Also among top-10 leaders in field goals made, field goal attempts, field goal percentage, three-pointers made, three-pointers attempted, three-point field goal percentage, free throws attempted, assists and steals... Shares Minnesota's single-game record for free throw percentage (14-14 vs. Creighton on 12/4/03)... Only four-time team MVP in school history... Was a two-time Wade Trophy Finalist (2004, 2003)... Two-time Naismith Award Finalist (2004, 2003)... As a senior. was a Kodak All-American First Team. USBWA All-American Second Team... As a senior, was a Kodak All-American First Team, USBWA All-american Second Team and an AP All-American Second Team... First Golden Gopher to earn All-American honors in three different seasons... Led Minnesota to its first-ever Final Four appearance in 2004... Led Minnesota to the NCAA tournament three straight years... Program had been to the tournament just once before her arrival...Named NCAA Mideast Region MVP for the 2004 NCAA tournament... Was unanimous selection for All-Big Ten First Team in 2004, 2003 and 2002... Three-time Academic All-Big Ten (2004.2003.2002)... Won the 2004 and 2002 Fast Break Club Award... As a junior, was a Kodak All-American First Team, USBWA All-American First Team and an AP All-American Second Team...

#### Overseas

assists per game in 22 PBL games...Helped lead Dynamo Moscow to the 2014 EuroCup championship...Played in 11 EuroCup games, averaging 10.8 points, 3.5 rebounds and 4.5 assists per game... 2012-13; Spent her first season in Turkey with Galatasaray... Appeared in 14 TKBL games, averaging 14.4 points, 5.1 assists and 4.9 rebounds per game while shooting 56.9% from the floor... Played in 10 EuroLeague games with Galatasaray, averaging 13.6 points, 4.4 assists and 5.1 rebounds per game... 2011-12: Won the Czech Cup with USK Praha... Appeared in 23 games in the Czech League, averaging 13.7 points, 4.5 rebounds and 2.4 assists per game on 64.2 percent shooting... Appeared in six EuroLeague games with USK Praha, averaging 8.2 points and 5.8 rebounds in 27.2 minutes per game... 2010-11: Spent her fourth consecutive winter in Prague playing for USK Praha... Averaged 11.2 points, 4.2 rebounds and 3.4 assists in 33 Domestic League games... Played in 13 EuroLeague games, averaging 13.2 points, 5.0 rebounds and 4.6 assists per game... 2009-10: Spent third-straight winter in Prague, returning to play for USK Praha... Averaged 11.1 points, 3.7 rebounds and 2.8 assists per game in 25 Czech League games... Also led USK to EuroLeague playoffs, tallying 15.6 points, 4.8 rebounds and 2.7 assists in 12 apperacnes... 2008-09: Returned to Prague for the 2008-09 off-season... Was a EuroLeague All-Star... 2007-08: Played for USK Blex Praha in Prague. Czech Republic during the 2007-08 off-season... Named to the EuroLeague All-Star team... 2006-07: Spent the 2006-07 off-season playing for

# 2013-14: Spent her first season with Dynamo Moscow in Russia...Averaged 13.5 points, 3.1 rebounds and 4.1

### Personal

Full name is Lindsay Marie Whalen... The daughter of Neil and Kathy Whalen... Married former University of Minnesota All-American golfer Ben Greve on October 6, 2008 at St. Anastasia Catholic Church in Hutchinson. Minn... Oldest of five children, with two sisters (Katie and Annie) and two brothers (Thomas and Casey)... First woman to be named Minneapolis Star Tribune Sportsperson of the Year, beating out Twins' Cv Young Award winner Johan Santana and NBA MVP Kevin Garnett for the honor in December of 2004... Also recognized as Sportsperson of the Year by the St. Paul Pioneer Press... Her No. 13 was retired by the University of Minnesota during a ceremony in January 2005 at Williams Arena... Listed Charles Barkley, Jennifer Capriati, Kirby Puckett and Anthony Carter as her childhood sports heroes... Was the first athlete in University of Minnesota history to have her own bobblehead doll... Voted Favorite Female Athlete in City Pages Best of The Twin Cities readeris poll... Majored in sports management... Was a four-time honorable mention all-state selection at Hutchinson High... Led Hutchinson to Minnesota Conference title three straight years (1997-99)... Averaged 22.8 points. 5.8 rebounds and 4.3 assists as a junior... Won a state title and placed 13th nationally with her club team, the Minnesota Jaquars... Was an All-Conference selection in tennis and track.



## **Tan White**

GUARD · #5 · HT 5-7 · WT 154

SCHEDULE

TABLE OF CONTENTS

2014 ROSTER

**PLAYERS** 

Augustus

Brunson

Dantas Liston

McCarville

L. Moore

M. Moore

Peters

A. Taylor

Whalen

White Wright

Additional Rights

**ADMINISTRATION** 

MEDIA

2013 SEASON

2013 PLAYOFFS

HISTORY

**RECORDS** 

**PLAYOFFS** 

**PRESEASON** 

**OPPONENTS** 

**WNBA** 

**COMMUNITY** 

**COLLEGE** Mississippi State '05

**EXPERIENCE** WNBA - 9 years

**BIRTHDATE** September 27, 1982

**BIRTHPLACE** Tupelo Mississippi

**HIGH SCHOOL** Tupelo High School

**DRAFTED** Drafted by Indiana with the No. 2 overall pick in the 2005 WNBA Draft

ACQUIRED Signed as a free agent to a one-year contract on Apr. 16, 2014

#### **CAREER HIGHS**

**MINUTES:** 45, May 29, 2008 vs. Los Angeles FGM: 10 (3x), MR: Sept. 6, 2013 vs. Washington FGA: 19 (6x), MR: Sept. 6, 2013 vs. Washington 3-FGM: 5 (4x), MR: July 13, 2011 at Indiana 3-FGA: 11, July 29, 2007 at Phoenix FTM: 11, June 15, 2005 vs. Detroit FTA: 13, June 15, 2005 vs. Detroit **OFF REBS:** 4, May 26, 2006 at Chicago **DEF REBS:** 9, Aug. 13, 2011 vs. Washington

### REBOUNDS: 10 (2x), MR: Aug. 13, 2011 vs. Washington

### Aug. 13, 2011 vs. Chicago

### BLOCKS: 3 (2x), MR: Aug. 18, 2011 at New York

### POINTS: 26 (2x), MR: Sept. 6, 2013 vs. Washington





## **Tan White**

GUARD . #5 . HT 5-7 . WT 154

WN	ΒA	ST/	<b>ATS</b>
• • • • •	_, .	٠.,	

Field Goals 3-Point FG Free Throws Rebounds YEAR G-GS MIN FG **FGA** PCT FG **FGA PCT** FT FTA **PCT OFF** DEF TOT **AST** STL TO **BLK PTS** PPG 05/IND 34-3 693 85 254 .335 25 81 3.09 47 58 .810 21 32 53 53 30 70 7 245 7.1 06/IND 34-0 735 113 304 .372 19 88 .219 57 76 .750 32 50 82 52 27 51 9 302 8.9 07/IND 34-9 841 136 352 .386 43 127 .339 53 63 .841 25 65 90 65 36 100 10 368 10.8 33-22 894 325 .366 39 120 .325 51 60 .850 27 74 101 80 43 328 9.9 08/IND 119 85 14 30-15 247 .393 .377 42 21 35 9 09/CONN 659 97 49 130 50 .840 61 82 66 37 285 9.5 210/CONN 34-10 857 121 288 .420 49 134 .366 52 65 .800 8 83 91 79 54 53 4 343 10.1 11/CONN 34-0 747 68 192 .354 23 82 .280 42 50 .840 17 80 97 66 40 42 6 201 5.9 12/CONN 31-0 496 57 143 .399 27 67 .403 15 18 .833 9 50 35 31 36 6 5.0 41 156 13/CONN 22-12 549 84 255 .329 15 76 .197 20 27 .841 17 44 61 44 34 52 6 203 9.2

467

.812

177

530

707

540

330

526

70

2,428

8.5

#### **PLAYOFFS**

286-71

6,470

880

2,360

.373

289

905

.319

379

**TOTALS** 

LATOIT	_																			
			Field Goals			3-Point FG			Fre	e Thro	ows		Rebound	ds						
YEAR	G-GS	MIN	FG	FGA	PCT	FG	FGA	PCT	FT	FTA	PCT	<b>OFF</b>	DEF	TOT	AST	STL	TO	BLK	PTS	PPG
08/IND	4-0	16	0	8	.000	0	1	.000	0	0		2	0	2	1	0	0	0	1	0.0
06/IND	2-0	35	4	10	.400	1	4	.250	0	1	.000	0	3	3	2	0	4	0	9	4.5
07/ND	5-1	82	4	15	.267	1	6	.167	0	0		2	7	9	10	5	9	2	9	1.8
08/IND	3-0	42	6	16	.375	1	4	.250	3	3	1.000	2	1	3	2	2	6	0	16	5.3
11/CONN	2-0	43	2	2	1.000	2	2	1.00	2	2	1.000	0	5	5	6	3	4	0	8	4.0
12/CONN	5-0	91	8	24	.333	3	12	.250	6	6	1.000	3	7	10	3	4	5	0	25	5.0
ΤΟΤΔΙ S	21-1	308	24	75	320	8	29	276	11	12	917	q	23	32	24	14	28	2	67	32

## SCHEDULE TABLE OF CONTENTS

## 2014 ROSTER

## PLAYERS

Augustus

Brunson

**Dantas** 

Liston

McCarville

L. Moore

M. Moore

Peters

A. Taylor

Whalen

White

Wright

Additional Rights

**ADMINISTRATION** 

**MEDIA** 

2013 SEASON

2013 PLAYOFFS

**HISTORY** 

**RECORDS** 

**PLAYOFFS** 

**PRESEASON** 

**OPPONENTS** 

WNBA







**Tan White** 

**GUARD** · #5 · HT 5-7 · WT 154

#### Career Transactions

Drafted by Indiana with the No. 2 overall pick in the 2005 WNBA Draft...Waived by the Fever in June of 2009...Signed to a free agent contract on June 19, 2009... Signed as a free agent to a one-year contract on Apr. 16 with Minnesota.

#### 2013 Season

Appeared in 22 games with 12 starts...Missed 10 games with a broken bone in her right (shooting) hand... Missed first three games of the regular season with a concussion suffered in the preseason...Was third on the team with 27 made threes...Scored in double figures six times...Had a season-high 12 points at Phoenix (9/12)...Had three three-pointers in three consecutive games, from 9/9-9/14...Had multiple threes in eight games, including three 3-pointers in four games...Had at least one three in 15 games...Was fourth on the team with 31 steals.

#### **WNBA Career Capsule**

2012; Appeared in 31 games without a start... Missed first three games of the regular season with a concussion suffered in the preseason...Was third on the team with 27 made threes...Scored in double figures six times...Had a season-high 12 points at Phoenix (9/12)...Had three three-pointers in three consecutive games, from 9/9-9/14...Had multiple threes in eight games, including three 3-pointers in four games...Had at least one three in 15 games... Was fourth on the team with 31 steals, 2011; Across-the-board contributor who appeared in 34 games off the bench...Had 23 three-pointers, the fourth most on the team...Had 97 rebounds, the second highest single-season total of her career, and the most among Sun guards...Tied a career-high with 10 rebounds against Washington (8/13)...Had seven games with at least five rebounds...Was 5 of 5 from three-point range at Indiana (7/13), scoring a season-high 17 points...Played in her 200th WNBA game against Washington (6/4)...Tied a career-high with five steals against Chicago (8/9)...Finished second on the team with 40 steals...Tied a career-high with three blocks at New York (8/18)...Scored her 2,000th point against Washington (8/13)...Collected her 500th career rebound against Washington (6/4)...Recorded her 400th career assist at Chicago (6/10)...2010: Appeared in 34 games with 10 starts...Averaged over 10 points per game (10.1) for the second time in her career...Led the Sun with a career-high 54 steals... Ranked fifth in the league in steals-per-turnover ratio (1.02)...Tied her single-season career high, making 49 threes for the second straight season...Shot a team-high .366 from three-point range...Reached double figures in 17 games...Played 857 minutes, her second highest single-season total...Made multiple threes in 13 games, 2009; Appeared in 30 games with 15 starts...Led the Sun with 49 made threes, a career-best... Tied for second on the team with 66 assists...Fourth on the team in scoring (9.5 ppg)...Reached double figures in 13 games...Ranked 18th in the league with a 1.78 assist-to-turnover ratio...Had a single-game career high eight defensive rebounds against New York (8/19)...2008:Appeared in 33 of 34 games with 22 starts...Averaged 9.9 points per game...Reached double figures in 15 games...She scored 20 or more points four times...She had a season-high 24 at Atlanta (9/8)...Posted her first career double-double against Los Angeles (5/29), collecting 20 points and 10 rebounds...Second on the team with 39 made threes...Once of five Indiana players with at least 40 steals (43)...2007: Appeared in all 34 games with nine starts...Averaged a career-high 10.8 points per game, fourth best on the team...Had 17 double-figure scoring games... Scored 20 or more points four times...Scored 16 points in one quarter against Washington (6/3)...Led the team in scoring 10 times...Tied a career high with five assists against Detroit (8/19)...Ranked third on the team with a single-season career high 65 assists...Led the team in assists three times...Ranked 17th in free throw percentage (84.1)...Tied for the team lead with 43 made threes...2006: Appeared in all 34 games with no starts...Averaged 8.9 points and 2.4 rebounds per game...She had the third highest scoring average among players who started less than half the games their team played...Scored a season-high 25 points against New York (5/30)...Had 27 steals, the most by any Fever player coming off the bench... 2005: Played in all 34 games during rookie season for ndiana...Averaged 7.1 points per game...Scored a career-best 26 points at Seattle (6/4)...Only rookie to 20 or more points in a game...Her 25 made threes were second best among rookies...Started three games in place of an injured Tully Bevilagua from 6/4-6/10...Finished fifth on the team with 30 steals...Had a season-high six rebounds against Los Angeles (6/28)...Only rookie to make more than 80 percent of her free throws.

#### Playoffs

2012: Appeared in all five playoff games...Had 13 points with three made threes during Game 1 of the Eastern Conference Finals...Made all six free throw attempts...Averaged 18.2 minutes per game...2011: Had eight points, six assists and five rebounds during the series against Atlanta...Played 43 minutes off the bench... 2008: Averaged 5.3 points during three playoff games...2007: Appeared in five of six playoff games and earned her first postseason start against Connecticut (8/23)...Averaged 1.8 points and 1.8 rebounds... Missed last playoff game with a thumb injury... 2006:Averaged 4.5 points in two Eastern Conference playoff games against Detroit...Had nine points in Game 2...2005:Played just 16 minutes in four playoff games... Finished with two rebounds and one assist.

#### **Overseas**

2013-14: Played 31 games for Orduspor in the TKBL (Turkey)...Averaged 14.4 points, 4 rebounds, 2.6 assists and 1.8 steals per game...Scored a season-high 28 points in the season opener against Besiktas on Oct. 19...Scored 20 or more points seven times...Recorded a season-high five steals on Mar. 8 against Ceyhan Bld. 2010-11 Returned to Turkey and averaged 13.5 points, 4.7 rebounds and 3.1 assists in 12 games for Burhaniye Bld...Competed for TTT Riga of Latvia beginning in January of 2010, averaging 16.3 points, 6.1 rebounds and 4.1 assists...Collected a triple double with 20 points, 15 rebounds and 11 assists in a game on Feb. 27th...Played for TTT Riga from January to April of 2008...During the 2006/07 season, averaged 14.6 points per game for Lotos Gydnia of the FIBA EuroLeague Women. Her team reached the final of the Polish League...In 2005/06, she played for Fenerbahce in Istanbul, Turkey, averaging 9.8 points, 4.4 rebounds and 3.1 assists in Turkish League play.

#### College

The top scorer in NCAA Division I, averaging 23.5 points per game as a senior at Mississippi State...Second player in program history to reach 2,000 career points...Ranked among the top 50 in scoring and steals in each of her four seasons...Had 114 double-figure scoring games and 23 double-doubles...Finished her career as the SEC's all-time career steals leader (372)...Scored a career-high 47 points against Vanderbilt, the most points scored by any player in Division I in 2004-05.

#### Personal

Daughter of Ronnie and Kathy White...Full name is LaTanya Chantella White...Purchased a home in Indianapolis in December of 2007...A Parade Magazine All-American as a senior at Tupelo High School in Mississippi, where she averaged 24.4 points, 7.8 rebounds and 5.6 assists her senior year...Was the 2001 Mississippi Gatorade Player of the Year after leading Tupelo to the 5A state title...Also played softball for two years...Played in the Mississippi-Alabama All Star game

**SCHEDULE** 

TABLE OF CONTENTS

2014 ROSTER

#### PLAYERS

Augustus

Brunson

Dantas Liston

McCarville

L. Moore

M. Moore

Peters

A. Taylor

Whalen

White Wright

Additional Rights

ADMINISTRATION

MEDIA

2013 SEASON

2013 PLAYOFFS

HISTORY

RECORDS

**PLAYOFFS** 

**PRESEASON** 

**OPPONENTS** 

**WNBA** 



2014 ROSTER

**PLAYERS Augustus** 

Brunson

**Dantas** 

Liston

McCarville L. Moore M. Moore Peters A. Taylor Whalen White Wright **Additional Rights** 

TABLE OF CONTENTS

## **Monica Wright**

GUARD · #22 · HT 5-10 · WT 170

**COLLEGE** Virginia '10

**EXPERIENCE** WNBA - 4 years

**BIRTHDATE** July 15, 1988

**BIRTHPLACE** San Antonio

HIGH SCHOOL Forrest Park High School (Dale City, Va.)

DRAFTED 2010 1st Round / 2nd Overall (Minnesota)

**ACQUIRED** 2010 WNBA Draft

- WNBA Champion (2013, 2011)
- WNBA All-Rookie selection (2010)

#### **NOTABLE**

- Second overall pick in 2011 WNBA Draft

## **ADMINISTRATION**

2013 SEASON

2013 PLAYOFFS

**HISTORY** 

**MEDIA** 

**RECORDS** 

**PLAYOFFS** 

**PRESEASON** 

**OPPONENTS** 

**WNBA** 

**COMMUNITY** 

#### **CAREER HIGHS**

**MINUTES:** 39, July 11, 2013 at Indiana FGM: 12, June 1, 2010 vs. Phoenix FGA: 23, June 1, 2010 vs. Phoenix 3-FGM: 6, June 1, 2010 vs. Phoenix 3-FGA: 10, June 1, 2010 vs. Phoenix FTM: 9, Sept. 20, 2012 at Los Angeles FTA: 12, Sept. 20, 2012 at Los Angeles **OFF REBS:** 3 (2X), MR: Aug. 22, 2010 at Indiana **DEF REBS:** 7, July 11, 2013 at Indiana

**REBOUNDS:** 9, July 11, 2013 at Indiana **ASSISTS:** 7, Aug. 31, 2013 vs. Seattle STEALS: 4 (2X), MR: Aug. 14, 2011 vs. Tulsa **BLOCKS:** (3x) MR: July 11, 2013 at Indiana POINTS: 32, June 1, 2010 vs. Phoenix





## **Monica Wright**

GUARD · #22 · HT 5-10 · WT 170

W	<b>NBA</b>	ST	٩TS
---	------------	----	-----

			Field Goals				8-Point I	FG	Fre	ee Thro	WS		Rebound	ds						
YEAR	G-GS	MIN	FG	FGA	PCT	FG	FGA	PCT	FT	FTA	PCT	<b>OFF</b>	DEF	TOT	AST	STL	TO	BLK	PTS	PPG
10/MIN	34-24	866	139	376	.370	32	94	.340	68	83	.819	29	68	97	50	34	67	7	378	11.1
11/MIN	29-0	393	53	140	.379	7	27	.259	36	48	.750	6	41	47	31	23	28	5	149	5.1
12/MIN	34-7	660	103	225	.458	16	44	.364	71	96	.700	18	64	82	66	35	65	6	293	8.6
13/MIN	33-3	743	110	257	.428	10	39	.256	68	86	.791	20	76	96	76	34	58	6	298	9.0
TOTAL S	130-34	2.663	405	998	.406	65	204	.319	243	313	.776	20	76	96	76	34	58	6	298	9.0

## 2014 ROSTER PLAYERS

**SCHEDULE** 

TABLE OF CONTENTS

Augustus

Brunson

Dantas

Liston

McCarville

L. Moore

M. Moore

Peters

A. Taylor

Whalen

White

Wright

Additional Rights

**ADMINISTRATION** 

**MEDIA** 

2013 SEASON

2013 PLAYOFFS

**HISTORY** 

**RECORDS** 

**PLAYOFFS** 

**PRESEASON** 

**OPPONENTS** 

**WNBA** 

**COMMUNITY** 

#### **PLAYOFFS**

			F	Field Goals			R-Point I	FG	Fre	ee Thro	ws.		Rebound	ds						
YEAR	G-GS	MIN	FG	FGA	PCT	FG	FGA	PCT	FT	FTA	PCT	<b>OFF</b>	DEF	TOT	AST	STL	TO	BLK	PTS	PPG
11/MIN	8-0	85	9	25	.360	1	4	.250	1	3	.333	3	7	10	5	6	6	2	20	2.5
12/MIN	9-0	171	17	44	.386	2	7	.286	14	20	.700	6	15	21	10	14	11	2	50	5.6
13/MIN	7-0	148	25	53	.472	2	9	.222	12	18	.667	4	14	18	8	6	11	1	64	9.1
TOTALS	24-0	404	51	122	.418	5	20	.250	27	41	.659	13	36	49	23	26	28	5	134	5.6







2014 ROSTER

**PLAYERS** 

Augustus

Brunson

**Dantas** 

Liston

McCarville

L. Moore

M. Moore

Peters

A. Taylor

Whalen

White

Wright

MEDIA

**HISTORY** 

RECORDS

**PLAYOFFS** 

**PRESEASON** 

**OPPONENTS** 

COMMUNITY

**WNBA** 

**Additional Rights** 

ADMINISTRATION

2013 SEASON

2013 PLAYOFFS

TABLE OF CONTENTS

## **Monica Wright**

GUARD . #22 . HT 5-10 . WT 170

#### **Career Transactions**

Drafted second overall by Minnesota in the 2010 WNBA Draft... Signed by the Lynx on April 14, 2010.

#### **WNBA Career Capsule**

2013: Finished her fourth year in the WNBA by playing in 33 games, including three starts... The Aug. 18 contest vs. New York was the first she's missed due to injury (right quadriceps contusion) in her Lynx career... Averaged 9.0 ppg as well as career highs in rebounding (2.9 rpg), assists (2.3 apg) and steals (1.03 spg) while logging 22.5 mpg... Shot 42.8% from the field and 79.1% from the FT line, but dipped to a career-low 25.6% from long distance... Reached double figures on 13 occasions, with Minnesota going 11-2 in those; she also led the Lynx in assists six times... Tallied 10.0 ppg (on 50.0% shooting) in her final five road contests, compared with 5.6 ppg (34.2%) in her last seven at Target Center... Led the Lynx with six rebounds and a career-high seven assists Aug. 31 vs. Seattle... Swiped three steals on four occasions, most recently Aug. 4 vs. Seattle... Scored the 1000th point of her career July 24 vs. Phoenix... Pulled in a career-high nine rebounds (in a career-best 39:13) July 11 at Indiana... Started three straight games (July 9-13), scoring 22 points twice (July 9 vs. Atlanta, July 11 at Indiana) to run her career total to seven 20+ outings (five in 2010)... Added 16 points and six rebounds June 11 vs. San Antonio... 2012: Saw action in all 34 games for the Lynx this summer, her third WNBA campaign... Averaged 8.6 ppg and 2.4 rpg in 19.4 mpg, and established career highs in assists (1.9 apg) and steals (1.03 spg)... Shot a career-best 45.8% from the floor (ranking 21st in the league), 36.4% from three-point distance and 74.0% from the FT line... Started seven times, most recently in the Sept. 14 victory at Indiana; she averaged 9.9 ppg (52.9%), 3.7 rpg and 2.9 apg as a starter (28.4 mpg), with the Lynx going 6-1... Netted a team- and season-high 19 points Sept. 20 at Los Angeles, the second time she was Minnesota's top scorer; the 9-for-12 effort from the FT line represents career highs in both categories... The Sept. 9 outing at San Antonio was one of 13 double-digit efforts on the year (first since Aug. 21 at Seattle)... Shot just 3-for-34 from the floor in her last five Target Center stints; on the flipside, she hit 55.1% (43-for-78) over the last 12 on the road... Posted season bests with five assists and three steals July 10 at Tulsa... Saw her run of consecutive made FTs halted at 28 on July 1... Tallied 18 points (logging a career-high 34:34) June 9 at Tulsa, and led the Lynx with five assists May 20 vs. Phoenix... 2011: Concluded her second year in the WNBA by appearing in 29 games off the bench, missing five (July 29-Aug. 7) due to personal reasons... Logged 13.6 mpg, chipping in 5.1 ppg and 1.6 rpg while shooting 37.9% from the field and 75.0% from the FT line... Led Minnesota with a season-high 15 points and a career-high six assists Sept. 11 at Phoenix, one of five double-digit scoring efforts on the year... Played a season-high 26:05 in that contest; the Lynx went 15-2 when she logged 13+ minutes... Averaged 6.8 ppg (40.0%) and 1.00 spg in 17.5 mpg over the final 13 games; she also attempted 32 free throws in that stretch (5.9 per 40 minutes)... Scored 11 of her 13 points in the 4th quarter at Tulsa on Aug. 23... Matched a career best with four steals Aug. 14 vs. Tulsa... Handed out three assists June 30 at Tulsa, and scored 11 points June 5 vs. Los Angeles... 2010: Concluded her first summer in Minnesota by being named to the WNBA's All-Rookie Team... Appeared in all 34 games, starting 24 (the first six and last 18 contests), and averaged 11.1 ppg, 2.9 rpg and 1.00 spg while logging 25.5 mpg... Ranked 2nd among rookie scorers, 3rd in rebounds and 3rd in assists (1.5 apg), while leading all first-year players in both three-point accuracy (34.0%) and FT accuracy (81.9%)... Shot 37.0% from the floor, but increased that to 45.4% (74-for-163) -- along with 13.7 ppg -- over the final 14 contests... Also connected on 19 of 45 (42.2%) from beyond the arc after the All-Star Break, after hitting just 26.5% through mid-July... Led the Lynx in scoring on five occasions, with 19 double-figure nights (including five 20+ efforts)... Three of the 20-point outings were against Phoenix; she tallied 22.5 ppg (on 54.1% shooting) in four games vs. the Mercury... Grabbed a seasonhigh seven rebounds twice (Aug. 17 at Seattle, Aug. 22 at Indiana), and swiped a season-high four steals (while tying her season best with four assists) July 17 vs. Seattle... Her 32-point effort June 1 vs. Phoenix is the 3rd-highest total in WNBA history for a reserve... She joins Seimone Augustus (13 times), Katie Smith (12) and Betty Lennox (once) as the only players in Lynx history to score 30+; her six 3-pointers vs. Phoenix were one short of Smith's franchise record.

#### **Plavoffs**

2013: Appeared off the bench in all seven postseason contests as the Lynx won the 2013 WNBA Championship... Averaged 9.1 points and 4.9 rebounds per game... 2012: Appeared in all nine playoff games for the Lynx, averaging 5.6 points and 2.3 rebounds in 19.0 minutes per game... Scored eight points against Los Angeles in Game 2 of the Western Conference Finals, including knocking down the eventual game-winning three-pointer with 1:14 remaining in the fourth quarter to give Minnesota a 80-79 win... 2011: Appeared off the bench in all eight postseason contests as the Lynx won the 2011 WNBA Championship... Averaged 2.5 points, 1.3 rebounds per game.

#### **Overseas**

2013-14: Played just six games with Shinsegae One FX in WKBL (South Korea)...Avergaed 11.2 points, 4.3 rebound and 1.3 assists in 13 minutes per game, 2012-13; Played with the Dandenong Rangers in the WNBL (Australia)... Averaged 13.9 points and 6.2 rebounds in 23.0 minutes per game for the Rangers... 2011-12: Appeared in 26 games for Botas in the Turkish League... Averaged 32.7 minutes during TKBL play, averaging 20.3 points, 4.6 rebounds and 2.3 assists... Appeared in 12 EuroCup games, averaging 16.1 points and 4.6 rebounds in 28.6 minutes per contest... 2010-11: Spent her winter in Poland playing for Lotos Gdvnia... In 34 games in the Polish League, averaged 15.2 points and 6.0 rebounds per game while shooting .445 percent from the floor... Played in 10 EuroLeague contests, averaging 17.4 points and 4.7 rebounds per game while shooting .483 percent from the floor... Earned a trip to the EuroLeague All-Star Game as part of the 'Rest of the World' team.

#### College

Three-time (2008-2010) Associated Press All-America selection... 2010 ACC Player of the Year... Three-time All-ACC performer... Supplanted Dawn Staley on Jan. 11, 2010 as the school's all-time scoring leader (2,540)... Third on ACCis all-time scoring list... Holds top two single-season scoring marks in Cavalier history (2010 -734; 2009 - 696)... Increased her scoring average each season over her four-year career, leading the ACC in scoring her senior year with an average of 23.7 points per game, good for seventh nationally... In 2010, joined Dawn Staley as only UVA player with 2,000 points, 700 rebounds, 350 steals and 300 assists... First Cavalier to be named ACC Defensive Player of the Year (2010)... Also named WBCA National Defensive Player of the Year her senior season... Led ACC in steals per game (3.8) in 2010, which ranked second in the nation... Swiped a career-high and school-record 10 steals on Dec. 29, 2009 vs. Liberty... 2008 ACC All-Defensive Team member... A finalist for the Wade Trophy in 2009, and the Naismith Trophy and the Wooden Award in 2009 and 2010... Averaged (19.1) points per game throughout her career... Led Virginia in scoring in three of her four years (freshman year, finished 2nd - 15.1 ppg)... In 2008 set the school's sophomore single-season scoring record (598 points)... ACC Rookie of the Year and ACC All-Freshman Team member in 2007...

#### International

Named to 2010 US Women's Select Team... Participated in 2010 fall training session with US National Team... Captain of the 2007 U19 World Championship Team, compiling a 9-0 record and the gold medal... Member of the 2005 USA Youth Development Festival White Team, earning a silver medal.

#### Personal

Born July 15, 1988, in San Antonio, Texas... Full name is Monica Ashante Wright... Daughter of Garry and Lynette Wright... Has an older brother Gerard... Volunteers at church basketball camps... A Boys & Girls Club camp counselor... Logged more that 100 hours of community service in a school year... A sociology major at Virginia... Attended Forest Park High School in Dale City, Va... Averaged 22.6 points, 9.0 rebounds, 6.8 assists and 4.0 steals per game her senior year... A McDonald's, USA Today, WBCA and Street & Smith's All-American... The Gatorade Virginia Player of the Year and Associated Press Group AAA Player of the Year in 2006... Ranked the No. 2 guard and No. 11 player overall in the nation coming out of high school... Didn't start playing basketball until 9 years old... Wants to go to law school.



SCHEDULE

TABLE OF CONTENTS

2014 ROSTER

#### **PLAYERS**

Augustus

Brunson

Dantas

Liston

McCarville

L. Moore

M. Moore

Peters

A. Taylor

Whalen

White Wright

Additional Rights

**ADMINISTRATION** 

MEDIA

2013 SEASON

2013 PLAYOFFS

HISTORY

**RECORDS** 

**PLAYOFFS** 

PRESEASON

OPPONENTS

WNBA

COMMUNITY

## **Additional Player Rights**



Nika Baric SLOVENIA · HT5-7 BIRTHDATE September 2, 1992 BIRTHPLACE Trbovlje, Slovenia DRAFTED 2nd Round / 20th Overall (Minnesota)

**ACQUIRED** 2012 WNBA Draft

**Career Transactions** 

Drafted by Minnesota in the 2nd round (20th overall) of the 2012 WNBA Draft.

#### International

2012-13: Spent her second season alongside Seimone Augustus with Sparta&K in the Russian League... Averaged 5.3 points, 2.3 assists in 16.1 minutes per game during Premier League games... Averaged 4.8 points and 1.9 assists in 15 EuroeLeague appearances... 2011-12: Played alongside Lynx guard Seimone Augustus with Sparta&K in the Russian League... Appeared in 20 EuroLeague games, averaging 3.2 points, 1.2 assists and 1.0 rebounds in 12.3 minutes per contest... Appeared in 26 Russian League games, averaging 4.9 points, 2.3 assists and 1.0 rebounds in 15.5 minutes per game... Shot 42.1 percent from the field... 2010-11: Played with ZKK Merkur Celje in the Adriatic League... Appeared in 32 games during Slovenian League play, averaging 16.5 points, 4.9 assists and 3.2 rebounds per contest... Shot 47.0 percent from the field, including 81.2 percent from the free throw line.

#### International

2011: Appeared in the FIBA U19 World Championship with Slovenia, averaging 13.7 points, 5.0 rebounds and 3.3 assists per game... 2010: Appeared in the U18 European Championship with Slovenia... Averaged 23.3 points, 5.9 assists and 4.0 rebounds per contest... 2009: Appeared in the U18 European Championship with Slovenia... Averaged 19.3 points, 5.9 assists and 4.4 rebounds per contest... 2008: Appeared in the U18 European Championship with Slovenia, averaging 17.9 points, 6.6 assists and 4.1 rebounds per contest... 2007: Appeared in the U18 European Championship, averaging 11.9 points, 3.5 assists and 4.9 rebounds per contest... Also appeared in the U16 European Championship, averaging 20.6 points, 3.6 rebounds and 2.6 assists per game.

#### Personal

Born on September 2, 1992.

#### **INTERNATIONAL STATS**

Competition	<b>PPG</b>	<b>RPG</b>	APG
2011 FIBA U19 World Championship	13.7	5.0	3.3
2010 U18 European Championship: Division A	23.2	4.0	5.9
2009 U18 European Championship: Division B	19.3	4.4	5.9
2008 U18 European Championship	17.9	4.1	6.6
2007 U18 European Championship	11.9	4.9	3.5
2007 U16 European Championship	20.6	3.6	2.6
2006 U16 European Championship	20.9	2.1	3.4
2005 U16 European Championship	13.0	1.6	1.6



Amber Harris

XAVIER - HT 6-5

BIRTHDATE January 16, 1988

BIRTHPLACE Indianapolis, Indiana

DRAFTED1ST Round/ 4th Overall (Minnesota)

ACQUIRED 2011 WNBA Draft

#### **Careeer Transactions**

Selected by Minnesota in the 1st round (4th overall) of the 2011 WNBA Draft... Signed on Apr. 20, 2011.

#### **WNBA Career Capsule**

Finished her third year in Minnesota by playing in a career-high 30 games, drawing four DNP-CDs... Posted career lows in scoring (2.4 ppg), rebounds (1.5 rpg) and FG accuracy (37.5%) while logging 8.8 rpg... Made her first career start Aug. 8 vs. Washington, grabbing four rebounds in 11:17, but totaled just six points in 10 subsequent outings (logging a total of 40 minutes)... Led the Lynx with a career-high three assists June 21 at Los Angeles, and pulled in a season-high seven rebounds June 14 at Tulsa... Pumped in a career-high 18 points June 6 vs. Phoenix (her lone double-digit scoring night); her three blocks and 30:25 of playing time are also career bests, ...2012; Finished her third season with the Lynx by appearing in 27 games... Sidelined for the first three contests after suffering a sprained left ankle in the May 10 preseason game at Connecticut, and missed the last four of the season due to illness... Averaged 3.5 ppg and 1.9 rpg in 8.9 mpg while shooting 40.0% from the floor, 38.9% from three-point range and 68.2% from the FT line... Misfired on her final six three-point attempts, after an 11-game stretch that saw her convert seven of nine... Shot 31.6% (6-for-19) over her last six games, on the heels of an 11-game run at 47.2% (25-for-53)... Totaled nine points and six rebounds (in 11:22) in the Aug. 25 victory at Atlanta... Chipped in a seasonhigh 10 points July 5 at Los Angeles, her second double-figure outing of the vear (fifth career)... Also contributed 10 points June 27 vs. Phoenix: her assist (three) and block (three) totals in that game are career bests... Hauled in a team- and season-high seven rebounds June 15 at Phoenix, 2011: Saw action in 27 games during her rookie season with Minnesota, drawing five DNP-CDs and missing the final two contests due to a concussion suffered Sept. 4 at New York... Averaged 3.3 ppg and 2.2 rpg in 10.3 mpg, while shooting 39.8% from the field and 74.2% from the FT line... Collected season highs with 12 points and three blocks at New York on Sept. 4: she tallied 10 points in the 4th quarter, part of her third double-digit scoring night this year... Played 17:22 at Chicago on Aug. 12, her high total since logging 20:59 vs. Tulsa on June 7; she played 15+ minutes eight times, averaging 6.3 ppg and 4.8 rpg in those games... Shot 47.4% (27-for-57) over her final 21 appearances, following a 23.1% (6-for-26) start to the year... Had 11 points and a season-high eight rebounds June 5 vs. Los Angeles.

#### **Plavoffs**

2012: Appeared in six of Minnesota's nine playoff games, averaging 1.7 points and 0.7 rebounds per game... Scored nine pointson 4-of-6 shooting in Game 1 of the Western Conference Finals vs. Los Angeles...2011: Appeared in six of the Lynx' eight playoff games, averaging 1.5 ppg and 1.2 rpg in 5.2 mpg.

#### Personal

Born on January 16, 1988 in Indianapolis, Indiana... She is the daughter of Briggette Boyd... Graduated in the spring of 2010 with a bachelor's degree in liberal arts... Currently pursuing a degree in criminal justice.



Rachel Jarry
AUSTRALIA · HT6-1
BIRTHDATE December 9, 1991
BIRTHPLACE Melbourne, Australia

DRAFTED 2nd Round / 18th Overall (Atlanta)

ACQUIRED Draft-day trade by the Lynx, along with a second-round pick in 2012, in exchange for the rights to the 14th overall pick.

#### **Career Transactions**

Selected by the Atlanta Dream in the second round (18th overall) of the 2011 WNBA Draft... Acquired in a draft-day trade by the Lynx, along with a second-round pick in 2012, in exchange for the rights to the 14th overall pick (Felicia Chester)... Signed by the Lynx on Feb. 11, 2013.

#### 2013 Season

Completed her rookie season as the fourth-youngest player in the league (age 21) and the youngest to appear in a game for Minnesota since Candice Wiggins in 2008... Saw action in 27 games, drawing six DNP-CDs and missing the Aug. 2 contest vs. San Antonio due to a sprained right ankle... Averaged 1.7 ppg and 0.7 rpg while logging 6.8 mpg; she shot 44.4% from the field, 77.8% from the FT line and 60.0% (6-for-10) from long distance... Boosted her accuracy to 65.0% (13-for-20) in 11 appearances following the All-Star Break... Tallied a season-high 14 points Aug. 31 vs. Seattle, her second double-figure effort; the minute total (20:37) is also a season best... Chipped in 11 points Aug. 18 vs. New York... Collected season highs with three steals and two blocks June 21 at Los Angeles, and handed out a season-high three assists June 6 vs. Phoenix.

#### International

2012: Won a Bronze medal with Australia during the 2012 London Olympic Games... Was the youngest player on the Opals roster... Averaged 4.3 points and 2.8 rebounds in 16.6 minutes per game... 2009: Represented Australia at the 2009 FIBA U19 World Championship for Women, averaging 12.7 points and grabbing a team-high 6.8 rebounds per game.

#### Overseas

2012-13: Appeared in 24 games in her fourth season with the Bulleen Boomers, averaging 14.2 points, 7.2 rebounds and a career-high 2.9 assists per game... Named the WNBL Fans' Player of the Week for Round 17, scoring 23 points, grabbing 10 rebounds, dishing out four assists and blocking four shots in a 98-70 win over Logan... 2011-12: Averaged a career-best 15.5 points and 7.5 rebounds per game for Bulleen... Named in the WNBL All Star Five... 2010-11: Was a key member of the 2010-11 Bulleen Boomers (teammate with Elizabeth Cambage) en route to winning the WNBL Championship... Averaged 14.1 points, 5.9 rebounds and 2.2 assists per game... Averaged 6.5 points and 4.0 rebounds in two postseason games... 2009-10: Averaged 10.5 points and 5.9 rebounds per game in her first season with Bulleen... 2008-09: Debuted in the WNBL with AlS, appearing in 21 games and averaging 10.5 points, 5.2 rebounds and 1.0 assists per game.

#### Percenal

Born in Melbourne, Australia... Has one sister, Alanna... She also has two dogs. Suzie and Bailey and is a self-confessed psycho St. Kilda supporter.





2014 ROSTER

**PLAYERS** 

Augustus

Brunson

**Dantas** 

Liston

McCarville

L. Moore

M. Moore

Peters

A. Taylor

Whalen

White

Wright

TABLE OF CONTENTS

## Staff Directory —

LYNX TEAM DIRECTORY
Owner

 Owner
 Glen Taylor

 Cheif Executive Officer
 Rob Moor

 President
 Chris Wright

 Executive Vice President and CFO of Minnesota Timberwolves
 Roger Griffith

LYNX DEDICATED STAFF

Director of Business Operations
Sr. Manager of Lynx Ticket Sales & Service
Public Relations Manager
Marketing Manager
Ashley Carlson
Marketing Manager
Amy Kuehn
Community Relations Manager
Sr. Account Executive
Account Executive
Ben Cookson, Matt Corners, Emma Sandstrom, Keith Taylor,
Taylor Adrian, Kayla Vopat

Fan Experience Specialists Chelsey Nelson, Tara Smith Lynx Mascot Jack Billion

LYNX BASKETBALL OPERATIONS

Head Coach
Assistant Coaches
Assistant Coaches
Head Athletic Trainer
Head Strength & Conditioning Coach
Basketball Operations Coordinator

Cheryl Reeve
Shelley Patterson, Jim Petersen
Chuck Barta
Keith Uzpen
Clare Duwelius
Clare Duwelius

**BUSINESS OPERATIONS** 

Manager of Office Services/Executive Assistant to the CEO Susan Eitel Executive Assistant to President/Sales & Marketing Coordinator Mary Bohmbach

COMMUNICATIONS & MARKETING

Sr. Vice President of Marketing & Communications, Chief Marketing Officer
Vice President of Communications

Ted Johnson
Brad Ruiter

**ANALYTICS & RESEARCH** 

Vice President of Analytics & Technology
Business Research Analyst
Sr. Database Coordinator
Business Research Coordinator
Andrew Maher

LYNX BROADCASTERS

Lynx Radio Broadcaster Alan Horton
Studio Host and Executive Producer John Focke
Lynx Television Play-By-Play Marney Gelner
Lynx Television Analyst Lea B. Olsen

BROADCAST

Director of Broadcast Dan Larkin
Production Manager Erik Nelson
Videographer/Editor Noah Ferche
Traffic & Production Coordinator Cal Soderquist
Sr. Motion Graphic Designer/Editor Tim McDonough
Sr. Video Editor Joe Kronenberg

**COMMUNITY RELATIONS** 

Manager of Community Relations Matt Makovec Community Relations Coordinator Kristin Edmundson

**CREATIVE SERVICES** 

Senior Creative Services Manager
Production Manager
Graphic Designers
Top Regional Photographer

Henry Moore
John Schissel
Addie Borgh, Derrick Avilles
David Sherman

**DIGITAL MEDIA** 

Director of Digital Media

Web Editor/Writer

Social Media Coordinator

Interactive Designers/Developers

Bridget Anderson

Sam Flood, Kelly Pedersen

**FACILITIES DEVELOPMENT** 

Facilities Project Manager Brian Kimmes

**LIVE PROGRAMMING & ENTERTAINMENT** 

Director of Live Programming & Entertainment
Game Presentation & Production Supervisor
Chris Vanderbeek
Production Coordinator
Dance & Performance Manager
Athenia Elie
Mascot Supervisor
Dave Warner

MARKETING

Vice President of Marketing Kristy Badger
Senior Director of Brand Programs John O'Connell
Event Marketing Manager John Hanson
Marketing Account Manager Lindsay Milne

**PUBLIC RELATIONS** 

 Public Relations Manager
 Aaron Seehusen

 Communications Manager
 Dan Bell

 Public Relations Coordinator
 Alex King

 Corporate Communications Manager
 Kylie Crull

 Statistician
 Paul Swanson

**RETAIL OPERATIONS** 

 Manager of Retail Operations
 Matt Noll

 Assistant Store Manager
 Eric Lorenzen

**TECHNOLOGY** 

Director of Technology

Network Engineer

Justin Butler
Daniel LaCoursiere

**FINANCE** 

Vice President of Finance Peter Stene
Manager of Financial Reporting Tim Kauppi
Accounting Manager Marci Schwen
Sr. Accounting & Payroll Manager J.T. Hoffman
Payroll/Ticketing Specialist Erich Heber
Accounts Payable Clerk/Mail Room Specialist Vicky Reynolds

**HUMAN RESOURCES** 

Director of Human Resources Sianneh Mulbah Human Resources Generalist Kirsten Hengstler Human Resources Assistant/Receptionist Britney Roach

MEDIA
2013 SEASON
2013 PLAYOFFS
HISTORY
RECORDS
PLAYOFFS
PRESEASON

**OPPONENTS** 

COMMUNITY

**WNBA** 

**Additional Rights** 

ADMINISTRATION



## Staff Directory -

TICKET SALES & SERVICES

Sr. Vice President & Chief Revenue Officer Ryan Tanke
Vice President of Ticket Sales & Service Corey Breton

**BASKETBALL ACADEMY** 

Vice President of Fan Experience & Basketball Academy
Basketball Academy Manager
Basketball Academy Sales Manager
Basketball Academy Coordinator

Vice President of Fan Experience & Basketball Academy
Manager
Matt Bare
Pat Freeman

**BOX OFFICE** 

Sr. Box Office Manager Eric Caufield
Sr. Ticketing Specialist Tony Nguyen
Ticketing Specialist Tyler Swanson

**GROUP EVENTS** 

Sr. Manager of Group Events
Mike Fuhrman
Sr. Manager of Group Programming
Account Representatives
Mickey Kirk, Kate LaFerriere,
Emma Hassen, Chelsea Burn, Alex Payne
Group Events Specialist

Mike Fuhrman
Jane Thede
Account Representatives
Mickey Kirk, Kate LaFerriere,
Emma Hassen, Chelsea Burn, Alex Payne
Jared Hensch

**INSIDE SALES** 

Inside Sales Manager
Inside Sales Associates

RJ Zimmerman, Alex Gustafson, Cyle Kiger, Andrew McFerrin
Patrick Brown, Troy Hopkins, Richard Millis, Paul Nordlund, Matt Terry
Dan Chapman, Bryce Burkman, Lacey Dennison

**MEMBERSHIP SERVICE** 

Director of Membership Service
Sr. Account Executive
Account Executives
Account Executives
Account Representatives
Conor Noonan, Annie Eversman
Account Representatives
Zach McGowan, Ashley Heinlein
Membership Service Coordinator
Andy Voigt

**PARTNERSHIP SALES & ACTIVATION** 

Vice President of Partnership Sales & Activation
Director of Partnership Sales
Partnership Sales
Mike Welch
Partnership Sales Managers
Sr. Manager of Partnership Activation
Sr. Partnership Activation Executive
Partnership Activation Executive
Sr. Partnership Activation Executive
Laura Shearer, Joanna Opitz, Suzie Hewitt

PREMIUM SEATING

Premium Seating Manager
Premium Sales Manager
Stanley Jackson
Sr. Account Representative
John Torris
Stanley Jackson
Adam Skibek

**REVENUE STRATEGY & OPERATIONS** 

Director of Revenue Strategy & Operations
Client Development Manager
Chris Palaia
Sales & Service Events Manager
Laura Janquart
Sales Strategy & Operations Supervisor
Elizabeth Boser
Partnership Strategy & Operations Supervisor
Lauren Hazuka
Sales & Service Event Coordinator
Grace Sanders

**SEASON MEMBERSHIPS** 

Director of Season Memberships

Manager of Season Memberships

Account Executive

Account Representatives

Jim Heinmiller, Ryan Kirkpatrick, Kyle Burns, Alisha Cleary

SCHEDULE

TABLE OF CONTENTS

2014 ROSTER

PLAYERS

Augustus

Brunson Dantas

Liston

McCarville
L. Moore

M. Moore

Peters

A. Taylor

Whalen White

Wright

Additional Rights

**ADMINISTRATION** 

MEDIA

2013 SEASON

2013 PLAYOFFS

HISTORY

RECORDS

PLAYOFFS PRESEASON

OPPONENTS

WNBA



## Administration



**GLEN TAYLOR** owner

TABLE OF CONTENTS 2014 ROSTER

Augustus

Brunson

**Dantas** 

Liston McCarville

L. Moore

M. Moore

Peters

A. Taylor

Whalen

White Wright

**Additional Rights** 

#### **ADMINISTRATION**

**MEDIA** 2013 SEASON 2013 PLAYOFFS **HISTORY RECORDS PLAYOFFS PRESEASON OPPONENTS** 

**WNBA** 

COMMUNITY

On March 23, 1995. Glen Taylor closed the deal that made him majority owner of the Minnesota Timberwolves. He added the title of NBA owner to a list that already included international businessman, state senator, entrepreneur, philanthropist and executive of the year. In October 2002, Taylor became the majority owner of the WNBA's Minnesota Lynx after a change in the league's ownership structure. Taylor had served as the operating owner of the Lynx for the previous four seasons of the team's exsistence, beginning with the 1999 inagural campaign.

Before he even completed his first full season as Timberwolves owner, Taylor set in motion his plan for making a mark on the Minnesota sports scene. Prior to the completion of the sale of the team from Mary Wolfenson and Harvey Ratner, Taylor installed RobMoor, Roger Griffith and Chris Wright to run the business functions of the franchise. In 1999, Taylor brought women's professional basketball back to the Twin Cities by operating the Lynx and added the duties of Lynx Chief Operating Officer to Griffith's responsibilities. In the winter of 2008, Taylor shifted the balance of power within the Lynx by naming Griffith the company's Executive Vice President and appointing longtime Timberwolves and Lynx Vice President of New Business Development Conrad Smith as the new Chief Operating Officer of the Lynx. During the 2009 off-season, Taylor appointed longtime successful WNBA assistant coach Cheryl Reeve as the franchise's seventh head coach.

Glen Taylor is chairman of the multinational Taylor Corporation, based in Mankato, MN, He earned a Bachelor of Science degree from Minnesota State University, Mankato. During this period, he worked part time at Carlson Wedding Service, a print shop specializing in formal invitations. After graduation he continued to work at the company, developing strategies to cut delivery time, improve service and expand offerings. Taylor purchased the company in 1975, assembled a passionate leadership team and dramatically expanded the firmis capabilities, growing it into one of the largest privately held companies in the United States, Today Taylor Corporation, based in North Mankato, includes more than 80 subsidiaries providing business and personal communications products, technologies and marketing services. Other enterprises owned by Glen are in securities, agricultural, and medical fields. He continued his education at the Harvard Graduate School of Business. In 1997, Mankato State University awarded Taylor their first honorary doctorate. Taylor received the degree of Honorary Doctor of Laws for his distinguished professional career and volunteer service. In October 2001, Taylor was inducted into the Minnesota State University. Mankato Hall of Distinction.

Taylor's business savvy has been recognized by Corporate Report magazine, which honored him as its Executive of the Year (1987), and the Sales and Marketing Executives of Minneapolis/St. Paul, who awarded him with their Sales Executive of the Year Award (1999). He was also inducted into the Minnesota Hall of Fame (2002) by Twin Cities Monthly Magazine.

Taylor was elected to the Minnesota Senate in 1980, where he served until 1990. He became assistant Senate minority leader in 1982. From 1984 to 1986, he served as Senate minority leader. While in the Senate, Taylor was instrumental in providing leadership in the areas of higher education, child care and economic development policies.

He has served on the NBA Planning Committee and has been Chairman of the Audit Committee. In October of 2008, Taylor was named chairman of the NBA's Board of Governors.

Through personal involvement, Taylor has remained active in many community, civic and charitable causes. He has also has served on his church's board of deacons and board of trustees and on the Mankato State University Foundation board of directors.

Taylor and his family have provided financial assistance and participated in missions to Africa, Turkey, Egypt and Central America to support the Starkey Hearing Foundation and Common Hope

Nationally, Taylor has provided expert testimony on business and child care issues to the U.S. Senate and House of Representatives and served as a committee chair on the 1991 Commission on Reform and Efficiency (CORE).

Taylor and his wife, Becky, live in Mankato. Their children and grandchildren enjoy attending many of the Timberwolves and Lynx games.

#### LIMITED PARTNERS

#### William F. Bieber

Chairman of Acrometal Management Corporation, Wayzata, Minn. Bieber resides in his native Wayzata, Minn.

#### Ralph W. Burnet

Chairman Coldwell Banker Burnet, Edina, Minn. Burnet resides in his hometown of Wayzata, Minn.

#### Dennis Frandsen

Owner/CEO of Frandsen Corporation, Forest Lake, Minn. A native of Luck, Wis., Fransden resides in Rush City, Minn.

#### R. Wynn Kearney, Jr.

Kearney is senior surgeon of the Orthopaedic & Fracture Clinic, Mankato, Minn., and resides in his hometown of Mankato.

#### Fred Lutz

Lutz, a retired soft drink bottler, resides in North Mankato.

#### John E. Moore

President of Moore G.P. LLC. A native of Edina, Minn., Moore resides in Minneapolis. Minn.

#### Thomas E. Moore

Senior Vice President Investments at UBS Financial Services Inc. Moore resides in Edina, Minn.

#### Teri E. Popp

Community volunteer and an attorney residing in Orono, Minn.

#### William J. (Bill) Popp

Owner/President of Popp.com, Inc., Golden Valley, Minn. A native of Minneapolis, Popp resides in Orono. Minn.

#### Jovce Sexton

President Sexton Family Foundation. Sexton resides in Incline Village, Nev.

#### William Sexton

Retired President/Owner Old Northwest Company, Sexton resides in Incline Village, Nev.



## Administration



ROB MOOR chief executive officer

SCHEDULE

TABLE OF CONTENTS

2014 ROSTER

PLAYERS

Augustus

Brunson

Dantas

Liston McCarville

L. Moore

M. Moore Peters

. . .

A. Taylor

Whalen White

Wright

Additional Rights

#### ADMINISTRATION

MEDIA 2013 SEASON 2013 PLAYOFFS HISTORY

RECORDS

**PLAYOFFS** 

PRESEASON

**OPPONENTS** 

**WNBA** 

COMMUNITY

Rob Moor became chief executive officer of the Minnesota Timberwolves in 2004 following 10 years as the team's president. While reorganizing the Timberwolves and building a first-class staff, Moor was also involved in securing a WNBA franchise for Minnesota in 1998 and, in 2004, leading the effort to form Midwest Entertainment Group and manage Target Center until the spring of 2007.

Moor's strategic goals for the Timberwolves and Lynx revolve around customer service and a fancentered attitude. 'If we provide great customer service and great entertainment we will always be successful,' Moor says.

In a career that began at MGM Studios in Culver City, California, Moor was involved in the merger with United Artists and the subsequent sale of the studio to Ted Turner. Moor worked for Turner Entertainment for two years before moving to 20th Century Fox in film distribution. While at Fox, Moor had the opportunity to join the Los Angeles Kings where he transitioned his entertainment career to sports. Moor was the executive vice president of the Los Angeles Kings when he moved to Minnesota to lead the Timberwolves.

In addition to being on the executive committee of Meet Minneapolis, Convention and Visitors Association, Moor is also active in fund-raising efforts for several non-profit organizations. Born in Geneva, Switzerland, Moor was raised in Europe and moved to the United States in 1966.

Moor currently resides in Plymouth, Minn.



CHRIS WRIGHT president

This season marks Chris Wright's 24th year with the Timberwolves and Lynx organizations and ninth as the teams' president. Wright is responsible for the day-to-day operations of the teams.

He leads a senior management group that is responsible for setting the strategic direction of the business operations of the franchise. By developing a culture where everyone understands their role and supports each other, Wright and his senior management team are integrating the business and basketball operations to meet the strategic and financial goals of the team.

As president, Wright also articulates the mission of the organization, which is to surround fans with the world-class athleticism and complete entertainment of the NBA and WNBA. Whether coming to the arena, watching a game on television, purchasing a ticket online, or meeting players and staff in the community, Lynx and Timberwolves fans know that they are the sole focus of the organization's efforts. To mission, Wright has established company-wide priority around an unwavering work ethic, valuing excellence and being active members of the community.

Wright believes that by developing a culture that emphasizes "one team," "one voice," and "one with our community," the Timberwolves and Lynx will have the ability to achieve great things. He believes in hiring a staff that is genuinely optimistic and passionate about the franchise, a staff that is professional, yet strives for fun with Timberwolves and Lynx fans and clients.

A native of England, Wright came to the United States in 1978. Prior to joining the Timberwolves and Lynx, he spent three years working for the state of Minnesota, first as a consultant working on bids for major national and international events, including the programming of the \$17.4 million National Sports Center in Blaine, Minn. Prior to that, Wright also served as general manager for two Major Indoor Soccer Leaque Teams, the Pittsburgh Spirit (1981-86) and the Minnesota Strikers (1986-87).

Wright, who graduated from Carnegie College of Physical Education in Headingly Leeds, Yorkshire, England, is very involved in and consults with many local charities and youth sports programs. He was elected to and serves on the board of the Minneapolis Downtown Council and the Minneapolis Regional Chamber of Commerce.

He resides in Eden Prairie, Minn., with his wife, Walla, and daughter, Christy. Wright also has two sons Ned and Jeff. and daughter-in-law Amy.



## Administration



ROGER GRIFFITH executive vice president

TABLE OF CONTENTS 2014 ROSTER

**Augustus** 

Brunson

**Dantas** 

Liston

McCarville

L. Moore

M. Moore

Peters

A. Taylor

Whalen

White Wright

**Additional Rights** 

#### ADMINISTRATION

**MEDIA** 2013 SEASON 2013 PLAYOFFS **HISTORY** 

**RECORDS** 

**PLAYOFFS** 

**PRESEASON** 

**OPPONENTS** 

**WNBA** 

COMMUNITY

Roger Griffith joined the Timberwolves organization in 1994 as Executive Vice President and CFO. In this role, he is responsible for all accounting, box office, budgeting, finance and personnel operations for the organization.

In 1999, he added the duties of chief operating officer of the WNBA's Minnesota Lynx to his responsibilities, and transitioned to executive vice president of the Lynx prior to the 2009 WNBA season.

Prior to coming to the Timberwolves and Lynx, Griffith gained a variety of experience in public and private industry. He previously worked for Taymark, a Taylor Corporation company, as division manager of the ad specialty direct mail division. He also worked for Northwest Airlines as the director of internal audit and spent time with a public accounting firm.

A native of Shakopee, Minn., Griffith graduated magna cum laude from Augsburg College in 1984 with a degree in business administration with a concentration in accounting. In 1988, he earned his MBA in general management from the University of Minnesota.

Griffith resides in Eagan, Minn., with his wife, Jean, and daughters, Emma and Abby.



**CARLEY KNOX** director of lynx business operations

Carley Knox is entering her fifth season with the Minnesota Lynx and her tenth in the WNBA. In December 2012, she was named the Lynx Director of Business Operations and acts as the primary liaison between the team and WNBA on league-wide business and marketing initiatives. Knox oversees the day to day business operations of the Lynx, including business development, budget management, community relations, scheduling, preseason games, and logistics. Additionally, Knox maintains her role within the development of corporate sales and tickets sales.

Originally hired by the Minnesota Lynx in January 2010 as the Business Development Manager, her focuses included corporate partnerships and ticket sales. She came to Minnesota after spending 5 years with the WNBA's Detroit Shock where she was the Director of Sales and Marketing.

Knox attended Ohio University and earned degrees in both sports administration and women's studies. She was also a member of the Ohio University Women's Soccer Team when they won the Mid-American Conference Championship in 1998. She then went on to coach women's soccer at St. Bonaventure University in Olean, New York.

Upon returning to Ohio she took a position with an LPGA tournament, specifically The Jamie Farr Owens Corning Classic, where she worked with operations, marketing, and sales. In the fall of 2002 she took a graduate assistantship at Bowling Green State University, where she obtained her M.A. in Sports Administration and Women's Studies.

Knox currently resides in Minneapolis, MN.



## **Head Coach**



CHERYL REEVE head coach

## SCHEDULE TABLE OF CONTENTS 2014 ROSTER PLAYERS

Augustus

Brunson

Dantas Liston

McCarville

L. Moore

M. Moore

Peters

A. Taylor

Whalen

White Wright

Additional Rights

3 11

## ADMINISTRATION

MEDIA
2013 SEASON
2013 PLAYOFFS
HISTORY
RECORDS
PLAYOFFS
PRESEASON
OPPONENTS

**WNBA** 

COMMUNITY

#### WNBA COACHING CAREER

Season(s)	Team	Position
2001-2	Charlotte Sting	Assistant Coach
2003	Cleveland Rockers	Assistant Coach
2004-5	Charlotte Sting	Assistant Coach
2006-7	Detroit Shock	Assistant Coach
2008	Detroit Shock	Assistant Coach/Director of Player Personnel
2009	Detroit Shock	Assistant Coach/General Manager
2010-13	Minnesota Lynx	Head Coach

Cheryl Reeve completed her fourth season as Lynx head coach in 2013, leading the Lynx to a WNBA-best 26-8 record en route to winning its third consecutive Western Conference Championships. Since taking over as Lynx head coach, Reeve owns a career 93-43 record, the most coaching wins in franchise history. She was initially named head coach on Dec. 8, 2009, taking over for former head coach Jennifer Gillom. On Dec. 6, 2012, Reeve signed a multi-year contract extension with the club.

Under Reeve's tutelage, the Lynx won a league-best 80 since the start of the 2011 season, becoming just the third team in history to string together three 25+ win seasons together. Reeve led the Lynx to three consecutive WNBA Finals appearances in 2011, 2012 and 2013, including winning the first championship in franchise history in 2011, followed by the franchises second championship in 2013. Minnesota's 80 regular season wins over the past three seasons match Houston (1998-2000) for the second highest three-year aggregate win total in WNBA history (81 - Los Angeles, 2000-02). Since taking over in 2010, Reeve's .684 winning percentage ranks first in WNBA history, one of just three coaches to win at least 60% of their games in league history (Cooper. .663; Chancellor .655).

Reeve guided the Lynx to the first championship in franchise history in 2011, being named the WNBA Coach of the Year after leading Minnesota to a league-best 27-7 regular season record. The Lynx made a 14-game improvement from 2010, marking the second-largest single-season win increase in WNBA history. Reeve led the Lynx to their second franchise championship in 2013 after leading Minnesota to a league-best 26-8 regular season record.

Reeve's coaching resume includes 21 years as both an assistant and a head coach at the collegiate and WNBA levels. In 2009, Reeve served as an assistant coach with the WNBA's Detroit Shock, and was promoted to the team's general manager position just three games into the season. Hired by three-time WNBA champion head coach Bill Laimbeer, Reeve joined the Shock coaching staff in 2006 and helped the franchise reach the WNBA Finals in each of her first three years, winning WNBA titles in 2006 and 2008. During her four years with Detroit, the team held an 87-49 win/loss record and won at least 18 games each season, including 24 in 2007. Reeve also served as the Shock's director of player personnel in 2008.

Reeve got her start in the WNBA with the Charlotte Sting in 2001 when she joined Anne Donovan's staff as an assistant coach. After posting an 8-24 record in 2000, Charlotte turned things around in Reeve's first year, going 18-14 en route to advancing to the WNBA Finals. Reeve spent the 2002 season again in



Charlotte before joining Dan Hughes' coaching staff in Cleveland for the 2003 season. Reeve returned to the Sting in 2004 and 2005 before joining Detroit in 2006. In Reeve's nine years as an assistant in the WNBA, she compiled a .543 winning percentage (163-137 W/L), including seven postseason appearances and advancing to the WNBA Finals four times.

Before joining the WNBA coaching ranks, Reeve spent 12 years coaching collegiately, including a five-year stint as head coach at Indiana State from 1995-2000. Reeve guided the Sycamores to the program's first postseason berth in 20 years following the 1998-99 campaign.

Reeve also spent five years as an assistant coach at George Washington. During that time, the Colonials posted five 20-win seasons, captured three Atlantic 10 Conference Championships and appeared in four NCAA Tournaments. Reeve got her start in coaching at her alma matter, La Salle, as an assistant coach for two seasons.

As a player at La Salle, Reeve led the nationally-ranked Explorers to a 25-5 record in 1987-1988. She was named All-Metro Atlantic Conference and was an All-Big 5 selection as a senior. Reeve holds the school record for most games started (110) and ranks fourth on La Salle's career assist leader board (420).

Reeve excelled athletically and academically at La Salle, graduating with a degree in computer science/management information systems. A Rhodes Scholar nominee, Reeve received both a MAAC Scholar-Athlete Post Graduate Award and a NCAA Post-Graduate Scholarship in 1988. She went on to earn her master's degree in business administration from her alma mater while also serving two years as an assistant coach for the Explorers.



## SCHEDULE TABLE OF CONTENTS 2014 ROSTER

Augustus

Brunson

**PLAYERS** 

Dantas Liston

McCarville

L. Moore

M. Moore Peters

. . .

A. Taylor

Whalen White

Wright

Additional Rights

#### **ADMINISTRATION**

MEDIA
2013 SEASON
2013 PLAYOFFS
HISTORY
RECORDS

**PLAYOFFS** 

PRESEASON

OPPONENTS

WNBA

COMMUNITY

## Administration



JIM PETERSEN assistant coach

Jim Petersen completed his fifth season as the Lynx assistant coach in 2013. In 2009, Petersen was hired by then head coach Don Zierden as assistant coach, and remained behind the bench when Jennifer Gillom took over the reigns prior to the start of the season. New head coach Cheryl Reeve retained Petersen on her staff for the 2010 season.

With the Lynx, Petersen is responsible for the team's scouting efforts, talent evaluation, and player development with a focus on the post players.

In addition to his coaching duties with the Lynx, Petersen has spent the past 12 seasons with the Minnesota Timberwolves broadcast staff

Petersen spent his eight-year NBA career (1984-92) with the Houston Rockets, Sacramento Kings and Golden State Warriors. Petersen finished with career averages of 6.9 ppg and 4.8 rpg in 491 games, 208 starts.

A native of Minneapolis, Petersen won the Minnesota Mr. Basketball award as a high school senior in 1980. Prior to his NBA playing and broadcasting careers, Petersen played four seasons for the University of Minnesota Golden Gophers, winning the Big Ten Championship in 1982.

After leaving the NBA, Petersen worked for the NBA Players Association in their player programs division, facilitating seminars in NBA locker rooms on topics such as AIDS awareness, substance abuse and career/financial planning for life after basketball.

Petersen currently resides in Wayzata along with his wife, Tika, and son, Sanjay.



SHELLEY PATTERSON assistant coach

The 2013 season was Patterson's third year as an Assistant Coach and third year with the Minnesota Lynx.

With the Lynx, Patterson provides support in opponent scout preparation and game planning as well as individual player development.

Prior to coming to the Lynx, Patterson, a 22-year coaching veteran in both the professional and collegiate ranks, spent the previous three years on Brian Agler's staff in Seattle. Prior to that, Patterson spent parts of eight years working in different capacities with five WNBA organizations.

Patterson began her career in Houston where she served as Director of Basketball Operations and won a WNBA Championship with the Comets during the 1999 WNBA season. She then spent four years (2000-2003) working as an assistant coach with the Indiana Fever before joining the coaching staff of the Phoenix Mercury in 2004.

In addition to her work in the WNBA, Patterson served as head coach for the National Women's Basketball League's Chicago Blaze in 2005 and worked as an assistant coach with the Philadelphia Rage of the ABL during the 1998-99 season.

Patterson began her coaching career in 1989 as a recruiting coordinator at Indiana State University and has held positions at Ohio University, the University of Arizona, Wake Forest and Dayton.



CLARE DUWELIUS basketball operations coordinator

The 2014 season is Clare Duwelius' first season with the Minnesota Lynx.

As the Basketball Operations Coordinator, Duwelius is responsible for all of the day-to-day operations of the basketball operations department, including the organizing of the team's travel arrangements, scheduling of team practices at home and on the road, preparing facilities for the Lynx and visiting teams, as well handling all uniform and equipment related tasks for the members of the Lynx basketball program.

A native of Des Moines, Iowa, Duwelius graduated from Wayne State College where she participated on the women's basketball team and earned her degree in Sports Management. Upon graduating, Duwelius went on to Southwest Minnesota State University and obtained her Master's in Business Administration degree while being the Graduate Assistant for the SMSU women's basketball team. Over the last two years, Duwelius has assisted in all operations of the program including practice planning, facility preparation, equipment managing, team travel, video exchange, and scouting reports.



## SCHEDULE TABLE OF CONTENTS

PLAYERS
Augustus

2014 ROSTER

Brunson

Dantas

Liston McCarville

L. Moore

M. Moore

Peters

A. Taylor

Whalen

White Wright

\_

Additional Rights

## ADMINISTRATION

MEDIA
2013 SEASON
2013 PLAYOFFS
HISTORY
RECORDS
PLAYOFFS
PRESEASON
OPPONENTS

**WNBA** 

COMMUNITY

## **Medical Staff**



SHELDON BURNS vice president of team medical services

Dr. Sheldon Burns returns for his 16th season as Medical Director for the Minnesota Lynx, and his sixth as Vice President, Taem Medical Services. Burns was elevated to the Vice President title on January 17, 2007. A doctor at Edina Family Physicians, Burns is a Board Certified Specialist in Family Practice, Emergency Medicine and Sports Medicine.

His duties with the Lynx include serving as team physician, coordinating medical care and assisting in other club medical matters. Burns also serves as the vice president of team medical services for the Timberwolves. For his work with numerous NBA teams, Burns was named the National Basketball Trainers Association 2005 NBA Physician of the Year. He has served as team physician for a total of 11 United States Olympic or World Championship teams, most recently for the gold-medal-winning U.S. men's and women's basketball teams at the 2008 Summer Olympics in Beijing. Additionally, he has served as tournament physician for the Minnesota State High School League.

Burns is a Clinical Professor at the University of Minnesota Medical School and is active in teaching sports medicine at the Minneapolis Sports Medicine Center. He was a deputy medical commissioner of the International Olympic Committee and has worked in eight Olympic Games.

A native of Grand Meadow, Minn., and raised in Nisswa, Minn., Burns received his undergraduate degree from Hamiline University and earned his medical degree in 1974 from the University of Minnesota Medical School.

Burns and his wife, Linda, reside in Minneapolis and have two children. Alicen and Evan.



CHUCK BARTA head athletic trainer

Chuck Barta returns for his eighth season as Head Athletic Trainer for the Minnesota Lynx. Barta brings more than two decades of experience as an athletic trainer to the Lynx staff, including 18 seasons with the Minnesota Vikings.

After earning his athletic training degree from the University of Wisconsin-LaCrosse in 1988, Barta worked two years as the Institute for Athletic Medicine's athletic trainer in Eden Prairie, Minn. He volunteered as the Minnesota Junior Olympics' athletic trainer and was interim athletic trainer for the University of Minnesota football in the spring of 1989.

Four seasons as a student athletic trainer during Vikings training camps prepared Barta to become the team's fulltime assistant athletic trainer in 1988. In 1996 Barta was honored as the Vikings were named the NFL Athletic Training Staff of the Year. In 2004 Barta was instrumental in developing the Safety Committee for the Vikings and worked to make the organization OSHA compliant. Barta was also a member of the NFL's cardiovascular health subcommittee. In 18 NFL seasons, including seven as the team's Head Athletic Trainer, Barta revolutionized the care and treatment of one of the NFL's most successful franchises

Barta worked with the Vikings until January 2006 when a coaching change prompted a change in training staffs. Since that time he worked with the USA Gymnastics medical team, as a Triage Coordinator at the Fairview Sports & Orthopedic clinic in Burnsville, Minn and provided athletic training coverage to local high schools through the Institute for Athletic Medicine. Barta also consults for HQ, Inc., makers of the Cortemp core body temperature monitoring system.

A native of Columbia Heights, Minn, Barta is a member of the National Athletic Trainers Association and Minnesota Athletic Trainers Association. He was vice president of the MATA from 1990-92 and served on the MATA Golf Tournament committee from 1993-02. He enjoys traveling, boating and fishing with his family as well as coaching his son and daughter's youth sports teams.

Barta, his wife Chris, son Brandon and daughter Mackenzie reside in Maple Grove.



KEITH UZPEN associate athletic trainer & head strength & conditioning coach

The 2014 season will be Keith Uzpen's sixth season as Associate Athletic Trainer for the Lynx. It will also be Uzpen's fifth as Head Strength and Conditioning Coach for the team.

Uzpen also works as Clinic Coordinator for Fairview Sports & Orthopedic-Oak Ridge. He works with two Orthopedic Surgeons.

He was a Lead Athletic Trainer for Institute for Athletic Medicine (IAM), Uzpen had been the Head Athletic Trainer at Andover High School through IAM for five years.

Uzpen received his Bachelor of Science degree in Athletic Training from Minnesota State University, Mankato, in 2005. Uzpen was a graduate assistant for Indiana University before transferring to finish his Masters degree at the University of Minnesota, Twin Cities. In 2008 he received a Masters of Education degree in Applied Kinesiology from the University of Minnesota, Twin Cities.

He is a member of the National Athletic Trainers Association, Great Lakes Athletic Training Association and Minnesota Athletic Trainers Association, as well as a part of the Public Relations Committee and Honors and Awards Committee for Minnesota Athletic Trainers Association.

Uzpen grew up in Hamden, Connecticut and Cottage Grove, Minnesota. He now lives in Richfield with his wife and two dogs.



## Lynx Front Office Staff -

SCHEDULE

TABLE OF CONTENTS

2014 ROSTER

PLAYERS

Augustus

Brunson

**Dantas** 

Liston

McCarville

L. Moore

M. Moore

Peters

A. Taylor

Whalen

White

Wright

**Additional Rights** 

#### ADMINISTRATION

MEDIA 2013 SEASON 2013 PLAYOFFS

HISTORY

RECORDS

**PLAYOFFS** 

**PRESEASON** 

**OPPONENTS** 

**WNBA** 



CARLEY KNOX
Director of Business
Operations



STEVE BENO Ticket Sales Manager



ASHLEY CARLSON
Public Relations Manager



AMY KUEHN Marketing Manager



AMANDA COLLINS Community Relations Manager



**ERIN HENNING**Sr. Account Executive



TAYLOR ADRIAN
Account Executive



BEN COOKSON Account Representative



MATT CORNERS
Account Representative



EMMA SANDSTROM Account Representative



KEITH TAYLOR Account Representative



KAYLA VOPAT Account Representative



CHELSEY NELSON Fan Experience Specialists



TARA SMITH
Fan Experience Specialists



## Target Center Staff -

SCHEDULE

TABLE OF CONTENTS

2014 ROSTER

PLAYERS

Augustus

Brunson

Dantas

Liston

McCarville

L. Moore

M. Moore

Peters

A. Taylor

Whalen

White Wright

Additional Rights

**ADMINISTRATION** 

**MEDIA** 

2013 SEASON

2013 PLAYOFFS

**HISTORY** 

**RECORDS** 

**PLAYOFFS** 

**PRESEASON** 

**OPPONENTS** 

**WNBA** 

**COMMUNITY** 

Jerry Abell	Manager, Production
Wendy Almquist	
Nancy Bach	
David Balcer	Director, Ticketing
Scott Beine	Manager, Custodial
Tom Bolstad	Lead Stagehand/Stage Mgr
Mark Christopherson	Electrician
Courtney Dveris	
Dave Dvorak	Maintenance Tech I
Emily Emilien	
Jane Espenson	Director, Human Resources
Nancy Fortney	Manager, Events
Sara Grunewald	Asst. Director, Ticketing
Barbara Hoffmann	Director, Hospitality
Katrina Jaeger	
Justin Johnson	Manager, Security
Aaron Liepins	Director, Security
Lynne Major	
Cheri Martin	Premium & Group Ticket Sales Rep
Steve Mattson	VP/General Manager
Bruce Mettner	Security Officer
Reginald Monroe	Security Officer
Kevin Moore	
Mitch Newhouse	Manager, Media Technology
Felipe Patterson	Security Officer
Dan Rehberg	Security Officer
Tom Reller	Sr. Director, Operations
Dave Schmid	,
Lori Schweder	Lead Ticket Seller
Jerry Skinaway	Supervisor, Conversion

Curvell Smith . . . . . . . . Conversion Crew Lead

Eric Stegmueller . . . . . . Lead Custodian

Rick Stepanek Lead Maintenance Tech
Karen Swan Manager, Group Marketing
Sandy Sweetser Sr. Director, Events Services and Marketing
Megan TeBrake Manager, Hospitality
Joel Tenner Maintenance Tech I
Daniel Walton Staff Accountant
Andy Warg Director, Booking
Duane Weaver Security Officer
Michell Williams Security Officer
Nicole Wirkler Box Office Supervisor



2014 ROSTER
PLAYERS
Augustus
Brunson
Dantas
Liston
McCarville
L. Moore
M. Moore
Peters
A. Taylor
Whalen
White
Wright
Additional Rights

TABLE OF CONTENTS

### Prowl

Prowl is a fun-loving character that entertains and energizes the crowd during Lynx games at Target Center. With his zany antics and high-flying dunks, Prowl whips Lynx fans into a frenzy.

Prowl makes countless appearances throughout the year in all corners of Minnesota. Be it a birthday party, a classroom, retail promotions, school fundraiser, corporate events, parades, and even wedding receptions, Prowl is the perfect way to bring life to any event.

If you would like to schedule Prowl, please call the Prowl coordinator at 612.673.8370, or e-mail your questions to prowl@lynxbasketball.com.







#### ADMINISTRATION

MEDIA 2013 SEASON 2013 PLAYOFFS HISTORY

RECORDS

PLAYOFFS

**PRESEASON** 

**OPPONENTS** 

**WNBA** 

**COMMUNITY** 

HEIGHT 5' 12"
WEIGHT 75 LBS
VERTICAL LEAP 12' (with trampoline)
FAVORITE MOVIE The Lynx Movie
FAVORITE BOOK Forest Cats of North America
FAVORITE DUNK Two-handed Windmill





TABLE OF CONTENTS

2014 ROSTER

PLAYERS

Augustus

Brunson

**Dantas** 

Liston

McCarville

L. Moore

M. Moore Peters

A. Taylor Whalen

White

Wright

Additional Rights

#### **ADMINISTRATION**

**MEDIA** 

2013 SEASON

2013 PLAYOFFS

**HISTORY** 

RECORDS

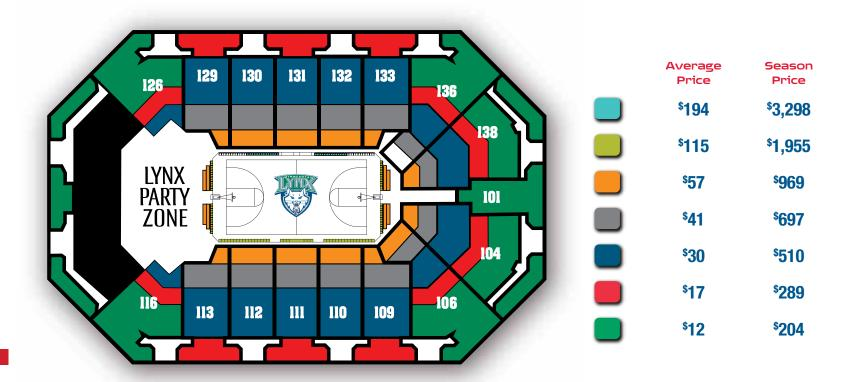
PLAYOFFS

**PRESEASON** 

**OPPONENTS** 

**WNBA** 

COMMUNITY



For more information regarding membership or group tickets call 612.673.8400.

For individual game tickets visit lynxbasketball.com/lynxtix.





2014 ROSTER

**PLAYERS** 

Augustus

Brunson

**Dantas** 

Liston

McCarville

L. Moore

M Moore

Peters

A. Taylor

Whalen

White

Wright

**Additional Rights** 

MEDIA

**HISTORY** 

**RECORDS** 

**PLAYOFFS** 

**PRESEASON** 

**OPPONENTS** 

COMMUNITY

**WNBA** 

**ADMINISTRATION** 

2013 SEASON

2013 PLAYOFFS

TABLE OF CONTENTS

## Public Relations & Broadcast



**BRAD RUITER** 

**Vice President of Communications** 

Brad Ruiter joins the Lynx organization this season as the team's vice president of communications. In this position, he is responsible for providing leadership and strategic direction to the public relations, broadcast and community relations departments.

Ruiter has more than 20 years of experience in the public relations and sports industries. He began his career as the Associate Director of Media Relations for the University of Minnesota Athletics Department, a position he held for nearly eight years. Ruiter also was Director of Communications for the Minnesota Twins where he managed the team's media relations efforts and communications strategies.

Ruiter also was Director of Communications and Marketing for the Minnesota Bankers Association and Group Manager for the public relations firm Weber Shandwick. Most recently, Ruiter worked as an independent media consultant, completing public relations and communications initiatives for a variety of local and regional companies.

A native of Clara City, Minn., Ruiter graduated from the Northwestern College (Minn.) with a degree in sports management. Ruiter volunteers his time serving as Vice President on the Board of Directors for the Eagan Athletic Association, where he also coaches youth baseball and basketball. He is also actively involved at Peace Church in Eagan as a Sunday School teacher and a member of the outreach/promotion team.

Ruiter and his wife Sara, son Griffin (10), and daughter Meredith (8), reside in Eagan, Minn.



**ASHLEY CARLSON** 

**Public Relations Manager** 

Ashley Carlson is entering her first season as the Public Relations Manager of the Minnesota Lynx. She joined the Timberwolves and Lynx organization prior to the 2012-13 NBA season, spending a season with the Timberwolves as a PR Associate before becoming the Lynx PR Associate during the 2013 championship run. As Public Relations Manager, Carlson is responsible for handling all local and national media requests involving players, coaches and front office personnel.

Prior to joining the Timberwolves and Lynx Organization, Carlson previously worked with the University of lowa Athletic Communications Department as an undergraduate assistant for three years. During her time with the Hawkeyes she served as the primary media contact for the men's and women's swimming and diving team and the women's rowing team, including planning and coordinating all media duties for the 2012 Men's and Women's Swimming and Diving Big Ten Championships.

Carlson graduated from the University of Iowa with a bachelor's degree in Journalism and Mass Communications and Sports Studies. She currently resides in Burnsville, Minn.



**MATT BISHOP** 

**Public Relations Associate** 

Matt Bishop is entering his first season as the Lynx Public Relations Associate. In his current position, Bishop is responsible for assisting in day-to-day efforts of the public relations department, including facilitating interviews at practices, composing community and marketing press releases and handling additional PR duties.

Prior to joining the Lynx Organization, Bishop served as a television play-by-play broadcaster for North Metro TV in Blaine, Minnesota during the 2013-2014 high school winter sports season. He served as the primary hockey broadcaster for NMTV's coverage of Blaine, Centennial and Spring Lake Park High School sports. Bishop also has two years of experience in the prestigious Northwoods League. The Director of Media Relations and Broadcasting for the Alexandria Beetles (now Blue Anchors) in 2010, Bishop also served as the radio broadcaster for the St. Cloud Rox in 2012. His media relations experience also includes working closely with the St. Cloud State Sports Information Department, providing coach and player interviews and features for the athletics website.

Bishop graduated from St. Cloud State University with a bachelor's degree in Mass Communications and an emphasis in Radio Broadcasting. He currently resides in Blaine, Minn.



**ALAN HORTON** 

Radio Play-By-Play Announcer

The 2014 season is Alan Horton's seventh as the play-by-play announcer for the Minnesota Lynx. Horton will call every Lynx home game this season on the team's radio home, BOB 106.

Horton also handles play-by-play duties for the Minnesota Timberwolves. Horton came to the Timberwolves and Lynx organiation after spending the summer of 2007 calling WNBA games for the Seattle Storm, as well as serving as the executive producer for the Seattle SuperSonics radio networks.

A native of Massachusetts, Horton spent 10 years in Southern California as a sports broadcaster on both radio and television. In addition to his time with the Storm, his play-by-play experience inclues the San Diego Padres, San Diego State University football, men's and women's basketball and baseball, as well as high school football.

Horton lives in Minneapolis with his wife, Amy, and their children, Andre and Alessandra.



JOHN FOCKE

**Executive Producer and Studio Host** 

John Focke joined the Minnesota Lynx Radio Network as producer and studio host before the start of the 2008 season. Beginning in 2012, Focke also acted as play-by-play announcer for Minesota lynx road games. He is also the producer and studio host for all Timberwolves games.

Prior to joining the Lynx, Focke was the voice of Northern Michigan University Hockey as well as the host of the University's football and basketball pregame, half-time and post game shows, in addition to providing color commentary for the games. A native of St. Paul, Focke graduated from Ohio University in 2002 before starting his career as a sports director at KATE Radio in Albert Lea, MN where he called play by play for the local high school and covered the Wolves, Twins, Vikings, Wild and Gophers.

Focke also spent a year with the Minnesota Wild as a part time producer with their Radio Network.



MARNEY GELLNER

**Television Play-By-Play Announcer** 

For the fifth consecutive season, Marney Gellner will serve as the television play-by-play announcer during Fox Sports North's eight telecasts in 2014.

Gellner joined FOX Sports North in October 2002 as the pregame show host and courtside reporter for the network's Minnesota Timberwolves telecasts. Gellner is also a sideline reporter and pregame/postgame host for Minnesota Twins and Minnesota Wild broadcasts, as well as Golden Gopher men's hockey telecasts.

Gellner was born and raised in North Dakota, and graduated from the University of Mary in Bismarck, ND where she played volleyball and softball.

Gellner lives in Carver, Minn. with her husband, Matt and their son, Grady (born in March 2008) and daughter. Finley (born in March 2010).



LEAB. OLSEN

**Television Color Analyst** 

Olsen begins her sixth year as the Lynx television color analyst for Fox Sports North. Olsen previously served as the Wolves sideline reporter on KSTC broadcasts. Olsen also spent seasons working on ESPN's WNBA broadcasts. In addition, Olsen is the television analyst for the Minnesota State Girls High School Basketball Tournament and the host for the Minnesota Bovs High School Basketball Tournament.

A former basketball player and and tri-captain for the Golden Gophers, Olsen received the Patty Berg Award for Academics as well as the FastBreak Award and Coaches Award for her effort both on and off the court. She graduated with a B.A. in journalism and mass communications from the University of Minnesota in 1990.

A native Minnesotan, Olsen attended Minneapolis South High School and played one year of basketball earning all-city and all-conference honors while leading the team in rebounding. Olsen currently resides in southwest Minneapolis with her husband Elliot and their children, Jada and Will.



## Media Information

#### CREDENTIALS

Press seating at Lynx home games at Target Center is available to accredited media at tables located courtside, in the court-level auxiliary media section. Single-game credentials must be requested no later than noon the day before the game (Friday at 5:00 p.m. for Sunday and Monday games). Requests should be made via e-mail (acarlson@lynxbasketball.com) or phone (612-673-1208) to Lynx Public Relations Manager Alex King, Fax requests will also be accepted at (612) 673-8407. Credentials are good for admittance to Target Center, the arena floor, the locker rooms, the media work room and the media dining room. Those requesting single-game credentials will be seated on a first-come, first-served basis. Those holding Lynx or WNBA season credentials may enter the building through the Target Center Media Entrance located at the corner of Sixth St. and Second Ave. Single-game credentials may also be picked up at the Media Entrance, ALL MEDIA WILL BE REQUIRED TO PRESENT A PHOTO IDENTIFICATION PRIOR TO RECEIVING THEIR CREDENTIALS, ALL BAGS ARE SUBJECT TO INSPECTION PRIOR TO RECEIVING A CREDENTIAL, Media members holding season passes should notify the public relations department if planning to cover a game in order to reserve seating. A media credential cannot be used to sit in spectator seating areas.

#### **SCHEDULE** DINING ROOM

Accredited media is offered a \$10 concession stand voucher, redeemable at any of Target Center's concession stands. Dining room usage will be limited to members of the media with valid Lynx or WNBA media passes. It is impossible to accomm odate family members, friends, quests or others. ANY ABUSE OF DINING ROOM PRIVILEGES WILL CAUSE FORFEITURE OF YOUR MEDIA PASS.

#### **SERVICES**

Complete statistics, along with pregame media notes, lineup information regarding injuries and other pertinent facts, will be furnished by the Lynx public relations department. Play-by-play sheets, halftime and final box scores and postgame coach/player guotes will be delivered to working media areas. There are sufficient electrical outlets available, and telephones are located at various points along press row and in the media work room. Preference for telephone use will be given to writers and broadcasters filing stories on deadline. The Lynx also provide one fax machine, which is available for complimentary use by working media.

#### **PHOTOGRAPHERS**

Only those photographers on assignment will be allowed space on the floor, and their media credentials must be worn prominently at all times. Credentials are good for admittance to Target Center, the arena floor, media work room and media dining room. Photographers are only allowed within the designated photographers area at each end of the court, unless permission is granted through the Lynx public relations department to shoot in other areas of the arena. Spaces will be reserved for local dailies and wire service photographers. Other spaces are available on a first-come, first-served basis. Positions may be switched or rotated upon agreement of all parties involved. Professional courtesy should apply in all cases. ALL BAGS ARE SUBJECT TO INSPECTION PRIOR TO RECEIVING A CREDENTIAL.

#### LOCKER ROOM

Both the Lynx and visitors locker rooms will be opened 90 minutes before game time and will remain open until 30 minutes before the contest begins. For example, locker rooms will be open from 5:30 p.m. - 6:00 p.m. for a 7:00 p.m. game. Both locker rooms will re-open 10 minutes after the game. cell phone use inside Wnba locker rooms is prohibited.

#### COURTESY

Your cooperation is requested in maintaining a working atmosphere in the media room, at courtside and in the locker room areas. During postgame interviews, preference for obtaining players and coaches will be given to game broadcast crews conducting live postgame shows, newspapers writing on deadline and television stations conducting live reports.

Your cooperation is requested in maintaining a working atmosphere in the media room, at courtside and in the locker room areas. During postgame interviews, preference for obtaining players and coaches will be given to game broadcast crews conducting live postgame shows, newspapers writing on deadline and televison stations conducting live reports.

#### 2014 WNBA KEY DATES

April 27 Training Camp Begins May 2 Preseason Games Begin

May 13 Last Possible Date for Preseason Games May 15 Final Roster Cut-Down Date (5:00 p.m. EDT)

May 16 Regular Season Begins

July 19 Boost Mobile WNBA All-Star 2014 Jult 23 Trade Deadline (8:00 p.m. EDT)

August 17 Regular Season Ends August 21 Playoffs Begin

August 29-Sept. 3 Eastern and Western Conference Finals

September 7 WNBA Finals Begins

September 17 Last Possible WNBA Finals Date

TABLE OF CONTENTS

2014 ROSTER

**PLAYERS** 

Augustus

Brunson

**Dantas** 

Liston McCarville

L. Moore

M. Moore Peters

A. Taylor

White

Whalen

Wright

**Additional Rights** 

MEDIA

ADMINISTRATION

2013 SEASON

2013 PLAYOFFS

**HISTORY** 

RECORDS **PLAYOFFS** 

**PRESEASON** 

**OPPONENTS** 

**WNBA** 



TABLE OF CONTENTS

2014 ROSTER

PLAYERS

Augustus

Brunson

Dantas

Liston

McCarville

L. Moore

M. Moore

Peters

A. Taylor

Whalen

White Wright

Additional Rights

**ADMINISTRATION** 

#### MEDIA

2013 SEASON

2013 PLAYOFFS

**HISTORY** 

RECORDS

**PLAYOFFS** 

**PRESEASON** 

**OPPONENTS** 

**WNBA** 

**COMMUNITY** 

## **WNBA Team PR Contacts**

#### ATLANTA DREAM

PR Contact: Brad Gust

Email: brad.gust@atlantadream.net 678-510-7396 (office); 404-915-3383 (cell)

Additional PR Contact: Tonya Alleyne Email: tonya.alleyne@atlantadream.net 678-510-7397 (office); 404-693-5181 (cell)

#### **CHICAGO SKY**

PR Contact: Lauren Niemiera Email: Iniemiera@chicagosky.net 312-994-5984 (office)

Additional PR Contact: Michelle Henstock Email: mhenstock@chicagosky.net 312-994-5981 (office); 606-776-1122 (cell)

#### **CONNECTICUT SUN**

PR Contact: Bill Tavares

Email: btavares@connecticutsun.com 860-862-4073 (office); 860-961-0240 (cell)

Additional PR Contact: Jen Hildebrand Email: jhildebrand@connecticutsun.com 860-862-4087 (office); 860-961-2245 (cell)

#### **INDIANA FEVER**

PR Contact: Kevin Messenger Email: kmessenger@pacers.com 317-917-2844 (office); 317-370-3437 (cell)

#### LOS ANGELES SPARKS

PR Contact: Stacey Mitch Email: smitch@la-sparks.com 213-929-1313 (office); 312-550-9048 (cell)

#### MINNESOTA LYNX

PR Contact: Ashley Carlson Email: acarlson@lynxbasketball.com 612-673-1208 (office); 651-587-1647 (cell)

#### **NEW YORK LIBERTY**

PR Contact: Stacey Escudero Email: stacey.escudero@thegarden.com

212-465-5902 (office); 917-572-2534 (cell)

Additional PR Contact: Hasim Phillips Email: hasim.phillips@msg.com 212-465-5962 (office); 732-470-9457

#### PHOENIX MERCURY

PR Contact: Vince Kozar

Email: vkozar@phoenixmercury.com 602-379-7994 (office); 408-577-9683 (cell)

Additional PR Contact: Rebecca Clark Email: rclark@phoenixmercury.com 602-379-7560 (office); 602-503-2851 (cell)

#### SAN ANTONIO STARS

PR Contact: Preston Petri Email: ppetri@attcenter.com 210-444-5738 (office); 210-365-9439 (cell)

#### SEATTLE STORM

PR Contact: Kimberly Veale Email: kveale@stormbasketball.com 206-272-2706 (office); 510-599-9674 (cell)

#### TULSA SHOCK

PR Contact: Aimee Cooper Email: acooper@tulsashock.net 918-949-9715 (office); 918-527-0730 (cell)

#### WASHINGTON MYSTICS

PR Contact: Ketsia Colimon

Email: Kcolimon@monumentalsports.com 202-527-7535 (office); 571-235-6305 (cell)



## 2014 Travel Party

**SCHEDULE** 

TABLE OF CONTENTS

2014 ROSTER

**PLAYERS** 

**Augustus** 

Brunson

Dantas

Liston

McCarville

L. Moore

M. Moore

Peters

A. Taylor

Whalen

White

Wright

**Additional Rights ADMINISTRATION** 

## MEDIA

2013 SEASON

2013 PLAYOFFS

**HISTORY** 

**RECORDS** 

**PLAYOFFS** 

**PRESEASON** 

**OPPONENTS** 

**WNBA** 

**COMMUNITY** 

#### **CHERYL REEVE**



**HEAD COACH** 

JIM **PETERSEN** 



**ASSISTANT COACH** 

**SHELLEY PATTERSON** 



**ASSISTANT COACH** 

**CHUCK BARTA** 



**HEAD ATHLETIC TRAINER** 

JOHN **FOCKE** 



**EXECUTIVE PRODUCER AND** STUDIO HOST

**ASHLEY CARLSON** 



LYNX PR **MANAGER** 

**SEIMONE AUGUSTUS** 





**REBEKKAH** 



**DAMIRIS DANTAS** 



**FORWARD** 

**TRICIA** LISTON



**FORWARD** 

**JANEL McCARVILLE** 



**CENTER** 

LINDSEY MOORE



**GUARD** 





**FORWARD** 

**DEVEREAUX PETERS** 



**ASIA TAYLOR** 



**FORWARD** 

**LINDSAY WHALEN** 



**GUARD** 

TAN WHITE



**GUARD** 



**GUARD** 







TABLE OF CONTENTS

2014 ROSTER

PLAYERS

Augustus

Brunson

Dantas

Liston

McCarville

L. Moore

M. Moore

Peters

A. Taylor

Whalen White

Wright

**Additional Rights** 

**ADMINISTRATION** 

**MEDIA** 

#### 2013 SEASON

2013 PLAYOFFS

**HISTORY** 

**RECORDS** 


PLAYOFFS

**PRESEASON** 

**OPPONENTS** 

**WNBA** 

**COMMUNITY** 



No.	Player	Pos	Ht	Wt	Birthdate	College	Yrs
33	Seimone Augustus	G	6-0	166	04/30/1984	LSU	7
32	Rebekkah Brunson	F	6-3	184	12/11/1981	Georgetown	9
6	Amber Harris	F	6-5	202	01/16/1988	Xavier	2
12	Rachel Jarry	G/F	6-1	176	12/21/1991	Australia	R
4	Janel McCarville	F/C	6-2	215	11/03/1982	Minnesota	6
00	Lindsey Moore	G	5-8	153	06/03/1991	Nebraska	R
23	Maya Moore	F	6-0	176	06/11/1989	Connecticut	2
14	Devereaux Peters	F	6-2	167	10/08/1989	Notre Dame	1
15	Ta'Shauna Rodgers	G	5-9	160	12/08/1989	Georgetown	R
13	Lindsay Whalen	G	5-9	161	05/09/1982	Minnesota	9
22	Monica Wright	G/F	5-10	170	07/15/1988	Virginia	3

Head Coach: Cheryl Reeve (LaSalle)

Assistant Coaches: Jim Petersen (Minnesota), Shelley Patterson (Washington State)
Trainers: Chuck Barta (Wisconsin-La Crosse), Keith Uzpen (Minnesota State-Mankato)

## 2013 Starting Lineups -

Game #s	Forward	Forward	Center	Guard	Guard	Rec
1-5, 7-11,15-20,24-34	M.Moore	Brunson	McCarville	Augustus	Whalen	22-5
6	McCarville	Augustus	Brunson	Whalen	M.Moore	1-0
12,13,14	M.Moore	Brunson	McCarville	Wright	Whalen	3-0
21	M.Moore	Brunson	Harris	Augustus	Whalen	0-1
22	M.Moore	Brunson	Peters	Augustus	Whalen	0-1
23	M.Moore	Peters	McCarville	Augustus	Whalen	0-1



## 2013 Final Statistics -

PLAYER   G   G   G   G   G   G   G   G   G																										
M.Moore   M.Mo						Field Goals		3-	-Point	FG	F	ree Th	rows	R	Rebour	ds										
SCHEDULE   Augustus   31   31   922   213   413   516   20   69   290   58   66   879   24   74   98   76   33   0   18   45   18   504   163   149		PLAYER	G	GS	MIN	FG	FGA	PCT	FG	FGA	PCT	FT	FTA	PCT	0FF	DEF	TOT	AST	PF	DQ	STL	TO	BLK	PTS	AVG	
TABLE OF CONTENTS  Whalen  Wha		M.Moore	34	34		233						90	102		59		210	101	97	2	59	57	33			
TABLE OF CONTENTS  Brunson  33 33 965 147 296 497 1 1 1 1.000 56 88 636 89 205 294 50 70 1 42 39 29 351 10.6  2014 ROSTER  Wright  33 3 743 110 257 428 10 39 256 68 86 791 20 76 96 76 90 1 34 58 6 298 9.0  PLAYERS  McCarville  32 32 700 79 162 488 6 14 429 37 46 804 38 99 137 92 59 1 32 42 21 201 601 601 601 601 601 601 601 601 601 6	SCHEDULE	-							20											0			18			
2014 ROSTER   Wright   33   3   743   110   257   428   10   39   256   68   86   791   20   76   96   76   90   1   34   58   6   298   9.0     PLAYERS   McCarville   32   32   700   79   162   488   6   14   429   37   46   804   38   99   137   92   59   1   32   42   21   201   6.3     Peters   34   2   631   59   149   396   0   0     23   37   852   52   104   156   37   56   0   24   30   34   141   4.1     Augustus   Harris   30   1   263   27   72   375   2   14   14   14   14   14     Brunson   Rodgers   28   0   212   19   60   317   10   32   313   4   7   571   11   29   40   14   32   0   15   12   9   52   1.9     Dantas   L.Moore   23   0   130   8   31   258   3   12   250   3   4   750   0   13   13   24   5   0   3   12   0   22   1.0     Liston   LYNX   34   - 6825   1109   2341   474   131   359   365   469   594   790   333   922   1255   698   562   5   262   412   162   2818   82.9     McCarville   L.Moore   M.Moore   Rodgers   Rodg	TABLE OF CONTENTS								1	9										0			20			
PLAYERS  McCarville  32 32 700 79 162 488 6 14 429 37 46 804 38 99 137 92 59 1 32 42 21 201 6.3  Peters  34 2 631 59 149 396 0 0 0 23 37 852 52 104 156 37 56 0 24 30 34 141 4.1  Augustus  Harris  30 1 263 27 72 375 2 14 143 15 21 714 11 33 44 20 26 0 4 15 6 71 2.4  Brunson  Rodgers  28 0 212 19 60 317 10 32 313 4 7 .571 11 29 40 11 32 0 15 12 9 52 1.9  Jarry  27 0 184 16 36 .444 6 10 .600 7 9 .778 7 12 19 11 27 0 5 13 4 45 1.7  Daritas  L.Moore  23 0 130 8 31 .258 3 12 .250 3 4 .750 0 13 13 24 5 0 3 12 0 22 1.0  Liston  LIYNX  34 - 6825 1109 2341 .474 131 359 .365 469 594 .790 333 922 1255 698 562 5 262 412 162 2818 82.9  McCarville  L.Moore  M. Moore  Peters  A Taylor  PLAYER  MIN REB AST ST 10 BL PTS  MIN REB AST ST 10 BLK PTS  FG FGA FT FTA REB AST PTS	201/ POCTED								10	ا 30										1						
Peters 34 2 631 59 149 396 0 0 0 23 37 852 52 104 156 37 56 0 24 30 34 141 4.1  Augustus Harris 30 1 263 27 72 3.75 2 14 1.143 15 21 7.14 11 33 44 20 26 0 4 15 6 71 2.4  Brunson Rodgers 28 0 212 19 60 317 10 32 313 4 7 571 11 29 40 14 32 0 15 12 9 52 1.9  Jarry 27 0 184 16 36 444 6 10 6.00 7 9 7.78 7 12 19 11 27 0 5 13 4 45 1.7  Dantas L.Moore 23 0 130 8 31 258 3 12 250 3 4 7.50 0 13 13 24 5 0 5 0 3 12 0 22 1.0  Liston LYNX 34 - 6825 1109 2341 474 131 359 365 469 594 790 333 922 1255 698 562 5 262 412 162 2818 82.9  McCarville  L. Moore  M. Moore  Peters  A. Taylor PLAYER MIN REB AST ST TO BL PTS MIN REB AST STL TO BLK PTS FG FGA FT FTA REB AST PTS	2014 ROSTER	-																		1			-			
Augustus Harris 30 1 263 27 72 375 2 14 143 15 21 714 11 33 44 20 26 0 4 15 6 71 2.4  Brunson Rodgers 28 0 212 19 60 317 10 32 313 4 7 5.51 11 29 40 14 32 0 15 12 9 52 1.9  Jarry 27 0 184 16 36 .444 6 10 .600 7 9 .778 7 12 19 11 27 0 5 13 4 45 1.7  Dantas L.Moore 23 0 130 8 31 .258 3 12 .250 3 4 .750 0 13 13 24 5 0 3 12 0 22 1.0  Liston LYNX 34 - 6825 1109 2341 .474 131 359 .365 469 594 .790 333 922 1255 698 562 5 262 412 162 2818 82.9  MCCarville  L.Moore  M. Moore  Peters  A. Taylor  PLAYER  MIN REB AST ST T0 BL PTS  MIN REB AST ST T0 BLK PTS  FG FGA FT FTA REB AST PTS	PLAYERS																			0						
Jarry   27   0   184   16   36   .444   6   10   .600   7   9   .778   7   12   19   11   27   0   5   13   4   45   1.7	Augustus		30	1	263				2	14	.143		21	.714	11					0	4		6	71	2.4	
Dantas  L.Moore  27 0 184 16 36 .444 6 10 .600 7 9 .778 7 12 19 11 27 0 5 13 4 45 1.7  Dantas  L.Moore  23 0 130 8 31 .258 3 12 .250 3 4 .750 0 13 13 24 5 0 3 12 0 22 1.0  Liston  LYNX  34 - 6825 1109 2341 .474 131 359 .365 469 594 .790 333 922 1255 698 562 5 262 412 162 2818 82.9  OPPONENTS  34 - 6825 917 2265 .405 185 581 .318 481 618 .778 316 780 1096 562 598 4 203 485 115 2500 73.5  McCarville  L. Moore  M. Moore  Peters  A. Taylor  PLAYER  MIN REB AST ST TO BL PTS  MIN REB AST ST TO BL PTS  MIN REB AST ST TO BLK PTS  FG FGA FT FTA REB AST PTS	Rrunson	Rodgers	28	0	212	19	60	.317	10	32	.313	4	7	.571	11	29	40	14	32	0	15	12	9	52	1.9	
Liston LYNX 34 - 6825 1109 2341 .474 131 359 .365 469 594 .790 333 922 1255 698 562 5 262 412 162 2818 82.9 OPPONENTS 34 - 6825 917 2265 .405 185 581 .318 481 618 .778 316 780 1096 562 598 4 203 485 115 2500 73.5 McCarville  L. Moore  M. Moore  Peters  A. Taylor  PLAYER  MIN REB AST ST TO BL PTS  MIN REB AST ST TO BL PTS  MIN REB AST ST TO BL PTS  MIN REB AST ST TO BLK PTS  FG FGA FT FTA REB AST PTS		Jarry	27	0	184	16	36	.444	6	10	.600	7	9	.778	7	12	19	11	27	0	5	13	4	45	1.7	
OPPONENTS 34 - 6825 917 2265 .405 185 581 .318 481 618 .778 316 780 1096 562 598 4 203 485 115 2500 73.5  McCarville  L. Moore  M. Moore  Peters  A. Taylor  PLAYER  MIN REB AST ST TO BL PTS  MIN REB AST ST TO BLK PTS  MIN REB AST ST TO BLK PTS  MIN REB AST ST TO BLK PTS  FG FGA FT FTA REB AST PTS	Dantas			0					3		.250		4		•					0	3		0			
McCarville  L. Moore  M. Moore  Peters  A. Taylor  PLAYER  MIN REB AST ST TO BL PTS  MIN REB AST ST TO BLK PTS  FG FGA FT FTA REB AST PTS	Liston			-																5						
M. Moore  Peters  A. Taylor  PLAYER  MIN REB AST ST TO BL PTS  MIN REB AST ST TO BLK PTS  MIN REB AST ST TO BLK PTS  MIN REB AST ST TO BLK PTS  MIN REB AST PTS	McCarville	OPPONENTS	34	-	6825	917	2265	.405	185	581	.318	481	618	.778	316	780	1096	562	598	4	203	485	115	2500	73.5	
Peters  A. Taylor  Single-Game Highs  A Verage Per Game  Career Highs (C=Set, T=Tied This Season)  Wheles  PLAYER  MIN REB AST ST TO BL PTS  MIN REB AST STL TO BLK PTS  FG FGA FT FTA REB AST PTS	L. Moore																									
A. Taylor  Single-Game Highs  Average Per Game  Career Highs (C=Set, T=Tied This Season)  PLAYER  MIN REB AST ST TO BL PTS  MIN REB AST STL TO BLK PTS  FG FGA FT FTA REB AST PTS	M. Moore																									
PLAYER MIN REB AST ST TO BL PTS MIN REB AST STL TO BLK PTS FG FGA FT FTA REB AST PTS	Peters																									
Wholen	A. Taylor	DLAVED		8.4		-		·	DTC		ВИТВІ	DED		•			v nto			•	<u> </u>				,	
	Whalen																									

Single-Game Highs										Average Per Game								Set, T	=Tied 7	his Se	eason)
PLAYER	MIN	REB	<b>AST</b>	ST	TO	BL	PTS	MIN	REB	AST	STL	TO	BLK	PTS	FG	FGA	FT	FTA	REB	<b>AST</b>	PTS
M.Moore	38	16	6	5	5	3	35	31.4	6.2	3.0	1.74	1.7	0.97	18.5	15C	21C	11	12	16C	8	35C
Augustus	39	8	6	2	4	3	29	29.8	3.2	2.5	0.58	1.5	0.58	16.3	16	28	14	15	9	10	39
Whalen	42	10	14	3	5	1	25	29.6	4.4	5.8	0.76	2.2	0.06	14.9	13	23C	13	16	12	14C	33
Brunson	37	17	5	4	4	3	24	29.2	8.9	1.5	1.27	1.2	0.88	10.6	13	18	10	13	20	5C	32
Wright	39	9	7	3	4	2	22	22.5	2.9	2.3	1.03	1.8	0.18	9.0	12	23	9	12	9C	7C	32
McCarville	33	10	7	3	4	3	12	21.9	4.3	2.9	1.00	1.3	0.66	6.3	14	22	9	12	13	7T	33
Peters	45	10	5	3	3	4	14	18.6	4.6	1.1	0.71	0.9	1.00	4.1	6T	11C	6	8	13	6	18
Harris	30	7	3	1	2	3	18	8.8	1.5	0.7	0.13	0.5	0.20	2.4	6T	14C	5	8	8	3T	18C
Rodgers	25	6	3	2	2	2	10	7.6	1.4	0.5	0.54	0.4	0.32	1.9	4C	12C	2C	4C	6C	3C	10C
Jarry	21	3	3	3	2	2	14	6.8	0.7	0.4	0.19	0.5	0.15	1.7	5C	6C	3C	4C	3C	3C	14C
L.Moore	21	3	3	1	2	0	5	5.7	0.6	1.0	0.13	0.5	0.00	1.0	2C	5C	2C	2C	3C	3C	5C
LYNX	225	48	30	13	19	8	99	200.7	36.9	20.5	7.71	12.1	4.76	82.9	44	95	37	45	53	30T	124
OPPONENTS	225	44	24	10	21	10	96	200.7	32.2	16.5	5.97	14.3	3.38	73.5	47	96	42	55	56	30	127

ADMINISTRATION
MEDIA

2013 SEASON

2013 PLAYOFFS
HISTORY
RECORDS
PLAYOFFS
PRESEASON
OPPONENTS
WNBA

**COMMUNITY** 

White
Wright
Additional Rights



## 2013 Offensive Game-By-Game Statistics -

**SCHEDULE** 

TABLE OF CONTENTS

2014 ROSTER

PLAYERS

Augustus

Brunson

Dantas

Liston

McCarville

L. Moore

M. Moore

Peters

A. Taylor

Whalen

White Wright

Additional Rights

**ADMINISTRATION** 

**MEDIA** 

2013 SEASON

2013 PLAYOFFS

**HISTORY** 

**RECORDS** 

**PLAYOFFS** 

**PRESEASON** 

**OPPONENTS** 

**WNBA** 

				F	ield Go	oals	3	-Point	FG	Fr	ee Thr	ows	Re	ebour	nds							
Date	Opponent	W/L	G	MIN	FG	FGA	PCT	FG	FGA	PCT	FT	FTA	PCT	OFF	DEF	TOT	AST	PF	STL	TO	BLK	PTS
	1 CONNECTICUTW	1	200	37	74	.500	5	11	.455	11	16	.688	15	24	39	24	12	9	10	8	90	
Jn6	PHOENIX	W	1	200	36	81	.444	7	19	.368	20	24	.833	17	24	41	30	21	6	6	6	99
Jn8	@ Washington L	1	200	30	78	.385	7	18	.389	13	21	.619	16	25	41	21	22	9	13	5	80	
Jn11	SAN ANTONIOW	1	200	28	63	.444	6	10	.600	25	26	.962	11	29	40	16	17	5	15	4	87	
Jn14	@ Tulsa	W	1	200	36	72	.500	5	15	.333	6	10	.600	15	33	48	16	19	2	13	5	83
Jn19	@ Phoenix	W	1	200	32	74	.432	1	6	.167	15	17	.882	17	31	48	15	16	8	12	2	80
Jn21	@ Los AngelesL	1	200	22	63	.349	2	14	.143	13	21	.619	5	26	31	10	16	5	17	7	59	
Jn23	TULSA	W	1	200	32	60	.533	3	8	.375	21	26	.808	8	28	36	22	12	5	13	6	88
Jn28	LOS ANGELES	W	1	200	35	71	.493	1	7	.143	17	19	.895	13	34	47	24	17	7	14	2	88
Jy2	@ Los AngelesL	1	200	25	71	.352	1	10	.100	15	19	.789	12	26	38	16	23	4	13	6	66	
Jy7	PHOENIX	W	1	200	31	68	.456	3	11	.273	26	35	.743	8	31	39	22	11	7	8	7	91
Jy9	atlanta	W	1	200	34	66	.515	4	9	.444	22	28	.786	7	31	38	18	12	12	11	3	94
Jy11	@ Indiana	W	1	200	29	67	.433	0	4	.000	11	14	.786	6	27	33	11	15	10	10	7	69
Jy13	@ Tulsa	W	1	200	34	62	.548	3	6	.500	15	19	.789	7	29	36	20	21	9	17	6	86
Jy19	@ San AntonioW	1	200	37	73	.507	5	13	.385	8	10	.800	10	26	36	25	15	11	12	7	87	
Jy21	@ Phoenix	W	1	200	33	76	.434	4	18	.222	12	20	.600	12	28	40	16	19	11	11	5	82
Jy24	PHOENIX	W	1	200	31	68	.456	2	10	.200	17	21	.810	7	24	31	25	14	13	9	3	81
A2	SAN ANTONIOW	1	200	38	71	.535	1	5	.200	8	10	.800	9	34	43	22	11	7	11	8	85	
A4	SEATTLE	W	1	200	37	73	.507	2	7	.286	14	19	.737	10	23	33	26	15	10	9	7	90
A6	@ San AntonioW	1	200	39	68	.574	5	12	.417	10	11	.909	5	31	36	27	16	11	10	2	93	
A8	WASHINGTON L	1	200	29	67	.433	5	13	.385	12	15	.800	7	17	24	17	11	10	11	4	75	
A11	@ Chicago	L	1	225	32	74	.432	5	14	.357	17		1.000	9	25	34	24	25	9	16	5	86
A16	TULSA	L	1	200	27	60	.450	2	13	.154	21	25	.840	5	22	27	17	22	9	14	5	77
A18	NEW YORK	W	1	200	34	72	.472	11	19	.579	9	11	.818	8	29	37	25	16	4	8	8	88
A20	@ Atlanta	L	1	200	29	70	.414	6	10	.600	11	16	.688	15	22	37	15	18	5	19	6	75
A22	@ ConnecticutW	1	200	38	66	.576	3	7	.429	12	14	.857	7	19	26	26	12	11	10	2	91	
A24	INDIANA	W	1	200	37	64	.578	5	8	.625	5	7	.714	7	23	30	22	13	7	14	2	84
A27	@ New York	W	1	200	31	69	.449	4	9	.444	7	10	.700	8	39	47	15	16	6	16	3	73
A31	SEATTLE	W	1	200	41	71	.577	6	10	.600	9	10	.900	10	22	32	29	14	8	8	4	97
S4	LOS ANGELES	W	1	200	32	63	.508	4	7	.571	15	22	.682	8	24	32	26	19	6	10	5	83
S7	@ Seattle	W	1	200	31	67	.463	3	9	.333	10	11	.909	10	30	40	19	20	7	11	2	75 70
S10	@ Seattle	W	200	200	26	59	.441	3	8	.375	18	21	.857	12	24	36	14	13	12	16	3	73
S12	@ Los AngelesL	1	200	33	74	.446	2	9	.222	16	20	.800	9	26	35	19	22	7	11	3	84	70
S14	CHICAGO	W	1	200	33	66	.500	5	10	.500	8	9	.889	8	36	44	24	17	0	14	4	79
	on Totals		34	6825	1109	2341	.474	131	359	.365	469	594	.790	333		1255		562	262	412	162	2818
Seaso	on Averages			200.7	32.6	68.9		3.9	10.6		13.8	17.5		9.8	27.1	36.9	20.5	16.5	7.7	12.1	4.8	82.9



## - 2013 Day-By-Day Statistics –

**SCHEDULE** 

TABLE OF CONTENTS

2014 ROSTER

PLAYERS

Augustus

Brunson

Dantas

Liston

McCarville

L. Moore

M. Moore

Peters

A. Taylor

Whalen

White Wright

Additional Rights

**ADMINISTRATION** 

**MEDIA** 

2013 SEASON

2013 PLAYOFFS

**HISTORY** 

**RECORDS** 

**PLAYOFFS** 

**PRESEASON** 

**OPPONENTS** 

**WNBA** 

Date Jun 1	Opp Connecticut	Score W90- 74	<b>Home</b> 1-0	Road 0-0	Total 1-0	High Scoring M. Moore-26	High Rebounds M. Moore-7	High Assists M. Moore-5	Opponent Scoring Charles-22	<b>Atten.</b> 9,223
							Peters-7	Wright-5	Lawson-22	
Jun 6	PH0ENIX PH0ENIX	W 99- 79	2-0	0-0	2-0	M. Moore-22	Brunson-10	Whalen-10	Taurasi-21	8,511
Jun 8	@Washington	L 80- 85	2-0	0-1	2-1	M. Moore-22	Brunson-17	Whalen-9	Latta-24	7,870
Jun 11	SAN ANTONIO	W 87- 72	3-0	0-1	3-1	Whalen-23	M. Moore-9	Whalen-6	Johnson-16	7,913
Jun 14	@Tulsa	W 83- 74	3-0	1-1	4-1	Brunson-19	Brunson-13	Augustus-4 M. Moore-4	Johnson-22	5,273
Jun 19	@Phoenix	W 80- 69	3-0	2-1	5-1	M. Moore-26	M. Moore-16	M. Moore-5	Taurasi-28	8,464
Jun 21	@Los Angeles	L 59- 87	3-0	2-2	5-2	Wright-14	Rodgers-6	Harris-3 Wright-3	Toliver-19	6,490
Jun 23	TULSA	W 88- 79	4-0	2-2	6-2	Augustus-22 M. Moore-22	Brunson-11	Whalen-9	Johnson-24	8,423
Jun 28		W 88- 64	5-0	2-2	7-2	Whalen-20	Brunson-9 M. Moore-9 Peters-9	Whalen-6	Parker-17	8,814
Jul 2	@Los Angeles	L 66- 96	5-0	2-3	7-3	Whalen-19	Brunson-12	Whalen-4	Parker-27	7,856
Jul 7	PHOENIX	W 91- 59	6-0	2-3	8-3	M. Moore-23	Peters-10	M. Moore-5	Dupree-12	9,104
Jul 9	ATLANTA	W 94- 72	7-0	2-3	9-3	Wright-22	Brunson-12	Wright-5 Whalen-5	McCoughtry-16	8,623
Jul 11	@Indiana	W 69- 62	7-0	3-3	10-3	Whalen-23	Wright-9	Wright-4	Zellous-14	10,230
Jul 13	@Tulsa	W 86- 75	7-0	4-3	11-3	Whalen-25	Brunson-12	Whalen-11	Williams-22	6.171
Jul 19	@San Antonio	W 87- 71	7-0	5-3	12-3	Whalen-21	M. Moore-8	Whalen-7	Adams-13 Johnson-13	7,105
Jul 21	@Phoenix	W 82- 77	7-0	6-3	13-3	Brunson-18	Brunson-13	Augustus-4 McCarville-4	Perkins-13 Taurasi-26	9,806
Jul 24	PHOENIX	W 81- 69	8-0	6-3	14-3	Whalen-18	Brunson-7	Whalen-7	Dupree-17	16,404
Aug 2	SAN ANTONIO	W 85- 63	9-0	6-3	15-3	Augustus-18	Brunson-12	Whalen-8	Christon-15	8,733
Aug 4	SEATTLE	W 90- 72	10-0	6-3	16-3	Whalen-22	Brunson-11	McCarville-7 Whalen-7	Stricklen-24	9,032
Aug 6	@San Antonio	W 93- 80	10-0	7-3	17-3	M. Moore-26	M. Moore-10	Whalen-10	Adams-31	5,390
Aug 8	WASHINGTON	L 75- 79	10-1	7-3	17-4	M. Moore-24	Brunson-7	Whalen-5	Latta-24	8,723
Aug 11	@Chicago	L 86- 94(0T)	10-1	7-4	17-5	Augustus-26	Whalen-10	Whalen-6 Augustus-6	Delle Donne-32	6,297
Aug 16	TULSA	L 77- 83	10-2	7-4	17-6	Augustus-29	Peters-8	Whalen-6	Cambage-27	9,422
Aug 18	NEW YORK	W 88- 57	11-2	7-4	18-6	M. Moore-28	Brunson-8	Whalen-7	Montgomery-11	9,004
									3.3	K. Smith-11
Aug 20	@Atlanta	L 75- 88	11-2	7-5	18-7	M. Moore-23	Brunson-14	Whalen-6	Hayes-23	4,855
Aug 22	@Connecticut	W 91- 77	11-2	8-5	19-7	Brunson-24	Brunson-11	Augustus-6	Charles-22	7,088
Aug 24	INDIANA	W 84- 77	12-2	8-5	20-7	M. Moore-35	Whalen-9	Whalen-7	Catchings-22	9,504
Aug 27	@New York	W 73- 47	12-2	9-5	21-7	Whalen-18	M. Moore-10	Augustus-3	Pondexter-13	5,997
Aug 31	SEATTLE	W 97- 74	13-2	9-5	22-7	M. Moore-30	Wright-6	Wright-7	Thompson-18	9,123
Sep 4	LOS ANGELES	W 83- 74	14-2	9-5	23-7	Augustus-23	Brunson-11	Whalen-14	Parker-25	9,314
Sep 7	@Seattle	W 75- 60	14-2	10-5	24-7	Brunson-19	McCarville-10 Peters-10	McCarville-4 Whalen-4	Wright-22	8,147
Sep 10 @	Seattle	W 73- 60	14-2	11-5	25-7	M. Moore-20	Brunson-8	Whalen-4	Wright-14	5,486
	Los Angeles	L 84- 85	14-2	11-6	25-8	Augustus-23	Brunson-11	Wright-4 Whalen-4	Ogwumike-25	11,553
Sep 14 C		W 79- 66	15-2	11-6	26-8	Whalen-23	M. Moore-11	M. Moore-6 Whalen-6	Fowles-17	9,613



TABLE OF CONTENTS

2014 ROSTER

**PLAYERS** 

Augustus Brunson

**Dantas** 

Liston

McCarville

L. Moore

M. Moore

Peters

A. Taylor

Whalen

White Wright

**Additional Rights** 

ADMINISTRATION

**MEDIA** 

#### 2013 SEASON

2013 PLAYOFFS

**HISTORY** 

**RECORDS** 

**PLAYOFFS** 

**PRESEASON** 

**OPPONENTS** 

**WNBA** 

COMMUNITY

## **2013** Season Superlatives

#### LYNX INDIVIDUAL HIGHS **Points** Mava Moore vs. Indiana (8/24/13) Field Goals Made 15 Mava Moore vs. Indiana (8/24/13) 27 Field Goals Attempted Seimone Augustus at Washington (6/8/13) Field Goal Pct. (Min. 8 FGM) .800 (12-15) Maya Moore vs. Seattle (8/31/13) 3-Pt Field Goals Made Mava Moore vs. New York (8/18/13) Maya Moore vs. New York (8/18/13) 3-Pt Field Goals Attempted 10 Lindsay Whalen vs. Tulsa (6/23/13) Free Throws Made 11 Free Throws Attempted 14 Lindsay Whalen vs. Tulsa (6/23/13) Free Throw Pct. (Min. 8 FTM) 1.000 (8-8) Monica Wright vs. Atlanta (7/9/13) Total Rebounds 17 Rebekkah Brunson at Washington (6/8/13) Offensive Rebounds 8 (3x) MR: Rebekkah Brunson at Atlanta (8/20/13) **Defensive Rebounds** 10 (5x) MR: Maya Moore vs. Chicago (9/14/13) Assists 14 Lindsay Whalen vs. Los Angeles (9/4/13) Steals 5 Maya Moore at Seattle (9/10/13) Turnovers 5 (4x) MR: Maya Moore at Atlanta (8/20/13) Blocked Shots Devereaux Peters at San Antonio (7/19/13) Minutes Played 44:49 Devereaux Peters at Chicago (8/11/13) OT

#### OPPONENT INDIVIDUAL HIGHS

Points	32
Field Goals Made	13
Field Goals Attempted	26
Field Goal Pct. (Min. 8 FGM) .	818
0.00.00.00.00.00.00.00	_
3-Pt Field Goals Made	5
3-Pt Field Goals Attempted	14
Free Throws Made	11
Free Throws Attempted	13
Free Throw Pct. (Min. 8 FTM)	1.000
Total Rebounds	16
Offensive Rebounds	8
Defensive Rebounds	12
Assists	11
Steals	5
Turnovers	6
Blocked Shots	4
DIOUNGU OTIOLO	7
Minutes Played	40:34

Elena Delle Donne at Chicago (8/11/13) OT Danielle Adams at San Antonio (8/6/13) Tina Charles vs. Connecticut (6/1/13) (9-11) Nneka Ogwumike at Los Angeles (6/21/13): (9-11) Ivory Latta vs. Washington (8/8/13) (3x) MR: Tina Thompson vs. Seattle (8/31/13) Diana Taurasi at Phoenix (7/21/13) Sylvia Fowles at Chicago (8/11/13) OT; Elizabeth Cambage vs. Tulsa (8/16/13) Elizabeth Cambage vs. Tulsa (8/16/13) (11-11) Sylvia Fowles at Chicago (8/11/13) OT Érika de Souza at Atlanta (8/20/13) Tina Charles vs. Connecticut (6/1/13) Érika de Souza at Atlanta (8/20/13) Skylar Diggins vs. Tulsa (6/23/13) Tamika Catchings at Indiana (7/11/13): Matee Ajavon vs. Washington (8/8/13) Diana Taurasi at Phoenix (6/19/13); Elizabeth Cambage at Tulsa (7/13/13) Brittney Griner vs. Phoenix (7/7/13); Elena Delle Donne at Chicago (8/11/13) OT Epiphanny Prince at Chicago (8/11/13) OT

LYNX HIGHS Points, Game Points, 1st Half Points, 2nd Half Points, 1st Qtr Points, 2nd Qtr Points, 3rd Qtr Points, 4th Qtr Points, Overtime	99 60 53 32 31 30 33 7	vs. Phoenix (6/6/13) vs. Phoenix (6/6/13) at Los Angeles (9/12/13) vs. Phoenix (6/6/13) vs. Connecticut (6/1/13) vs. Phoenix (7/7/13) at Los Angeles (9/12/13) at Chicago (8/11/13)	LYN 59 24 27 12 10 12 5 7	at Los Angeles (6/21/13) at Los Angeles (6/21/13) at Los Angeles (7/2/13) at Los Angeles (7/2/13) at Los Angeles (6/21/13) at Los Angeles (9/12/13) at New York (8/27/13) at Atlanta (8/20/13) at Chicago (8/11/13)
Field Goals Made	41	vs. Seattle (8/31/13)	22	at Los Angeles (6/21/13)
Field Goals Att	81	vs. Phoenix (6/6/13)	59	at Seattle (9/10/13)
Field Goal Pct	.578	(37-64) vs. Indiana (8/24/13)	.349	(22-63) at Los Angeles (6/21/13)
3-Pt Field Goals Made	11	vs. New York (8/18/13)	0	at Indiana (7/11/13)
3-Pt Field Goals Att	19	(2x) MR: vs. New York (8/18/13)	4	at Indiana (7/11/13)
3-Pt Field Goal Pct	.625	(5-8) vs. Indiana (8/24/13)	.000	(0-4) at Indiana (7/11/13)
Free Throws Made	26	vs. Phoenix (7/7/13)	5	vs. Indiana (8/24/13)
Free Throws Att	35	vs. Phoenix (7/7/13)	7	vs. Indiana (8/24/13)
Free Throw Pct	1.000	(17-17) at Chicago (8/11/13) OT	.600	(12-20) at Phoenix (7/21/13)
Total Rebounds Offensive Rebounds Defensive Rebounds Assists Steals Turnovers Blocked Shots Personal Fouls	48 17 39 30 13 19 8 25	(2x) MR: at Phoenix (6/19/13) (2x) MR: at Phoenix (6/19/13) at New York (8/27/13) vs. Phoenix (6/6/13) vs. Phoenix (7/24/13) at Atlanta (8/20/13) (3x) MR: vs. New York (8/18/13) at Chicago (8/11/13) OT	24 5 17 10 0 6 2	vs. Washington (8/8/13) (3x) MR: vs. Tulsa (8/16/13) vs. Washington (8/8/13) at Los Angeles (6/21/13) vs. Chicago (9/14/13) vs. Phoenix (6/6/13) (6x) MR: at Seattle (9/7/13) (3x) MR: vs. Washington (8/8/13)
OPPONENT HIGH	HS		OP	PONENTLOWS

#### OPPONENT HIGHS

Points, Game

Steals

Turnovers

**Blocked Shots** 

Personal Fouls

Points, 1st Half	60	at Los Angeles (7/2/13)
Points, 2nd Half	50	at Los Angeles (9/12/13)
Points, 1st Qtr	26	(2x) MR: vs. Seattle (8/31/13)
Points, 2nd Qtr	35	at Los Angeles (7/2/13)
Points, 3rd Qtr	25	vs. Indiana (8/24/13)
Points, 4th Qtr	26	(3x) MR: at Los Angeles (9/12/13
Points, Overtime	15	at Chicago (8/11/13)
Field Goals Made	35	at Los Angeles (6/21/13)
Field Goals Att	78	vs. Connecticut (6/1/13)
Field Goal Pct	.500	(29-58) vs. Tulsa (8/16/13)
3-Pt Field Goals Made	10	vs. Indiana (8/24/13)
3-Pt Field Goals Att	28	(2x) MR: at Tulsa (7/13/13)
3-Pt Field Goal Pct	1.000	(3-3) at Los Angeles (9/12/13)
Eron Throwe Made	21	ot Chicago (9/11/12) OT

at Los Angeles (7/2/13)

Free Throws Made	31	at Chicago (8/11/13) OT
Free Throws Att	33	at Chicago (8/11/13) OT
Free Throw Pct	1.000	(21-21) at Phoenix (6/19/13)
Total Rebounds	44	vs. Washington (8/8/13)
Offensive Rebounds	18	vs. Connecticut (6/1/13)
Defensive Rebounds	35	at Los Angeles (6/21/13)
Assists	24	vs. Tulsa (6/23/13)

vs. Tulsa (8/16/13) (2x) MR: vs. Seattle (8/4/13)

at Chicago (8/11/13) OT

vs. Phoenix (7/7/13)

10

21

10

20	at Seattle (9/10/13)
4	(3x) MR: vs. Chicago (9/14/13)
14	vs. Indiana (8/24/13)
7	at Seattle (9/7/13)

47

21

9

15

18

2

at New York (8/27/13)

at New York (8/27/13)

vs. New York (8/18/13)

at New York (8/27/13)

at New York (8/27/13)

at Phoenix (6/19/13)

at Chicago (8/11/13)

at New York (8/27/13) vs. Phoenix (7/24/13)

(18-72) at New York (8/27/13)

(4x) MR: at Seattle (9/7/13)

at Los Angeles (9/12/13) (2-16) at Seattle (9/7/13)

vs. Phoenix (7/7/13)

vs. Phoenix (7/7/13)

(2-5) vs. Phoenix (7/7/13)

vs. San Antonio (8/2/13)

(2x) MR: vs. San Antonio (8/2/13)



## 2013 Season Summary —

	RECORD	HOME	ROAD	OT.
OVERALL	26-8	15-2	11-6	0-1
EASTERN	8-4	5-1	3-3	0-1
WESTERN	18-4	10-1	8-3	

**SCHEDULE** 

TABLE OF CONTENTS

2014 ROSTER

**PLAYERS** 

**Augustus** 

Brunson

Dantas

Liston

McCarville

L. Moore

M. Moore Peters

A. Taylor

Whalen

White Wright

**Additional Rights** 

**ADMINISTRATION** 

**MEDIA** 

#### **2013 SEASON**

2013 PLAYOFFS

**HISTORY** 

**RECORDS** 

**PLAYOFFS** 

**PRESEASON** 

**OPPONENTS** 

**WNBA** 

**COMMUNITY** 

#### **TEAM WINNING & LOSING STREAKS:**

	OVERALL	HOME	ROAD
	Win 1	Win 5	Loss 1
Long:	Win 10	Win 10	Win 5
	Loss 3	Loss 2	Loss 2
Last:	Win - 09/14 vs CHI 79-66	Win - 09/14 vs CHI 79-66	Win - 09

Win - 09/14 vs CHI 79-66 Win - 09/14 vs CHI 79-66 Win - 09/10 @ SEA 73-60 Loss - 09/12 @ LA 84-85 Loss - 08/16 vs TUL 77-83

Loss - 09/12 @ LA 84-85

MONTH	W/L	OFFENSE	vs. OPP	HOME ATTENDANCE
May	0-0	70+25-6	.500+12-6	17 Games
June	7-2	70<1-2	.500<14-2	159,483 Total
July	7-1	DEFENSE		9,381 Average
Aug.	8-4	70+15-8		16,404 High
Sep.	4-1	70<11-0		

23 24 25 26 11 12 13 14 15 16 17 18 19 20 21 22 30+ 3 WON BY: 3 1 2 2 1 2 LOST BY: 1 1 1 1 1 1

At Start Of: **OVERALL** HOME ROAD ROAD FG% **OVERALL HOME-ROAD** -44% 7-8 2-2 5-6 2nd Qtr Ahead: 22-3 12-1 10-2 45-49% 5-0 4-0 1-0 Behind: 2-5 1-4 50-54% 9-0 2-0 1-1 7-0 Tied: 2-0 2-0 0-0 55-59% 5-0 2-0 3-0 3rd Qtr 24-1 14-0 +60% 0-0 0-0 0-0 Ahead 10-1 **Behind** 2-7 1-2

Tied 0-0 0-0 0-0 4th Qtr Ahead 24-2 15-0 9-2 0-2 2-4 **Behind** 2-6 Tied 0-0 0-0 0-0



## 2013 Season Summary -

#### **2013 GAME LEADERS**

	TIME	S LEAL	TIMES LEAD TEAM			FIGUR	SEA	SEASON HIGHS		
				10+	20+	10+	10+			
	PTS	REB	AST	PTS	PTS	REB	AST	PTS	REB	AST
Seimone Augustus	6	0	5	26	8	0	0	0	29	86
Rebekkah Brunson	4	19	0	17	3	16	0	12	24	17 5
Amber Harris	0	0	1	1	0	0	0	0	18	73
Rachel Jarry	0	0	0	2	0	0	0	0	14	3 3
Janel McCarville	0	1	3	7	0	1	0	0	12	10 7
Lindsey Moore	0	0	0	0	0	0	0	0	5	3 3
Maya Moore	13	8	5	31	16	4	0	4	35	166
Devereaux Peters	0	5	0	2	0	2	0	0	14	10 5
Sugar Rodgers	0	1	0	1	0	0	0	0	10	63
Lindsay Whalen	10	2	24	27	8	1	4	3	25	10 14
Monica Wright	2	2	6	13	2	0	0	0	22	97

#### 2013 BY THE NUMBERS

- 21-3 when scoring 80+ points
- 5-5 when scoring less than 80
- 26-5 when shooting 40%+
- 0-3 when shooting less than 40%
- 25-0 when outshooting their foe
- 22-5 when outrebounding their foe or even
- 17-2 when committing <13 TOs
- 9-4 when attempting 20+ FTs
- 24-2 when leading or tied after 3 quarters
- 20-3 in games decided by 10+ points

- 1-7 when allowing 80+ points
- 9-8 when allowing 40%+
- 1-8 when being outshot
- 4-3 when being outrebounded

#### **SCHEDULE**

TABLE OF CONTENTS

2014 ROSTER

**PLAYERS** 

**Augustus** 

Brunson

Dantas

Liston

McCarville

L. Moore

M. Moore

Peters

A. Taylor

Whalen White

Wright

**Additional Rights** 

**ADMINISTRATION** 

**MEDIA** 

#### **2013 SEASON**

2013 PLAYOFFS

**HISTORY** 

**RECORDS PLAYOFFS** 

**PRESEASON** 

**OPPONENTS** 

**WNBA** 

- 25-1 when allowing less than 80
- 17-0 when allowing less than 40%
- 9-6 when committing 13+ T0s
- 17-4 when attempting <20 FTs
- 2-6 when trailing after 3 quarters
- 1-3 in games decided by <6 points



TABLE OF CONTENTS

2014 ROSTER

PLAYERS

Augustus

Brunson

Dantas Liston

McCarville

L. Moore

M. Moore

Peters

A. Taylor

Whalen

White Wright

Additional Rights

**ADMINISTRATION** 

**MEDIA** 

#### **2013 SEASON**

2013 PLAYOFFS

**HISTORY** 

**RECORDS** 

**PLAYOFFS** 

**PRESEASON** 

**OPPONENTS** 

WNBA

COMMUNITY

## **2013** Season Summary

#### JUNE (7-2)

The Lynx kicked of the season on June 1 with a 16-point victory (90-74) over Connecticut, improving Minnesota's home opener record to 7-2 at Target Center. Maya Moore scored a game-high 26 points on 37-of-74 shooting and Minnesota shot 50.0% (37-of-74) and held the Sun to a mere 35.9% from the floor. The Lynx improved to 2-0 with 99-79 win over the Mercury. Lindsay Whalen dealt 10 of the Lynx' club-record-tying 30 assists on the night. The team went on the road where Washington handed the Lynx their first loss of the season, 85-80, at the Verzion Center on June 8. Lynx forward Rebekkah Brunson was named Western Conference Player of the Week for games played June 3-9. Minnesota came back to Target Center to beat the San Antonio Silver Stars. 87-72 and extended its franchise-record Target Center winning streak to 11 games. The Lynx started a threegame roadtrip with an 83-74 win over Tulsa and shot a season-high 53.3%. Brunson posted 19 points and 13 rebounds for her second double-double of the season. Maya Moore collected 26 points and a career-high 16 rebounds, the first 25+ point/ 15+ rebound effort in franchise history in the Lynx' fourth-quarter comeback win against Phoenix, 80-69. The Lynx conlcued their three-game roads stretch with an 87-59 setback in Los Angeles Sparks, Minnesota returned to Target Center for an 88-79 victory over Tulsa, beating the Shock for the 13th consecutive time. The Lynx finished the month of June with an 88-64 victory over Los Angeles for the sixth consecutive time at Target Center. The final 24-point margin represented the Lynx' largest victory of the season and their biggest vs. Los Angeles since an 83-58 home triumph on June, 16, 2007. The Lynx piled up a 31-11 advantage in bench scoring, led by a season-high 14 points from Devereaux Peters and 13 from Monica Wright.

#### JULY (7-1)

Opening the month with their second consectuive game against the Los Angeles, the Sparks handed the Lynx their biggest loss since 2013 with a 96-66 loss at Staples Center. The game capped a 12-day stretch that saw Minnesota and Los Angeles square off three times. The Lynx returned to Target Center and defeated Phoenix for the third time of the season. Minnesota's 32-point spread (91-59) matched the second-largest winning margin in club history. The Lynx extended their club-record home winning streak to 15 games with a 94-72 win over Atlanta, snapping the Dream's six-game winning streak. Monica Wright made her first start of 2013 and scored a season-high 22 points. The Lynx finished the night at 51.5% from the floor for their 50%+ effort of the season. Minnesota headed to Indiana for the beginning for a four-game road stretch, Indiana's Tamika Catchings drained two free throws to bring the Fever within two points (57-55). Lindsay Whalen responded with two baskets and Wright hit a jumper to gain and eight-point lead. The Lynx went on to notch their sixth straight regular-season win in Indianapolis. Whalen posted season highs with 25 points and 11 assists, and Maya Moore added 22 points as the Lynx held off Tulsa 86-75 on July 13 at the BOK Center. Whalen became just the seventh player in WNBA history to post two 25+ point/10+ assist performance in a career. Minnesota headed to San Antonio where it excited its winning streak to five games with an 87-71 victory over the Silver Stars. The Lynx headed into the All-Star break with back-to-back victories over the Phoenix Mercury. Moore tallied seven points in the final minute to lift the Lynx past Phoenix, 82-77on July 21 at US Airways Center. Minnesota hosted their annual Camp Day on July 24 and drew a franchise-record crowd of 16.404 for the 81-69 win over the Mercury. Seimone Augustus finished with 16 points and Wright had 14 for Minnesota, which completed a sweep of its five-game season series with the Mercury.

#### AUGUST (8-4)

Coming off of the All-Star break. Minnesota got off to a hot start in August, posting a 22-point win over the San Antonio Silver Stars, improving to a WNBA-best 15-3 for the season, including 9-0 at Target Center. Two days later, the Lynx continured their hot play, defeating Seattle 90-72 for the sixth consecutive time at Target Center and six of seven overall. The Lynx posted their first road victory of the month with a 93-80 decision over San Antonio, defeating the Silver Stars for the third time in 19 days to complete a sweep of the four-game season series. Minnesota shot a season-high 57% from the floor and Maya Moore contributed 26 points. The Washington Mystics came to town and ended Minnesota's 10-game winning streak and also the Lynx' first defeat at Target Center since July 7, 2011, halting a franchise-record 18-game regular-season home streak. The Lynx went on to drop their second consecutive loss on Aug. 11 at Chicago. Sky rookie Elena Delle Donne scored a season-high 32 points, including the game-tying 3-pointer with 4.5 second sending the game into overtime. The Sky scored six unanswered points to being overtime and hand Minnesota it second straight defeat. Minnesota returned home and lost it's third in a row, falling 82-77 to the Tulsa Shock. The three-game losing streak equaled the longest losing streak since dropping five consecutive games from July 17-29, 2010. Maya Moore scored a season-high 28 points, including knocking down six 3-pointers and the Lynx snapped their three-game losing streak by rolling past New York, 88-57, on Aug. 18 at Target Center. Two days later the Lynx hit the road for a two game road trip. The Lynx dropped their first game 88-75 in Atlanta but bounced back with a 91-77 win at Connecticut. Rebekkah Brunson scored a season-high 24 points and 11 rebounds and the Lynx shot a blistering 68% in the first half. Brunson also scored her 3,000 career point midway through the fourth quarter and finished with a career-high five assists. Minnesota retunred to Target Center Aug. 24 to face the 2012 WNBA Champions the Indiana Fever, Moore poured in a career-high 35 points and the Lynx shot a season-best 58% from the field to hold of Indiana 84-77. The Lynx ran its winning streak to three with a 73-47 win over New York, sweeping the two-game season series. Minnesota held New York to 25% from the floor, the best defensive effort in franchise history. The Lynx closed out the month with their fourth straight win, defeating Seattle 97-74 Target Center and racking up the second-highest point total of the season. Maya Moore led all scorers with 30 points for her second consectuive 30+ effort of the season.

#### SEPTEMBER (4-1)

Minnesota headed into the month with a one-game lead over the Los Angeles Sparks for the top spot in the West and hosted the Sparks in Minneapolis on Sept. 4. The Lynx extended their winning streak to five games and increasted its lead to 2.5 games over Los Angeles atop the Western Conference with their 83-74 victory. Lindsay Whalen dealt a career-high and clube-record-tying 14 assists. Minnesota traveled to Seattle for a two-game stay and went 2-0 on the trip. The Lynx defeated Storm 75-60 on Sept. 7 and Minnesota went on to clinch the first overall seed in the Western Conference and homecourt advantage throughout the Western Conference playoffs for the third consecutive season with its 73-60 win over Seattle on Sept. 10. The Lynx ended their three-game West Coast road trip with an 85-84 loss at Los Angeles. Minnesota rallied with a in the fourth quarter with a 15-2 run but the Lynx fell short, ending a seven-game winning streak. The Lynx returned home and finished out the regular season by beating Chicago 79-66 on Sept. 14 to secure homecourt advantage throughout the 2013 WNBA Playoffs. Minnesota finished the season with a 26-8 record, which is the third straight season the Lynx have had the leadue's best regular season.





OPPONENTS WNBA COMMUNITY

# 2013 Player Postseason Statistics -

					F	ield G	oals		3-	Point F	-G	Fre	ee Thr	ows	Re	bounds	3								
	PLAYER	G	GS	MIN	FG	FG/		CT	FG	FGA	PCT	FT	FTA	PCT		DEF	TOT	AST	PF	DQ	STL	TO	BLK	PTS	AVG
SCHEDULE	M.Moore Augustus	7 7	7 7	229 224	52 53	97 98		536 541	12 3	29 9	.414 .333	30 13	34 19	.882 .684	13 1	24 26	37 27	20 10	17 7	0 0	11 8	10 12	3 5	146 122	20.9 17.4
	Brunson	7	7	228	28	55	5 .5	509	0	0		18	26	.692	21	50	71	16	15	0	5	12	6	74	10.6
TABLE OF CONTENTS	Whalen	7	7	205	25	61		110	0	1	.000	18	28	.643	5	27	32	32	12	0	7	16	0	68	9.7
2014 ROSTER	Wright McCarville	7	0 7	148 172	25 17	52 35		181 186	2	9 2	.222 .500	12 5	18 8	.667 .625	4 9	14 28	18 37	10 25	15 17	0 0	6 8	11 20	1 8	64 40	9.1 5.7
PLAYERS	Peters	7	0	115	13	24		542	0	0	.500	1	2	.500	7	17	24	7	17	0	8	7	8	27	3.9
Augustus	Harris	5	0	15	2	6		333	0	0		0	0		0	4	4	0	1	0	0	2	1	4	8.0
Brunson	Jarry	5	0	16	0	4		000	0	0		3	4	.750	1	3	4	0	1	0	1	4	0	3	0.6
Dantas	Rodgers L.Moore	5 6	0 0	11 37	1 1	6		250  67	0 0	1 2	.000 .000	0	2 0	.500	0	0 2	2	0 7	3 4	0 0	0 2	0 4	0 1	3 2	0.6 0.3
Liston	TEAM	7	_	1400	217	442	2 .4	191	18	53	.340	101	141	.716	62	195	257	127	109	0	56	101	33	553	79.0
McCarville	OPPONENTS	7	-	1400	174	463	3 .3	376	24	111	.216	73	102	.716	57	160	217	90	132	2	58	107	18	445	63.6
L. Moore																									
M. Moore																									
Peters																									
A. Taylor					ngle-G		_							erage P						•	•	Set, T	=Tied 7		,
Whalen	PLAYER M.Moore		MIN 37		AST 6	<b>ST</b> 3	<b>TO</b> 3	BL 1	<b>PTS</b> 27		MIN 32.7	<b>REB</b> 5.3	<b>AST</b> 2.9	<b>STL</b> 1.57	<b>TO</b> 1.4	<b>BLK</b> 0.43	PTS 20.9		<b>FG</b> 12C	<b>FGA</b> 22C	<b>FT</b> 9C	<b>FTA</b> 10C	<b>REB</b> 10	AST 6C	<b>PTS</b> 27C
White	Augustus		37		3	2	3	1	22		32.7	3.9	1.4	1.14	1.7	0.43	17.4		11	23	13	16	8	7	36
Wright	Brunson		37	7 14	4	3	7	2	18		32.5	10.1	2.3	0.71	1.7	0.86	10.6		10	15	7	8	16	4C	26
	Whalen		33		7	2	7	0	20		29.3	4.6	4.6	1.00	2.3	0.00	9.7		10C	20	15	17	10	10	27
Additional Rights	Wright McCarville		26 27		4 5	3 2	2 8	1	20 11		21.1 24.5	2.6 5.3	1.4 3.6	0.86 1.14	1.6 2.9	0.14 1.14	9.1 5.7		9C 8	14C	5 7	6 8	5C 11	4C 7	20C 21
ADMINISTRATION	Peters		25		3	4	2	2	8		16.5	3.4	1.0	1.14	1.0	1.14	3.9		4C	16 6C	2	3	7C	3C	8C
MEDIA	Harris				0	0	1	1	2		3.0	0.8	0.0	0.00	0.4	0.20	0.8		4	6	1	2	4	1	9
2013 SEASON	Jarry		6	3 2	0	1	2	0	2		3.3	0.8	0.0	0.20	8.0	0.00	0.6		OC	20	20	2C	20	0C	20
2013 PLAYOFFS	Rodgers		1.		0	0	0	0	2		2.3	0.2	0.0	0.00	0.0	0.00	0.6		1C	2C	1C	2C	1C 2C	00	2C 2C
HISTORY	L.Moore		11		2		2	-	2		6.2	0.3	1.2		0.7	0.17	0.3		1C	20	00	00		20	
RECORDS	TEAM Opponents		200 200		23 18	11 12	20 19	8 5	88 77		200.0 200.0	36.7 31.0	18.1 12.9	8.00 8.29		4.71 2.57	79.0 63.6		40 35	82 78	38 29	46 32	45 43T	23C 25	103 95
PLAYOFFS			_00	0	.5			J				00		0.20		,	00.0		-	.5		-	.01		-
PRESEASON																									



### 2013 WNBA Finals vs. Atlanta

Third round: Minnesota wins series, 3-0



#### SCHEDULE

TABLE OF CONTENTS

2014 ROSTER

PLAYERS

Augustus

Brunson

Dantas

Liston

McCarville

L. Moore

M. Moore

Peters

A. Taylor

Whalen White

Wright

Additional Rights

ADMINISTRATION

ADMINISTICATIO

MEDIA

2013 SEASON

#### 2013 PLAYOFFS

**HISTORY** 

RECORDS

PLAYOFFS

**PRESEASON** 

**OPPONENTS** 

**WNBA** 

COMMUNITY

#### GAME ONE at Target Center - Sunday, Oct. 6

#### Minnesota 84, Atlanta 59

Maya Moore scored 23 points and Monica Wright added 20 off the bench as the Lynx opened the WNBA Finals with an 84-59 victory over Atlanta on Sunday night at Target Center. Minnesota never trailed, with Moore sinking a pair of 3-pointers to help build a 24-16 lead after one quarter. The Dream closed to within 29-23 on Aneika Henry's layup with 6:06 left in the second period, but the Lynx responded by scoring the game's next 15 points. Alex Bentley finally ended Atlanta's five-minute drought with a jumper in the closing moments, narrowing the halftime deficit to 44-25. Nine third-quarter points from Angel McCoughtry kept the Dream within reach before Minnesota finished the period with eight unanswered points -- this plighted by Wright's three-point play and a last-second trey from Seimone Augustus -- to stretch the margin to 68-43. The Lynx took their biggest lead of the night when Wright made it 78-47 with 5:14 remaining, and went on to register the third-largest winning margin in WNBA Finals history. Augustus contributed 19 points for Minnesota, while McCoughtry led the Dream with 17 points and Henry finished with 14 points and 14 rebounds.

### Attendance – 13,804 Time – 1:53

	- 1	2	3	4	Final	HI Scorer	ні кер	HI ASSIST
Atlanta	16	9	18	16	59	McCoughtry, 17	Henry, 14	Herrington, 3
Minnesota	24	20	24	16	84	M.Moore, 23	Brunson, 8	Whalen, 5

#### GAME TWO at Target Center - Tuesday, Oct. 8

#### Minnesota 88, Atlanta 63

Seimone Augustus' 20 points led five double-figure scorers and the Lynx set a WNBA Finals record by shooting 57 percent from the floor en route to an 88-63 victory over Atlanta on Tuesday night at Target Center. The Dream scored the game's first four points before Augustus sparked an 8-0 burst that put Minnesota in front to stay. The lead grew to 27-16 by quarter's end behind nine points from Lindsay Whalen, and Augustus made it 35-20 midway through the second period. Angel McCoughtry and Aneika Henry tallied seven in a row to get Atlanta within eight, but Janel McCarville beat the buzzer to rebuild the Lynx' advantage to 51-36 at halftime. Tiffany Hayes narrowed the gap to 10 with 4:13 left in the third before Minnesota countered with eight answered points and took a 68-52 lead into the fourth quarter. After baskets by Érika de Souza and McCoughtry pulled Atlanta to within 12 at the 7:10 mark, the Lynx put the game away with a 13-1 barrage. Whalen and Maya Moore had 14 points each for Minnesota while Rebekkah Brunson contributed 12 points and 10 rebounds. McCoughtry led the Dream with 15 points and Jasmine Thomas chipped in 11.

### Attendance - 12,313 Time - 2:05

	- 1	2	3	4	Finai	HI Scorer	ні кер	HI ASSIST
Atlanta	16	20	16	11	63	McCoughtry, 15	de Souza, 8	McCoughtry, 4
Minnesota	27	24	17	20	88	Augustus, 20	Brunson, 10	Whalen, 5

#### **GAME THREE at Gwinnett Center - Thursday, Oct. 10**

#### Minnesota 86, Atlanta 77

Maya Moore scored 23 points and Rebekkah Brunson added 15 points and 12 rebounds as the Lynx completed a sweep of Atlanta, 86-77, on Oct. 10 at Gwinnett Arena to claim their second WNBA championship in three years. Minnesota never trailed, tallying the game's first six points and leading 25-17 after one quarter. However, the Dream narrowed the deficit to 34-32 on Angel McCoughtry's trey and remained within 40-37 at halftime following a three-point play by Alex Bentley in the closing seconds. Monica Wright capped a 9-0 blitz midway through the third period that gave the Lynx their biggest lead of the night at 60-44, but Atlanta whittled that to 10 by quarter's end and pulled to within 70-63 on a Bentley jumper with 7:07 remaining. Minnesota countered with a pair of Seimone Augustus jumpers and two layups from Wright to reestablish a 12-point cushion, and Moore's jumper at the 1:38 mark put the game out of reach at 84-73. Lindsay Whalen finished with 15 points and five assists for Minnesota. Tiffany Hayes led the Dream with 20 points, while Bentley netted 18 points and six assists, and Érika de Souza registered 12 points and 10 rebounds.

Attend	lance –	5 040	Time -	2.11

	1	2	3	4	Final	Hi Scorer	Hi Reb	Hi Assist
Minnesota	25	15	26	20	86	M.Moore, 23	Brunson, 12	Whalen, 6
Atlanta	17	20	19	21	77	Hayes, 20	de Souza, 6	Bentley, 6



## 2013 WNBA Finals vs. Atlanta

PLAYER STATISTICS VS. ATLANTA: 3-0

**SCHEDULE** 

TABLE OF CONTENTS

2014 BOCTER									PL	.AYER S	STATIS	TICS	VS. ATI	LANT	A: 3-0									
2014 ROSTER					Fi	eld Goa	als	3-	Point I	-G	Fr	ee Th	rows	R	eboun	ds								
PLAYERS	PLAYER	G	GS	MIN	FG	FGA	PCT	FG	FGA	PCT	FT	FTA	PCT	<b>OFF</b>	DEF	TOT	AST	PF	DQ	STL	TO	BLK	PTS	AVG
Augustus	M.Moore	3	3	93	19	34	.559	5	9	.559	17	20	.850	4	14	18	8	7	0	2	4	1	60	20.0
Augustus	Augustus	3	3	93	24	41	.585	1	3	.333	4	5	.800	1	11	12	7	3	0	4	7	2	53	17.7
Brunson	Wright	3	0	71	15	27	.556	0	3	.000	5	6	.833	1	8	9	8	6	0	5	4	1	35	11.7
Dantas	Whalen	3	3	85	8	17	.471	0	0		16	23	.696	1	12	13	15	4	0	2	10	0	32	10.7
	Brunson	3	3	95	13	28	.464	0	0		5	7	.714	11	19	30	8	9	0	1	3	4	31	10.3
Liston	McCarville	3	3	75	13	21	.619	1	2	.500	1	2	.500	3	13	16	12	6	0	4	15	2	28	9.3
McCarville	Peters	3	0	51	5	8	.625	0	0		1	2	.500	5	7	12	4	11	0	5	4	4	11	3.7
L. Moore	Harris	3	0	8	1	5	.200	0	0		0	0		0	3	3	0	1	0	0	1	1	2	0.7
L. IVIOUIG	Jarry	3	0	8	0	1	.000	0	0		2	2	1.000	0	3	3	0	1	0	1	2	0	2	0.7
M. Moore	L.Moore	3	0	12	1	3	.333	0	0		0	0		0	0	0	3	0	0	0	1	0	2	0.7
Peters	Rodgers	3	0	7	1	3	.333	0	0		0	0		0	0	0	0	2	0	0	0	0	2	0.7
A. Taylor	LYNX	3	-	600	100	188	.532	7	17	.412	51	67	.761	26	90	116	65	50	0	24	52	15	258	86.0
- 3	DREAM	3	-	600	77	214	.360	12	42	.286	33	51	647	28	58	86	39	59	1	30	44	8	199	66.3

Whalen White Wright

Additional Rights

**ADMINISTRATION** 

**MEDIA** 

2013 SEASON

### 2013 PLAYOFFS

**HISTORY** 

**RECORDS** 

**PLAYOFFS** 

**PRESEASON** 

**OPPONENTS** 

**WNBA** 



### 2013 Conference Finals vs. Phoenix

Second round: Minnesota wins series, 2-0



SCHEDULE

TABLE OF CONTENTS

2014 ROSTER

PLAYERS

Augustus

Augustu

Brunson

Dantas

Liston

McCarville

L. Moore

M. Moore

Peters

A. Taylor

Whalen

White Wright

Additional Rights

**ADMINISTRATION** 

MEDIA

2013 SEASON

#### 2013 PLAYOFFS

**HISTORY** 

RECORDS

**PLAYOFFS** 

**PRESEASON** 

**OPPONENTS** 

**WNBA** 

**COMMUNITY** 

### **GAME ONE at Target Center - Thursday, Sept. 26**

### Minnesota 85, Phoenix 62

Lindsay Whalen and Maya Moore scored 20 points apiece and Seimone Augustus added 18 as the Lynx opened the Western Conference Finals with an 85-62 victory over Phoenix on Thursday night at Target Center. Minnesota misfired on five of its first six shots before Whalen sparked a 9-for-11 spree that put them in front 24-16 after one quarter. Devereaux Peters capped a 6-0 start to the second that pushed the lead to 14, and the Lynx closed the half with nine straight points -- punctuated by Moore's last-second 3- pointer -- for a 45-22 advantage. The Mercury could get no closer than 22 in the second half, with another late basket from Moore sending Minnesota into the fourth quarter holding a 67-42 margin. After Brittney Griner began the final period with a jumper, the Lynx ran off the next eight points and took their largest lead of the night when Whalen made it 75-44 with 7:55 remaining. Whalen also led Minnesota with six rebounds and five assists, while Monica Wright collected 11 points as the Lynx set a franchise playoff record by holding Phoenix to 34 percent shooting. Diana Taurasi led the Mercury with 15 points and Griner had 13 points and six rebounds.

Atteno	lance – 8	,832 T	ime – 1	:50
--------	-----------	--------	---------	-----

	- 1	2	3	4	Final	Hi Scorer	Hi Reb	Hi Assist
Seattle	15	21	12	16	64	Johnson, 14	Thompson, 8	Wright/Johnson,
Minnesota	16	24	22	18	80	Augustus, 19	Brunson, 9	M.Moore, 6

### GAME TWO at US Airways Center - Sunday, Sept. 29

#### Minnesota 72, Phoenix 65

Maya Moore scored 27 points and Seimone Augustus added 22 as the Lynx claimed their third straight Western Conference title with a 72-65 victory over Phoenix on Sept. 29 at US Airways Center. Candice Dupree's layup capped a 15-9 start for the Mercury, but Minnesota reeled off 11 unanswered points to pull ahead 28-21 on an Augustus jumper with 7:09 left in the second period. Diana Taurasi keyed a Phoenix rally that knotted the score at 29-29, but the Lynx countered with the next nine points and took a 38-35 lead into halftime. After the Mercury again pulled even on a pair of DeWanna Bonner free throws early in the third, Moore's jumper topped off a 7-0 response and Minnesota entered the fourth quarter holding a 53-45 edge. Moore then scored eight of the Lynx' first 10 points in the final period and Rebekkah Brunson gave Minnesota its largest lead at 69-56 with 3:01 to play. Three straight baskets by Taurasi brought Phoenix to within six and Dupree cut it to 69-65 with 42.8 seconds left before the Lynx sealed it with free throws. Brunson hauled in 14 rebounds for Minnesota, while Taurasi registered 21 points, nine rebounds and six assists for the Mercury.

### Attendance - 3,457 Time - 1:55

	- 1	2	3	4	Final	Hi Scorer	Hi Reb	Hi Assist
Minnesota	20	8	14	16	58	M.Moore, 22	Brunson, 13	McCarville, 5
Seattle	16	12	11	16	55	Wright, 16	Thompson, 9	Three players, 2

### PLAYER STATISTICS VS. PHOENIX: 2-0

				Fie	eld Goa	als	3-	Point I	FG	Fr	ee Thi	rows	R	eboun	ds								
PLAYER	G	GS	MIN	FG	FGA	PCT	FG	FGA	PCT	FT	FTA	PCT	<b>OFF</b>	DEF	TOT	AST	PF	DQ	STL	TO	BLK	PTS	AVG
M.Moore	2	2	64	20	36	.556	3	12	.250	4	5	.800	5	3	8	3	4	0	3	4	1	47	23.5
Augustus	2	2	62	15	26	.577	1	1	1.000	9	13	.692	0	10	10	1	3	0	3	1	2	40	20.0
Whalen	2	2	61	11	27	.407	0	0		1	3	.333	1	9	10	12	3	0	2	2	0	23	11.5
Wright	2	0	46	7	14	.500	1	3	.333	4	8	.500	2	2	4	1	3	0	1	4	0	19	9.5
Brunson	2	2	66	2	5	.400	0	0		6	8	.750	1	18	19	3	4	0	0	2	2	10	5.0
McCarville	2	2	48	2	6	.333	0	0		4	6	.667	1	8	9	6	6	0	3	1	3	8	4.0
Peters	2	0	32	3	7	.429	0	0		0	0		1	6	7	0	2	0	1	1	1	6	3.0
Harris	1	0	5	1	1	1.000	0	0		0	0		0	1	1	0	0	0	0	1	0	2	2.0
Jarry	1	0	6	0	2	.000	0	0		1	2	.500	1	0	1	0	0	0	0	2	0	1	1.0
Rodgers	1	0	2	0	1	.000	0	1	.000	1	2	.500	0	0	0	0	0	0	0	0	0	1	1.0
L.Moore	1	0	9	0	1	.000	0	1	.000	0	0		0	2	2	1	2	0	1	2	0	0	0.0
LYNX	2	-	400	61	126	.484	5	18	.278	30	47	.638	12	59	71	27	27	0	14	21	9	157	78.5
MERCURY	2	_	400	49	138	.355	4	39	.103	25	28	.893	21	55	76	28	39	- 1	13	32	6	127	63.5



### 2013 Conference Semi-Finals vs. Seattle

First round: Minnesota wins series, 2-0



#### **SCHEDULE**

TABLE OF CONTENTS

2014 ROSTER

PLAYERS

Augustus

Augustu

Brunson

Dantas

Liston

McCarville

L. Moore

M. Moore Peters

A. Taylor

Whalen

White Wright

Additional Rights

ADMINISTRATION

MEDIA

2013 SEASON

#### 2013 PLAYOFFS

**HISTORY** 

RECORDS

**PLAYOFFS** 

PRESEASON

**OPPONENTS** 

**WNBA** 

**COMMUNITY** 

### **GAME ONE at Target Center - Friday, Sept. 20**

### Minnesota 80, Seattle 64

Seimone Augustus scored 19 points and Rebekkah Brunson added 18 points and nine rebounds as the Lynx pulled away in the second half for an 80-64 victory over Seattle on Friday night at Target Center. Camille Little's three-point play put the Storm on top 15-12 with 2:47 left in the opening quarter, but Minnesota scored the next eight -- capped by Brunson's putback early in the second -- and extended its lead to 28-19 on an Augustus basket at the 5:06 mark. However, 3-pointers from Alysha Clark and Tanisha Wright began Seattle's rally, and Temeka Johnson's last-second basket kept the Storm within 40 36 at halftime. Augustus capped a 6-0 burst that pushed Minnesota's lead to 10 midway through the third, before Monica Wright and Maya Moore drilled back-to-back treys in the closing minute to make it 62-48 entering the fourth. The Lynx then held Seattle to just one field goal in the next five minutes and took their biggest lead of the night at 80-58 on Wright's jumper with 2:18 remaining. Moore finished with 17 points and six assists for Minnesota, while Johnson led the Storm with 14 points, Wright added 13 and Clark chipped in a dozen off the bench.

Attend	lance – 8	,832 T	ime – 1	1:50
--------	-----------	--------	---------	------

	- 1	2	3	4	Final	Hi Scorer	Hi Reb	Hi Assist
Seattle	15	21	12	16	64	Johnson, 14	Thompson, 8	Wright/Johnson, 4
Minnesota	16	24	22	18	80	Augustus, 19	Brunson, 9	M.Moore, 6

### GAME TWO at Key Arena - Sunday, Sept. 22

#### Minnesota 58, Seattle 55

Maya Moore scored 22 points and Seimone Augustus drilled the go-ahead jumper with 25.1 seconds to play as the Lynx completed a sweep of its Western Conference Semifinal series vs. Seattle with a 58-55 victory on Sunday afternoon at the Tacoma Dome. Moore had 10 first-quarter points to help Minnesota build a 20-16 lead, but the Storm pulled ahead 28-24 late in the second before baskets from Moore and Janel McCarville enabled the Lynx to knot the score at halftime. Minnesota took its largest lead when Augustus made it 41-34 midway through the third period, and after Seattle whittled it to 42-39 on a last second jumper by Temeka Johnson, the Lynx extended their lead again to seven on an Augustus layup with 5:04 left. However, Tina Thompson capped a 6-0 rally to narrow the deficit to 51-50, and Thompson put the Storm on top 55-54 at the 1:20 mark. The teams traded turnovers before Augustus' game deciding jumper, and Rebekkah Brunson tacked on two free throws for the final margin. Brunson totaled 15 points and 13 rebounds for Minnesota, while Tanisha Wright led Seattle with 16 points and Thompson added 13 points and nine boards.

### Attendance - 3,457 Time - 1:55

	- 1	2	3	4	Final	Hi Scorer	Hi Reb	Hi Assist
Minnesota	20	8	14	16	58	M.Moore, 22	Brunson, 13	McCarville, 5
Seattle	16	12	11	16	55	Wright, 16	Thompson, 9	Three players, 2

### PLAYER STATISTICS VS. SEATTLE: 2-0

				Fie	eld Goa	als	3-	Point F	-G	Fr	ee Th	rows	R	eboun	ds								
PLAYER	G	GS	MIN	FG	FGA	PCT	FG	FGA	PCT	FT	FTA	PCT	<b>OFF</b>	DEF	TOT	AST	PF	DQ	STL	TO	BLK	PTS	AVG
M.Moore	2	2	72	13	27	.481	4	8	.500	9	9	1.000	4	7	11	9	6	0	6	2	1	39	19.5
Brunson	2	2	67	13	22	.591	0	0		7	11	.636	9	13	22	5	2	0	4	7	0	33	16.5
Augustus	2	2	69	14	31	.452	1	5	.200	0	1	.000	0	5	5	2	1	0	1	4	1	29	14.5
Whalen	2	2	59	6	17	.353	0	1	.000	1	2	.500	3	6	9	5	5	0	3	4	0	13	6.5
Peters	2	0	32	5	9	.556	0	0		0	0		1	4	5	3	4	0	2	2	3	10	5.0
Wright	2	0	31	3	11	.273	1	3	.333	3	4	.750	1	4	5	1	6	0	0	3	0	10	5.0
McCarville	2	2	49	2	8	.250	0	0		0	0		5	7	12	7	5	0	1	4	3	4	2.0
Harris	1	0	2	0	0		0	0		0	0		0	0	0	0	0	0	0	0	0	0	0.0
Jarry	1	0	2	0	1	.000	0	0		0	0		0	0	0	0	0	0	0	0	0	0	0.0
L.Moore	2	0	16	0	22	.000	0	1	.000	0	0		0	0	0	3	2	0	1	1	1	0	0.0
Rodgers	1	0	2	0	0		0	0		0	0		1	0	1	0	1	0	0	0	0	0	0.0
LYNX	2	-	400	56	128	.438	6	18	.333	20	27	.741	24	46	70	35	32	0	18	28	9	138	69.0
STORM	2	_	400	48	111	.432	8	30	.267	15	23	.652	8	47	55	23	34	0	15	31	4	119	59.5







**SCHEDULE** 

TABLE OF CONTENTS

2014 ROSTER

PLAYERS

Augustus

Brunson

**Dantas** 

Liston

McCarville

L. Moore

M. Moore

Peters

A. Taylor

Whalen

White Wright

Additional Rights

**ADMINISTRATION** 

MEDIA

2013 SEASON

2013 PLAYOFFS

### **HISTORY**

**RECORDS** 

**PLAYOFFS** 

**PRESEASON** 

**OPPONENTS** 

**WNBA** 

**COMMUNITY** 



No.	Player	Pos	Ht	Wt	Birthdate	College	Yrs
1	Jessica Adair	C	6-4	197	12/19/1986	George Washington	2
-		-				0	_
33	Seimone Augustus	G	6-0	165	04/30/1984	LSU	6
32	Rebekkah Brunson	F	6-3	184	12/11/1981	Georgetown	8
6	Amber Harris	F	6-5	202	01/16/1988	Xavier	1
8	Taj McWilliams-Franklin	F/C	6-2	195	10/20/1970	St. Edward's	13
23	Maya Moore	F	6-0	175	06/11/1989	Connecticut	1
14	Devereaux Peters	F	6-2	170	10/08/1989	Notre Dame	R
5	Erin Thorn	G	5-10	145	05/19/1981	Brigham Young	9
13	Lindsay Whalen	G	5-9	160	05/09/1982	Minnesota	8
11	Candice Wiggins	G	5-11	147	02/14/1987	Stanford	4
22	Monica Wright	G/F	5-10	171	07/15/1988	Virginia	2

Head Coach: Cheryl Reeve (LaSalle)

Assistant Coaches: Jim Petersen (Minnesota), Shelley Patterson (Washington State)
Trainers: Chuck Barta (Wisconsin-La Crosse), Keith Uzpen (Minnesota State-Mankato)

# 2012 Starting Lineups -

Game #s	Forward	Forward	Center	Guard	Guard	Rec
1-7, 10-17, 20-27, 31	Moore	Brunson	McWilliams	Whalen	Augustus	20-4
8-9, 28-30	Moore	Brunson	McWilliams	Whalen	Wright	4-1
18-19	Augustus	Moore	McWilliams	Whalen	Wright	2-0
32	Moore	Brunson	McWilliams	Wiggins	Augustus	0-1
33	Moore	Peters	Brunson	Whalen	Augustus	1-0
34	Moore	Peters	McWilliams	Whalen	Augustus	0-1



OPPONENTS WNBA COMMUNITY

# 2012 Final Statistics -

						ield Go	als		Point F		Fre	ee Thr		Re	ebound	ds								
	PLAYER	G	GS	MIN	<b>FG</b>	FGA	PCT	FG	FGA	PCT	FT	FTA	PCT	OFF	DEF	TOT	AST	PF	DQ	STL	<b>TO</b>	BLK	PTS	AVG
SCHEDULE	Augustus Moore	29 34	29 34	826 1011	192 199	391 428	.491 .465	45 73	103 188	.437 .388	52 87	61 99	.852 .879	16 71	89 134	105 205	72 124	31 86	0 2	27 50	50 62	6 22	481 558	16.6 16.4
	Whalen	33	33	891	148	293	.505	13	26	.500	72	99	.727	30	107	137	178	69	0	23	68	6	381	11.5
TABLE OF CONTENTS	Brunson	31	31	837	138	273	.505	0	0		76	112	.679	108	169	277	37	71	0	37	40	29	352	11.4
2014 ROSTER	Wright McWilliams-F	34 33	7 33	660 879	103 122	225 235	.458 .519	16 2	44 5	.364 .400	71 30	96 40	.740 .750	18 55	64 122	82 177	66 84	69 75	0 1	35 34	65 66	6 46	293 276	8.6 8.4
PLAYERS	Wiggins	34	1	741	71	197	.360	58	146	.397	32	37	.865	11	62	73	67	67	0	24	61	4	232	6.8
Augustus	Peters	30	2	424	61	109	.560	0	0		36	51	.706	44	69	113	33	74	1	14	39	23	158	5.3
Brunson	Harris	27	0	240	36	89	.404	7	18	.389	15	22	.682	10	40	50	15	27	0	9	15	13	94	3.5
Dantas	Adair Thorn	19 26	0 0	168 195	13 17	37 47	.351 .362	0 12	0 34	.353	20 6	35 6	.571 1.000	11 5	29 19	40 24	6 24	28 3	0 0	3 4	14 13	4 0	46 52	2.4 2.0
Liston	Wojta	1	0	4	0	2	.000	0	1	.000	0	0		1	1	2	0	2	0	0	1	0	0	0.0
McCarville	LYNX	34	-	6875	1100	2326	.473	226	565	.400	497	658	.755	380	905	1285	706	602	4	260	517	159	2923	86.0
L. Moore	OPPONENTS	34	-	6875	947	2327	.407	222	678	.327	474	626	.757	339	713	1052	530	656	4	267	493	105	2590	76.2
M. Moore																								
B 1																								
Peters																								
A. Taylor					ngle-G		-						erage P										This Se	
	PLAYER Augustus		MII	N REB	AST	ST	ΓΟ BI			MIN 28 5	REB 3.6	AST	STL	TO	BLK			FG	FGA	FT	FTA	REB	AST	PTS
A. Taylor	PLAYER Augustus Moore		<b>MII</b> 3: 4:	<b>REB</b> 9	-		-	26		MIN 28.5 29.7	<b>REB</b> 3.6 6.0		-		<b>BLK</b> 0.21	16.6								
A. Taylor Whalen White	Augustus		3	N REB 3 9 2 12	AST 8	ST	го ві 4 2	26		28.5 29.7 27.0	3.6	<b>AST</b> 2.5	<b>STL</b> 0.93	<b>T0</b> 1.7	0.21 0.65	16.6 16.4		<b>FG</b> 16	FGA 28	<b>FT</b> 14	<b>FTA</b> 15	9T 12T 12	<b>AST</b> 10	95 39 290 33
A. Taylor Whalen White Wright	Augustus Moore Whalen Brunson		3: 4: 3: 3:	REB 9 12 12 3 9 20	8 8 10 4	\$T 3 7 3 3 3	FO BI 4 2 5 2 6 4	2 26 2 29 29 3 21		28.5 29.7 27.0 27.0	3.6 6.0 4.2 8.9	2.5 3.6 5.4 1.2	0.93 1.47 0.70 1.19	1.7 1.8 2.1 1.3	0.21 0.65 0.18 0.94	16.6 16.4 11.5 11.4		FG 16 9T 13 13	FGA 28 19C 19 18	14 11C 13 10	15 12C 16 13	9T 12T 12 20C	10 8C 13 4T	95 39 290 33 32
A. Taylor Whalen White Wright Additional Rights	Augustus Moore Whalen Brunson Wright		3: 4: 3: 3: 3:	REB 9 12 12 3 9 20 5 5	8 8 10 4 5	\$T 3 7 3 3 3 3 3	FO BI 4 2 5 6 6 4 5 5	2 26 2 29 29 29 3 21 19		28.5 29.7 27.0 27.0 19.4	3.6 6.0 4.2 8.9 2.4	2.5 3.6 5.4 1.2 1.9	0.93 1.47 0.70 1.19 1.03	1.7 1.8 2.1 1.3 1.9	0.21 0.65 0.18 0.94 0.18	16.6 16.4 11.5 11.4 8.6		FG 16 9T 13 13	FGA 28 19C 19 18 23	14 11C 13 10 9C	15 12C 16 13 12C	9T 12T 12 20C 7	10 8C 13 4T 6	975 39 290 33 32 32
A. Taylor Whalen White Wright Additional Rights ADMINISTRATION	Augustus Moore Whalen Brunson		3: 4: 3: 3:	REB 9 12 12 3 9 20 5 5 4 12	8 8 10 4	\$T 3 7 3 3 3	FO BI 4 2 5 2 6 4	2 26 2 29 29 3 21		28.5 29.7 27.0 27.0	3.6 6.0 4.2 8.9	2.5 3.6 5.4 1.2	0.93 1.47 0.70 1.19	1.7 1.8 2.1 1.3	BLK 0.21 0.65 0.18 0.94 0.18 1.39	16.6 16.4 11.5 11.4 8.6 8.4		FG 16 9T 13 13	FGA 28 19C 19 18	14 11C 13 10	15 12C 16 13	9T 12T 12 20C	10 8C 13 4T	95 39 290 33 32
A. Taylor Whalen White Wright Additional Rights ADMINISTRATION MEDIA	Augustus Moore Whalen Brunson Wright McWilliams-F Wiggins Peters		36 44 36 36 36 44 36 36	REB 9 12 3 9 20 5 5 4 12 6 6 3 13	8 8 10 4 5 6 5 6	ST 3 7 3 3 3 4 2 2 2	FO BI 4 2 5 6 4 5 5 5 6 5 5 5 6 6 5 6 6 6 6 6 6 6	2 26 2 29 29 3 21 19 4 19 25 4 18		28.5 29.7 27.0 27.0 19.4 26.6 21.8 14.1	3.6 6.0 4.2 8.9 2.4 5.4 2.1 3.8	2.5 3.6 5.4 1.2 1.9 2.5 2.0 1.1	0.93 1.47 0.70 1.19 1.03 1.03 0.71 0.47	T0 1.7 1.8 2.1 1.3 1.9 2.0 1.8 1.3	0.21 0.65 0.18 0.94 0.18 0.12 0.77	16.6 16.4 11.5 11.4 8.6 8.4 6.8 5.3		FG 16 9T 13 13 12 12 9 6C	FGA 28 19C 19 18 23 23 19 10C	14 11C 13 10 9C 11 13 6C	15 12C 16 13 12C 14 17 8C	9T 12T 12 20C 7 17 8 13C	10 8C 13 4T 6 7 12 6C	975 39 290 33 32 32 31 27 180
A. Taylor Whalen White Wright Additional Rights ADMINISTRATION MEDIA 2013 SEASON	Augustus Moore Whalen Brunson Wright McWilliams-F Wiggins Peters Harris		3: 4: 3: 3: 4: 3: 4: 3: 2:	N REB 9 2 12 3 9 20 5 5 4 12 6 6 3 13 1 7	8 8 10 4 5 6 5 6 3	ST 3 7 3 3 3 4 2	FO BI	2 26 2 29 2 29 3 21 19 4 19 25 4 18 3 10		28.5 29.7 27.0 27.0 19.4 26.6 21.8 14.1 8.9	3.6 6.0 4.2 8.9 2.4 5.4 2.1 3.8 1.9	AST 2.5 3.6 5.4 1.2 1.9 2.5 2.0 1.1 0.6	0.93 1.47 0.70 1.19 1.03 1.03 0.71 0.47 0.33	T0 1.7 1.8 2.1 1.3 1.9 2.0 1.8 1.3 0.6	BLK 0.21 0.65 0.18 0.94 0.18 0.12 0.77 0.48	16.6 16.4 11.5 11.4 8.6 8.4 6.8 5.3 3.5		FG 16 9T 13 13 12 12 9 6C 6	FGA 28 19C 19 18 23 23 19 10C 10	14 11C 13 10 9C 11 13 6C 5	15 12C 16 13 12C 14 17 8C 8	9T 12T 12 20C 7 17 8 13C 8	10 8C 13 4T 6 7 12 6C 3C	975 39 290 33 32 32 31 27 180 12
A. Taylor Whalen White Wright Additional Rights ADMINISTRATION MEDIA 2013 SEASON 2013 PLAYOFFS	Augustus Moore Whalen Brunson Wright McWilliams-F Wiggins Peters Harris Adair		30 44 33 34 43 32 22	N REB 9 2 12 3 9 20 5 5 4 12 5 6 6 3 13 1 7 1 6	8 8 10 4 5 6 5 6 3 2	ST 3 3 3 3 4 2 2 2 1	FO BI 4 4 5 5 6 6 4 4 5 5 5 5 5 5 5 5 5 5 5 5	2 26 2 29 29 29 3 21 19 19 4 19 25 4 18 8 10		28.5 29.7 27.0 27.0 19.4 26.6 21.8 14.1 8.9 8.8	3.6 6.0 4.2 8.9 2.4 5.4 2.1 3.8 1.9 2.1	2.5 3.6 5.4 1.2 1.9 2.5 2.0 1.1 0.6 0.3	STL 0.93 1.47 0.70 1.19 1.03 1.03 0.71 0.47 0.33 0.16	TO 1.7 1.8 2.1 1.3 1.9 2.0 1.8 1.3 0.6	BLK 0.21 0.65 0.18 0.94 0.18 0.12 0.77 0.48 0.21	16.6 16.4 11.5 11.4 8.6 8.4 6.8 5.3 3.5 2.4		FG 16 9T 13 13 12 12 9 6C 6 5	FGA 28 19C 19 18 23 23 19 10C 10 9	14 11C 13 10 9C 11 13 6C 5 4T	15 12C 16 13 12C 14 17 8C 8 6C	9T 12T 12 20C 7 17 8 13C 8 13	10 8C 13 4T 6 7 12 6C 3C 2T	975 39 290 33 32 32 31 27 180 12
A. Taylor Whalen White Wright Additional Rights ADMINISTRATION MEDIA 2013 SEASON	Augustus Moore Whalen Brunson Wright McWilliams-F Wiggins Peters Harris		30 44 33 34 33 33 22 22	N REB 9 2 12 3 9 20 5 5 4 12 5 6 6 3 13 1 7 1 6	8 8 10 4 5 6 5 6 3	ST 3 7 3 3 3 4 2 2 2	FO BI 4 4 5 5 6 6 4 5 5 5 5 5 5 5 5 3 3 3 3 3	2 26 2 29 29 29 3 21 19 19 4 19 25 4 18 8 10		28.5 29.7 27.0 27.0 19.4 26.6 21.8 14.1 8.9	3.6 6.0 4.2 8.9 2.4 5.4 2.1 3.8 1.9	AST 2.5 3.6 5.4 1.2 1.9 2.5 2.0 1.1 0.6	0.93 1.47 0.70 1.19 1.03 1.03 0.71 0.47 0.33	T0 1.7 1.8 2.1 1.3 1.9 2.0 1.8 1.3 0.6	BLK 0.21 0.65 0.18 0.94 0.18 0.12 0.77 0.48 0.21 0.00	16.6 16.4 11.5 11.4 8.6 8.4 6.8 5.3 3.5		FG 16 9T 13 13 12 12 9 6C 6	FGA 28 19C 19 18 23 23 19 10C 10	14 11C 13 10 9C 11 13 6C 5	15 12C 16 13 12C 14 17 8C 8	9T 12T 12 20C 7 17 8 13C 8	10 8C 13 4T 6 7 12 6C 3C	975 39 290 33 32 32 31 27 180 12
A. Taylor Whalen White Wright Additional Rights ADMINISTRATION MEDIA 2013 SEASON 2013 PLAYOFFS	Augustus Moore Whalen Brunson Wright McWilliams-F Wiggins Peters Harris Adair Thorn		34 33 34 43 32 22	N REB 9 12 12 3 9 20 5 5 4 12 5 6 6 3 13 1 7 6 6 9 3 4 2 2	AST 8 8 10 4 5 6 5 6 3 2 5	ST 3 3 7 3 3 3 4 2 2 2 1 2 0	FO BI 4 4 5 5 6 6 4 4 5 5 5 5 5 5 5 5 5 5 5 5	2 26 2 29 29 29 3 21 19 4 19 25 4 18 3 10 9		28.5 29.7 27.0 27.0 19.4 26.6 21.8 14.1 8.9 8.8 7.5	3.6 6.0 4.2 8.9 2.4 5.4 2.1 3.8 1.9 2.1 0.9	2.5 3.6 5.4 1.2 1.9 2.5 2.0 1.1 0.6 0.3 0.9	STL 0.93 1.47 0.70 1.19 1.03 0.71 0.47 0.33 0.16 0.15	1.7 1.8 2.1 1.3 1.9 2.0 1.8 1.3 0.6 0.7 0.5	BLK 0.21 0.65 0.18 0.94 0.18 0.12 0.77 0.48 0.21 0.00	16.6 16.4 11.5 11.4 8.6 8.4 6.8 5.3 3.5 2.4 2.0 0.0		FG 16 9T 13 13 12 12 9 6C 6 5	28 19C 19 18 23 23 19 10C 10 9 15 2C	14 11C 13 10 9C 11 13 6C 5 4T 9	15 12C 16 13 12C 14 17 8C 8 6C 10 0C	9T 12T 12 20C 7 17 8 13C 8 13 8 2C	10 8C 13 4T 6 7 12 6C 3C 2T 9	975 39 290 33 32 32 31 27 180 12 10 28
A. Taylor Whalen White Wright Additional Rights ADMINISTRATION MEDIA 2013 SEASON 2013 PLAYOFFS HISTORY	Augustus Moore Whalen Brunson Wright McWilliams-F Wiggins Peters Harris Adair Thorn		30 44 33 34 33 33 22 22	N REB 9 12 12 3 9 20 5 5 4 12 5 6 6 3 13 1 7 1 6 9 3 3 4 2 2 5 5 3	AST  8  8  10  4  5  6  5  6  3  2  5  0	ST 3 3 7 3 3 3 4 2 2 2 1 1 2 0 12 1	FO BI 4 3 5 5 6 6 4 5 5 5 5 5 5 5 5 5 5 5 5 5 5 5	2 26 2 29 2 29 3 21 1 19 4 19 25 4 18 3 10 9 17		28.5 29.7 27.0 27.0 19.4 26.6 21.8 14.1 8.9 8.8 7.5 4.0	3.6 6.0 4.2 8.9 2.4 5.4 2.1 3.8 1.9 2.1 0.9	2.5 3.6 5.4 1.2 1.9 2.5 2.0 1.1 0.6 0.3 0.9	STL 0.93 1.47 0.70 1.19 1.03 1.03 0.71 0.47 0.33 0.16 0.15 0.00	1.7 1.8 2.1 1.3 1.9 2.0 1.8 1.3 0.6 0.7 0.5 1.0	BLK 0.21 0.65 0.18 0.94 0.18 0.12 0.12 0.12 0.12 0.13 0.12 0.17 0.00 0.00 0.00 0.00 0.00 0.00 0.00	16.6 16.4 11.5 11.4 8.6 8.4 6.8 5.3 3.5 2.4 2.0 0.0		FG 16 9T 13 13 12 12 9 6C 6 5 8	FGA 28 19C 19 18 23 23 19 10C 10 9 15	14 11C 13 10 9C 11 13 6C 5 4T 9 0C	15 12C 16 13 12C 14 17 8C 8 6C	9T 12T 12 20C 7 17 8 13C 8 13 8	AST 10 8C 13 4T 6 7 12 6C 3C 2T 9 0C	975 39 290 33 32 32 31 27 180 12 10 28 00



# 2012 Offensive Game-By-Game Statistics -

**SCHEDULE** 

TABLE OF CONTENTS

2014 ROSTER

PLAYERS

Augustus

Brunson

Dantas

Liston

McCarville

L. Moore

M. Moore

Peters

A. Taylor

Whalen

White Wright

Additional Rights

**ADMINISTRATION** 

MEDIA

2013 SEASON

2013 PLAYOFFS

**HISTORY** 

RECORDS

**PLAYOFFS** 

**PRESEASON** 

**OPPONENTS** 

**WNBA** 

					F	ield Go	ale	3	-Point	FG.	Fr	ee Thr	OWS	R	ebour	nde						
Date	Opponent	W/I G	.GS	MIN	FG	FGA	PCT	FG	FGA	PCT	FT	FTA	PCT	OFF	DEF	TOT	AST	PF	STL	TO	BLK	PTS
M20	PHO	W	1	200	44	77	.571	4	8	.500	13	18	.722	12	28	40	22	17	12	15	5	105
M22	@NY	W	1	200	32	64	.500	3	11	.273	13	17	.765	9	29	38	15	20	5	15	5	80
M24	LA	W	1	200	34	64	.531	4	11	.364	20	29	.690	13	17	30	15	16	11	19	2	92
M27	SEA	W	1	200	30	67	.448	8	14	.571	16	18	.889	13	27	40	24	14	8	16	7	84
M30	@WAS	W	1	200	31	55	.564	4	11	.364	13	19	.684	12	18	30	18	14	5	18	3	79
Jn1	@CON	W	1	200	33	66	.500	4	11	.364	15	19	.790	12	31	43	15	21	10	20	3	85
Jn3	SA	W	1	200	35	66	.530	4	12	.333	9	16	.563	10	29	39	25	22	4	13	4	83
Jn6	SEA	W	1	200	29	53	.547	6	14	.429	15	25	.600	7	26	33	19	17	7	15	4	79
Jn9	@TUL	W	1	200	34	60	.567	10	18	.556	15	18	.833	7	24	31	23	18	9	16	6	93
Jn15	@PH0	W	1	200	28	72	.389	6	19	.316	16	24	.667	13	28	41	15	18	10	12	9	78
Jn17	@SEA	L	1	200	24	64	.375	3	12	.250	11	16	.688	11	23	34	16	18	10	16	4	62
Jn21	NY	W	1	200	36	77	.468	10	18	.556	20	27	.741	16	33	49	26	15	8	11	3	102
Jn23	CHI	W	1	200	30	64	.469	6	11	.546	13	17	.765	8	23	31	21	18	12	20	4	79
Jn27	PH0	W	1	200	35	78	.449	6	18	.333	20	26	.769	13	32	45	27	20	6	13	8	96
Jy1	@SA	L	1	200	31	63	.492	5	10	.500	17	24	.708	12	22	34	16	23	5	15	2	84
Jy5	@LA	L	1	200	36	86	.419	9	26	.346	9	17	.529	16	24	40	24	24	10	14	5	90
Jy7	CON	L	1	200	30	76	.395	7	15	.467	13	17	.765	10	28	38	21	21	4	8	2	80
Jy10	@TUL	W	1	200	41	59	.695	11	16	.688	14	17	.824	5	23	28	23	16	5	18	4	107
Jy12	TUL	W	1	200	32	74	.432	7	25	.280	18	22	.818	11	33	44	22	25	5	20	5	89
A17	WAS	W	1	200	39	76	.513	5	15	.333	15	21	.714	12	23	35	29	17	9	15	3	98
A19	TUL	W	1	200	30	60	.500	8	15	.533	15	20	.750	7	31	38	20	14	10	19	7	83
A21	@SEA	W	1	200	35	70	.500	11	19	.579	5	8	.625	10	29	39	27	16	7	13	3	86
A25	@ATL	W	1	200	31	70	.443	3	17	.177	19	23	.826	10	36	46	20	17	10	14	5	84
A28	SA	W	1	225	40	92	.435	6	20	.300	10	15	.667	19	33	52	22	13	6	12	5	96
A31	TUL	W	1	200	34	77	.442	7	21	.334	17	20	.850	18	26	44	22	14	6	9	5	92
S4 S7	la atl	W	1	200 250	32 33	76 77	.421 .429	9 5	23 16	.391	15 26	16 34	.938	13 17	20 36	33 53	22 18	19 20	11 10	15 19	1	88 97
S9	@SA	W W	1	200	33	60	.550	5 7	12	.313 .583	26 8	34 9	.765 .889	6	33	39	26	14	4	15	8 6	97 81
S11	@CHI	VV L	1	200	33 26	56	.464	9	20	.450	9	11	.818	3	33 21	24	21	15	8	18	7	70
S14	@IND	W	1	200	27	56	.482	2	12	.167	10	12	.833	7	23	30	16	18	4	17	3	66
S17	IND	W	1	200	30	63	.476	9	18	.500	17	20	.850	17	20	37	18	12	8	14	4	86
S20	@LA	L	1	200	23	66	.349	6	27	.222	24	29	.828	12	25	37	16	19	9	17	4	76
S21	@PHO	W	1	200	33	76	.434	10	22	.455	13	17	.765	12	29	41	24	15	8	15	7	89
S23	@SA	Ľ	1	200	29	66	.439	12	28	.429	14	17	.824	7	22	29	18	22	4	11	6	84
020	2011	-		200		00	. 100		_0	5			.024	•		_5	.5			• • •	3	٠,
Seaso																						
	on Totals		34	6875	1100	2326	.473	226	565	.400	497	658	.755	380	905	1285	706	602	260	517	159	2923



# **2012** Defensive Game-By-Game Statistics

**SCHEDULE** 

TABLE OF CONTENTS

2014 ROSTER

PLAYERS

Augustus

Brunson

Dantas

Liston

McCarville

L. Moore

M. Moore

Peters

A. Taylor

Whalen

White Wright

Additional Rights

**ADMINISTRATION** 

**MEDIA** 

2013 SEASON

2013 PLAYOFFS

### **HISTORY**

**RECORDS** 

**PLAYOFFS** 

**PRESEASON** 

**OPPONENTS** 

**WNBA** 

				F	ield Go	nals	3	-Point	FG	Fr	ee Thr	ows	Re	ebour	nds							
Date	Opponent	W/L	G	MIN	FG	FGA	PCT	FG	FGA	PCT	FT	FTA	PCT	OFF	DEF	TOT	AST	PF	STL	TO	BLK	PTS
M20	PHOENIX	W	1	200	30	75	.400	12	26	.462	11	18	.611	10	18	28	16	17	11	17	2	83
M22	@ New York	W	1	200	25	74	.338	5	20	.250	7	11	.636	14	17	31	7	12	8	15	5	62
M24	LOS ANGELES	W	1	200	29	59	.492	4	12	.333	22	26	.846	8	19	27	12	23	7	19	1	84
M27	SEATTLE	W	1	200	25	66	.379	14	34	.412	7	13	.538	8	19	27	19	21	7	17	2	71
M30	@ Washington	W	1	200	29	60	.483	7	19	.368	12	16	.750	9	13	22	15	20	12	11	1	77
Jn1	@ ConnecticutW	1	200	26	80	.325	2	19	.105	18	25	.720	19	15	34	12	16	11	14	5	72	
Jn3	SAN ANTONIO W	1	200	28	73	.384	9	26	.346	14	22	.636	13	20	33	15	19	5	8	3	79	
Jn6	SEATTLE	W	1	200	19	57	.333	4	22	.182	13	19	.684	7	18	25	9	24	7	15	0	55
Jn9	@ Tulsa	W	1	200	24	61	.393	10	23	.435	15	18	.833	9	17	26	14	23	9	19	2	73
Jn15	@ Phoenix	W	1	200	19	66	.288	2	19	.105	20	23	.870	12	28	40	8	20	6	17	6	60
Jn17	@ Seattle	L	1	200	25	57	.439	7	16	.438	8	14	.571	5	22	27	17	17	7	17	3	65
Jn21	NEW YORK	W	1	200	28	72	.389	10	22	.455	4	7	.571	8	23	31	13	25	5	15	6	70
Jn23	CHICAGO	W	1	200	26	65	.400	3	16	.188	12	16	.750	12	22	34	12	19	11	24	1	67
Jn27	PHOENIX	W	1	200	26	74	.351	9	25	.360	19	21	.905	8	23	31	8	20	5	14	3	80
Jy1	@ San Antonio L	1	200	31	64	.484	13	25	.520	18	21	.857	8	22	30	19	21	8	12	2	93	
Jy5	@ Los Angeles	L	1	200	30	68	.441	8	16	.500	28	34	.824	13	26	39	18	20	8	15	5	96
Jy7	CONNECTICUT L	1	200	31	74	.419	6	22	.273	18	24	.750	12	36	48	12	17	3	10	1	86	
Jy10	@ Tulsa	W	1	200	31	64	.484	11	24	.458	13	17	.765	8	11	19	20	20	10	17	1	86
Jy12	TULSA	W	1	200	24	71	.338	1	14	.071	25	30	.833	12	24	36	14	23	12	16	4	74
A17	WASHINGTON	W	1	200	25	67	.373	3	13	.231	16	23	.696	15	17	32	17	21	9	19	7	69
A19	TULSA	W	1	200	24	68	.353	6	24	.250	5	11	.455	10	17	27	16	19	7	17	5	59
A21	@ Seattle	W	1	200	26	61	.426	3	15	.200	18	23	.783	3	22	25	16	11	9	13	1	73
A25	@ Atlanta	W	. 1	200	27	75	.360	10	31	.323	10	16	.625	8	24	32	19	24	6	13	2	74
A28	SAN ANTONIO W	1	225	32	77	.416	4	17	.235	16	21	.762	7	24	31	19	18	6	8	5	84	
A31	TULSA	W	1	200	34	67	.507	6	19	.316	9	12	.750	6	19	25	17	19	6	10	4	83
S4	LOS ANGELES	W	1	200	30	62	.484	5	14	.357	12	16	.750	8	28	36	21	20	8	20	4	77
S7	ATLANTA	W	1	250	37	94	.394	5	21	.238	14	16	.875	19	26	45	18	28	7	14	6	93
S9	@ San AntonioW	1	200	24	66	.364	4	18	.222	10	16	.625	9	21	30	15	12	7	10	0	62	
S11	@ Chicago	L	1	200	31	67	.463	7	16	.438	14	18	.778	11	20	31	19	14	11	13	5	83
S14	@ Indiana	W	1	200	26	67	.388	2	18	.111	10	13	.769	12	15	27	9	13	7	9	3	64
S17	INDIANA	W	1	200	31	71	.437	11	26	.423	6	7	.857	12	13	25	24	18	8	12	3	79
S20	@ Los Angeles	L	1	200	37	69	.536	3	10	.300	15	19	.789	6	27	33	23	25	13	16	4	92
S21	@ Phoenix	W	1	200	25	69	.362	3	15	.200	13	17	.765	12	23	35	13	22	6	19	2	66
S23	@ San Antonio L	1	200	32	68	.471	13	21	.619	22	23	.957	1	24	31	24	15	5	8	1	99	
	on Totals		34	6875	947	2328	.407	222	678	.327	474	626	.757	340		1053		656	267	493	105	2590
Seaso	on Averages			202.2	27.9	68.5		6.5	19.9		13.9	18.4		10.0	21.0	31.0	15.6	19.3	7.9	14.5	3.1	76.2



# **2012** Day-By-Day -

**SCHEDULE** 

TABLE OF CONTENTS

2014 ROSTER

PLAYERS

Augustus

Brunson

Dantas

Liston

McCarville

L. Moore

M. Moore

Peters

A. Taylor

Whalen

White Wright

Additional Rights

**ADMINISTRATION** 

MEDIA

2013 SEASON

2013 PLAYOFFS

**HISTORY** 

**RECORDS** 

**PLAYOFFS** 

**PRESEASON** 

**OPPONENTS** 

**WNBA** 

Date	Орр	Score	Home	Road	Total	High Scoring	High Rebounds	High Assists	Opponent Scoring	Atten.
May 20	PHO	W105-83	1-0	<b>nuau</b> 0-0	1-0	Augustus-19	Brunson-9	Three Players-5	Houston-24	12,611
May 22	@NY	W 103-03 W 80-62	1-0	1-0	2-0	Augustus-19 Augustus-22	McWilliams-Franklin-10 N	•	Pondexter-15	5,411
May 24	LA	W 92-84	2-0	1-0	3-0	Augustus-25	McWilliams-Franklin-8 M			7,923
May 27	SEA	W 84-71	3-0	1-0	3-0 4-0	Moore-19	Brunson-7	Whalen-8	Wauters-13	7,832
May 30	@WAS	W 79-77	3-0	2-0	5-0	Brunson/Moore-16	Brunson-9	Whalen-7	Ajavon-20	8,131
Jun 1	@CON	W 79-77 W 85-72	3-0	3-0	6-0	Augustus-23	Brunson-13	Whalen-8	Charles-20	7,249
Jun 3	SA	W 83-72 W 83-79	3-0 4-0	3-0	7-0	Brunson/Moore-17	Brunson/Whalen-8	Whalen-7	Adams-21	7,249 7,942
Jun 6	SEA	W 63-79 W 79-55	4-0 5-0	3-0	7-0 8-0	McWilliams-Frank-17		Whalen-5	Wright-14	8,263
	@TUL	W 79-55 W 93-73	5-0 5-0	3-0 4-0	o-u 9-0	Moore-26	Wiggins-6 Brunson/McWilliams-Fra-		•	
Jun 9 Jun 15	@PHO	W 93-73 W 78-60	5-0 5-0	4-0 5-0	9-0 10-0	Whalen-29	Harris/Moore-7		Lacy-15	5,113
								Augustus/Wright-3	Bonner-18	7,394
Jun 17	@SEA	L 62-65	5-0	5-1	10-1	Moore-14	Brunson-11	Three Players-4	Bird-21	8,349
Jun 21	NY		6-0	5-1	11-1	Augustus-26	Brunson/Moore-10	Augustus-8	Pondexter-30	9,050
Jun 23	CHI	W 79-67	7-0	5-1	12-1	Whalen-25	Brunson-7	Whalen-8	Fowles-22	9,267
Jun 27	PHO	W 96-80	8-0	5-1	13-1	Augustus/Brunson-16 B		Moore/Whalen-6	Bonner-23	9,674
Jul 1	@SA	L 84-93	8-0	5-2	13-2	Wright-18	Brunson-10	Brunson-4	Hammon-23	6,568
Jul 5	@LA	L 90-96	8-0	5-3	13-3	Augustus-18	Brunson/McWilliams-Fra-			11,256
Jul 7	CON	L 80-86	8-1	5-3	13-4	Moore-19	Brunson/McWilliams-Fra-		Lawson-22	10,882
Jul 10	@TUL	W107-86	8-1	6-3	4-4	Wiggins-25	McWilliams-Frank-8	Whalen-7	Latta-25	6,012
Jul 12	TUL	W 89-74	9-1	6-3	15-4	Moore-28	McWilliams-Frank-12	Whalen-8	G. Johnson-30	15,318
Aug 17	WAS	W 98-69	10-1	6-3	16-4	Augustus-20	Brunson-7	Whalen-9	hree Players-12	10,933
Aug 19	TUL	W 83-59	11-1	6-3	17-4	Moore-22	Moore-10	Moore-6	G. Johnson-17	10,223
Aug 21	@SEA	W 86-73	11-1	7-3	18-4	Augustus-22	Brunson-14	Whalen-9	Little-20	6,169
Aug 25	@ATL	W 84-74	11-1	8-3	19-4	Augustus-23	Brunson-13	Whalen-8	Lyttle/McCoughtry-14	7,224
Aug 28	SA	W 96-84 (C	,	8-3	20-4	Augustus/McWillia-19 E		Whalen-8	Perkins/Young-19	8,532
Aug 31	TUL	W 92-83	13-1	8-3	21-4	Three Players-19	Brunson-11	Moore-8	Williams-21	9,213
Sep 4	LA	W 88-77	14-1	8-3	22-4	Augustus/Moore-23	Moore-9	McWilliams-Franklin-5		8,123
Sep 7	ATL	W 97-93 (2	20T)15-1	8-3	23-4	Moore-23	Brunson-18	Whalen-5	McCoughtry-30	9,308
Sep 9	@SA	W 81-62	15-1	9-3	24-4	Moore-18	Brunson/Moore-12	Moore-6	Young-20	6,025
Sep 11	@CHI	70-83	15-1	9-4	24-5	Moore-18	Brunson/Wright-5	Moore-7	Prince-26	4,296
Sep 14	@IND	W 66-64	15-1	10-4	25-5	Moore-15	Moore-7	Moore-5	January-16	8,819
Sep 17	IND	W 86-79	16-1	10-4	26-5	Moore-29	Whalen-8	Whalen-6	Catchings-19	9,523
Sep 20	@LA	L 76-92	16-1	10-5	26-6	Wright-19	Peters-13	Thorn-5	Ogwumike/Parker-22	10,217
Sep 21	@PHO	W 89-66	16-1	11-5	27-6	Moore-21	Peters-9	Peters-6	Bonner-17	7,217
Sep 23	@SA	L 84-99	16-1	11-6	27-7	Augustus-18	Peters-10	Whalen-5	Adams-28	8,084



# 2012 Season Summary —

	RECORD	HOME	ROAD	OT
OVERALL	27-7	16-1	11-6	2-0
EASTERN	10-2	5-1	5-1	1-0
WESTERN	17-5	11-0	6-5	1-0

**SCHEDULE** 

TABLE OF CONTENTS

2014 ROSTER

**PLAYERS** 

Augustus

Brunson

**Dantas** 

Liston

McCarville

L. Moore M. Moore

Peters

A. Taylor

Whalen

White

Wright

Additional Rights

**ADMINISTRATION** 

**MEDIA** 

2013 SEASON

2013 PLAYOFFS

### **HISTORY**

**RECORDS** 

**PLAYOFFS** 

**PRESEASON** 

**OPPONENTS** 

**WNBA** 

**COMMUNITY** 

FEAM WINNING & LOSING STREAK	5:
------------------------------	----

23-0

3-7

1-0

4th Qtr

Ahead

**Behind** 

Tied

10-0

1-6

0-0

13-0

2-1

1-0

	OVERALL	HOME	ROAD
	Loss 1	Wom 8	Loss 1
Long:	Win 11	Win 8	Win 5
	Loss 3	Loss 1	Loss 3

Last: Win - 09/21 @ PHO 89-66 Win - 09/17 vs IND 86-79 Win - 09/21 @ PHO 89-66

Loss - 09-23 @ SA 84-99

Loss - 09/23 @ SA 84-99 Loss - 07/07 vs CT 80-86

MONTH	W/L	OFFENSE	vs. OPP	HOME ATTENDANCE
May	5-0	70+26-6	.500+12-5	17 Games
June	8-1	<70 1-1	<.500 14-2	164,617 Total
July	2-3	DEFENSE		9,683 Average
Aug.	6-0	70+18-6		15,318 High
Sen.	6-3	<70.9-1		

8 9 10 11 12 13 14 15 16 17 18 19 20 21 22 23 24 25 26 27 28 29 WON BY: 1 1 11 1 1 2 3 1 1 2 1 1 1 1 1 2 LOST BY:

At Start (	Of:	OVERALL	номе	ROAD	<b>ROAD</b> -44%	<b>FG%</b> 10-5	OVERALL 7-1	HOME-ROAD 3-4
2nd Qtr	Ahead: Behind:	18-0 8-7	10-0 5-1	8-0 3-6	45-49% 50-54%	4-2 8-0	3-0 5-0	1-2 3-0
	Tied:	1-0	1-0	0-0	55-59%	4-0	1-0	3-0
3rd Qtr	Ahead Behind Tied	22-0 5-7 0-0	11-0 5-1 0-0	11-0 0-0 0-0	+60%	1-0	0-0	1-0



## 2011 Team Roster

**SCHEDULE** 

TABLE OF CONTENTS

2014 ROSTER

PLAYERS

Augustus

Brunson

Dantas

Liston

McCarville

L. Moore

M. Moore

Peters

A. Taylor

Whalen

White Wright

Additional Rights

**ADMINISTRATION** 

MEDIA

2013 SEASON

2013 PLAYOFFS

**HISTORY** 

**RECORDS** 

**PLAYOFFS** 

**PRESEASON** 

**OPPONENTS** 

**WNBA** 

COMMUNITY



No.	Player	Pos	Ht	Wt	Birthdate	College	Yrs
1	Jessica Adair	С	6-4	206	12/19/1986	George Washington	1
33	Seimone Augustus	F/G	6-0	168	04/30/1984	LSU	5
32	Rebekkah Brunson	F	6-3	177	12/11/1981	Georgetown	7
6	Amber Harris	F	6-5	215	01/16/1988	Xavier	R
14	Alexis Hornbuckle	G	5-11	155	10/16/1985	Tennessee	3
24	Charde Houston	F	6-0	186	04/10/1986	Connecticut	3
8	Taj McWilliams-Franklin	F/C	6-2	195	08/20/1970	St. Edward's	13
23	Maya Moore	F	6-0	175	06/11/1989	Connecticut	R
13	Lindsay Whalen	G	5-9	169	05/09/1982	Minnesota	7
11	Candice Wiggins	G	5-11	152	02/14/1987	Stanford	3
22	Monica Wright	G/F	5-10	178	07/15/1988	Virginia	1

Head Coach: Cheryl Reeve (LaSalle)

Assistant Coaches: Jim Petersen (Minnesota), Shelley Patterson (Washington State)
Trainers: Chuck Barta (Wisconsin-La Crosse), Keith Uzpen (Minnesota State-Mankato)

# **2011** Starting Lineups

Game #s 1-8, 10-34 Forward Moore Moore Forward Brunson Brunson

Center McWilliams Adair Guard Whalen Whalen Guard Augustus Augustus **Rec** 26-7 1-0



## **2011 Final Statistics**

SCHEDULE
TABLE OF CONTENTS
2014 ROSTER
PLAYERS
Augustus
Brunson

Liston McCarville

**Dantas** 

L. Moore
M. Moore

Peters

A. Taylor Whalen

White Wright

Additional Rights

**ADMINISTRATION** 

**MEDIA** 

2013 SEASON

2013 PLAYOFFS

### **HISTORY**

RECORDS

**PLAYOFFS** 

**PRESEASON** 

**OPPONENTS** 

**WNBA** 

				Fi	eld Goa	ıls	3-	Point F	-G	Fr	ee Thi	rows	R	ebour	nds								
PLAYER	G	GS	MIN	FG	FGA	PCT	FG	FGA	PCT	FT	FTA	PCT	<b>OFF</b>	DEF	TOT	AST	PF	DQ	STL	TO	BLK	PTS	AVG
Augustus	34	34	997	231	458	.504	25	60	.417	64	74	.865	19	101	120	75	41	0	30	45	15	551	16.2
Whalen	34	34	956	179	350	.511	17	42	.405	89	122	.730	30	89	119	199	64	0	37	75	5	464	13.6
Moore	34	34	951	164	374	.439	58	157	.369	63	80	.788	57	100	157	90	92	1	48	50	16	449	13.2
Brunson	34	34	938	137	268	.511	0	0		74	111	.667	96	205	301	40	72	0	28	51	18	348	10.2
McWilliams-Franklir	1 34	33	966	116	261	.444	2	9	.222	47	61	.770	74	131	205	81	81	1	35	53	24	281	8.3
Wiggins	34	0	582	68	176	.386	49	124	.395	15	24	.625	6	57	63	50	59	0	18	30	7	200	5.9
Wright	29	0	393	53	140	.379	7	27	.259	36	48	.750	6	41	47	31	46	0	23	28	5	149	5.1
Adair	31	1	321	50	103	.485	0	0		32	49	.653	43	47	90	10	51	1	8	27	18	132	4.3
Harris	27	0	278	33	83	.398	0	0		23	31	.742	24	36	60	11	33	0	3	13	11	89	3.3
Houston	27	0	210	31	85	.365	6	23	.261	9	12	.750	10	37	47	14	34	0	9	21	2	77	2.9
Hornbuckle	29	0	208	12	32	.375	5	17	.294	2	4	.500	6	27	33	16	30	0	10	21	3	31	1.1
LYNX Opponents	34 34	-	6800 6800	1074 896	2330 2169	.461 .413	169 231	459 653	.368 .354	454 480	616 611	.737 .786	371 268	871 757	1242 1025	617 512	603 616	3 1	249 204	439 508	124 121	2771 2503	81.5 73.6

	Single-Game Highs												ne		Care	er High	ns (C=	Set, T	=Tied T	his Se	eason)
PLAYER	MIN	REB	AST	ST	TO	BL	PTS	MIN	REB	<b>AST</b>	STL	TO	BLK	PTS	FG	FGA	FT	FTA	REB	<b>AST</b>	PTS
Augustus	37	7	6	3	5	2	26	29.3	3.5	2.2	0.88	1.3	0.44	16.2	16	28	14	15	9	10	39
Whalen	36	7	10	4	5	2	24	28.1	3.5	5.9	1.09	2.2	0.15	13.6	13	19C	13	16	12	13	33
Moore	35	12	6	5	5	2	28	28.0	4.6	2.6	1.41	1.5	0.47	13.2	9C	18C	6C	8C	12C	6C	28C
Brunson	37	16	4	3	5	2	22	27.6	8.9	1.2	0.82	1.5	0.53	10.2	13	18	10	13	19	4T	32
McWilliams-Frankl	37	12	5	5	5	3	18	28.4	6.0	2.4	1.03	1.6	0.71	8.3	12	23	11	14	17	7	31
Wiggins	26	7	5	2	3	2	18	17.1	1.9	1.5	0.53	0.9	0.21	5.9	9	19	13	17	8	12	27
Wright	26	3	6	4	4	1	15	13.6	1.6	1.1	0.79	1.0	0.17	5.1	12	23	8	8	7	6C	32
Adair	22	13	2	2	4	4	10	10.4	2.9	0.3	0.26	0.9	0.58	4.3	5C	9C	4C	5C	13C	2C	10C
Harris	21	8	2	1	3	3	12	10.3	2.2	0.4	0.11	0.5	0.41	3.3	6C	10C	5C	8C	8C	2C	12C
Houston	17	5	2	2	2	1	9	7.8	1.7	0.5	0.33	8.0	0.07	2.9	12	23	8	9	13	5	26
Hornbuckle	20	5	2	2	2	1	7	7.2	1.1	0.6	0.34	0.7	0.10	1.1	6	12	6	10	15	7	14
LYNX	200	51	24	12	20	10	106	200.0	36.5	18.1	7.32	12.9	3.65	81.5	42T	95	37	45	51C	30	124
OPPONENTS	200	41	30	11	27	8	112	200.0	30.1	15.1	6.00	14.9	3.56	73.6	47	96	42	55	56	30T	127



# 2011 Offensive Game-By-Game Statistics

**SCHEDULE** 

TABLE OF CONTENTS

2014 ROSTER

PLAYERS

Augustus

Brunson

Dantas

Liston

McCarville

L. Moore
M. Moore

Peters

A. Taylor

Whalen

White

Wright
Additional Rights

ADMINISTRATION

MEDIA

2013 SEASON

2013 PLAYOFFS

**HISTORY** 

**RECORDS** 

**PLAYOFFS** 

**PRESEASON** 

**OPPONENTS** 

**WNBA** 

					F	ield Go	als	3	-Point	FG	Fr	ee Th	rows	Re	ebour	nds						
Date	Opponent	W/L	G	MIN	FG	FGA	PCT	FG	FGA	PCT	FT	FTA	PCT	0FF	DEF	TOT	AST	PF	STL	TO	BLK	PTS
Jn3	@LA	L	1	200	29	71	.409	8	19	.421	8	10	.800	11	22	33	23	15	6	11	1	74
Jn5	LA	W	1	200	32	74	.432	6	16	.375	16	21	.762	15	29	44	17	20	6	12	4	86
Jn7	TUL	W	1	200	25	67	.373	3	10	.300	22	25	.880	10	34	44	12	18	6	12	4	75
Jn9	@SEA	W	1	200	32	56	.571	2	7	.286	15	21	.714	5	29	34	18	12	5	15	1	81
Jn17	ATL	W	1	200	36	69	.522	1	10	.100	23	29	.793	8	25	33	23	22	9	13	1	96
Jn19	@ATL	W	1	200	28	72	.389	5	15	.333	16	21	.762	17	34	51	18	27	9	19	3	77
Jn24	@SEA	L	1	200	21	68	.309	1	11	.091	12	15	.800	11	25	36	9	25	7	14	4	55
Jn26	IND	L	1	200	30	74	.405	3	10	.300	12	19	.632	17	22	39	17	17	5	11	4	75
Jn30	@TUL	W	1	200	36	70	.514	6	14	.429	23	26	.885	10	28	38	21	21	12	20	2	101
Jy9	CON	W	1	200	36	74	.487	10	20	.500	8	10	.800	9	33	42	24	11	5	12	3	90
Jy13	PH0	L	1	200	42	86	.488	4	19	.211	17	24	.708	13	26	39	23	22	10	10	6	105
Jy15	@IND	W	1	200	33	67	.493	5	9	.556	9	12	.750	15	23	38	18	18	7	18	4	80
Jy16	SEA	W	1	200	28	65	.431	4	8	.500	9	15	.600	12	23	35	14	13	8	11	4	69
Jy20	@PH0	W	1	200	40	71	.563	6	15	.400	20	28	.714	10	21	31	21	29	12	11	2	106
Jy26	LA	W	1	200	36	72	.500	1	6	.167	12	15	.800	12	16	28	23	16	12	15	3	85
Jy29	SEA	W	1	200	36	64	.563	7	13	.539	13	17	.765	6	22	28	24	16	8	16	2	92
Jy31	@SA	W	1	200	31	67	.463	3	9	.333	5	11	.455	9	34	43	21	12	8	16	3	70
A2	PHO	W	1	200	31	66	.470	8	17	.471	20	32	.625	11	27	38	14	19	7	10	9	90
A4	SA	W	1	200	19	69	.275	5	20	.250	19	24	.792	11	28	39	13	13	8	10	5	62
A7	@LA	W	1	200	32	65	.492	4	19	.211	16	20	.800	12	16	28	19	25	9	12	1	84
A9	@PH0	L	1	200	29	68	.427	12	20	.600	10	13	.769	9	25	34	17	24	10	15	4	80
A12	@CHI	W	1	200	29	68	.427	7	14	.500	14	22	.636	12	30	42	14	14	6	14	8	79
A14	TUL	W	1	200	33	69	.478	3	8	.375	13	20	.650	9	21	30	21	15	10	11	6	82
A16	@CON	L	1	200	31	73	.425	4	18	.222	13	21	.619	9	23	32	14	24	3	11	5	79
A18	@WAS	W	1	200	36	63	.571	2	5	.400	7	11	.636	10	20	30	20	17	10	13	4	81
A20	LA	W	1	200	33	76	.434	9	20	.450	12	17	.706	20	23	43	22	11	6	11	2	87
A23	@TUL	W	1	200	30	60	.500	2	5	.400	16	22	.727	8	19	27	17	16	7	8	3	78 05
A26	SA	W	1	200	34	71	.479	4	14	.286	13	16	.813	14	23	37	17	13	6	13	6	85
A28 A30	@SA WAS	W	1	200 200	29 32	69 57	.420 .561	4	15 12	.267 .250	10 6	10 11	1.000	12	38 25	50 31	18 13	17 17	3	11 18	4	72 73
S2	NY NY	W	-	200	23	57 68	.338	ა 7	18	.230	-	14	.546 .643	6 12	25 25	37	15	11	11	11	0	73 62
S2 S4	@NY	L	1		23 34	63	.540	-	18		9	13	.769		25 25	33	24	24	4	13	1	86
54 S8	CHI	W	1	200 200	34 31	72	.431	8 5	15	.444 .333	10 11	14	.786	8 9	25 29	აა 38	14	15	2 6	9	10 4	78
S11	@PHO	W	1	200	37	66	.561	5 7	10	.700	15	17	.882	9	28	37	19	14	6	13	1	96
		٧٧	•																		•	
	on Totals on Averages		34	6800 200.0	1074 31.6	2330 68.5	.461	169 5.0	459 13.5	.368	454 13.4	616 18.1	.737	371 10.9		1242 36.5	617 18.1	603 17.7	249 7.3	439 12.9	124 3.6	2771 81.5



# 2011 Defensive Game-By-Game Statistics -

**SCHEDULE** 

TABLE OF CONTENTS

2014 ROSTER

**PLAYERS** 

Augustus

Brunson

**Dantas** Liston

McCarville

L. Moore

M. Moore

Peters

A. Taylor

Whalen

White Wright

Additional Rights

**ADMINISTRATION** 

**MEDIA** 

2013 SEASON

2013 PLAYOFFS

**HISTORY** 

**RECORDS** 

**PLAYOFFS** 

**PRESEASON** 

**OPPONENTS** 

**WNBA** 

					F	ield Go	als	3	-Point	FG	Fr	ee Thr	rows	Re	ebour	nds						
Date	Opponent	W/L	G	MIN	FG	FGA	PCT	FG	FGA	PCT	FT	FTA	PCT	OFF	DEF	TOT	AST	PF	STL	TO	BLK	PTS
Jn3	@LA	L	1	200	31	66	.470	10	24	.417	10	14	.714	14	27	41	17	15	4	14	5	82
Jn5	LA	W	1	200	23	62	.371	7	19	.368	16	18	.889	5	23	28	16	19	3	17	0	69
Jn7	TUL	W	1	200	23	68	.338	4	20	.200	15	18	.833	7	28	35	9	24	7	12	5	65
Jn9	@SEA	W	1	200	30	73	.411	8	25	.320	6	8	.750	7	19	26	13	21	7	11	3	74
Jn17	ATL	W	1	200	32	73	.438	4	11	.364	17	26	.654	15	21	36	13	24	8	18	3	85
Jn19	@ATL	W	1	200	21	70	.300	2	18	.111	20	32	.625	16	22	38	12	19	3	16	4	64
Jn24	@SEA	L	1	200	21	51	.412	2	13	.154	21	25	.840	4	30	34	14	20	5	17	3	65
Jn26	IND	L	1	200	27	59	.458	8	18	.444	16	18	.888	4	22	26	15	21	5	11	4	78
Jn30	@TUL	W	1	200	24	63	.381	7	25	.280	16	22	.727	5	19	24	17	27	11	27	3	71
Jy9	CON	W	1	200	27	78	.346	6	19	.316	7	7	1.000	8	24	32	12	10	8	11	3	67
Jy13	PH0	L	1	200	39	73	.534	14	27	.519	20	22	.909	4	28	32	30	24	5	15	2	112
Jy15	@IND	W	1	200	24	61	.393	7	25	.280	15	18	.833	9	17	26	16	15	9	18	4	70
Jy16	SEA	W	1	200	22	58	.379	9	23	.391	9	9	1.000	5	25	30	10	19	6	17	2	62
Jy20	@PH0	W	1	200	32	62	.516	10	23	.435	24	34	.706	9	17	26	21	20	4	17	5	98
Jy26	LA	W	1	200	26	56	.464	7	14	.500	13	19	.684	11	21	32	10	18	7	25	3	72
Jy29	SEATTLE	W	1	200	22	53	.415	4	15	.267	19	22	.864	5	19	24	19	17	11	18	5	67
Jy31	@SA	W	1	200	24	61	.393	8	18	.444	13	17	.765	3	25	28	20	11	10	12	3	69
A2	PHO	W	1	200	25	63	.397	4	10	.400	19	21	.905	7	23	30	10	23	6	16	2	73
A4	SA	W	1	200	23	60	.383	2	14	.143	12	16	.750	5	34	39	10	18	4	15	4	60
A7	@LA	W	1	200	28	55	.509	5	14	.357	17	20	.850	8	19	27	16	22	7	18	2	78
A9	@PHO	L	1	200	27	66	.409	9	21	.429	22	29	.759	14	26	40	14	19	6	14	7	85
A12	@CHI	W	1	200	31	71	.437	3	10	.300	11	15	.733	6	26	32	15	16	8	11	6	76
A14	TUL	W	1	200	17	50	.340	5	13	.385	15	18	.833	4	20	24	8	20	6	20	6	54
A16	@CON @WAS	L	1	200	38	72	.528	9	19	.474	23	32	.719	11	25	36	23 11	17	5	8	4	108
A18		W	1	200	26 27	61 56	.426	4	21	.190	6	8 9	.750	11	16	27		17 14	7	17 17	2	62
A20 A23	la @tul	W W	1	200 200	27 27	63	.482 .429	8 5	17 22	.471 .227	6 13	9 14	.667 .929	5 10	19 24	24 34	15 16	18	3	17	3 2	68 72
A26	SA	W	1	200	28	61	.429	6	17	.353	13	16	.813	6	17	23	20	17	8	13	2	75
A28	@SA	W	1	200	19	63	.302	11	28	.393	12	17	.706	6	21	27	16	15	6	8	3	61
A20	WAS	W	1	200	21	59	.356	5	19	.263	9	12	.750	4	19	23	9	15	8	19	0	56
S2	NY	1	1	200	29	72	.403	13	26	.500	7	9	.778	13	26	39	14	16	6	13	5	78
S4	@NY	W	1	200	25	70	.357	3	13	.231	15	20	.750	11	17	28	16	17	4	10	1	68
S8	CHI	W	1	200	25	69	.362	7	23	.304	12	14	.857	9	23	32	15	16	3	11	8	69
S11	@PHO	W	1	200	32	71	.451	15	29	.517	11	12	.917	7	15	22	20	12	3	7	7	90
			•																-		-	
	on Totals on Averages		34	6800 200.0	896 26.4	2169 63.8	.413	231 6.8	653 19.2	.354	480 14.1	611 18.0	.786	268 7.9		1025 30.1	512 15.1		204 6.0	508 14.9	121 3.6	2503 73.6



# 2011 Day-By-Day

**SCHEDULE** 

TABLE OF CONTENTS

2014 ROSTER

PLAYERS

Augustus

Brunson

**Dantas** 

Liston

McCarville

L. Moore

M. Moore

Peters

A. Taylor

Whalen

White

Wright

Additional Rights

**ADMINISTRATION** 

MEDIA

2013 SEASON

2013 PLAYOFFS

### **HISTORY**

**RECORDS** 

**PLAYOFFS** 

**PRESEASON** 

**OPPONENTS** 

**WNBA** 

Date	Opp	Score	Home	Road	Total	High Scoring	High Rebounds	High Assists	Opponent Scoring	Atten.
Jun 3	@LA	L 74-82	0-0	0-1	0-1	Moore-21	Brunson-12	Whalen-5	Parker-19	13,589
Jun 5	LA	W 86-69	1-0	0-1	1-1	Augustus-17	Brunson-15	Whalen-7	Toliver-13	10,123
Jun 7	TUL	W 75-65	2-0	0-1	2-1	Brunson-17	Brunson-15	Whalen-4	Cambage-16	7,713
Jun 9	@SEA	W 81-74	2-0	1-1	3-1	Brunson-22	Brunson-14	Whalen-10	Bird-24	6,291
Jun 17	ATL	W 96-85	3-0	1-1	4-1	Augustus-25	Brunson-14	Whalen-8	McCoughtry-27	7,556
Jun 19	@ATL	W 77-64	3-0	2-1	5-1	Augustus-19	McWilliams-Frank-12	Moore/Whalen-5	Harding-14	7,274
Jun 24	@SEA	L 55-65	3-0	2-2	5-2	Augustus-17	McWilliams-Frank-8	Whalen-3	Little-16	7,914
Jun 26	IND	L 75-78	3-1	2-2	5-3	Moore-21	Brunson-11	Whalen-4	Douglas-22	7,117
Jun 30	@TUL	W101-71	3-1	3-2	6-3	Whalen-21	McWilliams-Frank-9	Whalen-5	Latta-13	3,970
Jul 9	CON	W 90-67	4-1	3-2	7-3	Moore-26	Brunson/McWilliams-10	Whalen-8	Montgomery-14	8,205
Jul 13	PH0	L105-112	4-2	3-2	7-4	Augustus-22	Brunson-16	Whalen-6	Taurasi-27	11,820
Jul 15	@IND	W 80-70	4-2	4-2	8-4	Brunson-20	McWilliams-Frank-9	Whalen-7	Catchings-22	7,538
Jul 16	SEA	W 69-62	5-2	4-2	9-4	Augustus-19	Moore-9	McWilliams-Frank-4	Wright-18	7,733
Jul 20	@PH0	W106-98	5-2	5-2	10-4	Augustus-25	Augustus/Brunson-6	Whalen-8	Taurasi-24	12,118
Jul 26	LA	W 85-72	6-2	5-2	11-4	Augustus-22	McWilliams-Frank-9	Whalen-7	Toliver-28	8,044
Jul 29	SEA	W 92-67	7-2	5-2	12-4	Augustus/Wiggins-16	Augustus-5	Moore-6	Cash-18	7,856
Jul 31	@SA	W 70-69	7-2	6-2	13-4	Whalen-23	Brunson-13	Whalen-6	Perkins-18	7,260
Aug 2	PH0	W 90-73	8-2	6-2	14-4	Moore-22	McWilliams-Frank-10	Whalen-5	Taurasi-20	7,126
Aug 4	SA	W 62-60	9-2	6-2	15-4	McWilliams-Frank-1	Brunson-13	Whalen-6	Young-18	8,123
Aug 7	@LA	W 84-78	9-2	7-2	16-4	Whalen-24	Augustus/Brunson-7	Whalen-8	Milton-Jones-18	13,528
Aug 9	@PH0	L 80-85	9-2	7-3	16-5	Moore-28	Brunson-11	Whalen-6	Taurasi-26	6,726
Aug 12	@CHI	W 79-76	9-2	8-3	17-5	Whalen-16	Brunson-11	Whalen-6	Fowles-28	6,289
Aug 14	TUL	W 82-54	10-2	8-3	18-5	Augustus-16	Brunson-6	Whalen-9	Swoopes-9	8,388
Aug 16	@CON	L 79-108	10-2	8-4	18-6	Whalen-20	Brunson/Moore-5	McWilliams-Frank-3	Montgomery-17	9,323
Aug 18	@WAS	W 81-62	10-2	9-4	19-6	Augustus-18	McWilliams-Frank-7	Whalen-7	Ajavon-15	9,483
Aug 20	LA	W 87-68	11-2	9-4	20-6	Augustus-17	McWilliams-Frank-8	Whalen-5	Parker-18	8,816
Aug 23	@TUL	W 78-72	11-2	10-4	21-6	McWilliams-Frank-18	Brunson-10	McWilliams/Whalen-4	Holt-18	3,750
Aug 26	SA	W 85-75	12-2	10-4	22-6	Augustus-19	Brunson-8	Whalen-9	D. Robinson-11	9,212
Aug 28	@SA	W 72-61	12-2	11-4	23-6	Augustus-20	Brunson-14	Tied-3	Hodges-12	7,924
Aug 30	WAS	W 73-56	13-2	11-4	24-6	Whalen-21	Brunson-7	Whalen-5	Langhorne-13	8,065
Sep 2	NY	L 62-78	13-3	11-4	24-7	Augustus-17	Brunson-8	Augustus-6	Mitchell-24	8,929
Sep 4	@NY	W 86-68	13-3	12-4	25-7	Moore-19	3 Tied-6	Whalen-7	Pierson-17	8,247
Sep 8	CHI	W 78-69	14-3	12-4	26-7	Augustus-22	Moore/Whalen-7	Whalen-10	Fowles/Thorn-17	8,781
Sep 11	@PH0	W 96-90	14-3	13-4	27-7	3 Tied-15	Adair-13	Wright-6	Taurasi-19	12,666



# 2011 Season Summary —

	RECORD	HOME	ROAD	ОТ
OVERALL	27-7	14-3	13-4	
EASTERN	9-3	4-2	5-1	
WESTERN	18-4	10-1	8-3	

**SCHEDULE** 

TABLE OF CONTENTS

2014 ROSTER

**PLAYERS** 

Augustus

Brunson

Dantas

Liston

McCarville

L. Moore

M. Moore Peters

A. Taylor

Whalen

White

Wright

**Additional Rights** 

**ADMINISTRATION** 

**MEDIA** 

2013 SEASON

2013 PLAYOFFS

**HISTORY** 

**RECORDS** 

**PLAYOFFS** 

**PRESEASON** 

**OPPONENTS** 

**WNBA** 

**COMMUNITY** 

**TEAM WINNING & LOSING STREAKS:** 

OVERALL HOME ROAD Win 3 Win 1 Win 5 Long: Win 9 Win 9 Win 5 Loss 2 Loss 1 Loss 1

Last: Win - 09/11 @ PHO 96-90 Win - 09/08 vs CHI 78-69 Win - 09/11 @ PHO 96-90

Loss - 09/02 vs NY 62-78 Loss - 09/02 vs NY 62-78

Loss - 08/16 @ CT 79-108

**MONTH** W/L **OFFENSE** 0-0 70+25-5 June 6-3 <70 2-2 **DEFENSE** 7-1 11-2 70+12-6 3-1 <70 15-1

May

July

Aug.

Sep.

vs. OPP .500 + 13 - 6<.500 14-0

17 Games 143,507 Total 8,447 Average 11,820 High

1

**HOME-ROAD** 

3-4

3-0

3-0

4-0

0-0

**HOME ATTENDANCE** 

11 12 13 14 15 16 24 25 26 27 28 17 18 19 20 21 22 23 3 WON BY: 2 1 3 2 2 3 1 2 LOST BY: 1 1 1

At Start Of: **OVERALL** HOME ROAD 2nd Qtr Ahead: 19-1 10-1 9-0 8-5 4-2 4-3 Behind: Tied: 0-1 0-0 0-1

FG% **OVERALL ROAD** -44% 9-6 5-2 45-49% 7-1 4-1 50-54% 5-0 2-0 55-59% 6-0 2-0 +60% 0-0 0-0

3rd Qtr Ahead 22-3 12-2 10-1 2-2 Behind 3-3 1-1 Tied 2-1 1-0 1-1 27-3 13-1 4th Otr Ahead 14-2 **Behind** 0-4 0-1 0-3 Tied 0-0 0-0 0-0



## 2010 Team Roster

**SCHEDULE** 

TABLE OF CONTENTS

2014 ROSTER

PLAYERS

Augustus

Brunson

Dantas

Liston

McCarville

L. Moore

M. Moore

Peters

A. Taylor

Whalen

White Wright

Additional Rights

**ADMINISTRATION** 

MEDIA

2013 SEASON

2013 PLAYOFFS

**HISTORY** 

**RECORDS** 

**PLAYOFFS** 

**PRESEASON** 

**OPPONENTS** 

**WNBA** 

COMMUNITY



No.	Player	Pos	Ht	Wt	Birthdate	College	Yrs
1	Jessica Adair	С	6-4	210	12/19/1986	George Washington	R
21	Nicky Anosike	F/C	6-3	210	02/27/1986	Tennessee	2
33	Seimone Augustus	F/G	6-0	168	04/30/1984	LSU	4
32	Rebekkah Brunson	F	6-3	177	12/11/1981	Georgetown	6
9	Quanitra Hollingsworth	С	6-5	201	11/15/1988	Virginia Commonwealth	R
14	Alexis Hornbuckle	G	5-11	155	10/16/1985	Tennessee	2
24	Charde Houston	F	6-0	186	04/10/1986	Connecticut	2
99	Hamchetou Maiga-Ba	F	6-2	167	04/25/1978	Old Dominion	8
44	Kristen Mann	F	6-1	185	08/10/1983	UC Santa Barbara	5
13	Lindsay Whalen	G	5-9	169	05/09/1982	Minnesota	6
11	Candice Wiggins	G	5-11	152	02/14/1987	Stanford	2
22	Monica Wright	G/F	5-10	178	07/15/1988	Virginia	R

Head Coach: Cheryl Reeve (LaSalle)

Assistant Coaches: Jim Petersen (Minnesota), Shelley Patterson (Washington State)
Trainers: Chuck Barta (Wisconsin-La Crosse), Keith Uzpen (Minnesota State-Mankato)

# 2010 Starting Lineups –

						_
Game #s	Forward	Forward	Center	Guard	Guard	Rec
1-6	Augustus	Houston	Anosike	Miller	Wiggins	4-2
7-15, 26-30	Hodges	Houston	Anosike	Miller	Wiggins	6-8
16-24	Hodges	Houston	Anosike	Montgomery	Wiggins	2-7
25	McCants	Montanana	Hollingsworth	Miller	Wiggins	0-1
31-34	Hodges	Houston	Humphrey	Miller	Wiggins	2-2



COMMUNITY

## 

					F	ield Go	als	3	-Point I	FG	Fr	ree Thr	ows	R	eboun	ds								
	PLAYER	G	GS	MIN	FG	FGA	PCT	FG	FGA	PCT	FT	FTA	PCT	<b>OFF</b>	DEF	TOT	AST	PF	DQ	STL	TO	BLK	PTS	AVG
	Augustus	25	25	832	176	410	.429	36	107	.336	34	51	.667	9	72	81	47	33	0	17	35	7	422	16.9
	Wiggins	8	7	238	30	74	.405	21	46	.457	29	30	.967	7	15	22	17	21	1	14	19	0	110	13.8
	Whalen	33	33	1110	134	327	.410	15	66	.227	133	148	.899	31	100	131	184	85	2	46	76	5	416	12.6
SCHEDULE	Houston Brunson	34 30	8 30	758 915	153 117	368 273	.416 .429	46 0	126 1	.365 .000	50 106	71 160	.704 .663	32 120	106 190	138 310	46 23	70 91	0 0	43 36	68 49	20 29	402 340	11.8 11.3
TABLE OF CONTENTS	Wright	34	24	866	139	376	.370	32	94	.340	68	83	.819	29	68	97	50	101	2	34	49 67	7	378	11.1
2014 ROSTER	Anosike	31	30	928	83	223	.372	0	0		119	154	.773	82	130	212	60	91	1	62	66	32	285	9.2
PLAYERS	McCants	17	4	268	33	84	.393	11	37	.297	18	29	.621	21	20	41	16	37	0	10	14	2	95	5.6
	Adair Hornbuckle (TOT)	1 28	0 10	14 510	1 44	1 129	1.000	0 14	0 49	.286	3 24	4 30	.750 .800	4 21	4 51	8 72	0 57	4 71	0	0 41	0 39	0 13	5 126	5.0 4.5
Augustus	Hornbuckle (MN)	13	0	194	13	46	.283	4	24	.200	9	30 12	.750	8	12	20	17	31	1	18	12	3	39	3.0
Brunson	Maiga-Ba	34	9	467	43	112	.384	0	1	.000	22	33	.667	35	43	78	31	54	0	13	36	5	108	3.2
Dantas	Martinez	15	0	128	6	33	.182	3	20	.150	12	18	.667	0	11	11	11	22	0	5	12	0	27	1.8
Liston	Hollingsworth Mann	25 5	0 0	182 15	14 1	37 6	.378 .167	0 1	0 4	.250	15 0	25 0	.600	13 0	31 0	44 0	4 0	38 0	0 0	5 0	21 0	1 0	43 3	1.7 0.6
McCarville	Marginean	4	0	12	1	5	.200	0	0	.230	0	0		3	1	4	1	2	0	1	1	1	2	0.5
L. Moore	LYNX	34		6925	944	2375	.397	169	526	.321	618	818	.756	394	303	1197	507	682	7	304	493	112	2675	78.7
M. Moore	OPPONENTS	34		6875	998	2236	.446	217	638	.340	578	737	.784	297	891	1188	607	681	5	254	564	178	2791	82.1
Peters																								
A. Taylor				Si	nale-C	ame H	liahs					Ave	erage F	Per Ga	me			Care	er Hic	nhs (C=	Set. T	=Tied	This Se	ason)
Whalen	PLAYER		MII		AST		-	L PTS		MIN	REB		STL			K PTS		FG	FGA	FT	FTA	REB	AST	PTS
White	Augustus		4:		6	2		2 36		33.3	3.2		0.68					16	28	14	15	9	10	39
Wright	Wiggins Whalen		34 42		4 12	3 4	5 6	0 22 1 27		29.8 3.6	2.8 4.0		1.75 1.39					9 13	19 18T	13	17 16	8 12	12 13	27 33
Additional Rights	Houston		39		4	4	-	3 26		22.3	4.0	1.4	1.26					12C	23C	13 8	9	13T	13 5	26T
ADMINISTRATION	Brunson		39		3	4	4	3 24		30.5	10.3		1.20					13	18	10	13	19	4	32
	Wright		34		4	4	7	2 32		25.5	2.9	1.5	1.00					12C	23C	8C	8C	7C	4C	32C
MEDIA	Anosike		38		5	7	5	5 17		29.9	6.8		2.00					9	17	12	17	16	8	24
2013 SEASON	McCants Adair		29		3 0	3 0	4 0	1 18 0 5		15.8 14.0	2.4	0.9	0.59 0.00					6T 1C	17 1C	4C	6T 4C	8 8C	4 0C	18C 5C
2013 PLAYOFFS	Hornbuckle (TOT)		14 30		6	4	4	0 5 3 12		18.2	8.0 2.6		1.46					6	12	3C 6	10	15	7	14
HISTORY	Hornbuckle (MN)		2		4	4	2	2 9		14.9	1.5		1.38					ŭ		Ū			•	• •
RECORDS	Maiga-Ba		29		4	3	U	1 10		13.7	2.3		0.38					9	13	7	8	10	6	20
PLAYOFFS	Martinez		20 10		2	3	3	0 6 1 8		8.5 7.3	0.7 1.8	0.7 0.2	0.33					2C 4	7C 9	4C 9	6C 13	3C 9	2C 1T	6C 17
PRESEASON	Hollingsworth Mann			5 0	0	0	0	0 3		3.0	0.0		0.00					8	13	4	5	9	8	17
OPPONENTS	Marginean			5 3	1	1	1	1 2		3.0	1.0		0.25					1C	5C	00	0C	3C	1C	2C
	LYNX		250	0 46	25	14	23	9 124		203.7	35.2	14.9	8.94	14.5	5 3.2	9 78.7		42C	95C	37	45	49	30	124C
WNBA	OPPONENTS		250		30			4 127		203.7	34.9		7.47					47C	96C	42	55	56	30C	



# 2010 Offensive Game-By-Game Statistics -

**SCHEDULE** 

TABLE OF CONTENTS

2014 ROSTER

PLAYERS

Augustus

Brunson

Dantas

Liston

McCarville

L. Moore

M. Moore

Peters

A. Taylor

Whalen

White Wright

Additional Rights

**ADMINISTRATION** 

**MEDIA** 

2013 SEASON

2013 PLAYOFFS

**HISTORY** 

**RECORDS** 

**PLAYOFFS** 

**PRESEASON** 

**OPPONENTS** 

**WNBA** 

					F	ield Go	als	3	-Point	FG	Fr	ee Thr	ows	Re	ebour	nds						
Date	Opponent	W/L	G	MIN	FG	FGA	PCT	FG	FGA	PCT	FT	FTA	PCT	0FF	DEF	TOT	AST	PF	STL	T0	BLK	PTS
M15	@TUL	W	1	200	30	72	.417	5	16	.313	15	17	.882	8	31	39	12	22	14	21	6	80
M16	WAS	L	1	200	29	70	.414	4	20	.200	14	15	.933	9	17	26	19	30	8	17	3	76
M19	@SEA	L	1	200	27	61	.443	3	10	.300	19	21	.905	11	21	32	12	18	6	12	3	76
M23	TUL	L	1	200	24	74	.324	7	19	.368	27	35	.771	20	25	45	12	23	8	23	9	82
M27	@CON	L	1	200	29	72	.403	7	24	.292	14	20	.700	16	23	39	15	28	8	20	2	79
M29	CHI	L	1	200	18	56	.321	4	14	.286	18	32	.563	16	23	39	11	22	4	19	4	58
Jn1	PH0	W	1	200	33	73	.452	9	19	.474	17	21	.810	11	29	40	19	16	8	16	5	92
Jn4	@TUL	L	1	200	26	68	.382	4	14	.286	23	31	.742	16	16	32	16	21	14	23	2	79
Jn6	IND	L	1	200	12	58	.207	0	4	.000	27	34	.794	11	20	31	9	22	6	22	4	51
Jn10	@PH0	L	1	200	29	66	.439	8	21	.381	22	26	.846	8	22	30	17	16	10	13	2	88
Jn13	@LA	L	1	200	30	68	.441	8	20	.400	16	19	.842	10	21	31	19	26	10	15	1	84
Jn18	TUL	W	1	200	24	76	.316	9	27	.333	21	24	.875	14	27	41	21	21	13	13	4	78
Jn19	@TUL	W	1	200	35	69	.507	12	19	.632	10	15	.667	12	15	27	21	21	12	13	1	92
Jn22	@NY	W	1	200	27	59	.458	5	11	.455	16	20	.800	7	19	26	16	15	12	14	2	75
Jn26	@SA	L	1	200	25	65	.385	3	10	.300	13	21	.619	4	19	23	9	17	9	9	2	66
Jy1	@ATL	L	1	200	20	67	.299	0	12	.000	18	25	.720	9	25	34	8	18	6	20	3	58
Jy8	sa atl	W	1	200	33 28	62 73	.532 .384	4	14 12	.286 .167	19 25	31 36	.613 .694	11	27 29	38 38	17 18	20 18	10 10	14 12	2	89 83
Jy14	SEA	W	1	200 200	28 24	73 69	.348	2		.333	25 20	30 30	.667	9 13	29 18	38 31	18	16	12	13	2 5	83 71
Jy17 Jy22	SA	_ L	1	200	24 28	73	.384	ა 5	9 13	.385	20 11	30 16	.688	16	26	42	17	14	8	14	5 4	71 72
Jy24	PHO	L	1	250	42	73 95	.304	10	24	.303	30	43	.698	15	25	42	25	30	7	12	5	124
Jy27	LA	Ĺ	1	200	20	77	.260	5	21	.238	13	17	.765	14	26	40	13	11	8	9	2	58
Jy29	@PHO	L	1	200	35	81	.432	6	17	.353	16	28	.571	13	21	34	12	20	9	13	4	92
A1	SEA	W	1	200	27	60	.450	3	10	.300	15	20	.750	7	21	28	15	14	8	14	4	72
A3	CON	W	1	225	39	81	.481	9	22	.409	24	31	.774	9	26	35	24	23	11	12	6	111
A7	@CHI	W	1	225	32	74	.432	6	15	.400	17	20	.850	12	21	33	18	25	8	13	3	87
A8	NY	L	1	200	24	73	.329	4	14	.286	20	25	.800	20	26	46	10	10	9	13	5	72
A10	@SA	W	1	200	25	58	.431	4	8	.500	19	26	.731	8	31	39	10	15	8	15	3	73
A12	LA	L	1	200	28	65	.431	5	16	.313	16	21	.762	12	27	39	13	22	3	11	1	77
A13	@WAS	L	1	200	23	76	.303	2	19	.105	10	13	.769	10	24	34	9	14	10	10	7	58
A15	SA	W	1	200	31	65	.477	3	9	.333	19	23	.826	9	26	35	22	20	10	13	1	84
A17	@SEA	L	1	200	20	69	.290	1	12	.083	23	27	.852	13	24	37	8	20	11	12	4	64
A20	@LA	L	1	200	37	65	.569	6	17	.353	11	12	.917	6	23	29	20	20	6	14	1	91
A22	@IND	W	1	225	30	85	.353	3	14	.214	20	23	.870	15	29	44	8	34	8	9	0	83
	n Totals		34	6925	998	2236	.446	217	638	.340	378	737	.784	297		1188	607	681	254	564	178	2791
Seaso	n Averages			203.7	29.4	65.8		6.4	18.8		17.0	21.7		8.7	26.2	24.9	17.9	20.0	7.5	16.6	5.2	82.1



# -2010 Defensive Game-By-Game Statistics

**SCHEDULE** 

TABLE OF CONTENTS

2014 ROSTER

PLAYERS

Augustus

Brunson

Dantas

Liston

McCarville

L. Moore
M. Moore

Peters

A. Taylor

Whalen

White

Wright

Additional Rights

ADMINISTRATION

MEDIA

2013 SEASON

2013 PLAYOFFS

**HISTORY** 

**RECORDS** 

**PLAYOFFS** 

**PRESEASON** 

**OPPONENTS** 

WNBA

					F	ield Go	als	3-Point FG		Fr	ee Thi	rows	R	ebour	nds							
Date	Opponent	W/L	G	MIN	FG	FGA	PCT	FG	FGA	PCT	FT	FTA	PCT	0FF	DEF	TOT	AST	PF	STL	T0	BLK	PTS
M15	@TUL	W	1	200	25	66	.379	5	14	.357	19	30	.633	11	26	37	16	16	14	22	5	74
M16	WAS	L	1	200	30	61	.492	6	18	.333	21	29	.724	11	21	32	13	20	3	17	1	87
M19	@SEA	L	1	200	27	62	.435	7	19	.368	18	23	.783	9	19	28	18	17	7	10	6	79
M23	TUL	L	1	200	36	86	.419	4	15	.267	18	22	.818	16	24	40	24	27	15	17	12	94
M27	@CON	L	1	200	34	67	.507	9	24	.375	28	32	.875	6	24	30	15	20	13	13	3	105
M29	CHI	L	1	200	26	64	.406	6	21	.286	15	18	.833	9	19	28	18	26	7	10	9	73
Jn1	PH0	W	1	200	28	75	.373	11	21	.524	15	16	.938	11	28	39	14	18	10	15	6	82
Jn4	@TUL	L	1	200	32	64	.500	9	17	.529	19	26	.731	7	24	31	21	24	11	21	8	92
Jn6	IND	L	1	200	29	56	.518	9	16	.563	22	24	.917	3	27	30	12	33	12	16	14	89
Jn10	@PHO	L	1	200	36	69	.522	14	34	.412	13	14	.929	10	25	35	27	19	5	14	6	99
Jn13	@LA	L	1	200	29	56	.518	4	12	.333	26	36	.722	6	23	29	18	13	6	15	4	88
Jn18	TUL	W	1	200	24	56	.429	5	15	.333	14	27	.519	4	32	36	14	24	10	21	10	67
Jn19	@TUL	W	1	200	29	58	.500	4	11	.364	16	24	.667	11	19	30	14	17	5	21	3	78
Jn22	@NY	W	1	200	24	59	.407	5	16	.313	15	18	.833	8	20	28	16	18	11	16	2	68
Jn26	@SA	L	1	200	28	53	.528	6	13	.462	18	20	.900	5	32	37	17	18	5	17	5	80
Jy1	@ATL	L	1	200	30	67	.448	4	15	.267	12	17	.706	5	32	37	21	19	14	21	5	76
Jy8	SA	W	1	200	24	63	.381	5	17	.294	13	13	1.000	3	16	19	14	22	4	15	4	66
Jy14	ATL	W	1	200	31	77	.403	1	18	.056	18	22	.818	13	35	48	14	25	8	19	8	81
Jy17	SEA	L	1	200	25	59	.424	8	23	.348	15	15	1.000	6	31	37	22	26	7	23	7	73
Jy22	SA	L	1	200	27	69	.391	8	22	.364	12	15	.800	12	20	32	13	14	6	13	5	74
Jy24	PHO	L	1	250	47	85	.553	4	21	.190	29	33	.879	9	32	41	22	32	9	19	8	127
Jy27	LA @DUO	L	1	200	29	66	.439	7	20	.350	6	9	.667	6	37	43	23	14	6	14	5	71 110
Jy29	@PHO SEA	W	1	200 200	47 28	79 62	.595 .452	2 5	15 18	.133 .278	14 10	18 12	.778 .833	9	34 22	43 31	30 23	20 20	6 10	13 18	3 5	71
A1 A3	CON	W	1	225	38	96	.432	5 5	22	.227	22	26	.033 .846	24	27	51	18	21	2	15	3	103
A3 A7	@CHI	W	1	225	26	71	.366	10	24	.417	20	24	.833	13	25	38	18	15	4	16	6	82
A8	NY	L VV	1	200	29	60	.483	7	20	.350	9	14	.643	6	23	29	16	16	6	16	4	74
A10	@SA	W	1	200	27	62	.435	4	22	.182	8	15	.533	4	26	30	17	19	4	14	5	66
A12	LA	1	1	200	29	67	.433	6	22	.273	14	20	.700	9	21	30	16	16	7	12	2	78
A13	@WAS	ī	1	200	22	61	.361	6	16	.375	11	13	.846	9	37	46	11	17	2	23	0	61
A15	SA	w	1	200	23	57	.404	9	25	.360	23	27	.852	3	24	27	17	18	9	18	3	78
A17	@SEA	Ĺ	1	200	24	61	.393	6	14	.429	14	21	.667	11	32	43	15	25	7	19	2	68
A20	@LA	Ĺ	1	200	33	66	.500	10	20	.500	22	24	.917	11	18	29	24	10	6	11	1	98
A22	@IND	W	1	225	22	56	.393	6	18	.333	29	40	.725	8	36	44	16	22	3	20	8	79
Seaso	on Totals		34	6925	998	2236	.446	217	638	.340	578	737	.784	297	891	1188	607	681	254	564	178	2791
Seaso	on Averages	;		203.7	29.4	65.8		6.4	18.8		17.0	21.7		8.7	26.2	34.9	17.9	20.0	7.5	16.6	5.2	82.1





**SCHEDULE** 

TABLE OF CONTENTS

2014 ROSTER

PLAYERS

Augustus

Brunson

Dantas

Liston

McCarville

L. Moore

M. Moore

Peters

A. Taylor

Whalen

White

Wright

Additional Rights

ADMINISTRATION

MEDIA

2013 SEASON

2013 PLAYOFFS

### **HISTORY**

**RECORDS** 

**PLAYOFFS** 

**PRESEASON** 

**OPPONENTS** 

**WNBA** 

Data	Onn	Coore	Homo	Dood	Total	High Cooring	Uigh Dohoundo	High Assists	Onnonent Cooring	Atton
Date My 15	Opp @TUL	Score W 80-74	<b>Home</b> 0-0	Road 1-0	Total 1-0	High Scoring Houston-21	High Rebounds Anosike-9	High Assists Whalen-6	Opponent Scoring Holt-16	<b>Atten.</b> 7,806
My 16	WAS	W 60-74 L 76-87	0-0	1-0	1-0	Houston-19	Tied with-4	Whalen-7	Currie-27	9,985
-	@SEA	L 76-67 L 76-79	0-1 0-1	1-0	1-1	Wright-19	Anosike-10	Maiga-Ba-4	Cash-24	9,965 6,687
My 19	TUL	L 76-79 L 82-94	0-1	1-1	1-2	Houston-23	Anosike/Houston-9	•	Pierson/Zellous-14	6,822
My 23	@CON		0-2	1-2	1-3 1-4	Houston/McCants-16	Anosike/McCants-7	Maiga-Ba/Whalen-4 Anosike-5		6,401
My 27		L 79-105							Montgomery-23	,
May 29	CHI PHO	L 58-73 W 92-82	0-3 1-3	1-2 1-2	1-5 2-5	Houston/McCants-12	Brunson-9	Houston-3 Anosike/Whalen-5	Fowles-18 Taurasi-21	6,129
Jun 1						Wright-32	Brunson-15			6,854
Jun 4	@TUL	L 79-92	1-3	1-3	2-6	Brunson-23	Brunson-11	Anosike/Whalen-5	Robinson-20	4,521
Jun 6	IND	L 51-89	1-4	1-3	2-7	Wiggins-11	Brunson-12	Anosike/Wiggins-3	Catchings-27	6,444
Jun 10	@PHO	L 88-99	1-4	1-4	2-8	Wright-21	Brunson-12	Whalen-6	Taurasi-31	5,506
Jun 13	@LA	L 84-88	1-4	1-5	2-9	Houston-21	Brunson-15	Whalen-7	Milton-Jones-22	7,005
Jun 18	TUL	W 78-67	2-4	1-5	3-9	Augustus-27	Anosike-9	Whalen-12	Brown-14	6,953
Jun 19	@TUL	W 92-78	2-4	2-5	4-9	Wiggins-19	Brunson-11	Whalen-6	Robinson-14	5,013
Jun 22	@NY	W 75-68	2-4	3-5	5-9	Brunson-21	Brunson-13	Maiga-Ba/Whalen-4	Pondexter/Powell-16	. ,
Jun 26	@SA	L 66-80	2-4	3-6	5-10	Augustus-14	Brunson-9	Whalen-4	Snow-23	10,184
Jul 1	@ATL	L 58-76	2-4	3-7	5-11	Augustus-17	Brunson-8	Maiga-Ba/Whalen-2	Castro Marques-22	4,020
Jul 8	SA	W 89-66	3-4	3-7	6-11	Brunson-24	Brunson-10	Augustus/Whalen-5	Hodges-15	7,182
Jul 14	ATL	W 83-81	4-4	3-7	7-11	Augustus-22	Brunson-9	Whalen-7	McCoughtry-25	12,311
Jul 17	SEA	L 71-73	4-5	3-7	7-12	Brunson-19	Brunson-9	Whalen-6	Jackson-26	7,216
Jul 22	SA	L 72-74	4-6	3-7	7-13	Augustus-22	Brunson-14	Whalen-8	Holdsclaw-17	6,126
Jul 24	PH0	L 124-127	(20T)4-7	3-7	7-14	Augustus-36	Brunson-17	Whalen-10	Dupree-32	8,518
Jul 27	LA	L 58-71	4-8	3-7	7-15	Wright/Whalen-12	Brunson-11	Wright-4	Thompson-24	6,215
Jul 29	@PH0	L 92-110	4-8	3-8	7-16	Houston-26	Houston-13	Whalen-4	Taylor-22	7,037
Aug 1	SEA	W 72-71	5-8	3-8	8-16	Augustus-24	Brunson-8	Whalen-7	Bird-16	7,312
Aug 3	CON	W 111-103	3 (OT)6-8	3-8	9-16	Whalen-27	Anosike-12	Whalen-12	Montgomery-33	5,954
Aug 7	@CHI	W 87-82 (	OT) 6-8	4-8	10-16	Augustus-27	Anosike/Whalen-7	Whalen-7	Perkins-16	4,992
Aug 8	NY	L 72-74	6-9	4-8	10-17	Whalen-18	Brunson-18	Wright/Whalen-3	Powell-21	9,016
Aug 10	@SA	W 73-66	6-9	5-8	11-17	Augustus-20	Brunson-12	Hornbuckle/Whalen-4	Young-19	5,142
Aug 12	LA	L 77-78	6-10	5-8	11-18	Houston-24	Brunson-14	Houston/Wright-3	Milton-Jones-21	7,867
Aug 13	@WAS	L 58-61	6-10	5-9	11-19	Wright/Whalen-13	Brunson-10	Whalen-5	Harding-15	7,752
Aug 15	SA	W 84-78	7-10	5-9	12-19	Whalen-21	Brunson/Houston-8	Whalen-12	Hammon-30	8,678
Aug 17	@SEA	L 64-68	7-10	5-10	12-20	Whalen-20	Houston-9	Whalen-5	Jackson-24	7,394
Aug 20	@LA	L 91-98	7-10	5-11	12-21	Houston-21	Brunson/Houston-7	Whalen-7	Thompson-26	13,154
Aug 22	@IND	W 83-79 (C		6-11	13-21	Augustus-25	Adair-8	Houston-4	Catchings-17	10,015
5		(	. ,				· · · · ·			-,



# 2010 Season Summary—

	RECORD	HOME	ROAD	OT
OVERALL	13-21	7-10	6-11	3-1
EASTERN	5-7	2-4	3-3	3-0
WESTERN	8-14	5-6	3-8	0-1

**SCHEDULE** 

TABLE OF CONTENTS

2014 ROSTER

**PLAYERS** 

Augustus

Brunson

**Dantas** 

Liston

McCarville

L. Moore M. Moore

Peters

A. Taylor

Whalen

White

Wright

Additional Rights

**ADMINISTRATION** 

**MEDIA** 

2013 SEASON

2013 PLAYOFFS

**HISTORY** 

**RECORDS** 

**PLAYOFFS** 

**PRESEASON** 

**OPPONENTS** 

WNBA

**COMMUNITY** 

EAM WINNING & LO	DSING STREAKS:
------------------	----------------

	OVERALL	HOME	ROAD
	Win 1	Win 1	Win 1
Long:	Win 3	Win 3	Win 2
	Loss 5	Loss 4	Loss 5
Last:	Win 08/22 @ IND 83-79	Win 08/15 vs. SA 84-78	Win 08/22 @ IND 83-79

Win 08/22 @ IND 83-79 Win 08/15 vs. SA 84-78 Last:

Loss 08/20 @ LA 91-98 Loss: 08/12 vs. LA 77-78

Loss 08/20 @ LA 91-98

MONTH	W/L	OFFENSE	vs. OPP	HOME ATTENDANCE
May	1-5	70+ 13-14	.500+ 5-9	17 Games
June	4-5	70< 0-7	.500< 7-12	129,582 Total
July	2-6	DEFENSE		7,622 Average
Aug.	6-5	70+ 9-19		12,311 High
		< A-2		

11 12 13 14 15 16 17 18 19 20 21 22 23 24 25 26 27 28 29

2 2 WON BY: LOST BY: 1 1

At Start 0	)f:	OVERALL	HOME	ROAD	ROAD	FG%	OVERALL	HOME-ROAD
					-44%	7-20	3-10	4-10
2nd Qtr	Ahead:	7-9	3-5	4-4	45-49%	4-0	3-0	1-0
	Behind:	5-12	3-5	2-7	50-54%	2-0	1-0	1-0
	Tied:	1-0	1-0	0-0	55-59%	0-1	0-0	0-1
3rd Qtr	Ahead	8-10	6-5	2-5	+60%	1-0	0-0	1-0
	Behind	4-11	1-5	3-6				

	Tied	1-0	0-0	1-0
4th Qtr	Ahead	9-8	5-4	4-4
	Behind	4-13	2-6	2-7
	Tied	0-0	0-0	0-0





**SCHEDULE** 

TABLE OF CONTENTS

2014 ROSTER

PLAYERS

Augustus

Brunson

Dantas Liston

McCarville

L. Moore

M. Moore

Peters

A. Taylor

Whalen White

Wright

**Additional Rights** 

**ADMINISTRATION** 

**MEDIA** 

2013 SEASON

2013 PLAYOFFS

### **HISTORY**

**RECORDS** 

**PLAYOFFS** 

**PRESEASON** 

**OPPONENTS** 

**WNBA** 

**COMMUNITY** 



No.	Player	Pos	Ht	Wt	Birthdate	College	Yrs
21	Nicky Anosike	F/C	6-3	208	02/27/1986	Tennessee	1
33	Seimone Augustus	F/G	6-0	168	04/30/1984	LSU	3
5	Roneeka Hodges	G	5-10	169	07/19/1982	Florida State	4
9	Quanitra Hollingsworth	С	6-5	201	11/15/1988	Virginia Commonwealth	R
24	Charde Houston	F	6-0	193	04/10/1986	Connecticut	1
34	Tasha Humphrey	F	6-3	200	12/29/1985	Georgia	1
8	Rashanda McCants	F	6-1	161	11/17/1986	North Carolina	R
2	Kelly Miller	G	5-9	145	09/06/1978	Georgia	8
12	Anna Montanana	F	6-1	200	10/24/1980	George Washington	R
20	Renee Montgomery	G	5-7	139	12/02/1986	Connecticut	R
11	Candice Wiggins	G	5-11	152	02/14/1987	Stanford	1

Head Coach: Jennifer Gillom (Mississippi)

Assistant Coaches: Jim Davis (Clemson), Jim Petersen (Minnesota)

Trainers: Chuck Barta (Wisconsin-La Crosse), Keith Uzpen (Minnesota State-Mankato)

# 2009 Starting Lineups -

Game #s	Forward	Forward	Center	Guard	Guard	Rec
1-6	Augustus	Houston	Anosike	Miller	Wiggins	4-2
7-15, 26-30	Hodges	Houston	Anosike	Miller	Wiggins	6-8
16-24	Hodges	Houston	Anosike	Montgomery	Wiggins	2-7
25	McCants	Montanana	Hollingsworth	Miller	Wiggins	0-1
31-34	Hodges	Houston	Humphrey	Miller	Wiggins	2-2



## 2009 Final Statistics -

Free Throws

Rebounds

	PLAYER	G	GS	MIN	FG	FGA	PCT	FG	FGA	PCT	FT	FTA	PCT	0FF	DEF	TOT	AST	PF	DQ	STL	TO	BLK	PTS
	Augustus	6	6	178	49	86	.570	9	14	.643	19	21	.905	4	21	25	9	5	0	12	13	3	126
	Anosike	30	29	896	130	265	.491	1	4	.250	135	194	.696	73	149	22	81	88	1	81	61	28	396
	Wiggins	34	34	1017	135	360	.375	42	131	.321	134	150	.893	30	70	100	88	99	0	41	81	7	446
SCHEDULE	Houston	34	33	792	175	376	.465	23	69	.33	72	99	.727	44	142	186	59	107	2	43	64	21	445
	Hodges	33	27	902	115	276	.417	68	171	.398	30	33	.909	20	79	99	64	54	0	21	36	15	328
TABLE OF CONTENTS	Montgomery	34	9	764	102	250	.408	42	121	.347	60	72	.833	15	51	66	72	37	0	25	66	9	306
2014 ROSTER	Humphrey	19	4	340	55	138	.399	19	59	.322	21	26	.808	9	50	59	8	54	0	12	14	6	150
	Hollingsworth	34	1	434	50	120	.417	0	0		64	91	.703	47	63	110	5	65	0	12	34	8	164
PLAYERS	Miller	34	25	675	54	149	.362	22	66	.333	20	22	.909	19	55	74	67	56	0	24	50	2	150
Augustus	McCants	34	1	482	56	150	.373	11	38	.289	22	39	.564	30	38	68	26	74	1	15	36	10	145
Brunson	Montanana	16	1	169	14	36	.389	5	15	.333	2	2	1.000	15	11	26	19	17	0	9	12	0	35
Diulison	Pringle	17	0	159	13	30	.433	0	0		11	15	.733	14	23	37	8	22	0	3	14	14	37
Dantas	Thomas	11	0	66	1	21	0.48	0	7	.000	1	2	.500	5	10	15	3	15	0	3	6	5	3
Liston	LYNX	34		6875	949	2257	.420	242	695	.348	591	766	.772	325	762	1087	509	693	4	301	513	128	2731

510

.382

3-Point FG

Field Goals

6875

1041

2260

.461

195

		c:	ngle-G	ama	Lliah	_				A.,	raga D	or Com	20		Cor	oor Uio	ho (C	Sot T	=Tied 1	Thio Co	ooon)
			rigie-G	ame	nigri	S				Ave	rage P	er Gan				eer mig	ris (C=	Sel, I		TIIS SE	eason)
PLAYER	MIN	REB	AST	ST	TO	BL	PTS	MIN	REB	AST	STL	TO	BLK	PTS	FG	FGA	FT	FTA	REB	AST	PTS
Augustus	37	9	3	3	6	2	30	29.7	4.2	1.5	2.00	2.2	0.50	21.0	16	28	14	15	9T	10	39
Anosike	39	16	8	7	4	5	24	29.9	7.4	2.7	2.70	2.0	0.93	13.2	9C	17	12C	17C	16C	8C	24C
Wiggins	41	7	6	6	6	2	25	29.9	2.9	2.6	1.21	2.4	0.21	13.1	9T	19C	13	17	8	12	27
Houston	38	12	5	5	4	3	26	23.3	5.5	1.7	1.26	1.9	0.62	13.1	10C	21C	8C	9C	13	5C	26C
Hodges	38	8	6	2	4	3	25	27.3	3.0	1.9	0.64	1.1	0.45	9.9	9C	15C	6	6T	9	6C	25C
Montgomery	41	6	7	4	5	1	24	22.5	1.9	2.1	0.74	1.9	0.26	9.0	9C	16C	9C	11C	6C	7C	24C
Humphrey	29	7	3	2	4	2	21	17.9	3.1	0.4	0.63	0.7	0.32	7.9	10	15	6C	6C	10	5	28
Hollingsworth	30	9	1	2	3	2	17	12.8	3.2	0.1	0.35	1.0	0.24	4.8	4C	9C	9C	13C	9C	1C	17C
Miller	31	6	8	3	4	1	18	19.9	2.2	2.0	0.71	1.5	0.06	4.4	8	17	8	9	12	9	23
McCants	31	8	4	4	3	3	14	14.2	2.0	8.0	0.44	1.1	0.29	4.3	6C	17C	3C	6C	8C	4C	14C
Montanana	24	4	4	2	3	0	12	10.6	1.6	1.2	0.56	0.8	0.00	2.2	4C	8C	2C	2C	4C	4C	12C
Pringle	18	6	2	1	2	4	9	9.4	2.2	0.5	0.18	0.8	0.82	2.2	4T	10	10	10	8	2T	14
Thomas	12	5	1	3	1	2	2	6.0	1.4	0.3	0.27	0.5	0.45	0.3	10	18	6	8	13	3	25
LYNX	250	45	25	17	21	7	109	202.2	32.0	15.0	8.85	15.1	3.76	80.3	39	84T	37	45	49	30	114
OPPONENTS	250	51	26	14	28	10	104	202.2	34.3	17.3	7.35	16.0	4.12	83.1	38	83	42	55	56	28	106

550 711

.774 317 848

1165

589

694

250

543

140

2827

OPPONENTS

McCarville

L. Moore

M. Moore Peters

A. Taylor

Whalen

White

Wright

Additional Rights

**ADMINISTRATION** 

**MEDIA** 

2013 SEASON

2013 PLAYOFFS

### **HISTORY**

**RECORDS** 

**PLAYOFFS** 

**PRESEASON** 

**OPPONENTS** 

**WNBA** 

**COMMUNITY** 

AVG 21.0 13.2 13.1 13.1 9.9 9.0 7.9 4.8 4.4 4.3 2.2 2.2 0.3 80.3

83.1



# **2009** Offensive Game-By-Game Statistics

**SCHEDULE** 

TABLE OF CONTENTS

2014 ROSTER

PLAYERS

Augustus

Brunson

Dantas Liston

McCarville

11100001111110

L. Moore

M. Moore

Peters

A. Taylor

Whalen

White

Wright
Additional Rights

ADMINISTRATION

MEDIA

2013 SEASON

2013 PLAYOFFS

**HISTORY** 

**RECORDS** 

**PLAYOFFS** 

**PRESEASON** 

**OPPONENTS** 

**WNBA** 

					F	ield Go	als	3	-Point	FG	Fr	ee Thi	ows	Re	ebour	nds						
Date	Opponent	W/L	G	MIN	FG	FGA	PCT	FG	FGA	PCT	FT	FTA	PCT	OFF	DEF	TOT	AST	PF	STL	TO	BLK	PTS
Jn 6	CHI	W	1	200	35	66	.530	5	12	.417	27	33	.818	10	17	27	23	24	9	14	5	102
Jn7	@IND	W	1	200	36	57	.632	7	12	.583	17	19	.895	5	25	30	13	22	13	15	5	96
Jn10	LA	W	1	200	33	66	.500	9	15	.600	12	23	.522	10	22	32	16	18	12	17	7	87
Jn12	SEA	L	1	200	27	62	.435	4	15	.267	13	24	.542	5	21	26	12	15	8	15	6	71
Jn16	@SAC	W	1	200	31	73	.425	6	12	.500	18	24	.750	12	18	30	20	24	10	8	7	86
Jn17	@PHO	L	1	200	29	72	.403	6	19	.316	16	24	.667	5	24	29	9	21	6	16	7	80
Jn19	@SEA	L	1	200	17	58	.293	4	19	.211	24	30	.800	14	17	31	8	29	11	21	2	62
Jn23	NY	W	1	200	27	67	.403	10	23	.435	5	8	.625	9	21	30	14	14	12	17	2	69
Jn27	PH0	W	1	200	37	84	.440	9	24	.375	26	31	.839	12	31	43	25	26	9	8	5	109
Jn30	@ATL	W	1	200	31	70	.443	13	26	.500	16	17	.941	11	26	37	18	18	17	21	3	91
Jy2	SAC	L	1	200	25	61	.410	5	25	.200	13	21	.619	7	25	32	17	23	4	16	5	68
Jy7	WAS	W	1	225	30	66	.455	5	16	.313	31	42	.738	9	21	30	13	27	7	15	5	96
Jy10	SA	L	1	200	21	61	.344	5	15	.333	14	19	.737	10	23	33	7	13	10	21	2	61
Jy12	@SA	W	1	200	30	57	.526	10	20	.500	13	13	1.000	8	23	31	15	18	6	21	5	83
Jy15	ATL	L	1	200	26	73	.356	5	24	.208	20	25	.800	12	23	35	18	18	6	13	1	77
Jy19	@SEA	L	1	200	26	49	.531	8	22	.364	9	15	.600	4	22	26	13	22	6	21	3	69
Jy22	@PHO	W	1	200	33	68	.485	12	21	.571	21	30	.700	10	22	32	18	17	11	9	5	99
Jy28	LA	L	1	200	26	68	.382	5	18	.278	13	17	.765	8	22	30	13	22	12	11	3	70
Jy31	@DET	L	1	200	31	69	.449	8	20	.400	13	17	.765	11	20	31	18	23	2	10	4	83
A1	PHO	L	1	200	20	70	.286	3	22	.136	31	40	.775	16	18	34	12	18	13	20	5	74
A7	CON	W	1	200	34	67	.507	4	19	.211	23	31	.742	14	31	45	12	20	4	15	3	95
A9	SA	L	1	200	35	68	.515	4	13	.308	13	14	.929	9	27	36	16	16	4	12	5	87
A13	IND	L	1	200	29	64	.453	5	15	.333	18	23	.783	9	29	38	12	23	6	17	2	81
A15 A19	@CHI @LA	L	1 1	200	26 24	66 70	.394	12 8	33 27	.364 .296	12 7	15	.800 .636	9 12	23 22	32 34	22 14	22 11	12 6	15	5 2	76 63
A19 A22	@CON	L	1	200 200	32	70 66	.343	9	20	.450	21	11 26	.808	8	20	28	23	28	9	16 14	4	94
A22 A23	@CON @NY	L	1	200	23	68	.338	3	20	.150	18	19	.947	0 11	16	27	11	20	14	10	3	94 67
A28	SAC	w	1	200	33	63	.524	16	28	.571	18	21	.857	4	18	22	24	21	6	16	1	100
A30	@WAS	L	1	200	26	62	.419	6	19	.316	17	21	.810	5	18	23	12	25	9	16	4	75
S1	@SA	Ĺ	i	250	26	80	.325	9	27	.333	21	28	.750	14	28	42	11	20	12	13	0	82
S5	SEA	w	1	200	25	53	.472	6	19	.316	20	22	.909	5	26	31	14	18	7	18	2	76
S9	DET	W	1	200	23	63	.365	9	23	.391	20	27	.741	5	22	27	10	22	8	11	4	75
S11	@LA	Ľ	1	200	21	71	.296	2	20	.100	17	18	.944	14	21	35	13	18	8	16	0	61
S13	@SAC	L	1	200	21	79	.266	10	32	.313	14	18	.778	18	20	38	13	17	12	15	6	66
Coore	n Totala		24	COZE	040	2257	400	040	COE	240	E01	766	770	225	700	1007	EOC	coo	201	E40	100	0701
	on Totals		34	6875 202.2	949	2257 66.4	.420	242 7.1	695 20.4	.348	591	766 22.5	.772	325 9.6		1087	509	693	301	513		2731
Seaso	on Averages			202.2	27.9	00.4		7.1	20.4		17.4	22.5		9.0	22.4	3 <b>Z</b> .U	15.0	∠∪.4	8.9	15.1	3.8	80.3



# 2009 Defensive Game-By-Game Statistics

**SCHEDULE** 

TABLE OF CONTENTS

2014 ROSTER

PLAYERS

Augustus

Brunson

Dantas

Liston

McCarville

L. Moore

M. Moore

Peters

A. Taylor

Whalen

White Wright

Additional Rights

**ADMINISTRATION** 

MEDIA

2013 SEASON

2013 PLAYOFFS

**HISTORY** 

**RECORDS** 

**PLAYOFFS** 

**PRESEASON** 

**OPPONENTS** 

**WNBA** 

Jn19 @S Jn23 NY Jn27 PH( Jn30 @A Jy2 SA( Jy7 WA Jy10 SA Jy12 @S Jy15 ATL Jy19 @S Jy22 @P Jy28 LA Jy31 @D A1 PH( A7 COI A9 SA A13 IND A15 @C A19 @L A22 @C A23 @N A28 SA(	SAC WAS SA @SA ATL @SEA @PHO LA @DET PHO CON SA IND @CHI @LA @CON @NY SAC @WAS @SA SEA DET	W L W L L L L W L L W W W I	1 1 1 1 1 1 1 1 1 1 1 1 1 1 1 1 1 1 1 1	200 200 200 200 200 200 200 200 200 200	34 27 33 33 28 34 27 29 27 33 35 36 34 32 29 32 27 36 28 32 27 28	73 75 76 65 70 64 60 68 64 65 76 69 63 69 68 52 66 62 63 61 71 66	.466 .360 .434 .508 .400 .531 .450 .426 .422 .508 .538 .474 .464 .464 .464 .471 .519 .545 .452 .508 .433 .394 .545	2 5 3 5 7 7 4 9 6 2 5 4 13 8 3 6 5 6 2 4 6 2 6 9	7 16 7 16 22 9 11 18 18 8 17 16 33 18 11 22 11 14 11 11 15 10 12 20	.200 .313 .429 .313 .318 .778 .364 .500 .294 .250 .394 .444 .273 .273 .455 .429 .182 .364 .400 .200 .500	15 15 25 6 13 16 14 19 16 23 12 12 8 19 20 21 21 14 12 10 9	19 35 8 15 18 17 20 21 28 14 22 13 24 24 11 36 22 25 28 20 17 18	.714 .789 .714 .750 .867 .889 .824 .950 .762 .821 .857 .545 .615 .792 .750 .727 .806 .909 .840 .750 .700 .706 .556 .750	11 15 16 8 11 5 6 6 9 10 8 6 9 10 14 8 8 12 3 6 6	26 25 27 14 29 18 24 28 23 31 17 21 26 27 26 21 30 23 32 23 33 22 21 29 26 29 20 20 20 20 20 20 20 20 20 20 20 20 20	34 41 35 25 34 24 32 34 29 40 27 29 32 36 35 38 31 35 35 37 47 47 47 47 47 47 47 47 47 47 47 47 47	11 10 9 17 16 16 16 13 19 23 17 19 21 20 22 26 20 15 23 13 18 11 22 25	14 23 36 18 12 24 22 21 14 17 36 25 17 19 13 15 18 13 24 21 22 21 21 21 21 21 21 21 21 21 21 21	10 7 8 11 7 7 8 5 4 4 3 9 8 6 13 5 6 7 4 13 10 3 8 6 7 4 10 10 10 10 10 10 10 10 10 10 10 10 10	15 17 16 11 13 12 16 18 8 28 6 9 11 17 13 14 19 17 19 20 16 18	1 4 2 2 3 3 1 4 1 2 2 4 4 7 6 6 4 4 5 6 6 6 6	74 94 77 76 91 72 86 76 91 87 88 89 91 79 78 88 80 95 81 84 68 72 90
Jn19 @S Jn23 NY Jn27 PH( Jn30 @A Jy2 SA( Jy7 WA Jy10 SA Jy12 @S Jy15 ATL Jy19 @S Jy22 @P Jy28 LA Jy31 @D A1 PH( A7 COI A9 SA A13 IND A15 @C A19 @L A22 @C A23 @N A28 SA( A30 @W/ S1 @SA S5 SEA	SAC WAS SA @SA ATL @SEA @PHO LA @DET PHO CON SA IND @CHI @LA @CON @NY SAC @WAS @SA SEA	W L W L L L L L L L L L L	1 1 1 1 1 1 1 1 1 1 1 1 1 1 1 1 1 1 1 1	200 200 225 200 200 200 200 200	27 33 33 28 34 27 29 27 33 35 36 34 32 29 32 27 36 28 32	75 76 65 70 64 60 68 64 65 76 76 69 63 69 68 52 66 62 63	.360 .434 .508 .400 .531 .450 .426 .422 .508 .538 .474 .464 .460 .464 .471 .519 .545 .452	5 3 5 7 7 4 9 6 2 5 4 4 13 8 3 6 5 6 6 2 4 6 6 6 6 6 7 6 7 6 6 7 6 7 6 7 6 7 6 7	16 7 16 22 9 11 18 18 8 17 16 33 18 11 22 11 14 11 15 10	.313 .429 .313 .318 .778 .364 .500 .333 .250 .294 .250 .394 .444 .273 .273 .455 .429 .182 .364	15 25 6 13 16 14 19 16 23 12 12 8 19 18 8 29 20 21 21 14	19 35 8 15 18 17 20 21 28 14 22 13 24 24 21 36 22 25 28 20	.789 .714 .750 .867 .889 .824 .950 .762 .821 .857 .545 .615 .792 .750 .727 .806 .909 .840 .750	15 16 8 11 5 6 8 6 6 9 10 8 6 9 10 14 8 8 12 3	26 25 27 14 29 18 24 28 23 31 17 26 27 26 21 30 23 23 32	41 41 35 25 34 24 32 34 29 40 27 29 32 36 36 35 38 31 35 35	10 9 17 16 16 16 16 13 19 23 17 19 21 20 22 26 20 15 23 13 18 11	23 36 18 12 24 22 21 14 17 36 25 17 19 13 15 18 13 24 18 21 21	7 8 11 7 7 8 5 4 3 9 8 6 13 5 6 7 4 13 10 3	15 17 16 11 13 12 16 18 8 28 6 9 11 17 13 14 19 17	4 2 5 4 5 2 2 3 3 1 4 1 2 2 4 4 7 6 6 1 4 5 6 6	94 77 76 91 72 86 76 91 87 88 89 91 79 78 98 80 95 81 84 68
Jn19 @S Jn23 NY Jn27 PH( Jn30 @A Jy2 SA( Jy7 WA Jy10 SA Jy12 @S Jy15 ATL Jy19 @S Jy22 @P Jy28 LA Jy31 @D A1 PH( A7 COI A9 SA A13 IND A15 @C A19 @L A22 @C A23 @N A28 SA( A30 @W/	SAC WAS SA @SA ATL @SEA @PHO LA @DET PHO CON SA IND @CHI @LA @CON @NY SAC @WAS	W L W L L L L L W L	1 1 1 1 1 1 1 1 1 1 1 1 1 1 1 1 1 1 1 1	200 200 225 200 200 200 200 200	27 33 33 28 34 27 29 27 33 35 36 34 32 29 32 27 36 28	75 76 65 70 64 60 68 64 65 76 76 69 63 69 68 52 66 62	.360 .434 .508 .400 .531 .450 .426 .422 .508 .538 .474 .464 .460 .464 .471 .519 .545	5 3 5 7 7 4 9 6 2 5 4 13 8 3 6 5 6 2 4	16 7 16 22 9 11 18 18 8 17 16 33 18 11 22 11 14 11	.313 .429 .313 .318 .778 .364 .500 .333 .250 .294 .250 .394 .444 .273 .273 .455 .429 .182	15 25 6 13 16 14 19 16 23 12 12 8 19 18 8 29 20 21 21	19 35 8 15 18 17 20 21 28 14 22 13 24 24 21 36 22 25 28	.789 .714 .750 .867 .889 .824 .950 .762 .821 .857 .545 .615 .792 .750 .727 .806 .909 .840	15 16 8 11 5 6 8 6 6 9 10 8 6 9 10 14 8 8	26 25 27 14 29 18 24 28 23 31 17 21 26 27 26 21 30 23 23	41 41 35 25 34 24 32 34 29 40 27 29 32 36 36 35 38 31 35	10 9 17 16 16 16 13 19 23 17 19 21 20 22 26 20 15 23 13	23 36 18 12 24 22 21 14 17 36 25 17 19 13 15 18 13 24 18	7 8 11 7 7 8 5 4 3 9 8 6 13 5 6 7 4 13 10	15 17 16 11 13 12 16 18 8 28 6 9 11 17 13 14 19 17	4 2 5 4 5 2 2 3 3 1 4 1 2 2 4 4 7 6 6 1 4 5 5	94 77 76 91 72 86 76 91 87 88 89 91 79 78 98 80 95 81
Jn19 @S Jn23 NY Jn27 PH( Jn30 @A Jy2 SA( Jy7 WA Jy10 SA Jy12 @S Jy15 ATL Jy19 @S Jy22 @P Jy28 LA Jy31 @D A1 PH( A7 COI A9 SA A13 IND A15 @C A19 @L A22 @C A23 @N A28 SA(	SAC WAS SA @SA ATL @SEA @PHO LA @DET PHO CON SA IND @CHI @LA @CON @NY SAC	W L W L L L L L W	1 1 1 1 1 1 1 1 1 1 1 1 1 1 1 1 1 1 1 1	200 200 225 200 200 200 200 200 200 200	27 33 33 28 34 27 29 27 33 35 36 34 32 29 32 27 36	75 76 65 70 64 60 68 64 65 76 76 69 63 69 68 52 66	.360 .434 .508 .400 .531 .450 .426 .422 .508 .538 .474 .464 .460 .464 .471 .519	5 3 5 7 7 4 9 6 2 5 4 13 8 3 6 6 2	16 7 16 22 9 11 18 18 8 17 16 33 18 11 22 11 14	.313 .429 .313 .318 .778 .364 .500 .333 .250 .294 .250 .394 .444 .273 .273 .455 .429	15 25 6 13 16 14 19 16 23 12 12 8 19 18 8 29 20 21	19 35 8 15 18 17 20 21 28 14 22 13 24 24 21 36 22 25	.789 .714 .750 .867 .889 .824 .950 .762 .821 .857 .545 .615 .792 .750 .727 .806 .909	15 16 8 11 5 6 8 6 9 10 8 6 9 10 14 8 8	26 25 27 14 29 18 24 28 23 31 17 21 26 27 26 21 30 23	41 41 35 25 34 24 32 34 29 40 27 29 32 36 36 35 38 31	10 9 17 16 16 16 13 19 23 17 19 21 20 22 26 20 15 23	23 36 18 12 24 22 21 14 17 36 25 17 19 13 15 18 13 24	7 8 11 7 7 8 5 4 3 9 8 6 13 5 6 7 4 13	15 17 16 11 13 12 16 18 8 28 6 9 11 17 13 14 19 17	4 2 5 4 5 2 2 3 1 4 1 2 2 4 7 6 1	94 77 76 91 72 86 76 91 87 88 89 91 79 78 98 80 95
Jn19 @S Jn23 NY Jn27 PH( Jn30 @A Jy2 SA( Jy7 WA Jy10 SA Jy12 @S Jy15 ATL Jy19 @S Jy22 @P Jy28 LA Jy31 @D A1 PH( A7 COI A9 SA A13 IND A15 @C A19 @L A22 @C A23 @N	SAC WAS SA @SA ATL @SEA @PHO LA @DET PHO CON SA IND @CHI @LA @CON @NY	W L W L L L L L L L	1 1 1 1 1 1 1 1 1 1 1 1 1 1 1 1 1 1 1 1	200 200 225 200 200 200 200 200 200 200	27 33 33 28 34 27 29 27 33 35 36 34 32 29 32 32 27	75 76 65 70 64 60 68 64 65 76 76 69 63 69 68 52	.360 .434 .508 .400 .531 .450 .426 .422 .508 .538 .474 .447 .464 .460 .464 .471	5 3 5 7 7 4 9 6 2 5 4 13 8 3 6 5 6	16 7 16 22 9 11 18 18 8 17 16 33 18 11 22 11	.313 .429 .313 .318 .778 .364 .500 .333 .250 .294 .250 .394 .444 .273 .273 .455	15 25 6 13 16 14 19 16 23 12 12 8 19 18 8 29 20	19 35 8 15 18 17 20 21 28 14 22 13 24 24 21 36 22	.789 .714 .750 .867 .889 .824 .950 .762 .821 .857 .545 .615 .792 .750 .727	15 16 8 11 5 6 8 6 9 10 8 6 9 10 14 8	26 25 27 14 29 18 24 28 23 31 17 21 26 27 26 21 30	41 41 35 25 34 24 32 34 29 40 27 29 32 36 36 35 38	10 9 17 16 16 16 13 19 23 17 19 21 20 22 26 20 15	23 36 18 12 24 22 21 14 17 36 25 17 19 13 15 18 13	7 8 11 7 7 8 5 4 3 9 8 6 6 13 5 6 7 4	15 17 16 11 13 12 16 18 8 28 6 9 11 17 13 14	4 2 5 4 5 2 2 3 1 4 1 2 2 4 7 6	94 77 76 91 72 86 76 91 87 88 89 91 79 78 98
Jn19 @S Jn23 NY Jn27 PH( Jn30 @A Jy2 SA( Jy7 WA Jy10 SA Jy12 @S Jy15 ATL Jy19 @S Jy22 @P Jy28 LA Jy31 @D A1 PH( A7 COI A9 SA A13 IND A15 @C A19 @L A22 @C	SAC WAS SA @SA ATL @SEA @PHO LA @DET PHO CON SA IND @CHI @LA @CON	W L W L L L L L L	1 1 1 1 1 1 1 1 1 1 1 1 1 1 1 1 1 1 1 1	200 200 225 200 200 200 200 200 200 200	27 33 33 28 34 27 29 27 33 35 36 34 32 29 32	75 76 65 70 64 60 68 64 65 76 76 69 63 69 68	.360 .434 .508 .400 .531 .450 .426 .422 .508 .538 .474 .447 .464 .460	5 3 5 7 4 9 6 2 5 4 13 8 3 6 5	16 7 16 22 9 11 18 18 8 17 16 33 18 11 22	.313 .429 .313 .318 .778 .364 .500 .333 .250 .294 .250 .394 .444 .273 .273	15 25 6 13 16 14 19 16 23 12 12 8 19 18 8	19 35 8 15 18 17 20 21 28 14 22 13 24 24 21 36	.789 .714 .750 .867 .889 .824 .950 .762 .821 .857 .545 .615 .792 .750 .727	15 16 8 11 5 6 8 6 9 10 8 6 9	26 25 27 14 29 18 24 28 23 31 17 21 26 27 26 21	41 41 35 25 34 24 32 34 29 40 27 29 32 36 36 36 35	10 9 17 16 16 16 13 19 23 17 19 21 20 22 26 20	23 36 18 12 24 22 21 14 17 36 25 17 19 13 15 18	7 8 11 7 8 5 4 3 9 8 6 13 5 6 7	15 17 16 11 13 12 16 18 8 28 6 9 11 17 13 14	4 2 5 4 5 2 2 3 1 4 1 2 2 4 7 6	94 77 76 91 72 86 76 91 87 88 89 91 79 78
Jn19 @S Jn23 NY Jn27 PH( Jn30 @A Jy2 SA( Jy7 WA Jy10 SA Jy12 @S Jy15 ATL Jy19 @S Jy22 @P Jy28 LA Jy31 @D A1 PH( A7 COI A9 SA A13 IND A15 @C A19 @L	SAC WAS SA @SA ATL @SEA @PHO LA @DET PHO CON SA IND @CHI @LA	W L W L L L L L L	1 1 1 1 1 1 1 1 1 1 1 1 1 1 1 1 1 1 1 1	200 200 225 200 200 200 200 200 200 200	27 33 33 28 34 27 29 27 33 35 36 34 32 29 32	75 76 65 70 64 60 68 64 65 65 76 76 69 63	.360 .434 .508 .400 .531 .450 .426 .422 .508 .538 .474 .447 .464 .460	5 3 5 7 4 9 6 2 5 4 13 8 3 6	16 7 16 22 9 11 18 8 17 16 33 18 11 22	.313 .429 .313 .318 .778 .364 .500 .333 .250 .294 .250 .394 .444 .273 .273	15 25 6 13 16 14 19 16 23 12 12 8 19 18 8	19 35 8 15 18 17 20 21 28 14 22 13 24 24	.789 .714 .750 .867 .889 .824 .950 .762 .821 .857 .545 .615 .792 .750	15 16 8 11 5 6 8 6 9 10 8 6 9	26 25 27 14 29 18 24 28 23 31 17 21 26 27 26	41 41 35 25 34 24 32 34 29 40 27 29 32 36 36	10 9 17 16 16 13 19 23 17 19 21 20 22 26	23 36 18 12 24 22 21 14 17 36 25 17 19 13	7 8 11 7 8 5 4 3 9 8 6 13 5 6	15 17 16 11 13 12 16 18 8 28 6 9 11 17	4 2 5 4 5 2 2 3 1 4 1 2 2 4 7	94 77 76 91 72 86 76 91 87 88 89 91 79
Jn19 @S Jn23 NY Jn27 PH( Jn30 @A Jy2 SA( Jy7 WA Jy10 SA Jy12 @S Jy15 ATL Jy19 @S Jy22 @P Jy28 LA Jy31 @D A1 PH( A7 COI A9 SA A13 IND A15 @C	SAC WAS SA @SA ATL @SEA @PHO LA @DET PHO CON SA IND @CHI	W L W L L W L L	1 1 1 1 1 1 1 1 1 1 1 1 1 1 1 1 1 1 1 1	200 200 225 200 200 200 200 200 200 200	27 33 33 28 34 27 29 27 33 35 36 34 32 29	75 76 65 70 64 60 68 64 65 65 76 69 63	.360 .434 .508 .400 .531 .450 .426 .422 .508 .538 .474 .447 .464	5 3 5 7 7 4 9 6 2 5 4 13 8 3	16 7 16 22 9 11 18 8 17 16 33 18	.313 .429 .313 .318 .778 .364 .500 .333 .250 .294 .250 .394 .444	15 25 6 13 16 14 19 16 23 12 12 8 19 18	19 35 8 15 18 17 20 21 28 14 22 13 24 24	.789 .714 .750 .867 .889 .824 .950 .762 .821 .857 .545 .615 .792	15 16 8 11 5 6 8 6 6 9 10 8 6	26 25 27 14 29 18 24 28 23 31 17 21 26 27	41 41 35 25 34 24 32 34 29 40 27 29 32 36	10 9 17 16 16 16 13 19 23 17 19 21 20 22	23 36 18 12 24 22 21 14 17 36 25 17 19 13	7 8 11 7 7 8 5 4 3 9 8 6 13 5	15 17 16 11 13 12 16 18 8 28 6 9 11	4 2 5 4 5 2 2 3 1 4 1 2 2 4	94 77 76 91 72 86 76 91 87 88 89 91 79
Jn19 @S Jn23 NY Jn27 PH( Jn30 @A Jy2 SA( Jy7 WA Jy10 SA Jy12 @S Jy15 ATL Jy19 @S Jy22 @P Jy28 LA Jy31 @D A1 PH( A7 COI A9 SA A13 IND	SAC WAS SA @SA ATL @SEA @PHO LA @DET PHO CON SA IND	W L W L L W L L	1 1 1 1 1 1 1 1 1 1 1 1 1 1 1 1 1 1 1 1	200 200 225 200 200 200 200 200 200 200	27 33 33 28 34 27 29 27 33 35 36 34 32	75 76 65 70 64 60 68 64 65 65 76	.360 .434 .508 .400 .531 .450 .426 .422 .508 .538 .474 .447	5 3 5 7 4 9 6 2 5 4 13 8	16 7 16 22 9 11 18 18 8 17 16 33 18	.313 .429 .313 .318 .778 .364 .500 .333 .250 .294 .250 .394	15 25 6 13 16 14 19 16 23 12 12 8 19	19 35 8 15 18 17 20 21 28 14 22 13 24	.789 .714 .750 .867 .889 .824 .950 .762 .821 .857 .545 .615	15 16 8 11 5 6 8 6 9 10 8 6	26 25 27 14 29 18 24 28 23 31 17 21 26	41 41 35 25 34 24 32 34 29 40 27 29 32	10 9 17 16 16 16 13 19 23 17 19 21 20	23 36 18 12 24 22 21 14 17 36 25 17	7 8 11 7 7 8 5 4 3 9 8 6 13	15 17 16 11 13 12 16 18 8 28 6 9	4 2 5 4 5 2 2 3 1 4 1 2 2	94 77 76 91 72 86 76 91 87 88 89 91
Jn19 @S Jn23 NY Jn27 PH( Jn30 @A Jy2 SA( Jy7 WA Jy10 SA Jy12 @S Jy15 ATL Jy19 @S Jy22 @P Jy28 LA Jy31 @D A1 PH( A7 COI A9 SA	SAC WAS SA @SA ATL @SEA @PHO LA @DET PHO CON SA	W L W L W L L	1 1 1 1 1 1 1 1 1 1 1 1 1 1 1 1 1 1 1 1	200 200 225 200 200 200 200 200 200 200	27 33 33 28 34 27 29 27 33 35 36 34	75 76 65 70 64 60 68 64 65 65 76	.360 .434 .508 .400 .531 .450 .426 .422 .508 .538 .474	5 3 5 7 7 4 9 6 2 5 4 13	16 7 16 22 9 11 18 18 8 17 16 33	.313 .429 .313 .318 .778 .364 .500 .333 .250 .294 .250	15 25 6 13 16 14 19 16 23 12 12 8	19 35 8 15 18 17 20 21 28 14 22 13	.789 .714 .750 .867 .889 .824 .950 .762 .821 .857 .545	15 16 8 11 5 6 8 6 9 10 8	26 25 27 14 29 18 24 28 23 31 17 21	41 41 35 25 34 24 32 34 29 40 27 29	10 9 17 16 16 16 13 19 23 17 19 21	23 36 18 12 24 22 21 14 17 36 25	7 8 11 7 7 8 5 4 3 9 8 6	15 17 16 11 13 12 16 18 8 28 6 9	4 2 5 4 5 2 2 3 1 4 1 2	94 77 76 91 72 86 76 91 87 88
Jn19 @S Jn23 NY Jn27 PH( Jn30 @A Jy2 SA( Jy7 WA Jy10 SA Jy12 @S Jy15 ATL Jy19 @S Jy22 @P Jy28 LA Jy31 @D A1 PH( A7 COI	SAC WAS SA @SA ATL @SEA @PHO LA @DET PHO CON	W L W L W L L	1 1 1 1 1 1 1 1 1 1 1 1 1 1 1 1 1 1 1 1	200 200 225 200 200 200 200 200 200 200	27 33 33 28 34 27 29 27 33 35 36	75 76 65 70 64 60 68 64 65 65 76	.360 .434 .508 .400 .531 .450 .426 .422 .508 .538	5 3 5 7 7 4 9 6 2 5 4	16 7 16 22 9 11 18 18 8 17	.313 .429 .313 .318 .778 .364 .500 .333 .250 .294	15 25 6 13 16 14 19 16 23 12	19 35 8 15 18 17 20 21 28 14 22	.789 .714 .750 .867 .889 .824 .950 .762 .821 .857	15 16 8 11 5 6 8 6 6 9	26 25 27 14 29 18 24 28 23 31 17	41 41 35 25 34 24 32 34 29 40 27	10 9 17 16 16 16 13 19 23 17	23 36 18 12 24 22 21 14 17 36 25	7 8 11 7 7 8 5 4 3 9 8	15 17 16 11 13 12 16 18 8 28 6	4 2 5 4 5 2 2 3 1 4 1	94 77 76 91 72 86 76 91 87
Jn19 @S Jn23 NY Jn27 PH( Jn30 @A Jy2 SA( Jy7 WA Jy10 SA Jy12 @S Jy15 ATL Jy19 @S Jy22 @P Jy28 LA Jy31 @D A1 PH(	SAC WAS SA @SA ATL @SEA @PHO LA @DET PHO	W L W L L L L	1 1 1 1 1 1 1 1 1 1 1 1 1	200 200 225 200 200 200 200 200 200 200	27 33 33 28 34 27 29 27 33 35	75 76 65 70 64 60 68 64 65	.360 .434 .508 .400 .531 .450 .426 .422 .508	5 3 5 7 7 4 9 6 2 5	16 7 16 22 9 11 18 18 8 17	.313 .429 .313 .318 .778 .364 .500 .333 .250 .294	15 25 6 13 16 14 19 16 23 12	19 35 8 15 18 17 20 21 28 14	.789 .714 .750 .867 .889 .824 .950 .762 .821	15 16 8 11 5 6 8 6 6	26 25 27 14 29 18 24 28 23 31	41 41 35 25 34 24 32 34 29 40	10 9 17 16 16 16 13 19 23	23 36 18 12 24 22 21 14 17 36	7 8 11 7 7 8 5 4 3 9	15 17 16 11 13 12 16 18 8 28	4 2 5 4 5 2 2 3 1 4	94 77 76 91 72 86 76 91 87
Jn19 @S Jn23 NY Jn27 PH( Jn30 @A Jy2 SA( Jy7 WA Jy10 SA Jy12 @S Jy15 ATL Jy19 @S Jy22 @P Jy28 LA Jy31 @D	SAC WAS SA @SA ATL @SEA @PHO LA @DET	W L W L W L	1 1 1 1 1 1 1 1 1	200 200 225 200 200 200 200 200 200 200	27 33 33 28 34 27 29 27 33	75 76 65 70 64 60 68 64 65	.360 .434 .508 .400 .531 .450 .426 .422 .508	5 3 5 7 7 4 9 6 2	16 7 16 22 9 11 18 18	.313 .429 .313 .318 .778 .364 .500 .333 .250	15 25 6 13 16 14 19 16 23	19 35 8 15 18 17 20 21 28	.789 .714 .750 .867 .889 .824 .950 .762	15 16 8 11 5 6 8 6	26 25 27 14 29 18 24 28 23	41 41 35 25 34 24 32 34 29	10 9 17 16 16 16 13 19 23	23 36 18 12 24 22 21 14	7 8 11 7 7 8 5 4 3	15 17 16 11 13 12 16 18	4 2 5 4 5 2 2 3 1	94 77 76 91 72 86 76 91
Jn19 @S Jn23 NY Jn27 PH( Jn30 @A Jy2 SA( Jy7 WA Jy10 SA Jy12 @S Jy15 ATL Jy19 @S Jy22 @P Jy28 LA	SAC WAS SA @SA ATL @SEA @PHO LA	W L W L W L	1 1 1 1 1 1 1 1 1	200 200 225 200 200 200 200 200 200	27 33 33 28 34 27 29 27	75 76 65 70 64 60 68 64	.360 .434 .508 .400 .531 .450 .426	5 3 5 7 7 4 9 6	16 7 16 22 9 11 18	.313 .429 .313 .318 .778 .364 .500	15 25 6 13 16 14 19	19 35 8 15 18 17 20 21	.789 .714 .750 .867 .889 .824 .950	15 16 8 11 5 6 8	26 25 27 14 29 18 24 28	41 41 35 25 34 24 32 34	10 9 17 16 16 16 13 19	23 36 18 12 24 22 21 14	7 8 11 7 7 8 5 4	15 17 16 11 13 12 16 18	4 2 5 4 5 2 2 3	94 77 76 91 72 86 76
Jn19 @S Jn23 NY Jn27 PH( Jn30 @A Jy2 SA( Jy7 WA Jy10 SA Jy12 @S Jy15 ATL Jy19 @S Jy22 @P	SAC WAS SA @SA ATL @SEA @PHO	W L W L L	1 1 1 1 1 1 1 1	200 200 225 200 200 200 200 200	27 33 33 28 34 27 29	75 76 65 70 64 60 68	.360 .434 .508 .400 .531 .450	5 3 5 7 7 4 9	16 7 16 22 9 11	.313 .429 .313 .318 .778 .364	15 25 6 13 16 14 19	19 35 8 15 18 17 20	.789 .714 .750 .867 .889 .824	15 16 8 11 5 6	26 25 27 14 29 18 24	41 41 35 25 34 24 32	10 9 17 16 16 16 13	23 36 18 12 24 22 21	7 8 11 7 7 8 5	15 17 16 11 13 12 16	4 2 5 4 5 2 2	94 77 76 91 72 86
Jn19 @S Jn23 NY Jn27 PH0 Jn30 @A Jy2 SA0 Jy7 WA Jy10 SA Jy12 @S Jy15 ATL Jy19 @S	SAC WAS SA @SA ATL @SEA	W L W L L	1 1 1 1 1 1 1	200 200 225 200 200 200 200	27 33 33 28 34 27	75 76 65 70 64 60	.360 .434 .508 .400 .531 .450	5 3 5 7 7 4	16 7 16 22 9 11	.313 .429 .313 .318 .778 .364	15 25 6 13 16 14	19 35 8 15 18	.789 .714 .750 .867 .889	15 16 8 11 5 6	26 25 27 14 29 18	41 41 35 25 34 24	10 9 17 16 16	23 36 18 12 24 22	7 8 11 7 7 8	15 17 16 11 13 12	4 2 5 4 5 2	94 77 76 91 72
Jn19 @S Jn23 NY Jn27 PH0 Jn30 @A Jy2 SA0 Jy7 WA Jy10 SA Jy12 @S Jy15 ATL	SAC WAS SA @SA ATL	W L W L	1 1 1 1 1 1	200 200 225 200 200 200	27 33 33 28 34	75 76 65 70 64	.360 .434 .508 .400 .531	5 3 5 7 7	16 7 16 22 9	.313 .429 .313 .318 .778	15 25 6 13 16	19 35 8 15 18	.789 .714 .750 .867 .889	15 16 8 11 5	26 25 27 14 29	41 41 35 25 34	10 9 17 16 16	23 36 18 12 24	7 8 11 7 7	15 17 16 11 13	4 2 5 4 5	94 77 76 91
Jn19 @S Jn23 NY Jn27 PH0 Jn30 @A Jy2 SA0 Jy7 WA Jy10 SA Jy12 @S	SAC WAS SA @SA	W L W L	1 1 1 1 1	200 200 225 200 200	27 33 33 28	75 76 65 70	.360 .434 .508 .400	5 3 5 7	16 7 16 22	.313 .429 .313 .318	15 25 6 13	19 35 8 15	.789 .714 .750 .867	15 16 8 11	26 25 27 14	41 41 35 25	10 9 17 16	23 36 18 12	7 8 11 7	15 17 16 11	4 2 5 4	94 77 76
Jn19 @S Jn23 NY Jn27 PH0 Jn30 @A Jy2 SA0 Jy7 WA Jy10 SA	SAC WAS SA	W L W L	1 1 1 1	200 200 225 200	27 33 33	75 76 65	.360 .434 .508	5 3 5	16 7 16	.313 .429 .313	15 25 6	19 35 8	.789 .714 .750	15 16 8	26 25 27	41 41 35	10 9 17	23 36 18	7 8 11	15 17 16	4 2 5	94 77
Jn19 @S Jn23 NY Jn27 PH0 Jn30 @A Jy2 SA0 Jy7 WA	SAC WAS	W L	1 1 1	200 200 225	27 33	75 76	.360 .434	5 3	16 7	.313 .429	15 25	19 35	.789 .714	15 16	26 25	41 41	10 9	23 36	7 8	15 17	4 2	94
Jn19 @S Jn23 NY Jn27 PH0 Jn30 @A Jy2 SA0	SAC	W	1	200 200	27	75			16	.313		19			26			23		15		
Jn19 @S Jn23 NY Jn27 PH0 Jn30 @A			•		34	73	.466	2	7	.200	15	21		1.1		34	11		10		•	
Jn19 @S Jn23 NY	@ATL	**	1	200		70				.286	4.5	21	.714	44	23	0.4				18	4	85
Jn19 @S	PH0	W		200	23	67	.343	4	17	.235	30	33	.909	8	29	37	11	25	4	19	10	80
	NY	W	1	200	20	57	.351	8	20	.400	9	14	.643	7	24	31	7	17	8	20	3	57
Jn17 @P	@SEA	L	1	200	26	52	.500	8	14	.571	30	38	.789	9	22	31	21	27	14	15	4	90
	@PHO	L	1	200	37	81	.457	9	17	.529	21	25	.840	13	35	48	25	23	7	14	6	104
Jn16 @S	@SAC	W	1	200	29	66	.439	5	15	.333	20	25	.800	16	31	47	17	20	5	19	6	83
Jn12 SEA	SEA	L	1	200	35	62	.565	8	14	.571	10	16	.625	4	25	29	23	20	4	15	5	88
Jn10 LA	LA	W	1	200	31	74	.419	3	12	.250	11	17	.647	13	26	39	11	22	13	20	4	76
Jn7 @I	@IND	W	1	200	25	62	.403	6	22	.273	18	21	.857	10	15	25	13	21	5	18	2	74
	CHI	W	1	200	29	58	.500	8	14	.571	19	24	.792	5	15	20	16	27	6	22	5	85
Date Op	Opponent	W/L	G	MIN	FG	FGA	PCT	FG	FGA	PCT	FT	FTA	PCT	OFF	DEF	TOT	AST	PF	STL	TO	BLK	PTS
					F	ield Go	als	3.	-Point	FG	Fr	ee Thro	ows	Re	boun	ds						



# 2009 Day-By-Day

**SCHEDULE** 

TABLE OF CONTENTS

2014 ROSTER

PLAYERS

Augustus

Brunson

Dantas

Liston

McCarville

L. Moore

M. Moore

Peters

A. Taylor

Whalen

White Wright

Additional Rights

**ADMINISTRATION** 

MEDIA

2013 SEASON

2013 PLAYOFFS

**HISTORY** 

**RECORDS** 

**PLAYOFFS** 

**PRESEASON** 

**OPPONENTS** 

**WNBA** 

Date	Opp	Score H	lome	Road	Total	High Scoring	High Rebounds	High Assists	Opponent Scoring	Atten.
Jun 6	CHI	W 102-85	1-0	0-0	1-0	Augustus-23	Anosike/Houston-5	Anosike-8	Perkins-24	8,708
Jun 7	@IND	W 102-03 W 96-74	1-0	1-0	2-0	Houston-23	3 Tied-5	Houston-4	Griffith-17	9,234
Jun 10	LA	W 87-76	2-0	1-0	3-0	Augustus-30	Augustus-9	Anosike/Miller-5	Lennox-25	7,444
Jun 12	SEA	W 67-76 L 71-88	2-0 2-1	1-0	3-0 3-1	Houston-18	Augustus-9 Anosike-7		Jackson-22	6,423
	@SAC	W 86-83			3-1 4-1		3 Tied-5	Augustus/Montgomery-3	Powell-19	,
Jun 16			2-1	2-0		Augustus-30		Wiggins-6		7,736
Jun 17	@PHO	L 80-104	2-1	2-1	4-2	Anosike/Houston-21	Anosike-10	McCants-4	Taurasi-28	6,524
Jun 19	@SEA	L 62-90	2-1	2-2	4-3	Wiggins-12	Anosike-7	Houston/Wiggins-2	Jackson-26	7,607
Jun 23	NY	W 69-57	3-1	2-2	5-3	Wiggins-25	Hollingsworth-7	Wiggins-5	Christon-25	5,620
Jun 27	PHO	W 109-80	4-1	2-2	6-3	Hodges/Wiggins-22	Anosike-8	Miller-8	Bonner/Pindexter-19	5,911
Jun 30	@ATL	W 91-85	4-1	3-2	7-3	Wiggins-23	Anosike-12	3 Tied-4	Castro Marques-31	7,686
Jul 2	SAC	L 68-74	4-2	3-2	7-4	Hodges-15	Anosike-8	Anosike-7	Powell-21	6,920
Jul 7	WAS	W 96-94 (OT)		3-2	8-4	Anosike-24	Houston-8	Anosike/Miller-4	Harding-27	7,171
Jul 10	SA	L 61-77	5-3	3-2	8-5	Wiggins-15	Anosike-12	Hodges/Miller-2	Young-21	7,409
Jul 12	@SA	W 83-76	5-3	4-2	9-5	Houston-26	Anosike/Houston-8	Anosike/Wiggins-4	Hammon-26	6,568
Jul 15	ATL	L 77-91	5-4	4-2	9-6	Anosike-22	Houston-12	Montgomery-7	Holdsclaw-28	11,245
Jul 19	@SEA	L 69-72	5-4	4-3	9-7	3 Tied-12	Anosike-11	McCants-3	Little-18	6,912
Jul 22	@PHO	W 99-86	5-4	5-3	10-7	Anosike-21	Houston-9	Anosike-5	Pondexter-28	7,360
Jul 28	LA	L 70-76	5-5	5-3	10-8	Hodges-14	Anosike-6	Hodges-4	Thompson-30	7,216
Jul 31	@DET	L 83-91	5-5	5-4	10-9	Houston/McCants-14	3 Tied-5	3 Tied-4	Nolan-22	9,314
Aug 1	PH0	L 74-87	5-6	5-4	10-10	Hollingsworth-17	Anosike-10	Anosike-5	Taurasi-20	6,631
Aug 7	CON	W 95-88	6-6	5-4	11-10	Montgomery-24	Anosike-12	Montgomery/Wiggins-3	Gruda-21	8,134
Aug 9	SA	L 87-89	6-7	5-4	11-11	Anosike-24	Hodges/Hollingsworth-8	Wiggins-4	Hammon-22	7,764
Aug 13	IND	L 81-91	6-8	5-4	11-12	Wiggins-23	Anosike-16	Hodges-3	Hoffman-24	7,156
Aug 15	@CHI	L 76-79	6-8	5-5	11-13	Hodges-25	Anosike/Hodges-8	Hodges/Wiggins-6	Thorn-17	3,877
Aug 19	@LA	L 63-78	6-8	5-6	11-14	Montgomery-16	McCants-8	Montgomery-4	Leslie-28	9,181
Aug 23	@NY	L 67-80	6-8	5-8	11-16	Anosike-18	Wiggins-7	Tied with-2	Christon-24	8,481
Aug 28	SAC	W 100-95	7-8	5-8	12-16	Miller-18	Anosike-6	Anosike-5	Maiga-Ba-20	8,782
Aug 30	@WAS	L 75-81	7-8	5-9	12-17	Houston-20	Anosike-6	Wiggins-4	•	12,241
Sep 1	@SA	L 82-84 (20T	7-8	5-10	12-18	Wiggins-19	Anosike-11	Anosike-3	Hammon-29	4,881
Sep 5	SEA	W 76-68	8-8	5-10	13-18	Houston-22	Humphrey-7	Houston-4	Wright-20	8,170
Sep 9	DET	W 75-72	9-8	5-10	14-18	3 Tied-12	McCants-6	Montanana/Wiggins-3	Ford-16	7,423
Sep 11	@LA	L 61-90	9-8	5-11	14-19	Wiggins-15	Houston-8	3 Tied-3		13,764
Sep 13	@SAC	L 66-88	9-8	5-12	14-20	Houston-18	Hollingsworth-9	Montgomery-5		10,212
30p 10	30/10	_ 00 00	0 0	0 12	. + 20	110401011 10	nonnigoworu o	montgomory o		. 5,2 . 2



## 2009 Season Summary —

	RECORD	HOME	ROAD	OT
OVERALL	14-20	9-8	5-12	1-1
EASTERN	7-7	5-2	2-5	1-0
WESTERN	7-13	4-4	3-7	0-1

**SCHEDULE** 

TABLE OF CONTENTS

2014 ROSTER

**PLAYERS** 

Augustus

Brunson

Dantas

Liston

L. Moore M. Moore

Peters

A. Taylor Whalen

White

Wright

**Additional Rights ADMINISTRATION** 

**MEDIA** 

2013 SEASON

2013 PLAYOFFS

**HISTORY** 

**RECORDS** 

**PLAYOFFS** 

**PRESEASON** 

**OPPONENTS** 

**WNBA** 

**TEAM WINNING & LOSING STREAKS:** 

OVERALL HOME ROAD Loss-2 Win 3 Loss 9 Long: Win-3 Win-3 Win-2 Loss-6 Loss-4 Loss-9

Last: Win 09/09 vs. DET 75-72 Win 09/09 vs. DET 75-72

Loss 09/13 @ SAC 66-88 Loss: 08/13 vs. IND 81-91

Win 07/22 @ PHO 99-86

Loss 09/13 @ SAC 66-88

McCarville

**MONTH** W/L May 0-0 June 7-3 3-6 July 2-8 Aug.

70

----

4th Otr

Ahead

**Behind** 

Tied

70+ 13-12 70< 1-8 **DEFENSE** 70+ 12-20 < 2-0

vs. OPP .500+ 8-9 .500< 5-11 **HOME ATTENDANCE** 17 Games 128,127 Total 7,537 Average 11,245 High

**OFFENSE** 

17 18 19 20 21 22 23 24 25 26 27 28 11 12 13 14 15 16 WON BY: 2 1 2 1 1 2 2 1 LOST BY: 3 1 2 1 1 1 1 1 1

At Start Of: **OVERALL** HOME ROAD 2nd Qtr Ahead: 11-9 6-3 5-5

1-5 0-7 Behind: 1-12 Tied: 2-0 2-0 0-0 3rd Qtr Ahead 11-4 6-0 5-4 Behind 2-15 2-8 0-7 Tied 1-1 1-0 0-1

11-4

3-16

0-0

6-2

3-6

0-0

5-2

0-10

0-0

**OVERALL ROAD** FG% **HOME-ROAD** -44% 4-16 3-6 1-10 45-49% 4-2 2-1 2-1 50-54% 5-2 1-1 4-1 55-59% 0-0 0-0 0-0 +60% 1-0 0-0 1-0





**SCHEDULE** 

TABLE OF CONTENTS

2014 ROSTER

PLAYERS

Augustus

Brunson

Dantas

Liston

McCarville

L. Moore

M. Moore

Peters

A. Taylor

Whalen

White Wright

Additional Rights

**ADMINISTRATION** 

MEDIA

2013 SEASON

2013 PLAYOFFS

### **HISTORY**

**RECORDS** 

**PLAYOFFS** 

**PRESEASON** 

**OPPONENTS** 

**WNBA** 

**COMMUNITY** 



No.	Player	Pos	Ht	Wt	Birthdate	College	Yrs
21	Nicky Anosike	F/C	6-2	210	02/27/1986	Tennessee	R
33	Seimone Augustus	G	6-0	179	04/30/1984	LSU	2
30	Anna DeForge	G	5-10	160	04/14/1976	Nebraska	6
10	Lindsey Harding	G	5-8	139	06/12/1984	Duke	1
55	Vanessa Hayden-Johnson	С	6-4	240	06/05/1982	Florida	3
20	Charde Houston	F	5-11	190	04/10/1986	Connecticut	R
34	Navonda Moore	G	5-9	150	11/04/1984	Alabama	1
3	Nicole Ohlde	F/C	6-5	190	03/13/1982	Kansas State	4
45	Noelle Quinn	G	6-0	172	01/03/1985	UCLA	1
52	Kristen Rasmussen	F	6-4	172	11/01/1978	Michigan State	8
32	LaToya Thomas	F	6-2	175	07/06/1981	Mississippi State	5
11	Candice Wiggins	G	5-11	150	02/14/1987	Stanford	R

Head Coach: Don Zierden (Mount Senario)

Assistant Coaches: Jennifer Gillom (Missisppi), Julie Plank (Ohio State), Ed Prohofsky (Minnesota)

Trainers: Chuck Barta (Wisconsin-La Crosse)

Strength Coach: Tom Conroy

# 2008 Starting Lineups -

Game #s	Forward	Forward	Center	Guard	Guard	Rec
1-14, 16-23	Augustus	Ohlde	Anosike	DeForge	Quinn	11-11
15	Quinn	Ohlde	Anosike	DeForge	Wiggins	0-1
24-32	Augustus	Ohlde	Anosike	DeForge	Harding	4-5
33-34	Quinn	Ohlde	Anosike	DeForge	Harding	1-1



**RECORDS** 

**PLAYOFFS** 

WNBA COMMUNITY

PRESEASON OPPONENTS

Rasmussen

Zoll

Murphy

Smith

LYNX

**OPPONENTS** 

28

11

3

0

225

225

11

1

1

0

43 24 13 21

49

2

0

3

2

0

0

27

3

2

26 16

2

0 5

0

10 98

12 103

10

## 2008 Final Statistics -

						-1-10-	_1_	0	D=:=+ [	-0	г.	ee Thr		_	- 1	_1_								
	PLAYER		00	BAINI		eld Go			-Point F						eboun		ACT	DE	DO	СТІ	TO	DLV	DTC	AVG
		G	GS	MIN 1042	<b>FG</b> 233	FGA	<b>PCT</b> .470	FG	FGA	<b>PCT</b> .317	FT	FTA	<b>PCT</b> .890	OFF	DEF	<b>TOT</b> 120	AST	PF	DQ	STL	T0	<b>BLK</b> 12	<b>PTS</b> 591	19.1
	Augustus	31	31			496 340		20	63	.306	105	118 197	.817	28	92		83	46	0	32 54	52 57	7		15.7
	Wiggins Anosike	30 34	34	824 920	137 99	226	.403 .438	37 0	121	.000	161 116	166	.699	39 78	58 153	97 231	90 45	113 125	5 2	75	57 42	43	472 314	9.2
CCUEDUUE	Houston	33	0	581	116	236	.492	0	0	.000	60	81	.741	76 27	95	122	28	70	0	30	55	13	292	8.8
SCHEDULE	DeForge	34	34	847	106	271	.391	47	129	.364	29	38	.763	24	79	103	59	52	0	27	31	5	288	8.5
TABLE OF CONTENTS	Harding	24	11	591	51	139	.367	2	25	.080	50	72	.694	9	47	56	76	56	2	27	55	4	154	6.4
2014 POSTER	Ohlde	34	34	559	73	161	.453	0	0		51	65	.785	44	68	112	45	88	1	10	50	22	197	5.8
2014 ROSTER	Hayden	30	0	304	65	146	.445	0	0		27	44	.614	42	63	105	12	82	2	14	26	14	157	5.2
PLAYERS	Quinn	32	25	533	47	118	.398	10	32	.313	12	18	.667	12	57	69	81	33	0	21	46	2	116	3.6
Augustus	Moore	16	0	125	15	47	.319	3	9	.333	15	27	.556	7	8	15	5	18	0	4	3	3	48	3.0
_	Thomas	13	0	147	19	38	.500	5	7	.714	4	9	.44	8	17	25	3	16	0	2	15	0	47	3.6
Brunson	Rasmussen	31	0	393	27	72	.375	8	23	.348	17	23	.739	32	53	85	27	48	0	12	19	6	79	2.5
Dantas	Zoll	6	0	30	2	8	.250	1	3	.33	5	6	.833	1	2	3	3	2	0	1	3	0	10	1.7
Liston	Murphy	2	0	5	1	5	.200	0	0		0	0		2	0	2	0	2	0	0	0	0	2	1.0
	Smith	1	0	0	0	0		0	0		0	0		0	0	0	0	0	0	0	0	0	0	0.0
McCarville	LYNX	34		6900	991	2302	.430	133	413	.322	652	864	.755	353	792	1145	557	751	12	309	472	131	2767	81.4
L. Moore	OPPONENTS	34	_	6900	974	220	.439	161	486	.331	612	809	.756	350	862	1212	587	748	8	248	579	140	2121	80.0
M. Moore																								
Peters																								
A. Taylor				Si	nale-G	ame Hi	ahs					Ave	erage F	Per Ga	me			Care	er Hic	ıhs (C=	Set. T	=Tied	This Se	eason)
Whalen	PLAYER		MIN		AST		0 BI	_ PTS		MIN	REB	AST	-			K PTS	•	FG	FGA	FT	FTA	REB	AST	PTS
White	Augustus		43	9	10	4	5 2			33.6	3.8	2.7	1.03					16	28	14	15	9T	10C	39
	Wiggins		37	' 8	12	6	4	1 27		27.5	3.2	3.0	1.80	1.9	0.2	3 15.7	,	9C	18C	13C	17C	8C	12C	27C
Wright	Anosike		37	15	5	6	3 4	4 20		27.1	6.8	1.3	2.21	1.2	2 1.2	6 9.2	2	8C	17C	8C	16C	15C	5C	20C
Additional Rights	Houston		28	13	4	3	5 2			17.6	3.7	0.8						9C	16C	5C	7C	13C	4C	21C
ADMINISTRATION	DeForge		39	9	5	4	4	1 23		24.9	3.0	1.7	0.79					11	25	8	10	9T	9	31
	Harding		45		10	5		2 20		24.6	2.3	3.2						8	17	11C	14C	7	10C	20T
MEDIA	Ohlde		24		5	_		3 14		16.4	3.3	1.3						9	18	13	15	14	8	25
2013 SEASON	Hayden		22		3	3	4 2			10.1	3.5	0.4						8	18	5	8	11	3T	18
2013 PLAYOFFS	Quinn		29		8	3	5	1 11		16.7	2.2							4T	8T	6	8	/	14	11C
	Moore		17	4	4	ı	1	1 11		7.8	0.9	0.3	0.25	0.2	2 0.1	9 3.0	1	4C	11C	6	8	5	4C	11C
HISTORY	Thomas		23	, 7	- 1	1	1 1	) 13		11.3	1.9	0.2			1 0.0		:	11	21	10	10	13	5	26

12.7

5.0

2.5

0.0

202.9

202.9

2.7

0.5

1.0

0.0

33.7

0.9

0.5

0.0

0.0

16.4

35.6 17.3

0.39

0.17

0.00

0.00

9.09

7.29 17.0

0.6 0.19

0.5

0.0

0.0

13.9

0.00

0.00

0.00

3.85

4.12

2.5

1.7

1.0

0.0

81.4

80.0

8

1C

5

7

39

38T

12

4C

10

14

84C

83

11

20

5

4

37

42

12

20

5

45

55

14

10

12

49

56

6

6 19

2C 5C

2

6 18

30 114

28 106

14



# 2008 Offensive Game-By-Game Statistics

**SCHEDULE** 

TABLE OF CONTENTS

2014 ROSTER

PLAYERS

Augustus

Brunson

Dantas

Liston

McCarville

L. Moore

M. Moore

Peters

A. Taylor

Whalen

White Wright

Additional Rights

**ADMINISTRATION** 

MEDIA

2013 SEASON

2013 PLAYOFFS

**HISTORY** 

**RECORDS** 

**PLAYOFFS** 

**PRESEASON** 

**OPPONENTS** 

**WNBA** 

					F	ield Go	als	.3	-Point	FG	Fr	ee Thr	ows	Re	ebour	nds						
Date	Opponent	W/L	G	MIN	FG	FGA	PCT	FG	FGA	PCT	FT	FTA	PCT	OFF	DEF	TOT	AST	PF	STL	TO	BLK	PTS
M18	DET	W	1	200	32	66	.485	3	11	.273	17	23	.739	6	20	26	20	30	12	12	4	84
M27	@H0U	W	1	225	35	75	.467	5	12	.417	23	29	.793	14	23	37	17	21	10	12	10	98
M29	@CHI	W	1	200	30	63	.476	5	8	.625	10	14	.714	9	30	39	16	24	6	14	6	75
M31	PH0	W	1	200	29	66	.439	3	9	.333	33	40	.825	13	27	40	24	22	8	15	6	94
Jn3	@ATL	W	1	200	31	64	.484	3	14	.214	20	24	.833	12	16	28	17	18	8	18	2	85
Jn6	@CON	L	1	200	31	75	.413	2	11	.182	13	19	.684	13	22	35	17	23	11	11	3	77
Jn8	SA	W	1	200	29	61	.475	4	16	.250	28	32	.875	8	24	32	23	24	8	11	2	90
Jn10	CON	L	1	200	25	75	.333	3	8	.375	13	20	.650	9	26	35	18	20	8	9	8	66
Jn12	SAC	L	1	200	27	61	.443	4	12	.333	20	27	.741	12	21	33	17	27	6	21	6	78
Jn14	@NY	L	1	200	28	64	.438	6	14	.429	14	16	.875	6	19	25	7	14	11	11	3	76
Jn20	@DET	L	1	225	32	77	.416	0	6	.000	29	42	.690	18	24	42	18	36	6	16	2	93
Jn21	HOU	L	1	200	19	69	.275	3	18	.167	24	36	.667	15	17	32	11	22	7	17	4	65
Jn24	NY	W	1	200	32	63	.508	4	9	.444	23	29	.793	8	25	33	24	24	11	13	3	91
Jn26	SAC	W	1	200	31	69	.449	3	11	.273	15	17	.882	6	23	29	18	23	9	13	4	80
Jn28	@SA	L	1	200	26	71	.366	3	17	.176	10	13	.769	15	28	43	10	18	8	15	3	65
Jy1	CHI	L	1	200	26	66	.394	2	4	.500	17	25	.680	11	21	32	13	18	10	11	4	71
Jy3	@LA	W	1	200	31	62	.500	5	14	.357	21	25	.840	9	26	35	16	20	8	15	4	88
Jy5	@SEA	L	1	200	23	55	.418	3	5	.600	22	31	.710	7	16	23	15	23	8	13	4	71
Jy9	ATL	L	1	200	23	63	.365	4	10	.400	17	27	.630	8	25	33	17	19	9	11	4	67
Jy12	HOU	W	1	200	31	67	.463	10	20	.500	13	18	.722	9	24	33	22	21	11	13	3	85
Jy17	@H0U	L	1	200	34	70	.486	7	15	.467	13	18	.722	11	17	28	18	25	6	13	4	88
Jy19	@SA	W	1	200	31	68	.456	2	7	.286	23	27	.852	8	28	36	6	18	8	13	1	87
Jy22	SEA	L	1	200	27	77	.351	3	9	.333	16	18	.889	12	21	33	21	18	10	12	2	73
jy24	@IND	W	1	225	26	61	.426	1	4	.250	31	36	.861	12	28	40	10	19	13	18	5	84
Jy25	SA	W	1	200	29	64	.453	6	16	.375	14	18	.778	13	23	36	16	18	12	14	1	78
Jy27	LA	L	1	225 200	29	70 65	.414	3 6	13 16	.231	23 28	27 37	.852 .757	10 11	27 27	37 38	17 14	26	10 9	17 12	4	84 92
A30 S1	WAS @LA	W	1 1	200	29 23	70	.446 .329		12	.375 .083	20 11	37 15	.733		21	30 29		29 20		13	1	92 58
S3	@PHO	L	1	200	23 31	70 84	.369	1	27	.185	29	41	.733 .707	8 17	18	35	14 13	29	9 10	13	1	96
53 S6	@SEA	L	1	200	36	04 71	.509	5 6	11	.165	29 10	16	.625	9	20	35 29	20	29	10	16	2	96 88
S7	@SAC	L	1	200	29	65	.446	1	11	.091	12	18	.667	11	17	28	14	19	13	21	6	71
S9	WSAC IND	W	1	200	31	60	.517	3	8	.375	21	26	.808	5	24	29	17	16	10	17	4	86
S12	PHO	L VV	1	200	30	83	.361	5 6	20	.300	21	31	.677	11	32	43	16	20	6	10	5	87
S14	@WAS	w	1	200	35	63	.556	8	15	.533	18	29	.621	7	32	39	21	21	8	12	6	96
	on Totals	VV	34	6900	974	2220	.439	161	486	.331	612	809		350		39 <b>1212</b>		748			140	2721
	on iotais on Averages		34	6900 202.9	974 28.6	65.3	.439	161 4.7	486 14.3	.331	18.0	23.8	.756	350 10.3		35.6	87 17.3		248 7.3	579 17.0	4.1	80.0



# -2008 Defensive Game-By-Game Statistics

**SCHEDULE** 

TABLE OF CONTENTS

2014 ROSTER

PLAYERS

Augustus

Brunson

Dantas

Liston

McCarville

L. Moore

M. Moore

Peters

A. Taylor

Whalen

White

Wright
Additional Rights

ADMINISTRATION

MEDIA

2013 SEASON

2013 PLAYOFFS

**HISTORY** 

**RECORDS** 

**PLAYOFFS** 

**PRESEASON** 

**OPPONENTS** 

**WNBA** 

					F	ield Go	als	.3	-Point	FG	Fr	ee Thi	rows	Re	ebour	nds						
Date	Opponent	W/L	G	MIN	FG	FGA	PCT	FG	FGA	PCT	FT	FTA	PCT	OFF	DEF	TOT	AST	PF	STL	TO	BLK	PTS
M18	DET	W	1	200	23	56	.411	2	10	.200	22	32	.688	9	24	33	19	24	5	23	4	70
M27	@H0U	W	1	225	33	74	.446	7	18	.389	19	23	.826	13	24	37	21	27	8	17	5	92
M29	@CHI	W	1	200	24	62	.387	3	7	.429	18	29	.621	11	21	32	14	16	7	11	6	69
M31	PH0	W	1	200	33	79	.418	3	20	.150	14	20	.700	14	22	36	13	26	6	18	8	83
Jn3	@ATL	W	1	200	33	66	.500	6	14	.429	9	10	.900	9	19	28	21	18	11	20	4	81
Jn6	@CON	L	1	200	31	69	.449	1	14	.071	15	24	.625	14	28	42	20	17	3	20	2	78
Jn8	SA	W	1	200	24	56	.429	6	16	.375	24	28	.857	9	21	30	20	23	7	18	3	78
Jn10	CON	L	1	200	25	62	.403	6	17	.353	19	21	.905	6	37	43	14	14	5	19	4	75
Jn12	SAC	L	1	200	25	61	.410	5	12	.417	27	33	.818	14	21	35	14	28	16	17	4	82
Jn14	@NY	L	1	200	29	60	.483	8	16	.500	11	14	.786	9	24	33	17	13	5	18	2	77
Jn20	@DET	L	1	225	29	71	.408	6	16	.375	34	41	.829	15	29	44	16	34	4	17	6	98
Jn21	HOU	L	1	200	24	60	.400	5	14	.357	19	22	.864	7	29	36	11	27	9	21	8	72
Jn24	NY	W	1	200	22	59	.373	8	16	.500	17	25	.680	9	21	30	14	23	8	19	0	69
Jn26	SAC	W	1	200	26	65	.400	6	14	.429	18	23	.783	13	21	34	15	20	8	16	2	76
Jn28	@SA	L	1	200	30	65	.462	2	9	.222	11	17	.647	5	24	29	23	12	8	10	5	73
Jy1	CHI	L	1	200	28	63	.444	3	7	.429	14	23	.609	13	24	37	19	20	5	16	8	73
Jy3	@LA	W	1	200	25	68	.368	3	20	.150	17	20	.850	15	19	34	18	21	4	15	3	70
Jy5	@SEA	L	1	200	38	66	.576	8	19	.421	12	15	.800	7	27	34	26	23	4	15	3	96
Jy9	ATL	L	1	200	31	69	.449	2	11	.182	9	18	.500	11	32	43	11	21	8	15	4	73
Jy12	HOU	W	1	200	27	63	.429	3	8	.375	14	22	.636	9	27	36	17	23	6	17	4	71
Jy17	@H0U	L	1	200	34	70	.486	4	12	.333	24	25	.960	15	25	40	19	18	8	13	0	96
Jy19	@SA	W	1	200	26	65	.400	5	18	.278	17	21	.810	7	25	32	15	21	7	17	3	74
Jy22	SEA @IND	L W	1	200 225	28 31	61 78	.459 .397	4	10 17	.400 .412	16 11	19 16	.842 .688	10	29	39 35	13 24	18 27	7 10	20 18	5	76
Jy24	SA	W	1	200		7 o 58	.397	7	17	.412	20	27	.000 .741	14 10	21 17	35 27	11	20	7	14	6	80 68
Jy25 Jy27	LA	W	1	200	23 35	73	.397	2 5	14	.357	20 17	2 <i>1</i> 25	.680	10	27	37	25	21	12	15	1 4	92
A30	WAS	W	1	200	27	73 65	.415	4	15	.267	20	32	.625	10	28	38	11	33	5	18	1	78
S1	@LA	L	1	200	30	64	.469	5	20	.250	17	22	.773	11	36	47	23	20	5	16	12	82
S3	@PHO	Ĺ	1	200	35	64	.547	6	13	.462	27	31	.871	3	30	33	18	32	5	20	7	103
S6	@SEA	Ĺ	i	200	30	57	.526	3	8	.375	33	43	.767	8	21	29	19	18	10	12	4	96
S7	@SAC	L	1	200	29	64	.453	8	14	.571	12	12	1.000	12	26	38	18	21	12	27	2	78
S9	IND	w	1	200	28	67	.418	4	22	.182	16	18	.889	10	22	32	21	20	10	21	4	76
S12	PHO	Ľ	1	200	32	78	.410	5	17	.294	27	37	.730	12	37	49	15	24	7	10	5	96
S14	@WAS	W	1	200	26	62	.419	6	16	.375	12	21	.571	6	24	30	12	25	6	16	1	70
Cooo	on Totals		34	6900	974	2220	.439	161	486	.331	612	809	.756	350	962	1212	587	748	248	579	140	2721
	on Averages	;	34	202.9	28.6	65.3	.439	4.7	14.3	.331	18.0	23.8	./30	10.3		35.6				17.0	4.1	80.0





**SCHEDULE** 

TABLE OF CONTENTS

2014 ROSTER

PLAYERS

Augustus

Brunson

Dantas

Liston

McCarville

L. Moore

M. Moore

Peters

. \_ .

A. Taylor Whalen

White

Wright

Additional Rights

ADMINISTRATION

אוואוטרו כוויוויוטרו

MEDIA 2013 SEASON

2013 PLAYOFFS

**HISTORY** 

**RECORDS** 

**PLAYOFFS** 

**PRESEASON** 

**OPPONENTS** 

**WNBA** 

Date	Орр	Score H	lome	Road	Total	High Scoring	High Rebounds	High Assists	Opponent Scoring	Atten.
May 18	DET	W 84-70	1-0	0-0	1-0	Houston-21	3 Tied - 4	Ohlde-5	K. Smith-17	9,972
May 27	@H0U	W 98-92 (OT)	1-0	1-0	2-0	Augustus-25	Augustus-9	2 Tied - 4	Thompson-20	7,261
May 29	@CHI	W 75-69	1-0	2-0	3-0	Augustus-19	Augustus-9	Wiggins-4	Fowles-16	3,014
May 31	PH0	W 94-83	2-0	2-0	4-0	Augustus-22	Houston-13	Wiggins-12	Pondexter-31	6,914
Jun 3	@ATL	W 85-81	2-0	3-0	5-0	Wiggins-22	Anosike-12	2 Tied - 4	Lennox-28	5,844
Jun 6	@CON	L 77-78	2-0	3-1	5-1	Augustus-22	Houston-9	Augustus-6	Jones-25	6,327
Jun 8	SA	W 90-78	3-0	3-1	6-1	Augustus-18	Anosike-8	2 Tied - 5	Wauters-24	5,020
Jun 10	CON	L 66-75	3-1	3-1	6-2	Wiggins-22	Anosike-9	Augustus-10	Jones-20	7,186
Jun 12	SAC	L 78-82	3-2	3-1	6-3	Augustus-21	Anosike-11	Wiggins-5	2 Tied - 18	4,875
Jun 14	@NY	L 76-77	3-2	3-2	6-4	Wiggins-26	Houston-8	Wiggins-3	2 Tied - 13	7,452
Jun 20	@DET	L 93-98 (OT)	3-2	3-3	6-5	Augustus-26	Ohlde-10	Wiggins-5	Nolan-44	8,916
Jun 21	HOU	L 65-72	3-3	3-3	6-6	Wiggins-24	Anosike-7	Wiggins-4	Thompson-18	5,865
Jun 24	NY	W 91-69	4-3	3-3	7-6	Augustus-21	2 Tied - 6	Augustus-9	Christon-20	6,280
Jun 26	SAC	W 80-76	5-3	3-3	8-6	Augustus-23	Augustus-6	Wiggins-6	Powell-20	5,722
Jun 28	@SA	L 65-73	5-3	3-4	8-7	Anosike-16	Rasmussen-11	Harding-5	Young-20	7,513
Jul 1	CHI	L 71-73	5-4	3-4	8-8	Wiggins-17	Wiggins-6	Quinn-6	Dupree-26	4,765
Jul 3	@LA	W 88-70	5-4	4-4	9-8	Augustus-29	Anosike-10	Quinn-5	Leslie-26	8,587
Jul 5	@SEA	L 71-96	5-4	4-5	9-9	Anosike-15	Anosike-5	Ohlde-5	Jackson-34	7,553
Jul 9	ATL	L 67-73	5-5	4-5	9-10	Augustus-17	Anosike-8	Quinn-8	Lennox-24	5,893
Jul 12	HOU	W 85-71	6-5	4-5	10-10	Augustus-27	Anosike-10	2 Tied - 4	Snow-14	6,495
Jul 17	@H0U	L 88-96	6-5	4-6	10-11	Wiggins-27	Anosike-6	Harding-7	Thompson-25	7,261
Jul 19	@SA	W 87-74	6-5	5-6	11-11	Augustus-30	Ohlde-7	Harding-2	Hammon-24	8,614
Jul 22	SEA	L 73-76	6-6	5-6	11-12	Houston-16	2 Tied - 6	Wiggins-6	Bird-22	12,276
Jul 24	@IND	W 84-80 (OT)	6-6	6-6	12-12	Augustus-25	Anosike-10	2 players - 3	2 players - 17	6,010
Jul 25	SA	W 78-68	7-6	6-6	13-12	Augustus-20	2 players - 8	Augustus-4	Young-21	7,247
Jul 27	LA	L 84-92 (OT)	7-7	6-6	13-13	Augustus-29	Thomas-7	Harding-8	2 players - 23	9,433
Aug 30	WAS	W 92-78	8-7	6-6	14-13	Wiggins-22	Hayden-9	Harding-5	Beard-27	6,980
Sep 1	@LA	L 58-82	8-7	6-7	14-14	Augustus-13	Anosike-7	Wiggins-4	Parker-24	9,072
Sep 3	@PH0	L 96-103	8-7	6-8	14-15	Augustus-27	Anosike-15	2 players - 3	Taurasi-32	7,722
Sep 6	@SEA	L 88-96	8-7	6-9	14-16	Augustus-26	Anosike-7	Harding-10	Bird-23	9,339
Sep 7	@SA	L 71-78	8-7	6-10	14-17	Houston-19	Anosike-10	2 players - 4	Powell-22	7,999
Sep 9	IND	W 86-76	9-7	6-10	15-17	Houston-18	2 players - 5	Quinn-6	White-21	6,706
Sep 12	PH0	L 87-96	9-8	6-10	15-18	Harding-20	Houston-9	2 players - 4	Taurasi-31	8,343
Sep 14	@WAS	W 96-70	9-8	7-10	16-18	Houston-18	Anosike-8	Quinn-7	Beard-17	10,438



# 2008 Season Summary —

	RECORD	HOME	ROAD	OT.
OVERALL	16-28	9-8	7-10	2-2
<b>EASTERN</b>	8-6	4-3	4-3	1-1
WESTERN	8-12	5-5	3-7	1-1

**SCHEDULE** 

TABLE OF CONTENTS

2014 ROSTER

**PLAYERS** 

Augustus

Brunson

Dantas

Liston

McCarville

L. I	vioore
M.	Moore

Peters

A. Taylor

Whalen

White Wright

**Additional Rights** 

**ADMINISTRATION** 

**MEDIA** 

2013 SEASON

2013 PLAYOFFS

### **HISTORY**

**RECORDS** 

**PLAYOFFS** 

**PRESEASON** 

**OPPONENTS** 

**WNBA** 

**COMMUNITY** 

### **TEAM WINNING & LOSING STREAKS:**

Last:

OVERALL HOME **ROAD** Win-1 Loss-1 Win-1 Long: Win-5 Win-3 Win-3 Loss-5 Loss-Loss-4

> Win: 09/14 @ Was 96-70 Win: 09/09 vs IND 86-76 Win: 09/14 @ WAS 96-70 Loss: 09/12 vs. PHO 87-96 Loss: 09/12 vs PHO 87-96

Loss: 09/7 @ SAC 71-78

MONTH	W/L	OFFENSE	vs. OPP	HOME ATTENDANCE
May	4-0	70+ 16-13	.500+ 7-12	17 Games
June	4-7	70< 0-5	.500< 9-6	119,972 Total
July	5-6	DEFENSE		7,057 Average
Aug.	1-0	70+ 13-18		12,276 High
Sept.	2-5	70< 3-0		

10 11 12 13 14 15 16 17 18 19 20 21 22 23 24 25 26 27 28 29 30+ WON BY: 2 1 1 1 3 LOST BY: 2 1 1 1 1 1 3 1 1

At Start 0	)f:	OVERALL	HOME	ROAD	ROAD	FG%	OVERALL	HOME-ROAD
					-44%	4-16	3-8	1-8
2nd Qtr	Ahead:	10-5	7-1	3-4	45-49%	8-1	4-0	4-1
	Behind:	6-12	2-7	4-5	50-54%	3-1	2-0	1-1
	Tied:	0-1	0-0	0-1	55-59%	1-0	0-0	1-0
3rd Qtr	Ahead	12-4	9-3	3-1	+60%	0-0	0-0	0-0
	Behind	3-12	0-4	3-8				

	Tied	1-2	0-1	1-1
4th Qtr	Ahead	14-2	9-2	5-0
	Behind	2-15	0-5	2-10
	Tied	0-1	0-1	0-0





TABLE OF CONTENTS

2014 ROSTER

PLAYERS

Augustus

Brunson

Dantas Liston

McCarville

L. Moore

M. Moore

Peters

A. Taylor

Whalen White

Wright

Additional Rights

**ADMINISTRATION** 

MEDIA

2013 SEASON

2013 PLAYOFFS

#### **HISTORY**

**RECORDS** 

**PLAYOFFS** 

**PRESEASON** 

**OPPONENTS** 

WNBA

COMMUNITY



No.	Player	Pos	Ht	Wt	Birthdate	College	Yrs
25	Svetlana Abrosimova	F	6-2	169	07/09/80	Connecticut '01	6
33	Seimone Augustus	G	6-0	179	04/30/84	Louisiana State '06	1
5	Megan Duffy	G	5-7	135	07/13/84	Notre Dame '06	1
10	Lindsey Harding	G	5-8	139	06/12/84	Duke '07	R
55	Vanessa Hayden*	С	6-4	240	06/05/82	Florida '04	3
23	Amber Jacobs	G	5-8	152	06/29/82	Boston College '04	3
44	Kristen Mann	F	6-2	185	08/10/83	UC Santa Barbara '05	2
34	Navonda Moore	G	5-8	145	11/04/84	Alabama '07	R
14	Eshaya Murphy	G	5-11	164	04/15/85	Southern California '07	R
3	Nicole Ohlde	F	6-5	195	03/12/82	Kansas State '04	3
45	Noelle Quinn	G	6-0	175	01/03/85	UCLA '07	R
20	Tamika Raymond	F	6-2	195	04/12/80	Connecticut '02	5
1	Kathrin Ress	F	6-4	208	06/26/85	Boston College '07	R
42	Tiffany Stansbury	F	6-3	183	01/16/83	North Carolina State '06	1
* —	Missed entire 2007 season due	to preg	nancy				

**Head Coach:** Don Zierden (Mount Senario)

Assistant Coaches: Teresa Edwards (Georgia), Carolyn Jenkins (California-Berkeley),

Ed Prohofsky (Minnesota)

Trainers: Chuck Barta (Wisconsin-La Crosse), Kristi Meyer (Minnesota)

Strength Coach: Tom Conroy

### 2007 Starting Lineups -

Game #s	Forward	Forward	Center	Guard	Guard	Rec
1-2, 4-5	Quinn	Mann	Ohlde	Harding	Augustus	0-4
3	Quinn	Raymond	Ohlde	Harding	Augustus	0-1
6, 8, 10-19	Abrosimova	Mann	Ohlde	Harding	Augustus	5-7
7	Abrosimova	Ress	Ohlde	Harding	Augustus	0-1
9	Abrosimova	Raymond	Ohlde	Harding	Augustus	0-1
20	Abrosimova	Stansbury	Ohlde	Harding	Augustus	0-1
21-33	Abrosimova	Stansbury	Ohlde	Quinn	Augustus	4-9
34	Abrosimova	Mann	Ohlde	Quinn	Augustus	1-0



2014 ROSTER PLAYERS

Augustus

Brunson

Dantas

Liston

McCarville

L. Moore

M. Moore

Peters

A. Taylor

Whalen

White

Wright

Additional Rights

ADMINISTRATION

TABLE OF CONTENTS

#### 2007 Final Statistics -

				Fi	ield Goa	ıls	3-	Point F	-G	Fr	ree Th	rows	R	eboun	ıds								
PLAYER	G	GS	MIN	FG	FGA	PCT	FG	FGA	PCT	FT	FTA	PCT	<b>OFF</b>	DEF	TOT	AST	PF	DQ	STL	TO	BLK	PTS	AVG
Augustus	34	34	1093	296	583	.508	26	62	.419	151	173	.873	37	99	136	79	58	0	41	83	21	769	22.6
Harding	20	20	602	86	243	.354	8	35	.229	53	78	.679	15	72	87	78	44	0	20	47	6	233	11.7
Ohlde	34	34	922	128	342	.374	0	0	_	136	161	.845	69	139	208	56	127	4	17	82	20	392	11.5
Abrosimova	34	29	843	132	298	.443	45	101	.446	36	43	.837	53	97	150	85	86	0	44	68	4	345	10.1
Mann	34	17	882	96	256	.375	37	106	.349	29	37	.784	39	83	122	43	81	1	31	27	7	258	7.6
Murphy	32	0	436	54	145	.372	18	66	.273	39	46	.848	50	54	104	17	48	0	19	20	8	165	5.2
Stansbury	30	14	437	55	120	.458	0	0	_	20	39	.513	50	80	130	15	78	0	13	29	11	130	4.3
Brown	3	0	29	2	9	.222	1	3	.333	6	8	.750	2	3	5	2	5	0	1	2	1	11	3.7
Jacobs	29	0	328	34	102	.333	17	65	.262	8	13	.615	4	16	20	40	31	0	9	41	0	93	3.2
Ress	28	1	348	31	78	.397	2	4	.500	21	29	.724	39	32	71	16	69	6	8	37	4	85	3.0
Quinn	34	19	670	37	124	.298	7	38	.184	15	24	.625	18	71	89	148	40	0	29	67	13	96	2.8
Raymond	21	2	149	12	20	.600	0	0	_	7	11	.636	16	24	40	6	18	0	2	9	0	31	1.5
Duffy	5	0	48	1	9	.111	1	8	.125	4	4	1.000	2	3	5	7	7	0	1	4	0	7	1.4
Moore	19	0	87	7	26	.269	1	8	.125	6	8	.750	3	12	15	4	21	0	3	7	0	21	1.1
LYNX Opponents	34 34	_	6875 6875	971 988	2355 2195	.412 .450	163 162	496 461	.329 .351	531 614	674 785	.788 .782	397 318	785 800	1182 1118	596 565	713 645	11 4	238 279	561 529	95 147	2636 2752	77.5 80.9

		0:		<b>.</b>	11:					4		0			0	1 !!	h- (O	O-4 T	· T:1 7	r:- 0.	
			ngle-G	ame	High	S					rage P	er Gan				U	ns (C=	Set, I	=Tied 7		,
PLAYER	MIN	REB	AST	ST	TO	BL	PTS	MIN	REB	AST	STL	TO	BLK	PTS	FG	FGA	FT	FTA	REB	AST	PTS
Augustus	38	9	6	3	8	2	39	32.1	4.0	2.3	1.21	2.4	0.62	22.6	16C	28	14	15	9C	6C	39C
Harding	38	7	9	4	6	2	20	30.1	4.3	3.9	1.00	2.4	0.30	11.7	8C	17C	7C	10C	7C	9C	20C
Ohlde	36	13	6	2	6	2	21	27.1	6.1	1.6	0.50	2.4	0.59	11.5	9	18	13C	15C	14	8	25
Abrosimova	36	8	7	7	5	1	25	24.8	4.4	2.5	1.29	2.0	0.12	10.1	10	23	12	18	15	9	27
Mann	40	7	4	3	4	1	19	25.9	3.6	1.3	0.91	0.8	0.21	7.6	8C	13C	4T	5C	9	8	19T
Murphy	25	12	2	3	3	2	14	13.6	3.3	0.5	0.59	0.6	0.25	5.2	5C	10C	5C	5C	12C	2C	14C
Stansbury	29	13	2	2	4	2	13	14.6	4.3	0.5	0.43	1.0	0.37	4.3	6C	10C	4C	8C	13C	2C	13C
Brown	15	5	1	1	1	1	4	9.7	1.7	0.7	0.33	0.7	0.33	3.7	6	10	8	8	6	7	18
Jacobs	29	3	5	2	7	0	14	11.3	0.7	1.4	0.31	1.4	0.00	3.2	7	11	7	9	7	9	24
Ress	29	6	4	2	4	1	10	12.4	2.5	0.6	0.29	1.3	0.14	3.0	4C	9C	3C	3C	6C	4C	10C
Quinn	34	7	14	5	8	3	9	19.7	2.6	4.4	0.85	2.0	0.38	2.8	4C	8C	6C	8C	7C	14C	9C
Raymond	20	11	2	2	2	0	6	7.1	1.9	0.3	0.10	0.4	0.00	1.5	9	15	8	11	14	5	22
Duffy	12	2	3	1	2	0	3	9.6	1.0	1.4	0.20	8.0	0.00	1.4	3	8	5	8	3	5	13
Moore	15	5	2	1	1	0	8	4.6	8.0	0.2	0.16	0.4	0.00	1.1	20	6C	6C	8C	5C	2C	8C
LYNX	225	46	30	12	32	7	95	202.2	34.8	17.5	7.00	16.5	2.79	77.5	39	79C	37	45	49	30C	114
OPPONENTS	225	42	26	21	23	11	106	202.2	32.9	16.6	8.21	15.6	4.32	80.9	38C	83	42C	55C	56	28	106C

PRESEASON
OPPONENTS
WNBA
COMMUNITY

MEDIA
2013 SEASON
2013 PLAYOFFS
HISTORY
RECORDS
PLAYOFFS



# 2007 Offensive Game-By-Game Statistics

**SCHEDULE** 

TABLE OF CONTENTS

2014 ROSTER

PLAYERS

Augustus

Brunson

**Dantas** 

Liston

McCarville

L. Moore

M. Moore

Peters

A. Taylor

Whalen

White Wright

Additional Rights

**ADMINISTRATION** 

**MEDIA** 

2013 SEASON

2013 PLAYOFFS

**HISTORY** 

**RECORDS** 

**PLAYOFFS** 

**PRESEASON** 

**OPPONENTS** 

**WNBA** 

					F	ield Go	als	3.	-Point	FG	Fr	ee Thr	ows	Re	ebour	nds						
Date	Opponent	W/L	G	MIN	FG	FGA	PCT	FG	FGA	PCT	FT	FTA	PCT	0FF	DEF	TOT	AST	PF	STL	TO	BLK	PTS
M19	@iND	L	1	200	25	65	.385	0	5	.000	14	20	.700	15	20	35	7	19	4	15	1	64
M20	SAC	L	1	200	19	61	.311	1	9	.111	25	37	.676	6	17	23	13	23	10	10	3	64
M22	@DET	L	1	200	24	59	.407	6	14	.429	21	23	.913	4	22	26	14	29	5	19	1	75
M25	CHI	L	1	200	28	74	.378	4	16	.250	17	20	.850	19	19	38	18	24	7	15	1	77
M29	IND	L	1	200	26	65	.400	8	18	.444	15	23	.652	14	18	32	19	19	4	15	2	75
Jn1	NY	L	1	200	20	73	.274	2	18	.111	18	20	.900	16	29	45	7	23	8	19	4	60
Jn3	@CHI	L	1	200	23	73	.315	0	5	.000	26	36	.722	16	24	40	9	30	2	11	5	72
Jn5	@PHO	W	1	200	35	74	.473	6	14	.429	14	19	.737	19	21	40	12	15	7	18	1	90
Jn8	@LA	L	1	200	34	71	.479	6	14	.429	13	19	.684	13	12	25	22	16	8	12	2	87
Jn9	@SEA	L	1	200	32	71	.451	4	12	.333	8	11	.727	6	21	27	18	17	7	14	0	76
Jn13	CON	W	1	225	30	74	.405	1	13	.077	16	20	.800	8	28	36	24	14	10	17	5	77
Jn16	LA	W	1	200	29	59	.492	8	14	.571	17	21	.810	9	19	28	22	19	8	11	0	83
Jn20	@SA	L	1	200	27	65	.415	5	12	.417	14	18	.778	12	20	32	10	20	8	19	5	73
Jn22	SEA	W	1	200	28	69	.406	6	11	.545	16	18	.889	8	23	31	12	18	8	13	4	78
Jn29	@SA	W	1	200	31	59	.525	3	7	.429	12	17	.706	5	25	30	17	18	6	13	4	77
Jy1	@SAC	L	1	200	29	58	.500	3	10	.300	7	11	.636	5	23	28	16	21	7	21	3	68
Jy3	PHO	L	1	200	26	77	.338	9	29	.310	18	22	.818	18	28	46	18	22	6	23	3	79
Jy6	SAC	L	1	200	32	73	.438	2	10	.200	14	16	.875	14	16	30	21	18	8	19	1	80
Jy8	HOU	L	1	200	25	61	.410	2	13	.154	15	22	.682	6	22	28	12	17	5	14	6	67
Jy10	@WAS @HOU	L	1	225 200	32 30	77 77	.416 .390	5 5	18 17	.278 .294	14 12	17 15	.824 .800	12 21	29 17	41 38	17 20	30 22	6 9	18 17	3 4	83 77
Jy12 Jy17	@CON	L L	1	200	30	77 73	.390	9	17	.529	10	16	.625	15	27	30 42	20	19	3	16	2	77 79
Jy20	WAS	_ L	1	225	34	73 70	.486	7	14	.500	12	15	.800	11	31	42	16	35	3 7	32	1	79 87
Jy20	@PHO	Ĺ	1	200	35	70 75	.467	11	22	.500	12	16	.750	13	29	42	21	21	4	19	3	93
Jy25	PHO	Ĺ	1	200	30	78	.385	7	25	.280	12	14	.857	13	27	40	25	23	6	18	2	79
Jy27	LA	w	1	200	31	72	.431	3	13	.231	20	22	.909	10	30	40	19	15	12	17	4	85
Jy29	@SAC	W	i	200	29	57	.509	6	12	.500	14	19	.737	7	21	28	20	25	12	24	3	78
A2	@NY	L	1	200	23	61	.377	4	11	.364	16	18	.889	9	25	34	17	19	10	21	1	66
A4	HOU	L	1	200	25	79	.316	2	16	.125	25	28	.893	20	18	38	11	27	8	13	5	77
A7	SEA	W	1	200	34	72	.472	6	18	.333	21	26	.808	13	30	43	29	13	3	6	2	95
A12	@LA	L	1	200	29	74	.392	3	15	.200	19	23	.826	11	23	34	22	22	9	14	4	80
A14	@SEA	L	1	200	27	73	.370	2	13	.154	11	12	.917	12	18	30	14	26	5	18	0	67
A16	DET	W	1	200	27	70	.386	13	27	.481	20	26	.769	10	27	37	24	19	4	14	3	87
A19	SA	W	1	200	32	66	.485	4	14	.286	13	14	.929	7	26	33	30	15	12	16	7	81
	on Totals on Averages		34	6875 202.2	971 28.6	2355 69.3	.412	163 4.8	496 14.6	.329	531 15.6	674 19.8	.788	397 11.7	785 23.1	1182 34.8	596 17.5	713 21.0	238 7.0	561 16.5	95 2.8	2636 77.5



# 2007 Defensive Game-By-Game Statistics -

**SCHEDULE** 

TABLE OF CONTENTS

2014 ROSTER

PLAYERS

Augustus

Brunson

Dantas

Liston

McCarville

L. Moore

M. Moore

Peters

A. Taylor

Whalen

White Wright

Additional Rights

ADMINISTRATION

MEDIA

2013 SEASON

2013 PLAYOFFS

**HISTORY** 

**RECORDS** 

**PLAYOFFS** 

**PRESEASON** 

**OPPONENTS** 

**WNBA** 

					F	ield Go	als	3	-Point	FG	Fr	ee Thi	rows	Re	eboun	nds						
Date	Opponent	W/L	G	MIN	FG	FGA	PCT	FG	FGA	PCT	FT	FTA	PCT	0FF	DEF	TOT	AST	PF	STL	TO	BLK	PTS
M19	@IND	L	1	200	31	63	.492	7	12	.583	14	14	1.000	9	19	28	19	25	4	13	4	83
M20	SAC	L	1	200	23	60	.383	7	13	.538	21	28	.750	15	27	42	14	32	4	21	3	74
M22	@DET	L	1	200	30	59	.508	2	6	.333	23	31	.742	6	26	32	19	22	10	15	6	85
M25	CHI	L	1	200	30	56	.536	5	11	.455	17	28	.607	6	21	27	18	22	5	16	11	82
M29	IND	L	1	200	33	64	.516	6	14	.429	17	21	.810	10	23	33	19	21	7	12	5	89
Jn1	NY	L	1	200	26	60	.433	6	11	.545	12	18	.667	4	29	33	16	20	5	18	7	70
Jn3	@CHI	L	1	200	25	60	.417	3	7	.429	25	38	.658	9	26	35	17	28	1	12	3	78
Jn5	@PHO	W	1	200	35	75	.467	6	23	.261	9	11	.818	12	16	28	21	19	8	12	5	85
Jn8	@LA	L	1	200	38	61	.623	2	4	.500	12	17	.706	12	18	30	19	17	4	17	8	90
Jn9	@SEA	L	1	200	36	69	.522	6	19	.316	12	16	.750	7	23	30	20	13	10	11	4	90
Jn13	CON	W	1	225	32	79	.405	3	15	.200	6	7	.857	13	28	41	23	15	8	21	3	73
Jn16	LA	W	1	200	22	58	.379	3	12	.250	11	14	.786	12	22	34	11	19	7	21	3	58
Jn20	@SA	L	1	200	31	67	.463	2	9	.222	16	19	.842	11	21	32	17	21	8	13	4	80
Jn22	SEA	W	1	200	27	58	.466	8	19	.421	14	20	.700	5	23	28	13	22	3	14	5	76
Jn29	@SA	W	1	200	26	67	.388	4	19	.211	10	13	.769	11	21	32	16	17	7	12	1	66
Jy1	@SAC	L	1	200	27	64	.422	2	7	.286	20	24	.833	8	24	32	12	13	15	14	2	76
Jy3	PHO	L	1	200	36	71	.507	6	20	.300	17	23	.739	6	26	32	21	23	13	13	6	95
Jy6	SAC	L	1	200	33	56	.589	4	8	.500	15	17	.882	6	17	23	18	17	11	23	3	85
Jy8	HOU	L	1	200	31	66	.470	3	3	1.000	14	21	.667	9	29	38	16	22	9	11	5	79
Jy10 Jy12	@WAS @HOU	L	1	225 200	26 33	73 67	.356 .493	3 4	15 13	.200 .308	36 17	41 21	.878 .810	12 15	28 20	40 35	14 20	19 16	13 8	13 15	8 2	91 87
Jy17	@CON	L	1	200	აა 31	73	.495	6	15	.400	16	20	.800	9	24	33	17	12	8	10	3	84
Jy20	WAS	L	1	225	23	73 59	.390	3	17	.176	42	55	.764	6	20	26	5	25	21	20	5	91
Jy20	@PHO	ī	1	200	36	79	.456	14	27	.519	20	25	.800	11	21	32	25	16	5	11	5	106
Jy25	PHO	Ĺ	1	200	34	65	.523	10	27	.370	25	28	.893	5	27	32	26	15	10	14	7	103
Jy27	LA	w	1	200	28	67	.418	6	12	.500	14	16	.875	6	24	30	14	17	10	17	3	76
Jy29	@SAC	W	i	200	23	48	.479	4	13	.308	23	36	.639	8	21	29	13	15	12	21	3	73
A2	@NY	Ľ	1	200	27	64	.422	2	11	.182	15	18	.833	11	21	32	13	16	12	18	3	71
A4	HOU	L	1	200	24	60	.400	2	6	.333	30	35	.857	8	30	38	13	22	9	20	1	80
A7	SEA	W	1	200	27	71	.380	4	17	.235	16	17	.941	12	19	31	13	18	3	7	1	74
A12	@LA	L	1	200	33	66	.500	3	11	.273	20	24	.833	6	30	36	19	16	7	16	5	89
A14	@SEA	L	1	200	25	56	.446	4	16	.250	27	32	.844	10	25	35	12	16	7	20	5	81
A16	DET	W	1	200	27	69	.391	6	11	.545	17	21	.810	11	29	40	17	22	8	17	2	77
A19	SA	W	1	200	19	65	.292	6	18	.333	11	16	.688	17	22	39	15	12	7	21	6	55
	on Totals on Averages	;	34	6875 202.2	988 29.1	2195 64.6	.450	162 4.8	461 13.6	.351	614 18.1	785 23.1	.782	318 9.4		1118 32.9	565 16.6	645 19.0	279 8.2	529 15.6	147 4.3	2752 80.9





TABLE OF CONTENTS

2014 ROSTER

PLAYERS

Augustus

Brunson

Dantas

Liston

McCarville

L. Moore

M. Moore

Peters

A. Taylor Whalen

White

Wright
Additional Rights

ADMINISTRATION

MEDIA

2013 SEASON

2013 PLAYOFFS

**HISTORY** 

**RECORDS** 

**PLAYOFFS** 

**PRESEASON** 

**OPPONENTS** 

**WNBA** 

Date	Орр	Score I	Home	Road	Total	High Scoring	High Rebounds	High Assists	<b>Opponent Scoring</b>	Atten.
May 19	@IND	L 64-83	0-0	0-1	0-1	Augustus-16	Ohlde-9	Ohlde-2	White-17	9,210
May 20	SAC	L 64-74	0-1	0-1	0-2	Augustus-28	Mann-5	Mann-3	Lawson-19	9,831
May 22	@DET	L 75-85	0-1	0-2	0-3	Augustus-19	Harding-7	Harding-6	Nolan-21	7,421
May 25	CHI	L 77-82	0-2	0-2	0-4	Augustus-31	Stansbury-13	Harding-9	Dupree-25	4,891
May 29	IND	L 75-89	0-3	0-2	0-5	Augustus-23	Abrosimova-6	Harding-6	Catchings-21	6,238
Jun 1	NY	L 60-70	0-4	0-2	0-6	Augustus-18	Murphy-12	3 Tied-2	Kraayeveld-21	6,563
Jun 3	@CHI	L 72-78	0-4	0-3	0-7	Augustus-23	Stansbury-11	Harding-5	Dupree-20	3,477
Jun 5	@PHO	W 90-85	0-4	1-3	1-7	Augustus-22	Ohlde-13	3 Tied-3	Ta. Smith-24	6,378
Jun 8	@LA	L 87-90	0-4	1-4	1-8	Augustus-28	Abrosimova-6	3 Tied-3	McWilliams-Frank-2	8,962
Jun 9	@SEA	L 76-90	0-4	1-5	1-9	Abrosimova-15	Augustus-6	4 Tied with-3	Jackson-30	8,105
Jun 13	CON	W 77-73 (OT	) 1-4	1-5	2-9	Augustus-28	Ohlde-8	Abrosimova-6	Jones-22	9,382
Jun 16	LA	W 83-58	2-4	1-5	3-9	Mann-16	3 Tied-5	Abrosimova-6	L. Thomas-13	5,801
Jun 20	@SAN	L 73-80	2-4	1-6	3-10	Augustus-27	Mann/Ohlde-7	Harding-4	Young-24	4,070
Jun 22	SEA	W 78-76	3-4	1-6	4-10	Augustus-23	3 Tied-7	Harding-5	Bird-25	6,482
Jun 29	@SAN	W 77-66	3-4	2-6	5-10	Augustus-29	Augustus-9	Quinn/Ohlde-4	Young-17	7,627
Jul 1	@SAC	L 68-76	3-4	2-7	5-11	Augustus-22	Ohlde-9	Jacobs-5	Brunson-17	7,563
Jul 3	PH0	L 79-95	3-5	2-7	5-12	Augustus-16	Augustus-8	Abrosimova-6	Taylor-26	7,949
Jul 6	SAC	L 80-85	3-6	2-7	5-13	Augustus-23	Ohlde-8	Jacobs-5	Powell-21	5,061
Jul 8	HOU	L 67-79	3-7	2-7	5-14	Augustus-22	Ohlde-8	Harding-4	Thompson-23	5,741
Jul 10	@WAS	L 83-91 (OT)	3-7	2-8	5-15	Abrosimova-20	Augustus/Abrosimova-7	Harding-5	Sanford-25	6,147
Jul 12	@H0U	L 77-87	3-7	2-9	5-16	Augustus-24	3 Tied-6	Quinn-9	Snow-24	13,218
Jul 17	@CON	L 79-84	3-7	2-10	5-17	Augustus-24	Ohlde/Stansbury-7	Quinn-7	Douglas-22	8,253
Jul 20	WAS	L 87-91 (OT)	3-8	2-10	5-18	Augustus-33	Stansbury-9	Augustus-6	Currie-18	5,771
Jul 22	@PHO	L 93-106	3-8	2-11	5-19	Augustus-23	Abrosimova/Ohlde-8	Quinn-9	Taylor-28	6,602
Jul 25	PH0	L 79-103	3-9	2-11	5-20	Augustus/Stansbury-13	Ohlde-11	Quinn/Ohlde-6	Taylor-30	13,004
Jul 27	LA	W 85-76	4-9	2-11	6-20	Augustus/Abrosimova-23	Ohlde-12	Quinn-9	Mabika-14	6,624
Jul 29	@SAC	W 78-73	4-9	3-11	7-20	Augustus-39	Murphy/Stansbury-6	Quinn-8	Powell-29	7,477
Aug 2	@NY	L 66-71	4-9	3-12	7-21	Augustus-17	Quinn-6	Quinn-8	Kraayeveld-16	9,233
Aug 4	HOU	L 77-80	4-10	3-12	7-22	Augustus-24	Ress/Stansbury-6	Quinn-4	Thompson-26	7,462
Aug 7	SEA	W 95-74	5-10	3-12	8-22	Augustus-21	Ohlde/Stansbury-7	Quinn-8	Lennox-16	5,018
Aug 12	@LA	L 80-89	5-10	3-13	8-23	Augustus-28	Abrosimova-8	Quinn-9	L. Thomas-23	9,938
Aug 14	@SEA	L 67-81	5-10	3-14	8-24	Augustus-28	Ohlde-8	Quinn-7	Jackson-18	8,144
Aug 16	DET	W 87-77	6-10	3-14	9-24	Abrosimova-25	Ohlde-9	Quinn-8	Latta-15	5,318
Aug 19	SAN	W 81-55	7-10	3-14	10-24	Mann-19	Raymond-11	Quinn-14	Crossley-20	7,377



### 2007 Season Summary —

	RECORD	HOME	ROAD	OT
OVERALL	10-24	7-10	3-14	1-2
EASTERN	2-10	2-4	0-6	1-2
WESTERN	8-14	5-6	3-8	

**SCHEDULE** 

TABLE OF CONTENTS

2014 ROSTER

**PLAYERS** 

Augustus

Brunson

Dantas

Liston

McCarville

L. Moore M. Moore

Peters

A. Taylor

Whalen

White

Wright **Additional Rights** 

**ADMINISTRATION** 

**MEDIA** 

2013 SEASON

2013 PLAYOFFS

**HISTORY** 

**RECORDS** 

**PLAYOFFS** 

**PRESEASON** 

**OPPONENTS** 

**WNBA** 

**COMMUNITY** 

**TEAM WINNING & LOSING STREAKS:** 

OVERALL HOME ROAD Win-2 Win-3 Loss-3 Long: Win-2 Win-3 Win-1 Loss-5

Loss-10 Loss-5 Last: Win: 08/19 vs SAN 81-55 Win: 08/19 vs SAN 81-55 Win: 07/29 @ SAC 78-73

Loss: 08/14 @ SEA 67-81 Loss: 08/04 vs HOU 77-80 Loss: 08/14 @ SEA 67-81

**MONTH** W/L **OFFENSE** vs. OPP **HOME ATTENDANCE** May 0-5 70+ 10-17 .500+ 8-10 17 Games June 5-5 70< 0-7 .500< 2-13 118,513 Total **DEFENSE** July 2-10 6,971 Average 70+ 7-24 3-4 13,004 High Aug. 70< 3-0

11 12 13 14 15 16 17 18 19 20 21 22 23 24 25 26 27 28 29 2 1 1 1

WON BY: 2 LOST BY: 1 4 1 1 1 1 1

At Start Of: **OVERALL** HOME ROAD **ROAD** FG% **OVERALL HOME-ROAD** -44% 4-19 4-9 0-10 2nd Qtr Ahead: 6-3 4-2 2-1 45-49% 3-1 4-4 3-8 50-54% 2-1 Behind: 4-18 1-10 0-0 Tied: 0-3 0-0 0-3 55-59% 0-0 0-0 +60% 0-0 0-0 3rd Qtr Ahead 8-2 5-1 3-1

Tied 0-0 0-0 0-0 9-2 6-2 4th Otr Ahead 3-0 **Behind** 0-22 0-8 0 - 14Tied 1-0 1-0 0-0

2-22

2-9

0 - 13

Behind

1-3

2-1

0-0

0-0





TABLE OF CONTENTS

2014 ROSTER

PLAYERS

Augustus

Brunson

**Dantas** 

Liston

McCarville

L. Moore

M. Moore

Peters

A. Taylor

Whalen

White Wright

Additional Rights

**ADMINISTRATION** 

MEDIA

2013 SEASON

2013 PLAYOFFS

#### **HISTORY**

**RECORDS** 


**PLAYOFFS** 

**PRESEASON** 

**OPPONENTS** 

**WNBA** 

COMMUNITY



No.	Player	Pos	Ht	Wt	Birthdate	College	Yrs
25	Svetlana Abrosimova	F	6-2	169	07/09/80	Connecticut '01	5
33	Seimone Augustus	G	6-0	179	04/30/84	Louisiana State '06	R
5	Megan Duffy	G	5-7	135	07/13/84	Notre Dame '06	R
55	Vanessa Hayden	С	6-4	235	06/05/82	Florida '04	2
23	Amber Jacobs	G	5-8	150	06/29/82	Boston College '04	2
13	Chandi Jones	G	5-11	154	03/25/82	Houston '04	2
1	Tynesha Lewis	G	5-10	150	05/08/79	North Carolina State '	01 5
44	Kristen Mann	F	6-2	180	08/10/83	UC Santa Barbara '05	1
3	Nicole Ohlde	F	6-5	185	03/13/82	Kansas State '04	2
10	Shona Thorburn	G	5-10	149	08/07/82	Utah '06	R
34	Adrian Williams	F	6-4	172	02/15/77	Southern California '9	95
20	Tamika Williams	F	6-2	200	04/12/80	Connecticut '02	4

Head Coach: Carolyn Jenkins (California-Berkeley)
Assistant Coaches: Jim Lewis (West Virginia)

### 2006 Starting Lineups

Game #s	Forward	Forward	Center	Guard	Guard	Rec
1-2, 15	Mann	Ohlde	Hayden	Jacobs	Augustus	0-3
3-13, 16-33	Mann	T. Williams	Ohlde	Jacobs	Augustus	10-19
14	Abrosimova	T. Williams	Ohlde	Jacobs	Augustus	0-1
34	Abrosimova	Mann	Ohlde	Jacobs	Augustus	0-1



#### 2006 Final Statistics -

OPPONENTS	34		6825	1004	2314	.434	179	542	.330	548	719	.762	372	832	1204	625	633	4	308	438	124	2735	80.4
LYNX	34		6825	945	2211	.427	148	419	.353	485	681	.712	340	804	1144	491	654	3	193	530	113	2523	74.2
Thorburn	22	0	141	5	27	.185	1	8	.125	5	8	.625	4	14	18	19	11	0	4	14	2	16	8.0
Lewis	19	0	202	19	55	.345	1	11	.091	7	10	.700	10	17	27	18	16	0	12	16	5	46	2.4
Jones	6	0	38	5	9	.556	3	4	.750	4	4	.000	2	3	5	3	3	0	1	2	0	17	2.8
Duffy	31	0	387	33	92	.359	12	37	.324	27	39	.692	10	19	29	36	37	0	9	24	0	105	3.4
T. Williams	31	30	672	65	147	.442	1	9	.111	16	36	.444	73	101	174	21	44	0	16	37	1	147	4.7
A. Williams	32	0	488	60	134	.448	0	1	.000	37	69	.536	40	109	149	8	60	1	25	19	8	157	4.9
Hayden	33	3	424	68	169	.402	0	0	.000	41	66	.621	41	74	115	19	118	2	6	44	44	177	5.4
Mann	33	33	894	92	238	.387	36	96	.375	25	34	.735	23	90	113	94	71	0	19	50	7	245	7.4
Abrosimova	34	2	724	99	241	.411	24	65	.369	41	62	.661	44	62	106	54	66	0	34	61	1	263	7.7
Jacobs	34	34	861	96	214	.449	40	102	.392	47	57	.825	17	73	90	115	71	0	26	90	2	279	8.2
Ohlde	34	34	870	120	265	.453	0	1	.000	87	131	.664	61	129	190	54	99	0	20	74	25	327	9.6
Augustus	34	34	1124	283	620	.456	30	85	.353	148	165	.897	15	113	128	50	58	0	21	71	18	744	21.9
PLAYER	G	GS	MIN	FG	FGA	PCT	FG	FGA	PCT	FT	FTA	PCT	<b>OFF</b>	DEF	TOT	AST	PF	DQ	STL	TO	BLK	PTS	AVG
				Fi	ield Goa	als	3-	Point F	FG	Fr	ree Thi	rows	R	ebour	nds								

McCarville

**SCHEDULE** 

2014 ROSTER
PLAYERS
Augustus
Brunson
Dantas
Liston

TABLE OF CONTENTS

L. Moore

M. Moore Peters

A. Taylor

Whalen

White Wright

Additional Rights

**ADMINISTRATION** 

MEDIA

2013 SEASON

2013 PLAYOFFS

#### **HISTORY**

RECORDS

**PLAYOFFS** 

**PRESEASON** 

**OPPONENTS** 

**WNBA** 

											_	_			_						
		Sii	ngle-G	ame	High:	S				Aver	age Pe	er Gam	ie		Care	er Hig	hs (C=	:Set, T	=Tied 7	his Se	ason)
PLAYER	MIN	REB	<b>AST</b>	ST	TO	BL	PTS	MIN	REB	AST	STL	TO	BLK	PTS	FG	FGA	FT	FTA	REB	AST	PTS
Augustus	39	8	5	2	6	3	32	33.1	3.8	1.5	0.6	2.1	0.5	21.9	13C	28C	14C	15C	8C	5C	32C
Ohlde	43	14	8	3	6	5	25	25.6	5.6	1.6	0.6	2.2	0.7	9.6	9C	18T	10	14	14C	8C	25C
Jacobs	35	7	9	4	6	1	24	25.3	2.6	3.4	8.0	2.6	0.1	8.2	7C	11C	7C	9C	7C	9C	24C
Abrosimova	32	9	5	3	5	1	21	21.3	3.1	1.6	1.0	1.8	0.0	7.7	10	23	12	18	15	9	27
Mann	41	9	8	3	7	1	19	27.1	3.4	2.8	0.6	1.5	0.2	7.4	7C	12C	4C	4T	9T	8C	19C
Hayden	28	9	3	2	4	4	18	12.8	3.5	0.6	0.2	1.3	1.3	5.4	8T	18	5T	8C	11	3C	18T
A. Williams	28	13	2	4	2	1	13	15.3	4.7	0.3	8.0	0.6	0.3	4.9	9	18	8	9C	16	4	20
T. Williams	31	13	2	2	6	1	12	21.7	5.6	0.7	0.5	1.2	0.0	4.7	9	15	8	11	14	5	22
Duffy	29	3	5	1	3	0	13	12.5	0.9	1.2	0.3	8.0	0.0	3.4	3C	8C	5C	8C	3C	5C	13C
Jones	9	2	1	1	1	0	6	6.3	8.0	0.5	0.2	0.3	0.0	2.8	7	17	5	8	7	6	17
Lewis	25	4	5	3	4	3	10	10.6	1.4	0.9	0.6	8.0	0.3	2.4	6	13	5	6	8	5C	19
Thorburn	20	4	7	1	2	1	3	6.4	0.9	0.9	0.2	0.7	0.1	8.0	1C	4C	3C	4C	4C	7C	3C
LYNX Opponents	225 225	49 56	29 28	11 16	24 17	9 7	114 99	200.7 200.7	33.6 35.4	14.4 18.4	5.7 9.1	15.6 12.9	3.3 3.6	74.2 80.4	39C 37C	78C 83T	37 31	45 37	49C 56C	29C 28C	114C 100



# 2006 Offensive Game-By-Game Statistics -

**SCHEDULE** 

TABLE OF CONTENTS

2014 ROSTER

PLAYERS

Augustus

Brunson

Dantas Liston

McCarville

L. Moore
M. Moore

Peters

A. Taylor Whalen

White

Wright

Additional Rights

ADMINISTRATION

MEDIA

2013 SEASON

2013 PLAYOFFS

**HISTORY** 

**RECORDS** 

**PLAYOFFS** 

**PRESEASON** 

**OPPONENTS** 

0...0...

WNBA

					F	ield Go	als	3	-Point	FG	Fr	ee Thr	ows	Re	ebour	nds						
Date	Opponent	W/L	G	MIN	FG	FGA	PCT	FG	FGA	PCT	FT	FTA	PCT	0FF	DEF	TOT	AST	PF	STL	TO	BLK	PTS
M23	CON	L	1	200	27	74	.365	3	13	.231	12	15	.800	15	26	41	15	21	4	12	4	69
M24	@DET	L	1	200	26	65	.400	5	13	.385	12	17	.706	10	17	27	9	21	7	14	5	69
M27	@WAS	L	1	200	24	53	.453	8	14	.571	19	33	.576	9	20	29	16	18	8	25	4	75
M31	LA	W	1	200	39	70	.557	15	22	.682	21	29	.724	14	27	41	29	27	7	10	2	114
Jn2	IND	W	1	200	33	62	.532	7	12	.583	19	26	.731	8	17	25	28	15	7	13	3	92
Jn4	@H0U	L	1	200	24	64	.375	2	11	.182	12	13	.923	6	22	28	10	22	5	19	1	62
Jn9	@SA	W	1	200	30	69	.435	5	9	.556	21	28	.750	18	31	49	11	17	5	16	3	86
Jn11	HOU	W	1	200	36	73	.493	1	9	.111	2	3	.667	8	28	36	22	13	8	12	2	75
Jn14	SEA	L	1	200	27	61	.443	5	13	.385	7	12	.583	6	20	26	15	21	11	19	2	66
Jn16	@SA	L	1	200	21	72	.292	1	9	.111	17	25	.680	13	26	39	7	21	8	11	5	60
Jn18	PH0	W	1	200	36	71	.507	3	9	.333	19	28	.679	14	29	43	18	21	6	18	2	94
Jn22	@CON	L	1	200	28	78	.359	2	10	.200	4	5	.800	9	22	31	16	17	4	6	2	62
Jn24	NY	L	1	200	29	71	.408	10	21	.476	15	21	.714	11	21	32	12	18	2	8	3	83
Jn28	@PH0	L	1	200	32	71	.451	2	16	.125	12	17	.706	11	21	32	15	20	6	16	0	78
Jn29	@SAC	L	1	200	30	68	.441	7	15	.467	11	15	.733	14	18	32	13	27	5	20	6	78
Jy1	@SEA	L	1	200	25	65	.385	5	11	.455	20	27	.741	7	18	25	14	21	6	12	2	75
Jy5	WAS	W	1	200	28	61	.459	5	13	.385	23	31	.742	8	27	35	15	13	7	14	2	84
Jy7	DET	L	1	200	28	63	.444	3	11	.273	21	33	.636	11	16	27	13	21	8	15	4	80
Jy9	SA	W	1	200	30	66	.455	4	10	.400	21	25	.840	9	19	28	13	16	8	7	2	85
Jy16	LA	L	1	200	29	59	.492	3	11	.273	17	26	.654	9	21	30	17	18	4	18	6	78
Jy19	CHI	W	1	200	34	67	.507	7	13	.538	15	23	.652	10	29	39	18	16	4	19	5	90
Jy20	@HOU	L	1	200	21	56	.375	3	10	.300	10	16	.625	6	19	25	15	21	7	17	2	55
Jy22	SAC	L	1	200	23	51	.451	0	7	.000	13	15	.867	8	18	26	11	24	5	24	3	59
Jy25	@CHA	W	1	200	29	66	.439	3	8	.375	9	12	.750	11	31	42	13	22	5	19	9	70
Jy27	CHA	L	1	200	26	58	.448	3	8	.375	13	17	.765	4	27	31	14	22	4	24	8	68
Jy28	@CHI @NY	L	1	200 200	25 21	59 63	.424	3 5	9 19	.333 .263	12 22	16	.750 .880	11	20 24	31 34	11	25 21	4 5	16 16	2	65 69
Jy30 A1	SEA	L	1 1	200	31	64	.333 .484	5 4	19	.333	9	25 14	.643	10 8	20	28	4 17	15	9	11	2	75
A3	@IND	L	1	200	24	55	.436	2	8	.250	9	15	.600	7	30	37	15	23	6	24	4	75 59
A3 A4	HOU	L	1	225	2 <del>4</del> 25	71	.352	5	0 12	.417	18	26	.692	14	30	44	16	16	2	15	6	73
A4 A6	SA	W	1	200	34	69	.493	7	17	.412	7	13	.538	9	37	46	19	17	4	16	1	82
A8	@PHO	VV I	1	200	24	76	.316	6	22	.273	14	25	.560	20	23	43	7	17	2	15	1	68
A10	@SAC	Ĺ	1	200	22	70 59	.373	2	13	.154	20	22	.909	5	26	31	11	15	6	14	3	66
A13	@LA	Ĺ	1	200	24	61	.393	2	9	.222	9	13	.692	7	24	31	12	12	4	15	4	59
		L	'		24			۷						'	24	JI	12	12	4	13	4	Ja
	on Totals on Averages		34	6825 200.7	945 27.8	2211 65.0	.427	148 4.4	419 12.3	.353	485 14.3	681 20.0	.712	340 10.0		1144 33.6	491 14.4	654 19.2	193 5.7	530 15.6	113 3.3	2523 74.2



# 2006 Defensive Game-By-Game Statistics -

**SCHEDULE** 

TABLE OF CONTENTS

2014 ROSTER

PLAYERS

Augustus

Brunson

Dantas

Liston

McCarville

L. Moore

M. Moore

Peters

A. Taylor

Whalen

White Wright

Additional Rights

**ADMINISTRATION** 

MEDIA

2013 SEASON

2013 PLAYOFFS

**HISTORY** 

**RECORDS** 

**PLAYOFFS** 

**PRESEASON** 

**OPPONENTS** 

**WNBA** 

					F	ield Go	als	3.	-Point	FG	Fr	ee Thi	ows	Re	ebour	nds						
Date	Opponent	W/L	G	MIN	FG	FGA	PCT	FG	FGA	PCT	FT	FTA	PCT	0FF	DEF	TOT	AST	PF	STL	TO	BLK	PTS
M23	CON	L	1	200	26	64	.406	7	19	.368	22	25	.880	10	28	38	17	16	8	9	2	81
M24	@DET	L	1	200	30	62	.484	2	6	.333	16	25	.640	11	24	35	18	20	6	15	3	78
M27	@WAS	L	1	200	35	75	.467	7	15	.467	13	16	.813	15	19	34	23	26	16	16	4	90
M31	LA	W	1	200	24	59	.407	5	21	.238	18	29	.621	6	18	24	17	29	6	13	2	71
Jn2	IND	W	1	200	35	69	.507	7	17	.412	10	13	.769	13	18	31	20	22	8	17	1	87
Jn4	@H0U	L	1	200	31	66	.470	5	13	.385	18	25	.720	10	29	39	20	15	7	11	1	85
Jn9	@SA	W	1	200	32	78	.410	6	18	.333	9	13	.692	10	16	26	19	25	12	10	4	79
Jn11	HOU	W	1	200	25	64	.391	3	13	.231	9	11	.818	7	22	29	15	9	5	15	7	62
Jn14	SEA	L	1	200	28	66	.424	4	18	.222	14	21	.667	12	24	36	15	17	8	19	6	74
Jn16	@SA	L	1	200	32	77	.416	6	22	.273	20	23	.870	16	40	56	16	19	6	14	1	90
Jn18	PHO	W	1	200	25	68	.368	6	25	.240	26	29	.897	6	22	28	10	25	11	11	7	82
Jn22	@CON	L	1	200	31	71	.437	4	15	.267	13	17	.765	15	35	50	18	11	3	11	5	79
Jn24	NY	L	1	200	35	68	.515	7	13	.538	16	19	.842	8	28	36	23	21	6	13	3	93
Jn28	@PH0	L	1	200	29	69	.420	8	22	.364	15	20	.750	15	21	36	16	20	8	15	1	81
Jn29	@SAC	L	1	200	28	66	.424	4	11	.364	27	36	.750	17	19	36	16	21	12	11	5	87
Jy1	@SEA	L	1	200	34	62	.548	3	11	.273	21	21	1.000	4	28	32	20	22	6	16	5	92
Jy5	WAS	W	1	200 200	30 32	72 63	.417 .508	8 6	22 9	.364 .667	6 22	7 26	.857 .846	11 6	21 26	32 32	21 19	26 24	9	16 16	2 4	74 92
Jy7	DET SA	L W	1	200	32 30	63	.506	10	9 24	.00 <i>1</i> .417	10	12	.833	6	26 25	31	22	18	5	14	0	92 80
Jy9 Jy16	LA		1	200	33	67	.476	0	24 5	.000	24	32	.033 .750	14	18	32	19	21	12	8	7	90
Jy19	CHI	W	1	200	32	72	.493	5	17	.294	13	19	.684	10	22	32	19	22	16	13	1	82
Jy20	@HOU	VV I	1	200	29	58	.500	3	10	.300	17	20	.850	9	27	36	17	16	11	18	1	78
Jy22	SAC	Ī	1	200	33	63	.524	4	15	.267	16	27	.593	12	17	29	23	20	12	11	0	86
Jy25	@CHA	w	1	200	19	69	.275	7	22	.318	17	27	.630	13	21	34	13	13	10	11	3	62
Jy27	CHA	L	1	200	30	82	.366	4	18	.222	17	22	.773	15	23	38	18	17	14	12	5	81
Jy28	@CHI	L	1	200	26	60	.433	8	18	.444	19	28	.679	10	23	33	16	16	8	10	5	79
Jy30	@NY	L	1	200	27	61	.443	4	14	.286	20	25	.800	8	27	35	17	16	10	17	7	78
A1	SEA	L	1	200	26	56	.464	9	16	.563	16	16	1.000	9	20	29	20	12	5	14	2	77
А3	@IND	L	1	200	25	70	.357	3	15	.200	16	24	.667	11	23	34	16	12	15	12	7	69
A4	HOU	L	1	225	31	83	.373	5	17	.294	10	16	.625	16	30	46	17	21	10	9	4	77
A6	SA	W	1	200	22	71	.310	2	13	.154	22	28	.786	10	27	37	12	14	6	8	3	68
A8	@PHO	L	1	200	37	76	.487	9	28	.321	16	18	.889	10	36	46	28	17	11	8	5	99
A10	@SAC	L	1	200	28	69	.406	4	8	.500	14	20	.700	13	29	42	19	16	9	13	4	74
A13	@LA	L	1	200	34	75	.453	4	12	.333	6	9	.667	14	26	40	26	14	8	12	7	78
	on Totals on Averages	i	34	6825 200.7	1004 29.5	2314 68.1	.434	179 5.3	542 15.9	.330	548 16.1	719 21.1	.762	372 10.9		1204 35.4	625 18.4	633 18.6	308 9.1	438 12.9	124 3.6	2735 80.4





TABLE OF CONTENTS

2014 ROSTER

PLAYERS

Augustus

Brunson

**Dantas** 

Liston

McCarville

L. Moore

M. Moore

Peters

A. Taylor

Whalen White

Wright

Additional Rights

ADMINISTRATION

MEDIA

2013 SEASON

2013 PLAYOFFS

**HISTORY** 

RECORDS

**PLAYOFFS** 

**PRESEASON** 

**OPPONENTS** 

**WNBA** 

Date	Орр	Score	Home	Road	Total	High Scoring	High Rebounds	High Assists	Opponent Scoring	Atten.
May 23	CON	L 69- 81	0-1	0-0	0-1	Augustus-21	Hayden-7	Jacobs-9	Douglas-28	9,471
May 24	@DET	L 69- 78	0-1	0-1	0-2	Augustus-15	Hayden/A. Williams-5	Abrosimova-3	Ford-17	10,814
May 27	@WAS	L 75- 90	0-1	0-2	0-3	Augustus-23	A. Williams-7	Jacobs-5	Beard-25	6,598
May 31	LA	W 114- 71	1-1	0-2	1-3	Augustus-26	T. Williams-10	Thorburn-7	T. Moore-18	5,765
Jun 2	IND	W 92-87	2-1	0-2	2-3	Augustus-31	Ohlde-14	Ohlde-8	Whitmore-26	6,362
Jun 4	@H0U	L 62- 85	2-1	0-3	2-4	Augustus-20	Ohlde-6	Jacobs-3	Snow-24	7,526
Jun 9	@SAN	W 86- 79	2-1	1-3	3-4	Augustus-27	Ohlde-12	Jacobs-4	Thomas-17	5,998
Jun 11	HOU	W 75- 62	3-1	1-3	4-4	Augustus-19	Ohlde-8	Mann-8	Thompson-19	5,525
Jun 14	SEA	L 66- 74	3-2	1-3	4-5	Augustus-32	T. Williams-6	Jacobs-6	Lennox-15	5,273
Jun 16	@SAN	L 60- 90	3-2	1-4	4-6	3 Tied-10	A. Williams-7	Mann-2	S. Johnson-21	6,164
Jun 18	PH0	W 94- 82	4-2	1-4	5-6	Augustus-32	T. Williams-12	Jacobs-6	Taurasi-23	5,596
Jun 22	@CON	L 62- 79	4-2	1-5	5-7	Ohlde-16	Ohlde-7	Jacobs-6	Whalen/Dydek-16	6,573
Jun 24	NY	L 83- 93	4-3	1-5	5-8	Augustus-29	A. Williams-13	Augustus/Ohlde-3	Farris-20	6,937
Jun 28	@PHO	L 78- 81	4-3	1-6	5-9	Augustus-24	Augustus/Hayden-8	Jacobs-4	Pondexter-19	11,661
Jun 29	@SAC	L 78- 87	4-3	1-7	5-10	Abrosimova/Mann-16	A. Williams-13	Abrosimova-4	Buescher-25	7,395
Jul 1	@SEA	L 75- 92	4-3	1-8	5-11	Augustus-24	T. Williams-6	Jacobs-7	Jackson-25	7,240
Jul 5	WAS	W 84- 74	5-3	1-8	6-11	Augustus-25	Ohlde-10	Jacobs-6	Teasley-20	5,108
Jul 7	DET	L 80- 92	5-4	1-8	6-12	Augustus-26	T. Williams-7	Jacobs-3	Cash-19	5,477
Jul 9	SAN	W 85-80	6-4	1-8	7-12	Augustus-32	T. Williams-6	Jacobs-4	S. Johnson-20	5,718
Jul 16	LA	L 78- 90	6-5	1-8	7-13	Augustus-25	Ohlde-8	Ohlde-5	Leslie-29	5,333
Jul 19	CHI	W 90- 82	7-5	1-8	8-13	Jacobs-24	Abrosimova/Hayden-6	Abrosimova-5	Dupree-14	14,793
Jul 20	@H0U	L 55- 78	7-5	1-9	8-14	Augustus-15	Augustus-6	Jacobs-4	Swoopes-24	7,171
Jul 22	SAC	L 59- 86	7-6	1-9	8-15	Augustus-20	T. Williams-5	Lewis-5	Buescher/Powell-12	5,323
Jul 25	@CHA	W 70- 62	7-6	2-9	9-15	Augustus-21	A. Williams-8	Mann-4	Sutton-Brown-22	4,592
Jul 27	CHA	L 68- 81	7-7	2-9	9-16	Augustus-19	Hayden-9	Mann-5	Smith-21	7,318
Jul 28	@CHI	L 65- 79	7-7	2-10	9-17	Hayden-18	Hayden-8	Hayden-3	Dales-20	2,967
Jul 30	@NY	L 69- 78	7-7	2-11	9-18	Augustus-32	Mann/Ohlde-6	Mann-2	Christon/Farris-20	9,014
Aug 1	SEA	L 75- 77	7-8	2-11	9-19	Mann-19	Ohlde-6	Jacobs-7	Bird-21	4,704
Aug 3	@IND	L 59- 69	7-8	2-12	9-20	Augustus-16	T. Williams-10	Jacobs-4	Whitmore-18	6,002
Aug 4	HOU	L 73- 77(0T	7-9	2-12	9-21	Ohlde-25	T. Williams-13	Mann/Jacobs-4	Swoopes-22	5,681
Aug 6	SAN	W 82- 68	8-9	2-12	10-21	Augustus-26	A. Williams/Ohlde-10	Mann-7	Young-23	5,138
Aug 8	@PH0	L 68- 99	8-9	2-13	10-22	Augustus-19	A. Williams/Ohlde-8	Mann-4	Taylor-24	8,240
Aug 10	@SAC	L 66- 74	8-9	2-14	10-23	Augustus-31	Ohlde/T. Williams-6	Abrosimova-3	Griffith-18	8,166
Aug 13	@LA	L 59- 78	8-9	2-15	10-24	Augustus-11	Abrosimova-9	Abrosimova-3	Leslie-24	8,653



### 2006 Season Summary –

	RECORD	HOME	ROAD	OT.
OVERALL	10-24	8-9	2-15	0-1
EASTERN	4-10	3-4	1-6	0-0
WESTERN	6-14	5-5	1-9	0-1

**SCHEDULE** 

TABLE OF CONTENTS

2014 ROSTER

PLAYERS

Augustus

. ....

Brunson

Dantas Liston

McCarville

L. Moore

M. Moore

Peters

A. Taylor

Whalen

White Wright

Additional Rights

**ADMINISTRATION** 

MEDIA

2013 SEASON

2013 PLAYOFFS

#### **HISTORY**

**RECORDS** 

**PLAYOFFS** 

**PRESEASON** 

**OPPONENTS** 

**WNBA** 

**COMMUNITY** 

#### **TEAM WINNING & LOSING STREAKS:**

	OVERALL	HOME	ROAD
	Loss-3	Win-1	Loss-6
Long:	Win-2	Win-3	Win-1
	Loss-6	Loss-4	Loss-6
Last:	Win: 08/06 vs. SAN 82-68	Win: 08/06 vs. SAN 82-68	Win: 07/25 @ CHA 70-62
	Loss: 08/13 @ LΔ 59-78	Loss: 08/04 vs H0H 73-77	Loss: 08/13 @ LΔ 59-78

MONTH	W/L	OFFENSE	vs. OPP	HOME ATTENDANCE
May	1-6	70+ 10-9	.500+ 6-16	17 Games
June	4-8	70< 0-15	.500< 4-8	109,522 Total
July	4-7	DEFENSE		6,442 Average
Aug.	1-3	70+ 7-23		14,793 High
		70< 3-1		

MARGINS	1	2	3	4	5	6	7	8	9	10	11	12	13	14	15	16	17	18	19	20	21	22	23	24	25	26	27	28	29	30+	
WON BY:					2		1	2		1		1	1	1																1	
LOST BY:		1	1	1				2	3	2		3	1	1	1		2		1				2				1			2	

At Start 01	:	OVERALL	HOME	ROAD	ROAD	FG%	OVERALL	HOME-ROAD
					-44%	2-19	0-6	2-13
2nd Half	Ahead:	7-4	5-4	2-0	45-49%	4-5	4-3	0-2
	Behind:	3-19	3-4	0-15	50-54%	3-0	3-0	0-0
	Tied:	0-1	0-1	0-0	55-59%	1-0	1-0	0-0
					+60%	0-0	0-0	0-0





TABLE OF CONTENTS

2014 ROSTER

PLAYERS

Augustus

Brunson

**Dantas** 

Liston

McCarville

L. Moore

M. Moore

Peters

A. Taylor

Whalen

White Wright

Additional Rights

**ADMINISTRATION** 

MEDIA

2013 SEASON

2013 PLAYOFFS

#### **HISTORY**

**RECORDS** 


**PLAYOFFS** 

**PRESEASON** 

**OPPONENTS** 

**WNBA** 

COMMUNITY



No.	Player	Pos	Ht	Wt	Birthdate	College	Yrs
25	Svetlana Abrosimova	F	6-2	169	07/09/80	Connecticut '01	4
21	Jacqueline Batteast	F	6-0	169	03/26/83	Notre Dame '05	R
8	Kristi Harrower	G	5-4	139	03/04/75	Australia	6
55	Vanessa Hayden	С	6-4	235	06/05/82	Florida '04	1
23	Amber Jacobs	G	5-8	150	06/29/82	Boston College '04	1
13	Chandi Jones	G	5-11	154	03/25/82	Houston '04	1
24	Amanda Lassiter	F	6-1	160	06/09/79	Missouri '01	5
1	Tynesha Lewis	G	5-10	150	05/08/79	North Carolina State '01	4
5	Stacey Lovelace	F	6-4	170	12/05/74	Purdue '96	4
44	Kristen Mann	F	6-2	180	08/10/83	UC Santa Barbara '05	R
3	Nicole Ohlde	F	6-5	185	03/13/82	Kansas State '04	1
9	Stacey Thomas	F	5-10	153	08/29/78	Michigan '00	6
20	Tamika Williams	F	6-2	200	04/12/80	Connecticut '02	3

Head Coach: Suzie McConnell Serio (Penn State)

Assistant Coaches: Nancy Darsch (Springfield College), Carolyn Jenkins (California-Berkeley)

### 2005 Starting Lineups

Game #s	Forward	Forward	Center	Guard	Guard	Rec
1-4, 8, 10	Abrosimova	Williams	Ohlde	Harrower	Smith	2-4
5-7, 9, 11-18, 21-23	Abrosimova	Ohlde	Hayden	Harrower	Smith	8-7
19	Lovelace	Ohlde	Hayden	Harrower	Smith	0-1
20	Lassiter	Ohlde	Hayden	Harrower	Smith	1-0
24-25	Abrosimova	Ohlde	Hayden	Harrower	Lassiter	0-2
26-31	Abrosimova	Ohlde	Hayden	Harrower	Jones	3-3
32-33	Abrosimova	Williams	Ohlde	Harrower	Jones	0-2
34	Lovelace	Williams	Ohlde	Harrower	Jones	0-1



### 2005 Final Statistics -

					Fi	eld Go	als	3-	Point F	G	Fre	ee Thro	ows	Re	ebound	ds								
	PLAYER	G	GS	MIN	FG	FGA	PCT	FG	FGA	PCT	FT	FTA	PCT	<b>OFF</b>	DEF	TOT	AST	PF	DQ	STL	TO	BLK	PTS	AVG
	Smith	23	23	766	100	261	.383	35	104	.337	71	90	.789	12	43	55	61	46	0	25	54	2	306	13.3
	Ohlde	34	34	1038	133	292	.455	0	2	.000	116	142	.817	63	131	194	78	92	0	21	84	22	382	11.2
SCHEDULE	Abrosimova Jones	31 10	31 9	777 281	109 29	276 83	.395 .349	33 11	82 32	.402 .344	53 12	73 19	.726 .632	29 10	78 23	107 33	60 30	86 26	0 0	48 13	80 17	6 3	304 81	9.8 8.1
	Hayden	31	25	595	103	238	.433	0	0	.000	40	72	.556	48	115	163	23	110	0	15	63	68	246	7.9
TABLE OF CONTENTS	Lovelace	34	2	594	70	173	.405	26	63	.413	43	54	.796	35	72	107	31	57	0	24	37	11	209	6.1
2014 ROSTER	Williams	34	9 34	758	86	156	.551	0	3	.000	25 28	46 36	.543 .778	76	95 71	171	39	52	0	30 38	41 54	2 1	197 156	5.8
PLAYERS	Harrower Jacobs	34 33	0	832 478	53 40	151 104	.351 .385	22 20	68 53	.324 .377	20 21	30 29	.776 .724	11 4	15	82 19	96 68	37 34	0 0	30 19	54 46	4	121	4.6 3.7
Augustus	Lassiter	31	3	388	38	115	.330	24	72	.333	7	11	.636	10	36	46	23	55	0	14	29	4	107	3.5
Brunson	Mann	24	0	185	30	60	.500	0	9	.000	11	16	.688	11	24	35	11	16	0	8	7	1	71	3.0
Dantas	Lewis King Borchardt	11 3	0 0	90 17	10 0	27 1	.370 .000	1 0	3 0	.333	7 3	9 4	.778 .750	0	5 1	5 1	7 1	7 2	0 0	3 0	11 0	1	28 3	2.5 1.0
Liston	Thomas	1	0	3	0	2	.000	0	0	.000	0	0	.000	1	1	2	0	0	0	0	0	0	0	0.0
McCarville	Batteast	8	0	46	0	6	.000	0	0	.000	0	0	.000	0	5	5	3	4	0	0	3	1	0	0.0
	Martinez	1	0	2	0	1	.000	0	1	.000	0	0	.000	0	0	0	0	0	0	0	0	0	0	0.0
L. Moore	LYNX Opponents	34 34		6850 6850	767 804	1900 1972	.404 .408	177 92	542 330	.327 .279	454 490	640 669	.709 .732	332 323	724 713	1056 1036	526 508	660 676	3 10	257 333	613 502	139 133	2165 2190	63.7 64.4
M. Moore	UFFUNENTS	34		0000	004	1972	.400	92	330	.219	490	009	./32	323	/13	1030	300	0/0	10	ააა	302	133	2190	04.4
Peters																								
A. Taylor				Si	ngle-G	ame H	ighs					Ave	rage F	er Ga	me			Care	er Hig	hs (C=	Set, T	=Tied	This Sea	ason)
Whalen	PLAYER		MIN		AST		0 BL			MIN	REB	AST	STL	TO				FG	FGA	FT	FTA	REB		PTS
White	Smith Ohlde		44 40		6 5	5 2	4 1	27 20		33.3 30.5	2.4	2.7 2.3	1.1 0.6	2.3 2.5				13	23	18	19	10 11T	8 5T	46 21
Wright	Abrosimova			, 11	J	~	0 4	- 20										QC	10	1በቦ				41
Additional Rights			37	' 9	6	4	6 1	22		25.1	5.7 3.5			2.6				8C 10	18 23	10C 12	14C 18			
Additional Highto	Jones		37 36		6 6	4 3	6 1 3 1	22 17			3.5 3.3	1.9 3.0	1.5 1.3	2.6	0.2	9.8			18 23 17C	10C 12 5C	14C 18 8C	15 7C	9	27 17C
ADMINISTRATION	Hayden		36 31	5 7 11	6 2	3 3	3 1	17 3 17		25.1 28.1 19.2	3.5 3.3 5.3	1.9 3.0 0.7	1.5 1.3 0.5	2.6 1.7 2.0	0.2 0.3 2.2	9.8 8 8.1 2 7.9		10 7C 8	23 17C 18	12 50 5	18 8C 7	15 7C 11C	9 6 2	27 17C 18
ADMINISTRATION	Hayden Lovelace		36 31 30	5 7 11 0 9	6 2 6	3 3 3	3 1 6 6 3 1	17 5 17 17		25.1 28.1 19.2 17.5	3.5 3.3 5.3 3.1	1.9 3.0 0.7 0.9	1.5 1.3 0.5 0.7	2.6 1.7 2.0 1.1	0.2 0.3 2.2 0.3	9.8 8 8.1 2 7.9 8 6.1		10 7C 8 6	23 17C 18 14	12 5C 5 7	18 8C 7 8	15 7C 11C 10	9 6 2 6	27 17C 18 17
ADMINISTRATION MEDIA	Hayden		36 31	5 7 11 0 9 4 14	6 2	3 3	3 1	17 3 17		25.1 28.1 19.2	3.5 3.3 5.3	1.9 3.0 0.7	1.5 1.3 0.5	2.6 1.7 2.0	0.2 0.3 2.2 0.3 0.1	9.8 8 8.1 2 7.9 8 6.1 5.8		10 7C 8	23 17C 18	12 50 5	18 8C 7	15 7C 11C	9 6 2	27 17C 18
ADMINISTRATION MEDIA 2013 SEASON	Hayden Lovelace Williams Harrower Jacobs		36 31 30 34 37 29	6 7 11 9 14 7 7	6 2 6 4 6 5	3 3 4 5 4	3 1 6 6 3 1 4 1 5 1 4 1	17 3 17 17 12 15 10		25.1 28.1 19.2 17.5 22.3 24.5 14.5	3.5 3.3 5.3 3.1 5.0 2.4 0.6	1.9 3.0 0.7 0.9 1.1 2.8 2.1	1.5 1.3 0.5 0.7 0.9 1.1 0.6	2.6 1.7 2.0 1.1 1.2 1.6 1.4	0.2 0.3 2.2 0.3 0.1 0.0	9.8 8.1 7.9 6.1 5.8 4.6 3.7		10 7C 8 6 9 5 4C	23 17C 18 14 15 11C 9	12 5C 5 7 6 12 6C	18 8C 7 8 8 12 6C	15 7C 11C 10 14C 7C 4	9 6 2 6 5 9 5T	27 17C 18 17 22 20 11
ADMINISTRATION MEDIA 2013 SEASON 2013 PLAYOFFS	Hayden Lovelace Williams Harrower Jacobs Lassiter		36 31 30 34 37 29	5 7 11 9 4 14 7 7 9 1	6 2 6 4 6 5	3 3 4 5 4	3 1 6 6 3 1 4 1 5 1	17 6 17 17 12 15 10		25.1 28.1 19.2 17.5 22.3 24.5 14.5 12.5	3.5 3.3 5.3 3.1 5.0 2.4 0.6 1.5	1.9 3.0 0.7 0.9 1.1 2.8 2.1 0.7	1.5 1.3 0.5 0.7 0.9 1.1 0.6 0.5	2.6 1.7 2.0 1.1 1.2 1.6 1.4	0.2 0.3 2.2 0.3 0.1 0.0 0.1	9.8 8.1 7.9 8.6.1 5.8 9.4.6 3.7 3.5		10 7C 8 6 9 5 4C 7	23 17C 18 14 15 11C 9	12 5C 5 7 6 12 6C 4	18 8C 7 8 8 12 6C 8	15 7C 11C 10 14C 7C 4 13	9 6 2 6 5 9 5T 7	27 17C 18 17 22 20 11 16
ADMINISTRATION MEDIA 2013 SEASON 2013 PLAYOFFS HISTORY	Hayden Lovelace Williams Harrower Jacobs Lassiter Mann		36 31 30 34 37 29 29	7 11 9 1 14 7 7 1 7 0 7	6 2 6 4 6 5 2 3	3 3 4 5 4	3 1 6 6 3 1 4 1 5 1 4 1 6 1	17 5 17 17 12 15 10 11		25.1 28.1 19.2 17.5 22.3 24.5 14.5 12.5 7.7	3.5 3.3 5.3 3.1 5.0 2.4 0.6 1.5	1.9 3.0 0.7 0.9 1.1 2.8 2.1 0.7 0.5	1.5 1.3 0.5 0.7 0.9 1.1 0.6 0.5 0.3	2.6 1.7 2.0 1.1 1.2 1.6 1.4 0.9	0.2 0.3 2.2 0.3 0.1 0.0 0.1	9.8 8.1 7.9 6.1 5.8 0 4.6 3.7 3.5 3.0		10 7C 8 6 9 5 4C 7 5C	23 17C 18 14 15 11C 9 13 10C	12 5C 5 7 6 12 6C 4 2C	18 8C 7 8 8 12 6C 8 4C	15 7C 11C 10 14C 7C 4 13 9C	9 6 2 6 5 9 5T 7 3C	27 17C 18 17 22 20 11 16 11C
ADMINISTRATION MEDIA 2013 SEASON 2013 PLAYOFFS HISTORY RECORDS	Hayden Lovelace Williams Harrower Jacobs Lassiter		36 31 30 34 37 29	7 11 9 4 14 7 7 9 1 9 7 9 2	6 2 6 4 6 5	3 3 4 5 4 2 3	3 1 6 6 3 1 4 1 5 1 4 1	17 6 17 17 12 15 10		25.1 28.1 19.2 17.5 22.3 24.5 14.5 12.5	3.5 3.3 5.3 3.1 5.0 2.4 0.6 1.5	1.9 3.0 0.7 0.9 1.1 2.8 2.1 0.7	1.5 1.3 0.5 0.7 0.9 1.1 0.6 0.5	2.6 1.7 2.0 1.1 1.2 1.6 1.4 0.9 0.3 1.0	0.2 0.3 2.2 0.3 0.1 0.0 0.1 0.1 0.0 0.1	9.8 8.1 7.9 8.6.1 5.8 9.4.6 3.7 3.5 3.0 2.5		10 7C 8 6 9 5 4C 7	23 17C 18 14 15 11C 9	12 5C 5 7 6 12 6C 4	18 8C 7 8 8 12 6C 8	15 7C 11C 10 14C 7C 4 13	9 6 2 6 5 9 5T 7	27 17C 18 17 22 20 11 16
ADMINISTRATION MEDIA 2013 SEASON 2013 PLAYOFFS HISTORY RECORDS PLAYOFFS	Hayden Lovelace Williams Harrower Jacobs Lassiter Mann Lewis King Borchardt Thomas		36 31 30 34 37 29 20 20 22 14	7 11 9 14 14 7 7 19 1 1 9 9 2 2 1 1 3 2	6 2 6 4 6 5 2 3 2 1 0	3 3 4 5 4 2 3 1 0	3 1 6 6 3 1 4 1 5 1 6 1 1 1 2 1 0 1 0 0	17 6 17 17 12 15 10 11 11 11 8 2		25.1 28.1 19.2 17.5 22.3 24.5 14.5 12.5 7.7 8.2 5.7 3.0	3.5 3.3 5.3 3.1 5.0 2.4 0.6 1.5 0.5 0.3 2.0	1.9 3.0 0.7 0.9 1.1 2.8 2.1 0.7 0.5 0.6 0.3 0.0	1.5 1.3 0.5 0.7 0.9 1.1 0.6 0.5 0.3 0.3 0.0	2.6 1.7 2.0 1.1 1.2 1.6 1.4 0.9 0.3 1.0 0.0	0.2 0.3 0.3 0.1 0.0 0.1 0.1 0.1 0.3 0.0	9.8 8.1 9.7.9 8.6.1 9.8 6.1 9.8 6.1		10 7C 8 6 9 5 4C 7 5C 6 2C 6	23 17C 18 14 15 11C 9 13 10C 13 2C 13	12 5C 5 7 6 12 6C 4 2C 5 2C 7	18 8C 7 8 8 12 6C 8 4C 6T 2C 8	15 7C 11C 10 14C 7C 4 13 9C 8 1C	9 6 2 6 5 9 5T 7 3C 4 2C 9	27 17C 18 17 22 20 11 16 11C 19 7C
ADMINISTRATION MEDIA 2013 SEASON 2013 PLAYOFFS HISTORY RECORDS	Hayden Lovelace Williams Harrower Jacobs Lassiter Mann Lewis King Borchardt Thomas Batteast		36 31 30 34 37 29 20 20 22 14 3	7 11 9 14 14 7 7 9 1 1 9 9 2 2 1 1 1 3 2 3 3	6 2 6 4 6 5 2 3 2 1 0 2	3 3 4 5 4 2 3 1 0 0	3 11 6 6 6 3 14 11 5 11 1 11 2 11 0 0 0 3 11	17 3 17 17 12 15 10 11 11 11 8 2 0 0		25.1 28.1 19.2 17.5 22.3 24.5 14.5 12.5 7.7 8.2 5.7 3.0 5.8	3.5 3.3 5.3 3.1 5.0 2.4 0.6 1.5 0.5 0.3 2.0 0.6	1.9 3.0 0.7 0.9 1.1 2.8 2.1 0.7 0.5 0.6 0.3 0.0	1.5 1.3 0.5 0.7 0.9 1.1 0.6 0.5 0.3 0.3 0.0 0.0	2.6 1.7 2.0 1.1 1.2 1.6 1.4 0.9 0.3 1.0 0.0 0.0	0.2 0.3 2.2 0.3 0.1 0.0 0.1 0.1 0.2 0.3 0.1 0.0 0.1 0.0 0.1	9.88 8.1 9.7.98 6.1 9.5.88 6.1 9.6.10 4.66 9.7.98 6.1 9.7.98 6.1 9.78 6.1 9.78 6.1 9.78 6.1 9.78 6.1 9.78 6.1 9.78		10 7C 8 6 9 5 4C 7 5C 6 2C 6	23 17C 18 14 15 11C 9 13 10C 13 2C 13 2C	12 5C 5 7 6 12 6C 4 2C 5 2C 7	18 8C 7 8 8 12 6C 8 4C 6T 2C 8	15 7C 11C 10 14C 7C 4 13 9C 8 1C 8	9 6 2 6 5 9 5T 7 3C 4 2C 9	27 17C 18 17 22 20 11 16 11C 19 7C 14 0
ADMINISTRATION MEDIA 2013 SEASON 2013 PLAYOFFS HISTORY RECORDS PLAYOFFS	Hayden Lovelace Williams Harrower Jacobs Lassiter Mann Lewis King Borchardt Thomas Batteast Martinez		36 31 30 34 37 29 20 20 21 4 3	7 11 9 14 14 7 7 19 1 1 7 7 9 1 1 1 9 9 2 2 1 1 1 3 2 3 3 2 0	6 2 6 4 6 5 2 3 2 1 0 2 0	3 3 4 5 4 2 3 1 0 0	3 1 6 6 3 1 4 1 5 1 4 1 6 1 1 1 2 1 0 0 3 1	17 3 17 17 12 15 10 11 11 8 2 0 0 0		25.1 28.1 19.2 17.5 22.3 24.5 14.5 12.5 7.7 8.2 5.7 3.0 5.8 2.0	3.5 3.3 5.3 3.1 5.0 2.4 0.6 1.5 0.5 0.3 2.0 0.6 0.0	1.9 3.0 0.7 0.9 1.1 2.8 2.1 0.7 0.5 0.6 0.3 0.0 0.4 0.0	1.5 1.3 0.5 0.7 0.9 1.1 0.6 0.5 0.3 0.0 0.0 0.0	2.6 1.7 2.0 1.1 1.2 1.6 1.4 0.9 0.3 1.0 0.0 0.0	0.2 0.3 2.2 0.3 0.1 0.0 0.1 0.1 0.2 0.3 0.1 0.3 0.1 0.3 0.1 0.3 0.1 0.3 0.1 0.1 0.1 0.1 0.1 0.1 0.1 0.1 0.1 0.1	9.88 8.11 9.7.98 6.11 5.88 6.11 5.80 4.66 3.77 3.55 0.00 0.00 0.00		10 7C 8 6 9 5 4C 7 5C 6 2C 6 0	23 17C 18 14 15 11C 9 13 10C 13 2C 13 2C	12 5C 5 7 6 12 6C 4 2C 5 2C 7 0	18 8C 7 8 8 12 6C 8 4C 6T 2C 8 0	15 7C 11C 10 14C 7C 4 13 9C 8 1C 8 3C 0	9 6 2 6 5 9 5T 7 3C 4 2C 9 2C 0	27 17C 18 17 22 20 11 16 11C 19 7C 14 0
ADMINISTRATION MEDIA 2013 SEASON 2013 PLAYOFFS HISTORY RECORDS PLAYOFFS PRESEASON	Hayden Lovelace Williams Harrower Jacobs Lassiter Mann Lewis King Borchardt Thomas Batteast		36 31 30 34 37 29 20 20 22 14 3	7 11 9 14 14 7 7 7 19 1 7 7 9 1 1 9 9 2 2 1 1 3 2 3 3 2 0 6 <b>37</b>	6 2 6 4 6 5 2 3 2 1 0 2	3 3 4 5 4 2 3 1 0 0 0	3 11 6 6 6 3 14 11 5 11 1 11 2 11 0 0 0 3 11	17 3 17 17 12 15 10 11 11 11 8 2 0 0 0 0		25.1 28.1 19.2 17.5 22.3 24.5 14.5 12.5 7.7 8.2 5.7 3.0 5.8	3.5 3.3 5.3 3.1 5.0 2.4 0.6 1.5 0.5 0.3 2.0 0.6	1.9 3.0 0.7 0.9 1.1 2.8 2.1 0.7 0.5 0.6 0.3 0.0	1.5 1.3 0.5 0.7 0.9 1.1 0.6 0.5 0.3 0.3 0.0 0.0	2.6 1.7 2.0 1.1 1.2 1.6 1.4 0.9 0.3 1.0 0.0 0.4 0.0	0.2 0.3 0.3 0.3 0.3 0.1 0.1 0.1 0.1 0.3 0.3 0.1 0.3 0.3 0.3 0.3 0.3 0.3 0.3 0.3 0.3 0.3	9.88 8.11 9.7.98 6.11 1.5.88 6.11 1.5.89 4.66 1.5.89 3.00 1.5.90 0.00 1.5.90		10 7C 8 6 9 5 4C 7 5C 6 2C 6	23 17C 18 14 15 11C 9 13 10C 13 2C 13 2C	12 5C 5 7 6 12 6C 4 2C 5 2C 7	18 8C 7 8 8 12 6C 8 4C 6T 2C 8	15 7C 11C 10 14C 7C 4 13 9C 8 1C 8	9 6 2 6 5 9 5T 7 3C 4 2C 9	27 17C 18 17 22 20 11 16 11C 19 7C 14 0



# **2005** Offensive Game-By-Game Statistics

**SCHEDULE** 

TABLE OF CONTENTS

2014 ROSTER

PLAYERS

Augustus

Brunson

Dantas

Liston

McCarville

L. Moore

M. Moore

Peters

A. Taylor

Whalen

White Wright

Additional Rights

**ADMINISTRATION** 

**MEDIA** 

2013 SEASON

2013 PLAYOFFS

**HISTORY** 

**RECORDS** 

**PLAYOFFS** 

**PRESEASON** 

**OPPONENTS** 

**WNBA** 

					F	ield Go	als	3	-Point	FG	Fr	ee Thi	ows	Re	ebour	nds						
Date	Opponent	W/L	G	MIN	FG	FGA	PCT	FG	FGA	PCT	FT	FTA	PCT	OFF	DEF	TOT	AST	PF	STL	TO	BLK	PTS
M22	@HOU	L	1	200	23	61	.377	4	14	.286	15	22	.682	13	18	31	13	18	4	15	1	65
M25	LA	W	1	200	22	55	.400	8	21	.381	16	20	.800	8	24	32	17	16	7	22	4	68
M29	SAC	L	1	200	22	58	.379	7	16	.438	15	15	1.000	11	22	33	15	14	8	14	3	66
Jn3	@WAS	L	1	200	26	57	.456	5	17	.294	14	22	.636	5	23	28	14	19	4	14	3	71
Jn4	CHA	W	1	200	27	50	.540	5	11	.455	14	20	.700	9	16	25	15	20	6	17	9	73
Jn7	@H0U	W	1	200	20	53	.377	3	11	.273	19	24	.792	7	28	35	11	14	9	16	6	62
Jn11	WAS	W	1	200	27	53	.509	10	17	.588	14	17	.824	7	24	31	22	19	9	13	3	78
Jn15	@SEA	W	1	225	25	68	.368	5	20	.250	31	35	.886	12	22	34	16	22	10	16	3	86
Jn17	@SAC	L	1	200	18	52	.346	3	15	.200	11	15	.733	2	24	26	13	23	6	20	3	50
Jn18	@LA	L	1	200	18	57	.316	3	11	.273	17	24	.708	13	20	33	11	21	8	16	4	56
Jn22	PH0	W	1	200	25	52	.481	3	8	.375	22	29	.759	7	30	37	18	19	11	18	5	75
Jn24	@IND	L	1	200	18	53	.340	9	18	.500	10	12	.833	8	26	34	13	14	6	17	6	55
Jn26	SEA	W	1	200	21	59	.356	9	21	.429	22	30	.733	14	21	35	18	21	8	14	7	73
Jn28	SA	W	1	200	27	63	.429	1	13	.077	8	9	.889	11	22	33	21	9	11	15	4	63
Jn30	@CON	L	1	200	22	62	.355	4	15	.267	8	10	.800	11	17	28	15	16	9	14	1	56
Jy7	@CHA	L	1	200	25	52	.481	3	11	.273	5	6	.833	9	17	26	12	17	2	20	6	58
Jy13	DET	W	1	200	28	60	.467	10	15	.667	5	13	.385	6	21	27	22	11	11	17	4	71
Jy15	@NY	W	1	200	27	51	.529	5	13	.385	5	9	.556	10	23	33	19	19	6	17	5	64
Jy17	CON	L	1	200	17	58	.293	5	14	.357	14	19	.737	12	20	32	12	10	6	15	3	53
Jy19	IND	W	1	200	25	54	.463	6	13	.462	10	13	.769	3	29	32	21	17	6	12	3	66
Jy24	NY	L	1	200	19	54	.352	0	13	.000	9	11	.818	8	18	26	15	18	11	12	3	47
Jy26	@SA	L	1	200	27 25	65	.415 .521	4	15	.267 .636	13	15 17	.867 .471	12	22	34 29	16 18	20	3	11 20	3	71 CF
Jy29	PHO @SAC	L	1 1	200 200	25 19	48 52	.365	7 4	11 14	.030	8 12	21	.571	5 13	24 14	29 27	11	16 20	7 11	21	4	65 54
Jy31 A3	@PHO	L	1	200	25	63	.397	7	20	.350	7	15	.467	13	17	30	10	23	7	15	6	64
A3 A7	LA	W	1	200	23 27	59	.458	7	14	.500	15	22	.682	14	22	36	22	21	10	20	1	76
A9	SA	W	1	200	26	63	.413	7	14	.500	17	25	.680	18	13	31	17	21	12	16	8	76 76
A11	@DET	1	1	225	23	54	.426	7	16	.438	13	20	.650	4	23	27	13	30	7	23	4	66
A12	SEA	ī	1	200	26	71	.366	5	16	.313	9	11	.818	14	16	30	15	17	6	11	1	66
A16	HOU	w	1	200	28	61	.459	4	14	.286	13	19	.684	7	23	30	21	20	6	11	2	73
A18	@SEA	L	1	200	24	68	.353	2	14	.143	10	15	.667	9	19	28	11	18	9	9	1	60
A21	@PHO	L	1	200	26	59	.441	4	14	.286	13	19	.684	8	19	27	14	17	5	10	5	69
A23	@LA	L	1	200	23	47	.489	4	13	.308	13	15	.867	4	14	18	15	20	8	15	0	63
A27	SAC	L	1	200	20	54	.370	2	10	.200	10	12	.833	3	24	27	15	24	9	20	2	52
Sassa	n Totals		34	6850	801	1946	.412	172	492	.350	437	601	.727	310	715	1025	531	624	258	536	127	2211
	on Averages		J- <del>1</del>	201.5	23.6	57.2	.412	5.1	14.5	.000	12.9	17.7	.121	9.1	21.0		15.6			15.8	3.7	65.0



# 2005 Defensive Game-By-Game Statistics

**SCHEDULE** 

TABLE OF CONTENTS

2014 ROSTER

PLAYERS

Augustus

Brunson

Dantas

Liston

McCarville

L. Moore

M. Moore

Peters

A. Taylor

Whalen

White

Wright
Additional Rights

**MEDIA** 

ADMINISTRATION

ADIVIIIVIO ITOA

2013 SEASON

2013 PLAYOFFS

**HISTORY** 

**RECORDS** 

**PLAYOFFS** 

**PRESEASON** 

**OPPONENTS** 

**WNBA** 

					F	ield Go	als	3	-Point	FG	Fr	ee Thr	rows	Re	ebour	nds						
Date	Opponent	W/L	G	MIN	FG	FGA	PCT	FG	FGA	PCT	FT	FTA	PCT	0FF	DEF	TOT	AST	PF	STL	TO	BLK	PTS
M22	@H0U	L	1	200	29	64	.453	5	6	.833	16	20	.800	15	20	35	13	21	11	9	3	79
M25	LA	W	1	200	26	71	.366	4	11	.364	9	11	.818	12	22	34	16	22	8	16	6	65
M29	SAC	L	1	200	26	61	.426	3	11	.273	12	16	.750	10	21	31	19	19	6	14	0	67
Jn3	@WAS	L	1	200	28	58	.483	6	12	.500	12	22	.545	6	23	29	15	25	7	12	2	74
Jn4	CHA	W	1	200	25	63	.397	3	10	.300	14	20	.700	12	14	26	18	23	8	17	2	67
Jn7	@H0U	W	1	200	22	62	.355	1	7	.143	13	19	.684	10	18	28	9	20	9	13	4	58
Jn11	WAS	W	1	200	21	54	.389	7	19	.368	11	15	.733	7	15	22	13	19	9	13	3	60
Jn15	@SEA	W	1	225	34	70	.486	3	8	.375	10	12	.833	11	21	32	17	27	7	18	8	81
Jn17	@SAC	L	1	200	25	59	.424	3	10	.300	14	22	.636	11	26	37	18	20	12	17	3	67
Jn18	@LA	L	1	200	26	53	.491	4	5	.800	13	22	.591	6	25	31	18	25	7	15	9	69
Jn22	PH0	W	1	200	19	72	.264	6	23	.261	15	18	.833	15	21	36	15	27	7	16	2	59
Jn24	@IND	L	1	200	23	66	.348	5	17	.294	6	9	.667	10	22	32	16	16	11	9	5	57
Jn26	SEA	W	1	200	24	62	.387	2	10	.200	20	21	.952	10	22	32	16	28	7	15	5	70
Jn28	SA	W	1	200	20	52	.385	4	14	.286	9	11	.818	6	20	26	13	15	5	17	2	53
Jn30	@CON	L	1	200	28	56	.500	6	12	.500	9	10	.900	7	25	32	21	14	6	16	4	71
Jy7	@CHA	L	1	200	23	52	.442	5	12	.417	15	20	.750	9	15	24	15	15	14	13	5	66
Jy13	DET	W	1	200	26	68	.382	3	13	.231	6	10	.600	14	23	37	16	19	9	19	4	61
Jy15	@NY	W	1	200	22	51	.431	5	17	.294	11	16	.688	5	15	20	12	17	13	8	1	60
Jy17	CON	L	1	200	32	64	.500	3	9	.333	5	5	1.000	9	27	36	21	22	8	13	7	72
Jy19	IND	W	1	200	18	52	.346	2	9	.222	7	10	.700	6	23	29	11	18	4	18	4	45
Jy24	NY	L	1	200	20	47	.426	5	12	.417	14	18	.778	9	21	30	15	12	2	16	4	59
Jy26	@SA	L	1	200	30	61	.492	5	8	.625	13	20	.650	8	22	30	15	19	9	8	4	78
Jy29	PHO	L	1	200	26	64	.406	4	11	.364	13	15	.867	12	17	29	14	13	12	11	1	69
Jy31	@SAC @PH0	L	1	200	27	52	.519	2	6	.333	11	13	.846	8	21	29	16	17	15	19	6	67 70
A3		L	1	200	25	55 67	.455	2 5	6	.333	18 11	28	.643	13	21	34 31	16	17	6	14 14	7	
A7 A9	LA SA	W W	1	200 200	28 24	67 52	.418 .462	5 4	17 7	.294 .571	20	17 24	.647 .833	12 9	19 15	24	15 15	21 23	12 8	18	4 5	72 72
A9 A11	@DET	VV L	1	225	26	72	.462	2	8	.250	18	24	.033 .750	19	18	37	12	23	6	13	6	72 72
A12	SEA	Ĺ	1	200	27	55	.491	3	11	.273	15	18	.833	9	25	34	19	17	5	14	7	72
A16	HOU	W	1	200	24	50	.480	0	6	.000	14	20	.700	3	20	23	17	23	7	12	2	62
A18	@SEA	1	1	200	27	57	.474	6	14	.429	16	22	.727	8	30	38	18	18	5	17	7	76
A21	@PHO	Ĺ	1	200	31	62	.500	6	18	.333	15	19	.789	10	24	34	23	15	4	9	5	83
A23	@LA	Ĺ	1	200	26	56	.464	5	11	.455	17	20	.850	16	18	34	17	14	6	17	3	74
A27	SAC	Ĺ	1	200	24	59	.407	0	6	.000	13	25	.520	17	22	39	13	20	10	17	4	61
		-																				
	on Totals on Averages		34	6850 201.5	862 25.4	2019 59.4	.427	129 3.8	376 11.1	.343	435 12.8	592 17.4	.735	344 10.1		1055 31.0	537	665 10.6	275 g 1	487 14.3	144 4.2	2288 67.3
<b>บ</b> บสอโ	nı Avcıayes	,		201.0	ZJ.4	JJ.4		3.0	11.1		12.0	17.4		10.1	20.9	31.0	10.0	1 3.0	0.1	14.3	4.2	U1.J





TABLE OF CONTENTS

2014 ROSTER

PLAYERS

Augustus

Brunson

Dantas

Liston

McCarville

L. Moore

M. Moore

Peters

A. Taylor

Whalen

White

Wright
Additional Rights

ADMINISTRATION

MEDIA

2013 SEASON

2013 PLAYOFFS

**HISTORY** 

**RECORDS** 

**PLAYOFFS** 

**PRESEASON** 

**OPPONENTS** 

**WNBA** 

Date	Орр	Score	Home	Road	Total	High Scoring	High Rebounds	High Assists	Opponent Scoring	Atten.
May 22	@H0U	L 65-79	0-0	0-1	0-1	Ohlde-18	Ohlde/Williams-8	Harrower-4	Swoopes-27	8,250
May 25	LA	W 68-65	1-0	0-1	1-1	Smith-24	Ohlde-7	Ohlde-5	Holdsclaw-14	5,665
May 29	SAC	L 66-67	1-1	0-1	1-2	Smith-23	Hayden-8	Jacobs-4	Griffith-18	4,190
Jun 3	@WAS	L 71-74	1-1	0-2	1-3	Smith-20	Ohlde-8	Jacobs/Lovelace-3	Melvin-17	9,620
Jun 4	CHA	W 73-67	2-1	0-2	2-3	Smith-17	Hayden/Ohlde-6	Smith-6	Sutton-Brown-14	10,974
Jun 7	@H0U	W 62-58	2-1	1-2	3-3	Smith-21	Ohlde-11	Abrosimova-6	Snow-15	4,253
Jun 11	WAS	W 78-60	3-1	1-2	4-3	Smith-27	Ohlde-8	Harrower-6	Beard-19	4,263
Jun 15	@SEA	W 86-81 (OT	) 3-1	2-2	5-3	Smith-21	Ohlde-10	Harrower-5	Jackson-26	7,789
Jun 17	@SAC	L 50-67	3-1	2-3	5-4	Abrosimova-13	Abrosimova-9	Abrosimova/Harrower-3	Powell-18	7,780
Jun 18	@LA	L 56-69	3-1	2-4	5-5	Ohlde-10	Williams-7	Williams-3	Holdsclaw/Leslie-17	7,815
Jun 22	PH0	W 75-59	4-1	2-4	6-5	Ohlde-14	Hayden/Lassiter-7	Smith-5	Taurasi-14	4,817
Jun 24	@IND	L 55-57	4-1	2-5	6-6	Smith-17	Ohlde-8	Jacobs/Ohlde-4	Miller/Schumacher-1	08,475
Jun 26	SEA	W 73-70	5-1	2-5	7-6	Smith-22	Harrower-7	Jacobs-4	Batkovic-12	5,352
Jun 28	SAN	W 63-53	6-1	2-5	8-6	Hayden-17	Abrosimova/Ohlde-7	Harrower-6	Feenstra-16	4,808
Jun 30	@CON	L 56-71	6-1	2-6	8-7	Smith-11	Ohlde-7	Ohlde-4	Sales-18	6,869
Jul 7	@CHA	L 58-66	6-1	2-7	8-8	Hayden-13	Hayden-10	Harrower-4	Feaster-19	4,071
Jul 13	DET	W 71-61	7-1	2-7	9-8	Abrosimova-22	Ohlde-8	Smith-4	Nolan-13	12,891
Jul 15	@NY	W 64-60	7-1	3-7	10-8	Hayden-14	Hayden-9	Abrosimova-5	Robinson-13	10,682
Jul 17	CON	L 53-72	7-2	3-7	10-9	Lassiter/Smith-11	Hayden/Ohlde-9	Smith-3	Dydek-17	9,011
Jul 19	IND	W 66-45	8-2	3-7	11-9	Ohlde-15	Hayden/Williams-7	Lovelace-6	Catchings-12	6,219
Jul 24	NY	L 47-59	8-3	3-7	11-10	Ohlde-17	Four Tied-4	Harrower-6	Hammon-13	5,703
Jul 26	@SAN	L 71-78	8-3	3-8	11-11	Ohlde/Williams-12	Hayden-11	Harrower-6	Feenstra-16	6,823
Jul 29	PH0	L 65-69	8-4	3-8	11-12	Abrosimova-20	Ohlde-11	Harrower-5	Taylor-20	5,723
Jul 31	@SAC	L 54-67	8-4	3-9	11-13	Ohlde-10	Ohlde-9	Jacobs-3	Brunson-14	5,708
Aug 3	@PH0	L 64-70	8-4	3-10	11-14	Abrosimova-19	Jones/Ohlde-6	Jacobs-3	Stepanova-18	5,865
Aug 7	LA	W 76-72	9-4	3-10	12-14	Harrower-15	Abrosimova-9	Abrosimova/Ohlde-4	Leslie-20	8,828
Aug 9	SAN	W 76-72	10-4	3-10	13-14	Lovelace-17	Hayden-11	Jacobs-5	Ferdinand/Ngoyisa-1	76,009
Aug 11	@DET	L 66-72 (OT)	10-4	3-11	13-15	Abrosimova-18	Williams-7	Harrower-4	Smith-13	8,845
Aug 12	SEA	L 66-72	10-5	3-11	13-16	Jones-16	Hayden-11	Jones-6	Bird-20	6,352
Aug 16	HOU	W 73-62	11-5	3-11	14-16	Jones-17	3 Tied-6	Jones-6	Swoopes-21	5,920
Aug 18	@SEA	L 60-76	11-5	3-12	14-17	Ohlde-17	Williams-14	Harrower-3	Jackson-18	9,245
Aug 21	@PH0	L 69-83	11-5	3-13	14-18	Abrosimova/Ohlde-14	Mann-9	Jacobs-5	Taurasi-17	6,310
Aug 23	@LA	L 63-74	11-5	3-14	14-19	Ohlde-16	Williams-5	Jones-4	Holdsclaw-20	8,454
Aug 27	SAC	L 52+61	11-6	3-14	14-20	Ohlde-18	Lassiter-7	3 Tied-3	Griffith-17	6,722



### 2005 Season Summary —

	RECORD	HOME	ROAD	OT
OVERALL	14-20	11-6	3-14	1-1
EASTERN	5-7	4-2	1-5	0-1
WESTERN	9-13	7-4	2-9	1-0

**SCHEDULE** 

TABLE OF CONTENTS

2014 ROSTER

**PLAYERS** 

Augustus

Brunson

**Dantas** 

Liston

McCarville

L. Moore M. Moore

Peters

A. Taylor

Whalen

White

Wright **Additional Rights** 

**ADMINISTRATION** 

**MEDIA** 

2013 SEASON

2013 PLAYOFFS

#### **HISTORY**

**RECORDS** 

**PLAYOFFS** 

**PRESEASON** 

**OPPONENTS** 

**WNBA** 

**COMMUNITY** 

#### **TEAM WINNING & LOSING STREAKS:**

	OVERALL	HOME	ROAD
	Loss-4	Loss-1	Loss-7
Long:	Win-4	Win-6	Win-0
	Loss-5	Loss-0	Loss-7

Last: Win: 08/26 vs. HOU 73-62 Win: 08/26 vs. HOU 73-62

Loss: 08/23 @ LA 74-63 Loss: 08/27 vs. SAC 52-61 Loss: 08/23 @ LA 74-63

MONTH	W/L	OFFENSE	vs. OPP	HOME ATTENDANCE
May	3-7	70+ 9-2	.500+ 9-13	17 Games
June	3-6	70< 5-18	.500< 5-7	113,447 Total
July	7-5			6,673 Average
Aug.	1-2			12,891 High

MARGINS	- 1	2	3	4	5	6	7	8	9	10	11	12	13	14	15	16	17	18	19	20	21	22	23	24	25	26	27	28	29	30+	
WON BY:			2	4	1	1				2	1					1		1			1										
I NST RV	1	1	1	1		3	1	1	1		1	1	2	2	1	1	1		1												

#### FG% **OVERALL** At Start Of: ROAD **HOME-ROAD** -44% 6-16 4-5 2-11 2nd Quarter Ahead: 10-5 45-49% 5-3 5-0 0-3 Behind: 3-15 50-54% 3-1 2-1 1-0 Tied: 1-0 55-59% 0-0 0-0 0-0 +60% 0-0 0-0 0-0





TABLE OF CONTENTS

2014 ROSTER

PLAYERS

Augustus

Brunson

**Dantas** 

Liston

McCarville

L. Moore
M. Moore

Peters

A. Taylor

Whalen

White

Wright

Additional Rights

**MEDIA** 

ADMINISTRATION

ADMINISTRATIC

2013 SEASON

2013 PLAYOFFS

**HISTORY** 

**RECORDS** 

**PLAYOFFS** 

**PRESEASON** 

**OPPONENTS** 

**WNBA** 

COMMUNITY



No.	Player	Pos	Ht	Wt	Birthdate	College	Yrs
25	Svetlana Abrosimova	F	6-2	169	07/09/80	Connecticut '01	3
1	Tasha Butts	G	5-11	160	03/10/82	Tennessee '04	R
12	Helen Darling	G	5-6	164	08/29/78	Penn State '00	3
4	Teresa Edwards	G	5-11	155	07/19/64	Georgia '86	1
55	Vanessa Hayden	С	6-4	224	06/05/82	Florida '04	R
23	Amber Jacobs	G	5-8	147	06/29/82	Boston College '04	R
24	Amanda Lassiter	F	6-1	153	06/09/79	Missouri '01	3
5	Stacey Lovelace-Tolbert	F	6-4	170	12/05/74	Purdue '96	2
3	Nicole Ohlde	F	6-5	175	03/13/82	Kansas State '04	R
45	Gwen Slaughter	F	6-2	181	07/01/80	Tulane '03	R
30	Katie Smith	G	5-11	175	06/04/74	Ohio State '96	5
31	Michele Van Gorp	С	6-6	187	05/10/77	Duke '99	5
20	Tamika Williams	F	6-2	192	04/12/80	Connecticut '02	2

Head Coach: Suzie McConnell Serio (Penn State)

Assistant Coaches: Nancy Darsch (Springfield College), Carolyn Jenkins (California-Berkeley)

### 2004 Starting Lineups

Game #s	Forward	Forward	Center	Guard	Guard	Rec
1-12	Lassiter	Williams	Ohlde	Edwards	Smith	5-7
13-23	Smith	Williams	Ohlde	Darling	Edwards	8-3
24-30, 32-34	Abrosimova	Williams	Ohlde	Darling	Edwards	5-5
31	Abrosimova	Ohlde	Hayden	Darling	Edwards	0-1



#### 2004 Final Statistics -

				Fi	eld Goa	als	3-	-Point F	-G	Fr	ee Th	rows	R	ebour	nds								
PLAYER	G	GS	MIN	FG	FGA	PCT	FG	FGA	PCT	FT	FTA	PCT	0FF	DEF	TOT	AST	PF	DQ	STL	TO	BLK	PTS	AVG
Smith	23	23	800	137	318	.431	60	139	.432	98	109	.899	17	67	84	52	63	1	23	51	6	432	18.8
Ohlde	34	34	1018	136	308	.442	0	2	.000	125	177	.706	83	111	194	60	103	1	16	74	45	397	11.7
Williams	34	33	978	102	189	.540	1	4	.250	49	87	.563	82	123	205	38	65	0	39	66	5	254	7.5
Abrosimova	22	11	462	49	139	.353	20	53	.377	28	46	.609	17	57	74	45	42	0	30	43	2	146	6.6
Edwards	34	34	697	74	200	.370	25	85	.294	21	30	.700	29	61	90	79	37	0	47	93	8	194	5.7
Hayden	29	1	350	66	159	.415	0	0		21	38	.553	23	61	84	7	65	0	7	34	29	153	5.3
Darling	33	22	707	43	130	.331	12	55	.218	42	63	.667	11	56	67	115	83	0	30	74	4	140	4.2
Lassiter	33	12	563	47	135	.348	27	89	.303	6	9	.667	15	65	80	37	74	0	21	40	22	127	3.8
Lovelace-Tolbert	34	0	388	49	122	.402	3	17	.176	20	24	.833	25	41	66	20	47	0	18	45	9	121	3.6
Jacobs	32	0	391	31	100	.310	19	60	.317	20	22	.909	3	33	36	47	36	0	13	45	0	101	3.2
Van Gorp	8	0	66	9	19	.474	0	1	.000	4	8	.500	6	7	13	1	8	0	0	7	1	22	2.8
Butts	30	0	423	24	80	.300	10	37	.270	18	25	.720	21	41	62	25	37	1	13	23	7	76	2.5
Slaughter	3	0	7	0	1	.000	0	0		2	2	1.000	0	1	1	0	0	0	0	0	1	2	0.7
LYNX	34		6850	767	1900	.404	177	542	.327	454	640	.709	332	724	1056	526	660	3	257	613	139	2165	63.7
OPPONENTS	34		6850	804	1972	.408	92	330	.279	490	669	.732	323	713	1036	508	676	10	333	502	133	2190	64.4

LYNX Opponents	225 225	42 40	21 22	15 16	26 23	9 11	85 88	201.5 201.5	31.1 30.5	15.5 14.9	7.56 9.79	18.0 14.8	4.09 3.91	63.7 64.4	32T 35	77 83	37 31	45 37	47 47	25 27	95 100
Slaughter	4	1	0	0	0	1	2	2.3	0.3	0.0	0.00	0.0	0.33	0.7	0C	1C	2C	2C	1C	0	2C
Butts	30	6	4	2	3	1	13	14.1	2.1	8.0	0.43	8.0	0.23	2.5	4C	7C	4C	4C	6C	4	13C
Van Gorp	19	3	1	0	2	1	13	8.3	1.6	0.1	0.00	0.9	0.13	2.8	8	13	5	6	10	4	18
Jacobs	30	4	5	3	4	0	11	12.2	1.1	1.5	0.41	1.4	0.00	3.2	3C	9C	3C	4C	4C	5	11C
Lovelace-Tolbert	25	10	3	4	6	1	12	11.4	1.9	0.6	0.53	1.3	0.26	3.6	6	14	5	7	10C	4	14
Lassiter	31	6	5	3	4	2	15	17.1	2.4	1.1	0.64	1.2	0.67	3.8	7T	13	4	8	13	7	16
Darling	38	5	10	5	7	1	14	21.4	2.0	3.5	0.91	2.2	0.12	4.2	6T	12	8	8T	6	10	18
Hayden	24	9	2	3	4	4	18	12.1	2.9	0.2	0.24	1.2	1.00	5.3	8C	18C	5C	7C	9C	2	18C
Edwards	34	6	7	4	9	1	18	20.5	2.6	2.3	1.38	2.7	0.24	5.7	6T	13C	5	6	8	8	18C
Abrosimova	34	9	6	4	5	1	21	21.0	3.4	2.0	1.36	2.0	0.09	6.6	10	23	12	18	15	9	27
Williams	37	11	4	4	5	1	22	28.8	6.0	1.1	1.15	1.9	0.15	7.5	9	15	8C	11C	12	5	22C
Ohlde	39	11	5	2	5	5	21	29.9	5.7	1.8	0.47	2.2	1.32	11.7	7C	18C	9C	14C	11C	5	21C
Smith	44	7	6	3	5	3	34	34.8	3.7	2.3	1.00	2.2	0.26	18.8	13	23	18	19	10	8	46
PLAYER	MIN	REB	AST	ST	TO	BL	PTS	MIN	REB	AST	STL	TO	BLK	PTS	FG	FGA	FT	FTA	REB	<b>AST</b>	PTS
		Si	ngle-G	ame	High:	S				Avei	rage Po	er Gan	пе		Care	er Higi	hs (C=	Set, T	=Tied 7	This Se	ason)

TABLE OF CONTENTS

2014 ROSTER

PLAYERS

Augustus

Brunson

Dantas

Liston

McCarville

L. Moore

M. Moore

Peters

A. Taylor

Whalen White

Wright

Additional Rights

**ADMINISTRATION** 

MEDIA

2013 SEASON

2013 PLAYOFFS

#### **HISTORY**

RECORDS

**PLAYOFFS** 

PRESEASON

**OPPONENTS** 

**WNBA** 



# 2004 Offensive Game-By-Game Statistics

**SCHEDULE** 

TABLE OF CONTENTS

2014 ROSTER

PLAYERS

Augustus

Brunson

**Dantas** 

Liston

McCarville

L. Moore

M. Moore

Peters

A. Taylor Whalen

White

Wright

**Additional Rights** 

**ADMINISTRATION** 

**MEDIA** 

2013 SEASON

2013 PLAYOFFS

**HISTORY** 

**RECORDS** 

**PLAYOFFS** 

**PRESEASON** 

**OPPONENTS** 

**WNBA** 

Date M20 M22	Opponent @SEA @SAC @SA	L	G	MIN		ïeld Go			-Point		, , ,	ee Thro				ıds						
	@SEA @SAC	L			FG	FGA	PCT	FG	FGA	PCT	FT	FTA	PCT	0FF	DEF	TOT	AST	PF	STL	TO	BLK	PTS
M22			1	200	32	65	.492	10	25	.400	11	15	.733	15	20	35	19	28	12	23	3	85
	<b>മ</b> റേ	W	1	200	29	63	.460	4	20	.200	7	10	.700	10	22	32	20	17	7	11	2	69
M26	₩3A	L	1	200	18	56	.321	0	15	.000	8	13	.615	14	15	29	11	22	9	17	0	44
M28	WAS	W	1	200	22	51	.431	8	14	.571	21	22	.955	7	28	35	18	16	8	23	8	73
M30	NY	L	1	200	23	66	.348	9	28	.321	9	10	.900	10	20	30	18	16	8	14	7	64
Jn3	SA	W	1	200	20	48	.417	4	12	.333	11	19	.579	12	27	39	14	23	9	23	7	55
Jn5	PH0	W	1	200	24	48	.500	5	12	.417	23	26	.885	8	21	29	16	16	3	16	3	76
Jn11	@LA	L	1	200	18	58	.310	5	23	.217	14	21	.667	9	22	31	12	19	9	15	6	55
Jn17	SAC	L	1	200	15	46	.326	5	16	.313	15	21	.714	9	15	24	11	20	8	25	5	50
Jn19	HOU	W	1	200	22	47	.468	4	12	.333	18	22	.818	7	28	35	13	15	2	17	5	66
Jn22	@PHO	L	1	200	17	44	.386	0	5	.000	12	18	.667	8	20	28	7	20	5	22	2	46
Jn24	@SA	L	1	200	22	62	.355	7	17	.412	6	10	.600	12	16	28	15	21	8	16	1	57
Jn27	LA	L	1	200	20	51	.392	5	16	.313	22	32	.688	11	12	23	16	26	9	18	4	67
Jn30	HOU	W	1	225	21	62	.339	5	19	.263	11	19	.579	11	30	41	9	16	9	19	3	58
Jy3	DET	W	1	200	27	60	.450	7	15	.467	17	23	.739	10	19	29	21	15	6	15	6	78
Jy8	@IND	L	1	200	23	52	.442	5	14	.357	5	7	.714	8	18	26	16	16	6	13	4	56
Jy9	PHO SAC	W	1	200 225	21 25	55 60	.382	7 10	16 25	.438 .400	12 23	15 31	.800 .742	6 13	24	30 35	15 20	18 21	5 2	13 18	3	61 83
Jy11	CON	W	1 1	200	23 23	60 53	.417 .434	3	25 16	.400	23 17	22	.742	10	22 23	33	19	20	7	17		66
Jy14 Jy15	@NY	W W	1	200	23 24	56	.434	ა 5	15	.333	16	21	.762	12	23 24	36	13	17	6	17	4	69
Jy18	@PHO	W	1	200	21	54	.389	5	14	.357	16	24	.667	8	18	26	13	21	9	16	2	63
Jy22	@CON	W	1	200	25	64	.391	9	18	.500	9	16	.563	14	28	42	14	16	3	12	8	68
Jy23	@WAS	L	1	200	18	52	.346	2	13	.154	23	25	.920	8	27	35	12	25	5	21	5	61
Jy28	SA	w	1	200	24	50	.480	3	13	.231	15	27	.556	10	19	29	18	12	15	18	3	66
Jy30	SEA	L	1	200	17	58	.293	4	16	.250	17	22	.773	9	23	32	15	15	7	18	5	55
A1	@DET	W	1	200	23	53	.434	5	14	.357	8	12	.667	4	26	30	16	27	8	25	1	59
S1	@H0U	W	1	200	26	54	.481	7	16	.438	13	17	.765	5	21	26	16	26	10	17	2	72
S3	IND	L	1	200	23	66	.348	4	16	.250	11	17	.647	11	23	34	15	22	10	16		61
S8	CHA	L	1	200	24	62	.387	3	16	.188	17	26	.654	11	15	26	18	23	8	13	4	68
S10	SEA	W	1	200	24	52	.462	6	16	.375	10	18	.556	8	19	27	16	15	11	26	9	64
S11	@CHA	L	1	200	20	51	.392	4	14	.286	6	12	.500	13	17	30	15	23	10	25	4	50
S14	@H0U	L	1	200	26	62	.419	3	14	.214	4	9	.444	13	16	29	20	15	9	18	3	59
S17	@LA	W	1	200	27	65	.415	8	15	.533	16	20	.800	6	30	36	21	17	4	15	2	78
S19	@SAC	L	1	200	23	54	.426	6	12	.500	11	18	.611	10	16	26	14	21	10	23	5	63
	on Totals on Averages		34	6850 201.5	767 22.6	1900 55.9	.404	177 5.2	542 15.9	.327	454 13.4	640 18.8	.709	332 9.8		1056 31.1	526	660	257 7.6	613	139 4.1	2165 63.7



# 2004 Defensive Game-By-Game Statistics

**SCHEDULE** 

TABLE OF CONTENTS

2014 ROSTER

PLAYERS

Augustus

Brunson

**Dantas** 

Liston

McCarville

L. Moore

M. Moore

Peters

A. Taylor

Whalen

White Wright

Additional Rights

**ADMINISTRATION** 

MEDIA

2013 SEASON

2013 PLAYOFFS

**HISTORY** 

RECORDS

**PLAYOFFS** 

**PRESEASON** 

**OPPONENTS** 

**WNBA** 

					F	ield Go	als	3.	-Point	FG	Fr	ee Thr	ows	Re	ebour	nds						
Date	Opponent	W/L	G	MIN	FG	FGA	PCT	FG	FGA	PCT	FT	FTA	PCT	0FF	DEF	TOT	AST	PF	STL	TO	BLK	PTS
M20	@SEA	L	1	200	28	59	.475	8	14	.571	24	35	.686	11	17	28	16	19	15	20	2	88
M22	@SAC	W	1	200	26	63	.413	1	10	.100	8	11	.727	12	18	30	7	18	7	12	5	61
M26	@SA	L	1	200	22	51	.431	2	4	.500	10	18	.556	12	23	35	11	17	12	17	11	56
M28	WAS	W	1	200	27	74	.365	3	18	.167	5	7	.714	12	19	31	13	21	11	13	5	62
M30	NY	L	1	200	27	59	.458	4	10	.400	10	13	.769	6	28	34	21	13	7	16	4	68
Jn3	SA	W	1	200	15	58	.259	1	5	.200	16	22	.727	11	20	31	10	20	14	16	2	47
Jn5	PH0	W	1	200	26	55	.473	1	10	.100	15	20	.750	7	12	19	18	25	10	10	0	68
Jn11	@LA	L	1	200	28	68	.412	6	10	.600	7	13	.538	10	30	40	21	20	7	15	4	69
Jn17	SAC	L	1	200	22	66	.333	2	13	.154	14	18	.778	13	19	32	13	19	16	16	2	60
Jn19	HOU	W	1	200	23	62	.371	2	7	.286	10	16	.625	8	17	25	14	19	10	7	2	58
Jn22	@PH0	L	1	200	26	58	.448	4	17	.235	13	20	.650	12	18	30	14	20	16	11	6	69
Jn24	@SA	L	1	200	24	48	.500	3	5	.600	19	25	.760	9	24	33	14	16	12	13	8	70
Jn27	LA	L	1	200	29	57	.509	2	6	.333	23	29	.793	11	21	32	21	27	11	17	4	83
Jn30	HOU	W	1	225	20	62	.323	3	12	.250	7	13	.538	7	28	35	15	20	8	16	7	50
Jy3	DET	W	1	200	26	60	.433	4	7	.571	14	16	.875	9	18	27	20	22	9	13	3	70
Jy8	@IND	L	1	200	18	50	.360	1	10	.100	21	22	.955	11	18	29	15	13	9	10	5	58
Jy9	PHO	W	1	200	21	56	.375	6	13	.462	11	18	.611	6	24	30	17	22	5	13	4	59
Jy11	SAC	W	1	225	27	58	.466	1	8	.125	18	24	.750	8	16	24	19	29	9	10	2	73
Jy14	CON	W	1	200	23	66	.348	2	10	.200	15	21	.714	17	18	35	12	20	10	16	3	63
Jy15	@NY	W	1	200	23	58	.397	4	15	.267	16	19	.842	9	20	29	14	18	8	14	7	66
Jy18	@PHO	W	1	200	19	47	.404	3	15	.200	19	22	.864	7	19	26	7	21	6	17	6	60
Jy22	@CON	W	1	200	21	66	.318	2	13	.154	8	12	.667	14	20	34	11	14	4	8	4	5
Jy23	@WAS SA	W	1	200 200	21 23	60 52	.350 .442	0	2 6	.000	23 5	35 6	.657 .833	14 4	20	34	8	22 26	9 7	13 20	3 1	65 53
Jy28 Jy30	SEA		1	200	23 27	52 61	.442	2 4	11	.364	12	14	.033 .857	6	19 30	23 36	13 18	23	11	15	1 5	70
Ју30 А1	@DET	W	1	200	22	59	.373	0	4	.000	14	26	.538	11	21	32	16	23	8	17	2	70 58
S1	@HOU	W	1	200	19	59 51	.373	0	5	.000	26	31	.839	8	25	33	12	19	7	15	1	64
S3	IND	L	1	200	22	51	.431	3	7	.429	22	28	.786	9	30	39	18	18	9	23	6	69
S8	CHA	Ĺ	1	200	25	46	.543	4	14	.286	18	28	.643	3	24	27	18	24	6	17	3	72
S10	SEA	W	1	200	24	61	.393	2	12	.167	11	12	.917	10	18	28	17	25	16	21	4	61
S11	@CHA	Ľ	1	200	22	47	.468	5	11	.455	11	20	.550	6	16	22	15	17	13	17	4	60
S14	@H0U	L	1	200	27	60	.450	4	10	.400	12	16	.750	11	20	31	12	10	9	14	4	70
S17	@LA	w	1	200	26	69	.377	2	10	.200	12	14	.857	9	24	33	22	20	10	12	2	66
S19	@SAC	L	1	200	25	54	.463	1	6	.167	21	25	.840	10	19	29	16	18	12	18	2	72
	on Totals	-	34	6850	804	1972	.408	92	330	.279	490	669	.732	323		1036	508	676	333	502	133	2190
	on Averages	;	0-7	201.5	23.6	58.0	100	2.7	9.7	.2.3	14.4	19.7		9.5	21.0					14.8	3.9	64.4





TABLE OF CONTENTS

2014 ROSTER

PLAYERS

Augustus

Brunson

Dantas

Liston

McCarville

L. Moore

M. Moore

Peters

A. Taylor

Whalen

White

Wright

Additional Rights

**ADMINISTRATION** 

**MEDIA** 

2013 SEASON

2013 PLAYOFFS

**HISTORY** 

**RECORDS** 

**PLAYOFFS** 

**PRESEASON** 

**OPPONENTS** 

**WNBA** 

Date	Орр	Score I	Home	Road	Total	High Scoring	High Rebounds	High Assists	Opponent Scoring	Atten.
May 20	@SEA	L 85-88	0-0	0-1	0-1	Edwards/Smith-17	Ohlde-10	Edwards-7	Jackson-31	6,624
May 22	@SAC	W 69-61	0-0	1-1	1-1	Smith-22	Williams-10	Edwards-7	Walker-19	17,317
May 26	@SA	L 44-56	0-0	1-2	1-2	Ohlde-14	Ohlde-9	Edwards-5	Ferdinand-17	6,517
May 28	WAS	W 73-62	1-0	1-2	2-2	Smith-28	Williams-9	Edwards-5	Holdsclaw-16	6,361
May 30	NY	L 64-68	1-1	1-2	2-3	Smith-20	Williams-9	Lassiter-5	Baranova-16	6,009
Jun 3	SAN	W 55-47	2-1	1-2	3-3	Smith-15	Ohlde-9	Smith-4	Thomas-12	6,011
Jun 5	PH0	W 76-68	3-1	1-2	4-3	Williams-22	Williams-10	Edwards-6	Pierson-15	6,321
Jun 11	@LA	L 55-69	3-1	1-3	4-4	Smith-18	Ohlde-10	Ohlde-4	Leslie-19	9,298
Jun 17	SAC	L 50-60	3-2	1-3	4-5	Smith-16	Smith-5	Edwards-3	Griffith-13	4,122
Jun 19	HOU	W 66-58	4-2	1-3	5-5	Smith-22	Williams-11	Smith/Ohlde-5	Swoopes-18	5,879
Jun 22	@PHO	L 46-69	4-2	1-4	5-6	Hayden-10	Ohlde-7	3 Tied-2	Taurasi-18	6,292
Jun 24	@SAN	L 57-70	4-2	1-5	5-7	Smith-18	Williams-11	Darling-6	3 Tied-13	8,248
Jun 27	LA	L 67-83	4-3	1-5	5-8	Ohlde-19	Ohlde-7	Butts-4	Mabika-20	7,123
Jun 30	HOU	W 58-50 (OT	) 5-3	1-5	6-8	Smith-23	Williams-9	Edwards-3	Berthieu-11	4,722
Jul 3	DET	W 78-70	6-3	1-5	7-8	Smith-27	Darling/Ohlde-5	Darling-9	M.Jones-16	4,786
Jul 8	@IND	L 56-58	6-3	1-6	7-9	Smith-18	Williams-8	Darling-8	Catchings-17	6,112
Jul 9	PH0	W 61-59	7-3	1-6	8-9	Smith-10	Williams/Lovelace-Tolbert-6	Darling/Jacobs-4	DeForge-25	6,030
Jul 11	SAC	W 83-73 (OT	8-3	1-6	9-9	Smith-34	Hayden-7	3 Tied-4	Smith-19	6,324
Jul 14	CON	W 66-63	9-3	1-6	10-9	Ohlde-21	Ohlde-11	Darling-5	Whalen-18	16,227
Jul 15	@NY	W 69-66	9-3	2-6	11-9	Smith-12	Hayden/Williams-7	Darling/Edwards-3	Robinson-17	12,799
Jul 18	@PHO	W 63-60	9-3	3-6	12-9	Smith-33	Williams-8	3 Tied-2	P.Taylor-20	6,567
Jul 22	@CON	W 68-52	9-3	4-6	13-9	Smith-27	Williams-10	Jacobs/Ohlde-3	Palmer-10	7,118
Jul 23	@WAS	L 61-65	9-3	4-7	13-10	Smith-19	Ohlde-6	Darling-4	Beard-23	12,648
Jul 28	SAN	W 66-53	10-3	4-7	14-10	Williams-13	Abrosimova-6	Darling-4	Goodson/Randall-10	8,111
Jul 30	SEA	L 55-70	10-4	4-7	14-11	Hayden-12	Abrosimova-9	3 Tied-3	Lennox-23	8,788
Aug 1	@DET	W 59-58	10-4	5-7	15-11	Abrosimova-12	Williams-9	Darling-8	Cash-16	10,568
Sep 1	@H0U	W 72-64	10-4	6-7	16-11	Ohlde-16	Lassiter/Ohlde-5	Darling-8	Swoopes-22	7,160
Sep 3	IND	L 61-69	10-5	6-7	16-12	Ohlde-13	Williams-10	Abrosimova-4	Schumacher-13	13,560
Sep 8	CHA	L 68-72	10-6	6-7	16-13	Ohlde-19	Ohlde-8	Jacobs-5	3 Tied-17	4,332
Sep 10	SEA	W 64-61	11-6	6-7	17-13	Edwards-18	Williams-8	Darling-10	Bird-15	11,402
Sep 11	@CHA	L 50-60	11-6	6-8	17-14	Hayden-18	Lovelace-Tolbert-1	Lassiter-5	Smith-Taylor-13	8,043
Sep 14	@H0U	L 59-70	11-6	6-9	17-15	Ohlde-15	Ohlde-8	Abrosimova-6	Thompson-27	6,894
Sep 17	@LA	W 78-66	11-6	7-9	18-15	Ohlde-19	Hayden-9	3 Tied-4	Whitmore-18	9,642
Sep 19	@SAC	L 63-72	11-6	7-10	18-16	Abrosimova-21	Ohlde-7	Darling-7	Griffith-18	9,875



### 2004 Season Summary —

	RECORD	HOME	ROAD	OT
OVERALL	18-16	11-6	7-10	2-0
EASTERN	6-6	3-3	3-3	
WESTERN	12-10	8-3	4-7	2-0

**SCHEDULE** 

TABLE OF CONTENTS

2014 ROSTER

PLAYERS

Augustus

Augusto

Brunson

**Dantas** 

Liston

McCarville L. Moore

M. Moore

Peters

A. Taylor

Whalen

White Wright

Additional Rights

**ADMINISTRATION** 

MEDIA

2013 SEASON

2013 PLAYOFFS

**HISTORY** 

**RECORDS** 

**PLAYOFFS** 

**PRESEASON** 

**OPPONENTS** 

**WNBA** 

**COMMUNITY** 

#### **TEAM WINNING & LOSING STREAKS:**

	OVERALL	HOME	ROAD
	Loss-1	Win-1	Loss-1
Long:	Win-6	Win-6	Win-3
Loss-3	Loss-3	Loss-5	
Last:	Win: 09/17 @ LA 78-66	Win: 09/10 vs. SEA 64-61	Win: 09/17 @ LA 78-66

Win: 09/17 @ LA 78-66 Win: 09/10 vs. SEA 64-61 Loss: 09/19 @ SAC 63-72 Loss: 09/08 vs. CHA 68-72

MONTH	W/L	OFFENSE	vs. OPP	HOME ATTENDANCE
May	2-3	70+ 6-1	.500+ 11-8	17 Games
June	4-5	70< 12-15	.500< 7-7	126,108 Total
July	8-3	DEFENSE		7,410 Average
Aug.	1-0	70+ 2-7		16,227 High
		70< 16-9		

MARGINS	1	2	3	4	5	6	7	8	9	10	11	12	13	14	15	16	17	18	19	20	21	22	23	24	25	26	27	28	29	30+	
WON BY:	1	1	4					7		1	1	1	1			1															
LOST BY:		1	1	3				1	1	2	1	1	1	1	1	1							1								

At Start 0	f:	OVERALL	HOME	ROAD	ROAD	FG%	OVERALL	HOME-ROAD
					-44%	12-15	7-6	5-9
2nd Half	Ahead:	9-2	5-0	4-2	45-49%	5-1	3-0	2-1
	Behind:	8-14	5-6	3-8	50-54%	1-0	1-0	0
	Tied:	1-0	1-0	0-0	55-59%	0-0	0-0	0-0
					+60%	0-0	0-0	0-0





TABLE OF CONTENTS

2014 ROSTER

PLAYERS

Augustus

Brunson

Dantas Liston

McCarville

L. Moore

M. Moore

Peters

A. Taylor Whalen

White

Wright

Additional Rights

ADMINISTRATION

ADMINISTRATIO

MEDIA

2013 SEASON

2013 PLAYOFFS

#### **HISTORY**

RECORDS


**PLAYOFFS** 

**PRESEASON** 

**OPPONENTS** 

**WNBA** 

COMMUNITY



No.	Player	Pos	Ht	Wt	Birthdate	College	Yrs
25	Svetlana Abrosimova	F	6-2	169	07/09/80	Connecticut '01	2
40	Jordan Adams	С	6-3	180	05/24/81	New Mexico '03	R
33	Janell Burse	С	6-5	199	05/19/79	Tulane '01	2
4	Teresa Edwards	G	5-11	155	07/19/64	Georgia '86	R
32	Shaunzinski Gortman	G	6-1	156	12/07/79	South Carolina '02	1
8	Kristi Harrower	G	5-4	139	03/04/75	Australia	4
55	Sheri Sam	F	6-0	160	05/05/74	Vanderbilt '96	4
23	Georgia Schweitzer	G	6-0	160	01/31/79	Duke '01	2
30	Katie Smith	G	5-11	167	06/04/74	Ohio State '96	4
31	Michele Van Gorp	С	6-6	178	05/10/77	Duke '99	4
20	Tamika Williams	F	6-2	205	04/12/80	Connecticut '02	1

Head Coach: Suzie McConnell Serio (Penn State)

Assistant Coaches: Nancy Darsch (Springfield College), Carolyn Jenkins (California-Berkeley)

### **2003** Starting Lineups

Game #s	Forward	Forward	Center	Guard	Guard	Rec
1-19	Sam	Abrosimova	Williams	Edwards	Smith	10-9
20	Sam	Williams	Van Gorp	Edwards	Smith	1-0
21-28	Sam	Williams	Burse	Edwards	Smith	4-4
29-34	Abrosimova	Williams	Burse	Edwards	Smith	3-3



#### 2003 Final Statistics -

				Fi	eld Goa	als	3-	-Point F	-G	Fr	ee Th	rows	R	eboun	nds								
PLAYER	G	GS	MIN	FG	FGA	PCT	FG	FGA	PCT	FT	FTA	PCT	<b>OFF</b>	DEF	TOT	AST	PF	DQ	STL	TO	BLK	PTS	AVG
Smith	34	34	1185	208	455	.457	78	200	.390	126	143	.881	40	98	138	84	112	2	25	67	6	620	18.2
Sam	34	28	953	138	360	.383	24	73	.329	74	105	.705	46	96	142	88	70	0	38	48	6	374	11.0
Abrosimova	30	25	792	112	285	.393	25	82	.305	69	98	.704	44	97	141	82	79	0	44	90	11	318	10.6
Williams	34	34	1121	129	193	.668	0	2	.000	45	93	.484	92	117	209	44	78	0	34	58	10	303	8.9
Burse	29	14	438	76	155	.490	0	2	.000	54	70	.771	40	68	108	19	81	2	13	42	28	206	7.1
Van Gorp	31	1	528	70	162	.432	0	1	.000	35	52	.673	32	75	107	17	87	2	10	56	20	175	5.6
Edwards	34	34	854	63	168	.375	24	80	.300	31	40	.775	24	81	105	148	60	0	41	92	11	181	5.3
Adams	10	0	96	13	33	.394	5	12	.417	2	2	1.000	10	13	23	4	10	0	2	10	3	33	3.3
Harrower	31	0	499	32	87	.368	16	43	.372	8	13	.615	9	30	39	72	15	0	18	39	3	88	2.8
Gortman	25	0	200	21	49	.429	5	20	.250	3	4	.750	9	23	32	14	25	0	11	20	1	50	2.0
Schweitzer	16	0	118	6	17	.353	3	9	.333	0	0		7	11	18	7	6	0	3	8	1	15	0.9
LYNX	34		6850	875	1978	.442	180	524	.344	450	624	.721	361	718	1079	580	634	6	242	558	101	2380	70.0
OPPONENTS	34		6850	878	2067	.425	141	446	.316	473	633	.747	337	652	989	528	666	10	271	471	126	2380	69.7

Brunson
Dantas
Liston
McCarville

TABLE OF CONTENTS

L. Moore

**SCHEDULE** 

2014 ROSTER

**PLAYERS** 

Augustus

M. Moore

Peters

A. Taylor

Whalen White

Wright

Additional Rights

**ADMINISTRATION** 

MEDIA

2013 SEASON

2013 PLAYOFFS

**HISTORY** 

RECORDS

**PLAYOFFS** 

**PRESEASON** 

**OPPONENTS** 

**WNBA** 

		Sii	ngle-G	ame	High	s				Avei	rage Pe	er Gan	ne		Care	er High	ıs (C=	Set, T	=Tied 7	his Se	eason)
PLAYER	MIN	REB	AST	ST	TO	BL	PTS	MIN	REB	AST	STL	TO	BLK	PTS	FG	FGA	FT	FTA	REB	<b>AST</b>	PTS
Smith	41	8	6	3	6	2	34	34.9	4.1	2.5	0.74	2.0	0.18	18.2	13	23	#	19	10	8	46
Sam	38	9	8	3	4	2	20	28.0	4.2	2.6	1.12	1.4	0.18	11.0	12	26	7T	10	10	8C	27
Abrosimova	36	10	9	4	7	2	23	26.4	4.7	2.7	1.47	3.0	0.37	10.6	10	23	10	18	15	9C	27
Williams	38	12	5	3	6	2	16	33.0	6.1	1.3	1.00	1.7	0.29	8.9	9	15	6	8T	12T	5C	19
Burse	34	12	4	4	5	5	21	15.1	3.7	0.7	0.45	1.4	0.97	7.1	9C	17C	6T	7	12C	4C	21C
Van Gorp	31	10	3	1	6	2	17	17.0	3.5	0.5	0.32	1.8	0.65	5.6	8	13C	5T	6T	10C	4	18
Edwards	32	8	8	6	6	2	15	25.1	3.1	4.4	1.21	2.7	0.32	5.3	6C	10C	5C	6C	8C	8C	15C
Adams	30	10	2	1	4	1	13	9.6	2.3	0.4	0.20	1.0	0.30	3.3	4C	10C	2C	2C	10C	2C	13C
Harrower	26	4	7	2	3	1	10	16.1	1.3	2.3	0.58	1.3	0.10	2.8	5	9	10	12	6	9	20
Gortman	23	5	2	2	3	1	11	8.0	1.3	0.6	0.44	0.8	0.04	2.0	5	11	2T	3	6	2T	14
Schweitzer	19	6	2	1	3	1	5	7.4	1.1	0.4	0.19	0.5	0.06	0.9	7	14	4	4	8	6	17
LYNX	225	41	23	14	27	8	85	201.5	31.7	17.1	7.12	16.4	2.97	70.0	32T	77C	37	45C	47	25	95
OPPONENTS	225	46	27	18	21	10	88	201.5	29.1	15.5	7.97	13.9	3.71	69.7	35	83	31	37	47	27C	100



# 2003 Offensive Game-By-Game Statistics

**SCHEDULE** 

TABLE OF CONTENTS

2014 ROSTER

PLAYERS

Augustus

Brunson

Dantas Liston

McCarville

L. Moore

M. Moore

Peters

A. Taylor

Whalen

White

Wright

Additional Rights

ADMINISTRATION

MEDIA

2013 SEASON

2013 PLAYOFFS

**HISTORY** 

**RECORDS** 

**PLAYOFFS** 

**PRESEASON** 

**OPPONENTS** 

**WNBA** 

Nate Onnonent W					F	ield Go	als	3	-Point	FG	Fr	ee Thi	rows	Re	ebour	nds							
0	Date	Opponent	W/L	G	MIN	FG	FGA	PCT	FG	FGA	PCT	FT	FTA	PCT	OFF	DEF	TOT	AST	PF	STL	T0	BLK	PTS
Λ	<b>/</b> 124	SAC	W	1	200	26	51	.510	6	13	.462	14	22	.636	6	26	32	18	15	8	21	5	72
Ν	<b>/</b> 128	LA	L	1	200	28	64	.438	10	29	.345	14	17	.824	8	18	26	23	18	8	14	1	80
Ν	<b>/</b> 130	@SA	W	1	200	28	72	.389	4	15	.267	15	21	.714	14	21	35	18	13	11	9	1	75
J	ln1	HOU	W	1	225	24	62	.387	6	20	.300	14	18	.778	13	18	31	17	21	12	17	4	68
J	In6	NY	L	1	200	24	60	.400	4	24	.167	8	14	.571	13	12	25	18	13	5	13	0	60
J	In10	@LA	L	1	200	30	56	.536	4	10	.400	11	19	.579	7	18	25	23	15	7	12	5	75
J	Jn12	@SAC	L	1	200	20	55	.364	2	10	.200	13	21	.619	12	17	29	10	21	3	20	1	55
J	Jn14	@SEA	W	1	200	30	63	.476	9	17	.529	8	14	.571	13	20	33	14	11	3	8	2	77
	Jn17	HOU	L	1	200	26	58	.448	4	18	.222	12	19	.632	12	13	25	18	18	7	9	5	68
	Jn20	@CHA	L	1	200	28	63	.444	5	16	.313	11	17	.647	14	13	27	16	23	12	15	0	72
	Jn21	IND	W	1	200	21	61	.344	3	14	.214	21	28	.750	15	22	37	14	17	9	15	3	66
	Jn27	PH0	W	1	200	26	51	.510	8	16	.500	7	9	.778	8	23	31	20	15	11	27	4	67
	Jn29	@WAS	W	1	200	23	50	.460	5	15	.333	8	12	.667	7	27	34	12	16	7	20	8	59
	ly1	@H0U	L	1	200	24	45	.533	4	14	.286	17	21	.810	4	21	25	13	16	2	14	0	69
	ly5	CLE	L	1	200	24	48	.500	5	11	.455	18	21	.857	5	19	24	21	25	3	19	2	71
	ly8	SAC	W	1	200	28	64	.438	8	16	.500	13	16	.813	12	23	35	21	16	14	12	4	77
	ly10	CON	W	1	200	32	59	.542	6	15	.400	13	22	.591	9	24	33	23	18	7	13	0	83
	ly16	SA	W	1	200	30	63	.476	9	16	.563	16	23	.696	11	29	40	21	18	6	16	5	85
	ly17	@CLE SEA	L	1	200 200	23 23	56 42	.411 .548	3	11 11	.273 .455	12 18	13 26	.923 .692	11	19 22	30 27	14 15	28 19	5 8	22 18	5 3	61 69
	ly20 ly23	@CON	W	1	200	23 25	42 71	.352	5 9	28	.321	11	13	.846	5 19	22	41	13	17	o 7	16	2	70
	1y25 Iy25	SA	W	1	200	32	68	.332	6	15	.400	11	13	.846	16	19	35	21	13	13	13	2	81
	ly25 ly26	@IND	W	1	200	25	52	.481	7	15	.467	13	15	.867	6	29	35	16	23	2	19	8	70
	ly29	@HOU	L	1	200	23	58	.397	6	16	.375	6	8	.750	9	24	33	14	20	7	20	2	58
	\2	SEA	w	1	200	29	62	.468	5	17	.294	10	16	.625	14	22	36	23	16	6	17	6	73
	\ <u>-</u>	PHO	W	1	200	19	41	.463	3	10	.300	20	20	1.000	8	25	33	15	16	7	22	2	61
	16	@PHO	L	1	200	19	53	.358	5	15	.333	6	9	.667	6	24	30	16	20	4	20	4	49
	18	@SEA	L	1	200	26	62	.419	1	9	.111	12	18	.667	15	21	36	3	17	6	15	0	65
Α	19	@SAC	W	1	200	22	44	.500	3	12	.250	30	45	.667	6	23	29	15	30	7	17	3	77
Α	114	LA	L	1	200	28	57	.491	11	21	.524	16	21	.762	7	21	28	21	21	5	21	1	83
A	A16	@SA	W	1	200	27	66	.409	4	12	.333	15	21	.714	16	23	39	19	21	5	14	2	73
A	120	@PH0	W	1	200	26	55	.473	3	9	.333	14	16	.875	14	21	35	16	17	6	17	5	69
A	121	@LA	L	1	200	26	69	.377	3	15	.200	10	14	.714	11	15	26	20	21	8	13	0	65
A	123	DET	L	1	225	30	77	.390	4	19	.211	13	22	.591	15	24	39	19	26	11	20	6	77
S	Seaso	n Totals		34	6850	875	1978	.442	180	524	.344	450	624	.721	361		1079	580	634	242	558	101	2380
S	Seaso	n Averages	;		201.5	25.7	58.2		5.3	15.4		13.2	18.4		10.6	21.1	31.7	17.1	18.6	7.1	16.4	3.0	70.0



### 2003 Defensive Game-By-Game Statistics

**SCHEDULE** 

TABLE OF CONTENTS

2014 ROSTER

PLAYERS

Augustus

Brunson

Dantas

Liston

McCarville

L. Moore

M. Moore

Peters

A. Taylor

Whalen

White Wright

Additional Rights

**ADMINISTRATION** 

MEDIA

2013 SEASON

2013 PLAYOFFS

**HISTORY** 

**RECORDS** 

**PLAYOFFS** 

**PRESEASON** 

**OPPONENTS** 

**WNBA** 

Data Onnanant I					F	ield Go	als	3	-Point	FG	Fr	ee Thi	rows	Re	ebour	nds						
Date	Opponent	W/L	G	MIN	FG	FGA	PCT	FG	FGA	PCT	FT	FTA	PCT	0FF	DEF	TOT	AST	PF	STL	T0	BLK	PTS
M24	SAC	W	1	200	32	71	.451	5	14	.357	2	7	.286	11	17	28	27	20	11	12	2	71
M28	LA	L	1	200	29	62	.468	5	15	.333	20	20	1.000	10	22	32	16	21	4	16	2	83
M30	@SA	W	1	200	26	64	.406	2	7	.286	11	18	.611	14	24	38	13	22	5	16	4	65
Jn1	HOU	W	1	225	21	58	.362	4	12	.333	18	19	.947	9	21	30	11	22	8	20	3	64
Jn6	NY	L	1	200	29	53	.547	8	19	.421	4	5	.800	9	22	31	23	18	5	18	3	70
Jn10	@LA	L	1	200	31	62	.500	4	10	.400	10	14	.714	9	18	27	21	21	6	13	4	76
Jn12	@SAC	L	1	200	25	59	.424	5	16	.313	13	19	.684	9	19	28	16	20	9	13	6	68
Jn14	@SEA	W	1	200	30	62	.484	5	13	.385	7	9	.778	9	17	26	16	18	3	7	4	72
Jn17	HOU	L	1	200	26	49	.531	5	7	.714	20	23	.870	8	20	28	20	21	6	16	4	77
Jn20	@CHA	L	1	200	25	44	.568	5	10	.500	21	29	.724	8	15	23	14	17	9	21	1	76
Jn21	IND	W	1	200	23	61	.377	3	13	.231	9	16	.563	12	22	34	11	23	9	16	5	58
Jn27	PH0	W	1	200	23	61	.377	5	17	.294	8	11	.727	7	11	18	12	17	18	16	4	59
Jn29	@WAS	W	1	200	21	62	.339	3	16	.188	5	7	.714	10	18	28	12	16	6	14	2	50
Jy1	@H0U	L	1	200	29	67	.433	3	13	.231	10	12	.833	11	16	27	13	17	4	6	4	71
Jy5	CLE	L	1	200	28	55	.509	5	12	.417	18	27	.667	9	16	25	19	24	11	12	3	79
Jy8	SAC	W	1	200	22	56	.393	3	14	.214	12	19	.632	10	21	31	13	17	8	18	2	59
Jy10	CON	W	1	200	27	68	.397	9	20	.450	12	16	.750	12	19	31	19	19	9	14	1	75
Jy16	SA	W	1	200	29	67	.433	2	7	.286	18	22	.818	7	19	26	19	16	5	10	7	78
Jy17	@CLE	L	1	200	20	60	.333	5	16	.313	25	32	.781	15	17	32	12	18	9	15	4	70
Jy20	SEA	W	1	200	20	56	.357	3	13	.231	15	17	.882	8	15	23	15	24	6	15	2	58
Jy23	@CON	L	1	200	29	61	.475	4	12	.333	22	26	.846	8	25	33	14	16	11	9	3	84
Jy25	SA	W	1	200	23	60	.383	2	10	.200	6	8	.750	10	17	27	15	14	5	18	4	54
Jy26 Jy29	@IND @HOU	W	1	200 200	21 26	66 62	.318 .419	3 6	22 15	.136 .400	20 15	27 19	.741 .789	12 6	18 27	30 33	13 17	21 10	11 8	12 11	3	65 73
3y29 A2	SEA	W	1	200	24	70	.343	4	14	.286	19	21	.905	17	19	36	8	20	8	12	2	73 71
A4	PHO	W	1	200	22	60	.367	3	11	.273	9	14	.643	12	10	22	13	22	11	11	3	56
A6	@PHO	L	1	200	19	55	.345	3 1	7	.143	17	24	.708	6	20	26	9	15	11	11	3	56
A8	@SEA	Ĺ	1	200	29	62	.468	1	10	.100	9	15	.600	9	18	27	13	18	7	10	10	68
A9	@SAC	W	1	200	25	60	.417	5	17	.294	18	32	.563	8	20	28	17	31	6	13	2	73
A14	LA	L	1	200	32	69	.464	5	17	.294	18	23	.783	11	20	31	22	22	14	13	5	87
A16	@SA	w	1	200	23	57	.404	1	8	.125	17	21	.810	7	18	25	9	24	6	15	7	64
A20	@PHO	W	1	200	26	60	.433	5	7	.714	9	14	.643	11	13	24	14	18	6	12	2	66
A21	@LA	Ĺ	1	200	31	58	.534	8	18	.444	18	21	.857	10	25	35	23	20	5	16	6	88
A23	DET	L	1	225	32	70	.457	4	14	.286	18	26	.692	13	33	46	19	24	11	20	6	86
Seaso	on Totals		34	6850	878	2067	.425	141	446	.316	473	633	.747	337	652	989	528	666	271	471	126	2370
Seaso	on Averages	;		201.5	25.8	60.8		4.1	13.1		13.9	18.6		9.9	19.2	29.1	15.5	19.6	8.0	13.9	3.7	69.7





TABLE OF CONTENTS

2014 ROSTER

PLAYERS

Augustus

Brunson

Dantas

Liston

McCarville

L. Moore

M. Moore

Peters

A. Taylor

Whalen

White Wright

Additional Rights

**ADMINISTRATION** 

MEDIA

2013 SEASON

2013 PLAYOFFS

**HISTORY** 

**RECORDS** 

**PLAYOFFS** 

**PRESEASON** 

**OPPONENTS** 

**WNBA** 

Date	Орр	Score	Home	Road	Total	High Scoring	High Rebounds	High Assists	Opponent Scoring	Atten.
May 24	SAC	W 72-71	1-0	0-0	1-0	Abrosimova-23	Williams-8	Smith-6	Smith-24	10,967
May 28	LA	L 80-83	1-1	0-0	1-1	Smith-19	Williams-8	Harrower-6	Leslie-28	5,423
May 30	@San	W 75-65	1-1	1-0	2-1	Smith-21	3 Tied-7	Abrosimova-9	Dydek-20	8,845
Jun 1	HOU	W 68-64 (01	7) 2-1	1-0	3-1	Sam-14	Abrosimova-7	Harrower-4	Cooper-22	6,366
Jun 6	NY	L 60-70	2-2	1-0	3-2	Smith-12	Smith-6	Harrower-4	Hammon-33	5,421
Jun 10	@LA	L 75-76	2-2	1-1	3-3	Abrosimova-20	Sam-6	Edwards-6	Leslie-19	7,844
Jun 12	@Sac	L 55-68	2-2	1-2	3-4	Williams-15	Abrosimova-10	Abrosimova-3	Smith-17	6,011
Jun 14	@Sea	W 77-72	2-2	2-2	4-4	Smith-32	Williams-9	Edwards/Sam-4	Jackson-18	6,486
Jun 17	HOU	L 68-77	2-3	2-2	4-5	Smith-27	Williams-6	Edwards-6	Thompson-30	5,543
Jun 20	@Cha	L 72-76	2-3	2-3	4-6	Williams-16	Gortman-5	Edwards-6	Feaster-17	7,558
Jun 21	IND	W 66-58	3-3	2-3	5-6	Smith-19	Sam-9	Edwards-5	Brown-20	5,755
Jun 27	PH0	W 67-59	4-3	2-3	6-6	Smith-18	Smith-7	Edwards-6	Jackson-18	6,237
Jun 29	@Was	W 59-50	4-3	3-3	7-6	Smith-19	Van Gorp-6	Edwards-4	Sanford-10	13,684
Jul 1	@Hou	L 69-71	4-3	3-4	7-7	Abrosimova-21	Smith-6	3 Tied-3	Swoopes-19	6,848
Jul 5	CLE	L 71-79	4-4	3-4	7-8	Smith-21	3 Tied-4	Harrower-7	Jackson-30	5,240
Jul 8	SAC	W 77-59	5-4	3-4	8-8	Smith-26	Abrosimova-8	Edwards-6	Griffith-17	5,113
Jul 10	CON	W 83-75	6-4	3-4	9-8	Smith-34	Williams-12	Edwards-8	Wyckoff/Palmer-17	5,444
Jul 16	SAN	W 85-78	7-4	3-4	10-8	Smith-27	Williams-12	Edwards-7	3 Tied-18	11,192
Jul 17	@Cle	L 61-70	7-4	3-5	10-9	Smith-22	Van Gorp-10	Edwards-5	Taylor-16	6,876
Jul 20	SEA	W 69-58	8-4	3-5	11-9	Smith-19	Smith-6	Sam-8	Jackson-30	6,992
Jul 23	@Con	L 70-84	8-4	3-6	11-10	Smith-20	Adams-10	Edwards/Sam-3	S. Johnson-20	7,099
Jul 25	SAN	W 81-54	9-4	3-6	12-10	Smith-23	Williams-7	Edwards/Harrower-5	Ferdinand-19	7,656
Jul 26	@Ind	W 70-65	9-4	4-6	13-10	Smith-21	Burse-9	Edwards-8	Catchings-20	9,191
Jul 29	@Hou	L 58-73	9-4	4-7	13-11	Sam-16	Burse-9	Edwards-5	Arcain-20	7,179
Aug 2	SEA	W 73-71	10-4	4-7	14-11	Burse-20	Burse-12	Edwards-8	Bird-17	6,555
Aug 4	PH0	W 61-56	11-4	4-7	15-11	Sam-18	Sam-7	3 Tied-3	Jackson/Harrison-14	5,223
Aug 6	@Pho	L 49-56	11-4	4-8	15-12	Williams-12	Burse-9	Edwards-4	DeForge-15	8,282
Aug 8	@Sea	L 65-68	11-4	4-9	15-13	Smith-20	Williams-12	3 Tied-1	Jackson-16	8,494
Aug 9	@Sac	W 77-73	11-4	5-9	16-13	Smith-27	Abrosimova/Edwards-6	Edwards-7	Walker-18	10,209
Aug 14	LA	L 83-87	11-5	5-9	16-14	Abrosimova-15	Burse-7	Smith-6	Milton-21	8,379
Aug 16	@San	W 73-64	11-5	6-9	17-14	Smith-17	Abrosimova-10	Edwards-7	Goodson-20	11,890
Aug 20	@Pho	W 69-66	11-5	7-9	18-14	Burse/Smith-16	Williams-7	Edwards/Smith-4	DeForge-18	9,757
Aug 21	@Los	L 65-88	11-5	7-10	18-15	Abrosimova-15	Abrosimova-5	Harrower-6	Teasley-17	8,784
Aug 23	DET	L 77-86 (OT)	11-6	7-10	18-16	Smith-19	Williams-8	Williams-5	Holland-Corn-19	12,747



### 2003 Season Summary —

	RECORD	HOME	ROAD	OT
OVERALL	18-16	11-6	7-10	1-1
EASTERN	4-6	2-3	2-3	0-1
WESTERN	14-10	9-3	5-7	1-0

**SCHEDULE** 

TABLE OF CONTENTS

2014 ROSTER

**PLAYERS** 

Augustus

Brunson

**Dantas** 

Liston

McCarville

L. Moore M. Moore

Peters

A. Taylor

Whalen

White

Wright

Additional Rights

**ADMINISTRATION** 

**MEDIA** 

2013 SEASON

2013 PLAYOFFS

#### **HISTORY**

**RECORDS** 

**PLAYOFFS** 

**PRESEASON** 

**OPPONENTS** 

**WNBA** 

**COMMUNITY** 

TEAM	WINNING	& I	.OSING	STREAKS:
------	---------	-----	--------	----------

	OVERALL	HOME	ROAD
	Loss-2	Loss-2	Loss-1
Long:	Win-3	Win-7	Win-3
	Loss-3	Loss-2	Loss-3
Last:	Win: 08/20 @ PHO 69-66	Win: 08/04 vs. PHO 61-56	Win: 08/2

Win: 08/20 @ PHO 69-66 Win: 08/20 @ PHO 69-66 Win: 08/04 vs. PHO 61-56 Loss: 08/21 @ LA 65-88

Loss: 08/23 vs. DET 77-86 Loss: 08/23 vs. DET 77-86

MONTH	W/L	OFFENSE	vs. OPP	HOME ATTENDANCE
May	2-1	70+ 11-7	.500+ 10-11	17 Games
•				
June	5-5	70< 7-9	.500< 8-5	120,253 Total
July	6-5	DEFENSE		7,074 Average
Aug.	5-5	70+ 6-13		12,747 High
		70< 12-3		

MARGINS	1	2	3	4	5	6	7	8	9	10	11	12	13	14	15	16	17	18	19	20	21	22	23	24	25	26	27	28	29	30+
WON BY:	1	1	1	2	3		1	3	2	1	1							1									1			
LOST BY:	1	1	2	2			1	1	3	1			1	1	1								1							

At Start 0	f:	OVERALL	HOME	ROAD	ROAD	FG%	OVERALL	HOME-ROAD
					-44%	5-12	3-4	2-8
2nd Half	Ahead:	11-5	7-2	4-3	45-49%	8-1	4-1	4-0
	Behind:	6-10	4-4	2-6	50-54%	5-3	4-1	1-2
	Tied:	1-1	0-0	1-1	55-59%	0-0	0-0	0-0
					+60%	0-0	0-0	0-0





TABLE OF CONTENTS

2014 ROSTER

PLAYERS

Augustus

Brunson

**Dantas** 

Liston

McCarville

L. Moore

M. Moore

Peters

A. Taylor

Whalen

White Wright

Additional Rights

**ADMINISTRATION** 

MEDIA

2013 SEASON

2013 PLAYOFFS

#### **HISTORY**

**RECORDS** 

**PLAYOFFS** 

**PRESEASON** 

**OPPONENTS** 

WNBA

COMMUNITY



No.	Player	Pos	Ht	Wt	Birthdate	College	Yrs
25	Svetlana Abrosimova	F	6-2	169	07/09/80	Connecticut '01	1
33	Janell Burse	С	6-5	199	05/19/79	Tulane '01	1
32	Shaunzinski Gortman	G	6-1	156	12/07/79	South Carolina '02	1
8	Kristi Harrower	G	5-4	139	03/04/75	Australia	3
10	Lindsey Meder	G	5-8	135	09/16/79	lowa '02	R
21	Tamara Moore	G	5-11	167	04/11/80	Wisconsin '02	R
34	Lynn Pride	F	6-2	180	10/16/78	Kansas '00	2
23	Georgia Schweitzer	G	6-0	160	01/31/79	Duke '01	1
30	Katie Smith	G	5-11	167	06/04/74	Ohio State '96	3
3	Shanele Stires	F	5-11	208	05/21/72	Kansas St. '95	2
31	Michele Van Gorp	С	6-6	178	05/10/77	Duke '99	3
20	Tamika Williams	F	6-2	205	04/12/80	Connecticut '02	R

Head Coach: Heidi VanDerveer (College of Charleston)
Assistant Coaches: Kelly Kramer (Okla. Baptist)

### 2002 Starting Lineups -

Cama #a	Famuend	Famusard	Ocuston	Cuand	Cuand	Doo
Game #s	Forward	Forward	Center	Guard	Guard	Rec
1	Abrosimova	Williams	Van Gorp	Lennox	Gortman	0-1
2-4	Abrosimova	Williams	Whiting-Ray	Schweitzer	Smith	2-1
5-9	Abrosimova	Pride	Williams	Schweitzer	Smith	2-3
10-11	Abrosimova	Pride	Williams	Harrower	Smith	0-2
12	Gortman	Pride	Williams	Harrower	Smith	0-1
13-14	Abrosimova	Williams	Burse	Moore	Smith	2-0
15, 17-21	Abrosimova	Pride	Williams	Moore	Smith	0-6
16	Abrosimova	Pride	Van Gorp	Moore	Smith	0-1
22-27, 29	Abrosimova	Williams	Van Gorp	Moore	Smith	3-4
28	Schweitzer	Williams	Van Gorp	Moore	Smith	1-0
30-32	Smith	Williams	Van Gorp	Harrower	Moore	0-3



#### 2002 Final Statistics -

				F	ield Goa	als	3-	-Point F	-G	Fı	ree Thi	rows	R	eboun	ds								
PLAYER	G	GS	MIN	FG	FGA	PCT	FG	FGA	PCT	FT	FTA	PCT	<b>OFF</b>	DEF	TOT	AST	PF	DQ	STL	TO	BLK	PTS	AVG
Smith	31	31	1138	162	401	.404	62	188	.330	126	153	.824	24	68	92	79	87	2	32	70	7	512	16.5
Abrosimova	27	27	805	119	316	.377	20	60	.333	56	116	.483	45	101	146	60	73	0	42	92	10	314	11.6
Williams	31	31	1023	124	221	.561	3	11	.273	63	108	.583	96	133	229	51	57	0	44	74	13	314	10.1
Moore (TOT)	31	23	736	71	197	.360	28	77	.364	54	63	.857	23	60	83	88	81	0	30	85	9	224	7.2
Moore (MIN)	26	20	653	63	172	.366	26	68	.382	44	53	.830	20	56	76	78	65	0	23	74	9	196	7.5
Van Gorp	22	13	352	41	90	.456	2	7	.286	16	22	.727	29	35	64	14	53	2	6	20	11	100	4.5
Schweitzer	30	9	509	42	87	.483	14	33	.424	26	30	.867	7	44	51	37	47	1	15	27	5	124	4.1
Pride	31	15	589	57	148	.385	1	10	.100	8	17	.471	25	78	103	43	73	1	25	47	25	123	4.0
Harrower	27	6	481	37	95	.389	18	54	.333	4	10	.400	9	37	46	54	24	0	12	28	0	96	3.6
Gortman	29	2	369	35	97	.361	14	43	.326	7	9	.778	16	45	61	21	42	0	13	25	6	91	3.1
Burse	31	2	344	31	83	.373	0	1	.000	21	36	.583	29	31	60	7	60	0	7	18	13	83	2.7
Stires	9	0	22	2	4	.500	1	2	.500	1	2	.500	4	2	6	1	3	0	0	2	1	6	0.7
LYNX	32		6475	727	1775	.410	166	500	.332	383	578	.663	309	650	959	466	617	7	226	529	102	2003	62.6
OPPONENTS	32		6475	747	1807	.413	141	389	.362	469	613	.765	302	612	914	495	618	4	273	465	117	2104	65.8

McCarville L. Moore

Liston

**SCHEDULE** 

2014 ROSTER
PLAYERS
Augustus
Brunson
Dantas

TABLE OF CONTENTS

M. Moore Peters

A. Taylor Whalen

White

Wright

Additional Rights

ADMINISTRATION

MEDIA

2013 SEASON

2013 PLAYOFFS

**HISTORY** 

RECORDS

**PLAYOFFS** 

**PRESEASON** 

**OPPONENTS** 

**WNBA** 

		Si	ngle-G	ame	High	s				Ave	rage P	er Gan	ne		Care	eer Hig	hs (C=	Set, T	=Tied 7	This Se	ason)
PLAYER	MIN	REB	<b>AST</b>	ST	TO	BL	PTS	MIN	REB	AST	STL	TO	BLK	PTS	FG	FGA	FT	FTA	REB	AST	PTS
Smith	44	7	6	3	5	1	28	36.7	3.0	2.5	1.03	2.3	0.23	16.5	13	23	18	19	10	8	46
Abrosimova	42	13	5	5	8	2	26	29.8	5.4	2.2	1.56	3.4	0.37	11.6	10C	23	12	18C	15	5C	27
Williams	41	12	4	6	6	2	19	33.0	7.4	1.6	1.42	2.4	0.42	10.1	9C	15C	6C	8C	12C	4C	19C
Moore (TOT)	41	7	7	3	8	2	22	23.7	2.7	2.8	0.97	2.7	0.29	7.2	7C	13C	8C	8C	7C	7C	22C
Moore (MIN)	41	7	7	3	8	2	19	25.1	2.9	3.0	0.88	2.8	0.35	7.5							
Van Gorp	27	8	3	1	3	2	18	16.0	2.9	0.6	0.27	0.9	0.50	4.5	8C	11C	5	6	8C	4	18C
Schweitzer	38	6	5	4	3	3	17	17.0	1.7	1.2	0.50	0.9	0.17	4.1	7C	14	4C	4T	8	6	17C
Pride	31	8	5	2	4	3	9	19.0	3.3	1.4	0.81	1.5	0.81	4.0	6	11T	6	8	8T	5C	13
Harrower	34	5	6	3	3	0	9	17.8	1.7	2.0	0.44	1.0	0.00	3.6	5	9C	12	12	6	9	20
Gortman	30	6	2	3	5	2	14	12.7	2.1	0.7	0.45	0.9	0.21	3.1	5C	11C	2C	3C	6C	2C	14C
Burse	24	6	2	2	3	3	10	11.1	1.9	0.2	0.23	0.6	0.42	2.7	4C	8C	6	7	6T	2T	12
Stires	7	3	1	0	1	1	5	2.4	0.7	0.1	0.00	0.2	0.11	0.7	4	11	2	2T	7	3	9
LYNX	225	41	21	14	25	9	85	202.3	30.0	14.6	7.06	16.5	3.19	62.6	32	76C	37	43	47	25	95
OPPONENTS	225	40	22	16	28	9	87	202.3	28.6	15.5	8.53	14.5	3.66	65.8	35	83	28C	36C	47	24	100



# **2002** Offensive Game-By-Game Statistics

**SCHEDULE** 

TABLE OF CONTENTS

2014 ROSTER

PLAYERS

Augustus

Brunson

Dantas

Liston

McCarville

L. Moore

M. Moore

Peters

A. Taylor

Whalen

White

Wright

Additional Rights

ADMINISTRATION

MEDIA

2013 SEASON

2013 PLAYOFFS

**HISTORY** 

RECORDS

**PLAYOFFS** 

**PRESEASON** 

**OPPONENTS** 

**WNBA** 

					F	ield Go	als	3.	-Point	FG	Fr	ee Thr	ows	Re	ebour	nds						
Date	Opponent	W/L	G	MIN	FG	FGA	PCT	FG	FGA	PCT	FT	FTA	PCT	<b>OFF</b>	DEF	TOT	AST	PF	STL	TO	BLK	PTS
M25	UTA	L	1	225	25	76	.329	6	22	.273	19	32	.594	22	19	41	14	31	12	17	4	75
M28	@MIA	W	1	200	20	36	.556	6	10	.600	20	27	.741	5	19	24	13	24	4	23	0	66
Jn1	@SAC	W	1	200	23	57	.404	5	11	.455	12	22	.545	5	22	27	15	21	7	13	2	63
Jn4	@SEA	L	1	225	27	61	.443	5	11	.455	9	16	.563	9	20	29	16	27	10	20	4	68
Jn8	LA	L	1	200	25	59	.424	6	23	.261	16	31	.516	8	22	30	17	19	7	12	3	72
Jn11	SAC	W	1	200	24	53	.453	5	11	.455	19	24	.792	5	24	29	14	17	7	18	5	72
Jn13	POR	W	1	200	26	61	.426	2	12	.167	6	15	.400	16	24	40	18	17	6	11	2	60
Jn15	@H0U	L	1	200	19	54	.352	6	15	.400	6	8	.750	7	21	28	10	15	14	14	4	50
Jn18	@POR	L	1	200	19	50	.380	5	13	.385	8	20	.400	9	18	27	10	15	9	13	7	51
Jn21	@LA	L	1	200	23	57	.404	8	21	.381	10	15	.667	7	23	30	15	27	6	18	2	64
Jn23	@PH0	L	1	200	21	56	.375	5	14	.357	14	26	.538	14	20	34	14	21	10	20	2	61
Jn25	HOU	L	1	200	18	48	.375	9	19	.474	10	11	.909	9	17	26	13	19	4	15	2	55
Jn29	ORL	W	1	200	25	60	.417	8	15	.533	9	16	.563	15	18	33	19	15	8	17	3	67
Jy1	DET	W	1	225	29	66	.439	6	17	.353	21	31	.677	9	15	24	20	17	12	15	2	85
Jy3	WAS	L	1	200	24	53	.453	4	13	.308	11	19	.579	9	16	25	15	16	7	14	1	63
Jy5	@UTA	L	1	200	19	58	.328	4	16	.250	14	20	.700	4	19	23	11	33	5	15	3	56
Jy10	POR	L	1	200	21	40	.525	3	8	.375	27	38	.711	5	28	33	11	18	5	24	2	72
Jy12	@DET	L	1	200	26	56	.464	5	18	.278	12	18	.667	11	20	31	15	18	5	22	3	69
Jy13	@CHA	L	1	200	21	45	.467	6	14	.429	12	14	.857	7	17	24	15	16	10	18	5	60
Jy17	CLE	L	1	200	20	59	.339	5	23	.217	3	6	.500	11	19	30	15	21	5	16	7	48
Jy19	MIA	L	1	200	21	60	.350	3	19	.158	13	15	.867	11	23	34	15	12	8	13	3	58
Jy24	UTA	W	1	200	28	61	.459	3	10	.300	11	14	.786	10	26	36	21	19	3	18	5	70
Jy26	@IND	L	1	200	26	54	.481	7	18	.389	4	10	.400	11	21	32	17	20	6	24	3	63
Jy28	@SAC	L	1	200	24	62	.387	5	18	.278	3	10	.300	12	14	26	12	22	5	8	1	56
Jy29	@PH0	L	1	200	16	50	.320	2	11	.182	11	14	.786	10	26	36	11	17	8	25	5	45
Jy31	@SEA	L	1	200	19	56	.339	3	16	.188	22	28	.786	12	19	31	10	24	9	18	4	63
A2	PH0	W	1	200	31	57	.544	8	14	.571	5	9	.556	10	21	31	20	15	7	15	9	75
A4	SEA	W	1	200	29	61	.475	6	15	.400	9	14	.643	13	24	37	17	17	5	14	2	73
A6	@NY	W	1	200	15	47	.319	4	17	.235	18	19	.947	9	20	29	8	16	9	17	1	52
A9	CHA	L	1	200	22	56	.393	4	19	.211	14	16	.875	9	16	25	17	19	3	13	2	62
A11	LA	L	1	200	21	52	.404	7	16	.438	9	10	.900	7	16	23	15	9	3	11	2	58
A13	@H0U	L	1	200	20	54	.370	5	21	.238	6	10	.600	8	23	31	13	20	7	18	2	51
	on Totals on Averages		32	6475 202.3	727 22.7	1775 55.5	.410	166 5.2	500 15.6	.332	383 12.0	578 18.1	.663	309 9.7	650 20.3	959 30.0	466 14.6	617 19.3	226 7.1	529 16.5	102 3.2	2003 62.6



# 2002 Defensive Game-By-Game Statistics

**SCHEDULE** 

TABLE OF CONTENTS

2014 ROSTER

PLAYERS

Augustus

Brunson

Dantas

Liston

McCarville

L. Moore

M. Moore

Peters

A. Taylor

Whalen

White

Wright
Additional Rights

ADMINISTRATION

MEDIA

2013 SEASON

2013 PLAYOFFS

**HISTORY** 

**RECORDS** 

**PLAYOFFS** 

**PRESEASON** 

**OPPONENTS** 

**WNBA** 

		on Totals on Averages	;	32	6475 202.3	747 23.3	1807 56.5	.413	141 4.4	389 12.2	.362	469 14.7	613 19.2	.765	302 9.4	612 19.1	914 28.6	495 15.5	618 19.3	273 8.5	465 14.5	117 3.7	2104 65.8
A <sup>-</sup>	13	@H0U	L	1	200	23	52	.442	5	9	.556	12	19	.632	6	19	25	16	15	10	12	2	63
A <sup>-</sup>		LA	L	1	200	27	56	.482	7	12	.583	8	8	1.000	9	18	27	16	16	5	10	3	69
A		CHA	L	1	200	23	48	.479	8	12	.667	14	18	.778	8	16	24	15	25	6	14	3	68
A	6	@NY	W	1	200	19	52	.365	2	9	.222	9	13	.692	9	17	26	13	20	9	16	1	49
A	4	SEA	W	1	200	22	54	.407	4	15	.267	12	14	.857	6	16	22	17	21	9	8	8	60
A	2	PH0	W	1	200	21	59	.356	2	9	.222	7	9	.778	10	12	22	15	16	7	15	2	51
J١	/31	@SEA	L	1	200	25	60	.417	7	21	.333	18	24	.750	11	23	34	15	21	8	17	7	75
J١	/29	@PHO	L	1	200	21	58	.362	2	7	.286	13	16	.813	11	17	28	15	13	11	15	5	57
	/28	@SAC	L	1	200	23	53	.434	5	12	.417	15	20	.750	11	23	34	12	12	5	13	5	66
	/26	@IND	L	1	200	25	53	.472	6	15	.400	17	24	.708	4	13	17	17	16	16	12	5	73
	/24	UTA	W	1	200	23	67	.343	3	11	.273	13	19	.684	13	13	26	13	19	7	11	4	62
	/19	MIA	Ĺ	1	200	25	56	.446	5	12	.417	6	8	.750	7	20	27	17	16	7	13	2	61
	,17	CLE	Ĺ	1	200	22	59	.373	2	8	.250	12	16	.750	13	27	40	11	10	11	13	4	58
	/13	@CHA	Ĺ	1	200	21	50	.420	8	20	.400	13	18	.722	7	16	23	14	18	12	14	0	63
	/12	@DET	Ĺ	1	200	24	56	.429	4	10	.400	20	22	.909	7	15	22	17	14	13	15	4	72
	/10	POR	Ĺ	1	200	27	64	.422	4	12	.333	17	20	.850	8	17	25	17	29	12	11	1	75
•	,5 /5	@UTA	Ĺ	1	200	28	55	.509	3	8	.375	28	36	.778	7	25	32	18	24	4	13	6	87
	/3	WAS	L	1	200	24	55	.436	7	17	.412	9	11	.818	11	20	31	19	19	8	16	5	64
J۱		DET	W	1	225	30	56 57	.526	2	6	.333	18	20	.900	13	25	38	22	26	6	27	2	80
	129	ORL	W	1	200	22	58	.379	6	17	.353	9	23 11	.763 .818	12	17	29	13	20	6	, 18	5	73 59
	123	@PHU HOU	L	1	200	25 24	50 54	.500	7	4 12	.583	18	23	.783	12	19	23 26	18	18	10	18 7	4	70 73
	121	@LA @PH0	L	1	200 200	24 25	50	.500	4 2	15 4	.500	18	22	.778 .818	10 4	19	23	14 13	21	10	18	2	73 70
	118	@PUR @LA	L	•	200	22	63	.367	6	13 15	.462	9 21	15 27			23 21	36 31	15	19 18	10	18	3	59 73
	า15 า18	@HOU @POR	L	1	200	19	51 60	.373 .367	5	14	.357 .462	8	12 15	.667 .600	10 13	22 23	32 36	16	7	8 7	17 18	4	51 50
	113	POR	W	1	200	16	57	.281	4	19	.211	10	15	.667	9	20	29	10	18	7	11	5	46
	111	SAC	W	1	200	19	59	.322	5	11	.455	20	24	.833	12	21	33	15	26	9	17	2	63
	18	LA	L	1	200	27	60	.450	5	16	.313	17	24	.708	9	24	33	17	26	5	13	2	76
	14	@SEA	L	1	225	26	62	.419	3	12	.250	23	25	.920	10	22	32	17	20	10	15	1	78
	11	@SAC	W	1	200	23	58	.397	1	5	.200	14	19	.737	8	24	32	17	20	4	16	9	61
	128	@MIA	W	1	200	22	59	.373	3	18	.167	16	26	.615	13	8	21	15	28	13	10	2	63
	125	UTA	L	1	225	25	52	.481	4	8	.500	25	35	.714	9	25	34	16	27	8	28	5	79
	ate	Opponent	W/L	G	MIN	FG	FGA	PCT	FG	FGA	PCT	FT	FTA	PCT	0FF	DEF	TOT	AST	PF	STL	TO	BLK	PTS
						F	ield Go	als		-Point		Fr	ee Thi		Re	ebour	nds						





TABLE OF CONTENTS

2014 ROSTER

PLAYERS

Augustus

Brunson

Dantas

Liston

McCarville

L. Moore

M. Moore

Peters

A. Taylor

Whalen

White Wright

Additional Rights

**ADMINISTRATION** 

MEDIA

2013 SEASON

2013 PLAYOFFS

**HISTORY** 

**RECORDS** 

**PLAYOFFS** 

**PRESEASON** 

**OPPONENTS** 

**WNBA** 

Date	Орр	Score H	lome	Road	Total	High Scoring	High Rebounds	High Assists	Opponent Scoring	Atten.
May 25	UTA	L 75-79 (OT)	0-1	0-0	0-1	Abrosimova-26	Williams-11	Abros./Williams-4	Goodson-20	11,481
May 28	@MIA	W 66-63	0-1	1-0	1-1	Abrosimova-21	Williams-7	Lennox-5	Moore-22	9,130
Jun 1	@SAC	W 63-61	0-1	2-0	2-1	Smith-23	Williams-7	Schweitzer-4	Smith-18	17,317
Jun 4	@SEA	L 68-78 (OT)	0-1	2-1	2-2	Abrosimova-16	Abros./Williams-6	Abros./Schweitzer-4	Bird-27	4,318
Jun 8	LA	L 72-76	0-2	2-1	2-3	Abrosimova-23	Abros./Williams-6	Schweitzer-4	Mabika-21	6,448
Jun 11	SAC	W 72-63	1-2	2-1	3-3	Smith-22	Pride/Williams-7	Smith-5	Holland-Corn-17	5,373
Jun 13	POR	W 60-46	2-2	2-1	4-3	Smith-17	Abrosimova-13	Williams-4	Walker-10	11,217
Jun 15	@H0U	L 50-51	2-2	2-2	4-4	Abros./Williams-17	Pride/Williams-7	Pride-3	Gibson-13	8,774
Jun 18	@POR	L 51-59	2-2	2-3	4-5	Smith-13	Abros./Williams-7	Smith-3	Jackson-14	6,556
Jun 21	@LA	L 64-73	2-2	2-4	4-6	Smith-27	Williams-9	Harrower-6	Leslie-23	9,112
Jun 23	@PHO	L 61-70	2-2	2-5	4-7	Williams-19	Williams-12	Moore/Harrower-3	Harrison-14	7,623
Jun 25	HOU	L 55-73	2-3	2-5	4-8	Moore-16	Williams-8	Moore-5	Thompson/Swoopes	-186,111
Jun 29	ORL	W 67-59	3-3	2-5	5-8	Smith-25	Abrosimova-10	Abrosimova-5	Douglas-16	5,565
Jul 1	DET	W 85-80 (OT)	4-3	2-5	6-8	Smith-28	Williams-11	Moore-7	Cash-16	5,482
Jul 3	WAS	L 63-64	4-4	2-5	6-9	Smith-18	Moore-7	3 Tied-3	C.Miller-22	5,197
Jul 5	@UTA	L 56-87	4-4	2-6	6-10	Gortman-14	Pride-8	Moore-4	Williams/Ferdinand-	147,165
Jul 10	POR	L 72-75	4-5	2-6	6-11	Smith-21	Abros./Williams-9	Pride-3	Walker-21	12,108
Jul 12	@DET	L 69-72	4-5	2-7	6-12	Smith-27	Williams-7	Abros./Harrower-4	Cash-18	8,437
Jul 13	@CHA	L 60-63	4-5	2-8	6-13	Abrosimova-17	Pride-7	Pride-5	Sutton-Brown-13	5,619
Jul 17	CLE	L 48-58	4-6	2-8	6-14	Moore-14	Williams-8	Moore-6	Wauters-14	5,087
Jul 19	MIA	L 58-61	4-7	2-8	6-15	Smith-12	VanGorp-6	Moore-6	Brondello/Sam-11	5,370
Jul 24	UTA	W 70-62	5-7	2-8	7-15	Smith-20	Abrosimova-12	Moore-6	Azzi/Ferdinand-13	7,326
Jul 26	@IND	L 63-73	5-7	2-9	7-16	Moore-19	Abrosimova-11	Pride-4	Catchings-23	8,973
Jul 28	@SAC	L 56-66	5-7	2-10	7-17	Smith-19	Moore-7	Moore-3	Griffith/Smith-21	6,778
Jul 29	@PHO	L 45-57	5-7	2-11	7-18	Abrosimova-13	VanGorp-8	Smith-4	Saunders/Williams-1	129,177
Jul 31	@SEA	L 63-75	5-7	2-12	7-19	Smith-13	3 Tied-6	Moore-4	Bird-22	9,686
Aug 2	PH0	W 75-51	6-7	2-12	8-19	Smith-22	Abrosimova-6	Schweitzer/Smith-5	Gillom-12	12,544
Aug 4	SEA	W 73-60	7-7	2-12	9-19	Schweitzer/Smith-17	Williams-9	Moore/Smith-5	Jackson-19	6,777
Aug 6	@NY	W 52-49	7-7	3-12	10-19	Williams-13	Williams-7	Harrower-3	Phillips-17	14,062
Aug 9	CHA	L 62-68	7-8	3-12	10-20	Smith-24	Williams-8	Harrower-5	Miller-15	7,202
Aug 11	LA	L 58-69	7-9	3-12	10-21	Schweitzer/Smith-13	Williams-6	Smith-6	Mabika-16	11,822
Aug 13	@H0U	L 51-63	7-9	3-13	10-22	Moore-11	Williams-8	Smith-4	Williams-15	11,618



### 2002 Season Summary —

	RECORD	HOME	ROAD	OT
OVERALL	10-22	7-9	3-13	1-2
<b>EASTERN</b>	4-7	2-4	2-3	1-0
WESTERN	6-15	5-5	1-10	0-2

**SCHEDULE** 

TABLE OF CONTENTS

2014 ROSTER

**PLAYERS** 

Augustus

Brunson

**Dantas** 

Liston

McCarville

L. Moore

M. Moore

Peters

A. Taylor Whalen

White

Wright

Additional Rights

**ADMINISTRATION** 

**MEDIA** 

2013 SEASON

2013 PLAYOFFS

#### **HISTORY**

**RECORDS** 

**PLAYOFFS** 

**PRESEASON** 

**OPPONENTS** 

**WNBA** 

**COMMUNITY** 

TEAM	WINNING	& I	.OSING	STREAKS:
------	---------	-----	--------	----------

Loss: 08/13 @ HOU 51-63

	OVERALL	HOME	ROAD
	Loss-3	Loss-2	Loss-1
Long:	Win-3	Win-3	Win-2
	Loss-7	Loss-4	Loss-12
Last:	Win: 08/06 @ NY 52-49	Win: 08/04 vs. SEA 73-60	Win: 08/06 @ NY 52-49

MONTH	W/L	OFFENSE	vs. OPP	HOME ATTENDANCE
May	1-1	70+ 5-3	.500+ 4-14	16 Games
June	4-7	70< 5-19	.500< 4-7	125,110 Total
July	211	DEFENSE		7,810 Average
Aug.	3-3	70+ 1-11		12,544 High
		70< 9-11		

Loss: 08/11 vs. LA 58-69

Loss: 08/13 @ HOU 51-63

MARGINS	1	2	3	4	5	6	7	8	9	10	11	12	13	14	15	16	17	18	19	20	21	22	23	24	25	26	27	28	29	30+
WON BY:		1	2		1			2	1				1	1										1						
LOST BY:		2		4	2		1	1	2	4	1	3						1												1

At Start Of:		OVERALL	HOME	ROAD	ROAD	FG%	OVERALL	HOME-ROAD
					-44%	5-17	3-7	2-10
2nd Half	Ahead:	6-6	5-2	1-4	45-49%	3-4	3-1	0-3
	Behind:	4-15	2-7	2-8	50-54%	1-1	1-1	0-0
	Tied:	0-1	0-0	0-1	55-59%	1-0	0-0	1-0
					+60%	0-0	0-0	0-0





TABLE OF CONTENTS

2014 ROSTER

PLAYERS

Augustus

Brunson

**Dantas** 

Liston

McCarville

L. Moore

M. Moore

Peters

A. Taylor

Whalen White

Wright

Additional Rights

**ADMINISTRATION** 

MEDIA

2013 SEASON

2013 PLAYOFFS

### **HISTORY**

RECORDS

**PLAYOFFS** 

**PRESEASON** 

**OPPONENTS** 

**WNBA** 

**COMMUNITY** 



N.	Diaman	D		1875	District.	0-11	V
No.	Player	Pos	Ht	Wt	Birthdate	College	Yrs
25	Svetlana Abrosimova	F	6-2	169	07/09/80	Connecticut '01	R
11	Erin Buescher	G	6-2	181	06/05/79	The Master's College	'01 R
33	Janell Burse	С	6-5	199	05/17/79	Tulane '01	R
8	Kristi Harrower	G	5-4	139	03/04/75	Australia	2
22	Betty Lennox	G	5-8	145	12/04/76	Louisiana Tech '00	1
13	Maylana Martin	F	6-2	174	04/17/78	UCLA '00	1
7	Kate Paye	G	5-8	150	03/06/74	Stanford '95	1
34	Lynn Pride	F	6-2	180	10/16/78	Kansas '00	1
23	Georgia Schweitzer	G	6-0	160	01/31/79	Duke '01	R
30	Katie Smith	G	5-11	175	06/04/74	Ohio State '96	2
3	Shanele Stires	F	5-11	208	05/21/72	Kansas St. '95	1
31	Michele Van Gorp	С	6-6	187	05/10/77	Duke '99	2
52	Val Whiting-Raymond	F	6-2	190	02/09/72	Stanford '93	1

**Head Coach:** Brian Agler (Wittenberg)

Assistant Coaches: Kelly Kramer (Okla. Baptist), Heidi VanDerveer (College of Charleston)

# **2001** Starting Lineups

Game #s	Forward	Forward	Center	Guard	Guard	Rec
1	Smith	Buescher	Whiting	Paye	Lennox	1-0
2	Smith	Whiting	Martin	Harrower	Lennox	0-1
3-4	Smith	Whiting	Martin	Paye	Lennox	0-2
5-6	Stires	Pride	Whiting	Smith	Lennox	1-1
7-8	Stires	Pride	Whiting	Smith	Buescher	1-1
9-11	Abrosimova	Buescher	Whiting	Paye	Smith	2-1
12, 15	Abrosimova	Buescher	Martin	Paye	Smith	0-2
13, 16	Abrosimova	Pride	Martin	Smith	Buescher	1-1
14	Stires	Buescher	Whiting	Paye	Smith	0-1
17-20, 22	Abrosimova	Buescher	Martin	Schweitzer	Smith	1-4
21	Abrosimova	Buescher	Pride	Schweitzer	Smith	0-1
23-24	Abrosimova	Buescher	Whiting	Schweitzer	Smith	0-2
25	Abrosimova	Whiting	Van Gorp	Paye	Smith	1-0
26-30, 32	Abrosimova	Pride	Van Gorp	Paye	Smith	3-3
31	Abrosimova	Pride	Van Gorp	Smith	Lennox	1-0



# 2001 Final Statistics

SCHEDULE
TABLE OF CONTENTS
2014 ROSTER
PLAYERS

Augustus

Brunson Dantas

Liston

McCarville

L. Moore

M. Moore

Peters

A. Taylor

Whalen White

Wright

Additional Rights

ADMINISTRATION

MEDIA

2013 SEASON

2013 PLAYOFFS

### **HISTORY**

RECORDS PLAYOFFS

**PRESEASON** 

**OPPONENTS** 

WNBA

				Fi	eld Goa	als	3-	-Point F	-G	Fr	ee Th	rows	R	ebour	nds								
PLAYER	G	GS	MIN	FG	FGA	PCT	FG	FGA	PCT	FT	FTA	PCT	<b>OFF</b>	DEF	TOT	AST	PF	DQ	STL	TO	BLK	PTS	AVG
Smith	32	32	1234	204	519	.393	85	240	.354	246	275	.895	40	82	122	70	94	0	23	87	5	739	23.1
Abrosimova	26	23	846	114	293	.389	19	76	.250	96	132	.727	43	131	174	53	70	2	42	85	9	343	13.2
Lennox	11	7	241	41	110	.373	20	52	.385	19	20	.950	13	41	54	16	29	0	10	25	4	121	11.0
Buescher	32	19	725	64	184	.348	8	29	.276	47	76	.618	42	76	118	62	101	2	27	65	29	183	5.7
Pride	32	14	713	68	174	.391	1	4	.250	33	55	.600	47	99	146	28	77	2	28	46	20	170	5.3
Harrower	4	1	72	7	15	.467	3	6	.500	4	4	1.000	1	3	4	11	4	0	3	3	0	21	5.3
Schweitzer	24	8	423	33	103	.320	8	43	.186	13	17	.765	15	35	50	34	34	1	11	17	6	87	3.6
Whiting-Raymond	26	15	462	24	90	.267	0	1	.000	40	54	.741	25	58	83	16	62	0	15	34	14	88	3.4
Martin	31	12	494	35	103	.340	6	18	.333	19	31	.613	27	59	86	19	87	2	17	37	15	95	3.1
Paye	32	16	652	30	78	.385	20	56	.357	11	16	.688	7	54	61	97	55	0	21	46	0	91	2.8
Stires	18	5	201	20	53	.377	6	25	.240	5	7	.714	10	17	27	14	26	0	8	19	4	51	2.8
Burse	20	0	169	16	48	.333	0	1	.000	15	20	.750	23	19	42	5	20	0	2	20	15	47	2.4
Van Gorp	22	8	243	15	40	.375	0	1	.000	11	20	.550	15	19	34	12	36	0	3	18	6	41	1.9
LYNX	32		6475	671	1810	.371	176	552	.319	559	727	.769	308	693	1001	437	695	9	210	507	127	2077	64.9
OPPONENTS	32		6475	752	1927	.390	153	472	.324	499	624	.800	328	688	1016	511	719	7	259	470	126	2156	67.4

		o ·	, ,								_	_			•			o	T		,
		Sii	ngle-G	iame	Highs	S				Avei	age Pe	er Gam	ne		Care	er Hig	ins (C=	Set, 1	=Tied T	nis Se	ason):
PLAYER	MIN	REB	AST	ST	TO	BL	PTS	MIN	REB	AST	STL	TO	BLK	PTS	FG	FGA	FT	FTA	REB	AST	PTS
Smith	45	10	8	2	7	1	46	38.6	3.8	2.2	0.72	2.7	0.16	23.1	13C	23C	18C	19C	10C	8C	46C
Abrosimova	41	15	4	3	9	2	27	32.5	6.7	2.0	1.62	3.3	0.35	13.2	9C	23C	12C	16C	15C	4C	27C
Lennox	36	11	3	3	7	2	18	21.9	4.9	1.5	0.91	2.3	0.36	11.0	11	22	7T	10	12	8	31
Buescher	37	9	4	3	6	3	16	22.7	3.7	1.9	0.84	2.0	0.91	5.7	6C	12C	5C	7C	9C	4C	16C
Pride	35	8	4	6	3	4	13	22.3	4.6	0.9	0.88	1.4	0.63	5.3	6C	11C	6	8	8C	4T	13C
Harrower	29	2	4	2	2	0	13	18.0	1.0	2.8	0.75	8.0	0.00	5.3	5	7T	12	12	6	9	20
Schweitzer	38	8	6	3	4	2	14	17.6	2.1	1.4	0.46	0.7	0.25	3.6	6C	14C	2C	4C	8C	6C	14C
Whiting-Raymond	29	9	3	2	3	2	13	17.8	3.2	0.6	0.58	1.3	0.54	3.4	6	17	6	10	16	5	13C
Martin	32	9	2	2	3	3	14	15.9	2.8	0.6	0.55	1.2	0.48	3.1	6	12	6C	7C	9C	4	14T
Paye	39	6	8	3	4	0	11	20.4	1.9	3.0	0.66	1.4	0.00	2.8	4C	8C	4C	4C	6C	8C	11C
Stires	35	7	3	2	5	3	9	11.2	1.5	8.0	0.44	1.1	0.22	2.8	4T	11C	2T	2T	7C	3C	9T
Burse	21	6	2	1	3	4	12	8.4	2.1	0.3	0.10	1.0	0.75	2.4	3C	7C	6C	7C	6C	2C	12C
Van Gorp	29	5	4	1	4	2	8	11.0	1.5	0.5	0.14	0.8	0.27	1.9	7	10	5	6	6	4C	16
LYNX	225	47	20	12	23	8	95	202.3	31.3	13.7	6.56	15.8	3.97	64.9	32	71T	37C	43C	47C	25	95C
OPPONENTS	225	47	24	14	25	9	100	202.3	31.8	16.0	8.09	14.7	3.94	67.4	35C	83C	25C	31C	47C	24C	



# 2001 Offensive Game-By-Game Statistics

**SCHEDULE** 

TABLE OF CONTENTS

2014 ROSTER

PLAYERS

Augustus

Brunson

Dantas

Liston

McCarville

L. Moore

M. Moore

Peters

A. Taylor

Whalen

White Wright

Additional Rights

**ADMINISTRATION** 

MEDIA

2013 SEASON

2013 PLAYOFFS

**HISTORY** 

RECORDS

**PLAYOFFS** 

**PRESEASON** 

**OPPONENTS** 

**WNBA** 

	on Totals on Averages	;	32	6475 202.3	671 21.0	1810 56.6	.371	176 5.5	552 17.3	.319	559 17.5	727 22.7	.769	308 9.6		1001 31.3	437 13.7	695 21.7	210 6.6	507 15.8	127 4.0	2077 64
A13	@H0U	L	1	200	22	57	.386	6	14	.429	10	13	.769	6	20	26	11	19	6	17	5	60
A12	UTA	W	1	200	23	61	.377	9	17	.529	14	22	.636	7	21	28	19	27	11	18	5	69
A10	@SEA	W	1	200	22	57	.386	4	16	.250	17	21	.810	9	30	39	18	17	7	13	5	65
A8	@POR	W	1	200	23	52	.442	5	19	.263	19	24	.792	9	28	37	18	22	6	20	7	70
A7	@SAC	L	1	200	18	67	.269	6	24	.250	17	23	.739	13	22	35	11	25	4	23	4	59
A5	SAC	W	1	225	24	63	.381	5	11	.455	26	31	.839	14	33	47	17	21	9	22	7	79
A3	CHA	L	1	200	22	57	.386	3	15	.200	17	22	.773	10	11	21	15	21	6	8	6	64
A1	@PHO	w	1	200	21	45	.467	9	13	.692	17	21	.810	4	21	25	14	21	5	21	4	68
Jy30	@LA	Ĺ	1	200	24	62	.387	4	21	.190	17	22	.773	11	24	35	20	16	6	13	5	69
Jy28	@UTA	Ĺ	1	225	15	58	.259	3	20	.150	27	34	.794	10	31	41	7	34	6	18	5	60
Jy23 Jy27	WAS	Ĺ	1	200	19	55	.345	4	13	.308	18	22	.818	10	22	32	8	21	5	14	3	60
Jy21 Jy23	WUKL HOU	L	1	200	11	55	.200	1	15 15	.077	23	30	.727	11	20	31	11	19	8	20 9	1 5	49 46
Jy18 Jy21	@ORL	W	1	200	26 16	52 63	.500 .254	6 1	8 13	.750 .077	10 16	22	.625 .727	ວ 16	22 18	27 34	19 9	22	8	20	0 1	68 49
Jy14	PHO SEA	L	1	200 200	22 26	54 52	.407	3	17 8	.176 .750	20	24 16	.833 .625	10 5	15 22	25	12	26 18	8 7	22 15	2	67
Jy13	@NY	L	1	200	23	54	.426	5	17	.294	13	19	.684	10	21	31	14	16	8	20	3	64
Jy10	POR	W	1	200	23	60	.383	10	25	.400	17	23	.739	11	21	32	20	21	7	15	2	73
Jy8	@LA	L	1	225	23	60	.383	12	22	.545	37	43	.860	5	24	29	13	31	7	15	8	95
Jy6	NY	L	1	200	14	41	.341	3	14	.214	26	34	.765	3	22	25	11	20	4	17	3	57
Jy3	SAC	L	1	200	19	59	.322	1	16	.063	13	21	.619	13	15	28	11	16	4	16	3	52
Jy1	@CLE	L	1	200	15	47	.319	5	18	.278	12	16	.750	8	19	27	13	19	5	13	2	47
Jn30	HOU	L	1	200	17	61	.279	5	26	.192	13	14	.929	9	22	31	12	22	9	14	4	52
Jn28	SEA	W	1	200	22	46	.478	5	12	.417	19	25	.760	10	16	26	16	16	6	10	3	68
Jn25	@WAS	W	1	200	18	52	.346	6	15	.400	13	16	.813	12	26	38	13	19	8	22	6	55
Jn23	@UTA	L	1	200	25	71	.352	8	26	.308	22	29	.759	19	16	35	13	23	12	11	3	80
Jn22	MIA	W	1	200	23	55	.418	5	14	.357	12	16	.750	8	23	31	15	14	5	16	5	63
Jn17	@DET	w	1	200	26	55	.473	9	18	.500	10	13	.769	11	21	32	7	24	6	15	3	71
Jn16	@IND	Ĺ	1	200	20	49	.408	8	22	.364	17	27	.630	10	21	31	11	26	4	18	6	65
Jn12	IND	Ĺ	1	200	22	60	.367	1	15	.067	15	22	.682	7	25	32	14	28	5	14	3	60
Jn9	LA	Ĺ	1	200	24	64	.375	6	21	.286	6	8	.750	6	23	29	17	18	6	9	4	60
Jn2	PHO	VV L	1	200	23	58	.433	8	17	.330	26	23 31	.839	11	21	32	17	25	6	18	1	80
Date M31	Opponent @POR	W/L	G 1	MIN 200	<b>FG</b> 26	<b>FGA</b> 60	<b>PCT</b> .433	<b>FG</b> 10	<b>FGA</b> 18	<b>PCT</b> .556	<b>FT</b> 20	<b>FTA</b> 23	<b>PCT</b> .870	<b>OFF</b> 10	<b>DEF</b> 19	<b>TOT</b> 29	AST 11	<b>PF</b> 28	STL 6	<b>T0</b> 11	BLK 4	<b>PTS</b> 82
Data	0	14//		BAINI		ield Go			-Point			ee Thr			ebour		ACT	DE	CTI	TO	DLV	DTC
					_				5	50	_			_								



# 2001 Defensive Game-By-Game Statistics

**SCHEDULE** 

TABLE OF CONTENTS

2014 ROSTER

PLAYERS

Augustus

Brunson

Dantas

Liston

McCarville

L. Moore

M. Moore

Peters

A. Taylor

Whalen

White Wright

Additional Rights

ADMINISTRATION

MEDIA

2013 SEASON

2013 PLAYOFFS

**HISTORY** 

RECORDS

**PLAYOFFS** 

**PRESEASON** 

**OPPONENTS** 

**WNBA** 

	on Totals on Averages	i	32	6475 202.3	752 23.5	1927 60.2	.390	153 4.8	472 14.8	.324	499 15.6	624 19.5	.800	328 10.3	688 21.5	1016 31.8	511 16.0	719 22.5	259 8.1	470 14.7	126 3.9	2156 67.4
A13	@H0U	L	1	200	23	62	.371	9	20	.450	19	21	.905	11	26	37	13	16	12	13	4	74
A12	UTA	W	1	200	18	50	.360	1	9	.111	25	30	.833	6	29	35	10	28	8	25	4	62
A10	@SEA	W	1	200	18	62	.290	5	14	.357	10	15	.667	9	21	30	11	16	9	10	5	51
A8	@POR	W	1	200	20	62	.323	4	19	.211	14	18	.778	10	22	32	13	23	12	14	4	58
A7	@SAC	L	1	200	26	59	.441	1	8	.125	23	31	.742	15	24	39	19	28	10	20	5	76
A5	SAC	W	1	225	31	83	.373	7	19	.368	7	9	.778	13	21	34	23	26	11	16	4	76
A3	CHA	L	1	200	21	53	.396	9	21	.429	21	24	.875	10	21	31	14	23	4	12	4	72
A1	@PHO	W	1	200	22	61	.361	4	10	.400	15	17	.882	9	17	26	18	23	14	13	3	63
Jy20 Jy30	@LA	L	1	200	30	69	.435	5	o 17	.294	13	26 16	.813	0 14	21	35	17	23	9	10	5	78
Jy28	WAS @UTA	L	1	225	21	62	.339	2	24 8	.250	24	28	.857	20 8	28	36	10	30	6	17	1	68
Jy23 Jy27	HOU WAS	L	1	200	18 26	71	.300 .366	4 4	13 24	.308	11 6	19	.500	20	28 19	39	16 18	23	6 5	14	4	62
Jy21	@ORL	L	1	200 200	23 18	53 60	.434	5	18 13	.278 .308	20	24 19	.833 .579	9 19	29 28	38 47	18	24 20	8	22 16	8	71 51
Jy18	SEA	W	1	200	20	56	.357	2	15	.133	16	23	.696	11	21	32	17	22	9	13	4	58
Jy14	PHO	L	1	200	29	53	.547	2	6	.333	20	25	.800	7	19	26	18	21	12	21	2	80
Jy13	@NY	L	1	200	25	52	.481	5	11	.455	12	14	.857	2	17	19	19	17	12	14	3	67
Jy10	POR	W	1	200	18	53	.340	3	15	.200	13	16	.813	9	21	30	13	26	6	20	5	52
Jy8	@LA	L	1	225	35	82	.427	7	18	.389	23	28	.821	15	22	37	24	31	9	15	3	100
Jy6	NY	L	1	200	23	56	.411	8	16	.500	16	18	.889	2	20	22	19	27	10	10	2	70
Jy3	SAC	L	1	200	33	68	.485	14	21	.667	11	14	.786	13	26	39	20	20	9	14	5	91
Jy1	@CLE	L	1	200	21	54	.389	3	6	.500	7	8	.875	8	18	26	16	20	6	14	3	52
Jn30	HOU	L	1	200	20	51	.392	2	9	.222	17	22	.773	10	25	35	15	21	8	18	3	59
Jn28	SEA	W	1	200	23	55	.418	4	10	.400	9	10	.900	10	14	24	15	21	4	13	3	59
Jn25	@WAS	W	1	200	16	61	.262	4	14	.286	15	20	.750	14	18	32	11	19	10	15	4	51
Jn23	@UTA	L	1	200	30	55	.545	4	9	.444	23	26	.885	7	22	29	21	24	5	17	6	87
Jn22	MIA	w	1	200	24	66	.364	6	17	.353	3	4	.750	11	18	29	16	18	9	10	9	57
Jn17	@DET	W	1	200	23	64	.359	5	16	.313	12	16	.750	12	17	29	12	16	6	10	0	63
Jn16	@IND	Ī	1	200	22	58	.379	5	20	.250	18	24	.750	12	18	30	11	25	9	13	6	67
Jn12	IND	L	1	200	20	58	.345	2	16	.125	23	30	.767	12	24	36	13	24	3 4	14	4	65
Jn2 Jn9	PHO LA	L	1	200 200	31 22	63 55	.492 .400	7 8	16 20	.438 .400	20 10	21 11	.952 .909	6 5	20 28	26 33	22 16	25 18	9	12 14	5 4	89 62
M31	@POR	W	1	200	20	60	.333	2	17	.118	23	30	.767	9	14	23	13	21	5	11	2	65
Date	Opponent		G	MIN	FG	FGA	PCT	FG	FGA	PCT	FT	FTA	PCT	OFF	DEF	TOT	AST	PF	STL	T0	BLK	PTS
						ield Go			-Point			ee Thr			ebour							



# 2001 Day-By-Day

**SCHEDULE** 

TABLE OF CONTENTS

2014 ROSTER

PLAYERS

Augustus

Brunson

Dantas

Liston

McCarville

L. Moore

M. Moore

Peters

A. Taylor

Whalen

White Wright

Additional Rights

**ADMINISTRATION** 

**MEDIA** 

2013 SEASON

2013 PLAYOFFS

**HISTORY** 

**RECORDS** 

**PLAYOFFS** 

**PRESEASON** 

**OPPONENTS** 

**WNBA** 

Date	Орр	Score	Home	Road	Total	High Scoring	High Rebounds	High Assists	Opponent Scoring	Atten.
May 31	@POR	W 82-65	0-0	1-0	1-0	Smith-31	Pride-7	Harrower-3	Stiles-17	10,315
Jun 2	PH0	L 80-89	0-1	1-0	1-1	Smith-22	Lennox-8	Paye-8	Pettis-2	10,040
Jun 9	LA	L 60-62	0-2	1-0	1-2	Smith-24	Lennox-11	Paye/Smith-4	Leslie-17	10,236
Jun 12	IND	L 60-65	0-3	1-0	1-3	Whiting/Smith-13	Whiting-Raymond-9	Harrower-4	R. Williams-15	6,351
Jun 16	@IND	L 65-67	0-3	1-1	1-4	Smith-22	Lennox-8	Paye-4	Malcolm-25	8,067
Jun 17	@DET	W 71-63	0-3	2-1	2-4	Smith-40	Lennox-10	Paye-4	Boyd-14	5,076
Jun 22	MIA	W 63-57	1-3	2-1	3-4	Smith-26	Buescher-9	Paye-6	Brondello-13	6,428
Jun 23	@UTA	L 80-87	1-3	2-2	3-5	Smith-27	Abrosimova-8	Paye-4	Starbird-21	5,938
Jun 25	@WAS	W 55-51	1-3	3-2	4-5	Smith-22	Abrosimova-10	Paye/Stires-3	Holdsclaw-23	13,823
Jun 28	SEA	W 68-59	2-3	3-2	5-5	Smith-26	Abrosimova-9	Paye-8	Vodichkova-14	7,505
Jun 30	HOU	L 52-59	2-4	3-2	5-6	Smith-18	Abros./Paye-5	Paye-5	Thompson-17	8,756
Jul 1	@CLE	L 47-52	2-4	3-3	5-7	Smith-17	Buescher/Paye-6	Buescher-4	Jones-13	7,045
Jul 3	SAC	L 52-91	2-5	3-3	5-8	Smith-18	Martin/Pride-5	Buescher-4	Holland-Corn-25	5,168
Jul 6	NY	L 57-70	2-6	3-3	5-9	Smith-27	Martin-7	Paye-4	Phillips-20	7,031
Jul 8	@LA	L 95-100 (	OT) 2-6	3-4	5-10	Smith-46	3 Tied-5	Smith-4	Leslie-32	7,658
Jul 10	POR	W 73-52	3-6	3-4	6-10	Smith-28	Abros./Buescher-7	3 Tied-4	Crawley-15	5,387
Jul 13	@NY	L 64-67	3-6	3-5	6-11	Smith-23	Martin-9	Schweitzer-4	Weatherspoon-14	15,770
Jul 14	PH0	L 67-80	3-7	3-5	6-12	Smith-27	Abrosimova-6	Paye-5	Stepanova-19	6,373
Jul 18	SEA	W 68-58	4-7	3-5	7-12	Abrosimova-21	4 Tied-5	Smith-8	Jackson-21	5,627
Jul 21	@ORL	L 49-71	4-7	3-6	7-13	Abrosimova-27	Pride-7	3 Tied-2	Sales-15	7,574
Jul 23	HOU	L 46-51	4-8	3-6	7-14	Abrosimova-20	Abrosimova-11	Abros./Buescher-4	Thompson-24	7,352
Jul 27	WAS	L 60-62	4-9	3-6	7-15	Smith-22	Buescher/Pride-8	Buescher-3	Holdsclaw-22	8,979
Jul 28	@UTA	L 60-68 (0	T) 4-9	3-7	7-16	Smith-30	Abros./Buescher-9	Abros./Smith-2	Ferdinand-17	7,808
Jul 30	@LA	L 69-78	4-9	3-8	7-17	Abrosimova-27	Abrosimova-10	3 Tied-4	Leslie-28	8,637
Aug 1	@PH0	W 68-63	4-9	4-8	8-17	Smith-36	Pride-7	Abros./Paye-4	Gillom/Stepan15	8,927
Aug 3	CHA	L 64-72	4-10	4-8	8-18	Smith-21	Burse-5	Abrosimova-4	Staley/Stinson-16	7,494
Aug 5	SAC	W 79-76 (0	OT) 5-10	4-8	9-18	Abrosimova-21	Abrosimova-15	Schweitzer-6	Penicheiro-17	7,391
Aug 7	@SAC	L 59-76	5-10	4-9	9-19	Abrosimova-16	Abros./Pride-7	Abrosimova-3	Griffith-27	9,094
Aug 8	@POR	W 70-58	5-10	5-9	10-19	Smith-27	Abros./Smith-10	Paye-4	Stiles-14	8,315
Aug 10	@SEA	W 65-51	5-10	6-9	11-19	Smith-22	Abrosimova-13	Abros./Pride-4	Jackson-13	7,823
Aug 12	UTA	W 69-62	6-10	6-9	12-19	Lennox-18	Abrosimova-12	Smith-5	Williams-18	10,489
Aug 13	@H0U	L 60-74	6-10	6-10	12-20	Smith-29	Schweitzer-6	Abrosimova-3	Arcain-17	10,516



# 2001 Season Summary -

	RECORD	HOME	ROAD	OT.
OVERALL	12-20	6-10	6-10	1-2
<b>EASTERN</b>	3-8	1-4	2-4	0-0
WESTERN	9-12	5-6	4-6	1-2

**SCHEDULE** 

TABLE OF CONTENTS

2014 ROSTER

**PLAYERS** 

Augustus

Brunson

**Dantas** 

Liston

McCarville

L. Moore

M. Moore

Peters

A. Taylor Whalen

White

Wright

Additional Rights

**ADMINISTRATION** 

**MEDIA** 

2013 SEASON

2013 PLAYOFFS

### **HISTORY**

**RECORDS** 

**PLAYOFFS** 

**PRESEASON** 

**OPPONENTS** 

**WNBA** 

TEAM	WINNING	&	LOSING	STREAKS:
------	---------	---	--------	----------

	OVERALL	HOME	ROAD
	Loss-1	Win-2	Loss-1
Long:	Win-3	Win-2	Win-2
	Loss-5	Loss-3	Loss-6
Last:	Win: 08/12 vs. UTA 69-62	Win: 08/12 vs. UTA 69-62	Win: 08/10 @ SEA 65-51
	Loss: 08/13 @ HOU 60-74	Loss: 08/03 vs. CHA 64-72	Loss: 08/13 @ HOU 60-74

MONTH	W/L	OFFENSE	vs. OPP	HOME ATTENDANCE
May	1-0	70+ 5-3	.500+ 6-12	16 Games
June	4-6	70< 7-17	.500< 5-8	120,607 Total
July	2-11	DEFENSE		7,538 Average
Aug.	5-3	70+ 1-11		10,489 High
		70< 11-9		

MARGINS	1	2	3	4	5	6	7	8	9	10	11	12	13	14	15	16	17	18	19	20	21	22	23	24	25	26	27	28	29	30+
WON BY:			1	1	1	1	1	1	1	1		1		1			1				1									
LOST BY:		3	1		4		2	2	2				2	1			1					1								1

At Start 0	f:	<b>OVERALL</b>	HOME	ROAD	ROAD	FG%	OVERALL	HOME-ROAD
					-44%	8-20	4-10	4-10
2nd Half	Ahead:	10-3	5-1	5-2	45-49%	3-0	1-0	2-0
	Behind:	0-17	0-9	0-6	50-54%	1-0	1-0	0-0
	Tied:	2-0	1-0	1-0	55-59%	0-0	0-0	0-0
					+60%	0-0	0-0	0-0





TABLE OF CONTENTS

2014 ROSTER

PLAYERS

Augustus

Brunson

**Dantas** 

Liston McCarville

L. Moore

M. Moore

Peters

A. Taylor

Whalen

White Wright

Additional Rights

**ADMINISTRATION** 

MEDIA

2013 SEASON

2013 PLAYOFFS

### **HISTORY**

**RECORDS** 


**PLAYOFFS** 

**PRESEASON** 

**OPPONENTS** 

**WNBA** 

COMMUNITY



No.	Player	Pos	Ht	Wt	Birthdate	College	Yrs
12	Angela Aycock	F	6-2	161	02/28/73	Kansas '95	2
25	Marla Brumfield	G	5-8	133	06/06/78	Rice '00	R
4	Grace Daley	G	5-6	147	06/26/78	Tulane '00	R
40	Keitha Dickerson	F	5-11	165	04/20/78	Texas Tech '00	R
24	Kristin Folkl	F	6-2	195	12/19/75	Stanford '98	1
22	Betty Lennox	G	5-8	145	12/04/76	Louisiana Tech '00	R
5	Andrea Lloyd Curry	С	6-2	175	09/02/65	Texas '87	1
13	Maylana Martin	F	6-2	174	04/17/78	UCLA '00	R
14	Kate Paye	G	5-8	150	03/06/74	Stanford '95	R
44	Angie Potthoff	F	6-2	197	06/12/74	Penn State '97	1
30	Katie Smith	G	5-11	175	06/04/74	Ohio State '96	1
3	Shanele Stires	F	5-11	208	05/21/72	Kansas St. '95	R
10	Sonja Tate	G	5-8	150	09/07/71	Arkansas State '93	1

**Head Coach:** Brian Agler (Wittenberg)

Assistant Coaches: Kelly Kramer (Okla. Baptist), Heidi VanDerveer (College of Charleston)

# 2001 Starting Lineups

Game #s	Forward	Forward	Center	Guard	Guard	Rec
1, 3-13, 17-18, 20	Smith	Dickerson	Folkl	Brumfield	Lennox	8-7
2	Smith	Lloyd Curry	Folkl	Brumfield	Lennox	0-1
14	Smith	Lloyd Curry	Folkl	Daley	Lennox	1-0
15	Smith	Martin	Folkl	Daley	Lennox	1-0
16	Smith	Dickerson	Folkl	Daley	Lennox	0-1
19	Smith	Dickerson	Folkl	Brumfield	Daley	0-1
21-32	Smith	Dickerson	Martin	Paye	Lennox	5-7



## 2000 Final Statistics -

				F	ield Goa	als	3-	Point F	G	Fr	ree Thi	ows	R	eboun	ds								
PLAYER	G	GS	MIN	FG	FGA	PCT	FG	FGA	PCT	FT	FTA	PCT	<b>OFF</b>	DEF	TOT	AST	PF	DQ	STL	TO	BLK	PTS	AVG
Smith	32	32	1193	203	482	.421	88	232	.379	152	175	.869	28	65	93	90	71	0	44	76	7	646	20.2
Lennox	32	31	984	201	471	.427	55	139	.396	84	105	.800	53	125	178	82	112	4	53	97	9	541	16.9
Folkl	32	20	845	86	191	.450	4	19	.211	66	94	.702	38	116	154	67	80	1	23	50	22	242	7.6
Daley	30	4	577	57	147	.388	17	56	.304	42	65	.646	32	40	72	57	49	0	12	50	0	173	5.8
Lloyd Curry	14	2	333	26	68	.382	11	32	.344	12	17	.706	14	29	43	22	32	0	12	24	2	75	5.4
Dickerson	32	29	791	54	142	.380	0	2	.000	34	45	.756	31	110	141	59	107	4	37	70	2	142	4.4
Martin	30	13	456	54	118	.458	5	19	.263	19	32	.594	25	42	67	21	81	1	17	29	13	132	4.4
Brumfield	32	17	613	47	101	.465	1	9	.111	29	42	.690	22	38	60	42	70	1	22	40	2	124	3.9
Tate	8	0	94	10	22	.455	6	11	.545	1	2	.500	6	7	13	5	13	0	3	7	0	27	3.4
Paye	28	12	408	19	58	.328	12	41	.293	6	9	.667	3	27	30	38	49	0	8	28	6	56	2.0
Stires	21	0	117	13	29	.448	5	10	.500	4	6	.667	6	8	14	7	22	0	6	14	0	35	1.7
Aycock (TOT)	4	0	13	0	3	.000	0	2	.000	0	0		1	4	5	4	3	0	0	0	0	0	0.0
Aycock (MIN)	3	0	6	0	0		0	0		0	0		0	3	3	4	1	0	0	0	0	0	0.0
Potthoff	3	0	8	0	2	.000	0	1	.000	0	0		0	2	2	1	3	0	0	0	0	0	0.0
LYNX Opponents	32 32		6425 6425	770 755	1831 1758	.421 .429	204 164	571 481	.357 .341	449 514	592 702	.758 .732	258 300	612 677	870 977	495 472	690 707	11 8	237 275	497 547	63 130	2193 2188	68.5 68.4

ON	LYNX	225	37	25	14	26	5	88	200.8	27.2	15.5	7.41	15.5	1.97	68.5	32C	70C	29C	41	37C	25C	95
	Potthoff	3	1	1	0	0	0	0	2.7	0.7	0.3	0.00	0.0	0.00	0.0	5	10	3	6	8	5	13
-	Aycock (MIN)	3	3	2	0	0	0	0	2.0	1.0	1.3	0.00	0.0	0.00	0.0							
	Aycock (TOT)	7	3	2	0	0	0	0	3.3	1.3	1.0	0.00	0.0	0.00	0.0	OT	3T	4	4	3C	2C	4
·	Stires	16	3	2	2	2	0	9	5.6	0.7	0.3	0.29	0.7	0.00	1.7	4C	6C	2C	2C	3C	2C	9C
OFFS	Paye	33	5	5	2	3	4	9	14.6	1.1	1.4	0.29	1.0	0.21	2.0	3C	5C	2C	3C	5C	5C	9C
	Tate	26	5	2	1	2	0	13	11.8	1.6	0.6	0.38	0.9	0.00	3.4	5C	7C	1T	2T	5C	4	13C
SON	Brumfield	36	4	4	2	5	1	14	19.2	1.9	1.3	0.69	1.3	0.06	3.9	6C	7C	4T	6	4C	4C	14C
	Martin	36	7	4	4	4	3	14	15.2	2.2	0.7	0.57	1.0	0.43	4.4	6C	12C	6	8	7C	4C	14C
KATION	Dickerson	35	8	5	3	9	1	15	24.7	4.4	1.8	1.16	2.2	0.06	4.4	7C	12C	5C	8	8C	5C	15C
RATION	Lloyd Curry	35	6	4	3	4	1	11	23.8	3.1	1.6	0.86	1.7	0.14	5.4	4C	8C	4C	4C	6C	4C	11C
ıts	Daley	37	8	7	3	6	0	17	19.2	2.4	1.9	0.40	1.7	0.00	5.8	6C	10T	9	14	8C	7C	17T
	Folkl	36	12	6	2	4	4	20	26.4	4.8	2.1	0.72	1.6	0.69	7.6	7C	12T	10C	10C	12C	6C	20C
	Lennox	43	12	8	5	11	2	31	30.8	5.6	2.6	1.66	3.0	0.28	16.9	11C	22C	7C	10C	12C	8C	31C
	Smith	44	7	6	4	6	2	34	37.3	2.9	2.8	1.38	2.4	0.22	20.2	10T	21C	14C	16C	7C	6C	34C
	PLAYER	MIN	REB	<b>AST</b>	ST	TO	BL	PTS	MIN	REB	AST	STL	TO	BLK	PTS	FG	FGA	FT	FTA	REB	<b>AST</b>	PTS
			Sir	igle-G	ame	High	s				Avei	rage Pe	er Gam	e		Care	er Hig	hs (C=	Set, T	=Tied 1	his Se	ason)

200.8

30.5 14.8 8.59 17.1 4.06

68.4

64C 31C

37C

SCHEDULE

TABLE OF CONTENTS

2014 ROSTER

**PLAYERS** 

Augustus

Brunson

Dantas

Liston

McCarville

L. Moore

M. Moore

Peters

A. Taylor Whalen

White

Wright

**Additional Rights** 

**ADMINISTRATIO** 

**MEDIA** 

2013 SEASO

2013 PLAYOFF

### HISTORY

RECORDS

**PLAYOFFS** 

PRESEASON

OPPONENTS

**OPPONENTS** 

225

43

22 19

9 85

**WNBA** 

**COMMUNITY** 

47 22C 85C



# 2000 Offensive Game-By-Game Statistics -

**SCHEDULE** 

TABLE OF CONTENTS

2014 ROSTER

PLAYERS

Augustus

Brunson

Dantas

Liston

McCarville

L. Moore
M. Moore

Peters

A. Taylor

Whalen

White

Wright
Additional Rights

ADMINISTRATION

MEDIA

2013 SEASON

2013 PLAYOFFS

**HISTORY** 

RECORDS

**PLAYOFFS** 

**PRESEASON** 

**OPPONENTS** 

**WNBA** 

					F	ield Go	als	.3	-Point	FG	Fr	ee Th	rows	Re	ebour	nds						
Date	Opponent	W/L	G	MIN	FG	FGA	PCT	FG	FGA	PCT	FT	FTA	PCT	OFF	DEF	TOT	AST	PF	STL	TO	BLK	PTS
M31	CLE	W	1	200	22	44	.500	6	11	.545	23	33	.697	8	17	25	15	21	11	12	0	73
Jn1	@UTA	L	1	200	24	57	.421	6	20	.300	20	26	.769	7	15	22	12	30	6	14	2	74
Jn3	LA	L	1	200	23	56	.411	7	18	.389	22	27	.815	8	23	31	11	18	5	16	0	75
Jn5	DET	W	1	200	30	62	.484	6	12	.500	22	25	.880	12	24	36	18	21	8	22	5	88
Jn8	@ORL	W	1	200	25	58	.431	8	24	.333	13	16	.813	9	20	29	14	22	6	12	3	71
Jn10	@MIA	W	1	200	19	52	.365	6	15	.400	22	29	.759	6	20	26	8	23	7	14	2	66
Jn15	ORL	W	1	200	22	63	.349	6	18	.333	22	23	.957	13	17	30	6	18	14	13	0	72
Jn17	@PHO	W	1	200	25	63	.397	9	26	.346	10	12	.833	13	20	33	18	19	6	15	1	69
Jn18	@H0U	L	1	200	24	65	.369	9	24	.375	9	12	.750	9	17	26	14	20	5	10	2	66
Jn20	PH0	L	1	200	22	57	.386	6	21	.286	5	6	.833	8	15	23	17	15	7	18	0	55
Jn22	UTA	W	1	200	31	68	.456	8	19	.421	16	19	.842	12	25	37	21	27	11	15	1	86
Jn24	@CLE	W	1	225	19	54	.352	8	22	.364	14	18	.778	8	20	28	13	25	12	21	2	60
Jn28	@SAC	L	1	200	30	70	.429	4	22	.182	10	15	.667	11	15	26	14	19	7	10	5	74
Jn30	@SEA	W	1	200	23	47	.489	8	20	.400	11	13	.846	5	18	23	17	22	7	18	4	65
Jy2	POR	W	1	200	24	55	.436	6	16	.375	27	36	.750	9	14	23	16	26	13	15	2	81
Jy5	SEA	L	1	200	22	56	.393	3	9	.333	13	20	.650	6	17	23	16	22	7	16	3	60
Jy7	NY	L	1	200	27	62	.435	6	20	.300	10	15	.667	10	24	34	19	20	5	16	1	70
Jy9	HOU	L	1	200	21	55	.382	7	19	.368	11	17	.647	9	18	27	16	14	7	15	0	60
Jy11	@PH0	L	1	200	19	56	.339	4	18	.222	12	17	.706	5	19	24	11	28	5	15	1	54
Jy14	@POR	L	1	200	23	52	.442	7	15	.467	1	5	.200	3	21	24	18	21	4	16	3	54
Jy15	@LA	L	1	200	22	60	.367	6	19	.316	7	10	.700	7	19	26	13	21	5	15	5	57
Jy20	@SAC	L	1	200	23	58	.397	4	15	.267	6	11	.545	5	21	26	17	16	7	17	2	56
Jy21	@SEA	L	1	200	22	51	.431	7	17	.412	10	11	.909	4	24	28	18	28	6	23	1	61
Jy23	POR	W	1	200	23	50	.460	5	15	.333	29	36	.806	8	18	26	11	19	7	21	3	80
Jy28	MIA	W	1	200	23	52	.442	8	11	.727	14	19	.737	6	24	30	19	18	8	14	3	68
Jy29	@WAS	W	1	200	28	58	.483	10	18	.556	21	30	.700	10	18	28	19	26	5	13	2	87
Jy31	LA	L	1	200	25	65	.385	4	13	.308	12	20	.600	10	21	31	16	23	10	18	2	66
A2	UTA	L	1	200	22	53	.415	6	17	.353	12	18	.667	4	18	22	11	25	9	13	1	62
A4	SAC	L	1	200	26	56	.464	5	17	.294	6	8	.750	7	16	23	17	21	7	14	2	63
A6	IND	W	1	200	32	64	.500	6	19	.316	10	12	.833	10	19	29	25	19	5	11	3	80
A8	@CHA	W	1	200	26	54 50	.481	6	19	.316	18	22	.818	5	20	25	21	19	3	9	1	76
A9	@H0U	L	1	200	23	58	.397	7	22	.318	11	11	1.000	11	15	26	14	24	12	26	1	64
	on Totals on Averages		32	6425 200.8	770 24.1	1831 57.2	.421	204 6.4	571 17.8	.357	449 14.0	592 18.5	.758	258 8.1	612 19.1		495 15.5	690 21.6	237 7.4	497 15.5	63 2.0	2193 68.5



# 2000 Defensive Game-By-Game Statistics -

**SCHEDULE** 

TABLE OF CONTENTS

2014 ROSTER

PLAYERS

Augustus

Brunson

Dantas

Liston

McCarville

L. Moore

M. Moore

Peters

A. Taylor

Whalen

White Wright

Additional Rights

**ADMINISTRATION** 

MEDIA

2013 SEASON

2013 PLAYOFFS

**HISTORY** 

RECORDS

**PLAYOFFS** 

**PRESEASON** 

**OPPONENTS** 

**WNBA** 

					F	ield Go	als	3	-Point	FG	Fr	ee Thi	rows	Re	ebour	nds						
Date	Opponent	W/L	G	MIN	FG	FGA	PCT	FG	FGA	PCT	FT	FTA	PCT	0FF	DEF	TOT	AST	PF	STL	TO	BLK	PTS
M31	CLE	W	1	200	24	54	.444	6	19	.316	8	12	.667	7	12	19	14	27	8	16	0	62
Jn1	@UTA	L	1	200	24	52	.462	4	12	.333	31	37	.838	9	23	32	12	29	7	18	9	83
Jn3	LA	L	1	200	29	60	.483	7	15	.467	17	23	.739	9	21	30	18	29	8	13	5	82
Jn5	DET	W	1	200	22	60	.367	6	15	.400	18	23	.783	8	16	24	14	27	10	20	3	68
Jn8	@0RL	W	1	200	19	59	.322	4	18	.222	15	22	.682	15	15	30	10	19	8	15	1	57
Jn10	@MIA	W	1	200	19	53	.358	4	13	.308	13	22	.591	8	24	32	7	34	9	20	0	55
Jn15	ORL	W	1	200	25	54	.463	7	16	.438	9	11	.818	11	26	37	11	24	5	24	4	66
Jn17	@PHO	W	1	200	22	57	.386	4	19	.211	14	16	.875	9	19	28	13	20	11	13	4	62
Jn18	@H0U	L	1	200	28	57	.491	7	14	.500	15	16	.938	7	29	36	17	19	6	15	5	78
Jn20	PH0	L	1	200	28	52	.538	7	15	.467	11	14	.786	6	22	28	19	9	10	15	5	74
Jn22	UTA	W	1	200	21	54	.389	1	10	.100	21	31	.677	9	21	30	13	26	7	23	5	64
Jn24	@CLE	W	1	225	19	51	.373	5	14	.357	14	15	.933	6	21	27	12	25	6	23	3	57
Jn28	@SAC	L	1	200	32	64	.500	7	17	.412	11	17	.647	12	22	34	22	17	6	17	6	82
Jn30	@SEA	W	1	200	15	44	.341	4	12	.333	19	28	.679	13	12	25	8	23	7	19	3	53
Jy2	POR	W	1	200	24	50	.480	6	16	.375	21	27	.778	10	20	30	16	35	7	28	1	75
Jy5	SEA	L	1	200	24	54	.444	2	10	.200	17	26	.654	8	25	33	14	24	8	19	6	67
Jy7	NY	L	1	200	26	59	.441	6	13	.462	18	22	.818	8	22	30	19	18	11	12	3	76
Jy9	HOU	L	1	200	25	50	.500	5	16	.313	15	15	1.000	5	23	28	13	19	7	16	4	70
Jy11	@PHO	L	1	200	19	46	.413	2	10	.200	24	31	.774	7	21	28	12	25	11	18	5	64
Jy14	@POR	L	1	200	25	57	.439	6	18	.333	9	18	.500	8	21	29	17	14	6	11	3	65
Jy15	@LA	L	1	200	20	59	.339	2	11	.182	16	16	1.000	14	21	35	15	22	8	17	9	58
Jy20	@SAC	L	1	200	25	63	.397	7	21	.333	16	22	.727	15	28	43	19	15	12	15	9	73
Jy21 Jy23	@SEA POR	L W	1	200 200	22 23	43 57	.512 .404	9 5	13 20	.692 .250	14 12	34 15	.412 .800	5	20 18	25 27	16 14	14 30	15 15	15 23	2	67 63
Jy23 Jy28	MIA	W	1	200	23 18	57 56	.321	2	20 11	.250	6	13	.462	9	20	28	9	19	10	23 15	5	63 44
Jy26 Jy29	@WAS	W	1	200	29	56	.518	4	12	.333	23	35	.657	10	22	32	17	25	6	13	7	85
Jy31	₩WA3 LA	VV L	1	200	29	55	.382	6	17	.353	25 25	31	.806	5	30	35	17	23	9	18	5	73
A2	UTA	Ĺ	1	200	22	54	.407	9	14	.643	19	23	.826	11	24	35	16	23	6	19	3	73 72
A4	SAC	Ĺ	1	200	28	60	.467	5	18	.278	13	21	.619	16	20	36	21	12	10	12	5	74
A6	IND	W	1	200	30	63	.476	9	22	.409	6	13	.462	11	19	30	16	22	4	11	3	75
A8	@CHA	W	1	200	22	52	.423	5	15	.333	18	22	.818	9	21	30	15	25	3	15	3	67
A9	@HOU	L	1	200	25	53	.472	1	15	.067	26	31	.839	12	19	31	16	14	19	20	2	77
	on Totals	_	32	6425	755	1758	.429	164	481	.341	514	702	.732	300			472		275	548	130	2188
	on Totals on Averages	;	32	200.8	23.6	54.9	.429	5.1	481 15.0	.341	16.1	702 21.9	./32	300 9.4	677 21.2	977 30.5	14.8	707 22.1		548 17.1	4.1	68.4





TABLE OF CONTENTS

2014 ROSTER

PLAYERS

Augustus

Brunson

Dantas

Liston

McCarville

L. Moore
M. Moore

Peters

A. Taylor

Whalen

White Wright

Additional Rights

**ADMINISTRATION** 

MEDIA

2013 SEASON

2013 PLAYOFFS

**HISTORY** 

**RECORDS** 

**PLAYOFFS** 

**PRESEASON** 

**OPPONENTS** 

**WNBA** 

Date	Орр	Score H	lome	Road	Total	High Scoring	High Rebounds	High Assists	Opponent Scoring	Atten.
May 31	CLE	W 73-62	1-0	0-0	1-0	Smith-32	Smith-7	3 Tied-3	Nemcova-20	6,948
Jun 1	@UTA	L 74-83	1-0	0-1	1-1	Folkl-20	Folkl-8	Dickerson-3	Williams-18	6,488
Jun 3	LA	L 75-82	1-1	0-1	1-2	Smith-33	Lennox-10	Dickerson/Smith-3	Leslie-21	9,381
Jun 5	DET	W 88-68	2-1	0-1	2-2	Folkl-19	Folkl-12	Folkl-5	Palmer-15	5,816
Jun 8	@0RL	W 71-57	2-1	1-1	3-2	Lennox-24	Lennox-7	Lloyd Curry/Smith-3	McWilliams-18	5,731
Jun 10	@MIA	W 66-55	2-1	2-1	4-2	Smith-28	Dickerson/Lennox-8	Dickerson/Smith-3	Sam-15	7,515
Jun 15	ORL	W 72-66	3-1	2-1	5-2	Lennox-25	Lennox-6	Lloyd Curry-2	Sales-23	7,189
Jun 17	@PHO	W 69-62	3-1	3-1	6-2	Smith-26	Folkl-8	Daley-4	Reed-22	10,498
Jun 18	@H0U	L 66-78	3-1	3-2	6-3	Smith-18	Lennox-5	Brumfield/Lennox-4	Cooper-25	11,315
Jun 20	PH0	L 55-74	3-2	3-2	6-4	Lennox-14	Folkl-6	Folkl-4	Pettis-22	6,461
Jun 22	UTA	W 86-64	4-2	3-2	7-4	Smith-21	Dickerson/Martin-7	Paye-5	Goodson-13	7,128
Jun 24	@CLE	W 60-57 (OT)	4-2	4-2	8-4	Lennox-28	Lloyd Curry-6	Smith-4	Nemcova-15	6,655
Jun 28	@SAC	L 74-82	4-2	4-3	8-5	Smith-22	Folkl-6	Smith-4	Holland-Corn-17	6,479
Jun 30	@SEA	W 65-53	4-2	5-3	9-5	Smith-19	Daley-8	Folkl/Lloyd Curry-4	Vodichkova-15	9,131
Jul 2	POR	W 81-75	5-2	5-3	10-5	Smith-32	Folkl-7	Lennox-6	Witherspoon-31	6,661
Jul 5	SEA	L 60-67	5-3	5-3	10-6	Dickerson/Folkl-15	Dickerson-7	Folkl-4	Threatt-24	6,264
Jul 7	NY	L 70-76	5-4	5-3	10-7	Lennox-20	Lennox-12	Dickerson/Smith-5	Phillips-26	7,467
Jul 9	HOU	L 60-70	5-5	5-3	10-8	Smith-18	Folkl-9	Folkl-6	Swoopes-19	8,440
Jul 11	@PHO	L 54-64	5-5	5-4	10-9	Smith-24	3 Tied-5	Daley-6	Harrison-22	9,674
Jul 14	@POR	L 54-65	5-5	5-5	10-10	Lennox-15	Lennox-12	Paye-4	Crawley-14	8,155
Jul 15	@LA	L 57-58	5-5	5-6	10-11	Lennox-21	3 Tied-5	Folkl/Smith-3	Leslie-24	6,071
Jul 20	@SAC	L 56-73	5-5	5-7	10-12	Smith-23	Lennox-9	Lennox-7	Bolton-Holifield-23	6,675
Jul 21	@SEA	L 61-67	5-5	5-8	10-13	Smith-20	Folkl-12	Smith-5	Campbell-17	9,246
Jul 23	POR	W 80-63	6-5	5-8	11-13	Lennox-26	Lennox-6	Smith-6	Thomas-14	6,379
Jul 28	MIA	W 68-44	7-5	5-8	12-13	Smith-25	Folkl-8	Daley/Lennox-4	Sam-8	8,622
Jul 29	@WAS	W 87-85	7-5	6-8	13-13	Lennox-31	Dickerson/Lennox-6	Daley-7	McCray-24	14,416
Jul 31	LA	L 66-73	7-6	6-8	13-14	Lennox-20	Folkl-8	Dickerson-5	Milton-18	7,313
Aug 2	UTA	L 62-72	7-7	6-8	13-15	Lennox-21	Dickerson/Martin-5	Lennox-3	Azzi-20	7,015
Aug 4	SAC	L 63-74	7-8	6-8	13-16	Smith-24	Dickerson-5	Dickerson/Martin-4	Griffith-24	6,910
Aug 6	IND	W 80-75	8-8	6-8	14-16	Lennox-27	Dickerson/Folkl-8	Lennox-8	R. Williams/Wolters-16	8,644
Aug 8	@CHA	W 76-67	8-8	7-8	15-16	Lennox-27	Dickerson/Lennox-6	Folkl-6	Stinson-15	8,068
Aug 9	@H0U	L 64-77	8-8	7-9	15-17	Smith-22	Lennox-8	Lennox-4	Thompson-25	12,423



# 2000 Season Summary —

**RECORD HOME** ROAD OT. **OVERALL** 7-9 1-0 15-17 8-8

**SCHEDULE** 

TABLE OF CONTENTS

2014 ROSTER

**PLAYERS** 

**Augustus** 

Brunson

Dantas

Liston

McCarville L. Moore

M. Moore Peters

A. Taylor

Whalen White

Wright

**Additional Rights** 

**ADMINISTRATION** 

**MEDIA** 

2013 SEASON

2013 PLAYOFFS

**HISTORY** 

**RECORDS** 

**PLAYOFFS** 

**PRESEASON** 

**OPPONENTS** 

**WNBA** 

**COMMUNITY** 

**TEAM WINNING & LOSING STREAKS:** 

OVERALL HOME **ROAD** Loss-1 Win-1 Loss-1 Long: Win-5 Win-2 Win-3 Loss-8 Loss-3 Loss-5

Win: 08/08 @ Cha 76-67 Last: Win: 08/06 vs Ind 80-75 Win: 08/08 @ Cha 76-67

Loss: 08/09 @ Hou 64-77 Loss: 08/04 vs. Sac 63-74

Loss: 08/09 @ Hou 64-77

**MONTH** W/L **OFFENSE** vs. OPP **HOME ATTENDANCE** June 8-5 70+ 10-4 .500+ 6-12 16 Games 4-9 70< 5-13 .500< 8-5 July 116,638 Total 2-3 **DEFENSE** 7,290 Average Aug. 70+ 7-24 9,381 High

70< 3-0

11 12 13 14 15 16 17 18 19 20 21 22 23 24 25 26 27 28 29

2 WON BY: 2 1 2 3 2 LOST BY: 1 1 3 1

At Start 0	f:	OVERALL	HOME	ROAD	ROAD	FG%	OVERALL	HOME-ROAD
					-44%	7-16	3-7	4-9
2nd Qtr	Ahead:	0-0	0-0	0-0	45-49%	6-1	3-1	3-0
	Behind:	0-0	0-0	0-0	50-54%	2-0	2-0	0-0
	Tied:	15-17	8-8	7-9	55-59%	0-0	0-0	0-0
3rd Qtr	Ahead	11-3	7-2	4-1	+60%	0-0	0-0	0-0

3rd Qtr	Ahead	11-3	7-2	4-1
	Behind	3-14	0-6	3-8
	Tied	1-0	1-0	0-0
4th Qtr	Ahead	11-3	7-2	4-1
	Behind	3-14	0-6	3-8
	Tied	1-0	1-0	0-0





TABLE OF CONTENTS

2014 ROSTER

PLAYERS

Augustus

Brunson

Dantas Liston

McCarville

L. Moore

M. Moore

Peters

A. Taylor Whalen

White

Wright

**Additional Rights** 

**ADMINISTRATION** 

**MEDIA** 

2013 SEASON

2013 PLAYOFFS

### **HISTORY**

**RECORDS** 


**PLAYOFFS** 

**PRESEASON** 

**OPPONENTS** 

**WNBA** 

COMMUNITY



No.	Player	Pos	Ht	Wt	Birthdate	College	Yrs
32	Adia Barnes	F	5-11	163	02/03/77	Arizona '98	1
13	Tonya Edwards	G	5-10	159	03/13/68	Tennessee '90	R
9	Trisha Fallon	F	6-3	165	07/23/72	Australia	R
24	Kristin Folkl	F	6-2	195	12/19/75	Stanford '98	R
35	Annie LaFleur	G	5-7	141	11/03/69	Australia	R
5	Andrea Lloyd Curry	F	6-2	175	09/02/65	Texas '87	R
44	Angie Potthoff	F	6-2	197	06/12/74	Penn State '97	R
3	Brandy Reed	F	6-1	160	02/17/77	Southern Mississippi '98	1
21	Charmin Smith	G	5-10	145	05/02/75	Stanford '97	R
14	Katie Smith	G	5-11	175	06/04/74	Ohio State '96	R
19	Sonja Tate	G	5-8	150	09/07/71	Arkansas State '93	R

**Head Coach:** Brian Agler (Wittenberg)

Assistant Coaches: Kelly Kramer (Okla. Baptist), Heidi VanDerveer (College of Charleston)

# 1999 Starting Lineups

Game #s	Forward	Forward	Center	Guard	Guard	Rec
1-3	Reed	Potthoff	Lloyd-Curry	Tate	Edwards	2-1
4, 19, 27-31	K.Smith	Potthoff	Lloyd-Curry	Tate	Edwards	3-4
5-11	K.Smith	Reed	Lloyd-Curry	Tate	Edwards	4-3
12-18, 20-26	Reed	Potthoff	Lloyd-Curry	K.Smith	Edwards	5-9
32	K.Smith	Potthoff	Folkl	Tate	Edwards	1-0



TABLE OF CONTENTS

**SCHEDULE** 

2014 ROSTER
PLAYERS
Augustus
Brunson
Dantas

Liston
McCarville
L. Moore
M. Moore
Peters
A. Taylor
Whalen
White
Wright
Additional Rights
ADMINISTRATION

MEDIA
2013 SEASON
2013 PLAYOFFS
HISTORY
RECORDS
PLAYOFFS
PRESEASON
OPPONENTS
WNBA
COMMUNITY

# 1999 Final Statistics

					ield Goa			-Point I			ree Th			ebour									
PLAYER	G	GS	MIN	FG	FGA	PCT	FG	FGA	PCT	FT	FTA	PCT	OFF	DEF	TOT	AST	PF	DQ	STL	TO	BLK	PTS	AVG
Reed	25	24	757	168	366	.459	13	38	.342	53	70	.757	55	151	64	57	90	0	29	63	17	402	16.1
Edwards	32	32	1031	165	462	.357	66	192	.344	79	98	.806	15	97	112	84	104	6	27	68	13	475	14.8
K. Smith	30	29	971	113	292	.387	52	136	.382	72	94	.766	42	46	88	60	106	3	19	55	10	350	11.7
Lloyd Curry	32	31	899	75	200	.375	30	90	.333	34	45	.756	38	100	138	91	92	1	30	62	12	214	6.7
Folkl	32	1	518	67	140	.479	2	14	.143	21	39	.538	41	75	116	23	68	0	14	23	12	157	4.9
Tate	32	18	828	52	147	.354	16	67	.239	23	30	.767	48	79	127	100	84	0	36	65	3	143	4.5
Potthoff	32	25	710	53	140	.379	3	18	.167	18	33	.545	26	59	85	37	84	0	24	35	5	127	4.0
Fallon	26	0	281	24	80	.300	6	17	.353	23	31	.742	9	13	22	22	30	1	11	16	6	77	3.0
LaFleur	25	0	333	23	66	.348	11	24	.458	2	8	.250	14	24	38	36	19	0	8	20	0	59	2.4
Barnes	19	0	91	7	23	.304	1	3	.333	6	12	.500	8	12	20	6	16	0	5	8	0	21	1.1
C. Smith	13	0	56	1	9	.111	0	4	.000	8	10	.800	2	7	9	2	10	0	1	5	0	10	8.0
LYNX	32		6475	748	1925	.389	200	603	.332	339	470	.721	298	608	906	525	670	11	204	437	78	2035	63.6
OPPONENTS	32		6475	749	1763	.425	137	458	.299	476	641	.743	296	732	1028	507	614	3	194	492	92	2111	66.0

!
!
-

		Sir	ngle-G	ame	Hiahs	s				Avei	rage Pe	er Gan	ne		Care	er Hia	hs (C=	Set. T	=Tied T	his Se	eason)
PLAYER	MIN	REB	AST	ST	TO	BL	PTS	MIN	REB	AST	STL	TO	BLK	PTS	FG	FGA	FT	FTA	REB	AST	PTS
Reed	38	13	6	3	7	3	28	30.3	6.0	2.6	1.16	2.5	0.68	16.1	12C	23C	9C	12C	13C	6C	28C
Edwards	39	8	8	3	7	2	25	32.2	3.5	2.6	0.84	2.1	0.41	14.8	10C	22C	9C	10C	8C	8C	25C
K. Smith	43	6	5	4	4	2	27	32.4	2.9	2.0	0.63	1.8	0.33	11.7	8C	17C	8C	9C	6C	5C	27C
Lloyd Curry	40	9	11	3	6	2	17	28.1	4.3	2.8	0.94	1.9	0.38	6.7	6C	12C	3C	4C	9C	11C	17C
Folkl	35	9	3	2	6	2	21	16.2	3.6	0.7	0.44	0.7	0.38	4.9	10C	13C	3C	6C	9C	3C	21C
Tate	49	8	7	6	6	1	19	25.9	4.0	3.1	1.13	2.0	0.09	4.5	6C	16C	5C	6C	8C	7C	19C
Potthoff	36	8	5	2	3	1	13	22.2	2.7	1.2	0.75	1.1	0.16	4.0	5C	10C	3C	6C	8C	5C	13C
Fallon	24	4	4	2	3	2	13	10.8	8.0	8.0	0.42	0.6	0.23	3.0	5C	8C	5C	8C	4C	4C	13C
LaFleur	32	5	7	2	3	0	9	13.3	1.5	1.4	0.32	8.0	0.00	2.4	4C	11C	1C	2C	5C	7C	9C
Barnes	20	5	2	2	2	0	9	4.8	1.1	0.3	0.26	0.4	0.00	1.1	9C	13C	4C	5C	6C	3C	24C
C. Smith	10	4	1	1	2	0	4	4.3	0.7	0.2	0.08	0.4	0.00	8.0	1C	2C	4C	4C	4C	1C	4C3
LYNX	250	41	23	15	24	6	86	202.3	28.3	16.4	6.38	13.7	2.44	63.6	32C	71C	28C	34C	41C	23C	86C
OPPONENTS	250	44	26	16	26	6	86	202.3	32.1	15.8	6.06	15.4	2.88	66.0	32C	67C	<b>22C</b>	28C	44C	26C	86C



# 1999 Offensive Game-By-Game Statistics

**SCHEDULE** 

TABLE OF CONTENTS

2014 ROSTER

PLAYERS

Augustus

Brunson

Dantas Liston

McCarville

L. Moore
M. Moore

Peters

A. Taylor

Whalen

White

Wright
Additional Rights

ADMINISTRATION

MEDIA

2013 SEASON

2013 PLAYOFFS

**HISTORY** 

RECORDS

**PLAYOFFS** 

**PRESEASON** 

**OPPONENTS** 

**WNBA** 

					F	ield Go	als	3	-Point	FG	Fr	ee Thi	rows	Re	ebour	nds						
Date	Opponent	W/L	G	MIN	FG	FGA	PCT	FG	FGA	PCT	FT	FTA	PCT	<b>OFF</b>	DEF	TOT	<b>AST</b>	PF	STL	TO	BLK	PTS
Jn12	DET	W	1	200	30	62	.484	4	8	.500	4	7	.571	7	28	35	22	20	11	16	4	68
Jn14	UTA	W	1	200	26	61	.426	5	13	.385	21	26	.808	8	25	33	23	24	9	9	1	78
Jn19	HOU	L	1	200	22	61	.361	2	13	.154	9	13	.692	11	20	31	10	22	4	14	2	55
Jn22	@SAC	L	1	200	21	57	.368	8	22	.364	12	22	.545	6	20	26	16	19	6	18	2	62
Jn24	@LA	W	1	200	27	53	.509	4	10	.400	28	33	.848	5	18	23	20	25	3	10	1	86
Jn26	@UTA	W	1	200	26	62	.419	14	28	.500	6	11	.545	10	16	26	19	22	7	13	4	72
Jn29	SAC	L	1	200	27	71	.380	11	25	.440	7	8	.875	8	15	23	18	22	6	12	5	72
Jy1	LA	L	1	250	26	71	.366	7	20	.350	18	26	.692	12	29	41	18	27	7	18	4	77
Jy3	PH0	W	1	200	20	60	.333	4	14	.286	12	15	.800	13	22	35	13	15	4	8	2	56
Jy6	@H0U	L	1	200	22	71	.310	6	25	.240	4	8	.500	12	15	27	14	21	8	14	0	54
Jy7	@ORL	W	1	200	26	62	.419	9	21	.429	10	15	.667	9	16	25	18	21	10	13	1	71
Jy11	@NY	W	1	200	22	51	.431	5	12	.417	9	14	.643	8	13	21	14	15	6	17	1	58
Jy12	@CLE	L	1	200	20	67	.299	9	27	.333	6	8	.750	10	18	28	16	21	8	10	6	55
Jy17	NY	W	1	200	22	51	.431	5	18	.278	11	14	.786	8	26	34	15	17	6	19	2	60
Jy19	SAC	W	1	200	30	65	.462	6	19	.316	10	12	.833	13	16	29	22	23	6	18	1	76
Jy21	@CHA	W	1	200	27	56	.482	7	17	.412	15	21	.714	7	16	23	22	24	0	6	4	76
Jy23	WAS	L	1	200	21	64	.328	3	18	.167	10	13	.769	11	21	32	14	23	5	9	2	55
Jy25	HOU	L	1	200	24	68	.353	5	23	.217	4	5	.800	12	13	25	17	18	9	11	1	57
Jy27	@SAC	W	1	200	24	59	.407	7	22	.318	6	7	.857	8	15	23	15	23	5	14	4	61
Jy29	@PH0	L	1	200	18	60	.300	8	24	.333	2	4	.500	13	18	31	14	22	5	24	1	46
Jy31	CHA	L	1	200	18	66	.273	6	26	.231	10	15	.667	11	24	35	14	17	5	7	2	52
A2	PH0	W	1	200	22	43	.512	2	11	.182	27	34	.794	5	29	34	18	21	7	18	2	73
A4	@DET	L	1	200	23	53	.434	3	12	.250	7	13	.538	7	24	31	14	22	6	18	2	56
A6	LA	L	1	200	22	55	.400	9	13	.692	6	6	1.000	2	18	20	18	15	5	14	2	59
Α7	@UTA	L	1	200	25	60	.417	6	20	.300	14	17	.824	5	18	23	14	23	5	13	2	70
A9	@PH0	L	1	200	21	57	.368	7	21	.333	6	7	.857	10	13	23	13	26	4	12	1	55
A11	UTA	W	1	200	26	56	.464	10	19	.526	21	29	.724	12	15	27	21	25	6	12	3	83
A14	@H0U	L	1	200	18	59	.305	3	22	.136	14	18	.778	13	16	29	11	19	3	15	2	53
A16	CLE	W	1	200	20	59	.339	6	23	.261	11	14	.786	6	13	19	13	18	15	10	5	57
A18	@LA	L	1	200	24	64	.375	4	17	.235	2	7	.286	11	21	32	16	22	8	15	4	54
A20	ORL	L	1	225	32	71	.451	10	28	.357	6	10	.600	13	19	32	22	19	8	15	3	80
A21	@WAS	W	1	200	16	50	.320	5	12	.417	11	18	.611	12	18	30	11	19	7	15	2	48
	on Totals on Averages		32	6475 202.3	748 23.4	1925 60.2	.389	200 6.3	603 18.8	.332	339 10.6	470 14.7	.721	298 9.3	608 19.0	906 28.3	525 16.4	670 20.9	204 6.4	437 13.7	78 2.4	2035 63.6



# 1999 Defensive Game-By-Game Statistics

**SCHEDULE** 

TABLE OF CONTENTS

2014 ROSTER

PLAYERS

Augustus

Brunson

Dantas

Liston

McCarville

L. Moore

M. Moore

Peters

A. Taylor

Whalen

White Wright

Additional Rights

**ADMINISTRATION** 

MEDIA

2013 SEASON

2013 PLAYOFFS

**HISTORY** 

RECORDS

**PLAYOFFS** 

**PRESEASON** 

**OPPONENTS** 

**WNBA** 

					F	ield Go	als	3	-Point	FG	Fr	ee Thi	rows	Re	ebour	nds						
Date	Opponent	W/L	G	MIN	FG	FGA	PCT	FG	FGA	PCT	FT	FTA	PCT	0FF	DEF	TOT	AST	PF	STL	TO	BLK	PTS
Jn12	DET	W	1	200	20	63	.317	4	16	.250	7	12	.583	11	22	33	14	18	8	16	2	51
Jn14	UTA	W	1	200	18	57	.316	2	15	.133	16	19	.842	9	23	32	9	28	5	18	5	54
Jn19	HOU	L	1	200	22	56	.393	4	16	.250	21	26	.808	11	22	33	14	18	10	12	3	69
Jn22	@SAC	L	1	200	31	64	.484	5	16	.313	12	18	.667	9	27	36	19	20	5	17	4	79
Jn24	@LA	W	1	200	25	62	.403	5	18	.278	18	22	.818	11	17	28	14	30	3	15	1	73
Jn26	@UTA	W	1	200	21	48	.438	3	11	.273	17	23	.739	6	27	33	17	21	5	19	5	62
Jn29	SAC	L	1	200	30	59	.508	10	21	.476	16	23	.696	9	31	40	21	14	6	16	3	86
Jy1	LA	L	1	250	27	67	.403	6	22	.273	21	28	.750	7	27	34	17	27	6	14	2	81
Jy3	PH0	W	1	200	17	62	.274	2	19	.105	11	17	.647	20	23	43	9	18	6	11	6	47
Jy6	@H0U	L	1	200	31	58	.534	5	15	.333	13	19	.684	11	25	36	20	15	6	16	3	80
Jy7	@ORL	W	1	200	21	45	.467	6	15	.400	18	23	.783	9	21	30	16	22	6	23	4	66
Jy11	@NY	W	1	200	21	51	.412	5	20	.250	9	9	1.000	7	15	22	16	15	8	16	2	56
Jy12	@CLE	L	1	200	23	52	.442	3	10	.300	18	24	.750	5	28	33	14	18	6	13	3	67
Jy17	NY	W	1	200	23	66	.348	5	16	.313	7	11	.636	10	18	28	15	15	7	11	4	58
Jy19	SAC	W	1	200	22	50	.440	6	16	.375	19	28	.679	11	16	27	16	22	10	21	2	69
Jy21	@CHA	W	1	200	22	52	.423	1	8	.125	22	26	.846	7	22	29	15	18	2	12	3	67
Jy23	WAS	L	1	200	22	48	.458	1	8	.125	15	24	.625	7	25	32	15	18	3	13	2	60
Jy25	HOU	L	1	200	21	45	.467	3	8	.375	17	21	.810	6	25	31	15	15	6	19	3	62
Jy27	@SAC	W	1	200	20	46	.435	4	15	.267	15	22	.682	7	18	25	10	17	5	14	3	59
Jy29	@PHO CHA	L	1	200 200	31 21	60 54	.517 .389	4	13 12	.308 .167	13 12	18 17	.722 .706	10	23 32	33 39	25	10	16 3	13 13	2	79 56
Jy31 A2	PHO	L	1	200	20	54 59	.339	2 5	17	.167	11	17	.706	7 7	32 18	39 25	18 16	17 25	ა 6	15	1	56
AZ A4	@DET	W	1	200	20	55	.364	5 4	9	.294 .444	15	21	.733 .714	8	17	25 25	7	14	7	11	1	59
A4 A6	LA	L	1	200	30	61	.492	6	20	.300	11	14	.714	10	29	39	23	19	6	15	1	77
A7	@UTA	Ĺ	1	200	32	63	.508	3	11	.273	13	17	.765	11	28	39	22	22	5	16	1	80
A9	@PHO	Ĺ	1	200	19	44	.432	4	11	.364	22	26	.846	10	24	34	14	16	2	13	2	64
A11	UTA	w	1	200	23	51	.451	5	14	.357	22	28	.786	10	16	26	16	29	4	13	4	73
A14	@H0U	Ľ	1	200	25	49	.510	4	15	.267	17	20	.850	7	21	28	16	23	6	16	3	71
A16	CLE	w	1	200	18	42	.429	4	7	.571	10	14	.714	9	20	29	14	18	4	26	5	50
A18	@LA	Ľ	1	200	26	62	.419	5	13	.385	15	24	.625	17	27	44	13	16	9	14	3	72
A20	ORL	Ĺ	1	225	31	62	.500	9	15	.600	12	16	.750	7	24	31	26	17	7	16	5	83
A21	@WAS	w	1	200	16	50	.320	2	16	.125	11	16	.688	10	21	31	11	19	6	15	3	45
			20																_		_	
	on Totals on Averages	;	32	6475 202.3	749 23.4	1763 55.1	.425	137 4.3	458 14.3	.299	476 14.9	641 20.0	.743	296 9.3	732 22.9	1028 32.1	507 15.8	614 19.2	194 6.1	492 15.4	92 2.9	2111 66.0





TABLE OF CONTENTS

2014 ROSTER

PLAYERS

Augustus

Brunson

Dantas

Liston

McCarville

L. Moore

M. Moore

Peters

A. Taylor

Whalen

White

Wright

Additional Rights

**ADMINISTRATION** 

**MEDIA** 

2013 SEASON

2013 PLAYOFFS

**HISTORY** 

**RECORDS** 

**PLAYOFFS** 

**PRESEASON** 

**OPPONENTS** 

**WNBA** 

Date	Орр	Score	Home	Road	Total	High Scoring	High Rebounds	High Assists	Opponent Scoring	Atten.
Jun 12	DET	W 68-51	1-0	0-0	1-0	Edwards-20	Folkl-6	Tate-7	Brondello-15	12,122
Jun 14	UTA	W 78-54	2-0	0-0	2-0	Reed-16	Folkl/Reed-7	Lloyd Curry-6	Williams-18	8,457
Jun 19	HOU	L 55-69	2-1	0-0	2-1	Edwards-19	Llovd Curry-8	Lloyd Curry-4	Cooper-22	11,056
Jun 22	@SAC	L 62-79	2-1	0-1	2-2	Lloyd Curry-17	Tate-8	Tate-4	Holland-Corn-15	5,038
Jun 24	@LA	W 86-73	2-1	1-1	3-2	Reed-28	Tate-6	Tate-5	Leslie-21	8,376
Jun 26	@UTA	W 72-62	2-1	2-1	4-2	Edwards-23	Tate-5	Reed-4	Dydek-19	5,705
Jun 29	SAC	L 72-86	2-2	2-1	4-3	K. Smith-21	Tate-6	Tate-5	Griffith-30	8,484
Jul 1	LA	L 77-81 (2 0		2-1	4-4	Reed-23	FolkI/Tate-8	Lloyd Curry-6	Grubin-20	8,536
Jul 3	PHO	W 56-47	3-3	2-1	5-4	Reed-14	Reed-8	Tate-4	Gillom-18	9,560
Jul 6	@HOU	L 54-80	3-3	2-2	5-5	Barnes-9	K. Smith-6	Tate-4	Cooper-21	9,808
Jul 7	@0RL	W 71-66	3-3	3-2	6-5	Edwards-22	Reed-7	Edwards-5	Sam-15	7,229
Jul 11	@NY	W 58-56	3-3	4-2	7-5	Reed-19	Reed-7	Reed-5	Robinson-13	12,975
Jul 12	@CLE	L 55-67	3-3	4-3	7-6	K. Smith-17	Reed-8	Tate/K. Smith-5	Jones-21	7,386
Jul 17	NY	W 60-58	4-3	4-3	8-6	Reed-20	Reed-8	Edwards/Reed-4	Johnson-17	10,290
Jul 19	SAC	W 76-69	5-3	4-3	9-6	Reed-22	Lloyd Curry-8	Reed-6	Griffith-22	9,233
Jul 21	@CHA	W 76-67	5-3	5-3	10-6	Reed-26	Reed/K. Smith-6	Lloyd Curry-11	Mapp-22	4,665
Jul 23	WAS	L 55-60	5-4	5-3	10-7	Reed-28	Reed/Tate-7	K. Smith-5	McCray-19	10,098
Jul 25	HOU	L 57-62	5-5	5-3	10-8	Edwards-25	Potthoff/Reed-4	Lloyd Curry-5	Cooper-20	11,399
Jul 27	@SAC	W 61-59	5-5	6-3	11-8	Edwards-17	Lloyd Curry-8	Edwards-8	Penicheiro-27	5,262
Jul 29	@PHO	L 46-79	5-5	6-4	11-9	Reed-12	Reed-9	Lloyd Curry-3	Gillom-22	12,120
Jul 31	CHA	L 52-56	5-6	6-4	11-10	Reed-21	Reed-13	Edwards-5	Stinson-17	12,690
Aug 2	PH0	W 73-56	6-6	6-4	12-10	Reed-17	Lloyd Curry-9	Tate-5	Askamp-12	9,374
Aug 4	@DET	L 56-59	6-6	6-5	12-11	Reed-19	Lloyd Curry-9	Tate-5	Brondello-21	8,253
Aug 6	LA	L 59-77	6-7	6-5	12-12	Edwards/K.Smith-13	Edwards-8	Potthoff/Reed-4	Leslie-29	11,097
Aug 7	@UTA	L 70-80	6-7	6-6	12-13	Reed-24	Lloyd Curry-6	Edwards-5	Dydek-19	7,583
Aug 9	@PH0	L 55-64	6-7	6-7	12-14	Edwards-18	Reed-6	Edwards-4	Gillom-15	11,964
Aug 11	UTA	W 83-73	7-7	6-7	13-14	K. Smith-27	Edwards-7	Lloyd Curry-6	Hlede-20	10,104
Aug 14	@H0U	L 53-71	7-7	6-8	13-15	Tate-15	Folkl-9	LaFleur/Tate-3	Cooper-17	13,859
Aug 16	CLE	W 57-50	8-7	6-8	14-15	K. Smith-15	Folkl-6	LaFleur/K.Smith-3	Nemcova-17	11,230
Aug 18	@LA	L 54-72	8-7	6-9	14-16	Folkl-15	Barnes/LaFleur-5	Tate-5	Feaster-16	8,943
Aug 20	ORL	L 80-83 (OT)	8-8	6-9	14-17	Folkl-21	Folkl-9	LaFleur-7	S. Johnson-20	14,171
Aug 21	@WAS	W 48-45	8-8	7-9	15-17	Edwards/K. Smith-17	Folkl-7	Edwards-4	McCray-19	19,839



# 1999 Season Summary

**RECORD HOME** ROAD OT. **OVERALL** 8-8 7-9 0-2 15-17

**SCHEDULE** 

TABLE OF CONTENTS

2014 ROSTER

**PLAYERS** 

Augustus

Brunson

**Dantas** Liston

McCarville

L. Moore

M. Moore Peters

A. Taylor

Whalen

White Wright

**Additional Rights** 

ADMINISTRATION

**MEDIA** 

2013 SEASON

2013 PLAYOFFS

**HISTORY** 

**RECORDS** 

**PLAYOFFS** 

**PRESEASON** 

**OPPONENTS** 

**WNBA** 

**COMMUNITY** 

**TEAM WINNING & LOSING STREAKS:** 

**OVERALL** HOME **ROAD** Win-1 Win-1 Loss-1 Long: Win-3 Win-3 Win-2

Loss-4 Loss-3 Loss-6 Last: Win: 08/21 @ Wash 48-45 Win: 08/16 vs./ Cle 57-50

Loss: 08/20 vs. Orl 80-83 Loss: 08/20 vs. Orl 80-83 Win: 08/21 @ Wash 48-45

Loss: 08/18 @ LA 54-72

MONTH	W/L	OFFENSE	vs. OPP	HOME ATTENDANCE
June	4-3	70+ 8-4	.500+ 8-10	16 Games
July	7-7	70< 7-13	.500< 6-7	167,901 Total
Aug.	4-7	DEFENSE		10,494 Average
		70+ 2-10		14,171 High
		70< 13-7		

11 12 13 14 15 16 17 18 19 20 21 22 23 24 25 26 27 28 29

1

1

WON BY: 2 2 2 2 1 1 3

2 LOST BY:

At Start 0	f:	<b>OVERALL</b>	HOME	ROAD	ROAD	FG%	OVERALL	HOME-ROAD
					-44%	9-16	4-7	5-9
2nd Qtr	Ahead:	0-0	0-0	0-0	45-49%	4-1	3-1	1-0
	Behind:	0-0	-0-0	0-0	50-54%	2-0	1-0	1-0
	Tied:	15-17	8-8	7-9	55-59%	0-0	0-0	0-0
3rd Qtr	Ahead	10-5	6-4	4-1	+60%	0-0	0-0	0-0

3rd Qtr	Ahead	10-5	6-4	4-1
	Behind	3-11	1-3	2-8
	Tied	2-1	1-1	1-0
4th Qtr	Ahead	10-5	6-4	4-1
	Behind	3-11	1-3	2-8
	Tied	2-1	1-1	1-0



TABLE OF CONTENTS

2014 ROSTER PLAYERS

Augustus

Brunson

Dantas

Liston McCarville

L. Moore

M. Moore

Peters

A. Taylor

Whalen White

Wright

**Additional Rights** 

**ADMINISTRATION** 

**MEDIA** 

2013 SEASON

2013 PLAYOFFS

### **HISTORY**

**RECORDS** 

**PLAYOFFS** 

**PRESEASON** 

**OPPONENTS** 

WNBA

**COMMUNITY** 

### All-Time Record vs. Eastern Conference

### Atlanta Dream

Date	W/L	Score	Site
06/03/08	W	85-81	Philips Arena
07/09/08	L	67-73	Target Center
06/30/09	W	91-85	Philips Arena
07/15/09	L	77-91	Target Center
07/01/10	L	58-76	Philips Arena
07/14/10	W	83-81	Target Center
06/17/11	W	96-85	Target Center
06/19/11	W	77-64	Philips Arena
08/25/12	W	84-74	Philips Arena
09/07/12	W	97-93 (2 OT)	Target Center
07/09/13	W	94-72	Target Center
08/20/13	L	75-88	Phillips Arena

All-Time Series: 8-4

**2008**: 1-1; **2009**: 1-1; **2010**: 1-1; **2011**: 2-0;

2012: 2-0; 2013: 1-1

### Chicago Sky

_			
Date	W/L	Score	Site
07/19/06	W	90-82	Target Center
07/28/06	L	65-79	UIC Pavilion
05/25/07	L	77-82	Target Center
06/03/07	L	72-78	UIC Pavilion
05/29/08	W	75-69	UIC Pavilion
07/01/08	L	71-73	Target Center
06/06/09	W	102-85	Target Center
08/15/09	L	76-79	UIC Pavilion
05/29/10	L	58-73	Target Center
08/07/10	W	87-82 (OT)	Allstate Arena
08/12/11	W	79-76	Allstate Arena
09/08/11	W	78-69	Target Center
06/23/12	W	79-67	Target Center
09/11/12	L	70-83	Allstate Arena
08/11/13	L	86-94 (OT)	Allstate Arena
09/14/13	W	79-66	Target Center

All-Time Series: 8-8

**2006**: 1-1; **2007**: 0-2; **2008**: 1-1; **2009**: 1-1; **2010**: 1-1; **2011**: 2-0; **2012**: 1-1; **2013**: 1-1

### Connecticut Sun

(1999-2002 as Orlando Miracle)

Date 07/07/99 08/20/99 08/08/00 06/15/00 07/11/01 06/29/02 07/10/03 07/23/03 07/23/03 07/23/03 07/33/03 07/33/06 06/22/06 06/22/06 06/22/06 06/22/06 06/08/08 06/10/08 08/07/09 08/27/10 08/05/10 08/05/11 08/05/11	W/L W W W W W W U W W U U W U U W U U W U W U U W U U W U U W U U W U U U U U U U U U U U U U	Score 71-66 80-83 (OT) 71-57 72-66 49-71 66-759 83-75 70-84 66-63 68-52 56-71 53-72 69-81 62-79 77-73 (OT) 79-84 77-78 66-75 99-84 98-98 99-105 111-103 (OT) 99-67 79-108	Site TD Waterhouse Centre Target Center TD Waterhouse Centre Target Center TD Waterhouse Centre Target Center Target Center Target Center Target Center Mohegan Sun Arena Mohegan Sun Arena Mohegan Sun Arena Target Center Mohegan Sun Arena Mohegan Sun Arena
			Mohegan Sun Arena
06/01/12	W	85-72	Mohegan Sun Arena
07/07/12	L	80-86	Target Center
06/01/13	W	90-74	Target Center
08/22/13	W	91-77	Mohegan Sun Arena

All-Time Series: 14-14

1999: 1-1; 2000: 2-0; 2001: 0-1; 2002: 1-0; 2003: 1-1; 2004: 2-0; 2005: 0-2; 2006: 0-2; 2007: 1-1; 2008: 0-2; 2009: 1-1; 2010: 1-1; 2011: 1-1; 2012: 1-1; 2013: 2-0



TABLE OF CONTENTS

2014 ROSTER

PLAYERS

Augustus

Brunson

Dantas

Liston McCarville

L. Moore

M. Moore

Peters

. \_ .

A. Taylor Whalen

White

Wright
Additional Rights

ADMINISTRATION

MEDIA

2013 SEASON

2013 PLAYOFFS

### **HISTORY**

**RECORDS** 

**PLAYOFFS** 

**PRESEASON** 

**OPPONENTS** 

**WNBA** 

**COMMUNITY** 

### All-Time Record vs. Eastern Conference

### Indiana Fever

Date	W/L	Score	Site
08/06/00	W	80-75	Target Center
06/12/01	L	60-65	Target Center
06/16/01	L	65-67	Conseco Fieldhouse
07/26/02	L	63-73	Conseco Fieldhouse
06/21/03	W	66-58	Target Center
07/26/03	W	70-65	Conseco Fieldhouse
07/08/04	L	56-58	Conseco Fieldhouse
09/03/04	L	61-69	Target Center
06/24/05	L	55-57	Conseco Fieldhouse
07/19/05	W	66-45	Target Center
06/02/06	W	92-87	Target Center
08/03/06	L	59-69	Conseco Fieldhouse
05/19/07	L	64-83	Conseco Fieldhouse
05/29/07	L	75-89	Target Center
07/24/08	W	84-80 (OT)	Conseco Fieldhouse
09/09.08	W	86-76	Target Center
06/07/09	W	96-74	Conseco Fieldhouse
08/13/09	L	81-91	Target Center
06/06/10	L	51-89	Target Center
08/22/10	W	83-79 (OT)	Conseco Fieldhouse
06/26/11	L	75-78	Target Center
07/15/11	W	80-70	Conesco Fieldhouse
09/14/12	W	66-64	Bankers Life Fieldhouse
09/17/12	W	86-79	Target Center
07/11/13	W	69-62	Bankers Life Fieldhouse
08/24/13	W	84-77	Target Center

All-Time Series: 14-12

**2000:** 1-0; **2001:** 0-2; **2002:** 0-1; **2003:** 2-0, **2004:** 0-2;

**2005:** 1-1; **2006:** 1-1; **2007:** 0-2; **2008:** 2-0; **2009:** 1-1; **2010:** 1-1; **2011:** 1-1; **2012:** 2-0; **2013:** 2-0

### **New York Liberty**

Date	W/L	Score	Site
07/11/99	W	58-56	Madison Square Garden
07/17/99	W	60-58	Target Center
07/07/00	Ľ	70-76	Target Center
07/06/01	ī	57-70	Target Center
07/13/01	ī	64-67	Madison Square Garden
08/06/02	W	52-49	Madison Square Garden
06/06/03	L VV	60-70	Target Center
05/30/03	i		
05/30/04	_	64-68	Target Center
	W	69-66	Madison Square Garden
07/15/05	W	64-60	Madison Square Garden
07/24/05	Ļ	47-59	Target Center
06/24/06	Ļ	83-93	Target Center
07/30/06	Ļ	69-78	Madison Square Garden
06/01/07	L	60-70	Target Center
08/02/07	Ļ	66-71	Madison Square Garden
06/14/08	L	76-77	Madison Square Garden
06/24/08	W	91-69	Target Center
06/23/09	W	69-57	Target Center
08/23/09	L	67-80	Madison Square Garden
06/22/10	W	75-68	Madison Square Garden
08/08/10	L	72-74	Target Center
09/02/11	L	62-78	Target Center
09/04/11	W	86-68	Prudential Center
05/22/12	W	80-62	Prudential Center
06/21/12	W	102-70	Target Center
08/18/13	W	88-57	Target Center
08/27/13	W	73-47	Prudential Center
00/2//10	**	10 71	i ruuoniiai Oonioi

All-Time Series: 13-14

**1999:** 2-0; **2000:** 0-1; **2001:** 0-2; **2002:** 1-0; **2003:** 0-1; **2004:** 1-1; **2005:** 1-1; **2006:** 0-2; **2007:** 0-2; **2008:** 1-1;

2009: 1-1; 2010: 1-1; 2011: 1-1; 2012: 2-0; 2013: 2-0

### Washington Mystics

Date	W/L	Score	Site
07/23/99	L	55-60	Target Center
08/21/99	W	48-45	MCĬ Center
07/29/00	W	87-85	MCI Center
06/25/01	W	55-51	MCI Center
07/27/01	L	60-62	Target Center
07/03/02	L	63-64	Target Center
06/29/03	W	59-50	MCI Center
05/28/04	W	73-62	Target Center
07/23/04	L	61-65	MCI Center
06/03/05	L	71-74	MCI Center
06/11/05	W	78-60	Target Center
05/27/06	L	75-90	Verizon Center
07/05/06	W	84-74	Target Center
07/10/07	L	83-91 (OT)	Verizon Center
07/20/07	L	87-91 (OT)	Target Center
08/30/08	W	92-78 ` ′	Targbet Center
09/14/08	W	96-70	Verizon Center
07/07/09	W	96-94 (OT)	Target Center
08/30/09	L	75-81 `´	Verizon Center
05/16/10	L	76-87	Target Center
08/13/10	L	58-61	Verizon Center
08/18/11	W	81-62	Verizon Center
08/30/11	W	73-56	Target Center
05/30/12	W	79-77	Verizon Center
08/17/12	W	98-69	Target Center
06/08/13	L	80-85	Verizon Center
08/08/13	L	75-79	Target Center

All-Time Series: 14-13

**1999:** 1-1; **2000:** 1-0; **2001:** 1-1; **2002:** 0-1;

**2003:** 1-0; **2004:** 1-1; **2005:** 1-1; **2006:** 1-1;

**2007:** 0-2; **2008:** 2-0; **2009:** 1-1; **2010:** 0-2;

**2011:** 2-0; **2012:** 2-0; **2013:** 0-2



## All-Time Record vs. Western Conference

### SCHEDULE

TABLE OF CONTENTS

2014 ROSTER

PLAYERS

Augustus

Brunson

Dantas

Liston

McCarville

L. Moore

M. Moore

Peters

A. Taylor

Whalen

White Wright

Additional Rights

ADMINISTRATION

MEDIA

2013 SEASON

2013 PLAYOFFS

### **HISTORY**

**RECORDS** 

**PLAYOFFS** 

**PRESEASON** 

**OPPONENTS** 

WNBA

\*\*\*\*\*

COMMUNITY

### Los Angeles Sparks

Los, angele	opan		
Date	W/L	Score	Site
06/24/99	W	86-73	Great Western Forum
07/01/99	Ë	77-81 (20T)	Target Center
08/06/99	Ļ	59-77	Target Center
08/18/99	L	54-72	Great Western Forum
06/03/00	L	75-82	Target Center
07/15/00	L	57-58	Great Western Forum
07/31/00	Ē	66-73	Target Center
06/09/01	Ĩ.	60-62	Target Center
07/08/01	Ļ	95-100 (OT)	STAPLES Center
07/30/01	L	69-78	STAPLES Center
06/08/02	L	72-76	Target Center
06/21/02	L	64-73	STAPLES Center
08/11/02	L	58-69	Target Center
05/28/03	Ē	80-83	Target Center
06/10/03	ī	75-76	
			STAPLES Center
08/14/03	Ļ	83-87	Target Center
08/21/03	L	65-88	STAPLES Center
06/11/04	L	55-69	STAPLES Center
06/27/04	L	67-83	Target Center
09/17/04	W	78-66	STAPLES Center
05/25/05	w	68-65	Target Center
06/18/05	Ľ	56-69	STAPLES Center
08/07/05	W	76-72	Target Center
08/23/05	L	63-74	STAPLES Center
05/31/06	W	114-71	Target Center
07/16/06	L	78-90	Target Center
08/13/06	L-	59-78	STAPLES Center
06/08/07	Ē	87-90	STAPLES Center
06/16/07	w	83-58	Target Center
07/27/07	W	85-76	Target Center
08/12/07	L	80-89	STAPLES Center
07/03/08	W	88-70	STAPLES Center
07/27/08	L	84-92 (OT)	Target Center
09/01/08	L	88-96	STAPLES Center
06/10/09	W	87-76	Target Center
07/28/09	Ë	70-76	Target Center
08/19/09	Ĺ	63-78	STAPLES Center
09/11/09	Ļ	61-90	STAPLES Center
06/13/10	Ļ	84-88	STAPLES Center
07/27/10	L	58-71	Target Center
08/12/10	L	77-78	Target Center
08/20/10	L	97-98	STAPLES Center
06/03/11	L	74-82	STAPLES Center
06/05/11	w	86-69	Target Center
07/26/11	w	85-72	Target Center
	W		
08/07/11		84-78	STAPLES Center
08/20/11	W	87-68	Target Center
05/24/12	W	92-84	Target Center
07/05/12	L	90-96	STAPLES Center
09/04/12	W	88-77	Target Center
09/20/12	Ë	72-92	STAPLES Center
06/21/13	Ĺ	59-87	STAPLES Center
06/28/13	w	88+64	Target Center
07/02/13	L	66-96	STAPLES Center
09/04/13	W	83-74	Target Center
09/12/13	L	84-85	STAPLES Center

#### All-Time Series: 14-12

**2000:** 1-0; **2001:** 0-2; **2002:** 0-1; **2003:** 2-0, **2004:** 0-2; **2005:** 1-1; **2006:** 1-1; **2007:** 0-2; **2008:** 2-0; **2009:** 1-1;

**2010:** 1-1; **2011:** 1-1; **2012:** 2-0; **2013:** 2-0

### **Phoenix Mercury**

Date	W/L	Score	Site
07/11/99	W	58-56	Madison Square Garden
07/17/99	W	60-58	Target Center
07/07/00	L	70-76	Target Center
07/06/01	L	57-70	Target Center
07/13/01	L	64-67	Madison Square Garden
08/06/02	W	52-49	Madison Square Garden
06/06/03	L	60-70	Target Center
05/30/04	L	64-68	Target Center
07/15/04	W	69-66	Madison Square Garden
07/15/05	W	64-60	Madison Square Garden
07/24/05	L	47-59	Target Center
06/24/06	L	83-93	Target Center
07/30/06	L	69-78	Madison Square Garden
06/01/07	L	60-70	Target Center
08/02/07	L	66-71	Madison Square Garden
06/14/08	L	76-77	Madison Square Garden
06/24/08	W	91-69	Target Center
06/23/09	W	69-57	Target Center
08/23/09	L	67-80	Madison Square Garden
06/22/10	W	75-68	Madison Square Garden
08/08/10	L	72-74	Target Center
09/02/11	L	62-78	Target Center
09/04/11	W	86-68	Prudential Center
05/22/12	W	80-62	Prudential Center
06/21/12	W	102-70	Target Center
08/18/13	W	88-57	Target Center
08/27/13	W	73-47	Prudential Center

All-Time Series: 13-14

**1999:** 2-0; **2000:** 0-1; **2001:** 0-2; **2002:** 1-0; **2003:** 0-1; **2004:** 1-1; **2005:** 1-1; **2006:** 0-2; **2007:** 0-2; **2008:** 1-1;

**2009:** 1-1; **2010:** 1-1; **2011:** 1-1; **2012:** 2-0; **2013:** 2-0

### San Antonio Stars

Date 07/23/99 08/21/99 07/29/00 06/25/01 07/27/01 07/27/01 07/27/01 05/28/04 06/03/05 06/11/05 06/11/05 07/05/06 07/10/07 07/20/07	W/L L W W L L W L W L	Score 55-60 48-45 87-85 55-51 60-62 63-64 59-50 73-62 61-65 71-74 78-60 75-90 84-74 83-91 (OT)	Site Target Center MCI Center MCI Center MCI Center Target Center Target Center Target Center MCI Center Target Center MCI Center Target Center MCI Center Target Center Verizon Center Target Center Verizon Center Target Center Target Center
09/14/08	W	96-70	Targbet Center Verizon Center
07/07/09	W	96-94 (OT)	Target Center
08/30/09	Ļ	75-81	Verizon Center
05/16/10	Ļ	76-87	Target Center
08/13/10	L	58-61	Verizon Center
08/18/11	W	81-62	Verizon Center
08/30/11	W	73-56	Target Center
05/30/12	W	79-77	Verizon Center
08/17/12 06/08/13	W L	98-69 80-85	Target Center Verizon Center
08/08/13	L	75-79	Target Center

All-Time Series: 14-13

1999: 1-1; 2000: 1-0; 2001: 1-1; 2002: 0-1; 2003: 1-0; 2004: 1-1; 2005: 1-1; 2006: 1-1; 2007: 0-2; 2008: 2-0; 2009: 1-1; 2010: 0-2;

**2011:** 2-0; **2012:** 2-0; **2013:** 0-2



TABLE OF CONTENTS

2014 ROSTER

PLAYERS

Augustus

Brunson

Dantas Liston

McCarville

L. Moore

M. Moore

Peters

A. Taylor

Whalen

White Wright

Additional Rights

**ADMINISTRATION** 

MEDIA

2013 SEASON

2013 PLAYOFFS

### HISTORY

**RECORDS** 

**PLAYOFFS** 

**PRESEASON** 

OPPONENTS

WNBA

**COMMUNITY** 

## All-Time Record vs. Western Conference

### Seattle Storm

Jeattle Stol			
Date	W/L	Score	Site
06/30/00	W	65-53	
			KeyArena
07/05/00	L	60-67	Target Center
07/21/00	L	61-67	KeyArena
06/28/01	W	68-59	Target Center
07/18/01	w	68-58	Target Center
08/10/01	W	65-51	KeyArena
06/04/02	L	68-78 (OT)	KeyArena
07/31/02	L	63-75	KeyArena
08/04/02	w	73-60	Target Center
	W		
06/14/03		77-72	KeyArena
07/20/03	W	69-58	Target Center
08/02/03	W	73-71	Target Center
08/08/03	L	65-68	KeyArena
05/20/04	Ĺ	85-88	KevArena
07/30/04	Ĺ	55-70	
			Target Center
09/10/04	W	64-61	Target Center
06/15/05	W	86-81 (OT)	KeyArena
06/26/05	W	73-70 `	Target Center
08/12/05	Ë	66-72	Target Center
08/18/05	Ĺ	60-76	KeyArena
06/14/06	L	66-74	Target Center
07/01/06	L	75-92	KeyArena
08/01/06	L	75-77	Target Center
06/09/07	L	90-76	KeyArena
06/22/07	w	78-76	Target Center
08/07/07	W	95-74	Target Center
08/14/07	L	81-67	KeyArena
07/05/08	L	71-96	KeyArena
07/22/08	L	73-76	Target Center
09/06/08	Ĺ	88-96	KeyArena
06/12/09	Ĺ	71-88	
			Target Center
06/19/09	L	62-90	KeyArena
07/19/09	L	69-72	KeyArena
09/05/09	W	76-68	Target Center
05/19/10	L	76-79	KeyArena
07/17/10	ī	71-73	Target Center
08/01/10	w	71-73 72-71	
			Target Center
08/17/10	L	64-68	KeyArena
06/09/11	W	81-74	KeyArena
06/24/11	L	55-65	KeyArena
07/16/11	W	69-62	Target Center
07/29/11	w	92-67	
			Target Center
05/27/12	W	84-71	Target Center
06/06/12	W	79-55	Target Center
06/17/12	L	62-65	KeyArena
08/21/12	w	86-73	Target Center
08/04/13	w	90-72	Target Center
08/31/13	W	97-74	Target Center
09/07/13	W	75-60	KeyArena
09/10/13	W	73-30	KeyArena

All-Time Series: 24-25

**2000:** 1-2; **2001:** 3-0; **2002:** 1-2; **2003:** 3-1; **2004:** 1-2; **2005:** 2-2; **2006:** 0-3; **2007:** 2-2; **2008:** 0-3; **2009:** 1-3;

**2010**: 1-3; **2011**: 3-1; **2012**: 3-1; **2013**: 4-0

### Tulsa Shock

Date	W/L	Score	Site
06/12/99	W	68-51	Target Center
08/04/99	L	56-59	The Palace of Auburn Hills
06/05/00	W	88-68	Target Center
06/17/01	W	71-63	The Palace of Auburn Hills
07/01/02	W	85-80 (OT)	Target Center
07/12/02	L	69-72	The Palace of Auburn Hills
08/23/03	L	77-86 (OT)	Target Center
07/03/04	W	78-70	Target Center
08/01/04	W	59-58	The Palace of Auburn Hills
07/13/05	W	71-61	Target Center
08/11/05	L	66-72 (OT)	The Palace of Auburn Hills
05/24/06	L	69-78	The Palace of Auburn Hills
07/07/06	L	80-92	Target Center
05/22/07	L	75-85	The Palace of Auburn Hills
08/16/07	W	87-77	Target Center
05/18/08	W	84-70	Target Center
06/20/08	L	93-98 (OT)	The Palace of Auburn Hills
07/31/09	L	83-91	The Palace of Auburn Hills
09/09/09	W	75-72	Target Center
05/15/10	W	80-74	BOK Center
05/23/10	Ļ	82-94	Target Center
06/04/10	L	79-92	BOK Center
06/18/10	W	78-67	Target Center
06/19/10	W	92-78	BOK Center
06/07/11	W	75-65	Target Center
06/30/11	W	101-71	BOK Center
08/14/11	W	82-54	Target Center
08/23/11	W	78-72	BOK Center
06/09/12	W	93-73	BOK Center
07/10/12	W	107-86	BOK Center
07/12/12	W	89-74	Target Center
08/19/12	W	83-59	Target Center
08/31/12	W	92-83	Target Center
06/14/13	W	83-74	BOK Center
06/23/13	W	88-79	Target Cemter
07/13/13	W	86-75	BOK Center
08/16/13	L	77-83	Target Cemter

All-Time Series: 25-12

**1999:** 1-1; **2000:** 1-0; **2001:** 1-0; **2002:** 1-1; **2003:** 0-1; **2004:** 2-0; **2005:** 1-1; **2006:** 0-2; **2007:** 1-1; **2008:** 1-1;

**2009:** 1-1; **2010:** 3-2; **2011:** 4-0; **2012:** 5-0; **2013:** 3-1



TABLE OF CONTENTS

2014 ROSTER

**PLAYERS** 

Augustus

Brunson

**Dantas** 

McCarville

L. Moore

M. Moore

Peters

A. Taylor Whalen

White

Wright

Additional Rights

ADMINISTRATION

MEDIA

2013 SEASON

2013 PLAYOFFS

### **HISTORY**

RECORDS **PLAYOFFS PRESEASON** 

**OPPONENTS** 

**WNBA** 

COMMUNITY

# Former Player Statistics

ABROSIMOVA, SVETLANA

Ht: 6-2 College: Connecticut '01 No: 25 Pos: F Birthdate: July 9, 1980 Acquired: 2001 WNBA Draft (1st Round/7th overall)

**Departed:** Contract expired on February 21, 2008. MIN FG FGA PCT FT FTA PCT OR DR TOT AST

YEAR PF STL TOBLK PTS AVG 2001 293 .389 96 132 43 131 174 53 70 42 85 9 343 13.2 .727 2002 27-27 805 119 316 .377 56 116 .483 45 101 146 60 73 42 92 10 314 11.6 2003 792 112 285 .393 98 .704 44 97 141 .609 57 2004 139 .353 28 46 17 2005 31-31 777 109 276 .395 53 73 .726 29 78 107 60 86 2006 34-2 99 241 .411 41 62 .661 44 62 106 66 34 61 1 263 54 34-29 843 132 298 .443 43 .837 53 97 150 36 85 86 44 68 4 345 10.1 2007

Totals 204-148 5244 734 1848 .397 379 570 .665 275 623 898 439 502 284 519 43 2033 10.0 Three-point FG: 2001: 19-76 (.250); 2002: 20-60 (.333); 2003: 25-82 (.305); 2004: 20-53 (.377); 2005: 33-82 (.402); 2006: 24-65 (.369); 2007: 45-101 (.446); Totals: 186-519 (.358).

### ADAMS, JORDAN

College: New Mexico '03 No: 40 Pos: C Ht: 6-3 Birthdate: May 24, 1981 Acquired: 2003 WNBA Draft (2nd Round/18th overall).

Departed: Waived on May 12, 2004.

G-GS MIN FG FGA PCT FT FTA PCT OR DR TOT AST YEAR PF STL TOBLK PTS AVG 2003 10-0 96 13 33 .394 2 21.000 10 13 23 2 10 3 33 3.3 4 10 Three-point FG: 5-12 (.417)



### **ANOSIKE, NICKY**

College: Tennessee '08 No: 21 Pos: F/C Ht: 6-3 Birthdate: Feb. 27, 1986 Acquired: 2008 WNBA Draft (2nd Round/16th overall).

Departed: Traded to Washington on April 9, 2011 in exchange for Mystics' 2012 first-round pick.

YEAR FG FGA PCT FT FTA PCT OR DR TOT AST PF STL TOBLK PTS AVG 2008 34-34 226 .438 116 166 .699 78 153 231 45 125 75 42 43 314 9.2 2009 896 130 265 .491 135 194 .696 73 149 222 81 88 81 61 28 396 13.2 928 83 223 .372 119 154 .773 82 130 212 60 93 62 66 32 285 2010 95-93 2744 312 714 .437 370 514 .720 233 432 665 186 306 218 169 103 995 10.5 Three-point FG: 2008: 0-1 (.000); 2009: 1-4 0-0 (.250)



### **AYCOCK, ANGELA**

College: Kansas '95 No: 12 Pos: F Ht: 6-3 Birthdate: Feb. 28, 1973 Acquired: Signed as a free agent on July 5, 2000.

Departed: Waived on April 25, 2001.

G-GS MIN FG FGA PCT FT FTA PCT OR DR TOT AST YEAR 2000 6 0 0 .000 0 0 .000 0 3 3 0 0 0 3-0 4 1 Three-point FG: 0-0 (.000)



### **BARNES. ADIA**

College: Arizona '98 No: 32 Pos: F Ht: 5-11 Birthdate: Feb. 3, 1977 Acquired: 1999 WNBA Expansion Draft from Sacramento (4th Round/17th overall).

**Departed:** Traded to Phoenix on Oct. 27, 1999, with Tonya Edwards and Trisha Fallon for Marlies Askamp,

Angela Aycock & Kristi Harrower. G-GS MIN FG FGA PCT FT FTA PCT OR DR TOT AST PF STL TOBLK PTS AVG 1999 19-0 91 7 23 .304 6 12 .500 8 12 20 6 16 5 Three-point FG: 1-3 (.333)



### **BATTEAST, JACQUELINE**

College: Notre Dame '05 No: 21 Pos: F Ht: 6-0 Birthdate: March 26, 1983 Acquired: 2005 WNBA Draft (2nd Round/17th overall).

Departed: Traded to Detroit along with a 2007 WNBA third-round pick on April 5, 2006 for Ambrosia Anderson and a 2007 WNBA second-round pick.

YEAR G-GS MIN FG FGA PCT FT FTA PCT OR DR TOT AST PF STL TOBLK PTS AVG 2005 8-0 46 0 0 ---0 5 5 3 4 0 3 1 0.0 Three-point FG: 0-0 (.000)



### **BROWN, KIESHA**

Pos: G College: Georgia '01 No: 8 Ht: 5-10 Birthdate: Jan. 13, 1979 Acquired: Signed as a free agent on May 2, 2007.

Departed: Waived on May 25, 2007.

G-GS MIN FG FGA PCT FT FTA PCT OR DR TOT AST PF STL TOBLK PTS AVG YEAR 29 2 9 .222 6 8 .750 2 3 5 2 5 Three-point FG: 1-3 (.333)



### **BRUMFIELD. MARLA**

College: Rice '00 No: 25 Pos: G Ht: 5-9 Birthdate: June 6, 1978 Acquired: 2000 WNBA Draft (2nd Round/22nd overall)

**Departed:** Traded to Miami on April 20, 2001 for Georgia Schweitzer.

G-GS MIN FG FGA PCT FT FTA PCT OR DR TOT AST PF STL TO BLK PTS AVG 32-17 613 47 101 .465 29 42 .690 22 38 60 42 70 22 40 2 124 3.9 Three-point FG: 1-9 (.111)



#### **BUESCHER. ERIN**

College: The Master's College '02 Ht: 6-2 Birthdate: June 5, 1979 No: 11 Pos: F Acquired: 2001 WNBA Draft (2nd Round/23rd overall).

Departed: Traded to Charlotte with Maylana Martin on April 19, 2002, for Shaunzinski Gortman.

G-GS MIN FG FGA PCT FT FTA PCT OR DR TOT AST PF STL TO BLK PTS AVG 32-19 725 64 184 .348 47 76 .618 42 76 118 62 101 27 65 29 183 5.7 Three-point FG: 8-29 (.276)



### **BURSE, JANELL**

College: Tulane '01 Pos: C Acquired: 2001 WNBA Draft (2nd Round/28th overall).

Ht: 6-5 Birthdate: May 19, 1979

Departed: Traded to Seattle with Sheri Sam on April 15, 2004 for Amanda Lassiter and a 2004 WNBA first-round draft pick (sixth overall).

G-GS MIN FG FGA PCT FT FTA PCT OR DR TOT AST PF STL TO BLK PTS AVG 2001 20-0 169 16 48 .333 15 20 .750 23 19 42 5 20 2 20 15 47 2.4 344 31 83 .373 21 36 .583 29 31 60 2002 7 60 7 18 13 83 27 29-14 438 76 155 .490 54 70 .771 40 68 108 19 81 13 42 28 206 7.1 80-16 951 123 286 .430 90 126 .714 92 118 210 31 161 22 80 56 336 4.2

Three-point FG: 2001: 0-1 (.000): 2002: 0-1 (.000): 2003: 0-2 (.000): Totals: 0-4 (.000)



### **BUTTS, TASHA**

College: Tennessee '04 No: 1 Pos: G Ht: 5-10 Birthdate: March 10, 1982 Acquired: 2004 WNBA Draft (2nd Round/20th overall).

Departed: Waived on May 19, 2005.

G-GS MIN FG FGA PCT FT FTA PCT OR DR TOT AST PF STL TO BLK PTS AVG 2004 30-0 423 24 80 .300 18 25 .720 21 41 62 25 37 13 23 7 76 2.5 Three-point FG: 10-37 (.270)



#### DALEY. GRACE

College: Tulane '00 No: 4 Pos: G Ht: 5-6 Birthdate: June 26, 1978 Acquired: 2000 WNBA Draft (1st Round/5th overall).

Departed: Traded to New York on Sept. 18, 2000 for a 2001 WNBA first-round draft pick (12th overall).

G-GS MIN FG FGA PCT FT FTA PCT OR DR TOT AST PF STL TO BLK PTS AVG 30-4 577 57 147 .388 42 65 .646 32 40 72 57 49 12 50 0 173 5.8

Three-point FG: 17-56 (.304)



**DARLING. HELEN** 

College: Penn State '00 No: 12 Pos: G Ht: 5-6 Birthdate: Aug. 29, 1978

Acquired: 2004 WNBA Dispersal Draft.

Departed: Traded to Charlotte along with a 2005 second-round draft pick (24th overall) on Feb. 11, 2005 for a second round 2005 pick (17th overall).

G-GS MIN FG FGA PCT FT FTA PCT OR DR TOT AST PF STL TO BLK PTS AVG 33-22 707 43 130 .331 42 63 .667 11 56 67 115 83 30 74 4 140 4.2

Three-point FG: 12-55 (.218)





YEAR

### **DICKERSON. KEITHA**

**DUFFY. MEGAN** 

College: Notre Dame '06

Pos: F College: Texas Tech '00 No: 40 Ht: 5-11 Birthdate: April 20, 1978 Acquired: 2000 WNBA Draft (2nd Round/24th overall)

Pos: G

Ht: 5-7

Departed: Waived on May 24, 2001.

G-GS MIN FG FGA PCT FT FTA PCT OR DR TOT AST PF STL TOBLK PTS AVG YEAR 2000 791 54 142 .380 34 45 .756 31 110 141 59 107 37 70 2 142 4.4 Three-point FG: 0-2 (.000)

No: 5

MIN FG FGA PCT FT FTA PCT OR DR TOT AST



2014 ROSTER **PLAYERS** 

Augustus

McCarville

L. Moore

M. Moore

Peters

A. Taylor

Whalen

White

Wright

MEDIA

**HISTORY** 

RECORDS

**PLAYOFFS** 

**PRESEASON** 

**OPPONENTS** 

**COMMUNITY** 

**WNBA** 

Additional Rights

ADMINISTRATION

2013 SEASON

2013 PLAYOFFS

2006 92 .359 27 39 .692 10 19 29 36 2007 9 .111 4 4 1.000 2 3 5 7 7 - 1 437 34 101 .337 31 43 .721 12 22 34 43 44 10 28 0 112 3.1 Totals

Three-point FG: 2006: 12-37 (.324); 2007: 1-8 (.125); Totals: 13-45 (.289)

Acquired: 2006 WNBA Draft (3rd Round/31st overall).

**Departed:** Contract expired on Aug, 19, 2007.

Brunson **Dantas** 

**EDWARDS. TERESA** 

College: Georgia '86 No. 4 Pos: G Ht: 5-11 Birthdate: July 19, 1964 Acquired: 2003 WNBA Draft (2nd Round/14th overall).

YEAR G-GS FT FTA PCT OR DR TOT AST 2003 34-34 854 63 168 .375 31 40 .775 24 81 105 148 92 2004 34-34 697 74 200 .370 21 30 .700 29 61 90 79 37 47 93 8 194 5.7 68-68 1551 137 368 .372 52 70 .743 53 142 195 227 97 88 185 19 375 5.5 Three-point FG: 2003: 24-80 (.300); 2004: 25-85 (.294); Totals: 49-165 (.297)



### **EDWARDS, TONYA**

College: Tennessee '90 **No:** 13 Pos: G Ht: 5-10 Birthdate: March 13, 1968 Acquired: 1999 WNBA Draft (1st Round/7th overall)

Departed: Traded to Phoenix on Oct. 27, 1999, with Adia Barnes and Trisha Fallon for Marlies Askamo. Angela Aycock & Kristi Harrower.

YEAR G-GS MIN FG FGA PCT FT FTA PCT OR DR TOT AST PF STL TOBLK PTS AVG 1999 32-32 1031 165 462 .357 79 98 .806 15 97 112 84 104 27 68 13 475 14.8 Three-point FG: 66-192 (.344)



#### **ELLIS-MILAN. ASHLEY**

College: Minnesota No: 34 Pos: F Ht: 6-2 Birthdate: March 21, 1987 Acquired: Signed as a free-agent on April 22, 2010.

Departed: Waived on May 12, 2010.



#### **FALLON, TRISHA**

Pos: F College: N/A No: 9 Ht: 6-3 Birthdate: July 23, 1972 Acquired: 1999 WNBA Draft (2nd Round/19th overall).

Departed: Traded to Phoenix on Oct. 27, 1999, with Adia Barnes and Tonya Edwards for Marlies Askamp, Angela Aycock & Kristi Harrower.

YEAR G-GS MIN FG FGA PCT FT FTA PCT OR DR TOT AST PF STL TO BLK PTS AVG 1999 26-0 281 24 80 .300 23 31 .742 9 13 22 22 30 11 16 6 77 3.0 Three-point FG: 6-17 (.353)



### **FOLKL, KRISTIN**

College: Stanford '98 Pos: F Ht: 6-2 Birthdate: Dec. 19, 1975 Acquired: Allocated by the WNBA on Sept. 15, 1998.

Departed: Traded to Portland on Feb. 20, 2001, with a 2001 WNBA first-round draft pick (12th overall) for Lynn Pride and Michele Van Gorp

YEAR FT FTA PCT OR DR TOT AST PF STL TOBLK PTS AVG 1999 67 140 .479 21 39 .538 41 75 116 23 68 14 23 12 157 4.9 2000 86 191 .450 66 94 .702 38 116 154 67 80 23 50 22 242 64-21 1363 153 331 .462 87 133 .654 79 191 270 90 148 37 73 34 399 Three-point FG: 1999: 2-14 (.143); 2000: 4-19 (.211); Totals: 6-33 (.182)



### FOX. EMILY

College: Minnesota '09 No: 3 Pos: G Ht: 5-9 Birthdate: April 23, 1987 Acquired: 2009 WNBA Draft (3rd Round/30th Overall). Departed: Waived on June 5, 2009.



### **GIDDEN, VANESSA**

No: 43 College: Hofstra Pos: F Ht: 6-3 Birthdate: July 1, 1985 Acquired: Signed as a free-agent on April 22, 2010.

Departed: Waived on May 12, 2010

Birthdate: July 13, 1984

24 0 105 3.4

7 1.4

PF STL TOBLK PTS AVG

4 0

9

1

### **GORTMAN, SHAUNZINSKI**

College: South Carolina '00 No: 32 Pos: G Ht: 6-1 Birthdate: Dec. 7, 1979 Acquired: From Charlotte for Erin Buescher and Maylana Martin on April 19, 2002. Departed: Waived on May 18, 2004.



### HAIRSTON, KAMESHA

College: Temple '07 No: 31 Pos: G/F Ht: 5-10 Birthdate: Aug. 18, 1985 Acquired: Signed as a free agent on May 11, 2009.

Departed: Waived on May 30, 2009.



#### HARDING. LINDSEY

College: Duke '07 No: 10 Pos: G Ht: 5-8 Birthdate: June 12, 1984

Acquired: Trade with Phoenix on April 4, 2007.

Departed: Traded to Washington for two 2009 WNBA Draft picks on Jan. 31, 2009.

YEAR FG FGA PCT FT FTA PCT OR DR TOT AST PF STL TOBLK PTS AVG G-GS MIN 2007 47 6 233 11.7 20-20 602 86 243 .359 53 78 .679 15 72 87 78 44 20 2008 24-11 591 51 139 .367 50 72 .687 9 47 56 76 56 27 55 4 154 6.4 44-31 1193 137 382 .359 103 150 .687 24 119 143 154 100 47 102 10 387

Three-point FG: 2007: 8-35 (.229); 2008: 2-25 (.080)



### HARROWER, KRISTI

College: Australia No: 8 Ht: 5-4 Birthdate: March 4, 1975 Acquired: Trade with Phoenix on Oct. 27, 1999.

Departed: Rights renounced on May 6, 2009.

FT FTA PCT YEAR G-GS FG FGA PCT TOT AST 2001 15 .467 4 1.000 3 4-1 72 7 4 1 4 11 4 3 27-6 9 46 24 2002 481 37 95 .389 4 10 .400 37 54 12 0 2003 499 16 43 .368 8 13 .615 9 30 39 72 15 18 31-0 2005 34-34 832 53 151 .351 28 36 .778 11 71 82 96 37 38 54 1 156 158-44 2905 184 499 .369 124 164 .756 41 214 255 381 150 111 200 11 574 3.6

Three-point FG: 2001: 3-6 (.500); 2002: 18-54 (.333); 2003: 16-43 (.372); 2005: 22-68 (.324)



### HAYDEN-JOHNSON, VANESSA

College: Florida '04 No: 55 Pos: C Ht: 6-4 Birthdate: June 5, 1982 Acquired: 2004 WNBA Draft (1st Round/7th overall).

**Departed:** Traded to Los Angeles in exchange for Christi Thomas on Jan. 31, 2009

YEAR FG FGA PCT FT FTA PCT OR DR TOT AST PF STL 2004 38 .553 23 29-1 350 66 159 .415 21 61 84 7 65 7 34 29 2005 31-25 595 103 238 .433 40 72 .556 48 115 163 23 110 15 169 .402 41 66 .621 41 74 115 19 118 2006 33-3 424 68 6 44 44 177 304 65 146 .445 27 44 .614 42 63 105 12 82 14 26 14 157 5.2 123-39 1673 302 712 .424 129 220 .586 154 313 467 61 375 42 167 155 733 Three-point FG: 2004: 0-0 (.000): 2005: 0-0 (.000): 2006: 0-0 (.000): 2008: 0-0 (.000): Totals: 0-0. (000)



### **HODGES, RONEEKA**

College: Florida State '05 No: 5 Pos: G Ht: 5-10 Birthdate: June 19, 1982 Acquired: Dispersal Draft involving former Houston Comets players on Dec.8, 2008.

Departed: Signed and traded to San Antonio on Feb. 19 in exchange for future considerations

G-GS MIN FG FGA PCT FT FTA PCT OR DR TOT AST PF STL TOBLK PTS AVG 33-27 902 115 276 .417 30 33 .909 20 79 99 64 54 21 36 15 328 9.9 Three-point FG: 68-171 (.398)



2014 ROSTER

**PLAYERS** 

Augustus

Brunson

**Dantas** 

McCarville

L. Moore

M. Moore

Peters

A. Taylor

Whalen

White

Wright

MEDIA

Additional Rights

ADMINISTRATION

2013 SEASON

2013 PLAYOFFS

TABLE OF CONTENTS

# Former Player Statistics



### HOUSTON, CHARDE

Pos: F Ht: 6-0 College: Connecticut, '08 No: 24 Birthdate: April 10, 1986 Acquired: 2008 WNBA Draft (3rd Round/30th overall)

**Departed:** Signed and traded to Phoenix along with Minnesota's second-round pick (24th overall) on Feb.

YEAR G-GS MIN FG FGA PCT FT FTA PCT OR DR TOT AST PF STL TOBLK PTS AVG 2008 33-0 581 116 236 .492 60 81 .741 27 95 122 28 30 55 13 292 8.8 70 2009 34-33 376 .465 72 99 .727 44 142 186 59 107 43 2010 758 153 368 .416 71 .704 32 106 138 46 70 43 68 20 402 11.8 2011 27-0 210 31 85 .365 9 12 .750 10 37 47 14 34 9 21 2 77 2.9 Totals 128-41 2,340 475 1,065 .446 191 263 .726 113 380 493 147 281 125 208 561,216 9.5 Three-point FG: 2008: 0-0 (.000); 2009: 23-69 (.333); 2010: 46-126 (.365); 2011: 6-23 (.261); Totals: 75-218 (.344)



College: Tennessee '08 Ht: 5-10 Birthdate: Oct. 16, 1985 No: 14 Pos: G Acquired: Acquired in a trade from Tulsa Shock on July 26, 2010 in exchange for Rashanda McCants. Departed: Signed and traded to Phoenix along on Feb. 2, 2012 in exchange for Phoenix's 2013

YEAR MIN FG FGA PCT FT FTA PCT OR DR TOT AST PF STL TO BLK PTS AVG 13-0 194 13 46 .283 9 12 .750 8 12 20 17 2010 31 18 12 3 39 3.0 2011 12 32 .375 2 4 .500 6 27 33 16 30 10 21 3 1.1 42-0 402 25 78 .321 11 16 .688 14 39 53 33 61 28 33 6 70 Three-point FG: 2010: 4-24 (.167); 2011: 5-17 (.294); Totals: 9-41 (.220)



College: Georiga '08 No: 34 Pos: F Ht: 6-3 Acquired: Signed as a free agent on July 17, 2009.

YEAR 19-4 340 55 138 .399 21 26 .808 9 50 59 Three-point FG: 19-59 (.322)



### JACOBS, AMBER

College: Boston College '04 Ht: 5-8 Birthdate: June 29, 1982 Pos: G Acquired: 2004 WNBA Draft (3rd Round/33rd overall) **Departed:** Signed with Washington on March 17, 2008.

YEAR MIN FG FGA PCT FT FTA PCT OR DR TOT AST PF STL TOBLK PTS AVG 2004 22 .909 33 36 47 31 100 .310 20 3 13 45 0 101 3.2 2005 33-0 21 29 .724 15 19 68 34 19 46 2006 34-34 96 214 .449 57 .825 17 73 90 115 71 26 90 860 47 2007 29-0 328 34 102 .333 4 16 20 40 31 9 41 0 93 8 13 .615 Totals 128-34 2057 201 520 .387 96 121 .793 28 137 165 270 172 67 222 Three-point FG: 2004: 19-60 (.317); 2005: 20-53 (.377); 2006: 40-102 (.392); 2007: 17-65 (.262);



**HISTORY** RECORDS

**PLAYOFFS** YEAR **PRESEASON** 

2006 **OPPONENTS** 

**WNBA** 

**COMMUNITY** 

28. 2012 in exchange for Phoenix's 2012 second-round pick (18th overall).

HORNBUCKLE. ALEXIS

second-round pick.



Birthdate: Dec. 29, 1985

Departed: Had qualifying offer withdrawn on Feb. 16, 2010, thus making her an unrestricted free agent. G-GS MIN FG FGA PCT FT FTA PCT OR DR TOT AST PF STL TO BLK PTS AVG 8 54 12 14 6 150 7.9

Totals: 96-280 (.343)

### **JONES, CHANDI**

College: Houston '04 No: 13 Pos: G Ht: 5-9 Birthdate: March 25, 1982 Acquired: From Detroit along with Stacey Thomas and a 2006 WNBA first-round pick (7th overall) on July 30, 2004 for Katie Smith and a 2006 WNBA second-round pick (17th overall).

Departed: Waived on May 18, 2007.

G-GS MIN FG FGA PCT FT FTA PCT OR DR TOT AST PF STL TOBLK PTS AVG 2005 10-9 281 29 83 .349 12 19 .632 10 23 33 30 26 13 17 3 81 8.1 9 .556 4 1.000 2 3 5 3 3 2 0 17 2.8 6-0 38 5 4 1 16-9 319 34 92 .370 16 23 .696 12 26 38 33 29 14 19 3 Three-point FG: 2005: 14-43 (.326); 2006: 5-20 (.250); Totals: 19-63 (.302)



### KING BORCHARDT, SUSAN

Birthdate: July 27, 1981 No: 2 Pos: G Ht: 5-7 Acquired: Signed as a free agent on April 25, 2004.

Departed: Waived on July 7, 2005.

YEAR G-GS MIN FG FGA PCT FT FTA PCT OR DR TOT AST PF STL TO BLK PTS AVG 2005 3-0 17 0 1 .000 3 4 .750 0 1 1 1 2 Three-point FG: 0-0 (.000)

### LAFLEUR. ANNIE

Pos: G College: N/A No: 35 Ht: 5-7 Birthdate: Nov. 3, 1969 Acquired: Allocated by the WNBA on May 26, 1999.

**Departed:** Traded to Washington on April 17, 2001, for a 2001 WNBA second-round draft pick (28th overall). G-GS MIN FG FGA PCT FT FTA PCT OR DR TOT AST PF STL TO BLK PTS AVG 25-0 333 23 66 .348 2 8 .250 14 24 38 36 19 8 20 0 59 2.4 Three-point FG: 11-24 (.458)



### LASSITER, AMANDA

College: Missouri '01 No: 24 Pos: F Ht: 6-1 Birthdate: June 9, 1979 Acquired: From Seattle along with a 2004 WNBA first-round pick (6th overall) on April 15, 2004 for Janell Burse and Sheri Sam.

Departed: Signed with Chicago on April 21, 2006.

YEAR G-GS MIN FG FGA PCT FT FTA PCT OR DR TOT AST PF STL TOBLK PTS AVG 15 65 80 37 74 21 40 22 127 3.8 2004 33-12 563 47 135 .348 6 9 .667 2005 23 55 31-3 38 115 .330 11 .636 10 36 46 14 29 4 107 7 64-15 951 85 250 .340 13 20 .650 25 101 126 60 129 35 69 26 234 Three-point FG: 2004: 27-89 (.303); 2005: 24-72 (.333); Totals: 51-161 (.317)



### **LENNOX. BETTY**

College: Louisiana Tech '00 No: 22 Pos: G Ht: 5-8 Birthdate: Dec. 4, 1976 Acquired: 2000 WNBA Draft (1st Round/6th overall).

Departed: Traded to Miami on June 11, 2002 for Tamara Moore. (Minnesota sent a 2003 WNBA first-round

draft pick to Miami for a 2003 WNBA G-GS MIN FG FGA PCT FT FTA PCT OR DR TOT AST PF STL TO BLK PTS AVG

YEAR 2000 984 201 471 .427 84 105 .800 53 125 178 82 112 53 97 9 541 16.9 2001 11-7 241 41 110 .373 19 20 .950 13 41 54 16 29 10 25 4 121 11.0 2002 5-1 138 10 48 .208 6 10 .600 2 14 16 16 23 5 20 0 31 6.2 48-39 1363 252 629 .401 109 135 .807 68 180 248 114 164 68 142 13 693 14.4 Three-point FG: 2000: 55-139 (.396): 2001: 20-52 (.385): 2002: 5-23 (.217): Totals: 80-214 (.374)



### **LEWIS, TYNESHA**

College: North Carolina State '01 No: 5 Pos: G Ht: 5-10 Birthdate: May 8, 1979 Acquired: Signed as a free agent July 11, 2005. Departed: Retired on January 12, 2007.

YEAR G-GS MIN FG FGA PCT FT FTA PCT OR DR TOT AST PF STL TOBLK PTS AVG 2005 7 9 .778 7 3 11 1 11-0 10 27 .370 0 5 5 7 2006 55 .345 7 10 .700 10 17 27 18 19 16 12 16 292 29 82 .354 14 29 .483 10 22 32 25 23 15 27 6 Three-point FG: 2005: 1-3 (.333): 2006: 1-11 (.091): Totals: 2-14 (.143)



### LLOYD CURRY, ANDREA

College: Texas '87 No: 5 Ht: 6-2 Birthdate: Sept. 2, 1965 Pos: F Acquired: 1999 WNBA Draft (3rd Round/31st overall).

Departed: Waived on May 27, 2001.

YEAR G-GS FG FGA PCT FT FTA PCT OR DR TOT AST PF STL TOBLK PTS AVG 1999 32-31 75 200 .375 34 45 .756 38 100 138 91 92 30 62 12 214 6.7 2000 68 .382 12 17 .706 14 29 43 22 32 12 24 2 46-33 1232 101 268 .377 46 62 .742 52 129 181 113 124 42 86 14 289 6.3 Three-point FG: 1999: 30-90 (.333); 2000: 11-32 (.344); Totals: 41-122 (.336)



#### LOVELACE. STACEY

College: Purdue '96 Pos: F Ht: 6-4 Birthdate: Dec. 5, 1974 Acquired: Signed as a free-agent on May 7, 2004.

Departed: Selected by Chicago in the 2005 WNBA Expansion Draft.

YEAR G-GS MIN FG FGA PCT FT FTA PCT OR DR TOT AST PF STL TOBLK PTS AVG 2004 49 122 .402 20 24 .833 25 41 66 20 47 18 45 9 121 3.6 71 173 .405 43 54 .796 35 72 107 31 57 24 37 11 209 6.1 68-2 982 120 295 .406 63 78 .807 60 113 173 51 104 42 82 20 330 4.9

Three-point FG: 2004: 3-17 (.176); 2005: 26-63 (.413); Totals: 29-80 (.362)



### MAIGA-BA. HAMCHETOU

College: Old Dominion Pos: F Ht: 6-2 Birthdate: April 25, 1978 No: 99 Acquired: Signed as a free-agent on Feb. 17, 2010.

Departed: Waived on May 12, 2011.

MANN, KRISTEN

YEAR G-GS MIN FG FGA PCT FT FTA PCT OR DR TOT AST PF STL TO BLK PTS AVG 2010 34-9 275 43 112 .384 22 33 .667 35 43 78 31 54 13 .36 5 108 3.2 Three-point FG: 0-1 (.000)



### **SCHEDULE**

Birthdate: Aug. 10, 1983 College: UC-Santa Barbara '05 No: 44 Pos: F Ht: 6-1 Acquired: 2005 WNBA Draft (1st Round/11th overall); signed as a free-agent on Aug. 3, 2010 Departed: Free-agency (2010).

YEAR FG FGA PCT FT FTA PCT OR DR TOT AST 2005 60 .500 11 16 .688 11 24 35 11 16 8 7 1 71 30 7 245 7.4 2006 33-33 238 .387 25 34 .735 23 90 113 94 71 19 256 .375 .784 83 122 7 258 7.6 2007 34-17 882 29 37 39 43 81 31 27 6 .166 .000 2010 5-0 15 1 0 0 0 0 0 0 0 0 0 Totals 96-49 1975 219 560 .391 65 87 .747 73 197 270 148 168 58 84 15 577 6.0 Three-point FG: 2005: 0-9 (.000); 2006: 36-96 (.375); 2007: 37-106 (.349); Totals: 73-211 (.346)

**Dantas** McCarville

L. Moore

2014 ROSTER

**PLAYERS** 

Augustus

Brunson

M. Moore Peters

A. Taylor

Whalen

White Wright

**Additional Rights** 

ADMINISTRATION MEDIA

2013 SEASON 2013 PLAYOFFS

### **HISTORY**

**RECORDS PLAYOFFS PRESEASON OPPONENTS** 

**WNBA** 

**COMMUNITY** 

MARGINEAN, GABRIELA College: Drexel No: 44 Pos: F Ht: 6-1 Birthdate: Feb. 12, 1987 Acquired: 2010 WNBA Draft (3rd Round/26th Overall). departed: Waived on May 24, 2010.

G-GS MIN FG FGA PCT FT FTA PCT OR DR TOT AST PF STL TOBLK PTS AVG YEAR 5 .200 0.000 3 1 2 1 Three-point FG: N/A

### MARTIN, MAYLANA

College: UCLA '00 Birthdate: April 17, 1978 No: 13 Ht: 6-2 Acquired: 2000 WNBA Draft (1st Round/10th overall).

Departed: Traded to Charlotte with Erin Buescher on April 19, 2002 for Shaunzinski Gortman.

YEAR G-GS FG FGA PCT FT FTA PCT OR DR TOT AST PF STL TOBLK PTS AVG 2000 30-13 456 54 118 .458 19 32 .594 25 42 67 21 81 17 29 13 132 4.4 2001 31-12 494 35 103 .340 19 31 .613 27 59 86 19 87 17 37 15 95 3.1 950 89 221 .403 38 63 .603 52 101 153 40 168 34 66 28 227 Three-point FG: 2000: 5-19 (.263); 2001: 6-18 (.333); Totals: 11-37 (.297)



#### **MARTINEZ, NURIA**

College: Spain No: 11 Pos: G Ht: 5-9 Birthdate: Feb. 29, 1984 Acquired: Claimed off of Waivers from Sactamento on May 19, 2004 (2004); signed on April 19, 2010. Departed: Waived on August 3, 2010.

YEAR G-GS FG FGA PCT PF STL TOBLK PTS AVG FT FTA PCT OR DR TOT AST 2005 1-0 2 0 .000 0 0 .000 0 0 0 0 0 0 0 0 0.0 2010 15-0 33 .182 12 18 .667 0 11 11 11 22 5 12 0 27 1.8 130 6 34 .176 12 18 .667 0 11 11 11 22 Three-point FG: 2005: N/A; 2010: 3-20 (.150); Totals: 3-21 (.143)



### McCANTS, RASHANDA

College: North Carolina Pos: F/G Ht: 6-1 Birthdate: Nov. 17, 1986 No: 8 Acquired: 2009 WNBA Draft (2nd Round/15th Overall)

Departed: Traded to the Tulsa Shock on July 26, 2010 in exchange for Alexis Hornbuckle. G-GS MIN FG FGA PCT FT FTA PCT OR DR TOT AST PF STL TOBLK PTS AVG YEAR 34-1 482 56 150 .373 22 39 .564 30 38 68 26 74 15 36 10 145 4.3 2009 2010 17-4 268 33 84 .393 2 5 .400 21 20 41 16 37 10 14 2 95 5.6 89 234 .380 24 44 .545 51 58 109 42 111 25 50 12 240

Three-point FG: 2009: 11-38 (.289); 2010: 11-37 (.297); Totals: 22-75 (.293)



#### McCOY, BRITTANY

College: Minnesota No: 12 Pos: G Ht: 5-10 Birthdate: Nov. 26, 1987 Acquired: Signed as a free-agent on April 22, 2010

Departed: Waived on May 22, 2010

YEAR G-GS MIN FG FGA PCT FT FTA PCT OR DR TOT AST PF STL TOBLK PTS AVG 0 2 0.000 0 0.000 0 0 0 0 0 0 2010 33 .182 12 18 .667 0 11 11 11 22 5 12 0 15-0 **Totals** 16-0 6 34 .176 12 18 .667 0 11 11 11 22 5 12 0 27 1.7 Three-point FG: 2005: N/A; 2010: 3-20 (.150); Totals: 3-21 (.143)



### McWILLIAMS-FRANKLIN, TAJ

College: St. Edwards Pos: F/C Ht: 6-2 Birthdate: Oct. 20, 1970 No: 8 Acquired: Signed as a free-agent on Feb. 11, 2001.

Departed: Waived on May 22, 2010

G-GS MIN FG FGA PCT FT FTA PCT OR DR TOT AST PF STL TOBLK PTS AVG 994 140 274 .444 47 61 .770 74 131 184 69 81 35 53 24 281 8.3 2011 879 122 235 .519 30 40 .750 55 122 177 84 75 34 66 46 276 8.4 67-76 1873 262 509 .515 77 101 .762 129 253 361 153 156 69 119 70 557 8.3 **Totals** Three-point FG: 2011: 2-9 (.222); 2012: 2-5 (.400); Totals: 4-14 (.286)



#### MILLER. KELLY

College: Georgia '01 No: 2 Pos: G Ht: 5-9 Birthdate: Sept. 6, 1978 Acquired: Acquired from Phoenix iin trade involving Nicole Ohlde on Jan. 30, 2009. Departed: Departed as free agent (2009).

G-GS MIN FG FGA PCT FT FTA PCT OR DR TOT AST PF STL TO BLK PTS AVG 34-25 945 54 149 .362 20 22 .909 19 55 74 67 56 24 50 2 150 4.4 Three-point FG: 22-66 (.333)



### MOHAMMED, AISHA

College: Virginia '09 No: 32 Ht: 6-3 Pos: F Birthdate: Oct. 21, 1985 Acquired: Signed as a free agent on May 11, 2009.

Departed: Waived on May 30, 2009.



### MONTANANA, ANNA

College: George Washington '05 No: 12 Pos: F Ht: 6-1 Birthdate: Oct. 24, 1980 Acquired: Signed as a free agent on July 26, 2009 Departed: Free-agency (2009).

YEAR

G-GS MIN FG FGA PCT FT FTA PCT OR DR TOT AST PF STL TO BLK PTS AVG 16-1 169 14 36 .389 2 21.000 15 11 26 19 17 9 12 0 Three-point FG: 5-15 (.333)



### MONTGOMERY, RENEE

College: Connecticut '09 No: 20 Ht: 6-7 Birthdate: Dec. 2, 1986 Pos: G Acquired: 2009 WNBA Draft (1st round/4th overall).

Departed: Traded to Connectciut, along with 1st overall pick in 2010 WNBA Draft on Feb. 12, 2010 in exchange for Lindsay Whalen and 2nd overall choice in 2010 WNBA Draft.

G-GS MIN FG FGA PCT FT FTA PCT OR DR TOT AST PF STL TO BLK PTS AVG YEAR 2009 34-9 764 102 250 .408 60 72 .833 15 51 66 72 37 25 66 9 306 9.0 Three-point FG: 42-121 (.347)



### **MOORE, NAVONDA**

College: Alabama '07 Birthdate: Nov. 4, 1984 No: 34 Pos: G Ht: 5-10 Acquired: Signed as an undrafted free agent on April 19, 2007.

Departed: Waived on April 22, 2009

YEAR G-GS MIN FG FGA PCT FT FTA PCT OR DR TOT AST PF STL TO BLK PTS AVG 2007 7 26 .269 6 8 .750 3 12 15 4 21 3 19-0 2008 47 .319 15 27 .556 7 8 15 5 18 16-0 125 15 4 3 3 212 22 35-0 73 .301 21 35 .600 10 20 30 9 39 7 10 3 Three-point FG: 2007: 1-8 (.125); 2008; 3-9 (.333); Totals: 4-17 (.235)





### MOORE, TAMARA

MURPHY. ESHAYA

436

5 1

**OHLDE, NICOLE** 

34-34 1018 136

34-34 1038 133

34-34 872 120

34-34 922 128

College: Kansas State '04

2-0

College: USC '07

College: Wisconsin '02 No: 21 Pos: G Ht: 5-11 Birthdate: April 11, 1980 Acquired: From Miami on June 11, 2002, for Betty Lennox. (Minnesota sent a 2003 WNBA first-round draft pick to Miami for a 2003 WNBA second-round draft pick to complete the trade on July 13, 2002.) Departed: Traded to Detroit on May 19, 2003 for a 2004 WNBA third-round draft pick (39th overall.)

Pos: G

MIN FG FGA PCT FT FTA PCT OR DR TOT AST PF STL TOBLK PTS AVG

0

111 194

131 194

69 139 208

2

Pos: F

G-GS MIN FG FGA PCT FT FTA PCT OR DR TOT AST PF STL TOBLK PTS AVG

61 129 190 54 99 20 74 25

34-34 559 73 161 .453 51 65 .785 44 68 112 45 197 10 50 22 197 5.8

Ht: 5-11

0

Ht: 6-4

60 103 16

78 92 21 84 22

56 127 17

2

50 54 104 17 48 19 20 8 165 5.2

0

17 50 19 20 8 167 4.9

2

G-GS MIN FG FGA PCT FT FTA PCT OR DR TOT AST PF STL TO BLK PTS AVG YEAR 26-20 653 63 172 .366 44 53 .830 20 56 76 78 65 23 74 9 196 7.5 Three-point FG: 26-68 (.382)

No: 14

No: 3

46 .848

0 N/A

Departed: Traded to Phoenix on Jan. 31, 2009 in exchange for Kelly Miller and LaToya Pringle.

.706 83

.817 63

.664

Totals 170-170 4409 590 1368 .431 515 676 .762 320 578 898 293 509 84 364 134 1695 10.0

**Departed:** Traded to Detroit on June 21, 2008 in exchange for LaToya Thomas

0

34-0 441 55 150 .367 39 46 .848 52 54 106

.442 125 177

342 .374 136 161 .845

87 131

Three-point FG: 2004: 0-2 (.000); 2005: 0-2 (.000); 2006: 0-1 (.000); 2007: 0-0 (.000); 2008: 0-0 (.000);

292 .455 116 142

Acquired: 2007 WNBA Draft (2nd Round/14th Overall).

54 145 .372 39

5 .200

Three-point FG: 2007: 18-66 (.273); 2008: 0-0 (.000); Totals: 15-66 (.273)

Acquired: 2004 WNBA Draft (1st Round/6th Overall).

308

265 .453



2007

2008

YEAR

2004

2005

2006

2007

2008

### **PLAYERS** Augustus

Brunson

**Dantas** 

McCarville

L. Moore

M. Moore

Peters A. Taylor

Whalen

White Wright

Additional Rights

ADMINISTRATION

MEDIA 2013 SEASON

2013 PLAYOFFS

### **HISTORY**

RECORDS **PLAYOFFS** 

**PRESEASON** 

**OPPONENTS** 

**WNBA** 

**COMMUNITY** 

#### PRIDE. LYNN

College: Kansas '00 No: 34 Pos: F Ht: 6-2 Birthdate: Oct. 16, 1978 Acquired: From Portland with Michele Van Gorp on Feb. 20, 2001 for Kristin Folkl and a 2001 WNBA firstround draft pick (12th overall)

Departed: Waived on July 6, 2003. YEAR G-GS MIN FG FGA PCT FT FTA PCT OR DR TOT AST 2001 68 174 .391 33 55 .600 47 99 146 28 77 28 2002 31-15 589 57 148 .385 8 17 .471 25 78 103 43 73 25 47 25 2003 14 .500 13-0 66 7 3 4 .750 8 9 17 1 11 3 8 1 17 1.3 Totals 76-29 1368 132 336 .393 44 76 .579 80 186 266 72 161 56 101 46 310 4.1 Three-point FG: 2001: 1-4 (.250); 2002: 1-10 (.100); 2003: 0-0 (.000); Totals: 2-14 (.143)

PRINGLE, LATOYA



Birthdate: April 15, 1985

0 0 2 1.0

Birthdate: March 13, 1982

74 45 397 11.7

82 20 392 11 5

College: North Carolina '08 Pos: F/C Ht: 6-3 Birthdate: Sept., 11, 1986 No: 15 Acquired: Traded to Minnesota from Phoenix along with Kelly Miller on Jan. 30, 2009 in exchange for Nicole Ohlde.

Departed: Waived on July 26, 2009.

G-GS MIN FG FGA PCT FT FTA PCT OR DR TOT AST PF STL TO BLK PTS AVG 2009 17-0 159 13 30 .433 11 15 .733 14 23 37 8 22 3 14 14 Three-point FG: 0-0 (.000)



### **QUINN, NOELLE**

College: UCLA. '07 Pos: G Ht: 6-0 Acquired: 2007 Trade.

Departed: Traded to Los Angeles in a three-way deal that netted the Lynx New York's 2010 first-round pick and Raffaella Masciadri from Los Angeles.

MIN FG FGA PCT FT FTA PCT OR DR TOT AST PF STL TOBLK PTS AVG 37 124 .298 15 24 .625 71 89 148 40 29 67 13 2007 34-19 18 2008 32-25 533 47 118 .398 12 18 .667 12 57 69 81 33 21 46 2 116 3.6 66-44 1202 84 242 .347 27 42 .643 30 128 158 229 73 50 113 15 212 3.2 Totals Three-point FG: 2007: 7-38 (.184), 2008: 10-32 (.313); Totals: 17-70 (.243)



YEAR

1999

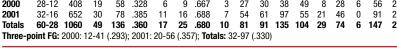
2000

Totals: 0-5 (.000)

#### PAYE. KATE

College: Stanford '95 No: 14 ('00), 7 ('01) Ht: 5-8 Birthdate: March 6, 1974 Pos: G Acquired: Allocated by the WNBA on May 3, 2000. Departed: Waived on May 12, 2002.

YEAR FG FGA PCT FT FTA PCT OR DR TOT AST PF STL TOBLK PTS AVG 2000 28-12 408 19 58 .328 6 9 .667 3 27 30 38 49 8 28 6 56 20 32-16 652 30 78 .385 11 16 .688 7 54 61 97 55 21 46 0 91 2.8 60-28 1060 49 136 .360 17 25 .680 10 81 91 135 104 29 74 6 147 2.5





#### RASMUSSEN, KRISTEN

College: Michigan State. '00 No: 52 Pos: F Ht: 6-4 Birthdate: Nov. 1, 1978 Acquired: Via Trade with Connecticut on March 14, 2008 in exchange for Tamika Raymond. Departed: Waived on Jan. 9, 2009.

G-GS MIN FG FGA PCT FT FTA PCT OR DR TOT AST PF STL TO BLK PTS AVG 31-0 393 27 72 .375 17 23 .739 32 53 85 27 48 12 19 6 Three-point FG: 8-23 (.348)



### **RAYMOND. TAMIKA**

College: Connecticut '02 No: 20 Pos: F Ht: 6-1 Birthdate: April 12, 1980 Acquired: 2002 WNBA Draft (1st Round/6th overall).

**Departed:** Traded to Connecticut on March 14, 2008 for Kristen Rasmussen.

YEAR FG FGA PCT FT FTA PCT OR DR TOT AST 2002 31-31 1023 124 221 .561 63 108 .583 96 133 229 51 57 44 74 13 .668 45 93 2003 34-34 1121 129 193 .484 92 117 209 44 78 34 58 34-33 978 102 189 .540 49 87 .563 82 123 205 38 65 39 66 5 254 7.5 2004 86 156 .551 25 76 95 171 39 52 30 41 2 197 34-9 758 46 .543 5.8 2005 671 65 147 .442 16 36 .444 73 101 174 21 44 16 37 1 147 4.7 31-30 2006 21-2 149 12 20 .600 7 11 .636 16 24 40 6 18 2 9 Totals 185-139 4701 518 926 .559 205 381 .538 435 593 1028 199 314 165 285 31 1246 6.7

Three-point FG: 2002: 3-11 (.273); 2003: 0-2 (.000); 2004: 1-4 (.250); 2005: 0-3 (.000); 2006: 1-9 (.111); 2007: 0-0 (.000); Totals: 5-29 (.172)

### POTTHOFF, ANGIE

Birthdate: June 12, 1974 College: Penn State '97 No: 44 Pos: F Ht: 6-2 Acquired: 2000 WNBA Draft (4th Round/49th overall). Departed: Waived on May 7, 2001.

G-GS MIN FG FGA PCT FT FTA PCT OR DR TOT AST 32-25 710 53 140 .379 18 33 .545 26 59 85 37 84 24 35 5 127 4.0 2 2 3 3-0 8 0 2 .000 0 0 ---0 1 0 0 0 0 0.0 87 24 35-25 718 53 142 .373 18 33 .545 26 61 87 38 Three-point FG: 1999: 3-18 (.167); 2000: 0-1 (.000); Totals: 3-19 (.158)

Birthdate: Jan. 3, 1985





### **REED. BRANDY**

Acquired: 1999 Expansion Draft from Phoenix (1st Round/1st overall).

1999 25-24 757 168 366 .459 53 70 .757 55 96 151 64 57 29 63 17 402 16.1



### 2014 ROSTER

### **PLAYERS**

Augustus

### Brunson

**Dantas** 

McCarville

### L. Moore

M. Moore

### Peters

A. Taylor

## Whalen

White

### Wright

Additional Rights

ADMINISTRATION

MEDIA

2013 SEASON

2013 PLAYOFFS

#### **HISTORY**

RECORDS **PLAYOFFS** 

**PRESEASON** 

**OPPONENTS** 

**WNBA** 

**COMMUNITY** 

Birthdate: Feb. 17, 1977 College: Southern Miss. '98 No: 3 Pos: F Ht: 6-1

Departed: Traded to Phoenix on Feb. 18, 2000 for a 2000 WNBA first-round draft pick (fifth overall).

YEAR G-GS MIN FG FGA PCT FT FTA PCT OR DR TOT AST PF STL TOBLK PTS AVG Three-point FG: 13-38 (.342)



#### SAM. SHERI

College: Vanderbilt '96 Ht: 6-0 Birthdate: May 5, 1974 No: 55 Pos: F

Acquired: 2003 WNBA Dispersal Draft (2nd overall)

Departed: Traded to Seattle with Janell Burse on April 15, 2004 for Amanda Lassiter and a 2004 WNBA first-round draft pick (sixth overall).

YEAR G-GS MIN FG FGA PCT FT FTA PCT OR DR TOT AST PF STL TOBLK PTS AVG 2003 34-28 953 138 360 .383 74 105 .705 46 96 142 88 70 38 48 6 374 11.0 Three-point FG: 24-73 (.329)



No: 23 Pos: G Ht: 6-0 Birthdate: Jan. 31, 1979 Acquired: From Miami on April 20, 2001 for Marla Brumfield

Departed: Retired from the WNBA on April 23, 2004.

YEAR G-GS MIN FG FGA PCT FT FTA PCT OR DR TOT AST 33 103 .320 13 17 .765 15 35 2001 24-8 50 34 34 11 17 6 87 2002 30-9 509 42 87 .483 26 30 .867 7 44 51 37 47 15 27 4.1 2003 16-0 118 6 17 .353 0 0 --- 7 11 18 7 6 3 8 1 15 70-17 1050 81 207 .391 39 47 .830 29 90 119 78 87 29 52 12 226 3.2

Three-point FG: 2001: 8-43 (.186); 2002: 14-33 (.424); 2003: 3-9 (.333); Totals: 25-85 (.294)



### **SLAUGHTER. GWEN**

College: Tulane '03 No: 45 Pos: F Ht: 6-3 Birthdate: July 1, 1980 Acquired: Signed as a free agent on April 26, 2004.

**Departed:** Contract expired on Jan. 14, 2005.

YEAR G-GS MIN FG FGA PCT FT FTA PCT OR DR TOT AST PF STL TO BLK PTS AVG 2004 7 0 1 .000 2 2 1.000 0 1 1 0 0 0 0 1 2 0.7 Three-point FG: 0-0 (.000)



### **SMITH, CHARMIN**

College: Stanford '97 No: 21 Ht: 5-10 Birthdate: May 2, 1975 Pos: G Acquired: Allocated by the WNBA on May 14, 1999.

**Departed:** Selected by Seattle in the 2000 WNBA Expansion Draft (6th Round/23rd overall)

YEAR G-GS MIN FG FGA PCT FT FTA PCT OR DR TOT AST PF STL TOBLK PTS AVG 13-0 56 1 9 .111 8 10 .800 2 7 9 2 10 1 5 0 10 0.8 Three-point FG: 0-4 (.000)



#### SMITH. CRYSTAL College: lowa '06

No: 15 Pos: G Ht: 5-6 Birthdate: Mar. 12, 1984 Acquired: Claimed off waivers from Houston on May 2, 2008

Departed: Waived on May 18, 2009

YEAR G-GS MIN FG FGA PCT FT FTA PCT OR DR TOT AST PF STL TOBLK PTS AVG 2008 0 0 0 N/A 0 0 N/A 0 0 0 0 0 Three-point FG: 0-0 (.000)



### **SMITH, KATIE**

No: 14 ('99), 30 ('00-'05) College: Ohio State '96 Pos: G Ht: 5-11 Birthdate: June 4, 1974 Acquired: Allocated by WNBA on May 3, 1999.

**Departed:** Traded to Detroit along with a 2006 WNBA second-round pick (17th overall) on July 30, 2004 for

Chandi Jones, Stacey Thomas and a 2006 WNBA first-round pick (7th overall). YEAR MIN FG FGA PCT FT FTA PCT OR DR TOT AST PF STL TOBLK PTS AVG 1999 30-29 971 113 292 .387 72 94 .766 42 46 88 60 106 2000 32-32 482.421152 175 .869 28 65 93 90 71 2001 32-32 1234 519.393 246 275 .895 40 82 122 70 94 23 2002 31-31 1138 162 401.404 126 153 .824 24 68 92 79 87 32 70 7 512 16.5 2003 455.457126 143 .881 40 98 138 84 112 25 34-34 1185 208 67 2004 800 137 318 .43198 109 .899 67 84 52 63 23 51 6 432 18.8 23-23 17 2005 23-23 766 100 261 .383 71 9 .789 12 43 55 61 46 25 54 2 306 13.3 Totals 205-204 7287 1127 2728 .413 891 1039 .857 203 469 672 496 579 191 460 43 3605 17.6 Three-point FG: 1999: 52-136 (.382); 2000: 88-232 (.379); 2001: 85-240 (.354); 2002: 62-188 (.330); 2003:

78-200 (.390); 2004: 60-139 (.432); 2005: 35-104 (.337); **Totals:** 460-1239 (.371)



### STANSBURY, TIFFANY

College: North Carolina State '06 No: 42 Pos: F Ht: 6-3 Birthdate: Jan. 16, 1983 Acquired: Signed as a Free Agent on May 25, 2007

Departed: Waived on May 15, 2008

G-GS MIN FG FGA PCT FT FTA PCT OR DR TOT AST PF STL TOBLK PTS AVG 30-14 437 55 120 .458 20 39 .513 50 80 130 15 78 13 29 11 130 4.3 Three-point FG: 0-0 (.000)



#### STIRES. SHANELE

College: Kansas State '95 No: 3 Pos: F Ht: 5-11 Birthdate: May 21, 1972 Acquired: 2000 WNBA Draft (4th Round/56th overall). **Departed:** Retired from the WNBA on April 30, 2003.

YEAR G-GS MIN FG FGA PCT FT FTA PCT OR DR TOT AST PF STL TOBLK PTS AVG 2000 21-0 13 29 .448 4 6 .667 6 8 14 7 22 6 117 7 .714 10 17 27 14 26 2001 18-5 201 20 53 .377 5 8 19 2002 9-0 2 4 .500 1 2 .500 4 2 6 1 3 0 2 1 Totals 48-5 340 35 86 .407 10 15 .667 20 27 47 22 51 14 35 5 Three-point FG: 2000: 5-10 (.500); 2001: 6-25 (.240); 2002: 1-2 (.500); Totals: 12-37 (.324)



### TATE. SONJA

College: Arkansas State '93 No: 19 ('99), 10 ('00) Pos: G Ht: 5-8 Birthdate: Sept. 7, 1971 Acquired: 1999 WNBA Draft (4th Round/43rd overall); Allocated by the WNBA on April 25, 2002. Departed: Waived on May 27, 2001; Placed on the Suspended List on May 24, 2002; Waived on May 7, 2003.

YEAR G-GS FG FGA PCT FT FTA PCT OR DR TOT AST PF STL TOBLK PTS AVG 1999 32-18 828 52 147 .354 23 30 .767 48 79 127 100 84 36 65 3 143 4.5 2000 8-0 94 10 22 455 1 2 .500 6 7 13 5 13 3 7 0 27 34 **Totals** 40-18 922 62 169 .367 24 32 .750 54 86 140 105 97 39 72 3 170 4.3 Three-point FG: 1999: 16-67 (.239); 2000: 6-11 (.545); Totals: 22-78 (.282)



### THOMAS, CHRISTI

College: Georgia '04 No: 4 Pos: F/C Ht: 6-4 Birthdate: Aug. 14, 1982 Acquired: Traded to Minn. on Jan. 30, 2009 from Los Angeles iin exchange for Vanessa Hayden-Johnson. Departed: Waived on July 17, 2009.

G-GS MIN FG FGA PCT FT FTA PCT OR DR TOT AST PF STL TOBLK PTS AVG 11-0 66 1 21 .048 1 2 .500 5 10 15 3 15 Three-point FG: 0-7 (.000)





### THOMAS, LATOYA

Ht: 6-2 College: Mississippi State '03 No: 32 Pos: F Birthdate: June 6, 1981 Acquired: From Detroit on June 21, 2008 in exchange for Eshaya Murphy. Departed: Free-Agency

YEAR G-GS MIN FG FGA PCT FT FTA PCT OR DR TOT AST PF STL TOBLK PTS AVG 2008 13-0 147 19 38 .500 4 9 .44 8 17 25 3 16 2 18 0 47 3.6 Three-point FG: 5-7 (.714)



### 2014 ROSTER

**PLAYERS** 

### Augustus

Brunson

**Dantas** 

McCarville

L. Moore

M. Moore

Peters

A. Taylor Whalen

White

Wright Additional Rights

ADMINISTRATION

MEDIA

2013 SEASON 2013 PLAYOFFS

**HISTORY** 

RECORDS **PLAYOFFS** 

**PRESEASON** 

**OPPONENTS** 

**WNBA** 

**COMMUNITY** 



### THOMAS, STACEY

College: Michigan '00 Birthdate: Aug. 29, 1978 No: 9 Pos: F Ht: 5-10 Acquired: From Detroit along with Chandi Jones and a 2006 WNBA first-round pick (7th overall) on July 30, 2004 for Katie Smith and a 2006 WNBA second-round pick (17th overall).

Departed: Signed with Charlotte on April 12, 2006.

YEAR G-GS MIN FG FGA PCT FT FTA PCT OR DR TOT AST PF STL TOBLK PTS AVG 2005 3 2.000 0 0 --- 1 1 2 0 0 0 0 0 0 0.0 Three-point FG: 0-0 (.000)



No: 10 Pos: G Ht: 5-9 Birthdate: Aug. 7, 1982 Acquired: 2006 WNBA Draft (1st Round/7th overall).

Departed: Waived on May 14, 2007.

YEAR G-GS MIN FG FGA PCT FT FTA PCT OR DR TOT AST PF STL TOBLK PTS AVG 22-0 143 5 27 .185 5 8 .625 4 14 18 19 11 4 14 2 16 0.7 Three-point FG: 1-8 (.125)



### THORN, ERIN

College: BYU '03 Pos: G Ht: 5-10 Birthdate: May 19, 1981 No: 5 Acquired: Signed as a free agent on Feb. 13, 2012.

Departed: Waived on Jan. 11, 2013.

YEAR G-GS MIN FG FGA PCT FT FTA PCT OR DR TOT AST PF STL TOBLK PTS AVG 26-0 195 17 47 .362 6 61.000 5 19 24 24 2012 3 4 13 0 52 2.0 Three-point FG: 12-34 (.353)



#### VAN GORP. MICHELLE

College: Duke '99 No: 31 Pos: C Ht: 6-6 Birthdate: May 10, 1977 Acquired: From Portland along with Lynn Pride on Feb. 20, 2001, for Kristin Folkl and a 2001 WNBA firstround draft pick (12th overall).

Departed: Contract expired on Jan. 15, 2005.

YEAR G-GS FG FGA PCT FT FTA PCT OR DR TOT AST PF STI TO BLK PTS AVG 2001 22-8 243 15 40 .375 11 20 .550 15 19 34 12 36 3 18 6 2002 22-13 352 90 .456 16 22 .727 29 35 64 53 41 14 6 20 11 100 2003 31-1 528 70 162 .432 35 52 .673 32 75 107 17 87 10 56 20 175 2004 19 .474 4 8 .500 6 7 13 8 83-22 1189 135 311 .434 66 102 .647 82 136 218 44 184 19 101 38 338 4.1 Three-point FG: 2001: 0-1 (.000); 2002: 2-7 (.286); 2003: 0-1 (.000); 2004: 0-1 (.000); Totals: 2-10 (.200)



### WIGGINS. CANDICE

College: Stanford '08 Birthdate: Feb. 14, 1987 No: 11 Pos: G Ht: 5-11 Acquired: 2008 WNBA Draft (1st Round/3rd Overall).

Departed: Traded to Tulsa as part of three-team trade in which Minnesota received Janel McCarville and Tulsa's 2014 second-round pick on March 1, 2013.

YEAR G-GS MIN FG FGA PCT FT FTA PCT OR DR TOT AST PF STL TOBLK PTS AVG 2008 30-1 824 137 340 .403 161 197 .817 39 58 97 90 113 54 57 2009 34-34 1017 135 360 .375 134 150 .893 30 70 100 88 99 41 81 7 446 13.1 2010 .405 29 30 .967 7 22 8-7 238 30 74 15 17 21 14 19 0 110 13.8 582 68 176 .386 24 .625 57 63 2011 34-0 15 6 50 59 18 30 7 200 71 197 .360 32 37 .865 11 62 73 67 67 24 61 4 232 741 140-43 3402 441 1147 .386 371 438 .865 93 262 355 312 359 151 248 25 1460

10.4Three-point FG: 2008: 37-121 (.306); 2009: 42-131 (.321); 2010: 21-46 (.457); 2011: 49-124 (.395); 2012: 58-146 (.397): Totals: 207-568 (.364)



### WHITING-RAYMOND, VAL

College: Stanford '93 No: 52 Pos: F Ht: 6-2 Birthdate: April 9, 1972 Acquired: From Detroit on April 20, 2001 for a 2002 WNBA second-round draft pick (22nd overall). Departed: Waived on June 25, 2002.

FG FGA PCT FT FTA PCT OR DR TOT AST PF STL TOBLK PTS AVG 2001 26-15 462 24 90 .267 40 54 .741 25 58 83 16 62 15 34 14 6-3 4 13 .308 5 12 .417 3 6 9 5 10 2 4 2 32-18 514 28 103 .272 45 66 .682 28 64 92 21 72 17 Totals 38 16 101 3.2 Three-point FG: 2001: 0-1 (.000); 2002: 0-0 (---); Totals: 0-1 (.000)



#### WILLIAMS, ADRIAN

College: Southern California '99 No: 34 Pos: F Ht: 6-4 Birthdate: Feb. 15 1977 Acquired: Signed as a free agent on Feb. 1, 2006. Departed: F

YEAR G-GS MIN FG FGA PCT FT FTA PCT OR DR TOT AST PF STL TOBLK PTS AVG 32-0 488 60 134 .448 37 69 .536 40 109 149 8 60 25 Three-point FG: 0-1 (.000)



### **ZOLL, SHARNEE**

College: Virginia '08 No: 5 Pos: G Ht: 5-7 Birthdate: July 11, 1986 Acquired: Claimed off of Waivers from Los Angeles on May 18, 2008

Departed: Waived on June 26, 2008

YEAR G-GS MIN FG FGA PCT FT FTA PCT OR DR TOT AST PF STL TOBLK PTS AVG 2008 6-0 30 2 8 .250 5 6 .833 1 2 3 3 2 1 3 0 Three-point FG: 1-3 (.333)



# **Lynx Draft History**

### 1999 WNBA DRAFT

2000 WNBA DRAFT

Col
Aus
Col
Col
Col

# ollege/Team

olumbus Quest (ABL) ustralia (WNBL) olumbus Quest (ABL) olumbus Quest (ABL) olumbus Quest (ABL)

### **SCHEDULE**

### TABLE OF CONTENTS 2014 ROSTER

### **PLAYERS**

Augustus

Brunson

Dantas

Liston

McCarville

L. Moore M. Moore

Peters

A. Taylor

Whalen White

Wright

**Additional Rights** 

ADMINISTRATION

**MEDIA** 

2013 SEASON

2013 PLAYOFFS

#### **HISTORY**

**RECORDS PLAYOFFS** 

**PRESEASON** 

**OPPONENTS** 

**WNBA** 

**COMMUNITY** 

# 2001WNBA DRAFT

Svetlana Abrosimova

Erin Buescher

Janell Burse\*

Megan Taylor

Tombi Bell

**Plaver** 

Player	POS.	Ht.	Draft Selection	UC
Grace Daley*	G	5-6	1st Round, 5th Overall	Tu
Betty Lennox	G	5-8	1st Round, 6th Overall	Lo
Maylana Martin**	F	6-3	1st Round, 10th Overall	UC
Marla Brumfield	G	5-9	2nd Round, 22nd Overall	Ric
Keitha Dickerson**	F	5-10	2nd Round, 24th Overall	Te
Phylesha Whaley	F	5-10	3rd Round, 38th Overall	0k
Jana Lichnerova	С	6-3	4th Round, 54th Overall	St.
Shanele Stires**	F	5-11	4th Round, 56th Overall	Co
* - from Phoenix for Brandy Reed	** – froi	n Miami for Marl	ies Askamp	

Ht.

6-2

6-2

6-5

5-5

5-10

Pos.

С

G

G

\* - from Washington for Annie Burgess (formerly LaFleur)

Duett Calcation

**Draft Selection** 

### College/Team

ulane ouisiana Tech CLA ice exas Tech klahoma . Joseph's olumbus Quest (ABL)

### Oallana /Taana

### 2002 WNBA DRAFT

Player	Pos.	Ht.	Draft Selection	College/Tean
Tamika Williams	F	6-2	1st Round, 6th Overall	Connecticut
Lindsey Meder	G	5-8	3rd Round, 38th Overall	lowa
Sharron Francis	G	5-8	4th Round, 54th Overall	Old Dominion

### 2003 WNBA DRAFT

Player	Pos.	<b>Ht.</b> 5-11 6-3 6-3	Draft Selection	College/Team
Teresa Edwards	G		2nd Round, 14th Overall	Georgia
Jordan Adams	C		2nd Round, 18th Overall	New Mexico
Carla Bennett	C		3rd Round, 29th Overall	Drake

#### 2004 WNBA DRAFT

Player	Pos.	Ht.	<b>Draft Selection</b>	College/Team
Nicole Ohlde*	F	6-5	1st Round, 6th Overall	Kansas State
Vanessa Hayden	С	6-4	1st Round, 7th Overall	Florida
Tasha Butts	F	5-11	2nd Round, 20th Overall	Tennessee
Amber Jacobs	G	5-8	3rd Round, 33rd Overall	Boston College
Kate Bulger**	G	5-11	3rd Round, 38th Overall	West Virginia
* - from Seattle for Sheri Sam	** - fro	m Detroit for Tai	mara Moore	-

### 2005 WNBA DRAFT

Player	Pos.	Ht.	<b>Draft Selection</b>	College/Team
Kristen Mann	F	6-2	1st Round, 11th Overall	UC Santa Barbara
Jacqueline Batteast*	F	6-2	2nd Round, 17th Overall	Notre Dame
Monique Bivins * - from Charlotte for Helen Darling	G	5-9	3rd Round, 37th Overall	Alabama

### 2006 WNBA DRAFT

Player	Pos.	Ht.	Draft Selection	College/Team
Seimone Augustus	G	6-1	1st Round, 1st Overall	Louisiana State
Shona Thorburn*	G	5-10	1st Round, 7th Overall	Utah
Megan Duffy	G	5-7	3rd Round, 31st Overall	Notre Dame

<sup>\* -</sup> from Detroit for Katie Smith

### 2007 WNBA DRAFT

Player	Pos.	Ht.	<b>Draft Selection</b>	College/Team
Noelle Quinn	G	6-0	1st Round, 4th Overall	UCLA
Eshaya Murphy	G	5-11	2nd Round, 15th Overall	Southern California
Brooke Smith*	С	6-3	2nd Round, 23rd Overall	Stanford
Kathrin Ress**	F	6-4	2nd Round, 24th Overall	Boston College

<sup>\* –</sup> from Sacramento for Adrian Williams \*\* – from Detroit for Jacqueline Batteast

### 2008 WNBA DRAFT

Player	Pos.	Ht.	Draft Selection	College/Team
Candice Wiggins	G	5-111/2	1st Round, 3rd Overall	Stanford
Nicky Anosike	С	6-4	2nd Round, 16th Overall	Tennessee
Charde Houston	F	6-1	3rd Round, 30th Overall	Connecticut

### 2009 WNRA DRAFT

200711110/10/1				
Player	Pos.	Ht.	<b>Draft Selection</b>	College/Team
Renee Montgomery	G	5-7	1st Round, 4th Overall	Connecticut
Quanitra Hollingsworth*	С	6-5	1st Round, 9th Overall	Virginia Commonwealth
Rashanda McCants*	F	6-1	2nd Round, 15th Overall	North Carolina
Emily Fox	G	5-9	3rd Round, 30th Overall	Minnesota
* - from Washington for Lindsey	Harding			

### 2010 WNBA DRAFT

Player	Pos.	Ht.	Draft Selection	College/Team		
Monica Wright	G	5-11	1st Round, 2nd Overall	Virginia		
Kelsey Griffin*	F	6-2	1st Round, 3rd Overall	Nebraska		
Gabriela Marginean	F	6-1	3rd Round, 26th Overall	Drexel		
* - traded to Connecticut in exchange for its 2011 first and second round picks						

<sup>2011</sup>WNBA DRAFT

Player Maya Moore Amber Harris	Pos. F	Ht. 6-0 6-5	Draft Selection 1st Round, 1st Overall 1st Round, 4th Overall	College/Team Virginia Nebraska
Jessica Breland*	F	6-4	2nd Round, 13th Overall	1102140144
Felicia Chester** Kachine Alexander	F G	6-3 5-11	2nd Round, 14th Overall	
Kachine Alexander	G	5-11	3rd Round, 26th Overall	

<sup>\* -</sup> traded to New York in exchange for No. 22 overall pick (Angel Robinson) and 2012 second-round pick
\*\* - traded to Atlanta in exchange for No. 18 overall pick (Rachel Jarry) and 2012 second-round pick



# **Lynx Draft History**

# SCHEDULE

# TABLE OF CONTENTS

### 2014 ROSTER

**PLAYERS** 

Augustus

Brunson

Dantas

Liston McCarville

L. Moore
M. Moore

Peters

A. Taylor

Whalen

White Wright

Additional Rights

**ADMINISTRATION** 

**MEDIA** 

2013 SEASON

2013 PLAYOFFS

### **HISTORY**

**RECORDS** 

**PLAYOFFS** 

**PRESEASON** 

**OPPONENTS** 

WNBA

**COMMUNITY** 

### 2012 WNBA DRAFT

Player	Pos.	Ht.	<b>Draft Selection</b>	College/Team
Devereaux Peters	F	6-2	1st Round, 3rd Overall	Notre Dame
Damiris Dantas	С	6-4	1st Round, 12th Overall	Brazil
Julie Wojta	G/F	6-0	2nd Round, 18th Overall	Wisconsin-Green Bay
Kayla Standish	F	6-2	2nd Round, 19th Overall	Gonzaga
Nika Baric	G	5-7	2nd Round, 20th Overall	Slovenia
Jacki Gemelos	G	6-0	3rd Round, 31st Overall	USC

### 2013 WNBA DRAFT

Player	Pos.	<b>Ht.</b>	Draft Selection	College/Team
Lindsey Moore	G	5-9	1st Round, 12th Overall	Nebraska
Ta'Shauna Rodgers	G	5-11	2nd Round, 14th Overall	Georgetown
Janeesa Jeffery	G	5-10	2nd Round, 24th Overall	Colorado
Walteia Rolle	C	6-6	3rd Round, 31st Overall	USC

### 2014 WNBA DRAFT

Pos.	Ht.	<b>Draft Selection</b>	College/Team
F	6-1	1 Round, 12th Overall	Duke
С	6-4	2 Round, 15th Overall	West Virginia
G	5-9	2 Round, 24th Overall	Vanderbilt
F	6-1	4 Round, 36th Overall	Louisville
	F C G	F 6-1 C 6-4 G 5-9	F 6-1 1 Round, 12th Overall C 6-4 2 Round, 15th Overall G 5-9 2 Round, 24th Overall



2014 ROSTER

**PLAYERS** 

Augustus

**Dantas** 

L. Moore

M. Moore

White

**Additional Rights** 

2013 SEASON

**HISTORY** 

**RECORDS** 

**PLAYOFFS** 

**WNBA** 

**COMMUNITY** 

2013 PLAYOFFS

ADMINISTRATION

TABLE OF CONTENTS

# All-Time College Roster

Alabama-1 Navonda Moore

Arizona-1 Adia Barnes

Arkansas State-1 Sonja Tate

Boston College-2 Amber Jacobs, Kathrin Ress

BYU-1 Erin Thorn

Connecticut-5 Svetlana Abrosimova, Charde Houston, Renee Montgomery, Maya Moore,

Tamika Raymond

Drexel-1 Gabriela Marginean

Duke-4 Lindsey Harding, Georgia Schweitzer, Michele Van Gorp, Tricia Liston

Florida-1 Vanessa Hayden-Johnson

Florida State-1 Roneeka Hodges

Brunson Georgia-5 Kiesha Brown, Teresa Edwards, Tasha Humphrey, Kelly Miller, Christi Thomas

Georgetown-2 Rebekkah Brunson, Sugar Rodgers George Washington-2 Jesica Adair, Anna Montanana

Liston Houston-1 Chandi Jones

McCarville Kansas-2 Angela Aycock, Lynn Pride

Kansas State-2 Shanele Stires, Nicole Ohlde

lowa-2 Lindsey Meder, Crystal Smith

Louisiana State-1 Seimone Augustus Louisiana Tech-1 Betty Lennox

Peters Louisville 1 - Asia Taylor

A. Taylor The Master's College-1 Erin Buescher

Michigan-1 Stacey Thomas

Whalen Michigan State -1 Kristen Rasmussen

Minnesota-2 Lindsay Whalen, Janel McCarville

Wright Mississippi State-1 LaToya Thomas

Missouri-1 Amanda Lassiter

New Mexico-1 Jordan Adams

Nebraska -1 Lindsey Moore

MEDIA Notre Dame-2 Jacqueline Batteast, Megan Duffy

North Carolina-2 Rashanda McCants, LaToya Pringle

North Carolina State-2 Tynesha Lewis, Tiffany Stansbury

Ohio State-1 Katie Smith

Old Dominion-1 Hamchetou Maiga-Ba

Penn State-2 Angie Potthoff, Helen Darling

Purdue-1 Stacey Lovelace-Tolbert

Rice-1 Marla Brumfield

South Carolina-1 Shaunzinski Gortman

PRESEASON Southern California-2 Shay Murphy, Adrian Williams

OPPONENTS Southern Mississippi-1 Brandy Reed

St. Edward's-1 Taj McWilliams-Franklin

Stanford-6 Kristin Folkl, Kate Paye, Charmin Smith, Val Whiting-Raymond, Susan King

Borchardt, Candice Wiggins

Tennessee-4 Nicky Anosike, Tasha Butts, Tonya Edwards, Alexis Hornbuckle

Texas-1 (Andrea Lloyd Curry

Texas Tech-1 Keitha Dickerson

Tulane-3 Janell Burse, Grace Daley, Gwen Slaughter

UCLA-2 Maylana Martin, Noelle Quinn

UC Santa Barbara-1 Kristen Mann

**Utah-1** Shona Thorburn

Vanderbilt-2 Sheri Sam, Asia Bussie

Virginia-2 Monica Wright, Sharnee Zoll

Virginia Commonwealth-1 Quanitra Hollingsworth

West Virginia 1 - Asya Bussie

Wisconsin-1 Tamara Moore

Xavier-1 Amber Harris

Australia-4 Trisha Fallon, Annie LaFleur, Kristi Harrower, Rachel Jarry

Spain-1 Nuria Martinez



2014 ROSTER **PLAYERS** Augustus Brunson **Dantas** Liston McCarville L. Moore M. Moore Peters A. Taylor Whalen White Wright Additional Rights **ADMINISTRATION** 

**MEDIA** 2013 SEASON 2013 PLAYOFFS **HISTORY RECORDS PLAYOFFS** 

**PRESEASON OPPONENTS WNBA COMMUNITY** 

TABLE OF CONTENTS

# **All-Time Numbers**

00	Lindsey Moore
1	Tasha Butts/Tynesha Lewis/Kathrin Ress/Jessica Adair
2	Susan King Borchardt/Kelly Miller
3	Brandy Reed/Shanele Stires/Nicole Ohlde/Asya Bussie
4	Grace Daley/Teresa Edwards/Christi Thomas/Janel McCarville
5	Andrea Lloyd Curry/Stacey Lovelace-Tolbert/Megan Duffy/Sharnee Zoll/Roneeka Hodges/Erin Thorn/Tan White
6	Amber Harris (also 11)
7	Kate Paye (also 14)
8	Kristi Harrower/Kiesha Brown/Rashanda McCants/Taj McWilliams-Franklin
9	Trisha Fallon/Stacey Thomas/Quanitra Hollingsworth
10	Sonja Tate (also 19)/Lindsey Meder/Shona Thorburn/Lindsey Harding/ Christina Foggie
11	Erin Buescher/Nuria Martinez/Candice Wiggins/Amber Harris
12	Angela Aycock/Helen Darling/Anna Montanana/Rachel Jarry
13	Tonya Edwards/Maylana Martin/Chandi Jones/Lindsay Whalen
14	Katie Smith (also 30)/Kate Paye (also 7)/Shay Murphy/Alexis Hornbuckle/Devereaux Peters
15	Crystal Smith/Sugar Rodgers
19	Sonja Tate (also 10)
20	Tamika Raymond/Charde Houston (also 24)/Renee Montgomery/Nuria Martinez (also 11)/ Tricia Liston
21	Charmin Smith/Tamara Moore/Jacqueline Batteast/Nicky Anosike
22	Betty Lennox/Monica Wright
23	Georgia Schweitzer/Amber Jacobs/Maya Moore
24	Kristin Folkl/Amanda Lassiter/Charde Houston
25	Marla Brumfield/Svetlana Abrosimova
30	Katie Smith (also 14)/Anna DeForge
31	Michele Van Gorp/ Asia Taylor
32	Adia Barnes/Shaunzinski Gortma/ LaToya Thomas/Rebekkah Brunson
33	Janell Burse/Seimone Augustus
34	Lynn Pride/Adrian Williams/Navonda Moore/Tasha Humphrey/Damiris Dantas
35	Annie LaFleur
40	Keitha Dickerson/Jordan Adams
42	Tiffany Stansbury
44	Angie Potthoff/Kristen Mann/Gabriela Marginean
45	Gwen Slaughter/Noelle Quinn
52	Val Whiting-Raymond/Kristen Rasmussen
55	Sheri Sam/Vanessa Hayden
99	Hamchetou Maiga-Ba

177



### TABLE OF CONTENTS 2014 ROSTER

### **PLAYERS**

Augustus

Brunson

**Dantas** Liston

McCarville

L. Moore

M. Moore

Peters

A. Taylor

Whalen

White Wright

**Additional Rights** 

**ADMINISTRATION** 

MEDIA

2013 SEASON

2013 PLAYOFFS

### **HISTORY RECORDS**

**PLAYOFFS PRESEASON OPPONENTS** 

**WNBA** 

COMMUNITY

Mercury for a first-round draft pick (fifth overall) in the 2000 WNBA Draft.

APR. 14 Traded center Marlies Askamp to the Miami Sol for a first-round pick (10th overall), a

### **All-Time Transactions**

The following significant transactions occurred on these dates in the history of the Minnesota Lynx

#### 1998 -

SEPT. 15 The WNBA allocated the first player to the Minnesota entry: Stanford forward Kristin Folkl.

NOV. 17 Hired Brian Agler as head coach and general manager.

**DEC. 3** Hired Kelly Kramer and Heidi VanDerveer as assistant coaches.

### 1999 -

APR. 6 Selected four players in the 1999 WNBA Expansion Draft: Forward Brandy Reed (Phoenix Mercury), guard Kim Williams (Utah Starzz), forward Octavia Blue (Los Angeles Sparks) and forward Adia Barnes (Sacramento Monarchs).

MAY 3 The WNBA allocated forward Katie Smith to Minnesota.

MAY 4 Selected five players in the 1999 WNBA Draft: Columbus Quest guard Tonya Edwards (first round, seventh overall), WNBL forward Trisha Fallon (second round, 19th overall). Columbus Quest forward Andrea Llovd Curry (third round, 31st overall). Columbus Quest guard Sonja Tate (fourth round, 43rd overall and Columbus Quest forward Angie Potthoff (fourth round, 49th overall).

MAY 14 The WNBA allocated guard Jamie Redd. forward Carol Ann Shudlick, forward Charmin Smith. quard Itoro Umoh and forward DeMva Walker to Minnesota

MAY 17 Waived guard Jamie Redd and forward Carol Ann Shudlick.

MAY 19 Waived quard Itoro Umoh and forward DeMva Walker.

MAY 21 Waived forward Octavia Blue.

MAY 26 The WNBA allocated guard Annie LaFleur to Minnesota.

JUNE 1 The WNBA allocated guard Shelley Sandie to Minnesota.

JUNE 8 Waived guard Kim Williams.

JUNE 9 Waived guard Shelley Sandie.

OCT. 27 Traded forward Adia Barnes, guard Tonya Edwards and forward Trisha Fallon to the Phoenix Mercury for center Marlies Askamp, forward Angela Aycock and guard Kristi Harrower.

**DEC. 15** Seattle selected two Lynx players in the 2000 WNBA Expansion Draft: forward Angela Avcock (third round, 10th overall) and forward Charmin Smith (sixth round, 23rd overall).

### 2000

FEB. 18 Traded forward Brandy Reed to the Phoenix

second-round pick (24th overall) and a fourth-round pick (56th overall) in the 2000 WNBA Draft.

APR. 25 Selected eight players in the 2000 WNBA Draft: Tulane guard Grace Daley (first round, fifth overall), Louisiana Tech quard Betty Lennox (first round, sixth overall), UCLA forward Maylana Martin (first round, 10th overall), Rice guard Marla Brumfield (second round, 22nd overall), Texas Tech forward Keitha Dickerson (second round, 24th overall), Oklahoma forward Phylesha Whaley (third round, 38th overall). St. Joseph's center Jana Lichnerova (fourth round, 54th overall) and Columbus Quest forward Shanele Stires (fourth round, 56th overall).

MAY 3 The WNBA allocated center Marta DeSouza Sobral, forward Dale Hodges, forward Elena Paparazzo, guard Kate Pave and guard Kim Smallwood to Minnesota.

MAY 8 Waived forward Dale Hodges and center Jana Lichnerova.

MAY 11 Waived center Marta DeSouza Sobral, forward Elena Paparazzo, guard Kim Smallwood and forward Phylesha Whaley.

MAY 28 Placed forward Angie Potthoff (plantar fasciitis, right foot) on the Injured List.

JULY 1 Placed forward Andrea Lloyd Curry (torn ACL. left knee) on the Injured List: activated forward Angie Potthoff from the Injured List.

JULY 5 Placed guard Sonja Tate (osteoarthritis, right knee) on the Injured List; signed forward Angela Aycock to a seven-day contract.

JULY 19 Signed forward Angela Avcock for the remainder of the season.

SEPT. 18 Traded guard Grace Daley to the New York Liberty for a first-round pick (12th overall) in the 2001 WNBA Draft.

### 2001

FEB. 20 Traded forward Kristin Folkl and a firstround draft pick (12th overall) in the 2001 WNBA Draft to the Portland Fire for forward Lynn Pride and center Michele Van Gorp.

APR. 17 Traded guard Annie Burgess (formerly LaFleur) to the Washington Mystics for a second-round draft pick (28th overall) in the 2001 WNBA Draft.

APR. 20 Selected five players in the 2001 WNBA Draft: Connecticut forward Svetlana Abrosimova (first round, seventh overall), The Master's College guard Erin Buescher (second round, 23rd overall), Tulane center Janell Burse (second round, 28th overall). Florida quard Tombi Bell (third round, 39th overall) and Iowa State guard Megan Taylor (fourth round, 55th overall); traded quard Marla Brumfield to the Miami Sol for the draft rights to guard Georgia Schweitzer (second round, 21st overall); acquired forward Val Whiting-Raymond from the Detroit Shock for a second-round pick (22nd overall) in the 2002

WNBA Draft.

APR. 25 Waived forward Angela Aycock.

APR. 30 The WNBA allocated forward Jo Hill to Minnesota.

MAY 7 Waived guard Tombi Bell and forward Angie Potthoff.

**MAY 18** Placed guard Sonja Tate on the Suspended List.

MAY 24 Waived forward Keitha Dickerson

**MAY 25** Waived guard Megan Taylor.

Waived forward Andrea Lloyd Curry and guard Sonja Tate; placed forward Jo Hill on the Suspended List: placed forward Syetlana Abrosimoya (tarsal dislocation of the second metatarsal, left foot) and Shanele Stires (lower back strain) on the Injured List.

JUNE 13 Placed guard Kristi Harrower (torn ACL and sprained MCL. left knee) on the Injured List: activated forward Shanele Stires from the Injured List; waived forward Jo Hill.

JUNE 21 Placed quard Betty Lennox (strained left hip capsule) on the Injured List; activated forward Svetlana Abrosimova from the Injured List.

AUG. 4 Placed forward Val Whiting-Raymond (sprained right ankle) on the Injured List; activated guard Betty Lennox from the Injured List.

AUG. 12 Placed forward Shanele Stires (plantar fasciitis, right foot) on the Injured List; activated forward Val Whiting-Raymond.

### 2002 -

APR. 19 Selected three players in the 2002 WNBA Draft: Connecticut forward Tamika Williams (first round, six overall), lowa guard Lindsey Meder (third round, 38th overall) and Old Dominion guard Shárron Francis (fourth round, 54th overall); traded forward Erin Buescher and forward Maylana Martin to the Charlotte Sting for the draft rights to guard Shaunzinski Gortman (first round, ninth overall).

APR. 25 The WNBA allocated the following players to Minnesota: forward ShaRae Mansfield; forward Lauri McIntosh, center Chana Perry and guard Sonja Tate.

MAY 7 Waived guard Shárron Francis, forward ShaRae Mansfield and forward Lauri McIntosh.

MAY 11 The WNBA allocated forward Angelina Wolvert to Minnesota.

MAY 12 Waived guard Kate Paye.

MAY 24 Waived forward Angelina Wolvert; placed guard Kristi Harrower (left knee surgery) and guard Lindsey Meder (torn ACL, right knee) on the Injured List; placed center Chana Perry on the Priority Assignment List; placed guard Sonja Tate on the Suspended List.

JUNE 4 Placed center Michele Van Gorp (tendinitis, left ankle) on the Injured List; activated guard Kristi Harrower from the Injured List.

JUNE 11 Acquired guard Tamara Moore from the Miami Sol in exchange for guard Betty Lennox.

JUNE 13 Acquired the Miami Sol's second-round selection in the 2003 WNBA Draft in exchange for a 2003 first-round draft pick, completing the Tamara Moore-Betty Lennox trade from June 11.

JUNE 21 Placed forward Val Whiting-Raymond (lower back spasms) on the Injured List; activated center Michele Van Gorp from the Injured List.

JUNE 25 Waived forward Val Whiting-Raymond.

JULY 16 Relieved Brian Agler of his duties as head coach, while retaining him as general manager; promoted assistant coach Heidi VanDerveer to head coach for the remainder of the 2002 WNBA season.

### 2003

JAN. 21 Named Suzie McConnell Serio head coach.

FEB. 21 Named Nancy Darsch assistant coach.

APR. 24 Selected forward Sheri Sam (Miami Sol) in the 2003 WNBA Dispersal Draft.

APR. 25 Selected three players in the 2003 WNBA Draft: Georgia guard Teresa Edwards (second round, 14th overall), New Mexico center Jordan Adams (second round, 18th overall) and Drake center Carla Bennett (third round, 29th overall); hired Carolyn Jenkins as an assistant coach.

APR. 30 Re-signed forward Lynn Pride; signed 2003 WNBA Draft picks: center Jordan Adams and center Carla Bennett; signed free agent Sonia Chase; forward Shanele Stires announced her retirement from the WNBA.

Re-signed guard Katie Smith and guard Georgia Schweitzer; signed quard Teresa Edwards, a 2003 WNBA Draft pick; signed free agent forwards LaTonya Sims and forward Gwen Slaughter.

MAY 2 Signed free agent center Carolyn Moos.

MAY 4 Re-signed forward Svetlana Abrosimova.

MAY 5 Signed forward Sheri Sam.

MAY 7 Waived center Chana Perry (Suspended List), forward LaTonya Sims and guard Sonja Tate (Suspended List).

MAY 11 Re-signed center Janell Burse; waived center Carla Bennett and quard Lindsev Meder.

MAY 15 Re-signed center Michele Van Gorp; waived center Carolyn Moos.

MAY 16 Re-signed guard Kristi Harrower.



### TABLE OF CONTENTS

### 2014 ROSTER

PLAYERS

Augustus Brunson

Dantas

Liston

McCarville

L. Moore

M. Moore

Peters

A. Taylor

Whalen

White

Wright

Additional Rights

**ADMINISTRATION** 

MEDIA

2013 SEASON

2013 PLAYOFFS

# RECORDS

PLAYOFFS
PRESEASON
OPPONENTS

WNBA

COMMUNITY

### All-Time Transactions

MAY 19 Acquired a third round draft choice in the 2004 WNBA Draft from the Detroit Shock in exchange for quard Tamara Moore.

**MAY 20** Waived guard Sonia Chase and forward Gwen Slaugher.

MAY 21 Placed guard Georgia Schweitzer (meniscal contusion, right knee) on the Injured List.

JUNE 1 Placed forward Jordan Adams (strained lower back) on the Injured List; activated guard Georgia Schweitzer.

JULY 6 Waived forward Lynn Pride; activated forward Jordan Adams.

#### 2004 -

**JAN. 6** Selected guard Helen Darling (Cleveland Rockers) in the 2004 WNBA Dispersal Draft.

APR. 15 Traded center Janell Burse and forward Sheri Sam to the Seattle Storm for forward Amanda Lassiter and a first-round draft pick (sixth overall) in the 2004 WNBA Draft.

APR. 16 Re-signed forward Tamika Williams.

APR. 17 Selected five players in the 2004 WNBA Draft: Kansas State forward Nicole Ohlde (first round, sixth overall), Florida center Vanessa Hayden (first round, seventh overall), Tennessee guard Tasha Butts (second round, 20th overall), Boston College guard Amber Jacobs (third round, 33rd overall) and West Virginia guard Kate Bulger (third round, 38th overall).

APR. 23 Signed 2004 WNBA Draft picks forward Nicole Ohlde, center Vanessa Hayden, guard Tasha Butts, guard Amber Jacobs and guard Kate Bulger; signed free-agent guard Chanel Wright-Green; guard Georgia Schweitzer announced her retirement from the WNBA.

APR. 24 Re-signed center Michele Van Gorp.

APR. 27 Re-signed guard Katie Smith; signed guard Helen Darling; signed free agent forward Gwen Slaughter.

MAY 6 Waived guard Chanel Wright-Green.

MAY 7 Signed free-agent forward Stacey Lovelace-Tolbert.

MAY 12 Waived forward Jordan Adams.

MAY 17 Waived guard Kate Bulger.

MAY 18 Waived guard Shaunzinski Gortman.

MAY 19 Claimed guard Nuria Martinez off waivers from Sacramento and placed her on the Injured List (strained hamstring); placed center Vanessa Hayden (fractured right ankle) on the Injured List; placed forward Svetlana Abrosimova on the Suspended List .

MAY 28 Placed forward Gwen Slaughter on the Injured List; activated center Vanessa Hayden.

JUNE 7 Waived forward Gwen Slaughter; placed center Michele Van Gorp (stress reaction, left foot) on the Injured List; activated forward Svetlana Abrosimova from the Suspended List.

**JULY 16** Transferred guard Nuria Martinez from the Injured List to the Suspended List.

**JULY 28** Placed guard Katie Smith (contusion to the lateral compartment of her right knee) on the Injured List; activated center Michele Van Gorp.

**AUG. 31** Placed center Michele Van Gorp (stress fracture, left foot) on the Injured List.

**AUG. 31** Signed free-agent forward Gwen Slaughter.

#### 2005

MAR. 16 Signed free-agent center Petra Ujhelyi.

APR. 1 Signed free-agent guard April McDivitt.

APR. 4 Re-signed forward Svetlana Abrosimova.

**APR. 5** Signed free-agent guards Susan King Borchardt and Tamia Williams.

APR. 6 Selected three players in the 2005 WNBA Draft: California-Santa Barbara forward Kristen Mann (first round, 11th overall), Notre Dame forward Jacqueline Batteast (second round, 17th overall) and Georgia guard Monique Bivins (third round, 37th overall).

APR. 11 Re-signed guard Kristi Harrower.

APR. 28 Waived guard Monique Bivins.

**MAY 12** Re-signed forward Stacey Lovelace; waived guard Tamia Williams.

MAY 13 Waived guard April McDivitt.

MAY 15 Waived center Petra Ujhelyi

MAY 19 Waived guard Tasha Butts.

MAY 20 Placed guards Susan King Borchardt (plantar fasciitis, left foot) and Nuria Martinez (torn plantar fascia, left foot) on the Injured List.

JUNE 11 Placed forward Jacqueline Batteast (hyperextended left knee) on the Injured List; activated guard Susan King Borchardt.

**JUNE 22** Placed guard Susan King Borchardt (plantar fasciitis, left foot) on the Injured List; activated forward Jacqueline Batteast.

JULY 7 Waived guard Susan King Borchardt; placed forward Kristen Mann (anterior tibialis tendinitis, left foot) on the Injured List; activated guard Nuria Martinez.

**JULY 8** Placed guard Nuria Martinez on the Suspended List.

**JULY 11** Signed free-agent guard Tynesha Lewis to a seven-day contract.

JULY 17 Placed forward Jacqueline Batteast (hyperextended left knee) on the Injured List; activated forward Kristen Mann.

**JULY 24** Signed guard Tynesha Lewis for the rest of the season.

**JULY 30** Traded guard Katie Smith and a 2006 second-round pick to the Detroit Shock for guards Chandi Jones and Stacey Thomas and a 2006 first-round pick

JULY 31 Placed guards Tynesha Lewis (plantar fasciitis, left foot) and Stacey Thomas (strained right hip flexor) on the Injured List; activated forward Jacqueline Batteast.

**AUG. 10** Placed forward Jacqueline Batteast (hyperextended left knee) on the Injured List; activated quard Tynesha Lewis.

#### 2006 -

FEB. 1 Signed free-agent forward Adrian Williams.

MAR. 2 Re-signed free-agent guard Tynesha Lewis matching an offer sheet tendered by Sacramento.

MAR. 7 Re-signed free-agent forward Tamika Williams.

APR. 5 Selected the following players in the 2006 WNBA Draft: Louisiana State guard Seimone Augustus (1st round, 1st overall), Utah guard Shona Thorburn (1st round, 7th overall) and Notre Dame guard Megan Duffy (3rd round, 31st overall).

APR. 5 Acquired forward Ambrosia Anderson (2nd round, 17th overall) and a 2nd-round selection in the 2007 WNBA Draft from Detroit in exchange for forward Jacqueline Batteast and a 2007 3rd-round choice.

APR. 7 Signed guard Shona Thorburn.

APR. 14 Signed forward Ambrosia Anderson.

**APR. 17** Signed free-agent forward Brittany Davis.

APR. 19 Signed guard Seimone Augustus.

APR. 21 Named Susan Yow assistant coach.

APR. 23 Signed guard Megan Duffy.

MAY 9 Waived forward Ambrosia Anderson.

**MAY 18** Waived forward Brittany Davis and guard Jess Strom.

JULY 23 Announced the resignations of head coach Suzie McConnell Serio and assistant coach Susan Yow. Named Carolyn Jenkins interim head coach for the remainder of the season.

JULY 25 Named Jim Lewis assistant coach.

**DEC. 23** Named Don Zierden head coach. Named Teresa Edwards, Carolyn Jenkins and Ed Prohofsky as assistant coaches.

#### 2007 -

**JAN. 8** Select forward/center Tangela Smith in the dispersal draft from the Charlotte Sting.

JAN. 12 Guard Tynesha Lewis announces her retirement.

FEB.14 Acquired a second round pick (23rd overall) in the 2007 WNBA Draft in exchange for Forward Adrian Williams.

**FEB. 21** Re-signed forward Svetlana Abrosimova to a one-year contract.

MAR. 28 Signed free-agent center Katryna Gaither.

**APR. 4** Acquired Lindsey Harding, the first pick in the 2007 WNBA Draft, in exchange for forward/center Tangela Smith.

APR. 4 Selected four players in the 2007 WNBA Draft: UCLA guard Noelle Quinn (first round, fourth overall), USC guard Eshaya Murphy (second round, 15th overall), Stanford center Brooke Smith (second round, 23rd overall) and Boston College forward Kathrin Ress (second round, 24th overall).

**APR. 19** Signed free agent guard Navonda Moore to a contract.

APR. 23 Signed guard Lindsey Harding.

**APR. 26** Waived guard Megan Duffy and forward Brooke Smith.

MAY 2 Signed free-agent guard Kiesha Brown.

**MAY 14** Waived forward Katryna Gaither and guard Shona Thorburn.

MAY 18 Waived quard Chandi Jones.

MAY 25 Waived guard Kiesha Brown; signed freeagent forward Tiffany Stansbury.

**AUG. 6** Placed forward Kathrin Ress on the Suspended List.

**AUG. 7** Signed free-agent guard Megan Duffy. **2008** 

JAN. 2 Named Julie Plank assistant coach.

**FEB. 6** Atlanta selected Kristen Mann in the 2008 Expansion Draft.

FEB. 7 Named Jennifer Gillom assistant coach.

FEB. 19 Signed free-agent guard Anna DeForge.

**FEB. 21** Re-signed guard Navonda Moore.

MAR. 3 Re-signed center Nicole Ohlde.

MAR. 7 Signed free-agent guard Caroline Williams.

MAR.14 Acquired Kristen Rasmussen from Connecticut Sun in exchange for forward Tamika Raymond.

MAR. 14 Signed free-agent guard Ashley Awkward.



# TABLE OF CONTENTS 2014 ROSTER

### PLAYERS

Augustus

Brunson

**Dantas** 

Liston

McCarville

L. Moore

M. Moore

Peters

A. Taylor

Whalen

White Wright

Additional Rights

**ADMINISTRATION** 

MEDIA

2013 SEASON

2013 PLAYOFFS

#### HISTORY

RECORDS
PLAYOFFS
PRESEASON
OPPONENTS
WNBA

COMMUNITY

### **All-Time Transactions**

MAR. 24 Signed free-agent guards Megan Vogel and Monique Martin.

MAR. 26 Signed free-agent forward Tamara Bowie.

MAR. 28 Signed free-agent forward Chloe Kerr.

APR. 9 Selected the following players in the 2008 WNBA Draft: Guard Candice Wiggins (1st round, 3rd overall), center Nicky Anosike (2nd round, 16th overall) and forward Charde Houston (3rd round, 30th overall).

APR. 16 Re-signed guard Navonda Moore.

**APR. 18** Re-signed free-agent center Vanessa Hayden-Johnson.

APR. 20 Signed free-agent forward Alvine Mendeng, free-agent center Marita Payne and free-agent quard Brittney Vaughn.

APR. 29 Waived guard Monique Martin.

MAY 2 Re-signed forward Tiffany Stansbury; claimed guard Crystal Smith off waivers from Houston; waived guard Ashley Awkward, center Marita Payne, guard Megan Vogel and guard Caroline Williams.

MAY 8 Waived center Chloè Kerr.

MAY 12 Waived guard Brittney Vaughn.

MAY 13 Waived forward Tamara Bowie.

**MAY 15** Waived forwards Alvine Mendeng and Tiffany Stansbury.

**MAY 16** Placed forward Kathrin Ress on the Suspended List.

**MAY 18** Waived guard Crystal Smith; claimed guard Sharnee Zoll off waivers from Los Angeles.

**JUNE 22** Acquired forward LaToya Thomas from Detroit in exchange for guard Eshaya Murphy.

JUNE 26 Waived guard Sharnee Zoll.

NOV. 18 Named Jim Petersen assistant coach.

**DEC. 8** Selected guard Roneeka Hodges (4th overall) in the WNBA Dispersal Draft.

### 

JAN. 9 Waived forward Kristen Rasmussen.

JAN. 30 Aquired Guard Kelly Miller and Forward LaToya Pringle from the Phoenix Mercury in exchange for Forward Nicole Ohlde; Traded Center Vanessa Hayden-Johnson to the Los Angeles Sparks in exhange for Forward/Center Christi Thomas; Acquired the number nine and 15 overall picks in the 2009 WNBA Draft from the Washington Mystics in exchange for Guard Lindsay Harding, the 20th overall pick in the 2009 WNBA Draft and a second-round pick in the 2010 WNBA Draft

APR. 9 Drafted the following players in the 2009 WNBA Draft: Guard Renee Montgomery (1st round, 4th overall), center Quanitra Hollingsworth (1st round, 9th overall), forward Rashanda McCants (2nd round, 15th overall) and guard Emily Fox (3rd round, 30th overall).

APR. 22 Waived guard Navonda Moore.

MAY 5 In a three-way deal, traded Noelle Quinn to Los Angeles in exchange for New York's 2010 first round pick and Raffaella Masciadri from the Sparks.

MAY 6 Renounced the rights to Kristi Harrower.

**MAY 7** Signed restricted free-agent Roneeka Hodges.

MAY 11 Signed Kamesha Hairston and Aisha Mohammed.

MAY 30 Waived Kamesha Hairston and Aisha Mohammed.

JUNE 1 Signed Tye'sha Fluker.

JUNE 3 Announced that Don Zierden has stepped down as head coach and Ed Prohofsky as assistant coach: Named Jen Gillom new head coach.

JUNE 4 Hired Jim Davis as assistant coach.

**JUNE 6** Waived Anna DeForge, Tye'sha Fluker and Emily Fox.

**JULY 17** Signed Tasha Humphrey; Waived Christi Thomas.

JULY 26 Signed Anna Montanana; Waived LaToya Pringle.

DEC. 8 Named Cheryl Reeve head coach.

**DEC. 14** Selected Rebekkah Brunson in the Dispersal Draft involving former Sacramento Monarhcs players.

#### 2010

JAN. 12 Acquired Lindsay Whalen and the No. 2 overall selection in the 2010 WNBA Draft from Connecticut in exchange for Renee Montgomery and the first overall choice in the 2010 WNBA Draft.

**FEB. 9** Re-signed Seimone Augustus to a four-year contract.

**FEB.16** Withdrew qualifying offer to Tasha Humphrey.

**FEB.17** Signed free-agent forward Hamchetou Maiga-Ba.

**FEB. 19** Traded Roneeka Hodges to San Antonio in exchange for the right to swap second round picks in the 2011 WNBA Draft.

APR. 8 Drafted the following players in the 2010 WNBA Draft: Guard Monica Wright (1st Round, 2nd Overall) and forward Gabriela Marginean (3rd Round, 26th Overall); Drafted Nebraska's Kelsey Griffin (3rd Overall), then traded her to Connecticut in exchange for 2011 First and Second Round picks.

**APR. 14** Signed guard Monica Wright and forward Gabriela Marginean.

APR. 19 Signed guard Nuria Martinez.

APR. 21 Named Shelley Patterson Manager of Advanced Scouting and Player Development.

APR. 22 Signed free-agent cetner Jessica Adair, free-agent forwards Ashley Ellis-Milan and Vanessa Gidden and free-agent guard Brittany McCoy.

MAY 14 Placed Rebekkah Brunson on Suspended List

MAY 24 Reinstrated Rebekkah Brunson from the Suspended List; Waived forard Gabriela Marginean

JULY 26 Acquired guard/forward Alexis Hornbuckle from the McCants Acquired guard/forward Alexis Hornbuckle from the McCants

AUG. 3 Signed forward Kristen Mann; Waived quard Nuria Martinez

**AUG. 12** Signed guard Lindsay Whalen to a multiyear contract extension

**AUG. 18** Placed center Nicky Anosike on the Suspended List; Re-signed center Jessica Adair

### 2011

FEB. 1 Re-signed center Jessica Adair

**FEB. 18** Signed free-agent forward/center Taj McWilliams-Franklin

**APR. 9** Acquired Washington's 2012 first-round pick in exchange for center Nicky Anosike

APR. 11 Added five players in the 2011 WNBA Draft: Selected Maya Moore (1st overall), Amber Harris (4th overall) and Kachine Alexander (26th overall) traded the 13th overall selection (Jessica Breland) to New York in exchange for the 22nd overall pick (Angel Robinson) and New York's 2012 second-round pick; traded the 14th overall selection (Felicia Chester) to Atlanta in exchange for Rachel Jarry (18th overall pick) and Atlanta's 2012 second-round selection

APR. 14 Signed forward Maya Moore

APR. 15 Signed guard Angel Robinson

APR. 20 Signed forward Amber Harris

APR. 27 Signed guard Kachine Alexander

MAY 12 Waived forward Hamchetou Maiga-Ba

MAY 27 Acquired the right to swap 3rd-round choices in the 2012 WNBA Draft From New York in exchange for center Quanitra Hollingsworth.

**MAY 27** Waived Kachine Alexander and Angel Robinson.

**SEPT. 1** Signed Rebekkah Brunson to a multi-year contract extension.

### 2012 -

JAN. 23 Re-signed center Taj McWilliams-Franklin.

JAN. 26 Re-signed center Jessica Adair.
FEB. 2 Acquired Phoenix's 2013 second-round

pick in exchange for guard Alexis Hornbuckle.

FEB. 10 Re-signed guard Candice Wiggins.

FEB. 13 Signed free agent guard Erin Thorn.

FEB. 28 Acquired Phoenix's 2012 second-round pick (18th overall) in exchange for forward Charde Houston and Minnesota's second-round pick (24th overall).

APR. 16 Selected six players in the 2012 WNBA Draft, including: Devereaux Peters (3rd overall), Damiris Dantas (12th overall), Julie Wojta (18th overall), Kayla Standish (19th overall), Nika Baric (20th overall) and Jacki Gemelos (31st overall)

APR. 21 Signed free agent Jasmine Lee.

APR. 23 Signed Julie Woita.

APR. 25 Signed free agent Porsche Poole.

**APR. 27** Signed free agent Tavelyn James and Brittany Rayburn.

APR. 29 Signed free agent Queralt Casas. Additionally, signed draft picks Devereaux Peters and Kayla Standish.

MAY 3 Waived Porsche Poole.

**MAY 6** Waived Tavelyn James, Jasmine Lee and Kayla Standish.

MAY 11 Waived guard Brittany Rayburn.

MAY 16 Waived guard Queralt Casas and forward Julie Wojta.

**JULY 9** Signed forward Julie Wojta to a seven-day contract.

AUG. 17 Waived forward Julie Woita.

**DEC. 5** Re-signed head coach Cheryl Reeve to a multi-year contract extension.

### 2013

JAN. 11 Waived guard Erin Thorn.

FEB. 1 Re-signed center Jessica Adair.

FEB. 11 Signed guard/forward Rachel Jarry.

MAR. 1 In three-team trade, traded Candice Wiggins to Tulsa in exchange for forward/center Janel McCarville from New York and Tulsa's 2014 second-round pick.

#### 2014

MAR. 20 Matched teh Seattle Storm's offer sheet to restricted free-agent guard Monica Wright.

MAR. 20 Re-signed center Janel McCarvill eto a



TABLE OF CONTENTS

2014 ROSTER

PLAYERS

Augustus

\_

Brunson

Dantas Liston

McCarville

L. Moore

M. Moore

Peters

A. Taylor

Whalen

White Wright

Additional Rights

ADMINISTRATION

MEDIA

2013 SEASON

2013 PLAYOFFS

### **HISTORY**

RECORDS

**PLAYOFFS** 

**PRESEASON** 

**OPPONENTS** 

**WNBA** 

**COMMUNITY** 

# **All-Time Transactions**

multi-year contract.

APRIL 2 Signed center Damiris Dantas.

APRIL 7 Signed center Waltiea Rolle.

APRIL 15 Executed a sign-and-trade deal with New York, sending guard Sugar Rodgers to the Liberty in exchange for the right to swap third-round picks in the 2015 WNBA Draft.

APRIL 15 Signed free agent guard Tan White.

APRIL 21 Signed guard Christina Foggie.

**APRIL 22** Signed forward Tricia Liston and center Asya Bussie.

APRIL 27 Signed forward Asia Taylor.

**APRIL 27** Signed guard Theairra Taylor to a training camp contract.



# TABLE OF CONTENTS 2014 ROSTER

# PLAYERS

Augustus

Brunson

Dantas

Liston

McCarville

L. Moore

M. Moore

Peters

A. Taylor

Whalen

White Wright

Additional Rights

ADMINISTRATION

MEDIA

2013 SEASON

2013 PLAYOFFS

#### HISTORY

RECORDS
PLAYOFFS
PRESEASON
OPPONENTS
WNBA

COMMUNITY

# **Historic Dates**

#### 1998 -

APR. 22 The WNBA announced that the league's Operating Committee voted to add two expansion teams—to be operated by the Minnesota Timberwolves and Orlando Magic—for the 1999 season. The teams were granted upon the condition that they each secure pledges for at least 5,000 season tickets prior to Sept. 1.

JUNE 22 The Minnesota WNBA entry announced it would donate \$1 from every paid ticket from the 1999 season to breast cancer research in Minnesota.

**SEPT. 1** The Minnesota WNBA entry announced it surpassed 6,000 season ticket deposits.

**SEPT. 15** The WNBA allocated the first player to the WNBA Minnesota entry: Stanford forward Kristin Folkl.

**NOV. 17** Hired Brian Agler as head coach and general manager.

**DEC. 3** Hired Kelly Kramer and Heidi VanDerveer as assistant coaches.

**DEC. 5** Minnesota Lynx name is unveiled along with the team's logo at the Burnsville (Minn.) Mall. The logo is a sharp-eyed Lynx growling over the WNBA multi-colored basketball. The Lynx logo shares the same blue, silver and green team colors as the Minnesota Timberwolves.

#### 1999

APR.2 The Minnesota Lynx Blue Ribbon Committee, the Lynx' goodwill ambassadors, announced that the Allina Foundation and the Minnesota Department of Health's Breast and Cervical Cancer Control program would be the recipients of the team's fundraising efforts for breast cancer research.

APR. 6 Selected four players in the 1999 WNBA Expansion Draft: forward Brandy Reed (Phoenix Mercury), guard kim Williams (Utah Starzz), forward Octavia Blue (Los Angeles Sparks) and forward Adia Barnes (Sacramento Monarchs).

APR.11 Minnesota Lynx players Kristin Folkl and Kim Williams, along with Lynx broadcast members Lea B. Olsen and Michele Tafoya, unveil the team's home and away jerseys at the Minnesota Timberwolves game against the Detroit Pistons.

MAY 1 Single-game and exhibition game tickets go on sale. The Lynx announced broadcast teams and television schedules. Locally, Midwest Sports Channel will broadcast six games, while ESPN and Lifetime will each nationally broadcast one game. The MSC broadcast team is comprised of Lea B. Olsen and Michele Tafoya. KFAN-AM 1130 will be the radio home for all Lynx games, with Sean Grande serving as the team's broadcaster.

MAY 3 The WNBA allocated forward Katie Smith to Minnesota

MAY 4 Selected five players in the 1999 WNBA Draft: Columbus Quest guard Tonya Edwards (first round, seventh overall), WNBL forward Trisha Fallon (second round, 19th overall), Columbus Quest forward Andrea Lloyd Curry (third round, 31st overall), Columbus Quest guard Sonja Tate (fourth round, 43rd overall) and Columbus Quest forward Angie Potthoff (fourth round, 49th overall).

**MAY 10-11** Open team tryouts are held at Concordia University with more than 180 participants.

MAY 14 Training camp opens at the 98th Street Northwest Athletic Club.

JUNE 4 The Lynx host the team's first WNBA contest as they play the Orlando Miracle in a preseason game at the Midwest Wireless Civic Center in Mankato. Minn. Orlando wins 80-76.

JUNE 5 Allina Hospitals & Clinics and the Minnesota Lynx hold the first "Great Basketball Dribble." The event is a walk/dribble fundraiser through downtown Minneapolis with proceeds benefiting breast cancer research in Minnesota.

JUNE 12 The Lynx opened the 1999 WNBA regular season with a 68-51 victory over the Detroit Shock at Target Center. Guard Tonya Edwards scored the franchise's first points as 12,122 fans attended the first regular-season Lynx game.

JUNE 14 The Lynx defeat the Utah Starzz 78-54 at Target Center. With the victory, the Lynx become the first WNBA expansion team in history to start its inaugural season 2-0.

JULY 8 Guard Tonya Edwards is named to the Western Conference team for the inaugural 1999 WNBA All-Star Game at New York's Madison Square Garden on July 14.

JULY 14 Guard Tonya Edwards scores seven points in 15 minutes at the inaugural 1999 WNBA All-Star Game at New York's Madison Square Garden.

SEPT. 29 The Lynx raised \$163,993 in 1999 for Minnesota breast cancer research foundations.

**OCT. 27** Minnesota's six-player trade with Phoenix is the biggest in WNBA history. The Lynx trade guard Tonya Edwards and forwards Adia Barnes, and Trisha Fallon to the Mercury in exchange for center Marlies Askamp, forward Angela Aycock and guard Kristi Harrower.

**DEC. 15** Seattle selected two Lynx players in the 2000 WNBA Expansion Draft: forward Angela Aycock (third round, 10th overall) and forward Charmin Smith (sixth round, 23rd overall).

#### 2000-

APR. 25 Selected eight players in the 2000 WNBA Draft: Tulane guard Grace Daley (first round, fifth overall), Louisiana Tech guard Betty Lennox (first round, sixth overall), UCLA forward Maylana Martin (first round, 10th overall), Rice guard Marla Brumfield (second round, 22nd overall), Texas Tech forward Keitha Dickerson (second round, 24th overall), Oklahoma forward Phylesha Whaley (third round, 38th overall), St. Joseph's center Jana Lichnerova (fourth round, 54th overall) and Columbus Quest forward Shanele Stires (fourth round, 56th overall).

MAY 6 The Lynx host the Second Annual Allina Hospitals & Clinics/Minnesota Lynx "Great Basketball Dribble" in support of Sears WNBA Breast Health Awareness in downtown Minneapolis.

**JUNE 19** Forward Katie Smith is named the WNBA Player of the Week for games played June 12-18. She led the Lynx to a 2-1 record and averaged 22.7 ppg and 3.7 rpg in 38.0 mpg. Smith becomes the first player in team history to garner WNBA Player of the Week honors.

JULY 12 Guard Betty Lennox and forward Katie Smith are named to the Western Conference team for the 2000 WNBA All-Star Game on July 17 at America West Arena in Phoenix. Lennox is the only rookie chosen to play in the game.

JULY 17 Forward Katie Smith started (due to an injury to Cynthia Cooper) and played 18 minutes in the 2000 WNBA All-Star Game at America West Arena in Phoenix. Smith (two assists, two steals) became the first player in team history to start an All-Star Game. Guard Betty Lennox, the game's only rookie, scored three points and grabbed five rebounds in 13 minutes off the bench.

JULY 29 Forward Katie Smith sank a three-pointer with 7:21 left in the first half at Washington, setting a WNBA single-season record for three-point field goals. She eclipsed New York forward Crystal Robinson's previous record of 76 three-pointers set in 1999. Smith finished the season with 88 three-point field goals. Head coach Brian Agler earned his 100th professional victory with the 87-85 win. Agler became the first coach to record 100 regular-season wins in U.S. women's professional basketball history. He posted a 72-18 record in two-plus seasons with the ABL's Columbus Quest (1996-97 - 1998-99).

AUG. 11 Guard Betty Lennox is named the 2000 WNBA Rookie of the Year after receiving 59 of a possible 62 votes from a panel of sports writers and broadcasters. Lennox led all rookies with 16.9 ppg and topped the Lynx with 5.6 rpg.

AUG. 23 Guard Betty Lennox and forward Katie Smith are selected to the 2000 All-WNBA Second Team. Smith led Minnesota with 20.2 ppg, becoming only the fourth WNBA player to average 20-plus points in a season, and Lennox averaged 16.9 ppg.

#### 2001 -

APR. 20 Selected five players in the 2001 WNBA Draft: Connecticut forward Svetlana Abrosimov first round, seventh overall), The Master's College guard Erin Buescher (second round, 23rd overall), Tulane center Janell Burse (second round, 28th overall), Florida guard Tombi Bell (third round, 39th overall) and lowa State guard Megan Taylor (fourth round, 55th overall).

MAY 5 Allina Hospitals & Clinics and the Minnesota Lynx teamed up for the Third Annual "Great Basketball Dribble" to raise money for breast cancer research in the state of Minnesota. The Lynx garnered the highest enrollment in three years for the event with over 2,000 registrations.

MAY 31 Minnesota defeated Portland 82-65 at the Rose Garden for the team's third consecutive opening night victory. Forward Katie Smith scored 31 points and became the 26th WNBA player to score 1,000 career points.

**JUNE 2** The Phoenix Mercury handed the Lynx their first loss in a home opener, 89-80.

JUNE 4 Forward Katie Smith is named WNBA Player of the Week for the week of May 28 - June 3. She averaged a league-best 26.5 ppg, while shooting 82.0% (9-for-11) from three-point range.

JUNE 17 Forward Katie Smith joins Cynthia Cooper as the only players in WNBA history to reach the 40-point plateau in a game. She tallies 40 points at Detroit in a 71-63 Lynx victory. Smith's 40 points represent 56.3% of the Lynx' offense, the highest single-game ratio in league history.

JULY 8 Forward Katie Smith sets a WNBA singlegame scoring record with a 46-point outburst at Los Angeles. Smith broke Cynthia Cooper's previous single-game record of 44 points. Smith finished the game 18-for-19 from the free throw line, second-best in league history. The Lynx lost to the Sparks 100-95 in overtime. The contest is the highest scoring game of the 2001 WNBA season and the third-highest combined total in league history.

JULY 11 Forward Katie Smith is named to the Western Conference team for the 2001 WNBA All-Star Game on July 16 in Orlando, her second consecutive all-star selection.

AUG. 1 Forward Katie Smith scored the 3,000th point of her professional career (ABL/WNBA) in a 68-63 victory at Phoenix. Smith joined Utah forward Natalie Williams as only the second player in U.S. women's professional basketball history to eclipse 3,000 points. Smith scored 1,433 points as a member of the ABL's Columbus Quest.



# TABLE OF CONTENTS 2014 ROSTER

# **PLAYERS**

Augustus

Brunson

Dantas Liston

McCarville

L. Moore

M. Moore

Peters

A. Taylor

Whalen

White

Wright

Additional Rights

**ADMINISTRATION** 

ADMINISTRATIO

MEDIA 2013 SEASON

2013 PLAYOFFS

#### HISTORY

RECORDS
PLAYOFFS
PRESEASON
OPPONENTS
WNBA

COMMUNITY

AUG. 5 Forward Svetlana Abrosimova broke the Lynx franchise single-game rebound record with 15 rebounds versus Sacramento. Abrosimova topped Brandy Reed's previous team high of 13.

**AUG. 8** Forwards Svetlana Abrosimova (12 points, 10 rebounds) and Katie Smith (27 points, 10 rebounds) each record a double-double at Portland. It marked the first time in team history that two players achieved a double-double in the same game.

AUG. 11 Forward Katie Smith scored 22 points at Seattle to break the WNBA single-season scoring record. Her 697 points eclipsed Cynthia Cooper's previous record of 686 points set in 1999.

**AUG. 13** Forward Katie Smith scored 29 points at Houston and ended the year with a league-best 23.1 ppg. Smith set seven single-season league records: most points (739), highest scoring average (23.1 ppg), free throws made (246), free throws attempted (275), three-point field goals attempted (240), minutes played (1,234) and minutes per game (38.6 mpg).

AUG. 30 Forward Katie Smith is selected to the 2001 All-WNBA First Team. Smith received 280 points (second only to league MVP Lisa Leslie) by the media voting panel.

NOV. 13 The Lynx are one of eight teams to participate in the inaugural WNBA Draft Lottery to determine the top three picks in the 2002 WNBA Draft. The Lynx retain the sixth overall selection in the draft. The team had 24 chances out of 1,000 (2.4%) to receive the first pick.

#### 2002 -

APR. 19 Selected three players in the 2002 WNBA Draft: Connecticut forward Tamika Williams (first round, sixth overall), lowa guard Lindsey Meder (third round, 38th overall) and Old Dominion guard Shárron Francis (fourth round, 54th overall).

MAY 28 Minnesota tied a WNBA single-game record for fewest field goal attempts with 36 at Miami.

JUNE 4 Guard Katie Smith sank three three-point field goals at Seattle and passed Cynthia Cooper (232) into first place on the WNBA's career leaderboard for three-pointers made.

**JUNE 21** Forward Svetlana Abrosimova scored 10 points at Los Angeles, becoming the third Lynx player to eclipse 500 career points.

JUNE 27 Guard Katie Smith was named to USA Basketball's roster for the 14th FIBA World Championships (Sept. 14-25) in Nanjing, China.

JUNE 29 Forward Tamika Williams set a franchise single-game record with 10 offensive rebounds at Phoenix. She also equaled a WNBA mark by grabbing eight offensive boards in a half (second).

# **Historic Dates**

JULY 10 Guard Katie Smith scored 21 points against Portland, becoming the ninth player in WNBA history to crack the 2,000-point plateau. Forward Tamika Williams broke the club single-season mark of 55 offensive boards (Brandy Reed, 1999) with an offensive rebound vs. Portland. Guard Katie Smith was named to the Western Conference team for the 2002 WNBA All-Star Game on July 15 at the MCI Center in Washington. D.C.

JULY 12 Guard Katie Smith scored 27 points at Detroit and surpassed Utah's Natalie Williams (3,461) atop the list of leading scorers in U.S. women's professional basketball history (ABL/WNBA).

**JULY 13** Forward Lynn Pride blocked two shots at Charlotte and surpassed Kristin Folkl as the franchise's all-time blocked shots leader (35).

JULY 15 Guard Katie Smith scored four points in 11 minutes at the 2002 WNBA All-Star Game at the MCI Center in Washington, D.C., Smith's third consecutive All-Star Game appearance.

JULY 16 Relieved Brian Agler of his head coaching duties, while retaining him as general manager. Promoted Heidi VanDerveer to head coach for the remainder of the 2002 WNBA season.

**JULY 29** Forward Tamika Williams grabbed seven rebounds at Phoenix, surpassing Betty Lennox' single-season mark of 178 (2000).

JULY 31 With a loss at Seattle (75-63), the Lynx dropped a club-record 12 consecutive games away from Target Center, the fourth-longest road losing streak in league history.

**AUG. 2** Guard Katie Smith set a franchise single-game field goal percentage record with her 9-for-10 effort (90.0%) vs. Phoenix. Minnesota's 75-51 win (24 points) against Phoenix equaled the largest margin of victory in club history. The Lynx shot 65.5% (19-for-29) in the second half, setting the team record for the best-shooting half.

AUG. 11 Guard Katie Smith played 35 minutes vs. Los Angeles and eclipsed the 4,500-minute mark in her WNBA career. The Fourth Annual Minnesota Lynx "Great Basketball Dribble" presented by Park Nicollet Jane Brattain Breast Center was held prior to the Lynx' game against Los Angeles. The 2002 GBD raised \$15,000 for breast cancer research in the state of Minnesota.

AUG. 13 Forward Tamika Williams grabbed six defensive rebounds in Houston, surpassing Svetlana Abrosimova's single-season club record of 131 set in 2001.

AUG. 31 Guard Katie Smith is selected to the 2002 All-WNBA Second Team, her third consecutive all-league honor.

SEPT. 25 Guard Katie Smith helped the United States finish with a 9-0 record and win the gold medal at the 14th FIBA Women's World Championships in Nanjing, China. Guard Kristi Harrower won a bronze medal as a member of the Australian team at the World Championship.

#### 2003

**JAN. 21** Hired Suzie McConnell Serio as head coach.

FEB. 21 Named Nancy Darsch assistant coach.

**APR. 24** Selected forward Sheri Sam (Miami Sol) in the 2003 WNBA Dispersal Draft.

APR. 25 Selected three players in the 2003 WNBA Draft: Georgia guard Teresa Edwards (second round, 14th overall), New Mexico center Jordan Adams (second round, 18th overall) and Drake center Carla Bennett (third round, 29th overall); hired Carolyn Jenkins as an assistant coach.

**JUNE 1** Minnesota posted its first-ever win over Houston with a 68-64 overtime triumph, ending a 13-qame drought.

**JUNE 10** Guard Katie Smith connected on a three-pointer with 3:43 to play in the first half at Los Angeles was the 300th of her WNBA career, making her the first player in league history to reach that milestone.

**JUNE 14** Guard Katie Smith matched league records for three-pointers made in a game (seven) and a half (five, first half) at Seattle.

**JUNE 27** Guard Katie Smith recorded the 500th three-pointer of her U.S. professional career (ABL/WNBA) vs. Phoenix.

**JULY 1** Guard Katie Smith scored the 2,500th point of her WNBA career (in her 139th game) at Houston, the seventh player in league history to reach that plateau; only Cynthia Cooper (117 games) achieved 2,500 points faster.

JULY 2 Guard Katie Smith was named to the Western Conference team for the 2003 WNBA All-Star Game on July 12 at Madison Square Garden in New York, her fourth consecutive selection.

**JULY 12** Guard Katie Smith played in her fourth straight WNBA All-Star Game in New York City, scoring two points in 15 minutes.

JULY 16 Guard Katie Smith moved past Cynthia Cooper (2,601 points) into fifth place on the WNBA's all-time scoring chart vs. San Antonio.

JULY 20 The Fifth Annual Minnesota Lynx "Great Basketball Dribble" was held following the Lynx' game against Seattle Storm. The 2003 GBD raised \$15,000 for breast cancer research in the state of Minnesota. In five years, the Lynx have helped raise over \$500,000 for breast cancer research.

**JULY 25** The Lynx set a franchise record for largest winning margin with an 81-54 triumph over San Antonio at Target Center.

**JULY 26** Guard Katie Smith became the first player in league history to reach the 350 career trey mark at Indiana.

**AUG. 2** Guard Katie Smith hit a game-winning basket with no time remaining vs. Seattle, marking just the third time in franchise history that the Lynx have won a game in the final five seconds – and the first at Taroet Center.

AUG. 4 Guard Katie Smith went 0-for-2 from three-point range vs. Phoenix, snapping her WNBA-record string of 32 consecutive games with a made trey (dating to July 29, 2002 at Phoenix).

AUG. 4 With a win over Phoenix, Minnesota recorded their club-record seventh straight victory at Target Center. The 11 home wins overall is the best single-season total in franchise history; Minnesota compiled 8-8 records in both 1999 and 2000.

AUG. 4 The Lynx made all 20 of their free-throw attempts (including 18-for-18 in the second half) vs. Phoenix, equaling the fourth-highest single-game total without a miss in WNBA history.

**AUG. 9** Minnesota established a franchise record by winning its 16th game of the season at Sacramento (77-73).

AUG. 14 Forward Sheri Sam became the 25th player in league history to score 2,000 points in her WNBA career (vs. Los Angeles).

**AUG. 20** With a 69-66 win at Phoenix, Minnesota clinched its first-ever playoff berth. The Lynx also recorded their 18th victory of the season, the most wins in club history.

**AUG. 23** Forward Tamika Williams finished the regular season shooting 66.8%, a WNBA single-season record for FG percentage.

AUG. 28 Minnesota won its first-ever WNBA Playoff game with a 74-72 win against the L.A. Sparks at Target Center. Tamika Williams' steal and layup with 7.4 seconds remaining capped a monumental rally for the Lynx. The Lynx set a WNBA Playoff record for largest comeback after trailing by as many as 21 points.

**SEPT. 1** Minnesota falls to Los Angeles 74-64 at STAPLES Center and drops its best-of-three first-round playoff series to the Sparks (1-2).



# TABLE OF CONTENTS 2014 ROSTER

# PLAYERS

Augustus

Brunson

Dantas

Liston

McCarville

L. Moore

\_\_\_\_\_

M. Moore

Peters

A. Taylor

Whalen

White Wright

Additional Rights

ADMINISTRATION

MEDIA

2013 SEASON

2013 PLAYOFFS

#### HISTORY

RECORDS
PLAYOFFS
PRESEASON
OPPONENTS
WNBA

COMMUNITY

# **Historic Dates**

#### 2004 -

APR. 17 Selected five players in the 2004 WNBA Draft: Kansas State forward Nicole Ohlde (first round, sixth overall), Florida center Vanessa Hayden (first round, seventh overall), Tennessee guard Tasha Butts (second round, 20th overall), Boston College guard Amber Jacobs (third round, 33rd overall) and West Virginia guard Kate Bulger (third round, 38th overall).

JUNE 5 Forward Tamika Williams shot a perfect 7-for-7 from the field in a 76-68 victory over the Phoenix Mercury, setting a franchise single-game record for most field goals without a miss (one shy of the WNBA mark).

JUNE 11 Guard Katie Smith became the fastest player to reach 3,000 career points (167 games) with 14:13 left in the first half of a 69-55 loss at Los Angeles.

JULY 3 Guard Katie Smith, the WNBA's career leader in three-pointers made and attempted, drilled her 400th three-pointer with 15:33 left in the second half of a 78-70 win over Detroit.

**JULY 9** Set a franchise record with the biggest regular-season comeback (down 20 with 6:30 remaining) in team history against Phoenix, winning the game 61-59 at Target Center.

JULY 14 Defeated the Connecticut Sun 66-63 in front of a franchise-record crowd of 16,227 at Target Center.

JULY 15 Center Nicole Ohlde blocked three shots against New York to bring her season total to 30 on the season and breaking the franchise single-season record set by Erin Buescher in 2001.

JULY 22 Defeated the Connecticut Sun 68-52 at the Mohegan Sun Arena, setting a club record with their sixth consecutive win.

SEPT. 7 Defeated Los Angeles at STAPLES Center 78-66 to clinch a second consecutive WNBA playoffs berth and tie a team record with 18 regular season victories. The win also tied a franchise record for single-season road victories.

**SEPT. 10** Defeated the Seattle Storm 64-61 in the regular-season home finale at Target Center, finishing the season with an 11-6 home record, tying the team record for most home wins in a season.

**SEPT. 19** Lost to Sacramento in the regular season finale 72-63, but secured the No. 3 seed in the Western Conference Playoffs due to holding the tie-breaker advantage over the Monarchs.

#### 2005 -

APR. 16 Selected three players in the 2005 WNBA Draft: Uc-Santa Barbara forward Kristen Mann (first round, 11th overall), Notre Dame forward Jacqueline Batteast (second round, 17th overall) and Alabama guard Monique Bivins (third round, 37th overall).

**MAY 29** Lost to Sacramento in what was the 100th regular-season home game in franchise history.

JUNE 3 Lost to Washington in what was the 100th regular-season road game in franchise history. In the game, the Lynx tied a franchise record as five players reached double-figures in scoring (Katie Smith-20, Stacey Lovelace-13, Svetlana Abrosimova-11, Nicole Ohlde-11, Vanessa Hayden-10).

JUNE 4 Center Vanessa Hayden blocked six shots in a win over Charlotte, a franchise record.

JULY 9 Guard Katie Smith played in her fifth straight WNBA All-Star Game in Uncasville, Conn., scoring 16 points on 4-of-9 shooting.

JULY 13 Guard Katie Smith scored the 5,000-point of her career, becoming the first player in the history of United States women's professional basketball to reach the plateau.

JULY 17 Center Vanessa Hayden broke Nicole Ohlde's franchise single-season block record with her 46th block of the season. Hayden finished the season with 68.

**AUG. 7** Defeated Los Angeles 76-72 for the 100th regular-season win in franchise history.

**AUG. 9** Head Coach Suzie McConnell Serio won career game 49, moving past Brian Agler for the most coaching victories in franchise history.

AUG. 16 Head Coach Suzie McConnell Serio became the 11th coach in league history to reach the 50-career win plateau as the Lynx defeated Houston.

MAY 19 The Lynx opened the 2006 season with a 69-81 home loss to Connecticut. Seimone Augustus scored a team-high 21 points in her regular season debut and center Vanessa Hayden recorded her 100th career block.

MAY 31 Minnesota scored a league-record 114 points in its first win of the 2006 WNBA campaign, defeating the Los Angeles Sparks by 43 points at Target Center. The final point spread ties the second-largest margin of victory in league history. They also set the WNBA record for points in a quarter with a 33-point explosion in the third and tied the league record for three-pointers made with 15. Seimone Augustus led a team-record six Lynx players in double-figures with 26 points.

JUNE 5 Guard Seimone Augustus was named WNBA Player of the Week for games played May 29-June 4. She averaged 25.7 ppg. for the week in leading the Lynx to a 2-1 record.

June 11 The Lynx defeated Houston 75-62 for their third consecutive home win of the season. Their 13-point margin of victory was Minnesota's biggest win vs. the Comets. Forward Adrian Williams scored her 1500th career point.

**JUNE 14** Guard Seimone Augustus scored a careerhigh 32 points as the Lynx beat the Phoenix Mercury 94-82 at Target Center. The 94-point output is the second highest in team history.

**JUNE 28** Guard Svetlana Abrosimova played in the 150th game of her career in a 78-81 loss at Phoenix.

**JULY 8** Guard Seimone Augustus was named to the Western Conference team for the 2006 All-Star Game at Madison Square Garden.

JULY 9 In their last game before the All-Star Break, the Lynx rallied to beat the San Antonio Silver Stars 85-80 at home. The second-largest regular-season comeback in team history. Forward Tamika Williams reached 150 games for her career.

JULY 12 Guard Seimone Augustus scored a teamhigh 16 points (7-11 FG) for the Western Conference in the 2006 WNBA All-Star Game at Madison Square Garden. Augustus is the fourth Lynx player to appear in the contest. The East won 98-82.

**JULY 16** Forward Nicole Ohlde grabbed her 500th career rebound in a 78-90 home loss to the Los Angeles Sparks.

JULY 19 Guard Amber Jacobs scored a career-high 24 points on perfect shooting from the field (7-7) and the free-throw line (7-7) to lead the Lynx over the Chicago Sky 90-82. The Lynx annual Kid's Day game was the second-highest attendance in franchise history (14,793).

JULY 22 Guard Seimone Augustus scored her 500th point in a loss to Sacramento. She became the second-fastest player in WNBA history to reach the mark (23 games). Cynthia Cooper took 22 games in 2001.

**JULY 25** Forward Nicole Ohlde scored her 1000th career point and center Vanessa Hayden tallied her 500th career point in a 70-62 win at Charlotte. The win was also Carolyn Jenkins' first as a head coach.

**AUG. 8** Forward Nicole Ohlde reached 100 games for her career in a 99-68 loss at Phoenix.

AUG. 10 Guard Seimone Augustus scored 31 points in a 74-66 loss at Sacramento. It was the sixth time Augustus tallied 30+ points on the season, breaking Katie Smith's club record of five in 2001.

AUG. 13 In the final regular season game, guard Seimone Augustus scored 11 points, bringing her season total to 744 and setting a new club record for points in a season. The previous high mark was set by Katie Smith who scored 739 points in 2001.

AUG. 20 Seimone Augustus named 2006 WNBA Rookie of the Year with 34 of a possible 56 votes from a national panel of sportswriters and broadcasters to win the award and become the second Lynx player to garner the honor.

**DEC. 13** Hired Don Zierden as fifth head coach in Lynx history. Ed Prohofsky and Teresa Edwards hired as assistant coaches.

#### 2007 -

**JAN. 8** Selected forward Tangela Smith (Charlotte Sting) in the 2007 WNBA Dispersal Draft.

JAN. 12 Guard Tynesha Lewis retires.

MAR. 6 Guard Seimone Augustus selected as a member of the 2007-08 USA Women's Senior National Team.

APR. 5 Selected four players in the 2007 WNBA Draft: UCLA guard Noelle Quinn (1st round, 4th overall), USC guard Eshaya Murphy (2nd round, 15th overall), Stanford center Brooke Smith, (2nd round, 23rd overall) and Boston College forward Kathrin Ress (2nd round, 24th overall).

APR. 5 Acquired Duke guard Lindsey Harding, the first-overall selection in the 2007 WNBA Draft, from the Phoenix Mercury in exchange for forward Tangela Smith

JUNE 3 The Lynx suffer a 78-72 loss at the Chicago Sky. It was Minnesota's 10th consecutive loss, a franchise-record losing streak that dates back to Aug. 8, 2006.

JUNE 8 Guard Seimone Augustus set a WNBA record for field-goal accuracy when she made all 11 of her shots for 28 points in a 90-87 loss at the Los Angeles Sparks.

**JUNE 9** Minnesota falls, 90-76, at the Seattle Storm to fall to 1-9, which is the worst start to a season in franchise history.

JUNE 16 Seimone Augustus becomes the secondfastest player in WNBA history to record 1,000 career points in an 83-58 win over Los Angeles. The feat was accomplished in 46 games, one more than Cynthia Cooper.

**JULY 9** Guard Seimone Augustus was named to the Western Conference team for the 2007 WNBA All-Star Game at Verizon Center in Washington, D.C.

**JULY 25** Lynx drop a 103-79 loss to the Phoenix Mercury at Target Center to match a franchise record 10th straight loss.

**AUG. 16** The Lynx made a season-high 13 three-pointers against the Detroit Shock, including a WNBA-record-setting 7-for-7 effort in the first quarter.

AUG. 19 Noelle Quinn handed out a franchiserecord 14 assists as the Lynx closed out 2007 with an 81-55 victory over the San Antonio Silver Stars. With her 14 assists, Quinn also tied the franchise record for assists in a season (148), which was held by Teresa Edwards (2003). With her 14 points, Seimone Augustus closed out the season with a Lynx-record 769 points, which was also the second-highest mark in league history (Diana Taurasi, 860, 2006).



TABLE OF CONTENTS
2014 ROSTER

PLAYERS

Augustus

Brunson

Dantas

Liston

McCarville

L. Moore

M. Moore

Peters

A. Taylor

Whalen

White

Wright

Additional Rights

ADMINISTRATION MEDIA

2013 SEASON 2013 PLAYOFFS

#### HISTORY

RECORDS
PLAYOFFS
PRESEASON
OPPONENTS
WNBA

COMMUNITY

# **Historic Dates**

2008

JAN. 2 Hired Julie Plank as assistant coach.

FEB. 7 Hired Jennifer Gillom as assistant coach.

FEB. 19 Signed free-agent guard Anna DeForge.

APR. 9 Selected guard Candice Wiggins (1st round, 3rd overall), center Nicky Anosike (2nd round, 16th overall) and forward Charde Houston (3rd round, 30th overall) in the 2008 WNBA Draft.

MAY 18 The Lynx kicked off their 10th Anniversary Season in winning fashion, defeating the defending Eastern Conference champion Detroit Shock, 84-70.

MAY 27 Minnesota exploded for 98 points in a win over Houston, the second-highest scoring output in franchise history. The win was just the third win in Houston in franchise history.

**MAY 29** The Lynx defeated the Chicago Sky 75- 69 to move to 3-0 on the season, the best in franchise history.

MAY 31 USA Basketball named Seimone Augustus to Team USA that competed in the 2008 Summer Olympics in Beijing, China; The Lynx improved to 4-0 with a 94-83 win over the defending WNBA champion Phoenix.

**JUNE 3** Improved to 5-0 in defeating the expansion Atlanta Dream 85-81.

**JUNE 24** Anna DeForge became the 14th player in WNBA history to register 300 career three-pointers.

**JUNE 28** Seimone Augustus sat out the first game of her three-year WNBA career vs. San Antonio due to a sprained toe on her right foot.

**JULY 9** Candice Wiggins was named the WNBA's Rookie of the Month for June.

**JULY 13** Assistant coach Jennifer Gillom joined the Women's Basketball Hall of Fame.

JULY 17 Candice Wiggins tallied a season-high 27 points in a 96-88 loss at Houston. The 27 points also set a Lynx franchise record for individual single-game points off the bench.

JULY 24 Minnesota recorded its sixth road victory of the season, defeating the Indiana Fever 84-80. The six road victories mark the highest total since the 2004 season (seven); Nicky Anosike tallied five steals on the night, upping her season total to 57, breaking the previous franchise single-season record set by Betty Lennox in 2000.

JULY 27 Olympian Seimone Augustus eclipsed the 2,000-point barrier in the third quarter of a 92-84 overtime loss to Los Angeles on a 15-foot jumper. Augustus needed only 90 games to reach the 2,000-point mark, becoming second fastest in WNBA history (Cynthia Cooper, 90 games) to do so.

AUG. 23 Seimone Augustus captures the Gold Medal as Team USA defeats Australia 92-65 in the Gold Medal game at the 2008 Summer Olympics in Beijing, China. Augustus came off the bench in all eight games of the Olympics, where she totaled 63 points (7.9 ppg), 18 rebounds (2.3 rpg), 11 assists (1.4 apg), and four steals (0.5 spg) in 142 minutes of action (17.8 mpg) for the USA. She shot 27 for 58 from the floor (46.6 percent) and 9 for 11 from the free-throw line (81.8 percent).

**SEPT. 3** Nicky Anosike tallies a franchise record-tying 15 rebounds in a 103- 96 loss in Phoenix.

SEPT.12 Minnesota ended its most successful season in four years with a 96-70 defeat of the Washington Mystics. The 16-18 finish represents a six-win improvement over last season's squad.

NOV. 18 Named Jim Petersen Assistant Coach.

JAN. 30 Aquired Guard Kelly Miller and Forward LaToya Pringle from the Phoenix Mercury in exchange for Forward Nicole Ohlde; Traded Center Vanessa Hayden-Johnson to the Los Angeles Sparks in exhange for Forward/Center Christi Thomas; Acquired the number nine and 15 overall picks in the 2009 WNBA Draft from the Washington Mystics in exchange for Guard Lindsey Harding, the 20th overall pick in the 2009 WNBA Draft and a second-round pick in the 2010 WNBA Draft.

APR. 9 Drafted the following players in the 2009 WNBA Draft: guard Renee Montgomery (1st round, 4th overall), center Quanitra Hollingsworth (1st round, 9th overall), forward Rashanda McCants (2nd round, 15th overall) and guard Emily Fox (3rd round, 30th overall).

MAY 5 In a three-way deal, traded Noelle Quinn to Los Angeles in exchange for New York's 2010 first-round pick and Raffaella Masciadri from the Sparks.

JUNE 3 Announced that Don Zierden has stepped down as head coach and Ed Prohofsky as assistant coach: Named Jen Gillom new head coach.

JUNE 6 In Jennifer Gillom's head coaching debut, the Lynx defeated the Chicago Sky, 102-85 in the team's Home Opener. At the time, the 102 points were the second most in team history.

JUNE 7 The Lynx hit on a team-record 63 percent of their shots en route to a 96-74 win a over the Indiana Fever at Conseco Fieldhouse. Charde Houston scored a career-high 23 points and the Lynx nearly broke a WNBA record with 60 first-half points.

JUNE 10 Minnesota improved to 3-0 for the second consecutive year by defeating the Los Angeles Sparks at Target Center, 87-76. Seimone Augustus tallied 30 points and a career-high-tying 9 rebounds, while Nicky Anosike nearly posted a rare 5X5 game, recording 16 points, 6 rebounds, 5 assists, 5 blocks and 4 steals.

**JUNE 13** Head coach Jennifer Gillom inducted into the Women's Basketball Hall of Fame.

**JUNE 15** Seimone Augustus named WNBA Player of the Week.

**JUNE 19** Announced that Seimone Augustus will undergoe season-ending surgery to repair a torn acl in her left knee.

**JUNE 29** Candice Wiggins named WNBA Player of the Week.

**JULY 7** Announced that Seimone Augustus underwent succesful surgery to repair a torn acl in her left knee.

**JULY 20** The WNBA announced that Lynx secondyear forwards Nicky Anosike and Charde Houston have been named to the Western Conference All-Star Team.

JULY 25 In the ninth WNBA All-Star Game, held at Mohegan Sun Arena iin Uncasville, Conn., Lynx players Nicky Anosike and Charde Houston tallied 2 points, 5 rebounds, 3 steals and 16 points, 6 rebounds and 3 steals respectively.

DEC. 8 Named Cheryl Reeve head coach.

**DEC. 14** Selected Rebekkah Brunson in the Dispersal Draft involving former Sacramento Monarhcs players.

2010

JAN.12 Acquired Lindsay Whalen and the No. 2 overall selection in the 2010 WNBA Draft from Connecticut in exchange for Renee Montgomery and the first overall choice in the 2010 WNBA Draft.

**FEB. 9** Re-signed Seimone Augustus to a four-year contract.

**FEB. 17** Signed free-agent forward Hamchetou Maiga-Ba.

MAR. 3 Lynx guards Lindsay Whalen and Candice Wiggins added to 2010-12 USA Basketball Women's National Team Roster.

APR. 8 Drafted the following players in the 2010 WNBA Draft: guard Monica Wright (1st Round, 2nd Overall) and forward Gabriela Marginean (3rd Round, 26th Overall); Drafted Nebraska's Kelsey Griffin (3rd Overall), then traded her to Connecticut in exchange for 2011 first- and second-round picks.

APR. 25 Announced that Seimone Augustus would be out indefinitely after unergoing surgery to remove benign fibroids; Announced Candice Wiggins would be out approximately four weeks because of a small meniscus tear in her right knee.

**APR. 28** Formally introduced Lindsay Whalen to the media via a press conference held at Target Center.

MAY 14 Announced Opening Night roster; Placed Rebekkah Brunson on Suspended List

MAY 15 Defeated Tulsa, 80-74, in the team's opening game. Charde Houston scored 21 points and had seven rebounds in the win

MAY 16 In front of 9,985 fans (the largest openingnight crowd at Target Center since May 24, 2003), the Lynx lost their 2010 home opener to the Washington Mystics, 76-87. Rashanda McCants scored a careerhigh 18 points in the loss.

JUNE 1 Monica Wright erupted for 32 points off the bench as the Lynx halted their five-game losing streak with a 92-82 victory over Phoenix. Rebekkah Brunson added 16 points and 15 rebounds as Minnesota improved to 2-5.

JUNE 4 Lindsay Whalen's consecutive made free throw streak came to an end at 54 as the Lynx fell in Tulsa, 79-92. The 54 made free throws is the 2nd-longest such streak in WNBA history.

JUNE 10 Seimone Augustus made her season debut for the Lynx, scoring 13 points as the Lynx fell to Phoenix, 88-99. It was Augustus' first contest in just under a year after tearing her acl and undergoing surgery to remove fibroids.

JUNE 10 Lindsay Whalen dished out six assists at Phoenix, including the 1000th of her WNBA career with 3:17 to play in the 2nd quarter in Minnesota's 88-99 loss to the Mercury. She became the eighth player (3rd-youngest) in league history to register 1000+ assists.

JUNE 18 Minnesota started a three-game winning streak by defeating the Tulsa Shock, 78-67 at Target Center. Seimone Augustus tallied 27 points in her first game back at Target Center in over a year. Lindsay Whalen dished out a season-high 12 assists. Candice Wiggins tallied her 1.000th career point.

JUNE 19 Candice Wiggins saw her club-record free throw steak end at 44. She also hit on a career-high five three-pointers as Minnesota completed the back-to-back sweep of Tulsa with a 92-78 win at BOK Center.

JUNE 21 In just her second week back from injury, Seimone Augustus was named Western Conference Player of the Week, averaging 21.5 points per game over the week

JUNE 22 Guard Candice Wiggins tears achilles tendon in left leg in Minnesota's 75-68 win at New York. The injury occurred with just eight seconds remaining in the game.

JUNE 25 Candice Wiggins undergoes successful surgery to repair a torn achilles in left leg

JULY 6 Lynx forward Rebekkah Brunson named to the All-Star Game as a WNBA Reserve

JULY 9 Lynx guard Lindsay Whalen named as replacement for injured San Antonio guard Becky Hammon on WNBA Stars feam



# TABLE OF CONTENTS 2014 ROSTER

# PLAYERS

Augustus

Brunson

Dantas

Liston

McCarville

L. Moore

M. Moore

Peters

A. Taylor

Whalen

White Wright

Additional Rights

**ADMINISTRATION** 

MEDIA

2013 SEASON

2013 PLAYOFFS

#### HISTORY

RECORDS
PLAYOFFS
PRESEASON
OPPONENTS
WNBA

COMMUNITY

# **Historic Dates**

JULY 24 The Lynx and Phoenix broke or equaled several team and league records in a PHO 127-124 double-overtime win, on July 24. The 251 points the two teams combined to score is the top single-game points total in WNBA history. Other Lynx team records set that night included: Points, game (124); Points, 1st quarter (34); Field Goals made (42); Field Goals attempted (95); Players scoring 10+ points (6).

AUG. 1 Seimone Augustus became the secondfaster player in WNBA history to 2,500 career points as the Lynx defeated Seattle, 72-71, at Target Center to snap the Storm's 13-game winning streak.

AUG. 3 Lindsay Whalen's 27-point. 12-assist performance lifted the Lynx over Connecticut, 111-103 in OT. Whalen's effort marked the first 20+-point, 10+-assist effort in team history and the first of her career. Five Lynx player scored 15+ points.

**AUG. 9** The WNBA named Lindsay Whalen its Western Conference Player of the Week for games played through Aug. 8.

AUG. 12 Los Angeles' Tina Thompson's buzzerbeater lifted the Sparks over the Lynx, 78-77 at Target Center. Earlier in the day the Lynx announced the team has signed Lindsay Whalen to a multi-year contract extenion.

AUG. 23 Lynx forward Rebekkah Brunson finished the season with averages of 11.3 points and a careerhigh 10.3 rpg, becoming one of just eight players in league history to average a double-double over a full season; Lindsay Whalen finished the season with a career-high 184 assists, besting the previous single-season franchise record of 148 (Noelle Quinn and Teresa Edwards).

**AUG. 29** Rebekkah Brunson named to the WNBA All-Defensive Second Team.

AUG. 31 Monica Wright named to the WNBA All-Rookie Team.

**SEPT. 21** Lindsay Whalen named to the 2010 USA Basketball Women's World Championship Team.

OCT. 3 Lindsay Whalen and Team USA defeats the Czech Repubic, 89-69 to win the 2010 Fiba World Championship for Women Gold Medal; in nine Tournament games, Whalen averages 5.9 points, 2.1 rebounds and 1.6 assists per game.

NOV.2 Minnesota wins the 2011 WNBA Draft Lottery; In addition to selecting first, the Lynx also receive the fourth overall selection in the 2011 WNBA Draft.

#### 2011

**FEB. 18** Lynx sign six-time WNBA All-Star Taj McWilliams-Franklin.

**APR. 9** Lynx acquire Washington's 2012 first-round pick in exchange for center Nicky Anosike.

APR. 11 Added five players in the 2011 WNBA Draft: Selected Maya Moore (1st overall), Amber Harris (4th overall) and Kachine Alexander (26th overall); traded the 13th overall selection (Jessica Breland) to New York in exchange for the 22nd overall pick (Angel Robinson) and New York's 2012 second-round pick; traded the 14th overall selection (Felicia Chester) to Atlanta in exchange for Rachel Jarry (18th overall pick) and Atlanta's 2012 second-round selection.

APR. 14 Signed Maya Moore.

APR. 20 Signed Amber Harris.

JUNE 13 Forward Rebekkah Brunson named the Western Conference Player of the Week. Brunson averaged 14.8 points and 14.0 rebounds en route to four consecutive double-doubles as the Lynx went 3-1.

JUNE 19 Rebekkah Brunson posted her sixth consecutive double-double, matching the WNBA record for consecutive double-doubles to start a season set by Lisa Leslie (2003) and Candace Parker (2010). The performance also broke Nicky Anosike's franchise record of 18 double-doubles.

JULY 6 Forward Rebekkah Brunson named the Western Conference Player of the Month for June, marking the first time in franchise history a Lynx player has earned the honor.

JULY 13 Center Taj McWilliams-Franklin surpassed the 12,000-minute mark for her career, becoming just the fifth player in WNBA history to reach that milestone (Tina Thompson, Katie Smith, Vickie Johnson, Tangela Smith).

JULY 18 Lynx forward Rebekkah Brunson named the Western Conference Player of the Week for games played from July 11-17, her second such honor of the season

**JULY 20** Guard Seimone Augustus surpassed Katie Smith's franchise record for field goals in a career (1,127).

JULY 23 Lynx players Seimone Augustus, Rebekkah Brunson, Maya Moore and Lindsay Whalen represented the Lynx in the 2011 WNBA All-Star game, marking the fifth time in league history a team has had four or more representatives in an All-Star game.

JULY 25 For the second consecutive week, a Lynx player was named the Western Conference Player of the Week, this time with Seimone Augustus earning the honors.

AUG. 2 Lynx guard Seimone Augustus named the Western Conference Player of the Month, averaging 19.0 points on 54.9% shooting as the Lynx went 7-1. Lynx forward Maya Moore was also named the WNBA's Rookie of the Month.

AUG. 7 With a 84-78 victory over the Sparks, Minnesota won its ninth consecutive game, setting a new franchise record for consecutive wins in a season. The win also marked its fifth consecutive road win, also a new franchise record.

AUG. 9 Lynx guards Seimone Augustus and Lindsay Whalen each surpassed the 3,000-point mark for their careers during a game in Phoenix, becoming the first pair of teammates in WNBA history to surpass the mark during the same game. The game was Augustus' 151st of her career, matching Diana Taurasi for the fastest pace in WNBA history to reach the 3,000 point mark. With the milestone, Whalen became just the sixth player in WNBA history to record 3,000 points, 1,000 rebounds and 1,000 assists in a career

**AUG. 9** Rookie Maya Moore went a perfect 6-for-6 from three-point range, matching a WNBA record for most three-pointers made in a game without a miss.

AUG. 20 With a win over Los Angeles, Minnesota clinched its third playoff berth in franchise history. The game was its 26th of the season, the earliest the Lynx have ever clinched a playoff berth.

AUG. 23 Center Taj McWilliams-Franklin appeared in her 400th career game, becoming just the sixth player in WNBA history to reach the milestone (Vickie Johnson, Ticha Penicheiro, Katie Smith, Tangela Smith, Tina Thompson).

AUG. 29 Guard Seimone Augustus was named the Western Conference Player of the Week for games played from August 22-28, her third such honor of the season

SEPT.1 Guard Lindsay Whalen was named the Western Conference Player of the Month for August, the third difference Lynx player to earn the honor this season. Rookie Maya Moore was named the WNBA's Rookie of the Month for the second consecutive month.

**SEPT. 1** Signed forward Rebekkah Brunson to a multi-year contract extension.

SEPT. 8 With a 20 point, 10 assist performance, guard Lindsay Whalen became the first player in WNBA history to record zero turnovers while totaling at least 20 points and 10 assists. Her game was the second 20/10 effort of her career and the second in franchise history.

**SEPT. 8** Minnesota won their 14th game at home, setting a franchise record for home wins in a season.

SEPT. 11 With a regular-season ending victory over the Mercury, Minnesota became just the sixth team in league history to win at least 27 games in a season. The win also marked the team's 13th road win of the season, a new franchise record.

SEPT.13 Lindsay Whalen named the 2011 WNBA Peak Performer for assists. Whalen led the WNBA with in both assists (199) and assists per game (5.9) during the 2011 regular season.

SEPT.16 Coach Cheryl Reeve named the 2011 WNBA Coach of the Year, becoming the second coach in franchise history to receive the honor (Suzie McConnell Serio, 2004).

SEPT.16 Rookie Maya Moore named the 2011 WNBA Rookie of the Year, becoming the third Rookie of the Year in franchise history (Betty Lennox, 2004; Seimone Augustus, 2006). Moore led all rookies in points (13.2) while ranking second in rebounds (4.6) and third in assists (2.6).

**SEPT. 20** The Lynx won their first playoff series in franchise history, defeating the San Antonio Silver Stars 2-1 in the Western Conference Semi-Finals.

**SEPT. 25** Minnesota reached their first ever WNBA Finals, sweeping the Phoenix Mercury in the Western Conference Finals 2-0.

**SEPT. 29** Forward Rebekkah Brunson named to the 2011 WNBA All-Defensive First Team.

**0CT. 5** Guard Seimone Augustus scored a singlegame franchise postseason high 36 points on 11-of-14 shooting to lead the Lynx to a 101-95 victory.

OCT. 7 Won the first WNBA Title in franchise history, sweeping the Atlanta Dream 3-0. Guard Seimone Augustus was named the 2011 WNBA Finals Most Valuable Player, averaging 24.7 points per game in her first finals appearance.

**0CT.11** 15,000 fans came out to congratulate the Lynx during their Championship Parade on Nicollet Avenue. 4,500 fans followed the Lynx into Target Center afterward for a Championship Celebration.

2012

JAN. 23 Re-signed center Taj McWilliams-Franklin.

**JAN. 26** Re-signed center Jessica Adair.

**FEB. 2** Acquired Phoenix's 2013 second-round draft pick in exchange for guard Alexis Hornbuckle.

FEB. 8 Re-signed guard Candice Wiggins.

FEB. 13 Signed free agent guard Erin Thorn.

FEB. 28 Acquired Phoenix's 2012 second-round pick (18th overall) in exchange for forward Charde Houston and Minnesota's second-round pick (24th overall).

APR. 16 Selected six players in the 2012 WNBA Draft, including: Devereaux Peters (3rd overall), Damiris Dantas (12th overall), Julie Wojta (18th overall), Kayla Standish (19th overall), Nika Baric (20th overall) and Jacki Gemelos (31st overall)



# TABLE OF CONTENTS 2014 ROSTER

### **PLAYERS**

Augustus

Brunson

Dantas

Liston McCarville

L. Moore

M. Moore

Peters

A. Taylor

Whalen White

Wright

Additional Rights

ADMINISTRATION

MEDIA

2013 SEASON

2013 PLAYOFFS

# HISTORY

RECORDS
PLAYOFFS
PRESEASON
OPPONENTS
WNBA

COMMUNITY

# **Historic Dates**

MAY 20 A sellout crowd of 12,611 fans attended the season opener against Phoenix to see the team receive their 2012 WNBA Championship rings prior to the game. The crowd was the largest for a home opener in franchise history.

MAY 20 Minnesota defeated the Mercury 105-83, setting a new franchise single-game record with 44 field goals and 58 points in the paint, while the team's 105 points matched the WNBA record for most points in an opener (Sacramento, 2006).

MAY 30 Lindsay Whalen scored 11 points, including the game winning basket with :01.0 remaining to give Minnesota a 79-77 victory over Washington, the sixth buzzer beater in franchise history.

**JUNE 1** The Lynx defeated the Sun 85-72 in Connecticut, its first win at Mohegan Sun Arena since July 22, 2004.

 $\mbox{{\bf JUNE 6}}$  Minnesota recorded its 200th regular-season victory with a 79-55 win over the Seattle Storm.

**JUNE 6** Taj McWilliams-Franklin went 8-for-8 from the floor against Seattle, matching the second-best "perfect night" in franchise history.

**JUNE 9** Minnesota shot 56.7% from the floor, its WNBA-record fifth consecutive 50%+ shooting performance of the season.

JUNE 15 The Lynx defeated the Mercury 78-60 in Phoenix, its franchise record 10th consecutive road win, dating from Aug. 18, 2011 to June 15, 2012. The streak was the third longest road winning streak in WNBA history.

**JUNE 15** Minnesota's win over Phoenix was also its tenth consecutive to start the season, becoming the first team in WNBA history to open a season 10-0.

JUNE 15 The win also was Minnesota's 13th consecutive, dating back to Sept. 4, 2011. The streak matched the third longest winning streak in WNBA history.

JUNE 21 The 32-point victory over the New York Liberty (102-70) represents the second largest margin of victory in franchise history. Previously, the Lynx beat Los Angeles 114-71 on May 31, 2006 at Tarqet Center.

**JUNE 27** With a 96-80 win over Phoenix, Minnesota became only the second team in WNBA history to begin a season 13-1.

JUNE 27 Seimone Augustus made her eighth consecutive three-point during the game against Phoenix, tying the club record set by Svetlana Abrosimova in 2005.

**JULY 9** Signed forward Julie Wojta to a seven-day contract.

JULY 10 Minnesota shot 69.5% from the floor against Tulsa, setting a new WNBA record for single-game field goal percentage. The game also marked the highest two-team field goal percentage in WNBA history, with Minnesota and Tulsa combining to shoot 58.5%.

**JULY 12** A sellout crowd of 15,318 fans showed up for Minnesota's annual camp day game, the second largest crowd in franchise history.

JULY 12 Maya Moore scored 28 points against the Tulsa, including setting a new franchise record for points in a quarter with 19 in the second frame. Moore finished the game 11-of-12 from the free throw line, establishing career highs in both free throws made and attempted

AUG. 11 Lynx Olympians Seimone Augustus, Maya Moore and Lindsay Whalen help lead Team USA to its fifth consecutive Olympic gold medal.

AUG. 17 Waived guard/forward Julie Wojta.

**AUG. 19** Lindsay Whalen dished out four assists, surpassing Katie Smith to become the all-time franchise leader in assists.

AUG. 19 Minnesota held Tulsa to just 20 second half points, the lowest total for an opponent in any half against the Lynx since 2005. The win over Tulsa clinched Minnesota's second consecutive playoff spot.

AUG. 20 Maya Moore was named Western Conference Player of the Week for games played Aug. 16 through Aug. 19, the first such honor of her career.

AUG. 21 Minnesota recorded 27 assists against the Seattle Storm, setting a new WNBA record for most consecutive games with 20+ assists (Phoenix put together six in a row on three occasions). The streak began for the Lynx on July 5 at Los Angeles.

AUG. 23 The WNBA announced that Maya Moore remained the league's most popular selling jersey for the second consecutive year, while Minnesota remained the league's top selling merchandise.

**AUG. 28** Minnesota became the first team in the league to reach the 20-win plateau.

AUG. 28 Minnesota grabbed a club-record 52 boards against San Antonio, finishing with a +21 rebounding advantage, the third 20+ margin in franchise history. In the game, Taj McWilliams-Franklin surpassed Yolanda Griffith to become the WNBA all-time leader in offensive rebounds. Rebekkah Brunson also grabbed a franchise record and career-high with 20 rebounds, becoming the 15th player in WNBA history to grab 20+ boards in a game.

**AUG. 31** Seimone Augustus matched a career-high with nine rebounds in a win over Tulsa.

SEPT. 4 Augustus drained a career-high six threepointers leading to 23 points in a win over Los Angeles, surpassing Katie Smith (3,605) as the leading scorer in franchise history.

**SEPT. 4** Maya Moore swiped a career-high seven steals, matching a franchise record for steals in a game.

**SEPT. 7** Minnesota came back from 25 points down against Atlanta, setting a new franchise record and matching the WNBA record for largest comeback in league history (Detroit, 2005).

**SEPT. 7** Maya Moore grabbed a career-high 12 rebounds, posting her sixth double-double of the season.

**SEPT. 7** Rebekkah Brunson grabbed a career-high 10 offensive rebounds against Atlanta.

**SEPT. 9** Lindsay Whalen handed out the 1,500th assist of her career, the fourth player in WNBA history to reach the plateau.

**SEPT.10** Maya Moore was named the Western Conference Player of the Week, her second such honor of the season. During the week, Moore averaged 21.3 points, 11.0 rebounds, 4.0 steals and 3.3 steals per game.

SEPT. 14 Lindsay Whalen hit a fade-away jumper with 1.6 seconds remaining to give Minnesota a 66-64 win over Indiana, marking her second buzzer beater of the season and seventh in franchise history.

**SEPT.14** Taj McWilliams-Franklin grabbed five rebounds, including the 3000th of her career, in Minnesota's win over Indiana.

SEPT.17 Maya Moore scored a career-high 29 points in a win against Indiana, including matching a WNBA-record with three-pointers in a quarter by draining five trevs in the third frame.

**SEPT. 20** Taj McWilliams-Franklin surpassed the 5000-point plateau for her career to become just the second player in league history to record 5000 points and 3000 rebounds in a career.

**SEPT. 23** Maya Moore scored 11 points, surpassing the 1000-point plateau in her career.

SEPT. 23 Despite losing to San Antonio, Minnesota finished the regular season matching a franchise record with 27 wins. The Lynx finished the season setting new WNBA records in rebounding margin (+6.9) and assists per game (20.8).

**SEPT. 23** Minnesota finished the regular season shooting .4729 percent from the floor, the second highest field goal percentage in WNBA history (.4733 by Phoenix in 2010).

SEPT. 24 Lindsay Whalen was named the WNBA Peak Performer for assists, the second consecutive year she has earned the honor. Whalen finished the year averaging a league-best 5.39 assists per game OCT. 2 Behind a game-high 21 points from Seimone Augustus, the Lynx finish off a 2-1 series win over the Seattle Storm to advance to the Western Conference Finals for the second consecutive season.

**0CT. 7** Augustus leads the Lynx with 21 points in Game 2 of the Western Conference Finals to help Minnesota sweep the Sparks.

OCT. 17 Trailing by seven after one, Minnesota outscores the Fever by 19 over the next three quarters to even the WNBA Finals at 1-1. Augustus scored a team-high 27, while Maya Moore added 23.

OCT. 21 Despite 22 points from Lindsay Whalen, Indiana defeats Minnesota 87-78 to close out the WNBA Finals. 3-1.

**DEC. 5** Re-signed head coach Cheryl Reeve to a multi-year contract extension.

2013

MAR. 1 In three-team trade, traded Candice Wiggins to Tulsa in exchange for forward/center Janel McCarville from New York and Tulsa's 2014 second-round pick.

APR. 15 Selected four players in the 2013 WNBA Draft, including: Lindsey Moore (12th overall), Ta'Shauna Rodgers (14th overall), Janeesa Jeffery (24th overall) and Waltiea Rolle (36th overall).

June 1: FormerGolden Gopher Janel McCarville made her Lynx debut in Minnesota's season opener with a 90-74 vic tory over Connecticut.

**June 6:** Minnesota assisted on 30 of 36 baskets to match a franchise single-game record in assists in its 99-79 win over the Phoenix Mercury. The team also equaled a franchise single-game record for fewest turnovers (6).

June 10: Forward Rebekkah Brunson was named Player of the Week by the league, the fourth honor of her career. She averaged 12.5 points (on 66.7% shooting) and 13.5 rebounds per game during the week.

**June 19:** Maya Moore grabbed a career-high 16 rebounds in Minnesota's win over Phoenix, posting a then-season-high 26 points for the first 25+ point/15+ rebound effort in franchise history.

**June 23:** The Lynx starting five (Whalen, Augustus, Moore, Brunson, McCarville) contributed 82 points on 64.4% (29-for-45) shooting in Minnesota's 88-79 win over Tulsa.

**June 23:** Seimone Augustus posted a then-seasonhigh 22 points for her third 20+ effort of the season and club-record 91st of her WNBA career.

**June 28:** Lynx guard Lindsay Whalen was nominated for the 2013 ESPYs in the category of "Best WNBA Player.



# TABLE OF CONTENTS 2014 ROSTER

# PLAYERS

Augustus

Brunson

Dantas Liston

McCarville

Wicoai viiii

L. Moore

M. Moore

Peters

A. Taylor

Whalen

White Wright

Additional Rights

**ADMINISTRATION** 

MEDIA

2013 SEASON

2013 PLAYOFFS

#### HISTORY

RECORDS
PLAYOFFS
PRESEASON
OPPONENTS
WNBA

COMMUNITY

# **Historic Dates**

June 28: The Lynx posted a final 24-point margin (88-64) over Los Angeles for the Lynx' largest victory of the season and their biggest vs. Los Angeles since an 83-58 home triumph on June 16, 2007. Devereaux Peters contributed a season-high 14 points and teambest nine rebounds.

July 7: The Lynx defeated the Phoenix Mercury 91-59, the 32-point spread matched the second-largest winning margin in club history and their biggest ever against the Mercury.

July 9: Monica Wright made her first start of 2013 for an injured Seimone Augustus, scoring a seasonhigh 22 point. She finished 7-for-10 from the floor and hit all eight of her FT attempts en route to the sixth 20+ point effort of her career.

July 11: Monica Wright pulled down a career-high nine rebounds in a career-best 39 minutes in the Lynx' 69-62 win over Indiana.

**July 13:** Lindsay Whalen finished with 25 points and 11 assists to become the first player in WNBA history to register two 25+ point, 10+ assist games in a career.

**July 13:** Rebekkah Brunson notched 17 points and 12 rebounds at Tulsa, her sixth double-double of the year and club-record 35th in a Lynx uniform.

**July 18:** Seimone Augustus and Maya Moore were voted in by fans to the starting lineup for the 2013 Western Conference All-Star team.

July 24: A franchise-record crowd of 16,404 showed up to celebrate Minnesota's 12th annual camp day, surpassing the previous mark of 16,227, set vs. Connecticut on July 14, 2003.

July 25: Seimone Augustus, Maya Moore, Lindsay Whalen, Rebekkah Brunson and the entire Lynx coaching staff headed to Connecticut for the 2013 WNBA All-Star Game. It was the second time in club history the Lynx have had four All-Star representatives and just the sixth time in WNBA history a team has send four or more All-Stars.

**Aug.2:** The Lynx shot 53.5% (38-for-71) from the floor against San Antonio their then-second-highest percentage of the season (54.8% at Tulsa, July 13) and the seventh time they've hit 50%+ overall.

Aug.4: The Lynx forced 21 turnovers leading to 27 points in their 18-point victory over the Seattle Storm. The 21 turnovers equaled the most forced by Minnesota this season. The win was Minnesota's 10th consecutive, the longest winning streak in the WNBA this season and third longest in club-history.

Aug. 24: The Lynx shot a season-high 57.8% in their victory over Indiana, their best single-game percentage ever at Target Center. Janel McCarville chipped in a season-high 12 points to help defeat the Fever.

Aug. 31: Rachel Jarry posted a season-high 14 points and Monica Wright had a career-high seven assists and game-high six rebounds in the Lynx' 97-74 win over Seattle.

Sept. 4: Maya Moore was named Western Conference Player of the Month of August, the first such honor of her career. Moore tallied 21.6 ppg, 6.3 rpg, 2.9 apg and 2.08 spg, while hitting 56.7% from the floor, including 50% (30-for-60) from beyond the arc. She is the fourth Lynx player in history to earn the monthly honor.

Sept.4: Lindsay Whalen dealt a career-high and clubrecordty ing 14 assists, her fourth double-digit assist night of the season. Her previous career single-game best was 13 assists, set during her rookie year with Connecticut (June 27, 2004).

**Sept. 6:** The Lynx signed guard Lindsay Whalen to a multi-year contract extension.

Sept.10: Minnesota clinched the first overall seed in the Western Conference and homecourt advantage throughout the Western Conference playoffs for the third consecutive season with its 73-60 win over Seattle. The win also marked Minnesota's third straight 25 win season, joining Houston (1998-2000) and Los Angeles (2000-02) as the only teams in WNBA history to string together three con secutive 25+ win seasons.

**Sept. 13:** The Lynx signed guard Seimone Augustus to a multi-year contract extension.

Sept. 14: Minnesota wrapped up its regular season with a 79-66 win over Chicago, securing the best record in the WNBA for the third consecutive season. Lindsay Whalen scored a game-high 23 points, will Maya Moore added with 22 points, 11 rebounds and six assists, her fourth double-double of the season and fourth career 20+ point/10+ rebound/5+ assist game.

Sept. 15: Maya Moore became the first player in WNBA history to finish the season as the league leader in both made three-pointers (72) and three-point percentage (.453). She also set the new single-season franchise record for three-point accuracy, surpassing Svetlana Abrosimova's previous mark (.446).

**Sept. 14** The Lynx completed their 15th WNBA season with the league's best record for the third consecutive regular season campaign, the Lynx (26-8) became just the third team in league history to string together three consecutive 25+ seasons (Houston, 1998-00; Los Angeles, 2000-02).

**Oct. 6** Minnesota became just the fourth team in WNBA history to reach the WNBA finals in three consecutive seasons (Houston, 1997-2000; Detroit, 2006-08).

Oct. 8 Minnesota finished the postseason 4-0 at home, improving to a WNBA-record 14-2 (.875) at Target Center in franchise postseason history, which

stands as the best home winning percentage in WNBA postseason history.

Oct. 10 Won the second WNBA Title in franchise history, sweeping the Atlanta Dream 3-0. Forward Maya Moore was named the 2013 WNBA Finals Most Valuable Player, averaging 20.0 points per game in her third finals apperance.

**Dec. 5:** Re-signed head coach Cheryl Reeve to a multi-year contract extension.

#### 2014 -

Jan. 13: USA Basketball named Seimone Augustus, Lindsay Whalen, Maya Moore and Monica Wright to the 2014-16 USA Basketball Women's National Team pool.

Feb. 4: The Minnesota Timberwolves and Lynx announced a plan to open a new practoe facility across the street from Target Center in Block E. In addition to the practice facility, the teams are partnering with Mayo Clinic, who will operate a sports mediicine clinic adjacent to the practice space.

March 17: Minnesota Lynx announced a mult-year partnership with Mayo Clinic that includes marquee placement on the team's home and away jerseys.

March 20: Re-signed center Janel McCarvill eto a multi-year contract.

April 23: The WNBA announced the first-ever WNBA Preseason Tournament 2014, featuaring the defending champion Minnesota Lynx, Chicago Sky, Indiana Fever and Phoenix Mercury, will tip off on Friday May 9 at the HP Field House at ESPN Wide World of Sports Complex at Walt Disney World near Orlando, Fla.





**Augustus** 

Brunson

Dantas

Liston McCarville

L. Moore

M. Moore Peters

A. Taylor

Whalen White Wright **Additional Rights** 

**MEDIA** 2013 SEASON 2013 PLAYOFFS

**HISTORY** 

**RECORDS PLAYOFFS** 

**PRESEASON OPPONENTS WNBA COMMUNITY** 

**ADMINISTRATION** 

TABLE OF CONTENTS 2014 ROSTER **PLAYERS** 

# **Individual Records**

	SI			

4,188	Seimone Augustus	
769	Seimone Augustus	2007
46	Katie Smith	@ Los Angeles, 7/8/01 (0T)
29	Katie Smith	vs. Los Angeles (2nd), 6/3/00
19	Maya Moore	vs. Tulsa (2nd), 7/12/12
10	Lindsay Whalen	vs. Connecticut, 8/3/10
	769 46 29 19	769 Seimone Augustus 46 Katie Smith 29 Katie Smith 19 Maya Moore

### **MOST FIELD GOALS MADE**

Career:	1,673	Seimone Augustus	
Season:	296	Seimone Augustus	2007
Game:	16	Seimone Augustus	@ Sacramento, 7/29/07
Half:	10	Maya Moore	vs. Seattle (1st), 8/31/13
Quarter:	7	Svetlana Abrosimova	vs. Seattle (3rd), 8/7/07
Overtime:	3	Most recently: Lindsay Whalen	vs. San Antonio, 8/28/12

### MOST CONSECUTIVE FIELD GOALS MADE

6/6/09 to 6/7/09 13 Charde Houston

#### MOST FIELD COALS ATTEMPTED

MUST FIELD GUALS ATTEMPTED						
Career:	3,457	Seimone Augustus				
Season:	620	Seimone Augustus	2006			
Game:	28	Seimone Augustus	vs. New York, 6/24/06			
Half:	17	Brandy Reed	@ Phoenix (2nd), 7/29/99;			
		Seimone Augustus	@ New York (2nd), 7/30/06			
Quarter:	10	Most recently: Seimone Augustus	@ Washington (4th), 6/8/13			
Overtime:	6	Betty Lennox	vs. Utah, 5/25/02;			
		Svetlana Abrosimova	vs. Detroit. 8/23/03			

#### HIGHEST FIELD-GOAL PERCENTAGE

Career:	.559	(518-926) Tamika Raymond	
Season:	.668	(129-193) Tamika Williams	2003
Game:	1.000	(11-11) Seimone Augustus	@ Los Angeles, 6/8/07
Half:	1.000	(8-8) Most recently: Lindsay Whalen	vs. Washington (1st), 8/30/11
Quarter:	1.000	(6-6) Most recently: Seimone Augustus	vs. Tulsa (2nd), 8/16/13

# MOST THREE-POINT FIELD GOALS MADE

Career:	460	Katie Smith	
Season:	88	Katie Smith	2000
Game:	7	Katie Smith	@ Seattle, 6/14/03
Half:	5	Most recently: Maya Moore	vs. Indiana (2nd), 9/17/12
Quarter:	5	Maya Moore	vs. Indiana (3rd), 9/17/12
Overtime:	2	Lindsay Whalen	vs. San Antonio, 8/28/12

# MOST CONSECUTIVE THREE-POINT FIELD GOALS MADE

8	Svetlana Abrosimova	6/30/05 to 7/15/05;
	Seimone Augustus	6/17/12 to 6/27/12

### MOST CONSECUTIVE GAMES WITH A THREE-POINT FIELD GOAL

32	Katie Smith	7/31/02 to 8/2/03

# MOST THREE-POINT FIELD GOALS ATTEMPTED

oarcor.	1,200	Naue offici	
Season:	240	Katie Smith	2001
Game:	13	Katie Smith	vs. Los Angeles, 6/3/00;
		Anna DeForge	@ Phoenix, 9/3/08
Half:	9	Most recently: Candice Wiggins	@ Los Angeles (1st), 8/19/09
Quarter:	9	Amber Jacobs	vs. Phoenix (4th), 7/3/07

#### HIGHEST THREE-POINT FIELD-GOAL PERCENTAGE

Career:	.403	(203-504) Maya Moore	
Season:	.453	(72-159) Maya Moore	2013
Game:	1 000	(6-6) Maya Moore	@ Phoenix 8/9/11

# **MOST FREE THROWS MADE**

891	Katie Smith	
246	Katie Smith	2001
18	Katie Smith	@ Los Angeles, 7/8/01 (OT)
14	Katie Smith	@ Miami, 6/10/00;
	Seimone Augustus	vs. San Antonio, 7/9/06
12	Katie Smith	@ Miami (2nd), 6/10/00;
	Seimone Augustus	@ Sacramento (2nd), 8/10/06
9	Most recently: Lindsay Whalen	vs. San Antonio (4th), 8/15/10
6	Lindsay Whalen	vs. Connecticut, 8/3/10
	18 14 12 9	246 Katie Smith 18 Katie Smith 14 Katie Smith Seimone Augustus 12 Katie Smith Seimone Augustus 9 Most recently: Lindsay Whalen

#### MOST CONSECUTIVE FREE THROWS MADE

**Candice Wiggins** 9/9/09 to 6/22/10

#### MOST FREE THROWS ATTEMPTED

Career:	1,039	Katie Smith	
Season:	275	Katie Smith	2001
Game:	19	Katie Smith	@ Los Angeles, 7/8/01 (OT)
	17	Candice Wiggins	vs. Houston, 6/21/08
Half:	14	Katie Smith	@ Miami (2nd), 6/10/00
Quarter:	10	Most recently: Lindsay Whalen	vs. San Antonio (4th), 8/15/10
Overtime:	6	Rebekkah Brunson Lindsav Whalen	vs. Phoenix (2nd), 7/24/10 vs. Connecticut, 8/3/10
		Lindouy Wildich	vo. oomioodout, 0/0/10

#### HIGHEST FREE-THROW PERCENTAGE

Career:	.866	(631-729) Seimone Augustus	
Season:	.899	(98-109) Katie Smith	2004
Game:	1.000	(13-13) Seimone Augustus	@ Sacramento, 8/10/06

#### **MOST REBOUNDS**

Career:	1,182	Rebekkah Brunson	
Season:	310	Rebekkah Brunson	2010
Game:	20	Rebekkah Brunson	vs. San Antonio, 8/28/12 (OT)
	18	Rebekkah Brunson	vs. New York, 8/8/10
Half:	12	Rebekkah Brunson	@ Washington (2nd), 6/8/13
Quarter:	9	Adrian Williams	vs. New York (2nd), 6/24/06
Overtime:	5	Rebekkah Brunson	vs. Phoenix (2nd), 7/24/10



2014 ROSTER PLAYERS

Augustus

Brunson

**Dantas** 

Liston
McCarville
L. Moore

M. Moore Peters

A. Taylor

Whalen White

Wright

Additional Rights

**MEDIA** 

**ADMINISTRATION** 

2013 SEASON 2013 PLAYOFFS HISTORY

RECORDS
PLAYOFFS
PRESEASON
OPPONENTS
WNBA
COMMUNITY

TABLE OF CONTENTS

# **Individual Records**

# MOST OFFENSIVE REBOUNDS

Career:	435	Tamika Raymond	
Season:	120	Rebekkah Brunson	2010
Game:	10	Tamika Williams	@ Phoenix, 6/23/02;
		Rebekkah Brunson	vs. Atlanta, 9/7/12 (20T)
Half:	8	Tamika Williams	@ Phoenix (2nd), 6/23/02
Quarter:	6	Rebekkah Brunson	vs. Atlanta (3rd), 9/7/12
Overtime:	3	Tamika Williams	vs. Houston, 8/4/06;
		Rebekkah Brunson	vs. Phoenix (2nd), 7/24/10

# **MOST DEFENSIVE REBOUNDS**

	0044 0 0040
Season: 205 Rebekkah Brunson	2011 & 2013
Game: 15 Rebekkah Brunson	vs. San Antonio, 8/28/12 (OT)
13 Nicky Anosike	vs. Indiana, 8/13/09
Half: 8 Most recently: Janel McCarville	@ Seattle (1st), 9/7/13
Quarter: 6 Most recently: Rebekkah Brunson	vs. Phoenix (3rd), 7/13/11
Overtime: 3 Most recently: Rebekkah Brunson	vs. Atlanta (1st), 9/7/12

Dahaldah Damasa

# **MOST ASSISTS**

Career:	758	Lindsay Whalen	
Season:	199	Lindsay Whalen	2011
Game:	14	Noelle Quinn	vs. San Antonio, 8/19/07;
		Lindsay Whalen	vs. Los Angeles, 9/4/13
Half:	9	Noelle Quinn	vs. San Antonio (2nd), 8/19/07;
		Lindsay Whalen	vs. Connecticut (1st), 8/3/10
Quarter:	8	Lindsay Whalen	vs. Connecticut (2nd), 8/3/10
Overtime:	3	Lindsay Whalen	vs. Atlanta (2nd), 9/7/12

### MOST BLOCKED SHOTS

Career:	155	vanessa Hayden	
Season:	68	Vanessa Hayden	2005
Game:	6	Vanessa Hayden	vs. Charlotte, 6/4/05
Half:	4	Most recently: Devereaux Peters	@ San Antonio (2nd), 7/19/13
Quarter:	3	Most recently: Devereaux Peters	vs. Tulsa (3rd), 8/16/13
Overtime:	1	Most recently: Taj McWilliams-Franklin	vs. Atlanta (2nd), 9/7/12

#### **MOST STEALS**

Gareer:	204	Svetiana Abrosimova	
Season:	81	Nicky Anosike	2009
Game:	7	Most recently: Maya Moore	vs. Los Angeles, 9/4/12
Half:	5	Most recently: Maya Moore	vs. Los Angeles (1st), 9/4/12
Quarter:	4	Nicky Anosike	vs. New York (3rd), 6/24/08
Overtime:	2	Most recently: Rebekkah Brunson	vs. Atlanta (1st), 9/7/12

Cuatlana Abraaimaua

# MOST PERSONAL FOULS

Career: Season:	579 127	Katie Smith Nicole Ohlde	2007
Game:	6	Several times	
Half:	6	Most recently: Maya Moore	@ Los Angeles (2nd), 7/5/12
Quarter:	5	Most recently: Christi Thomas	vs. Phoenix (4th), 6/27/09
Overtime:	3	Most recently: Rebekkah Brunson	@ Chicago, 8/11/13

# **MOST DISQUALIFICATIONS (6 FOULS)**

Career:	ď	Kaue Smith	
Season:	6	Tonya Edwards	1999;
		Kathrin Ress	2007

Svetlana Abrosimova

#### MOST TURNOVERS Career: 519

Season:	97	Betty Lennox	2000
Game:	11	Betty Lennox	@ Houston, 8/9/00
Half:	8	Betty Lennox	@ Houston (1st), 8/9/00
Quarter:	5	Charde Houston	@ Connecticut (4th), 5/27/10
Overtime:	3	Amber Jacobs	vs. Washington, 7/20/07

# **MOST GAMES PLAYED**

Career:	224	Seimone Augustus	
Season:	34	Edwards, Sam, Smith, Williams	2003;
		Edwards, Lovelace, Ohlde, Williams	2004;
		Harrower, Lovelace, Ohlde, Williams	2005;
		Abrosimova, Augustus, Jacobs, Ohlde	2006;
		Abrosimova, Augustus, Mann, Ohlde, Quinn	2007;
		Anosike, DeForge, Ohlde	2008;
		Hollingsworth, Houston, McCants, Miller, Montgomery, Wiggins	2009;
		Houston, Maïga-Ba, Wright	2010;
		Augustus, Brunson, McWilliams-Franklin, Moore, Whalen, Wiggins	2011;
		Moore, Wiggins, Wright	2012;
		M.Moore, Peters, Whalen	2013

# MOST GAMES STARTED

224	Seimone Augustus	
34	Edwards, Smith, Williams	2003;
	Edwards, Ohlde	2004;
	Harrower, Ohlde	2005;
	Augustus, Jacobs, Ohlde	2006;
	Augustus, Ohlde	2007;
	Anosike, DeForge, Ohlde	2008;
	Wiggins	2009;
	Augustus, Brunson, Moore, Whalen	2011;
	Moore	2012;
	M.Moore, Whalen	2013
		34 Edwards, Smith, Williams Edwards, Ohlde Harrower, Ohlde Augustus, Jacobs, Ohlde Augustus, Ohlde Anosike, DeForge, Ohlde Wiggins Augustus, Brunson, Moore, Whalen Moore

# **MOST MINUTES PLAYED**

Career:	7,287	Katie Smith	
Season:	1,234	Katie Smith	2001
Game (Reg.):	40	Most recently: Nicole Ohlde	@ Houston, 6/7/05
		Katie Smith	@ Houston, 6/7/05
Game (OT):	49	Sonja Tate	vs. Los Angeles, 7/1/99 (20T)

191



TABLE OF CONTENTS

2014 ROSTER

**PLAYERS** 

Augustus

Brunson

**Dantas** 

Liston McCarville

L. Moore

M. Moore

Peters

A. Taylor

Whalen

White Wright

Additional Rights

**ADMINISTRATION** 

**MEDIA** 

2013 SEASON

2013 PLAYOFFS

HISTORY

**RECORDS** 

**PLAYOFFS** 

**PRESEASON** 

**OPPONENTS** 

**WNBA** 

**COMMUNITY** 

# Team Highs

MOST POINTS			
Game:	124	vs. Phoenix	7/24/10 (20T)
	114	vs. Los Angeles	5/31/06
1st Half:	64	vs. Sacramento	8/28/09
2nd Half:	70	@ Phoenix	9/3/08
1st Quarter:	34	@ Indiana	6/7/09;
		vs. Phoenix	7/24/10
2nd Quarter:	36	vs. Connecticut	8/3/10;
		vs. Phoenix	5/20/12
3rd Quarter:	37	vs. Seattle	8/7/07
4th Quarter:	37	@ Phoenix	9/3/08

vs. San Antonio

8/28/12

# **MOST FIELD GOALS MADE**

Overtime:

Game:	44	vs. Phoenix	5/20/12
Half:	24	vs. Phoenix (1st)	6/6/13
Quarter:	14	MR: @ Los Angeles (4th)	9/12/13
Overtime:	7	vs. San Antonio	8/28/12

# **MOST FIELD GOALS ATTEMPTED**

17

Game:	95	vs. Phoenix	7/24/10 (20T)
	86	vs. Phoenix	7/13/11;
		@ Los Angeles	7/5/12
Half:	48	vs. Phoenix (1st)	6/27/09
Quarter:	26	vs. Phoenix (2nd)	5/20/12;
		@ Los Angeles (4th)	7/5/12
Overtime:	11	MR: vs. Phoenix (2nd)	7/24/10

# HIGHEST FIELD-GOAL PERCENTAGE

Game:	.695	(41-59) @ Tulsa	7/10/12
Half:	.800	(12-15) vs. Phoenix (2nd)	8/4/03
Quarter:	.929	(13-14) @ Indiana (1st)	6/7/09
Overtime:	.778	(7-9) vs. San Antonio	8/28/12

# MOST THREE-POINT FIELD GOALS MADE

Game:	16	vs. Sacramento	8/28/09
Half:	10	vs. Los Angeles (2nd)	5/31/06
Quarter:	7	vs. Los Angeles (3rd)	5/31/06;
		vs. Detroit (1st)	8/16/07
Overtime:	2	MR: vs. San Antonio	8/28/12

#### MOST THREE-POINT FIELD GOALS ATTEMPTED

Game:	33	@ Chicago	8/15/09
Half:	20	MR: @ Chicago (2nd)	8/15/09
Quarter:	13	@ Sacramento (4th)	9/13/09
Overtime:	5	@ Utah	7/28/01

### HIGHEST THREE-POINT FIELD-GOAL PERCENTAGE

.750	(6-8) vs. Seattle	7/18/01
1.000	(5-5) vs. Detroit (2nd)	6/5/00;
	(5-5) @ Seattle (2nd)	7/1/06
1.000	(7-7) vs. Detroit (1st)	8/16/07
1.000	(2-2) MR: @ Chicago	8/7/10
	1.000	1.000 (5-5) vs. Detroit (2nd) (5-5) @ Seattle (2nd) 1.000 (7-7) vs. Detroit (1st)

#### MOST FREE THROWS MADE

MIOO! !!!EE!	11110110	IIIADE	
Game:	37	@ Los Angeles	7/8/01 (OT)
	33	vs. Phoenix	5/31/08
Half:	27	vs. Phoenix (2nd)	8/1/09
Quarter:	16	@ Indiana (4th)	7/24/08;
		vs. Phoenix (3rd)	8/1/09
Overtime:	10	vs. Phoenix (2nd)	7/24/10;
		vs Connecticut	8/3/10

#### **MOST FREE THROWS ATTEMPTED**

Game:	45	@ Sacramento	8/9/03
Half:	34	vs. Phoenix (2nd)	8/1/09
Quarter:	20	vs. Phoenix (3rd)	8/1/09
Overtime:	14	vs. Washington	7/7/09

#### HIGHEST FREE-THROW PERCENTAGE

ame:	1.000	(20-20) vs. Phoenix	8/4/03

### MOST REBOUNDS

Game:	53	vs. Atlanta	9/7/12 (201)
	51	@ Atlanta	6/19/11
Half:	31	vs. Phoenix (1st)	9/12/08
Quarter:	18	vs. Phoenix (1st)	6/18/06;
		vs. Phoenix (1st)	9/12/08
Overtime:	8	vs. Houston	6/30/04;
		vs. Houston	8/4/06

#### **MOST OFFENSIVE REBOUNDS**

Game:	22	vs. Utah	5/25/02 (OT)
	21	@ Houston	7/12/07
Half:	14	@ Houston (2nd)	7/12/07;
		vs. Los Angeles (2nd)	8/20/11
Quarter:	9	@ Indiana (3rd)	5/19/07
Overtime:	6	vs. Houston	8/4/06

#### MOST DEFENSIVE REBOUNDS

MICOI DEI EN	IOIAE LIEI	טעווטטט	
Game:	39	@ New York	8/27/13
Half:	22	vs. Phoenix (1st)	9/12/08;
		@ New York (1st)	8/27/13
Quarter:	14	@ Atlanta (4th)	8/25/12
Overtime:	7	vs. Houston	6/30/04

#### MOST ASSISTS

Game:	30	vs. San Antonio	8/19/07;
		vs. Phoenix	6/6/13
Half:	20	vs. San Antonio (2nd)	8/19/07
Quarter:	12	vs. Connecticut (2nd)	8/3/10
Overtime:	4	MR: vs. Atlanta (2nd)	9/7/12

#### MOST BLOCKED SHOTS

Game:	10	@ Houston	5/27/08 (OT);
		@ New York	9/4/11
Half:	7	@ Connecticut (1st)	7/22/04;
		vs. Tulsa (2nd)	5/23/10
Quarter:	6	@ Indiana (4th)	7/11/13
Overtime:	2	@ Houston	5/27/08;
		vs. Los Angeles	7/27/08

### **MOST STEALS**

17	@ Atlanta	6/30/09
13	vs. San Antonio (1st)	7/28/04
7	MR: vs. Los Angeles (1st)	7/26/11
3	vs. Atlanta (2nd)	9/7/12
	13 7	13 vs. San Antonio (1st) 7 MR: vs. Los Angeles (1st)

#### **MOST PERSONAL FOULS**

Game:	36	@ Detroit	6/20/08 (OT)
	33	@ Utah	7/5/02
Half:	22	vs. Washington (2nd)	7/20/07
Quarter:	13	@ Phoenix (4th)	8/9/11
Overtime:	8	@ Los Angeles	7/8/01;
		@ Detroit	6/20/08

# **MOST DISQUALIFICATIONS (6 FOULS)**

Game:	3	vs. Washington	7/20/07 (OT);
		@ Detroit	6/20/08 (OT)
	2	@ Charlotte	7/21/99;
		@ Seattle	7/21/00;
		@ Utah	7/28/01 (OT);
		@ San Antonio	8/16/03;
		@ Detroit	8/11/05 (OT)

#### **MOST TURNOVERS**

32	vs. Washington	7/20/07 (OT)
27	vs. Phoenix	6/27/03
20	vs. Washington (2nd)	7/20/07
13	vs. Washington (4th)	7/20/07
4	vs. Washington	7/20/07:
	vs. Los Angeles	7/27/08
	27 20 13	27 vs. Phoenix 20 vs. Washington (2nd) 13 vs. Washington (4th) 4 vs. Washington



TABLE OF CONTENTS

2014 ROSTER

PLAYERS

Augustus

Brunson

Dantas

Liston

McCarville

L. Moore

M. Moore

Peters

A. Taylor

Whalen

White

Wright

Additional Rights

ADMINISTRATION

**MEDIA** 

2013 SEASON

2013 PLAYOFFS

**HISTORY** 

RECORDS

PLAYOFFS

PRESEASON

**OPPONENTS** 

0...0...

**WNBA** 

**COMMUNITY** 

# Team Lows -

Game:	44	@ San Antonio	5/26/04
1st Half:	11	vs. Houston	6/30/01
2nd Half:	18	@ Washington	8/13/10
1st Quarter:	6	vs. Houston	6/21/08
2nd Quarter:	7	Most recently: @ Chicago	9/11/12
3rd Quarter:	6	vs. Chicago	7/1/08
4th Quarter:	5	@ Atlanta	8/20/13
Overtime:	0	vs. Los Angeles	7/27/08

# FEWEST FIELD GOALS MADE

Game:	11	vs. Houston	7/23/01
Half:	2	vs. Houston (1st)	6/30/01
Quarter:	1	vs. Houston (1st)	6/21/08;
		vs. Indiana (4th)	6/6/10
Overtime:	0	vs. Los Angeles	7/27/08

#### **FEWEST FIELD GOALS ATTEMPTED**

Game:	36	@ Miami	5/28/02
Half:	15	vs. Portland (1st)	7/10/02;
		vs. Phoenix (2nd)	8/4/03
Quarter:	8	@ Seattle (3rd)	6/19/09
Overtime:	4	@ Detroit	8/11/05

### **LOWEST FIELD-GOAL PERCENTAGE**

Game:	.200	(11-55) vs. Houston	7/23/01
Half:	.069	(2-29) vs. Houston (1st)	6/30/01
Quarter:	.067	(1-15) vs. Houston (1st)	6/21/08
Overtime:	.000	(0-6) vs. Los Angeles	7/27/08

# FEWEST THREE-POINT FIELD GOALS MADE

Game:	0	Most recently: @ Indiana	7/11/13
Half:	0	Most recently: @ Los Angeles (1st)	9/12/13

#### FEWEST THREE-POINT FIELD GOALS ATTEMPTED

Game:	4	Most recently: @ Indiana	7/11/13
Half:	1	Most recently: @ Los Angeles (1st)	9/12/13
Quarter:	0	Most recently: vs. Chicago (4th)	9/14/13

#### LOWEST THREE-POINT FIELD-GOAL PERCENTAGE

Game:	.000	(0-15) @ San Antonio	5/26/04
duillo.	.000	(0 10) @ Out Antonio	3/ Z 0/ 0 <del>1</del>

# **FEWEST FREE THROWS MADE**

Game:	1	@ Portland	7/14/00	
Half:	0	Most recently: @ Seattle (2nd)	8/21/12	

# FEWEST FREE THROWS ATTEMPTED

Game:	3	vs. Houston	6/11/06
Half <sup>.</sup>	0	Most recently vs. Houston (1st)	6/11/06

### **LOWEST FREE-THROW PERCENTAGE**

Game: .200 (1-5) @ Portland	7/14/00
-----------------------------	---------

# **FEWEST REBOUNDS**

Game:	18	@ Los Angeles	8/23/05
Half:	6	vs. Charlotte (1st)	8/3/01;
		vs. Seattle (2nd)	6/14/06
Quarter:	1	@ Los Angeles (2nd)	6/8/07
Overtime:	0	@ Detroit	8/11/05

# **FEWEST OFFENSIVE REBOUNDS**

2	vs. Los Angeles	8/6/99;
	@ Sacramento	6/17/05
0	Most recently: @ Indiana (1st)	6/7/09
0	Most recently: vs. Los Angeles (4th)	9/4/13
0	Most recently: @ Indiana	8/22/10
	0	@ Sacramento 0 Most recently: @ Indiana (1st) 0 Most recently: vs. Los Angeles (4th)

#### **FEWEST DEFENSIVE REBOUNDS**

Game:	11	vs. Charlotte	8/3/01
Half:	3	Most recently: vs. Charlotte (2nd)	6/4/05
Quarter:	1	Most recently: vs. Los Angeles (3rd)	7/26/11
Overtime:	0	@ Detroit	8/11/05

### **FEWEST ASSISTS**

Game:	3	@ Seattle	8/8/03
Half:	0	@ New York (2nd)	7/30/06
Quarter:	0	Most recently: @ Washington (4th)	5/30/12
Overtime:	0	Most recently: vs. Phoenix (2nd)	7/24/10

# FEWEST BLOCKED SHOTS

Game:	0	Most recently: vs. Washington	8/30/11
-------	---	-------------------------------	---------

# FEWEST STEALS

Game:	0	@ Charlotte	7/21/99;
		vs. Chicago	9/14/13

#### FEWEST PERSONAL FOULS

Game:	9	vs. Los Angeles	8/11/02;
		vs. San Antonio	6/28/05
Half:	2	@ Los Angeles (1st)	8/19/09
Quarter:	0	Most recently: vs. Seattle (3rd)	8/31/13
Overtime:	0	vs. Houston	6/1/03;
		vs. Sacramento	7/11/04

### **FEWEST TURNOVERS**

Game:	6	Most recently: vs. Phoenix	6/6/13
Half:	1	Most recently: vs. Los Angeles (1st)	7/27/10
Quarter:	0	Most recently: @ Connecticut (3rd)	8/22/13
Overtime:	0	Most recently: @ Indiana	8/22/10



# TABLE OF CONTENTS

#### 2014 ROSTER

# **PLAYERS**

Augustus

Brunson

**Dantas** 

Liston McCarville

L. Moore

M. Moore

Peters

A. Taylor

Whalen White

Wright

**Additional Rights** 

**ADMINISTRATION** 

MEDIA

2013 SEASON

2013 PLAYOFFS

**HISTORY** 

# **RECORDS**

**PLAYOFFS** 

**PRESEASON** 

**OPPONENTS** 

**WNBA** 

COMMUNITY

# **Opponent Individual Records**

#### MOST POINTS

Season:	116	Diana Taurasi, Phoenix (5 games)	2011
Game:	44	Deanna Nolan	@ Detroit, 6/20/08 (OT)
	34	Lauren Jackson	@ Seattle, 7/5/08
Half:	25	Sophia Witherspoon	vs. Portland (2nd), 7/2/00
Quarter:	20	Deanna Nolan	@ Detroit (4th), 6/20/08
Overtime:	11	Diana Taurasi	vs. Phoenix (2nd), 7/24/10

### MOST FIELD GOALS MADE

35 Becky Hammon, San Antonio (4 games) Season:

Deanna Nolan Game: 15 @ Detroit, 6/20/08 (OT); Lauren Jackson @ Seattle, 7/5/08

#### MOST FIELD GOALS ATTEMPTED

77 Diana Taurasi. Phoenix (5 games) 2011 Season: 29 Renee Montgomery vs. Connecticut, 8/3/10 (OT) Game:

> Cappie Pondexter vs. Phoenix, 5/31/08 27

#### **HIGHEST FIELD-GOAL PERCENTAGE**

.875 (14-16) Janell Burse, Seattle (4 games) 2009 Season: Game: .909 (10-11) Ebony Hoffman vs. Los Angeles, 7/26/11

#### MOST THREE-POINT FIELD GOALS MADE

Nicole Powell, Sacramento (4 games) 2009 Season: 14

@ Phoenix. 6/17/09: Game: Diana Taurasi @ San Antonio, 7/1/12 Becky Hammon

#### MOST THREE-POINT FIELD GOALS ATTEMPTED

Season: 42 Becky Hammon, San Antonio (5 games) 2010

Game: 15 Shanna Crossley vs. San Antonio. 8/19/07

#### HIGHEST THREE-POINT FIELD-GOAL PERCENTAGE

1.000 (6-6) Andrea Congreaves, Orlando (2 games) 1999 Season: Game: 1.000 (6-6) Kristi Toliver @ Los Angeles, 7/5/12

#### **MOST FREE THROWS MADE**

37 Diana Taurasi, Phoenix (5 games) 2011 Season: 14 Most recently: Glory Johnson vs. Tulsa. 7/12/12 Game:

# MOST FREE THROWS ATTEMPTED

Diana Taurasi, Phoenix (5 games) Season: 42 2011

@ Sacramento, 8/7/01: 17 Yolanda Griffith Game: Candace Parker @ Los Angeles, 7/5/12

#### HIGHEST FREE-THROW **PERCENTAGE**

1.000 (23-23) Swin Cash, Seattle (4 games) Season:

1.000 (14-14) Lisa Leslie @ Los Angeles, 7/15/00; Game:

(14-14) Diana Taurasi vs. Phoenix, 7/24/10 (20T)

#### MOST REBOUNDS

46 2006 Michelle Snow, Houston (4 games) Season: 23 Game: Michelle Snow vs. Houston, 8/4/06 (OT) 20 Érika de Souza vs. Atlanta, 7/14/10

#### MOST OFFENSIVE REBOUNDS

Season: 18 Chante Black, Tulsa (5 games) 2010

Game: 9 Most recently: Tina Charles vs. Connecticut, 8/3/10 (OT)

#### **MOST DEFENSIVE REBOUNDS**

Season: 35 Candace Parker, Los Angeles (5 games)

15 Lisa Leslie @ Los Angeles, 6/11/04: Game: Michelle Snow vs. Houston, 6/30/04 (OT)

#### MOST ASSISTS

Ticha Penicheiro, Sacramento (4 games) Season: 37

Game: 14 Most recently: Sue Bird @ Seattle, 7/1/06

# MOST BLOCKED SHOTS

Margo Dydek, San Antonio (4 games) 2003; Season: 15 Chante Black, Tulsa (5 games) 2010

Margo Dydek @ San Antonio, 5/26/04 Game:

# MOST STEALS

Season: 15 Yolanda Griffith, Sacramento (4 games) 2004

Game: 9 Tamika Catchings @ Indiana, 7/26/02

#### MOST PERSONAL FOULS

Season: Yolanda Griffith, Sacramento (4 games) 2003

### **MOST DISQUALIFICATIONS (6 FOULS)**

Season: Kamila Vodichkova, Seattle (4 games) 2003; Lisa Leslie, Los Angeles (4 games) 2004:

Kamila Vodichkova, Seattle (3 games) 2004: Camille Little, Seattle (4 games) 2010

# **MOST TURNOVERS**

Season: Becky Hammon, San Antonio (5 games) Game: DeLisha Milton-Jones

vs. Los Angeles, 6/10/09: Becky Hammon @ San Antonio. 6/26/10

#### **MOST MINUTES PLAYED**

Season: 175 Becky Hammon, San Antonio (5 games)

Game (Reg.): 40:00 Most recently: DeLisha Milton-Jones @ Los Angeles, 8/20/10 Game (OT): 44:52 Deanna Nolan @ Detroit, 6/20/08 (OT)



TABLE OF CONTENTS

2014 ROSTER

**PLAYERS** 

**Augustus** 

Brunson

**Dantas** 

Liston

McCarville

L. Moore

M. Moore

Peters

A. Taylor

Whalen White Wright

**Additional Rights** 

ADMINISTRATION

MEDIA

2013 SEASON

2013 PLAYOFFS

**HISTORY** 

**RECORDS** 

**PLAYOFFS** 

**PRESEASON** 

**OPPONENTS** 

**WNBA** 

**COMMUNITY** 

# **Opponent Team Highs**

**MOST POINTS** 

127 Phoenix @ Minnesota 7/24/10 (20T) Game: 112 Phoenix @ Minnesota 7/13/11 1st Half: 69 @ Phoenix 7/29/10 2nd Half: 64 Phoenix @ Minnesota 7/13/11 1st Quarter: 35 Most recently: @ San Antonio 7/1/12 35 @ Los Angeles 7/2/13 2nd Quarter: 34 7/22/09 3rd Quarter: @ Phoenix 39 4th Quarter: Phoenix @ Minnesota 7/13/11 Overtime: 19 @ Los Angeles 7/8/01

**MOST FIELD GOALS MADE** 

Phoenix @ Minnesota 7/24/10 (20T); Game: @ Phoenix 7/29/10

**MOST FIELD GOALS ATTEMPTED** 

Game: 96 Connecticut @ Minnesota 8/3/10 (OT) 86 Tulsa @ Minnesota 5/23/10

HIGHEST FIELD-GOAL PERCENTAGE

Game: .623 (38-61) @ Los Angeles 6/8/07

MOST THREE-POINT FIELD GOALS MADE

@ Phoenix 9/11/11 Game: 15

MOST THREE-POINT FIELD GOALS ATTEMPTED

@ Phoenix 6/10/10: Game: Seattle @ Minnesota 5/27/12

HIGHEST THREE-POINT FIELD-GOAL PERCENTAGE

Game: 1.000 (3-3) Houston @ Minnesota 7/8/07; (3-3) @ Los Angeles 9/12/13

**MOST FREE THROWS MADE** 

Game: 42 Washington @ Minnesota 7/20/07 (OT) 33 @ Seattle 9/6/08

MOST FREE THROWS ATTEMPTED

Game: 55 Washington @ Minnesota 7/20/07 (OT) 43 @ Seattle 9/6/08

**HIGHEST FREE-THROW PERCENTAGE** 

Game: 1.000 (21-21) @ Seattle 7/1/06; (21-21) @ Phoenix 6/19/13 **MOST REBOUNDS** 

56 6/16/06 @ San Antonio Game:

MOST OFFENSIVE REBOUNDS

Game: 24 Connecticut @ Minnesota 8/3/10 (OT) 20 Most recently: Washington @ Minnesota 7/27/01

MOST DEFENSIVE REBOUNDS

6/16/06 Game: 40 @ San Antonio

**MOST ASSISTS** 

Game: 30 @ Phoenix 7/29/10; 7/13/11

Phoenix @ Minnesota

MOST BLOCKED SHOTS

Game: Indiana @ Minnesota 6/6/10

**MOST STEALS** 

21 Washington @ Minnesota 7/20/07 (OT) Game: 19 @ Houston 8/9/00

MOST PERSONAL FOULS

Washington @ Minnesota 7/7/09 (OT); Game:

Phoenix @ Minnesota 8/1/09

MOST TURNOVERS

Most recently: Phoenix @ Minnesota 8/1/09 Game: 28

195



TABLE OF CONTENTS

2014 ROSTER

PLAYERS

Augustus

Brunson

Dantas

Liston

McCarville

L. Moore

M. Moore

Peters

A. Taylor Whalen

White Wright

Additional Rights

**ADMINISTRATION** 

MEDIA

2013 SEASON

2013 PLAYOFFS

**HISTORY** 

**RECORDS** 

**PLAYOFFS** 

**PRESEASON** 

**OPPONENTS** 

**WNBA** 

COMMUNITY

# **Opponent Team Lows** -

**FEWEST POINTS** 

Miami @ Minnesota 7/28/00 44 Game: 1st Half: 16 Detroit @ Minnesota 6/12/99 2nd Half: 16 Portland @ Minnesota 6/13/02 1st Quarter: 5 Seattle @ Minnesota 9/5/09 6 6/3/08 2nd Quarter: @ Atlanta 3rd Quarter: 5 @ New York 9/4/11 Most recently: Tulsa @ Minnesota 8/19/12 4th Quarter: 7 0 Houston @ Minnesota Overtime: 6/30/04

FEWEST FIELD GOALS MADE

Game: 15 @ Seattle 6/30/00; San Antonio @ Minnesota 6/3/04

**FEWEST FIELD GOALS ATTEMPTED** 

Game: 42 Cleveland @ Minnesota 8/16/99

**LOWEST FIELD-GOAL PERCENTAGE** 

Game: .250 (18-72) @ New York 8/27/13

FEWEST THREE-POINT FIELD GOALS MADE

Game: 0 Most recently: Los Angeles @ Minnesota 7/16/06

FEWEST THREE-POINT FIELD GOALS ATTEMPTED

Game: 2 @ Washington 7/23/04

LOWEST THREE-POINT FIELD-GOAL PERCENTAGE

Game: .000 (0-6) Houston @ Minnesota 8/16/05; (0-6) Sacramento @ Minnesota 8/27/05

(0-6) Sacramento @ Minnesota 6/27/05

**FEWEST FREE THROWS MADE** 

Game: 2 Sacramento @ Minnesota 5/24/03; Phoenix @ Minnesota 7/7/13

**FEWEST FREE THROWS ATTEMPTED** 

Game: 4 Miami @ Minnesota 6/22/01

LOWEST FREE-THROW PERCENTAGE

Game: .286 (2-7) Sacramento @ Minnesota 5/24/03

**FEWEST REBOUNDS** 

Game: 17 @ Indiana 7/26/02

**FEWEST OFFENSIVE REBOUNDS** 

Game: 2 New York @ Minnesota 7/6/01; @ New York 7/13/01

FEWEST DEFENSIVE REBOUNDS

Game: 8 @ Miami 5/28/02

FEWEST ASSISTS

Game: 5 Washington @ Minnesota 7/20/07 (OT)

**FEWEST BLOCKED SHOTS** 

Game: 0 Most recently: @ Connecticut 8/22/13

**FEWEST STEALS** 

Game: 1 @ Chicago 6/3/07;

@ Tulsa 8/23/11

FEWEST PERSONAL FOULS

Game: 7 @ Houston 6/15/02

FEWEST TURNOVERS

Game: 5 @ Tulsa 6/14/13;

Chicago @ Minnesota 9/14/13



2014 ROSTER

**PLAYERS** 

**Augustus** 

Brunson

**Dantas** 

Liston

McCarville

L. Moore

M. Moore

Peters

A. Taylor

Whalen

White Wright

Additional Rights

ADMINISTRATION

MEDIA
2013 SEASON
2013 PLAYOFFS
HISTORY
RECORDS
PLAYOFFS
PRESEASON
OPPONENTS

TABLE OF CONTENTS

# **Two-Team Records**

#### **MOST POINTS**

251 Phoenix (127) @ Minnesota (124) 7/24/10 (20T) Game: 217 Phoenix (112) @ Minnesota (105) 7/13/11 Half: 133 Minnesota (70) @ Phoenix (63), 2nd 9/3/08 Quarter: 70 Minnesota (36) @ Atlanta (34), 4th 6/3/08 33 Minnesota (14) @ Los Angeles (19) 7/8/01 Overtime:

#### **MOST FIELD GOALS MADE**

Game: 89 Phoenix (47) @ Minnesota (42) 7/24/10 (20T) 82 Minnesota (35) @ Phoenix (47) 7/29/10

#### MOST FIELD GOALS ATTEMPTED

Game: 180 Phoenix (95) @ Minnesota (85) 7/24/10 (20T) 161 Phoenix (78) @ Minnesota (81) 9/12/08

#### **HIGHEST FIELD-GOAL PERCENTAGE**

Game: .585 (72-123) Minnesota (41-59, .695) @ Tulsa (31-64, .484) 7/10/12

#### MOST THREE-POINT FIELD GOALS MADE

Game: 25 Minnesota (11) @ Phoenix (14) 7/22/07; Minnesota (12) @ San Antonio (13) 9/23/12

#### MOST THREE-POINT FIELD GOALS ATTEMPTED

Game: 55 Minnesota (21) @ Phoenix (34) 6/10/10

#### MOST FREE THROWS MADE

Game: 63 Minnesota (29) @ Detroit (34) 6/20/08 (0T)
56 Most recently: Phoenix (30) @ Minnesota (26) 6/27/09

#### MOST FREE THROWS ATTEMPTED

Game: 83 Minnesota (42) @ Detroit (41) 6/20/08 (0T) 77 Minnesota (45) @ Sacramento (32) 8/9/03

# HIGHEST FREE-THROW PERCENTAGE

Game: .960 (48-50) Minnesota (17-17, 1.000) @ Chicago (31-33, .939) 8/11/13 (OT)

# **MOST REBOUNDS**

Game: 98 Atlanta (45) @ Minnesota (53) 9/7/12 (20T) 95 Minnesota (39) @ San Antonio (56) 6/16/06

#### MOST OFFENSIVE REBOUNDS

Game: 36 Most recently: Atlanta (19) @ Minnesota (17) 9/7/12 (20T)

#### MOST DEFENSIVE REBOUNDS

Game: 69 Phoenix (37) @ Minnesota (32) 9/12/08

### **MOST ASSISTS**

Game: 53 Phoenix (30) @ Minnesota (23) 7/13/11

#### MOST BLOCKED SHOTS

Game: 21 Tulsa (12) @ Minnesota (9) 5/23/10

#### **MOST STEALS**

Game: 31 Minnesota (12) @ Houston (19) 8/9/00

#### MOST PERSONAL FOULS

Game: 70 Minnesota (36) @ Detroit (34) 6/20/08 (0T) 62 Washington (33) @ Minnesota (29) 8/30/08

#### **MOST TURNOVERS**

Game: 52 Washington (20) @ Minnesota (32) 7/20/07 (0T) 48 Most recently: Phoenix (28) @ Minnesota (20) 8/1/09

# WNBA COMMUNITY



2014 ROSTER

**PLAYERS** 

**Augustus** 

Brunson

Dantas

Liston

McCarville

L. Moore

M. Moore

Peters

A. Taylor

Whalen

White

TABLE OF CONTENTS

# **Two-Team Records**

**FEWEST POINTS** 

Minnesota (48) @ Washington (45) 8/21/99 Game: 93 Half: 33 Houston (22) @ Minnesota (11), 1st 6/30/01 Quarter: 15 San Antonio (8) @ Minnesota (7), 2nd 8/4/11 Overtime: Houston (0) @ Minnesota (8) 6/30/04: Los Angeles (8) @ Minnesota (0) 7/27/08

**FEWEST FIELD GOALS MADE** 

Houston (18) @ Minnesota (11) 7/23/01 Game:

FEWEST FIELD GOALS ATTEMPTED

91 Minnesota (47) @ Seattle (44) 6/30/00

**LOWEST FIELD-GOAL PERCENTAGE** 

Game: .252 (29-115) Houston (18-60, .300) @ Minnesota (11-55, .200) 7/23/01

FEWEST THREE-POINT FIELD GOALS MADE

2 Most recently: Sacramento (0) @ Minnesota (2) 8/27/05

FEWEST THREE-POINT FIELD GOALS ATTEMPTED

Chicago (7) @ Minnesota (4) 7/1/08

**FEWEST FREE THROWS MADE** 

Minnesota (1) @ Portland (9) 7/14/00 Game: 10

FEWEST FREE THROWS ATTEMPTED

Houston (11) @ Minnesota (3) 6/11/06 14

LOWEST FREE-THROW PERCENTAGE

Minnesota (1-5, .200) @ Portland (9-18, .500) 7/14/00 Game: .435 (10-23)

Wright **Additional Rights** 

**ADMINISTRATION** 

**MEDIA** 

2013 SEASON

2013 PLAYOFFS

**HISTORY** 

**RECORDS** 

**PLAYOFFS** 

**PRESEASON** 

**OPPONENTS** 

**WNBA** 

**COMMUNITY** 

**FEWEST REBOUNDS** 

43 Minnesota (21) @ New York (22) 7/11/99 Game:

**FEWEST OFFENSIVE REBOUNDS** 

Game: New York (2) @ Minnesota (3) 7/6/01

**FEWEST DEFENSIVE REBOUNDS** 

Game: 27 Minnesota (19) @ Miami (8) 5/28/02

**FEWEST ASSISTS** 

Game: 15 Minnesota (8) @ Miami (7) 6/10/00

**FEWEST BLOCKED SHOTS** 

0 Cleveland (0) @ Minnesota (0) 5/31/00; 8/30/11

Washington (0) @ Minnesota (0)

**FEWEST STEALS** 

2 Minnesota (0) @ Charlotte (2) 7/21/99 Game:

**FEWEST PERSONAL FOULS** 

Game: San Antonio (9) @ Minnesota (11) 8/2/13

**FEWEST TURNOVERS** 

13 Seattle (7) @ Minnesota (6) 8/7/07 Game:



2014 ROSTER

**PLAYERS** 

**Augustus** 

Brunson

**Dantas** 

Liston

McCarville

L. Moore

M. Moore

Peters

A. Taylor

Whalen

White

Wright

**MEDIA** 2013 SEASON 2013 PLAYOFFS

**Additional Rights** 

ADMINISTRATION

TABLE OF CONTENTS

# **Target Center Records** -

#### INDIVIDUAL RECORDS

**MOST POINTS** 

36 Seimone Augustus, Minnesota vs. Phoenix 7/24/10 (20T) Game: 35 Maya Moore, Minnesota vs. Indiana 8/24/13 29 Katie Smith, Minnesota vs. Los Angeles (2nd) 6/3/00 Half: 19 Maya Moore, Minnesota vs. Tulsa (2nd) 7/12/12 Quarter: Overtime: 11 Diana Taurasi, Phoenix 7/24/10

MOST FIELD GOALS MADE

15 Maya Moore, Minnesota vs. Indiana 8/24/13 Game:

MOST FIELD GOALS ATTEMPTED

29 Renee Montgomery, Connecticut 8/3/10 (OT) 28 Seimone Augustus, Minnesota vs. New York 6/24/06

**HIGHEST FIELD-GOAL PERCENTAGE** 

1.000 (8-8) Svetlana Abrosimova, Minnesota vs. Detroit 7/13/05: Game: (8-8) Tai McWilliams-Franklin, Minnesota vs. Seattle 6/6/12

MOST THREE-POINT FIELD GOALS MADE

Most recently: Maya Moore, Minnesota vs. New York 8/18/13 Game:

MOST THREE-POINT FIELD GOALS ATTEMPTED

Shanna Crossley, San Antonio 8/19/07

**MOST FREE THROWS MADE** 

Game: 14 Most recently: Glory Johnson, Tulsa 7/12/12

MOST FREE THROWS ATTEMPTED

Svetlana Abrosimova, Minnesota vs. Utah 5/25/02 (OT) Game: 18 17

Candice Wiggins, Minnesota vs. Houston 6/21/08

HIGHEST FREE-THROW PERCENTAGE

1.000 (14-14) Diana Taurasi, Phoenix 7/24/10 (20T) 1.000 (13-13) Tina Thompson, Houston 6/17/03

MOST REBOUNDS

23 Michelle Snow, Houston 8/4/06 (OT) Érika de Souza, Atlanta 20 7/14/10

MOST OFFENSIVE REBOUNDS

Rebekkah Brunson, Minnesota vs. Atlanta 9/7/12 (20T) Game: 10 6/1/13

Most recently: Tina Charles, Connecticut

MOST DEFENSIVE REBOUNDS

Michelle Snow, Houston 6/30/04 (OT); Game: 15 Rebekkah Brunson, Minnesota vs. San Antonio 8/28/12 (OT) 7/14/10

Most recently: Érika de Souza, Atlanta

**MOST ASSISTS** 

Game: Noelle Quinn, Minnesota vs. San Antonio 8/19/07; 9/4/13

Lindsay Whalen, Minnesota vs. Los Angeles

MOST BLOCKED SHOTS

Game: Margo Dydek, San Antonio 7/16/03

**MOST STEALS** 

Most recently: Maya Moore, Minnesota vs. Los Angeles 9/4/12 Game:

MOST TURNOVERS

Game: Betty Lennox, Minnesota vs. Utah 5/25/02 (OT);

DeLisha Milton-Jones, Los Angeles 6/10/09

**MOST MINUTES PLAYED** 

Game (Reg.): 40 Most recently: Shannon Johnson, Seattle 9/5/09 Game (OT): Sonja Tate, Minnesota vs. Los Angeles 7/1/99 (20T)

# **HISTORY RECORDS**

**PLAYOFFS** 

**PRESEASON** 

**OPPONENTS** 

**WNBA** 

**COMMUNITY** 



2014 ROSTER

**PLAYERS** 

Augustus

Brunson

Dantas

Liston

McCarville

L. Moore

M. Moore

Peters

A. Taylor

Whalen

Wright

MEDIA 2013 SEASON 2013 PLAYOFFS

**Additional Rights** 

ADMINISTRATION

TABLE OF CONTENTS

# **Target Center Records**

### **TEAM HIGHS**

	' P0	

Game:	127	Phoenix	7/24/10 (20T)
	114	Minnesota vs. Los Angeles	5/31/06
Half:	64	Minnesota vs. Sacramento (1st)	8/28/09;
		Phoenix (2nd)	7/13/11
Quarter:	39	Phoenix (4th)	7/13/11
Overtime:	17	Phoenix (2nd)	7/24/10;
		Minnesota vs. San Antonio	8/28/12

# **MOST FIELD GOALS MADE**

Game:	47	Phoenix	7/24/10 (20T)
	44	Minnesota vs. Phoenix	5/20/12

#### MOST FIELD GOALS ATTEMPTED

Game:	96	Connecticut	8/3/10 (OT)
	86	Most recently: Minnesota vs. Phoenix	7/13/11

#### HIGHEST FIELD-GOAL PERCENTAGE

Game:	.578	(37-64) Minnesota vs. Indiana	8/24/13
-------	------	-------------------------------	---------

#### MOST THREE-POINT FIELD GOALS MADE

Game:	16	Minnesota vs. Sacramento	8/28/09
uaille.	10	WIIIII ESULA VS. SACIAIII EILU	0/20/03

#### MOST THREE-POINT FIELD GOALS ATTEMPTED

Game:	3/1	Seattle	5/27/12
uaille.	34	Stattle	3/21/12

### MOST FREE THROWS MADE

Game:	42	Washington	7/20/07 (OT)
	33	Minnesota vs. Phoeniy	5/31/08

#### MOST FREE THROWS ATTEMPTED

Game:	55	Washington	7/20/07 (OT)
	40	Minnesota vs. Phoenix	5/31/08;
		Minnesota vs. Phoenix	8/1/09

# HIGHEST FREE-THROW PERCENTAGE

Game:	1.000	(20-20) Los Angeles	5/28/03;
		(20-20) Minnesota vs. Phoenix	8/4/03

#### **MOST REBOUNDS**

Game:	53	Minnesota vs. Atlanta	9/7/12 (20T)
	49	Most recently: Minnesota vs. New York	6/21/12

#### MOST OFFENSIVE REBOUNDS

Game:	24	Connecticut	8/3/10 (OT)
	20	Moet recently: Minneenta ve. Loe Angelee	8/20/11

#### **MOST DEFENSIVE REBOUNDS**

Game <sup>,</sup>	37	Most recently: Los Angeles	7/27/10

#### MOST ASSISTS

G	lame:	30	Most recently:	Minnesota vs. Phoenix	6/6/13

#### MOST BLOCKED SHOTS

Game:	14	Indiana	6/6/10

# **MOST STEALS**

Game:	21	Washington	7/20/07 (OT)
	18	Phoenix	6/27/03

#### MOST PERSONAL FOULS

Game:	36	Washington	7/7/09 (OT);
		Dhaoniy	0/1/00

#### Phoenix 8/1/09

7/20/07 (OT)

# **MOST TURNOVERS**

	28	Most recently: Phoenix	8/1/09

Minnesota vs Washington

# HISTORY RECORDS

**PLAYOFFS** 

**PRESEASON** 

**OPPONENTS** 

**WNBA** 

**COMMUNITY** 



2014 ROSTER

**PLAYERS** 

**Augustus** 

Brunson

Dantas

Liston

McCarville

L. Moore

M. Moore

Peters

A. Taylor

Whalen

White

Wright

TABLE OF CONTENTS

# **Target Center Records -**

#### **TEAM LOWS**

**FEWEST POINTS** 

Game: Miami 7/28/00 Minnesota vs. Houston (1st) 6/30/01 Half: 11 9/5/09 Quarter: 5 Seattle (1st) 6/30/04; Overtime: 0 Houston Minnesota vs. Los Angeles 7/27/08

**FEWEST FIELD GOALS MADE** 

11 Minnesota vs. Houston 7/23/01

FEWEST FIELD GOALS ATTEMPTED

Minnesota vs. Portland 7/10/02

LOWEST FIELD-GOAL PERCENTAGE

(11-55) Minnesota vs. Houston 7/23/01 .200

FEWEST THREE-POINT FIELD GOALS MADE

Most recently: Minnesota vs. Indiana 6/6/10

FEWEST THREE-POINT FIELD GOALS ATTEMPTED

Houston 7/8/07

LOWEST THREE-POINT FIELD-GOAL PERCENTAGE

(0-13) Minnesota vs. New York 7/24/05

**FEWEST FREE THROWS MADE** 

2 Most recently: Phoenix 7/7/13

FEWEST FREE THROWS ATTEMPTED

Minnesota vs. Houston 6/11/06

**LOWEST FREE-THROW PERCENTAGE** 

**Additional Rights** (2-7) Sacramento 5/24/03 Game: **ADMINISTRATION** 

**MEDIA** 

2013 SEASON

2013 PLAYOFFS

**HISTORY** 

**RECORDS** 

**PLAYOFFS** 

**PRESEASON** 

**OPPONENTS** 

**WNBA** 

**COMMUNITY** 

**FEWEST REBOUNDS** 

Phoenix 6/27/03

**FEWEST OFFENSIVE REBOUNDS** 

2 Minnesota vs. Los Angeles 8/6/99; 7/6/01

New York

**FEWEST DEFENSIVE REBOUNDS** 

Game: 10 Phoenix 8/4/03

**FEWEST ASSISTS** 

Washington 7/20/07 (OT)

**FEWEST BLOCKED SHOTS** 

Most recently: Tulsa 6/13/13

**FEWEST STEALS** 

Game: 0 Minnesota vs. Chicago 9/14/13

**FEWEST PERSONAL FOULS** 

Most recently: San Antonio 8/2/13 9

**FEWEST TURNOVERS** 

Chicago 9/14/13



TABLE OF CONTENTS

2014 ROSTER

**PLAYERS** 

Augustus

Brunson

**Dantas** 

Liston

McCarville

L. Moore

M. Moore

Peters

A. Taylor

Whalen

White Wright

Additional Rights

**ADMINISTRATION** 

**MEDIA** 

2013 SEASON

2013 PLAYOFFS

**HISTORY** 

# **RECORDS**

**PLAYOFFS** 

**PRESEASON** 

**OPPONENTS** 

**WNBA** 

**COMMUNITY** 

# Miscellaneous Records -

### **SINGLE GAME**

Longest game (regulation):	2:14	@ Phoenix, 9/3/08
Longest game (overtime):	2:43	vs. Washington, 7/7/09 (OT)
Shortest game:	1:37	vs. Seattle, 8/31/13
Most points scored by Minnesota in a loss:	124	vs. Phoenix (127), 7/24/10 (20T)
Fewest points scored by Minnesota in a victory:	48	@ Washington (45), 8/21/99
Most consecutive points scored, team:	22	@ Seattle, 1st quarter, 6/9/11
Most consecutive points scored to open game, team:	22	@ Seattle, 6/9/11
Most consecutive points allowed, team:	21	@ Charlotte, 1st half, 9/11/04
Most consecutive points allowed to open game, team:	21	@ Charlotte, 9/11/04
Most players scoring in double figures:	6	Most recently: vs. Atlanta, 9/7/12 (20T)
(Moore 23, Brunson 15, McWilliams-Franklin 15, Augustus 14,	Whalen 13, Wiggins 11,	)
Most players scoring 20 or more points:	3	Most recently: @ San Antonio, 8/6/13
(M.Moore 26, Augustus 21, Brunson 20)		
Most points off the bench:	57	@ Houston, 7/17/08
(Wiggins 27, Hayden-Johnson 14, Rasmussen 10, Houston 4,	Harding 2)	
Quickest disqualification on personal fouls:	8:21	Vanessa Hayden, vs. Los Angeles, 5/31/06
Earliest disqualification on personal fouls:	9:36, 4th quarter	Nicky Anosike, @ San Antonio, 7/19/08
Most technical fouls, team:	4	Most recently: @ Chicago, 8/11/13 (OT)
Cheryl Reeve 2, Seimone Augustus, Defensive Three Seconds.		
(Referees: Eric Brewton, Amy Bonner, Kevin Sparrock.)		
Most technical fouls, both teams:	6	vs. San Antonio, 6/11/13
MIN: Cheryl Reeve, Devereaux Peters, 2 Defensive Three Second	nds; SAN: Dan Hughes, I	Defensive Three Seconds.
(Referees: Roy Gulbeyan, Byron Jarrett, Thomas Nuñez)		

# **SEASON-INDIVIDUAL**

Most games with 20 or more points:	23	Seimone Augustus, 2007
Most games with 10 or more points:	34	Seimone Augustus, 2007
Most games with 10 or more rebounds:	16	Rebekkah Brunson, 2010 & 2013
Most games with 10 or more assists:	4	Lindsay Whalen, 2010 & 2013
Most consecutive games with 20 or more points:	6	Katie Smith (6/16/01 thru 6/28/01);
		Katie Smith (7/1/03 thru 7/17/03)
Most consecutive games with 10 or more points:	88	Seimone Augustus (6/18/06 thru 9/7/08)
Most times led or shared scoring lead:	29	Seimone Augustus, 2007
Most times led or shared rebounding lead:	23	Rebekkah Brunson, 2010
Most times led or shared assist lead:	29	Lindsay Whalen, 2011

### SEASON-TEAM

SEASON - TEAM		
Most 80-point games:	26	2012
Most consecutive 80-point games:	15	6/27/12 thru 9/9/12
Most games under 60 points:	16	1999
Most consecutive games under 60 points:	4	7/11/00 thru 7/20/00; 6/30/01 thru 7/6/01
Most 80-point games allowed:	22	2009
Most consecutive 80-point games allowed:	6	7/10/07 thru 7/25/07
Most games holding the opponent under 60 points:	11	1999
Most consecutive games holding the opponent under 60:	4	6/25/01 thru 7/1/01
Most games to shoot .500+:	14	2013
Most consecutive games to shoot .500+:	5	5/30/12 thru 6/9/12
Most games to shoot under .400:	22	2001
Most consecutive games to shoot under .400:	6	6/30/01 thru 7/10/01
Most games for the opponent to shoot .500+:	12	2009
Most consecutive games for the opponent to shoot .500+:	4	6/4/10 thru 6/13/10
Most games for the opponent to shoot under .400:	20	2001
Most consecutive games for the opponent to shoot under .400:	6	7/7/13 thru 7/21/13



TABLE OF CONTENTS
2014 ROSTER

PLAYERS

Augustus

Brunson

Dantas

Liston McCarville

L. Moore
M. Moore

Peters

A. Taylor

Whalen

White

Wright

Additional Rights

**ADMINISTRATION** 

MEDIA

2013 SEASON

2013 PLAYOFFS

**HISTORY** 

# **RECORDS**

**PLAYOFFS** 

**PRESEASON** 

**OPPONENTS** 

**WNBA** 

**COMMUNITY** 

# Miscellaneous Records -

#### LYNX HONOR ROLL

#### WNBA CHAMPIONS

2011 Minnesota Lynx2013 Minnesota Lynx

### WNBA FINALS MOST VALUABLE PLAYER

2011 Seimone Augustus 2013 Maya Moore

#### **COACH OF THE YEAR**

2011 Cheryl Reeve

2004 Suzie McConnell Serio

#### **ROOKIE OF THE YEAR**

2011 Maya Moore 2006 Seimone Augustus 2000 Betty Lennox

# KIM PERROT SPORTSMANSHIP AWARD

2004 Teresa Edwards

### SIXTH WOMAN OF THE YEAR

2008 Candice Wiggins

#### **ALL-WNBA TEAM**

2013 Mava Moore (1st) Lindsay Whalen (1st) Seimone Augustus (2nd) 2012 Seimone Augustus (1st) Mava Moore (2nd) Lindsay Whalen (2nd) 2011 Lindsay Whalen (1st) Seimone Augustus (2nd) Seimone Augustus (2nd) 2007 2006 Seimone Augustus (2nd) 2003 Katie Smith (1st) Katie Smith (2nd) 2002 Katie Smith (1st) 2001 2000 Betty Lennox (2nd)

Katie Smith (2nd)

#### **ALL-DEFENSIVE TEAM**

2013 Rebekkah Brunson (2nd) 2011 Rebekkah Brunson (1st) 2010 Rebekkah Brunson (2nd) 2009 Nicky Anosike (1st)

### **ALL-ROOKIE TEAM**

2011 Maya Moore 2010 Monica Wright 2009 Renee Montgomery 2008 Nicky Anosike Candice Wiggins

#### **ALL-STAR GAME**

(\*denotes starter)

2013 Seimone Augustus\* Rebekkah Brunson\* Mava Moore\* Lindsay Whalen Seimone Augustus 2011 Rebekkah Brunson\* Mava Moore\* Lindsay Whalen 2010 Rebekkah Brunson Lindsay Whalen Nicky Anosike 2009 Charde Houston 2007 Seimone Augustus 2006 Seimone Augustus 2005 Katie Smith 2003 Katie Smith 2002 Katie Smith 2001 Katie Smith 2000 Betty Lennox Katie Smith\* 1999 Tonva Edwards

# **PLAYER OF THE MONTH**

2013 Maya Moore (September)
Maya Moore (August)
2011 Lindsay Whalen (August)
Seimone Augustus (July)
Rebekkah Brunson (June)

#### **ROOKIE OF THE MONTH**

2011 Maya Moore (August) Maya Moore (July) 2008 Candice Wiggins (June)

PLAYER OF T	HE WEEK
2013	Maya Moore (Sept. 16)
	Maya Moore (Aug. 26)
	Maya Moore (Aug. 12)
	Rebekkah Brunson (June 10)
2012	Maya Moore (Sept. 10)
	Maya Moore (Aug. 20)
2011	Seimone Augustus (Aug. 29)
	Seimone Augustus (Aug. 8)
	Seimone Augustus (July 25)
	Rebekkah Brunson (July 18)
	Rebekkah Brunson (June 13)
2010	Lindsay Whalen (Aug. 9)
	Seimone Augustus (June 21)
2009	Candice Wiggins (June 29)
	Seimone Augustus (June 15)
2008	Seimone Augustus (June 2)
2006	Seimone Augustus (June 5)
2001	Katie Smith (June 3)
2000	Katie Smith (June 16)



2014 ROSTER

**PLAYERS** 

Augustus

Brunson

**Dantas** 

Liston

McCarville

L. Moore

M. Moore

Peters

A. Taylor

Whalen

White

Wright

MEDIA

**HISTORY** 

**RECORDS** 

**PLAYOFFS PRESEASON OPPONENTS** 

**Additional Rights** 

2013 SEASON

2013 PLAYOFFS

ADMINISTRATION

TABLE OF CONTENTS

# Miscellaneous Records -

#### LYNX AMONG LEAGUE LEADERS

1999

Brandy Reed 7th scoring (16.1) 9th 3FG pct. (.382) Katie Smith Tonva Edwards 11th scoring (14.8)

2000

Katie Smith 1st minutes (37.3), 2nd scoring (20.2), 9th FT pct. (.869) Betty Lennox 5th 3FG pct. (.396), 10th scoring (16.9)

2001

Katie Smith 1st scoring (23.1), 1st minutes (38.6), 6th FT pct. (.895) 15th scoring (13.2) Svetlana Abrosimova

2002

Katie Smith 1st minutes (36.7), 8th scoring (16.5) Tamika Williams 2nd FG pct. (.561), 7th rebounding (7.4)

Tamara Moore 5th FT pct. (.857)

2003

Tamika Williams 1st FG pct. (.668) Katie Smith

5th scoring (18.2), 6th minutes (34.9), 7th FT pct. (.881)

Teresa Edwards 7th assists (4.4)

2004

Katie Smith 1st FT pct. (.899), 3rd minutes (34.8), 5th 3FG pct. (.432) Tamika Williams 1st FG pct. (.540)

Nicole Ohlde 7th blocks (1.32)

2005

Vanessa Havden 2nd blocks (2.19) Chandi Jones 7th 3FG pct. (.420) Stacey Lovelace 10th 3FG pct. (.413)

2006

Seimone Augustus 2nd scoring (21.9), 5th FT pct. (.897), 6th minutes (33.1) Vanessa Havden 6th blocks (1.33) Amber Jacobs 8th 3FG pct. (.392)

2007 Svetlana Abrosimova 2nd 3FG pct. (.446)

2nd scoring (22.6), 4th FG pct. (.508), 5th 3FG pct. (.419). Seimone Augustus

7th FT pct. (.873) Noelle Quinn 7th assists (4.4)

2008

Nicky Anosike 2nd steals (2.21), 9th rebounding (6.8), 10th blocks (1.26) 3rd scoring (19.1), 6th minutes (33.6), 7th FT pct. (.890) Seimone Augustus **Candice Wiggins** 7th steals (1.80), 15th scoring (15.7) Charde Houston 9th FG pct. (.492)

2009

Nicky Anosike 2nd steals (2.70), 7th rebounding (7.4), 10th FG pct. (.491) Candice Wiggins 8th FT pct. (.893)

Roneeka Hodges 9th 3FG pct. (.398)

2010

Nicky Anosike 2nd steals (2.00), 9th blocks (1.03), 10th rebounding (6.8) Rebekkah Brunson 2nd rebounding (10.3), 10th blocks (0.97) Lindsay Whalen 3rd assists (5.6), 3rd minutes (33.6), 5th FT pct. (.899) Seimone Augustus 5th minutes (33.3), 8th scoring (16.9)

Lindsay Whalen 1st assists (5.9), 8th FG pct. (.511) Rebekkah Brunson 3rd rebounding (8.9), 9th FG pct. (.511)

Seimone Augustus 8th scoring (16.2), 9th 3FG pct. (.417), 10th FT pct. (.865)

2012

2011

Lindsay Whalen 1st assists (5.4), 9th FG pct. (.505) Tai McWilliams-Franklin 3rd blocks (1.39), 6th FG pct. (.519) Seimone Augustus 4th 3FG pct. (.437), 9th scoring (16.6)

Rebekkah Brunson 4th rebounding (8.9), 5th blocks (0.94), 8th FG pct. (.505) Maya Moore

4th FT pct. (.879), 11th scoring (16.4)

2013 Maya Moore

1st 3FG pct. (.453), 3rd scoring (18.5), 6th steals (1.74), 7th FT pct. (.882), 8th minutes (31.4), 10th FG pct. (.509)

Lindsay Whalen 3rd assists (5.8), 15th scoring (14.9)

Rebekkah Brunson 5th rebounding (8.9)

Seimone Augustus 7th FG pct. (.516), 8th FT pct. (.879), 9th scoring (16.3)

# **WNBA**

**COMMUNITY** 



# Miscellaneous Records -

3	ш	F	ш	ΙF

TABLE OF CONTENTS

2014 ROSTER

**PLAYERS** 

Augustus

Brunson

Dantas

Liston

McCarville L. Moore

M. Moore

Peters

A. Taylor

Whalen

White Wright

**Additional Rights** 

ADMINISTRATION

**MEDIA** 

2013 SEASON

2013 PLAYOFFS

**HISTORY** 

# **RECORDS**

**PLAYOFFS** 

**PRESEASON** 

**OPPONENTS** 

WNBA

**COMMUNITY** 

LYNX	YEAR	-BY-YE	AR FINISH	1
------	------	--------	-----------	---

Totale		245-240			1/7_10/	00_152	
2013	Cheryl Reeve	26-8	1st (6)	_	15-2	11-6	9,381
2012	Cheryl Reeve	27-7	1st (6)	_	16-1	11-6	9,683
2011	Cheryl Reeve	27-7	1st (6)	_	14-3	13-4	8,447
2010	Cheryl Reeve	13-21	5th (6)	15	7-10	6-11	7,622
2009	Jennifer Gillom	14-20	5th (6)	9	9-8	5-12	7,537
2008	Don Zierden	16-18	6th (7)	8	9-8	7-10	7,057
2007	Don Zierden	10-24	6th (7)	13	7-10	3-14	6,971
2006	McConnell Serio/Jenkins	10-24	7th (7)	15	8-9	2-15	6,442
2005	Suzie McConnell Serio	14-20	6th (7)	11	11-6	3-14	6,673
2004	Suzie McConnell Serio	18-16	3rd (7)	7	11-6	7-10	7,418
2003	Suzie McConnell Serio	18-16	4th (7)	6	11-6	7-10	7,074
2002	Agler/VanDerveer	10-22	8th (8)	15	7-9	3-13	7,819
2001	Brian Agler	12-20	6th (8)	16	6-10	6-10	7,538
2000	Brian Agler	15-17	6th (8)	13	8-8	7-9	7,290
1999	Brian Agler	15-17	4th (6)	11	8-8	7-9	10,494
Year	Head Coach	Record	West	GB	Home	Koad	Attend.

### ALL-TIME LYNX RECORD BY MONTH

Year	May	June	July	August	September	Overall
1999		4-3	7-7	4-7		15-17
2000	1-0	8-5	4-9	2-3		15-17
2001	1-0	4-6	2-11	5-3		12-20
2002	1-1	4-7	2-11	3-3		10-22
2003	2-1	5-5	6-5	5-5		18-16
2004	2-3	4-5	8-3	1-0	3-5	18-16
2005	1-2	7-5	3-6	3-7		14-20
2006	1-3	4-7	4-8	1-6		10-24
2007	0-5	5-5	2-10	3-4		10-24
2008	4-0	4-7	5-6	1-0	2-5	16-18
2009		7-3	3-6	2-8	2-3	14-20
2010	1-5	4-5	2-6	6-5		13-21
2011		6-3	7-1	11-2	3-1	27-7
2012	5-0	8-1	2-3	6-0	6-3	27-7
2013		7-2	7-1	8-4	4-1	26-8
Totals	19-20	81-69	64-93	61-57	20-18	245-257

#### ALL-TIME LYNX RECORD BY CONFERENCE

, ,,	Western Conference				Eastern Conference		
Year	Home	Road	Total	Home	Road	Total	
1999	5-5	3-7	8-12	3-3	4-2	7-5	
2000	3-7	2-9	5-16	5-1	5-0	10-1	
2001	5-6	4-6	9-12	1-4	2-4	3-8	
2002	5-5	1-10	6-15	2-4	2-3	4-7	
2003	9-3	5-7	14-10	2-3	2-3	4-6	
2004	8-3	4-7	12-10	3-3	3-3	6-6	
2005	7-4	2-9	9-13	4-2	1-5	5-7	
2006	5-5	1-9	6-14	3-4	1-6	4-10	
2007	5-6	3-8	8-14	2-4	0-6	2-10	
2008	5-5	3-7	8-12	4-3	4-3	8-6	
2009	4-6	3-7	7-13	5-2	2-5	7-7	
2010	5-6	3-8	8-14	2-4	3-3	5-7	
2011	10-1	8-3	18-4	4-2	5-1	9-3	
2012	11-0	6-5	17-5	5-1	5-1	10-2	
2013	10-1	8-3	18-4	5-1	3-3	8-4	
Totals	97-63	56-105	153-168	50-41	42-48	92-89	

### **GAMES WITH LARGEST MARGINS**

#### **BIGGEST WINS**

Margin	Opponent	Score	Date	Site
43	Los Angeles	114-71	5/31/06	Target Center
32	New York	102-70	6/21/12	Target Center
32	Phoenix	91-59	7/7/13	Target Center
31	New York	88-57	8/18/13	Target Center
30	Tulsa	101-71	6/30/11	BOK Center

Score

#### **BIGGEST ROAD WINS** Margin Opponent

30	Tulsa	101-71	6/30/11	BOK Center
26	Washington	96-70	9/14/08	Verizon Center
26	New York	73-47	8/27/13	Prudential Center
23	Phoenix	89-66	9/21/12	US Airways Center
22	Indiana	96-74	6/7/09	Conseco Fieldhouse

Date

Site

### **BIGGEST LOSSES**

Margin	Opponent	Score	Date	Site
39	Sacramento	52-91	7/3/01	Target Center
38	Indiana	51-89	6/6/10	Target Center
33	Phoenix	46-79	7/29/99	America West Arena
31	Utah	56-87	7/5/02	Delta Center
31	Phoenix	68-99	8/8/06	US Airways Center

# **BIGGEST HOME LOSSES**

Margin	Opponent	Score	Date	Site
39	Sacramento	52-91	7/3/01	Target Center
38	Indiana	51-89	6/6/10	Target Center
27	Sacramento	59-86	7/22/06	Target Center
24	Phoenix	79-103	7/25/07	Target Center
19	Phoenix	55-74	6/20/00	Target Center
19	Connecticut	53-72	7/17/05	Target Center

#### ALL-TIME COMEBACKS

Lead	Sco	re/Time	vs./@ Opponent	Final Score	Date
25	25-50	1:30, 2nd Quarter	vs. Atlanta	97-93 (20T)	9/7/12
20	35-55	6:42, 2nd Half	vs. Phoenix	61-59	7/9/04
17	41-58	3:58, 3rd Quarter	vs. San Antonio	85-80	7/9/06
16	16-32	4:43, 1st Half	@ Orlando	71-66	7/7/99
16	33-49	10:00, 3rd Quarter	@ Chicago	87-82 (OT)	8/7/10
16	30-46	0:41, 2nd Quarter	@ Indiana	83-79 (OT)	8/22/10

#### LEADS THAT GOT AWAY

Lead	Sco	re/Time	vs./@ Opponent	Final Score	Date
19	40-21	2:27, 1st Half	vs. Los Angeles	77-81 (20T)	7/1/99
17	66-49	8:28, 4th Quarter	vs. Washington	87-91 (OT)	7/20/07
17	28-11	1:29, 1st Quarter	@ New York	67-80	8/23/09
17	45-28	5:45, 2nd Quarter	vs. Phoenix	124-127 (20T)	7/24/10
17	27-10	8:48, 2nd Quarter	vs. Los Angeles	77-78	8/12/10
17 17 17	66-49 28-11 45-28	8:28, 4th Quarter 1:29, 1st Quarter 5:45, 2nd Quarter	vs. Washington @ New York vs. Phoenix	87-91 (OT) 67-80 124-127 (2OT)	7/20/0 8/23/0 7/24/1



2014 ROSTER
PLAYERS
Augustus
Brunson

Dantas Liston

McCarville
L. Moore
M. Moore

Peters
A. Taylor
Whalen
White
Wright
Additional Rights
ADMINISTRATION

TABLE OF CONTENTS

# Miscellaneous Records -

# ALL-TIME RECORD STREAKS

Long	est Winning Streaks	Longe	st Losing Streaks
13	9/4/11–6/15/12	10	8/8/06-6/3/07
11	7/10/12-9/9/12	10	7/1/07-7/25/07
10	7/7/13-8/6/13	8	7/5/00-7/21/00
9	7/15/11–8/7/11	7	7/3/02-7/19/02
7	8/16/07-6/3/08	7	8/18/05-5/27/06
7	8/22/13-9/10/13		

# **Longest Home Winning Streaks**

Long	cot nome triming outland	
18	7/12/12–8/4/13	
9	7/16/11-8/30/11	
9	9/8/11-6/27/12	
7	7/8/03-8/4/03	
6	MR: 8/7/07-6/8/08	

### **Longest Road Winning Streaks**

10	8/18/11-6/15/12
5	6/30/11-8/7/11
5	7/11/13-8/6/13
4	7/10/12-9/9/12
4	8/22/13-9/10/13

# **Longest Home Losing Streaks**

5	7/3/07-7/25/07
4	7/3/02-7/19/02
4	7/22/06-8/4/06
4	5/20/07-6/1/07
4	7/10/09-8/1/09

#### Longest Road Losing Streaks

12	6/4/02-7/31/02
10	7/26/05-6/4/06
9	7/28/06-6/3/07
9	7/31/09-9/13/09

### TOP SCORING GAMES OFF THE BENCH

LYNX			
Pts	Player	Opponent	Date
32	Monica Wright	Phoenix	6/1/10
27	Candice Wiggins	@ Houston	7/17/08
26	Candice Wiggins	@ New York	6/14/08
26	Charde Houston	@ Phoenix	7/29/10
25	Candice Wiggins	@ Tulsa	7/10/12
24	Candice Wiggins	Houston	6/21/08
24	Candice Wiggins	@ San Antonio	7/19/08
24	Charde Houston	Los Angeles	8/12/10

#### OPPONENTS

OPPO	NEINIS		
Pts	Player	Team	Date
33	Renee Montgomery	Connecticut	8/3/10 (OT)
30	Angel McCoughtry	Atlanta	9/7/12 (20T)
26	Bridget Pettis	Phoenix	6/2/01
25	Tina Thompson	@ Houston	7/17/08
24	Penny Taylor	@ Phoenix	8/8/06
24	DeWanna Bonner	Phoenix	7/13/11

# YEARLY STATISTICAL RANKINGS

	Poi	ints	F	3%							
Year	Off	Def	Off	Def	FT%	3Pt%	Reb	Ast	Stl	TO	Blk
1999	11	3	12	9	8	5	12	4	11	1	12
2000	9	9	13	8	5	2	15	9	14	8	16
2001	9	9	16	2	4	11	9	13	15	14	6
2002	16	5	12	6	16	7	6	12	13	15	10
2003	5	9	2	11	11	5	2	2	8	13	12
2004	12	2	12	2	12	10	6	7	9	13	3
2005	10	7	10	6	8	3	8	4	6	12	6
2006	8	13	7	12	11	4	9	13	14	6	8
2007	5	12	9	13	5	12	5	4	12	6	13
2008	2	12	2	11	5	11	10	6	3	1	8
2009	3	12	10	13	8	6	9	12	4	4	6
2010	6	9	12	9	9	11	4	11	3	1	9
2011	3	2	2	1	10	4	1	3	9	2	6
2012	1	5	1	2	7	1	2	1	9	5	2
2013	1	3	2	2	4	1	2	1	6	1	4

### LYNX ATTENDANCE

	lotal Home	Avg. Home	WNBA	Avg. Road	AVG. WNBA
Year	Attendance	Attendance	Rank	Attendance	Attendance
1999	167,901	10,494	5th (12)	9,313	10,207
2000	116,638	7,290	12th (16)	8,659	9,040
2001	120,607	7,538	11th (16)	8,899	9,075
2002	125,110	7,819	11th (16)	9,022	9,228
2003	120,253	7,074	12th (14)	8,532	8,826
2004	126,108	7,418	11th (13)	8,925	8,593
2005	113,447	6,673	12th (13)	7,462	8,171
2006	109,522	6,442	12th (14)	7,340	7,443
2007	118,513	6,971	12th (13)	7,754	7,742
2008	119,972	7,057	12th (14)	7,584	7,943
2009	128,127	7,537	9th (13)	8,199	8,024
2010	129,582	7,622	8th (12)	7,069	7,822
2011	143,607	8,447	5th (12)	8,464	7,888
2012	164,617	9,683	2nd (12)	7,267	7,457
2013	159,483	9,381	2nd (12)	7,299	7,531
Totals	1,963,487	7,823	_	8,112	8,350

# LYNX ALL-TIME LARGEST CROWDS

пише			nuau			
16,404	vs. Phoenix	July 24, 2013	19,839	at Washington	Aug. 21, 1999	
16,227	vs. Connecticut	July 14, 2004	18,165	at Indiana*	Oct. 19, 2012	
15,318	vs. Tulsa	July 12, 2012	17,317	at Sacramento	June 1, 2002	
15,258	vs. Atlanta*	Oct. 2, 2011	17,317	at Sacramento	May 22, 2004	
15,124	vs. Atlanta*	Oct. 5, 2011	15,770	at New York	July 13, 2001	
*Playoff gan	ne					

HISTORY

2013 SEASON 2013 PLAYOFFS

**MEDIA** 

# **RECORDS**

**PLAYOFFS** 

**PRESEASON** 

**OPPONENTS** 

**WNBA** 

**COMMUNITY** 



# Miscellaneous Records -

**SCHEDULE** 

TABLE OF CONTENTS

2014 ROSTER

PLAYERS

Augustus

Brunson

**Dantas** 

Liston

McCarville
L. Moore

M. Moore

Peters

A. Taylor

Whalen

White Wright

Additional Rights

**ADMINISTRATION** 

**MEDIA** 

2013 SEASON

2013 PLAYOFFS

**HISTORY** 

**RECORDS** 

**PLAYOFFS** 

**PRESEASON** 

**OPPONENTS** 

WNBA

**COMMUNITY** 

ALL-TIME HOME OPENER RESULTS (10-5)

Date	Score	Site	Attendance
6/12/99	Minnesota 68, Detroit 51	Target Center	12,122
5/31/00	Minnesota 73, Cleveland 62	Target Center	6,948
6/2/01	Phoenix 89, Minnesota 80	Target Center	10,040
5/25/02	Utah 79, Minnesota 75 (OT)	Target Center	11,481
5/24/03	Minnesota 72, Sacramento 71	Target Center	10,967
5/28/04	Minnesota 73, Washington 62	Target Center	6,361
5/25/05	Minnesota 68, Los Angeles 65	Target Center	5,665
5/23/06	Connecticut 81, Minnesota 69	Target Center	9,471
5/20/07	Sacramento 74, Minnesota 64	Target Center	9,831
5/18/08	Minnesota 84, Detroit 70	Target Center	9,972
6/6/09	Minnesota 102, Chicago 85	Target Center	8,708
5/16/10	Washington 87, Minnesota 76	Target Center	9,985
6/5/11	Minnesota 86, Los Angeles 69	Target Center	10,123
5/20/12	Minnesota 105, Phoenix 83	Target Center	12,611
6/1/13	Minnesota 90, Connecticut 74	Target Center	9,223

# **ALL-TIME OPENING GAME RESULTS (9-6)**

Date	Score	Site	Attendance
6/12/99	Minnesota 68, Detroit 51	Target Center	12,122
5/31/00	Minnesota 73, Cleveland 62	Target Center	6,948
5/31/01	Minnesota 82, Portland 65	Rose Garden	10,315
5/25/02	Utah 79, Minnesota 75 (OT)	Target Center	11,481
5/24/03	Minnesota 72, Sacramento 71	Target Center	10,967
5/20/04	Seattle 88, Minnesota 85	KeyArena	6,624
5/22/05	Houston 79, Minnesota 65	Toyota Center	8,250
5/23/06	Connecticut 81, Minnesota 69	Target Center	9,471
5/19/07	Indiana 83, Minnesota 64	Conseco Fieldhouse	9,210
5/18/08	Minnesota 84, Detroit 70	Target Center	9,972
6/6/09	Minnesota 102, Chicago 85	Target Center	8,708
5/15/10	Minnesota 80, Tulsa 74	BOK Center	7,806
6/3/11	Los Angeles 82, Minnesota 74	Staples Center	13,589
5/20/12	Minnesota 105, Phoenix 83	Target Center	12,611
6/1/13	Minnesota 90, Connecticut 74	Target Center	9,223

# LYNX ALL-TIME OVERTIME RECORD

		Home	Road	Total
Year	Games	W-L	W-L	W-L
1999	2	0-2	0-0	0-2
2000	1	0-0	1-0	1-0
2001	3	1-0	0-2	1-2
2002	3	1-1	0-1	1-2
2003	2	1-1	0-0	1-1
2004	2	2-0	0-0	2-0
2005	2	0-0	1-1	1-1
2006	1	0-1	0-0	0-1
2007	3	1-1	0-1	1-2
2008	4	0-1	2-1	2-2
2009	2	1-0	0-1	1-1
2010	4	1-1	2-0	3-1
2011	0	0-0	0-0	0-0
2012	2	2-0	0-0	2-0
2013	1	0-0	0-1	0-1
Totals	32	10-8	6-8	16-16

### **OVERTIME SUMMARY**

OVERTIME	SOMMAKI			
Team	Date	Site	W/L	Min-Opp
Atlanta	9/7/12	Target Center	W	97-93 (20T)
Chicago	8/7/10	Allstate Arena	W	87-82
	8/11/13	Allstate Arena	L	86-94
Cleveland	6/24/00	Gund Arena	W	60-57
Connecticut	6/13/07	Target Center	W	77-73
	8/3/10	Target Center	W	111-103
Detroit	7/1/02	Target Center	W	85-80
	8/23/03	Target Center	L	77-86
	8/11/05	The Palace	L	66-72
	6/20/08	The Palace	L	93-98
Houston	6/1/03	Target Center	W	68-64
	6/30/04	Target Center	W	58-50
	8/4/06	Target Center	L	73-77
	5/27/08	Reliant Arena	W	98-92
Indiana	7/24/08	Conseco Fieldhouse	W	84-80
	8/22/10	Conseco Fieldhouse	W	83-79
Los Angeles	7/1/99	Target Center	L	77-81 (20T)
•	7/8/01	Staples Center	L	95-100
	7/27/08	Target Center	L	84-92
Orlando	8/20/99	Target Center	L	80-83
Phoenix	7/24/10	Target Center	L	124-127 (20T)
Sacramento	8/5/01	Target Center	W	79-76
	7/11/04	Target Center	W	83-73
San Antonio	9/1/09	AT&T Center	L	82-84 (20T)
	8/28/12	Target Center	W	96-84
Seattle	6/4/02	KeyArena	L	68-78
	6/15/05	KeyArena	W	86-81
Utah	7/28/01	Delta Center	L	60-68
	5/25/02	Target Center	L	75-79
Washington	7/10/07	Verizon Center	L	83-91
•	7/20/07	Target Center	L	87-91
	7/7/09	Target Center	W	96-94
		-		



**TOTAL POINTS** 

2013

2012

2010

2009

2008

2007

2006

2004

2003

2002

2001

2000

1999

2013

2012

2010

2009

2008

2007

2006

2003

2002

2001

2000

1999

2012

2010

2009

2008

2007

2006

2005

2004

2003

2002

2001

2000

1999

FIELD GOALS MADE

**SCORING AVERAGE** 

Maya Moore ...... 628

Mava Moore ...... 558

Seimone Augustus......551

Candice Wiggins ...... 446

Seimone Augustus......591

Seimone Augustus.......769

Seimone Augustus......744

Nicole Ohlde 382

Katie Smith......512

Maya Moore ...... 18.5

Nicole Ohlde......11.7

Maya Moore ...... 199

Seimone Augustus......233

Katie Smith...... 162

SCHEDULE

TABLE OF CONTENTS

2014 ROSTER

PLAYERS

Augustus

Brunson

Dantas

Liston McCarville

L. Moore

M. Moore

Peters

A. Taylor Whalen

White

Wright

Additional Rights

ADMINISTRATION

MEDIA

2013 SEASON

2013 PLAYOFFS

**HISTORY** 

RECORDS

**PLAYOFFS** 

PRESEASON

OPPONENTS

OFFONEINTS

**WNBA** 

COMMUNITY

# **Year-By-Year Leaders**

#### FIELD GOALS ATTEMPTED Maya Moore ...... 458 2013 2012 2011 2010 2009 2008 2007 Seimone Augustus......583 2006 2005 Nicole Ohlde 292 2004 2003 2002 2001 Katie Smith...... 519 2000 1999 FIELD-GOAL PERCENTAGE 2013 Seimone Augustus.....(213-413) .516 Taj McWilliams-Franklin.....(122-235) .519 2012 Lindsay Whalen ......(179-350) .511 2011 2010 Seimone Augustus.....(176-410) .429 2009 Nicky Anosike.....(130-265) .491 2008 Charde Houston......(116-236) .492 2007 Seimone Augustus.....(296-583) .508 2006 Seimone Augustus.....(283-620) .456 Nicole Ohlde.....(133-292) .455 2005 2004 Tamika Williams ......(102-189) .540 2003 Tamika Williams .....(129-193) .668 2002 Tamika Williams ......(124-221) .561 2001 Katie Smith.....(204-519) .393 Kristin Folkl .....(86-191) .450 2000 Brandy Reed.....(168-366) .459 1999 FREE THROWS MADE Lindsay Whalen ...... 108 2013 Maya Moore ...... 87 2012 Lindsay Whalen ...... 89 2011 Lindsay Whalen ...... 133 2010 2009 2008 Candice Wiggins......161 2007 2006 2005 2004 2003 2002 2001 Katie Smith......246

2000

1999

FREE T	HROWS ATTEMPTED	
2013	Lindsay Whalen	. 138
2012	Rebekkah Brunson	
2011	Lindsay Whalen	. 122
2010	Rebekkah Brunson	. 160
2009	Nicky Anosike	. 194
2008	Candice Wiggins	
2007	Seimone Augustus	. 173
2006	Seimone Augustus	
2005	Nicole Ohlde	
2004	Nicole Ohlde	. 177
2003	Katie Smith	. 143
2002	Katie Smith	. 153
2001	Katie Smith	. 275
2000	Katie Smith	. 175
1999	Tonya Edwards	98
	•	
FRFF-T	HROW PERCENTAGE	
2013	Maya Moore(90-102)	882
2012	Maya Moore(87-99)	879
2011	Seimone Augustus(64-74)	
2010		
2009		.893
2008		.890
2007	Seimone Augustus(151-173)	.873
2006	Seimone Augustus(148-165)	
2005		.817
2004	Katie Smith(98-109)	
2003		
2003	Tamara Moore(44-53)	
2002		.895
2000		.869
1999	Tonya Edwards(79-98)	
1999	1011ya Luwarus(1 9-90)	.000
TUDEE	DOINT EC MADE	
	-POINT FG MADE	70
2013	Maya Moore	
2012	Maya Moore	
2011	Maya Moore	
2010	Charde Houston	
2009	Roneeka Hodges	
2008	Anna DeForge	
2007	Svetlana Abrosimova	
2006	Amber Jacobs	
2005	Katie Smith	
2004	Katie Smith	
2003	Katie Smith	
2002	Katie Smith	
2001	Katie Smith	
2000	Katie Smith	
1999	Tonya Edwards	66



THREE-POINT FG ATTEMPTED

THREE-POINT FG PERCENTAGE

2012

2010

2009

2008

2007

2006

2005

2004

2003

2002

2001

2000

1999

2012

2010

2009

2008

2007

2006

2004

2003

2002

2001

2000

1999

2013

2012

2010

2009

2008

2007

2006

2005

2004

2003

2002

2001

2000

1999

**OFFENSIVE REBOUNDS** 

Maya Moore ...... 159 

Maya Moore ...... 157

Roneeka Hodges ...... 171

Anna DeForge......129

Amber Jacobs ...... 102

Maya Moore ......(72-159) .453

Seimone Augustus.....(45-103) .437

Seimone Augustus.....(25-60) .417

Charde Houston.....(46-126) .365

Roneeka Hodges .....(68-171) .398

Anna DeForge.....(47-129) .364

Svetlana Abrosimova ......(45-101) .446

Amber Jacobs .....(40-102) .392

Stacey Lovelace ......(26-63) .413

Katie Smith.....(60-139) .432

Katie Smith.....(78-200) .390

Tamara Moore ......(26-68) .382

Betty Lennox ......(20-52) .385

Betty Lennox ......(55-139) .396

Katie Smith.....(52-136) .382

Rebekkah Brunson ......89

Nicky Anosike......73

Nicky Anosike......78

Brandy Reed......55

**SCHEDULE** 

TABLE OF CONTENTS

2014 ROSTER

**PLAYERS** 

Augustus

Brunson

**Dantas** Liston

McCarville

L. Moore

M. Moore

Peters

A. Taylor

Whalen

White Wright

**Additional Rights** 

ADMINISTRATION

**MEDIA** 

2013 SEASON

2013 PLAYOFFS

**HISTORY** 

**RECORDS** 

**PLAYOFFS** 

**PRESEASON** 

**OPPONENTS** 

**WNBA** 

**COMMUNITY** 

# **Year-By-Year Leaders**

<b>DEFENS</b>	SIVE REBOUNDS	
2013	Rebekkah Brunson	205
2012	Rebekkah Brunson	169
2011	Rebekkah Brunson	205
2010	Rebekkah Brunson	190
2009	Nicky Anosike	149
2008	Nicky Anosike	
2007	Nicole Ohlde	
2006	Nicole Ohlde	129
2005	Nicole Ohlde	131
2004	Tamika Williams	123
2003	Tamika Williams	117
2002	Tamika Williams	133
2001	Svetlana Abrosimova	131
2000	Betty Lennox	125
1999	Andrea Lloyd Curry	
	, ,	
TOTAL	REBOUNDS	
2013	Rebekkah Brunson	294
2012	Rebekkah Brunson	
2011	Rebekkah Brunson	
2010	Rebekkah Brunson	
2009	Nicky Anosike	
2008	Nicky Anosike	
2007	Nicole Ohlde	
2006	Nicole Ohlde	
2005	Nicole Ohlde	
2004	Tamika Williams	
2003	Tamika Williams	
2002	Tamika Williams	
2001	Svetlana Abrosimova	
2000	Betty Lennox	178
1999	Brandy Reed	
ASSIST	's	
2013	Lindsay Whalen	197
2012	Lindsay Whalen	
2012	Lindsay Whalen	
2010	Lindsay Whalen	
2009	Candice Wiggins	
2008	Candice Wiggins	
2007	Noelle Quinn	
2006	Amber Jacobs	
2005	Kristi Harrower	
2004	Helen Darling	
2003	Teresa Edwards	
2002	Katie Smith	
2001	Kate Paye	

Katie Smith..

Sonja Tate ...... 100

2000

1999

2013	Maya Moore	59
2012	Maya Moore	50
2011	Maya Moore	48
2010	Nicky Anosike	
2009	Nicky Anosike	81
2008	Nicky Anosike	
2007	Svetlana Abrosimova	
2006	Svetlana Abrosimova	34
2005	Svetlana Abrosimova	48
2004	Teresa Edwards	47
2003	Svetlana Abrosimova	44
2002	Tamika Williams	44
2001	Svetlana Abrosimova	42
2000	Betty Lennox	53
1999	Sonja Tate	36
	KED SHOTS	
2013	Devereaux Peters	
2012	Taj McWilliams-Franklin	
2011	Taj McWilliams-Franklin	
2010	Nicky Anosike	
2009	Nicky Anosike	
2008	Nicky Anosike	
2007	Seimone Augustus	
2006	Vanessa Hayden	44
2005	Vanessa Hayden	
2004	Nicole Ohlde	
2003	Janell Burse	
2002	Lynn Pride	
2001	Erin Buescher	
2000	Kristin Folkl	
1999	Brandy Reed	17
DEDC	DNAL FOULC	
	DNAL FOULS  Maya Moore	07
2013		
2012	Maya Moore	
2011	Maya Moore	
2010	Monica Wright	
2009	Charde Houston	
2008	Nicky Anosike	
2007	Nicole Ohlde	
2006	Vanessa Hayden	
2005	Vanessa Hayden	
2004	Nicole Ohlde	
2003	Katie Smith	
2002	Katie Smith	
2001	Erin Buescher	101

2000

1999



DISOUALIFICATIONS

2013 2012

2010

2009

2008

2007

2006

2004

2003

2002 2001

2000

1999

2012

2010

2009

2008

2007

2006

2003

2002

2001

2000

1999

2013

2012

2010

2009

2008

2007

2005

2004 2003

2002

2001

2000

**GAMES PLAYED** 

**TURNOVERS** 2013

Maya Moore ...... 2

Adair, McWilliams-Franklin, Moore...... 1

Lindsay Whalen, Monica Wright ...... 2 Charde Houston......2

Candice Wiggins......5

Vanessa Hayden ...... 2

Burse, Smith, Van Gorp......2

Katie Smith, Michele Van Gorp......2

Abrosimova, Buescher, Martin, Pride......2

Keitha Dickerson, Betty Lennox ...... 4

Tonya Edwards......6

Lindsay Whalen ......74

Lindsay Whalen ...... 68 

Candice Wiggins ...... 81

Candice Wiggins......57

Nicole Ohlde .......84 

Katie Smith...... 87

M.Moore, Peters, Whalen ...... 34

Moore, Wiggins, Wright......34

Moore, Whalen, Wiggins......34 Houston, Maïga-Ba, Wright ......34

Montgomery, Wiggins ...... 34 Anosike, DeForge, Ohlde......34

Abrosimova, Augustus, Mann, Ohlde, Quinn ...... 34 

Edwards, Lovelace, Ohlde, Williams ...... 34

Edwards, Sam, Smith, Williams......34

Brumfield, Dickerson, Folkl, Lennox, Smith ....... 32 Edwards, Folkl, Lloyd Curry, Potthoff, Tate .......... 32

Augustus, Brunson, McWilliams-Franklin,

Hollingsworth, Houston, McCants, Miller,

# SCHEDULE

TABLE OF CONTENTS

2014 ROSTER

**PLAYERS** 

Augustus

Brunson

**Dantas** 

Liston

McCarville

L. Moore

M. Moore

Peters

A. Taylor

Whalen

White Wright

**Additional Rights** 

ADMINISTRATION

**MEDIA** 

2013 SEASON

2013 PLAYOFFS

**HISTORY** 

# **RECORDS**

**PLAYOFFS** 

**PRESEASON** 

**OPPONENTS** 

**WNBA** 

**COMMUNITY** 

# Year-By-Year Leaders —

2013	Maya Moore, Lindsay Whaleh	34
2012	Maya Moore	34
2011	Augustus, Brunson, Moore, Whalen	34
2010	Lindsay Whalen	33
2009	Candice Wiggins	34
2008	Anosike, DeForge, Ohlde	34
2007	Seimone Augustus, Nicole Ohlde	34
2006	Augustus, Jacobs, Ohlde	34
2005	Kristi Harrower, Nicole Ohlde	34
2004	Teresa Edwards, Nicole Ohlde	34
2003	Edwards, Smith, Williams	34
2002	Katie Smith, Tamika Williams	31
2001	Katie Smith	32
2000	Katie Smith	32
1999	Tonya Edwards	32

#### MINUTEC DI AVED

ES PLAYED	
Maya Moore	1,068
Maya Moore	1,011
Seimone Augustus	997
Lindsay Whalen	1,110
Candice Wiggins	1,017
Seimone Augustus	1,042
Seimone Augustus	1,093
Seimone Augustus	1,124
Nicole Ohlde	1,038
Nicole Ohlde	1,018
Katie Smith	1,185
Katie Smith	1,138
Katie Smith	1,234
Katie Smith	1,193
Tonya Edwards	1,031
	Maya Moore Maya Moore Seimone Augustus Lindsay Whalen Candice Wiggins Seimone Augustus Seimone Augustus Seimone Augustus Nicole Ohlde Nicole Ohlde Katie Smith Katie Smith Katie Smith Tonya Edwards



**TOTAL POINTS** 

**SCORING AVERAGE** 

FIELD GOALS MADE

Seimone Augustus ......769

Seimone Augustus ......744

Katie Smith......739

Katie Smith......646

Katie Smith......23.1

Seimone Augustus .......22.6

Seimone Augustus .......21.9

Katie Smith......20.2

Seimone Augustus ......19.1

Seimone Augustus .......283

Seimone Augustus ......231

Seimone Augustus .......583

Katie Smith......519

Katie Smith......482

Tamika Williams.......561

Tamika Williams.......540

Katie Smith......246

Candice Wiggins ......161

Seimone Augustus .......151

Seimone Augustus ......148

Candice Wiggins ......197

Nicky Anosike ......194

Nicole Ohlde ......177

Katie Smith......175

Seimone Augustus ..... Maya Moore ......233

Seimone Augustus .....

FIELD GOALS ATTEMPTED

FIELD-GOAL PERCENTAGE

FREE THROWS MADE

FREE THROWS ATTEMPTED Katie Smith......275

FREE-THROW PERCENTAGE

Maya Moore .....

2007

2006

2001

2000

2013

2001

2007

2006

2000

2008

2007

2006

2008

2013

2011

2006

2007

2001

2008

2000

2003

2002

2004

2012

2013

2001

2008

2000

2007

2006

2001

2008

2009

2004

2000

2004

2010

2006

2001

2009

SCHEDULE

TABLE OF CONTENTS

2014 ROSTER

**PLAYERS** 

Augustus

Brunson

**Dantas** 

Liston

McCarville

L. Moore

M. Moore

Peters

A. Taylor

Whalen

White Wright

**Additional Rights** 

ADMINISTRATION

MEDIA

2013 SEASON

2013 PLAYOFFS

**HISTORY** 

**RECORDS** 

**PLAYOFFS** 

**PRESEASON** 

**OPPONENTS** 

**WNBA** 

**COMMUNITY** 

# **Individual Season Highs**

THREE-POINT FG MADE			ASSISTS	
Katie Smith	88	2000	Lindsay Whalen199	2011
Katie Smith	85	2001	Lindsay Whalen197	2013
Katie Smith	78	2003	Lindsay Whalen184	2010
Maya Moore		2012	Lindsay Whalen178	2012
Maya Moore		2013	Teresa Edwards	2003
maya mooro		2010	Noelle Quinn	2007
THREE-POINT FG ATTEMPTED				
Katie Smith	240	2001	STEALS	
Katie Smith		2000	Nicky Anosike81	2009
Katie Smith		2003	Nicky Anosike75	2008
Tonya Edwards		1999	Nicky Anosike	2010
Katie Smith		2002	Maya Moore59	2013
Maya Moore		2012	Candice Wiggins54	2008
		20.2	canaloc magnic minimum of	2000
THREE-POINT FG PERCENTAG			BLOCKED SHOTS	
Maya Moore		2013	Vanessa Hayden68	2005
Svetlana Abrosimova	446	2007	Taj McWilliams-Franklin46	2012
Seimone Augustus	437	2012	Nicole Ohlde45	2004
Katie Smith	432	2004	Vanessa Hayden44	2006
Seimone Augustus	419	2007	Nicky Anosike43	2008
OFFENOWE PEROUNDO			DEDOONAL FOULO	
OFFENSIVE REBOUNDS			PERSONAL FOULS	
Rebekkah Brunson		2010	Nicole Ohlde127	2007
Rebekkah Brunson		2012	Nicky Anosike125	2008
Tamika Williams	96	2002	Vanessa Hayden118	2006
Rebekkah Brunson		2011	Candice Wiggins113	2008
Tamika Williams	92	2003	Betty Lennox112	2000
			Katie Smith112	2003
DEFENSIVE REBOUNDS	005	0011	DISQUALIFICATIONS	
Rebekkah Brunson		2011		4000
Rebekkah Brunson		2013	Tonya Edwards6	1999
Rebekkah Brunson		2010	Kathrin Ress6	2007
Rebekkah Brunson		2012	Candice Wiggins5	2008
Nicky Anosike	153	2008	Keitha Dickerson4	2000
			Betty Lennox4	2000
TOTAL REBOUNDS			Nicole Ohlde4	2007
Rebekkah Brunson	310	2010		
Rebekkah Brunson		2011	TURNOVERS	
Rebekkah Brunson	294	2013	Betty Lennox97	2000
Rebekkah Brunson		2012	Teresa Edwards	2004
Nicky Anosike		2008	Svetlana Abrosimova92	2004
NICKY AIIOSIKE	201	2000	Teresa Edwards	2002
DEDOUBLE AVERAGE			Svetlana Abrosimova90	2003
REBOUNDING AVERAGE				
Rebekkah Brunson		2010	Amber Jacobs90	2006
Rebekkah Brunson		2012		
Rebekkah Brunson		2013	MINUTES PLAYED	
Rebekkah Brunson	8.9	2011	Katie Smith	2001
	7.4	2009	Katie Smith	2000
Nicky Anosike				
	1.4		Katie Smith	2003
	7.4		Katie Smith	2003 2002



PRESEASON
OPPONENTS
WNBA
COMMUNITY

Career Leaders -

	Katie Smith         3,605           Svetlana Abrosimova         2,033           Lindsay Whalen         1,766           Nicole Ohlde         1,695
5CHEDULE	SCORING AVERAGE (Min. 50 Games) Seimone Augustus
TABLE OF CONTENTS	Katie Smith
2014 ROSTER	Betty Lennox
PLAYERS	,
Augustus	FIELD GOALS MADE Seimone Augustus
Brunson	Katie Smith
Dantas	Lindsay Whalen659
Liston	Maya Moore596
McCarville	FIELD GOALS ATTEMPTED
Moore	Seimone Augustus
M. Moore	Svetlana Abrosimova
Peters	Nicole Ohlde 1,368
A. Taylor	FG PERCENTAGE (Min. 250 FGA)
Vhalen	Tamika Raymond
White	Seimone Augustus
	Taj McWilliams-Franklin
Wright National Biotage	FREE THROWS MADE
Additional Rights  ADMINISTRATION	Katie Smith 891
	Seimone Augustus
MEDIA	Lindsay Whalen
2013 SEASON	Svetidila Abiosimova
2013 PLAYOFFS	FREE THROWS ATTEMPTED Katie Smith1,039
HISTORY	Seimone Augustus
RECORDS	Nicole Ohlde
PLAYOFFS	Nicky Anosike 514

**TOTAL POINTS** 

Seimone Augustus ......

.....4,188

FT PERCENTAGE (Min. 100 FTA)	
Seimone Augustus	.866
Katie Smith	.858
Maya Moore	.854
Candice Wiggins	.847
Betty Lennox	.807
Dotty Lormox	.001
THREE-POINT FG MADE	
Katie Smith	460
Seimone Augustus	211
Candice Wiggins	207
Maya Moore	
Svetlana Abrosimova	186
THREE-POINT FG ATTEMPTED	
Katie Smith	1 220
Candice Wiggins	
Seimone Augustus	
Svetlana Abrosimova	
Maya Moore	
Waya Woole	304
3FG PERCENTAGE (Min. 100 3FGA)	
Maya Moore	.403
Roneeka Hodges	.398
Seimone Augustus	.375
Betty Lennox	.374
Katie Smith	.371
OFFENSIVE REBOUNDS	
	405
Tamika Raymond	
Rebekkah Brunson	
Nicole Ohlde	
Svetlana Abrosimova	2/5
Nicky Anosike	233
DEFENSIVE REBOUNDS	
Rebekkah Brunson	769
Seimone Augustus	
Svetlana Abrosimova	
Tamika Raymond	
Nicole Ohlde	
TOTAL REBOUNDS	
Rebekkah Brunson	1,182
Tamika Raymond	
Svetlana Abrosimova	
Nicole Ohlde	
Seimone Augustus	813

REBOUNDING AVG. (Min. 50 Games)           Rebekkah Brunson
ASSISTS         Lindsay Whalen
ASSIST AVERAGE (Min. 50 Games)           Lindsay Whalen.         5.7           Noelle Quinn         3.5           Teresa Edwards         3.3           Maya Moore         3.1           Taj McWilliams-Franklin         2.5
STEALS           Svetlana Abrosimova         284           Nicky Anosike         218           Seimone Augustus         198           Katie Smith         191           Tamika Raymond         165
BLOCKED SHOTS           Vanessa Hayden         155           Nicole Ohlde         134           Rebekkah Brunson         105           Nicky Anosike         103           Seimone Augustus         100
PERSONAL FOULS           Katie Smith         579           Nicole Ohlde         509           Svetlana Abrosimova         502           Vanessa Hayden         375           Candice Wiggins         359
DISQUALIFICATIONS           Katie Smith

TOTALOUZAGO
Svetlana Abrosimova 519
Katie Smith
Seimone Augustus
Nicole Ohlde
Lindsay Whalen
Linusay Wilaicii293
GAMES PLAYED
Seimone Augustus
Katie Smith
Svetlana Abrosimova
Tamika Raymond185
Nicole Ohlde 170
GAMES STARTED
Seimone Augustus
Katie Smith
Nicole Ohlde
Svetlana Abrosimova
Tamika Raymond
Tallika nayiliulu 139
MINUTES PLAYED
Katie Smith
Seimone Augustus
Svetlana Abrosimova 5,249
Tamika Raymond
Nicole Ohlde 4,407

**TURNOVERS** 



TABLE OF CONTENTS

2014 ROSTER

PLAYERS

Augustus

Brunson

Dantas

Liston McCarville

L. Moore

M. Moore

Peters

A. Taylor

Whalen

White Wright

Additional Rights

ADMINISTRATION

MEDIA

2013 SEASON

2013 PLAYOFFS

**HISTORY** 

# **RECORDS**

**PLAYOFFS** 

**PRESEASON** 

**OPPONENTS** 

WNBA

COMMUNITY

# Top Games By Lynx -



Katie Smith



Rebekkah Brunson



Lindsay Whalen

# 32-OR-MORE POINTS

46	Katie Smith, @ Los Angeles	7/8/01 (OT)
40	Katie Smith, @ Detroit	6/17/01
39	Seimone Augustus, @ Sacramento	7/29/07
36	Katie Smith, @ Phoenix	8/1/01
36	Seimone Augustus, vs. Phoenix	7/24/10 (20T)
35	Maya Moore, vs. Indiana	
34	Katie Smith, vs. Cleveland	5/31/00
34	Katie Smith, vs. Connecticut	7/10/03
34	Katie Smith, vs. Sacramento	7/11/04 (OT)
34	Katie Smith, @ Phoenix	
33	Katie Smith, vs. Los Angeles	6/3/00
33	Seimone Augustus, vs. Washington	
32	Katie Smith, vs. Portland	7/2/00
32	Katie Smith, @ Seattle	6/14/03
32	Seimone Augustus, vs. Seattle	6/14/06
32	Seimone Augustus, vs. Phoenix	6/18/06
32	Seimone Augustus, vs. San Antonio	
32	Seimone Augustus, @ New York	
32	Monica Wright, vs. Phoenix	6/1/10

### 14-OR-MORE REBOUNDS

17 0	II MOIL HEDOONDO	
20	Rebekkah Brunson, vs. San Antonio	8/28/12 (OT)
18	Rebekkah Brunson, vs. New York	
18	Rebekkah Brunson, vs. Atlanta	
17	Rebekkah Brunson, vs. Phoenix	7/24/10 (20T)
17	Rebekkah Brunson, @ Washington	
16	Nicky Anosike, vs. Indiana	
16	Rebekkah Brunson, vs. Phoenix	
16	Maya Moore, @ Phoenix	
15	Svetlana Abrosimova, vs. Sacramento	
15	Nicky Anosike, @ Phoenix	
15	Rebekkah Brunson, vs. Phoenix	
15	Rebekkah Brunson, @ Los Angeles	
15	Rebekkah Brunson, vs. Los Angeles	
15	Rebekkah Brunson, vs. Tulsa	
14	Tamika Williams, @ Seattle	
14	Nicole Ohlde, vs. Indiana	
14	Rebekkah Brunson, vs. San Antonio	
14	Rebekkah Brunson, vs. Los Angeles	
14	Rebekkah Brunson, @ Seattle	
14	Rebekkah Brunson, vs. Atlanta	
14	Rebekkah Brunson, @ San Antonio	
14	Rebekkah Brunson, @ Seattle	
14	Rebekkah Brunson, @ Atlanta	8/20/13

# 10-OR-MORE ASSISTS

IU-U	IK-IVIUKE ASSISTS	
14	Noelle Quinn, vs. San Antonio	8/19/07
14	Lindsay Whalen, vs. Los Angeles	9/4/13
12	Candice Wiggins, vs. Phoenix	5/31/08
12	Lindsay Whalen, vs. San Antonio	8/15/10
12	Lindsay Whalen, vs. Connecticut	8/3/10 (OT)
12	Lindsay Whalen, vs. Tulsa	6/18/10
11	Andrea Lloyd Curry, @ Charlotte	7/21/99
11	Lindsay Whalen, @ Tulsa	7/13/13
10	Helen Darling, vs. Seattle	9/10/04
10	Seimone Augustus, vs. Connecticut	6/10/08
10	Lindsey Harding, @ Seattle	9/6/08
10	Lindsay Whalen, vs. Phoenix	7/24/10 (20T)
10	Lindsay Whalen, @ Seattle	6/9/11
10	Lindsay Whalen, vs. Chicago	9/8/11
10	Lindsay Whalen, @ Tulsa	6/9/12
10	Lindsay Whalen, vs. Phoenix	6/6/13
10	Lindsay Whalen, @ San Antonio	8/6/13



TABLE OF CONTENTS

2014 ROSTER

PLAYERS

Augustus

Brunson

Dantas

Liston

McCarville

L. Moore
M. Moore

Peters

A. Taylor

Whalen

White

Wright

Additional Rights

**ADMINISTRATION** 

**MEDIA** 

2013 SEASON

2013 PLAYOFFS

**HISTORY** 

# **RECORDS**

**PLAYOFFS** 

PRESEASON

**OPPONENTS** 

WNBA

COMMUNITY

# **Top Games By Opponents** -



Deanna Nolan



**Tina Charles** 



Ticha Penicheiro

# 31-OR-MORE POINTS

44	Deanna Nolan, @ Detroit	6/20/08 (OT)
34	Lauren Jackson, @ Seattle	7/5/08
33	Becky Hammon, vs. New York	6/6/03
33	Renee Montgomery, vs. Connecticut	8/3/10 (OT)
32	Lisa Leslie, @ Los Angeles	7/8/01 (OT)
32	Diana Taurasi, @ Phoenix	9/3/08
32	Candice Dupree, vs. Phoenix	7/24/10 (20T)
32	Elena Delle Donne, @ Chicago	8/11/13 (OT)
31	Sophia Witherspoon, vs. Portland	7/2/00
31	Lauren Jackson, @ Seattle	5/20/04
31	Cappie Pondexter, vs. Phoenix	5/31/08
31	Diana Taurasi, vs. Phoenix	9/12/08
31	Iziane Castro Marques, @ Atlanta	6/30/09
31	Diana Taurasi, @ Phoenix	6/10/10
31	Diana Taurasi, vs. Phoenix	7/24/10 (20T)
31	Danielle Adams. @ San Antonio	8/6/13

# 15-OR-MORE REBOUNDS

23	Michelle Snow, vs. Houston	8/4/06 (OT)
21	Tina Charles, vs. Connecticut	8/3/10 (OT)
20	Érika de Souza, vs. Atlanta	7/14/10
18	Sancho Lyttle, @ Houston	7/17/08
18	Tina Charles, @ Connecticut	8/16/11
17	Yolanda Griffith, vs. Sacramento	8/4/00
17	Lisa Leslie, @ Los Angeles	6/11/04
17	Chante Black, vs. Tulsa	5/23/10
16	Val Whiting, vs. Detroit	6/12/99
16	Lisa Leslie, vs. Los Angeles	6/9/01
16	Yolanda Griffith, vs. Sacramento	7/8/03
16	Candace Parker, @ Los Angeles	9/1/08
16	Candice Dupree, vs. Phoenix	7/24/10 (20T)
16	Érika de Souza, @ Atlanta	8/20/13
15	Lisa Leslie, vs. Los Angeles	8/6/99
15	Michelle Snow, vs. Houston	6/30/04 (OT)
15	Elizabeth Cambage, vs. Tulsa	6/7/11
15	Tina Charles, vs. Connecticut	7/7/12

# 10-OR-MORE ASSISTS

10-0	II-MUIL AGGIGTG	
14	Ticha Penicheiro, @ Sacramento	6/22/99
14	Ticha Penicheiro, @ Sacramento	8/7/01
14	Sue Bird, @ Seattle	7/1/06
13	Ticha Penicheiro, vs. Sacramento	6/29/99
12	Ticha Penicheiro, @ Los Angeles	8/20/10
11	Ticha Penicheiro, @ Sacramento	6/1/02
11	Shannon Johnson, vs. Connecticut	7/10/03
11	Nikki Teasley, vs. Los Angeles	8/14/03
11	Sue Bird, @ Seattle	
11	Skylar Diggins, vs. Tulsa	6/23/13
10	Ticha Penicheiro, vs. Sacramento	8/4/00
10	Ticha Penicheiro, vs. Sacramento	8/5/01 (OT)
10	Nikki Teasley, @ Los Angeles	6/10/03
10	Dawn Staley, vs. Charlotte	9/8/04
10	Nikki Teasley, @ Los Angeles	9/17/04
10	Ticha Penicheiro, vs. Sacramento	5/29/05
10	Temeka Johnson, @ Washington	6/3/05
10	Shannon Johnson, vs. San Antonio	7/9/06
10	Shannon Bobbitt, vs. Los Angeles	7/27/08 (OT)
10	Sue Bird, @ Seattle	6/19/09
10	Ticha Penicheiro, @ Sacramento	9/13/09
10	Sue Bird, @ Seattle	5/19/10
10	Temeka Johnson, @ Phoenix	6/10/10
10	Becky Hammon, @ San Antonio	6/26/10
10	Tanisha Wright, vs. Seattle	7/17/10
10	Sue Bird, vs. Seattle	8/1/10
10	Ticha Penicheiro, vs. Los Angeles	8/12/10
10	Danielle Robinson, @ San Antonio	8/6/13
10	Tanisha Wright, vs. Seattle	8/31/13





2014 ROSTER
PLAYERS
Augustus

Brunson Dantas

Liston

Peters

A. Taylor Whalen White

Wright

MEDIA 2013 SEASON

Additional Rights

ADMINISTRATION

2013 PLAYOFFS HISTORY

**RECORDS** 

PRESEASON OPPONENTS

**WNBA** 

**COMMUNITY** 

McCarville
L. Moore
M. Moore

TABLE OF CONTENTS

# - Individual Playoff Records -

#### MOST POINTS

4-Game Series:	64	Seimone Augustus	vs. Indiana, 2012
3-Game Series:	74	Seimone Augustus	vs. Atlanta, 2011
2-Game Series:	47	Maya Moore	vs. Phoenix, 2013
Game:	36	Seimone Augustus	vs. Atlanta, 10/5/11
Half:	23	Seimone Augustus	vs. Indiana (2nd), 10/17/12
Quarter:	15	Seimone Augustus	vs. Atlanta (4th), 10/5/11;
		Seimone Augustus	vs. Indiana (3rd), 10/17/12

#### MOST FIELD GOALS MADE

4-Game Series:	25	Seimone Augustus	vs. Indiana, 2012
3-Game Series:	28	Seimone Augustus	vs. San Antonio, 2011
2-Game Series:	20	Maya Moore	vs. Phoenix, 2013
Game:	12	Maya Moore	@ Phoenix, 9/29/13

#### MOST FIELD GOALS ATTEMPTED

4-Game Series:	68	Seimone Augustus	vs. Indiana, 2012
3-Game Series:	55	Seimone Augustus	vs. San Antonio, 2011
2-Game Series:	36	Maya Moore	vs. Phoenix, 2013
Game:	23	Seimone Augustus	vs. Indiana, 10/17/12

#### **HIGHEST FIELD-GOAL PERCENTAGE**

4-Game Series:	.525	(21-40) Lindsay Whalen	vs. Indiana, 2012
3-Game Series:	.619	(13-21) Janel McCarville	vs. Atlanta, 2013
2-Game Series:	.625	(10-16) Tamika Williams	vs. Seattle, 2004
Game:	.786	(11-14) Seimone Augustus	vs. Atlanta, 10/5/11

#### MOST THREE-POINT FIELD GOALS MADE

4-Game Series:	10	Maya Moore	vs. Indiana, 2012
3-Game Series:	8	Maya Moore	vs. Seattle, 2012
2-Game Series:	8	Maya Moore	vs. Phoenix, 2011;
		Maya Moore	vs. Los Angeles, 2012
Game:	6	Maya Moore	@ Phoenix, 9/25/11

# MOST THREE-POINT FIELD GOALS ATTEMPTED

4-Game Series:	26	Maya Moore	vs. Indiana, 2012
3-Game Series:	19	Maya Moore	vs. Seattle, 2012
2-Game Series:	15	Maya Moore	vs. Los Angeles, 2012
Game:	10	Maya Moore	vs. Indiana, 10/14/12

#### HIGHEST THREE-POINT FIELD-GOAL PERCENTAGE

4-Game Series:	.500	(3-6) Lindsay Whalen	vs. Indiana, 2012
3-Game Series:	.750	(3-4) Seimone Augustus	vs. Atlanta, 2011
2-Game Series:	.727	(8-11) Maya Moore	vs. Phoenix, 2011
Game:	1.000	(2-2) Most recently: Lindsay Whalen	vs. Indiana, 10/17/12

#### MOST FREE THROWS MADE

4-Game Series:	11	Maya Moore	vs. Indiana, 2012
3-Game Series:	17	Seimone Augustus	vs. Atlanta, 2011;
		Maya Moore	vs. Atlanta, 2013
2-Game Series:	11	Taj McWilliams-Franklin	vs. Phoenix, 2011
Game:	13	Seimone Augustus	vs. Atlanta, 10/5/11

#### MOST FREE THROWS ATTEMPTED

4-Game Series:	12	S.Augustus/M.Moore/L.Whalen	vs. Indiana, 2012
3-Game Series:	24	Tamika Williams	vs. Los Angeles, 2003
2-Game Series:	13	Seimone Augustus	vs. Phoenix, 2013
Game:	16	Seimone Augustus	vs. Atlanta, 10/5/11

# HIGHEST FREE THROW PERCENTAGE

4-Game Series:	.917	(11-12) Maya Moore	vs. Indiana, 2012
3-Game Series:	1.000	(8-8) Svetlana Abrosimova	vs. Los Angeles, 2003
2-Game Series:	1.000	(9-9) Maya Moore	vs. Seattle, 2013
Game:	1.000	(6-6) Most recently: Maya Moore	vs. Indiana, 10/17/12

#### MOST REBOUNDS

MOOI HEDOOMDO			
4-Game Series:	32	Rebekkah Brunson	vs. Indiana, 2012
3-Game Series:	39	Rebekkah Brunson	vs. San Antonio, 2011
2-Game Series:	22	Rebekkah Brunson	vs. Phoenix, 2011;
		Rebekkah Brunson	vs. Seattle, 2013
Game:	16	Rebekkah Brunson	@ San Antonio, 9/18/11

#### MOST OFFENSIVE REBOUNDS

15	Rebekkah Brunson	vs. Indiana, 2012
14	Rebekkah Brunson	vs. San Antonio, 2011
10	Rebekkah Brunson	vs. Los Angeles, 2012
8	Rebekkah Brunson	@ San Antonio, 9/18/11
	14	<ul><li>14 Rebekkah Brunson</li><li>10 Rebekkah Brunson</li></ul>

# **MOST DEFENSIVE REBOUNDS**

4-Game Series:	18	Rebekkah Brunson	vs. Indiana, 2012
3-Game Series:	25	Rebekkah Brunson	vs. San Antonio, 2011;
		Rebekkah Brunson	vs. Seattle, 2012
2-Game Series:	18	Rebekkah Brunson	vs. Phoenix, 2013
Game:	13	Rebekkah Brunson	@ Phoenix, 9/29/13

#### **MOST ASSISTS**

4-Game Series:	16	Lindsay Whalen	vs. Indiana, 2012
3-Game Series:	19	Teresa Edwards	vs. Los Angeles, 2003
2-Game Series:	12	Lindsay Whalen	vs. Phoenix, 2013
Game:	9	Teresa Edwards	vs. Los Angeles, 8/28/03

# MOST BLOCKED SHOTS

4-Game Series:	8	Rebekkah Brunson	vs. Indiana, 2012
3-Game Series:	5	Taj McWilliams-Franklin	vs. Atlanta, 2011
2-Game Series:	3	Most recently: Janel McCarville	vs. Phoenix, 2013
Game:	4	Rebekkah Brunson	vs. Indiana, 10/17/12

# MOST STEALS

4-Game Series:	6	Monica Wright	vs. Indiana, 2012
3-Game Series:	8	Lindsay Whalen	vs. San Antonio, 2011
2-Game Series:	6	Maya Moore	vs. Seattle, 2013
Game:	5	Most recently: Monica Wright	vs. Indiana. 10/17/12

#### MOST TURNOVERS

4-Game Series:	12	Lindsay Whalen	vs. Indiana, 2012
3-Game Series:	15	Janel McCarville	vs. Atlanta, 2013
2-Game Series:	11	Helen Darling	vs. Seattle, 2004
Game:	8	Janel McCarville	@ Atlanta, 10/10/13

#### MOST MINUTES PLAYED

4-Game Series:	130	Seimone Augustus	vs. Indiana, 2012
3-Game Series:	120	Katie Smith	vs. Los Angeles, 2003
2-Game Series:	74	Nicole Ohlde	vs. Seattle, 2004
Game:	44:01	Maya Moore	@ Seattle, 9/30/12 (20T)



TABLE OF CONTENTS

2014 ROSTER

PLAYERS

Augustus

Brunson

Dantas

Liston

McCarville

L. Moore

M. Moore

Peters

A. Taylor

Whalen

White Wright

Additional Rights

ADMINISTRATION

MEDIA

2013 SEASON

2013 PLAYOFFS

HISTORY

**RECORDS** 

### **PLAYOFFS**

**PRESEASON** 

OPPONENTS

**WNBA** 

COMMUNITY

# **Team Playoff Records**

### MOST POINTS

9/25/11 103 @ Phoenix Game: Half: 60 @ Phoenix (2nd) 9/25/11 Quarter: 33 @ Phoenix (4th) 9/25/11 5 @ Seattle (1st) 9/30/12 Overtime:

### **MOST FIELD GOALS MADE**

Game: 40 vs. Los Angeles 10/4/12

### MOST FIELD GOALS ATTEMPTED

Game: 82 vs. Los Angeles 10/4/12

### HIGHEST FIELD-GOAL PERCENTAGE

Game: .569 (33-58) vs. Atlanta 10/8/13

### MOST THREE-POINT FIELD GOALS MADE

Game: 9 vs. Los Angeles 10/4/12

### MOST THREE-POINT FIELD GOALS ATTEMPTED

Game: 21 vs. Los Angeles 10/4/12

### HIGHEST THREE-POINT FIELD-GOAL PERCENTAGE

Game: .571 (8-14) @ Phoenix 9/25/11

### **MOST FREE THROWS MADE**

Game: 38 vs. Atlanta 10/5/11

### **MOST FREE THROWS ATTEMPTED**

Game: 46 vs. Atlanta 10/5/11

### HIGHEST FREE THROW PERCENTAGE

Game: .900 (9-10) @ Los Angeles 10/7/12

### MOST REBOUNDS

Game: 45 @ San Antonio 9/18/11

### MOST OFFENSIVE REBOUNDS

Game: 21 @ San Antonio 9/18/11

### MOST DEFENSIVE REBOUNDS

Game: 32 @ Seattle 9/30/12 (20T); vs. Atlanta 10/8/13

### **MOST ASSISTS**

Game: 23 vs. Atlanta 10/6/13; vs. Atlanta 10/8/13

### MOST BLOCKED SHOTS

Game: 11 vs. Atlanta 10/2/11

### **MOST STEALS**

Game: 16 vs. Indiana 10/17/12

### **MOST PERSONAL FOULS**

Game: 26 @ Los Angeles 8/30/03

### **MOST TURNOVERS**

Game: 24 @ Los Angeles 8/30/03

### FEWEST POINTS

 Game:
 54
 @ Seattle
 9/27/04

 Half:
 24
 vs. Seattle (1st)
 9/25/04

 Quarter:
 8
 @ Seattle (2nd)
 9/22/13

 Overtime:
 4
 @ Seattle (2nd)
 9/30/12

### **FEWEST FIELD GOALS MADE**

Game: 20 @ Seattle 9/27/04; @ Indiana 10/19/12

### FEWEST FIELD GOALS ATTEMPTED

Game: 50 vs. Seattle 9/25/04; @ Seattle 9/27/04

### **LOWEST FIELD-GOAL PERCENTAGE**

Game: .325 (25-77) @ Seattle 9/30/12 (20T)

### FEWEST THREE-POINT FIELD GOALS MADE

Game: 0 vs. Atlanta 10/8/13

### FEWEST THREE-POINT FIELD GOALS ATTEMPTED

Game: 1 vs. Atlanta 10/8/13

### LOWEST THREE-POINT FIELD-GOAL PERCENTAGE

Game: .000 (0-1) vs. Atlanta 10/8/13

### FEWEST FREE THROWS MADE

Game: 3 vs. Atlanta 10/6/13

### FEWEST FREE THROWS ATTEMPTED

Game: 6 Most recently: vs. Atlanta 10/6/13

### LOWEST FREE THROW PERCENTAGE

Game: .500 (3-6) vs. Atlanta 10/6/13

### FEWEST REBOUNDS

Game: 22 vs. Los Angeles 8/28/03

### **FEWEST OFFENSIVE REBOUNDS**

Game: 3 vs. Seattle 9/28/12

### FEWEST DEFENSIVE REBOUNDS Game: 13 @ Los Angeles

Game: 13 @ Los Angeles 10/7/12

### FEWEST ASSISTS

Game: 6 @ Indiana 10/19/12

### FEWEST BLOCKED SHOTS

Game: 0 vs. Los Angeles 8/28/03

### **FEWEST STEALS**

Game: 2 Most recently: @ Indiana 10/21/12

### **FEWEST PERSONAL FOULS**

Game: 12 Most recently: @ Los Angeles 10/7/12

### FEWEST TURNOVERS

Game: 7 Most recently: @ Phoenix 9/29/13



**PLAYERS** 

Augustus Brunson Dantas

Liston

McCarville L. Moore

M. Moore

Peters

A. Taylor

Whalen White

Wright

Additional Rights

**MEDIA** 

**ADMINISTRATION** 

2013 SEASON 2013 PLAYOFFS HISTORY

RECORDS
PLAYOFFS
PRESEASON

**OPPONENTS** 

**COMMUNITY** 

**WNBA** 

TABLE OF CONTENTS
2014 ROSTER

# Opponent Individual Playoff Records

### MOST POINTS

Indiana, 2012 4-Game Series: Tamika Catchings 3-Game Series: 93 Angel McCoughtry Atlanta, 2011 2-Game Series: 58 Candace Parker Los Angeles, 2012 Game: 38 Angel McCoughtry Atlanta @ Minnesota, 10/5/11 27 Angel McCoughtry Atlanta @ Minnesota (2nd), 10/2/11 Half: Angel McCoughtry Atlanta @ Minnesota (3rd), 10/2/11 Quarter:

### MOST FIELD GOALS MADE

4-Game Series:	27	Tamika Catchings	Indiana, 2012
3-Game Series:	29	Angel McCoughtry	Atlanta, 2011
2-Game Series:	23	Candace Parker	Los Angeles, 2012
Game:	14	Candace Parker	@ Los Angeles, 10/7/12

### **MOST FIELD GOALS ATTEMPTED**

4-Game Series:	63	Tamika Catchings	Indiana, 2012
3-Game Series:	67	Angel McCoughtry	Atlanta, 2011
2-Game Series:	37	Candace Parker	Los Angeles, 2012
Game:	25	Angel McCoughtry	@ Atlanta, 10/7/11

### **HIGHEST FIELD-GOAL PERCENTAGE**

4-Game Series:	.481	(13-27) Erlana Larkins	Indiana, 2012
3-Game Series:	.647	(11-17) Aneika Henry	Atlanta, 2013
2-Game Series:	.622	(23-37) Candace Parker	Los Angeles, 2012
Game:	.667	(8-12) Candice Dupree	@ Phoenix, 9/25/11;
		(8-12) Erlana Larkins	Indiana @ Minnesota, 10/14/12

### MOST THREE-POINT FIELD GOALS MADE

4-Game Series:	8	Tamika Catchings	Indiana, 2012
3-Game Series:	9	Becky Hammon	San Antonio, 2011
2-Game Series:	5	Candace Parker	Los Angeles, 2012
Game:	4	Most recently: Tiffany Haves	@ Atlanta 10/10/13

### MOST THREE-POINT FIELD GOALS ATTEMPTED

MICOT TIMEE TOWN THEED GOTTEO THE TENT TED					
4-Game Series:	24	Tamika Catchings	Indiana, 2012		
3-Game Series:	23	Becky Hammon	San Antonio, 2011		
2-Game Series:	16	Diana Taurasi	Phoenix, 2013		
Game:	10	Most recently: Diana Taurasi	@ Phoenix, 9/29/13		

### HIGHEST THREE-DOINT EIEI D-COAL DERCENTAGE

HIGHEST THRE	E-PUINT	FIELD-GUAL PERCENTAGE	
4-Game Series:	.467	(7-15) Erin Phillips	Indiana, 2012
3-Game Series:	.667	(2-3) Tamecka Dixon	Los Angeles, 2003
2-Game Series:	.556	(5-9) Candace Parker	Los Angeles, 2012
Game:	1.000	(2-2) Penny Taylor	@ Phoenix, 9/25/11

### MOST FREE THROWS MADE

4-Game Series:	27	Tamika Catchings	Indiana, 2012
3-Game Series:	31	Angel McCoughtry	Atlanta, 2011
2-Game Series:	13	Diana Taurasi	Phoenix, 2013
Game:	16	Angel McCoughtry	Atlanta @ Minnesota, 10/5/11

### MOST FREE THROWS ATTEMPTED

4-Game Series:	28	Tamika Catchings	Indiana, 2012
3-Game Series:	39	Angel McCoughtry	Atlanta, 2011
2-Game Series:	13	Diana Taurasi	Phoenix, 2013
Game:	21	Angel McCoughtry	Atlanta @ Minnesota, 10/5/11

### **HIGHEST FREE THROW PERCENTAGE**

4-Game Series:	1.000	(18-18) Shavonte Zellous	Indiana, 2012
3-Game Series:	1.000	(13-13) Tamecka Dixon	Los Angeles, 2003
2-Game Series:	1.000	(13-13) Diana Taurasi	Phoenix, 2013
Game:	1.000	(9-9) Tamika Catchings	@ Indiana, 10/21/12

### MOST REBOUNDS

4-Game Series:	48	Erlana Larkins	Indiana, 2012
3-Game Series:	25	Érika de Souza	Atlanta, 2011;
		Érika de Souza	Atlanta, 2013
2-Game Series:	26	Candace Parker	Los Angeles, 2012
Game:	15	Most recently: Erlana Larkins	@ Indiana, 10/19/12

### **MOST OFFENSIVE REBOUNDS**

4-Game Series:	22	Erlana Larkins	Indiana, 2012
3-Game Series:	10	Érika de Souza	Atlanta, 2011
2-Game Series:	7	Candace Parker	Los Angeles, 2012;
		Brittney Griner	Phoenix, 2013
Game:	8	Érika de Souza	@ Atlanta, 10/7/11;
		Erlana Larkins	@ Indiana, 10/19/12

### **MOST DEFENSIVE REBOUNDS**

4-Game Series:	26	Erlana Larkins	Indiana, 2012
3-Game Series:	20	Érika de Souza	Atlanta, 2013
2-Game Series:	19	Candace Parker	Los Angeles, 2012
Game:	11	Lauren Jackson	@ Seattle, 9/30/12 (20T)

# MOST ASSISTS

4-uaine oches.	10	Dilaili January	mulana, 2012
3-Game Series:	21	Sue Bird	Seattle, 2012
2-Game Series:	12	Sheri Sam	Seattle, 2004
Game:	11	Sue Bird	Seattle @ Minnesota, 10/2/12

Briann January

Game: 11 Sue Bird Seattle @ Minnesota, 10/2/12

Indiana 2012

### MOST BLOCKED SHOTS

4-Game Series:	9	ramika Catchings	indiana, 2012
3-Game Series:	9	Lisa Leslie	Los Angeles, 2003
2-Game Series:	5	Janell Burse	Seattle, 2004;
		Candace Parker	Los Angeles, 2012
Game:	5	Lisa Leslie	@ Los Angeles, 9/1/03

### MOST STEALS

4-Game Series:	ŏ	ramika Catchings	indiana, 2012
3-Game Series:	9	Angel McCoughtry	Atlanta, 2011
2-Game Series:	5	Janell Burse	Seattle, 2004
Game:	6	Tamecka Dixon	@ Los Angeles, 8/30/03

Tamailla Catabiana

### **MOST TURNOVERS**

4-Game Series:	13	Briann January	Indiana, 2012
3-Game Series:	12	Mwadi Mabika	Los Angeles, 2003;
		Angel McCoughtry	Atlanta, 2013
2-Game Series:	9	Diana Taurasi	Phoenix, 2013
Game:	7	Mwadi Mabika	Los Angeles @ Minnesota, 8/28/03
		Tamika Catchings	Indiana @ Minnesota, 10/17/12

### **MOST MINUTES PLAYED**

4-Game Series:	143	Briann January	Indiana, 2012
3-Game Series:	118	Mwadi Mabika	Los Angeles, 2003
2-Game Series:	74	Candace Parker	Los Angeles, 2012
Game:	43:22	Katie Smith	@ Seattle, 9/30/12 (20T)



TABLE OF CONTENTS

2014 ROSTER

PLAYERS

Augustus

Brunson

Dantas

Liston

McCarville
L. Moore

M. Moore

Peters

A. Taylor

Whalen

White Wright

Additional Rights

**ADMINISTRATION** 

**MEDIA** 

2013 SEASON

2013 PLAYOFFS

HISTORY

**RECORDS** 

### **PLAYOFFS**

**PRESEASON** 

**OPPONENTS** 

**WNBA** 

**COMMUNITY** 

Game:

24 Indiana @ Minnesota

# **Opponent Team Playoff Records -**

MOST POINT Game: Half: Quarter: Overtime:	95 58 30 11	Atlanta @ Minnesota Atlanta @ Minnesota (1st) Atlanta @ Minnesota (2nd) @ Seattle (2nd)	10/5/11 10/5/11 10/5/11 9/30/12	FEWEST   Game: Half: Quarter: Overtime:	55 22 6	@ Seattle Phoenix @ Minnesota (1st) @ Indiana (4th) Phoenix @ Minnesota (2nd) @ Seattle (1st)	9/22/13 9/26/13 10/19/12; 9/26/13 9/30/12
MOST FIELD Game:	35	@ Los Angeles	10/7/12	FEWEST   Game:	FIELD GO	DALS MADE @ Seattle	9/22/13
Game:	78	.S ATTEMPTED @ Atlanta	10/7/11	FEWEST Game:	FIELD GO	DALS ATTEMPTED Indiana @ Minnesota	10/17/12
Game:	518	OAL PERCENTAGE (29-56) Los Angeles @ Minnesota	8/28/03	LOWEST Game:	FIELD-G .312	OAL PERCENTAGE (24-77) Atlanta @ Minnesota	10/6/13
MOST THREE	9 9	NT FIELD GOALS MADE San Antonio @ Minnesota @ Seattle @ Atlanta	9/16/11; 9/30/12 (20T); 10/10/13	Game:	0	OINT FIELD GOALS MADE Atlanta @ Minnesota	10/6/13
MOST THREI	- <b>POIN</b> 25	NT FIELD GOALS ATTEMPTED San Antonio @ Minnesota	9/20/11	FEWEST Game:	THREE-P 7	© Los Angeles	9/1/03
	REE-P	OINT FIELD-GOAL PERCENTAGE (9-17) @ Atlanta	10/10/13	LOWEST Game:	THREE-F .000	POINT FIELD-GOAL PERCENTAGE (0-15) Atlanta @ Minnesota	10/6/13
MOST FREE		,	10/21/12	FEWEST   Game:	FREE TH	ROWS MADE @ Los Angeles	10/7/12
MOST FREE	THRO\ 32	WS ATTEMPTED Atlanta @ Minnesota	10/5/11	FEWEST   Game:	FREE TH	ROWS ATTEMPTED San Antonio @ Minnesota	9/16/11
	EE THI	ROW PERCENTAGE (11-11) Los Angeles @ Minnesota	8/28/03	LOWEST Game:	FREE TH .500	ROW PERCENTAGE (5-10) @ Los Angeles	10/7/12
MOST REBO	JNDS 43	@ Seattle	9/30/12 (20T);	FEWEST   Game:	REBOUN 20	DS Indiana @ Minnesota	10/17/12
MOST OFFEN	ICIVE	@ Phoenix	9/29/13	FEWEST Game:	OFFENSI 2	VE REBOUNDS Indiana @ Minnesota	10/17/12
Game:	18	@ Los Angeles	10/7/12	FEWEST Game:	<b>DEFENSI</b> 16	VE REBOUNDS @ Los Angeles	8/30/03
MOST DEFEN	31	REBOUNDS  @ Seattle	9/30/12 (20T)	FEWEST A	ASSISTS 7	@ Seattle	9/22/13
MOST ASSIS Game:	<b>TS</b> 25	@ Los Angeles	9/1/03	FEWEST   Game:	BLOCKEI 0	O SHOTS @ Seattle	9/22/13;
MOST BLOCK Game:	<b>(ED S</b> )	HOTS @ Los Angeles	9/1/03	FEWEST	STFALS	Atlanta @ Minnesota	10/8/13
MOST STEAL Game:	. <b>S</b> 15	@ Los Angeles	8/30/03	Game:	2	@ Phoenix Seattle @ Minnesota	9/25/11; 10/2/12
MOST PERSO Game:	33	FOULS Atlanta @ Minnesota	10/5/11	FEWEST   Game:	PERSON 11	AL FOULS Atlanta @ Minnesota	10/6/13
MOST TURN		-		FEWEST			
Camo	24	Indiana @ Minnocota	10/17/19	Camo	Q	Atlanta @ Minnocota	10/5/11

8 Atlanta @ Minnesota

Game:

10/17/12

10/5/11



# 2012 Player Postseason Statistics

SCHEDULE
TABLE OF CONTENTS
2014 ROSTER
PLAYERS
Augustus

Brunson

Dantas Liston

McCarville

L. Moore

M. Moore Peters

A. Taylor

Whalen

White

Wright

Additional Rights

**ADMINISTRATION** 

MEDIA

2013 SEASON

2013 PLAYOFFS

HISTORY

**RECORDS** 

### **PLAYOFFS**

**PRESEASON** 

**OPPONENTS** 

**WNBA** 

**COMMUNITY** 

				Fi	eld Go	als	3-	Point F	-G	Fr	ee Th	rows	R	eboun	ds								
PLAYER	G	GS	MIN	FG	FGA	PCT	FG	FGA	PCT	FT	FTA	PCT	<b>OFF</b>	DEF	TOT	AST	PF	DQ	STL	TO	BLK	PTS	AVG
Augustus	9	9	315	61	143	.427	10	34	.294	29	36	.806	6	39	45	19	5	0	14	14	3	161	17.9
Moore	9	9	303	51	119	.429	26	60	.433	21	23	.913	19	28	47	25	29	0	9	15	5	149	16.6
Whalen	9	9	278	45	103	.437	3	9	.333	27	31	.871	10	24	34	38	18	0	9	24	0	120	13.3
Brunson	9	9	303	44	90	.489	0	0		19	24	.792	35	52	87	11	29	0	7	19	13	107	11.9
McWilliams-Franklin	9	9	243	22	58	.379	0	0		9	13	.692	14	24	38	20	29	1	7	12	13	53	5.9
Wright	9	0	174	17	44	.386	2	7	.286	14	20	.700	6	15	21	10	27	1	14	11	2	50	5.6
Thorn	6	0	18	6	9	.667	3	5	.600	1	1	1.000	1	1	2	1	1	0	0	3	1	16	2.7
Harris	6	0	25	4	9	.444	1	4	.250	1	2	.500	1	3	4	0	1	0	0	2	0	10	1.7
Wiggins	9	0	126	4	25	.160	4	17	.235	2	2	1.000	1	8	9	10	11	0	5	10	0	14	1.6
Peters	9	0	62	5	12	.417	0	1	.000	2	3	.667	5	11	16	3	11	0	4	6	5	12	1.3
Adair	4	0	3	1	1	1.000	0	0		0	0		2	0	2	0	2	0	0	0	0	2	0.5
TEAM	9	-	1850	260	613	.424	49	137	.358	125	155	.806	100	205	305	137	163	2	69	122	42	694	77.1
OPPONENTS	9	-	1850	252	591	.426	57	171	.333	133	171	.778	90	204	294	146	160	1	62	128	36	694	77.1

		Sir	ngle-G	ame	High	s	Average Per Game					
PLAYER	MIN	REB	<b>AST</b>	ST	TO	BL	PTS	MIN REB AST STL TO BLK PTS	,			
Augustus	43	7	7	3	4	1	27	35.0 5.0 2.1 1.56 1.6 0.33 17.9	)			
Moore	44	10	5	2	4	1	23	33.7 5.2 2.8 1.00 1.7 0.56 16.6	j			
Whalen	42	6	8	2	4	0	22	30.9 3.8 4.2 1.00 2.7 0.00 13.3	,			
Brunson	39	15	3	2	4	4	22	33.7 9.7 1.2 0.78 2.1 1.44 11.9	)			
McWilliams-Frank	32	6	5	3	2	2	8	27.0 4.2 2.2 0.78 1.3 1.44 5.9	)			
Wright	24	4	2	5	3	1	9	19.3 2.3 1.1 1.56 1.2 0.22 5.6	j			
Thorn	9	1	1	0	3	1	8	3.0 0.3 0.2 0.00 0.5 0.17 2.7				
Harris	13	4	0	0	1	0	9	4.2 0.7 0.0 0.00 0.3 0.00 1.7				
Wiggins	21	3	3	2	3	0	3	14.0 1.0 1.1 0.56 1.1 0.00 1.6	j			
Peters	15	5	2	3	2	3	4	6.9 1.8 0.3 0.44 0.7 0.56 1.3	,			
Adair	2	2	0	0	0	0	2	0.8 0.5 0.0 0.00 0.0 0.00 0.5	,			
TEAM Opponents	200 200	44 43	23 18	11 12	20 19	8 5	88 77	200.0 36.7 18.1 8.00 14.4 4.71 79.0 200.0 31.0 12.9 8.29 15.3 2.57 63.6				







Career Highs (C=Set, T=Tied This Season)

16

8

17

8T

11

2C

3C

11

46

FTA

**REB** 

10C

10

16

16

4C

5

4C

5

5C

5

45

8

AST PTS

5T 23C

7T

10 27

3T 26

7 24

2C

3 8T

1 9C

3C

2C 4C

23C 103

25

14

13

**FGA** 

23C

17C

20

15T

18

10C

5

6C

8 2T

3C

FT

13

7

15

7

9

3

1C

20

9

38

FG

11T

8C

9T

10

11

3T

4C

5

1C



# 2012 WNBA Finals vs. Indiana

Third round: Indiana wins series, 3-1



SCHEDULE

TABLE OF CONTENTS

2014 ROSTER

PLAYERS

Augustus

Brunson

Dantas

Liston

McCarville

L. Moore

M. Moore

Peters

A. Taylor

Whalen

White Wright

Additional Rights

**ADMINISTRATION** 

MEDIA

2013 SEASON

2013 PLAYOFFS

HISTORY

**RECORDS** 

### **PLAYOFFS**

**PRESEASON** 

**OPPONENTS** 

**WNBA** 

COMMUNITY

### GAME ONE at Target Center - Sunday, Oct. 14

### Indiana 76, Minnesota 70

Tamika Catchings scored 20 points and Erlana Larkins added 16 points and 15 rebounds as Indiana opened the 2012 WNBA Finals with a 76-70 victory over the Lynx on Sunday night at Target Center. Catchings' 3-pointer capped a 14-7 start for the Fever, who went on to lead 25-20 after one quarter and took their biggest lead when Larkins made it 32-22 early in the second. Seimone Augustus helped rally Minnesota to within three by halftime and tallied seven points during an 11-2 burst that put the Lynx in front 54-50 with 4:25 to play in the third period. Trailing by two following a Lindsay Whalen basket early in the fourth, Jessica Davenport's three-point play ignited the game-deciding 14-2 surge that left the Fever on top by 10 with just over three minutes left. Minnesota misfired on 12 consecutive shots during the drought, finally ending when Maya Moore's 3-pointer narrowed the deficit to 72-67 with 1:20 to play. However, Catchings sealed the victory with four free throws as the Lynx suffered their first postseason home loss since 2004. Augustus finished with 23 points for Minnesota while Moore and Rebekkah Brunson both chipped in double-doubles.

Attendance -	14.322	Time -	- 2:02
--------------	--------	--------	--------

	- 1	2	3	4	Finai	HI Scorer	ні кер	HI ASSIST
Indiana	25	18	13	20	76	Catchings, 20	Larkins, 15	January, 6
Minnesota	20	20	18	12	70	Augustus, 23	Brunson/Moore,	10 Whalen, 4

### GAME TWO at Target Center - Wednesday, Oct. 17

### Minnesota 83, Indiana 71

Seimone Augustus and Maya Moore combined to score 41 of their 50 points in the second half and the Lynx overcame an early 12-point deficit to turn back Indiana, 83-71, on Wednesday night at Target Center. The Fever held Minnesota scoreless for five minutes to build a seven-point lead after one quarter, and the margin swelled to 23-11 on Jeanette Pohlen's 3-pointer early in the second. Monica Wright sparked an 8-0 rally that helped the Lynx pull within two by halftime, but Indiana hiked its lead to 44-38 with a Briann January trey at the 6:37 mark of the third. Augustus scored Minnesota's next eight points and Moore's three-point play with 1:04 left put the Lynx on top to stay, and Augustus punctuated a 15-point quarter with a long-range strike in the closing seconds to make it 60-55. Lindsay Whalen and Augustus fueled an 11-0 fourth-quarter burst that pushed Minnesota's lead to 14, and Moore's 3-pointer with 1:33 remaining gave the Lynx their largest advantage of the night at 81-66. Augustus tallied 27 points and Moore added 23 for Minnesota, while Tamika Catchings topped the Fever with 27 points and eight rebounds, and Shavonte Zellous chipped in 16 points.

### Attendance - 13,478 Time - 2:02

	- 1	2	3	4	Finai	HI Scorer	ні кер	HI ASSIST
Indiana	18	15	22	16	71	Cathings, 27	Catchings, 8	Philips, 4
Minnesota	11	20	29	23	83	Augustus, 27	Brunson, 7	Three Players, 4

### **GAME THREE at Bankers Life Fieldhouse - Friday, Oct. 19**

### Indiana 76, Minnesota 59

Shavonte Zellous poured in 30 points and Erlana Larkins grabbed 15 rebounds as Indiana moved within one win of its first WNBA championship by steamrolling the Lynx, 76-59, on Friday night at Bankers Life Fieldhouse. Lindsay Whalen's 3-pointer put Minnesota on top 12-8, but the Fever scored the game's next 11 points and went on to lead 21-16 after one quarter. Indiana ripped off another string of 12 unanswered points midway through the second and went ahead 43-22 on a Zellous trey at the 1:46 mark. Maya Moore beat the halftime buzzer to get the Lynx within 18, but after Taj McWilliams-Franklin's layup opened the third-quarter scoring, the Fever held Minnesota without a basket for the next inne minutes. A long-range strike by Erin Phillips with 4:39 remaining capped a 16-0 blitz that doubled Indiana's lead to 61-29, and the margin crested at 37 when Karima Christmas made it 70-33 with 1:58 to play. The Lynx countered with the next 16, limiting Indiana to one field goal in the fourth quarter to whittle the final margin to 17. Tamika Catchings netted 17 points and Phillips had 13 for the Fever, while Rebekkah Brunson's 12 points and nine rebounds led Minnesota.

4

Attendance -	18 165	Time -	1.59

	- 1	2	3	4	Final	Hi Scorer	Hi Reb	Hi Assist
Minnesota	16	11	11	21	59	Brunson, 12	Brunson, 9	Wiggins, 3
Indiana	21	24	25	6	76	Zellous, 30	Larkins, 15	Davenport,



# 2012 WNBA Finals vs. Indiana

### GAME FOUR at Bankers Life Fieldhouse - Sunday, Oct. 21

### Indiana 87, Minnesota 78

Tamika Catchings tallied 25 points and eight assists to lift Indiana to its first-ever WNBA championship with an 87-78 victory over the Lynx on Oct. 21 at Bankers Life Fieldhouse. The Fever sank seven of their first 10 shots in jumping to a an 18-9 lead. Trailing by seven after one quarter, Minnesota closed to within 35-34 behind eight straight points from Lindsay Whalen, and knotted the score on three separate occasions before baskets by Erin Phillips and Briann January restored a 47-42 advantage for Indiana at halftime. Catchings gave the Fever their largest lead of the night at 56-46 early in the third period, the Lynx held Indiana scoreless for the next five minutes and pulled even on Maya Moore's layup at the 2:40 mark. Catchings ended the drought with a 3-pointer that put the Fever on top to stay, and Minnesota came up empty on five straight possessions midway through the fourth quarter while Indiana's lead grew to 75-67 following a Shavonte Zellous trey with 4:59 remaining. Phillips totaled 18 points and January and Zellous added 15 apiece for the Fever. Whalen led Minnesota with 22 points and eight assists, and Moore chipped in 16 points.

### Attendance - 15,213 Time - 2:13

	- 1	2	3	4	Final	Hi Scorer	Hi Reb	Hi Assist
Minnesota	18	24	16	20	78	Whalen, 22	Augustus, 7	Whalen, 8
Indiana	25	22	16	24	87	Catchings, 25	Larkins, 13	Catchings, 8

Liston McCarville

**Augustus** Brunson Dantas

**SCHEDULE** 

2014 ROSTER **PLAYERS** 

TABLE OF CONTENTS

### PLAYER STATISTICS VS. INDIANA: 1-3

L. Moore	PLAYER SIAIISTICS VS. INDIANA: 1-3																							
L. MOOIE					Fie	eld Goa	als	3-	Point F	G	Fre	ee Th	rows	R	eboun	ds								
M. Moore	PLAYER	G	GS	MIN	FG	FGA	PCT	FG	FGA	PCT	FT	FTA	PCT	<b>OFF</b>	DEF	TOT	AST	PF	DQ	STL	TO	BLK	PTS	AVG
Peters	Augustus	4	4	130	25	68	.368	5	17	.294	9	12	.750	3	18	21	5	1	0	5	6	1	64	16.0
	Moore	4	4	125	20	51	.392	10	26	.385	11	12	.917	12	7	19	9	16	0	3	10	2	61	15.3
A. Taylor	Whalen	4	4	120	21	40	.525	3	6	.500	10	12	.833	5	13	18	16	8	0	3	12	0	55	13.8
Whalen	Brunson	4	4	131	16	40	.400	0	0		5	7	.714	15	17	32	5	10	0	2	6	8	37	9.3
VMI-14-	Thorn	2	0	11	5	7	.714	2	3	.667	1	1	1.000	1	1	2	0	1	0	0	3	1	13	6.5
White	McWilliams-Franklin	4	4	111	10	26	.385	0	0		4	4	1.000	10	6	16	6	14	1	3	6	7	24	6.0
Wright	Wright	4	0	77	6	17	.353	0	2	.000	5	8	.625	1	7	8	3	17	1	6	6	0	17	4.3
Additional Rights	Peters	4	0	36	4	9	.444	0	1	.000	2	3	.667	3	9	12	2	7	0	3	4	4	10	2.5
•	Wiggins	4	0	49	2	9	.222	2	7	.286	0	0		1	4	5	4	5	0	3	5	0	6	1.5
ADMINISTRATION	Adair	2	0	2	1	1	1.000	0	0		0	0		2	0	2	0	1	0	0	0	0	2	1.0
MEDIA	Harris	3	0	7	0	2	.000	0	1	.000	1	2	.500	0	0	0	0	0	0	0	1	0	1	0.3
2013 SEASON	LYNX	4	-	800	110	270	.407	22	63	.349	48	61	.787	53	82	135	50	80	2	28	63	23	290	72.5
2013 PLAYOFFS	FEVER	4	-	800	106	256	.414	26	80	.325	72	78	.923	41	87	128	56	69	0	28	56	20	310	77.5

# **HISTORY RECORDS**

**PLAYOFFS PRESEASON** 

**OPPONENTS** 

**WNBA** 



# 2012 Conference Finals vs. Los Angeles

Second round: Minnesota wins series, 2-0



### **SCHEDULE**

TABLE OF CONTENTS

2014 ROSTER

PLAYERS

Augustus

....

Brunson

Dantas Liston

McCarville

L. Moore

M. Moore

Peters

A. Taylor

Whalen

White Wright

Additional Rights

**ADMINISTRATION** 

MEDIA

2013 SEASON

2013 PLAYOFFS

**HISTORY** 

**RECORDS** 

### **PLAYOFFS**

**PRESEASON** 

**OPPONENTS** 

**WNBA** 

**COMMUNITY** 

### GAME ONE at Target Center - Thursday, Oct. 4

### Minnesota 94, Los Angeles 77

Maya Moore scored 20 points and Rebekkah Brunson added 14 points and 10 rebounds as the Lynx began the Western Conference Finals with a 94-77 victory over Los Angeles on Thursday night at Target Center. Nine unanswered points put the Sparks on top 15-10 midway through the first quarter, but Minnesota outscored L.A. 36-11 over the next 12 minutes and took a 48-31 lead into halftime when Lindsay Whalen's putback beat the buzzer. Taj McWilliams-Franklin capped a 9-0 spurt to provide the Lynx with their largest lead of the night at 57-33 with 5:57 left in the third period. However, Candace Parker reeled off 12 points in a four-minute stretch to help the Sparks chip the deficit down to 13 entering the fourth. Alana Beard brought Los Angeles to within 71-61 with just over six minutes remaining, but Minnesota scored on its next eight possessions -- including four jumpers by Moore -- to derail the Sparks' comeback bid and extend the Lynx' playoff home winning streak to eight games. Seimone Augustus had 16 points and seven assists for Minnesota, while Parker topped Los Angeles with 25 points, 11 rebounds and four assists, and Beard finished with 16 points.

### Attendance – 8,513 Time – 1:56

			3	4	rınaı	mi Scorer	HI KED	HI ASSIST
Los Angeles	15	16	22	24	77	Parker, 25	Parker, 11	Parker, 4
Minnesota	16	32	18	28	94	Moore, 20	Brunson, 10	Augustus, 7

### GAME TWO at STAPLES Center - Sunday, Oct. 7

### Minnesota 80, Los Angeles 79

Seimone Augustus tallied 21 points, Maya Moore added 20 and Monica Wright sank the go-ahead 3-pointer as the Lynx completed a sweep of their Western Conference Finals series with a narrow 80-79 win over Los Angeles on Sunday afternoon at Staples Center. Minnesota went in front by eight after one quarter and took its biggest lead when Moore made it 29-17 early in the second. However, Candace Parker keyed a comeback that closed the Sparks' deficit to 40-39 by halftime. Trailing 50-45 midway through the third period, L.A. ran off 17 unanswered points over the next five minutes and extended its lead to 65-52 on a Parker trey with 46 seconds left in the quarter. Lindsay Whalen and Moore scored to pull the Lynx within eight heading into the fourth, and Rebekkah Brunson's tip-in gave Minnesota a 77-74 lead with 3:49 to play. Parker beat the shot clock buzzer with a 30-foot heave to put the Sparks back on top 79-77, but Wright countered on the next possession and the Lynx held on as Alana Beard misfired as time ran out. Whalen added 17 points for Minnesota, while Parker exploded for 33 points, 15 rebounds, five assists and four blocks for Los Angeles.

### Attendance – 15,213 Time – 2:13

	1	2	3	4	Final	Hi Scorer	Hi Reb	HI Assist
Minnesota	25	15	17	23	80	Augustus, 21	Brunson, 10	McWilliams-Franklin/Whalen, 5
Los Angeles	17	22	26	14	79	Parker, 33	Parker, 15	Beard, 7

### PLAYER STATISTICS VS. LOS ANGELES: 2-0

										.,													
				Fie	eld Goa	ls	3-Point FG Free Throws			R	eboun	ds											
PLAYER	G	GS	MIN	FG	FGA	PCT	FG	FGA	PCT	FT	FTA	PCT	<b>OFF</b>	DEF	TOT	AST	PF	DQ	STL	TO	BLK	PTS	AVG
Moore	2	2	65	14	26	.538	8	15	.533	4	4	1.000	1	8	9	6	4	0	3	3	1	40	20.0
Augustus	2	2	69	15	29	.517	3	10	.300	4	5	.800	1	6	7	10	1	0	3	2	0	37	18.5
Whalen	2	2	60	14	26	.538	0	0		1	1	1.000	3	1	4	8	1	0	3	4	0	29	14.5
Brunson	2	2	59	8	17	.471	0	0		4	4	1.000	10	10	20	4	8	0	1	3	1	20	10.0
Wright	2	0	42	7	17	.412	2	3	.667	1	2	.500	4	1	5	4	3	0	3	1	0	17	8.5
McWilliams-Franklin	2	2	51	7	16	.438	0	0		0	0		2	6	8	6	6	0	2	3	3	14	7.0
Harris	2	0	18	4	7	.571	1	3	.333	0	0		1	3	4	0	1	0	0	1	0	9	4.5
Thorn	2	0	3	1	2	.500	1	2	.500	0	0		0	0	0	0	0	0	0	0	0	3	1.5
Wiggins	2	0	24	1	8	.125	1	6	.167	0	0		0	2	2	3	4	0	2	3	0	3	1.5
Peters	2	0	8	1	2	.500	0	0		0	0		1	0	1	1	4	0	0	1	0	2	1.0
Adair	1	0	1	0	0		0	0		0	0		0	0	0	0	0	0	0	0	0	0	0.0
LYNX	2	-	400	72	150	.480	16	39	.410	14	16	.875	23	37	60	42	32	0	17	22	5	174	87.0
SPARKS	2	-	400	63	133	.474	9	30	.300	21	33	.636	22	42	64	32	25	0	12	31	8	156	78.0



# 2012 Conference Semi-Finals vs. Seattle

First round: Minnesota wins series, 2-1



### SCHEDULE

TABLE OF CONTENTS

2014 ROSTER

PLAYERS

Augustus

Brunson

Dantas

Liston

McCarville

L. Moore

M. Moore

Peters

A. Taylor

Whalen White

Wright

**Additional Rights** 

**ADMINISTRATION** 

MEDIA

2013 SEASON

2013 PLAYOFFS

HISTORY

**RECORDS** 

### **PLAYOFFS**

**PRESEASON** 

**OPPONENTS** 

**WNBA** 

COMMUNITY

### **GAME ONE at Target Center - Friday, Sept. 28**

### Minnesota 78, Seattle 70

Lindsay Whalen totaled 20 points and six assists, and the Lynx fended off a late Seattle rally to notch a 78-70 series-opening win on Friday night at Target Center. Minnesota never trailed, jumping to a 9-1 lead as the Storm missed their first eight shots. After Seattle drew even late in the first quarter, Maya Moore's 3-pointer at the buzzer made it 18-15. Seimone Augustus hiked the lead to 10 in the second before last-minute baskets from Shekinna Stricklen and Lauren Jackson cut the Storm's halftime deficit to 33-27. Minnesota scored the first six after intermission, and its lead peaked at 57-40 following a Candice Wiggins trey with 2:38 left in the third period. However, Katie Smith and Tina Thompson countered with back-to-back 3-pointers to help narrow the margin to 60-51 entering the fourth. Tanisha Wright sparked Seattle's final comeback bid that saw the Lynx' cushion shrink to six on three occasions, but jumpers by Moore and Augustus in the final two minutes kept the Storm at bay. Augustus finished with 19 points for Minnesota while Moore added 16 and Rebekkah Brunson collected 12 points and 11 rebounds. Stricklen's 13 points and seven rebounds topped Seattle.

# Attendance – 9,213 Time – 2:10

	- 1	2	3	4	Finai	HI Scorer	ні кер	HI ASSIST
Seattle	15	12	24	19	70	Stricklen, 13	Stricklen/Thompsor	, 7 Wright, 7
Minnesota	18	15	27	18	78	Whalen, 20	Brunson, 11	Whalen, 6

### GAME TWO at Key Arena - Sunday, Sept. 30

### Seattle 86, Minnesota 79

Sue Bird scored 22 points, including a pair of 3-pointers in the second overtime, as Seattle rallied for an 86-79 victory over the Lynx on Sunday night at KeyArena. Trailing 18-15 late in the first quarter, Minnesota reeled off 16 unanswered points and took its biggest lead of the contest when Seimone Augustus' jumper made it 31-18 with 7:09 left in the half. Bird and Tanisha Wright fueled a Seattle comeback that narrowed the gap to 37-36 by halftime, but the Lynx scored the first seven points of the third period to regain control. Trailing by six to begin the fourth, the Storm edged ahead briefly on Camille Little's basket at the 3:10 mark, then after six in a row by Minnesota, Lauren Jackson drilled a 3-pointer with 1.1 seconds left to force 0T. Wright duplicated that effort with a late tying trey in the first extra session, and the Lynx misfired on their final possession to leave the score tied at 75-75. Thompson began the second extra session with a long-range strike and Seattle never trailed, sealing it on Bird's 3-pointer with 42.2 seconds left. Wright had 18 points and Jackson grabbed 14 rebounds for the Storm, while Rebekkah Brunson led Minnesota with 22 points and 15 boards.

### Attendance - 8,479 Time - 2:45

	- 1	2	3	4	UI	201	Finai	HI Scorer	HI KED	HI ASSIST
Minnesota	27	10	22	11	5	4	79	Brunson, 22	Brunson, 15	Whalen, 5
Seattle	18	18	17	17	5	11	86	Bird, 22	Jackson, 14	Bird/Wright, 7

### **GAME THREE at Target Center - Tuesday, Oct. 2**

### Minnesota 73, Seattle 72

Seimone Augustus scored 21 points and Rebekkah Brunson added 10 of her 16 points in the fourth quarter as the Lynx held on for a series-clinching 73-72 win over Seattle on Tuesday night at Target Center. After spotting the Storm an 8-2 lead, Minnesota erupted for a 20-4 burst fueled by 10 points from Maya Moore. Seattle held the Lynx to just two baskets during a second quarter that saw the lead change hands six times and ended with Minnesota clinging to a 36-35 halftime edge. The Lynx never trailed after intermission, riding a 12-point third quarter from Augustus to remain in front 56-52 entering the fourth. Katie Smith's 3-pointer brought Seattle to within one before Lauren Jackson tied it at 60-60 with her own long-range strike. A putback from Brunson at the 6:02 mark gave Minnesota the lead for good, but the margin never exceeded five points down the stretch and Sue Bird's trey pulled Seattle to within 73-72 win 35 seconds left. However, following a defensive stop, Jackson's game-winning attempt misfired at the buzzer. Moore finished with 20 points for Minnesota, while Bird paced the Storm with 19 points and 11 assists and Camille Little added 17 points.

Attendance -	8 023	Time -	1.58
Attonuance	0,020	HIIII	1.00

	1	2	3	4	Final	Hi Scorer	Hi Reb	Hi Assist
Seattle	14	21	17	20	72	Bird, 19	Jackson, 6	Bird, 11
Minnesota	22	14	20	17	73	Augustus, 21	Brunson, 9	McWilliams-Franklin, 4



# 2012 Conference Semi-Finals vs. Seattle -

PLAYER STATISTICS VS. SEATTLE: 2-1

**SCHEDULE** 

TABLE OF CONTENTS

201/ POSTER	PLAYER STATISTICS VS. SEATTLE: 2-1																							
2014 ROSTER					Fie	eld Goa	als	3-	Point F	G	Fr	ee Th	rows	R	eboun	ds								
PLAYERS	PLAYER	G	GS	MIN	FG	FGA	PCT	FG	FGA	PCT	FT	FTA	PCT	<b>OFF</b>	DEF	TOT	AST	PF	DQ	STL	TO	BLK	PTS	AVG
Augustus	Augustus	3	3	116	21	46	.457	2	7	.286	16	19	.842	2	15	17	4	3	0	6	6	2	60	20.0
Augustus	Brunson	3	3	114	20	33	.606	0	0		10	13	.769	10	25	35	2	11	0	4	10	4	50	16.7
Brunson	Moore	3	3	112	17	42	.405	8	19	.421	6	7	.857	6	13	19	10	9	0	3	2	2	48	16.0
Dantas	Whalen	3	3	98	10	37	.270	0	3	.000	16	18	.889	2	10	12	14	9	0	3	8	0	36	12.0
	Wright	3	0	55	4	10	.400	0	2	.000	8	10	.800	1	7	8	3	7	0	5	4	2	16	5.3
Liston	McWilliams-Franklin	3	3	81	5	16	.313	0	0		5	9	.556	2	12	14	8	9	0	2	3	3	15	5.0
McCarville	Wiggins	3	0	53	1	8	.125	1	4	.250	2	2	1.000	0	2	2	3	2	0	0	2	0	5	1.7
L. Moore	Adair	1	0	0	0	0		0	0		0	0		0	0	0	0	1	0	0	0	0	0	0.0
L. WOOTE	Harris	1	0	0	0	0		0	0		0	0		0	0	0	0	0	0	0	0	0	0	0.0
M. Moore	Peters	3	0	18	0	1	.000	0	0		0	0		1	2	3	0	0	0	1	1	1	0	0.0
Peters	Thorn	2	0	3	0	0		0	0		0	0		0	0	0	1	0	0	0	0	0	0	0.0
A. Taylor	LYNX	3	-	650	78	193	.404	11	35	.314	63	78	.808	24	86	110	45	51	0	24	37	14	230	76.7
	STORM	3	-	650	83	202	.411	22	61	.361	40	60	.667	27	75	102	58	66	1	22	41	8	228	76.0

Whalen White

Wright Additional Rights

**MEDIA** 

**ADMINISTRATION** 

2013 SEASON

2013 PLAYOFFS

HISTORY

**RECORDS** 

**PLAYOFFS** 

**PRESEASON** 

**OPPONENTS** 

**WNBA** 



# 2011 Player Postseason Statistics

**SCHEDULE** 

TABLE OF CONTENTS

2014 ROSTER

PLAYERS

Augustus

Brunson

Dantas

Liston

McCarville

L. Moore

M. Moore

Peters

A. Taylor

Whalen White

Wright

**Additional Rights** 

**ADMINISTRATION** 

MEDIA

2013 SEASON

2013 PLAYOFFS

**HISTORY** 

**RECORDS** 

**PLAYOFFS** 

**PRESEASON** 

**OPPONENTS** 

**WNBA** 

				Fie	eld Goa	als	3-	Point .	FG	Fr	ee Th	rows	R	eboun	ds								
PLAYER	G	GS	MIN	FG	FGA	PCT	FG	FGA	PCT	FT	FTA	PCT	<b>OFF</b>	DEF	TOT	AST	PF	DQ	STL	TO	BLK	PTS	AVG
Augustus	8	8	264	69	131	.527	7	16	.438	31	35	.886	4	32	36	30	12	0	7	13	5	176	22.0
Moore	8	8	223	38	83	.458	14	35	.400	20	29	.690	19	28	47	18	26	1	8	15	5	110	13.8
Whalen	8	8	256	38	82	.463	2	7	.286	18	22	.818	8	21	29	30	23	0	12	20	4	96	12.0
Brunson	8	8	245	35	74	.473	0	0		25	32	.781	27	59	86	12	20	0	7	13	5	95	11.9
McWilliams-Frank	8	8	242	30	66	.455	0	1	.000	25	30	.833	10	32	42	26	22	0	4	18	10	85	10.6
Adair	8	0	98	15	32	.469	0	0		16	24	.667	13	16	29	2	16	0	5	12	5	46	5.8
Wiggins	8	0	128	10	29	.345	8	23	.348	4	6	.667	1	12	13	10	12	0	2	9	1	32	4.0
Houston	2	0	12	3	8	.375	0	1	.000	0	0		2	2	4	1	2	0	1	0	1	6	3.0
Hornbuckle	4	0	15	3	5	.600	0	1	.000	5	5	1.000	3	2	5	5	1	0	0	1	2	11	2.8
Wright	8	0	85	9	25	.360	1	4	.250	1	3	.333	3	7	10	5	12	0	6	6	2	20	2.5
Harris	6	0	31	4	10	.400	1	1	1.000	0	0		1	6	7	1	1	0	1	0	0	9	1.5
TEAM OPPONENTS	8	-	1600	254 225	545 561	.466	33	89	.371 .338	145	186	.780 .752	91 60	217	308	140	147	1	53	110	40	686	85.8
UPPUNENTS	8	-	1600	225	561	.401	46	136	.338	109	145	./52	68	176	244	127	150		65	95	31	605	75.6









# 2011 WNBA Finals vs. Atlanta

Third round: Minnesota wins series, 3-0



### SCHEDULE

TABLE OF CONTENTS

2014 ROSTER

PLAYERS

Augustus

Brunson

Dantas

Liston

McCarville

L. Moore

M. Moore

Peters

A. Taylor

Whalen

White Wright

Additional Rights

**ADMINISTRATION** 

MEDIA

2013 SEASON

2013 PLAYOFFS

**HISTORY** 

**RECORDS** 

### **PLAYOFFS**

**PRESEASON** 

**OPPONENTS** 

**WNBA** 

**COMMUNITY** 

### GAME ONE at Target Center - Sunday, Oct. 2

### Minnesota 88, Atlanta 74

Rebekkah Brunson tallied 26 points and 11 rebounds, and the Lynx withstood a 33-point barrage from Angel McCoughtry to notch an 88-74 victory in Sunday night's WNBA Finals opener at Target Center. Iziane Castro Marques and Lindsey Harding helped stake the Dream to an 18-14 lead after one quarter, and Alison Bales extended that to 29-17 with 6:22 left in the second. However, Seimone Augustus had seven points during a 9-2 rally that helped Minnesota narrow the gap to 39-36 by halftime, and Maya Moore's layup knotted the score at 42-42 early in the third period. McCoughtry scored the game's next seven points, only to see Brunson key a 9-0 counter. Lindsay Whalen opened the fourth with a three-point play, and the Lynx held Atlanta scoreless until Courtney Paris' layup at the 5:26 mark ended the game-turning 15-0 blitz. Augustus gave Minnesota its biggest lead at 77-64 with 5:09 to play and the Dream could get no closer than nine down the stretch. Augustus finished with 22 points and seven assists for the Lynx, with Whalen adding 15 points and six assists, and McWilliams-Franklin snaring 10 rebounds. Harding collected 20 points and five assists for Atlanta.

### Attendance - 15,258 Time - 2:03

	- 1	2	Final	Hi Scorer	Hi Reb	HI Assist
Atlanta	39	35	74	McCoughtry, 33	Bales, 9	Harding, 5
Minnesota	36	52	88	Brunson, 26	Brunson, 11	Augustus,

### GAME TWO at Target Center - Wednesday, Oct. 5

### Minnesota 101, Atlanta 95

Seimone Augustus scored 15 of her 36 points in the fourth quarter to help the Lynx overcome a 10-point deficit and slip past Atlanta, 101-95, on Wednesday night at Target Center. Lindsey Harding capped a 13-2 uprising to give the Dream a 32-22 lead early in the second, but Minnesota pulled even when Augustus' three-point play made it 36-36 at the 6:12 mark. Angel McCoughtry's 3-pointer as time expired topped off a 24-point half and rebuilt Atlanta's lead to 58-50. Minnesota held the Dream to 25 percent shooting in the third but could only shave three points off the deficit, heading into the fourth trailing 74-69. Amber Harris' trey put the Lynx on top with 6:55 remaining, but Sancho Lyttle's three-point play punctuated a 7-0 burst that left Atlanta in front 85-81 two minutes later. However, Augustus scored 10 points in the game-deciding 16-2 run, and Jessica Adair pushed the Lynx into triple digits in the closing seconds. Augustus pulled in eight rebounds while Adair and Lindsay Whalen scored 13 points apiece for Minnesota. The Dream were led by McCoughtry's 38 points, with Harding contributing 16 points and seven assists. and Érika de Souza hauling down 10 rebounds.

### Attendance - 15.124 Time - 2:25

	- 1	2	Finai	HI Scorer	ні кер	HI ASSIST
Atlanta	58	37	95	McCoughtry, 38	de Souza, 10	Harding, 7
Minnesota	50	51	101	Augustus, 36	Augustus, 8	Whalen, 4

### GAME THREE at Philips Arena - Friday, Oct. 7

### Minnesota 73, Atlanta 67

Seimone Augustus tallied 16 points, Maya Moore added 15 and the Lynx held Atlanta to 35 percent shooting to complete the sweep and claim their first WNBA championship with a 73-67 victory on Oct. 7 at Philips Arena. Érika de Souza collected eight points and seven rebounds to stake the Dream to a 20-17 lead after one period, but Moore and Candice Wiggins hit back-to-back 3-pointers to spark a 10-0 Minnesota rally early in the second. However, Atlanta forced nine Lynx turnovers in the quarter and reclaimed a 37-33 lead by halftime. Moore put Minnesota ahead to stay midway through the third period and Rebekkah Brunson beat the buzzer to give the Lynx a 52-45 cushion entering the fourth. The margin grew to eight following a Moore trey with 2:10 left, but two Armintie Price steals sparked a Dream comeback, with Iziane Castro Marques cashing in from long range to pull Atlanta to within 64-63. Minnesota held on by sinking nine free throws down the stretch, including four by Taj McWilliams-Franklin. Brunson totaled 13 points and nine rebounds for the Lynx, while Atlanta was led by Angel McCoughtry's 22 points and an 11-point, 15-rebound effort from de Souza.

### Attendance - 11,543 Time - 2:13

			rınaı	HI Scorer	ні кер	HI ASSIST
Minnesota	33	40	73	Augustus, 16	Brunson, 9	Augustus/McWilliams, 4
Atlanta	37	30	67	McCoughtry, 22	de Souza, 15	Harding, 7



# 2011 WNBA Finals vs. Atlanta

PLAYER STATISTICS VS. ATLANTA: 3-0

### **SCHEDULE**

### TABLE OF CONTENTS

### 2014 ROSTER Field Goals 3-Point FG Free Throws Rebounds **PLAYERS PLAYER** G GS MIN FG **FGA** PCT FG **FGA** PCT FT FTA **PCT OFF** DEF TOT **AST** PF DQ STL TO **BLK PTS AVG** .587 .750 24.7 Augustus .850 **Augustus** Brunson .529 .800 16.0 ---Brunson Whalen .419 .000 .818 11.7 Moore .458 .273 .750 11.3 Dantas McWilliams-Franklin .320 .000 .900 8.3 Liston Adair .500 .800 7.3 Wiggins .231 .333 .500 3.-7 McCarville .000 2.7 Wright .364 .000 L. Moore .667 2.5 Harris 1.000 ---M. Moore LYNX .462 .345 .795 87.3 Peters .389 DREAM .364 .719 78.7

A. Taylor

Whalen White

Wright

Additional Rights

**ADMINISTRATION** 

MEDIA

2013 SEASON

2013 PLAYOFFS

HISTORY

**RECORDS** 

### **PLAYOFFS**

**PRESEASON** 

**OPPONENTS** 

**WNBA** 



# 2011 Conference Finals vs. Phoenix

Second round: Minnesota wins series, 2-0



### **SCHEDULE**

TABLE OF CONTENTS

2014 ROSTER

PLAYERS

Augustus

Augustu

Brunson

Dantas

Liston

McCarville

L. Moore

M. Moore Peters

A. Taylor

Whalen

White

Wright

Additional Rights

ADMINISTRATION

**MEDIA** 

2013 SEASON

2013 PLAYOFFS

**HISTORY** 

**RECORDS** 

### **PLAYOFFS**

**PRESEASON** 

**OPPONENTS** 

**WNBA** 

**COMMUNITY** 

### **GAME ONE at Target Center - Thursday, Sept. 22**

### Minnesota 95, Phoenix 67

Seimone Augustus collected 21 points and seven assists as the Lynx opened the Western Conference Finals with a 95-67 victory over Phoenix on Thursday night at Target Center. Augustus' jumper capped a 15-3 start for Minnesota, and the lead grew to 28-11 after one quarter behind 13 points from Maya Moore. The Mercury rallied to within seven on a Marie Ferdinand-Harris 3-pointer with 2:15 to play before halftime, but Rebekkah Brunson's last-second basket rebuilt Minnesota's advantage to 47-36. Diana Taurasi scored the first five points of the third quarter and Phoenix remained with eight following Ferdinand-Harris' three-point play midway through the period. However, the Lynx closed with a16-5 flurry, including a pair of Candice Wiggins treys, to take a 19-point lead into the fourth. The Mercury could get no closer after that, and Monica Wright's jumper pushed the lead to 30 in the closing moments. Moore finished with 15 points, Wiggins and Taj McWilliams-Franklin chipped in 14 apiece, and Brunson registered 13 points and 13 rebounds for Minnesota. Taurasi's 22 points led the Mercury, while DeWanna Bonner had 11 points, eight boards and three blocks.

### Attendance - 8,912 Time - 2:01

			rınaı	HI Scorer	HI KED	HI ASSIST
Minnesota	47	48	95	Augustus, 21	Brunson, 13	Augustus,
Phoenix	36	31	67	Taurasi, 22	Bonner, 8	Johnson, 4

### GAME TWO at US Airways Arena - Sunday, Sept. 25

### Minnesota 103, Phoenix 86

Taj McWilliams-Franklin contributed 21 points and seven assists, and Maya Moore scored 16 of her 21 points in the 2nd half as the Lynx pulled away from Phoenix, 103-86, on Sunday afternoon at US Airways Center to sweep its best-of-three Western Conference Finals series. Trailing 24-20 after one quarter, the Mercury opened the second with a 9-1 burst and took their biggest lead when Diana Taurasi made it 45-39. However, a pair of Lindsay Whalen jumpers drew Minnesota within two at intermission, and the Lynx went ahead to stay at 60-59 on Rebekkah Brunson's layup with 3:33 to play in the third period. The margin grew to five entering the fourth, and Jessica Adair capped a 7-0 uprising that made it 77-67 at the 6:49 mark. Treys by Temeka Johnson and Penny Taylor helped Phoenix stay within eight, until Moore converted a four-point play with 3:48 left to ignite a run of eight unanswered points that put the game out of reach. Whalen finished with 18 points and seven rebounds, and Seimone Augustus tallied 16 points for the Lynx. Taurasi and DeWanna Bonner scored 22 points apiece for the Mercury, while Candice Dupree chipped in 18 points and 11 boards.

### Attendance - 8,617 Time - 1:55

	1	2	Final	Hi Scorer	Hı Reb	HI ASSIST
Minnesota	43	60	103	McWilliams/Moore, 21	Brunson, 9	McWilliams-Franklin,
Phoenix	45	41	86	Bonner/Taurasi, 22	Dupree, 11	Johnson, 6

### PLAYER STATISTICS VS. PHOENIX: 2-0

7

				Fie	eld Goa	als	3-	Point F	-G	Fr	ee Th	rows	R	eboun	ds								
PLAYER	G	GS	MIN	FG	FGA	PCT	FG	FGA	PCT	FT	FTA	PCT	<b>OFF</b>	DEF	TOT	AST	PF	DQ	STL	TO	BLK	PTS	AVG
Augustus	2	2	62	14	30	.467	0	3	.000	9	10	.900	0	5	5	8	1	0	3	1	1	37	18.5
Moore	2	2	59	12	21	.571	8	11	.727	4	6	.667	5	9	14	6	5	0	3	3	1	36	18.0
McWilliams-Frank	2	2	66	12	22	.545	0	0		11	12	.917	6	3	9	11	5	0	0	3	1	35	17.5
Brunson	2	2	57	11	18	.611	0	0		3	3	1.000	6	16	22	3	6	0	2	2	2	25	12.5
Whalen	2	2	61	9	19	.474	1	2	.500	3	4	.750	0	10	10	8	7	0	1	5	0	22	11.0
Wiggins	2	0	43	6	11	.545	5	10	.500	2	2	1.000	0	3	3	3	1	0	0	2	0	19	9.5
Adair	2	0	21	6	10	.600	0	0		2	6	.333	5	3	8	0	5	0	2	4	0	14	7.0
Houston	1	0	9	2	5	.400	0	1	.000	0	0		0	2	2	1	2	0	0	0	1	4	4.0
Harris	1	0	4	1	2	.500	0	0		0	0		0	3	3	0	0	0	1	0	0	2	2.0
Hornbuckle	1	0	4	1	1	1.000	0	0		0	0		0	0	0	3	0	0	0	0	2	2	2.0
Wright	2	0	14	1	5	.200	0	1	.000	0	0		1	2	3	0	2	0	0	2	1	2	1.0
LYNX	2	-	400	75	144	.521	14	28	.500	34	43	.791	23	56	79	43	34	0	12	23	9	198	99.0
MERCURY	2	_	400	58	146	.397	11	40	.275	26	33	.788	20	43	63	30	38	0	12	25	7	153	76.5



# 2011 Conference Semi-Finals vs. San Antonio

First round: Minnesota wins series, 2-1



SCHEDULE

TABLE OF CONTENTS

2014 ROSTER

PLAYERS

Augustus

Brunson

Dantas

Liston

McCarville

L. Moore

M. Moore

Peters

A. Taylor

Whalen

White Wright

**Additional Rights** 

**ADMINISTRATION** 

MEDIA

2013 SEASON

2013 PLAYOFFS

HISTORY

**RECORDS** 

### **PLAYOFFS**

**PRESEASON** 

**OPPONENTS** 

**WNBA** 

COMMUNITY

### **GAME ONE at Target Center - Friday, Sept. 16**

### Minnesota 66, San Antonio 65

Lindsay Whalen tallied 20 points, five rebounds and five assists, and came up with the game-saving steal as the Lynx held off San Antonio for a 66-65 series-opening victory on Friday night at Target Center. The Silver Stars broke on top 14-6 following Danielle Robinson's jumper with 3:32 left in the first quarter. Minnesota took its first lead of the contest when a Seimone Augustus 3-pointer made it 26-25 midway through the second, but Jia Perkins keyed a 7-0 burst that pushed San Antonio in front 35-32 at halftime. The third period ended with the Lynx on top 53-51 courtesy of a late jumper by Augustus. Maya Moore stretched the lead to five with 5:23 remaining, but Danielle Adams' three-point play knotted the score at 62-62 and Becky Hammon's fast break 3-pointer gave the Silver Stars a 65-64 lead with 1:10 to play. Augustus answered on Minnesota's next possession, and the Lynx withstood four missed free throws before Whalen deflected a San Antonio inbound pass to Maya Moore as time expired. Augustus scored 19 points and Rebekkah Brunson grabbed 14 rebounds for Minnesota, while the Silver Stars received 16 points apiece from Hammon and Adams.

### Attendance - 11.891 Time - 1:50

		_	ГШаі	III OCUIEI	ni neb	III Maala
San Antonio	35	30	65	Adams/Hammon	ı, 16 Young, 9	Young, 6
Minnesota	32	34	66	Whalen, 20	Brunson, 14	Whalen,

HI: Dak

Hi Coorer

### **GAME TWO at AT&T Center - Sunday, Sept. 18**

1 2 Final

### San Antonio 84, Minnesota 75

Jia Perkins scored 24 points and Sophia Young tallied 17 of her 23 points in the second half as San Antonio evened its best-of-three series with the Lynx by notching an 84-75 victory on Sunday afternoon at the AT&T Center. The Silver Stars never trailed, grabbing an 18-14 lead after one quarter behind Perkins' eight points. After Maya Moore tied it at 20-20 early in the second, Perkins ignited an 11-0 San Antonio surge. Lindsay Whalen and Seimone Augustus combined to score Minnesota's next 16 points and help narrow the halftime deficit to 40-37, but after Augustus' jumper began the third-quarter scoring, the Silver Stars reeled off 13 unanswered points and took their biggest lead of the contest when Young made it 57-41 at the 4:44 mark. Trailing by 14 entering the fourth period, the Lynx used a 9-2 spurt to pull within 68-59 on Taj McWilliams-Franklin's basket with 7:17 left. However, Young countered to halt the rally, and Minnesota could get no closer until the final moments. Becky Hammon netted 18 points and six assists for San Antonio. Augustus' 24 points topped the Lynx, while Moore added 16 and Whalen 15, and Rebekkah Brunson pulled down 16 rebounds.

### Attendance - 7,023 Time - 2:05

	- 1	2	Finai	HI Scorer	ні кер	HI ASSIST
Minnesota	37	38	75	Augustus, 24	Brunson, 16	Whalen, 3
San Antonio	40	44	84	Perkins, 24	Adams/Perkins, 6	Hammon, 6

### **GAME THREE at Target Center - Tuesday, Sept. 20**

### Minnesota 85, San Antonio 67

Seimone Augustus totaled 22 points and eight rebounds, and the Lynx used a 17-0 second-quarter uprising to roll past San Antonio, 85-67, on Tuesday night at Target Center. Minnesota spotted the Silver Stars a 12-4 start before Taj McWilliams-Franklin and Rebekkah Brunson fueled a 10-0 response. Tully Bevilaqua's 3-pointer opened the second quarter to put San Antonio on top 22-18, but a long-range strike from Maya Moore reclaimed the lead as Minnesota held the Silver Stars scoreless for over four minutes and Augustus' steal and layup capped the barrage to make it 35-22. San Antonio closed to within 44-36 at the half but couldn't whittle the margin further in the third quarter as Augustus and Brunson teamed up to score 15 points. Consecutive baskets from Monica Wright and McWilliams-Franklin bumped the Lynx' advantage to 71-56 early in the fourth period, and the margin remained in double figures the rest of the way. McWilliams-Franklin finished with 16 points and Brunson added 15 with nine rebounds for Minnesota, which won a playoff series for the first time in franchise history. Sophia Young led the Silver Stars with 17 points and Becky Hammon added 15.

### Attendance - 8.734 Time - 1:57

	- 1	2	Final	Hi Scorer	Hi Reb	Hi Assist
San Antonio	36	31	67	Young, 17	Riley, 6	Hammon, 5
Minnesota	44	41	85	Augustus, 22	Brunson, 9	3 Tied, 4



# 2011 Conference Semi-Finals vs. San Antonio

### **SCHEDULE**

### TABLE OF CONTENTS

PLAYER STATISTICS VS. SAN ANTONIO: 2-1 2014 ROSTER Field Goals 3-Point FG Free Throws Rebounds **PLAYERS PLAYER** G GS MIN FG **FGA** PCT FG **FGA** PCT FT FTA **PCT** 0FF DEF TOT **AST** PF DQ STL TO **BLK PTS AVG** .509 21.7 Augustus .444 1.000 **Augustus** Moore .395 .231 .636 13.3 Brunson Whalen .500 .333 .857 13.0 McWilliams-Franklin .526 .625 8.3 ---Dantas .273 Brunson .714 7.3 Liston Adair .333 .667 3.3 Wright .444 .500 .500 3.3 McCarville .500 Hornbuckle .000 1.000 3.0 L. Moore Houston .333 2.0 ------M. Moore Harris .200 0.7 ------Wiggins .200 .000 0.7 Peters LYNX .431 .281 .745 75.3 A. Taylor **SILVER STARS** .419 .365 .771 72.0

Whalen White

Wright

Additional Rights

**MEDIA** 

**ADMINISTRATION** 

ADIVIII VISTIOATIO

2013 SEASON

2013 PLAYOFFS

2013 I' L/41 OFF.

**HISTORY** 

**RECORDS** 

### **PLAYOFFS**

**PRESEASON** 

**OPPONENTS** 

**WNBA** 



# 2004 Playoffs vs. Seattle

First round: Seattle wins series, 2-0



### **SCHEDULE**

TABLE OF CONTENTS

2014 ROSTER

PLAYERS

Augustus

Brunson

Dantas Liston

McCarville

L. Moore

M. Moore

Peters

A. Taylor Whalen

White Wright

Additional Rights

**ADMINISTRATION** 

MEDIA

2013 SEASON

2013 PLAYOFFS

**HISTORY** 

RECORDS

### **PLAYOFFS**

**PRESEASON** 

**OPPONENTS** 

**WNBA** 

COMMUNITY

### GAME ONE at Target Center - Saturday, Sept. 25

### Seattle 70, Minnesota 58

Lauren Jackson and Sheri Sam combined to score 23 of their 25 points in the second half as Seattle handed the Lynx a 70-58 defeat in Game 1 of their WNBA Playoff series on Sept. 25 at Target Center. The Storm held Minnesota without a basket for the opening five minutes to grab an eight-point lead. Trailing 15-7 midway through the first half, the Lynx rattled off 13 unanswered points over a four-minute stretch. Amanda Lassiter fueled the outburst with three 3-pointers, but after Tamika Williams' layup made it 22-16, Seattle responded with a 12-0 run of its own. Minnesota committed turnovers on seven consecutive possessions, helping the Storm build a 32-24 halftime lead. Two Svetlana Abrosimova baskets cut Seattle's lead to four early in the second half, and the Lynx were within 40-35 before Jackson erupted for 10 points in a span of 3:30 that doubled the Storm's lead to 54-44. After Nicole Ohlde cut the lead to six, Seattle used an 11-4 spurt to grab its biggest lead of the night at 65-52 with 5:40 to play. Tully Bevilaqua's trey capped the run, and Minnesota could get no closer than nine the rest of the way as the Storm picked up the first playoff victory in franchise history. Jackson finished with 14 points, while Sam tallied 11 points, a playoff-career-high 10 rebounds and seven assists. Ohlde's 17 points and six assists led the Lynx, with Williams adding 16 points and eight rebounds, and Lassiter scoring nine points.

### Attendance – 4,227 Time – 1:51

	- 1	2	Final	HI Scorer	ні кер	HI ASSIS
Seattle	32	38	70	Jackson 14	Sam 10	Sam 7
Minnesota	24	34	58	Ohlde 17	Williams 8	Ohlde 6

### GAME TWO at Key Arena - Monday, Sept. 27

### Seattle 64, Minnesota 54

Lauren Jackson scored 18 points and Seattle advanced to the Western Conference finals with a 64-54 victory over the Lynx on Sept. 27, sweeping the best-of-three series. Nicole Ohlde's three-point play triggered a 7-0 spurt that gave Minnesota a 13-10 lead midway through the first half. The Storm, having lost Sue Bird earlier in the contest due to a broken nose, battled back in front when Alicia Thompson converted a three-point play at the 10:16 mark. The Lynx then used a pair of Stacey Lovelace-Tolbert jumpers to reclaim a four-point margin, but after Vanessa Hayden's layup put Minnesota in front 22-19, Seattle held the Lynx without a basket for more than five minutes and Jackson's basket helped the Storm boild a 28-27 halftime edge. Down five early in the second half, Minnesota got nine points from Svetlana Abrosimova in a four-minute stretch to jump ahead 45-41. Seattle rallied to tie before Amber Jacobs struck from 3-point distance for a 48-45 Lynx lead with 9:47 to play, but Minnesota endured a seven-minute drought without a field goal as the Storm took control with a 14-1 run. A Janell Burse layup capped the uprising, which left Seattle ahead 59-49 with 2:51 to play. Abrosimova finally ended the scoring lull, but the Lynx did not threaten down the stretch in suffering their second straight first-round playoff ouster. Abrosimova led Minnesota with 14 points while Ohlde added 11 and Tamika Williams grabbed nine rebounds.

Attendance — 7.261 Time = 2:01

	- 1	2	Final	Hi Scorer	Hi Reb	Hi Assist		
Minnesota	27	27	54	Abrosimova 14	Williams 9	Williams		
Seattle	28	36	64	Jackson 18	Lennox 7	Sam 5		

### PLAYER STATISTICS VS. SEATTLE: 0-2

				Field (	Goals	3-Pc	int FG	Free	Throws	F	Rebound	S								
PLAYER	G	GS	MIN	FGA	PCT	FGA	PCT	FTA	PCT	<b>OFF</b>	DEF	TOT	AST`	PFDQ	STL	TO	BLK	PTS	AVG	
Ohlde	2	2	74	11-23	.478	0-0		6-10	.600	4	6	10	9	5-0	1	6	0	28	14.0	
Williams	2	2	72	10-16	.625	0-2	.000	4-4	1.00	5	12	17	6	4-0	1	1	0	24	12.0	
Abrosimova	2	2	67	8-23	.348	2-8	.250	2-4	.500	3	6	9	3	7-0	1	3	2	20	10.0	
Lassiter	2	0	30	3-7	.429	3-6	.500	0-0		0	4	4	1	5-0	2	4	3	9	4.5	
Jacobs	2	0	36	3-5	.600	1-2	.500	1-2	.500	0	1	1	2	0-0	0	4	0	8	4.0	
Darling	2	2	44	2-9	.222	2-3	.667	1-2	.500	2	1	3	3	4-0	3	11	0	7	3.5	
Edwards	2	2	43	1-6	.167	1-5	.200	3-4	.750	1	4	5	2	5-0	3	4	1	6	3.0	
Lovelace-Tolbert	2	0	17	2-4	.500	0-1	.000	2-4	.500	1	2	3	1	0-0	0	1	1	6	3.0	
Hayden	2	0	16	2-7	.286	0-0		0-0		0	2	2	0	2-0	0	3	1	4	2.0	
Butts	1	0	1	0-0		0-0		0-0		0	0	0	0	1-0	0	2	0	0	0.0	
Lynx	2	-	400	42-100	.420	9-27	.333	19-30	.633	16	38	54	27	33-0	11	40	8	112	56.0	
Storm	2	_	400	55-125	440	7-20	350	17-25	680	20	41	61	40	34-0	24	27	10	134	67.0	



# 2003 Playoffs vs. Los Angeles

First round: Los Angeles wins series, 2-1



### **SCHEDULE**

TABLE OF CONTENTS

2014 ROSTER

PLAYERS

Augustus

Brunson

Dantas

Liston

McCarville

L. Moore

M. Moore

Peters

A. Taylor

Whalen

White Wright

Additional Rights

**ADMINISTRATION** 

MEDIA

2013 SEASON

2013 PLAYOFFS

HISTORY

**RECORDS** 

### **PLAYOFFS**

PRESEASON

**OPPONENTS** 

**WNBA** 

COMMUNITY

### GAME ONE at Target Center - Thursday, Aug. 28

### Minnesota 74, Los Angeles 72

Tamika Williams' steal and layup with 7.4 seconds remaining capped a monumental comeback as the Lynx handed Los Angeles a 74-72 setback in Game 1 of the best-of-three WNBA Playoff series on Aug. 28 at Target Center. The Sparks stormed out to a 17-6 lead less than five minutes into the contest, hitting eight of their first nine shots. Lisa Leslie poured in 17 points in the first half, which ended with Los Angeles on top 49-32 after Tamecka Dixon's three-pointer in the closing seconds. A jumper by Dixon gave the Sparks a 21-point advantage early in the second half, but Katie Smith ignited a 9-0 burst that sliced Minnesota's deficit to 53-41. Trailing by 10 with under nine minutes remaining, the Lynx outscored Los Angeles 13-2 to take their first lead of the night at 62-61 on a Williams layup. Leslie answered with a three-point play to reclaim the lead for L.A., but Teresa Edwards put Minnesota back in front 69-68 with a three-pointer at the 2:42 mark. Baskets by Mwadi Mabika and Leslie gave the Sparks a three-point edge in the final minute, setting the stage for a game-tying Smith trey that made it 72-72 with 24.4 seconds left. Williams then stole Mabika's inbound pass and drove for the go-ahead score. Edwards and Janell Burse combined to knock the ball loose from Mabika as time expired. Leslie finished with 24 points and Dixon added 18 for Los Angeles, which lost Nikki Teasley to injury midway through the first half. Smith's 23 points topped the Lynx in their first-ever playoff game, while Williams chipped in 16 points and Edwards handed out nine assists. Minnesota set a WNBA playoff record for largest comeback after trailing by as many as 21 points.

### Attendance - 3,622 Time - 2:01

	- 1	2	Finai	HI Scorer	ні кер	HI ASSIST
Los Angeles	49	23	72	Leslie 24	Leslie/Milton 7	Dixon 5
Minnesota	32	42	74	Smith 23	Burse/Williams 6	Edwards 9

### GAME TWO at STAPLES Center - Saturday, Aug. 30

### Los Angeles 80, Minnesota 69

Lisa Leslie had 20 points and nine rebounds as Los Angeles squared its first-round series by downing the Lynx, 80-69, on Aug. 30 at STAPLES Center. Janell Burse's three-point play gave Minnesota its only lead of the night at 5-3, before Mwadi Mabika sank a three-pointer to put the Sparks on top. Leslie's jumper capped a 10-0 surge that stretched L.A.'s lead to 13 midway through the first half. Trailing 30-15, the Lynx used a 9-2 spurt to close within eight on a Svetlana Abrosimova trey. The half ended with Los Angeles in front 36-26, taking advantage of 15 Minnesota turnovers for 16 points. The Sparks reeded off 10 unanswered points — four each by Leslie and Mabika — to open up the biggest lead of the night at 54-32 with 13:17 remaining. Minnesota battled back to within 73-65 when Teresa Edwards connected from long distance at the 3:05 mark, but the Lynx misfired on a pair of three-point attempts that would have sliced the deficit to five. Leslie answered on L.A.'s next possession, and the Sparks sank five consecutive free throws to seal the win. All five Los Angeles starters reached double figures, with DeLisha Milton and Tamecka Dixon tallying 17 points apiece and Milton grabbing 10 rebounds. Katie Smith's 18 points topped Minnesota, while Tamika Williams added 17 points and seven boards.

# Attendance – 8,128 Time – 2:10

			riiiai	ni Scorer	ni neb	III ASSISI
Minnesota	26	43	69	Smith 18	Williams 7	Harrower/Williams 3
Los Angeles	36	44	80	Leslie 20	Milton 10	Teaslev 8

### **GAME THREE at STAPLES Center - Monday, Sept. 1**

### Los Angeles 74, Minnesota 64

Lisa Leslie tallied 22 points and five blocks, and all five Los Angeles starters reached double figures in the series-clinching 74-64 win over the Lynx at STAPLES Center. Leslie scored the final two baskets of a 12-2 surge that gave the Sparks a 28-15 lead with 6:06 left in the first half. Minnesota chipped away with a pair of Katie Smith baskets sandwiched around Teresa Edwards' three-pointer to close within seven, but L.A. outscored the Lynx 6-1 down the stretch to take a 38-26 lead at intermission. DeLisha Milton had 12 first-half points to top the Sparks, who shot 50 percent from the floor while holding Minnesota to 32 percent. A three-point play by Leslie in the second half's opening minute gave Los Angeles its biggest lead of the night at 43-28. The Lynx rallied with in eight on a three-point play by Smith with 8:01 remaining, and Kristi Harrower's trey with 6:10 to play narrowed the deficit to 62-55. However, Mwadi Mabika answered on the Sparks' next possession and Leslie followed with a layup to push the margin back to 11, spoiling the second-half effort of Minnesota's Tamika Williams, who scored all points for Los Angeles, with Milton and Nijkki Teaslev adding 13 apiece. Teaslev also registered eight assists.

### Attendance - 6.920 Time - 2:03

	- 1	2	Final	Hi Scorer	Hi Reb	Hi Assist
Minnesota	26	38	64	Williams 17	Williams 9	Edwards 8
Los Angeles	38	36	74	Leslie 22	Leslie/Mabika 7	Teasley 8



# 2003 Playoffs vs. Los Angeles

AST<sup>\*</sup>

61

**PFDQ** 

65-1

STL

27

TO

47

**BLK** 

15

PTS

226

AVG

75.3

**SCHEDULE** 

TABLE OF CONTENTS

PLAYER STATISTICS VS. LOS ANGELES: 1-2 2014 ROSTER Field Goals 3-Point FG Free Throws Rebounds **PLAYERS PLAYER** G GS MIN **FGA PCT FGA PCT** FTA **PCT OFF** DEF TOT 3 3 Smith 120 18-42 .429 5-14 .357 11-12 .917 3 10

87-180

.483

8-30

9 52 13 11-0 1 8 0 17.3 Augustus 3 3 7 50 Williams 116 17-28 .607 0-0 ---16-24 .667 12 10 22 3 5-0 16.7 Brunson Sam 3 0 74 10-28 .357 0-4 .000 6-8 .750 5 11 16 6-0 6 8 0 26 8.7 Abrosimova 3 3 69 6-22 .273 3-7 .429 8-8 1.00 1 5 8-0 4 8 1 23 7.7 Dantas 3 3 83 .333 19 20 Edwards 6-19 .316 4-12 4-4 1.00 1 9 10 6-0 1 6.7 Liston 2 2 Burse 3 42 .333 0-0 4-6 .667 9 3-0 16 5.3 6-18 ---Harrower 3 0 65 4-11 .364 2-7 .286 1-2 .500 1 6 7 5 6-0 1 3 0 11 3.7 McCarville 3 0 31 2-7 0 3 3 9 3.0 Van Gorp .286 0-0 5-8 .625 1 11-0 1 ---L. Moore Lynx 3 600 69-175 .394 14-44 .318 55-72 .764 25 58 83 53 56-0 29 47 8 207 69.0

44-55

.800

25

59

84

.267

M. Moore Peters

A. Taylor

Whalen White Wright

Additional Rights

**ADMINISTRATION** 

**Sparks** 

3

600

MEDIA

2013 SEASON

2013 PLAYOFFS

HISTORY

RECORDS

### **PLAYOFFS**

**PRESEASON** 

**OPPONENTS** 

**WNBA** 





# 2014 Preseason Information

### 2014 TRAINING CAMP INFORMATION

Training Camp Practices: April 27- May 14

Media access will be the final 30 minutes of practice. Lynx players and coaches will be available for interviews immediately following practice. Most practices will be held at the Life Time Fitness Training Center located inside Target Center. The Lifetime Fitness entrance is located on the corner of Sixth Street and First Avenue across the street from Butler Square.

### Locations

Saturday

Sunday

Monday

Tuesday

Thursday

Wednesday

Life Time Fitness Training Center (Inside Target Center)

Target Center (Arena Floor) - 600 First Avenue North, Minneapolis, MN

# 2014 TRAINING CAMP SCHEDULE

May 10

May 11

May 12

May 13

May 14

May 15

Media Day

PRACTICE TIMES AND LOCATIONS ARE SUBJECT TO CHANGE WITHOUT NOTICE. For day-to-day updates on practice and media availability, please contact the

Lynx Public Relation	ns department at (61	2) 673-1208.	
DAY	DATE	LOCATION	PRACTICE 1
Sunday	April 27	Life Time Fitness Training Center	2 p.m 5 p.m.
Monday	April 28	Life Time Fitness Training Center	10 a.m 1 p.m.
Tuesday	April 29	Life Time Fitness Training Center	10 a.m 1 p.m.
Wednesday	April 30	Life Time Fitness Training Center	10 a.m 1 p.m.
Thursday	May 1	Life Time Fitness Training Center	0FF
Friday	May 2	Target Center (Arena Floor)	1 p.m 4 p.m.
Saturday	May 3	Life Time Fitness Training Center	10 a.m 1 p.m.
Sunday	May 4	Life Time Fitness Training Center	1 p.m 4 p.m.
Monday	May 5	Target Center (Arena Floor)	Preseason vs. Australian National Team, 7 p.m.
Tuesday	May 6	Target Center (Arena Floor)	3 p.m 6 p.m.
Wednesday	May 7	Life Time Fitness Training Center	10 a.m 1 p.m.
Thursday	May 8	ESPN Wide World Sports Complex, Orlando, FL	4 p.m 6 p.m.
Friday	May 9	ESPN Wide World Sports Complex, Orlando, FL	Preseason vs. Phoenix Mercury, 7:30 p.m.

ESPN Wide World Sports Complex, Orlando, FL

ESPN Wide World Sports Complex, Orlando, FL

Life Time Fitness Training Center

Life Time Fitness Training Center

Life Time Fitness Training Center

### 2014 PRESEASON SCHEDULE

\* All Times Central

2014 PRE	SEASON SCHEDULE		2013 PR	ESEASON R	ESULTS (1-1)		
Date	Opponent	Site	Time	Date	Score	Opponent	Site
May 5	Australia	Target Center (Minneapolis, Minn.)	7:00 p.m.	May 18	W, 74-57	Washington Mystics	Bismarck Civic Center (Bismarck, N.D.)
May 8-11	Chicago/Indiana	ESPN Wide World Sports Complex		May 21	L, 80-88	Connecticut Sun	Target Center (Minneapolis, Minn.)
	/Phoenix	Orlando, Fla.)	TBD				

12:30 p.m. - 2: 30 p.m.

11 a.m. - 1 p.m.

10 a.m. - 1 p.m.

10 a.m. - 1 p.m.

9 a..m. - 12 p.m.

Preseason vs. Chicago Sky or Indiana Fever

TABLE OF CONTENTS

2014 ROSTER

**PLAYERS** 

Augustus

Brunson

**Dantas** 

Liston

McCarville

L. Moore

M. Moore

Peters

A. Taylor

Whalen

White Wright

**Additional Rights** 

ADMINISTRATION

**MEDIA** 

2013 SEASON

2013 PLAYOFFS

**HISTORY** 

**RECORDS** 

**PLAYOFFS** 

### **PRESEASON**

**OPPONENTS** 

**WNBA** 

**SCHEDULE** 



# 2014 Preseason Information -

SCHEDULE
TABLE OF CONTENTS
2014 ROSTER
PLAYERS
Augustus
Brunson
Dantas
Liston
McCarville
L. Moore
M. Moore
Peters
A. Taylor
Whalen
White

ALL-TIMI	E PRE	SEASON	RESULTS	
Date	W/L	Score	Opponent	Site
06/04/99	L	76-80	Orlando Miracle	Mankato, Minn.
06/06/99	Ĺ	71-81	Orlando Miracle	Orlando Arena
	_			
05/13/00	L	68-73	Charlotte Sting	Charlotte Coliseum
05/20/00	W	84-65	Charlotte Sting	Target Center
05/24/00	Ë	65-78	Utah Starzz	Delta Center
05/26/00	w	95-67	Portland Fire	Rochester, Minn.
03/20/00	**	30 01	Tordana Tire	noonostoi, wiiiii.
05/12/01	W	67-63	Charlotte Sting	Spartanburg, S.C.
05/16/01	ï	51-53	Portland Fire	Rose Garden
05/18/01	w	81-63	Utah Starzz	Target Center
05/26/01	W	64-58	Charlotte Sting	Target Center
00/20/01	••	0.00	onanous oung	ranger conten
05/11/02	W	59-50	Charlotte Sting	Target Center
05/18/02	Ë	67-76	Charlotte Sting	Charlotte, N.C.
05/21/02	Ē	57-68	Indiana Fever	Target Center
00/21/02	-	01 00	indiana i ovoi	ranger conten
05/06/03	W	86-72	Detroit Shock	Target Center
05/09/03	L	46-52	Washington Mystics	Rochester, Minn.
05/14/03	W	72-64	Detroit Shock	Birch Run, Mich.
05/05/04	W	78-60	Sacramento Monarchs	Albuquerque, N.M.
05/11/04	W	74-65	Detroit Shock	Target Center
05/15/04	W	58-56	Detroit Shock	Pittsburgh, Pa.
05/01/05	L	71-76	Connecticut Sun	Uncasville, Conn.
05/07/05	L	70-76	Detroit Shock	Kansas City, Mo.
05/14/05	Ē	66-91	Connecticut Sun	Williams Arena (University of Minnesota)
05/13/06	W	84-75	Seattle Storm	Sports Pavilion (University of Minnesota)
				(
05/05/07	L	56-62	San Antonio Silver Stars	Charles Koch Arena (Wichita State Univ.)
05/13/07	W	63-55	Los Angeles Sparks	Pete Maravich Assembly Center (LSU)
		· <del>-</del>	3	(200)

Date 05/01/08 05/07/08	W/L W W	<b>Score</b> 68-57 78-64	Opponent Connecticut Sun Indiana Fever	Site Target Center Conseco Fieldhouse
05/11/08	L	105-106 (20T)	Los Angeles Sparks	Betty Englestad Sioux Center (Grand Forks, ND)
05/23/09	L	51-68	Indiana Fever	Claire Lynch Hall (College of St. Benedict; St. Joseph, Minn.)
04/30/10	L	78-87	Chicago Sky	Galgelhoff Arena (Concordia University, St. Paul)
05/06/10	Ĺ	65-74	Chicago Sky	Allstate Arena
05/24/11	W	71-66	Indiana Fever	Galgelhoff Arena (Concordia University, St. Paul)
05/31/11	W	76-70	Indiana Fever	Conseco Fieldhouse
05/10/12	W	87-85	Connecticut Sun	Mohegan Sun Arena
05/15/12	W	82-61	Chicago Sky	Sports Pavilion (University of Minnesota)
05/18/13	W	74-57	Washington Mystics	Bismarck Civic Center (Bismarck, N.D.)
05/21/13	Ĺ	80-88	Connecticut Sun	Target Center

### **ADMINISTRATION**

**MEDIA** 

Wright **Additional Rights** 

2013 SEASON

2013 PLAYOFFS

**HISTORY** 

**RECORDS** 

**PLAYOFFS** 

### **PRESEASON**

**OPPONENTS** 

**WNBA** 

**COMMUNITY** 

### **ALL-TIME PRESEASON RECORD: 20-17**

**1999:** 0-2 **2000:** 3-1 **2001:** 3-1 2002: 1-2 **2003:** 2-1 **2004:** 3-0 **2005:** 0-3 **2006:** 1-0 **2007**: 1-1 **2008:** 2-1 **2009**: 0-1 **2010:** 0-2 **2011:** 2-0 **2012:** 2-0 **2013**: 1-1





# Atlanta Dream -

Ownership: Dream Too LLC (Mary Brock and Kelly Loeffler) Executive VP AND General Manager: Angela Taylor Head Coach: Michael Cooper Assistant Coaches: Karleen Thompson, Teresa Edwards Athletic Trainer/ Director of Basketball Operations: Kim Moseley Senior Director Marketing & Communications: Tonya Alleyne Media Relations Manager: Brad Gust Television: Fox Sports South and SportSouth Home Court: Philips Arena (10,160) Team Colors: Dream Red, Dream Blue, Dream Light Blue, and Dream Navy 2013 Season: 17-17; 2nd place in Eastern Conference 2013 Postseason: Lost to Minnesota in the WNBA Championships (3-0) All-Time Record (Founded): 97-107 (2008)

**SCHEDULE** 

TABLE OF CONTENTS

2014 ROSTER

PLAYERS

Augustus

Brunson

Dantas

Liston McCarville

L. Moore

M. Moore

Peters

A. Taylor

Whalen White

Wright

Additional Rights

**ADMINISTRATION** 

MEDIA

2013 SEASON

2013 PLAYOFFS

**HISTORY** 

**RECORDS** 

**PLAYOFFS** 

**PRESEASON** 

### **OPPONENTS**

**WNBA** 

**COMMUNITY** 



### Eastern Conference Philips Arena

225 Peachtree Street NE, Suite 2400 Atlanta, GA 30303 (877) 977-7729 Fax: (678) 510-7489

### 2014 SEASON

June 13 @ ATL, 6:30 pm July 22 @ MIN, 7:00 pm



### Series Facts

Overall: 8-4 Home: 4-2 Road: 4-2 Playoffs: 6-0

Current Streak: L1 Home: W4 Road: L1 Last Home Win: 07/09/13 (94-72) Last Home Loss: 07/15/09 (77-91) Last Road Win: 08/25/12 (84-74)

Last Road Loss: 08/20/13 (75-88)

Lynx Largest margin of victory: 22; 07/09/13, Minnesota, 94-72 Lynx High Point Total: 97; 09/07/12, Minnesota, 97-93 (20T)

Lynx Low Point Total: 58; 07/01/10, Atlanta, 58-76

Dream largest margin of victory: 18; 07/01/10, Atlanta, 76-58

Dream High Point Total: 93; 09/07/12, Minnesota, 97-93 (20T)

Dream Low Point Total: 64; 06/19/11, Atlanta, 77-64

### 2013 Lynx vs. Dream (1-1)

Riley

DREAM

			, . ca	. (,																	
	<b>DATE</b> 07/09/13	SITE MIN	W/I W	ç	<b>SCORE</b> 94-72	W	YNX HIG /right, 22		DREAN McCoug			8,6		NCE							
	08/20/13	ATL	L	7	75-88	N	loore, 23		Hayes, 2	23		4,8	55								
	PLAYER		G-GS	MIN	FG-FGA	PCT	3FG-A	PCT	FT-FTA	PCT	0FF	DEF	REB	AST	PF-DQ	STL	TO	BLK	PTS	AVG	HI
	M. Moore		2-2	71	15-22	.682	7-8	.875	5-5	1.000	4	10	14	1	4-0	3	6	3	42	21.0	23
	Wright		2-1	47	10-19	.526	1-3	.333	8-8	1.000	0	6	6	6	6-0	3	6	0	29	14.5	22
	Augustus		1-1	32	6-16	.375	1-3	.333	1-2	.500	0	1	1	2	2-0	1	2	1	14	14.0	14
⋖	Brunson		2-2	65	10-17	.588	0-0	.000	6-10	.600	10	16	26	4	3-0	4	6	3	26	13.0	16
MINNESOTA	Whalen		2-2	56	10-25	.400	0-0	.000	4-6	.667	0	4	4	11	3-0	1	3	0	24	12.0	20
监	McCarville		2-2	46	4-11	.364	0-0	.000	5-9	.556	3	5	8	4	3-0	2	3	1	13	6.5	8
£	Peters		2-0	31	4-10	.400	0-0	.000	2-2	1.000	3	2	5	0	2-0	ı	- 1	0	10	5.0	6
Σ	Rodgers		2-0	25	1-7	.143	1-5	.200	2-2	1.000	0	5	5	3	2-0	2	1	0	5	2.5	5
	Harris		2-0	7	2-4	.500	0-0	.000	0-0	.000	- 1	0	1	1	1-0	0	0	0	4	2.0	4
	Jarry		2-0	14	1-5	.200	0-0	.000	0-0	.000	ı	2	3	1	4-0	•	ı	I	_	1.0	2
	L. Moore		2-0	6	0-0	.000	0-0	.000	0-0	.000	0	2	2	0	0-0	0	0	0	0	0.0	0
	LYNX		2	400	63-136	.463	10-19	.526	33-44	.750	22	53	75	33	30-0	17	30	9	169	84.5	94
	PLAYER		G-GS	MIN	FG-FGA	PCT	3FG-A	PCT	FT-FTA	PCT	0FF	DEF	REB	AST	PF-DQ	STL	TO	BLK	PTS	AVG	HI
	Hayes		1-0	26	7-10	.700	2-3	.667	7-8	.875	1	2	3	2	1-0	0	2	0	23	23.0	23
	McCoughtry		2-2	64	11-37	.297	1-4	.250	12-16	.750	4	8	12	9	5-0	5	5	2	35	17.5	19
	de Souza		2-2	67	14-20	.700	0-0	.000	2-2	1.000	11	18	29	4	6-0	3	1	2	30	15.0	16
MA	Bentley		2-0	42	7-17	.412	1-5	.200	3-4	.750	0	1	1	8	9-1	3	2	1	18	9.0	9
	Lyttle		1-1	24	4-10	.400	0-1	.000	1-2	.500	4	2	6	2	3-0	0	2	0	9	9.0	9
⊴	Thomas		2-2	50	6-19	.316	1-6	.167	3-4	.750	0	2	2	8	4-0	1	6	0	16	8.0	11
ΑT	Herrington		2-2	65	6-11	.545	0-0	.000	3-4	.750	2	4	6	1	2-0	3	7	0	15	7.5	14
	Clements		1-0	15	1-10	.100	1-6	.167	1-2	.500	0	1		1	2-0	0	0	0	4	4.0	4
	Henry		2-0	13 28	3-4 1-3	.750	0-0	.000	1-1 0-0	1.000	2	4	5 5	2	2-0 5-0	0	2	0	3	3.5	5 3
	Willingham		2-1	28	1-3	.333	-	1.000	0-0	.000	2	3	5		5-0	U	3	2	3	1.5	3

71

15

8 160 80.0 88

.000

0-1 .000

2 400 60-142 .423 7-27 .259 33-43 .767



# Chicago Sky -

Ownership: Michael Alter Chairman: Margaret Stender Rollins Director of Basketball Operations: Ann Crosby Television: TBD Home Court: Allstate Arena (18,500) Team Colors: Blue, Yellow and White 2013 Season: 24-10; 1st in Eastern Conference Semi-finals All-Time Record (Founded): 113-159 (2006)

President & CEO: Adam Fox General Manager & Head Coach: Pokey Chatman Assistant Coaches: Christie Sides, Wayne "Tree" Allstate Coaches: Christie Sides, Wayne "Tree" Coordinator of Communications & Media: Lauren Niemiera Conference Semi-finals All-Time Record (Founded): 113-159 (2006)

SCHEDULE

TABLE OF CONTENTS

2014 ROSTER

PLAYERS

Augustus

Brunson

Dantas

Liston

McCarville

L. Moore

M. Moore

Peters

A. Taylor Whalen

White Wright

Additional Rights

**ADMINISTRATION** 

MEDIA

2013 SEASON

2013 PLAYOFFS

**HISTORY** 

**RECORDS** 

**PLAYOFFS** 

**PRESEASON** 

### **OPPONENTS**

**WNBA** 

**COMMUNITY** 




### Eastern Conference

### Allstate Arena

6920 Mannheim Road Rosemont, IL 60018 (312) 994-5984 Fax: (312) 828-9979

### 2014 SEASON

May 26 @ CHI, 2:30 pm August 7 @ MIN, 7:00 pm



### **Series Facts**

Overall: 8-8 Home: 5-3 Road: 3-5

Current Streak: W1 Home: W3 Road: L2

**Last Home Win:** 09/14/13 (79-66) **Last Home Loss:** 05/29/10 (58-73) **Last Road Win:** 08/12/11 (79-76)

Last Road Loss: 08/11/13 (86-94 0T)

Lynx Largest margin of victory: 17; 6/06/09, Minnesota, 102-85 Lynx High Point Total: 102; 6/06/09, Minnesota, 102-85 Lynx Low Point Total: 58; 5/29/10, Minnesota, 58-73 Sky largest margin of victory: 15; 5/29/10, Minnesota, 58-73

Sky High Point Total: 94; 08/11/13, Chicago, 86-94 (0T) Sky Low Point Total: 66; 09/14/13, Minnesota, 79-66

### 2013 I vnx vs Sbv (1-1)

	2013 Lyn	X V5.	ory (I-	1)																		
	<b>DATE</b> 08/11/13	SITE CHI	W/I L	-	SCORE 36-94 (OT)		YNX HIG ugustus,		SKY HI Delle Do			<b>AT</b> 6,2	<b>TENDA</b> 97	NCE								
	09/14/13	MIN	W	7	79-66	W	/halen, 23	3	Fowles,	17		9,6	13									
	PLAYER		G-GS	MIN	FG-FGA	PCT	3FG-A	PCT	FT-FTA	PCT	0FF	DEF	REB	AST	PF-DQ	STL	TO	BLK	PTS	AVG	н	
	M. Moore		2-2	71	15-31	.484	6-12	.500	5-5	1.000	3	14	17	10	6-0	3	4	1	41	20.5	22	
	Augustus		2-2	71	17-33	.515	2-6	.333	4-4	1.000	0	5	5	10	5-0	2	6	0	40	20.0	26	
	Whalen		2-2	69	15-32	.469	1-2	.500	8-9	.889	6	10	16	12	7-0	0	5	0	39	19.5	23	
_	Brunson		2-2	66	9-15	.600	0-0	.000	4-4	1.000	3	14	17	1	9-1	1	3	4	22	11.0	14	
Ħ	McCarville		1-1	28	2-5	.400	0-1	.000	2-2	1.000	1	7	8	5	4-0	0	0	1	6	6.0	6	
<b>ESOTA</b>	Rodgers		1-0	5	1-1	1.000	1-1	1.000	0-0	.000	1	0	1	0	0-0	1	1	0	3	3.0	3	
MINNE	Wright		2-0	29	3-11	.273	0-2	.000	0-0	.000	0	2	2	2	3-0	0	7	0	6	3.0	4	
€	Jarry		1-0	3	1-1	1.000	0-0	.000	0-0	.000	0	0	0	0	0-0	0	0	0	2	2.0	2	
_	L. Moore		1-0	12	1-3	.333	0-0	.000	0-0	.000	0	2	2	1	1-0	0	0	0	2	2.0	2	
	Peters		2-1	61	1-7	.143	0-0	.000	2-2	1.000	2	7	9	5	5-0	2	2	3	4	2.0	4	
	Harris		2-0	9	0-1	.000	0-0	.000	0-0	.000	1	0	1	2	2-0	0	2	0	0	0.0	0	
	LYNX		2	425	65-140	.464	10-24	.417	25-26	.962	17	61	78	48	42-1	9	30	9	165	82.5	86	
	PLAYER		G-GS	MIN	FG-FGA	PCT	3FG-A	PCT	FT-FTA	PCT	0FF	DEF	REB	AST	PF-DQ	STL	T0	BLK	PTS	AVG	н	
	Fowles		2-2	72	18-27	.667	0-0	.000	12-14	.857	4	16	20	0	4-0	0	5	3	48	24.0	31	
	Delle Donne		2-2	72	14-26	.538	4-8	.500	14-14	1.000	1	6	7	2	3-0	1	2	7	46	23.0	32	
	Vandersloot		2-2	63	7-24	.292	2-7	.286	5-6	.833	1	7	8	13	7-0	2	3	4	21	10.5	13	
	Prince		2-2	67	6-30	.200	3-11	.273	5-6	.833	1	5	6	7	4-0	4	1	1	20	10.0	10	
0	Cash		2-2	66	4-12	.333	0-2	.000	4-4	1.000	1	8	9	8	4-0	3	2	1	12	6.0	8	
CHICAGO	Quigley		2-0	14	2-6	.333	0-2	.000	0-0	.000	0	2	2	1	0-0	1	1	0	4	2.0	4	
₽	Young		2-0	30	2-5	.400	0-0	.000	0-0	.000	0	1	1	2	5-0	2	2	0	4	2.0	4	
$\dot{\circ}$	Murphy		2-0	24	1-4	.250	1-3	.333	0-0	.000	1	1	2	3	1-0	2	1	0	3	1.5	3	
	Warley (TOT)	)	2-0	13	1-2	.500	0-0	.000	0-0	.000	2	- 1	3	0	0-0	0	2	1	2	1.0	2	
	Warley (CHI)		2-0	13	1-2	.500	0-0	.000	0-0	.000	2	1	3	0	0-0	0	2	1	2	1.0	2	
	Campbell		1-0	3	0-0	.000	0-0	.000	0-0	.000	0	0	0	0	0-0	0	0	0	0	0.0	0	
	SKY		2	425	55-136	.404	10-33	.303	40-44	.909	- 11	47	58	36	28-0	15	19	17	160	80.0	94	



# Connecticut Sun ———

Ownership: The Mohegan Tribe Chief Executive Officer/Governor: Mitchell Etess Vice President & General Manager: Christopher Sienko Head Coach: Anne Donovan Assistant Coaches: Jennifer Gillom, Catherine Proto Head Athletic Trainer: Jeremy Norman Strength & Conditioning Coach: Lisa White Media & Community Relations Manager: Bill Tavares Radio: www.connecticutsun.com (webcast) Home Court: Mohegan Sun Arena (9,318) Team Colors: White, Red, Blue, Yellow 2013 Season: 10-24; 6th in Eastern Conference 2013 Postseason: N/A All-Time Record (Founded): 276-216 (1999 — Orlando Miracle)

SCHEDULE

TABLE OF CONTENTS

2014 ROSTER

PLAYERS

Augustus

Brunson

Dantas

Liston

McCarville

L. Moore

M. Moore

Peters

A. Taylor Whalen

White

Wright

Additional Rights

ADMINISTRATION

MEDIA

2013 SEASON

2013 PLAYOFFS

**HISTORY** 

**RECORDS** 

**PLAYOFFS** 

**PRESEASON** 

### **OPPONENTS**

**WNBA** 

**COMMUNITY** 



# Eastern Conference

**Mohegan Sun Arena** 

One Mohegan Sun Boulevard Uncasville, CT 06382 (860) 862-4000 Fax: (860) 862-4010

### 2014 SEASON

May 18 @ MIN, 4:00 pm July 27 @ CON, 2:00 pm

### 2013 Lynx vs. Sun (2-0)



### **Series Facts**

Overall: 14-14 Home: 9-5 Road: 5-9 Current Streak: W2 Home: W1 Road: W2 Last Home Win: 06/01/13 (90-74)

Last Home Loss: 07/07/12 (80-86) Last Road Win: 08/22/13 (91-77) Last Road Loss: 08/16/11 (79-108)

Lynx Largest margin of victory: 23; 07/09/11, Minnesota, 90-67 Lynx High Point Total: 111; 08/03/10, Minnesota, 111-103 OT

Lynx Low Point Total: 49; 07/21/01, Orlando, 49-71

Sun largest margin of victory: 29; 08/16/11, Connecticut, 79-108 Sun High Point Total: 108; 08/16/11, Connecticut, 79-108 Sun Low Point Total: 52; 07/22/04, Connecticut, 52-68

(\*Includes results as Orlando Miracle)

	DATE SI	J. J	W/L		SCORE	P	YNX HIG	iH.	SUN HI	GH		ДТ	ΓENDA	NCE								
	06/01/13 MI		W		90-74		loore, 26		Charles/		22	9,2										
	08/22/13 CC	ONN	W	ç	91-77		runson, 2	4	Charles,	22		7,0										
	PLAYER		G-GS	MIN	FG-FGA	PCT	3FG-A	PCT	FT-FTA	PCT	0FF	DEF	REB	AST	PF-DQ	STL	TO	BLK	PTS	AVG	н	
	M. Moore		2-2	65	17-36	.472	2-6	.333	7-8	.875	3	9	12	10	6-0	2	1	0	43	21.5	26	
	Augustus		2-2	60	16-25	.640	3-5	.600	3-3	1.000	3	2	5	10	4-0	3	0	1	38	19.0	20	
	Brunson		2-2	53	17-23	.739	0-0	.000	2-3	.667	4	11	15	5	1-0	3	2	1	36	18.0	24	
A	Whalen		2-2	49	7-17	.412	0-0	.000	7-10	.700	1	5	6	9	4-0	2	3	0	21	10.5	12	
5	Wright		2-0	45	7-13	.538	2-2	1.000	2-4	.500	2	5	7	5	4-0	2	4	0	18	9.0	9	
S	Harris		1-0	20	3-5	.600	0-0	.000	0-0	.000	0	2	2	1	1-0	1	0	1	6	6.0	6	
3	McCarville		2-2	40	5-5	1.000	1-1	1.000	0-0	.000	3	3	6	5	1-0	4	2	3	11	5.5	11	
⋝	Peters		2-0	40	2-6	.333	0-0	.000	2-2	1.000	5	4	9	2	1-0	1	2	4	6	3.0	6	
	Rodgers		2-0	6	1-4	.250	0-2	.000	0-0	.000	1	1	2	0	0-0	2	1	0	2	1.0	2	
	Jarry		2-0	11	0-3	.000	0-1	.000	0-0	.000	0	0	0	0	2-0	0	1	0	0	0.0	0	
	L. Moore		2-0	12	0-3	.000	0-1	.000	0-0	.000	0	1	1	3	0-0	0	3	0	0	0.0	0	
	LYNX		2	400	75-140	.536	8-18	.444	23-30	.767	22	43	65	50	24-0	20	20	10	181	90.5	91	
	PLAYER		G-GS	MIN	FG-FGA	PCT	3FG-A	PCT	FT-FTA	PCT	0FF	DEF	REB	AST	PF-DQ	STL	TO	BLK	PTS	AVG	HI	
	Charles		2-2	64	21-44	.477	0-0	.000	2-2	1.000	10	12	22	1	2-0	1	2	0	44	22.0	22	
	Lawson		1-1	33	6-15	.400	5-10	.500	5-5	1.000	2	2	4	4	3-0	0	3	0	22	22.0	22	
	Montgomery		1-1	31	5-9	.556	4-6	.667	2-2	1.000	2	2	4	5	2-0	0	5	0	16	16.0	16	
	White		2-1	48	7-18	.389	1-3	.333	3-3	1.000	2	2	4	6	6-0	3	3	0	18	9.0	13	
_	Hightower		1-1	26	3-13	.231	1-2	.500	0-0	.000	0	2	2	4	3-0	0	1	1	7	7.0	7	
ECTICUI	Griffin		2-2	56	4-11	.364	0-2	.000	4-6	.667	5	5	10	3	5-0	1	2	0	12	6.0	6	
Ħ																						
بي	Walker		1-0	10	2-4	.500	1-2	.500	1-1	1.000	1	3	4	0	0-0	0	2	0	6	6.0	6	
-	Castro Marques		1-0	23	2-5	.400	0-3	.000	1-2	1.000 .500	1	3	0	0	0-0	0	2	0	5	5.0	5	
Ĭ	Castro Marques Faris		1-0 1-0	23 19	2-5 2-4	.400 .500	0-3 0-2	.000	1-2 0-0	1.000 .500 .000	2	0	0	3	0-0 1-0	0 1	3	0	5 4	5.0 4.0	5 4	
ONN	Castro Marques Faris Greene		1-0 1-0 2-2	23 19 46	2-5 2-4 3-12	.400 .500 .250	0-3 0-2 0-2	.000 .000	1-2 0-0 0-0	1.000 .500 .000 .000	2	0 1 3	0 3 5	-	0-0 1-0 3-0	0 1 0	3 1 3	0 0 0	5 4 6	5.0 4.0 3.0	5 4 6	
CONNE	Castro Marques Faris Greene Bass		1-0 1-0 2-2 2-0	23 19 46 24	2-5 2-4 3-12 1-1	.400 .500 .250 1.000	0-3 0-2 0-2 0-0	.000 .000 .000	1-2 0-0 0-0 3-4	1.000 .500 .000 .000 .750	2 2 0	0 1 3 3	0 3 5 3	3 1 2	0-0 1-0 3-0 2-0	0 1 0 1	3 1 3 2	0 0 0 0	5 4 6 5	5.0 4.0 3.0 2.5	5 4 6 5	
CONN	Castro Marques Faris Greene Bass Lacy		1-0 1-0 2-2 2-0 1-0	23 19 46 24 14	2-5 2-4 3-12 1-1 1-4	.400 .500 .250 1.000 .250	0-3 0-2 0-2 0-0 0-0	.000 .000 .000 .000	1-2 0-0 0-0 3-4 0-0	1.000 .500 .000 .000 .750	2 2 0 0	0 1 3 3 5	0 3 5 3 5	3 1 2 1 3	0-0 1-0 3-0 2-0 0-0	0 1 0 1 1	3 1 3	0 0 0 0 0	5 4 6 5 2	5.0 4.0 3.0 2.5 2.0	5 4 6	
CONN	Castro Marques Faris Greene Bass		1-0 1-0 2-2 2-0	23 19 46 24	2-5 2-4 3-12 1-1	.400 .500 .250 1.000	0-3 0-2 0-2 0-0	.000 .000 .000	1-2 0-0 0-0 3-4	1.000 .500 .000 .000 .750	2 2 0	0 1 3 3	0 3 5 3	3 1 2	0-0 1-0 3-0 2-0	0 1 0 1	3 1 3 2	0 0 0 0	5 4 6 5	5.0 4.0 3.0 2.5	5 4 6 5	



# **Indiana Fever**

Owner, Chairman and CEO: Herb Simon COO & General Manager: Kelly Krauskopf Head Coach: Lin Dunn Associate Head Coach: Stephanie White Assistant Coach Sylvia Crawley Head Athletic Trainer: Todd Champlin Strength Coach: Emily Novitsky Director of Media Relations: Kevin Messenger Television: Fox Sports Indiana Radio: 1070 The Fan Home Court: Bankers Life Fieldhouse (9,643) Team Colors: Red, Blue, Gold 2013 Season: 16-18; 4th in the Eastern Conference 2013 Postseason: Defeated Chicago in the Eastern Conference Semi-Finals (2-0); Lost to Atlanta in the Eastern Conference Finals (0-2); All-Time Record (Founded): 248-222 (2000)

SCHEDULE

TABLE OF CONTENTS

2014 ROSTER

PLAYERS

Augustus

Brunson

Dantas

Liston

McCarville

moodii mio

L. Moore

M. Moore

Peters

A. Taylor

Whalen

White Wright

Additional Rights

**ADMINISTRATION** 

MEDIA

2013 SEASON

2013 PLAYOFFS

**HISTORY** 

**RECORDS** 

**PLAYOFFS** 

**PRESEASON** 

### **OPPONENTS**

**WNBA** 

**COMMUNITY** 



### Eastern Conference Bankers Life Fieldhouse

125 S. Pennsylvania Street Indianapolis, IN 46204 (317) 917-2844 Fax: (317) 917-2799

### 2014 SEASON

June 22 @ MIN, 6:00 pm August 5 @ IND, 6:00 pm



### **Series Facts**

Overall: 14-12 Home: 7-6 Road: 7-6 Playoffs: 1-3

Current Streak: W5 Home: W2 Road: W6

Last Home Win: 08/24/13 (84-77) Last Home Loss: 06/26/11 (75-78) Last Road Win: 07/11/13 (69-62) Last Road Loss: 05/19/07 (64-83)

Lynx Largest margin of victory: 22; 06/07/09, Indiana, 96-74

Lynx High Point Total: 96; 06/07/09, Indiana, 96-74 Lynx Low Point Total: 51; 06/06/10, Minnesota, 51-89

Fever largest margin of victory: 38; 06/06/10, Minnesota, 89-51

Fever High Point Total: 91; 08/13/09, Minnesota, 91-81 Fever Low Point Total: 45; 07/19/05, Minnesota, 45-66

139 69.5 77

### 2013 Lynx vs. Fever (2-0)

**FEVER** 

2 400 50-124 .403 16-42 .381

	2013 Lyn	ıx vs. F	ever	(2-0)																		
	DATE	SITE	W/L		SCORE	Ľ	YNX HIG	Н	FEVER	HIGH		AT	TENDA	NCE								
	07/11/13	IND	W	6	69-62	W	halen, 23	}	Zellous,	14		10.	230									
	08/24/13	MIN	W	8	34-77	M	loore, 35		Catching			9,5	04									
							,		•	, - ,		-,-										
	PLAYER		G-GS	MIN	FG-FGA	PCT	3FG-A	PCT	FT-FTA	PCT	0FF	DEF	REB	AST	PF-DQ	STL	TO	BLK	PTS	AVG	н	
	M. Moore		2-2	74	18-33	.545	3-7	.429	5-7	.714	3	10	13	5	6-0	7	4	3	44	22.0	35	
	Augustus		1-1	35	8-10	.800	0-1	.000	1-1	1.000	1	1	2	2	2-0	0	2	0	17	17.0	17	
≦	Whalen		2-2	69	14-36	.389	0-0	.000	4-5	.800	1	13	14	9	5-0	2	6	0	32	16.0	23	
တ္တ	Wright		2-1	54	10-23	.435	0-1	.000	4-4	1.000	2	8	10	7	4-0	3	4	2	24	12.0	22	
Z	Brunson		2-2	72	8-14	.571	0-0	.000	2-4	.500	2	9	11	3	2-0	2	2	2	18	9.0	11	
MINNESOTA	McCarville		2-2	56	7-11	.636	2-3	.667	0-0	.000	3	4	7	7	3-0	2	0	0	16	8.0	12	
2	Jarry		2-0	11	1-1	1.000	0-0	.000	0-0	.000	1	0	1	0	2-0	0	2	0	2	1.0	2	
	Harris		1-0	4	0-0	.000	0-0	.000	0-0	.000	0	2	2	0	1-0	0	0	0	0	0.0	0	
	Peters		2-0	22	0-3	.000	0-0	.000	0-0	.000	0	3	3	0	2-0	0	1	2	0	0.0	0	
	Rodgers		1-0	4	0-0	.000	0-0	.000	0-0	.000	0	0	0	0	1-0	1	0	0	0	0.0	0	
	LYNX		2	400	66-131	.504	5-12	.417	16-21	.762	13	50	63	33	28-0	17	24	9	153	76.5	84	
	PLAYER		G-GS	MIN	FG-FGA	PCT	3FG-A	PCT	FT-FTA	PCT	0FF	DEF	REB	AST	PF-DQ	STL	TO	BLK	PTS	AVG	HI	
	Zellous		2-2	59	10-21	.476	5-10	.500	8-8	1.000	3	3	6	2	4-0	0	2	2	33	16.5	19	
	Catchings		2-2	69	10-24	.417	3-7	.429	8-9	.889	4	16	20	6	4-0	6	6	2	31	15.5	22	
	Larkins		2-2	67	8-14	.571	0-0	.000	1-1	1.000	5	4	9	4	7-0	1	5	1	17	8.5	11	
	January		2-2	63	7-21	.333	1-7	.143	1-1	1.000	1	2	3	11	7-0	1	4	2	16	8.0	9	
⋖	Phillips		1-0	27	3-12	.250	2-6	.333	0-0	.000	0	2	2	3	2-0	0	3	0	8	8.0	8	
ANA	Pohlen		1-0	11	2-3	.667	2-3	.667	0-0	.000	1	1	2	0	0-0	0	2	0	6	6.0	6	
9	Christmas		2-2	42	3-13	.231	2-7	.286	3-6	.500	4	4	8	2	2-0	4	3	0	11	5.5	9	
$\leq$	Clarendon		2-0	38	5-10	.500	1-2	.500	0-0	.000	0	1	1	5	5-0	1	- 1	0	- 11	5.5	11	
	Hassell		1-0	11	1-4	.250	0-0	.000	1-3	.333	0	3	3	0	2-0	0	1	0	3	3.0	3	
	Breland		1-0	8	1-2	.500	0-0	.000	0-0	.000	0	0	0	1	0-0	2	0	1	2	2.0	2	
	Goodlett		1-0	4	0-0	.000	0-0	.000	1-2	.500	0	0	0	0	1-0	0	1	0	- 1	1.0	1	

23-30

.767



# Los Angeles Sparks

Ownership: Eravin "Magic" Johnson and Mark R. Walter Executive Vice President/General Manager: Penny Toler Head Coach: Carol Ross Assistant Coaches: Gail Goestenkors, Gary Kloppenburg Head Athletic Trainer: Courtney Watson Director of Communications: Stacey Mitch Television: Time Warner Cable SportsNet Home Court: Staples Center (13,141) Team Colors: Purple, Teal, Yellow 2013 Season: 24-10; 2nd in Western Conference 2013 Postseason: Lost to Phoneix in Western Conference Conference Semi-Finals (2-1) All-Time Record (Founded): 342-218 (1997)

### Western Conference

### **Staples Center**

1111 S Figueroa Street, Suite 104 Los Angeles, CA 90017

### **Sparks Offices**

888 S Figuetoa Street, Suite 104 Los Angeles, CA 90017 (213) 929-1300 Fax: (213) 929-1325

### 2014 SEASON

June 8 @ LA, 2:30 pm June 17 @ LA, 9:30 pm July 8 @ MIN, 8:00 pm August 12 @ MIN, 7:00 pm

# **Nneka Ogwumike**

### **Series Facts**

Overall: 17-39 Home: 13-15 Road: 4-24 Playoffs: 3-2

Current Streak: L1 Home: W7 Road: L5 **Last Home Win:** 09/04/13 (83-74) Last Home Loss: 08/12/10 (77-78) Last Road Win: 08/07/11 (84-78) Last Road Loss: 09/12/13 (84-85)

Lynx Largest margin of victory: 43; 05/31/06, Minnesota, 114-71 Lynx High Point Total: 114; 05/31/06, Minnesota, 114-71 Lynx Low Point Total: 54; 08/18/99, Los Angeles, 54-72

Sparks largest margin of victory: 30; 07/02/13, Los Angeles, 66-69 **Sparks High Point Total:** 100; 07/08/01, Los Angeles, 100-95 (OT) Sparks Low Point Total: 58; (2x) MR: 06/16/07, Minnesota, 58-83

### 2013 Lvnx vs. Sparks (2-3)

DATE	SITE	W/L	SCORE
06/21/13	LA	L	59-87
06/28/13	MIN	W	88-64
07/02/13	LA	L	66-96
09/04/13	MIN	W	83-74
09/12/13	LA	L	84-85
	DATE 06/21/13 06/28/13 07/02/13 09/04/13 09/12/13	06/21/13 LA 06/28/13 MIN 07/02/13 LA 09/04/13 MIN	06/21/13 LA L 06/28/13 MIN W 07/02/13 LA L 09/04/13 MIN W

Abdi

**SPARKS** 

LYNX HIGH	SPARKS HIGH	ATTENDANCE
Wright, 14	Toliver, 19	6,490
Whalen, 20	Parker, 17	8,814
Whalen, 19	Parker, 27	7,856
Augustus, 23	Parker, 25	9,314
Augustus, 23	Ogwumike, 25	11,553

	07/02/13 09/04/13 09/12/13	LA MIN LA	L W L	8	66-96 33-74 34-85	W Aı	/halen, 19 ugustus, ugustus,	9 23	Parker, 2 Parker, 2 Ogwumi	27 25		7,8 9,3 11,	56									
	PLAYER		G-GS	MIN	FG-FGA	PCT	3FG-A	PCT	FT-FTA	PCT	0FF	DEF	REB	AST	PF-DQ	STL	TO	BLK	PTS	AVG	н	
	Augustus		5-5	142	34-74	.459	2-8	.250	11-14	.786	4	10	14	10	3-0	3	7	1	81	16.2	23	
	Whalen		5-5	127	24-47	.511	0-1	.000	15-19	.789	2	14	16	28	9-0	5	13	1	63	12.6	20	
⋖	M. Moore		5-5	136	22-53	.415	3-18	.167	11-13	.846	6	18	24	12	16-1	4	10	5	58	11.6	20	
SOTA	Brunson		5-5	134	15-38	.395	0-0	.000	14-18	.778	10	33	43	4	16-0	2	5	3	44	8.8	18	
ш.	Wright		5-0	116	17-37	.459	1-5	.200	7-13	.538	2	12	14	14	20-1	4	9	2	42	8.4	14	
를	Peters		5-0	92	12-27	.444	0-0	.000	6-6	1.000	14	16	30	5	8-0	1	4	5	30	6.0	14	
≥	McCarville		5-5	91	10-23	.435	1-2	.500	6-7	.857	5	14	19	10	11-0	5	6	2	27	5.4	12	
	Rodgers		3-0	46	5-16	.313	2-7	.286	0-1	.000	4	5	9	1	7-0	1	2	2	12	4.0	10	
	L. Moore		4-0	45	4-11	.364	1-2	.500	1-2	.500	0	5	5	7	1-0	1	3	0	10	2.5	5	
	Harris		4-0	48	3-12	.250	0-4	.000	2-4	.500	0	6	6	4	3-0	0	3	0	8	2.0	4	
	Jarry		4-0	23	1-4	.250	0-0	.000	3-4	.750	0	3	3	0	3-0	3	_ 1	2	5	1.3	5	
	LYNX		5	1000	147-342	.430	10-47	.213	76-101	.752	47	136	183	95	97-2	29	65	23	380	76.0	88	
	PLAYER		G-GS	MIN	FG-FGA	PCT	3FG-A	PCT	FT-FTA	PCT	0FF	DEF	REB	AST	PF-DQ	STL	TO	BLK	PTS	AVG	н	
	Parker		5-5	122	32-66	.485	3-7	.429	21-30	.700	10	35	45	18	6-0	5	4	10	88	17.6	27	
	Toliver		5-5	145	30-63	.476	12-20	.600	8-11	.727	2	9	11	21	13-0	5	9	0	80	16.0	19	
S	Ogwumike		5-5	126	31-52	.596		1.000	12-18	.667	16	23	39	10	13-0	6	9	6	75	15.0	25	
ᇜ	Lavender		5-0	86	15-33	.455	0-0	.000	13-14	.929	5	22	27	2	8-0	4	9	4	43	8.6	16	
9	Harding		5-5	139	14-44	.318	1-3	.333	9-16	.563	4	5	9	19	13-0	4	11	0	38	7.6	13	
¥	Coleman		5-0	90	6-19	.316	2-8	.250	6-7	.857	6	5	11	5	7-0	4	5	0	20	4.0	7	
S	Beard		5-5	111	8-27	.296	0-1	.000	2-2	1.000	3	8	11	9	10-0	1	5	1	18	3.6	10	
	Hoffman		5-0	57	8-18	.444	0-2	.000	0-0	.000	2	10	12	3	17-1	0	4	0	16	3.2	8	
	O'Hea		5-0	60	4-10	.400	3-6	.500	3-4	.750	4	6	10	3	4-0	2	4	0	14	2.8	5	
	Mathies		4-0	41	3-10	.300	1-2	.500	3-4	.750	0	2	2	3	5-0	0	1	0	10	2.5	7	

2-2 1.000

52 128

180

93

97-1

31

21 406 81.2 96

0-0 .000

5 1000 152-346 .439 23-50 .460 79-108 .731

# **PLAYERS**

**SCHEDULE** 

2014 ROSTER

TABLE OF CONTENTS

Augustus

Brunson

**Dantas** 

Liston

McCarville

L. Moore

M. Moore

Peters

A. Taylor

Whalen

White Wright

**Additional Rights** 

ADMINISTRATION

**MEDIA** 

2013 SEASON

2013 PLAYOFFS

**HISTORY** 

**RECORDS** 

**PLAYOFFS** 

**PRESEASON** 

**OPPONENTS** 

**WNBA** 



# New York Liberty -

Ownership: The Madison Square Garden Company Executive Chairman: James Dolan President/Chief Executive Officer: Tad Smith President/Chief Executive Officer: Hank Ratner President, MSG: Dave Howard Head Coach & General Manager: Bill Laimbeer Assistant Coaches: Katie Smith, Barbara Farris Head Athletic Trainer: Laura Ramus Vice President, Public Relations, MSG Sports: Stacey Escudero Manager, Communications: Hasim Phillips Television: MSG Network Home Court: Prudential Center (18,500) Team Colors: Blue, Seafoam Green, Orange, Black 2013 Season: 11-23; 4th in Eastern Conference 2013 Postseason: N/A All-Time Record (Founded): 290-270 (1997)

**SCHEDULE** 

TABLE OF CONTENTS

2014 ROSTER

**PLAYERS** 

Augustus

Brunson

Dantas Liston

McCarville

L. Moore

M. Moore

Peters

A. Taylor Whalen

White Wright

**Additional Rights** 

**ADMINISTRATION** 

**MEDIA** 

2013 SEASON

2013 PLAYOFFS

**HISTORY** 

**RECORDS** 

**PLAYOFFS** 

**PRESEASON** 

### **OPPONENTS**

**WNBA** 

**COMMUNITY** 



### **Eastern Conference**

### **Prudential Center**

165 Mulberry Street Newark, N.J. 07102 (212) 564-9622 Fax: (212) 465-6250

### 2014 SEASON

May 24 @ MIN, 7:00 pm July 6 @ NY, 1:00 pm

### 2013 Lynx vs. Liberty (2-0)

DATE	SITE	W/L	SCORE	LYNX HI
8/18/13	MIN	W	88-57	Moore, 28
8/27/13	NY	W	73-47	Whalen, 1

IVNX HIGH

**LIBERTY HIGH** Smith. Montgomery. 11

**ATTENDANCE** 9.004

# **Series Facts**

**Overall: 13-14 Home: 5-9 Road: 8-5** Current Streak: W5 Home: W2 Road: W4 **Last Home Win:** 08/18/13 (88-57)

Last Home Loss: 09/02/11 (62-78) **Last Road Win:** 08/27/13 (73-47) **Last Road Loss:** 08/23/09 (67-80)

Lynx Largest margin of victory: 32; 06/21/12, Minnesota, 102-70 **Lynx High Point Total:** 102; 06/21/12, Minnesota, 102-70 Lynx Low Point Total: 47; 07/24/05, Minnesota, 47-59

Liberty largest margin of victory: 16; 09/02/11, Minnesota, 62-78 Liberty High Point Total: 93; 06/24/06, Minnesota, 93-83 Liberty Low Point Total: 47; 08/27/13, New York, 47-73

	08/27/13 NY	W	7	73-47		/halen, 18	3	Pondext			5,9	97									
	PLAYER	G-GS	MIN	FG-FGA	PCT	3FG-A	PCT	FT-FTA	PCT	0FF	DEF	REB	AST	PF-DQ	STL	T0	BLK	PTS	AVG	н	
	M. Moore	2-2	69	15-28	.536	7-13	.538	2-2	1.000	4	11	15	4	4-0	3	4	3	39	19.5	28	
	Whalen	2-2	63	12-18	.667	0-0	.000	1-2	.500	0	10	10	9	2-0	0	3	0	25	12.5	18	
	Augustus	2-2	57	9-27	.333	2-4	.500	1-1	1.000	2	11	13	9	3-0	1	0	2	21	10.5	12	
⋖	Wright	1-0	18	3-8	.375	0-1	.000	4-4	1.000	1	1	2	2	1-0	0	3	1	10	10.0	10	
్ద	McCarville	2-2	55	8-17	.471	1-2	.500	2-2	1.000	0	5	5	4	3-0	2	3	3	19	9.5	12	
蹈	Brunson	2-2	46	5-12	.417	0-0	.000	3-5	.600	3	13	16	3	4-0	1	5	1	13	6.5	8	
MINNESOTA	Peters	2-0	39	5-18	.278	0-0	.000	3-5	.600	2	12	14	1	6-0	2	1	1	13	6.5	8	
≥	Jarry	2-0	24	4-7	.571	3-5	.600	0-0	.000	1	2	3	2	5-0	0	1	0	11	5.5	11	
	Harris	2-0	6	2-3	.667	0-0	.000	0-0	.000	2	0	2	0	1-0	0	0	0	4	2.0	2	
	L. Moore	2-0	8	1-1	1.000	1-1		0-0	.000	0	2	2	3	0-0	0	1	0	3	1.5	3	
	Rodgers	2-0	14	1-2	.500	1-2	.500	0-0	.000	1	1	2	3	3-0	1	1	0	3	1.5	3	
	LYNX	2	400	65-141	.461	15-28	.536	16-21	.762	16	68	84	40	32-0	10	24	11	161	80.5	88	
	PLAYER	G-GS	MIN	FG-FGA	PCT	3FG-A	PCT	FT-FTA	PCT	0FF	DEF	REB	AST	PF-DQ	STL	T0	BLK	PTS	AVG	н	
	Pondexter	1-1	34	5-17	.294	2-5	.400	1-4	.250	0	6	6	2	3-0	1	0	1	13	13.0	13	
	Pierson	2-2	58		.292	0-2	.000	6-7		2	4	6		5-0	0	6	0		10.0	12	
	Pierson Montgomery	2-2 2-0	58 47	7-24 5-19	.292 .263	0-2 3-6	.000 .500		.857	2	-		4		0	6 2	0	20 13	10.0 6.5	12 11	
	Pierson Montgomery Milton-Jones (TOT)			7-24				6-7	.857	2	4	6	4	5-0		6 2 8	-	20			
~	Montgomery	2-0	47	7-24 5-19	.263	3-6	.500	6-7 0-0	.857 .000	2	4	6 9	4 3	5-0 3-0	0	2	0	20 13	6.5	11	
)RK	Montgomery Milton-Jones (TOT)	2-0 4-3	47 91	7-24 5-19 9-34	.263 .265	3-6 0-4	.500 .000	6-7 0-0 5-8	.857 .000 .625	2 3 9	4 6 16	6 9 25	4 3 8	5-0 3-0 8-0	0	2	0	20 13 23	6.5 5.8	11 9	
YOR	Montgomery Milton-Jones (TOT) Milton-Jones (NY)	2-0 4-3 2-1	47 91 50	7-24 5-19 9-34 5-18	.263 .265 .278	3-6 0-4 0-3	.500 .000 .000	6-7 0-0 5-8 5-7	.857 .000 .625 .714	2 3 9 3	4 6 16 12	6 9 25 15	4 3 8	5-0 3-0 8-0 6-0	0 4 1	2	0 3 0	20 13 23 15	6.5 5.8 7.5	11 9 9	
YOR	Montgomery Milton-Jones (TOT) Milton-Jones (NY) Braxton	2-0 4-3 2-1 2-2	47 91 50 36	7-24 5-19 9-34 5-18 5-15	.263 .265 .278 .333	3-6 0-4 0-3 0-0	.500 .000 .000 .000	6-7 0-0 5-8 5-7 1-1	.857 .000 .625 .714 1.000	2 3 9 3 4	4 6 16 12 6	6 9 25 15	4 3 8 6 1	5-0 3-0 8-0 6-0 4-0	0 4 1 0	2 8 5 4	0 3 0 0	20 13 23 15 11	6.5 5.8 7.5 5.5	11 9 9 6	
NEW YORK	Montgomery Milton-Jones (TOT) Milton-Jones (NY) Braxton K. Smith	2-0 4-3 2-1 2-2 2-2	47 91 50 36 53	7-24 5-19 9-34 5-18 5-15 5-11	.263 .265 .278 .333 .455	3-6 0-4 0-3 0-0 1-3	.500 .000 .000 .000 .333	6-7 0-0 5-8 5-7 1-1 0-0	.857 .000 .625 .714 1.000 .000	2 3 9 3 4	4 6 16 12 6 5	6 9 25 15 10 5	4 3 8 6 1	5-0 3-0 8-0 6-0 4-0 1-0	0 4 1 0 4	2 8 5 4 0	0 3 0 0	20 13 23 15 11	6.5 5.8 7.5 5.5 5.5	11 9 9 6 11	
EW YORI	Montgomery Milton-Jones (TOT) Milton-Jones (NY) Braxton K. Smith Williams	2-0 4-3 2-1 2-2 2-2 2-2	47 91 50 36 53 41	7-24 5-19 9-34 5-18 5-15 5-11	.263 .265 .278 .333 .455 .333	3-6 0-4 0-3 0-0 1-3 0-0	.500 .000 .000 .000 .333 .000	6-7 0-0 5-8 5-7 1-1 0-0 3-4	.857 .000 .625 .714 1.000 .000	2 3 9 3 4 0	4 6 16 12 6 5 7	6 9 25 15 10 5 8	4 3 8 6 1 4	5-0 3-0 8-0 6-0 4-0 1-0 2-0	0 4 1 0 4	2 8 5 4 0	0 3 0 0	20 13 23 15 11 11	6.5 5.8 7.5 5.5 5.5 4.5	11 9 9 6 11 6	
EW YORI	Montgomery Milton-Jones (TOT) Milton-Jones (NY) Braxton K. Smith Williams Mitchell	2-0 4-3 2-1 2-2 2-2 2-2 2-0	47 91 50 36 53 41 34	7-24 5-19 9-34 5-18 5-15 5-11 3-9 1-9	.263 .265 .278 .333 .455 .333 .111	3-6 0-4 0-3 0-0 1-3 0-0 1-7	.500 .000 .000 .000 .333 .000 .143	6-7 0-0 5-8 5-7 1-1 0-0 3-4 3-5	.857 .000 .625 .714 1.000 .000 .750 .600	2 3 9 3 4 0 1 2	4 6 16 12 6 5 7	6 9 25 15 10 5 8	4 3 8 6 1 4 1	5-0 3-0 8-0 6-0 4-0 1-0 2-0 2-0	0 4 1 0 4 4	2 8 5 4 0	0 3 0 0 0	20 13 23 15 11 11 9	6.5 5.8 7.5 5.5 5.5 4.5 3.0	11 9 9 6 11 6	
EW YORI	Montgomery Milton-Jones (TOT) Milton-Jones (NY) Braxton K. Smith Williams Mitchell Bone Young Prahalis (TOT)	2-0 4-3 2-1 2-2 2-2 2-2 2-0 2-0	47 91 50 36 53 41 34 34 13	7-24 5-19 9-34 5-18 5-15 5-11 3-9 1-9 1-11 1-3 0-2	.263 .265 .278 .333 .455 .333 .111 .091 .333	3-6 0-4 0-3 0-0 1-3 0-0 1-7 0-1 0-0	.500 .000 .000 .000 .333 .000 .143 .000	6-7 0-0 5-8 5-7 1-1 0-0 3-4 3-5 2-4 0-0 2-2	.857 .000 .625 .714 1.000 .000 .750 .600 .500	2 3 9 3 4 0 1 2 4 0	4 6 16 12 6 5 7 2 6 0	6 9 25 15 10 5 8 4 10 0	4 3 8 6 1 4 1 2 1 0 6	5-0 3-0 8-0 6-0 4-0 1-0 2-0 2-0 3-0 4-0 6-0	0 4 1 0 4 4 1 0 1	2 8 5 4 0 3 1 2 3	0 3 0 0 0 0	20 13 23 15 11 11 9 6 4 2	6.5 5.8 7.5 5.5 5.5 4.5 3.0 2.0 1.0 0.7	11 9 9 6 11 6 6 3 2	
EW YORI	Montgomery Milton-Jones (TOT) Milton-Jones (NY) Braxton K. Smith Williams Mitchell Bone Young	2-0 4-3 2-1 2-2 2-2 2-2 2-0 2-0 2-0	47 91 50 36 53 41 34 34	7-24 5-19 9-34 5-18 5-15 5-11 3-9 1-9 1-11	.263 .265 .278 .333 .455 .333 .111 .091	3-6 0-4 0-3 0-0 1-3 0-0 1-7 0-1	.500 .000 .000 .000 .333 .000 .143 .000	6-7 0-0 5-8 5-7 1-1 0-0 3-4 3-5 2-4	.857 .000 .625 .714 1.000 .000 .750 .600 .500	2 3 9 3 4 0 1 2 4 0	4 6 16 12 6 5 7 2	6 9 25 15 10 5 8 4	4 3 8 6 1 4 1 2 1	5-0 3-0 8-0 6-0 4-0 1-0 2-0 2-0 3-0 4-0	0 4 1 0 4 4 1 0	2 8 5 4 0 3 1 2 3	0 3 0 0 0 0	20 13 23 15 11 11 9 6 4 2	6.5 5.8 7.5 5.5 5.5 4.5 3.0 2.0 1.0	11 9 9 6 11 6 6 3 2	



# **Phoenix Mercury -**

Managing Partner: Robert Sarver President: Jason Rowley Vice President: Ann Meyers Drysdale Head Coach: Sandy Brondello Assistant Coach: Julie Hairgrove,
Anthony Hairgrove Director of Basketball Operations: Eric Hallman Head Athletic Trainer: Tamara Poole Vice President, Operations Vince Kozar

Television: Fox Sports Arizona Home Court: US Airways Center (10,200) Team Colors: Orange, Purple, Gray 2013 Season: 19-15; 3rd in Western Conference 2013 Postseason: Lost to Minnesota in Western Conference Finals (0-2); Defeated Los Angeles in Western Conference Semi-Finals (2-1) All-Time Record (Founded): 275-285 (1997)



### Western Conference U.S. Airways Arena

201 E. Jefferson Street Phoenix, AZ 85004 (602) 514-8333 Fax: (602) 379-7540

### 2014 SEASON

June 15 @ MIN, 12:00 pm June 18 @ PHO, 9:00 pm July 31 @ MIN, 7:00 pm August 9 @ PHO, 9:00 pm

### 2013 Lynx vs. Mercury (5-0)

DATE	SITE	W/L	SCORE
06/06/13	MN	W	99-79
06/19/13	PH0	W	80-69
07/07/13	MIN	W	91-59
07/21/13	PH0	W	82-77
07/24/13	MIN	W	81-69

4-0

3-0 21

2-7 .286

0-2 .000

5 1000 127-324 .392

0-0 .000

0-1 .000

22-94 .234

Kizer

Prahalis

MERCURY



# LYNX HIGH MERCURY HIGH ATTENDANCE Moore, 22 Taurasi, 21 8,511 Moore, 26 Taurasi, 28 8,464 Moore, 23 Dupree, 12 9,104 Augustus, Whalen, 15 Taurasi, 269,806 Whalen 18 Dupree 17 6,404

### Series Facts

Overall: 30-27 Home: 18-10 Road: 12-17 Playoffs: 4-0

Current Streak: W10 Home: W6 Road: W5

Last Home Win: 07/24/13 (81-69) Last Home Loss: 07/13/11 (105-112) Last Road Win: 07/21/13 (82-77) Last Road Loss: 08/09/11 (80-85)

Lynx Largest margin of victory: 32; 07/07/13, Minnesota, 91-59 Lynx High Point Total: 124; 07/24/10, Minnesota, 124-127 20T

Lynx Low Point Total: 45; 07/29/02, Phoenix, 45-57

Mercury largest margin of victory: 33; 07/29/99, Phoenix, 79-46
Mercury High Point Total: 127; 07/24/10, Minnesota, 127-124 20T

Mercury Low Point Total: 47; 07/03/99, Minnesota, 47-56

Whalen, 18 Dupree, 17 6,404 PLAYER G-GS MIN FG-FGA PCT 3FG-A PCT FT-FTA 0FF DEF REB AST PF-D0 STL TO BLK PTS AVG н M. Moore 5-5 144 33-72 .458 10-24 .417 19-21 .905 11 24 35 20 15-0 6 3 5 95 19.0 26 Augustus 5-5 131 35-59 .593 2-11 .182 3-4 .750 2 10 12 13 5-0 4 7 2 75 15.0 19 Whalen 5-5 143 24-56 .429 0-2 .000 20-25 .800 3 21 24 27 9-0 3 68 13.6 18 11 5-0 20-45 .444 1-9 .111 .737 5 11 10-0 3 55 17 Wright 114 14-19 6 7 11.0 **MINNESOTA** McCarville 5-5 120 15-31 .484 1-3 .333 12-14 .857 6 15 21 17 43 8.6 11 Brunson 5-5 134 16-43 .372 0-0 .000 7-13 .538 18 27 45 7-0 10 39 7.8 18 Harris 4-0 45 6-18 .333 2-5 .400 7-10 .700 0 9 9 3 5-0 2 21 5.3 18 Peters 5-0 87 9-27 .333 0-0 .000 .800 13 17 30 8 10-0 7 22 7 4-5 4 4.4 Rodgers 4-0 41 4-9 .444 0-4.000 2-4 .500 1 8 9 2 10-0 2 4 10 2.5 4 Jarry 4-0 28 1-2 .500 1-1 1.000 0-0 .000 2 3 3 1-0 0 0 3 8.0 3 L. Moore 3-0 13 0-5 .000 0-5 .000 2-2 1.000 0 0 0 2 1-0 1 0 2 0.7 2 LYNX 5 1000 163-367 .444 17-64 .266 90-117 .769 61 138 199 108 81-0 45 46 23 **PLAYER** G-GS FG-FGA PCT 3FG-A PCT PCT 0FF DEF REB AST PF-DQ T0 BLK НІ MIN FT-FTA STL PTS AVG Taurasi 4-4 118 26-60 .433 9-32 .281 18-21 .857 13 14 18 13-0 1 15 0 79 19.8 28 1 21 23 Bonner 5-5 159 17-63 .270 6-28 .214 27-29 .931 7 28 13 6-0 3 11 0 67 13.4 22 .490 .000 1.000 7 15 13-0 3 2 57 17 Dupree 5-5 152 24-49 0-0 9-9 5 5 11.4 23 Griner 3-3 75 13-27 .481 0-0 .000 8-10 .800 7 16 2 6-0 4 34 11.3 16 **James** 2-0 32 6-11 .545 0-1 .000 1-2 .500 3 3-0 0 13 6.5 9 14-35 .400 3-11 .273 .500 17 6 2 32 10 Gilbreath 5-4 133 1-2 1 16 10-0 5 6.4 Houston 110 13-41 .317 2-15 .133 3-4 .750 3 11 17-1 3 11 3 31 13 5-2 8 6.2 0-0 Taylor 1-0 11 2-5 .400 1-2 .500 0-0 .000 0 2 2 0 0 5 5.0 -5 93 .583 0-0 .750 6 25 Thomas 5-1 7-12 .000 3-4 31 11-0 3.4 .250 .750 Hornbuckle 4-1 53 3-12 1-4 .250 3-4 6 8-0 2 0 10 2.5

2-3

2-2 1.000

77-90

.667

.856 38 133 171

0

12

6

67

11-0

6-0

104-1

0

19

78

0 6 1.5

16

2 0.7 2

353 70.6 79

### 2014 ROSTER PLAYERS

**SCHEDULE** 

TABLE OF CONTENTS

Augustus

Brunson

Dantas

Liston

McCarville

L. Moore

M. Moore

Peters

A. Taylor Whalen

> White Wright

Additional Rights

ADMINISTRATION

MEDIA

2013 SEASON

2013 PLAYOFFS

HISTORY

RECORDS

**PLAYOFFS** 

**PRESEASON** 

### **OPPONENTS**

**WNBA** 



# San Antonio Stars

Ownership: Spurs Sports & Entertainment Chairman & CEO: Peter Holt General Manager & Head Coach: Dan Hughes Assistant Coaches: Vickie Johnson, James Wade Athletic Trainer: LaTonya Holley Public Relations Manager: Preseton Petri Television: FOXSports Southwest Radio: Ticket 760A AM Home Court: AT&T Center (9,888) Team Colors: Silver and Black 2013 Season: 12-22; 5th place in Western Conference 2013 Postseason: N/A All-Time Record (Founded): 92-112 (2008)

SCHEDULE

TABLE OF CONTENTS

2014 ROSTER

**PLAYERS** 

Augustus

Brunson

**Dantas** 

Liston

McCarville

L. Moore

M. Moore

Peters

A. Taylor

Whalen

White Wright

**Additional Rights** 

**ADMINISTRATION** 

**MEDIA** 

2013 SEASON

2013 PLAYOFFS

**HISTORY** 

**RECORDS** 

**PLAYOFFS** 

**PRESEASON** 

### **OPPONENTS**

**WNBA** 

**COMMUNITY** 



### Western Conference

**AT&T Center** 

One AT&T (210) 444-5000 Fax: (210) 444-5699

### 2014 SEASON

June 11 @ MIN, 7:00 pm July 19 @ SA, 7:00 pm August 2 @ MIN, 7:00 pm August 6 @ SA, 7:00 pm

### 2013 Lynx vs. Stars (4-0) SITE

MIN

DATE

06/11/13

07/10/12

Rodgers

L. Moore

Milton-Jones

Alexander

Kraayeveld

SILVER STARS

Jarry

**ANTONIO** 

	07/19/13	SAN	VV		3/-/1	
	08/02/13	MIN	W	8	35-63	
	08/06/13	SAN	W	ć	93-80	
	PLAYER		G-GS	MIN	FG-FGA	PCT
	M. Moore		4-4	125	28-48	.583
	Whalen		4-4	121	28-53	.528
_	Augustus		4-4	108	25-42	.595
=	Brunson		4-4	118	18-40	.450
S	Wright		4-0	81	13-26	.500
ξ	Peters		4-0	82	13-23	.565
MINNESOTA	McCarville		4-4	63	8-17	.471
	Harris		4-0	51	4-11	364

4-0 25

4-0 8

3-0

2-2 42

4-0 39

3-0

W/L

W

**SCORE** 

87-72

LYNX 142-275 .5 800 **PLAYER** G-GS MIN FG-FGA Adams 4-3 103 24-47 .5 18-57 .3 4-4 116

4 800 108-279

19

4-10

1-2

0-3

Perkins Johnson 4-2 104 17-50 Robinson 14-32 127 Christon 4-1 78 10-31 .32 Appel 4-4 104 9-15 .60 Whyte 4-0 54 8-19 .42

.387 26-79 .329 44-60 .733 43 81 124

4-16

3-7

1-5



### **Series Facts**

Overall: 37-20 Home: 24-5 Road: 13-15 Playoffs: 2-1

Current Streak: W4 Home: W7 Road: W2 Last Home Win: 08/02/13 (85-63)

Last Home Loss: 07/22/10 (72-74) **Last Road Win:** 08/06/13 (93-80) **Last Road Loss:** 09/23/12 (84-99)

Lynx Largest margin of victory: 27; 07/25/03, Minnesota, 81-54 Lynx High Point Total: 96; 08/28/12, Minnesota, 90-78

Lynx Low Point Total: 44; 05/26/04, San Antonio, 44-56 Stars largest margin of victory: 31; 07/05/02, Utah, 87-56 Stars High Point Total: 99; 09/23/12, San Antonio, 84-99 **Stars Low Point Total:** 47; 06/03/04, Minnesota, 47-55

(\*Includes results as Utah Starzz)

W W A	LYNX HIGH Whalen, 23 Whalen, 21 Augustus, 18 Moore, 26 PCT 3FG-A PCT 583 9-19 474			STARS n, 12 ayers, 13 , 15 31		7,9 7,1 8,7 5,3	05 33	NCE							
PCT	3FG-A	PCT	FT-FTA	PCT	OFF	DEF	REB	AST	PF-DO	STL	TO	BLK	PTS	AVG	н
.583	9-19	474	10-11	.909	7	26	33	14	11-0	6	9	3	75	18.8	26
.528	0-0	.000	11-12	.917	4	13	17	31	6-0	6	8	0	67	16.8	23
.595	3-8	.375	8-8	1.000	4	12	16	6	2-0	3	10	2	61	15.3	21
.450	0-0	.000	2-4	.500	8	25	33	6	10-0	6	5	5	38	9.5	20
.500	2-4	.500	6-6	1.000	2	15	17	12	11-0	5	4	0	34	8.5	16
.565	0-0	.000	3-3	1.000	3	10	13	4	7-0	2	4	7	29	7.3	13
.471	0-1	.000	4-4	1.000	6	8	14	8	2-0	2	3	1	20	5.0	10
.364	0-2	.000	6-7	.857	0	6	6	3	5-0	1	1	2	14	3.5	7
.400	3-6	.500	0-0	.000	0	4	4	2	2-0	2	1	1	11	2.8	9
.500	0-0	.000	0-0	.000	0	0	0	2	0-0	0	0	0	2	0.5	2
.000	0-0	.000	1-2	.500	1	1	2	2	3-0	1	3	0	1	0.3	1
.516	17-40	.425	51-57	.895	35	120	155	90	59-0	34	48	21	352	88.0	93
PCT	3FG-A	PCT	FT-FTA	PCT	0FF	DEF	REB	AST	PF-DQ	STL	TO	BLK	PTS	AVG	HI
.511	7-17	.412	6-13	.462	7	9	16	6	13-0	3	9	2	61	15.3	31
.316	4-17	.235	7-8	.875	4	10	14	6	2-0	8	8	1	47	11.8	18
.340	3-13	.231	4-5	.800	5	8	13	11	4-0	1	7	1	41	10.3	16
.438	0-0	.000	6-9	.667	5	11	16	27	7-0	3	12	0	34	8.5	12
.323	8-17	.471	3-3	1.000	1	2	3	1	5-0	2	3	2	31	7.8	15
.600	0-0	.000	9-10	.900	9	18	27	7	10-0	1	3	2	27	6.8	9
.421	4-11	.364	6-6	1.000	2	5	7	6	3-0	6	3	0	26	6.5	11
.250	0-1	.000	0-1	.000	6	4	10	2	2-0	3	3	3	8	4.0	8
.429	0-0	.000	1-2	.500	3	6	9	1	5-0	0	4	2	7	1.8	4
.200	0-3	.000	2-3	.667	1	8	9	2	3-0	0	- 1	2	4	1.3	4

54-0

27

15 286 71.5 80



2014 ROSTER

**PLAYERS** 

Augustus

Brunson

**Dantas** 

Liston

McCarville

L. Moore

M. Moore

Peters

A. Taylor

Whalen White Wright

**Additional Rights** 

**MEDIA** 

**ADMINISTRATION** 

TABLE OF CONTENTS

# Seattle Storm

Ownership: Force 10 Hoops LLC Chairperson: Dawn Trudeau President & CEO: Karen Bryant Head Coach/GM: Brian Agler Assistant Coaches: Shaquala Williams Head Athletic Trainer: Tom Spencer Media Relations: Kimberly Veale Television: KONG Radio: KPTK AM 1090 Home Court: KeyArena (9,686) Team Colors: Storm Green, Storm Gold, Storm Red, Storm Bronze 2013 Season: 17-17; 4th in Western Conference 2013 Postseason: Lost to Minnesota in the Western Conference Semi-Finals (2-0) All-Time Record (Founded): 247-220 (2000)



### Western Conference KeyArena

305 Harrison Street, Seattle, WA 98109 **Storm Offices** 

3421 Thorndyke Ave W, Seattle, WA 98119 (206) 217-9622 Fax: (206) 281-5817

### 2014 SEASON

June 6 @ SEA, 9:00 pm June 27 @ SEA, 9:00 pm June 29 @ MIN, 6:00 pm July 13 @ MIN, 2:00pm

### 2013 Lynx vs. Storm (4-0)

DI AVER		G_GS	MIN EG-EG
09/10/13	SEA	W	73-60
09/07/13	SEA	W	75-60
08/31/13	MIN	W	97-74
08/04/13	MIN	W	90-72
DATE	SITE	W/L	. SCORE



### **Series Facts**

Overall: 25-25 Home: 17-8 Road: 8-17 Playoffs: 4-3

Current Streak: W5 Home: W7 Road: W3 **Last Home Win:** 08/31/13 (97-74) Last Home Loss: 07/17/10 (71-73) **Last Road Win:** 09/10/13 (73-60) **Last Road Loss:** 06/17/12 (62-65)

Lynx Largest margin of victory: 25; 07/29/11, Minnesota, 92-67 Lynx High Point Total: 97; 08/31/13, Minnesota, 97-74 Lynx Low Point Total: 55; (2x) MR: 06/24/11, Seattle, 55-65 Storm largest margin of victory: 28; 06/19/09, Seattle, 62--90 **Storm High Point Total:** 96; (2x) MR: 09/06/08, Seattle, 88-96 Storm Low Point Total: 51; 08/10/01, Seattle, 65-51

19.3 30 15.8 22

9.8 19

18

	08/31/13	MIN	W		97-74		loore, 30	0	Thomps			9,1									
	09/07/13	SEA	W		75-60		runson, 1		Wright,			8,1									
	09/10/13	SEA	W		73-60	N	loore, 20		Wright,	14		5,4	86								
	PLAYER		G-GS	MIN	FG-FGA	PCT	3FG-A	PCT	FT-FTA	PCT	0FF	DEF	REB	AST	PF-DQ	STL	TO	BLK	PTS	AVG	
	M. Moore		4-4	120	31-51	.608	8-14	.571	7-8	.875	11	7	18	11	8-0	10	3	5	77	19.3	
	Whalen		4-4	104	29-49	.592	0-1	.000	5-6	.833	2	18	20	20	6-0	1	6	0	63	15.8	
	Augustus		4-4	108	21-43	.488	2-6	.333	12-13	.923	2	9	11	7	1-0	1	3	2	56	14.0	
	Brunson		4-4	106	15-33	.455	0-0	.000	9-13	.692	11	17	28	7	8-0	7	3	2	39	9.8	
Š	Wright		4-0	85	13-30	.433	1-6	.167	10-12	.833	3	11	14	8	9-0	7	6	1	37	9.3	
Ž	Jarry		3-0	40	6-8	.750	1-2	.500	3-3	1.000	0	1	1	3	5-0	1	2	1	16	5.3	
	Peters		4-0	82	8-16	.500	0-0	.000	1-2	.500	7	18	25	6	12-0	5	6	3	17	4.3	
-	McCarville		4-4	87	6-21	.286	0-0	.000	4-4	1.000	3	15	18	17	10-0	3	7	2	16	4.0	

**STORM HIGH** 

Stricklen, 24

**ATTENDANCE** 9.032

	<b>℧</b> Wrig	ht 4-0	85	13-30	.433	1-6	.167	10-12	.833	3	11	14	8	9-0	7	6	1	37	9.3	14
2013 SEASON	<b>J</b> arr		40	6-8	.750	1-2	.500	3-3	1.000	0	1	1	3	5-0	1	2	1	16	5.3	14
2013 PLAYOFFS	<b>≧</b> Pete		82	8-16	.500	0-0	.000	1-2	.500	7	18	25	6	12-0	5	6	3	17	4.3	6
2013 I*L/AYOFFS	≥ McC	arville 4-4	87	6-21	.286	0-0	.000	4-4	1.000	3	15	18	17	10-0	3	7	2	16	4.0	6
HISTORY	Harr		25	4-9	.444	0-0	.000	0-0	.000	3	1	4	2	0-0	0	2	0	8	2.0	6
		oore 4-0	26	1-6	.167		.333	0-0	.000	0	1	1	6	2-0	1	4	0	3	8.0	3
RECORDS	Rode		15	1-4	.250	1-2	.500	0-0	.000	0	1	1	1	1-0	1	0	0	3	0.8	3
PLAYOFFS	LYN	X 4	800	135-270	.500	14-34	.412	51-61	.836	42	99	141	88	62-0	37	44	16	335	83.8	97
DDECE A CON-	PLA	YER G-GS	MIN	FG-FGA	PCT	3FG-A	PCT	FT-FTA	PCT	0FF	DEF	REB	AST	PF-DQ	STL	TO	BLK	PTS	AVG	HI
PRESEASON	Wrig	ht 4-4	129	19-47	.404	0-4	.000	17-18	.944	5	13	18	24	8-0	4	9	0	55	13.8	22
OPPONENTS	Thor	mpson 4-4	101	16-39	.410	6-17	.353	5-6	.833	2	10	12	4	5-0	3	4	3	43	10.8	18
OIT OITEITIS	Stric	klen 4-4	112	18-45	.400	5-20	.250	1-1	1.000	3	6	9	8	8-0	2	7	2	42	10.5	24
WNBA	Johr	nson 3-3	71	8-21	.381	3-9	.333	6-7	.857	0	7	7	8	4-0	2	7	0	25	8.3	16
COMMUNITY	≨ Little	e 4-4	102	7-21	.333	1-5	.200	13-18	.722	4	7	11	4	10-0	6	10	2	28	7.0	10
COMMUNITY	<b>≦</b> Quin	ın 4-1	100	8-23	.348	3-10	.300	4-5	.800	3	15	18	9	4-0	1	6	0	23	5.8	8
	<b>⋛</b> Clari	k 4-0	67	7-14	.500	4-9	.444	3-4	.750	7	7	14	1	3-0	2	6	1	21	5.3	9
	- Haw	kins 4-0	64	9-19	.474	0-6	.000	0-0	.000	3	4	7	1	14-1	1	4	0	18	4.5	8
	Robi	nson 4-0	43	4-9	.444		.000	3-4	.750	1	6	7	1	6-0	0	6	2	11	2.8	6
	Hass		1	0-0	.000		.000	0-0	.000	0	0	0	1	0-0	0	0	0	0	0.0	0
	Tink	le 3-0	q	0-3	000	0-2	OOO	0-0	000	1	2	3	0	0-0	0	0	0	0	0.0	Λ

LYNX HIGH

Whalen, 22

247 10 266 66.5 74 STORM 4 800 96-241 .398 22-82 .268 52-63 .825 106 61 62-1 21 63 29 77



# - Tulsa Shock -

Ownership: Bill Cameron, David Box, Pat Chernicky, Chris Christian, Sam and Rita Combs, Don and Pat Hardin, Paula Mashall, Stuart and Linda Price, Scott and Katie Schofield President/CRO: Steve Swetoha Head Coach: Fred Williams Assistant Coaches: Bridget Pettis, Ed Baldwin Head Athletic Trainer and Director of Basketball Operations: Allison Russell Manager of Public Relations: Aimee Cooper Home Court: BOK Center (7,479) Team Colors: Black and Yellow 2013 Season: 11-23; 6th in Western Conference 2013 Postseason: N/A All-Time Record (Founded): 239-293 (1998 - Detroit Shock)



### Western Conference

**BOK Center** 

200 South Denver, Tulsa, OK 74103 **Shock Offices** 

Williams Tower One, One West Third St. Suite 1100 Tulsa, OK 74103 (918) 949-9700 Fax: (918) 949-9797

### 2014 SEASON

May 23 @ TUL, 7:00 pm July 10 @ TUL, 7:00 pm July 16 @ MIN, 12:00 pm August 2 @ TUL, 7:00 pm August 16 @ MIN. 700 pm

### **Series Facts**

Overall: 22-11 Home: 14-3 Road: 8-8 Playoffs: 8-8

Current Streak: W11 Home: W6 Road: W5

Last Home Win: 08/31/12 (92-83) Last Home Loss: 05/23/10 (82-94) Last Road Win: 07/10/12 (107-86) **Last Road Loss:** 06/04/10 (79-92)

Lynx Largest margin of victory: 30; 06/30/11, Tulsa, 101-71 Lynx High Point Total: 107; 07/10/12, Tulsa, 107-86 Lynx Low Point Total: 56; 08/04/99, Detroit, 56-59

Shock largest margin of victory: 13; 06/04/10, Tulsa, 92-79 **Shock High Point Total:** 98; 06/20/08, Detroit, 98-93 (OT) **Shock Low Point Total:** 51; 06/12/99, Minnesota, 51-68

### 2013 Lvnx vs. Shock (3-1)

SHOCK

PLAYER		G-GS	MIN FG-FG/
08/16/13	MIN	L	77-83
07/13/13	TUL	W	86-75
06/23/13	MIN	W	88-79
06/14/13	TUL	W	83-74
DATE	SITE	W/L	. SCORE

LYNX HIGH	SHOCK HIGH		AT	TENDA	NCE	
Brunson, 19	Johnson, 22		5,2	73		
Moore, Augustus,	22	Johnson, 248,423				
Whalen, 25	Williams, 22		6,1	71		
Augustus, 29	Cambage, 27		9,4	22		

	06/23/13 07/13/13 08/16/13	TUL	W	8	36-79 36-75 77-83	W	bore, Aug halen, 25 Jaustus,	5	Williams Cambag	,		6,1 9,4		40,423								
		IVIIIV	0.00				,		•	•	055			ACT	DE DO	СТІ	то.	DI I/	ртс	41/0		
	PLAYER		G-GS	MIN 103	<b>FG-FGA</b> 26-41	PCT .634	3FG-A	PCT .143	FT-FTA	PCT	OFF	DEF	<b>REB</b> 12	AST	PF-DQ	STL	TO	BLK	PTS	AVG	<b>HI</b> 29	
	Augustus Whalen		3-3 4-4	132	20-41	.500	1-7 0-3	.000	9-9 30-38	1.000 .789	3 2	9 11	13	8 27	4-0 12-0	0 4	6 9	4 0	62 74	20.7 18.5	29 25	
	M. Moore		4-4	129	24-52	.462	9-22	.409	11-11	1.000	4	16	20	9	12-0	7	11	2	68	17.0	22	
PI	Brunson		3-3	99	22-39	.564	0-0	.000	3-8	.375	9	27	36	3	6-0	3	4	4	47	15.7	19	
8	Wright		4-1	105	12-33	.364	1-5	.200	8-10	.800	2	6	8	8	15-0	2	6	0	33	8.3	12	
Z	McCarville		4-4	94	13-19	.684	0-1	.000	2-4	.500	6	21	27	11	11-1	5	6	5	28	7.0	9	
░			4-1	77	5-12	.417	0-0	.000	0-0	.000	3	14	17	5	2-0	2	4	5	10	2.5	6	
	Harris		4-0	31	3-7	.429	0-1	.000	0-0	.000	3	4	7	2	7-0	0	4	0	6	1.5	6	
	Jarry		3-0	8	1-2	.500	1-1	1.000	0-0	.000	1	2	3	0	0-0	Õ	1	0	3	1.0	3	
	Rodgers		4-0	21	1-5	.200	1-2	.500	0-0	.000	2	2	4	2	5-0	2	4	2	3	0.8	3	
	L. Moore		1-0	1	0-0	.000	0-0	.000	0-0	.000	0	0	0	0	0-0	0	0	0	0	0.0	0	
	LYNX		4	800	129-254	.508	13-42	.310	63-80	.788	35	112	147	75	74-1	25	57	22	334	83.5	88	
			4 G-GS	800 MIN	129-254 FG-FGA	.508 PCT	13-42 3FG-A	.310 PCT	63-80 FT-FTA	.788 PCT	35 0FF	112 Def	147 REB	75 AST	74-1 PF-DQ	25 STL	57 TO	22 BLK	334 PTS	83.5 AVG	88 HI	
	LYNX																					
	LYNX Player		G-GS	MIN	FG-FGA	PCT	3FG-A	PCT	FT-FTA	PCT	0FF	DEF	REB		PF-DQ		TO	BLK	PTS	AVG	HI	
	LYNX PLAYER Johnson Cambage Williams		<b>G-GS</b> 2-2 2-2 3-0	MIN 69 62 63	<b>FG-FGA</b> 18-34 12-21 17-44	PCT .529 .571 .386	<b>3FG-A</b> 0-0 0-0 6-17	PCT .000 .000 .353	<b>FT-FTA</b> 10-13 16-21 5-7	PCT .769 .762 .714	<b>0FF</b> 6	<b>DEF</b> 11 11 4	17 16 5	<b>AST</b> 1 2 5	<b>PF-DQ</b> 7-0 7-0 8-0	<b>STL</b> 1 1 1	<b>T0</b> 2	<b>BLK</b> 0	PTS 46 40 45	<b>AVG</b> 23.0 20.0 15.0	HI 24 27 22	
	LYNX PLAYER Johnson Cambage Williams Powell		<b>G-GS</b> 2-2 2-2 3-0 4-3	MIN 69 62 63 126	<b>FG-FGA</b> 18-34 12-21 17-44 17-34	PCT .529 .571 .386 .500	<b>3FG-A</b> 0-0 0-0 6-17 10-22	PCT .000 .000 .353 .455	<b>FT-FTA</b> 10-13 16-21 5-7 4-7	PCT .769 .762 .714 .571	<b>0FF</b> 6 5 1 4	<b>DEF</b> 11 11 4 18	17 16 5 22	1 2 5 10	<b>PF-DQ</b> 7-0 7-0 8-0 8-0	<b>STL</b> 1 1 1 5	<b>T0</b> 2 9 6 4	<b>BLK</b> 0	PTS 46 40 45 48	<b>AVG</b> 23.0 20.0 15.0 12.0	HI 24 27 22 16	
	LYNX PLAYER Johnson Cambage Williams Powell Wiggins		<b>G-GS</b> 2-2 2-2 3-0 4-3 4-4	MIN 69 62 63 126 93	<b>FG-FGA</b> 18-34 12-21 17-44 17-34 16-34	PCT .529 .571 .386 .500 .471	3FG-A 0-0 0-0 6-17 10-22 7-14	PCT .000 .000 .353 .455 .500	<b>FT-FTA</b> 10-13 16-21 5-7 4-7 8-12	PCT .769 .762 .714 .571 .667	<b>0FF</b> 6 5 1 4 4	<b>DEF</b> 11 11 4 18 9	17 16 5	AST 1 2 5 10 6	7-0 7-0 7-0 8-0 8-0 11-0	<b>STL</b> 1 1 1	<b>TO</b> 2 9 6 4 6	<b>BLK</b> 0	<b>PTS</b> 46 40 45 48 47	<b>AVG</b> 23.0 20.0 15.0 12.0 11.8	HI 24 27 22 16 18	
SA	LYNX PLAYER Johnson Cambage Williams Powell Wiggins Diggins		<b>G-GS</b> 2-2 2-2 3-0 4-3 4-4 4-3	MIN 69 62 63 126 93	FG-FGA 18-34 12-21 17-44 17-34 16-34 7-24	PCT .529 .571 .386 .500 .471 .292	3FG-A 0-0 0-0 6-17 10-22 7-14 3-11	PCT .000 .000 .353 .455 .500	FT-FTA 10-13 16-21 5-7 4-7 8-12 5-7	PCT .769 .762 .714 .571 .667 .714	0FF 6 5 1 4 4 2	<b>DEF</b> 11 11 4 18 9 5	17 16 5 22 13 7	1 2 5 10	7-0 7-0 8-0 8-0 11-0 13-0	STL  1 1 1 5 6 1	<b>TO</b> 2 9 6 4 6 8	BLK 0 3 1 1 1	PTS 46 40 45 48 47 22	23.0 20.0 15.0 12.0 11.8 5.5	HI 24 27 22 16 18	
ULSA	LYNX PLAYER Johnson Cambage Williams Powell Wiggins Diggins Paris		G-GS 2-2 2-2 3-0 4-3 4-4 4-3 3-0	MIN 69 62 63 126 93 93	FG-FGA 18-34 12-21 17-44 17-34 16-34 7-24 7-15	PCT .529 .571 .386 .500 .471 .292 .467	3FG-A 0-0 0-0 6-17 10-22 7-14 3-11 0-0	PCT .000 .000 .353 .455 .500 .273 .000	FT-FTA 10-13 16-21 5-7 4-7 8-12 5-7 2-3	PCT .769 .762 .714 .571 .667 .714	0FF 6 5 1 4 4 2 4	DEF 11 11 4 18 9 5 6	17 16 5 22 13 7	AST 1 2 5 10 6	7-0 7-0 8-0 8-0 11-0 13-0 4-0	STL 1 1 1 5 6 1	TO 2 9 6 4 6 8 2	BLK 0 3 1 1 1 1 0	PTS 46 40 45 48 47 22 16	23.0 20.0 15.0 12.0 11.8 5.5 5.3	HI 24 27 22 16 18 11	
TULSA	LYNX PLAYER Johnson Cambage Williams Powell Wiggins Diggins Paris Jackson-Jon	es	G-GS 2-2 2-2 3-0 4-3 4-4 4-3 3-0 2-2	MIN 69 62 63 126 93 93 33 44	FG-FGA 18-34 12-21 17-44 17-34 16-34 7-24 7-15 4-12	PCT .529 .571 .386 .500 .471 .292 .467 .333	3FG-A 0-0 0-0 6-17 10-22 7-14 3-11 0-0 0-0	PCT .000 .000 .353 .455 .500 .273 .000	FT-FTA 10-13 16-21 5-7 4-7 8-12 5-7 2-3 2-2	PCT .769 .762 .714 .571 .667 .714 .667 1.000	0FF 6 5 1 4 4 2	DEF 11 11 4 18 9 5 6 4	17 16 5 22 13 7 10 6	AST 1 2 5 10 6 21 1 2	7-0 7-0 8-0 8-0 11-0 13-0 4-0 6-0	STL 1 1 5 6 1 1 4	TO 2 9 6 4 6 8 2 4	BLK 0 3 1 1 1	PTS 46 40 45 48 47 22 16 10	23.0 20.0 15.0 12.0 11.8 5.5 5.3 5.0	HI 24 27 22 16 18 11 9 10	
TULSA	LYNX PLAYER Johnson Cambage Williams Powell Wiggins Diggins Paris Jackson-Jon Goodrich	es	G-GS 2-2 2-2 3-0 4-3 4-4 4-3 3-0 2-2 4-1	MIN 69 62 63 126 93 93 33 44 83	FG-FGA 18-34 12-21 17-44 17-34 16-34 7-24 7-15 4-12 7-15	PCT .529 .571 .386 .500 .471 .292 .467 .333 .467	3FG-A 0-0 0-0 6-17 10-22 7-14 3-11 0-0 0-0 1-4	PCT .000 .000 .353 .455 .500 .273 .000 .000	FT-FTA 10-13 16-21 5-7 4-7 8-12 5-7 2-3 2-2 4-6	PCT .769 .762 .714 .571 .667 .714 .667 1.000	0FF 6 5 1 4 4 2 4 2	DEF 11 11 4 18 9 5 6 4	REB 17 16 5 22 13 7 10 6	AST 1 2 5 10 6 21 1 2 16	7-0 7-0 8-0 8-0 11-0 13-0 4-0 6-0	STL 1 1 1 5 6 1	T0 2 9 6 4 6 8 2 4 4	BLK 0 3 1 1 1 1 0 0	PTS 46 40 45 48 47 22 16 10 19	23.0 20.0 15.0 12.0 11.8 5.5 5.3 5.0 4.8	HI 24 27 22 16 18 11 9 10 11	
TULSA	LYNX PLAYER Johnson Cambage Williams Powell Wiggins Diggins Paris Jackson-Jon Goodrich Hodges	es	G-GS 2-2 2-2 3-0 4-3 4-4 4-3 3-0 2-2 4-1 4-1	MIN 69 62 63 126 93 93 33 44 83 54	FG-FGA 18-34 12-21 17-44 17-34 16-34 7-24 7-15 4-12 7-15 3-15	.529 .571 .386 .500 .471 .292 .467 .333 .467	3FG-A 0-0 0-0 6-17 10-22 7-14 3-11 0-0 0-0 1-4 3-14	PCT .000 .000 .353 .455 .500 .273 .000 .000 .250 .214	FT-FTA 10-13 16-21 5-7 4-7 8-12 5-7 2-3 2-2 4-6 0-0	PCT .769 .762 .714 .571 .667 .714 .667 1.000 .667	0FF 6 5 1 4 4 2 4 2 1 0	DEF 11 11 4 18 9 5 6 4 2	REB 17 16 5 22 13 7 10 6 3	AST 1 2 5 10 6 21 1 2 16 3	7-0 7-0 8-0 8-0 11-0 13-0 4-0 6-0 4-0 3-0	\$TL  1 1 5 6 1 1 4 4 1	T0 2 9 6 4 6 8 2 4 4 0	BLK 0 3 1 1 1 1 0 0 0	PTS 46 40 45 48 47 22 16 10 19 9	23.0 20.0 15.0 12.0 11.8 5.5 5.3 5.0 4.8 2.3	HI 24 27 22 16 18 11 9 10 11 6	
TULSA	LYNX PLAYER Johnson Cambage Williams Powell Wiggins Diggins Paris Jackson-Jon Goodrich	es	G-GS 2-2 2-2 3-0 4-3 4-4 4-3 3-0 2-2 4-1	MIN 69 62 63 126 93 93 33 44 83	FG-FGA 18-34 12-21 17-44 17-34 16-34 7-24 7-15 4-12 7-15	PCT .529 .571 .386 .500 .471 .292 .467 .333 .467	3FG-A 0-0 0-0 6-17 10-22 7-14 3-11 0-0 0-0 1-4	PCT .000 .000 .353 .455 .500 .273 .000 .000	FT-FTA 10-13 16-21 5-7 4-7 8-12 5-7 2-3 2-2 4-6	PCT .769 .762 .714 .571 .667 .714 .667 1.000	0FF 6 5 1 4 4 2 4 2	DEF 11 11 4 18 9 5 6 4	REB 17 16 5 22 13 7 10 6	AST 1 2 5 10 6 21 1 2 16	7-0 7-0 8-0 8-0 11-0 13-0 4-0 6-0	STL 1 1 5 6 1 1 4	T0 2 9 6 4 6 8 2 4 4	BLK 0 3 1 1 1 1 0 0	PTS 46 40 45 48 47 22 16 10 19	23.0 20.0 15.0 12.0 11.8 5.5 5.3 5.0 4.8	HI 24 27 22 16 18 11 9 10 11	

26 50 37

76

52-1

13 27

8 167 83.5 93

2 450 64-168 .381 15-52 .288 24-32 .750

SCHEDULE

TABLE OF CONTENTS

2014 ROSTER

**PLAYERS** 

Augustus

Brunson

**Dantas** 

Liston

McCarville

L. Moore

M. Moore

Peters

A. Taylor

Whalen

White Wright

**Additional Rights** 

**ADMINISTRATION** 

**MEDIA** 

2013 SEASON

2013 PLAYOFFS

**HISTORY** 

**RECORDS** 

**PLAYOFFS** 

**PRESEASON** 

### **OPPONENTS**

**WNBA** 



# **Washington Mystics**

Owner: Monumental Sports & Entertainment Vice Chairman, President & Managing Partner: Sheila C. Johnson General Manager & Head Coach: Mike Thibault

Assistant Coaches: Marianne Stanley, Eric Thibault Director of Basketball Operations: Maria Giovannetti Athletic Trainer: Navin Hettiarachchi

Director of Coaches: Mustice Communications: Kotoic Colimon, Padia www.weehingtonmustice.com (webcest) Home Coaches (10,100) Toom Coaches (10,100) T

Director of Corporate & Mystics Communications: Ketsia Colimon Radio: www.washingtonmystics.com (webcast) Home Court: Verizon Center (10,100) Team Colors: Red, White, Navy, Silver 2013 Season: 17-17; 3rd in Eastern Conference 2013 Postseason: Lost to the Atlanta Dream in the Eastern Conference Semi-Finals (2-1) All-Time Record (Founded): 208-324 (1998)

**SCHEDULE** 

TABLE OF CONTENTS

2014 ROSTER

PLAYERS

Augustus

Brunson

Dantas

Liston

McCarville

L. Moore

M. Moore

Peters

A. Taylor

Whalen

White Wright

Additional Rights

ADMINISTRATION

MEDIA

2013 SEASON

2013 PLAYOFFS

**HISTORY** 

**RECORDS** 

**PLAYOFFS** 

**PRESEASON** 

### **OPPONENTS**

**WNBA** 

**COMMUNITY** 



601 F Street NW Washington, D.C. 20004 (202) 628-3200

Fax: (202) 661-5113

### 2014 SEASON

May 16 @ WASH, 6:00 pm June 20 @MIN, 7:00 pm



### **Series Facts**

Overall: 14-13 Home: 7-6 Road: 7-7 Current Streak: L2 Home: L1 Road: L1 Last Home Win: 08/17/12 (98-69) Last Home Loss: 08/08/13 (75-79) Last Road Win: 05/30/12 (79-77) Last Road Loss: 06/08/13 (80-85)

Lynx Largest margin of victory: 29; 08/17/12, Minnesota, 98-69

Lynx High Point Total: 98; 08/17/12, Minnesota, 98-69 Lynx Low Point Total: 48; 08/21/99, Washington, 48-45

Mystics largest margin of victory: 15; 05/27/06, Washington, 90-75

Mystics High Point Total: 94; 07/07/09, Minnesota, 94-96 0T Mystics Low Point Total: 45; 08/21/99, Washington, 45-48

### 2013 Lynx vs. Mystics (0-2)

DATE	SITE	W/L	SCORE	LYNX HIGH	MYSTICS HIGH	ATTENDANCE
06/08/13	WASH	L	80-85	Moore, 22	Latta, 24	7,870
08/08/13	MIN	L	75-79	Moore, 24	Latta, 24	8,723

	PLAYER	G-GS	MIN	FG-FGA	PCT	3FG-A	PCT	FT-FTA	PCT	0FF	DEF	REB	AST	PF-DQ	STL	T0	BLK	PTS	AVG	н
	M. Moore	2-2	63	15-32	.469	8-16	.500	8-11	.727	3	6	9	5	9-1	8	2	3	46	23.0	24
	Augustus	2-2	74	16-43	.372	2-10	.200	5-7	.714	3	4	7	0	2-0	1	2	3	39	19.5	21
∠	Brunson	2-2	72	12-22	.545	1-1	1.000	4-6	.667	11	13	24	7	4-0	3	1	2	29	14.5	21
20	Whalen	2-2	72	13-30	.433	0-0	.000	3-6	.500	1	7	8	14	4-0	2	7	1	29	14.5	19
ÿ	Wright	2-0	50	2-12	.167	1-1	1.000	5-6	.833	1	4	5	5	7-0	4	3	0	10	5.0	6
Z	McCarville	1-1	20	1-2	.500	0-0	.000	0-0	.000	2	2	4	4	3-0	0	3	0	2	2.0	2
≥	Harris	2-1	17	0-2	.000	0-2	.000	0-0	.000	1	3	4	2	0-0	0	3	0	0	0.0	0
	Jarry	1-0	3	0-0	.000	0-0	.000	0-0	.000	0	0	0	0	2-0	0	0	0	0	0.0	0
	Peters	2-0	19	0-0	.000	0-0	.000	0-0	.000	0	1	1	1	1-0	1	3	0	0	0.0	0
	Rodgers	1-0	10	0-2	.000	0-1	.000	0-0	.000	1	2	3	0	1-0	0	0	0	0	0.0	0
	LYNX	2	400	59-145	.407	12-31	.387	25-36	.694	23	42	65	38	33-1	19	24	9	155	77.5	80
		_		00 1.10		0.	.00.	-0 00	.001	20		-	-	• • • • • • • • • • • • • • • • • • • •			•			
		G-GS															-			
	PLAYER	G-GS 2-2	MIN	FG-FGA	PCT	3FG-A	PCT	FT-FTA	PCT	<b>OFF</b>	DEF	REB	AST	PF-DQ	STL	<b>T0</b>	BLK	PTS	AVG	Н
	PLAYER Latta	2-2	MIN 63	<b>FG-FGA</b> 17-25	<b>PCT</b> .680	<b>3FG-A</b> 6-10	<b>PCT</b> .600	<b>FT-FTA</b> 8-8	<b>PCT</b> 1.000	<b>OFF</b> 1	DEF 2	<b>REB</b> 3	AST 6	<b>PF-DQ</b> 8-0	STL 2		-	<b>PTS</b> 48	<b>AVG</b> 24.0	<b>HI</b> 24
	PLAYER		MIN	FG-FGA	PCT	3FG-A	PCT	FT-FTA	PCT		DEF	REB	AST	PF-DQ	STL		<b>BLK</b> 0	PTS	AVG	Н
NO	PLAYER Latta Currie	2-2 2-2	MIN 63 64	<b>FG-FGA</b> 17-25 16-26	<b>PCT</b> .680 .615	<b>3FG-A</b> 6-10 3-6	PCT .600 .500	<b>FT-FTA</b> 8-8 8-10	PCT 1.000 .800	<b>OFF</b> 1	<b>DEF</b> 2 10	<b>REB</b> 3 14	<b>AST</b> 6 6	<b>PF-DQ</b> 8-0 4-0	<b>STL</b> 2 2	<b>TO</b> 7 1	<b>BLK</b> 0 0	PTS 48 43	<b>AVG</b> 24.0 21.5	HI 24 23
GTON	PLAYER Latta Currie Ajavon Langhorne	2-2 2-2 2-1	MIN 63 64 50	<b>FG-FGA</b> 17-25 16-26 8-24	PCT .680 .615 .333	<b>3FG-A</b> 6-10 3-6 0-5	PCT .600 .500	<b>FT-FTA</b> 8-8 8-10 6-6	PCT 1.000 .800 1.000	<b>OFF</b> 1 4 1	<b>DEF</b> 2 10 4	<b>REB</b> 3 14 5	<b>AST</b> 6 6 8	<b>PF-DQ</b> 8-0 4-0 1-0	<b>STL</b> 2 2	<b>T0</b> 7 1 5	<b>BLK</b> 0 0	PTS 48 43 22	AVG 24.0 21.5 11.0	HI 24 23 18
5	PLAYER Latta Currie Ajavon	2-2 2-2 2-1 2-2	MIN 63 64 50 64	<b>FG-FGA</b> 17-25 16-26 8-24 10-20	PCT .680 .615 .333 .500	<b>3FG-A</b> 6-10 3-6 0-5 0-1	PCT .600 .500 .000	<b>FT-FTA</b> 8-8  8-10  6-6  1-2	PCT 1.000 .800 1.000 .500	<b>OFF</b> 1 4 1 5	<b>DEF</b> 2 10 4 9	<b>REB</b> 3 14 5 14	6 6 8 2	<b>PF-DQ</b> 8-0 4-0 1-0 7-0	<b>STL</b> 2 2	<b>TO</b> 7 1 5 4	<b>BLK</b> 0 0 0 1	PTS 48 43 22 21	<b>AVG</b> 24.0 21.5 11.0 10.5	HI 24 23 18
	PLAYER Latta Currie Ajavon Langhorne Vaughn	2-2 2-2 2-1 2-2 2-1	MIN 63 64 50 64 31	<b>FG-FGA</b> 17-25 16-26 8-24 10-20 4-9	PCT .680 .615 .333 .500 .444	<b>3FG-A</b> 6-10 3-6 0-5 0-1 0-0	PCT .600 .500 .000 .000	<b>FT-FTA</b> 8-8  8-10  6-6  1-2  1-2	PCT 1.000 .800 1.000 .500	<b>OFF</b> 1 4 1 5 3	<b>DEF</b> 2 10 4 9 8	REB 3 14 5 14	<b>AST</b> 6 6 8 2 3	<b>PF-DQ</b> 8-0 4-0 1-0 7-0 5-0	<b>STL</b> 2 2 5 1	<b>TO</b> 7 1 5 4 3	BLK 0 0 0 1 2	PTS 48 43 22 21 9	<b>AVG</b> 24.0 21.5 11.0 10.5 4.5	HI 24 23 18 11
SHINGT	PLAYER Latta Currie Ajavon Langhorne Vaughn Snow	2-2 2-2 2-1 2-2 2-1 2-1	MIN 63 64 50 64 31 48	FG-FGA 17-25 16-26 8-24 10-20 4-9 3-8	PCT .680 .615 .333 .500 .444	<b>3FG-A</b> 6-10 3-6 0-5 0-1 0-0 0-0	PCT .600 .500 .000 .000 .000	8-8 8-10 6-6 1-2 1-2 2-2	PCT 1.000 .800 1.000 .500 .500 1.000	0FF 1 4 1 5 3 5	<b>DEF</b> 2 10 4 9 8 11	REB 3 14 5 14 11 16	6 6 8 2 3 4	8-0 4-0 1-0 7-0 5-0 2-0	<b>STL</b> 2 2 5 1 0	<b>T0</b> 7 1 5 4 3 5	BLK 0 0 0 1 2	PTS 48 43 22 21 9	AVG 24.0 21.5 11.0 10.5 4.5 4.0	HI 24 23 18 11 7
5	PLAYER Latta Currie Ajavon Langhorne Vaughn Snow Ruffin-Pratt	2-2 2-2 2-1 2-2 2-1 2-1 2-0	MIN 63 64 50 64 31 48 32	FG-FGA 17-25 16-26 8-24 10-20 4-9 3-8 1-4	PCT .680 .615 .333 .500 .444 .375 .250	<b>3FG-A</b> 6-10 3-6 0-5 0-1 0-0 0-0	PCT .600 .500 .000 .000 .000	8-8 8-10 6-6 1-2 1-2 2-2 4-7	PCT 1.000 .800 1.000 .500 .500 1.000 .571	0FF 1 4 1 5 3 5	DEF 2 10 4 9 8 11	<b>REB</b> 3 14 5 14 11 16 9	6 6 8 2 3 4	PF-DQ 8-0 4-0 1-0 7-0 5-0 2-0 2-0	<b>STL</b> 2 2 5 1 1 0	<b>TO</b> 7 1 5 4 3 5 2	BLK 0 0 0 1 2 3	PTS 48 43 22 21 9 8	AVG 24.0 21.5 11.0 10.5 4.5 4.0 3.0	HI 24 23 18 11 7 6 6 6
SHINGT	PLAYER Latta Currie Ajavon Langhorne Vaughn Snow Ruffin-Pratt Meesseman	2-2 2-2 2-1 2-2 2-1 2-1 2-0 2-0	MIN 63 64 50 64 31 48 32 16	FG-FGA 17-25 16-26 8-24 10-20 4-9 3-8 1-4 2-4	PCT .680 .615 .333 .500 .444 .375 .250 .500	<b>3FG-A</b> 6-10 3-6 0-5 0-1 0-0 0-0 0-0	PCT .600 .500 .000 .000 .000 .000 .000 .000	8-8 8-10 6-6 1-2 1-2 2-2 4-7 0-0	PCT 1.000 .800 1.000 .500 .500 1.000 .571	0FF 1 4 1 5 3 5 0	DEF 2 10 4 9 8 11 9 3	REB 3 14 5 14 11 16 9 4	AST 6 6 8 2 3 4 0 0 0	PF-DQ 8-0 4-0 1-0 7-0 5-0 2-0 2-0 3-0	STL 2 2 5 1 1 0 0 1 0 0	<b>TO</b> 7 1 5 4 3 5 2	BLK 0 0 0 1 2 3 1	PTS 48 43 22 21 9 8 6 4	24.0 21.5 11.0 10.5 4.5 4.0 3.0 2.0	HI 24 23 18 11 7 6 6 6 2





# **WNBA**



### **LEAGUE OFFICE**

Olympic Tower, 645 Fifth Avenue, New York, NY 10022 p: (212) 407.8000 | f: (212) 750.WNBA (9622) wnba.com

### **SCHEDULE**

TABLE OF CONTENTS

2014 ROSTER

**PLAYERS** 

Augustus

Brunson

**Dantas** Liston

McCarville

L. Moore M. Moore

Peters

A. Taylor

Whalen White

Wright

**Additional Rights** 

ADMINISTRATION

MEDIA

2013 SEASON

2013 PLAYOFFS

**HISTORY** 

**RECORDS** 

**PLAYOFFS** 

**PRESEASON** 

**OPPONENTS** 

**WNBA** 

**COMMUNITY** 

### PRESIDENT'S OFFICE

President Chief Operating Officer

Administrative Assistant to the President

Laurel J. Richie Christine Godleski Donna Collins

### **BASKETBALL OPERATIONS AND PLAYER RELATIONS**

Chief of Basketball Operations & Player Relations Senior Director, Basketball Operations Supervisor of Officials Manager, Player Programs Manager, Basketball Operations

Coordinator

Reneé Brown Todd DeMoss Dee Kantner Bonnie Thurston David Dorfman Megan Hughes

### **BUSINESS DEVELOPMENT AND MARKETING PARTNERSHIPS**

Executive Vice President, Marketing Partnerships Mark Tatum Senior Vice President, Marketing Partnerships **Emilio Collins** Senior Vice President, Business Development Rachel Jacobson Vice President, Marketing Partnerships Kelly Flatow Sr. Account Executive, WNBA Marketing Partnerships Alanna LeGall

### **TEAM MARKETING & BUSINESS OPERATIONS**

Sr. VP, Team Business Development Christopher Granger VP, Team Marketing & Strategic Planning Donna Daniels Director, WNBA Team Business Development Dipali Ottaviani Admin. Asst., Marketing and Business Development Scottie Graham

### COMMUNICATIONS

VP, NBA/WNBA Basketball Communications Maureen Coyle **Director, WNBA Communications** Ron Howard **Director, WNBA Communications** Dina Skokos Coordinator, WNBA Basketball Communications Samantha Tager

### **BROADCASTING**

Vice President, Broadcasting **Todd Harris** 

### **MARKETING**

Vice President, Marketing Hilary Shaev Vice President, Marketing Melissa Brenner Vice President, Marketing Carolanne McAuliffe Coordinator, Communications Stuart Winchester

### PRODUCTION AND PROGRAMMING

Sr. VP, Production, Programming and Broadcasting Vice President, Production and Programming Director, Corporate Services Director, Production and Programming

### **INTERACTIVE SERVICES**

Director Manager Manager Senior Coordinator Senior Coordinator Coordinator

### COMMUNITY RELATIONS

Exec. VP, Community Relations and Player Programs Sr. VP, Community Relations and Player Programs

### FINANCE

Senior Vice President, Finance Senior Director

LEGAL

WNBA General Counsel

### SECURITY

Director, Security

### **EVENTS & ATTRACTIONS**

Executive Vice President, Events & Attractions Senior Vice President, Events & Attractions Senior Vice President, Events & Attractions Vice President, Events & Attractions Director, Events & Attractions Manager, Events & Attractions

Vice President, Team Outfitting and Equipment Vice President, Retail Marketing and Development Vice President, Licensing and Business Affairs Vice President, Licensing -- Trading Cards Sr. Director, Entertainment Products Sr. Coordinator, Team Outfitting and Identity Assurance **Daniel Meiseles** Nancy Baldwin

Barry Carlin Kathleen Reidy

Patrick Mulrenin Darren Misener Brian Martin Jim Reilly Kevin Scheitrum Anthony Oliva

Kathy Behrens Todd Jacobson

Michael Whitehead Wayne Rappaport

Jamin S. Dershowitz

Kelley Hardwick

Ski Austin Kenneth Payne Peter Fink Lou DiSabatino Andrea Grumet

Kristina Parente Christopher Arena

Brian Keegan Vicky Picca Lisa Goldberg Anne Hart Michael Brady



# WNBA

### 2013 WNBA FINAL STANDINGS

EASTERN CONFERENCE

	W	L	PCT	GB	HM	KD	L-10	STK
Chicago	24	10	.706	-	14-3	10-7	8-2	L1
Atlanta	17	17	.500	7	13-4	4-13	3-7	L4
Washington	17	17	.500	7	10-7	7-10	6-4	W3
Indiana	16	18	.471	8	9-8	7-10	5-5	L1
New York	11	23	.324	13	6-11	5-12	1-9	L7
Connecticut	10	24	.294	14	8-9	2-15	3-7	W1

### **WESTERN CONFERENCE**

	W	L	PCT	GB	HM	RD	L-10	STK
MINNESOTA	26	8	.765	-	15-2	11-6	8-2	W1
Los Angeles	24	10	.706	2	15-2	9-8	7-3	W3
Phoenix	19	15	.559	7	10-7	9-8	6-4	L1
Seattle	17	17	.500	9	9-8	8-9	6-4	W2
San Antonio	12	22	.353	14	8-9	4-13	3-7	W1
Tulsa	11	23	.324	15	7-10	4-13	4-6	L2

TABLE OF CONTENTS

2014 ROSTER

PLAYERS

SCHEDULE

Augustus

Brunson

Dantas

Liston

McCarville L. Moore

M. Moore

Peters

A. Taylor

Whalen

White Wright

Additional Rights

ADMINISTRATION

MEDIA

2013 SEASON

2013 PLAYOFFS

HISTORY

**RECORDS** 

**PLAYOFFS** 

**PRESEASON** 

OPPONENTS

**WNBA** 

**COMMUNITY** 

## 2013 WNBA PLAYOFFS

Home team listed in CAPS

### **WEST FIRST ROUND**

MINNESOTA 80, Seattle 64 Minnesota 58, SEATTLE 55 (Minnesota wins series, 2-0)

Phoenix 86, LOS ANGELES 75 Los Angeles 82, PHOENIX 73 Phoneix 78, Los Angeles 77 (Phoenix wins series, 2-1)

### **WESTERN CONFERENCE FINALS**

MINNESOTA 85, Phoenix 62 Minnesota 72, PHOENIX 65 (Minnesota wins series, 2-0)

### **EAST FIRST ROUND**

Indiana 85, CHICAGO 72 INDIANA 79, Chicago 57 (Indiana wins series, 2-0)

Washington 71, ATLANTA 56 Atlanta 63, WASHINGTON 45 ATLANTA 80, Washington 72 (Atlanta wins series, 2-1)

### **EASTERN CONFERENCE FINALS**

ATLANTA 84, Indiana 79 Atlanta 67, INDIANA 53 (Atlanta wins series, 2-0)

### **WNBA FINALS**

MINNESOTA 84, Atlanta 59 MINNESOTA 88, Atlanta 63 Minnesota 86, Atlanta 77 (Minnesota wins series, 3-0)

### 2013 WNBA AWARD WINNERS

WNBA Most Valuable Player
WNBA Defensive Player of the Year
WNBA Most Improved Player
WNBA Rookie of the Year
WNBA Coach of the Year
Kim Perrot Sportsmanship Award

WNBA Sixth Woman of the Year

Candace Parker, Los Angeles Tamika Catchings, Indiana Shavonte Zellous, Indiana Elena Delle Donne, Chicago Mike Thibault, Washington Swin Cash, Chicago; Tamika Catchings, Indiana Riquna Williams, Tulsa All-WNBA First Team (selected by position)

AII-	WINDA FILSE ICAIII (SCIECICU DY P	105111011)
F	MAYA MOORE	MINNESOTA LYNX
F	Candace Parker	Los Angeles Sparks
С	Sylvia Fowles	Chicago Sky
G	Diana Taurasi	Phoenix Mercury
G	LINDSAY WHALEN	MINNESOTA LYNX

### **WNBA All-Rookie Team**

F/G	Elena Delle Donne	Chicago Sky
С	Brittney Griner	Phoenix Mercury
G	Alex Bentley	Atlanta Dream
С	Kelsey Bone	New York Liberty
G	Skylar Diggins	Tulsa Shock

### All-WNBA Second Team (selected by position)

F	Tamika Catchings	Indiana Fever
F	Elena Delle Donne	Chicago Sky
С	Tiana Charles	Connecticut Sun
G	Angel McCoughtry	Atlanta Dream
G	SEIMONE AUGUSTUS	MINNESOTA LYNX



PRESEASON
OPPONENTS
WNBA
COMMUNITY

### -2013 WNBA Individual Leaders -

SCHEDULE  TABLE OF CONTENTS  2014 ROSTER  PLAYERS  Augustus  Brunson	McCoughtry, Atl. Taurasi, Pho. M.MOORE, MIN. Delle Donne, Chi. Charles, Ct. Parker, L.A. Catchings, Ind. Pondexter, N.Y. AUGUSTUS, MIN Fowles, Chi.	GE G 33 32 34 30 29 31 30 30 31 32	FG 246 200 233 172 218 208 179 171 213 198	FT 196 182 90 157 85 131 136 127 58 124	PTS 711 651 628 543 521 556 530 507 504 520	<b>AVG</b> 21.5 20.3 <b>18.5</b> 18.1 18.0 17.9 17.7 16.9 <b>16.3</b> 16.3	Catchings, Ind. McCoughtry, Atl. Perkins, S.A. Herrington, Atl. Christmas, Ind. M.MOORE, MIN. Prince, Chi. Ogwumike, L.A. Larkins, Ind. Vandersloot, Chi.	ME	<b>G</b> 30 33 34 28 34 31 34 31 34 33	85 89 80 65 63 59 51 50 48	<b>AVG</b> 2.83 2.70 2.35 2.32 1.85 1.74 1.65 1.47 1.41 1.39		FIELD GOAL PCT  Fowles, Chi. Ogwumike, L.A. Cambage, Tul. Griner, Pho. de Souza, Atl. Larkins, Ind. AUGUSTUS, MIN. Langhorne, Was. Dupree, Pho. M.MOORE, MIN.	198 192 106 139 187 103 <b>213</b> 169 204 <b>233</b>	FGM 338 339 189 250 338 189 413 328 396 458	FGA .586 .566 .561 .553 .545 .516 .515	PCT
Dantas Liston McCarville L. Moore M. Moore Peters A. Taylor Whalen White	ASSISTS  Robinson, S.A. Taurasi, Pho. WHALEN, MIN. Vandersloot, Chi. Harding, L.A. McCoughtry, Atl. Latta, Was. Wright, Sea. Johnson, Sea. Pondexter, N.Y.		<b>G</b> 25 32 <b>34</b> 33 33 34 34 34 32	<b>AST</b> 168 197 <b>197</b> 184 170 146 150 138 127 119	<b>AVG</b> 6.7 6.2 <b>5.8</b> 5.6 5.2 4.4 4.4 4.1 4.0 4.0		MINUTES PER G.  Pondexter, N.Y. Dupree, N.Y. Bonner, Pho. Charles, Ct. Robinson, S.A. Taurasi, Pho. Latta, Was. M.MOORE, MIN. McCoughtry, Atl. Catchings, Ind.	AME	<b>G</b> 30 32 34 29 25 32 34 <b>34</b> 33 30	MIN 1027 1057 1119 951 812 1032 102 <b>1068</b> 1036 942	<b>AVG</b> 34.2 33.0 32.9 32.8 32.5 32.3 31.4 <b>31.4</b> 31.4		FREE THROW PCT  Delle Donne, Chi. Latta, Was. Bonner, Pho. Prince, Chi. Williams, Tul. Dupree, Pho. M.MOORE, MIN. AUGUSTUS, MIN. Johnson, Sea. Thompson, Sea.	FTM 157 83 118 108 99 78 90 55 77 127	FTA 169 92 131 120 110 87 102 66 88 .874	PCT 929 .902 .901 .900 .900 .897 .882 .879	
Wright Additional Rights ADMINISTRATION MEDIA 2013 SEASON 2013 PLAYOFFS HISTORY RECORDS PLAYOFFS	3-PT FG PCT  M.MOORE, MIN. Delle Donne, Chi. Prince, Chi. Latta, Was. Perkins, S.A. Toliver, L.A. Williams, Tul. Mitchell, N.Y. Thompson, Sea. Pondexter, N.Y.		<b>3FG 72</b> 42 61 72 45 49 45 32 60 38	<b>3FGA 159</b> 96 154 182 116 128 118 85 162 103	PCT .453 .438 .396 .388 .383 .381 .376 .370 .369		REBOUNDS  Fowles, Chi. Charles, Ct. de Souza, Atl. Appel, S.A. BRUNSON, MIN Johnson, Tul. Parker, L.A. Larkins, Ind. Ogwumike, L.A. Langhorne, Was.	<b>G</b> 32 29 34 29 <b>33</b> 29 31 34 34 34	<b>OFF</b> 117 98 90 75 <b>89</b> 95 44 104 95 81	DEF 252 195 247 184 205 168 225 161 163 164	TOT 369 293 337 259 294 258 269 265 258 245	AVG 11.5 10.1 9.9 8.9 8.9 8.7 7.8 7.6 7.2	BLOCKS PER GAME  Griner, Pho. Fowles, Chi. Cambage, Tul. Parker, L.A. Delle Donne, Chi. de Souza, Atl. Appeal, S.A. Vaughn, Was. Breland, Ind. Catchings, Ind.		<b>G</b> 27 32 20 31 30 34 29 34 30 30	<b>BLK</b> 81 78 48 57 54 61 37 37 31 31	AVG 3.00 2.44 2.40 1.84 1.80 1.79 1.28 1.09 1.03



TABLE OF CONTENTS

2014 ROSTER

**PLAYERS** 

Augustus

Brunson

**Dantas** Liston

McCarville

L. Moore

M. Moore

Peters

A. Taylor

Whalen

White Wright

Additional Rights

**ADMINISTRATION** 

**MEDIA** 

2013 SEASON

2013 PLAYOFFS

**HISTORY** 

**RECORDS** 

**PLAYOFFS** 

**PRESEASON** 

**OPPONENTS** 

**WNBA** 

**COMMUNITY** 

### - 2013 WNBA Team Leaders -

#### **TEAM STATISTICS**

		FIE	ELD GO	ALS	3-PT	FIELD	GOALS	FRE	E THR	ows	RE	BOUN	IDS			MIS	CELLAI	NEOUS		SCO	RING
TEAM	G	MADE	ATT.	PCT.	MADE	ATT.	PCT.	MADE	ATT.	PCT.	OFF.	DEF.	TOT.	AST	PF	DQ	STL	TO	BLK	PTS	AVG.
Minn.	34	1109	2341	.474	131	359	.365	469	594	.790	333	922	1225	698	562	5	262	412	162	2818	82.9
L.A.	34	1078	2271	.475	110	318	.346	520	668	.778	305	870	1175	639	617	3	287	476	166	2786	81.9
Phoe.	34	986	2179	.453	163	538	.303	575	709	.811	265	928	1198	574	696	9	203	515	175	2710	79.7
Chi.	34	964	2297	.420	164	488	.336	609	748	.814	360	903	1263	518	568	1	246	435	225	2701	79.4
Tulsa	34	913	2252	.405	227	679	.334	564	718	.786	351	765	1116	514	614	3	272	513	126	2617	77.0
Atl.	34	999	2360	.423	119	432	.275	497	671	.741	364	848	1212	565	620	3	347	515	145	2614	76.9
Wash.	34	929	2251	.413	157	453	.347	551	699.	.788	337	870	1207	541	634	2	256	512	123	2566	75.5
S.A.	34	923	2305	.400	194	613	.316	412	552	.746	335	756	1091	556	558	2	281	455	126	2452	72.1
Conn.	34	936	2341	.400	141	468	.301	402	545	.738	347	804	1151	469	563	1	257	484	130	2415	71.0
Sea.	34	855	2029	.421	196	590	.332	504	615	.820	272	758	1030	469	602	4	205	534	84	2410	70.9
Ind.	34	866	2203	.393	187	555	.337	489	626	.781	361	727	1088	464	612	3	326	451	120	2408	70.8
N.Y.	34	915	2263	.404	120	366	.328	417	550	.758	364	911	1275	522	611	4	201	564	92	2367	69.6

#### **OPPONENTS' STATISTICS**

			_																			
		FIL	ELD GO	ALS	3-PT	FIELD	GOALS	FRE	E THR	OWS	RE	BOUN	IDS			MIS	CELLAI	VEOUS		SCC	RING	
TEAM	G	MADE	ATT.	PCT.	MADE	ATT.	PCT.	MADE	ATT.	PCT.	OFF.	DEF.	TOT.	AST	PF	DQ	STL	TO	BLK	PTS	AVG.	DIFF
Ind.	34	889	2034	.437	128	405	.316	490	618	.793	305	839	1144	485	604	3	237	556	171	2396	70.5	+0.4
Sea.	34	916	2106	.435	140	467	.300	519	648	.801	296	777	1073	533	593	1	283	49	139	2491	73.3	-2.4
Minn.	34	917	2265	.405	185	581	.318	481	618	.778	316	780	1096	562	598	4	203	485	115	2500	73.5	+9.4
Chi.	34	942	2329	.404	159	453	.351	459	595	.771	307	822	1129	535	664	5	229	450	161	2502	73.6	+5.9
L.A.	34	954	2313	.412	137	471	.291	504	655	.769	357	787	1144	534	601	3	278	520	109	2549	75.0	+7.0
Wash.	34	949	2298	.413	164	520	.315	501	645	.777	349	822	1171	610	622	3	249	479	141	2563	75.4	+0.1
Atl.	34	948	2256	.420	135	417	.324	532	675	.788	344	869	1213	533	588	4	278	579	130	2563	75.4	+1.5
Conn.	34	993	2278	.436	135	398	339	492	640	.769	379	900	1279	514	553	2	289	510	100	2613	76.9	-5.8
N.Y.	34	963	2360	.408	207	613	.338	484	621	.779	339	852	1191	538	558	1	298	410	153	2617	77.0	-7.4
S.A.	34	1002	2202	.455	166	478	.347	478	597	.801	316	925	1241	593	580	2	240	504	154	2648	77.9	-5.8
Tulsa	34	1013	2247	.451	165	500	.330	502	642	.782	337	876	1213	560	658	6	293	525	175	2693	79.2	-2.2
Phoen.	34	987	2404	.411	188	556	.338	567	741	.765	349	813	1162	532	638	5	266	399	116	2729	80.3	-0.6

#### TEAMS' STATISTICS, RANK WITHIN LEAGUE

	ATL	CHI	CT	IND	LA	MIN	NY	PH0	SA	SEA	TUL	WAS	
Points/game	6	4	9	11	2	1	12	3	8	10	5	7	
FG pct.	4	6	11	12	1	2	9	3	10	5	8	7	
FT pct.	11	2	12	7	8	4	9	3	10	1	6	5	
3-pt FG pct.	12	5	11	4	3	1	8	10		7	6	2	
Off. Reb./gm	1t	4	6	3	10	9	1t	12	8	11	5	7	
Def. Reb./gm	7	4	8	12	5t	2	3	1	11	10	9	5t	
Rebounds/game	4	2	8	11	7	3	1	6	10	12	9	5	
Assists/game	4	8	10t	12	2	1	7	3	5	10t	9	6	
Steals/game	1	9	7	2	3	6	12	11	4	10	5	8	
Turnovers/gm	9t	2	6	3	5	1	12	9t	4	11	8	7	
Blocks/gm	5	1	6	10	3	4	11	2	7t	12	7t	9	
Pers.Fouls/gm	10	4	3	7	9	2	6	12	1	5	8	11	
DQ/game	5t	1t	1t	5t	5t	11	9t	12	3t	9t	5t	3t	

#### OPPONENTS' STATISTICS, RANK WITHIN LEAGUE

	ATL	CHI	CT	IND	LA	MIN	NY	PHO	SA	SEA	TUL	WAS
Points/game	6t	4	8	1	5	3	9	12	10	2	11	6t
FG pct.	7	1	9	10	5	2	3	4	12	8	11	6
FT pct.	9	4	2	10	3	6	7	1	11	12	8	5
3-pt FG pct.	6	12	10	4	1	5	8	9	11	2	7	3
Off. Reb./gm	8	3	12	2	11	4t	7	9t	4t	1	6	9t
Def. Reb./gm	9	5t	11	7	3	2	8	4	12	1	10	5t
Rebounds/game	9t	3	12	4t	4t	2	8	6	11	1	9t	7
Assists/game	4t	7	2	1	6	10	8	3	11	4t	9	12
Steals/game	7t	2	10	3	7t	1	12	6	4	9	-11	5
Turnovers/gm	1	9	5	2	4	7	-11	12	6	10	3	8
Blocks/gm	5	10	2	11	1	3	8	4	9	6	12	7
Pers.Fouls/gm	9	1	12	5	6	7	11	3	10	8	2	4
DQ/game	4t	2t	10	6t	6t	4t	11t	2t	6t	11t	1	6t



2014 ROSTER

**PLAYERS** 

Augustus

Brunson

**Dantas** 

Liston

McCarville

L. Moore

M. Moore

Peters

A. Taylor

Whalen

White

Wright

MEDIA

**HISTORY** 

RECORDS

**PLAYOFFS** 

**PRESEASON** 

**OPPONENTS** 

**COMMUNITY** 

**WNBA** 

**Additional Rights** 

**ADMINISTRATION** 

2013 SEASON

2013 PLAYOFFS

TABLE OF CONTENTS

### League History & Information

#### HISTORY:

On April 24, 1996, women's basketball announced "We Got Next" as the NBA Board of Governors approved the concept of a Women's National Basketball Association (WNBA) to begin play in June 1997.

Since that day in 1996, there have been many firsts for the WNBA:

Val Ackerman -- the first president of the WNBA

Sheryl Swoopes -- the first player signed to the WNBA

Cynthia Cooper -- the league's first Most Valuable Player

Houston Comets -- the first WNBA champions

Lisa Leslie -- the first WNBA player to dunk (July 30 2002 vs. Miami)

Lauren Jackson -- the first international player to win MVP (2007)

Candace Parker -- the first rookie to earn the league's MVP honor (2008)

Sylvia Fowles -- the first goaltending call (June 3, 2008 vs. L.A.)

The inaugural WNBA season tipped off on June 21, 1997, with the New York Liberty taking on the Los Angeles Sparks at the Great Western Forum in Inglewood, Calif. A crowd of 14,284 watched as Sparks guard Penny Toler scored the first basket in WNBA history. The Liberty defeated the Sparks, 67-57.

Fifteen years later, in a rematch of those same two teams at Staples Center in Los Angeles, the increased skill, talent, and athleticism of WNBA players was evident as the Sparks, led by center/forward Candace Parker, defeated the Liberty 96-91. In 2011, the league also selected its "Top 15 Players of All Time." Voting was conducted among fans, media, and current players and coaches. Those named to the list were Sue Bird, Tamika Catchings, Cynthia Cooper, Yolanda Griffith, Becky Hammon, Lauren Jackson, Lisa Leslie, Ticha Penicheiro, Cappie Pondexter, Katie Smith, Dawn Staley, Sheryl Swoopes, Diana Taurasi, Tina Thompson, and Teresa Weatherspoon.

#### A GROWING GAME:

The influence of the WNBA can be seen in the explosive growth of organized women's basketball over the past 14 seasons. An estimated 100 million women play basketball worldwide, and the league reflects this trend, featuring 15 international players from six countries and territories at the start of the 2011 season. Female AAU youth basketball participation has increased 277 percent since 1991 (from 28,840 to 108,758 players). Female high school basketball participation has increased 17 percent since 1991 (from 387,802 to 456,967 players). And female NCAA basketball participation has increased 43 percent since 1991 (from 10,551 to 15,096 players).

#### **KEY PERSONNEL:**

Laurel J. Richie – President Renee Brown – Chief of Basketball Operations and Player Relations Christine Godleski – Chief Operating Officer Jamin Dershowitz – General Counsel Dee Kantner – Supervisor of Officials

#### KEY PLAYERS:

Top veterans: Seimone Augustus (Lynx), Sue Bird (Storm), Rebekkah Brunson (Lynx), Swin Cash (Sky), Tamika Catchings (Fever), Tina Charles (Sun), Katie Douglas (Fever), Candice Dupree (Mercury), Sylvia Fowles (Sky), Becky Hammon (Silver Stars), Lindsey Harding (Dream), Lauren Jackson (Storm), Asjha Jones (Sun), Crystal Langhorne (Mystics), Angel McCoughtry (Dream), Maya Moore (Lynx), Candace Parker (Sparks), Cappie Pondexter (Liberty), Diana Taurasi (Mercury), Penny Taylor (Mercury), Tina Thompson (Storm), Lindsay Whalen (Lynx), Sophia Young (Silver Stars).

Rising young stars: Matee Ajavaon (Mystics), Danielle Adams (Silver Stars), DeWanna Bonner (Mercury), Liz Cambage (Shock), Essence Carson (Liberty), Renee Montgomery (Sun), Epiphanny Prince (Sky), Danielle Robinson (Silver Stars). Courtney Vandersloot (Sky), Kia Vauohn (Liberty)

#### **KEY STATS:**

Ball size: 28.5" (high school and NCAA women's) 3-point line: 20'6 1/4" (International) Length of game: Four 10-minute quarters

#### ALL-STAR GAME:

The first WNBA All-Star Game was held in New York at Madison Square Garden in 1999. The Garden also hosted the event in 2003 and in 2006. Washington's Verizon Center (2002, 2007) is the other venue to host the game multiple times. Other All-Star Games were played in Phoenix (2000), Orlando (2001), and at Mohegan Sun Arena in Uncasville, Conn. (2009). Due to the Olympics, no All-Star Game was held in 2004 and 2008, although Radio City Music Hall in New York City was the site of an exhibition game on August 5, 2004, as the U.S. National Team, comprised mainly of WNBA greats, faced a squad of WNBA All-Stars in "WNBA vs. USA Basketball: The Game at Radio City." In 2010, the WNBA held a special event called "WNBA vs. USA Basketball: The Stars at the Sun" at Mohegan Sun Arena in order to accommodate the FIBA World Championship schedule.

#### INSPIRING WOMEN:

The Inspiring Woman Award is an annual honor that celebrates an individual who, on a daily basis, demonstrates her ability to inspire others through her commitment, passion and dedication to work, family, and community. Past honorees include Emmy-award winning news anchor Katie Couric (2011), U.S. Ambasador to the United Nations Susan Rice (2010), Emmy-award winning journalist Cokie Roberts (2009), Good Morning America's Robin Roberts (2008), Secretary of State Condoleezza Rice (2007), and the WNBA All-Decade Team (2006).

#### **DAWN STALEY AWARD:**

The Dawn Staley Community Leadership Award was announced in 2006 and is now presented annually to the player who best exemplifies the characteristics of a leader in the community and reflects Staley's contagious leadership, spirit, charitable efforts, and love for the game. Winners include Charde Houston (2010), Chamique Holdsclaw (2009), Tamika Raymond (2008), and Tamika Catchings (2007). A member of the WNBA's All-Decade Team, Staley, who retired following the 2006 season, established herself as one of the greatest ambassadors in women's basketball history, while also demonstrating outstanding leadership qualities as a coach on the collegiate level and as a philanthropist and humanitarian.

#### MARKETING

The WNBA maintains marketing, promotional, and media partnerships with a variety of top companies, each with varying levels of activation and integration in league operations.

Marketing and Promotional Partners: adidas, American Express, Bacardi, BBVA, Boost Mobile, CieAura, Coca-Cola, Deuce Brand, EA Sports, Gatorade, General Mills/Wheaties, Growums, Hayworth, HP, InterContinental Hotels Group (IHG) Hotels, Jamba Juice, NewTek, Nike, Panasonic, Pepperidge Farm, Pirate's Booty, Russell Athletic. Sanofi Aventis. Sanofi Pasteur. Spalding

Media Partners: USA Today, Parenting Group, Essence, Heart & Soul

The WNBA's marketing partners utilize the league to support women's sports and reach its strong fanbase of women, families, and young girls through advertising in WNBA nationally televised games, national promotions, player endorsements, and special events.

On A ug. 22, 2011 the WNBA and Boost Mobile, an industry leader in no-contract wireless service, announced a landmark multiyear marketing partnership that makes Boost Mobile the first leaguewide marquee partner of the WNBA. As the league's most prominent partner, Boost Mobile is tied closely to the WNBA brand on a national level. As part of this partnership, the Boost Mobile brand is prominently featured on the front of the game jerseys of 10 teams. Additionally, special programming highlighting the "WNBA's Top 15 Moments presented by Boost Mobile" is included as part of the league's 15th season celebration.

The WNBA has an extensive, highly integrated relationship with adidas. The sporting goods and apparel giant has served as the official outfitter of the WNBA, having unveiled new uniforms across the league in 2007 and again in 2011. In 2008, adidas became the first-ever presenting partner of the WNBA's entire postseason, including both the playoffs and Finals, and was the presenting partner for the 2011 WNBA All-Star Game.

Five WNBA teams have entered the league's Marquee Partnership program, which includes multiyear deals featuring branded sponsorship of game jerseys – the Phoenix Mercury partnering with Casino Arizona and Talking Stick Resort, the Los Angeles Sparks with Farmers Insurance Group, the Seattle Storm with Microsoft search engine Bing, the New York Liberty with Foxwoods Resort Casino, San Antonio Stars with H-E-B and the Washington Mystics with Inova Health System.

#### ATTENDANCE/TV RATINGS:



TABLE OF CONTENTS

2014 ROSTER

PLAYERS

Augustus

Brunson

Dantas

Liston

McCarville

L. Moore

M. Moore Peters

A. Taylor

Whalen White

Wright

Additional Rights

ADMINISTRATION

MEDIA

2013 SEASON

2013 PLAYOFFS

HISTORY

RECORDS

**PLAYOFFS** 

PRESEASON

**OPPONENTS** 

**WNBA** 

**COMMUNITY** 

### League History & Information

In 2011, WNBA attendance increased for the fifth consecutive year and regular-season TV viewership on ESPN2 reached its highest level since 2005, as fans responded to one of the most compelling seasons in the league's 15-year history.

Viewership for the league's showcase events also increased. Viewership for the WNBA All-Star Game on ABC was up 46 percent vs. the last All-Star on ABC in 2009 (there was no All-Star Game in 2010). Viewership for the 2011 WNBA Finals was up four percent over the 2010 championship series. U.S. ratings for the first round of the 2011 WNBA Draft on ESPN2.

The WNBA's broadcast coverage in 2011 included more than two dozen high-definition regular-season playoffs and Finals games on ESPN2 and ABC, as well as 70 regular-season games and up to six playoff games on NBA TV. In addition, all WNBA games were available online via WNBA LiveAccess unless: (a) They were televised on ABC or ESPN2 – in which case they streamed live on ESPN3.com and were later archived to WNBA.com, or (b) Their game window fell within a national broadcast window on ABC or ESPN2.

In July 2007, the WNBA signed a new, eight-year TV deal with ESPN that tipped off in 2009 and runs through 2016, the WNBA's 20th season. The agreement, which calls for ABC, ESPN, and ESPN2 to telecast WNBA games, includes rights fees, a first for any women's professional team sports league in the U.S.

#### **DIGITAL/SOCIAL MEDIA:**

WNBA Digital assets continued to increase in popularity as WNBA.com saw continued growth during the 2011 season, with daily unique visits up 13 percent and overall visits up 11 percent. WNBA games streamed online at WNBA.com via LiveAccess saw a 55 percent increase in unique users. In terms of social media, the WNBA YouTube channel experienced a 35 percent increase in video views this season. The WNBA Facebook page (www.Facebook.com/wnba) saw an 11 percent increase in fans.

#### **GLOBAL REACH:**

The WNBA has a wide impact on overseas markets. In 2011, WNBA games and programming reached a record 203 countries in 25 languages. In addition, for the sixth consecutive year, fans around the globe are able to view WNBA action via live Webcasts on WNBA.com.

End-of-season 2011 WNBA rosters featured 15 international players from seven countries and territories. Among the league's international contingent are the three-time MVP, Seattle Storm forward/center Lauren Jackson (Australia), the Indiana Fever's Tammy Sutton-Brown (Canada), the San Antonio Silver Stars' Sophia Young (St. Vincent), the Los Angeles Sparks' Ticha Penicheiro (Portugal), and Tulsa's Liz Cambage (Australia), whom the Shock selected with the No. 2 overall pick in the 2011 Draft.

#### WNBA DRAFT:

The 2014 WNBA Draft presented by Boost Mobile took place on April 14 at Mohegan Sun in Uncasville, Comm. The Connecticut Sun selected Stanford University forward Chiney Ogwumike as the No. 1 overall pick. The Tulsa Shock selected Odyseey Sims second, the San Antonio Stars tabbed Kayla McBride third, the New York Liberty chose Alyssa Thomas fourth, and the Indiana Fever took Natasha Howard fifth to round out the first five selections.

Six WNBA teams now fall under the independent ownership model: the Atlanta Dream, Chicago Sky, Connecticut Sun, Los Angeles Sparks, Seattle Storm, and Tulsa Shock.

The Tulsa Shock (formerly Detroit), which began play in Tulsa in 2010, is owned by Tulsa Pro Hoops L.L.C. The Connecticut Sun, which began operation in 2003 after relocating from Orlando, is owned by the Mohegan Tribe. The Chicago Sky is owned by Michael Alter.

Entering the 2013 season, seven women also serve as majority or minority owners of WNBA teams: Dr. Sheila Johnson (Washington Mystics); ; Mary Brock and Kelly Loeffler (Atlanta); and Dawn Trudeau, Ginny Gilder, and Lisa Brummel of Force 10 Hoops L.L.C. (Seattle Storm). A 10th, musical artist Michelle Williams, formerly of "Destiny's Child." is a minority owner of the Chicago Sky.

#### **KEY HIGHLIGHTS:**

On, Aug. 26, 2011, retired three-time league MVP Lisa Leslie became the first former WNBA player to become part owner of a team when she joined the existing ownership group of the Los Angeles Sparks led by Paula Madison and investors Kathy Goodman and Carla Christofferson.

In 2010, Tina Thompson of the Los Angeles Sparks became the all-time scoring leader with 6,413 points, surpassing her former teammate, Lisa Leslie (6,263) who retired following the 2009 season.

Tina Charles won the 2010 WNBA Rookie of the Year award after averaging 15.5 ppg, 11.7 rpg, and 1.7 bpg, while also setting league records for most rebounds (398) and doubles-doubles (22) in a season.

Lauren Jackson won the 2010 WNBA MVP presented by Kia Motors award and also took home 2010 WNBA Finals MVP honors.

Jackson also became the third player to earn WNBA MVP honors three times (2003, 2007, 2010), joining the Sparks' Lisa Leslie (2001, 2004, 2006) and the Houston Comets' Sheryl Swoopes (2000, 2002, 2005). Houston's Cynthia Cooper earned the award twice (1997, 1998). The others to capture MVP honors are the Sacramento Monarchs' Yolanda Griffith (1999), the Sparks' Candace Parker (2008, when she became the first rookie in league history to earn the award), and the Phoenix Mercury's Diana Taurasi (2009).

Lisa Leslie of the Los Angeles Sparks became the first – and only – WNBA player to capture the regularseason, All-Star, and Finals MVP awards in the same season (2001).

Candace Parker became the first WNBA player to win Rookie of the Year and Most Valuable Player in the same season (2008). The first selection in the 2008 WNBA Draft, she earned both honors after leading the league in double-doubles and rebounds per game, while also ranking second in blocks per game and fourth in points per game.

Lauren Jackson became the WNBA's youngest (26 years, 77 days) and fastest (209 games) to score her 4,000th career point on July 27, 2007. Diana Taurasi subsequently surpassed Jackson as the fastest to 4,000 points in terms of fewest games played when she reached the milestone on July 27, 2009 in just 197 games.

Taurasi rewrote the WNBA scoring records in 2006 when she led the league with 25.3 points per contest, became the first WNBA player to top 800 points in a single season (860), and the single-season mark for three-point field-goals (121), and the single-game mark for points (47, a number later equaled by the Storm's Lauren Jackson in 2007).

Sheryl Swoopes, who earned MVP and Defensive Player of the Year honors in 2000 and 2002, recorded the league's first triple-double (14 points, 15 rebounds, 10 assists) vs. the Detroit Shock on July 27, 1999.

Lisa Leslie became the first player to dunk in a WNBA game when she did so on July 30, 2002 versus the Miami Sol. Candace Parker, also of the Sparks, was the second, dunking versus the Indiana Fever on June 22, 2008.

#### WNBA CARES:

Through the WNBA Cares initiative, the league is deeply committed to creating programs that improve the quality of life for all people, with a special emphasis on promoting health and wellness, youth and family development, and education. WNBA teams and players donate countless dollars and hours each year through league programs including WNBA FIT. Breast Health Awareness, and WNBA Green.



## TABLE OF CONTENTS 2014 ROSTER

### PLAYERS

Augustus

Brunson

Dantas

Liston McCarville

L. Moore

M. Moore

Peters

A. Taylor

Whalen

White Wright

Additional Rights

ADMINISTRATION

MEDIA

2013 SEASON

2013 PLAYOFFS

HISTORY

RECORDS

PLAYOFFS

PRESEASON

**OPPONENTS** 

#### **WNBA**

**COMMUNITY** 

### League Milestones

#### 1996

APR. 24 The NBA Board of Governors approved the concept of a WNBA.

AUG. 7 Val Ackerman is named the first president of the WNBA.

OCT. 23 Sheryl Swoopes became the first player signed by the WNBA.

OCT. 30 WNBA announced eight teams to compete in the inaugural season — Charlotte, Cleveland, Houston, Los Angeles, New York, Phoenix, Sacramento and Itah

#### 1997

JAN. 2 The Initial Player Allocation distributed the league's first 16 players (two per team). Cynthia Cooper, Jennifer Gillom, Lisa Leslie, Sheryl Swoopes and Teresa Weatherspoon were among the allocated players.

APR. 19 The WNBA and Spalding introduced the league's official orange-and-oatmeal game ball at the WNBA Pre-Draft Camp at Disney's Wide World of Sports complex in Orlando, Fla.

APR. 8 The Houston Comets selected USC forward Tina Thompson as the No. 1 draft pick in the inaugural WNBA Draft.

JUNE 21 The New York Liberty and Los Angeles Sparks participated in the first WNBA game at the Great Western Forum in Inglewood, Calif. Sparks guard Penny Toler scored the league's first basket at 19:01. New York won 67-57.

JUNE 23 The Utah Starzz became the first team to surpass the 100-point mark in a 102-89 victory against Los Angeles.

JULY 2 New York forward Rebecca Lobo won her 100th consecutive game when the Liberty defeated Houston 70-67. The streak was composed of Lobo's 35-0 senior season at UConn, 60-0 mark as a member of the U.S. Olympic Team and 5-0 record as a member of the Liberty. The streak ended at 102.

AUG. 30 The Houston Comets became the first WNBA champion following a 65-51 win over the New York Liberty at The Summit in Houston.

**OCT. 1** The WNBA announced that franchises in Detroit and Washington would join the league as expansion teams for the 1998 season.

#### 1998

APR. 22 The WNBA announced the addition of expansion teams in Orlando and Minnesota for the 1999 season.

JUNE 19 Los Angeles center Lisa Leslie set a WNBA single-game record with 21 rebounds in the Sparks' 78-75 victory over New York.

JUNE 21 Los Angeles center Lisa Leslie notched her seventh straight double-double, setting a WNBA record

JULY 18 Houston guard Cynthia Cooper became the first player to reach 1,000 career points during the Comets' 75-44 rout of Sacramento.

JULY 29 Sacramento guard Ticha Penicheiro dished out a league single-game record 16 assists in a 75-67 loss vs. Cleveland. Penicheiro led the league in assists per game for six consecutive seasons (1998-2003).

AUG. 29 In Game 2 of the WNBA Finals, Houston, who trailed Phoenix 1-0 in the best-of-three series, erased a 12-point deficit in the final 7:24, forced overtime and won the game. Houston went on to win the series and claimed its second of four titles.

#### 1990

APR. 29 The WNBA and WNBPA signed the league's first collective bargaining agreement.

JUNE 7 The WNBA announced the addition of four expansion teams to begin play in 2000 – Indiana, Miami, Portland and Seattle.

JULY 14 Whitney Houston sang the National Anthem in front of a capacity crowd of 18,649 at New York's Madison Square Garden for the Inaugural WNBA All-Star Game. The West defeated the East 79-61 as Sparks center Lisa Leslie was named MVP.

JULY 27 Houston forward Sheryl Swoopes recorded the WNBA's first triple-double with 15 points, 14 rebounds and 10 assists in an 85-46 win over Detroit at the Compaq Center.

SEPT. 4 New York guard Teresa Weatherspoon nailed a shot from beyond the midcourt line with 2.4 seconds remaining to give the Liberty a 68-67 victory over the Houston Comets in Game 2 of the WNBA Championship. The shot sent the series to a decisive Game 3. The Comets won Game 3 and captured their third straight WNBA title.

#### 2000

JUNE 7 Cleveland forward Eva Nemcova ended her record streak of 66 consecutive free throws made with a miss against Orlando. Nemcova did not miss from the foul line from June 14, 1999 to June 5, 2000.

JULY 17 The West defeated the East 73-61 at the 2000 WNBA All-Star Game at America West Arena in Phoenix. Houston forward Tina Thompson captured MVP honors.

AUG. 25 Cleveland guard Suzie McConnell Serio was the recipient of the first Kim Perrot Sportsmanship Award. The award was named in honor of former Houston guard Kim Perrot, who passed away from cancer in 1999.

AUG. 26 Houston guard Cynthia Cooper turned in a clutch performance to earn her fourth WNBA Finals MVP as the Comets claimed their fourth straight title by defeating the New York Liberty. In Game 1 of the series at Madison Square Garden, Cooper converted a crucial three-point play with 25.4 seconds left to push the Comets' lead to five. In Game 2, she scored six of her 25 points in overtime and nine of Houston's final 18 points. She retired following the season as the WNBA's all-time scoring leader (2,537 points).

#### 2001

JUNE 2 Houston's Van Chancellor became the first WNBA coach to record 100 victories as the Comets defeated the Detroit Shock 74-73.

JUNE 7 Utah center Margo Dydek recorded the WNBA's second triple-double, setting a league record for blocked shots in the process, as her 12 points, 11 rebounds and 10 blocks led Utah to an 82-79 win over Orlando.

JULY 3 Washington and Seattle battled through four overtime periods — the most in WNBA history — before the Mystics edged the Storm 72-69.

JULY 7 Minnesota forward Katie Smith set the WNBA single-game scoring record with a 46-point performance, including six 3-pointers, in a 100-95 overtime loss at Los Angeles.

JULY 14 The West three-peated at the 2001 WNBA All-Star Game in Orlando, Fla., as it defeated the East 80-72. Los Angeles center Lisa Leslie earned her second All-Star MVP award

JULY 30 Los Angeles center Lisa Leslie scored her 2,538th point to become the WNBA's all-time career scoring leader, surpassing Houston guard Cynthia Cooper. AUG. 10 Minnesota forward Katie Smith scored 22 points in the Lynx' 65-51 win over Seattle to break the WNBA single-season scoring record of 686 points set by Cynthia Cooper in 1999.

AUG. 11 The L.A. Sparks were the first WNBA team to go undefeated at home in a season, finishing 16-0 at STAPLES Center.

AUG. 13 Minnesota forward Katie Smith scored 29 points in a 74-60 loss at Houston, enabling her to set the highest single-season scoring average in WNBA history with 23.1 ppg. Smith rewrote the WNBA record books with seven single-season league records: scoring average, points (739), FTM (246), FTA (275), 3FGA (240), minutes played (1,234) and average minutes (38.6 mpg).

AUG. 27 The Charlotte Sting, after dropping the opener of the Eastern Conference Finals at home, went into Madison Square Garden and took both games against the Liberty, ending New York's hopes of making a third straight trip to the WNBA Championship. Charlotte advanced to the championship after beginning the season with a 1-10 record.

SEPT. 1 The Los Angeles Sparks claimed their first WNBA Championship and gave Los Angeles a sweep of professional basketball titles, following the L.A. Lakers' second straight NBA Championship. Lisa Leslie became the first WNBA player to capture all three MVP awards in the same season (regular season, All-Star, Finals), and joined NBA greats Shaquille O'Neal, Michael Jordan and Willis Reed as the only professional basketball players to accomplish that feat. Sparks coach Michael Cooper became the first to claim NBA and WNBA titles, having won five NBA titles with the Lakers.

**SEPT. 1** The WNBA welcomed its 10 millionth fan prior to Game 2 of the WNBA Finals at the STAPLES Center in Los Angeles.

NOV. 13 The Seattle Storm won the first pick in the 2002 WNBA Draft in the inaugural WNBA Draft Lottery, held in New York.

#### 2002

JUNE 4 Minnesota guard Katie Smith became the WNBA's all-time career leader for three-pointers made, surpassing Houston guard Cynthia Cooper (232). Smith set the mark during the Lynx' 78-68 loss to the Seattle Storm.



## SCHEDULE TABLE OF CONTENTS

### 2014 ROSTER

#### PLAYERS

Augustus

Brunson

Dantas

Liston McCarville

IVICCAI VIII

L. Moore

M. Moore

Peters

A. Taylor

Whalen

White

Wright

Additional Rights

ADMINISTRATION MEDIA

2013 SEASON 2013 PLAYOFFS

2013 I L/41 OF F

HISTORY

RECORDS

**PLAYOFFS** 

PRESEASON

**OPPONENTS** 

**WNBA** 

**COMMUNITY** 

### League Milestones

JUNE 5 New York guard Teresa Weatherspoon became the first WNBA player to record 1,000 assists during the Liberty's 60-59 win over the Detroit Shock at Madison Square Garden.

JUNE 8 The Orlando Miracle and Cleveland Rockers squared off in the longest game in WNBA history. The Miracle won 103-99 in the 2:57 contest that spanned three overtimes.

JUNE 22 Utah forward Natalie Williams recorded the first 20/20 performance in WNBA history when she scored 22 points and grabbed 20 rebounds in Utah's 77-61 win over Sacramento at ARCO Arena.

JULY 15 The West earned its fourth straight win in the 2002 WNBA All-Star Game in Washington, D.C., edging the East 81-76. Sparks center Lisa Leslie took All-Star MVP honors for the second straight year and third time in her career.

JULY 22 Los Angeles center Lisa Leslie became the first WNBA player to record 3,000 points during the Sparks' 92-84 win over Orlando at STAPLES Center. Leslie recorded 24 points and 21 rebounds (tying the league record she set on 6/19/98).

JULY 30 Los Angeles center Lisa Leslie became the first WNBA player to dunk in a game when she threw down a one-handed breakaway with 4:44 remaining in the first half in Los Angeles' 82-73 loss to Miami at STAPLES Center.

AUG. 9 Utah center Margo Dydek became the first WNBA player to record 500 career blocks.

AUG. 15 Washington forward Chamique Holdsclaw became the first player to lead the league in both scoring (19.9 ppg) and rebounding (11.6 rpg) in a single season.

AUG. 29 Los Angeles rookie guard Nikki Teasley nailed the game-winning shot in the waning seconds of Game 2 of the WNBA Finals, and gave the Los Angeles Sparks their second consecutive WNBA title. New York failed to win in its fourth all-time WNBA Finals appearance (0-4). Lisa Leslie earned Finals MVP honors for the second straight year.

OCT. 8 The WNBA Board of Governors votes to restructure the WNBA to allow individual team ownership, and to allow teams to be owned by non-NBA markets.

**OCT. 11** The WNBA announced the Orlando Miracle will relocate to another city designated by the WNBA prior to the 2003 regular season.

**NOV. 3** The WNBA announced the addition of a franchise in San Antonio that will begin play in 2003.

**NOV. 27** The Miami Sol announced it would not assume ownership of the team after its operating agreement with the WNBA expired.

DEC. 5 The WNBA announced the Utah Starzz would relocate to San Antonio for the 2003 season and would be owned and operated by Spurs Sports & Entertainment. The franchise was later introduced as the San Antonio Silver Stars.

**DEC. 30** The Portland Fire announced it would not assume ownership of the team after its operating agreement with the WNBA expired.

#### 200

JAN. 10 San Antonio announced "Silver Stars" as its official team name

JAN. 28 The WNBA announced the Orlando Miracle would relocate to Connecticut for the 2003 season and would be owned and operated by the Mohegan Sun. The Sun is the first independently owned and operated WNBA team, and the first team with its home in a non-NBA market.

APR. 24 The WNBA holds the second annual Draft Lottery and a Dispersal Draft to disseminate players from the Miami Sol and Portland Fire. The Cleveland Rockers win the Lottery, while the Detroit Shock make Ruth Riley, formerly of the Sol, the first selection in the Dispersal Draft.

APR. 25 The WNBA and WNBPA announced that they signed a new collective bargaining agreement covering four seasons with a league option for a fifth year. The agreement introduced the first free agency system in women's professional sports.

APR. 5 Cleveland selected Mississippi State's LaToya Thomas as the first overall pick in the 2003 draft

APR. 9 Houston guard Cynthia Cooper, a twotime WNBA MVP and four-time WNBA Finals MVP, announced her return (from retirement) to the WNBA and the Comets for the 2003 season

MAY 23 Washington Mystics forward Chamique Holdsclaw broke the WNBA record for rebounds in a game, grabbing 24 in a season-opening win over the Charlotte Sting. She also added 22 points and became the first WNBA player to record two 20-point, 20-rebound performances.

MAY 31 Washington Mystics forward Chamique Holdsclaw became the third-fastest player to 2,000 points and the fourth-fastest player to 1,000 rebounds, passing both milestones in a 71-60 loss at Indiana.

JUNE 7 Seattle Storm forward Lauren Jackson became the youngest player in WNBA history to reach the 1,000-point plateau at 22 years and 27 days old.

JUNE 10 Minnesota Lynx guard Katie Smith became the first WNBA player to record 300 three-point field goals in her career.

JULY 1 Minnesota guard Katie Smith became the second-fastest player to reach 2,500 career WNBA points (139 games).

JULY 12 The West All-Stars captured their fifth straight WNBA All-Star game in New York's Madison Square Garden by defeating the East All-Stars 84-75. Los Angeles guard Nikki Teasley earned the MVP award

JULY 31 Seattle Storm forward Lauren Jackson tallied 23 points and 20 rebounds, becoming only the fourth player in WNBA history to record a 20-point, 20-rebound performance.

AUG. 6 Seattle guard Sue Bird notched her eighth point-assist double-double of the year, adding to her single-season record.

AUG. 12 Seattle's Lauren Jackson's streak of consecutive double-doubles (points, rebounds) to extended seven straight games.

AUG. 25 Los Angeles guard Nikki Teasley finished the year averaging 11.5 points, 6.3 assists and 5.1 rebounds and became the first player in WNBA history to average more than 10 points, five assists and five rebounds in a season.

SEPT. 14 Seattle Storm forward Lauren Jackson became the first international player to win the WNBA's Most Valuable Player.

SEPT. 16 The Detroit Shock won their first WNBA title by defeating the L.A. Sparks in front of a sell-out crowd of 22,076 (a WNBA single-game record). Detroit's Ruth Riley recorded a career-high 27 points in Game 3 and won the Finals MVP award.

SEPT. 19 The Cleveland Cavaliers/Gund Arena Company announced it would no longer operate the Cleveland Rockers.

**SEPT. 23** Connecticut's Rebecca Lobo, one of three original players signed by the WNBA, retired after a seven-year career.

DEC. 3 The Phoenix Mercury won the first pick in the 2004 WNBA Draft in the third annual WNBA Draft Lottery

DEC. 17 The Board of Governors announced three rules changes. The three-point line moved from 19'9" to 20' 61/4", and the lane was widened from 12' to the NBA width of 16'. The 30-second shot clock resets to 20 seconds (as opposed to 30 seconds under the previous rule) when a defensive foul or other defensive violation occurs with less than 20 second remaining on the shot clock.

#### 2004

JAN. 6 The WNBA held a Dispersal Draft to disseminate the players from the Cleveland franchise. The Phoenix Mercury selected forward Penny Taylor with the first overall selection.

APR. 17 Phoenix took University of Connecticut's Diana Taurasi with the first pick of the 2004 WNBA Draft

JUNE 17 Ticha Penicheiro passed Teresa Weatherspoon to take over the number one spot in career assists.

JULY 29 Lisa Leslie scored her 4,000th career point becoming the first WNBA player to reach the milestone.

AUG. 2-31 The WNBA stopped play to give players the opportunity to compete in the 2004 Olympic Games in Athens, Greece.

AUG. 5 USA Basketball beat the WNBA All-Stars 74-58 at historic Radio City Music Hall. The game was a send-off for the U.S. National team as they prepared for the Olympics.

SEPT. 10 Lisa Leslie recorded the WNBA's third triple-double, tying Margo Dydek's record for blocked shots in the process, as her 29 points, 15 rebounds and 10 blocked shots led Los Angeles to an 81-63 victory over the Detroit Shock.

OCT. 12 The Seattle Storm won their first WNBA title against the Connecticut Sun before a sell-out crowd of 17,072. For the first time in WNBA history, all three games of the WNBA Finals were sell-outs. Seattle guard Betty Lennox averaged 22.3 points in the finals and earned MVP honors.



### League Milestones

SCHEDULE

TABLE OF CONTENTS

2014 ROSTER

Augustus

**PLAYERS** 

Brunson

Dantas Liston

McCarville

L. Moore

M. Moore

Peters

A. Taylor

Whalen

White Wright

Additional Rights

ADMINISTRATION MEDIA

2013 SEASON

2013 PLAYOFFS

**HISTORY** 

RECORDS PLAYOFFS

PRESEASON

. ........

**OPPONENTS** 

**WNBA** 

**COMMUNITY** 

DEC. 1 The Charlotte Sting beat the odds to win the first pick in the 2005 WNBA Draft in the WNBA Draft Lottery. Charlotte had only a 9.7 percent chance of winning the top pick.

#### 2005

FEB. 8 NBA Commissioner David Stern announced that the WNBA will becoming to Chicago for the 2006 season. The Chicago Sky is the second WNBA team to be owned and run by an entity outside of the NBA. In 2003, the Connecticut Sun became the first independently owned WNBA team.

APR. 16 Charlotte took University of Minnesota's Janel McCarville with the first pick of the 2005 WNBA Draft.

MAY 24 Sheila Johnson, co-founder of Black Entertainment Television, became the WNBA's first African-American female owner when she joined Ted Leonsis' Lincoln Holdings LLC, which in turn purchased the Washington Mystics from Washington Wizards' owner Abe Pollin.

MAY 25 The Chicago Sky announced the hiring of former Boston Celtics great and Hall-of-Famer Dave Cowens as head coach.

JULY 13 Minnesota guard Katie Smith became the first woman in U.S. basketball history to score 5,000 points.

AUG. 18 Seattle's Anne Donovan became the first female WNBA coach – and fourth in the league – to win 100 games.

**SEPT. 18** Houston forward Sheryl Swoopes became the first three-time WNBA Most Valuable Player in league history.

SEPT. 20 Sacramento Monarchs clinch the 2005 WNBA title bringing the city of Sacramento its first basketball title.

OCT. 24 The Minnesota Lynx beat the odds to win the first pick in the 2006 WNBA Draft in the fifth annual WNBA Draft Lottery. Minnesota had only a 16.7 percent chance of capturing the first pick.

NOV. 16 The Chicago Sky selected 13 players in the WNBA Expansion Draft: Jia Perkins (Charlotte), Brooke Wyckoff (Connecticut), Elaine Powell (Detroit), Kiesha Brown (Houston), Deanna Jackson (Indiana), Laura Macchi (Los Angeles), Stacey Lovelace (Minnesota), DeTrina White (New York), Ashley Robinson (Phoenix), Bernadette Ngoyisa (San Antonio), Chelsea Newton (Sacramento), Francesca Zara (Seattle) and Stacey Dales-Schuman (Washington).

#### 2006

FEB. 1 The WNBA announces the 2006 WNBA Draft and Pre-Draft Camp will be held in Boston. The WNBA events will conclude a week-long celebration of women's basketball emanating from Boston.

APR. 5 The league holds the 2006 WNBA Draft, and Minnesota takesLouisiana State University guard Seimone Augustus as the No. 1 overall pick. It was the first time the WNBA Draft was held outside of the New York area and it concluded a week-long celebration of women's basketball emanating from Roston

JUNE 13 The WNBA All-Decade Team is selected by fans, a panel of national and WNBA-market media and the league's current players and coaches. The team is comprised of the 10 best and most influential players from its first 10 years of play, including Sue Bird, Tamika Catchings, Cynthia Cooper, Yolanda Griffith, Lauren Jackson, Lisa Leslie, Katie Smith, Dawn Staley, Sheryl Swoopes and Tina Thompson. Van Chancellor, who led the Houston Comets to consecutive WNBA championships in the league's first four seasons, was named the WNBA's Coach of Decade

JUNE 12 The 2006 WNBA All-Star Game takes place at New York City's Madison Square Garden. Four rookies — Seimone Augustus, Cappie Pondexter, Sophia Young and Candice Dupree — are named All-Stars. The East squad, led by All-Star MVP Katie Douglas of the Connecticut Sun, earns its first-ever victory with a 98-82 decision. Off the court, the inaugural All-Star Salute: Celebrating Inspiration Luncheon is a key highlight of the festivities.

JUNE 23 In a game vs. San Antonio, L.A. Sparks center Lisa Leslie scores the 5,000th point in her WNBA career, becoming the first player in WNBA history to reach that milestone

AUG. 10 Diana Taurasi scores a WNBA single-game record 47 points in a triple-overtime game against Houston.

AUG. 30 As part of the League's 10th Anniversary season, the WNBA Greatest Moment presented by AOL.com is unveiled during Game 1 of the 2006 WNBA Finals. Fans, who were able to log on to www. aol.com/wnba, voted Teresa Weatherspoon's half-court, buzzer-beater — a shot that propelled the New York Liberty to victory in Game 2 of the 1999 WNBA Finals and on to a deciding Game 3 against the Houston Comets — as their favorite moment in the WNBA's 10-year history.

SEPT. 3 Lisa Leslie of the Los Angeles Sparks is named MVP of the league for the third time in her career after having also earned the honor in 2001 and 2004. Leslie joined the Houston Comets Sheryl Swoopes as the only players in WNBA history to capture MVP honors three times.

SEPT. 9 The 2006 WNBA Finals saw the Detroit Shock earn their second title when they topped the Sacramento Monarchs in the first Finals matchup ever to reach a deciding fifth game. The historic game featured a sellout crowd of 19,671 at Joe Louis Arena in Detroit, the second highest Finals crowd in WNBA history. Deanna Nolan is named Finals MVP.

OCT. 26 The Phoenix Mercury won the sixth annual Draft Lottery and earned the top pick in the 2007 WNBA Draft. It marked the first time that the team whose odds of winning the top pick were mathematically the smallest actually came away with the #1 pick.

NOV. 7 The WNBA announces the creation of the Dawn Staley Community Leadership Award. The award will be presented to the player who best exemplifies the characteristics of a leader in the community and will reflect Staley's contagious leadership, spirit, charitable efforts and love for the game

DEC. 7 The WNBA Board of Governors approved the sale of the Los Angeles Sparks to an investment group led by Katherine E. Goodman and Carla J. Christofferson.

**DEC. 13** The Charlotte Bobcats Organization announces that it will no longer operate the Charlotte Sting.

#### 2007

JAN.8 The WNBA holds a Dispersal Draft to disseminate the players from the Charlotte franchise. The Chicago Sky select guard Monique Currie with the first overall selection.

JAN. 31 The WNBA Board of Governors approved the sale of the Houston Comets to Hilton Koch/Hilton Acquisitions. LLC.

FEB. 16 Electronic Arts announce that six WNBA players are featured in a new videogame NBA STREET Homecourt. Sue Bird, Tamika Catchings, Lauren Jackson, Lisa Leslie, Sheryl Swoopes and Diana Taurasi are the first female professional athletes to ever be featured and go head-to-head with their male counterparts in a videogame.

MAR. 31 Former University of Texas Coach Jody Conradt becomes the inaugural recipient of the WNBA Inspiring Coach Award.

APR. 4 The 2007 WNBA Draft presented by adidas takes place in Cleveland, marking the second straight year that the Draft was held immediately following the NCAA Women's Division I Championship Game and conducted in the same city as the Final Four. The Phoenix Mercury make Lindsey Harding the top overall pick before trading her to the Minnesota Lynx in exchange for Tangela Smith. The fast-paced Draft earned a place in league history when Jessica Davenport, the second overall pick, was subsequently traded from San Antonio to New York in exchange for all-star guard Becky Hammon and a future selection. It marked the first time in WNBA history that the top two picks were traded on Draft Day.

JULY 15 The 2007 WNBA All-Star Game, the league's eighth such contest, was played in front of a sellout audience on July 15 at the Verizon Center in Washington, D.C. A crowd of 19,487 fans witnessed the East defeat the West, 103-99, as Cheryl Ford of the Detroit Shock clinched the MVP honors.

JULY 15 Signaling a major milestone in its second decade, the WNBA reached an eight-year agreement with ESPN to have ABC, ESPN and ESPN2 televise games through the 2016 season. The agreement extends the WNBA's relationship with ESPN, which began in 1997. to 20 seasons.

JULY 24 Seattle's Lauren Jackson scored 47 points in a 97-96 OT loss to the Washington Mystics, tying Diana Taurasi for the WNBA record for most points in a single game.

JULY 27 Lauren Jackson scored her 4,000th career point during a 89-75 win over the Indiana Fever, becoming the youngest and fastest player in league history to reach the milestone.

SEPT. 5 Lauren Jackson is named WNBA MVP for the second time in her career after having also earned the honor in 2003. Jackson led the WNBA in scoring, rebounding and double-doubles and was also named the WNBA's Player of the Week on five occasions. Jackson joined Lisa Leslie, Sheryl Swoopes and Cynthia Cooper as the only players in WNBA history to capture multiple MVP honors.



# SCHEDULE TABLE OF CONTENTS 2014 ROSTER

Augustus

**PLAYERS** 

Brunson

Dantas Liston

McCarville

L. Moore

M. Moore

Peters

A. Taylor

Whalen

White Wright

Additional Rights

**ADMINISTRATION** 

MEDIA 2013 SEASON

2013 PLAYOFFS

HISTORY

RECORDS PLAYOFFS

PRESEASON

\_\_\_\_\_

**OPPONENTS** 

**WNBA** 

**COMMUNITY** 

### League Milestones

SEPT. 16 The 2007 WNBA Finals saw the Phoenix Mercury win their first-ever championship. Cappie Pondexter was named MVP. The Mercury defeated the defending champion Detroit Shock in five games. It marked the first time the WNBA Championship has been won on the road, and Mercury head coach Paul Westhead became the first head coach to win both a WNBA and an NBA title (1980, Los Angeles Lakers). Total attendance for the 2007 WNBA Finals was 74,178, establishing a new all-time WNBA Finals record.

OCT. 17 WNBA President Donna Orender announced that the city of Atlanta was awarded a WNBA expansion team for the 2008 season. The new team will be owned and operated by Atlanta businessman J. Ronald Terwilliger.

OCT. 23 The Los Angeles Sparks won the seventh annual Draft Lottery and earned the top pick in the 2008 WNBA Draft The Sparks won the lottery for the first time in their history, after tying the Minnesota Lynx for fewest wins in 2007.

#### 2008

JAN. 28 The WNBA and the WNBAPA sign the league's third collective bargaining agreement covering six seasons, commencing with the 2008 season and continuing through 2013.

JAN. 29 Rule changes are announced for the 2008 season and include the following: the inbounding rule will permit a player to pass the ball anywhere (frontcourt or backcourt) on the court during the final minute of the fourth period and any overtime period; players not occupying lane spaces shall remain behind the three-point line during free-throws.

FEB. 6 The WNBA held an Expansion Draft to build the inaugural roster of the Atlanta Dream. The Dream chose one player from each team, including Kristen Mann, Betty Lennox, Katie Feenstra, and Kristin Haynie. Atlanta also orchestrated trades for Iziane Castro Marques and Ivory Latta.

FEB. 28 Force 10 Hoops, LLC, the entity owned by Seattle business-women and civic leaders Anne Levinson, Ginny Gilder, Lisa Brummel and Dawn Trudeau, purchased the Seattle Storm. Seven WNBA teams now fall under the independent ownership model: Atlanta, Chicago, Connecticut, Houston, Los Angeles, Seattle, and Washington.

APR. 9 The 2008 WNBA Draft presented by adidas takes place in Tampa, marking the third straight year that the Draft was held immediately following the NCAA Women's Division I Championship Game and conducted in the same city as the Final Four. The Los Angeles Sparks make Candace Parker the top overall pick. Sylvia Fowles was selected No. 2 by Chicago, followed by the selection of Candice Wiggins by the Minnesota Lynx.

May 17 Candace Parker of the Los Angeles Sparks nearly posted a triple-double in her pro debut on vs. Phoenix. She had 34 points, 12 rebounds and 8 assists. Her 34 points broke the record for a rookie in a debut game.

May 29 On May 29 in a double-overtime loss at Indiana, Candace Parker became the first player in WNBA history to record a 5x5, which is total of five or more in five different categories. Parker had 16 points, 16 rebounds, six blocks, five assists and five steals

JUNE 6 Tina Thompson of the Houston Comets becomes just the second player in WNBA history to reach the 5.000 point milestone, joining Lisa Leslie.

#### JUNE 22 & 24

Candace Parker dunks in back-to-back games, joining Lisa Leslie as the only players to have dunked in a WNBA game.

JUNE 28 Lisa Leslie of the Los Angeles Sparks becomes the first WNBA player to record 3,000 career rehounds

JULY 30 Robin Roberts, co-anchor of ABC News' Good Morning America, is honored as the recipient of the 2008 WNBA Inspiration Award. Roberts is the keynote speaker at the WNBA Inspiring Women Luncheon in San Francisco, an event that also honored the U.S. Olympic Women's Basketball Team and served as a final send-off to the Beijing for the Olympic Games.

#### JULY 28-AUG. 27

The WNBA stops play to give players the opportunity to compete in the 2008 Olympic Games in Beijing, China. The U.S. Olympic Women's Basketball Team defeated Australia in the gold medal game, while Russia defeated China for the bronze. The United States has now won four consecutive Olympic gold medals.

AUG. 31 Katie Smith of the Detroit Shock reaches the 5,000 career point milestone, joining Lisa Leslie and Tina Thompson.

SEPT. 5 Ticha Penicheiro of the Sacramento Monarchs becomes the first player in WNBA history to record 2,000 career assists.

OCT. 3 Los Angeles Sparks forward Candace Parker is named the Hanns-G 'Go Beyond' Rookie of the Year as well as the WNBA Most Valuable Player presented by T-Mobile. It marks the first time a rookie won both awards in the same year. The top overall pick in the 2008 WNBA Draft, Parker capped a season in which she also earned All-WNBA First Team honors, two Hanns-G 'Go Beyond' Rookie of the Month Awards (May and July), one Player of the Week Award (Aug. 31) and the Peak Performer Rebounding Award.

OCT. 5 The 2008 WNBA Finals saw the Detroit Shock sweep the San Antonio Silver Stars in three games. The Shock earned their third championship in six years. Detroit's Katie Smith was named Finals MVP

**DEC. 2** The League announced that the Houston Comets, an original member of the WNBA, would suspend operations.

DEC. 9 The WNBA holds a Dispersal Draft of the Houston Comets players. Teams drafted in inverse order of their regular-season finish in 2008. The Atlanta Dream selected Sancho Lyttle with the fripick, the Washington Mystics chose Matee Ajavon with the second selection and the Chicago Sky took Mistie Williams with the third pick.

**DEC 9** The Atlanta Dream won the eighth annual WNBA Draft Lottery and earned the top pick in the 2009 WNBA Draft. The winning team had 420 chances out of 1,000 to receive the first overall selection. The lottery went exactly according to odds for the first time in WNBA history.

#### 2009

FEB.5 The WNBA Board of Governors voted to allow the expanded use of instant replay by game officials. The two modifications will allow referees to use instant replay 1.) to determine at any point during a game whether a field goal was correctly scored as a two- or three-point field goal, and, for the purposes of awarding the correct number of free throws, whether a shooter was fouled while taking a two- or three-point attempt and 2.) when the game clock malfunctions during a play concluding with no time remaining on the clock (0:00) at the end of any quarter or overtime period.

APRIL 7 University of Tennessee head coach Pat Summit was named the recipient of the WNBA's Inspiring Coach Award.

APRIL 9 The 2009 WNBA Draft presented by adidas takes place at the NBA Entertainment studios in Secaucus, NJ. Angel McCoughtry, Kristi Toliver and Marissa Coleman were selected as the top three overall picks.

MAY 13 WNBA Live Access, a new feature on WNBA.com that provides fans with free access to more than 200 live game Webcasts, is launched and allows fans around the world to access live game Webcasts on individual team Web sites

JUNE 1 The Phoenix Mercury announces a ground breaking marquee partnership with LifeLock to launch the first-ever branded jersey in WNBA or NBA history. The LifeLock name will appear on the front of Phoenix Mercury player jerseys and on warm-up suits through the 2011 season.

JUNE 5 The Los Angeles Sparks reach an agreement with the Farmer's Insurance Group of Companies to become the second team to secure a marquee partnership and wear branded jerseys. The Farmer's Insurance Group of Companies name and logo will appear on player jerseys.

**JUNE 14** Raymond is named the recipient of the 2009 Dawn Staley Community Leadership Award.

JULY 17 Sue Bird of the Seattle Storm reaches the 3,000-point plateau, becoming just the third player in league history to score 3,000 points and hand out 1,000 career assists (Shannon Johnson and Vickie Johnson).

JULY 29 Cokie Roberts, political commentator for ABC News, senior news analyst for NPR News, and bestselling author, is honored as the recipient of the 2009 WNBA Inspiration Award. Roberts served as the keynote speaker at the WNBA Inspiring Women Luncheon in Chicago.

AUG. 10 Lisa Leslie of the Los Angeles Sparks becomes the first player in WNBA history to record 6,000 career points.

AUG. 15 Lauren Jackson of the Seattle Storm scores her 5,000th point against the Atlanta Dream, becoming the youngest and fastest player in league history to reach the milestone. Jackson joins Lisa Leslie, Tina Thompson and Katie Smith as the WNBAís 5.000 point scorers.

SEPT. 5 Diana Taurasi of the Phoenix Mercury scores her 4,000th point, eclipsing Lauren Jackson as the youngest and fastest player in league history to reach the milestone. Taurasi accomplishes the feat in 197 oames.



### League Milestones

SCHEDULE
TABLE OF CONTENTS
2014 ROSTER

Augustus

**PLAYERS** 

Brunson

Dantas Liston

McCarville

L. Moore

M. Moore

Peters

A. Taylor

Whalen White

Wright

Additional Rights

ADMINISTRATION
MEDIA
2013 SEASON
2013 PLAYOFFS
HISTORY
RECORDS
PLAYOFFS

WNBA

**COMMUNITY** 

**PRESEASON** 

**OPPONENTS** 

SEPT. 26 Lisa Leslie tallies 22 points and 9 rebounds in the final game of her WNBA career as the Los Angeles Sparks are defeated by the Phoenix Mercury in the Western Conference Finals. Leslie had previously announced that 2009 would be her final season, and retires as the all-time WNBA leader in points (6,263) and rebounds (3,307).

SEPT. 29 The Mercury's Diana Taurasi wins the WNBA Most Valuable Player Award presented by Kia Motors, marking the first MVP honor of her professional career. Taurasi tallied 20.4 points per game and recorded 20+ points in 20 games in 2009.

OCT. 9 The Phoenix Mercury defeats the Indiana Fever to clinch the WNBA Championship for the second time in three years. Finals MVP Diana Taurasi, Cappie Pondexter and Penny Taylor led the Mercury and held off a late rally by the tenacious Indiana Fever for a 94-86 victory in the deciding Game 5. The 2009 WNBA Finals also featured three sellouts plus the highest total attendance figure (82,018) in WNBA Finals history. Overall, average attendance for the 2009 WNBA Playoffs increased 18.5% over 2008 (9,979 vs. 8,420).

OCT. 20 The Detroit Shock relocates to Tulsa, Oklahoma under the ownership of Bill Cameron, David Box and Tulsa Pro Hoops, LLC. Nolan Richardson is named the team's general manager and head coach.

**OCT. 29** Kathy Betty becomes managing partner of the Atlanta Dream after the investment group Dream Too, LLC purchases the team from Terwilliger.

NOV. 5 The Minnesota Lynx win the ninth annual WNBA Draft Lottery and earned the top pick in the 2010 WNBA Draft. Minnesota had 428 chances out of 1,000 to receive the first overall selection by virtue of owning New York's combinations (261) in addition to its own (167).

**NOV. 20** The Maloof Family announces that they will no longer operate the Sacramento Monarchs.

DEC. 4 The WNBA Competition Committee and Board of Governors approves the expanded use of instant replay by game offi-cials in the following situations: 1.) To determine at any point during the game whether a 24-second shot clock violation occurred prior to the release of a successful field goal attempt or prior to a foul being committed and 2.) To determine during the last minute of regulation play and the last minute of any overtime period which player last touched the ball prior to it going out-of-bounds or whether the ball was last touched simultaneously by two opponents.

DEC. 14 The WNBA holds a Dispersal Draft of the Sacramento Monarchs players. The New York Liberty selected Nicole Powell with the first pick while the Minnesota Lynx chose Rebekkah Brunson second and the Connecticut Sun took DeMya Walker with the third selection. The Chicago Sky selected Courtney Paris and the San Antonio Silver Stars took Laura Harper to round out the top five picks. Teams drafted in inverse order of their regular-season finish in 2009.

#### 2010

JAN. 23 The Tulsa franchise unveils their team name, logo and colors. The Tulsa Shock's color scheme will consist of black, red and gold.

APRIL 8 The 2010 WNBA Draft presented by adidas takes place at the NBA Entertainment studios in Secaucus, NJ. Tina Charles, Monica Wright, Kelsey Griffin, Epiphanny Prince and Jayne Appel were selected as the top five overall picks.

MAY 15 The newly relocated Shock – complete with new ownership, a new head coach in Nolan Richardson, new colors and a new logo – tip-off their first game in Tulsa, Oklahoma.

AUG. 8 Tina Thompson surpasses Lisa Leslie's WNBA career scoring mark of 6,263, making her the highest scoring player in league history.

AUG. 13 Phoenix's Tangela Smith plays in her 411th career game, breaking Vickie Johnsonís previous record for most career games played.

AUG. 15 In a game against Indiana, rookie Tina Charles of the Connecticut Sun sets WNBA single-season records for most double-doubles and total rebounds in a single season.

SEPT. 7 Atlanta's Angel McCoughtry scores a WNBA Playoffs record 42 points in Game Two of the Eastern Conference Finals, a 105-93 victory over the New York Liberty. In that same game, New York's Cappie Pondexter tallies 36 points. Their combined total of 78 points set a WNBA record for most total points by two players in the same post-season game.

SEPT. 16 The Seattle Storm won the 2010 WNBA championship by defeating the Atlanta Dream 87.84 in Game 3 of the WNBA Finals in Atlanta's Philips Arena. The Storm swept the Dream 3-0 in the best-of-five series and Seattle center Lauren Jackson, the league's regular season MVP, was named MVP of The Finals. It is the Storm's second championship and first since 2004.

**DEC. 3** Donna Orender steps down as WNBA President to launch her own marketing, media and strategy company.

#### 2011

FEB. 28 As part of WNBA Live - Manchester 2011 - a new, multiyear partnership between the Manchester (Eng.) City Council and the NBA, WNBA and USA Basketball - it is announced that the Atlanta Dream will participate in the first WNBA game to be played in Europe. The game is set for May 29, 2011 vs. Standard Life Team GB (Great Britain's national team) at Manchester Evening News Arena. The partnership will promote women in sport and encourage participation in team sports.

MAR. 3 At a press conference at the AT&T Center in San Antonio, the WNBA announces that the Silver Stars will host the 2011 All-Star Game for the first time in franchise history. The contest, set for Saturday, July 23, is to be the second WNBA All-Star Game played in a Western Conference venue and the first since the 2000 game was held in Phoenix.

MAR. 8 In honor of Women's History Month and International Women's Day, the WNBA officially announced plans to celebrate its 15th season. Among those would be the selection of the Top 15 Players and the Top 15 Moments in league history. Key among other planned celebrations would be a nationally televised game (ESPN2) in which the New York Liberty would visit the Los Angeles Sparks on June 21, fifteen years to the date of the league's inaugural game in 1997 featuring those same two teams.

MAR. 28 Sheryl Swoopes, 40, returns to the WNBA, signing to play with the Tulsa Shock after a two-year hiatus. An inaugural member of the WNBA and a member of the league's All-Decade Team selected in 2006, Swoopes resume includes four WNBA championships as a member of the Houston Comets (1997-2000), three league MVP awards (2000, 2002, 2005) and three Defensive Player of the Year honors (2000, 2002, 2003).

APR. 7 The Washington Mystics sign a marquee partnership with Inova Health System, becoming the fifth WNBA team to have such a partnership. Players will wear Inova Hospital Systemis name and logo on the front of their home and away jerseys during the 2011 WNBA season.

APR. 7 The WNBA and partner adidas unveiled new uniforms for all 12 teams featuring Revolution 30 technology and women's basketball specific TECHFIT base layers.

APR. 11 The WNBA becomes the first professional sports league to conduct its annual Draft at ESPN headquarters in Bristol, Conn. The Minnesota Lynx made Maya Moore the top overall selection of the 2011 WNBA Draft presented by adidas. Australian native Elizabeth Cambage, selected second by the Tulsa Shock, and Courtney Vandersloot, tapped third by the Chicago Sky, rounded out the top three picks.

APR. 21 Laurel J. Richie, a veteran of more than three decades in consumer marketing, corporate branding, public relations and corporate management, is appointed President of the WNBA, NBA Commissioner David Stern announced. Laurel leaves her post as Senior Vice President and Chief Marketing Officer for Girl Scouts of the USA to join the WNBA.

JULY 23 In honor of the WNBA's 15th season, the league unveiled its "Top 15 Players of All Time" during a halftime ceremony live on ABC at the 2011 WNBA All-Star Game presented by adidas. With consideration given to on-court performance and ability, leadership, sportsmanship, and community service, as well as to contributions to team success and women's basketball, voting was conducted by fans, select national and WNBA-market media, and by current players and coaches. The players named were: Sue Bird, Tamika Catchings, Cynthia Cooper, Yolanda Griffith, Becky Hammon, Lauren Jackson, Lisa Leslie, Ticha Penicheiro, Cappie Pondexter, Katie Smith, Dawn Staley, Sheryl Swoopes, Diana Taurasi, Tina Thompson, and Teresa Weatherspoon.

AUG. 9 In a road game at the Phoenix Mercury, Minnesota Lynx all-stars Lindsay Whalen and Seimone Augustus become the 35th and 36th players to to surpass the 3,000-point mark for their respective careers, but the first pair of teammates to eclipse the mark in the same game. In the process, Augustus also tied the Mercury's Diana Taurasi as the fastest player in WNBA history to reach 3,000 (151 games).

AUG. 22 The WNBA and Boost Mobile, an industry leader in no-contract wireless service, announced a landmark multiyear marketing partnership that made Boost Mobile the first league-wide marquee partner of the WNBA. As part of the deal, the Boost Mobile brand logo was subsequently featured on the front of the game jerseys of 10 of the WNBA's 12 teams. It marked the first time the WNBA had a league partner with jersey branding for multiple teams throughout the season other than adidas, the league's official outfitter.



TABLE OF CONTENTS
2014 ROSTER

PLAYERS

Augustus

Brunson

Dantas

Liston

McCarville

L. Moore

M. Moore

Peters

A. Taylor

Whalen

White

Wright

Additional Rights

ADMINISTRATION

MEDIA

2013 SEASON

2013 PLAYOFFS

HISTORY

RECORDS PLAYOFFS

. \_ .. .. . . . .

PRESEASON

**OPPONENTS** 

WNBA

COMMUNITY

### League Milestones

OCT. 2 Despite falling to the host Minnesota Lynx in Game 1 of the WNBA Finals, Atlanta Dream forward Angel McCoughtry set Finals records for points in a quarter (19 in the third), points in a half (27 in the second), and consecutive points (14 from late in the first half into the third quarter).

OCT. 5 The Atlanta Dream's Angel McCoughtry surpasses the WNBA Finals record (set by her in 2010) for most points in a single game with 38 in a loss to the host Minnesota Lynx.

OCT. 7 In a celebration of its 15th season, the WNBA and partner Boost Mobile unveiled the Top 15 Moments in league history as voted by fans. The top moment was Teresa Weatherspoon's half-court shot at the buzzer to win Game 2 of the 1999 WNBA Finals for the New York Liberty and send that series to a decisive third game. Ranking second was the WNBA's first ever game (NY Liberty at LA Sparks, June 21, 1997); third was Sparks' center Lisa Leslie throwing down the first dunk in WNBA history in the first half of a game vs. the Miami Sol.

OCT. 7 The Minnesota Lynx captured their first WNBA title with a 73-67 win over the Atlanta Dream. Lynx guard/forward Seimone Augustus was named Finals MVP after leading the Lynx to a sweep in the best-of-five series. Augustus posted 22 points and seven assists in Game 1 and had a franchise-playoff record 36 points in Game 2, including 15 in the fourth quarter.

#### 2012

APR. 16 The 2012 WNBA Draft presented by Boost Mobile takes place at ESPN headquarters in Bristol, CT, marking the second straight year that the draft was held on the campus of the league's broadcast partner. Stanford's Nnemkadi Ogwumike (Sparks), Tennessee's Shekinna Stricklen (Storm), Notre Dame's Devereaux Peters (Lynx), Tennessee's Glory Johnson (Shock), and Miami's Shenise Johnson (Silver Stars) are the top five picks.

JUNE 3 Angel McCoughtry of the Atlanta Dream sets the WNBA's single-game mark for most successful free throws without a miss, going 17-for-17 vs. Chicago.

JUNE 15 With a win over Phoenix on June 15, the defending champion Minnesota Lynx set a WNBA record for the best start to a season, going 10-0 out of the gate before being upended by Seattle.

JUNE 16 Already the WNBA's career steals leader, Tamika Catchings also took over the top spot in league history for career free throws made when she hit six of eight from the charity stripe against Chicago. JUNE 17 Connecticut's Tina Charles, with 23 points and 22 rebounds at Atlanta, became the first player in WNBA history to log three 20-20 games in a career. JULY 14 - AUG. 15 The WNBA temporarily stops play to give players the opportunity to compete in the 2012 Olympic Games in London. The U.S. Olympic Women's Basketball Team - comprised of 12 WNBA players - defeated France in the gold medal game. The win gave the United States women their fifth consecutive Olympic gold medal and, dating back to the bronze medal game in 1992, stretched the team's winning streak to 41 games.

AUG. 28 A put-back basket against San Antonio by Minnesota Lynx center McWilliams-Franklin, moved the 14-year veteran and six-time All-Star into first place on the WNBA's career list for offensive rebounds, surpassing the 1,049 of Yolanda Crifffith.

SEPT. 18 Already the WNBA's all-time leading scorer, Tina Thompson (Seattle) became the first player in the history of the league to surpass 7,000 career points with her jump shot at the 9:03 mark of the second quarter of the Storm's victory over visiting Chicago at KeyArena. The milestone capped a season in which Thompson also became the first WNBA player to top 15,000 minutes played and 2,450 field goals made.

SEPT. 22 Temeka Johnson of the Tulsa Shock finished the regular season with the league's best single-season mark in history for three-point FG percentage (.531, 34 of 64). On the same day, Ticha Penicheiro of the Chicago Sky plays the final game of her career and, with two assists, increases her WNBA career record to 2.599.

SEPT. 26 The WNBA Draft Lottery (to determine the order of selection of the 2013 WNBA Draft) was held for the first time at ESPN's studios in Bristol, Conn., live during the 6 p.m. ET edition of SportsCenter. The Phoenix Mercury ultimately won the top pick, followed in succession by the Chicago Sky, Tulsa Shock, and Washington Mystics.

OCT. 21 Indiana defeated the defending champion Minnesota Lynx 3-games-to-1, giving the Fever its first WNBA championship in franchise history. Following Game 4, an 87-78 home win at Indianapolis' Bankers Life Fieldhouse, Indiana forward Tamika Catchings was named MVP of the WNBA Finals presented by Boost Mobile. Catchings, a three-time Olympic gold medalist and the league's 2011 MVP, averaged 22.3 points, 6 rebounds, and 2 steals during the Finals.

**DEC. 13** Following the league's Board of Governor's Meeting, the WNBA announces it will implement new rules regarding flopping and defensive three-seconds, while also extending the three-point line from 20 feet, 6 1/4 inches to 22 feet, 1 3/4 inches, consistent with the distance inherent in all FIBA competitions. The rules will go into effect beginning with the 2013 season.

#### 2013

MAR. 28 The WNBA and ESPN announce an extension of their partnership for another six years, paving the way for WNBA games to be televised on ABC, ESPN, and ESPN2 through 2022. The announcement, made by John Skipper, President of ESPN, Inc. and Co-Chairman of the Disney Media Networks, and Laurel J. Richie, WNBA President, extends the WNBA's television relationship with ESPN to 26 years. With the deal, up to 30 live games will be televised on ABC, ESPN or ESPN2 each season, including exclusive telecasts of the WNBA Finals presented by Boost Mobile.

MAR. 28 On the same day as the WNBA and ESPN announce an extension of their partnership, the league also introduced a new brand identity. The refreshed identity reflects how far the level of play has come in 16 years as stronger, more agile players have made the game more competitive. The cornerstone of the new WNBA visual identity is a more modern "Logowoman" -- the player silhouette within the logo -- that better embodies the athleticism and diversity of current WNBA players while leveraging the distinctive orange-and-oatmeal color scheme of the league's iconic game ball.

APR.15 For the first time in the WNBA's 17 seasons, the league's Draft is televised live in primetime. The 2013 WNBA Draft presented by State Farm takes place for the third straight year at ESPN headquarters in Bristol, Conn., this time airing live at 8 p.m. ET on ESPN2. One of the most anticipated draft classes in league history is led by the "3 to See" -- Brittney Griner of Baylor, Elena Delle Donne of Delaware, and Notre Dame's Skylar Diggins. The Phoenix Mercury select Griner with the No. 1 overall pick; the Chicago Sky then take Delle Donne with the No. 2 selection, and the Tulsa Shock claim Diggins third.

MAY 27 While the WNBA's 17th season officially tipped off on May 24, it was a May 27 Memorial Day TV doubleheader on ESPN2 that introduced the "3 to See" – Phoenix center Brittney Griner, Chicago guard/forward Elena Delle Donne, and Tulsa guard Skylar Diggins – to WNBA fans. Griner, Delle Donne, and Diggins, the first, second, and third overall draft picks in the 2013 Draft, were the featured players as Tulsa first hosted the Washington Mystics and Phoenix then hosted Chicago.

MAY Brittney Griner, the No. 1 overall pick in the 2013 Draft, registered two dunks in her very first game, becoming the first WNBA player ever to dunk multiple times in the same game.

JUNE 8 The WNBA becomes the first U.S. professional basketball league to implement "Ref Cam" as part of a game telecast. A wireless, HD, mini point of view camera positioned at eye-level on game official Lamont Simpson, "Ref Cam" allowed viewers to virtually be on the court during the live ABC broadcast when Indiana hosted Phoenix.

JULY 6 Mike Thibault moved ahead of Van Chancellor to become the head coach with the most regular-season victories in WNBA history. Thibault reached the milestone with the Washington Mystics' 62-59 win over the Seattle Storm. The win was Thibault's 212th regular-season victory as a WNBA head coach.

JULY 27 The Los Angeles Sparks' Candace Parker was crowned MVP of the 2013 Boost Mobile WNBA All-Star Game after setting an All-Star Game record with 23 points, topping the mark of 22 set by Swin Cash in 2009. Parker shot 10-for-13 from the field and chipped in 11 rebounds. Leading into the All-Star Game, the Chicago Sky's Elena Delle Donne became the first rookie ever to lead all vote-getters for the

AUG. 18 Chicago's Sylvia Fowles became the first player in league history to post two 20-20 games in the same season. Fowles, who scored 20 points and added 21 rebounds vs. Connecticut on this date, had previously posted 24 points and 22 rebounds vs. Connecticut on May 31.

SEPT. 8 Second-year guard Riquna Williams sets a WNBA single-game scoring record with 51 points in the Tulsa Shock's win at San Antonio. The 51-point effort surpassed the previous mark of 47 set by Phoenix's Diana Taurasi in 2006 and Seattle's Lauren Jackson in 2007.

SEPT. 15 Guard Katie Smith, a veteran of 15 WNBA seasons and a seven-time WNBA All-Star, finishes her illustrious career ranked No. 1 in league history in three-point shots made (906); second in total points (6,452, trailing only Tina Thompson) and minutes played (15,725); fourth in free throws made (1,440); and fifth in field goals made (2,053).



TABLE OF CONTENTS
2014 ROSTER

PLAYERS

Augustus

Brunson

Dantas Liston

McCarville

WOOdi Viiii

L. Moore

M. Moore

Peters

A. Taylor

Whalen

White Wright

Additional Rights

**ADMINISTRATION** 

MEDIA

2013 SEASON

2013 PLAYOFFS

HISTORY

RECORDS

**PLAYOFFS** 

PRESEASON

**OPPONENTS** 

**WNBA** 

**COMMUNITY** 

### League Milestones

SEPT. 22 Forward Tina Thompson, the only player to play in each of the WNBA's first 17 seasons, plays her final game as Seattle is eliminated from the playoffs by Minnesota in the Western Conference Semifinals. The nine-time WNBA All-Star selection ended her career ranked as the league's all-time leader in points (7,488), field goals made (2,630), and minutes played (16,088); second in free throws made (1,480) and total rebounds (3,070); and fourth in three-point field goals made (748).

OCT 10 After advancing to the WNBA Finals for the third consecutive season, the Western Conference champion Minnesota Lynx toppled the Atlanta Dream 3-games-to-0, giving Minnesota its second WNBA title in franchise history and its second crown in a three-year span. Following an 86-77 Game 3 victory at Gwinnett Arena in suburban Atlanta, Lynx forward Maya Moore, the runner-up for the regular-season MVP award, was named the MVP of the Finals. The Georgia native averaged 20 points, 6 rebounds, and over 2 assists during the Finals series.

**DEC. 10** The 13th annual WNBA Draft Lottery (to determine the order of selection of the 2014 WNBA Draft presented by State Farm) was conducted in a televised event live on ESPN during SportsCenter for the second straight year. The Connecticut Sun, which had 442 chances out of 1,000 to receive the first overall selection, the most of any of the four teams in the lottery mix, ultimately won the top pick, followed in succession by the Tulsa Shock, San Antonio Silver Stars, and New York Liberty.

JAN. 14 The WNBA's San Antonio franchise officially changes its nickname from Silver Stars to Stars.

FEB 5 The WNBA and NBA Board of Governors unanimously approved the purchase of the Los Angeles Sparks by an investment group led by Earvin "Magic" Johnson and controlling owner of the Los Angeles Dodgers, Mark R. Walter. The investment group includes Dodger co-owners Todd L. Boehly, Robert L. Patton and Stan Kasten.

MAR.7 The Women's National Basketball Association (WNBA) and the Women's National Basketball Players Association (WNBPA) entered into a new eight-year collective bargaining agreement, commencing with the 2014 season and continuing through 2021. The new collective bargaining agreement includes an additional 12th roster spot, salary cap increases and reduced revenue sharing thresholds, making it more likely that the players will share in league revenue growth. In addition, a new "Time Off Bonus" " (up to \$50,000 per team) can be earned by a player who limits the amount of time she will play professional basketball (and/or play for a national team) during the off-season.



**WNBA MVP AWARD** 

Cynthia Cooper

Cynthia Cooper

Yolanda Griffith

Sheryl Swoopes

Sheryl Swoopes

Lauren Jackson

Sheryl Swoopes

Lauren Jackson

Candace Parker

Lauren Jackson

Candace Parker

**DEFENSIVE PLAYER OF THE YEAR** 

Yolanda Griffith

Sheryl Swoopes

Sheryl Swoopes

Sheryl Swoopes

Tamika Catchings

Tamika Catchings

Tamika Catchings

Tamika Catchings

Tamika Catchings

Chamigue Holdsclaw

Tamicka Catchings

BETTY LENNOX

Jackie Stiles

Chervl Ford

Diana Taurasi

Armintie Price

Tina Charles

MAYA MOORE

Nneka Ogwumike

Elena Delle Donne

Candace Parker

Angel McCoughtry

Temeka Johnson

SEIMONE AUGUSTUS

Sylvia Fowles

Sylvia Fowles

WNBA ROOKIE OF THE YEAR

Tracy Reid

Lauren Jackson

Debbie Black

Lisa Leslie

Lisa Leslie

Teresa Weatherspoon

Teresa Weatherspoon

Tamika Catchings

Diana Taurasi

Tina Charles

Lisa Leslie

Lisa Leslie

Lisa Leslie

**Houston Comets** 

Houston Comets

**Houston Comets** 

**Houston Comets** 

**Houston Comets** 

Seattle Storm

Seattle Storm

Indiana Fever

Connecticut Sun

New York Liberty

New York Liberty

**Houston Comets** 

**Houston Comets** 

**Houston Comets** 

Indiana Fever

Indiana Fever

Seattle Storm

Indiana Fever

Indiana Fever

Chicago Sky

Indiana Fever

Chicago Sky

Charlotte Sting

Portland Fire

Indiana Fever

Detroit Shock

Chicago Sky

Atlanta Dream

Chicago Sky

Connecticut Sun

MINNESOTA LYNX

Los Angeles Sparks

Phoenix Mercury

Washington Mystics

MINNEŠOTA LÝNX

Los Angeles Sparks

Washington Mystics

MINNEŠOTA LÝNX

Los Angeles Sparks

Los Angeles Sparks

Miami Sol

Sacramento Monarchs

Los Angeles Sparks

Seattle Storm

Los Angles Sparks

Los Angeles Sparks

Los Angeles Sparks

Los Angeles Sparks

Phoenix Mercury

Sacramento Monarchs

1997

1998

1999

2000

2001

2002

2003

2004

2005

2006

2007

2008

2009

2010

2011

2012

2013

1997

1998

1999

2000

2001

2002

2003

2004

2005

2006

2007

2008

2009

2010

2011

2012

2013

1998

1999

2000

2001

2002

2003

2004

2005

2006

2007

2008

2009

2010

2011

2012

2013

### All-Time WNBA Award Winners

SCHEDULE

TABLE OF CONTENTS

2014 ROSTER

PLAYERS

Augustus

Brunson

Dantas Liston

McCarville

L. Moore

M. Moore

Peters

A. Taylor

Whalen White

Wright

**Additional Rights** 

ADMINISTRATION

**MEDIA** 

2013 SEASON

2013 PLAYOFFS

**HISTORY** 

RECORDS

PLAYOFFS

PRESEASON

**OPPONENTS** 

**WNBA** 

**COMMUNITY** 

	<b>IMPROVED</b>	

2000	Tari Phillips	New York Liberty
2001	Janeth Arcain	Houston Comets
2002	Coco Miller	Washington Mystics
2003	Michelle Snow	Houston Comets
2004	Wendy Palmer	Connecticut Sun
	Kelly Miller	Indiana Fever
2005	Nicole Powell	Sacramento Monarchs
2006	Erin Buescher	Sacramento Monarchs
2007	Janel McCarville	New York Liberty
2008	Ebony Hoffman	Indiana Fever
2009	Crystal Langhorne	Washington Mystics
2010	Leilani Mitchell	New York Liberty
2011	Kia Vaughn	New York Liberty
2012	Kristi Toliver	Los Angeles Sparks
2013	Shavonte Zellous	Indiana Fever

#### WNBA COACH OF THE YEAR

1997	Van Chancellor	Houston Comets
1998	Van Chancellor	Houston Comets
1999	Van Chancellor	Houston Comets
2000	Michael Cooper	Los Angeles Sparks
2001	Dan Hughes	Cleveland Rockers
2002	Marianne Stanley	Washington Mystics
2003	Bill Laimbeer	Detroit Shock
2004	SUZIE MCCONNELL SERIO	MINNESOTA LYNX
2005	John Whisenant	Sacramento Monarchs
2006	Mike Thibault	Connecticut Sun
2007	Dan Hughes	San Antonio Silver Stars
2008	Mike Thibault	Connecticut Sun
2009	Marynell Meadors	Atlanta Dream
2010	Brian Agler	Seattle Storm
2011	CHERYL REEVE	MINNESOTA LYNX
2012	Carol Ross	Los Angeles Sparks
2013	Mike Thibault	Washington Mystics

#### KIM PERROT SPORTSMANSHIP AWARD

Tamika Catchings

1997	Haixia Zheng	Los Angles Sparks
1998	Suzie McConnell Serio	Cleveland Rockers
1999	Dawn Staley	Charlotte Sting
2000	Suzie McConnell Serio	Cleveland Rockers
2001	Sue Wicks	New York Liberty
2002	Jennifer Gillom	Phoenix Mercury
2003	Edna Campbell	Sacramento Monarchs
2004	TERESA EDWARDS	MINNESOTA LYNX
2005	Taj McWilliams-Franklin	Connecticut Sun
2006	Dawn Staley	Houston Comets
2007	Tully Bevilaqua	Indiana Fever
2008	Vickie Johnson	San Antonio Silver Stars
2009	Kara Lawson	Sacramento Monarchs
2010	Tamika Catchings	Indiana Fever
2011	Sue Bird	Seattle Storm
	Ruth Riley	San Antonio Silver Stars
2012	Kara Lawson	Connecticut Sun
2013	Swin Cash	Chicago Sky

Indiana Fever

#### WNBA NEWCOMER OF THE YEAR

1998	Suzie McConnell Serio	Cleveland Rockers
1999	Yolanda Griffith	Sacramento Monarchs

#### WNBA SIXTH WOMAN OF THE YEAR

2007	Plenette Pierson	Detroit Shock
2008	CANDICE WIGGINS	MINNESOTA LYNX
2009	DeWanna Bonner	Phoenix Mercury
2010	DeWanna Bonner	Phoenix Mercury
2011	DeWanna Bonner	Phoenix Mercury
2012	Renee Montgomery	Connecticut Sun



### - All-Time All-WNBA First Teams ——

	1998 F F C G	Tina Thompson Sheryl Swoopes Jennifer Gillom Suzie McConnell Serio Cynthia Cooper	Houston Comets Houston Comets Phoenix Mercury Cleveland Rockers Houston Comets	2006 F F C G G	Lauren Jackson Tamika Catchings Lisa Leslie Katie Douglas Diana Taurasi	Seattle Storm Indiana Fever Los Angeles Sparks Connecticut Sun Phoenix Mercury
SCHEDULE	1999			2007		
TABLE OF CONTENTS	F F	Sheryl Swoopes Natalie Williams	Houston Comets Utah Starzz	F F	Diana Taurasi Penny Taylor	Phoenix Mercury Phoenix Mercury
2014 ROSTER	С	Yolanda Griffith	Sacramento Monarchs	С	Lauren Jackson	Seattle Storm
PLAYERS	G G	Cynthia Cooper Ticha Penicheiro	Houston Comets Sacramento Monarchs	G G	Becky Hammon Deanna Nolan	San Antonio Silver Stars Detroit Shock
	_	Tiona i omonono		_	Douma Holair	Double Gilbon
Augustus	<b>2000</b> F	Sheryl Swoopes	Houston Comets	<b>2008</b> F	Candace Parker	Los Angeles Sparks
Brunson	F	Natalie Williams	Utah Starzz	F	Sophia Young	San Antonio Silver Stars
Dantas	C G	Lisa Leslie Cynthia Cooper	Los Angeles Sparks Houston Comets	C G	Lisa Leslie Diana Taurasi	Los Angeles Sparks Phoenix Mercury
Liston	Ğ	Ticha Penicheiro	Sacramento Monarchs	Ğ	Lindsay Whalen	Connecticut Sun
McCarville	2001			2009		
L. Moore	F	KATIE SMITH	MINNESOTA LYNX	F	Diana Taurasi	Phoenix Mercury
M. Moore	F C	Natalie Williams Lisa Leslie	Utah Starzz Los Angeles Sparks	F C	Tamika Catchings Lauren Jackson	Indiana Fever Seattle Storm
Peters	G G	Janeth Arcain	Houston Comets	G G	Becky Hammon	San Antonio Silver Stars
	G	Merlakia Jones	Cleveland Rockers	u	Cappie Pondexter	Phoenix Mercury
A. Taylor	2002			2010		
Whalen	F F	Sheryl Swoopes Tamicka Catchings	Houston Comets Indiana Fever	F F	Lauren Jackson Tamika Catchings	Seattle Storm Indiana Fever
White	C	Lisa Leslie	Los Angeles	С	Sylvia Fowles	Chicago Sky
Wright	G G	Sue Bird Mwadi Mabika	Seattle Storm Los Angeles Sparks	G G	Cappie Pondexter Diana Taurasi	New York Liberty Phoenix Mercury
Additional Rights			<b>3 ,</b>			,
ADMINISTRATION	<b>2003</b> F	Lauren Jackson	Seattle Storm	<b>2011</b> F	Tamika Catchings	Indiana Fever
MEDIA	F	Tamika Catchings	Indiana Fever	F	Angel McCoughtry	Atlanta Dream
2013 SEASON	C G	Lisa Leslie Sue Bird	Los Angeles Sparks Seattle Storm	C G	Tina Charles Diana Taurasi	Connecticut Sun Phoenix Mercury
2013 PLAYOFFS	G	KATIE SMITH	MINNESOTA LYNX	G	LINDSAY WHALEN	MINNESOTA LYNX
	2004			2012		
HISTORY	F	Lauren Jackson	Seattle Storm	F	Candace Parker	Los Angeles Sparks
RECORDS	F C	Tina Thompson Lisa Leslie	Houston Comets Los Angeles Sparks	F C	Tamika Catchings Tina Charles	Indiana Fever Connecticut Sun
PLAYOFFS	G G	Sue Bird	Seattle Storm	G <b>G</b>	Cappie Pondexter SEIMONE AUGUSTUS	New York Liberty MINNESOTA LYNX
PRESEASON	G	Diana Taurasi	Phoenix Mercury	u	SEIMIUNE AUGUSTUS	MINNESOLA LYNX
OPPONENTS	2005	Lauren laakean	Caattle Chause	2013	MAYA MOORE	MINISCOTA LVNV
WNBA	F F	Lauren Jackson Sheryl Swoopes	Seattle Storm Houston Comets	<b>F</b> F	MAYA MOORE Candace Parker	MINNESOTA LYNX Los Angeles Sparks
COMMUNITY	C G	Yolanda Griffith Sue Bird	Sacramento Monarchs	C G	Syliva Fowles	Chicago Sky
	G	Deanna Nolan	Seattle Storm Detroit Shock	G	Diana Taurasi LINDSAY WHALEN	Phoenix Mercury MINNESOTA LYNX



### - All-Time All-WNBA Second Teams —

TABLE OF CONTENTS  F Chamique Holdsclaw Into Thompson List Lesile Mouston Comets List Lesile List Regile Regile Sparks  G Stelmone Augustus  2000 Branson F F Tina Thompson F Tina Thompson G Stelmone Augustus  2000 Branson F F Tina Thompson G Tina Thompso		1998 F F C G G	Eva Nemcova Cindy Brown Lisa Leslie Teresa Weatherspoon Andrea Stinson	Cleveland Rockers Detroit Shock Los Angeles Sparks New York Liberty Charlotte Sting	<b>2006</b> F F C G G	Cheryl Ford Sheryl Swoopes Taj McWilliams-Franklin Alana Beard SEIMONE AUGUSTUS	Detroit Shock Houston Comets Connecticut Sun Washington Mystics MINNESOTA LYNX
Trial Thompson	SCHEDULE	1999			2007		
Commendation   Comm	TABLE OF CONTENTS				•		
PLAYERS  G Shannon Johnson Orlando Miracle  G SEMONE AUGUSTUS  MINNESOTA LYNX  Agustus  2008  Brunson  F Tina Thompson Houston Comels G Yelanda Sorffith Sacramento Monarchs G Stannon Johnson  MINNESOTA LYNX  F Deanna Nolan Debroit Shock Detroit Shock Destite Storm Sammento Monarchs G Stannon Johnson Orlando Miracle G Candace Parker C Los Angeles Sparks Orlando Griffith Orlando Miracle G Candace Parker C Los Angeles Sparks Orlando Griffith Orlando Miracle G Candace Parker C Los Angeles Sparks Orlando Miracle G Candace Parker C Comecticut Sun Orlando Miracle G C Stannon Johnson Orlando Miracle G C Stannon Johnson Orlando Miracle G C Stannon Johnson Orlando Miracle G C Tarin Thompson Orlando Miracle G Katle Douglas Indiana Fever Orlando Miracle Orlando Miracle G Katle Douglas Indiana Fever Orlando Miracle Orlando Miracle G Katle Douglas Indiana Fever Orlando Miracle Orlando Miracle Orlando Miracle Orlando Miracle G Katle Douglas Indiana F	2014 ROSTER	С	Lisa Leslie	Los Angles Sparks	С	Tina Thompson	Houston Comets
Brunson F KATIE SMITH MINNESOTA LYNX F Asjha. Jones Connecticut. Sun Detroit Shock of Teresa Westherspoon New York Liberty G Becky Hammon San Antonio Silver Stars Seattle Storm Seattle	PLAYERS						
Brunson  F   KATIE SMITH   MINNESOTA LYNX   F   Asjha Jones   Connecticut Sun   F   Tima Thompson   Houston Comets   F   Deanna Nolan   Detroit Shock   C   Valanda Griffith   Sacramento Monarchs   G   Becky Hammon   San Antonio Silver Stars   Seattle Storm   Sacramento Monarchs   G   Sue Bird   Seattle Storm   McCarville	Augustus	2000			2008		
Dantas  C Volanda Griffith G G Teresa Weatherspoon No York Liberty G G Shannon Johnson G Shannon Johnson MINNESOTA LYNX  2009  L Moore L Moore L Moore F Tina Thompson F Chamique Holdsclaw C Volanda Griffith Sacramento Monarchs G Ticha Penicheiro Sacramento Monarchs G Sacubic Storm Detroit Storm Minnesoria Lynx  Additional Rights  ADMINISTRATION  2003  MEDIA F Sheryl Swoopes Houston Comets F SelmoNe Augustrus Minnesoria Lynx  ADMINISTRATION  2013  MEDIA F Sheryl Swoopes Houston Comets F SelmoNe Augustrus Minnesoria Lynx  ADMINISTRATION  2013  MEDIA F Sheryl Swoopes Houston Comets F SelmoNe Augustrus Minnesoria Lynx  ADMINISTRATION  2013  MEDIA F Swini Cash Detroit Shock C Syhia Fowles Chicago Sky Chicago Sky Chicago Sky Chicago Sky Chicago Sky Connecticut Sun C Tina Charles Connecticut Sun C Tina Charles Connecticut Sun C Tina Charles C Connecticut Sun C T	Brunson	F			F		
Liston G Feresa Weatherspoon New York Liberty G S Becky Hammon San Antonio Silver Stars Shannon Johnson Orland Miracle G S Sue Bird Seattle Storm  McCarville  L Moore 2001 F Tina Thompson Houston Comets F Chamique Holdsclaw Washington Mystics C Lisa Leslie Los Angeles Sparks  M. Moore F Chamique Holdsclaw Washington Mystics C Lisa Leslie Los Angeles Sparks  M. Moore C Yolanda Griffith Sacramento Monarchs G Ratie Douglas Indiana Fever Peters G Tina Thompson Houston Comets G Ratie Douglas Indiana Fever Peters C Yolanda Griffith Sacramento Monarchs G D Deanna Nolan Detroit Shock  A Taylor  Whalen 2002 F Tina Thompson Houston Comets F Angel McCoughtry Altanta Dream White F Tina Thompson Houston Comets F Angel McCoughtry Altanta Dream White F Chamique Holdsclaw Washington Mystics C Tina Charles Connecticut Sun Wright C Tari Phillips New York Liberty G Sue Bird Seattle Storm Indiana Fever  Additional Rights  ADMINISTRATION 2003 F Shannon Johnson Orlando Miracle G Katie Douglas Indiana Fever  Additional Rights  ADMINISTRATION 2003 F Shannon Johnson Orlando Miracle G Sac Katie Douglas Indiana Fever  Additional Rights F Sheryl Swoopes Houston Comets F Selmon Audition Ministration Detroit Shock C Sylvia Fowles Chicago Sky  Apple PlayOFFS G Deanna Nolan Detroit Shock G Sue Bird Seattle Storm  Indiana Fever New York Liberty  PLAYOFFS G Deanna Nolan Detroit Shock G Sylvia Fowles Chicago Sky  PLAYOFFS F Swin Cash Detroit Shock G Sylvia Fowles Chicago Sky  PLAYOFFS G Nykesha Sales Connecticut Sun  PRESEASON G Nykesha Sales Connecticut Sun  VNIBA F Tamika Catchings Indiana Fever F Solina Vuller Los Angeles Sparks G F Italia Detroit Shock Liberty Saramento Monarchs G Libera Deletie Storm Connecticut Sun  VNIBA F Tamika Catchings Indiana Fever F Solina Vuller Los Angeles Sparks G Italia Deven Chicago Sky  Los Angeles Sparks G Italiana Fever F Solina Deletie Los Angeles Sparks G Italiana Fever C Tina Charles Connecticut Sun  VNIBA F Tamika Catchings Indiana Fever F Elena Delle Donne Chicago Sky  VNIBA F Tamika Catchings Indiana F	Dantas	С	Yolanda Griffith	Sacramento Monarchs	C	Lauren Jackson	Seattle Storm
McCarville  L. Moore  L. Moore  L. Moore  L. Moore  Most Peters  M. Moore  M. Marington Mystics  M. Moore  M. Moore  M. Moore  M. Marington Mystics  M. Moore  M. Moore  M. Moore  M. Moore  M. Marington Mystics  M. Moore  M. Moore  M. Moore  M. Moore  M. Moore  M. Marington Mystics  M. Moore  M. Marington Mystics  M. Moore  M. More  M. Moore  M.							
L Moore   2001   F   Candace Parker   Los Angeles Sparks   F   Sophia Young   San Antonio Silver Stars   San San Antonio Silver Stars   San						odo Bird	odata otom
M. Moore F Tina Thompson Houston Comets F Sophia Young San Antionio Silver Stars Washington Mystics C Lisa Leslie Los Angeles Sparks Indiana Fever Peters G Ticha Penicheiro Sacramento Monarchs G Katie Douglas Indiana Fever Peters G Ticha Penicheiro Sacramento Monarchs G Deanna Nolan Detroit Shock  A Taylor		2001				Candace Parker	Los Angeles Sparks
C Yolanda Griffith Sacramento Monarchs G Katle Douglas Indiana Fever G Ticha Penicheiro Sacramento Monarchs G Deanna Nolan Detroit Shock  A Taylor  Whalen  2002  Whalen  P Tina Thompson Houston Comets F Angel McCoughtry Atlanta Dream Washington Mystics C Tina Charles Connecticut Sun New York Liberty G Sue Bird Seattle Storm MINNESOTA LYNX  Wright G Shannon Johnson Orlando Miracle G Katle Douglas Indiana Fever G Sue Bird Seattle Storm MINNESOTA LYNX  2011  P Enny Taylor Phoenix Mercury MINNESOTA LYNX  2013 SEASON C Cheryl Ford Detroit Shock C Sylvia Fowles C Signification Seattle Storm Openian Nolan Detroit Shock  HISTORY  2004  RECORDS F Tamika Catchings Indiana Fever F Sophia Young San Antonio Silvers Stars C Yolanda Griffith Sacramento Monarchs G Kristi Toliver Loss Angeles Sparks G LINDSAY WHALEN MINNESOTA LYNX  VINBA  C MINNIESTA LYNX  C Tail Phillips New York Liberty Phoenix Mercury Phoenix P		F				Sophia Young	San Antonio Silver Stars
A. Taylor  Whalen  2002  Whalen  2002  Whalen  2002  White  F  Tina Thompson  Houston Comets  F  Chamique Holdsclaw  Washington Mystics  C  Tina Charles  Connecticut Sun  Seattle Storm  Minnesora Lynx  Minnesora Lynx  Additional Rights  Additional Rights  ADMINISTRATION  2003  MEDIA  F  Sheryl Swoopes  Houston Comets  F  Swin Cash  Detroit Shock  G  Mikit Teasley  Los Angeles Sparks  C  Sun  Bird  Seattle Storm  Minnesora Lynx  Minnesora Lynx  Detroit Shock  C  Sylvia Fowles  Chicago Sky  Seattle Storm  Minnesora Lynx  F  Minnesora Lynx  Detroit Shock  C  Sylvia Fowles  Chicago Sky  Seattle Storm  Minnesora Lynx  Minnesora Lynx  F  Minnesora Lynx  Detroit Shock  C  Sylvia Fowles  Chicago Sky  Seattle Storm  Minnesora Lynx  F  Minnesora Lynx  Minnesora Lynx  F  Minnesora Lynx	M. Moore						
A Taylor   Whalen   2002   F   Crystal Langhorne   Washington Mystics   F   Angel McCoughtry   Atlanta Dream   Washington Mystics   C   Tina Charles   Connecticut Sun   C   Tari Phillips   New York Liberty   G   Sue Bird   Seattle Storm	Peters				G	Deanna Nolan	Detroit Shock
White F Tina Thompson Houston Comets F Angel McCoughtry Atlanta Dream C Chamique Holdsclaw Washington Mystics C Tina Charles Connecticut Sun Wright G Shannon Johnson Orlando Miracle G Shannon Johnson Orlando Miracle G KATIE SMITH MINNESOTA LYNX  ADMINISTRATION  ADMINISTRATION  ADMINISTRATION  ADMINISTRATION  B Sheryl Swoopes Houston Comets F SeliMonke Augustrus Minnesotra Lynx  ADMINISTRATION  ADMINISTRATION  B Sheryl Swoopes Houston Comets F SeliMonke Augustrus Minnesotra Lynx  C Cheryl Ford Detroit Shock C Sylvia Fowles Chicago Sky  2013 SEASON C Cheryl Ford Detroit Shock G Sue Bird Seattle Storm  G Mikki Teasley Los Angeles Sparks G Cappie Pondexter New York Liberty  B MAYA MOORE MINNESOTA LYNX  ANAY MOORE MINNESOTA LYNX  ANAY MOORE MINNESOTA LYNX  ANAY MOORE MINNESOTA LYNX  B MAYA MOORE MINNESOTA LYNX  C Sylvia Fowles Chicago Sky  PLAYOFFS F Tamika Catchings Indiana Fever F Sophia Young San Antonio Silver Stars  F Swin Cash Detroit Shock C Sylvia Fowles Chicago Sky  PLAYOFFS C Yolanda Griffith Sacramento Monarchs G Kristi Toilver Los Angeles Sparks  G Nikki Teasley Los Angeles Sparks G LINDSAY WHALEN MINNESOTA LYNX  OPPONENTS  WNBA F Tamika Catchings Indiana Fever F Elena Delle Donne Chicago Sky  COMMUNITY F Tamika Catchings Indiana Fever F Elena Delle Donne Chicago Sky  C Lisa Leslie Los Angeles Sparks G Angel McCoughtry Atlanta Dream  C Lisa Leslie Los Angeles Sparks G Angel McCoughtry Atlanta Dream  Sellmone Augustrus Minnesotra Lynx  MINNESOTA Lynx	A. Taylor	u	Taillecka Dixuii	Lus Aligeles Spaiks	2010		
Wright C Tari Phillips New York Liberty G Sue Bird Seattle Storm    C Tari Phillips New York Liberty G Sue Bird Seattle Storm	Whalen		Tine Thompson	Hauston Comoto			
Mright  G Shannon Johnson G KATIE SMITH  MINNESOTA LYNX  ADMINISTRATION  2003  F Penny Taylor Phoenix Mercury  F Sheryl Swoopes Houston Comets F SEIMONE AUGUSTUS MINNESOTA LYNX  MEDIA F Swin Cash Detroit Shock C Sylvia Fowles Chicago Sky  2013 SEASON G C Cheryl Ford Detroit Shock G Sue Bird Seattle Storm  G Nikki Teasley Los Angeles Sparks G Cappie Pondexter New York Liberty  PLAYOFFS G Deanna Nolan Detroit Shock  F Swin Cash Detroit Shock  F MAYA MOORE MINNESOTA LYNX  PLAYOFFS F Swin Cash Detroit Shock C Sylvia Fowles Chicago Sky  PLAYOFFS C Yolanda Griffith Sacramento Monarchs G Krist Toliver Los Angeles Sparks  PRESEASON G Nikki Teasley Los Angeles Sparks G LINDSAY WHALEN MINNESOTA LYNX  PRESEASON G Nikki Teasley Los Angeles Sparks G LINDSAY WHALEN MINNESOTA LYNX  PRESEASON G Nikki Teasley Los Angeles Sparks G LINDSAY WHALEN MINNESOTA LYNX  PRESEASON G Nikki Teasley Los Angeles Sparks G Lindsay Halen Minnesota Lynx  OPPONENTS  WNBA  F Tamika Catchings Indiana Fever F Elena Delle Donne Chicago Sky  C Lisa Leslie Los Angeles Sparks G Angel McCoughtry Atlanta Dream  New York Liberty G SEIMONE AUGUSTUS MINNESOTA LYNX  MINNESOTA LYNX  MINNESOTA LYNX  Additional Rever F Elena Delle Donne Chicago Sky  Connecticut Sun  New York Liberty G SEIMONE AUGUSTUS MINNESOTA LYNX	White	F					
ADMINISTRATION  2003  MEDIA  F Sheryl Swoopes Houston Comets F SeliMone Augustus Minnesota Lynx  F Swin Cash Detroit Shock C Coheryl Ford Detroit Shock C Coppie Pondexter Detroit Shock C Cappie Pondexter New York Liberty  Community  F Swin Cash Detroit Shock C Cappie Pondexter New York Liberty  Coppension  MINNESOTA Lynx  F Maya Moore F Minnesota Lynx  F Maya Moore Minnesota Lynx  F Maya Moore  Minnesota Lynx  F Maya Moore  Minnesota Lynx  F Maya Moore  Minnesota Lynx  F Maya Moore  Minnesota Lynx  F Maya Moore  Minnesota Lynx  C Coppension  C Coppension  Minnesota Lynx  C Coppension  Minnesota Lynx  Minnesota Lynx	Wright						
ADMINISTRATION  MEDIA  F Sheryl Swoopes Houston Comets F SEIMONE AUGUSTUS MINNESOTA LYNX  2013 SEASON C Cheryl Ford Detroit Shock C Sylvia Fowles Chicago Sky  2013 PLAYOFFS C Deanna Nolan Detroit Shock  WINTED TAME  2014  F Swin Cash Detroit Shock  C Sylvia Fowles Chicago Sky Chicago Sky Chicago Sky Cappie Pondexter New York Liberty  2012  F MAYA MOORE MINNESOTA LYNX  RECORDS F Tamika Catchings Indiana Fever F Sophia Young San Antonio Silvers Stars  PLAYOFFS C Yolanda Griffith Sacramento Monarchs F Swin Cash Detroit Shock C Sylvia Fowles Chicago Sky PRESEASON G Nikki Teasley Los Angeles Sparks G LINDSAY WHALEN MINNESOTA LYNX  MINNESOTA LYNX  MINNESOTA LYNX  Connecticut Sun  COPPONENTS  WNBA  COMMUNITY F Tamika Catchings Indiana Fever F Elena Delle Donne Chicago Sky Connecticut Sun  C Tina Charles C Connecticut Sun  C Tina Charles C Connecticut Sun  C SelMONE AUGUSTUS MINNESOTA LYNX  Atlanta Dream MINNESOTA LYNX  Atlanta Dream MINNESOTA LYNX  Atlanta Dream MINNESOTA LYNX  Atlanta Dream MINNESOTA LYNX  MINNESOTA LYNX  Atlanta Dream MINNESOTA LYNX  MINNESOTA LYNX  Atlanta Dream MINNESOTA LYNX  MINNESOTA LYNX  MINNESOTA LYNX  Atlanta Dream MINNESOTA LYNX	Additional Rights					Natio Dougiao	mulana i ever
MEDIA  F Sheryl Swoopes Houston Comets F SEIMONE AUGUSTUS MINNESOTA LYNX 2013 SEASON C Cheryl Ford Detroit Shock C Sylvia Fowles Chicago Sky 2013 PLAYOFFS C Deanna Nolan Detroit Shock C Cappie Pondexter New York Liberty  2013 PLAYOFFS Deanna Nolan Detroit Shock  WINNESOTA LYNX RECORDS F Tamika Catchings Indiana Fever PLAYOFFS C Yolanda Griffith Sacramento Monarchs F Swin Cash Detroit Shock C Sylvia Fowles Chicago Sky PLAYOFFS C Yolanda Griffith Sacramento Monarchs C Nikki Teasley Los Angeles Sparks G LINDSAY WHALEN MINNESOTA LYNX  MINNESOTA LYNX  MINNESOTA LYNX  MINNESOTA LYNX  PRESEASON OPPONENTS  WNBA  COMMUNITY  F Tamika Catchings Indiana Fever F Elena Delle Donne Chicago Sky Connecticut Sun  Connecticut Sun  C Tina Charles Connecticut Sun C Tina Charles C Connecticut Sun C Tina Charles C Connecticut Sun C SEIMONE AUGUSTUS MINNESOTA LYNX	ADMINISTRATION	2003				Penny Taylor	Phoenix Mercury
2013 SEASON  C Cheryl Ford Detroit Shock G Sue Bird Seattle Storm Records  F Swin Cash Detroit Shock G Sue Bird Seattle Storm New York Liberty  2012  HISTORY  RECORDS F Tamika Catchings Indiana Fever PLAYOFFS C Yolanda Griffith Sacramento Monarchs PRESEASON G Nikki Teasley Los Angeles Sparks G Kristi Toliver Los Angeles Sparks F Tamika Catchings Indiana Fever Reseason G Nikki Teasley Los Angeles Sparks Connecticut Sun  OPPONENTS  WNBA  F Tamika Catchings Indiana Fever F Elena Delle Donne Chicago Sky Connecticut Sun  Minnesota Lynx		F			F	SEIMONE AUGUSTUS	MINNESOTA LYNX
G Nikki Teasley Los Angeles Sparks G Deanna Nolan Detroit Shock  HISTORY  RECORDS F Tamika Catchings F Swin Cash PLAYOFFS C Yolanda Griffith Sacramento Monarchs G Nikki Teasley Los Angeles Sparks COnnecticut Sun  OPPONENTS  WNBA  Tamika Catchings F Tamika Catc		•					
HISTORY  2004  RECORDS  F Tamika Catchings Indiana Fever F Sophia Young San Antonio Silvers Stars F Swin Cash Detroit Shock C Sylvia Fowles Chicago Sky PLAYOFFS C Volanda Griffith Sacramento Monarchs G Nikki Teasley Los Angeles Sparks G Nykesha Sales Connecticut Sun  OPPONENTS  2005 F Tamika Catchings Indiana Fever F Tamika Catchings Indiana Fever F Telena Delle Donne Chicago Sky MINNESOTA LYNX  F Tamika Catchings Indiana Fever Chicago Sky F Tamika Catchings Indiana Fever Chicago Sky Connecticut Sun  COMMUNITY  F Taj McWilliams-Franklin Connecticut Sun					G	Cappie Pondexter	New York Liberty
RECORDS F Tamika Catchings Indiana Fever F Sophia Young San Antonio Silvers Stars PLAYOFFS C Yolanda Griffith Sacramento Monarchs G Kristi Toliver Los Angeles Sparks PRESEASON G Nikki Teasley Los Angeles Sparks G LINDSAY WHALEN MINNESOTA LYNX  OPPONENTS  WNBA  F Tamika Catchings Indiana Fever F Elena Delle Donne Chicago Sky Community F Taj McWilliams-Franklin Connecticut Sun Connecticut Sun Community F Taj McWilliams-Franklin Connecticut Sun		_	Dodina Wolaii	Detroit officer			
F Swin Cash Detroit Shock C Sylvia Fowles Chicago Sky PLAYOFFS C Yolanda Griffith Sacramento Monarchs G Kristi Toliver Los Angeles Sparks PRESEASON G Nikki Teasley Los Angeles Sparks G LINDSAY WHALEN MINNESOTA LYNX  OPPONENTS  WNBA  Z005 F Tamika Catchings Indiana Fever F Taj McWilliams-Franklin Connecticut Sun C Tina Charles Connecticut Sun  F Taj McWilliams-Franklin Connecticut Sun C Tina Charles Connecticut Sun  C Lisa Leslie Los Angeles Sparks G Angel McCoughtry Atlanta Dream  G Becky Hammon New York Liberty G SEIMONE AUGUSTUS MINNESOTA LYNX			Tamika Catchings	Indiana Fever	-		
PRESEASON  G Nikki Teasley Los Angeles Sparks G Nykesha Sales  Connecticut Sun  OPPONENTS  WNBA  F Tamika Catchings Indiana Fever F Taj McWilliams-Franklin Connecticut Sun  Community  F Taj McWilliams-Franklin Connecticut Sun  Connecticut Sun  G Nikki Teasley Los Angeles Sparks F Tamika Catchings Indiana Fever F Elena Delle Donne Chicago Sky Connecticut Sun C Tina Charles Connecticut Sun C Tina Charles C Connecticut Sun G Angel McCoughtry Atlanta Dream Minnesota Lynx  Minnesota Lynx  Minnesota Lynx  Minnesota Lynx			Swin Cash			Sylvia Fowles	
OPPONENTS  2013  WNBA  F Tamika Catchings Indiana Fever F Elena Delle Donne Chicago Sky  COMMUNITY  F Taj McWilliams-Franklin Connecticut Sun C Tina Charles Connecticut Sun C Lisa Leslie Los Angeles Sparks G Becky Hammon New York Liberty G SEIMONE AUGUSTUS MINNESOTA LYNX		Ğ					
WNBA  F Tamika Catchings Indiana Fever F Taj McWilliams-Franklin Connecticut Sun COMMUNITY F Taj McWilliams-Franklin Connecticut Sun C Lisa Leslie Los Angeles Sparks G Becky Hammon New York Liberty F SEIMONE AUGUSTUS MINNESOTA LYNX MINNESOTA LYNX		G	Nykesha Sales	Connecticut Sun	2012		
COMMUNITY  F Taj McWilliams-Franklin Connecticut Sun C Tina Charles Connecticut Sun C Lisa Leslie Los Angeles Sparks G Angel McCoughtry Atlanta Dream G Becky Hammon New York Liberty G SEIMONE AUGUSTUS MINNESOTA LYNX					F		
C Lisa Leslie Los Angeles Sparks G Angel McCoughtry Atlanta Dream G Becky Hammon New York Liberty G SEIMONE AUGUSTUS MINNESOTA LYNX							
	COMMUNITY	C	Lisa Leslie	Los Angeles Sparks	G	Angel McCoughtry	Atlanta Dream
					G	SEIMONE AUGUSTUS	MINNESOTA LYNX



**POINTS** 

1. Tina Thompson 2. Katie Smith

3. Tamika Catchings

4. Lisa Leslie

5. Diana Taurasi

6. Lauren Jackson

7. Becky Hammon

9. Katie Douglas

10. Tangela Smith

1. Tina Thompson 2. Lisa Leslie

3. Lauren Jackson

6. Tamika Catchings

10. Sheryl Swoopes

7. DeLisha Milton-Jones

9. Tai McWilliams-Franklin

FIELD GOAL % (400 or more FGM)

4. Tangela Smith

8. Diana Taurasi

1. Sylvia Fowles

2. Crystal Langhorne

3. Tamika Raymond

1. Tamika Catchings

1. Tina Thompson

3. Lisa Leslie

4. Katie Smith

7. Swin Cash

5. Diana Taurasi

6. Lauren Jackson

8. Yolanda Griffith

9. Becky Hammon

1. Eva Nemcova

3. Nicole Powell

4. Kara Lawson

5. Kristi Toliver

7. Penny Taylor

9. Janeth Arcain

8. Sue Bird

6. Cynthia Cooper

2. Becky Hammon

10. LINDSAY WHALEN

FREE THROW % (200 or more FTM)

**FREE THROWS MADE** 

4. Erika de Souza

5. Ann Wauters

5. Katie Smith

8. DeLisha Milton-Jones

FIELD GOALS MADE

7488

6452

6296

6263

6186

6007

5577

5415

5142

5048

2630

2332

2090

2059

2053

2024 2019

2000

1985

1828

.589

.558

.549

.537

.536

1709

1480

1477

1440

1437

1391

1290

1232

1147

1093

.897

.894

.884

.883

.874

.871

.868

.867

.867

1026/1743

1038/1859

548/998

913/1701

847/1581

227/253

433/490

499/565

320/366

758/870

925/1066

620/715

580/669

1147/1283

**SCHEDULE** 

TABLE OF CONTENTS

2014 ROSTER

PLAYERS

Augustus

Brunson

Dantas

Liston

McCarville

L. Moore

M. Moore

Peters

A. Taylor

Whalen

White Wright

Additional Rights

**ADMINISTRATION** 

MEDIA

2013 SEASON

2013 PLAYOFFS

**HISTORY** 

RECORDS

**PLAYOFFS** 

PRESEASON

**OPPONENTS** 

**WNBA** 

**COMMUNITY** 

### All-Time WNBA Leaders

#### 3-POINT FIELD GOALS

1. Katie Smith	906
2. Becky Hammon	782
3. Diana Taurasi	749
4. Tina Thompson	748
5. Katie Douglas	663
6. Sue Bird	600
7. Nicole Powell	567
8. Tamika Catchings	539
9. Kara Lawson	529
10. Lauren Jackson	436

#### 3-POINT FIELD GOAL % (100 or more attempts)

1. Jenna O'Hea	.470	55/117
2. Jennifer Azi	.458	158/345
3. Jeanette Pohlen	.432	70/162
4. Laurie Koehn	.430	105/244
5. Cathy Joens	.418	46/110
6. Sidney Spencer	.418	122/292
7. Kristen Rasmussen	.415	59/142
8. Sandy Brondello	.410	114/278
9. Shanna Zolman	.408	199/488
10. Jamie Carey	.406	84/207

#### **REBOUNDS**

1. Lisa Leslie	3307
2. Tina Thompson	3070
3. Taj McWilliams-Franklin	3013
4. Tamika Catchings	2838
5. DeLisha Milton-Jones	2492
6. Michelle Snow	2479
7. Lauren Jackson	2447
8. Yolamda Griffith	2444
9. REBEKKAH BRUNSON	2380
10. Tangela Smith	2335

#### **ASSISTS**

1. Ticha Penicheiro	2599
2. Sue Bird	1935
3. LINDSAY WHALEN	1722
4. Becky Hammon	1573
5. Shannon Johnson	1424
6. Teresa Weatherspoon	1338
7. Dawn Staley	1337
8. Tamika Catchings	1325
9. Diana Taurasi	1263
10. Katie Smith	1258

#### **BLOCKED SHOTS**

1. Margo Dydek	877
2. Lisa Leslie	822
3. Lauren Jackson	586
4. Tangela Smith	557
5. Tammy Sutton-Brown	555
6. Ruth Riley	505
7. Taj McWilliams-Franklin	443
8. Michelle Snow	403
9. Tina Thompson	372
10. Tamika Catchings	338

#### **MINUTES**

1. Tina Thompson	16088
2. Katie Smith	15725
3. DeLisha Milton-Jones	13892
4. Taj McWilliams-Franklin	13546
5. Ticha Penicheiro	12797
6. Tangela Smith	12735
7. Vickie Johnson	12435
8. Tamika Catchings	12314
9. Swin Cash	11865
10. Becky Hammon	11760

#### **STEALS**

1. Tamika Catchings	930
2. Ticha Penicheiro	764
3. Sheryl Swoopes	657
4. DeLisha Milton-Jones	603
5. Katie Douglas	593
6. Taj McWilliams-Franklin	580
7. Tully Bevilaqua	573
8. Yolanda Griffith	529
9. Sue Bird	497
10. Jia Perkins	495

267



TABLE OF CONTENTS

2014 ROSTER PLAYERS

Augustus

Brunson

Dantas

Liston McCarville

L. Moore

M. Moore

Peters

A. Taylor

Whalen White

Wright

Additional Rights

**ADMINISTRATION** 

MEDIA

2013 SEASON

2013 PLAYOFFS

**HISTORY** 

**RECORDS** 

PLAYOFFS

**PRESEASON** 


**OPPONENTS** 

**WNBA** 

**COMMUNITY** 

# WNB2 PL240FFS 2014 Doost

The top four teams from each conference will qualify for the 2014 WNBA Playoffs, presented by Boost Mobile. Teams in each conference will be seeded one through four based on record. The first two rounds of the 2014 WNBA Playoffs are a best-of-three series, while the 2014 WNBA Finals is a best-of-five series. The team with the better regular-season record will have home court advantage in each round of the playoffs. The WNBA uses a 1-2 format in the first two rounds, in which the team with the better record plays on the road for Game 1 and returns home for Games 2 and 3. In the first round of the WNBA Playoffs, each conference's regular-season champion (#1 seed) will meet the conference's fourth-place team (#4 seed). The conference team (#2 seed) will meet the conference is third-place team (#3 seed). The winners of the first-round series advance to the Eastern Conference and Western Conference Finals, with the two conference champions squaring off in the WNBA Finals. In the WNBA Finals, the higher seed plays at home in games 1, 2 and 5. The first round of the playoffs begin Thursday, Sept. 19, 2013.





### **Playoff History** –

SCHEDULE

TABLE OF CONTENTS

2014 ROSTER

PLAYERS

Augustus

Brunson

**Dantas** 

Liston McCarville

L. Moore
M. Moore

Peters

A. Taylor

Whalen

White Wright

Additional Rights

ADMINISTRATION

MEDIA

2013 SEASON

2013 PLAYOFFS

**HISTORY** 

RECORDS

**PLAYOFFS** 

PRESEASON

**OPPONENTS** 

WNBA

**COMMUNITY** 

#### **WNBA CHAMPIONS**

YEAR	WINNING TEAM	COACH	LOSING TEAM	COACH	SERIES
1997	Houston Comets	Van Chancellor	New York Liberty	Nancy Darsch	1-0
1998	Houston Comets	Van Chancellor	Phoenix Mercury	Cheryl Miller	2-1
1999	Houston Comets	Van Chancellor	New York Liberty	Richie Adubato	2-1
2000	Houston Comets	Van Chancellor	New York Liberty	Richie Adubato	2-0
2001	Los Angeles Sparks	Michael Cooper	Charlotte Sting	Anne Donovan	2-0
2002	Los Angeles Sparks	Michael Cooper	New York Liberty	Richie Adubato	2-0
2003	Detroit Shock	Bill Laimbeer	Los Angeles Sparks	Michael Cooper	2-1
2004	Seattle Storm	Anne Donovan	Connecticut Sun	Mike Thibault	2-1
2005	Sacramento Monarchs	John Whisenant	Connecticut Sun	Mike Thibault	3-1
2006	Detroit Shock	Bill Laimbeer	Sacramento Monarchs	John Whisenant	3-2
2007	Phoenix Mercury	Paul Westhead	Detroit Shock	Bill Laimbeer	3-2
2008	Detroit Shock	Bill Laimbeer	San Antonio Silver Stars	Dan Hughes	3-0
2009	Phoenix Mercury	Cory Gaines	Indiana Fever	Lin Dunn	3-2
2010	Seattle Storm	Brian Agler	Atlanta Dream	Marynell Meadors	3-0
2011	MINNESOTA LYNX	CHERYL REEVE	Atlanta Dream	Marynell Meadors	3-0
2012	Indiana Fever	Lin Dunn	MINNESOTA LYNX	CHERYL REEVE	1-3
2013	MINNESOTA LYNX	CHERYL REEVE	Atlanta Dream	Fred Williams	3-0

#### **CONFERENCE WINNERS (REGULAR SEASON)**

YEAR	EAST	W-L	WEST	W-L
1997	Houston	18-10	Phoenix	16-12
1998	Cleveland	20-10	Houston	27-3
1999	New York	18-14	Houston	26-6
2000	New York	20-12	Los Angeles	28-4
2001	Cleveland	22-10	Los Angeles	28-4
2002	New York	18-14	Los Angeles	25-7
2003	Detroit	25-9	Los Angeles	24-10
2004	Connecticut	18-16	Los Angeles	25-9
2005	Connecticut	26-8	Sacramento	25-9
2006	Connecticut	26-8	Los Angeles	25-9
2007	Detroit	24-10	Phoenix	23-11
2008	Detroit	22-12	San Antonio	24-10
2009	Indiana	22-12	Phoenix	23-11
2010	Washington	22-12	Seattle	28-6
2011	Indiana	21-13	MINNESOTA	27-7
2012	Connecticut	25-9	MINNESOTA	27-7
2013	Chicago	24-10	MINNESOTA	26-8



### **Playoff History** –

**SCHEDULE** 

TABLE OF CONTENTS

2014 ROSTER

**PLAYERS** 

Augustus

Brunson

**Dantas** 

Liston

McCarville

L. Moore

M. Moore

Peters

A. Taylor

Whalen

White Wright

Additional Rights

**ADMINISTRATION** 

**MEDIA** 

2013 SEASON

2013 PLAYOFFS

**HISTORY** 

**RECORDS** 

**PLAYOFFS** 

**PRESEASON** 

**OPPONENTS** 

**WNBA** 

**COMMUNITY** 

ALL-TIME REGULAR SEASOI	N RECORDS (so	rted by winning percentag	e)
TEAM	W	L	PCT
Houston Comets	224	132	.629
Connecticut Sun	206	134	.606
Los Angeles Sparks	318	208	.605
Indiana Fever	232	204	.532
Seattle Storm	230	203	.532
Detroit Shock***	210	186	.530
New York Liberty	279	248	.529
Sacramento Monarchs	224	200	.528
MINNESOTA LYNX	245	257	.488
Phoenix Mercury	256	270	.487
Miami Sol^	48	48	.500
Cleveland Rockers#	108	112	.491
Atlanta Dream	80	90	.471
Orlando Miracle*	60	68	.469
Utah Starzz**	87	99	.468
San Antonio Silver Stars	153	187	.450
Charlotte Sting^^	143	179	.444
Washington Mystics	191	307	.384
Portland Fire##	37	59	.385
Chicago Sky	89	149	.374

18

84

.177

Orlando relocated to Connecticut on 1/28/03

Utah relocated to San Antonio on 12/5/02

Detroit relocated to Tulsa on 10/20/09

Cleveland folded on 9/19/03

## Portland folded on 12/30/02

Tulsa Shock

Miami folded on 11/27/02

Charlotte folded on 1/4/07





TABLE OF CONTENTS

2014 ROSTER

PLAYERS

Augustus

Brunson

**Dantas** 

Liston McCarville

L. Moore

M. Moore

Peters

A. Taylor

Whalen

White Wright

Additional Rights

**ADMINISTRATION** 

MEDIA

2013 SEASON

2013 PLAYOFFS

**HISTORY** 

**RECORDS** 

**PLAYOFFS** 

**PRESEASON** 

**OPPONENTS** 

**WNBA** 

**COMMUNITY** 





#### **FIRST ROUND**

NO.	TEAM	PLAYER	POS.	COLLEGE/FROM
1	Connecticut	Chiney Ogwumike	F	Stanford
2	Tulsa Shock	Odyssey Sims	G	Baylor
3	San Antonio	Kayla McBride	G	Notre Dame
4	New York	Alyssa Thomas	F	Maryland
5	Indiana	Natasha Howard	F	Florida State
6	Washington	Stefanie Dolson	С	Connecticut
7	Seattle	Bria Hartley	G	Connecticut
8	Atlanta	Shoni Schimmel	G	Louisville
9	Indiana	Natalie Achonwa	F	Notre Dame
10	Chicago	Markeisha Gatling	С	NC State
11	Connecticut	Chelsea Gray	G	Duke
12	Minnesota	Tricia Liston	G	Duke

#### SECOND ROUND

SECOND ROUND									
NO.	TEAM	PLAYER	POS.	COLLEGE/FROM					
1.	Tulsa	Jordan Hooper	F	Nebraska					
2.	New York,	Tyaunna Marshall	G	Georgia Tech					
3.	Minnesota	Asya Bussie	С	West Virginia					
4.	San Antonio	Astou Ndour	С	Spanish League					
5.	Phoenix	Tiffany Bias	G	Oklahoma State					
3.	Atlanta	Inga Orekhova	G	South Florida					
7.	Seattle	Michelle Plouffe	F	Utah					
3.	Atlanta	Cassie Harberts	F	Southern California					
9.	Phoenix	Maggie Lucas	G	Penn State					
10.	Chicago	Gennifer Brandon	F	California					
11.	Los Angeles	Jennifer Hamson	С	Brigham Young					
12.	Minnesota	Christina Foggie	G	Vanderbilt					

#### THIRD ROUND

IHIKU				
NO.	TEAM	PLAYER	POS.	COLLEGE/FROM
1.	Connecticut	DeNesha Stallworth	F	Kentucky
2.	New York	Meighan Simmons	G	Tennessee
3.	Tulsa	Theresa Plaisance	F	Louisiana State
4.	San Antonio	Bri Kulas	F	Missouri
5.	Indiana	Haiden Palmer	G	Gonzaga
6.	Washington	Carley Mijovic	С	Australia
7.	Seattle	Mikaela Ruef	F	Stanford
8.	Washington	Kody Burke	F	North Carolina State
9.	Phoenix	Stephanie Talbot	F	Australia
10.	Chicago	Jamierra Faulkner	G	S. Mississippi
11.	Los Angeles	Antonita Slaughter	G	Louisville
12.	MInnesota	Asia Taylor	F	Louisville



### - WNBA Community Relations



#### **SCHEDULE**

TABLE OF CONTENTS

2014 ROSTER

PLAYERS

Augustus

Brunson

Dantas

Liston McCarville

L. Moore
M. Moore

Peters

A. Taylor

Whalen

White Wright

Additional Rights

**ADMINISTRATION** 

MEDIA

2013 SEASON

2013 PLAYOFFS

HISTORY

RECORDS

**PLAYOFFS** 

PRESEASON

**OPPONENTS** 

**WNBA** 

**COMMUNITY** 

#### **WNBA CARES**

Through WNBA Cares, the WNBA is deeply committed to creating programs that improve the quality of life for all people with a special emphasis on programs that promote a healthy lifestyle and positive body image, increase breast and women's health awareness, support youth and family development, and focus on education.

WNBA Cares goal alignment focuses on Philanthropy, Service, Legacy and Inspiring Women. Since WNBA Cares launched, the league, players and teams have:

- PHILANTHROPHY: More than \$11.5 million donated to charity, more than \$3.5 million raised in the fight against breast cancer
- SERVICE: More than 565,000 hours of hands-on service
- . LEGACY: More than 45 places where kids and families can live, learn or play
- INSPIRATION: 27 current and former WNBA coaches and players have traveled to 27 countries across five continents throughout the world as sport ambassadors inspiring youth and promoting health and wellness through basketball.

#### WNBA CARES WEEK

To promote the tip off of the season, the league and teams will partner with community and marketing partners to host community and fan engagement events that highlight our commitment to the community. WNBA Cares Week will take place from May 9–15.



BE ACTIVE • EAT HEALTHY • PLAY TOGETHER

#### WNBA FIT

The WNBA FIT platform is the league's comprehensive health and wellness program that encourages physical activity and healthy living for children and families through grassroots programs and events, and products related to health, fitness, nutrition and self-esteem. In cooperation with well-established health and wellness organizations, WNBA FIT informs, educates and engages children and families in healthy living practices.





# BREAST HEALTH awareness

#### **BREAST HEALTH AWARENESS**

The WNBA Breast Health Awareness program focuses on generating awareness and educating women about breast cancer in addition to raising funds for the initiative. This season WNBA Breast Health Awareness Week will take place from July 28 – August 3.



#### WNBA INSPIRING WOMEN

The Inspiring Woman platform celebrates women who demonstrate their ability to inspire others through their commitment, passion and dedication to work, family and community.







#### **WNBA GREEN**

The WNBA is committed to a long-term environmental plan through the implementation of sustainable business practices and procedures that decrease the league's carbon footprint and contribute to a clean, healthy environment. The WNBA Greening Initiative is an innovative program designed to reduce the environmental impact of the league's operations and events.





TABLE OF CONTENTS

2014 ROSTER

PLAYERS

Augustus

Brunson

Dantas Liston

McCarville

Wioodi Viii

L. Moore

M. Moore

Peters

A. Taylor

Whalen White

Wright

Additional Rights

**ADMINISTRATION** 

MEDIA

2013 SEASON

2013 PLAYOFFS

**HISTORY** 

RECORDS

**PLAYOFFS** 

**PRESEASON** 

**OPPONENTS** 

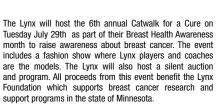
**WNBA** 

**COMMUNITY** 



The Minnesota Lynx Foundation supports breast cancer research and support programs in the state of Minnesota













### - In The Community -

SCHEDULE

TABLE OF CONTENTS

2014 ROSTER

PLAYERS

Augustus

Brunson

Dantas Liston

McCarville

L. Moore

M. Moore

Peters

A. Taylor Whalen

White Wright

Additional Rights

**ADMINISTRATION** 

MEDIA

2013 SEASON

2013 PLAYOFFS

**HISTORY** 

**RECORDS** 

**PLAYOFFS** 

**PRESEASON** 

**OPPONENTS** 

**WNBA** 

**COMMUNITY** 





As part of the WNBA's FIT platform Lynx players and coaches host events and clinics to encourage children and their families to stay active and healthy. They also talk about the importance of staying in school and working as a team.









The Lynx Breast Health Awareness initiative focuses on generating awareness and educating women about breast cancer. In addition the Lynx aim to raise funds to find a cure for this deadly disease. During the Friday, July 25th game against San Antonio, the players will wear pink jerseys to bring awareness to the cause. Following the game the players will auction off their game-worn jerseys to raise funds.





### In The Community -

SCHEDULE

TABLE OF CONTENTS

2014 ROSTER

PLAYERS

Augustus

Brunson

Dantas Liston

McCarville

L. Moore

M. Moore

Peters

A. Taylor Whalen

White

Wright

Additional Rights

**ADMINISTRATION** 

**MEDIA** 

2013 SEASON

2013 PLAYOFFS

**HISTORY** 

RECORDS

PLAYOFFS

PRESEASON

**OPPONENTS** 

**WNBA** 

COMMUNITY





As part of theWNBA's InspiringWomen platform, each year the Minnesota Lynx celebrate women in the state who inspire, motivate and encourage others through personal and professional leadership. During the 2014 season, the Lynx will honor one woman per month, beginning in May. Each winner receives a team-autographed basketball and recognition on LynxBasketball.com in hopes their story will inspire others.







The Minnesota Lynx Read to Achieve program is a yearround literacy program to help students and kids develop a life-long love for reading. Reaching an estimated 50 million children per year, Read to Achieve is the most extensive education outreach program in the history of professional sports. During the season, Lynx players host reading timeouts throughout the Twin Cities area.







The Minnesota Lynx Tickets for Kids program donates game tickets to over 300 charitable organizations, including nonprofit agencies, schools and shelters throughout the state of Minnesota. Overall, the Lynx donate 6,000+ tickets as a part of the program throughout the season. Corporate sponsors, season ticket members and other Lynx supporters donate unused tickets, which are distributed to those who may not have otherwise been able to enjoy a Lynx game in person. Ticket donations must be received 72 hours prior to the game date.

