2014 INDIANA FEVER BUNBA MEDIA GUIDE

NINE CONSECUTIVE WNBA PLAYOFF APPEARANCES



ALL ON ATRIBUTED ALL ON ATRIBUTED ALL ON ATRIBUTED ATRIB

NOW THAT'S REFRESHING.



Now stay ahead of the news you need. Our all new digital app lets you pull down to update a story for the deepest, most up-to-the-minute news experience. *Download, update or visit us online today.*

THE NEWS IS ALWAYS CHANGING. **SO ARE WE.**







TABLE OF CONTENTS

INTRODUCTION	2 3 4-5 6-7
FEVER FRONT OFFICE	9-26
PS&E Staff Directory	10-11
PS&E Owner/Chairman & CEO Herbert Simon	
Fever President & General Manager Kelly Krauskopf	13
PS&E Executive Staff	
Fever Staff	17-18
Game Entertainment – Freddy Fever & Inferno	
Fever Broadcasters	
Fever In The Community	
Pacers Foundation, Inc.	25
WNBA In The Community	26
MEET THE FEVER	27.40
Head Coach Lin Dunn.	
Fever Coaching Staff	
Sydney Carter	
Tamika Catchings	
Karima Christmas	
Layshia Clarendon	
Marissa Coleman	44-45
Natasha Howard	
Briann January	
Lynetta Kizer	
Erlana Larkins	
Maggie Lucas	
Krystal Thomas	55-56
Shavonte Zellous	57-59
YEAR IN REVIEW	41 41
Record Breakdown	
2013 Day-by-Day Results	
2013 Final Statistics	
REGULAR SEASON RECORDS	65-96
Annual Won-Loss Records & Team Statistics	66
All-Time Coaches	
Attendance Figures	
Annual Statistical Leaders	
All-Time Series with WNBA Teams	
Fever Team Records	
Fever Individual Records	
Miscellaneous Individual Records	
Fever Rookie Records Fever Top Scoring Performances & Double-Doubles	85-86 07 00
Opponent Team Records	01-07
Opponent Individual Records	40-47
Opponent Top Scoring Performances & Double-Doubles	94-95



PLAYOFF HISTORY AND RECORDSAll-Time Playoff Summary	
All-Time Playoff Team Statistics & Coaching Records	98
Playoff Seeding History & Attendance Records	98-99
All-Time Playoff Results	
Fever Team Playoff Records	102-107
Fever Individual Playoff Records	108-113
Fever & Opponent Top Scorers & Double-Doubles	
Opponent Single-Game Playoff Records	
FRANCHISE HISTORY	
Great Dates In Franchise History	
Draft History	
Annual Statistics & Results (2000-2012)	
All-Time Roster	144-158
Honor Roll	159-161
THE WNBA	163-202
Atlanta Dream	
Chicago Sky	
Connecticut Sun	
Los Angeles Sparks	
Minnesota Lynx	
New York Liberty	
Phoenix Mercury	
San Antonio Silver Stars	
Seattle Storm	
Tulsa Shock	
Washington Mystics	
History of the WNBA	
2013 WNBA Recap	
WNBA Playoff Format	
WNBA Court Diagram	
3	

All WNBA and team insignia depicted in this publication are the property of WNBA Enterprises, LLC., and the respective teams and may not be reproduced for commercial purposes without the prior written consent of WNBA Enterprises, LLC. The information contained in this publication was compiled by the Indiana Fever and is provided as a courtesy to our fans and



the press and may be used only for personal or editorial purposes. Any commercial use of this information is prohibited without the prior written consent of the Indiana Fever.

WRITTEN BY:

David Benner, Tim Edwards and Kevin Messenger

EDITED BY:

Wes Kaminski, Bryce Marsee and Kevin Messenger

PHOTOS:

Frank McGrath and Jessica Hoffman, Pacers Sports & Entertainment; Ron Hoskins, NBAE/Getty Images; Indianapolis Convention & Visitors Association

2014 SCHEDULE

M	AY			Opponent	Time	RADIO	TV	WEBCAST
	Fri.	16	at	Chicago	8:30 p.m.	107.5/1070		FeverBasketball.com
	Sat.	17		Atlanta	7:00 p.m.		FSI	FeverBasketball.com
	Fri.	23		Washington	7:00 p.m.			FeverBasketball.com
	Sun.	25	at	Atlanta	6:00 p.m.			FeverBasketball.com
	Thu.	29		Connecticut	7:00 p.m.		WNDY	FeverBasketball.com
	Sat.	31		New York	7:00 p.m.	107.5/1070	FSI	FeverBasketball.com
JL	JNE				•			
	Fri.	6	at	Washington	7:00 p.m.	107.5/1070		FeverBasketball.com
	Sat.	7	at	Connecticut	7:00 p.m.			FeverBasketball.com
	Wed.	11		Seattle	7:00 p.m.	107.5/1070	WNDY	FeverBasketball.com
	Tue.	17	at	Connecticut	7:00 p.m.	107.5/1070		FeverBasketball.com
	Fri.	20	at	Chicago	8:30 p.m.	107.5/1070		FeverBasketball.com
	Sun.	22	at	Minnesota	7:00 p.m.		NBATV	FeverBasketball.com
	Wed.	25		Tulsa	7:00 p.m.	107.5/1070		FeverBasketball.com
	Fri.	27		Phoenix	7:00 p.m.		FSI	FeverBasketball.com
	Sun.	29		Atlanta	6:00 p.m.		WNDY/NBATV	FeverBasketball.com
JL	JLY				•			
	Tue.	1	at	Atlanta	8:00 p.m.		ESPN2	ESPN3.com
	Wed.	2	at	Washington	7:00 p.m.	107.5/1070	NBATV	FeverBasketball.com
	Sat.	5		San Antonio	5:00 p.m.	107.5/1070		FeverBasketball.com
	Tue.	8	at	Tulsa	8:00 p.m.			FeverBasketball.com
	Thu.	10		Connecticut	12:00 p.m.			FeverBasketball.com
	Sat.	12		Atlanta	7:00 p.m.		FSI	FeverBasketball.com
	Tue.	15		Los Angeles	8:00 p.m.		ESPN2	ESPN3.com
	Thu.	17		Chicago	7:00 p.m.	107.5/1070	FSI	FeverBasketball.com
				J	•			
	Sat.	19		Boost Mobile VI	/NBA All-Star Gam	e at USAirways Arei	na (Phoenix)	
					3:30 p.m.		ESPN	
	Tue.	22	at	Chicago	8:00 p.m.		ESPN2	ESPN3.com
	Sat.	26	at	San Antonio	8:00 p.m.			FeverBasketball.com
	Mon.	28	at	Los Angeles	10:30 p.m.	107.5/1070	NBATV	FeverBasketball.com
	Thu.	31	at	Seattle	10:00 p.m.	107.5/1070	NBATV	FeverBasketball.com
Αl	UGUST							
	Sat.	2	at	Phoenix	10:00 p.m.	107.5/1070		FeverBasketball.com
	Tue.	5		Minnesota	7:00 p.m.	107.5/1070	WNDY	FeverBasketball.com
	Fri.	8		Washington	7:00 p.m.	107.5/1070	FSI	FeverBasketball.com
	Sun.	10	at	New York	3:00 p.m.	107.5/1070	NBATV	FeverBasketball.com
	Thu.	14		New York	7:00 p.m.	107.5/1070	WNDY/NBATV	FeverBasketball.com
	Sat.	16		Chicago	7:00 p.m.			FeverBasketball.com
	Sun.	17	at	New York	6:00 p.m.		WNDY/NBATV	FeverBasketball.com

All times are ET | Times are subject to change

- Select games are broadcast live locally on 107.5/1070 The Fan (Radio), FOX Sports Indiana (regional TV) and WNDY/Mylndy-TV 23 (local TV). Additional games air nationally on NBATV.
- A live streaming webcast is available for all games on FeverBasketball.com or ESPN3.com, during national ESPN2 broadcasts.
- Webcasts during games televised on FOX Sports Indiana may not be available in local market areas due to blackout restrictions.



FRANCHISE QUICK FACTS



ADDRESS

INDIANA FEVER 125 S. Pennsylvania Street Indianapolis, Ind. 46204 Tel: (317) 917-2500 Fax: (317) 917-2799

Facebook: Facebook.com/IndianaFever Twitter: @IndianaFever Instagram: @IndianaFever

MISCELLANEOUS

Season Ticket Information: (317) 917-2528 Single-Game Ticket Information: (877) WNBA-TIX

Website: FeverBasketball.com Conference: Eastern

Arena: Bankers Life Fieldhouse (9,210 WNBA | 18,165 NBA) Radio: The Fan 1070 AM/107.5 FM

TV: FOX Sports Indiana

Team Colors: Blue (PMS 282), Red (PMS 186), Gold (PMS 123)

Including games on NBATV, 20 of 34 regular season games will be televised live in 2014.

2014 INDIANA FEVER ROSTER

NO	PLAYER	POS	HT	WT	BIRTHDATE	SCHOOL/YEAR	WNBA YEARS
4	Sydney Carter	G	5-6	133	11/18/1990	Texas A&M '12	2
24	Tamika Catchings	F	6-1	167	07/21/1979	Tennessee '01	13
13	Karima Christmas	G-F	6-0	180	09/11/1989	Duke '11	3
5	Layshia Clarendon	G	5-9	140	05/02/1991	California '13	1
25	Marissa Coleman	G-F	6-1	160	01/04/1987	Maryland '09	5
33	Natasha Howard	F	6-3	169	09/02/1991	Florida State '14	R
20	Briann January	G	5-8	144	01/11/1987	Arizona State '09	5
11	Lynetta Kizer	F	6-4	230	04/04/1990	Maryland '12	2
2	Erlana Larkins	F	6-1	205	04/02/1986	North Carolina '08	4
8	Maggie Lucas	G	5-10	152	11/29/1191	Penn State '14	R
34	Krystal Thomas	С	6-5	210	06/10/1989	Duke '11	3
1	Shavonte Zellous	G	5-10	155	08/28/1986	Pittsburgh '09	5

HEAD COACH: Lin Dunn, Tennessee-Martin '69

ASSISTANT COACH: Stephanie White, Purdue '99 ASSISTANT COACH: Sylvia Crawley, North Carolina '94 ATHLETIC TRAINER: Todd Champlin, Daemen College '82

STRENGTH & CONDITIONING COACH: Emily Burgess, Slippery Rock '09

PLAYER DEVELOPMENT COACH: Carlos Knox, IUPUI '98

VIDEO COORDINATOR: Lindsay Davis, Iowa '07

EQUIPMENT/OPERATIONS COORDINATOR: Drew Stanich, Indiana '14

NUMERICAL ROSTER

- Shavonte Zellous
- 2 Erlana Larkins
- 4 Sydney Carter
- 5 Layshia Clarendon
- 8 Maggie Lucas
- 11 Lynetta Kizer
- 13 Karima Christmas
- 20 Briann January
- 24 Tamika Catchings
- 25 Marissa Coleman33 Natasha Howard
- 34 Krystal Thomas

PRONUNCIATION GUIDE

<u>TAMIKA</u> Catchings – tuh-MEE-kuh <u>KARIMA</u> Christmas – kuh-REE-muh

LAYSHIA Clarendon -

LAY-shia (rhymes with Asia) CLAIR-en-don

BRIANN January – bree-ON

ERLANA Larkins – er-LANE-uh

SHAVONTE ZELLOUS - shuh-VON-tay ZELL-us

MEDIA INFORMATION

Important Phone Numbers

(317) 917-2844 (w); (317) 286-7255 (h);	; (317) 370-3437 (c); kmessenger@pacers.com
Bryce Marsee, Media Relations Assistant	(765) 618-0897 (c); brycemarsee@gmail.com
Pacers Sports & Entertainment	(317) 917-2500
Office FAX machine	(317) 917-2799
Press Room	(317) 917-2966
Press Room FAX machine	(317) 917-2969, 2970

CREDENTIALS MUST BE VISIBLE AT ALL TIMES.

All media with access to restricted areas will be required to produce a photo ID, and all bags and equipment will be subject to inspection.

CREDENTIALS

Seating at Bankers Life Fieldhouse's press tables is restricted to accredited working media representatives. Non-working media will be seated in reserved seat areas when seats are available.

Single-game credentials must be requested no later than noon the day before the game (Friday noon for Sunday games).

You may request credentials by faxing, on your company's letterhead, to the Fever's Media Relations Department at (317) 917-2799, or by writing, on your company's letterhead, to the Fever's Media Relations Department, 125 S. Pennsylvania Street, Indianapolis, IN 46204.

Credentials are good for admittance to Bankers Life Fieldhouse, the Bill York Media Room and home and visiting locker rooms.

Pre-arranged credentials may be picked up before the game at the media entrance.

MEDIA MEMBERS HOLDING FEVER SEASON CREDENTIALS MUST NOTIFY THE FEVER'S MEDIA RELATIONS DEPARTMENT IF PLANNING TO COVER A GAME IN ORDER TO RESERVE SEATING.

AUTOGRAPHS

SEEKING AUTOGRAPHS OR SOUVENIR ITEMS FROM PLAYERS OR COACHES IS STRICTLY PROHIBITED AND SUBJECT TO FORFEITURE OF CREDENTIAL.

MEDIA ENTRANCE

The media entrance is located at the southeast corner of Bankers Life Fieldhouse, off of Delaware Street. Only media members who hold Indiana Fever or WNBA media credentials will be admitted through this entrance.

BILL YORK MEDIA ROOM

Located on the Event Level of Bankers Life Fieldhouse in the southeast corner. It is accessible by elevator or stairs near the Media Entrance.

The Fever must limit media room usage to members of the media only when valid Fever or WNBA media credentials are presented. It is impossible to accommodate family members, friends, guests or others.

The professional intent of the room is to provide a meeting and working place for the media and game personnel. Any abuse of the media room and/or media privileges will cause forfeiture of your credential.

SERVICES

Complete statistics, along with pregame notes, lineups, information regarding injuries and other pertinent facts will be furnished by the Fever's Media Relations Department.

Play-by-play and halftime boxscores will be delivered directly to the press table. Complete final boxscores, play-by-play, postgame quotes and notes will be available following the game in the media room.

 $\ensuremath{\mathsf{FAX}}$ - The Indiana Fever will provide one fax machine for use in the media room.

Wireless Internet access is available in the media room and the seating bowl. Please contact a member of the Fever media staff for password access.

PRESS ROW

Your cooperation is asked in maintaining a working atmosphere at press row. Smoking is prohibited in Bankers Life Fieldhouse.

LOCKER ROOMS

Both the Fever and visitors' locker rooms will be open to the media for 30 minutes, beginning 90 minutes before tipoff. For example, the locker rooms will be open from 5:30 p.m. to 6:00 p.m. for a 7:00 p.m. tip.

Both locker rooms will be open for 30 minutes following the game. Players will remain in uniform for the media availability period.

Cell phone use by media is prohibited inside team dressing rooms

MEDIA GUIDELINES

PHOTOGRAPHY GUIDELINES

Only those photographers on assignment will be allowed space on the floor and their photo credentials must be worn prominently

Space permitting, other photographers will be allowed on the floor.

Credentials are good for admittance to Bankers Life Fieldhouse, Bill York Media Room and the designated photographer areas on The Fieldhouse floor. Only television photographers doing postgame interviews will have access to locker room areas.

Photographers are allowed only within the designated photographers' area at each end of the court. As necessary, spaces will be assigned by the Fever's Media Relations

All photographers and camera operators must stay at least four feet behind the baseline at all times. In the event it is not physically possible to achieve this in certain arenas, an appropriate standard will be determined by the Fever's Media Relations Department and the WNBA.

Photographers must remain stationary and seated at all times, except during guarter breaks and halftime.

Photographers are not permitted on the court at any time during the game.

No food or drink is allowed on the playing floor.

Photographers cannot photograph from public walkways or

If space is available, photographers may request to photograph from the media seating in the stands.

When placing tape on the playing floor, authorization must be received by a member of the Pacers Sports & Entertainment Media Relations Department or Facilities Division.

PHOTOGRAPHER'S EQUIPMENT

Photographers located on the baseline or sideline will be permitted only one standard size "Domke" bag, which must be placed behind the photographer during the game. Equipment not needed during the game must be stored off the court. One additional camera can be stored either beside or directly behind the photographer.

Each photographer will be permitted one monopod - NO TRIPODS - at courtside. No stand-alone remotes or seats other than "lawn-type" photographer seats will be permitted.

All film should be unpacked before the game and all trash should be properly disposed of by the photographer.

RUBBER LENS SHADES

In order to reduce the risk of injury to players, rubber lens shades are required for all still photographers, broadcasters, news and entertainment video and film crews who are authorized to shoot WNBA game action.

Any additional light sources or sun guns must either be removed or covered with bubble wrap.

Rubber lens covers are available by contacting:

Robert's Distributors, Inc. 255 S. Meridian Street Indianapolis, IN 46225 (317) 636-5524 / (800) 726-5544

FAX: (317) 636-5793

The only exception to this policy will be for those photographers utilizing telephoto lenses (i.e. 300 and 400 mm lenses) when such lenses are used to shoot game action at the opposite end of the court. These lenses must be stored behind the photographer when the action is in the near side of the court.

PHOTOGRAPHY IN LOCKER ROOMS

No still photography is permitted in either team's locker room.

CLOTHING

All photographers must leave any outerwear (i.e. coats, hats, etc.) in the Bill York Media Room during game action.

TV NEWS CREWS

Credential requests must be received by noon the day of the game.

News crews are restricted to crowd interviews in the Indiana University Health Entry Pavilion, Balcony and Main Concourse. Interviews are not allowed in the vomitories on any level of Bankers Life Fieldhouse. News crews are not allowed on the Founders Level or Krieg DeVault Club Level, unless accompanied by a member of the Fever's Media Relations Department. In order to enter a Suite, each news crew must have permission from the individual Suite Holder to enter their respective Suite. Once permission is granted, the news crew must inform a member of the Fever's Media Relations Department, and then will be accompanied into the suite by a member of the Fever's Media Relations Department.

During game action, news crews must shoot crowd reaction from designated areas. Check with the Fever's Media Relations Department for locations. No interviews will be allowed within the seating bowl once game action begins.

INTERNATIONAL MEDIA

All international media (affiliations distributed outside of the U.S.) requests are handled by the NBA International PR Department. Any international media member interested in covering an Indiana Fever regular season game must first submit a request in writing to the WNBA/NBA. Please do not contact the Fever individually.

All credential requests must be received at least three business days prior to the first games requested.

Photo identification will be required when picking up confirmed credentials at the Media Entrance.

Requests may be FAXED to the attention of:

NBA International

FAX: (212) 407-8044

Additional information on international media policies may be obtained by contacting the NBA International PR Department at (212) 407-8000.

BANKERS LIFE FIELDHOUSE

With 750,000 square feet and 18,165 seats, this is a fairly new house that is, remarkably, in just its 15th year, an old home.

Bankers Life Fieldhouse, opened Nov. 6, 1999, when the Indiana Pacers hosted the Boston Celtics, is a step into the future while taking a walk back into history. It's big, yet comfortable. It has all the modern appliances, yet there's that favorite old picture on the wall. It is a building that is unique in today's sports society because the extra effort was made to make it that way. In other words, if you have a religion, you must build the appropriate cathedral.

In Indiana, basketball is religion. Bankers Life Fieldhouse is a cathedral. That's why the home of the Indiana Pacers and Indiana Fever is unique.

"We wanted this building to have a kind of special feeling to it, that when people came into it they felt part of the tradition that the building is for," said Donnie Walsh, then the Pacers Sports & Entertainment CEO & President who was instrumental in the Fiedlhouse becoming a reality.

"I think this is a pure basketball arena that reflects the game itself and the roots of the game."

Ground was broken on July 22, 1997 on the \$183 million multipurpose facility and while there were blueprints, a scale model and dreams, it was hard for anyone at the time to fathom what would evolve. But what has risen 14 stories into the Indianapolis skyline is a fit perfect for the city, the state, the game of basketball at any level and the various events a facility of this type would host.

"There are so many features that make it one-of-a-kind," said Tom Proebstle, Project Designer for Ellerbe Beckett, the Fieldhouse design firm. "The most obvious feature is the two huge glass curtain walls facing east and west that mark the beginning an incredible architectural promenade as you are approaching downtown on the highway and see the lit-up glass set against the Indianapolis skyline. No other arena in the world can claim this. I'm sure it will be copied many times over."

That's the view from the outside. Inside, the unique look and feel of Bankers Life Fieldhouse takes over. The Indiana University Health Entry Pavilion is a vast gathering place that funnels fans to the Grand Staircase. As patrons make their way up the staircase, their view takes them to their first look at the seating bowl (another unique feature) or to large memorabilia cases on each side of the entrance to the Fieldhouse seating bowl.

From there, no matter which direction one takes, it's a nostalgic look. From the signage, to the concession stands, to the sponsor pavilions, to the bathrooms, to the one-of-a-kind Practice Court, to the light fixtures, to the scoreboard, Bankers Life Fieldhouse is unique, distinct and, as Pacers' great Reggie Miller described, "Unbelievable. Absolutely unbelievable. Far beyond my expectations"

Bankers Life Fieldhouse has suites (69), club seats (2,400) and state-of-the-art amenities. But it has a look and feel unlike any other indoor facility.

This unique feel has brought many comparisons and compliments to Bankers Life Fieldhouse. The USA Today calls the Fieldhouse "A Cathedral to Basketball" and Amusement Business Magazine refers to Bankers Life Fieldhouse as "The Camden Yards of Basketball." NBC's Bob Costas said Bankers Life Fieldhouse "is winning raves all around the league, many think it's the best building in the NBA."



A 2006 survey by the *Sports Business Journal* ranked Bankers Life Fieldhouse as the No. 1 venue in the NBA. An informal ranking in the *Orange County Register*, in 2008, echoed the same rating.

In addition to hosting the Indiana Pacers and Fever, the Fieldhouse has hosted major boxing events and visits from Pavarotti, Bill Cosby, Bruce Springsteen, Elton John and Billy Joel, Bob Seger, George Strait & Reba McIntire, The Boston Pops, John Mellencamp, Paul McCartney, Tim McGraw & Faith Hill, The Dixie Chicks, NSync, AC/DC, Britney Spears, Carrie Underwood, Crosby Stills, Nash & Young, Kid Rock, U2, Hannah Montana, Disney On Ice and Dancing With The Stars. It has also played host to the 2002 FIBA World Basketball Championships, the 2004 FINA World Short Course Swimming Championships and the United States Gymnastics Championships. In April 2011, it played host to the NCAA Women's Final Four. In 2012 the Fieldhouse provided a border to the east side of the Super Bowl Village for Super Bowl XLVI. It has been a nearly annual host of the Big Ten Conference men's and women's basketball tournaments, and a gathering point for the National FFA Convention - the nation's largest annual vouth gathering.

Additionally, Bankers Life Fieldhouse has been cited for its compliance and exceeding of ADA (Americans with Disabilities Act) requirements.



Bankers Life Fieldhouse was the host site of the 2011 NCAA Women's Final Four, welcoming Connecticut, Stanford, Notre Dame and Texas A&M to Indianapolis. Texas A&M defeated Notre Dame to earn its first national championship.

BANKERS LIFE FIELDHOUSE

Quick Facts

- · Ground breaking was on July 22, 1997.
- Approximately 300,000 cubic yards of dirt were removed from the construction site.
- The world's largest crane was brought in to install tresses on top of building. The crane was so large it was disassembled before being brought into the structure and reassembled on the ground level once inside the structure.
- · Was the first retro-styled facility in the NBA.

ADDITIONAL EACTS AND EIGHDES

- · Main Concourse width ranges from 24 to 60 feet.
- 69 luxury suites available for sale and two hospitality suites available for rent.
- · Founders Level Suites are 16 rows from courtside seating.
- · Approximately five trips around the Main Concourse equal a mile.
- · Four main stairwells with approximately 1,014 steps.
- Assisted listening devices available for events as well as sign language interpreters
- · Concierge on staff at all events to assist with guest needs
- · Heating ducts under plazas melt ice during cold weather
- The ice that is used for hockey takes approximately eight hours to make. (Pipes under the floor are filled with a substance that freezes
 the floor to approximately 12-15 degrees.)



ADDITIONAL FA	CTS AND FIGURES
	ers:Huber, Hunt & Nichols, Inc./Smoot in conjunction with J. Beard Management Associates
	\$183 million
Acres:	
Square Feet:	
	ne:
Limestone:	
Blocks:	
Bricks:	
Roof:	14 stories high (approximately 170') (2,600 tons of steel)
Drinking Fountains:	
	7
Pay Phones:	
ATM Machines:	4
	Star Financial – Indiana University Health Entry Pavilion
	Star Financial – Main Concourse, Section 3
	Old National Bank – Main Concourse, Section 19
	Indiana Members Credit Union – Balcony Level, Section 211
	3
	approximately 148' from Event Level
Main Scoreboard:	Installed in 2012: Rectangular, center-hung design with two 50' by 21' and two 25' by 14' 1080p HD
	Mitsubishi Electric Diamond Vision 6mm LED video screens
Naming Rights Parti	ner:
	2 (First Financial Bank Level; Krieg DeVault Club Level)
The basketball in Ho	ome Court:
	6,870 dimples (hand carved and painted by one man); makes one revolution per minute
a	and rotates at a 22 degree incline; powered by a 1/4 HP motor; constructed out of steel and wrapped with fiberglass

WELCOME TO INDIANAPOLIS

What's to love about Indianapolis? Plenty.

There are big-time professional and college sports, led by the NBA Indiana Pacers, the 2012 WNBA champion Indiana Fever and past NFL Super Bowl champion Indianapolis Colts.

There is the world-famous Indianapolis Motor Speedway, home to the world's two largest single-day sporting events (the Indianapolis 500 and the Allstate 400 at the Brickyard). The Speedway's Hall of Fame Museum is a year-round attraction.

There is the city's renowned reputation as an amateur sports capital, serving as home to the National Collegiate Athletic Association, four national sports governing bodies, Super Bowl XLVI, NCAA Men's and Women's Final Fours, the Big Ten Men's and

Women's Basketball Tournaments and numerous regional, national and international championships.

Besides the Indianapolis Motor Speedway, it boasts three of the finest sports venues in the world: Bankers Life Fieldhouse (home to the Pacers and Fever), Lucas Oil Stadium (home to the Colts) and Victory Field (home to the Triple-A Indianapolis Indians), not to mention historic Hinkle Fieldhouse on the campus of Butler University. Just a short walk from the NCAA offices and NCAA Hall of Champions are another pair of world-class venues downtown, on the campus of Indiana University-Purdue University Indianapolis (IUPUI). The IUPUI Natatorium has been a frequent host to U.S. Olympic Trials, and the Michael Carroll Track & Field Stadium is a frequent host of Olympic Trials events and the USA Outdoor Track & Field Championships.


Indy is home to six unique "cultural districts," each bustling with its own distinct flavor, flair and mix of pubs, restaurants, shops, arts and attractions.

Then there is a world-class urban park, White River State Park, with five major attractions within steps of each other. Stroll from the Indianapolis Zoo to the Indiana State Museum to the NCAA Hall of Champions to the Eiteljorg Museum of American Indians and Western Art to the Medal of Honor Winners Memorial. In the summertime, you can also catch a concert performed by renowned recording artists at The Lawn or a baseball game at Victory Field.

White River State Park also serves as the portal to the enchanting Central Canal, an ideal place to walk, jog or ride its one-and-a-half-mile length on a pedal boat or gondola.

The park is just one of 50 major attractions located within Indy's deliberately designed downtown that places dozens of hotels, more than 200 restaurants, shopping (including the 100 stores and shops of Circle Centre mall), cultural attractions and sports venues such as Bankers Life Fieldhouse and Lucas Oil Stadium within a few blocks. Even better, most are connected by the city's system of enclosed skywalks.

Just a short distance from downtown, the Children's Museum of Indianapolis, the world's largest, beckons to the young and young of heart. Nearby is the Indianapolis Museum of Art, which houses one of the largest general collections in the United States.



Other major attractions ring the city, including the delightful Conner Prairie, a living history museum that instantly transports visitors to 19th century Indiana; Traders Point Creamery, an organic farm featuring award-winning dairy products, or the enchanting village of Zionsville.

But as much as there is to love about Indiana's capital city, it's only getting better.

The 63,000-seat Lucas Oil Stadium opened in August 2008. Featuring a retractable roof, this multi-function stadium is not just home to the Colts, but the 2010 NCAA Men's Final Four, the 2011, 2012 and 2013 Big Ten Football Championship Games, the 2012 Super Bowl, music competitions, conventions, trade shows and concerts. The 2015 NCAA Men's Final Four returns in 2015.

The new \$1 billion Weir Cook Terminal also has opened at Indianapolis International Airport. It is the first terminal to be constructed post-9/11 and features state-of-the-art security and convenience.


Recently completed is a complex of four hotel properties known as Marriott Place. The complex, adjacent to White River State Park and the Indiana Convention Center, includes 1,600 rooms and brings to 4,700 rooms (most in the country) connected to a convention center complex.

Also recently completed is Indy's "Cultural Trail." The landscaped trail will link the city's six cultural districts with biking and pedestrian pathways that will feature public art.

Whatever your pleasure – nightlife, museums, sports, music, arts, dining, shopping – it can be found in Indianapolis, all contained in a remarkable package of ease and convenience.

Go to www.visitindy.com for information, events, contests, hotel deals and podcasts.

FRONT OFFICE



EMNBa

PACERS SPORTS & ENTERTAINMENT



Pacers Sports & Entertainment (PS&E) is the corporate identity exemplified by the Indiana Pacers, Indiana Fever, Bankers Life Fieldhouse and the Pacers Foundation, Inc. Its team of inspired and dedicated employees promises to deliver quality entertainment and unparalleled service.

One Bankers Life Court 125 S. Pennsylvania Street Indianapolis, Ind. 46204 Main Business Number: (317) 917-2500

Pacers.com

Bankers LifeFieldhouse.com

PacersFoundation.org

FeverBasketball.com

STAFF DIRECTORY

EXECUTIVE	
Owner, Chairman and Chief Executive Officer	Herbert Simon
President	Jim Morris
Chief Operating Officer	Rick Fuson
President of Basketball Operations	Larry Bird
Executive V.P. Basketball Operations/General Manager	Kevin Pritchard
Consultant/Basketball Operations	Donnie Walsh
Administrative AssistantsPaula Curry, Susy Fische	r, Brenda Lawson

LEGAL COUNSEL

Vice President/General Counsel	Frank Pulice
Legal Assistant	Joy Smith

PACERS BASKETBALL

Vice President of Basketball Operations	Peter Dinwiddie
Head Coach	Frank Vogel
Associate Head Coach	Nate McMillan
Assistant CoachDan Burke	e, Ronald "Popeye" Jones
Advance Scout	Jimmy Powell
Director/Scouting	
Director/International Scouting	Pete Philo
Director/Basketball Operations	Sonya Clutinger
ScoutsConner Bird, Va	
Kevin Mackey, Carl	Nicks, Aleksandar Pajovic
Manager/Scouting Administration	Jason Buckner
Manager/Basketball Administration	
Video Coordinator	Hansen Wong
Assistant Video CoordinatorsMichael DiBe	
Basketball Analytics Coordinator	
Senior Director Medical Operations/Head Athletic Tr	
Physical Therapist/Assistant Athletic Trainer	
Head Strength Coach/Assistant Athletic Trainer	
Massage Therapist	
Equipment Manager	
Administrative Assistant	Chris Taylor
Team Physician/Team Orthopedist	
Team Internist	
Team Cardiologist	
Team Performance Psychologist	
Team Dentist	
Team Ophthalmologist	
Physical Therapist Consultant	Dan Dyrek

PLAYER RELATIONS

Vice President/Player Relations	Clark Kellogg
Director/Player Relations	Heather Denton
Director/Team Security	John Gray
Coordinator/Player Relations	Drew Franklin

FEVER BASKETBALL CORPORATION

President/General Manager	Kelly Krauskopf
Head Coach	Lin Dunn
Associate Head Coach	Stephanie White
Assistant Coach	Sylvia Crawley
Player Development Coach	Carlos Knox
Vice President/Business Operations & Sales	Julie Graue
Director/Media Relations	Kevin Messenger
Director of Community/Player Relations	Roberta Courtright
Manager Fever Basketball Operations	Ashley Floyd
Video Coordinator	Lindsay Davis
Equipment Manager	Drew Stanich
Athletic Trainer	Todd Champlin
Strength and Conditioning Coach	Emily Burgess
Team Physician	David Harsha, M.D.
Team Orthopedist Stephen Kollias, M	I.D., Scott A. Lintner, M.D.

FINANCE

Chief Fire and a LOffice of Free within Man Provident	Karda Darra
Chief Financial Officer/Executive Vice President	
Vice President/Controller	Matt Albrecht
Assistant Controller	Kyle Heidelberger
Senior Manager/Accounts Payable	Theresa Walsh
Financial Analyst	Brenda Thomas
Finance and Accounting Assistant	Barbara Maynard
Travel Specialist	
Accounting Assistant	
HUMAN RESOURCES	
Vice President/Human Resources	Donna Wilkinson
Director/Human Resources/Payroll	Angela Lee
Human Resources Coordinator	Nancy Doyle
MANAGEMENT INFORMATION SYSTEMS	
Vice President/Information Technology	Kevin Naylor
Associate Director Information Technology	Brian Brown
Senior Information Technology Technician	Bob Cary
Helpdesk Administrator/Administrative Assistant	Jennifer Kennedy

MARKETING

Sr. Vice President/Chief Sales & Marketing Officer Todd Taylor
CORPORATE/PUBLIC RELATIONS/COMMUNITY RELATIONS
Sr. Vice President/Corporate/Community & Public Relations Bill Benner
Director Indiana Pacers Media RelationsDavid Benner
Director Corporate Communications Eddie White
Director/Community RelationsKelli Towles
Associate Director/Camps & Clinics/Alumni RelationsDarnell Hillman
Community Relations ManagerRichard Smith
Senior Public Information ManagerKrissy Myers
Team PhotographerFrank McGrath, Jessica Hoffman
Statistics Crew Director, Pacers
Statistics Crew Director, Fever
Statistics Crew, Pacers Bob Bernath, Bill Bevan, Randy Fishman,
Scott Fishman, Mike Furimsky, Paul Furimsky, David George,
Jon Glesing, Ed Hruskocy, Tom Rietmann, Elliott Segal, Ed Whitehead
Statistics Crew, FeverBob Bernath, Trudy Bernath, Clara Caito,
Marie Kabrich, Beth Masariu, Judy Schneider
Media Room Attendants, Pacers Kevin Buerge, Kathy Eren,
Deborah Hughes, Susan Kessler, Kaye Totton, Dana Whitehead
COMMUNICATIONS
Vice President/Communications

From her first position as a ballkid to her current job in the front office, Ashley Floyd has been with the Fever since its inaugural year.

PACERS SPORTS & ENTERTAINMENT

STAFF DIRECTORY

BROADCASTING	
Vice President/Broadcasting	Jamie Berns
Director/Broadcast Engineering	Greg Smith
Coordinating Producer Pacers Broadcast	
Broadcast Coordinator	Chelsea Pylitt
Radio Announcers, Pacers	
Television Announcers, Pacers	Quinn Buckner, Austin Croshere,
Radio/Television Announcers, Fever	Chris Denari, Brooke Olzendam
Radio/Television Announcers, Fever	Debbie Antonelli, Tully Bevilaqua,
PA Announcer, Pacers & Fever	Chris Denari, Kevin Lee
ENTERTAINMENT	iviicriaei Grauy
Vice President Come Operations	Doon Hoovilland
Vice President Game Operations Associate Director Game Operations and	Ean Dovolonment Doug Margan
Director Promotions	Varon Atkacan
Associate Director In-Arena & Studio Prod	luction Prian Pogat
Senior Manager Game Operations and Fa	
Senior Producer/Editor	
Coordinating Producer of In-Arena & Stud	in Production Christopher Patton
Coordinating Producer Fever Broadcast	
Dance Teams Coordinator/Choreographe	
Game Operations Assistant	
MARKETING AND STRATEGIC PLANNI	NG
Vice President Marketing	
Associate Director Creative Services	
Director Digital Marketing	Jeff Tzucker
Digital Marketing Managers	Celeste Ballou, John Weiss
Web Manager	Lisa Hayward
Web Coordinator	Wheat Hotchkiss
SALES	
Corporate Partnerships	
Vice President Corporate Partnerships	Terry Tiernon
Director Corporate Partnerships Service	Janae' Swan
Corporate Partnership Sales Directors	Brad Carlson, Wes Collier,
Michael	
Senior Corporate Partnerships Business N	
Corporate Partnerships Services Coordina	
Emily Cornfor Creative Signage Coordinator	
Marketing Administrative Assistant	Molinda Doohrman
Ticket Sales & Services	ivielilida Doelililiali
Vice President of Ticket Sales Developme	nt Barry Gibson
Vice President of Ticket Sales Strategy	Derek Throneburg
Director of Group Sales	lason Cohen
Director of Corporate Ticket Sales	
Director of Customer Loyalty	
Director of Consumer Sales	Charlie Slonaker
Director of Ticket Logistics	Julie Kolner
Director of Fever Ticket Sales	Samantha Hicks
Ticket Manager	Brenda Smith
Suite Sales Manager	Mike White
Premium Services Managers Lizz B	
Ticket Services Coordinators	
	Brian Stutzman, Amanda Whaley
Ticket Sales Events Coordinator	
Ticket Logistics Coordinator	
Ticket Logistics Analyst	Max Aiken
Premium Sales Consultant	Edmound Elzy
Senior Fever Sales Consultant	Lynn Miller
Consumer Ticket Sales Bryan Ar	
Fever Group Event Specialist	Nathan Burger
Fover Color Concultante	Amoc Drittnov Eicher Dortie Mill
Fever Sales Consultants Shira	Amos, Brittney Fisher, Portia Miller,
Fever Sales Consultants Shira	Amos, Brittney Fisher, Portia Miller, MacKenzie Roth, Cara Wright
Fever Sales ConsultantsShira Fever Consumer SalesMiche	Amos, Brittney Fisher, Portia Miller, MacKenzie Roth, Cara Wright elle Harrell, Jeff Hughes, Alex O'Cull
Fever Sales Consultants	Amos, Brittney Fisher, Portia Miller, MacKenzie Roth, Cara Wright elle Harrell, Jeff Hughes, Alex O'Cull ff Bieschke, Eric Cole, Sam Elmore,
Fever Sales Consultants Shira Fever Consumer Sales Miche Pacers Group Event Specialists Je	Amos, Brittney Fisher, Portia Miller, MacKenzie Roth, Cara Wright elle Harrell, Jeff Hughes, Alex O'Cull ff Bieschke, Eric Cole, Sam Elmore, th Guess, Steve Reitan, Bryan Stine
Fever Sales Consultants Shira Fever Consumer Sales Milche Pacers Group Event Specialists Je Hanna Corporate Ticket Sales Managers	Amos, Brittney Fisher, Portia Miller,MacKenzie Roth, Cara Wright eller Higherell, Jeff Hughes, Alex O'Cull ff Bieschke, Eric Cole, Sam Elmore, ih Guess, Steve Reitan, Bryan Stine Andrew Boehner, Dustin Campbell,
Fever Sales Consultants	Amos, Brittney Fisher, Portia Miller,
Fever Sales Consultants Shira Fever Consumer Sales Milche Pacers Group Event Specialists Je Hanna Corporate Ticket Sales Managers	Amos, Brittney Fisher, Portia Miller,

BROADCASTING

FACILITIES

FACILITIES	
Administrative Assistant/Facilities Office Manager	Carrie Tipton
Services/Merchandising & Operations Assistant	
Administrative/Scheduling Assistant	
Receptionist	
Event Receptionists Fo	elicia Grady Jenna Greene
Louise Lewis,	Pohin Miller Shirley Wright
ADMINISTRATION	Robin Willici, Shiney Wright
Vice President/Facilities Administration	Harry James
Director/Box Office	
Senior Box Office Manager	
Box Office Coordinator	
Senior Box Office Ticket Seller	Belli Schullacher
Box Office Ticket Sellers	JUSUIT CIOSS
OPERATIONS/EVENT PRODUCTION	.Julie Clark, Ursuria Harvey
	Torra Double door
Vice President/Production & Operations	
Director Event Production	
Director of Operations	Snawn Hilchcock
Associate Director Event Production	Doug Weitkamp
Stage Foreman	
Houseman	
Central Plant Manager	
Central Plant Coordinator	
Utility Carpenter	Tom Surface
Shift Engineers, Central PlantDai	
Housekeeping/Conversion Manager	Steve Zimmerman
Assistant Housekeeping/Conversion Manager	Ted Evans
Conversion	Rodney Jenkins
Housekeeping Supervisor	Bob Olsen
Utility SetupTerrie Burkes,	Jason Corrie, Bob Haegele,
Event Housekeeping	Aaron Hixon
SERVICES	
Vice President/Facilities and Event Services	
Director/Building Safety and Security	John Ball
Director/Merchandising	
Guest Relations Manager	B.J. Brown
General Merchandise Manager	Mark Lippott
Associate Merchandise Manager	Brad Amberger
Assistant Retail Manager	
Event/Building Security Manager	
Guest Relations Coordinator	

CONTRACTED SERVICES

CONTRACTED S	ERVICES
Live Nation Director/Booking	Marty Bechtold
ESG Security	. Adam Church, Corbin Haggard
IST Management Services	Stephanie Bell, Brian Tharp
The Levy Restaurants/Director of Operations.	Jerry Adams
The Levy Restaurants/Executive Chef	David Harvie
Virginia Avenue Garage/Parking Manager	Jeff Allsup

OWNERSHIP

HERBERT SIMON OWNER/CHAIRMAN & CEO



Herbert Simon is Chairman Emeritus of Simon Property Group, Inc., which owns or has an interest in more than 326 retail properties worldwide. Born in Brooklyn, N.Y., along with brothers Melvin and Fred, and raised in the Bronx, Mr. Simon earned his bachelor's degree at City College of New York.

Mr. Simon, together with brother Melvin, led the company to a leadership position within the industry which it continues to maintain today. Some of the "breakthrough" retail projects that have drawn worldwide industry and media attention under Simon leadership include The Forum Shops at Caesars in Las Vegas, Nev., The Fashion Centre at Pentagon in the Washington, D.C. metro area and Circle Centre in Indianapolis, Ind., one of the key components in the revitalization of the city's downtown. Mr. Simon helped lead the effort to build another key component for downtown, Bankers Life Fieldhouse, which is the Pacers' and Fever's home. It is widely regarded as one of the best indoor arenas in the world.

Mr. Simon, with his late brother Melvin, purchased the Pacers in 1983 to ensure the team would stay in Indianapolis and currently is Owner/CEO of Pacers Sports & Entertainment.

A firm supporter of professional, environmental and community groups, Mr. Simon has served on the Boards of numerous organizations and served a term as Chairman of the NBA Board of Governors.

Mr. Simon is married and has eight children.

PACERS SPORTS & ENTERTAINMENT

KELLY KRAUSKOPF PRESIDENT AND GENERAL MANAGER



Kelly Krauskopf is in her 15th season as the Indiana Fever's top executive, engineering the franchise from its birth in 1999 and directing the club's business and basketball interests all the way to its first WNBA championship in 2012. The club's chief operating officer through 14 seasons and the past 10 as general manager, she was promoted to President and General Manager in October 2012.

Since the team was established, Krauskopf has been the guiding force of the Fever from building the team roster to building a fan base for Indiana's WNBA franchise. In her role with the Fever, Krauskopf oversees all aspects of the team's operation.

Since moving to Indianapolis and beginning the task of building a WNBA franchise, Krauskopf has engineered numerous player moves enabling the Fever to sustain arguably the highest level of consistency the 18-year WNBA has ever seen.

Krauskopf has guided the franchise to 10 playoff berths in its first 14 seasons – including a run of nine consecutive from 2005 to 2013. Indiana has become one of the WNBA's most successful franchises, joining the Los Angeles Sparks as the only clubs in league history to post seven 20-win seasons. In fact, the Fever is the league's only franchise ever to post seven 20-win seasons in an eight-year span (2005-12).

Under Krauskopf's guidance, the Fever secured identical 21-13 records in 2005, 2006, 2007, 2010 and 2011; and set its club standard with 22-12 records in each of its two seasons reaching the WNBA Finals - 2009 and 2012.

Though Indiana reached the WNBA Finals in 2009 and though the franchise had achieved such consistent, annual success, the Fever had never won the title — until the 2012 season culminated in a magical playoff run resulting in the city's first professional basketball crown since the 1973 ABA Indiana Pacers.

The Krauskopf-built Fever is the most stable the franchise has ever been, led by perennial All-Star and three-time Olympic gold medalist Tamika Catchings and a mix of young fresh faces such as Briann January and Shavonte Zellous.

Annually one of the league's most active GMs, Krauskopf's key trades and free agent acquisitions have re-tooled the Fever roster over the years. Besides a February 2008 deal to land hometown star Katie Douglas, other moves have resulted in the acquisitions of past stars Erin Phillips, Tangela Smith, Natalie Williams, Yolanda Griffith, and Kelly Miller. A midseason move

during the 2002 campaign brought veteran guard Coquese Washington to the Fever to ignite a late run to the franchise's first appearance in the WNBA Playoffs.

The cornerstone of the franchise was solidified by the draft selection of Catchings in the 2001 WNBA Draft. The third overall selection in the 2001 Draft and a three-time U.S. Olympian, Catchings was named Rookie of the Year in 2002 and Defensive Player of the Year in 2005, 2006, 2009, 2010 and 2012. The eight-time WNBA All-Star and 10-time All-WNBA selection finally earned a long-deserved MVP honor in 2011, finishing in the top five in MVP balloting 10 times. She won her first WNBA crown while earning Finals MVP honors in 2012.

Krauskopf also serves on USA Basketball's Women's Senior National Team Committee, helping select WNBA players to develop U.S. National Team rosters. Krauskopf has been a committee member since 2000, helping select the gold-medal winning roster for the 2004 Summer Olympics in Athens, and again for Beijing in 2008 and London in 2012.

Krauskopf has been in the forefront of the development of the WNBA. In September 1996, she was named the WNBA's first Director of Basketball Operations. In that role, she was involved in all phases of the league's start-up operation and initiatives. She also developed the league's first set of playing rules, officiating policies, scheduling and other league standards, while working daily with WNBA team general managers and operations personnel.

Before joining the WNBA, Krauskopf was the Managing Director of League Development for Media Sports Partnership, Limited in Dallas, Tex. From 1990 to 1994, she was Assistant Commissioner for the Southwest Conference. In addition to overseeing league marketing, she was the chief administrator for all eight women's sports programs in the conference. She served from 1986 to 1990 as Texas A&M's Assistant Athletic Director for Women's Sports/Marketing.

Krauskopf has served on committees for the Women's Sports Foundation, the Women's Basketball Coaches Association, Citizenship for Sports Alliance, and Texas A&M's Lettermen's Association Board of Directors. She currently serves on the Indiana Sports Corporation Presidents Council.

Recently, she was part of the Local Organizing Committee that hosted the 2011 NCAA Women's Final Four at Bankers Life Fieldhouse where she proudly watched her alma mater win its first national championship in women's basketball.

A 1983 graduate of Texas A&M University with a bachelor of arts degree in journalism, she was a three-year letterwinner in basketball for the Lady Aggies after transferring from Stephen F. Austin University where she played her freshman year under legendary coach Sue Gunter.

PACERS SPORTS & ENTERTAINMENT EXECUTIVE STAFF

JIM MORRIS PRESIDENT



Jim Morris is in his seventh year with Pacers Sports & Entertainment, his sixth as the franchise's president.

Morris joined PS&E in 2007 as a Special Advisor to then CEO/President Donnie Walsh and was named President, April 16, 2008. A graduate of Indiana University with a master's degree from Butler University, Morris has spent much of his life in Indianapolis

in a variety of key positions. He started with American Fletcher National Bank in 1965 and from 1967-73 served former Mayor Richard G. Lugar as chief of staff. In 1973, he went to the Lilly Endowment, serving as its president from 1984-88 and from 1989-2002; he was the chairman and chief executive officer for IWC Resources Corporation and Indianapolis Water Company.

Before joining PS&E. Morris was the executive director for five years for the United Nations World Food Programme (WFP) where he led the world's largest humanitarian agency. That took him to many struggling parts of the world as he worked on behalf of the hungry and poor, particularly children. He also served as the Secretary General's Special Envoy for the humanitarian crisis in southern Africa during those same years.

Morris has received many honors, including 17 honorary degrees. His public service includes serving as a trustee and board chairman for both Indiana State University and Indiana University. He serves on the National Advisory Board for the Boy Scouts of America, was Treasurer of the US Olympic Committee and currently as Treasurer of the US Gymnastics Federation, Chairman of the Board for Rilev Children's Foundation, and has been a member of the Board of Governors of the American Red Cross. He serves on the Boards of One America, Old National Bank, Hulman & Company and the Indianapolis Motor Speedway. Elanco and the Indianapolis Power and Light Advisory Board.

Morris is happily married to Jackie and they have three children, eight grandchildren, and two wonderful King Charles Cavalier puppies, Buster and Lucy.

RICK FUSON CHIEF OPERATING OFFICER



Since joining the Pacers' organization in 1984, Rick Fuson has been influential in shaping events within Market Square Arena, Bankers Life Fieldhouse and many other events elsewhere in Indianapolis.

A graduate of Indiana University and a life-long resident of Indianapolis, he joined the staff of Market Square Arena in 1984 as director of special events and was

promoted the following year to vice president. Fuson helped oversee the Pacers' move to Bankers Life Fieldhouse in September 2000. He was promoted to Executive Senior Vice President of Pacers Sports & Entertainment in November 2001. Rick was named Chief Operating Officer in April 2008. In his current role, Fuson is responsible for operation of all aspects of the business and facilities elements of Pacers Sports & Entertainment.

Through the years, Fuson has been active in pursuing major events for Bankers Life Fieldhouse and the City of Indianapolis. He served as Co-Chair of the 2012 Super Bowl Village Committee. In the past, he was a member of the Executive Committee for the 1991 World Gymnastics Championships and served as chairman for the opening ceremonies. He was co-chairman of special events for the 1991, 1997 and 2000 NCAA Final Four, served on the Local Organizing Committee for the 2006 and 2010 NCAA Final Four. He produced the opening ceremonies of the 2001 World Police & Fire Games and the closing ceremonies of the Pan American Games in 1987. Fuson also served on the Local Organizing Committee for the 2002, 2004, 2006, 2008-2012 and 2014 Big Ten Basketball Championships, 2002 FIBA World Basketball Championships, and 2004 FINA World Swimming Championship.

Throughout his career, he has received such honors as Recipient of the Indianapolis Ambassadors 1988 Community Service Award, Indianapolis Business Journal's "Who's Who in Hospitality", "Who's Who in Sports" and "Forty Under Forty." He has also been active with the Indianapolis Fellowship of Christian Athletes, the 1985 NBA All-Star weekend, the grand opening of the Indianapolis Zoo in 1988, the White River Park State Games and Indianapolis Downtown Space 2010.

Fuson is a professional member of the International Association of Assembly Managers. He currently serves on the Board of Directors for Indianapolis Downtown, Inc., Greater Indianapolis Chamber of Commerce and Indiana Convention & Visitors Association. He is an Advisor to the Indiana Sports Corporation Board of Directors and currently serves as Chair of the Pacers Foundation.

Rick has three children and two grandchildren: Amy, Emily, Matthew, Jackson and Sullivan.

PACERS SPORTS & ENTERTAINMENT SENIOR MANAGEMENT



LARRY BIRD
PRESIDENT OF
BASKETBALL OPERATIONS,
PACERS



KEVIN PRITCHARD

EXECUTIVE V.P. OF
BASKETBALL OPERATIONS/
GENERAL MANAGER, PACERS



DONNIE WALSH CONSULTANT/ BASKETBALL OPERATIONS, PACERS



BILL BENNER
SENIOR V.P./CORPORATE, PUBLIC
AND COMMUNITY RELATIONS



KEVIN BOWER CHIEF FINANCIAL OFFICER/ EXECUTIVE VICE PRESIDENT



TODD TAYLOR SENIOR V.P./CHIEF SALES & MARKETING OFFICER

PACERS SPORTS & ENTERTAINMENT VICE PRESIDENTS



MATT ALBRECHT FINANCE



JAMIE BERNS BROADCASTING



QUINN BUCKNER COMMUNICATIONS



PETER DINWIDDIE
BASKETBALL OPERATIONS,
PACERS



BARRY GIBSON TICKET SALES DEVELOPMENT



JULIE GRAUE FEVER BUSINESS OPERATIONS



DEAN HEAVILANDGAME OPERATIONS



HARRY JAMES
FACILITIES
ADMINISTRATION



RICH KAPP FACILITY SERVICES AND MERCHANDISING



CLARK KELLOGG PLAYER RELATIONS, PACERS



ROB LAYCOCK MARKETING



KEVIN NAYLOR INFORMATION TECHNOLOGY



FRANK PULICE GENERAL COUNSEL



TOM RUTLEDGE OPERATIONS



DEREK THRONEBURGTICKET SALES STRATEGY



TERRY TIERNON

CORPORATE

PARTNERSHIPS



DONNA WILKINSON HUMAN RESOURCES

FEVER BASKETBALL CORPORATION

JULIE GRAUE VICE PRESIDENT OF BUSINESS OPERATIONS



Beginning her 13th season with the Indiana Fever, Julie Graue has managed business operations for the franchise since 2005. She was promoted to Vice President for Business Operations following the 2006 season. Graue manages the day-to-day management of all Fever business matters including ticket sales, sponsorship sales, promotions and community relations.

She also provides oversight on Fever marketing efforts.

In 2001, she joined the Fever organization as a sales manager. She managed sales accounts, ticket pricing and the development of ticket packages for all individual and corporate accounts, She oversaw all Fever sales campaigns and ticket-related events, and was named director of Fever ticket sales in October 2004.

She came to the organization after a 12-year stint with Ambassadair Travel Club. She served in a variety of roles including her capacity as advertising sales manager for the airline's in-flight magazine, *Journey Magazine*, before she joined the Fever. During her tenure with Ambassadair, she also managed tour operations and helped in the development of new tours and products.

Graue is a 1989 graduate of Ball State University where she completed her undergraduate degree in public relations. Born and raised in Greensburg, Ind., she has been an active participant in sports all of her life – taking part in basketball, volleyball, softball, track and tennis.

Graue married her husband Geoff in November 2003, and the couple has a daughter, Sierra (6). A resident of Noblesville, Ind., she is an active member of Woman's Life Chapter 611 and serves on the committee for the "Women Like Us" tea and speaker series. She also is a volunteer mentor for the Common Goal Task Force, an initiative of the Greater Indianapolis Chamber of Commerce to help raise high school graduation rates in Marion County.

KEVIN MESSENGER MEDIA RELATIONS DIRECTOR



Kevin Messenger is in his 12th year as the Fever's director of media relations, responsible for all duties related to the team's publicity, media operations and public information. He also serves as a PR contact for Bankers Life Fieldhouse events including concerts, ice shows, circus and rodeo events, and high school and college sports events.

A native of Denver, Colo., he attended the University of the Pacific in Stockton, Calif., before embarking on a career which included collegiate stints at UNLV, Indiana State, Pacific and Maryland. Most recently, he worked with the Maryland football and women's basketball teams in 1999 and 2000 before directing media efforts for three seasons with the Terrapins' nationally prominent men's basketball program.

While at Maryland, he worked in a media market comprising the Baltimore and Washington, D.C. metro areas - the largest media concentration of its kind among U.S. colleges. He twice attended the Final Four with the Terrapins' basketball team while working daily with local, regional and national media outlets.

A college sports information director dating to his college years in California, Messenger has worked with baseball, basketball, football, golf, soccer, water polo and volleyball teams during his career. He boasts distinction as having been a part of three NCAA championship teams - 1985 and 1986 Pacific women's volleyball, and 2002 Maryland men's basketball.

This is his second career stop in Indianapolis, having spent three years in Indy from 1995 to 1998, working with U.S. Water Polo and a professional indoor soccer franchise before making a return to college athletics.

Messenger received a bachelor's degree in communications from UOP in 1987. His professional career began as an assistant sports information director at UNLV in summer of 1987. He was hired as the SID at Indiana State University in 1989, and made a return to his alma mater for a four-year stint as SID from 1991-95.

He resides in Brownsburg with his wife Melissa and stepdaughter Madison.

FEVER BASKETBALL CORPORATION

ROBERTA COURTRIGHT DIRECTOR OF COMMUNITY/PLAYER RELATIONS



In her eighth season with the Fever, Roberta Courtright handles all day-today community efforts of the franchise. She was promoted to director of community and player relations following the 2012 season.

Courtright joined the Indiana franchise after two years with the Detroit Pistons and Detroit Shock. She served a community relations internship in 2005

before acting as the Pistons' community relations auction manager during most of the 2006-07 NBA season.

A graduate of Aquinas College in her hometown of Grand Rapids, Mich., she was a member of the Aquinas softball team in 2001-02, and traveled with the U.S. Coast-to-Coast Softball Team,

representing the United States in an international softball tournament in the Netherlands and Belgium. She graduated from Aquinas while majoring in business administration/sports management, and receiving a minor in coaching.

She also coached the Grand Rapids Christian High School softball team for four years, the same school from which she graduated and played softball. She served as a basketball statistician and volunteered with a variety of community programs when she was a student, and participated in an exchange student program by spending two weeks in Japan during 2000.

Courtright has been an active participant in the Big Brothers Big Sisters program since 2002. She serves on an advisory board for the Integrating Women Leaders, Inc. annual conference.



ASHLEY FLOYD
Basketball Operations Coordinator



DREW STANICH Equipment Manager



LINDSAY DAVIS Video Coordinator

GAME ENTERTAINMENT



FREDDY FEVER

The friendliest Fever fan of them all!

During Fever games, it's easy to pick out Fever fans of all shapes and sizes, but no one has the shape and size of the Fever's team mascot, Freddy Fever.

One of the top mascots in the WNBA, Freddy can be seen throughout Bankers Life Fieldhouse before, during and after Fever games. The lovable and huggable character is a fan favorite among children and adults. Freddy does it all – from dancing, riding goofy scooters, aggravating officials, performing hysterical skits and much more. He keeps fans laughing from tipoff to the final buzzer.

Freddy certainly has the ability to tickle anyone's funny bone, but there's also a softer and lovable side to him. Freddy loves the Fever's fans and enjoys interacting with fans on a one-on-one basis and in groups. Freddy is often involved in numerous charitable efforts throughout the Indianapolis community. His schedule is hectic year round, but he wouldn't have it any other way.

In addition to being at every Fever game, Freddy is also available for birthday parties, corporate events and other similar-type events. For more information about Freddy, or to book the biggest Fever fan for your next event, call (317) 917-2500.

INFERNO DANCE TEAM

Since the Indiana Fever hit the hardwood in the summer of 2000, the Fever Inferno has been right by the team's side. This exciting, energetic and enthusiastic group of young males and females has evolved into one of the WNBA's best hip-hop dance squads!

Coordinated and choreographed by former Pacemate Michelle Duggan, the Inferno is made up of a diverse group of young dancers that provide energic entertainment during timeouts of Fever home games. Explosive tumbling and high-energy hip-hop dance routines are performed during every Fever home game. These youngsters are definitely fan favorites. Watch them once and you're hooked on their energy.

Along with performing at Fever home games, the Inferno makes appearances throughout the spring and summer months. The dance team joins the Fever players, coaches and front office staff in various community events.

For more information on the Inferno, or to schedule an appearance at your next event, call (317) 917-2500.



2014 Inferno Dance Team

Front Row (I to r): Leah Smith, Katey Conley, Shelise Stewart, Candace Winfrey. Middle row (I to r): Taylor Jones, Keenan Hutchinson, DJ Johnson, Carmarry Hall, Tyler Conrad, Sawyer Harvey, Claire Piccirillo. Back row (I to r): Josie Brown, DeVante Coleman, Justin Montel, Brian Hackett, Jarrett Weathers, Sydnee O'Bryant.

FEVER BROADCASTERS

CHRIS DENARI RADIO AND TELEVISION PLAY-BY-PLAY



Chris Denari enters his 15th season as the Fever's radio and television play-by-play announcer after being named the Voice of the Fever on April 28, 2000. He has called the action in virtually every game in Fever history.

Involved in broadcasting sports in Indianapolis for 29 years, Denari was named the Indiana Sportswriters and Sportscasters Association 2004

Broadcaster of the Year.

Denari also serves as the television play-by-play announcer for the NBA's Indiana Pacers, which he has done for the past eight seasons. Previously, he was the Sports Director at WXIN-TV Fox 59 in Indianapolis. With his move to Pacers' TV, he ended his 17-year association as the radio play-by-play voice of Butler University basketball. He called five of Butler's recent NCAA Tournament appearances, including the Bulldogs' first trip to the Sweet Sixteen in 2003.

He is a member of the Indianapolis Motor Speedway Radio Network and has also been a member of the Indianapolis Colts Radio Network. He also previously worked for Pacers' TV as a locker room reporter and was the television play-by-play voice for the Indiana High School Athletic Association's state championship events.

A 1979 graduate of Westfield (Ind.) High School, he played basketball for his father, Bob. He graduated from Wabash College in 1983, and was a member of the Little Giants' 1982 NCAA Division III National Championship basketball team.

Denari and his wife, Terry, live in Carmel, Ind., with their sons Evan, Wilson and Max.

DEBBIE ANTONELLI TELEVISION ANALYST



Debbie Antonelli is in her 13th season with the Fever broadcast team after spending four seasons as a Charlotte Sting broadcaster. She joins Chris Denari as the color analyst for each of the team's regional telecasts on FOX Sports Indiana.

Antonelli also has worked as an NBA analyst for with the Charlotte Bobcats, and she formerly covered WNBA games

for three seasons on the Oxygen Network.

Perhaps best known for her work with the college game, she is the lead analyst for the Atlantic Coast Conference, Big XII Conference, Southeastern Conference and CBS College Sports' coverage of women's basketball. Beginning in 2007-08, she teamed with the Women's Basketball Coaches Association (WBCA) and broadcast partner Beth Mowins to produce a 30-minute weekly podcast called "Shootaround with Beth and Debbie," dedicated to women's college basketball.

Antonelli has worked NCAA tournament games for ESPN and has worked as the radio analyst for the national syndication of the CBS/NCAA Westwood One Radio Network for the past 18 NCAA Women's Final Fours.

Antonelli served as a FOX Sports Net national television analyst during the American Basketball League's first three seasons and was the analyst for the ABL's Columbus Quest regional television package.

Antonelli was a three-year starter at guard for North Carolina State where she helped guide the Wolfpack to four NCAA tournament appearances and two Sweet 16 appearances. The Cary, N.C., native graduated with a double major in business management and economics. She went on to earn her master's degree in sports administration from Ohio University, where she also served as the graduate assistant women's basketball coach.

Antonelli, her husband, Frank and their three sons, Joey, Frankie and Patrick reside in Mt. Pleasant, S.C.

KEVIN LEE RADIO PLAY-BY-PLAY



Kevin Lee is in his 15th season covering the Fever and his 19th season as the host of the Pacers radio network where he handles pregame, halftime and postqame shows.

In addition to handling radio play-byplay duties during all Fever TV games, he is the sideline reporter for the Indianapolis Colts radio network, and a pit reporter for the Indianapolis Motor

Speedway Radio Network and Versus, covering the IndyCar Series and Indy Lights. Lee also hosts a weekly racing show on 1070 The Fan.

Lee has called play-by-play for the Indiana High School Athletic Association Radio Network and has served as a television and radio announcer for Ball State University sports.

Lee, a graduate of Indianapolis' Ben Davis High School and Ball State University, lives with his wife Stacey, and their children Jackson and Savannah, in Avon.

TULLY BEVILAQUA TELEVISION ANALYST



New to the Fever broadcast team in 2014 is former Fever and WNBA star Tully Bevilaqua, who joins Chris Denari as part of Indiana's six-game local TV package on MyIndyTV-23.

Bevilaqua was Indiana's point guard from 2005-10, helping the Fever to the 2009 WNBA Finals and six consecutive playoff appearances.

A fan favorite and a native of Australia,

Bevilaqua enjoyed a 14-year WNBA career that included stops in Cleveland (1998), Portland (2000-02), Seattle (2003-04) and two years with San Antonio (2011-12). In additional to the 2009 Finals appearance with the Fever, she helped Seattle to a WNBA title in 2004.

During her stint with Indiana, she won a silver medal while representing her country in the 2008 Olympics in Beijing, China.

She resides in Indianapolis with her wife Lindsay, and children Parker (3) and Mackenzie (1). Tully and Lindsay own a local gym, Gym41, that caters to overall fitness and boot camp training.

CORE PURPOSE

At Pacers Sports & Entertainment, our Core Purpose is Winning Championships & Serving Community.

MISSION

Our mission is to promote the development and well being of youth and families within our community through Fever Cares, with a particular focus on Education, Service & Health. We support this mission by providing the practical tools necessary to enrich the lives of our community and develop and implement resourceful and valuable programs that contribute directly to our Core Purpose.

VALUES

We will support our Core Purpose and Mission by focusing on four core values: Teamwork, Commitment, Pride and Respect.

GOALS AND OBJECTIVES

To support our Core Purpose and Mission, Pacers Sports & Entertainment's goals and objectives include:

- 1. Stimulate love of learning and reading in young people by providing them with access to books & technology.
- Engage in community partnerships to continue to bring public awareness to the value of education & literacy.
- Support the efforts of those in our community who serve the needs of others and increase youth participation in community service activities.
- 4. Increase ways to recognize those involved in community service activities and develop a community where the passion for serving is turned into action.
 - 5. Promote wellness & fitness as a way of life.
 - 6. Target and address issues facing today's youth.

Questions on how to become involved with your favorite Fever activity may be directed to Roberta Courtright, Fever Community Relations & Special Projects Manager, at rcourtright@feverbasketball.com, or by calling (317) 917-2500.



READ TO ACHIEVE

Read to Achieve serves as the NBA/WNBA's and its teams' primary community activity and harnesses all of professional basketball's best assets to impact one of the most pressing issues our society faces. The program promotes the value of reading and online literacy while



encouraging families and adults to read regularly with young

The goals of this initiative are to build a lifelong love of reading in young people by providing greater access to books and technology; encourage and engage members of the NBA/WNBA family including current & former players, league and team personnel, coaches and parents to participate in the program as a Volunteer Reading Coach and to use all of the NBA/WNBA assets to create ongoing public awareness of this initiative through courtside signage, PSA's, NBA.com and WNBA.com TV presence and events around the league.

At the local level, the Indiana Fever Read to Achieve Program is composed of Monthly Reading Time-Outs during the WNBA season and a Read to Achieve Tip Off.

Reading Time-Outs

As a component of the Read to Achieve Program, the Indiana Fever presents reading timeouts throughout the WNBA season. (May – August). Special guest readers include members of the Indiana Fever, Freddy Fever and the Fever Inferno. Guest readers read students selected children's stories from large oversized

books. Students participating in the Fever reading timeouts have the opportunity to win Fever prizes including books, autographed items and game tickets! Each visit is approximately one hour in length.

Read To Achieve Tipoff

A component of the Read to Achieve Program, the Indiana Pacers and Indiana Fever host a Read to Achieve Tip-off prior to the each team's season.

The Fever tip-off the season with a large Read to Achieve Tipoff event, events such as Reading Pep-Rallies at a local school and events held at The Children's Museum of Indianapolis.

Each child in attendance receives a book, Fever items, a ticket to the Fever home opener and the opportunity to win Fever autographed memorabilia.

Bounce Back To School

A component of the Read to Achieve Program, the Indiana Fever Bounce Back to School Attendance Program was created to both recognize and maintain good attendance practices in our young fans throughout the state of Indiana.

Simply by attending classes on the first day of the school's 2014-15 academic year, students qualify to participate in the program and will receive (1) a complimentary ticket to an upcoming Fever game at Bankers Life Fieldhouse, (2) special ingame recognition of schools with participating students and (3) additional lower level tickets at a discounted rate for parents, friends and family.



PROLIANCE ENERGY BACKPACK ATTACK

A component of the Read to Achieve Program, the Indiana Fever & Proliance Energy helps support the Backpack Attack. Since 1999, Backpack Attack has collected more than 2.1 million school supplies for children in the Indianapolis Public Schools (IPS) as well as other schools in Marion, Boone, Hancock and Hendricks counties.

The Indiana Fever and Proliance Energy teams up to host this event at a Fever game before school begins. Fans donate school supply items, and in return receive a FREE Pepsi product. In addition, employees of each organization host internal collections to help support the effort.

FEVER READING AND LEARNING CENTER

As part of the Indiana Fever Education Initiative, the Fever, WNBA and Toyota sponsored a Fever Reading and Learning Center renovation for the 2009 WNBA Finals as part of the Toyota Project Rebound Program.

The Fever Reading and Learning Center provides books and technological resources to kids at the Boys and Girls Club of Indianapolis Lilly Unit to implement the WNBA's national reading initiative, Read to Achieve, at the local level. This center also provides a fun place to learn and do homework.

SERVICE

WELL DUNN AWARD

As part of Pacers Sports & Entertainment's Citizenship Initiative the Indiana Fever and head coach Lin Dunn recognize Indiana citizens who have done well in the community at select Fever home games through the Well Dunn Award. Everyday Indiana citizens make an overwhelming impact on the lives of others and make lasting contributions to our community and our state.

Each award recipient receives four tickets to a Fever home game, where they are recognized during a special on-court presentation. In addition, each recipient also receives a special memento and commemorative photo.

KROGER BALL EXCHANGE

As part of the Kroger Ball Exchange, each Fever home game the Indiana Fever and Kroger allow 11 children to receive an autographed basketball from an Indiana Fever player during the player introductions. In addition, each child receives a Kroger Ball Exchange t-shirt.



FEVER FRIENDS

In partnership with Big Brothers Big Sisters of Central Indiana, the Fever matches young boys and girls with an adult mentor to attend Fever games throughout the season. Through this program, Fever players interact with kids and serve as role models. Fever Friends, which started during the inaugural Fever season, partnered exclusively with Big Sisters of Indiana prior to 2003. Since the Big Brothers and Big Sisters programs merged, the Fever began hosting boys and girls.

GO GREEN

As part of the Pacers Sports & Entertainment Citizenship Initiative and WNBA Go Green Initiative, the Fever supports the WNBA's commitment to a long-term environmental plan through the implementation of sustainable business practices and procedures that decrease the league's carbon footprint and contribute to a clean, healthy environment.

SEASON OF GIVING

As part of the Pacers Sports & Entertainment's Citizenship Initiative, the Indiana Pacers and Indiana Fever celebrate a "Season of Giving" during the year with a variety of community outreach efforts throughout the month to give back to the community that has given so much to us.

CHILDREN'S HOSPITAL VISITS

As part of the Pacers Sports & Entertainment Community Spirit Initiative, members of the Indiana Pacers team, Indiana Fever and coaching staff, including mascots Boomer and Bowser, along with members of the Indiana Pacemates, visit area children's hospitals to help lift the spirits of those children and their families.

Hospital visits include the Peyton Manning Children's Hospital at St. Vincent, Riley Children's Hospital, Community Hospital North and Methodist Children's Hospital.

PLAYERS IN THE COMMUNITY

The WNBA connects with fans of all ages through extensive community outreach. As the league marks the 15th season of the WNBA, the players continue to be recognized for their commitment and dedication to fans in cities across America. The WNBA has three primary community initiatives: WNBA Fit, Read to Achieve and Breast Health Awareness. In addition to these initiatives, the WNBA honors players who are active in their communities with the WNBA Community Assist Award presented four times a year.

COMMUNITY ASSIST AWARDS

Indiana is fortunate to have had a number of outstanding female role models on the Fever roster that make unbelievable efforts to give back to the fans and the community.

The Fever has consistently had players win the Community Assist Awards. Tamika Catchings has been an off-season recipient as well as an eight-time winner of in-season awards. Other past winners include Katie Douglas, Niele Ivey, Nikki

McCray, Kelly Schumacher and Natalie Williams. In all, Fever players have garnered WNBA Community Assist Awards on 16 occasions.





2007 for her work around Indiana and with her own Catch the Stars Foundation. The award signifies a WNBA player who is an excellent personal role model to younger children.

PS&E COMMUNITY SERVICE DAYS

This program is meant to emphasize one of the Core Purposes of PS&E – Serving Community by organizing four days per year when we "Outreach Together" as a company.

This program builds upon the work of the Community Relations Department and the Pacers Foundation. It allows employees to contribute in a real and consistent way to our community and brings the company together in a positive way to help others within our community

Since its inception in 2008, the staff of PS&E has contributed to organizations that include Creston Middle School, Danville Middle School, IPS #27, Triton Central Elementary & Middle School, Gleaners Food Bank, Second Helpings, Wheeler Mission, the Julian Center, Fay Biccard Glick Neighborhood Center and the Catch the Stars Foundation.

DONATIONS

As part of Pacers Sports & Entertainment's Citizenship initiative, the Indiana Pacers and Indiana Fever provide donations to events & fundraisers for non-profit organizations. Donation requests for an Indiana Fever item can be made at www.fevermvp.com/donate.

COMMUNITY TICKET BLOCKS

Kids love going to a professional sports event. For many of our kids, at risk or not, they might never get a chance to see the Pacers or Fever in action. A night out with a chaperone and a group of friends lets them see on-court athletic achievement. And it might just turn out to be instructive about the benefits of determination and perseverance.

All we know is that the kids have fun and laugh and let us into their lives for a night. And for us, that's a good start.

Our Community Ticket Block Program is open to all non-profit organizations. To request complimentary tickets through this program, you must provide your Tax ID #. Each season you must resubmit an online application form. Ticket donation requests can be made at www.fevermvp.com/tickets.

HEALTH

GET FEVER FIT

As part of PS&E's Health Initiative and WNBA Fit program the Get Fever Fit program presented by Kroger holds monthly Get Fever Fit clinics throughout the WNBA season. In these clinics, Fever coaches, players and/or Fever staff teach proper exercise techniques, show how being active can be fun with basketball drills and teach about healthy living styles including eating and exercise habits. These clinics are normally about one hour in length and vary in amount of children depending on gym size.

WNRA Fi

The WNBA will embrace its responsibility as the preeminent women's professional sports league with powerful role models to continue to deliver important messages and program related to the areas of health, fitness, nutrition and self esteem. WNBA Fit encourages teens and women of all ages to learn more about their bodies and the importance of physical fitness.

BREAST HEALTH AWARENESS

As part of PS&E's Health Initiative and WNBA Breast Health Awareness Initiative, the Indiana Fever hosts a special Breast Health Awareness Night presented by Community Health Network at a select Fever game.

During this special game, the Fever concentrates on bringing awareness to breast cancer. In conjunction with this promotion, the Fever conducts a health fair in Bankers Life Fieldhouse where several organizations distribute educational materials about breast cancer. Pink ribbons and other giveaways are distributed, and breast cancer survivors are recognized during the pregame ball exchange.

The WNBA Breast Health Awareness program focuses on generating awareness and educating women about breast cancer in addition to raising funds for the initiate. More than \$2 million was raised by the WNBA, its players and teams to help fight breast cancer through Breast Health Awareness programs.

The 2014 Fever Breast Health Awareness Game presented by Community Health Network will be held on Friday, August 8 vs. Washington at 7:00 p.m. Pink jerseys will be worn by the Fever players and auctioned off after the game in a live auction to raise money for the Community Breast Health Fund.

HEART HEALTHY NIGHT

As part of PS&E's Health Initiative, the Indiana Fever hosts Heart Healthy Night presented by Community Health Network at a select Fever game.

Heart Healthy Night encourages women to learn more about heart health, and raises awareness of the risks of heart disease in women.

A cardiologist from The Indiana Heart Hospital conducts a pregame seminar about heart health, and a Heart Health Fair is offered on the Main Concourse where fans can have their blood pressure tested among other screenings and public information opportunities.

CHOICES FOR CHAMPIONS

The Indiana Fever Annual Choices for Champions program is conducted for students to enjoy an educational event with the Fever and other local celebrities and community programs. Topics include education, goal setting, health and fitness, bullying, and building healthy relationships.

PACERS YOUTH BASKETBALL

The Pacers Youth Basketball program is a community-wide initiative of the Indiana Pacers, the Indiana Fever and Pacers Sports & Entertainment which solidifies PS&E as a leader in supporting youth basketball in Indiana. With a vision toward the future, it is geared primarily toward youth ages 4 to 18. The program provides a long-term commitment to help provide structure, organization and teamwork to youth programs by offering a direct association with the local pro basketball team; lending playing and coaching expertise with 1-on-1 interaction; and providing an easier and enhanced opportunity to participate in Pacers and Fever events.

For additional information on times and locations of camps and clinics, visit www.pacersgroups.com/camps.

PACERS FOUNDATION, INC.

Behind every statistic is a story about a kid, at-risk of going under, who needs help.

From abuse to obesity to drugs, Indiana's kids face tremendous obstacles. That is why the Pacers Foundation gets involved early and often. We fund programs that teach kids how to make winning life choices

Pacers Foundation has contributed millions of dollars in contributions, community partnerships, scholarships and tickets to Pacers and Fever games.

But there is still a lot of work to be done. We need your help to assist our needlest communities and give Indiana's at-risk kids a winning shot in life.

COMMUNITY PARTNERSHIPS

We give communities the power to change by partnering with community-based organizations and corporations. These partnerships enable us to leverage your donations for greater impact.

For example, Pacers Foundation partnered with the Greater Indianapolis Chamber of Commerce to support Common Goal, a program designed to raise the Marion County high school graduation rate to 80 percent by 2012. The Pacers Foundation contributed \$500,000 toward this effort.



We are not a traditional corporate foundation, supported solely by our corporate parent. We strongly believe that helping Indiana's youth make winning life choices requires all of us in the community to do our part. Therefore, we invite you to join us in this effort by making a financial contribution to Pacers Foundation and/or volunteering your time to help the non-profits we fund. In our view, the community's greatest challenges necessitate the community's best solutions. Join us and be part of the solution.

INDIANA FEVER BOWLING TOURNAMENT

Members of the Fever team and coaching staff serve up strikes at an annual bowling tournament which benefits the Be YOUnique Fund. Fever sponsors, season ticket holders and fans are treated to a night of bowling fun, pizza a silent auction and autographs from the Fever team and other celebrities.

The 2013 tournament raised nearly \$20,000 for the Be YOUnique Fund of the Pacers Foundation. The 2014 event will be conducted July 13 at Pinheads in Fishers.



FOUNDATION



The Fever's annual bowling tournament has become a centerpiece among the franchise's many community events.

WNBA IN THE COMMUNITY

Through WNBA Cares, the WNBA is deeply committed to creating programs that improve the quality of life for all people with a special emphasis on programs that promote a healthy lifestyle and positive body image, increase breast and women's health awareness, support youth and family development, and focus on education.

- · PHILANTHROPHY: More than \$11.5 million donated to charity, more than \$3.5 million raised in the fight against breast cancer
 - SERVICE: More than 565,000 hours of hands-on service
- LEGACY: More than 45 places where kids and families can live, learn or play
- INSPIRATION: 27 current and former WNBA coaches and players have traveled to 27 countries across five continents throughout the world as sport ambassadors inspiring youth and promoting health and wellness through basketball.





WNBA FIT

The WNBA FIT platform is the league's comprehensive health and wellness program that encourages physical activity and healthy living for

children and Tamilies through grassroots programs and events, and products related to health, fitness, nutrition and self-esteem. In cooperation with well-established health and wellness organizations, WNBA FIT informs, educates and engages children and families in healthy living practices.

WNBA GREEN

The WNBA is committed to a long-term environmental plan through the implementation of sustainable business practices and procedures that decrease the league's carbon footprint and contribute to a clean, healthy environment. The WNBA Greening Initiative is an innovative program designed to reduce the environmental impact of the league's operations and events.

BREAST HEALTH AWARENESS
The WNBA Breast Health Awareness program focuses on generating awareness and educating women about breast cancer in addition to raising funds for the initiative. This season WNBA Breast Health Awareness Week will take place from July 28 – August 3.

WNBA INSPIRING WOMEN

The Inspiring Woman platform celebrates women who demonstrate their ability to inspire others through their commitment, passion and dedication to work, family and community.

WNBA CARES COMMUNITY ASSIST AWARD

The WNBA Cares Community Assist Award presented by State Farm recognizes a WNBA player for their outstanding efforts in the community and for ongoing philanthropic work during each month of the 2014 WNBA season.





















Tamika Catchings has traveled with Michelle Obama to promote "Let's Move!," the First Lady's initiative to encourage youth activity.

MEET THE FEVER



HEAD COACH LIN DUNN



The fourth head coach in Indiana Fever history, Lin Dunn is also the winningest coach in franchise history, boasting a six-year record of 119-85 (.583) with the 2012 WNBA championship as the finest accomplishment in a distinguished 42-year career.

The 2014 campaign is her seventh as Indiana's head coach.

Already regarded as one of the most successful women's

basketball coaches in history, Dunn has led the Fever to four trips to the conference finals and a pair of appearances in the WNBA Finals. Including three years as head coach of the Seattle Storm, Dunn ranks seventh in regular season coaching wins (152-148, .507) in WNBA history is tied for third in postseason victories (20-18, .526).

Her current streak of six straight WNBA Playoffs appearances matches Seattle's Brian Agler with the longest active streak in the league.

Dunn is well-chronicled as one of the nation's foremost pioneers of women's basketball and one of its most prominent coaches and leaders, she has been a proven winner at both the college and pro levels, evidenced by three hall of fame inductions in 2010 and another in 2012. She is scheduled for induction into the Women's Basketball Hall of Fame in June 2014.

Dunn's coaching career preceded the passing of Title IX legislation in the 1970s. Her storied career includes trips to the NCAA Final Four and the WNBA Finals. A native of Dresden, Tenn., she was named to the Tennessee Sports Hall of Fame on Feb. 19, 2010. She was inducted into the Indiana Basketball Hall of Fame on April 24, 2010. She was inducted into her alma mater's athletics hall of fame at UT-Martin on Oct. 16, 2010. She was named to the Purdue Athletics Hall of Fame on April 14, 2012.

A longtime college coach and former general manager and head coach of the Seattle Storm, Dunn returned to her position as head coach when she was named to guide the Fever on Dec. 12, 2007, shedding the assistant's title she had worn the previous four seasons.

She enters the 2014 season with 664 college and pro wins, including the WNBA postseason. During 37 seasons as head coach, she has coached 1,117 games.

In addition to the WNBA crown she won in 2012, she has guided the Fever to a No. 1 seed in the Eastern Conference Playoffs in 2009 and 2011, and her first WNBA Finals appearances in 2009 and 2012.

Dunn was the runner-up in coach of the year balloting in 2009, after a summer with the WNBA's best record from June hough August, and a franchise-record 22 regular season winn. The 2009 club was within minutes of the championship and her 2011 Fever finished one win from another return to the Finals.

Dunn's coaching resume includes four decades of coaching at the highest levels – the past 16 years in the professional ranks, between stints in Portland, Seattle and Indiana.

Dunn served in a scouting capacity for the Fever and former coach Nell Fortner during the 2003 season, and was added to the

Fever staff in 2004 – allowing her to remain close to her Tennessee roots.

Before joining the Fever, Dunn served as Seattle's first head coach and general manager, operating the city's expansion franchise from 1999 to 2002. She built the Storm by drafting eventual league MVP Lauren Jackson and 2002 NCAA Player of the Year Sue Bird. In her final year with the Storm, 2002, she guided Seattle to a 17-15 record and the club's first appearance in the WNBA Playoffs. Dunn was runner-up as the WNBA's Coach of the Year.

Dunn's first assignment in professional basketball came with a midseason phone call to take over the coaching reigns of the American Basketball League's Portland Power during its inaugural campaign in 1996-97. She won her first game on the same night she was introduced as the head coach. A year later, Dunn led the Power on a worst-to-first run that culminated with a 27-17 finish and Western Conference championship.

The remarkable turnaround earned Dunn the ABL Coach of the Year honor. Portland was in first place at 9-4 when the ABL ceased operations two days before Christmas in 1998.

In Indiana, she is still perhaps best known as the architect of the Purdue University women's basketball program, guiding the Boilermakers for nine seasons (1988-96) and collecting three Big Ten conference titles. She led the Old Gold-and-Black to seven NCAA Tournaments, four Sweet Sixteen appearances and a trip to the Final Four in 1994. In nine years at Purdue, she earned a 206-68 (.752) record and catapulted the school among the elite women's basketball programs in the country. She still is the program's winningest coach.

Since her collegiate coaching career began at Austin Peay in 1970, she put together a remarkable 25-year record that includes a .635 career winning percentage at four schools (447-257). She left three of those schools – Purdue, Miami and Austin Peay – as the winningest coach in program history.

On the national level, she served on USA Basketball staffs for the 1992 Olympics and 1990 gold medal-winning World Championship and Goodwill Games teams. She was head coach of the 1995 bronze medal-winning USA Jones Cup team, and also served for eight years on the USA Basketball Team selection committee.

Prior to arriving in West Lafayette, she coached at Miami, Fla., from 1979-87. She posted a 149-119 (.556) record through eight seasons and was the first coach to award a scholarship to a women's basketball player.

After building a program at Austin Peay for five years, Dunn spent one season at Mississippi before taking the Miami job. She led the Rebels to a 25-15 record and a 12th-place finish at the AIAW National Tournament. Her club ended three-time national champion Delta State's 56-game winning streak and was named the Mississippi Coach of the Year.

Dunn also has earned induction into the athletic halls of fame at both Miami and Austin Peay. She served as chair of the Kodak All-America Selection Committee from 1982-88 and was president of the Women's Basketball Coaches Association in 1984-85.

Dunn earned a B.S. degree in health, physical education and English from Tennessee-Martin. A year later, she received an M.S. degree in physical education from Tennessee-Knoxville.

HEAD COACH LIN DUNN

DUNN'S CARFER FILE

		DON
COLLEGIAT	E COACHING HISTORY	
YEAR	TEAM	POSITION
1970-71	Austin Peay (3-6)	Head Coach
1971-72	Austin Peay (6-4)	Head Coach
1972-73	Austin Peay (19-9)	Head Coach
1973-74	Austin Peay (19-10)	Head Coach
1974-75	Austin Peay (11-10)	Head Coach
1975-76	Austin Peay (9-16)	Head Coach
1977-78	Mississippi (25-15)	Head Coach
1978-79	Miami (10-13)	Head Coach
1979-80	Miami (18-16)	Head Coach
1980-81	Miami (24-15)	Head Coach
1981-82	Miami (19-10)	Head Coach
	Miami (14-13)	Head Coach
1983-84	Miami (19-12)	Head Coach
1984-85	Miami (21-7)	Head Coach
1985-86	Miami (9-18)	Head Coach
1986-87	Miami (15-15)	Head Coach
1987-88	Purdue (21-10)	Head Coach
	Purdue (24-6)	Head Coach
1989-90	Purdue (23-7)	Head Coach
1990-91	Purdue (26-3)	Head Coach
1991-92	Purdue (23-7)	Head Coach
1992-93	Purdue (16-11)	Head Coach
1993-94	Purdue (29-5)	Head Coach
	Purdue (24-8)	Head Coach
1995-96	Purdue (20-11)	Head Coach

Record at Austin Peay – 67-55, .549 (six seasons) Record at Mississippi – 25-15, .625 (one season) Record at Miami (Fla.) – 149-119, .556 (nine seasons) Record at Purdue – 206-68, .752 (nine seasons) Career Collegiate Record – 447-257. .635 (25 seasons)

ABL & WNBA Co	paching History	
YEAR	TEAM	POSITION
1996-97	ABL Portland Power (9-9)	Head Coach
1997-98	ABL Portland Power (27-17)	Head Coach
1998-99	ABL Portland Power (9-4)	Head Coach
2000	Seattle Storm (6-26)	Head Coach/GM
2001	Seattle Storm (10-22)	Head Coach/GM
2002	Seattle Storm (17-15)	Head Coach/GM
2004	Indiana Fever (15-19)	Assistant Coach
2005	Indiana Fever (21-13)	Assistant Coach
2006	Indiana Fever (21-13)	Assistant Coach
2007	Indiana Fever (21-13)	Assistant Coach
2008	Indiana Fever (17-17)	Head Coach
2009	Indiana Fever (22-12)	Head Coach
2010	Indiana Fever (21-13)	Head Coach
2011	Indiana Fever (21-13)	Head Coach
2012	Indiana Fever (22-12)	Head Coach
2013	Indiana Fever (16-18)	Head Coach

Record at ABL Portland – 45-30, .600 (three seasons)
Record at WNBA Seattle – 33-63, .344 (three seasons)
Record at WNBA Indiana – 119-85, .583 (six seasons)
Career WNBA Record – 152-148, .507 (nine seasons)
Career Pro Record – 197-178, .525 (12 seasons)
Playoffs Record at WNBA Seattle – 0-2, .000 (one season)
Playoffs Record at WNBA Indiana – 20-16, .556 (six seasons)
Career WNBA Playoffs Record – 20-18, .526 (seven seasons)

Overall College and Pro Coaching Record as head coach (including playoffs) – 664-453, .594 (37 seasons)

USA Basketball/international highlights

- Bronze medal in 1992 Olympic Games in Barcelona (assistant coach)
- Gold medal in 1990 World Championships (assistant coach)
- Gold medal in 1990 Goodwill Games (assistant coach)
- Bronze medal in 1995 as head coach of the Jones Cup team

Honors & achievements

- · Women's Basketball Hall of Fame, anticipated June 2014
- · ACC Women's Basketball Legend, 2014
- · Purdue Athletics Hall of Fame, 2012
- UT-Martin Athletics Hall of Fame, 2010
- Indiana Basketball Hall of Fame, 2010.
- Tennessee Sports Hall of Fame, 2010
- · Runner-up, WNBA Coach of the Year, 2009
- · Runner-up, WNBA Coach of the Year, 2002
- · ABL Coach of the Year, 1998
- · ABL All-Star Game, 1998 assistant coach
- · Big Ten Conference Coach of the Year, 1989, 1991
- Lafavette (Ind.) Woman of Achievement Award, 1990
- · Florida Coach of the Year, 1981
- Mississippi Coach of the Year, 1978
- President of Women's Basketball Coaches Assoc., 1984-85
- · Chair of Kodak All-America Selection Committee, 1982-88
- · University of Miami Athletic Hall of Fame, 2003
- Austin Peay State University Athletic Hall of Fame, 1982

Personal

Education: B.S. in health, physical education and English, University of Tennessee-Martin, 1969; M.S. in physical education, University of Tennessee-Knoxville, 1970

High School: Dresden HS Hometown: Dresden, Tenn. Born: 5/10/47 in Nashville, Tenn.

WNBA REGULAR SE	ASON COACH	ING LEADER	<u> </u>		
MOST WINS					
COACH	W	L	PCT		
Mike Thibault	223	151	.596		
Van Chancellor	211	111	.655		
Dan Hughes	206	216	.488		
Anne Donovan	177	174	.504		
Brian Agler	172	147	.539		
Michael Cooper	167	85	.663		
Lin Dunn	152	148	.507		
Bill Laimbeer	148	115	.563		
Richie Adubato	134	116	.536		
John Whisenant	senant 119 88 .575				
WNBA POSTSEASOI	N COACHING	<u>LEADERS</u>			
MOST WINS					
COACH	W	L	PCT		
Bill Laimbeer	27	16	.628		
Michael Cooper	25	13	.658		
Mike Thibault	21	20	.512		
Van Chancellor	20	14	.588		
Lin Dunn	20	18	.526		
John Whisenant	20	14	.588		
Cheryl Reeve	19	5	.792		
Dan Hughes	15	23	.395		
Richie Adubato	14	15	.483		

14

17

Anne Donovan

452

FEVER COACHING STAFF

STEPHANIE WHITE ASSOCIATE HEAD COACH



A local star who joined the Fever as a player during the 2000 WNBA Expansion Draft, Stephanie White now is in her fourth season in a coaching capacity with the Indiana Fever. She was elevated to the role of associate head coach prior to the 2014 season.

One of the club's original players and a member of the Fever's All-Decade Team

announced in 2009, the Fever's 2012 WNBA title head special meaning for White who enjoyed prep, college and pro success in the state of Indiana.

White has coached in the college and pro ranks since 2003. She retired from playing in the WNBA following the 2004 season.

White's hiring in 2011 marked the first time the Fever had hired an assistant coach with pro playing experience. She was re-united with Fever Head Coach Lin Dunn, the former Purdue coach who recruited White to its West Lafayette campus.

Prior to re-joining the Fever, White spent four seasons as an assistant coach with the Chicago Sky after previous stints as a college assistant at Ball State, Kansas State and Toledo.

White also has parlayed her playing and coaching into a prominent broadcasting career with the Big Ten Network and ESPN. She appears regularly on BTN's women's basketball studio show and provides game analysis for both networks. During the 2013-14 NBA season, she began work as a sideline reporter with FOX Sports Indiana, covering the Indiana Pacers.

After leading Purdue to a national championship in 1999 and being drafted by the Charlotte Sting, White was eventually acquired by the Fever in a draft-day trade in December 1999 to lead her hometown team into its first season of existence. A former Indiana Miss Basketball and a Purdue All-American, White played four pro seasons with the Fever where she was a teammate of current Fever star Tamika Catchings.

She played five pro seasons between 1999-04, capping her career with the Fever for whom she was one of the club's top playmakers, 3-point artists and free throw shooters. She still ranks prominently among franchise leaders in games played, minutes, 3-pointers, assists, steals, 3-point percentage and free throw percentage. Her 93 percent free throw shooting in 2003 remains a Fever record.

White's legacy as a prep and college star made her one of the state's most popular figures even before she donned a Fever uniform. Beginning at nearby Seeger Memorial High School, White set early standards for basketball excellence while becoming an Indiana icon. She averaged 36.9 points and 13.1 rebounds per game while being named the 1995 national high school player of the year. She led Seeger to a 92-7 record over four seasons and finished her prep career with an Indiana record 2,869 points.

At Purdue she averaged double-figure scoring in four straight seasons. As a senior she averaged 20.2 points and 4.5 assists per game while earning the 1999 Wade Trophy as the national college player of the year. She led Purdue to its first NCAA title and finished second in school history in points and assists. She has since been inducted into the Purdue Athletics Hall of Fame.

She gave birth to her first child, Landon Fletcher White, on Sept. 27, 2011, the morning of Game 3 of the 2011 Eastern Conference Finals. White and partner Michelle welcomed twin boys, Aiden and Avery, on Aug. 3, 2013.

SYLVIA CRAWLEY ASSISTANT COACH



Former WNBA and USA Basketball star Sylvia Crawley begins her first season as assistant coach with the Indiana Fever.

A former college head coach at Ohio University and Boston College, Crawley is re-united in Indiana with Fever head coach Lin Dunn who coached her with the Portland Power in the former American Basketball League.

Crawley also has college experience as an assistant at North Carolina and Fordham

The 1995 USA Basketball Female Athlete of the Year and a finalist for the 1996 USA Olympic women's basketball team, Crawley assumes her first coaching position in the WNBA. A member of the 1994 NCAA championship team at North Carolina, her jersey was honored at UNC in 2000 and she was named an ACC legend in 2012.

Most recently, Crawley spent the past two years as a college analyst with American Digital and ESPN3. She also stayed active in the WNBA, serving as a chaplain for league functions such as the WNBA All-Star Game.

Crawley served as the head coach at Boston College from 2008-12 as the Eagles made their entrance into the Atlantic Coast Conference, and served in the same capacity at Ohio University during the 2006-07 and 2007-08 seasons. She owns a 146-113 (.564) career head coaching record.

She began her coaching career as an assistant coach at her alma mater for two seasons (2000-02), and after completion of her playing career in 2004, she assumed a top assistant's position at Fordham University. At the end of the 2006 season, she was named the interim head coach at Fordham, prior to accepting the head position with the Bobcats in April 2006.

At Ohio, she twice led the Bobcats to the Mid-American Conference championship game, posting 18-12 and 20-13 records in two seasons. At BC, she guided the Eagles to a 23-12 mark and an appearance in the WNIT Final Four in her first season. She was 108-88 overall in four seasons.

While at UNC, Crawley was the Tar Heels' defensive player of the year as a senior while pacing the club to a national championship and a 33-2 record. She set the school record for blocked shots in 1994 and a year later earned a gold medal with USA Basketball in the World University Games.

Crawley played four WNBA seasons, posting career averages of 8.2 points and 4.9 rebounds as a forward with the Portland Fire and San Antonio Stars. She also played professionally in the former ABL with the Colorado Xplosion and Portland Power from 1996 to 1999, and was the winner of the ABL's slam dunk contest in 1997, winning the contest with a blindfolded dunk.

She landed with the Portland Fire when the ABL closed its doors and when the Fire ceased operations, Crawley was selected by Indiana in the WNBA's 2003 dispersal draft. A day later, she was involved in a four-player trade that sent her to San Antonio in exchange for U.S. Olympian and WNBA All-Star Natalie Williams.

A native of Steubenville, Ohio and a 1994 UNC graduate with dual degrees in communications and radio, television & motion pictures, Crawley is married to Reginald Milbry who serves as a Master Sergeant in the United States Army. She is co-owner of Monarch Magazine and is a licensed minister from Aenon Bible College in Indianapolis.

FEVER COACHING STAFF

TODD CHAMPLIN ATHLETIC TRAINER



Todd Champlin is a licensed athletic trainer and board-certified sports physical therapist provided to the Indiana Fever by St.Vincent Sports Performance. A team sports practitioner for nearly 20 years, Champlin begins his third season in the WNBA.

Hockey has been Champlin's focus of attention for the past decade as team athletic trainer

for the USHL's Indiana Ice since 2004, and the CHL's Indianapolis Ice from 2000 to 2003. He also has worked several seasons with the Buffalo Bandits, a professional indoor lacrosse team.

In Summer 2011, Champlin was the athletic trainer for Team USA when it won the gold medal at the Five Nations Tournament in Huttwil. Switzerland.

Before arriving in Indianapolis, Champlin owned his own private practice and sports therapy business for ten years in Buffalo, New York.

He received a bachelor of science in physical therapy from Daemen College in Buffalo prior to receiving a master's degree in sports physical therapy from the University of Pittsburgh. He is a member of the National Athletic Trainers Association, the National Strength and Conditioning Association and the American Physical Therapy Association.

Champlin is a native of Buffalo, NY, but now makes his home in Noblesville, Ind. He is married to wife, Victoria. The couple has three children: Andrew, Lindsey, and Lauren; and a granddaughter, Payson.

EMILY BURGESS STRENGTH COACH & PERFORMANCE SPECIALIST



Beginning her fourth season with the Indiana Fever is strength coach Emily Burgess.

A performance specialist contracted with St.Vincent Sports Performance, Burgess is responsible for the Fever players' overall strength, conditioning, flexibility and nutrition. She also represents St.Vincent while working with the USA Diving National Team and the Indiana

Ice (USHL) who are both based in Indianapolis.

She has served a variety of youth and professional teams, including the Robert Morris University men's hockey team with whom she worked in 2009-10 prior to arriving in Indianapolis.

Burgess hails from Pittsburgh, Pa., and played softball at Slippery Rock University. She earned a bachelor's degree from Slippery Rock in 2009 and received a master's degree in human performance from the California University of Pennsylvania, in 2010.

Burgess is a certified member of the National Strength and Conditioning Association, the National Academy of Sports Medicine and the American Red Cross.

She and husband Jason were married last September.

CARLOS KNOX PLAYER DEVELOPMENT COACH



Carlos Knox is in his first season as Indiana's player development coach, tasked with assisting the Fever coaching staff with on the court skill development of its players.

Knox, a former college All-American and scoring champion at IUPUI, has enjoyed coaching success with a great number of local players who have thrived in college, the NBA and WNBA.

Among the list of star athletes who have developed under his tutelage are Indiana Pacers star George Hill, Memphis Grizzlies standout Zach Randolph, former Ohio State and NBA star Daequan Cook and WNBA stars Tamika Catchings and Katie Douqlas.

Locally, Knox may best be known for establishing and maintaining the Knox Indy Pro Am League which has helped athletes transition from college to professional basketball. Originated in 2009, the summer league has been regarded as one of the best pro-am leagues in the country, attracting nearly 200 athletes including NBA All-Stars Eric Gordon, Paul George and John Wall, as well as Lance Stephenson, Gordon Hayward, Victor Oladipo, Mario Chalmers, Norris Cole and others. The Knox Indy Pro Am has spawned a pair of national pro-am champions – 2013 AND1 Summer Remix and 2014 Red Bull Midnight Run, both which represented the state of Indiana and were coached by Knox.

His coaching career began as an assistant men's coach at his alma mater during the 2001-02 season when he aided in the recruitment and development of Hill who became the only player in school history to be drafted into the NBA.

A native of Dayton, Ohio, Knox also has coached with the IBL Dayton Jets (2004-05), ABA Indiana Alley Cats (2005-07) and the CBA's Pittsburgh Xplosion (2007-08). During winter seasons in 2008-09 and 2009-10, he coached Club Al Hilal to a pair of playoff appearances in the Saudi Arabia Premier League.

As a player at IUPUI from 1994-98, Knox was a three-time All-American, two-time NCAA Division II scoring champ and the NCAA Division II Player of the Year as a senior. He finished his career as the school's record holder for career and single-season points, single-season (32.0) and career (30.1) scoring average, and a record 51 points in a single game. His No. 34 jersey was retired after his final game, and he was inducted into the IUPUI Athletics Hall of Fame in 2004.

A professional career included a short preseason stint with the Indiana Pacers. He played more than six years in Germany and Venezuela before he returned to Indianapolis to assume a coaching stint at IUPUI.

Knox owns a bachelor of arts degree from IUPUI and he has two children, Carlos Jr., and Kaelyn.

#4 SYDNEY CARTER



Position: Guard WNBA Years: 2 Height: 5-6 Weight: 133

Born: November 18, 1990 in

DeSoto, Texas

High School: DeSoto (DeSoto,

Texas)

College: Texas A&M '12

Drafted: By Chicago, third round, 2012 WNBA Draft (27th overall) Acquired: Signed as a free agent,

5/8/14.

Twitter: @Sydney_Rene

Sydney Carter enters her first season with the Indiana Fever after appearances with three other teams...she was added to the Fever preseason roster on May 8...she was a junior captain on the 2011 Texas A&M team that won the NCAA national championship at Bankers Life Fieldhouse.

PRO - WNBA

2013: Carter appeared in 15 games and started in one for Connecticut...she signed twice during the 2013 season as an emergency hardship replacement player...she was waived by Connecticut, 6/10, with the return of a healthy Renee Montgomery...she was re-signed by Connecticut, 8/23, after injuries to Kelly Faris and Allison Hightower...she scored a careerhigh 11 points at Washington, 9/13...she had a career-high 8 assists against Tulsa, 7/2.

2012: Carter appeared in one game for Chicago where she played nine minutes and recorded four points and a steal.

PRO - OVERSEAS

2013-14: Carter played for TTT Riga in Latvia.

2012-13: Carter was a member of Hapoel Galil Elyon in Israel.

COLLEGE

Carter graduated from Texas A&M but not before winning a national championship in her junior year...she finished her career ranked third in Big 12 games played during a career (140), first in career free throw percentage (.820, 296-361) at Texas A&M, and fifth all-time in career 3-point field goals made (130) and career 3point field goals attempted (400) as an Aggie.

2011-12: Carter was named to the Big 12 All-Defensive Team and All-Big 12 Second Team...she was named Junkanoo Jam MVP...she was named a team captain, starting in 34 games and averaging 10.9 points, 3.3 rebounds, 3.1 assists and 1.9 steals per game...she ranked fifth in the Big 12 and led the team with an 81.9 free throw percentage...she registered her third straight 100+ assist season...she contributed seven assists, six rebounds and 13 points against No. 5 Maryland, 3/25, in the NCAA Sweet Sixteen...Carter had 18 points, going 8-of-13 (.615) from the floor, and a career-best eight assists and a team-high seven rebounds versus Kansas, 3/8, in the Big 12 quarterfinals...she scored a career and game-high 25 points against Texas, 1/11...she swiped a career-high eight steals against No. 9 Louisville, 11/15, which were the most by an Aggie since 2004...she earned team's Miss Defense Award for the third straight year and the team's Miss Aggie Award.

2010-11: Carter was a member of the 2011 National Championship Team and was named NCAA Dallas Regional Most Outstanding Player...she was selected to the 2011 Big 12 All-Defensive Team and made 2011 All-Big 12 Honorable Mention...She appeared in all 38 games and started in all but two of them...she was the team's third-leading scorer with 10.4 points per game and added 3.2 rebounds, 3.0 assists and 1.6 steals per game...she held an impressive 2:1 assist-to-turnover ratio...she registered her second straight 100+ assist season...she had a season and team-high 22 points, six rebounds and three steals versus No. 3 Baylor, 3/29, in the NCAA Regional Final...she scored 14 points against No. 2 Stanford, 4/3, in the NCAA National Championship Semifinals...she tallied a team-high 19 points and three steals versus No. 20 Oklahoma, 3/11, in the Big 12 Championship Semifinals...she matched her career-best with a team-high nine rebounds at Texas Tech. 2/5...she earned team's Miss Defense Award for the second straight year.

2009-10: Carter was named All-Big 12 Honorable Mention while averaging 7.6 points, 3.4 assists and 1.2 steals per game...she was named a team captain as a sophomore...she played in all 34 games of the season with 17 starts including 12 straight to conclude the season...she brought down a career-best nine rebounds against Nebraska, 3/13, in the Big 12 semifinals...she had a season-high seven assists versus Texas, 3/12, in the Big 12 quarterfinals...she turned in a career and teambest 24 points, six assists and just one turnover, and knocked down a career-high four 3-pointers against Kansas State, 2/13...she earned team's Miss Defense Award.

2008-09: Carter was named to the Big 12 All-Freshman Team, playing in 34 games of the season with one start...she averaged 4.3 points, 1.6 assists and 1.2 steals per game...she had a teambest 2.16 assist-to-turnover ratio.

PERSONAL

Sydney Carter was born on November 18, 1990 in Dallas, Texas...she is the daughter of Don and Suzy Atchison...she has six brothers and sisters, Damian (32), Brittany (27), Chelsea (23), Tierney (21), Greg (18) and Diamond (11)...she was a human resource development major at Texas A&M...she chose A&M over Louisville...she led DeSoto High School to a 36-3 overall record and a regional championship appearance in 2007...she won three AAU National Championships in a row while playing for Team Texas Express...she also lettered in track and field and was a member of the National Honor Society...she was rated the No. 63

Carter's career highlights already include Bankers Life Fieldhouse. She won an NCAA title there as part of the 2011 Final Four.

#4 SYDNEY CARTER

overall prospect and the 10th-best point guard in the Class of 2008 by the All-Star Girls Basketball Report...she averaged 11.9 points and 4.3 rebounds per game as a junior, passing the 1,200 career-point mark.

by Atlanta Dream, 3/18/13. (4) Waived by Atlanta, 5/22/13. (5) Signed by Connecticut Sun as a replacement player, 6/10/13. (6) Released by Connecticut, 7/16/13. (7) Re-signed by Sun as a replacement player, 8/23/13. (7) Signed by Indiana, 5/8/14.

CAREER TRANSACTIONS

(1) Selected by the Chicago Sky with the 27th overall pick in the 2012 WNBA Draft. (2) Waived by Chicago, 6/27/12. (3) Signed

CARTER'S CAREER STATISTICS REGULAR SEASON

YR/TEAM	G-GS	MIN	FGM-A	PCT	3FGM-A	PCT	FTM-A	PCT	OR	DR	TR	AVG	AST	PF-DQ	ST	TO	BKS	PTS	AVG
2012 CHI	1-0	9	2-6	.333	0-2	.000	0-0	.000	0	0	0	0.0	0	0-0	1	1	0	4	4.0
2013 CON	15-1	259	21-60	.350	4-19	.211	16-20	.800	5	17	22	1.5	27	17-0	7	25	4	62	4.1
WNBA (2)	16-1	268	23-66	.348	4-21	.190	16-20	.800	5	17	22	1.4	27	17-0	8	26	4	66	4.1

CARTER'S CAREER HIGHS REGULAR SEASON

ILLOULAN OLAGON
MIN:26, at WAS, 9/13/13
FGM:3, two times
(most recent at WAS, 9/13/13)
FGA: 8, two times
(most recent at IND, 9/7/13)
3-pt FGM: 1, four times
(most recent at WAS, 9/13/13)
3-pt FGA:
(most recent at WAS, 9/13/13)
FTM: 4, two times
(most recent at WAS, 9/13/13)
FTA:6, at WAS, 9/13/13
OR:3, at IND, 9/7/13
DR: 5, vs. TUL, 7/2/13
TR: 5, vs. TUL, 7/2/13
AST: 8, vs. TUL, 7/2/13
ST:
(most recent at IND, 9/7/13)
BKS:2, two times
(most recent at IND, 9/7/13)
PTS:11, at WAS, 9/13/13

Carter's 15 games with Connecticut last season included a career-high 11 points at Washington on Sept. 13.

#24 TAMIKA CATCHINGS



Position: Forward WNBA Years: 13 Height: 6-1 Weight: 167

Born: July 21, 1979 in Stratford,

New Jersev

High School: Duncanville (Duncanville, Texas)

College: Tennessee '01

Drafted: By Indiana, first round, 2001 WNBA Draft (3rd overall)

Twitter:

@Catchin24. @CatchTheStars24

Indiana's "do-everything" forward returns for her 14th season in the WNBA...she earned WNBA Finals MVP honors while leading the Fever to the 2012 WNBA championship...a year earlier, in 2011, she captured her first regular-season MVP honor...she enters the 2014 season as the WNBA's active leader in points, rebounds, steals and free throws.

A telling note of durability is that Catchings has played at least 30 games in 10 of her 12 active seasons...in 2012, at age 33, Catchings was the only WNBA player to start every regular season (34) and playoff game (10), as well as every game in the Olympics (8).

Twice since 2010 she has been named the winner of the WNBA's Kim Perrot Sportsmanship Award...she won it outright in 2010 and last year shared the honor with Chicago's Swin Cash.

She was named the WNBA's Defensive Player of the Year in 2012, receiving the award an unprecedented five times – in 2005, 2006, 2009, 2010 and 2012...Catchings was second in WNBA MVP balloting in 2002, 2009 and 2010, and has finished among the top three in balloting for the WNBA MVP Award in seven of her 12 active pro seasons...she has finished among the top five in MVP balloting in 10 of 12 active seasons, asserting herself as one of the world's premier players...she has scored in 376 of 377 games played in her pro career...she is an eight-time WNBA All-Star and an 11-time All-WNBA recipient...she has earned WNBA Player of the Week honors 20 times, more than any player in league history.

She has averaged 16.7 points, 7.5 rebounds, 3.5 assists and 2.5 steals per game during her career... Catchings led the Fever in points per game, rebounds, assists and steals in each of her first six active pro seasons and again in 2010 and 2011 – no other WNBA player has led her team in as many categories in even one of those seasons.

Catchings became the WNBA's all-time leader in steals during the 2011 season and she emerged from the 2012 season as the league's all-time leader in free throws made...she is the WNBA's all-time leader in steals and FTs made during the regular season as well as the postseason...she is the only player in WNBA history to rank among Top 25 all-time leaders in points, rebounds, assists, steals and blocks - and Catchings actually ranks in the Top 10 in all of them: points (6,296, 3rd), rebounds (2,838, 4th), assists (1,325, 8th), steals (930, 1st) and blocks (338, 10th)...she also ranks among WNBA career leaders in free throws made (1,709, 1st) and 3-point field goals made (539, 8th)...she is the only player 6-feet or taller ranked among Top 10 WNBA assist leaders...she averages more steals per game (2.47) than any player in WNBA history with more than two seasons...Catchings owns four of the top five single-season steals figures in league history and in 2009 finished just one shy of Teresa Weatherspoon's league record of 100 in a season (94 in 2006; 94 in 2002; 90 in 2005; 99 in 2009)...a member of the WNBA's 10th Anniversary All-Decade Team, awarded in 2006, she is the only player in WNBA history to ever rank in the league's top 10 in scoring, rebounding, assists, steals and blocked shots in the same season...Catchings, though, has done it twice - in 2002 and 2006...she has posted double-doubles in nearly one-fourth of her professional games (89-of-377), now second in WNBA history.

Catchings is a three-time Olympic gold medalist for the United States, medaling at the 2004 Olympics in Athens, Greece; the 2008 $\,$

Olympics in Beijing, China and the 2012 Games in London where she served as a U.S. tri-captain alongside Sue Bird and Diana Taurasi.

Off the court, Catchings is one of the country's most highlyregarded citizen-athletes...on April 26, 2014, Indy Parks and Recreation dedicated Tamika Catchings Court, in Thatcher Park on Indy's west side, in honor of her good works...in 2013, she served on a mentoring panel at the White House to honor Women's History Month, speaking with other female luminaries to a group of high school students...she was named by Secretary of State Hilary Rodham Clinton to serve on the U.S. Department of State's Council to Empower Women and Girls Through Sports...serving in that capacity with the State Department, she traveled to Bangkok, Thailand last March to engage girls and women in sports...in 2012-13 and 2013-14, she has been a National Ambassador for the Allstate WBCA Good Works Team, honoring college women's basketball stars who do good work in their communities...Catchings was the 2012 Honoree for the Pacers Foundation and Simon Youth Foundation Masguerade Gala and prior to the 2013 season, the Catch The Stars Foundation was honored by the Indianapolis City-County Council.

In 2012 alone, she was a spokesperson for Indy's Super Cure, a community initiative of the 2012 Indianapolis Super Bowl Host Committee to aid in research and donation of healthy breast tissue; she was named an NBAWNBA ambassador for Sanofi's 'Dribble to Stop Diabetes' campaign; she was named to serve on the board of trustees of the Women's Sports Foundation; and appeared with First Lady Michelle Obama in Des Moines, lowa, as part of Obama's 'Let's Move Tour,' geared toward solving the problem of childhood obesity.

In 2011, she was voted a Top 5 Finalist for the United Nations NGO Positive Peace Award and one of ten 'Dream Team for Public Service' finalists for the Jefferson Award for outstanding service by an athlete...she was invited to President George W. Bush's State of the Union Address in 2004 and was named a finalist for the 2006 Wooden Citizenship Cup, presented annually to the nation's top professional athlete who exhibits outstanding community service...she was the 2008 female recipient of the Rotary Club of Tulsa Henry P. Iba Citizen-Athlete Award...she was the first recipient of the WNBA's Dawn Staley Leadership Award, presented in 2008 to the player who best exemplifies the characteristics of a leader in the community and reflects Staley's leadership, spirit, charitable efforts and love for the game...Catchings is the current president of the WNBA Players Association.

PRO - WNBA

2013: Catchings started all 30 games in which she played, leading the team in points per game (17.7) and finishing second in assists per game (2.4)...she posted double-doubles in three of four games from Aug. 24 to Sept. 6, missing four straight by a single rebound...she was named the East Player of the Week on Sept. 2, the WNBA-leading 20th player of the week award of her career...she stuffed the box score with 17 points, 10 rebounds, five steals and four blocks against Chicago, 8/3, recording the 85th double-double of her career...Catchings became the first player in league history to rank among the top 10 career

leaders in points, rebounds, assists, steals and blocks...she became the No. 4 scorer in WNBA history while scoring 23 points at Tulsa, 7/25, while also adding nine rebounds, three assists, and three steals...on her 34th birthday, she overcame a bloodled nose to record the 84th double-double of her career at Washington, 7/21, scoring 23 points with 10 rebounds while adding six assists and three steals, resulting in East Player of the Week honors...she returned from a lower back injury to score a season-high 28 points against Tulsa, 6/28, finishing 9-of-18 from the floor while adding five rebounds, three assists, six steals and four blocked shots...her six steals against Tulsa, 6/28, matched her season high from 2012 while her four blocks in the same game were her highest figure since a career high five against Charlotte in 2006.

2012: In 34 starts, Catchings averaged 17.4 points, 7.6 rebounds, 3.1 assists and 2.1 steals per game...she was named the WNBA Defensive Player of the Year for the fifth-time in her career...she was named to the All-WNBA First-Team for the seventh time...she was third in WNBA MVP voting, with statistics better than in her 2011 MVP season...she was named to the WNBA All-Defensive First-Team for the eighth time in her career...she finished eighth in the WNBA for scoring, sixth in rebounds and fifth in steals...she became the second player in WNBA history, joining Katie Douglas, with 500 3-point field goals and 500 steals in her career...she posted 10 double-doubles in 34 games...she recorded eight games with 20 points or more, including a career-high six 3-pointers and season-high 31 points vs. Connecticut, 6/8...Catchings earned four Eastern Conference Player of the Week awards, the most of any season in her career, and also was the East's player of the month for August.

2011: The WNBA's Most Valuable Player started in 33 games before missing the final game of the regular season...she averaged 15.5 points, 7.1 rebounds, and 3.5 assists per game...her seventh point vs. the Liberty, 8/13, was the 5,000 of her career, becoming the sixth in league history to reach that mark...she matched a career-high with 32 points and was 17-of-19 from the foul line in that game...she set Fever records for free throws made and attempted the same night...she became the first player in WNBA history to score 5,000 points, have 2,000 rebounds, and dish 1,000 assists...she recorded a season-high 15 rebounds at Connecticut 6/17...she ranked fourth in the WNBA in steals and became the league's all-time leader on 7/9 vs. Washington, passing Ticha Penicheiro...she had a season-high six thefts in that game, including a WNBA-record tving five in the fourth period...she posted four double-doubles in 33 games...in addition to being named WNBA MVP, she was named to the All-WNBA First Team and the WNBA All-Defensive Team...she had a string of 114 consecutive starts snapped by a bruised knee, three starts away from the franchise record.

2010: The WNBA's MVP runner-up for a second straight season, Catchings posted perhaps the finest year of her career... an 18.2-point scoring average was her best since 2003 and her 48.4 percent shooting clip easily the best of her career...she shot a career-high 44.8 percent from the 3-point stripe and led the WNBA in steals (77) for the fourth time...she recorded a season-high 30 points during a 95-93 win over eventual East champion Atlanta, 8/6...she posted eight double-doubles in 34 games and twice was named the Eastern Conference Player of the Week...in addition to being named to the All-WNBA First Team and WNBA All-Defensive Team, she received the league's Kim Perrot Sportsmanship Award...Catchings represented the USA in the Stars at the Sun midseason classic featuring stars of the WNBA against the USA Basketball National Team, preparing for the World Championships.

2009: The WNBA's MVP runner-up started in all 34 games...she averaged 15.1 points, 7.2 rebounds, 3.1 assists and 2.9 steals per game...Catchings won her third WNBA Defensive Player of the Year award and was only one steal from tying the WNBA record for most steals in a season (100)...she was also named to the All-WNBA First Team and the WNBA All-Defensive Team...with teammate Katie Douglas, Catchings was an All-Star starter...she led the team in rebounds, steals and assists, and was second in scoring...Catchings shot 873 from the free-throw line while leading the WNBA in free throws made...she was sixth in the WNBA with seven doubledoubles...Catchings had six steals in a game five different times.

2008: In an abbreviated season due to injury and rehabilitation, Catchings started 17 games in 25 appearances...she averaged 13.3 points and 6.3 rebounds per game...she scored in double-digits in 17 of 25 appearances, and scored 20 points or more in five out of six games during the final stretch of the regular season...she posted identical double-doubles (20 points, 10 rebounds) in back-to-back games at Detroit, 9/5, and Atlanta, 9/8, to open the month of September...despite a shortened season, she still was named to the WNBA All-Defensive Team for the fourth straight season...her 1.96 steals per game was fifth in the league...Catchings shot a career-best 43.2 percent from behind the arc in 2008, second-best on the team and fourth in the WNBA.

2007: Catchings averaged 16.6 points, 9.0 rebounds, 4.7 assists and 3.1 steals per game while starting in all 21 of her appearances...she was having perhaps the best season of her career, including career-high averages in rebounds and assists before she injured her left foot (partially torn plantar fascia) vs. Detroit, 7/20...she missed the final 13 games of the regular season...the Fever was 5-8 in her absence...she was named All-WMBA second team and was a first-team selection to the WNBA All-Defensive team for the third straight season...she posted a season-high 26 points to go with 14 rebounds in a win at Detroit, 6/16...she had a season-high 15 rebounds one night earlier against Phoenix, 6/15...she had 22 points, 13 rebounds and six assists to go with two steals in 37 minutes vs. Chicago, 7/18...the game vs. the Sky represented her seventh double-double of the season and the 50th of her career...despite missing 13 games, she led the WNBA in steals for a third consecutive season.

2006: Catchings averaged 16.3 ppg and 7.5 rpg, to go with a league-leading 2.94 spg to earn her second consecutive Defensive Player of the Year Award...she earned First Team All-WNBA honors, and was named at midseason to the WNBA's 10th Anniversary All-Decade Team...she was the leading vote-getter for the WNBA All-Star Game, but was unable to play due to a heel injury...she scored a season-high 30 points, snared nine rebounds with three assists and three steals in an overtime win at New York, 6/13...in the same game, she broke a 78-78 tie on a jump shot with just one tenth of a second left in overtime...Catchings was named the WNBA Player of the Week for the ninth time in her career, as she was honored for the week ending 7/30...she scored 20+ points nine times and scored in double figures in all but four games, including each of the last 17...her 165 FT and 204 FTA both were second in the WNBA...she topped the league in steals with 94, which tied her own mark for the second-highest figure in WNBA history...she helped the Fever to a total of 355 steals, the highest figure by a team in WNBA history...she missed two games early in the season (at Houston, 5/31, and at Minnesota, 6/2) due to a sprained right arch they were the first games she had missed in her WNBA career.

2005: Catchings started all 34 games and led the Fever to the Eastern Conference Finals, averaging 14.7 ppg, 7.8 rpg, 4.2 apg and 2.6 spg...she was named the WNBA's Defensive Player of the Year and a member of the WNBA All-Defensive First Team...she led the league with 90 steals while no other player in the WNBA had more than 67 thefts...she finished with a club record 143 assists in 2005...she had a season-best eight steals against Connecticut, 7/13...it was the most steals by any player in the WNBA in 2005...she tied a Fever record with three consecutive double-doubles, 7/26-7/31, and fell one rebound short of her fourth in a row vs. Seattle, 8/4...she led the WNBA with 193 free throws attempted and ranked second in the league with 152 free throws made...she set team single-game records for free throws made and attempted, shooting 15-17 vs. Phoenix, 5/24...she scored 20+ points a team-high 10 times, including a season-best 28 points vs. Phoenix, 5/24...she was named the WNBA Player of the Week three times, being so honored for the weeks ending 6/19, 7/17 and 8/21...she led the Fever in points, rebounds and assists in the same game 10 times...she set a franchise record with 10 offensive rebounds vs. Charlotte, 8/20...that was the most offensive rebounds by any player in the WNBA in 2005 and was two short of the league record.

2004: Highlighted by her gold medal appearance in the Olympics in August, Catchings appeared in all 34 games for the Fever and started in 33, missing a start only against San Antonio, 9/10, after sustaining a toe injury in practice...the missed start snapped a string of 96

consecutive starts dating to the opening game of 2002...she was named second team All-WNBA after leading the Fever in points (16.7), rebounds (7.3), assists (3.4), steals (2.0) and blocks (1.1)...she finished fifth in the WNBA in scoring, fourth in rebounds and fourth in steals per game...she recorded five double-doubles and scored in double figures in all but three games...she saved her best game for the season finale at Connecticut, 9/19, by scoring 30 points with nine rebounds, four assists and four steals...she shot 10-12 at the free throw line, and tallied 21 points in the second half...she was twice named the WNBA's Player of the Week.

2003: For the second straight season, Catchings was the runner-up in balloting for the league's MVP and Defensive Player of the Year Awards...she was named first team All-WNBA and was the leading scorer (17 points) in the WNBA All-Star Game, 7/14...she started and scored in all 34 games averaging 19.7 points per game, including an average of 22.0 during July and 20.0 during August...she twice matched her own franchise record by scoring 20+ points in four consecutive games...she had 10 games with double-figure points and rebounds...she matched a career scoring high with 32 points, and added a game-high 14 rebounds, in the Fever's first-ever win at Madison Square Garden, 8/22...she had 25 points and a career-high 16 rebounds in a double-overtime win at Connecticut, 6/26...she outdueled Chamique Holdsclaw and led the Fever to a pair of dramatic road wins at Washington, just five days apart in July...after scoring 29 points on 7/24, she added 30 points during a 92-91 overtime game, 7/29...Catchings' spinning baseline floater off the glass as time expired overshadowed Holdsclaw's apparent game-winning basket just seconds earlier, 7/29...she led the WNBA with 35.6 mpg...she finished second in the WNBA in steals and third in scoring.

2002: The WNBA Rookie of the Year, she was runner-up in voting for the league's MVP and Defensive Player of the Year Awards...she became the first Fever player ever to be named to the All-WNBA First Team...she ranked in the WNBA's top 10 in points, rebounds, assists, steals and blocks...in addition to being the only player in the WNBA to lead her team in points, rebounds and assists, she led the Fever in steals, blocked shots, minutes played and 3-pt FG...she led the team in scoring 21 times, rebounding 23 times and in assists 16 times...she led the WNBA in steals (2.94 spg)...she tied a WNBA record with nine steals against Minnesota, 7/26...she was the first Fever player to score 30+ points, scoring a team-record and career-high 32 points vs. New York, 6/8...she matched that total against Orlando, 8/7...she grabbed a season-high 15 rebounds against Charlotte, 8/3...she ranked second in the league in 3-pt FG with 76...her 193 attempts from long range led the league...she set a WNBA record by hitting all six of her 3-pt FG at Orlando, 7/3...those six 3-pt FG set a franchise record and tied the most by any player in the WNBA in 2002...she logged just 11 minutes after being elbowed in the nose by Miami's Ruth Riley, 7/12...that elbow resulted in a broken nose, but she did not miss any games and was one of two Fever players to start all 32 games...the first Fever player to start a WNBA All-Star Game, she scored a team-high 12 points with nine rebounds, one assist, one steal and four blocked shots...those blocked shots tied the All-Star Game record.

2001: She did not play due to a torn anterior cruciate ligament in her right knee suffered during her senior season at Tennessee...she tore cartilage (medial meniscus) in her right knee during the Fever's practice in Houston, 7/5, and underwent surgery, 7/9.

PLAYOFFS

Catchings owns career playoff averages of 17.0 points, 9.1 rebounds, 3.5 assists and 2.2 steals per game...she owns a double-double in nearly 40 percent of all playoff games, posting 20 double-doubles in 51 career playoff games (including 10 in 33 games the past five seasons)...she has appeared in every playoff game in Fever history and ranks among WNBA all-time playoff leaders in games played (8th, 51), games started (T-5th, 50), minutes played (5th, 1751), field goals made (4th, 267), field goal attempts (3rd, 667), 3-point field goals made (8th, 65), 3-point field goal attempts (6th, 203), free throws made (1st, 267), free throw attempts (1st, 315), offensive rebounds (7th, 112), defensive rebounds (1st, 354), total rebounds (2nd, 466), assists (6th, 178), steals (1st, 114), blocks (8th, 48) and points (3rd, 866).

2013: Catchings started in all four Fever postseason games, averaging 13.5 points, 7.8 rebounds, 2.3 assists and 1.5 steals per game...she recorded a double-double in the first-round series clinching win against Chicago, 9/22, scoring 18 points with 12 rebounds.

2012: The 2012 Finals MVP was one of two Fever players to start in all 10 Fever postseason games...she averaged team-highs of 19 points, 2.3 steals and 1.8 blocks per game while also contributing 8.5 rebounds and 3.1 assists...she scored in double-digits in 9 of 10 playoffs games, including four double-doubles...her 25 points in Game 2 of the East semis at Atlanta included an 18-point fourth quarter that was one point shy of the WNBA scoring mark for a guarter...with Indiana facing elimination four times in the playoffs, Catchings responded each time - 25 points, 13 rebounds in Game 2 of the East semis and 16 points, 11 rebounds in Game 3...in Game 2 of the East Finals, she scored 21 points in a Game 2 win, and added 22 points and 13 rebounds in the Game 3 clincher at Connecticut...she scored 25 points in a WNBA Finals Game 4 victory that sealed the Fever's championship...en route to Finals MVP honors, she averaged 22.3 points, 6.0 rebounds, 3.5 assists, 2.0 steals and 2.3 blocks per game against the Lynx.

2011: Catchings started in five of the six Fever postseason games, averaging 10 points and 8.3 rebounds per game... in 35 minutes, Catchings scored 17 points in a Game 3 win over New York, 9/19, in the East Semis...she was injured in Game 2 of the Eastern Conference Finals limiting her to only six points in a decisive Game 3 vs. Atlanta...Catchings scored 60 points in the postseason, moving her into seventh place on the WNBA's all-time postseason scoring list.

2010: Catchings averaged 18.7 points and 8.7 rebounds in a threegame series against New York...she led the club with 18 points and six assists in a Game 1 loss at N.Y., 8/26...she led the Fever with 17 points and 13 rebounds in a Game 2 win at Bankers Life Fieldhouse...she scored 21 points in a decisive Game 3 defeat.

2009: Catchings started in all 10 games, averaging 17.2 points, 10.4 rebounds, 5.4 assists, 3.3 steals and 1.4 blocks per game...among WNBA playoffs leaders, she ranked first in assists and steals per game, second in rebounds per game and fifth in blocks per game...Catchings had a WNBA leading five double-doubles in the postseason...in two games in the Eastern Conference Semifinals, Catchings averaged 25 points per game...in her first WNBA Finals appearance, Catchings averaged 16.2 points in five games with an eye-popping 9.6 rebounds, 6.6 assists, 3.2 steals and 1.6 blocks per game....Catchings had one of her best games of the postseason against Washington, 9/19, in Game 2 of the Eastern Conference Semifinals, registering 24 points, 16 rebounds, five assists, four steals and a playoff career-high four blocks...in Game 2 of Eastern Conference Finals against Detroit, 9/25, she had a playoff career-high six steals...she fell one rebound short of a triple-double in Game 2 of the WNBA Finals at Phoenix, 10/1, finishing with 19 points, a playoff career-high 11 assists, nine rebounds and two steals...Catchings was first on the team in scoring, rebounding, assists, steals and blocks during the postseason.

2008: In three games of the conference semifinals against Detroit, Catchings averaged 20.3 points, 7.7 rebounds, 6.0 assists and a steal per game. She posted 27 points in an overtime road win in Game 2.

2007: Playing for the first time since a mid-season injury, Catchings posted four consecutive double-doubles to lead the Fever into the Eastern Conference Finals...in Game 1, she played 46 minutes while scoring 14 points with 20 rebounds and seven assists in a triple-overtime loss at Connecticut, 8/23...it was the second-best rebounding figure in WNBA Playoffs history...she followed with 15 points, 13 rebounds and six assists in Game 2, 8/25, and 30 points and 13 boards in a decisive Game 3 overtime victory, 8/27...bringing the Fever back from a WNBA Playoffs-record 22-point deficit, she made 16 of 17 free throw attempts in Game 3, for the second-most free throws made in playoff history...in Game 1 of the Eastern Finals, she posted 22 points and 11 boards in a win over Detroit, 8/31...near halftime of Game 3, she crumpled to the floor with a right Achilles tear.

2006: She averaged 14.0 ppg and 6.0 rpg in a two-game series against Detroit, despite spending most of the second half of Game 2, 8/19, in the training room with a concussion.

2005: Catchings paced the Fever with 17.3 ppg and 9.3 rpg...she

had a season playoff-high 21 points and played 44 out of 45 minutes in an overtime loss at Connecticut which closed the series...her 3-pt FG with 18.6 seconds left in regulation, sent the game into overtime.

2002: In three games against New York, she averaged 20.3 ppg, 10.7 rpg and 2.3 apg... in the series opener, she shot 11-of-19 overall with four 3-pointers for 29 points...she collected 11 rebounds and handed out four assists with three steals...she scored 20 points and grabbed a postseason-high 14 rebounds in Game 2 at New York, 8/18.

PRO - OVERSEAS

2012-13: Catchings posted averages of 25.1 points, 8.1 rebounds and 3.3 steals per game for the Guangdong Dolphins in China.

2010-11: Catchings averaged 13.0 points and 6.7 rebounds while playing 11 games for Galatasaray and helping the club to the Turkish Finals against four-time champion Fenerbahce.

2009-10: Catchings played for Galatasaray in the Turkish League alongside Fever teammate Katie Douglas.

2008-09: Catchings led her team in Poland (Lotos Gdynia) to the Polish League title by averaging 14.7 ppg (fifth in PLKK)...she was named PLKK Player of the Year by Eurobasket.com.

2006-07: Catchings played for Woori Bank Hansae of the WKBL (Korea) and finished her season with a scoring average of 28.1 ppg.

2005-06: Catchings split her time between Russia and Korea...she competed for Spartak Moscow in November and December...in January, she resumed her position with Woori Bank Hansae of the Women's Korean Basketball League...she returned to Spartak Moscow in late March during the club's participation in the EuroCup playoffs.

2003: A week after ending her WNBA regular season, Catchings returned to Korea to help Woori Bank Hansae to a summer title in the WKBL...she scored 23 points with 25 rebounds and eight assists in the final game as Woori Bank won the championship series, 3-1.

2002-03: Catchings led the Woori Bank Hansae to a 14-6 record and the regular-season title in the WKBL...in Korea, she averaged 24.3 points, 9.9 rebounds and 3.5 steals per game...she was named the All-Star Game MVP and led the league in points and steals.

INTERNATIONAL

2013: Catchings is a member of the USA Basketball Women's National Team Pool for 2014-16.

2012: A tri-captain on the U.S. Olympic women's basketball team in London, Catchings earned her third Olympic gold medal...one of only three players to start all eight games, she averaged 6.1 points and 4.9 rebounds per game while finishing second on the club with 13 steals.

2010: Catchings helped the U.S. to a gold medal in the FIBA World Championships, conducted in Czech Republic...averaging 19.3 minutes per game, Catchings averaged 8.8 points and 2.8 rebounds in the tournament.

2008: In her second Olympics with Team USA, Catchings appeared in all eight games of the Olympic Tournament and claimed her second Olympic gold medal...Catchings led the U.S. with 14 steals in the tournament, while averaging 6.8 points and 4.4 rebounds per game...she shot 72.4 percent from the floor to lead the U.S.

2006-07: Catchings led the U.S. in points (12.8), rebounds (9.0) and steals (3.8) during the Senior Women's National Team's 2007-08 training camp four-game tour in Italy...she was second on the team with 1.5 assists per game.

2006: Catchings was a starter for the United States while earning a bronze medal at the 2006 FIBA World Championship for Women conducted in Sao Paulo, Brazil...the team finished 8-1 in the tournament, falling to Russia in a semifinal game and downing Brazil for the bronze medal...Catchings finished the tournament averaging 7.0 points and 6.9 rebounds per game...her 18 steals led the U.S.

2004: Catchings won her first Olympic gold medal while starting every game for the United States in Athens, Greece...sixth on the team in scoring (6.9 ppg), Catchings was solid in multiple categories for the U.S. – first in minutes (24.8), steals (2.8) and free throw percentage (.833) and third in rebounds (5.4)...Catchings posted 11 points and a game-high five steals in a semifinal win over Russia, 8/27....she had one point, five boards, a block and two steals in the gold medal-win over Australia, 8/28.

2002: Following the 2002 WNBA season, she helped lead the U.S. National Team to a gold medal in the FIBA World Championship for Women held in China...in the World Championship, she averaged 10.0 ppg and was second on the squad with 5.7 rpg...she was the team's top outside threat, nailing a team-high 13 3-pt FG in nine games, shooting 48 percent beyond the arc.

COLLEGE

2000-01: She led her team in scoring (15.1 ppg) and rebounding (8.6 rpg) before suffering a season-ending torn right ACL (17th game of the season)...she led Tennessee to a 16-1 record and a No. 2 national ranking before the injury...she was a Kodak All-America recipient for the fourth consecutive season, then one of only four women ever to be named four times... she finished her college career ranked third in the school's history in points (2,113) and rebounds (1,004) and second in steals (311) and blocked shots (140)...she posted 33 career double-doubles...she graduated with honors a semester ahead of her class with a bachelor's degree in sport management, 12/00...a 2001 Academic All-SEC honoree, she earned a perfect 4.0 GPA during her final undergraduate semester.

1999-00: She was a consensus All-American and received merous honors following her junior season, including the Naismith National Player of the Year Award while guiding the Lady Vols to the NCAA Championship game for the second time in her four college seasons...she received an ESPY Award as the 2000 College Player of the Year...she scored double figures 32 times and grabbed double-digit rebounds 11 times while recording nine double-doubles...she led her team in scoring (15.7), rebounding (7.9) and steals (2.5).

1998-99: She was named to the Kodak All-America Team for the second time...she also was named to The Associated Press All-America Team, as well as Sports Illustrated, The Sporting News and Women's Basketball Journal All-America Teams...she was a member of the SEC's All-Academic Team...starting all 34 games, she scored double-figure 29 times and recorded eight double-doubles...she was second on the team in scoring (16.6), rebounding (7.3) and assists (95)...she led the team in steals (88)...she scored a career-high 38 points in 27 minutes against Florida in the SEC Tournament, just two points shy of the SEC Tournament record.

1997-98: She joined Holdsclaw as the second member of the Lady Vols to be honored as a Kodak All-American as a freshman...she celebrated her first SEC title with spots on the All-Tournament, All-SEC and All-Freshman Teams...she was selected as Freshman of the Year by the U.S. Basketball Writers Association, The Sporting News and the SEC coaches...she was named to the All-Final Four Team, as her team won the national championship...she scored double figures 36 times, grabbed double-digit rebounds nine times and recorded nine double-doubles...she scored a school freshman record 711 points and tallied a Tennessee freshman record 35 points against DePaul.

PERSONAL

Her nicknames are Mik, Mika or Catch...she earned a master's degree in sports studies at the University of Tennessee, completing commencement exercises, 5/6/05...she attended Duncanville High School in Duncanville, Texas...she considers her family as the only role models she'll ever need...while in the seventh grade, she decided to pursue a career in basketball...she is an avid poetry writer and lists her favorite author as E. Lynn Harris...she wears No. 24 because her father, Harvey, who played in the NBA, wore 42, her brother wore 21, which is half of 42 and her sister Tauja (who played at the University of Illinois) wore 12, which is opposite of 21 and half of 24...Tauja was a standout college player at Illinois and was drafted in the third round (#37 overall) by the Phoenix Mercury in the 2000 WNBA Draft...if she could play against any NBA player it would be Alonzo Mourning, because "I have always admired him. He has definitely shown the heart and determination of a true champion."

She has become a frequent nominee for 'best women's basketball player' during the ESPY Awards and, last winter, Catchings was one of five nominees for Cartoon Network's 'She's Got Game Award,' honoring five notable female athletes for 2013 Hall of Game Awards.

Off the court, Catchings is one of the country's most highlyregarded citizen-athletes...on April 26, 2014, Indy Parks and Recreation dedicated Tamika Catchings Court, in Thatcher Park on Indy's west side, in honor of her good works...in 2013, she served on a mentoring panel at the White House to honor Women's History Month, speaking with other female luminaries to a group of high school students...she was named by Secretary of State Hilary Rodham Clinton to serve on the U.S. Department of State's Council to Empower Women and Girls Through Sports...serving in that capacity with the State Department, she traveled to Bangkok, Thailand last March to engage girls and women in sports...in 2012-13 and 2013-14, she has been a National Ambassador for the Allstate WBCA Good Works Team, honoring college women's basketball stars who do good work in their communities...Catchings was the 2012 Honoree for the Pacers Foundation and Simon Youth Foundation Masquerade Gala and prior to the 2013 season, the Catch The Stars Foundation was honored by the Indianapolis City-County Council...in 2012 alone, she was a spokesperson for Indy's Super Cure, a community initiative of the 2012 Indianapolis Super Bowl Host Committee to aid in research and donation of healthy breast tissue; she was named an NBA/WNBA ambassador for Sanofi's "Dribble to Stop Diabetes" campaign; she was named to serve on the board of trustees of the Women's Sports Foundation; and appeared with First Lady Michelle Obama in Des Moines, Iowa, as part of Obama's "Let's Move Tour," geared toward solving the problem of childhood obesity....in 2011, she was voted a Top 5 Finalist for the United Nations NGO Positive Peace Award and one of ten "Dream Team for Public Service" finalists for the Jefferson Award for outstanding service by an athlete...she earned honorable recognition in January 2004 when President George W. Bush extended a personal invitation to the State of the Union Address at the U.S. Capitol, where she spent the evening with Laura Bush and other honored guests...she joined the Philadelphia Eagles' Donovan McNabb and the Atlanta Braves' John Smoltz as finalists for the 2006 Wooden Citizenship Cup which is presented annually to college and professional athletes for exhibiting outstanding community service...in October 2007, she was honored alongside former Indianapolis Colts Head Coach Tony Dungy as a recipient of the Major Taylor Award, which annually recognizes top African-American coaches, athletes and administrators for outstanding community service...she was the 2008 female recipient of the Rotary Club of Tulsa Henry P. Iba Citizen-Athlete Award...she was the 2009 recipient of the Rev. Charles Williams Award, presented in honor of individuals who have distinguished themselves through direct service to youth in the Indianapolis community.

Born with a hearing disability, she wore a hearing aid as a young girl...in 2000, she was honored with the Reynolds Society Achievement Award by the world-famous Massachusetts Eye and Ear Infirmary in Boston...that annual award is given to an individual who has overcome hearing, vision or voice loss and who has distinguished themselves and provided inspiration to others.

Catchings launched the Catch the Stars Foundation, Inc. in Spring 2004 to assist disadvantaged youth in helping to achieve their dreams... Catchings felt compelled to start the foundation because she understands that the youth of today are the stars of tomorrow and the lack of support for our youth results in many never reaching their full potential...the Catch the Stars Foundation empowers youth to achieve their dreams by providing goal setting programs that promote fitness, literacy and youth development...programs are targeted to youth throughout Indianapolis, with a specific emphasis on supporting and assisting under-served and low to moderate income communities...a public reception was held to unveil the foundation at the NCAA Hall of Champions, 3/11/05...in February 2011, the Foundation announced a partnership with the University of Tennessee School of Education, Health and Human Services to assist at-risk high school students in Knoxville, Tenn....Catchings and the Foundation conducts fitness clinics and basketball camps at numerous locations nationally...fitness clinics are conducted in November each year with canned food items being the only cost of admission...those canned food items are annually donated to Gleaners Food Bank of Indiana, prior to Thanksgiving...Catchings has also been an annual participant and sponsor of the Indiana Pacers' annual Thanksgiving dinner to feed the area's homeless and less fortunate...current programs for her foundation include a college scholarship program for Indianapolis high school scholar-athletes; the Catch the Stars Youth Holiday Basketball Camp; Catch on to Fitness Clinics; Catchings Corner (donated Fever game tickets) and S.T.A.R.S. (Sisters Teaching and Reaching Sisters)...for more information, contact catchthestars24@aol.com or visit websites at www.catchin24.com or www.catchthestars.org.

CAREER TRANSACTIONS

(1) Drafted by the Indiana Fever with the 3rd overall pick, first round, in the 2001 WNBA Draft, 4/20/01.

CATCHINGS' STATISTICS REGULAR SEASON

YR/TEAM	G-GS	MIN	FGM-A	PCT	3FGM-A	PCT	FTM-A	PCT	OR	DR	TR	AVG	AST	PF-DQ	ST	то	BKS	PTS	AVG
2001 IND	did n	ot play,	injured list																
2002 IND	32-32	1167	184-439	.419	76-193	.394	150-184	.815	92	184	276	8.6	118	105-2	94	82	43	594	18.6
2003 IND	34-34	1210	221-512	.432	74-191	.387	155-183	.847	82	190	272	8.0	114	122-2	72	102	35	671	19.7
2004 IND	34-33	1149	180-468	.385	56-167	.335	152-178	.854	79	170	249	7.3	115	90-2	67	77	38	568	16.7
2005 IND	34-34	1174	157-410	.383	35-123	.285	152-193	.788	69	195	264	7.8	143	96-1	90	91	16	501	14.7
2006 IND	32-32	1071	162-398	.407	32-107	.299	165-204	.809	68	172	240	7.5	119	90-0	94	79	35	521	16.3
2007 IND	21-21	678	108-259	.417	23-74	.311	109-133	.820	54	135	189	9.0	98	64-0	66	62	22	348	16.6
2008 IND	25-17	694	101-258	.391	38-88	.432	92-115	.800	48	109	157	6.3	83	74-1	49	61	11	332	13.3
2009 IND	34-34	1083	157-407	.386	40-122	.328	158-181	.873	86	159	245	7.2	107	92-0	99	88	18	512	15.1
2010 IND	34-34	1068	207-428	.484	47-105	.448	157-185	.849	57	185	242	7.1	135	93-3	77	93	30	618	18.2
2011 IND	33-33	1040	168-384	.438	32-92	.348	143-162	.883	63	170	233	7.1	115	69-0	67	73	30	511	15.5
2012 IND	34-34	1036	200-463	.432	50-132	.379	140-162	.864	62	196	258	7.6	107	84-0	70	59	29	590	17.4
2013 IND	30-30	942	179-452	.396	36-112	.321	136-158	.861	45	168	213	7.1	71	74-0	85	51	31	530	17.7
WNBA (13)	377-368	12298	2024-4878	.415	539-1506	.358	1709-2038	.839	805	2033	2838	7.5	1325	1053-11	930	918	338	6296	16.7
PLAYOF	FS																		
YR/TEAM	G-GS	MIN	FGM-A	PCT	3FGM-A	PCT	FTM-A	PCT	OR	DR	TR	AVG	AST	PF-DQ	ST	TO	BKS	PTS	AVG
2002 IND	3-3	103	22-45	.489	8-21	.381	9-11	.818	12	20	32	10.7	7	7-0	4	11	1	61	20.3
2005 IND	4-4	146	21-59	.356	5-12	.417	22-28	.786	13	24	37	9.3	9	13-1	8	11	1	69	17.3
2006 IND	2-2	62	10-31	.323	4-8	.500	4-6	.667	2	10	12	6.0	7	8-0	2	6	1	28	14.0
2007 IND	6-6	196	27-73	.370	5-19	.263	36-41	.878	12	54	66	11.0	19	15-0	13	10	3	95	15.8
2008 IND	3-3	113	15-34	.441	3-11	.273	28-30	.933	3	20	23	7.7	18	12-0	3	11	2	61	20.3
2009 IND	10-10	357	56-122	.459	9-36	.250	51-60	.850	24	80	104	10.4	54	34-1	33	34	14	172	17.2
2010 IND	3-3	107	19-46	.413	5-14	.357	13-16	.813	5	21	26	8.7	9	7-0	9	3	2	56	18.7
2011 IND	6-5	190	19-57	.333	4-15	.267	18-23	.783	19	31	50	8.3	14	17-0	13	15	3	60	10.0
2012 IND	10-10	354	56-149	.376	17-52	.327	61-68	.897	18	67	85	8.5	31	29-0	23	27	18	190	19.0
2013 IND	4-4	116	18-46	.391	2-10	.200	16-22	.727	6	25	31	7.8	9	10-0	6	11	1	54	13.5
WNBA (10)	51-50	1744	267-667	.400	65-203	.320	267-315	.848	112	354	466	9.1	178	152-2	114	137	48	866	17.0

CATCHINGS' CAREER HIGHS

Regular Season
MIN:45, at CON, 20T, 6/26/03
at WAS, 2от, 6/18/05
FGM: 13, vs. ORL, 8/7/02
FGA:24, at HOU, 7/31/04
3-Pt FGM:6, vs. CON, 6/8/12
at NY, 8/17/10
at ORL, ot. 7/3/02
3-Pt FGA:12, at WAS, 8/6/02
FTM:17, vs. NY, 8/13/11
FTA:19, vs. NY, 8/13/11
OR:10, vs. CHA, 8/20/05
DR:13, at WAS, 20T, 6/18/05
vs. DET, ot, 6/15/05
TR:16, at CON, 20T, 6/26/03
vs. DET, 6/29/06
vs. CHA, 8/20/05
AST: 11, vs. CHI, 7/8/07
ST:9, vs. MIN, 7/26/02
BKS:5, vs. CHA, 6/18/06
PTS:32, vs. NY, 8/13/11
vs. NY, 6/8/02
vs. ORL, 8/7/02
at NY, 8/22/03
al INT. 0/22/US

Playoffs	
MIN:	46:40, at CON, 30T, 8/23/07
FGM:	11, vs. PHO, 10/7/09
	vs. NY, 8/16/02
FGA:	20, at MIN, 10/14/12
3-pt FGM:	4, vs. NY, 8/16/02
3-pt FGA:	10, at MIN, 10/14/12
FTM:	16, vs. CON, ot, 8/27/07
FTA:	17, vs. CON, ot, 8/27/07
OR:	6, at ATL, 9/25/11
	at DET, 9/23/09
	at NY, 8/18/02
	vs. NY, 9/1/05
DR:	18, at CON, 30T, 8/23/07
TR:	20, at CON, 30T, 8/23/07
AST:	11, at PHO, 10/1/09
ST:	6, vs. DET, 9/25/09
	4, vs. ATL, 10/2/12
	at MIN, 10/14/12
	vs. WAS, ot, 9/19/09
PTS:	30, vs. CON, ot, 8/27/07



With an MVP performance in the WNBA Finals, Tamika Catchings finally captured the elusive WNBA title she had sought during 12 pro seasons. The league's MVP in 2011 and a five-time WNBA Defensive Player of the Year, Catchings has risen among the most elite players in women's basketball history. What's more, her star shines just as bright off the court as founder of the Catch The Stars Foundation. She already is the league's all-time leader in steals and free throws, with her sights set on more statistical milestones in 2014.

#13 KARIMA CHRISTMAS



Position: Guard-Forward

WNBA Years: 3 Height: 6-0 Weight: 180

Born: September 11, 1989 in

Long Beach, Calif.

High School: J. Frank Dobie in

Houston, Texas

College: Duke '11

Drafted: By Washington, second round, 2011 WNBA Draft (23rd

overall)

Acquired: From Tulsa, 7/2/12, in

exchange for Roneeka Hodges

Twitter: @RimaC13

A trade acquisition by the Fever midway through the 2012 championship season...Christmas is a versatile combo player who can play the guard and forward positions...she had a breakout season in 2013, starting in 28 games and ranking as one of the WNBA's most improved scorers, raising her scoring average by 5.4 points from 2012...after wearing No. 11 the past two seasons with the Fever, she reclaims No. 13 which she wore prior to playing in Indiana.

PRO-WNBA

2013: Appearing in all 34 games for the Fever, Christmas averaged career highs of 8.6 points and 4.1 rebounds during her first full season in Indiana...she scored a career-high 21 points in an overtime loss at Connecticut to close the regular season...she ranked among the WNBA's most improved scorers (+5.4 ppg) from 2012, scoring in double figures in seven straight games...Karima more than doubled her combined minutes from her first two pro seasons...she saw at least 20 minutes in 29 of 34 games...she nearly matched or eclipsed her WNBA totals in points, FG% and 3FG%, rebounds, assists, steals and blocks...she posted the first double-double of her career with 16 points and 10 rebounds at Atlanta, 6/25, both of which were then career highs...Christmas scored nine points with two rebounds, adding four steals and two assists in her first start with the Fever at Washington, 6/16, which was the longest single-game playing stint (34 minutes) of her career.

2012: Christmas played in 16 games for the Fever after being acquired in a trade with Tulsa, 7/2...she averaged 2.9 points and 2.3 rebounds per game...she scored in double figures for the first time in a Fever jersey when she scored 10 points and added a career-high seven rebounds, three steals and one blocked shot against her former team, Tulsa, 9/23...she had just six turnovers in 15 games with the Fever and led the WNBA with a steals-to-turnover ratio of 2.25-to-1 (27:12).

2011: Her rookie campaign was split between Washington and Tulsa...appearing first in 14 games with the Mystics, she averaged 10.1 minutes, 3.4 points and 1.2 rebounds per game...her career scoring high of 13 points came against Indiana, 6/21...after being waived by Washington, she signed with Tulsa, 7/22...she appeared in 17 games for the Shock, averaging 9.9 minutes, 3.2 points and 1.2 rebounds a game...she had her best game with the Shock against the Phoenix Mercury, 9/8, when she recorded 12 points and four rebounds.

PLAYOFFS

2013: While starting in all four playoff games, Christmas led the team in points (15.8) and assists (2.5) per game...she had a playoff career high of 16 points at Chicago, 9/20, nailing both of her three-point attempts and finishing with nine rebounds...she finished with 15 points, six rebounds and four assists in a loss at Atlanta, 9/2.

2012: In her first playoff appearance, Christmas played in three the four WNBA Finals games, averaging 3.0 points and 2.7 rebounds...in Game 4 of the Finals against Minnesota, 10/21, she finished with seven points, five rebounds and one blocked shot.

PRO-OVERSEAS

2013-14: Christmas helped Maccabi Ramat Hen to the semifinals of the Israeli League by averaging 19.9 points and 12.0 rebounds over 25 games...she posted season highs of 31 points and 21 rebounds during the season, leading the circuit in rebounds and finishing fourth in scoring.

2012-13: Christmas played in 20 games for Maccabi Ramat Hen in Israel, averaging 15.7 points and 9.7 rebounds per game...she was fourth in the league in rebounding.

2011-12: She played 18 games for Bnot Hasharon in Israel, where she averaged 20.0 points and 10.3 boards per contest...she was fifth in the league in scoring.

COLLEGE

After hitting zero three-pointers as a freshman, Christmas national 56 treys over her final three years...she became the 27th player in Duke history to scored over 1,000 points in her career (1,052)...she averaged 4.7 rebounds per contest in her four years and tallied 204 steals and 160 assists...she played in 134 games, while making 55 starts, helping Duke to back-to-back ACC regular season and tournament titles...Christmas was a part of 114 wins over her four years at Duke and finished her career ranked 10th in school history in steals.

2010-11: Christmas was selected to the Philadelphia Regional All-Tournament Team and to the All-ACC Tournament First Team...she played in 36 games with 35 starts, averaging 9.5 points per game and pulling down 6.3 rebounds, 1.7 assists and 1.6 steals...she scored double-digits in 16 games including four games with 20 points or more...Christmas scored a season-high 23 points in a 70-63 win over 10th-ranked DePaul in the NCAA Tournament regional semifinal, including hitting 7-of-16 in field goals and 9-of-14 free throws...she registered four double-doubles on the year and hit a career-high 10-of-13 free throws against Temple...she went over 1,000 career points in the ACC Championship game against 19th-ranked North Carolina.

#11 KARIMA CHRISTMAS

2009-10: As a junior, Christmas started 18-of-36 contests on the season, averaging 9.6 points, 5.3 rebounds, 1.5 assists and 2.2 steals with a field goal percentage of 43.1...she reached double-figure scoring in 18 contests...she was a Memphis Regional All-Tournament Team honoree and also was selected to the All-ACC Tournament first team...she scored a career-high 25 points, including four treys, in a win over Maryland...she posted her second double-double of the season against Baylor in the NCAA Tournament with 10 points and 12 rebounds...she started three straight games during the ACC Tournament, averaging 13.0 points, 3.7 rebounds and 3.3 steals...she grabbed a career-high 14 rebounds against Temple.

2008-09: As a sophomore, she earned a starting spot in two of the 33 contests and averaged 7.5 points, 4.2 rebounds, 1.0 assists and 1.4 steals...she hit 49.4 percent from the field, posting a season scoring high against Miami collecting 21 points, six steals, and hitting three three-pointers...she pulled down 13 rebounds versus Michigan State in the NCAA Tournament...she notched 14 points, nine rebounds and two steals against third-ranked Stanford off the bench...she hit 17-of-37 from 3-point land for a 45.9 percentage, which ranked fifth all-time on Duke's season charts.

2007-08: Coming off the bench in 30 games, Christmas averaged 4.1 points and 2.6 rebounds...she reached double-figure scoring on two occasions against Penn State and N.C. Central, and pulled down a season-high seven boards against Virginia Tech...she hit 52.1 percent of her field goals.

PERSONAL

Karima Brittany Christmas was born September 11, 1989 in Long Beach, Calif...she is the daughter of Byron and Jennita Christmas, and has one brother, David, and three sisters, Shelly, Krishma and Kristy...her AAU coaches, Fred and Lola Reed were like second parents...has a god-brother, Fred Reed, Jr....she majored in sociology at Duke...Christmas was a four-year letterwinner at J. Frank Dobie H.S. under Head Coach Doug Gibson, where she was a 2007 Parade Magazine fourth team All-America...she played in the WBCA H.S. All-America game and scored four points while pulling down five rebounds...she was a three-time All-District selection and TABC All-Region honoree...received two-time All-District 23-5A honors and was MVP of her H.S. squad in 2005 and 2007...as a senior, she averaged 18.7 points, 9.6 rebounds, 4.1 steals and 3.2 assists while leading her squad to a 32-7 record...she was a three-time Street & Smith's Honorable Mention All-America...in final recruiting rankings, Christmas was listed 13th by the All-Star Girls Report, 21st by BBALLX.com, 31st by Hoopgurlz and 38th by Blue Star Report ...sidelined with an injury during her junior campaign, she averaged 10.8 points, 4.7 rebounds, 2.8 assists and 4.3 steals in eight contests...as a sophomore, she averaged 13.3 points, 7.4 rebounds, 3.0 steals and 2.7 assists and earned District MVP honors...she posted averages of 9.8 points, 5.4 rebounds. 1.9 steals and 1.7 assists as a freshman...she was a member of the CY Fair Elite AAU team that placed fifth nationally and was knocked out of the tournament by Duke teammate Jasmine Thomas' team...she was also a fouryear letterwinner in track & field, finishing third in the regional qualifier for the triple jump as a senior...she was the district champion in the triple jump...she lettered in volleyball as a freshman and sophomore and was a member of the Superintendent's Student Council.

CAREER TRANSACTIONS

(1) Drafted by the Washington Mystics with the 23rd overall pick, second round, in the 2011 WNBA Draft, 4/11/11. (2) Waived by Washington, signed as a free agent by the Tulsa Shock, 7/22/11. (3) Traded to Indiana, in exchange for Roneeka Hodges,

CHRISTMAS' STATISTICS **REGULAR SEASON**

YR/TEAM	G-GS	MIN	FGM-A	PCT	3FGM-A	PCT	FTM-A	PCT	OR	DR	TR	AVG	AST	PF-DQ	ST	TO	BKS	PTS	AVG
2011 WAS-	TUL31-0	308	30-88	.341	9-40	.225	32-43	.744	20	17	37	1.2	7	35-0	14	25	4	101	3.3
2012 TUL	14-6	161	14-42	.333	5-16	.313	17-23	.739	15	12	27	1.9	3	22-0	14	6	4	50	3.6
2012 IND	16-0	174	16-51	.314	7-22	.318	7-14	.500	13	23	36	2.3	13	11-0	13	8	4	46	2.9
2013 IND	34-28	913	101-271	.273	30-100	.300	60-74	.811	64	77	141	4.1	37	81-1	63	42	11	292	8.6
WNBA (3)	95-34	1557	161-452	.356	51-178	.287	116-154	.753	112	129	241	2.5	60	149-1	104	81	23	489	5.1

PLAYOFFS

YR/TEAM	G-GS	MIN	FGM-A	PCT	3FGM-A	PCT	FTM-A	PCT	OR	DR	TR	AVG	AST	PF-DQ	ST	TO	BKS	PTS	AVG
2012 IND	3-0	32	2-8	.250	1-6	.167	4-4	1.000	3	5	8	2.7	1	5-0	1	2	1	9	3.0
2013 IND	4-4	123	18-45	.400	2-7	.286	5-8	.625	12	12	24	6.0	9	15-0	4	14	2	43	10.8
WNRA (2)	7-4	163	20-53	377	3-13	231	9-12	750	15	17	32	46	10	20-0	5	16	3	52	7.4

2 at SEA 0/17/12

ACT.

CHRISTMAS' CAREER HIGHS

ON, ot, 9/15/13
ON, ot, 9/15/13
ON, ot, 9/15/13
s. TUL, 6/28/13
vs. CHI, 9/1/12
at SEA, 8/17/13
at ATL, 6/25/13
at ATL, 6/25/13
s. CON, 6/12/13
at CON, 8/1/13
t WAS, 7/21/13
at ATL, 6/25/13
at ATL, 6/25/13

AS1:	3, at SEA, 8/17/13
	vs. CON, 7/6/13
	vs. TUL, 9/23/12
	at CON. 9/19/12
ST:	4, at CHI, 8/6/13
	vs. CHI, 8/3/13
	at WAS, 6/16/13
	vs. CON, 6/12/13
	vs. SEA. 9/12/12
BKS:	
	21, at CON, ot, 9/15/13
Playoffs	
MIN:	35:09. at ATL. 9/26/13

BKS:	3, vs. CON, 9/7/13
PTS:	21, at CON, ot, 9/15/13
Playoffs	
MIN:	35:09, at ATL, 9/26/13
FGM:	

FGA:	16, at ATL, 9/26/13
3-pt FGM:	2, at CHI, 9/20/13
	3, vs. MIN, 10/21/12
	4, vs. MIN, 10/21/12
FTA:	4, vs. MIN, 10/21/12
OR:	5, at CHI, 9/20/13
DR:	4, at CHI, 9/20/13
TR:	9, at CHI, 9/20/13
AST:	4, at ATL, 9/26/13
ST:	1, five times
(most	recent vs. ATL, 9/29/13)
BKS:	
	vs. CHI, 9/22/13
	vs. MIN, 10/21/12
PTS:	16, at CHI, 9/20/13

#5 LAYSHIA CLARENDON



Position: Guard WNBA Years: 1 Height: 5-9 Weight: 140

Born: May 2, 1991 in San

Bernardino, Calif.

High School: Cajon (San Bernardino, Calif.)

College: California '13

Drafted: By Indiana, first round, 2013 WNBA Draft (9th overall)

Twitter: LayshiaC

Indiana's top draft pick in 2013 is a slashing perimeter scorer and lock-down defender who exhibited leadership skills in limited play as a rookie.

PRO-WNBA

2013: Clarendon played in 30 games, starting in four as a rookie...she was one of five double-figure scorers at Connecticut, 9/15, finishing with 10 points, five rebounds, and four assists to close the regular season...she recorded career highs of six assists and five rebounds to go along with two points, in a playoff-clinching win against Connecticut, 9/7...she played one of her best games at Minnesota, 8/24, where she posted a career-high 11 points on 5-of-9 shooting and tallied four assists...Clarendon missed the Fever opener due to college graduation and four games due to injury...she recorded her first start and points at New York, 6/5, tallying six points, two rebounds and a steal in over 37 minutes of play.

PLAYOFFS

2013: Clarendon came off the bench to average six points and two assists per game...she finished with nine points on 4-of-7 shooting in a win against Chicago, 9/22.

PRO-OVERSEAS

2013-14: Clarendon played 12 games with USK Praha in the Czech Republic...she averaged 7.2 points and 2.3 assists during 18.4 minutes of play per game.

COLLEGE

Clarendon finished as the fourth-leading scorer in school history, boasting 1.820 points through four seasons.

2012-13: Leading Cal to its first Final Four in school history, Clarendon's golden Mohawk shone brightly on and off the court as a senior...a starter in all 36 games, she led the Golden Bears with 16.4 points and 4.0 rebounds per game...she averaged 17.6 points in conference play...she was second on the club in 3-pointers (41), assists (101) and steals (62)...she was an honorable mention All-America selection by the AP and WBCA, and a candidate for the Naismith Award, Wade Trophy and the State Farm Senior CLASS Award...Clarendon was an All-Pac-12 first team selection and the Pac-12 women's basketball scholar-athlete of the year, boasting a 3.47 cumulative GPA...her stellar NCAA Tourney run included 27 points vs. South Florida and 25 vs. Georgia to seal a Final Four berth...she was the Spokane Region

Most Outstanding Player...she was Cal's leading scorer in 4 of 5 NCAA Tournament games, including 17 points in a national semifinal loss to Louisville...she helped the Bears to their first 30-win season and snapped Stanford's 81-game conf. streak.

2011-12: Clarendon was a WBCA All-Region honoree, a WBCA honorable mention All-American and an All-Pac-12 selection...she was named to the Pac-12 All-Tournament Team and earned second team Pac-12 All-Academic Team honors...she led the team in scoring with a 12.8 scoring average...she became a member of Call's 1,000 point club when she hit a jumper twenty seconds into the Stanford game...she scored 27 points, hitting five three-pointers at Oregon...she scored 20 points with three steals in the Pac-12 tournament championship game against Stanford.

2010-11: Clarendon was All-Pac-10 honorable mention and Pac-10 All-Academic honorable mention...she led the team in sessis (119) and averaged 13.2 points per game....she began the season scoring in double-digits in nine of the first ten games...she was named the MVP of the Colliers International Classic.

2009-10: Clarendon earned honorable mention for the Pac-10 All-Freshman Team while starting 28 games...she averaged 8.9 points per game, and led the team in free throw percentage (78.7)...she was second on the team in assists (84)...she hit a game-winning shot against Saint Mary's in the first double-digit scoring effort of her career...her first career start came against Doston College, posting her first double-double with 20 points and 11 boards...she scored 29 points in the WNIT opener against UC Davis, also dishing six assists in the game.

INTERNATIONAL

2009: Clarendon was a reserve on the USA U19 FIBA World Championships team in Bangkok, Thailand, behind notable guards Skylar Diggins and Samantha Prahalis...she played in 8 of 9 games while the USA finished 8-1 with a gold medal win over Spain...Clarendon shot 16-of-30 from the floor while finishing with averages of 4.5 points and 1.5 rebounds per game.

PERSONAL

Layshia Renee Clarendon was born May 2, 1991 in San Bernardino, Calif....she is the daughter of Sharon and Curtis Clarendon, with a sister, Jasmine, who graduated from Pepperdine University...she has a Jack Russell Terrier named Bruschi and enjoys reading, drawing and arts & crafts...she was an American Studies major at Cal...Clarendon prepped at Cajon High School where

#5 LAYSHIA CLARENDON

was a 2009 WBCA All-American and fourth-team Parade Magazine All-American...she was the 2009 California Ms. Basketball Girls State Player of the Year and the CIF Division I Player of the Year...she was the 2008 CallHiSports.com State Junior of the Year and Division 2A co-player of the year...her Cajon High team won the CIF title in 2009...she finished her career at Cajon High as the school's all-time leader in points (2,875) and

assists (944), ending her prep career as the 15th-leading girl's scorer in state history...she scored a school-record 51 points in a game...she also played volleyball and ran track for three years.

CAREER TRANSACTIONS

(1) Drafted by the Indiana Fever with the 9th overall pick, first round, in the 2013 WNBA Draft, 4/15/13.

CLARENDON'S STATISTICS REGULAR SEASON

YR/TEAM	G-GS	MIN	FGM-A	PCT	3FGM-A	PCT	FTM-A	PCT	OR	DR	TR	AVG	AST	PF-DQ	ST	TO	BKS	PTS	AVG
2013 IND	30-4	582	55-166	.331	7-27	.259	9-22	.409	18	36	54	1.8	55	66-1	16	40	1	126	4.2

PLAYOFFS

YR/TEAM	G-GS	MIN	FGM-A	PCT	3FGM-A	PCT	FTM-A	PCT	OR	DR	TR	AVG	AST	PF-DQ	ST	TO	BKS	PTS	AVG
2013 IND	4-0	61	10-21	.476	3-5	.600	1-4	.250	0	2	2	0.5	8	6-0	2	6	0	24	6.0

CLARENDON'S CAREER HIGHS

Regular 9	Season
MIN:	.39:05, at CON, от, 9/15/13
FGM:	5, at CON, ot, 9/15/13
	at MIN, 8/24/13
	12, at CON, от, 9/15/13
	at ATL, ot, 9/4/13
	vs. PHO, 6/8/13
	2, at NY, 7/13/13
	2, at ATL, or, 9/4/13
	at MIN, 8/24/13
	at SEA, 8/17/13
	at NY, 7/13/13
	3, vs. CHI, 6/22/13
FTA:	4, vs. CHI, 6/22/13
OR:	4, at CON, от, 9/15/13
DR:	5, vs. CON, 9/7/13
	5, at CON, ot, 9/15/13
	vs. CON, 9/7/13
	at SEA, 8/17/13
	6, vs. CON, 9/7/13
	2, at WAS, 7/21/13
	vs. WAS, 7/19/13
	0
	11, at MIN, 8/24/13

Playoffs	
MIN:	17:04, vs. CHI, 9/22/13
FGM:	4, vs. CHI, 9/22/13
FGA:	
3-pt FGM:	1, vs. ATL, 9/29/13
	vs. CHI, 9/22/13
	at CHI, 9/20/13
	2, vs. ATL, 9/29/13
	1, at ATL, 9/26/13
	2, vs. ATL, 9/29/13
	at ATL, 9/26/13
	0
DR:	
	vs. CHI, 9/22/13
	vs. CHI, 9/22/13
	4, at ATL, 9/26/13
	vs. CHI, 9/22/13
	0
	9, vs. CHI, 9/22/13

#25 MARISSA COLEMAN



Position: Guard-Forward

WNBA Years: 5 Height: 6-1 Weight: 160

Born: January 4, 1987 in

Portland, Ore.

High School: St. John's College

(District of Columbia)

College: Maryland '09

Drafted: By Washington, first round, 2009 WNBA Draft (2nd

overall)

Acquired: Signed as a free agent,

3/29/14

Twitter: @MarissaC 25

A five-year WNBA veteran and the second overall pick in the 2009 WNBA Draft, Marissa Coleman begins her first season with the Indiana Fever...she spent her first five WNBA seasons with Washington and Los Angeles...Coleman is a versatile combo guard who can score, defend, push tempo and shoot the 3-pointer...she led Maryland to a national championship in 2006 and is expected to bolster the Indiana backcourt with size, strength and versatility...she has played in all 34 regular season games during each of the past four seasons.

PRO - WNBA

2013: Coleman made three starts in 34 games with the Sparks, posting averages of 4.6 points and 2.9 rebounds in a star-studded lineup limiting her to 17.5 minutes per contest...she had a season-high 17 points at Tulsa, 8/2.

2012: Coleman played in all 34 games, starting in two for Los Angeles...she averaged 3.1 points, 2.6 rebounds and 1.1 assists per game...she had a season-high four assists and four steals at Atlanta. 6/15...she shot 90 percent from the foul line (18-of-20).

2011: Eighth in the WNBA in three-point field goal attempts (144) and 10th in the league in 3-point makes (53), Coleman started 28 games with Washington...she averaged 8.6 points and 4.8 rebounds per game...she scored a career high 21 points against Atlanta, 7/20, connecting on eight shots from the field, which was a career high...she posted her first double-double of the season against Tulsa, 6/26, contributing 13 points and grabbing a careerhigh 12 rebounds.

2010: Coleman appeared in all 34 games for Washington...she earned the first start of her career against the Connecticut Sun, 5/30, where she played 30 minutes, scored seven points, grabbed four rebounds, dished two assists, and had one steal...she posted her first career double-double against Tulsa, 8/1, scoring a season-high 14 points and tying a career-high with 10 rebounds...she ranked ninth in the league in 3-point field-goal percentage (.402).

2009: Coleman saw action in 28 games during her rookie year with the Mystics...she suffered an ankle injury which sidelined her for six games...she posted a season-high 16 points in the regular season opener against the Connecticut Sun, 6/6, including a season-high four 3-pointers...she averaged 18.8 minutes and 6.1 points per game.

PLAYOFFS

In four playoff seasons, Coleman has appeared in 11 games with no starts...she averages 6.0 points, 2.3 rebounds and 1.0 steals.

2013: Coleman appeared in three playoff games, totaling 10 points and four rebounds for the Sparks.

2012: In four games with L.A., she scored eight points with three rebounds.

2010: Coleman's best playoff campaign including a 13.5-point average in two games of the East Semifinals against Atlanta.

2009: She averaged 10.5 points in two games of the East Semis against Indiana...one of her best playoff games was on her college home court at Comcast Center, where she tallied 16 points, eight rebounds, two steals and four blocks against the Fever.

PRO - OVERSEAS

2013-14: Coleman helped the KB Stars, in South Korea, advance to the semifinals of the league tournament, averaging 6.0 points and 3.4 rebounds per game in 36 games.

2012-13: She signed in February with Cercle Jean Mace Bourges in France, appearing in 12 games while averaging 9.1 points and 5.3 rebounds per game.

2011-12: She split time between Perfumerias Avenida in Spain and Lyon in France...with Lyon, she averaged 10.5 points in eight games.

2010-11: She signed in January with Hungary's MKB Euroleasing Sopron, playing in 10 Hungarian games and five EuroLeague contests. She averaged 11.0 points in EuroLeague and 10.6 points in the domestic league.

2009-10: Her first overseas venture was with Familia Schio in Italy where she averaged 5.4 points in 11 EuroLeague contests and 8.0 points in a dozen Italian games.

INTERNATIONAL

A member of the gold-medal 2007 U.S. Pan American team, Coleman played in all five games of the tournament, averaging 9.4 points and 4.2 rebounds per game...she shot 57.7 percent from the field and 46.2 percent from 3-point range...she won a gold medal at the 2005 FIBA U19 World Championship in Tunis, Tunisia, in her second stint with the USA U19 Basketball team, averaging 8.8 points and 4.4 rebounds...the U19 squad was named USA Basketball 2005 Team of the Year...she also helped the USA win a gold medal at the International Sports Invitational in San Diego, Calif....she was a member of the 2004 USA U19 team that captured a gold medal at the Junior World Championship cualifying tournament in Mayaguez, Puerto Rico, helping the United States to a berth into the 2005 FIBA World Championship.

COLLEGE

Coleman capped a decorated college career as the first player in ACC history to record over 2,000 points, 1,000 rebounds, 400 ascists, 200 steals and 100 blocked shots...she finished her career as the school's second leading scorer (2,205) and rebounder (1,139).

A No. 2 overall draft pick in 2009, Coleman's best WNBA season featured 8.6 points per game with Washington in 2011.

#25 MARISSA COLEMAN

2008-09: A first-team All-American, Coleman was named the most valuable player of the ACC Tournament and an All-ACC first team selection while leading the Terrapins to their first ACC title since 1989...she averaged 18.1 points and 8.6 rebounds.

2007-08: Coleman earned AP honorable mention All-America honors for the second year in a row and second team All-American mention by Sports Illustrated...she became the fourth Terrapin ever to receive all-conference nods in each of her first three seasons...she was twice named the ACC Player of the Week, the second time following a career-high and Comcast Center-record six 3-pointers in the Terrapin Classic...she led the team in scoring nine times, reaching double digits 32 times, including 10 20-point games and two 30-point performances.

2006-07: As a sophomore, she was a second-team All-ACC pick a second year-in-a-row...she became the first Terrapin and the 11th player in ACC history to record a triple-double, tallying 15 points, 14 boards and 10 assists against UC Santa Barbara on Dec. 2, 2006...she was named the MVP of the Terrapin Classic... prior to the season, ESPN.com tabbed has as the No. 2 wing player in the country.

2005-06: Coleman earned billing as the ACC Rookie of the Year as Maryland captured the first NCAA title in program history...she led the ACC with a 47 percent 3-point shooting clip and tied the conference mark with 29 double-figure scoring games by a freshman...she was named second-team All-ACC...she had eight 20-point games including a 23-point showing in an overtime upset at No. 1-ranked North Carolina...she posted double-doubles in both games of the Final Four in Boston, grabbing 14 rebounds in each game...she scored 4 of Maryland's 8 points in overtime, knocked down a pair of free throws in the final 13 seconds and

grabbed the final rebound of the game to seal Maryland's national championship victory over ACC rival Duke.

PERSONAL

Marissa Coleman was born Jan. 4, 1987 in Portland, Ore., and is the daughter of Joni and Tony Coleman...she has a sister, Tonya, and a brother, Anthony...her favorite athlete is Peyton Manning...she chose Maryland over Duke, Connecticut, Tennessee and Florida...at St. John's College High School in the District of Columbia, she was a McDonald's and WBCA All-American, playing in both senior all-star games...she led all scorers with 19 points in the McDonald's game and was selected the East's MVP in the WBCA game...she also was a first team Parade All-American...Coleman was named first team All-USA by USA Today and was the Washington Post High School Player of the Year...she earned first team All-Met honors in her final two seasons...she was the 2004 and 2005 Washington D.C. Gatorade Player of the Year, leading the Cadets to a 59-9 record in her final two years...she led her squad to the Washington Catholic Athletic Conference title game every year, capturing the title in 2002 and 2004...she left the school with career records for points (2,057) and rebounds (1,750)...she averaged 21 points, 10 rebounds, three assists and two steals a game as a senior.

CAREER TRANSACTIONS

(1) Drafted by the Washington Mystics with the second pick, first round, in the 2009 WNBA Draft, 4/9/09. (2) Traded to Los Angeles, 2/1/12, in exchange for Noelle Quinn. (3) Signed as a free agent by Indiana, 3/29/14.

COLEMAN'S STATISTICS REGULAR SEASON

YR/TEAM	G-GS	MIN	FGM-A	PCT	3FGM-A	PCT	FTM-A	PCT	OR	DR	TR	AVG	AST	PF-DQ	ST	TO	BKS	PTS	AVG
2009 WAS	28-0	525	54-159	.340	29-80	.362	34-45	.756	22	54	76	2.7	22	44-0	20	34	9	171	6.1
2010 WAS	34-1	663	75-189	.397	41-102	.402	31-41	.756	25	87	112	3.3	50	67-1	29	42	12	222	6.5
2011 WAS	34-28	918	107-278	.385	53-144	.368	25-37	.676	46	118	164	4.8	47	80-1	24	54	14	292	8.6
2012 LA	34-2	548	37-116	.319	14-55	.255	18-20	.900	24	63	87	2.6	36	44-0	21	24	8	106	3.1
2013 LA	34-3	595	58-135	.430	20-50	.400	21-33	.636	32	68	100	2.9	34	43-0	24	31	5	157	4.6
WNBA (5)	164-34	3249	331-877	.377	157-431	.364	129-176	.733	149	390	539	3.3	189	278-2	118	185	48	948	5.8

PLAYOFFS

YR/TEAM	G-GS	MIN	FGM-A	PCT	3FGM-A	PCT	FTM-A	PCT	OR	DR	TR	AVG	AST	PF-DQ	ST	TO	BKS	PTS	AVG
2009 WAS	2-0	53	6-19	.316	4-8	.500	5-5	1.000	3	7	10	5.0	3	3-0	4	7	4	21	10.5
2010 WAS	2-0	50	8-20	.400	3-10	.300	8-10	.800	2	6	8	4.0	2	6-0	2	1	0	27	13.5
2012 LA	4-0	31	2-6	.333	2-6	.333	2-2	1.000	1	2	3	0.8	1	2-0	1	0	0	8	2.0
2013 LA	3-0	50	3-11	.273	0-4	.000	4-6	.667	1	3	4	1.3	3	1-0	4	5	1	10	3.3
WNBA (4)	11-0	185	19-56	.339	9-28	.321	19-23	.826	7	18	25	2.3	9	12-0	11	13	5	66	6.0

COLEMAN'S CAREER HIGHS

Regular Season

	•
MIN:	44, at LA, 7/17/11
FGM:	8, vs. ATL, 7/20/11
FGA:	. 14, vs. SA, 7/26/11
	vs. ATL, 7/20/11
	vs. TUL, 8/1/10
3-pt FGM:	5, vs. ATL, 7/20/11
3-pt FGA:	9, vs. TUL, 8/1/10
FTM:	5, vs. TUL, 8/1/10
	at SEA, 8/25/09
	vs. LA, 7/11/09
FTA:	8, vs. LA, 7/11/09
OR:	5, vs. TUL, 6/8/13
DR:	
(most red	cent vs. NY, 8/12/11)
TR:	12, vs. TUL, 6/26/11

AST:5, at ATL, 8/22/10
ST:4, four times
(most recent vs. SA, 6/15/13)
3KS:2, 10 times
(most recent vs. IND, 7/29/11)
PTS:21, vs. ATL, 7/20/11

Playoffs

IVIIIN	32, at ATL, 0/2//10
FGM:	5, vs. ATL, 8/25/10
	vs. IND, 9/17/09
FGA:	. 15, vs. IND, 9/17/09
3-pt FGM:	3, vs. IND, 9/17/09
3-pt FGA:	6, at ATL, 8/27/10
	vs. IND, 9/17/09

22 of ATL 0/27/10

F I M:	6, VS. ATL, 8/25/10
FTA:	7, vs. ATL, 8/25/10
OR:	2, vs. IND, 9/17/09
DR:	6, vs. IND, 9/17/09
TR:	8, vs. IND, 9/17/09
AST:	3, vs. PHO, 9/23/13
ST:	2, vs. PHO, 9/23/13
	at IND, 9/19/09
	vs. IND, 9/17/09
BKS:	4, vs. IND, 9/17/09
PTS:	18, vs. ATL, 8/25/10

Coleman's first foray into the WNBA Playoffs was a two-game series in the East Semifinals against Indiana, in 2009.

#33 NATASHA HOWARD



Position: Forward WNBA Years: R Height: 6-3 Weight: 169

Born: September 2, 1991 in

Toledo, Ohio

High School: Morrison R. Waite

(Toledo, Ohio)

College: Florida State '14 **Drafted:** By Indiana, first round, 2014 WNBA Draft (5th overall)

Twitter: @NHoward1033

Indiana's top draft pick in 2014, Natasha Howard is perhaps the most athletically gifted post player ever drafted by the Fever...she hopes to fill a power forward slot beside Tamika Catchings, Erlana Larkins and trade acquisition Lynetta Kizer.

COLLEGE

Once regarded as the highest-ranked recruit in FSU history, she went on to become the Seminoles' career double-double leader (41) and a starter for all but two games in her career...she finished as the school's all-time leading rebounder (1,047), second in all-time scoring (1,811) and third in career blocks (186).

2013-14: Howard was named a WBCA honorable mention All-American, AP All-American and a Senior CLASS Second Team All-American...she finished the year averaging 20.5 points, 9.3 rebounds, 2.3 blocks and 2.1 steals per game...she finished the season with 675 total points, which is the second-most in a season at FSU...she was the only ACC player to rank in the Top 10 in the conference in scoring, rebounding, field goal percentage, steal and blocked shots...she tallied five 30-point games, the most by a Seminole in a single-season...she scored a school record 40 points on 14-of-19 shooting, including 12-of-15 from the free throw line against Syracuse, 2/2/14...she became the first ACC player since 2008 to have a 20-20 performance as she registered 28 points and 22 rebounds against Duke, 1/2/14.

2012-13: Named to the first-team All-ACC list by league media and second-team all-conference by ACC coaches, Howard ranked third in the ACC in double-doubles (11)...she led FSU in rebounding (7.5) and blocks (1.5) for the second consecutive season...she reached double figures in scoring in 26 of 33 games, including a pair of 20-point contests...she recorded a season-high 18 rebounds to go along with 18 points and three blocks against Georgia Tech, 1/3/13.

2011-12: Howard captured third-team All-ACC honors while leading the conference in double-doubles (12)...she led the conference in rebounding (9.4) in ACC games...she was the only Seminole to start all 31 games...she averaged 12.2 points and a team-leading 9.1 rebounds per game, while shooting 48.7 percent from the field...she led the Seminoles in blocks (1.3) and steals

(1.5) per game, becoming the first Seminole to accomplish that feat since current assistant coach Brooke Wyckoff in 1998-99... she ripped down a then career-high 17 rebounds and scored 22 points versus Miami, 1/15/12...she scored a season-best 24 points against Akron, 12/10/11.

2010-11: Howard was named third team Freshman All-American by Full Court Press...she captured ACC All-Freshman honors...she ranked fourth on the team in scoring (10.6 ppg) and second in rebounding (6.6 rpg), 3-point percentage (368), steals (36) and blocks (22)...she started all 32 games and averaged 25.5 minutes per game...she erupted for 20 points on 8-of-10 shooting in her first college game, 11/12/10 against Alabama State...her season-best 21 points came against Arizona State at the Junkanoo Jam in Freeport, Bahamas, 11/27/10.

PERSONAL

Natasha Howard is the daughter of Latasha Howard...she majored in social science while attending Florida State...a role model is Oklahoma City Thunder star Kevin Durant...R&B and hiphop are her favorite forms of music...pasta is a favorite food...she was rated the No. 2 player overall in high school as part of the 2010 signing class by HoopGurlz as a senior at Morrison R. Waite High School in Toledo, Ohio...she was named 2010 Associated Press Ms. Basketball in Ohio...she was named a McDonald's All-American and captured co-MVP honors in the annual all-star game featuring the nation's top high school players...she led her high school to a state runner-up finish during her senior year, averaging 24.7 points, 11 rebounds and 2.6 assists per game...she was named a second team Division I All-State selection and first team Division I All-Northwest Ohio selection by the AP in 2008 and 2009...she was awarded Toledo Blade's Girls Player of the Year as a sophomore...Howard also ran track at Waite by competing in the 100m, 400m, and 800m.

CAREER TRANSACTIONS

(1) Drafted by the Indiana Fever with the 5th overall pick, first round, in the 2014 WNBA Draft, 4/14/14.

HOWARD'S COLLEGE STATISTICS AT FLORIDA STATE

YEAR	G-GS	MIN	FGM-A	PCT			FTM-A	PCT	OR	DR	TR	AVG	PF-DQ		TO	BKS		PTS	AVG
2010-11	32-32	815	134-291	.460	21-57	.368	50-91	.549	84	126	210	6.6	92-3	27	100	22	36	339	10.6
2011-12	31-31	935	154-316	.487	4-21	.190	67-109	.615	103	179	282	9.1	88-2	43	97	39	46	379	12.2
2012-13	33-31	886	157-323	.486	0-2	.000	104-170	.612	110	138	248	7.5	94-2	22	78	49	59	418	12.7
2013-14	33-33	1028	266-448	.594	0-0	.000	143-220	.650	122	185	307	9.3	102-3	18	90	76	68	675	20.5
CARFFR	129-127	1914	711-1378	516	25-80	313	364-590	.617	419	628	1047	81	376-10	110	365	186	209	1811	14.0

#20 BRIANN JANUARY



Position: Guard WNBA Years: 5 Height: 5-8 Weight: 144

Born: January 11, 1987 in Spokane, Washington

High School: Lewis and Clark (Spokane, Washington)

College: Arizona State '09 Drafted: By Indiana, first round, 2009 WNBA Draft (6th overall)

Twitter: @BriannJanuary

Indiana's sixth-year point guard has taken a firm hold of her leadership position as the Fever point guard...after a sterling rookie performance in the 2009 WNBA Finals and a star role in the Fever's 2012 WNBA championship, she has asserted herself as a fixture in the Indiana lineup...January's defense, in particular, has become a trademark, evidenced by back-to-back WNBA All-Defensive Team honors in 2012 and 2013...her "D" was identified as a significant factor in the Fever's four-game win over the Lynx in the 2012 championship series...she enters 2013 with career averages of 8.6 points and 3.4 assists per game...she was heralded during her 2009 rookie campaign as one of the best steals of the WNBA Draft...she was chosen by Indiana with the sixth overall selection and immediately exhibited court savvy, maturity, strong defensive skills and a good shooting touch...during the Fever's 2009 run to the Finals, she posted playoff averages of 10.6 points and 3.0 assists per game...in the 2012 playoffs, she posted averages of 11.5 points and 3.8 assists per game.

PRO-WNBA

2013: Named to the WNBA All-Defense Team for the second time, January started in 32 of the Fever's 34 games while averaging 9.8 points and 3.7 assists...she averaged 15.5 points over her last four regular season games, reaching double figures in each...returning from a stomach illness two nights earlier, she blitzed Chicago, 9/6, with a career-high 23 points and a career-best five 3-pointers, shooting 8-of-16 from the floor and 5-of-7 from long distance...she had nine points while matching a season-high seven assists at Minnesota, 8/24...she scored 14 points on 6-of-11 shooting from the floor and a career-high seven rebounds against Connecticut, 7/6...she posted a career-high 43 minutes at New York, 6/5, during an overtime loss where she finished with 13 points, five assists, three steals and three rebounds.

2012: January played in 31 games, starting in 26...she missed the last three games due to a concussion suffered at Minnesota, 9/17...she averaged 10.3 points, 1.8 rebounds 3.9 assists and 1.2 steals for the season...she had the sixth-best 3-point shooting percentage in the WNBA (.430) and made a career-high 46 3-pt FG...her best game featured a career-high 22 points, shooting 8-of-15 from the field and 3-of-6 from behind the arc against Phoenix, 8/25...she received her first league honor while named to the WNBA All-Defensive First Team.

2011: January started the team's first ten games before tearing her right ACL and missing the remaining 24 games...she recorded her first career double-double with 12 points and 10 assists vs. Tulsa, 6/14...she had a career high four steals vs. Chicago, 6/4...she finished her season with averages of 8.6 points and 5.0 assists per game.

2010: January appeared in 30 games with seven starts...initially thrust into the starting lineup for the Fever's first two games, she served mostly as a spot starter and top backup to veteran point guard Tully Bevilaqua...she averaged 7.4 points, 2.0 rebounds and 3.1 assists for the season...her top game featured season highs of 19 points and eight assists, while hitting 14 of 15 free throws at Washington, 7/24...she had a second game with eight assists at Phoenix, 8/8.

2009: Indiana's first-round pick started four of 33 games in which she appeared...she averaged 6.9 points, 2.3 assists, 1.9 rebounds and 1.09 steals per game...she posted a season-high 17 points against Detroit, 8/15...she had nine double-figure games and had a season-high six assists in three different games...among WNBA rookie rankings, January was second in assists and steals, fifth in free throw percentage and seventh in scoring and minutes per game.

PLAYOFFS

2013: January started in all four playoff games, finishing with a team-high 3.5 assists and adding 7.5 points per game...she had playoff highs of 16 points and six assists in the win at Chicago, 9/20, finishing 3-of-4 from long-range...she tied her playoff career high with five rebounds in the loss against Atlanta, 9/29.

2012: January started all 10 Fever playoff games...she averaged 11.5 points, 2.3 rebounds, 1.6 steals and a team-high 3.8 assists...she reach double-figure scoring in seven of the 10 games, including a 15-point, two-rebound and three-assist performance in Game 4 of the Finals against Minnesota, 10/21...she held All-Star and Olympian Seimone Augustus to single-digit scoring in each of Games 3 & 4 of the Finals to mark only the third and fourth time that had been done all season...her finest game may have been a 24-point, 7-assist effort at Atlanta in Game 2 of the East Semis, 9/30.

2011: She missed the playoffs due to a season-ending injury. 2010: In three games against New York, she averaged 6.7 points and 2.0 assists per game.

2009: As a rookie, January appeared in all ten Fever playoff games...January averaged 10.6 points, 3.0 assists and 2.4 rebounds per game...she scored in double figures in five of 10 playoff games, including 16 or more points on three occasions...she led the team in 3-point percentage and was second on the team in free throw percentage...January averaged 12 points a game in the WNBA Finals...in Game 3 of the WNBA Finals against Phoenix, 10/4, she had a playoff-high 17 points...in Game 1 of the WNBA Finals at Phoenix, 9/29, she had 11 points to go along with seven assists.

#20 BRIANN JANUARY

PRO-OVERSEAS:

2013-14: January averaged 12.3 points and led the Brazilian League with 4.4 assists while playing for Maranhao Basquete.

2012-13: January averaged 11.4 points, 3.2 rebounds and a league-leading 5.7 assists while playing for Ramat Hasharon Electra in Israel.

2010-11: She joined Raanana Hertzeliya of the Israeli League at mid-season and helped the club to the semifinal round of the playoffs...she averaged 14.5 points and 5.5 assists while sparking the club to a 7-4 regular season mark upon her arrival...she was named all-league honorable mention.

2009-10: January played with Tarsus in the Turkish League.

COLLEGE

The 2008 and 2009 Pac-10 Defensive Player of the Year, she was a First Team All-Pac 10 selection in 2009 and an honorable mention All-America pick as a junior and senior...she ended he career as Arizona State's all-time leader in assists (538) and free throw percentage (.830)...she was also among the Sun Devils' all-time leaders in steals (second, 272), free throws (second, 401), 3-point field goal percentage (fourth, .399), 3-point field goals (fifth, 132) and scoring (seventh, 1,317 points)...in 2008-09, she set the school's single-season record for 3-pt field goals (.65)...she is the only player in school history to lead the team in steals and assists four straight years.

2008-09: Ranked second in the nation in 3-point FG pct. (.469) and 12th in assist-to-turnover ratio (2.1-to-1), January led the Pac-10 in assists (4.7), 3-point FG percentage (.469) and assist-to-turnover ratio...she was second in steals (2.3) and fourth in FT pct. (.840)...she averaged 13.8 points, 5.8 assists and 1.5 steals in ASU's four NCAA Tournament games...she scored a career-best 25 points and tied a school record with seven 3-pointers in ASU's 73-59 win at UC Davis, 12/3...she nearly posted a double-double with 10 points, nine assists and two steals in ASU's NCAA first-round win over Georgia...she matched her scoring high in an NCAA Tournament game with 22 points to go along with five assists, two steals and a block in ASU's 84-69 win over Texas A&M in the Trenton Regional semifinal, 3/29.

2007-08: She was selected an All-Pac-10 All-Academic Honorable Mention...she finished the season ranked first in the Pac-10 in free throw percentage (.864) and steals (2.18) while ranking third in assists (4.39), fifth in assist-to-turnover ratio and 15th in scoring (11.3)...she scored in double figures 23 times, including a 22-point performance against Texas, 12/22... she averaged 13.8 points while connecting on 55.2 percent of her shots (16-29), including 54.5 percent from beyond the arc (6-of-

11), and 85 percent of her free throws (17-of-20) in ASU's four Pac-10 and NCAA Tournament contests.

2006-07: An honorable mention All-Pac-10 selection, she finished third in the league in steals (2.1), fourth in assists (4.0), fourth in assist-to-turnover ratio (1.67-to-1) and sixth in free throw percentage (81.7)...she also earned Pac-10 Honorable Mention Academic honors...a starter in 34 games, she led ASU in assists and steals and was second in scoring (10.2) and free throw percentage...in the postseason, she averaged 14.0 ppg while connecting on 26-of-28 FGs (.929) and 10-of-19 3-pt FGs (.526) in the Pac-10 and NCAA Tournaments...she posted season-best numbers in points (22) and steals (6) in ASU's 80-69 win over UCI A. 2/18.

2005-06: She was named to the Pac-10's All-Freshman Team after a season in which she led ASU in assists (86) and steals (46)...her 86 assists represented the second-highest total ever for a Sun Devil freshman...she had one or zero turnovers 13 times...she turned in an outstanding effort in ASU's 62-59 upset of No. 11 Stanford, 2/16, leading the team with a season-best 13 points to go with six assists and four steals.

PERSONAL

Full name is Briann Jolie January...she was born January 11, 1987 in Spokane, Wash....she majored in Education and Society at ASU...her father Barry is a karate instructor and her mother, Sally, is a teacher...she has a younger sister, Kiara (19)...Briann holds a black belt in karate...a 2005 graduate of Lewis and Clark High School in Spokane. Wash., she earned first-team all-state honors from both the AP and the Seattle Times as a senior...she earned WBCA High School All-America honors in 2005, in addition to being a four-time, first-team All-Greater Spokane League honoree...she led Lewis and Clark to a 25-3 record and an appearance in the state semifinals as a senior, averaging 13 points a game in her final season...she was named the team MVP in each of her four seasons...she earned second-team all-state honors as a junior in 2004 and was a 2002 BCI All-American as a freshman...a four-year letterwinner in both basketball and track and field, she captained the basketball team all four seasons and served as a team captain in track and field as a senior...she won the state high jump title in 2004, with her personal best in the high jump being 5'8"...she played club basketball for the Spokane Stars.

CAREER TRANSACTIONS

(1) Drafted by the Indiana Fever with the sixth overall pick, first round, in the 2009 WNBA Draft, 4/9/09.

#20 BRIANN JANUARY

JANUARY'S STATISTICS REGULAR SEASON

YR/TEAM	G-GS	MIN	FGM-A	PCT	3FGM-A	PCT	FTM-A	PCT	OR	DR	TR	AVG	AST	PF-DQ	ST	TO	BKS	PTS	AVG
2009 IND	33-4	683	64-192	.333	25-87	.287	74-87	.851	23	40	63	1.9	77	78-1	36	57	3	227	6.9
2010 IND	30-7	657	65-175	.371	21-59	.356	71-86	.826	20	39	59	2.0	94	75-0	37	68	4	222	7.4
2011 IND	10-10	286	25-70	.357	7-22	.318	29-35	.829	5	9	14	1.4	50	33-0	15	33	0	86	8.6
2012 IND	31-26	879	99-245	.404	46-107	.430	76-87	.874	13	42	55	1.8	122	78-1	36	76	4	320	10.3
2013 IND	32-32	946	110-316	.348	35-98	.357	60-74	.811	12	65	77	2.4	118	84-0	34	79	6	315	9.8
WNBA (5)	136-79	3452	363-998	.364	134-373	.359	310-369	.840	73	195	268	2.0	461	348-2	158	313	17	1170	8.6

PLAYOFFS

YR/TEAM	G-GS	MIN	FGM-A	PCT	3FGM-A	PCT	FTM-A	PCT	OR	DR	TR	AVG	AST	PF-DQ	ST	TO	BKS	PTS	AVG
2009 IND	10-0	228	30-78	.385	12-29	.414	34-40	.850	7	17	24	2.4	30	23-0	4	13	0	106	10.6
2010 IND	3-0	59	5-16	.313	1-5	.200	9-10	.900	1	3	4	1.3	6	6-0	1	8	0	20	6.7
2011 IND	DID	NOT DF	RESS, INJU	JRED															
2012 IND	10-10	341	46-108	.426	5-22	.227	18-20	.900	6	17	23	2.3	38	32-1	16	30	3	115	11.5
2013 IND	4-4	119	10-27	.370	4-9	.444	6-7	.857	2	9	11	2.8	14	12-0	2	8	0	30	7.5
WNBA (5)	27-14	744	91-229	.397	22-65	.338	67-77	.870	16	46	62	2.3	88	73-1	23	59	3	271	10.0

JANUARY'S CAREER HIGHS

MIN:	43:42, at NY, ot, 6/5/13
FGM:	8, at CHI, 9/6/13
	vs. NY, 7/23/13
	at PHO, 8/25/12
	vs. CON, 6/21/12
FGA:	18, vs. WAS, 9/10/13
3-pt FGM:	5, at CHI, 9/6/13
	vs. LA, 7/12/12
	at DET, от, 9/4/09
	14, at WAS, 7/24/10
FTA:	15, at WAS, 7/24/10
OR:	3, vs. WAS, 7/30/10
	vs. ATL, 6/19/10
DR:	6, vs. CON, 7/6/13
	7, vs. CON, 7/6/13
AST:	10, vs. TUL, 6/14/11
	4, vs. CHI, 6/4/11
	2, vs. MIN, 7/11/13
	vs. ATL, 8/18/12
	23. at CHL 9/6/13

Playoffs

riayona	
MIN:	
FGM: 10, at ATL, 9/30/12	
FGA: 17, at ATL, 9/30/12	
3-pt FGM:	
at PHO, 10/1/09	
vs. PHO, 10/4/09	
3-pt FGA:4, 10 times	
(most recent at CHI, 9/20/13)	
FTM:8, at WAS, 9/17/09	
FTA:	
vs. PHO, 10/7/09	
OR:2, vs. ATL, 9/29/13	
vs. WAS, ot, 9/19/09	
DR:4, at DET, 9/23/09	
TR:5, vs. ATL, 9/29/13	
at DET, 9/23/09	
AST:7, at ATL, 9/30/12	
at PHO, от, 9/29/09	
ST:3, at ATL, 9/30/12	
BKS: 2, at MIN, 10/17/12	
PTS: 24. at ATL 9/30/12	

#11 LYNETTA KIZER



Position: Forward WNBA Years: 2 Height: 6-4 Weight: 230

Born: April 4, 1990 in Woodbridge. Va.

High School: Potomac (Dumfries,

Va.)

College: Maryland '12

Drafted: By Tulsa, third round, 2012 WNBA Draft (29th overall) **Acquired:** From Phoenix, with a 1st-round pick in 2014, in

1st-round pick in 2014, in exchange for a 2nd-round draft pick and Erin Phillips, 3/11/14

Twitter: @LKizer12

Acquired in a March trade with Phoenix, Kizer begins her first season with the Fever...known as an athletic, dominant rebounder, Indiana hopes for Kizer to team with Erlana Larkins and Natasha Howard as part of a new-look post rotation...a third-year pro, Kizer looks to increase playing time after averaging 9.9 minutes for Phoenix last season...Kizer was a freshman at Maryland when current Fever teammate Marissa Coleman was a senior with the Terrapins in 2008-09.

PRO - WNBA

2013: Kizer averaged 2.6 points and 2.1 rebounds per game in 27 appearances with Phoenix.

2012: Drafted by Tulsa, Kizer made seven appearances with the Shock before being waived and subsequently signed by Phoenix. She closed the season with the Mercury, averaging 7.1 points and 3.4 rebounds in 15 games.

PLAYOFFS

2013: Kizer made five playoff appearances with the Mercury, averaging 3.2 points and 1.2 rebounds in her first playoffs season...she was 3-of-3 shooting for six points in Game 1 of the West Semis against Los Angeles, and 3-of-4 shooting for six points in Game 3 against L.A.

PRO - OVERSEAS

2013-14: Kizer was a member of Good Angels Kosice in Slovakia...she averaged 8.5 points and 7.0 rebounds per game in the Middle European League, and 12.5 points and 7.5 rebounds per game in EuroLeague competition.

INTERNATIONAL

Kizer was one of the top 12 players selected to the U.S. World University Games team in summer of 2011...she averaged

7.0 points and 4.8 rebounds per game in the 2011 WUG as Team USA won gold...Kizer was a member of the 2008 U18 squad that went undefeated and captured a gold medal at the FIBA U18 World Championship in Buenos Aires, Argentina...she averaged 8.6 points and 4.0 rebounds per game at the World Championship, shooting 45.2 percent from the floor...she also won gold at the 2007 USA Basketball Youth Development Festival.

COLLEGE

2011-12: Kizer averaged 10.9 points and 5.5 rebounds per game as a senior...named honorable mention All-ACC and the ACC Sixth Player of the Year, Kizer registered a career-high 25 points off 8-for-11 shooting for the field and 8-for-10 from the line in a win against St. Joseph's...she notched 16 points and season-high 12 rebounds for her 31st career double-double vs. No. 6 Miami...she scored 15 points and grabbed six boards in the Terps' win over Texas A&M in an NCAA Regional Semifinal.

2010-11: Kizer was Maryland's second-leading scorer as a junior, starting all 32 games and posting averages of 13.2 points and 7.8 rebounds...named second team All-ACC, she scored in double figures in 26 of 32 games and in 12 of 14 ACC games...she totaled 10 double-doubles on the year.

2009-10: Kizer paced all Maryland scorers with 12.9 points per game, starting 29 of 34 contests as a sophomore...she also led the club with 7.8 rebounds per game and finished the year with 10 double-doubles...she scored a season-high 23 points against North Carolina Central.

2008-09: She averaged 11.1 points and 7.4 boards as a freshman at Maryland, starting 35 of 36 games...she was named the ACC Rookie of the Year and finished ninth in the league on the glass...she finished with 12 points and 15 rebounds at TCU in the first game of her college career...she scored a season-high 22 points, with 10 boards and five steals at Georgia Tech, 2/19/09.

#11 LYNETTA KIZER

PERSONAL

Lynetta Janae Kizer was born April 4, 1990 in Woodbridge, Va...she is the oldest daughter of Yvonne and Keither Kizer...she has an older brother, Dominique, and a younger sister, Quiana...she was a family science major at Maryland...a four-year starter at center and a three-time team captain at Potomac Senior High School in Northern Virginia, she averaged 21.7 points, 12 rebounds and three blocks as a senior...she was a McDonald's All-American, playing in the all-star game in Milwaukee, Wisc., and also was selected to play in the WBCA High School All-American game in Tampa, Fla...she was named a second team All-American by Parade Magazine, and was rated the No. 5 overall prospect and the top center in the nation in the class of 2008 according to HoopGurlz.com...Kizer led Potomac's Panthers to the

AAA District title game in her final campaign, leading the team in scoring in every round of the tournament...she was the team's leading scorer every season of her four-year tenure...she was named first team All-Metro by the Washington Post as a senior, after earning third team honors as a junior and honorable mention nods as a sophomore.

CAREER TRANSACTIONS

(1) Drafted by the Tulsa Shock with the 29th overall pick, third round, in the 2012 WNBA Draft, 4/16/12. (2) Waived by Tulsa, 6/18/12. (3) Signed as a free agent by Phoenix, 8/31/12. (4) Traded to Indiana, with a 1st-round pick in 2014, in exchange for a 2nd-round draft pick and Erin Phillips, 3/11/14.

KIZER'S STATISTICS REGULAR SEASON

YR/TEAM	G-GS	MIN	FGM-A	PCT	3FGM-A	PCT	FTM-A	PCT	OR	DR	TR	AVG	AST	PF-DQ	ST	TO	BKS	PTS	AVG
2012 TUL	7-0	66	3-17	.176	0-2	.000	13-14	.929	7	8	15	2.1	0	7-0	4	3	0	19	2.7
2012 PHO	15-0	234	44-99	.444	3-4	.750	16-17	.941	25	26	51	3.4	7	32-0	6	16	2	107	7.1
2013 PHO	27-0	266	31-69	.449	0-1	.000	9-14	.643	21	36	57	2.1	6	55-0	11	21	5	71	2.6
WNBA (2)	49-0	566	78-185	.422	3-7	.429	38-45	.844	53	70	123	2.5	13	94-0	21	40	7	197	4.0

PLAYOFFS

YR/TFAM G-GS MIN FGM-A PCT 3FGM-A PCT FTM-A PCT DR TR AVG AST PF-DO TO BKS PTS AVG ST 2013 PHO 0-0 0-1 .000 8-0 5-0 47 8-11 .727 .000 16 3.2

KIZER'S CAREER HIGHS REGULAR SEASON

KEGOLAK SEASO	14
MIN: 28	, vs. SA, 9/13/13
FGM:9,	vs. TUL, 9/14/12
FGA: 13,	vs. TUL, 9/14/12
3-pt FGM:1,	vs. MIN, 9/21/12
	at IND, 9/9/12
3-pt FGA:	1, seven times
(most recer	nt at IND, 6/8/13)
FTM:6,	at WAS, 5/26/12
FTA:6	, vs. MIN, 6/9/12
	at WAS, 5/26/12
OR: 5, 1	
DR:	4, five times
(most recent vs	s. CON, 8/31/13)
TR:7,	vs. TUL, 9/14/12
	vs. LA, 7/10/12
AST:2	
	at IND, 9/9/12
ST:	
BKS:	1, seven times
(most recent	vs. SA, 9/13/13)
PTS:19, 1	

PLAYOFFS

MIN	13, at LA, 9/23/13
FGM	3, at LA, 9/23/13
	at LA, 9/19/13
FGA	4, at LA, 9/23/13
3-Pt FGM	0
	0
FTM	0
FTA	1, at LA, 9/23/13
OR	2, at LA, 9/23/13
	1, vs. MIN, 9/29/13
	at MIN, 9/26/13
	at LA. 9/19/13
TR	2, at LA, 9/23/13
	0
	1. at LA. 9/23/13
	at LA, 9/19/13
	1, at LA, 9/23/13
	6, at LA, 9/23/13
	at LA, 9/19/13

#2 ERLANA LARKINS



Position: Forward WNBA Years: 4 Height: 6-1 Weight: 205

Born: April 2, 1986 in West Palm

Beach, Fla.

High School: The Benjamin School (North Palm Beach, Fla.) College: North Carolina '08

Drafted: By New York, first round, 2008 WNBA Draft (14th overall) Acquired: Signed as a free agent,

3/14/12

Twitter: @TheRealUNC2

The hard-working, blue-collar muscle in Indiana's post rotation the past two seasons, Erlana Larkins should be joined by additional size and athleticism in the post this year...Larkins provided the Fever and WNBA with one of the most remarkable storylines in 2012, signing a training camp contract after two seasons out of the league, and responding with record-breaking rebounding numbers in the WNBA Playoffs and WNBA Finals while Indiana won its first championship...with the 2012 story as a backdrop, Larkins returned for her second season in Indiana in 2013 and wound up the league's eighth-best rebounder (7.8rpg)...the former North Carolina star and first-round pick by New York was waived by the Liberty in 2010 and again by the Phoenix Mercury in 2011.

PRO - WNBA

2013: Larkins started all 34 games for the Fever, averaging 7.9 points and 7.8 rebounds per game...she shot at least 50 percent in 18 of 23 games to close the season, shooting 74-of-123 (60.2%) during that stretch...Larkins was sixth in the WNBA with a teambest .545 FG percentage...she was the only Fever player to start every game...she registered a second straight double-double at Chicago, 9/6, recording 13 points, 12 rebounds, a career-high six assists and finished 7-of-7 at the free throw line...Larkins matched a Fever regular-season record with 17 rebounds at Atlanta, 9/4, and scored 10 points en route to her third straight doubledouble...against Los Angeles, 8/8, she finished with 11 points, 13 rebounds and a career-high six steals...she pulled down a thenregular-season career-high 16 rebounds against New York, 7/23, becoming just the fourth player in a Fever uniform to record at least 16 rebounds...Larkins recorded the first regular-season double-double of her career against Atlanta, 5/31, finishing with 10 points, 10 rebounds.

2012: Larkins played in all 34 games for the Fever and started in the last two of the season...she averaged 4.1 points and 4.4 rebounds per game...her average of 11.3 rebounds per 40 minutes played was the 11th best in the WNBA...in her first career start, she claimed a career-high 11 boards and scored eight points with an assist and three steals at Washington, 9/21...her best game off the bench was against Washington, 8/16, when she led the Fever with a career-high 16 points on 4-of-6 shooting and 8-of-8 from the free throw line.

2011: Larkins signed a training camp contract with the Mercury, but was waived prior to the regular season.

2010: She was waived by the Liberty in training camp.

2009: Larkins appeared in 18 games for the Liberty...she led the team in rebounds twice, grabbing a season-high six boards at San Antonio, 6/13, and against Indiana, 9/8...she posted averages of 2.4 points and 1.7 rebounds, during 7.6 minutes per game.

2008: Larkins appeared in 27 games for the New York Liberty, leading the team in scoring once and rebounding twice...she scored in double figures four times, and collected five or more rebounds six times...she averaged 4.8 points and 2.7 rebounds per game...a career scoring high of 13 points occurred twice within the same week...she netted 13 against San Antonio, 9/9, and against Detroit, 9/14.

PLAYOFFS

2013: Starting in all four playoff games, Larkins averaged a double-double with 10.8 points and 10.3 points per game...she recorded a double-double in the first three playoff games, but was unable to post one in final game against Atlanta, 9/29...she posted playoff-highs in points (15) and rebounds (12) in the loss at Atlanta, 9/26, shooting 6-of-9 from the field.

2012: Larkins played in all ten Fever playoff games, starting in nine...she was inserted into the starting lineup for Game 2 of the Eastern Conference Semifinals at Atlanta, 9/30, and responded with a record-breaking run all the way to the Fever championship...she averaged 9.9 points, 10.9 rebounds and 1.2 assists per game, leading the club with a franchise-record 109 rebounds in one playoffs season...in Game 3 of the Eastern Conference semi-finals against Atlanta, 10/2, she finished with her first career double-double - regular season or playoffs - with 16 points and 20 rebounds...her 20 rebounds were a career-high and matched the Fever postseason record which is second in WNBA Playoffs history...her nine offensive rebounds set a franchise record and tied the WNBA record...in the four-game Finals series against Minnesota, Larkins averaged 8.5 points and 12.0 rebounds, twice falling one rebound shy of the Finals single-game record...she paced Indiana with 16 points and 15 rebounds in Game 1 of the series, followed by 10 points and 15 boards in Game 3 of the series...she led the Fever in rebounding in five of the ten playoff games...she scored a career playoffs-high 16 points in three different games.

2008: Larkins played in all six Liberty playoff games during the Eastern Conference semifinals and finals...playing 14.5 minutes per game, she averaged 4.3 points and 4.8 boards...she had a high of nine points at Detroit, 9/29, in Game 3 of the conference finals...she posted a high of seven rebounds in Game 1 against Detroit, 9/26.

PRO - OVERSEAS

2013-14: Signed in January by Familia Schio in Italy, Larkins averaged 10.4 points and 10.0 rebounds in EuroLeague competition...helping pace Familia Schio to a 19-1 regular season mark in the Italian League, Larkins averaged 13.9 points and a

#2 ERLANA LARKINS

league-leading 10.9 boards...she also posted 2.7 steals per game, sixth in the league, as Familia Schio advanced to a championship series with Ragusa.

2012-13: For the second year, Larkins teamed with Fever mate Shavonte Zellous, helping Mersin to a remarkable 18-game win streak and No. 4 seed in the Turkish playoffs...Larkins led the league in rebounding and finished the season with averages of 13.9 points and 14.8 rebounds a game.

2011-12: Larkins played beside Fever teammate Shavonte Zellous with Mersin in the Turkish League...she averaged 10.5 points and 10.9 rebounds per game in 21 contests...she finished second in the league in rebounding...it was Larkins' third straight season with Mersin.

2010-11: She averaged 11.9 points and 10.2 rebounds through 22 Turkish League games with Mersin.

2009-10: With Mersin in the Turkish League, she averaged 11.4 points and 8.7 rebounds through 18 games

2008-09: Playing for Samsun in the Turkish League, she averaged 14.5 points and 12 rebounds in 20 games.

INTERNATIONAL

Larkins was a USA gold medalist at the 2007 Pan Am Games (Rio de Janeiro, Brazil)...she played with the 2006 USA Basketball Under 20 Women's National team at the FIBA Americas Championship (Mexico City)...she represented the U.S. at the 2005 FIBA Women's U19 World Championship (Tunisia)...she was part of the 2004 USA Basketball Junior World Championship qualifying team (Puerto Rico).

COLLEGE

At the University of North Carolina, Larkins holds career averages of $13.7\,$ points and $8.3\,$ rebounds per game, while

shooting 57.1-percent from the floor...she became the 7th player in ACC history with 1,000 points, 1,000 rebounds, 300 assists, 200 steals and 100 blocks in a career.

2007-08: She was a 2008 State Farm All-American, USBWA All-American, AP All-America Second Team, ESPN.com All-America Second Team, All-ACC First Team, and was named the ACC Tournament MVP.

2006-07: As a junior, she was named AP All-America Third Team, All-ACC First Team and to preseason watch lists for the Wooden. Wade and Naismith awards.

2005-06: Larkins was named to NCAA Final Four All-Tournament Team, AP All-America honorable mention, Kodak All-America region finalist, All-ACC first team and All-ACC Tournament first team.

2004-05: A part of the Tar Heels' ACC Tournament champions, she was named to All-ACC Second Team, All-ACC Freshman Team, All-ACC Tournament Second Team and selected to the ESPN.com Preseason All-Freshman team.

PERSONAL

Erlana La'Nay Larkins was born in West Palm Beach, Fla...she is the daughter of Victoria and Earl Larkins...she majored in sociology and Afro American studies at North Carolina...she prepped at The Benjamin School in North Palm Beach, Fla.

CAREER TRANSACTIONS

(1) Drafted by the New York Liberty with the 14th overall pick, first round, in the 2008 WNBA Draft, 4/9/08. (2) Waived by New York, 2010. (3) Signed as a free agent by Phoenix, then waived in training camp, 2011. (4) Signed as a free agent by Indiana, 3/14/12

LARKINS' STATISTICS REGULAR SEASON

YR/TEAM	6-65	MIN	FGM-A	PCI	3FGM-A	PCT	F I IVI-A	PCT	UR	DR	IR	AVG	ASI	PF-DQ	51	10	RK2	PIS	AVG
2008 NYL	27-0	335	48-94	.511	0-0	.000	33-56	.589	38	35	73	2.7	18	54-0	10	35	7	129	4.8
2009 NYL	18-0	137	14-33	.424	0-0	.000	16-23	.696	11	20	31	1.7	8	19-0	9	16	4	44	2.4
2012 IND	34-2	526	55-108	.509	0-0	.000	31-36	.861	70	78	148	4.4	36	62-0	34	34	5	141	4.1
2013 IND	34-34	1022	103-189	.545	0-0	.000	63-89	.708	104	161	265	7.8	64	100-0	48	47	11	269	7.9
WNBA (4)	113-36	2019	220-424	.519	0-0	.000	143-204	.701	223	294	517	4.6	126	235-0	101	132	27	583	5.2

PLAYOFFS

YR/TEAM	G-GS	MIN	FGM-A	PCT	3FGM-A	PCT	FTM-A	PCT	OR	DR	TR	AVG	AST	PF-DQ	ST	TO	BKS	PTS	AVG
2008 NYL	6-0	87	11-24	.458	0-0	.000	4-10	.400	12	17	29	4.8	1	12-0	3	8	1	26	4.3
2012 IND	10-9	320	39-72	.542	0-0	.000	21-27	.778	49	60	109	10.9	12	23-0	7	18	8	99	9.9
2013 IND	4-4	134	17-30	.567	0-0	.000	9-9	1.000	13	28	41	10.3	5	15-0	1	10	6	43	10.8
WNBA (3)	20-13	537	67-126	.532	0-0	.000	34-46	.739	74	105	179	9.0	18	50-0	11	36	15	168	8.4

LARKINS' CAREER HIGHS REGULAR SEASON

	···
MIN:	36:17, at NY, ot, 6/5/13
FGM:	6, vs. SA, 9/9/08
FGA:	10, at ATL, от, 9/4/13
3-pt FGM:	0
3-pt FGA:	0
FTM:	8, vs. WAS, 8/16/12
FTA:	
	vs. WAS, 8/16/12
OR:	10, at ATL, ot, 9/4/13
DR:	13, at NY, 7/23/12
TR:	17, at ATL, ot, 9/4/13
	6, at CHI, 9/6/13
ST:	6, vs. LA, 8/8/13

BKS:1, 2	23 times
(most recent: at CON, от,	9/15/13)
PTS: 16, vs. WAS,	8/16/12

PLAYOFFS

MIN	38, vs. ATL, 10/2/12
FGM	8, at MIN, 10/14/12
	vs. ATL, 10/2/12
FGA	13, vs. ATL, 10/2/12
3-Pt FGM	0
3-Pt FGA	0
FTM	6, at ATL, 9/30/12
FTA	7, at ATL, 9/30/12

OR	9, vs. ATL, 10/2/12
DR	11, vs. ATL, 10/2/12
TR	20, vs. ATL, 10/2/12
AST	3, at ATL, 9/26/13
	at MIN, 10/14/12
	at CON, 10/11/12
ST	4, at MIN, 10/17/12
BKS	4, at ATL, 9/26/13
PTS	16, at MIN, 10/14/12
	vs. ATL, 10/2/12
	at ATL, 9/30/12

#8 MAGGIE LUCAS



Position: Guard WNBA Years: R Height: 5-10 Weight: 152

Born: November 29, 1991 in

Philadelphia, Pa.

High School: Germantown Academy (Philadelphia, Pa.)

College: Penn State '14

Drafted: By Phoenix, second round, 2014 WNBA Draft (21st

overall)

Acquired: From Phoenix, in exchange for a 2015 2nd-round

draft pick, 5/12/14

Twitter: @MaggieLucas33

A prolific shooter through four seasons at Penn State, Maggie Lucas was a second-round draft pick (21st overall) of the Phoenix Mercury, but acquired in a training camp trade on May 12.

COLLEGE

Lucas was a two-time Big Ten Player of the Year who scored 2,510 career points which was second in school history and fourth in conference history...she averaged 21.0 points per game as s senior, finishing her career with a Big Ten and Penn State-record 365 3-pointers, 12th in NCAA history...the sharpshooter shot better than 40 percent from 3-point range and better than 90 percent from the foul line in her four-year career...her career free throw percentage (.907) set a Big Ten record.

2013-14: Lucas led the Lady Lions to a third straight Big Ten regular season title...a second team AP All-American and the Big Ten Player of the Year for the second season...she was a finalist for the Wade Trophy, the John R. Wooden Award and the Senior CLASS Award...she was a first team All-Big Ten selection for a third straight season...Lucas scored a season-high 33 points in a season-opening game with St. Francis (Pa.), which included a school-record 16-of-16 free throws...she posted a season-high nine rebounds against Wichita State, 3/23, and a season-high six assists at Purdue, 1/30...she had a career-long string of 35 consecutive free throws made that was ended in January.

2012-13: Averaging 20.1 points per game, Lucas was an AP second team All-American and a finalist for the Wade Trophy and the John R. Wooden Award...selected as the 2013 Big Ten Player of the Year, she became the third Lady Lion to win the honor... chosen first team All-Big Ten, she became the 10th Lady Lion to win first team accolades multiple times in a career...Lucas broke the Bryce Jordan Center scoring record (men or women) with 39 points, including a BJC record-tying seven three-pointers, to go with a career-high six steals, in a win over Georgetown, 12/9...she notched her fourth career 30-point game with 34 points with a career-high eight 3-pointers at Nebraska, 3/3.

2011-12: Lucas averaged 19.5 points en route to honorable mention AP All-America honors...she was named to the All-Big Ten first team while leading finishing 12th in the NCAA in free throw percentage (.886)...she posted her only career double-double with 12 points and a personal-best 10 rebounds in a win over Ohio State. 2/20.

2010-11: The Big Ten Freshman of the Year, Lucas broke Big Ten and Penn State records for 3-pointers in a season (112)...she also earned the Big Ten Sixth Player of the Year award while pulling down All-Big Ten honors...she broke Penn State's freshman scoring mark with 552 points...she became just the third player in Big Ten history with 100 or more 3-pointers in a season...an eight-time Big Ten Freshman of the Week recipient, she was fourth in NCAA Division I in 3-pointers made and 11th in 3-point percentage...she was selected to Big Ten All-Tournament team after averaging 14.3 points, 3.0 rebounds and 2.0 steals in three games...Lucas drained seven three-pointers on the way to a game-high 27 points against Hartford, 11/27.

INTERNATIONAL

Lucas participated in the USA Basketball World University Games Trials in Colorado during the summer of 2011.

PERSONAL

Margaret Taylor Lucas was born November 29, 1991 in Philadelphia, Pa., and is the daughter of Betsy and Albert Lucas...she has two older brothers, Peter and Ben...she majored in recreation, park and tourism management at PSU, where she earned the nickname, "Machine Gun Maggie"...she was named to the McDonald's and Parade Magazine High School All-America teams in 2010...she averaged 23.0 points, 4.5 assists and 3.8 steals per game as she led Germantown Academy to its secondstraight Independent Schools State title and its 12th consecutive league crown...she won the McDonald's High School All-America 3-point contest...she was a four-time first team all-state selection, and was named the 2010 Philadelphia Inquirer Southeastern PA Player of the Year and the 2010 Times Herald Player of the Year...she finished her career with 2,197 points, the secondhighest total in Germantown Academy history (boys or girls)...the Patriots were 112-15 in her four years ... she ran track as a freshman and sophomore.

CAREER TRANSACTIONS

(1) Drafted in the 2nd round (21st overall) of the 2014 WNBA Draft by Phoenix. (2) Traded to Indiana, in exchange for a 2nd round draft pick in the 2015 WNBA Draft, 5/12/14.

LUCAS' COLLEGE STATISTICS AT PENN STATE

YEAR	G-GS	MIN	FGM-A	PCT	3FGM-A	PCT	FTM-A	PCT	OR	DR	TR	AVG	PF-DQ	AST	TO	BKS	STL	PTS	AVG
2009-10	35-1	991	180-424	.425	112-263	.426	80-92	.870	15	93	108	3.1	46-1	56	63	7	57	552	15.8
2010-11	33-33	1173	202-470	.430	82-200	.410	156-176	.886	29	125	154	4.7	54-0	91	87	6	47	642	19.5
2011-12	32-31	1106	210-476	.441	98-212	.462	126-140	.900	25	119	144	4.5	63-1	69	88	10	72	644	20.1
2012-13	32-32	1120	207-529	.391	73-205	.356	185-195	.949	15	120	135	4.2	65-1	70	97	2	61	672	21.0
CAREER	132-97	4390	799-1899	.421	365-880	.415	547-603	.907	84	457	541	4.1	228-3	286	335	25	237	2510	19.0

Lucas (2013 & 2014) and Fever assistant coach Stephanie White (1999) both were former Big Ten players of the year.

#34 KRYSTAL THOMAS



Position: Center WNBA Years: 3 Height: 6-5 Weight: 210

Born: June 10, 1989 in Orlando, Fla.

High School: First Academy

(Orlando, Fla.)

College: Duke '11

Drafted: By Seattle, third round, 2011 WNBA Draft (36th overall)

Acquired: Signed as a free agent,

5/19/14

Twitter: @Simply_KT

Signed during the first week of the regular season, Thomas adds size to a Fever post rotation that includes Tamika Catchings, Erlana Larkins, Natasha Howard and Lynetta Kizer...a third-year pro out of Duke, she spent four seasons playing side-by-side with Karima Christmas, another Duke product in the 2011 WNBA Draft...she was waived by Phoenix when rosters were finalized on May 15.

PRO-WNBA

2013: Thomas appeared in all 34 games for Phoenix, averaging 2.3 points and 4.1 rebounds...she made three starts and shot 51.6 percent from the floor (33-of-64).

2012: Thomas made 25 starts and saw action in 29 games for the Mercury, averaging 6.4 points and 8.0 rebounds...she recorded 10+ rebounds in a five straight games from Sept. 14-23, the longest streak in franchise history...she also set the franchise mark for most offensive rebounds in a single season with 93...her 10 double-digit rebound games were the second-most in a single-season in franchise history...she owned the fifth-highest rebounding average in the WNBA, trailing Olympians Tina Charles (10.5), Sylvia Fowles (10.4) and Candace Parker (9.7), and All-Star Rebekkah Brunson (8.9)...she grabbed a career-best 18 rebounds at Seattle, 9/23, to tie the second-most in a single game in Phoenix history...that figure eclipsed a 16-rebound effort at Connecticut, 9/7, which was at the time the third-best in club history.

2011: As a rookie, Thomas began the year with Seattle, playing 22 minutes through seven games before being waived...she signed with Phoenix in August and played eight games to end the season...she scored in six of her eight games with Phoenix.

PLAYOFFS

2013: Thomas scored five points while playing in five games during playoff series against Los Angeles and Minnesota.

2011: Thomas saw action in four games for the Mercury in the East Semifinals and Finals.

PRO-OVERSEAS

2013-14: Thomas played with Perfumerias Avenidas in Spain, helping her club to the Spanish League finals.

2012-13: She averaged 17.6 points and 14.1 rebounds per game while playing for Jiangsu in China.

2011-12: Thomas played for Lyon in France.

INTERNATIONAL

Thomas was selected as a member of the USA Women's U19 team which won the gold medal at the FIBA U19 World Championship in Slovakia in 2007...the U.S. defeated Sweden for the championship, with Thomas averaging 7.8 points per game.

COLLEGE

Thomas averaged 6.1 points and 5.8 rebounds in four years at Duke University...she was selected to the All-ACC Third Team as a senior...she grabbed 300 rebounds in 2010-11, the third-most Duke single-season history...as a senior, she was named the Full Court Press ACC Defensive Player of the Year while leading the ACC in rebounding with a 9.0 average in the regular season.

PERSONAL

Krystal Victoria Thomas was born June 10, 1989 in Orlando, Fla...she is the daughter of the late Natalie Thomas...her father is Victor Thomas...she lost her mother due to breast cancer when she was 16...her guardians are Don and Sheri Deluzio...she has a brother, Victory, and three younger sisters: Loren, Erika and Kelli...the Deluzio family includes Alexa, Ben, Brynna and Joe...she was a psychology major at Duke...she prepped at First Academy in Orlando, leading the Royals to a pair of state titles...she was named the Florida Dairy Farmers' Miss Basketball as a senior.

CAREER TRANSACTIONS

(1) Drafted by the Seattle Storm with the 36th overall pick, third round, in the 2011 WNBA Draft, 4/11/11. (2) Waived by Seattle, 7/21/11. (3) Re-signed to a seven-day contract with Seattle, 7/24/11. (4) Signed to a seven-day contract by Phoenix, 8/13/11. (5) Signed remainder-of-season contract with Seattle, 8/20/11. (6) Waived on the last day of training camp, 5/16/12. (7) Re-signed by Phoenix, 5/25/12. (8) Waived on the last day of training camp, 5/15/14. (9) Signed by Indiana, 5/19/14.

#34 KRYSTAL THOMAS

THOMAS' STATISTICS REGULAR SEASON

YR/TEAM	G-GS	MIN	FGM-A	PCT	3FGM-A	PCT	FTM-A	PCT	OR	DR	TR	AVG	AST	PF-DQ	ST	TO	BKS	PTS	AVG
2011 SEA	7-0	22	1-1	1.000	0-0	.000	0-0	.000	1	3	4	0.6	1	7-0	2	7	2	2	0.3
2011 PHO	8-0	98	9-16	.563	0-0	.000	3-6	.500	4	4	8	1.0	1	15-0	0	3	5	21	2.6
2012 PHO	29-25	771	76-157	.484	0-1	.000	33-66	.500	93	140	233	8.0	27	92-1	5	66	26	185	6.4
2013 PHO	34-3	477	33-64	.516	0-0	.000	13-31	.419	39	101	140	4.1	7	90-1	8	32	17	79	2.3
WNBA (3)	78-28	1368	119-238	.500	0-1	.000	49-103	.476	137	248	385	4.9	36	204-2	15	108	50	287	3.7

PLAYOFFS

YR/TEAM	G-GS	MIN	FGM-A	PCT	3FGM-A	PCT	FTM-A	PCT	OR	DR	TR	AVG	AST	PF-DQ	ST	TO	BKS	PTS	AVG
2011 PHO	4-0	20	1-3	.333	0-0	.000	2-2	1.000	5	3	8	2.0	1	2-0	1	2	0	4	1.0
2013 PHO	5-0	39	2-3	.667	0-0	.000	1-2	.500	3	8	11	2.2	0	7-0	0	1	1	5	1.0
WNBA (2)	9-0	59	3-6	.500	0-0	.000	3-4	.750	8	11	19	2.1	1	9-0	1	3	1	9	1.0

THOMAS' CAREER HIGHS

Regular Seas	son
MIN:	35:41, at CHI, 6/29/12
FGM:	7, at LA, 9/18/12
	vs. TUL, 9/14/12
	vs. WAS, 6/20/12
FGA:	13, vs. TUL, 9/14/12
	0
3-pt FGA:	1, vs. CON, 9/12/12
FTM:	5, at CHI, 6/29/12
FTA:	8, vs. CHI, 9/16/12
	at CHI, 6/29/12
OR:	8, vs. NY, 8/23/12
DR:	12, vs. SEA, 9/23/12
TR:	18, vs. SEA, 9/23/12
AST:	4, vs. SEA, 9/23/12
	vs. ATL, 7/7/12
ST:	2, vs. SA, 9/13/13
	at MIN, 7/29/11
BKS:	4, at SEA, 9/9/11
PTS:	15 vs WAS 6/20/12

Playoffs	
MIN:	17:02, at MIN, 9/26/13
FGM:	1, vs. MIN, 9/29/13
	at MIN, 9/26/13
	at SEA, 9/15/11
	2, at MIN, 9/26/13
	at MIN, 9/22/11
3-pt FGM:	0
	0
FTM:	2, at SEA, 9/15/11
FTA:	2, at MIN, 9/26/13
	at SEA, 9/15/11
OR:	4, at SEA, 9/15/11
	3, vs. MIN, 9/29/13
	at MIN, 9/26/13
	at SEA, 9/15/11
TR:	7, at SEA, 9/15/11
AST:	1, at SEA, 9/15/11
ST:	1, at SEA, 9/15/11
BKS:	1, at MIN, 9/26/13
PTS:	4, at SEA, 9/15/11

#1 SHAVONTE ZELLOUS



Position: Guard WNBA Years: 5 Height: 5-10 Weight: 155

Born: August 28, 1986 in Orlando,

Fla.

High School: Jones (Orlando,

Fla.)

College: Pittsburgh '09

Drafted: By Detroit, first round, 2009 WNBA Draft (11th overall) **Acquired:** From Tulsa, 5/27/10, in

exchange for a 2011 second-

round draft pick

Twitter: @SZellous1

Beginning her fifth year in Indiana, Zellous elevated her game during the 2012 playoffs, and again in 2013 when she was named the WNBA's Most Improved Player...Zellous was, in fact, the league's most improved scorer last season, raising her scoring average by 7.2 points per game, to 14.7...she posted a regular season career scoring high of 29 points against Phoenix, 6/8/13...she averaged 10.6 points in the 2012 playoffs, including a playoff career-high 30 points in Game 3 of the Finals and a lastsecond, buzzer-beating jumper in Game 2 of the conference semis...she had another game-winning bucket in 2012 with a lastsecond shot at Seattle...she was acquired in a May 27, 2010 trade with the Tulsa Shock...she is an athletic shooting guard with an uncanny ability to get to the free throw line...in her rookie season with Detroit in 2009, Zellous made 155 free throws, second in the WNBA to the Fever's Tamika Catchings (158)...she eclipsed the 1.000-point barrier for her career (combining Shock & Fever) in the first game of 2013...by the end of 2013, she had become the eighth player to score 1,000 points in a Fever uniform.

PRO - WNBA

2013: Zellous started in 29 games for the Fever, missing four games due to injury and another for family reasons...the recipient of the WNBA's Most Improved Player Award, she finished the season as the league's most improved scorer, jumping 7.2 points from a 7.5 points per game average in 2012...she managed career-high averages in scoring (14.7 per game), FG% (.415), 3FG% (.348), rebounds (3.4), steals (0.98) and blocks (0.72)...Zellous scored in double figures in 23 of 26 games, opening the season with 15 straight double-double games...she missed final game of the regular season while attending grandfather's funeral in Florida...she returned from a four-game absence to score a game-high 20 points vs. San Antonio, 8/21, despite just 2 points at halftime, finishing 7-of-13 from the floor and making all five free throw attempts...she was kept out of action against Atlanta, 8/10, and all three West Coast games, 8/14 to 8/17, for precautionary reasons due to plantar fasciitis...Zellous shot 6-of-10 from the floor and was 7-of-7 at the charity stripe to record 19 points at Tulsa, 7/25, matching career highs with seven rebounds and three steals, and fell one shy of her career-best for assists with five..."Z" posted one of the best games of her career against Phoenix, 6/8, amassing a regular-season career high with 29 points, making her first five shots from the floor, finishing 10-of-13 overall...she tied Tamika Catchings' mark for most 3-point field goals in a game, finishing 6-of-7 from long range, with her only miss coming in the final seconds against Phoenix, 6/8.

2012: Zellous played in 31 games for the Fever and started in all 31...she missed the last three games of the season due to a concussion suffered at Minnesota, 9/17...she averaged 7.5 points, 2.7 rebounds and 1.7 assists...her 7.5-point average was her highest with Indiana...including a game-winning 3-pointer, she totaled 10 points, three rebounds and a career-high tying three steals at Seattle, 8/23...she posted a season-high 18 points at Chicago, 6/27.

2011: Zellous saw action in 33 games, starting two and averaging 5.5 points and 2.2 rebounds...she scored a season-high 21 points at Washington, 6/21...she had a career-tying high seven rebounds vs. Atlanta, 9/11...she scored 13 points, had five assists, and three rebounds vs. Los Angeles, 7/31.

2010: Zellous played four games with the Tulsa Shock before being traded to Indiana...with the Fever, she appeared in 27 games without a start...she logged 15.5 minutes per game with the Fever, averaging 5.9 points and 2.1 rebounds...her first game with the Fever came against the Shock, ironically, in Tulsa just one day after the trade occurred...in her next three games with the Fever, she netted 10, 23 and 10 points...her season scoring high was 23 against New York, 6/5, in a game that included 10 free throws out of 12 attempts...she scored 16 points against Tulsa, 7/8...she posted season highs of six rebounds and six assists at Connecticut, 8/15.

2009: A member of the WNBA's All-Rookie First Team, she averaged 11.9 points for the Detroit Shock and was second in the league with 155 free throws made, behind Tamika Catchings...she scored in double figures in 23 of the last 30 games...she scored a season-high 25 points vs. Atlanta, 6/26, and in that game set a franchise record with 17 free throws made...her 19 free throw attempts against the Dream tied for second most in a single game in Shock history...she scored 10+ points in 13 straight games from August 9 to September 9...she made at least 10 free throws four times...she had a season-best five assists three times, all of which came in the season's last 10 contests...she was fifth on the team with 27 steals, which was lops among Shock reserves and third-best among all WNBA rookies behind Angel McCoughtry and Briann January.

PLAYOFFS

2013: Zellous started all four playoff games for the Fever, averaging 12.8 points per game...she scored a team-high 20 points at Chicago, 9/20, finishing 7-of-11 from the floor and was 3-for-3 from beyond the arc...she shot 92 percent (12-of-13) from the free throw line during the playoffs.

#1 SHAVONTE ZELLOUS

2012: One of the heroes of the Fever playoffs, Zellous played in all 10 games and started five...she averaged 10.6 points, 2.9 rebounds and 1.7 assists...in Game 3 of the Finals vs. Minnesota, 10/19, she had a career-high 30 points on 10-of-17 shooting, including 3-of-6 from behind the arc and a perfect 7-of-7 from the free-throw line...she capped a last-second frenzy by hitting game-winning jumper with 0.5 seconds left against Connecticut, 10/8, to force a final game in the Eastern Conference Finals.

2011: Zellous saw action in 5 of 6 Fever postseason games and started Game 3 of the East Finals...she averaged 8.6 points and 2.6 rebounds per game...she scored 13 points in 17 minutes at New York. 9/17.

2010: Zellous averaged 4.0 points per game during a three-game conference semifinal series against the New York Liberty.

2009: Zellous helped spark Defroit to the Eastern Conference Finals with a playoff average of 15.6 points per game...her playoff high of 23 points came in Game 1 of the East Finals in Detroit where she hit 10-of-11 free throws.

PRO - OVERSEAS

2013-14: Zellous was the leading scorer for a Galatasaray team that became the first Turkish club ever to win the EuroLeague championship...Gala faced cross-town rival Fenerbahce in the Euro title game and also battled Fener in the Turkish Finals...Zellous averaged 13.5 points, 3.3 rebounds and 2.5 assists in the Turkish League, and 16.3 points, 4.3 rebounds and 2.1 assists in EuroLeague.

2012-13: For the second year, Zellous teamed with Fever mate Erlana Larkins, helping Mersin to a remarkable 18-game win streak and No. 4 seed in the Turkish playoffs...Zellous led the league in scoring and finished the season with averages of 22.4 points and 5.6 rebounds a game.

2011-12: Zellous finished fifth in the Turkish League with 18.7 points per game while playing with Mersin. She averaged 5.4 rebounds and 2.2 assists, and contributed high scoring games of 34 and 31 points.

2010-11: Zellous began the winter playing with TTT-Riga in Latvia, but after 10 games and elimination from EuroLeague competition, she signed with Electra Ramat in Israel...she averaged 15.3 points, 5.8 rebounds and 3.0 assists with TTT-Riga; and 12.3 points, 7.8 rebounds and 4.7 assists with Eletra Ramat.

2009-10: Playing for Besiktas in Istanbul, Turkey, she averaged 15.3 points, 6.0 rebounds, 3.6 assists and 1.2 steals per game in 21 Turkish League games...she tallied 20 or more points four times with a season-best 26 points against Mersin, 4/22...she played in six EuroCup games for Besiktas, averaging 17.0 points, 5.0 points and 4.2 assists per game...she scored 20+ points twice, including 22 points vs. Chevakata, 12/3, and 21 points in the team's EuroCup opener vs. Chevakata, 11/12.

COLLEGE

An All-Big East First Team honoree in each of her last three seasons at Pittsburgh, she was named the Big East's Most Improved Player in 2007...she was selected to the NCAA Spokane Region All-Tournament Team in 2008...she averaged 22.6 points, 5.7 rebounds, 2.9 assists and 1.1 steals per game as a senior in 2008-09, ranking first on the team and sixth in the nation in scoring...she scored her 2,000th career point against Notre Dame, 2/3/09, becoming just the third player in Pitt women's history and just the fifth Pitt player ever to reach that milestone...she was also just the 13th player in Big East history to have scored 2,000 points.

PERSONAL

The daughter of Tangela Allen, she has one younger brother...she graduated prior to her senior season at Pittsburgh with a bachelor of science degree in administration of justice and pursued a second degree while completing her eligibility.

CAREER TRANSACTIONS

(1) Drafted by the Detroit Shock with the 11th overall pick, first round, in the 2009 WNBA Draft, 4/9/09. (2) Traded to Indiana in exchange for a 2011 second-round draft pick, 5/27/10.

#1 SHAVONTE ZELLOUS

ZELLOUS' STATISTICS REGULAR SEASON

YR/TEAM	G-GS	MIN	FGM-A	PCT	3FGM-A	PCT	FTM-A	PCT	OR	DR	TR	AVG	AST	PF-DQ	ST	TO	BKS	PTS	AVG	
2009 DET	34-4	802	118-297	.397	15-49	.306	155-181	.856	25	81	106	3.1	62	111-3	27	77	17	406	11.9	
2010 TUL-INI	31-1	485	52-161	.323	8-35	.229	64-85	.753	15	44	59	1.9	45	62-0	14	35	16	176	5.7	
2011 IND	33-2	463	57-130	.438	9-34	.265	58-74	.784	21	59	80	2.4	45	74-1	12	32	15	181	5.5	
2012 IND	31-31	692	79-214	.369	19-55	.345	57-74	.770	27	57	84	2.7	54	71-0	23	43	15	234	7.5	
2013 IND	29-29	908	146-352	.415	39-112	.348	96-123	.780	27	73	100	3.4	48	93-1	27	54	21	427	14.7	
WNBA (5)	158-67	3350	452-1154	.392	90-285	.316	430-537	.801	115	314	429	2.7	254	411-5	103	241	84	1424	9.0	

PLAYOFFS

YR/TEAM	G-GS	MIN	FGM-A	PCT	3FGM-A	PCT	FTM-A	PCT	OR	DR	TR	AVG	AST	PF-DQ	ST	TO	BKS	PTS	AVG
2009 DET	5-0	145	24-68	.353	7-17	.412	23-27	.852	8	17	25	5.0	14	15-0	6	7	3	78	15.6
2010 IND	3-0	31	3-5	.600	0-1	.000	6-7	.857	1	1	2	0.7	2	3-0	0	2	1	12	4.0
2011 IND	5-1	96	15-35	.429	4-10	.400	9-15	.600	3	10	13	2.6	7	14-0	2	6	3	43	8.6
2012 IND	10-5	279	37-93	.398	8-30	.267	24-28	.857	10	19	29	2.9	17	27-0	9	17	8	106	10.6
2013 IND	4-4	107	17-38	.447	5-12	.417	12-13	.923	4	11	15	3.8	8	12-0	1	0	2	51	12.8
WNBA (5)	27-10	657	96-239	.402	24-70	.343	74-90	.822	26	58	84	3.1	48	71-0	18	32	17	290	10.7

ZELLOUS' CAREER HIGHS REGULAR SEASON

MIN:	37:58, at ATL, or, 9/4/13
FGM:	10, vs. PHO, 6/8/13
FGA:	20, at CHI, 9/12/09
3-pt FGM:	6, vs. PHO, 6/8/13
3-pt FGA:	
FTM:	
FTA:	
OR:	4, vs. CHI, 7/7/12
	vs. SAC, 6/28/09
DR:	7, at TUL, 7/25
	vs. WAS, 6/10/09
TR:	7, seven times
(m	nost recent at CON, 8/1/13)
AST:	6, at CON, 8/15/10

	4, at CHI, 8/6/13 3, vs. CHI, 8/6/13
DI(0:	
	vs. TUL, 7/8/10
PTS:	/s. MIN, ot, 8/22/10 29 vs PHO 6/8/13
	27, 10. 1 1.0, 0.0, 10

PLAYOFFS	5
MIN:	35:57, vs. MIN, 10/21/12
FGM:	10, vs. MIN, 10/19/12
FGA:	18, vs. MIN, 10/21/12
3-pt FGM:	3, at CHI, 9/20/13
	vs. MIN, 10/19/21
3-pt FGA:	7, vs. MIN, 10/21/12

FTM:	10, vs. IND, 9/23/09
FTA:	11, vs. IND, 9/23/09
OR:	5, at IND, 9/25/09
DR:	5, at ATL, 9/25/11
	at ATL, 9/18/09
TR:	9, at IND, 9/25/09
AST:	. 5, vs. IND, 9/23/09
ST:	3, at CON, 10/11/12
	at ATL, 9/18/09
BKS:	2, vs. MIN, 10/21/12
	vs. ATL, 10/2/12
	at ATL, 9/25/11
PTS:3	0, vs. MIN, 10/19/12



Just hours before Indiana hosted Game 3 of the WNBA Finals on Oct. 19, 2012, Pacers Sports & Entertainment and the Indiana Fever announced a marquee partnership with athletic retailer Finish Line that will feature the Finish Line logo on Fever team jerseys beginning in the 2013 season. The Finish Line brand will be integrated into Fever television broadcasts and team merchandise, team advertising and signage at Bankers Life Fieldhouse.

Where the Fever players are shown in uniform, Finish Line will be there too.

The multi-year agreement combines brand awareness with the Fever as well as activation of the Finish Line Ball Kids Program to be executed at all home games for the Fever and Indiana Pacers. Finish Line also will receive ingame advertising as part of the Pacers and Fever radio networks, and web links on FeverBasketball.com and BankersLifeFieldhouse.com.

"I am proud to partner with the Indiana Fever, one of the premiere women's professional sports teams in America," said Glenn Lyon, chairman and chief executive officer of Finish Line. "We are both teams that show dedication, commitment to our community and passion to be the best."


"Reaching agreement with Finish Line is one of the landmark moments in our franchise history," said Kelly Krauskopf, whose team won the 2012 WNBA championship just two days later. "Finish Line is a widely respected national brand in the athletic retail market. Partnering with such a reputable and prestigious company as Finish Line will enhance our own branding and visibility in the Indiana sports community and abroad."

Consumers in Central Indiana and all 12 WNBA markets will see the Finish Line logo during Fever radio and TV broadcasts as well as the Fever's Live Stream Webcast presented by Finish Line. Visitors to Bankers Life Fieldhouse will see the Finish Line logo aligned with the Fever on banners inside the building as well as on LED, courtside and scoreboard advertising during all Fever home games. A "Race to the Finish Line" scoreboard promotion also will take place during every Fever home game.

One of the most consistently competitive franchises in the WNBA, Indiana's jersey sponsorship became the sixth of its kind in the then-16-year league, joining the Phoenix Mercury, Los Angeles Sparks, Seattle Storm, New York Liberty and Washington Mystics. Tulsa added a jersey partner during the 2012-13 WNBA offseason.

[Pictured with Fever top executive Kelly Krauskopf are: Glenn Lyon, chairman and CEO of Finish Line; Herb Simon, owner and CEO of Pacers Sports & Entertainment, and Jim Morris, president of Pacers Sports & Entertainment.]

YEAR IN REVIEW



YWNBa

2013 RECORD BREAKDOWN



2013 Indiana Fever

Seated (I to r): Layshia Clarendon, Briann January, Equipment Manager Drew Stanich, Assistant Coach Stephanie White, Head Coach Lin Dunn, Assistant Coach Mickie DeMoss, Trainer Todd Champlin, Erin Phillips, Shavonte Zellous. Standing (I to r): Katie Douglas, Tamika Catchings, Erlana Larkins, Jessica Breland, Jessica Davenport, Jasmine Hassell, Jeanette Pohlen, Karima Christmas, Strength Coach/Performance Specialist Emily Novitsky.

	RECORD	HOME	ROAD	OT	By FG%	OVERALL	HOME	ROAD
All Games	16-18	9-8	7-10	0-3	-44%	12-17	7-8	5-9
Eastern	11-11	6-5	5-6	0-3	45-49%	3-1	1-0	2-1
Western	5-7	3-3	2-4		50-54%	1-0	1-0	0-0
					55-59%	0-0	0-0	0-0
By Month	WON	LOST			+60%	0-0	0-0	0-0
May	1	1						
June	2	6			HEAD COACH	RECORD	PE	RCENTAGE
July	5	2			Lin Dunn	16-18		.471
August	5	6						
September	3	3			OVERALL STREA	AKS		
•					Longest Win:	3		
	70+	<70			Longest Loss:	7		
Offense	12-7	4-11			Last Win:	9/13 vs. N	IY, 66-63	
Defense	2-15	14-3			Last Loss:	9/15 at C	ON, 80-82	OT
	.500+	<.500			HOME STREAKS			
vs. Opponent	6-11	9-7			Longest Win:	3		
					Longest Loss:	4		
At Start Of	OVERALL	HOME	ROAD		Last Win:	9/13 vs. N	IY, 66-63	
2nd Quarter					Last Loss:	9/10 vs. V	VAS, 67-6	9
Ahead:	8-5	7-2	1-3					
 Behind: 	5-12	2-5	3-7		ROAD STREAKS			
- Tied:	3-1	0-1	3-0		Longest Win:	3		
3rd Quarter					Longest Loss:	4		
Ahead:	12-6	7-4	5-2		Last Win:	9/6 at CH		
 Behind: 	3-11	2-4	1-7		Last Loss:	9/15 at C	ON, 80-82	OT
- Tied:	1-1	0-0	1-1					
4th Quarter					HOME ATTENDA	NCE_		
- Ahead:	12-5	6-2	6-3		17 Gam	nes		
 Behind: 	3-12	2-6	1-6		138,795 Tota	ıl		
- Tied:	1-1	1-0	0-1		8,164 Aver	rage		
					10,756 High	1		
MARGINS 1	2 3 4 5	. 4 7	0 0	10 11 12	13 14 15 16 17 18	19 20 21	22 23 2	1 25 24 2
WARGINS I Won By:	2 3 4 5 1 1	2 1	8 9 1 1	10 11 12 2 1	13 14 15 16 17 18 1 1 1 1 1	19 20 21 2	22 23 2	1 25 26 2
Lost By:	2 1 1		2	2 1	1 1 1		1	

Indiana was just the third team in WNBA history to make the playoffs after beginning with at least 7 losses in its first 8 games.

2013 DAY-BY-DAY RESULTS

Date	Opponent	R	esult		Home	Road	Total	High Scoring	High Rebounds	High Assists	Atten.
MAY											
24	at San Antonio	W	79- 64		0-0	1-0	1-0	Zellous-19 Catchings-19	Larkins-12	January-5	8,054
31 JUNE	ATLANTA	L	77- 86		0-1	1-0	1-1	Catchings-20	Larkins-10	January-7	10,756
5	at New York	L	68- 75	OT	0-1	1-1	1-2	Catchings-21	Catchings-8	January-5	7,617
8	PHOENIX	L	67-82		0-2	1-1	1-3	Zellous-29	Catchings-10	January-5	8,672
12	CONNECTICUT	L	61-73		0-3	1-1	1-4	Zellous-14	Christmas-8	Clarendon-4	6,283
16	at Washington	L	60- 64		0-3	1-2	1-5	Zellous-17	Larkins-7 Breland-7	Catchings-4 January-4	6,649
22	CHICAGO	L	61- 71		0-4	1-2	1-6	Zellous-17	Breland-7	January-3 Larkins-3	7,934
25	at Atlanta	L	60-76		0-4	1-3	1-7	Zellous-18	Christmas-10	January-5	10,155
28	TULSA	W	80-69		1-4	1-3	2-7	Catchings-28	Christmas-7	January-4	6,957
30 JULY	SEATTLE	W	71- 63		2-4	1-3	3-7	Catchings-18	Breland-10	Catchings-5	6,355
6	CONNECTICUT	W	78- 66		3-4	1-3	4-7	Catchings-22	January-7	Clarendon-3 Christmas-3 January-3	6,383
11	MINNESOTA	L	62-69		3-5	1-3	4-8	Zellous-14	Catchings-10	January-4	10,230
13	at New York	W	74- 53		3-5	2-3	5-8	Larkins-15	Catchings-7 Christmas-7	Catchings-4	6,772
19	WASHINGTON	W	77- 70		4-5	2-3	6-8	Zellous-16	Larkins-9	January-4	6,434
21	at Washington	W	65- 52		4-5	3-3	7-8	Catchings-23	Catchings-10 Larkins-10	Catchings-6	6,516
23	NEW YORK	L	72-77		4-6	3-3	7-9	January-21	Larkins-16	January-4	7,577
25 AUGUST	at Tulsa	W	71- 60		4-6	4-3	8-9	Catchings-23	Catchings-9	Zellous-5	5,018
1	at Connecticut	L	64-70		4-6	4-4	8-10	Zellous-20	Christmas-9	January-5	4,971
3	CHICAGO	W	79- 58		5-6	4-4	9-10	Catchings-17	Catchings-10 Larkins-10	Phillips-3	8,610
6	at Chicago	W	64-58		5-6	5-4	10-10	Catchings-18	Catchings-8	January-3	4,135
8	LOS ANGELES	L	64-74		5-7	5-4	10-11	Catchings-17	Larkins-13	Zellous-4	7,076
10	ATLANTA	W	80-66		6-7	5-4	11-11	Catchings-21	Larkins-11	January-5	9,271
14	at Phoenix	L	58-75		6-7	5-5	11-12	Catchings-16	Catchings-8	January-3	6,135
16	at Los Angeles	L	72- 94		6-7	5-6	11-13	Catchings-16 Phillips-16	Catchings-6	January-5	11,801
17	at Seattle	L	70-77		6-7	5-7	11-14	Catchings-21	Larkins-9	Clarendon-4	6,889
21	SAN ANTONIO	W	80- 63		7-7	5-7	12-14	Zellous-20	Catchings-7	Clarendon-4	7,416
									Larkins-7	January-4 Larkins-4	
24	at Minnesota	L	77-84		7-7	5-8	12-15	Catchings-22	Catchings-10	January-7	9,504
30	at New York	W	73-67		7-7	6-8	13-15	Catchings-22	Catchings-10	Larkins-4	6,621
SEPTEME											
4	at Atlanta	L	80-89	OT	7-7	6-9	13-16	Catchings-22	Larkins-17	Clarendon-5	4,019
6	at Chicago	W	82-77		7-7	7-9	14-16	January-23	Larkins-12	Larkins-6	5,996
7	CONNECTICUT	W	69-60		8-7	7-9	15-16	Catchings-15	Breland-9	Clarendon-6	9,826
10	WASHINGTON	L	67- 69		8-8	7-9	15-17	January-16	Larkins-9	January-4 Phillips-4	8,444
13	NEW YORK	W	66-63		9-8	7-9	16-17	Catchings-23	Catchings-10	January-4	10,571
15	at Connecticut	L	80- 82	OT	9-8	7-10	16-18	Christmas-21	Larkins-9 Pohlen-9	Clarendon-4 Larkins-4	8,478
Eastern C	Conference Semifinals								***************************************		
20	at Chicago	W	85-72		0-0	1-0	1-0	Zellous-20	Larkins-11	January-6	5,895
22	CHICAGO	W	79- 57		1-0	1-0	2-0	Catchings-18	Catchings-12	January-4	7,144
Eastern C 26	Conference Finals at Atlanta	L	79- 84		1-0	1-1	2-1	Catchings-21	Larkins-12	Christmas-4	4,238
29	ATLANTA	L	53- 67		1-1	1-1	2-2	Christmas-24	Larkins-7	Clarendon-4 Zellous-3	7,051

Indiana was just the fourth team in WNBA history to reach the playoffs after enduring a losing streak of at least seven games.


2013 FINAL STATISTICS

REGULAR SEASON (16-18)

DI AVED	_	00	MAINI		LD GC			POINT			EE TH			BOUN		ACT	DE	ъ0	СТІ	то.	DI I	DTC	
PLAYER Cotobings	30	GS 30	MIN 942	FG 179	FGA 452	.396	FG 36	FGA 112	.321	FT 136	FTA 158	.861	OFF 45	DEF 168	TOT 213	AST 71	74	DQ 0	STL 85	TO	BLK 31	530	
Catchings	4	4	143	21	54	.389	7	27	.259	11	11	1.000	5	6	11	6	3	0	7	11	2	60	15.0
Douglas Zellous	29	29	908	146	352	.415	39	112	.348	96	123	.780	27	73	100	48	93	1	27	54	21	427	
	32	32	946	110	316	.348	35	98	.357	60	74	.811	12	65	77	118	84	0	34	79	6	315	
January Christmas	34	28	913	101	271	.373	30	100	.300	60	74	.811	64	77	141	37	81	1	63	42	11	292	
Larkins	34	34	1022	103	189	.545	0	0	.500	63	89	.708	104	161	265	64	100	0	48	47	11	269	
Phillips	18	6	383	36	98	.367	23	48	.479	12	16	.750	4	15	19	29	22	0	15	14	1	107	
Breland	30	2	439	69	157	.439	0	0	.477	20	27	.741	50	71	121	17	38	0	17	34	31	158	
Clarendon	30	4	582	55	166	.331	7	27	.259	9	22	.409	18	36	54	55	66	1	16	40	1	126	
Pohlen	13	0	191	13	38	.342	9	24	.375	6	6	1.000	6	19	25	4	11	0	6	10	1	41	3.2
Goodlett	25	1	187	19	53	.358	0	0	.575	6	7	.857	16	24	40	4	17	0	2	10	2	44	1.8
Hassell	18	0	153	12	45	.267	0	1	.000	8	17	.471	10	9	19	7	21	0	4	7	1	32	1.8
Thorn	6	0	67	2	12	.167	1	6	.167	2	2	1.000	0	3	3	4	2	0	2	5	1	7	1.2
FEVER	34 -	-	6875	866	2203	.393	187	555	.337	489	626	.781	361	727	1088	464	612	3	326		120	2408	
OPPONENTS	34 -		6875	889	2034	.437	128	405	.316	490	618	.793	305	839	1144	485	604	3	237			239	
														_									
DI AVED			SINGLE				DT	_	B ALBI			E PER			DTC						T, T=T		DTC
PLAYER Catabings	MIN 39	REI		F ST 6) BI	PT		MIN 31.4	7.1	2.4	2.83	TO 1.7	1.03	PTS 17.7		FG 13	FGA 24	FT 17	FTA 19	REB 16	AST 11	PTS 32
Catchings		4	4	4	-	1				2.8			2.8		15.0			27					-
Douglas	40				5 4		18		35.7 31.3		1.5	1.75	1.9	0.50			12		15 17	16 19	12 7T	8	34
Zellous	38	7	5 7	4	6	3	29		29.6	3.4 2.4	1.7 3.7	1.06	2.5	0.72	14.7 9.8		10C 8T	20 18C	14	15	7C	10	29C 23C
January Christmas	37	10		4	4	3	21		26.9	4.1	1.1	1.85	1.2	0.19	8.6		8C	19C	6C	7C	10C	3T	21C
Larkins	36	17		6	5	1	15		30.1	7.8	1.9	1.41	1.4	0.32	7.9			10C	8	8T	17C	6C	16
Phillips	32	3	4	2	3	1	16		21.3	1.1	1.6	0.83	0.8	0.06	5.9		9	18	7	8	8	7	21
Breland	30	10		2	5	3	17		14.6	4.0	0.6	0.57	1.1	1.03	5.3			11C	3C	4C	10C	2C	17C
Clarendon	39	5	6	2	4	1	11		19.4	1.8	1.8	0.53	1.3	0.03	4.2		5C	12C	3C	4C	5C	6C	11C
Pohlen	34	9	2	2	3	1	12		14.7	1.9	0.3	0.46	0.8	0.08	3.2		5	11	4	5	9C	4	17
Goodlett	17	7	1	1	3	1	8		7.5	1.6	0.2	0.08	0.4	0.08	1.8		4T	7	2T	3	7C	1T	9
Hassell	26	4	2	2	1	1	9		8.5	1.1	0.4	0.22	0.4	0.06	1.8			•		U	, 0	•••	
Thorn	20	1	1	1	3	1	3		11.2	0.5	0.7	0.33	0.8	0.17	1.2		8	15	9	10	8	9	28
FEVER	225	42		16		9	82		202.2		13.6	9.59	13.3	3.53	70.8		43	86	34	40	50	27	110
OPPONENTS	225			16			94			33.6	14.3	6.97	16.4	5.03	70.5		41	86	40	54	50	29	111
PLAYOFFS (2-2)			FIE	LD GO	OALS	3-1	POINT	FG	FR	EE TH	ROWS	RE	EBOUN	DS								
PLAYER	G	GS	MIN	FG	FGA	PCT	FG	FGA	PCT	FT	FTA	PCT	OFF	DEF	TOT	AST	PF	DQ	STL		BLK		
Christmas	4	4	131	22	50	.440	5	12	.417	14	18	.778	10	14	24	10	15	0	4	12	4	63	15.8
Catchings	4	4	116	18	46	.391	2	10	.200	16	22	.727	6	25	31	9	10	0	6	11	1	54	13.5
Zellous	4	4	107	17	38	.447	5	12	.417	12	13	.923	4	11	15	8	12	0	1	0	2	51	12.8
Larkins	4	4	134	17	30	.567	0	0		9	9	1.000	13	28	41	5	15	0	1	10	6	43	10.8
January	4	4	119	10	27	.370	4	9	.444	6	7	.857	2	9	11	14	12	0	2	8	0	30	7.5
Clarendon	4	0	61	10	21	.476	3	5	.600	1	4	.250	0	2	2	8	6	0	2	6	0	24	6.0
Phillips	4	0	87	7	16	.438	4	10	.400	4	4	1.000	2	3	5	5	6	0	3	4	0	22	5.5
Pohlen	3	0	33	4	13	.308	1	9	.111	0	0		1	2	3	1	4	0	0	1	1	9	3.0
Hassell	3	0	13	0	3	.000	0	0		0	0		0	2	2	1	4	0	0	2	0	0	0.0
TEAM	4 -		800	105	244	.430	24	67	.358	62	77	.805	38	96	134	61	84	0	19	57	14	296	
OPPONENTS	4 -		800	100	245	.408	8	40	.200	72	90	.800	33	85	118	53	80	1	35	43	23	280	70.0
			SINGLE	-GAM	IF HIG	HS				Δ١	FRAG	E PER	GAME				CAR	FFR F	HGHS	(C=SF	T, T=T	IFD)	
PLAYER	MIN	REI					. PT	S	MIN	REB	AST	STL	TO	BLK	PTS		FG		FT	FTA	REB	AST	PTS
Christmas	35	9	4	1	4	2	24		32.7	6.0	2.5	1.00	3.0	1.00	15.8		7C		9C	10C	9C	4C	24C
Catchings	35	12		2	5	1	21		20.0	7.8	2.3	1.50	2.8	0.25	13.5		11	20	16	17	20	11	30

	SINGLE-GAME HIGHS						AVERAGE PER GAME						CAREER HIGHS (C=SET, T=TIED)									
PLAYER	MIN	REB	AST	ST	TO	BL	PTS	MIN	REB	AST	STL	TO	BLK	PTS		FG	FGA	FT	FTA	REB	AST	PTS
Christmas	35	9	4	1	4	2	24	32.7	6.0	2.5	1.00	3.0	1.00	15.8		7C	16C	9C	10C	9C	4C	24C
Catchings	35	12	4	2	5	1	21	29.0	7.8	2.3	1.50	2.8	0.25	13.5		11	20	16	17	20	11	30
Zellous	28	6	3	1	0	1	20	26.6	3.8	2.0	0.25	0.0	0.50	12.8		10	20	10	11	9	5	30
Larkins	36	12	3	1	4	4	15	33.5	10.3	1.3	0.25	2.5	1.50	10.8		8	13	6	7	20	3T	16
January	34	5	6	1	3	0	16	29.6	2.8	3.5	0.50	2.0	0.00	7.5		10	17	8	8	5T	7	24
Clarendon	17	1	4	1	2	0	9	15.3	0.5	2.0	0.50	1.5	0.00	6.0		4C	8C	1C	2C	1C	4C	9C
Phillips	26	2	2	2	2	0	7	21.6	1.3	1.3	0.75	1.0	0.00	5.5		6	12	4T	5	8	4	18
Pohlen	17	2	1	0	1	1	7	11.1	1.0	0.3	0.00	0.3	0.33	3.0		5	7C	0T	0T	3	2	14
Hassell	6	1	1	0	1	0	0	4.4	0.7	0.3	0.00	0.7	0.00	0.0		0C	2C	0C	0C	1C	1C	0C
TEAM	200	38	23	6	17	5	85	200.0	33.5	15.3	4.75	14.3	3.50	74.0		45	88	34	41	52	24	116
OPPONENTS	200	43	20	12	12	9	84	200.0	29.5	13.3	8.75	10.8	5.75	70.0		39	95	32	40	48	27	120

REGULAR SEASON RECORDS



ywnba

TEAM AND COACHING RECORDS

ANNUAL WON/LOSS RECORD																			
YEAR		ACH	OILD	W-L PC	Т.	HOME	RO	AD	PF	P	Δ.	PLAY	OFFS	FINISH					
2000		ne Donovan		9-23 .28		5-11	4-1		2213	229				Seventh	r. Fast				
2001		Fortner	1	0-22 .31		7-9	3-1		2153	224				Sixth, E					
2002	Nell	I Fortner	1	6-16 .50	0	10-6	6-1	10	2097	212	9	1-2	.333	Fourth,		Confe	rence	Semifi	inals)
2003		l Fortner	1	6-18 .47		11-6	5-1	2	2337	232				T-Fifth.					,
2004	Bria	n Winters	1	5-19 .44	1	10-7	5-1	2	2198	224	5			Sixth. E	ast				
2005		n Winters		21-13 .61		14-3	7-1		2170	213		2-2	.500	Second		(Conf	erenc	e Final	s)
2006		n Winters		21-13 .61		12-5	9-		2435	231		0-2	.000	Third, E					
2007		n Winters		21-13 .61		12-5	9-		2480	237		3-3	.500	Second					
2008		Dunn		7-17 .50		11-6	6-1		2473	245		1-2	.333	Fourth,					
2009		Dunn		22-12 .64		14-3	8-		2606	250		6-4	.600	First, Ea					,
2010		Dunn		21-13 .61		12-5	9-		2661	251		1-2	.333	Third, E					ials)
2011	Lin	Dunn	2	21-13 .61	8	13-4	8-	9	2643	251	0	3-3	.500	First, Ea					,
2012	Lin	Dunn	2	22-12 .64	7	13-4	9-	8	2663	245	9	7-3	.700	Second	, East	(WNB	A CH	AMPIC	ONS)
2013	Lin	Dunn	1	6-18 .47	1	9-8	7-1	0	2408	239	6	2-2	.500	Fourth,					
TOTALS			248	3-222 .52	8 1	53-82	95-1	40		-	2	6-25	.510						,
	TEA	M STATISTI	CS																
Offense	_		D.O.T.									****		DE D			-	DT0	****
YEAR	G	FG-A			A PCT		FT-A			DR	TR	AVG	Α	PF-D	ST	TO	BS	PTS	AVG
2000	32	796-1838		193-52			8-569			647	932	29.1	501	642-9	271	518		2213	69.2
2001	32	762-1822		157-44			2-591			649	935	29.2	458	600-5	242	491		2153	67.3
2002	32	731-1825		180-54			5-580			633	948	29.6	447	559-6	268	438		2097	65.5
2003	34	839-2011		210-60			9-563			654	988	29.1	539	668-5	299	474		2337	68.7
2004	34	791-2011	.393	166-48			0-580	.776			1101	32.4	555	639-12	261	486	134	2198	64.6
2005	34	784-1958		150-46			2-595				1012	29.8	493	668-6		477	95	2170	63.8
2006	34	873-2144		171-55			8-676				1094	32.2	501	606-3	354	528	93	2435	71.6
2007	34	907-2167		188-54			8-617				1153	33.9	511	646-5	308	589		2480	72.9
2008	34	876-2179		226-66			5-656				1127	33.1	500	727-6	324	585		2473	72.7
2009	34	890-2212		213-63			3-746				1122	33.0	527	692-6	373	531		2606	76.6
2010	34	941-2147		216-59			3-720				1106	32.5	567	705-4	331	551	171		78.3
2011	34	936-2114		223-58			8-695	.788			1073	31.6	556	609-4	299	502		2643	77.7
2012	34	930-2226		270-67				.814			1095	32.2	563	570-1	324	464		2663	78.3
2013	34	866-2203	.393	187-55	5 .337	489	9-626	./81	361	121	1088	32.0	464	612-3	326	451	120	2408	70.8
Defense	_	FO 4	D - 4	250			A	D.1	0.0	-	TD		•	DE D	C.T.	то.	ъс.	DTC	4110
Year	G	FG-A		3FG-			FT-A		OR	DR	TR	Avg	A	PF-D	ST	TO	BS	PTS	AVG
2000	32	839-1868		109-35			3-669			633	954	29.8	528	612-5	267	476	75	2290	71.6
2001	32	853-1899		131-36			2-583	.707		660	966	30.2	585	616-6	256	466		2249	70.3
2002	32	804-1817		162-46			9-503			644	932	29.1	507	647-9	226	470		2129	66.5
2003	34	837-1908		157-42			0-638			677	986	29.0	570	631-4	227			2321	68.3
2004	34	804-1865		121-35			6-695	.742		688	969	28.5	514	603-1	268	466		2245	66.0
2005	34	775-1798		123-36			0-642			711		29.1	435	644-2	234	558		2133	62.7
2006	34	883-2043		137-44			3-559	.739			1061	31.2	507	685-8	259	617		2316	68.1
2007	34	881-2192		158-48			0-608				1164	34.2	475	663-7	280			2370	69.7
2008	34	891-2127		135-41			0-706				1171	34.4	477	659-2	294	608		2457	72.3
2009	34	909-2118	.429	154-48	3 .319	529	9-692	./64	318	849	1167	34.3	498	700-8	271	638	116	2501	73.6

HEAD COACHES RECORDS

34

34

34

34

885-2128 .416

925-2182 .424

925-2154 .429

889-2034 .437

2010

2011

2012

2013

			OVERALL	PL	AYOFFS	
COACH	YEARS	SEASONS	W-L	PCT.	W-L	PCT.
Anne Donovan	2000	1	9-23	.281		
Nell Fortner	2001-03	3	42-56	.429	1-2	.333
Brian Winters	2004-07	4	78-58	.573	5-7	.417
Lin Dunn	2008 to present	6	119-85	.583	20-16	.556
TOTALS	•	14	248-222	.528	26-25	.510
A COLOT A NIT CO A CLIEC						

181-547 .331

179-534 .335 178-537 .331

128-405 .316

ASSISTANT COACHES

Micki DeMoss	2012-14
Lin Dunn	2004-07
Gary Kloppenburg	2008-11
Jim Lewis	2008-09
Julie Plank	2000-07
Shelley Patterson	2000-03
Stephanie White	2011 to present

From 2006-12, the Fever became the first WNBA team ever to record at least 20 wins seven times during an 8-year span.

481-655 .734 359 776 1135 33.4 537 431-576 .748 356 813 1169 34.4 485

567-716 .792 339 783 1122 33.0 497 687-3 282 603 120 2518 74.1

490-618 .793 305 839 1144 33.6 485 604-3 237 556 171 2396 70.5

647-1 644-4

269 542 134 2510

242 592 168 2459 72.3

73.8

ATTENDANCE

ANNUAL ATTENDANCE FIGURES

VFΔD	HOME	HOME ATTENDANCE	HOME AVG (HIGH)	WNBA RANK	AWAY	AWAY ATTENDANCE	AWAY AVG (HIGH)	TOTAL	TOTAL ATTENDANCE	TOTAL AVG
2000	16	180.270	11,267 (13,178)	4th	16	149.332	9,333 (19,093)	32	329.602	10.300
2001	16	138,922	8,683 (15,198)	8th	16	144,491	9,031 (16,050)	32	283,413	8,857
2002	16	134,945	8,434 (15,488)	9th	16	134,245	8,390 (14,986)	32	269,190	8,412
2003	17	141,778	8,340 (18,345)	8th	17	138,002	8,118 (15,424)	34	279,780	8,229
2004	17	129,018	7,589 (9,656)	10th	17	148,092	8,711 (14,956)	34	277,110	8,150
2005	17	142,494	8,382 (9,823)	7th	17	129,590	7,622 (11,903)	34	272,084	8,002
2006	17	122,468	7,204 (9,312)	10th	17	119,719	7,042 (12,947)	34	242,187	7,123
2007	17	122,855	7,227 (10,542)	11th	17	133,915	7,877 (13,320)	34	256,770	7,552
2008	17	130,941	7,702 (10,533)	10th	17	134,243	7,897 (19,393)	34	265,184	7,800
2009	17	134,964	7,939 (10,050)	6th	17	134,265	7,898 (11,595)	34	269,229	7,919
2010	17	140,504	8,265 (10,076)	6th	17	132,016	7,766 (10,995)	34	272,520	8,015
2011	17	136,915	8,054 (11,521)	6th	17	124,386	7,317 (11,587)	34	261,301	7,685
2012	17	128,897	7,582 (9,403)	6th	17	115,707	6,806 (9,523)	34	244,604	7,194

LARGEST ATTENDANCE FIGURES

SEASON TOTAL

180.270 in 2000 142.494 in 2005

141,778 in 2003

140,504 in 2010

SEASON AVERAGE

11,267 in 2000 (16 games) 8,683 in 2001 (16 games)

LARGEST HOME ATTENDANCE

18,345 vs. Washington, 5/31/03

15,488 vs. Miami, 8/11/02

15,198 vs. Detroit, 8/12/01

13,178 vs. New York, 6/23/00

13.093 vs. Cleveland, 8/23/03

13,014 vs. Detroit, 6/1/02

12,671 vs. Charlotte, 7/22/00

12.575 vs. Orlando, 6/2/00 12,213 vs. Detroit, 8/7/00

12,060 vs. Portland, 7/3/00

LARGEST AWAY ATTENDANCE

*19,393 at New York, 7/19/08

19,093 at Washington, 7/20/00

16,050 at New York, 6/2/01

16,021 at Washington, 7/22/01

15,424 at New York, 8/20/03

14,986 at Washington, 8/6/02 14,970 at Washington, 6/7/02

14,956 at Washington, 7/1/04

13,791 at New York, 7/9/01

13,560 at Minnesota, 9/3/04

13,461 at Washington, 7/29/03

* Liberty Outdoor Classic (Arthur Ashe Stadium)



The Liberty Outdoor Classic at Arthur Ashe Stadium in New York was the site of the largest audience ever to watch a Fever game.

ANNUAL STATISTICAL LEADERS

DOINTS DED CAME			2 DT F	DEDCENTAGE			ACCICT	·c	ACT	AVC
POINTS PER GAME	TD	4110		S PERCENTAGE	ВОТ	FO FO A	ASSIST		AST	AVG
(MIN 300 POINTS)	TP	AVG	•	3-PT FGA)		FG-FGA		Briann January	118	3.7
2013 Tamika Catchings	530	17.7		Erin Phillips	.479	23-48		Briann January	122	3.9
2012 Tamika Catchings	590	17.4		Erin Phillips	.438	28-64		Tamika Catchings	115	3.5
2011 Tamika Catchings	511	15.5		Jeanette Pohlen	.468	29-62		Tamika Catchings	135	4.0
2010 Tamika Catchings	618	18.2		Tamika Catchings	.448	47-105		Tamika Catchings	107	3.1
2009 Katie Douglas	547	17.6		Katie Douglas	.349	66-189		Katie Douglas	106	3.2
2008 Katie Douglas	516	15.6		Ebony Hoffman	.456	26-57		Tamika Catchings	98	4.7
2007 Tamika Catchings	348	16.6		Anna DeForge	.410	43-105		Tamika Catchings	119	3.7
2006 Tamika Catchings	521	16.3		Tamika Whitmore	.395	15-38		Tamika Catchings	143	4.2
2005 Tamika Catchings	501	14.7		Tully Bevilaqua	.379	44-116		Tamika Catchings	115	3.4
2004 Tamika Catchings	568	16.7		Kelly Miller	.411	46-112		Tamika Catchings	114	3.4
2003 Tamika Catchings	671	19.7		Niele Ivey	.393	33-84		Tamika Catchings	118	3.7
2002 Tamika Catchings	594	18.6		Tamika Catchings	.394	76-193	2001		114	3.6
2001 Rita Williams	380	11.9	2001		.411	23-56	2000	Rita Williams	101	3.2
2000 Kara Wolters	370	11.9	2000	Monica Maxwell	.397	62-156				
								ED SHOTS	BKS	AVG
TOTAL POINTS	TP	AVG		CENTAGE				tie-Tamika Catchings		1.0
2013 Tamika Catchings	530	17.7	(MIN 45			FT-FTA		tie-Jessica Breland	31	1.0
2012 Tamika Catchings	590	17.4		Tamika Catchings	.861	136-158		Tamika Catchings	29	0.9
2011 Tamika Catchings	511	15.5		Briann January	.874	76-87	2011		45	1.3
2010 Tamika Catchings	618	18.2		Tamika Catchings	.883			Tammy Sutton-Brown		1.6
2009 Katie Douglas	547	17.6		Tamika Catchings		157-185		Tammy Sutton-Brown		1.5
2008 Katie Douglas	516	15.6		Ebony Hoffman	.896	69-77		Tammy Sutton-Brown		1.7
2007 Tammy Sutton-Brov		12.0		Tan White	.850	51-60		Tammy Sutton-Brown		1.4
2006 Tamika Whitmore	528	15.5		Tan White	.841	53-63		Tamika Catchings	35	1.1
2005 Tamika Catchings	501	14.7		Tamika Whitmore	.821			Kelly Schumacher	24	0.7
2004 Tamika Catchings	568	16.7	2005	Kelly Miller	.848	67-79	2004	Tamika Catchings	38	1.1
2003 Tamika Catchings	671	19.7	2004	Kelly Miller	.877	50-57	2003	Tamika Catchings	35	1.0
2002 Tamika Catchings	594	18.6		Stephanie White	.938	45-48		Tamika Catchings	43	1.3
2001 Rita Williams	380	11.9		Nikki McCray	.816	84-103	2001	. ,	29	1.0
2000 Kara Wolters	370	11.9		Nadine Malcolm	.871	56-62	2000	Kara Wolters	49	1.6
			2000	Monica Maxwell	.862	50-58				
FG PERCENTAGE							STEALS	3	STL	AVG
(MIN 45 FGA)	PCT	FG-FGA	REBOU	INDS PER GAME	REB	AVG	2013	Tamika Catchings	85	2.8
2013 Erlana Larkins	.545	103-189	2013	Erlana Larkins	265	7.8	2012	Tamika Catchings	70	2.1
2012 Erlana Larkins	.509	55-108	2012	Tamika Catchings	258	7.6	2011	Tamika Catchings	67	2.0
2011 Jessica Davenport	.529	145-274	2011	Tamika Catchings	233	7.1	2010	Tamika Catchings	77	2.3
2010 Jessica Davenport	.571	96-168	2010	Tamika Catchings	242	7.1	2009	Tamika Catchings	99	2.9
2009 Jessica Davenport	.527	29-55	2009	Tamika Catchings	245	7.2	2008	Tully Bevilaqua	59	2.0
2008 Tammy Sutton-Brov	vn .495	143-289	2008	Ebony Hoffman	258	7.8	2007	Tamika Catchings	66	3.1
2007 Tammy Sutton-Brov	vn .485	149-307	2007	Tamika Catchings	189	9.0	2006	Tamika Catchings	94	2.9
2006 Tamika Whitmore	.457	199-435	2006	Tamika Catchings	240	7.5	2005	Tamika Catchings	90	2.6
2005 Jurgita Streimikyte	.461	82-178	2005	Tamika Catchings	264	7.8	2004	Tamika Catchings	67	2.0
2004 Kelly Schumacher	.469	92-196	2004	Tamika Catchings	249	7.3	2003	Tamika Catchings	72	2.1
2003 Natalie Williams	.485	176-363	2003	Tamika Catchings	272	8.0	2002	Tamika Catchings	94	2.9
2002 Kelly Schumacher	.506	45-89		Tamika Catchings	276	8.6	2001	.,	72	2.3
2001 Jurgita Streimikyte	.472	99-207		Olympia Scott	161	5.0	2000	Rita Williams	76	2.4
2000 Kara Wolters	.561	148-264		Kara Wolters	164	5.3				

FEVER VS. WNBA - ALL-TIME SERIES

ALL-TIME REGULAR-SEASON SERIES VS. EASTERN CONFERENCE

					MAR	GINS	IND	PTS	OPF	PTS
TEAM	2013	OVERALL	HOME	ROAD	HI	LO	HI	LO	HI	LO
Atlanta	1-3	12-13	9-4	3-9	+19	-16	95	58	93	62
Charlotte	-	12-12	10-2	2-10	+21	-30	92	37	85	46
Chicago	3-1	27-6	15-2	12-4	+29	-19	92	58	88	51
Cleveland	-	5-8	3-4	2-4	+13	-24	87	53	86	46
a-Connecticut	2-3	21-32	13-14	8-18	+34	-28	95	55	95	46
Detroit **	-	18-18	12-5	6-13	+31	-37	85	40	111	54
Miami	-	3-6	2-3	1-3	+21	-6	80	52	72	54
New York	3-2	32-20	18-7	14-13	+33	-21	96	53	102	44
Washington	2-2	35-17	19-7	16-10	+32	-21	92	48	91	42
All-Time vs. Fast	11-11	165-132	101-48	64-84						

VS. WESTERN CONFERENCE

					MAR	GINS	IND	PIS	OPF	, 517
TEAM	2013	OVERALL	HOME	ROAD	HI	LO	HI	LO	HI	LO
Houston	-	5-11	4-4	1-7	+25	-26	84	45	93	56
Los Angeles	0-2	8-17	6-6	2-11	+35	-31	98	51	94	56
Minnesota	0-2	12-14	6-7	6-7	+38	-22	91	45	96	51
Phoenix	0-2	16-9	9-4	7-5	+22	-17	110	56	106	56
Portland	-	2-2	0-2	2-0	+18	-4	81	64	72	58
Sacramento	-	7-10	6-2	1-8	+15	-21	79	50	82	50
b-San Antonio	2-0	14-12	7-6	7-6	+34	-19	82	53	88	47
Seattle	1-1	12-14	10-3	2-11	+28	-27	90	51	89	45
c-Tulsa **	2-0	7-1	4-0	3-1	+33	-5	100	71	79	58
All-Time vs. West	5-7	83-90	52-34	31-56						
All-Time Overall		248-222	153-82	95-140						

a-formerly Orlando Miracle, 1999-02

MONTH-BY-MONTH

YEAR	MAY	JUNE	JULY	AUGUST	SEPTEMBER	EASTERN CONFERENCE	WESTERN CONFERENCE	OVERALL
2000		3-10	4-9	2-4		7-14	2-9	9-23
2001	0-1	4-8	4-8	2-5		7-14	3-8	10-22
2002		6-8	5-7	5-1		12-9	4-7	16-16
2003	1-1	6-5	6-4	3-8		12-12	4-6	16-18
2004	1-2	7-4	4-9	0-0	3-4	8-12	7-7	15-19
2005	3-1	5-4	6-4	7-4		14-6	7-7	21-13
2006	4-1	8-4	5-5	4-3		12-8	9-5	21-13
2007	3-0	7-4	7-6	4-3		12-8	9-5	21-13
2008	3-2	4-6	5-6	1-1	4-2	12-8	5-9	17-17
2009		6-2	8-2	6-4	2-4	17-5	5-7	22-12
2010	2-3	7-3	7-2	5-5		13-9	8-4	21-13
2011		7-3	7-3	5-4	2-3	13-9	8-4	21-13
2012	3-0	5-5	2-2	6-1	6-4	15-7	7-5	22-12
2013	1-1	2-6	5-2	5-6	3-3	11-11	5-7	16-18
TOTALS	21-12 .636	77-72 .517	75-69 .521	55-49 .529	20-20 .500	165-132 .556	83-90 .480	248-222 .528

b-formerly Utah Starzz, 1997-02

c-formerly Detroit Shock, 1997-09

^{**} Detroit/Tulsa franchise records are split between Eastern and Western Conferences

INDIANA FEVER TEAM RECORDS

Most Consecutive Losses

RECORDS AND STREAKS	Most Consecutive Losses
All-Time Record	10, 6/18/00 to 7/8/00
248-222 (.528)	7, 5/31/13 to 6/25/13
Home: 153-82 (.651)	6, 7/20/07 to 7/29/07
Road: 95-140 (.404)	6, 7/19/04 to 7/31/04
Overtime: 13-19 (.406)	6, 8/2/03 to 8/12/03
Home: 6-4 (.600)	Most Consecutive Home Losses
Road: 7-15 (.318)	8, 6/10/00 to 7/8/00
Playoffs: 26-25 (.510)	4, 5/31/13 to 6/22/13
Home: 18-7 (.720)	4, 7/16/08 to 8/28/08
Road: 8-18 (.308)	4, 7/26/03 to 8/12/03
Overtime: 3-3 (.500)	4, 7/10/02 to 7/19/02
Most Wins, Season	Most Consecutive Road Losses
22 in 2012, 2009	7, 7/1/04 to 7/31/04
21 in 2011, 2010, 2007, 2006, 2005	6, 6/21/02 to 7/30/02
Fewest Wins, Season	Most Home Wins, Season
9 in 2000	14 in 2009
10 in 2012	14 in 2005
10 in 2001	13 in 2012
Most Losses, Season	13 in 2011
23 in 2000	12 in 2010
22 in 2001	12 in 2007
19 in 2004	12 in 2006
Fewest Losses, Season	Best Home Percentage, Season
12 in 2012, 2009	.824 (14-3) in 2009, 2005
13 in 2011, 2010, 2007, 2006, 2005	.765 (13-4) in 2012, 2011
Best Percentage, Season	.706 (12-5) in 2010, 2007, 2006
.647 (22-12) in 2012, 2009	Worst Home Percentage, Season
.618 (21-13) in 2011, 2010, 2007, 2006, 2005	.313 (5-11) in 2000
.500 (17-17) in 2008	Most Road Wins, Season
.500 (16-16) in 2002	9 in 2012, 2010, 2007, 2006
Worst Percentage, Season	8 in 2011, 2009
.281 (9-23) in 2000	Best Road Percentage, Season .529 (9-8) in 2012, 2010, 2007, 2006
.312 (10-22) in 2001 Most Consecutive Wins	
11, 6/9/09 to 7/17/09	.471 (8-9) in 2011, 2009 Worst Road Percentage, Season
7, 6/21/11 to 7/13/11	.188 (3-13) in 2001
6, 7/1/07 to 7/18/07	Best Month by Percentage
5, 8/23/12 to 9/1/12	1.000 (3-0) in May 2012
5, 8/6/10 to 8/15/10	1.000 (3-0) in May 2007
5, 7/16/10 to 7/27/10	.857 (6-1) in August 2012
5, 7/28/09 to 8/8/09	.833 (5-1) in August 2002
Most Consecutive Home Wins, Overall	.800 (8-2) in July 2009
13, 6/9/09 to 8/27/09	.800 (4-1) in May 2006
13, 7/22/02 to 7/10/03	Worst Month by Percentage
7, 5/23/10 to 7/8/10	.000 (0-1) in May 2001
7, 5/20/06 to 6/29/06	.231 (3-10) in June 2000
6, 8/16/12 to 9/12/12	.250 (2-6) in June 2013
6, 6/14/11 to 7/13/11	Most Overtime Games, Season
6, 5/19/07 to 6/13/07	4 in 2009
6, 5/22/05 to 6/24/05	3 in 2013, 2010, 2008, 2005, 2001
Most Consecutive Home Wins, Season	Fewest Overtime Games, Season
13, 6/9/09 to 8/27/09	1 in 2000, 2002, 2011
8, 5/31/03 to 7/10/03	Most Overtime Wins, Season
7, 5/23/10 to 7/8/10	2 in 2010, 2009, 2006, 2003
7, 5/20/06 to 6/29/06	Most Overtime Losses, Season
6, 8/16/12 to 9/12/12	3 in 2013
6, 6/14/11 to 7/13/11	Most Overtime Periods, Game
6, 5/19/07 to 6/13/07	3, Indiana at New York, 6/26/08 (Lost, 96-102; 92-92; 88-88; 72-72)
6, 5/22/05 to 6/24/05	2, Indiana at Atlanta, 6/6/09 (Lost, 86-87; 79-79; 71-71)
Most Consecutive Road Wins	2, Los Angeles at Indiana, 5/29/08 (Won, 82-78; 69-69; 65-65)
3, 7/13/13 to 7/25/13	2, Indiana at Chicago, 8/7/07 (Won, 75-70; 64-64; 59-59)
3, 8/23/12 to 8/30/12	2, Indiana at Washington, 6/18/05 (Lost, 78-88; 73-73, 64-64)
3, 7/28/11 to 8/5/11	2, Indiana at Houston, 5/29/05 (Lost, 78-86; 67-67; 63-63)
3, 6/19/09 to 7/10/09	2, Indiana at Connecticut, 6/26/03 (Won, 94-90; 80-80; 73-73)
3, 6/8/07 to 6/24/07	

The Fever set franchise records in 2009 with an 11-game win streak overall and a 13-game streak at Bankers Life Fieldhouse.

RECORDS AND STREAKS

HIGHEST AVERAGE PPG

SEASON

78.3 (2663) in 2012 78.3 (2661) in 2010

77.7 (2643) in 2011

76.6 (2606) in 2009

LOWEST AVERAGE PPG

SEASON

63.8 (2170 points) in 2005

64.6 (2198) in 2004

MOST POINTS SCORED SEASON

2663 (78.3 per game) in 2012

2661 (78.3) in 2010

2643 (77.7) in 2011

2606 (76.6) in 2009

GAMÈ

110 vs. Phoenix, 8/13/10

104 vs. Phoenix, 8/8/10

103 vs. Phoenix, 9/14/08

100 vs. Tulsa, 7/8/10

98 vs. Los Angeles, 7/31/11

96 at New York, 30T, 6/26/08

95 vs. Connecticut, 6/21/12

94 vs. Connecticut, ot, 7/30/09

94 at Connecticut, 20T, 6/26/03

92 vs. Atlanta, 5/19/12

92 vs. Charlotte, ot, 6/18/06 92 at Washington, ot, 7/29/03

HALF

59 at Portland (2nd), 6/20/02

57 vs. Tulsa (2nd), 9/23/12

57 vs. Connecticut (1st), 6/21/12

57 vs. Phoenix (1st), 9/14/08

56 vs. Phoenix (2nd), 8/13/10 56 vs. Tulsa (1st), 7/8/10

55 vs. Atlanta (1st), 7/6/10

55 vs. Atlanta (1st), 6/19/10

55 at Washington (2nd), 8/2/09

54 vs. Phoenix (1st), 9/9/12

54 vs. Phoenix (1st), 8/13/10

54 at Chicago (1st), 7/10/09

OUARTER

35 vs. Tulsa (2nd), 7/8/10

33 at Phoenix (2nd), 8/8/10

33 at Chicago (1st), 7/10/09

32 vs. Connecticut (2nd), 6/21/12

32 vs. Connecticut (1st), 7/13/11

32 vs. New York (2nd), 5/30/06 31, six times (last at New York (3rd), 7/13/13)

OVERTIME

18 vs. Phoenix, ot. 7/1/01

16 at New York (1st), 3ot, 6/26/08

15 at New York, ot, 6/13/06

14 at Chicago, ot, 5/22/10

14 at New York, ot, 6/26/09

14 at Connecticut (2nd), 2ot, 6/26/03

FEWEST POINTS SCORED

SEASON

2097 (65.5 ppg) in 2002

2153 (67.3) in 2001

GAME

37 at Charlotte, 6/26/04

40 at Detroit, 8/25/05

41 at Charlotte, 5/28/04

45 at Minnesota, 7/19/05 45 vs. Houston, 6/5/02

HALF

12 at Charlotte (2nd), 5/28/04

17 at Detroit (2nd), 8/25/05

17 at Charlotte (2nd), 6/26/04

QUARTER

4 at Atlanta (4th), 5/16/10

5 at Los Angeles (2nd), 7/7/06

6, five times (last at New York (4th), 7/13/13)

OVERTIME

2 vs. San Antonio, ot, 7/24/07

2 vs. Seattle, ot, 6/4/01

4, six times (last at Atlanta, ot, 9/4/13)

LARGEST LEAD

GAME

+38 at Minnesota (89-51), 6/6/10

+35 vs. Los Angeles (98-63), 7/31/11

+34 vs. Connecticut (95-61), 6/21/12

+34 vs. San Antonio (81-47), 7/23/03

+33 at New York (77-44), 8/8/06

+32 vs. Washington (83-51), 8/21/11

+31 vs. Detroit (85-54), 7/6/03 +29 at Chicago (83-54), 7/10/09

+29 at Connecticut (75-46), 5/27/08

HALF

+31 vs. Tulsa (57-26, 2nd), 9/23/12

+31 at Chicago (54-23, 1st), 7/10/09 +27 vs. Connecticut (57-30, 1st), 6/21/12

+27 vs. Connecticut (57-30, 18t), 6/21/1 +26 vs. Chicago (47-21, 1st), 6/21/06

+25 vs. San Antonio (45-20, 2nd), 7/23/03

+25 vs. New York (46-21, 1st), 6/7/03

QUARTER

+25 at New York (31-6, 3rd), 7/13/13

+25 vs. Seattle (29-4, 2nd), 6/13/07

+25 vs. Chicago (31-6, 1st), 6/21/06

+19 vs. Tulsa (35-16, 2nd), 7/8/10

+18 at Phoenix (30-12, 4th), 8/8/10

+18 vs. Detroit (28-10, 4th), 6/21/09

ANY TIME OF GAME

+41 vs. Los Angeles (93-52, 4:02, 4th), 7/31/11

+38 at Minnesota (89-51, 0:19, 4th), 6/6/10

+38 vs. San Antonio (81-43, 1:23, 2nd), 7/23/03

+37 at New York (66-29, 6:22, 4th), 8/8/06

+37 vs. Detroit (81-44, 4:56, 2nd), 7/6/03

+36 vs. Tulsa (85-49, 9:33, 4th), 7/8/10

LARGEST LEAD, OVERTIME GAME

9 vs. Connecticut (94-85), 7/30/09

8 vs. Phoenix (86-78), 7/1/01

7 vs. Charlotte (92-85), 6/18/06

LARGEST DEFICIT

GAME

- -37 at Detroit (111-74), 6/18/00
- -31 at Los Angeles (82-51), 7/19/04
- -30 at Charlotte (80-50), 8/20/03
- -28 at Connecticut (83-55), 9/2/11
- -26 vs. Connecticut (84-58), 8/28/08
- -26 at Houston (93-67), 6/24/00

HALF

- -35 at Detroit (66-31, 2nd), 6/18/00
- -31 vs. San Antonio (60-29, 2nd), 7/5/12
- -31 at Charlotte (50-19, 2nd), 8/20/03
- -29 vs. Connecticut (54-25, 1st), 8/28/08
- -28 at Houston (54-26, 1st), 7/6/01

QUARTER

- -20 vs. Connecticut (30-10, 2nd), 8/28/08
- -18 vs. San Antonio (31-13, 4th), 7/5/12
- -17 at Connecticut (29-12, 4th), 8/1/13
- -17 at San Antonio (27-10, 1st), 7/23/09
- -16 at Chicago (22-6, 3rd), 7/6/10
- -16 at New York (28-12, 2nd), 6/5/07

ANY TIME OF GAME

- -41 at Detroit (111-70, 1:05, 2nd), 6/18/00
- -35 vs. Connecticut (60-25, 9:01, 3rd), 8/28/08
- -35 at Seattle (70-35, 4:26, 3rd), 7/27/07
- -33 at Seattle (76-43, 2:18, 2nd), 6/10/03
- -32 at San Antonio (75-43, 7:34, 4th), 7/23/09
- -32 at Houston (78-46, 6:36, 2nd), 7/6/01

BEST COMEBACKS

BY FEVER

- 19 (11:49 1st half, trailed 26-7) vs. Phoenix, 7/1/01 (Won, 86-78, от) 18 (5:22 3rd quarter, trailed 65-47) vs. New York, 6/10/11 (Lost, 81-80) 18 (8:30 2nd quarter, trailed 34-16) vs. Sacramento, 6/24/08 (Won, 78-
- 73)
 18 (12:53 1st half, trailed 22-4) vs. New York, 7/10/03 (Won, 76-69)
 17 (2:34 3rd quarter, trailed 50-33) at New York, 6/26/09 (Won, 82-81,
- 17 (2:34 3rd quarter, trailed 50-33) at New York, 6/26/09 (Won, 82-81 ot)
 17 (6:53, 3rd quarter, trailed 54-37) vs. Detroit, 6/21/09 (Won, 82-70)

17 (17:31 2nd half, trailed 39-22) at Miami, 6/1/00 (Won, 57-54) BY OPPONENTS

- 23 (4:41 1st half, led 41-18) vs. Detroit, 6/9/04 (Lost, 83-79)
- 19 (0:55.6 2nd quarter, led 37-18) vs. Los Angeles, 5/29/08 (Won, 82-
- 18 (3:20 2nd quarter, led 41-23) vs. San Antonio, 7/5/12 (Lost, 88-72)
- 18 (8:08 1st half, led 29-11) at Houston, 5/29/05 (Lost, 86-78, 20T) 18 (12:27 2nd half, led 55-37) at New York, 6/30/00 (Lost, 72-70)

LARGEST SWING IN POINTS [FROM DOUBLE-DIGIT DEFICIT] BY FEVER

- 38 (8:58 2nd quarter, trailed 27-13; 1:09 4th quarter, led 80-56) vs. Detroit, 8/15/09 (Won 82-59)
- 38 (6:57 1st half, trailed 30-17; 1:01 2nd half, led 81-56) at Washington,
 7/2/00 (Won, 81-58)
 32 (6:53 3rd quarter, trailed 54-37; 1:58 4th quarter, led 77-62) vs.
- Detroit, 6/21/09 (Won, 82-70) 31 (2:04 1st guarter, trailed 17-6; 4:13 4th guarter, led 71-51) at Sai
- 31 (2:04 1st quarter, trailed 17-6; 4:13 4th quarter, led 71-51) at San Antonio, 5/24/13 (Won 79-64)

BY OPPONENTS

- 43 (8:30 1st half, led 24-11; 0:00 2nd half, trailed 80-50) at Charlotte, 8/20/03 (Lost, 80-50)
- 34 (3:20 2nd quarter, led 41-23; 0:09.3 4th quarter, trailed 88-72) vs. San Antonio, 7/5/12 (Lost 88-72)
- 28 (8:08 1st half, led 29-11; 2:48 2nd oτ, trailed 77-67) at Houston, 5/29/05 (Lost 86-78, 2οτ)
- 27 (4:41 1st half, led 41-18; 0:25 2nd half, trailed 79-75) vs. Detroit, 6/9/04 (Lost 83-79)

MOST FG MADE

SEASON

941 in 2010 936 in 2011

930 in 2012

907 in 2007

GAME

- 43 vs. Phoenix, 8/13/10
- 42 at Phoenix, 8/8/10
- 38 vs. Tulsa, 7/8/10
- 36, five times (last vs. Connecticut, 6/21/12)

FEWEST FG MADE

SEASON

731 in 2002

762 in 2001

GAME

- 9 at Charlotte, 6/26/04
- 13 vs. Houston, 6/5/02
- 15 vs. Detroit, 5/20/06

MOST FG ATTEMPTED SEASON

2226 in 2012

- 2212 in 2009
- 2203 in 2013
- 2179 in 2008

GAME

- 86 vs. Los Angeles, 20T, 5/29/08
- 83 at New York, 30T, 6/26/08
- 81 at Detroit, ot, 9/4/09
- 79 at Connecticut, ot, 6/19/12
- 78, three times (last at Phoenix, ot, 6/19/11)

FEWEST FG ATTEMPTED

SEASON 1822 in 2001

1825 in 2002

GAME

- 43 at Detroit, 8/25/05
- 44 vs. Sacramento, 7/25/06
- 44 at Portland, 6/20/02
- 44 vs. New York, 6/8/02
- 44 at Detroit, 6/2/02

HIGHEST FG PERCENTAGE

SEASON

- .443 (936-2114) in 2011
- .438 (941-2147) in 2010
- .433 (796-1838) in 2000
- .419 (907-2167) in 2007

GAME

- .583 at Phoenix (42-72), 8/8/10
- .573 vs. Phoenix (43-75), 8/13/10
- .566 at New York (30-53), 6/11/11
- .549 at Sacramento (28-51), 6/14/03
- .547 at Washington (29-53), 6/21/11

LOWEST FG PERCENTAGE

SEASON

.3931 (866-2203) in 2013 .3933 (791-2011) in 2004

.400 (784-1958) in 2005

GAME

.188 at Charlotte (9-48), 6/26/04 .217 vs. Houston (13-60), 6/5/02 .263 vs. Detroit (15-57), 5/20/06

.266 at Detroit (17-64), 8/9/02

.271 at Charlotte (16-59), 5/28/04

MOST 3-POINT FG MADE

SEASON

270 in 2012 226 in 2008

223 in 2011

216 in 2010

GAME

15 vs. Connecticut, 6/21/12 13 vs. New York, 6/2/12 13 at Phoenix, 7/27/08

13 at Washington, ot, 7/29/03

12, four times (last vs. Atlanta, 8/18/12)

FEWEST 3-POINT FG MADE

SEASON

150 in 2005 157 in 2001

GAME

0 vs. Houston, 7/16/06 0 at Houston, 5/31/06

0 vs. Detroit, 7/15/05

1, eight times (last vs. Los Angeles, 8/8/13)

MOST 3-POINT FG ATTEMPTED

SEASON

675 in 2012

662 in 2008

637 in 2009

600 in 2003

GAME

32 at Phoenix, 7/29/07

30 at Phoenix, 7/27/08

30 at Washington, ot, 7/29/03

29 vs. Connecticut, 7/14/10

29 at New York, ot, 6/26/09

FEWEST 3-POINT FG ATTEMPTED

SEASON 446 in 2001

468 in 2005

GAME

5 at Charlotte, 7/23/05

5 vs. Phoenix, 5/24/05

6 at Connecticut, 8/23/05

6 at Miami, 6/1/00

HIGHEST 3-POINT FG PERCENTAGE

SEASON

.400 (270-675) in 2012

.379 (223-589) in 2011 .370 (193-521) in 2000

.365 (216-591) in 2010

GAME

.750 at Chicago (9-12), 9/4/11

.647 vs. Connecticut (11-17), 7/13/11

.643 at Connecticut (9-14), 8/11/06

.643 vs. New York (9-14), 5/30/06 .636 vs. Detroit (7-11), 8/12/01

LOWEST 3-POINT FG PERCENTAGE

SEASON

.310 (171-551) in 2006

.321 (150-468) in 2005

GAME

.000 vs. Detroit (0-15), 7/15/05

.000 at Houston (0-13), 5/31/06 .000 vs. Houston (0-7), 7/16/06

.067 at Seattle (1-15), 6/17/11

.077 at San Antonio (1-13), 5/23/06

.077 at Charlotte (1-13), 8/20/03

MOST FT MADE

SEASON

613 in 2009 563 in 2010

548 in 2011

533 in 2012

GAME

34 vs. Phoenix, ot, 7/1/01

33 vs. Detroit, 5/20/06

31 vs. Connecticut, ot, 7/30/09

31 vs. Washington, 6/3/07

31 at Portland, 6/20/02

CONSECUTIVE

33, 7/29/03 to 8/3/03 (last 7 at Washington, 7/29; 15-15 at Detroit, 8/2; 11-11 at Connecticut, 8/3)

32, 9/1/12 to 9/7/12 (last 16 vs. Chicago, 9/1; 12-12 at Atlanta, 9/5; first 4 at San Antonio. 9/7)

32, 6/15/08 to 6/22/08 (last 5 vs. San Antonio, 6/15; 16-16 vs. New York, 6/18; 10-10 at Seattle, 6/20; first 1 at Los Angeles, 6/22)

FEWEST FT MADE

SEASON 428 in 2000

428 IN 2000

449 in 2003

GAME

1 at Houston, 7/8/03

2 at Seattle, 7/22/04

2 at New York, 7/20/03

3, five times

MOST FT ATTEMPTED

SEASON

746 in 2009 720 in 2010

695 in 2011

676 in 2006

GAME

40 vs. Minnesota, ot, 8/22/10

39 vs. Detroit, 5/20/06

39 vs. Phoenix, ot, 7/1/01 38 vs. Chicago, ot, 7/7/12

38 vs. Phoenix. 9/2/09

38 vs. Miami, 6/5/00

FEWEST FT ATTEMPTED

SEASON

563 in 2003

569 in 2000 GAME

2 at Houston, 7/8/03

3 at New York, 7/20/03 4 at Los Angeles, 6/12/03

4 vs. New York. 6/10/00

HIGHEST FT PERCENTAGE SEASON

.822 (613-746) in 2009

.814 (533-655) in 2012

.799 (472-591) in 2001

.798 (449-563) in 2003

GAME

MINIMUM 12 FTA

1.000 vs. Seattle (18-18), 6/30/13

1.000 vs. New York (16-16), 6/18/08 1.000 at Detroit (15-15), 8/2/03

1.000 vs. Detroit (14-14), 7/16/03

1.000 at Washington (14-14), 7/20/00

1.000 at Atlanta (12-12), 9/5/12

1.000 at Detroit (12-12), 8/9/02

.955 at Phoenix (21-22), 8/14/05

.955 vs. Minnesota (21-22), 7/8/04

.952 at San Antonio (20-21), 9/7/12 .950 at Seattle (19-20), 8/23/12

LOWEST FT PERCENTAGE

SEASON

.752 (428-569) in 2000

.755 (495-656) in 2008 .760 (452-595) in 2005

GAME

.286 at Seattle (2-7), 7/22/04

.300 at New York (3-10), 7/31/05

.462 at Connecticut (6-13), 5/27/08

.462 at Minnesota (6-13), 8/6/00

MOST REBOUNDS

SEASON

1153 in 2007 1127 in 2008

1122 in 2009

1106 in 2010

GAME

50 at Detroit, or, 9/4/09

48 at Connecticut, 7/28/11

48 vs. Los Angeles, 20T, 5/29/08

48 at Connecticut, 5/27/08

46 vs. Phoenix, 6/15/07

45 at Phoenix, ot, 6/19/11

FEWEST REBOUNDS

SEASON

932 in 2000

935 in 2001 GAME

15 at Detroit. 8/25/05

17 vs. Minnesota, 7/26/02

18 at Cleveland, 7/15/00

19 at New York, 9/19/11

19 at Detroit, 6/23/01

MOST OFFENSIVE REBOUNDS

SEASON

396 in 2004

361 in 2013

349 in 2008

GAME 21 vs. Charlotte, 8/20/05

19 at Detroit, ot, 9/4/09

19 vs. San Antonio, 9/10/04

19 at Washington, 7/1/04

18, four times (last at Phoenix, OT, 6/19/11)

FEWEST OFFENSIVE REBOUNDS

SEASON

285 in 2000

286 in 2001

295 in 2011

GAME

1 at Detroit, 6/23/01

1 at Portland, 7/28/00

2 at Connecticut, 8/15/10

3, four times (last at New York, 8/30/13)

MOST DEFENSIVE REBOUNDS

SEASON

812 in 2007

780 in 2009

779 in 2010

GAME

37 at Connecticut, 7/28/11

36 vs. Minnesota, ot, 8/22/10

35 vs. Tulsa, 7/8/10

34, four times (last at Connecticut, 8/15/10)

FEWEST DEFENSIVE REBOUNDS

SEASON 633 in 2002

647 in 2002

GAME

9 vs. Washington, 5/15/10

10 vs. Washington, 7/30/10

11 at Detroit, 9/5/08

11 vs. Washington, 8/12/03

12, six times (last vs. Phoenix, 9/9/12)

LARGEST REBOUND MARGIN

GAME

+22 at Connecticut (43-21), ot, 7/6/04

+22 vs. Orlando (43-21), 6/3/00

+19 vs. New York (42-23), 6/10/07

+19 at San Antonio (36-17), 6/1/04

+17 at Phoenix (43-26), 8/8/09

+17 vs. Seattle (41-24), 6/13/07

+16 vs. San Antonio (43-27), 7/23/03

LARGEST REBOUND DEFICIT

GAME

-23 vs. Washington (44-21), 7/30/10 -18 at Atlanta (50-32), 20T, 6/6/09

-17 at Detroit (44-27), 6/16/06

-17 at Detroit (32-15), 8/25/05

-17 at Los Angeles (41-24), 6/12/03

MOST ASSISTS

SEASON

567 in 2010

563 in 2012

556 in 2011

555 in 2004

GAME

27 vs. Detroit, 7/16/04

26 at Connecticut, 8/15/10

26 vs. Chicago, 7/15/09

26 at Chicago, 7/10/09

26 vs. Washington, 9/4/04 26 at Washington, ot, 7/29/03

25 vs. Washington, 8/12/03

FEWEST ASSISTS

SEASON

447 in 2002

458 in 2001

GAME

1 at San Antonio, 8/20/10

5 at Charlotte, 6/26/04

5 at Detroit, 8/2/03

5 at Miami, 6/5/01 6, three times (last at New York, 8/8/06)

MOST STEALS

SEASON

373 in 2009

354 in 2006 336 in 2005

331 in 2010

GAME

21 vs. San Antonio. 8/5/06

20 vs. Detroit. 7/6/03

19 vs. Connecticut, 7/13/05

FEWEST STEALS

SEASON

242 in 2001

261 in 2004

GAME

0 at New York, 6/2/01

1 at Connecticut, 8/4/07

MOST BLOCKED SHOTS

SEASON

171 in 2010

165 in 2011

165 in 2008

146 in 2012

GAME

15 vs. Los Angeles, 20T, 5/29/08

14 at Minnesota, 6/6/10

12 at Seattle, 6/17/11

12 vs. Tulsa, 7/8/10

10 vs. San Antonio, 7/24/07

10 at Utah, 7/29/00

FEWEST BLOCKED SHOTS

SEASON

93 in 2006

97 in 2005

MOST PERSONAL FOULS

SEASON

727 in 2008

705 in 2010 692 in 2009

GAME

39 at Detroit, 6/18/00

35 at Houston, 20T, 5/29/05

33, three times (last at Minnesota, 6/6/10)

FEWEST PERSONAL FOULS

SEASON

559 in 2002

570 in 2012

600 in 2001

GAME

5 vs. New York, 8/27/05

8 vs. New York, 6/10/07 9 vs. Seattle. 7/5/11

9 vs. Detroit. 6/1/02

MOST DISQUALIFICATIONS

SEASON 12 in 2004

9 in 2000

GAME

3 at New York (Deanna Jackson, Kelly Miller, Natalie Williams), ot,

2, six times (last at New York (Tamika Catchings, Ebony Hoffman), 30T, 6/26/08)

FEWEST DISQUALIFICATIONS

SEASON

1 in 2012 3 in 2013

3 in 2006

4 in 2011, 2010

MOST TURNOVERS

SEASON

589 in 2007

585 in 2008 551 in 2010

GAME

29 vs. Washington, 6/3/07

27 at New York, 6/11/11

27 at Detroit, 5/21/08

27 at Detroit, 6/18/00

26, four times (last at Atlanta, 6/25/13)

FEWEST TURNOVERS

SEASON

438 in 2002 451 in 2013

464 in 2012

GAME

5 vs. Utah, 7/10/02

7 at New York, 8/30/13

7 vs. San Antonio, 8/21/13

7 vs. Washington, 8/12/03

7 vs. Sacramento, 6/28/02

75

SEASONS PLAYED

CAREER

- Tamika Catchings, 2001 to present 13
- 7 Ebony Hoffman, 2004-10
- 6 Tully Bevilagua, 2005-10
- 6 Katie Douglas, 2008-13
- Tammy Sutton-Brown, 2007-12
- Briann January, 2009 to present
- Jessica Davenport, 2009-13
- Kelly Schumacher, 2001-05
- Niele Ivey, 2001-04
- Stephanie White, 2000-01, 2003-04
- Tan White, 2005-08 Δ
- Shavonte Zellous, 2010 to present

GAMES PLAYED

CAREER

- 377 Tamika Catchings, 2001 to present
- 232 Ebony Hoffman, 2004-10
- 197 Tully Bevilagua, 2005-10
- 195 Tammy Sutton-Brown, 2007-12
- Katie Douglas, 2008-13 166
- 159 Kelly Schumacher, 2001-05
- 136 Briann January, 2009 to present
- 135 Tan White, 2004-08
- 127 Jessica Davenport, 2009-13
- 120 Shavonte Zellous, 2010 to present

CONSECUTIVE

- 138 Tamika Catchings, 6/1/02 to 5/30/06
- Tully Bevilagua, 6/15/05 to 7/19/08 116
- 114 Tamika Catchings, 7/19/08 to 9/9/11
- Tan White, 5/22/06 to 6/22/08 114
- 102 Natalie Williams, 5/29/03 to 8/27/05
- 98 Ebony Hoffman, 8/25/05 to 8/30/08
- 97 Jessica Davenport, 6/3/10 to 9/23/12 76 Tully Bevilaqua, 8/28/08 to 8/22/10
- 73 Ebony Hoffman, 9/5/08 to 8/22/10
- seven times (last: Erlana Larkins, 5/19/12 to present)

GAMES STARTED

CARFER

- 368 Tamika Catchings, 2001 to present
- 188 Tully Bevilaqua, 2005-10
- 183 Tammy Sutton-Brown, 2007-12
- Katie Douglas, 2008-13 166
- 156 Ebony Hoffman, 2004-10
- 102 Natalie Williams, 2003-05
- 79 Briann January, 2009 to present
- 71 Niele Ivey, 2001-04
- 68 Anna DeForge, 2006-07
- Kelly Miller, 2003-05 68

CONSECUTIVE

- Tully Bevilaqua, 6/15/06 to 7/19/08 116
- Tamika Catchings, 7/19/08 to 9/9/11
- 102 Natalie Williams, 5/29/03 to 8/27/05
- 96 Tamika Catchings, 6/1/02 to 9/4/04
- Anna DeForge, 5/20/06 to 8/19/07 68 Kelly Miller, 5/21/04 to 8/27/05
- Olympia Scott, 6/4/01 to 8/11/02

SEASON

- Tully Bevilaqua, 2006-07 34
- 34 Tamika Catchings, 2003, 2005, 2009-10, 2012
- 34 Anna DeForge, 2006-07
- Katie Douglas, 2010
- 34 Ebony Hoffman, 2009 34
- Erlana Larkins, 2013 34 Kelly Miller, 2004-05
- 34 Tammy Sutton-Brown, 2010
- 34 Tamika Whitmore, 2006
- Natalie Williams, 2003-05

MINUTES PLAYED

CAREER

- 12302 Tamika Catchings, 2001 to present
- Katie Douglas, 2008-13 5224
- 5177 Tully Bevilagua, 2005-10
- 5102 Ebony Hoffman, 2004-10
- 4553 Tammy Sutton-Brown, 2007-12
- 3452 Briann January, 2009 to present 3170 Tan White, 2005-08
- 2814
- Natalie Williams, 2003-05 2540 Rita Williams, 2000-02
- 2484 Shavonte Zellous, 2010 to present

SEASON

- 1210 Tamika Catchings, 2003
- 1174 Tamika Catchings, 2005
- 1167 Tamika Catchings, 2002
- 1149 Tamika Catchings, 2004
- 1134 Katie Douglas, 2008 1096 Kelly Miller, 2004
- 1084 Tamika Catchings, 2009
- 1071 Tamika Catchings, 2006
- 1068 Tamika Catchings, 2010
- 1058 Nikki McCray, 2002

GAME

- 50 Tammy Sutton-Brown at New York, 30T, 6/26/08
- 47 Katie Douglas at Atlanta, 20T, 6/6/09
- 46 Tully Bevilaqua at New York, 30T, 6/26/08
- 46 Katie Douglas at New York, 30T, 6/26/08 46 Katie Douglas vs. Los Angeles, 20T, 5/29/08
- 46 Tan White vs. Los Angeles, 20T, 5/29/08
- Tamika Catchings at Washington, 20T, 6/18/05 45
- 45 Tamika Catchings at Washington, ot, 7/29/03
- 45 Tamika Catchings at Connecticut, 20T, 6/26/03 Rita Williams vs. Phoenix, ot. 7/1/01

POINTS HIGHEST SCORING AVERAGE CAREER CAREER 6280 Tamika Catchings, 2001 to present MINIMUM 2 SEASONS 2564 Katie Douglas, 2008-13 16.7 Tamika Catchings, 2001 to present 1658 Tammy Sutton-Brown, 2007-12 Katie Douglas, 2008-13 1494 Ebony Hoffman, 2004-10 13.2 Tamika Whitmore, 2006-07 1240 Tan White, 2005-08 10 4 Natalie Williams, 2003-05 Kelly Miller, 2004-05 1170 Briann January, 2009 to present 10.2 1113 Tully Bevilaqua, 2005-10 10.1 Rita Williams, 2000-02 Natalie Williams, 2003-05 SEASON 1057 1002 Shavonte Zellous, 2010 to present 197 Tamika Catchings, 2003 907 Jessica Davenport, 2009-13 18.6 Tamika Catchings, 2002 SEASON 18.2 Tamika Catchings, 2010 Tamika Catchings, 2003 17.7 Tamika Catchings, 2013 671 618 Tamika Catchings, 2010 17.6 Katie Douglas, 2009 Tamika Catchings, 2012 594 Tamika Catchings, 2002 17.4 Tamika Catchings, 2012 16.7 590 Tamika Catchings, 2004 568 Tamika Catchings, 2004 16.6 Tamika Catchings, 2007 547 Katie Douglas, 2009 165 Katie Douglas, 2012 530 Tamika Catchings, 2013 16.3 Tamika Catchings, 2006 529 Katie Douglas, 2012 MOST FG MADE 528 Tamika Whitmore, 2006 521 Tamika Catchings, 2006 CAREER 2024 GAME Tamika Catchings, 2001 to present Katie Douglas vs. Washington, 7/28/09 34 899 Katie Douglas, 2008-13 32 Tamika Catchings vs. New York, 8/13/11 607 Tammy Sutton-Brown, 2007-12 32 Katie Douglas vs. Connecticut, 7/30/09 581 Ebony Hoffman, 2004-10 32 Tamika Catchings at New York, 8/22/03 453 Tan White, 2005-08 Tamika Catchings vs. Orlando, 8/7/02 412 Natalie Williams, 2003-05 32 32 Tamika Catchings vs. New York, 6/8/02 383 Tully Bevilaqua, 2005-10 31 Tamika Catchings vs. Connecticut, 6/8/12 363 Briann January, 2009 to present 31 Tamika Catchings vs. New York, 7/10/03 354 Jessica Davenport, 2009-13 31 Olympia Scott vs. Utah, 7/10/02 338 Tamika Whitmore, 2006-07 SEASON 30 seven times (last: Katie Douglas vs. Phoenix, 9/9/12) **HAIF** 221 Tamika Catchings, 2003 207 26 Katie Douglas at New York (2nd), ot, 6/26/09 Tamika Catchings, 2010 Tamika Catchings, 2012 24 Katie Douglas vs. Washington (2nd), 7/28/09 200 23 Katie Douglas vs. Atlanta (1st), 9/11/11) 199 Tamika Whitmore, 2006 188 22 Tamika Catchings vs. Phoenix (2nd), 5/24/05 Katie Douglas, 2009 Tamika Catchings vs. Orlando (1st), 8/7/02 22 184 Katie Douglas, 2012 184 21 Tamika Catchings at Connecticut (2nd), 9/19/04 Tamika Catchings, 2002 20 180 Anna DeForge vs. Connecticut (1st), 8/15/07 Tamika Catchings, 2004 20 Alicia Thompson vs. Orlando (1st), 6/3/00 179 Tamika Catchings, 2013 20 Nikki McCray at Portland (2nd), 6/20/02 176 Natalie Williams, 2003 OUARTER GAME Katie Douglas vs. Atlanta (2nd), 9/11/11 16 13 Tamika Catchings vs. Orlando, 8/7/02 Katie Douglas vs. Phoenix, 9/9/12 16 Tan White vs. Washington (2nd), 6/3/07 12 Tamika Catchings vs. Tulsa (2nd), 7/8/10 12 Tamika Catchings vs. Los Angeles, 7/22/06 15 Katie Douglas vs. Washington (3rd), 7/28/09 14 Tamika Catchings vs. Connecticut (4th), 6/8/12 14 Tamika Catchings at Atlanta (2nd), 5/27/12 Katie Douglas vs. Phoenix (3rd), 6/28/11 Anna DeForge vs. Connecticut (1st), 8/15/07 14

Within a span of three days (July 28 and 30, 2009), Katie Douglas broke and tied the Fever's previous single-game scoring mark.

OVERTIME

11

Tan White vs. Los Angeles (2nd), 2oT, 5/29/08

Tamika Catchings at New York, ot, 7/18/10 Tamika Catchings at Chicago, ot, 5/22/10 Tamika Catchings at New York, ot, 6/13/06

MOST FG ATTEMPTED

CAREER

- Tamika Catchings, 2001 to present 4878
- 2152 Katie Douglas, 2008-13
- 1418 Ebony Hoffman, 2004-10
- 1284 Tammy Sutton-Brown, 2007-12
- 1235 Tan White, 2005-08
- 997 Briann January, 2009 to present 956 Tully Bevilagua, 2005-10
- 904 Natalie Williams, 2003-05
- Shavonte Zellous, 2010 to present 770 Tamika Whitmore. 2006-07

SEASON

- Tamika Catchings, 2003 512
- 468 Tamika Catchings, 2004
- Tamika Catchings, 2012 463
- 459 Katie Douglas, 2009
- 458 Katie Douglas, 2008
- 452 Tamika Catchings, 2013
- 445 Katie Douglas, 2012
- 439 Tamika Catchings, 2002 435 Tamika Whitmore, 2006
- 428 Tamika Catchings, 2010

GAME

- Katie Douglas at Phoenix, 8/8/09 27
- Katie Douglas at New York, ot, 6/26/09
- 27 Katie Douglas vs. Los Angeles, 20T, 5/29/08
- 24 Tamika Catchings at Houston, 7/31/04
- 23 Tamika Whitmore vs. San Antonio, 8/5/06 22 Tamika Catchings at Detroit, 8/9/02

FG PERCENTAGE

CAREER

MINIMUM 2 YEARS AND 90 FGA

- .532 Erlana Larkins (158-297), 2012 to present
 - .524 Jessica Davenport (354-676), 2009-13
 - .473 Tammy Sutton-Brown (607-1284), 2007-12
 - .470 Kelly Schumacher (322-685), 2001-05 .468
 - Olympia Scott (235-502), 2001-02, 2006 .457 Alicia Thompson (246-538), 2000-02
 - .456 Natalie Williams (412-904), 2003-05
 - .452 Jessica Moore (95-210), 2009-10
 - .452 Jurgita Streimikyte (227-502), 2000-01, 2005
- .448 Kristen Rasmussen (150-335), 2003-04

SEASON

MINIMUM 45 FGA

- .571 Jessica Davenport (96-168), 2010
- .561 Kara Wolters (148-264), 2000
- .545 Erlana Larkins (103-189), 2013
- .529 Jessica Davenport (145-274), 2011
- .527 Jessica Davenport (29-55), 2009
- .514 Alicia Thompson (131-255), 2000
- .509 Erlana Larkins (55-108), 2012
- .506 Kelly Schumacher (45-89), 2002
- .495 Tammy Sutton-Brown (143-289), 2008
- .495 Kelly Schumacher (46-93), 2001

GAME

MINIMUM 6 FGA

- 1.000 Jessica Davenport (9-9) vs. Chicago, 6/16/12
- 1.000 Jessica Davenport (8-8) at Connecticut, 6/11/10
- 1.000 Natalie Williams (7-7) at Washington, 9/1/04
- Kara Wolters (7-7) at Portland, 7/28/00 1.000
- .909 Jessica Davenport (10-11) vs. Phoenix, 6/28/1 .909 Tammy Sutton-Brown (10-11) vs. Chicago, 7/15/09
- .875 Shavonte Zellous (7-8) at Chicago, 6/27/12
- Natalie Williams (7-8) at New York, ot, 9/16/04

3-POINT FG MADE

CAREER

- 539 Tamika Catchings, 2001 to present
- 344 Katie Douglas, 2008-13
- Tully Bevilagua, 2005-10
- 134 Briann January, 2009 to present
- 126 Tan White, 2005-08
- 107 Rita Williams, 2000-02
- 92 Stephanie White, 2000-04
- 91 Anna DeForge, 2006-07
- Ebony Hoffman, 2004-10
- 85 Niele Ivey, 2001-04

SEASON

- Katie Douglas, 2012 80
- 76 Tamika Catchings, 2002
- 74 Tamika Catchings, 2003
- 68 Katie Douglas, 2010
- 66 Katie Douglas, 2011
- Katie Douglas, 2009 66
- 62 Monica Maxwell, 2000 57
- Katie Douglas, 2008
- Tamika Catchings, 2004 56
- 50 Tamika Catchings, 2012

GAME

- 7 Katie Douglas vs. Atlanta, 8/18/12
- Shavonte Zellous vs. Phoenix, 6/8/13
- 6 Tamika Catchings vs. Connecticut, 6/8/12
- Katie Douglas vs. Phoenix, 6/28/11 6
- Katie Douglas vs. Tulsa, 6/14/11 6
- 6 Katie Douglas vs. New York, 6/10/11
- 6 Tamika Catchings at New York, 8/17/10 Katie Douglas at Phoenix, 8/8/09
- Tamika Catchings at Orlando, ot, 7/3/02

3-POINT FG ATTEMPTED

CAREER 1506

- Tamika Catchings 2001 to present Katie Douglas, 2008-13
- 905 584 Tully Bevilaqua, 2005-10
- Tan White, 2005-08 307 Rita Williams, 2000-02
- 373 Briann January, 2009 to present
- 250 Stephanie White, 2000-04
- 243 Ebony Hoffman, 2004-10
- 232 Anna DeForge, 2006-07
- 228 Niele Ivey, 2001-04

SEASON

- 193 Tamika Catchings, 2002
- 191 Tamika Catchings, 2003 189 Katie Douglas, 2012
- 189
- Katie Douglas, 2009 176 Katie Douglas, 2008
- 174 Katie Douglas, 2010
- 167 Tamika Catchings, 2004
- 156 Monica Maxwell, 2000
- 150 Katie Douglas, 2011
- 132 Tamika Catchings, 2012

GAME

- 12 Katie Douglas at New York, ot, 6/26/09
- 12 Tamika Catchings at Washington, 8/6/02
- 11 seven times (last by Katie Douglas at Atlanta, 9/5/12)

3-POINT FG PERCENTAGE

CAREER

MINIMUM 2 YEARS AND 70 FGA

- Jeanette Pohlen (61-138), 2011 to present 442
- Erin Phillips (54-125), 2011 to present
- 392 Anna DeForge (91-232), 2006-07
- 380 Katie Douglas (344-905), 2008-13
- .375 Alicia Thompson (42-112), 2000-02
- .373 Niele Ivey (85-228), 2001-04
- .368 Stephanie White (92-250), 2000-04 .367 Kelly Miller (83-226), 2004-05
- .363 Monica Maxwell (74-204), 2000-02
- Nadine Malcolm (35-97), 2001-02 .3608
- 3602 Coretta Brown (58-161), 2003-05

SEASON

MINIMUM 35 FGA

- .479 Erin Phillips (23-48), 2013
- .468 Jeanette Pohlen (29-62), 2011
- Ebony Hoffman (26-57), 2008 456
- .450 Alicia Thompson (18-40), 2000
- Tamika Catchings (47-105), 2010 .448
- .440 Katie Douglas (66-150), 2011
- .438 Erin Phillips (28-64), 2012 432 Tamika Catchings (38-88), 2008
- .430 Briann January (46-107), 2012
- .426 Erin Phillips (26-61), 2011

CAME

MINIMUM 6 FGA

- 1.000 Tamika Catchings (6-6) at Orlando, ot, 7/3/02
- 857 Shavonte Zellous (6-7) vs. Phoenix, 6/8/13
- 857 Tamika Catchings (6-7) at New York, 8/17/10
- .833 Coretta Brown (5-6) at Connecticut, 20T, 6/26/03
- .778 Katie Douglas (7-9) vs. Atlanta, 8/18/12

MOST FT MADE

CAREER

- 1709 Tamika Catchings, 2001 to present
- 444 Tammy Sutton-Brown, 2007-12
- 422 Katie Douglas, 2008-13
- Briann January, 2009 to present 310
- Shavonte Zellous, 2010 to present 270
- Ebony Hoffman, 2004-10 247
- Natalie Williams, 2003-05 233 213
- Rita Williams, 2000-02 Tan White, 2005-08 208
- Jessica Davenport, 2009-13 197

SEASON

- 165 Tamika Catchings, 2006
- 158 Tamika Catchings, 2009
- Tamika Catchings, 2010 157
- 155 Tamika Catchings, 2003
- Tamika Catchings, 2005 152
- Tamika Catchings, 2004 152
- 150 Tamika Catchings, 2002
- 143 Tamika Catchings, 2011
- Tamika Catchings, 2012 140
- 136
- Tamika Catchings, 2013

GAME

- 17 Tamika Catchings vs. New York, 8/13/11
- 15 Katie Douglas vs. Washington, 7/28/09
- 15 Tamika Catchings vs. Phoenix, 5/24/05 1/ Briann January at Washington, 7/24/10
- 14 Tamika Catchings at Washington, 7/21/09
- 14 Tamika Catchings at Detroit, 6/16/07
- 1/ Tamika Catchings vs. New York, 6/8/02
- Tamika Catchings vs. Connecticut, ot, 7/30/09
- 13 Rita Williams vs. Phoenix, ot, 7/1/01

CONSECUTIVE

- 33 Tamika Catchings, 6/5/10 to 6/17/10 (8-8 vs. New York, 6/5/10; 10-10 at Minnesota, 6/6/10; 4-4 at Connecticut, 6/11/10; 8-8 vs. Connecticut, 6/13/10; 3-3 vs. Seattle,
- Tamika Catchings, 6/12/09 to 6/27/09 (9-9 vs. Los Angeles. 6/12; 6-6 at Detroit, 6/19; 6-6 vs. Detroit, 6/21; 7-7 at New York, ot. 6/26; first 3 vs. New York, 6/27)
- Nikki McCray, 7/6/02 to 8/3/02 (last 2 vs. Washington, 7/6; 0-0 vs. Cleveland, 7/8; 2-2 vs. Utah, 7/10; 3-3 vs. Miami, 7/12; 0-0 vs. Los Angeles, 7/17; 4-4 vs. New York, 7/19; 6-6 vs. Charlotte, 7/22; 2-2 vs. Minnesota, 7/26; 0-0 at Los Angeles, 7/28; 2-2 at Sacramento, 7/30; 2-2 at Phoenix, 7/31; 6-6 vs. Charlotte, 8/3)
- Rita Williams, 6/23/01 to 7/1/01 (last 5 at Detroit, 6/23; 8-8 vs. Portland, 6/27; 6-6 vs. Charlotte, 6/29; first 8 vs. Phoenix, 7/1)

MOST FT ATTEMPTED

CAREER

- Tamika Catchings, 2001 to present 2038
 - 619 Tammy Sutton-Brown, 2007-12
 - 519 Katie Douglas, 2008-13
- 369 Briann January, 2009 to present
- 350 Shavonte Zellous, 2010 to present
- 334 Natalie Williams, 2003-05
- 296 Ebony Hoffman, 2004-10
- 274 Jessica Davenport, 2009-13
- 272 Rita Williams, 2000-02
- Tan White, 2005-08 257

SEASON

- 204 Tamika Catchings, 2006
- 193 Tamika Catchings, 2005
- Tamika Catchings, 2010 185
- 184 Tamika Catchings, 2002 183
- Tamika Catchings, 2003 181 Tamika Catchings, 2009
- 178 Tamika Catchings, 2004
- 162 Tamika Catchings, 2012
- Tamika Catchings, 2011 162 158 Tamika Catchings, 2013

GAME

- Tamika Catchings vs. New York, 8/13/11 19
- 17 Tamika Catchings vs. Phoenix, 5/24/05
- Katie Douglas vs. Washington, 7/28/09 16
- Tamika Catchings at Detroit, 6/16/07
- 16 Tamika Catchings vs. New York, 6/8/02
- 15 Tamika Catchings at Seattle, 8/17/13
- Briann January at Washington, 7/24/10
- eight times (last: Tamika Catchings vs. Connecticut, or, 14 7/30/09)

FT PERCENTAGE

CAREER

MINIMUM 2 SEASONS AND 90 FTA

- .860 Kelly Miller (117-136), 2004-05
- 8469 Anna DeForge (83-98), 2006-07
- .840 Briann January (310-369), 2009 to present
- .839 Tamika Catchings (1709-2038), 2001 to present
- .834 Ebony Hoffman (247-296), 2004-10
- .829 Erin Phillips (97-117), 2011-13
- .828 Nadine Malcolm (82-99), 2001-02
- 819 Nikki McCray (104-127), 2002-03
- .816 Stephanie White (182-223), 2000-04
- .813 Katie Douglas (422-519), 2008-13

SEASON

- MINIMUM 45 FTA
 - 938 Stephanie White (45-48), 2003
 - Ebony Hoffman (69-77), 2009
 - .883 Tamika Catchings (143-162), 2011
 - Kelly Miller (50-57), 2004 .877
 - .874 Briann January (76-87), 2012
 - .873 Tamika Catchings (158-181), 2009 Nadine Malcolm (56-62), 2001 .871
 - 864 Tamika Catchings (140-162), 2012
 - .862 Monica Maxwell (50-58), 2000
 - .8608 Tamika Catchings (136-158), 2013
 - .8607 Katie Douglas (105-122), 2009

GAME

MINIMUM 10 FTA

- 1.000 Tamika Catchings (14-14) at Washington, 7/21/09
- 1 000 Tamika Catchings (12-12) at Detroit, 6/2/02
- 1.000 Tamika Catchings (11-11) vs. Minnesota, 7/8/04
- 1.000 Tamika Catchings (10-10) at Connecticut, 8/15/10 1.000
- Tamika Catchings (10-10) at Minnesota, 6/6/10 1.000 Tamika Catchings (10-10) vs. Phoenix, 9/14/08
- 1.000 Tamika Catchings (10-10) vs. Los Angeles, 7/12/12
- 1.000 Katie Douglas (10-10) vs. Chicago, 7/12/08
- 1.000 Tamika Catchings (10-10) at Washington, 7/1/04 .938 Katie Douglas (15-16) vs. Washington, 7/28/09
- .933 Briann January (14-15) at Washington, 7/24/10
- 929 Tamika Catchings (13-14) vs. Connecticut, ot. 7/30/09
- .929 Rita Williams (13-14) vs. Phoenix, ot, 7/1/01

MOST FT ATTEMPTS, NONE MADE GAME

- 5 La'Tangela Atkinson at Houston, 5/31/06
- Jasmine Hassell at Connecticut, 8/1/13
- 4 Tully Bevilaqua vs. Washington, 7/28/09
- Ales Santos de Oliveira at Detroit, 6/18/00

REBOUNDS

CAREER

- 2838 Tamika Catchings, 2001 to present
- 1115 Ebony Hoffman, 2004-10
- Tammy Sutton-Brown, 2007-12 923
- 676 Natalie Williams, 2003-05
- 630 Katie Douglas, 2008-13
- 435 Tully Bevilagua, 2005-10
- 413 Erlana Larkins, 2012 to present
- 411 Jessica Davenport, 2009-13
- 405 Olympia Scott. 2001-02, 2006
- 400 Kelly Schumacher, 2002-05

SEASON

- 276 Tamika Catchings, 2002
- Tamika Catchings, 2003 272
- 265 Erlana Larkins, 2013
- 264 Tamika Catchings, 2005
- 258 Tamika Catchings, 2012 258 Ebony Hoffman, 2008
- 255 Natalie Williams, 2003
- 249 Tamika Catchings, 2004
- 245 Tamika Catchings, 2009
- 242 Tamika Catchings, 2010

GAME

- Erlana Larkins at Atlanta, ot. 9/4/13 17
- 17 Natalie Williams vs. Charlotte, 8/16/03 17
- Olympia Scott vs. Houston, 6/5/02 Erlana Larkins vs. New York, 7/23/13 16
- Tamika Catchings vs. Charlotte, 8/20/05
- 16 Tamika Catchings vs. Detroit, ot, 6/15/05
- Tamika Catchings at Connecticut, 20T, 6/26/03 16

HIGHEST REBOUNDING AVERAGE

CAREER

MINIMUM 2 YEARS

- 7.5 Tamika Catchings, 2001 to present
- Natalie Williams, 2003-05 6.6
- Erlana Larkins, 2012 to present 6.1 4.9
- Tamika Whitmore, 2006-07 48
- Ebony Hoffman, 2004-10 48 Olympia Scott, 2001-02, 2006
- Tammy Sutton-Brown, 2007-12 47

SEASON

- 9.0 Tamika Catchings, 2007
- 8.6 Tamika Catchings, 2002
- 8.0 Tamika Catchings, 2003
- 7.82 Ebony Hoffman, 2008
- 7 79 Erlana Larkins, 2013
- 7.77 Tamika Catchings, 2005
- 7.6 Tamika Catchings, 2012
- 7.5 Tamika Catchings, 2006
- 7.5 Natalie Williams, 2003
- 7.3 Tamika Catchings, 2004

OFFENSIVE REBOUNDS ASSISTS CAREER CAREER 805 Tamika Catchings, 2001 to present 1325 Tamika Catchings, 2001 to present Ebony Hoffman, 2004-10 470 375 Katie Douglas, 2008-13 311 Tammy Sutton-Brown, 2007-12 Tully Bevilagua, 2005-10 276 Natalie Williams, 2003-05 461 Briann January, 2009 to present 174 Erlana Larkins, 2012 to present 265 Ebony Hoffman, 2004-10 Katie Douglas, 2008-13 Rita Williams, 2000-02 160 258 143 Kelly Schumacher, 2001-05 251 Tan White, 2005-08 140 Olympia Scott, 2001-02, 2006 225 Stephanie White, 2000-04 127 Jessica Davenport, 2009-13 Niele Ivev. 2001-04 107 Jurgita Streimikyte, 2000-01; 2005 187 Kelly Miller, 2004-05 SEASON SEASON Natalie Williams, 2003 143 Tamika Catchings, 2005 109 104 Erlana Larkins, 2013 135 Tamika Catchings, 2010 94 Ebony Hoffman, 2008 122 Briann January, 2012 93 Natalie Williams, 2004 119 Tamika Catchings, 2006 92 Tamika Catchings, 2002 118 Briann January, 2013 Tamika Catchings, 2009 86 118 Tamika Catchings, 2002 Tamika Catchings, 2003 82 115 Tamika Catchings, 2011 80 Olympia Scott, 2002 Tamika Catchings, 2004 115 Tamika Catchings, 2004 79 Tamika Catchings, 2003 114 74 Natalie Williams, 2005 114 Rita Williams, 2001 GAME GAME 10 Erlana Larkins at Atlanta, or, 9/4/13 11 Tamika Catchings vs. Chicago, 7/8/07 Tamika Catchings vs. Charlotte, 8/20/05 11 Coquese Washington vs. Orlando, 8/7/02 Tamika Catchings vs. Phoenix, 7/3/04 10 Briann January vs. Tulsa, 6/14/11 Tamika Catchings vs. Washington, 8/12/03 10 Stephanie White vs. Houston, 7/14/04 Olympia Scott vs. Houston, 6/5/02 Tamika Catchings at Cleveland, 8/10/03 10 10 Coquese Washington at Washington, 7/24/03 DEFENSIVE REBOUNDS 10 Rita Williams vs. Detroit, 8/12/01 CAREER HIGHEST ASSISTS PER GAME AVERAGE 2033 Tamika Catchings, 2001 to present 740 Ebony Hoffman, 2004-10 CAREER Tammy Sutton-Brown, 2007-12 MINIMUM 2 YEARS 470 Katie Douglas, 2008-13 3.51 Tamika Catchings, 2001 to present Natalie Williams, 2003-05 400

3.51 Tamika Catchings, 2001 to present 3.39 Briann January, 2009 to present 3.10 Coquese Washington, 2002-03 3.07 Rita Williams, 2000-02 2.83 Katle Douglas, 2008-13 2.75 Kelly Miller, 2004-05 2.37 Tully Bevilaqua, 2005-10 2.13 Erin Phillips. 2011-13

2.00 SEASON

3.68

3.56

A.67 Tamika Catchings, 2007 4.21 Tamika Catchings, 2005 3.97 Tamika Catchings, 2010 3.94 Briann January, 2012 3.72 Tamika Catchings, 2006 3.69 Briann January, 2013

Stephanie White, 2000-04

Tamika Catchings, 2002

Rita Williams, 2001

GAME

356

284

265

257

239

196

195

185

184

172

170

170

168

164

SEASON

13 Erlana Larkins vs. New York, 7/23/13

Tully Bevilagua, 2005-10

Jessica Davenport, 2009-13

Kelly Schumacher, 2001-05

Tamika Catchings, 2012

Tamika Catchings, 2005

Tamika Catchings, 2003

Tamika Catchings, 2010

Tamika Catchings, 2002

Tamika Catchings, 2006

Tamika Catchings, 2011

Tamika Catchings, 2004

Tamika Catchings, 2013

Ebony Hoffman, 2008

Olympia Scott. 2001-02, 2006

Erlana Larkins, 2012 to present

- 13 Tamika Catchings vs. Detroit, 6/29/06
- 13 Tamika Catchings at Washington, 20T, 6/18/05
- 12 Tamika Catchings vs. San Antonio, 7/5/12
- 12 Tamika Catchings at Connecticut, 7/17/11
- 12 Tammy Sutton-Brown vs. Connecticut, 7/2/09
- 12 Tamika Whitmore vs. Washington, 7/31/07
- 2 Tamika Catchings vs. Detroit, 5/20/06

	INDIANA FEVER INI	DIVID	UAL RECORDS
075410			
STEALS		GAME	Leader Decreased at Coallie (147/44
CAREER	Tamilia Catabinas 2001 ta massart	6	Jessica Davenport at Seattle, 6/17/11
930 356	Tamika Catchings, 2001 to present Tully Bevilaqua, 2005-10	6 5	Tammy Sutton-Brown at Washington, 7/8/08 seven times (last: Tammy Sutton-Brown vs. Washington,
251	Katie Douglas, 2008-13	,	9/7/11)
238	Ebony Hoffman, 2004-10		,,,,,,
169	Rita Williams, 2000-02	PERSON	AL FOULS
163	Tammy Sutton-Brown, 2007-12	CAREER	
158	Briann January, 2009 to present	1053	Tamika Catchings, 2001 to present
134	Tan White, 2005-08	601	Ebony Hoffman, 2004-10
118	Natalie Williams, 2003-05	498	Tammy Sutton-Brown, 2007-12
115	Stephanie White, 2000-04	442	Tully Bevilaqua, 2005-10
SEASON	T # 0 : ! !	365	Natalie Williams, 2003-05
99	Tamika Catchings, 2009	348	Briann January, 2009 to present
94	Tamika Catchings, 2006	293	Shavonte Zellous, 2010 to present
94 90	Tamika Catchings, 2002	287 279	Tan White, 2005-08 Kelly Schumacher, 2001-05
85	Tamika Catchings, 2005 Tamika Catchings, 2013	264	Olympia Scott, 2001-03
77	Tamika Catchings, 2010	SEASON	
76	Rita Williams, 2000	138	Natalie Williams, 2003
72	Tamika Catchings, 2003	127	Olympia Scott, 2002
72	Rita Williams, 2001	122	Natalie Williams, 2004
71	Tully Bevilaqua, 2006	122	Tamika Catchings, 2003
GAME	.)	121	Ebony Hoffman, 2008
9	Tamika Catchings vs. Minnesota, 7/26/02		•
8	Tamika Catchings vs. Connecticut, 7/13/05	DISQUAL	IFICATIONS
8	Rita Williams at Miami, ot, 8/10/01	CAREER	
		11	Tamika Catchings, 2001 to present
	STEALS PER GAME AVERAGE	9	Ebony Hoffman, 2004-10
CAREER		8	Natalie Williams, 2003-05
	2 YEARS	5	Tammy Sutton-Brown, 2007-12
2.47	Tamika Catchings, 2001 to present	4	Tan White, 2005-08
2.01	Rita Williams, 2000-02	4	Alicia Thompson, 2000-02
1.81	Tully Bevilaqua, 2005-10	SEASON	
1.52	Karima Christmas, 2012 to present	4	Alicia Thompson, 2000
1.51	Katie Douglas, 2008-13	3	seven times (last: Tamika Catchings, 2010)
1.21	Erlana Larkins, 2012 to present	TUDNOVI	FDC
1.19 1.162	Coquese Washington, 2002-03	TURNOVI CAREER	
1.157	Briann January, 2009 to present Natalie Williams, 2003-05	918	Tamika Catchings, 2001 to present
SEASON	Ivadalle Williams, 2005-05	378	Ebony Hoffman, 2004-10
3.14	Tamika Catchings, 2007	371	Katie Douglas, 2008-13
2.94	Tamika Catchings, 2006	313	Briann January, 2009 to present
2.94	Tamika Catchings, 2002	313	Tammy Sutton-Brown, 2007-12
2.91	Tamika Catchings, 2009	302	Tan White, 2005-08
2.83	Tamika Catchings, 2013	281	Tully Bevilaqua, 2005-10
2.65	Tamika Catchings, 2005	198	Rita Williams, 2000-02
2.38	Rita Williams, 2000	191	Natalie Williams, 2003-05
		178	Tamika Whitmore, 2006-07
BLOCKE	D SHOTS	SEASON	
CAREER		102	Tamika Catchings, 2003
338	Tamika Catchings, 2001 to present	100	Tan White, 2007
267	Tammy Sutton-Brown, 2007-12	100	Rita Williams, 2001
131	Kelly Schumacher, 2001-05	99	Katie Douglas, 2008
112	Jessica Davenport, 2009-13	94	Tamika Whitmore, 2006
100	Ebony Hoffman, 2004-10	GAME	N - 11 - 14 - 15 - 1 - 1 - 1 - 1 - 1 - 1 - 1 - 1 -
67	Shavonte Zellous, 2010 to present	8	Natalie Williams at Detroit, 6/24/03
56	Natalie Williams, 2003-05	8	Rita Williams vs. Sacramento, 6/21/00
53 51	Jurgita Streimikyte, 2000-01, 2005	8	Tamika Catchings at Portland, 6/20/02
51 49	Katie Douglas, 2008-13 Kara Wolters, 2000	8 7	Rita Williams at Cleveland, 7/27/01 13 times (last: Briann January at New York, 6/11/11)
SEASON	raia wollcis, 2000	,	13 unies (iasi. Bilalili Jaliualy at New Turk, 0/11/11)
52A30N	Tammy Sutton-Brown, 2008		
55	Tammy Sutton-Brown, 2008		
49	Kara Wolters, 2000		
47	Tammy Sutton-Brown, 2007		
45	Jessica Davenport, 2011		
43	Tamika Catchings, 2002		
41	Tammy Sutton-Brown, 2011		
40	Tammy Sutton-Brown, 2009		

Tammy Sutton-Brown broke the Fever's season record for blocked shots in 2008 and she holds three of the top four season marks.

INDIANA FEVER MISCELLANEOUS RECORDS

MOST CONSECUTIVE GAMES SCORING CAREER

- 227 Tamika Catchings, 6/1/02 to 7/21/09
- 166 Katie Douglas, 5/17/08 to 9/15/13
- Tamika Catchings, 7/28/09 to present 149
- 91 Briann January, 7/8/10 to present 74 Ebony Hoffman, 8/17/07 to 5/29/10
- 68 Tamika Whitmore, 5/20/06 to 8/19/07
- 68 Kelly Miller, 5/21/04 to 8/27/05
- Rita Williams, 6/1/00 to 6/1/02 65
- 61 Tan White, 7/9/06 to 6/22/08
- 57 Tammy Sutton-Brown, 5/21/08 to 9/8/09

SEASON

34 15 times (last by Tamika Catchings, 2012)

MOST GAMES, 30+ POINTS

CAREER

- 10 Tamika Catchings, 2001 to present
- Δ Katie Douglas, 2008-13
- 1 Nikki McCray, 2002-03
- Olympia Scott, 2001-02 1

SEASON

- Tamika Catchings, 2003
- 2 Katie Douglas, 2009
- Tamika Catchings, 2002

CONSECUTIVE GAMES, 30+ POINTS

2 Katie Douglas, 7/28/09 to 7/30/09

MOST GAMES, 20+ POINTS

CAREER

- 119 Tamika Catchings, 2001 to present
- 45 Katie Douglas, 2008-13
- Tamika Whitmore, 2006-07 12
- Tammy Sutton-Brown, 2007-12
- 7 Tan White, 2005-08
- Shavonte Zellous, 2010 to present
- Rita Williams, 2000-02
- Briann January, 2009 to present
- Ebony Hoffman, 2004-10 Natalie Williams, 2003-05 4
- Nikki McCray, 2002-03 4

SEASON

- 19 Tamika Catchings, 2003
- 17 Tamika Catchings, 2002
- Tamika Catchings, 2010 12
- 12 Katie Douglas, 2009
- 11 Tamika Catchings, 2013
- Katie Douglas, 2008 11
- Tamika Whitmore, 2006 10
- 10 Tamika Catchings, 2005
- Katie Douglas, 2012
- Tamika Catchings, 2006

CONSECUTIVE GAMES, 20+ POINTS

- Tamika Catchings, 7/8/10 to 7/18/10
- Tamika Catchings, 8/30/08 to 9/8/08
- Katie Douglas, 5/17/08 to 5/29/08
- Tamika Catchings, 8/7/03 to 8/12/03 Tamika Catchings, 7/24/03 to 8/2/03
- Tamika Catchings, 8/6/02 to 8/11/02
- Tamika Catchings, 8/24/13 to 9/4/13
- Tamika Catchings, 8/9/11 to 8/16/11
- Tamika Catchings, 8/27/09 to 9/2/09
- Katie Douglas, 7/28/09 to 8/2/09
- Tamika Catchings, 7/8/03 to 7/16/03

THREE PLAYERS, 20+ POINTS, SAME GAME

Tammy Sutton-Brown (26), Katie Douglas (24) and Ebony Hoffman (20), vs. Phoenix, 9/14/08

Tamika Catchings (23), Katie Douglas (21) and Tammy Sutton-Brown (21), vs. Atlanta, 8/30/08

TWO PLAYERS, 20+ POINTS, SAME GAME

36 times, most recent (during 2013):

Tamika Catchings (22) and Shavonte Zellous (21), at New York, 8/30/13

CONSECUTIVE GAMES, 10+ POINTS CAREER

- 37 Tamika Catchings, 6/24/03 to 6/25/04
- 31 Tamika Catchings, 7/28/09 to 6/25/10
- 26 Tamika Catchings, 7/9/06 to 6/16/07
- 23 Tamika Catchings, 6/29/10 to 6/11/11
- 20 Tamika Catchings, 6/27/12 to 9/19/12
- Tamika Catchings, 7/26/05 to 5/26/06 17
- 17 Natalie Williams, 7/23/03 to 5/23/04
- Shavonte Zellous, 5/24/13 to 7/21/13 15
- 15 Katie Douglas, 9/14/08 to 7/19/09
- 15 Tamika Catchings, 6/7/02 to 7/10/02

SEASON

- 25 Tamika Catchings, 6/24/03 to 8/25/03
- 20 Tamika Catchings, 6/27/12 to 9/19/12
- Tamika Catchings, 6/29/10 to 8/22/10 20
- 18 Tamika Catchings, 7/28/09 to 9/13/09
- 15 Shavonte Zellous, 5/24/13 to 7/21/13
- 15 Tamika Catchings, 7/9/06 to 8/13/06 15 Natalie Williams, 7/23/03 to 8/25/03
- 15 Tamika Catchings, 6/7/02 to 7/10/02
- 14 Tamika Catchings, 6/19/11 to 7/29/11
- 14 Katie Douglas, 6/6/09 to 7/19/09
- Tamika Catchings, 7/26/05 to 8/27/05

SIX PLAYERS, 10+ POINTS, SAME GAME

Briann January (20), Katie Douglas (17), Erin Phillips (14), Tamika Catchings (13), Shavonte Zellous (13) and Jeanette Pohlen (12), vs. Connecticut, 6/12/12

Katie Douglas (20), Jessica Davenport (14), Tamika Catchings (13), Erin Phillips (13), Shyra Ely (10) and Tangela Smith (10), vs. Connecticut, 7/13/11

Tamika Catchings (16), Anna DeForge (14), Sheri Sam (14), Tammy Sutton-Brown (13), Tan White (11) and Tully Bevilaqua (10), vs. Chicago, 7/8/07

Alicia Thompson (18), Stephanie White (16), Kara Wolters (13), Gordana Grubin (11), Monica Maxwell (11) and Rita Williams (10), vs. Cleveland, 8/4/00

INDIANA FEVER MISCELLANEOUS RECORDS

FIVE PLAYERS, 10+ POINTS, SAME GAME

33 times, most recent (during 2013):

Karima Christmas (21), Katie Douglas (14), Erlana Larkins (12), Jeanette Pohlen (12) and Layshia Clarendon (10), at Connecticut, ot. 9/15/13

Briann January (23), Shavonte Zellous (14), Erlana Larkins (13), Karima Christmas (11) and Tamika Catchings (10), at Chicago, 9/6/13

Erlana Larkins (15), Shavonte Zellous (13), Erin Phillips (12), Tamika Catchings (10) and Briann January (10), at New York, 7/13/13

Tamika Catchings (20), Katie Douglas (17), Shavonte Zellous (15), Briann January (13) and Erlana Larkins (10), vs. Atlanta, 5/31/13

NO PLAYERS, 10+ POINTS, SAME GAME

at Atlanta, 6/26/12

vs. Connecticut, 8/28/08

at Los Angeles, 7/9/04

MOST GAMES, 10+ REBOUNDS CAREER

- 95
- Tamika Catchings, 2001 to present 10
- Ebony Hoffman, 2004-10
- 19 Natalie Williams, 2003-05
- 13 Tammy Sutton-Brown, 2007-12
- Erlana Larkins, 2012 to present 10
- 8 Olympia Scott. 2001-02, 2006

SEASON

- 12 Tamika Catchings, 2002
- Tamika Catchings, 2012 10
- 10 Ebony Hoffman, 2008
- Tamika Catchings, 2003 10
- Erlana Larkins, 2013 Q Tamika Catchings, 2007
- 9
- Tamika Catchings, 2005 Natalie Williams, 2003
- Tamika Catchings, 2013
- 8 Tamika Catchings, 2010

MOST GAMES, 10+ ASSISTS CARFER

- Tamika Catchings, 2001 to present
- Coquese Washington, 2002-03 2
- Briann January, 2009 to present 1
- Stephanie White, 2000-04
- Rita Williams, 2000-02 SEASON

- Briann January, 2011
- Tamika Catchings, 2007
- 1 Stephanie White, 2004
- Tamika Catchings, 2003 Coquese Washington, 2003
- Coquese Washington, 2002
- Rita Williams, 2001

TRIPLE-DOUBLES

None

DOUBLE-DOUBLES

CAREER

- QQ Tamika Catchings, 2001 to present
- Natalie Williams, 2003-05 15
- 10 Tammy Sutton-Brown, 2007-12
- 9 Ebony Hoffman, 2004-10
- Olympia Scott, 2001-02 6
- Erlana Larkins, 2012 to present
- 3 Kara Wolters, 2000

SEASON

- Tamika Catchings, 2002 12
- Tamika Catchings, 2003 11
- 10 Tamika Catchings, 2012
- 9 Tamika Catchings, 2005 Q
- Natalie Williams, 2003
- 8 Tamika Catchings, 2010 Tamika Catchings, 2013
- 7 Tamika Catchings, 2009
- 7 Tamika Catchings, 2007
- Tamika Catchings, 2006

CONSECUTIVE DOUBLE-DOUBLES

- Tamika Catchings, 6/13/07 to 6/16/07
 - Tamika Catchings, 7/26/05 to 7/31/05
- Natalie Williams, 6/20/03 to 6/24/03 Tamika Catchings, 8/6/02 to 8/9/02
- 17 times (last by Erlana Larkins, 9/4/13 to 9/6/13))

TWO PLAYERS, DOUBLE-DOUBLES IN SAME GAME

Erlana Larkins (13 points, 12 rebounds) and Tamika Catchings (10 points, 10 rebounds), at Chicago, 9/6/13

Tamika Catchings (24 points, 11 rebounds) and Ebony Hoffman

(17 points, 14 rebounds), at New York, OT, 6/26/09 Tammy Sutton-Brown (19 points, 11 rebounds) and Ebony

Hoffman (10 points, 10 rebounds), at Minnesota, 9/9/08 Tan White (20 points, 10 rebounds) and Ebony Hoffman (10

points, 11 rebounds), vs. Los Angeles, 5/29/08 Tamika Catchings (16 points, 14 rebounds) and Ebony Hoffman

(13 points, 13 rebounds) vs. Detroit, 5/20/06 Tamika Catchings (18 points, 16 rebounds) and Natalie Williams

(11 points, 10 rebounds), vs. Charlotte, 8/20/05 Tamika Catchings (20 points, 13 rebounds) and Natalie Williams

(14 points, 10 rebounds), vs. Houston, 8/7/03

Natalie Williams (24 points, 11 rebounds) and Tamika Catchings (11 points, 10 rebounds), at Sacramento, 6/14/03

Tamika Catchings (32 points, 12 rebounds) and Coquese Washington (10 points, 11 assists), vs. Orlando, 8/7/02

Tamika Catchings (28 points, 10 rebounds) and Olympia Scott (15 points, 10 rebounds), at Washington, 8/6/02

INDIANA FEVER ROOKIE RECORDS

GAMES PLAYED

- 34 Jeanette Pohlen, 2011
- 34 Tan White, 2005
- 33 Briann January, 2009
- 33 La'Tangela Atkinson, 2006
- 32 Tamika Catchings, 2002
- 32 Niele Ivey, 2001
- 30 Lavshia Clarendon, 2013
- 30 Ebony Hoffman, 2004
- 30 Coretta Brown, 2003

MINUTES PLAYED

SEASON

- 1167 Tamika Catchings, 2002
 - 708 Niele Ivey, 2001
- 693 Tan White, 2005
- 683 Briann January, 2009

GAME

- 42 Briann January at Detroit, ot, 9/4/09
- 41 Tamika Catchings at Orlando, ot, 7/3/02
- 41 Niele Ivey vs. Seattle, ot, 6/4/01
- 40 Coretta Brown at Connecticut, 20T, 6/26/03

POINTS

SEASON

- 594 Tamika Catchings, 2002
- 257 Nadine Malcolm, 2001
- 242 Tan White, 2005
- 227 Briann January, 2009

GAME

- 32 Tamika Catchings, vs. Orlando, 8/7/02
- 32 Tamika Catchings vs. New York, 6/8/02
- 28 Tamika Catchings at Washington, 8/6/02
- 27 Tamika Catchings at Detroit, 6/2/02
- 26 Tan White at Seattle, 6/4/05
- 26 Coretta Brown at Connecticut, 20T, 6/26/03

MOST CONSECUTIVE GAMES SCORING

- 32 Tamika Catchings, 6/1/02 to 8/13/02
- 30 Tan White, 5/22/05 to 8/18/05
- 26 Briann January, 7/2/09 to 9/13/09

TIMES SCORING 30+ POINTS

2 Tamika Catchings, 2002

TIMES SCORING 20+ POINTS

- 17 Tamika Catchings, 2002
- 3 Coretta Brown, 2003
- 2 Tan White, 2005

CONSECUTIVE 20-POINT SCORING GAMES

- 4 Tamika Catchings, 8/6/02 to 8/11/02
 - 2 Coretta Brown, 6/20/03 to 6/21/03

MOST CONSECUTIVE GAMES SCORING 10+ POINTS

- 15 Tamika Catchings, 6/7/02 to 7/10/02
- 4 Briann January, 9/2/09 to 9/8/09
- 4 Coretta Brown, 6/14/03 to 6/21/03
- 4 Nadine Malcolm, 6/1/01 to 6/16/01

DOUBLE-DOUBLES

12 Tamika Catchings, 2002

CONSECUTIVE DOUBLE-DOUBLES

2 Tamika Catchings, 8/6/02 to 8/9/02

SCORING AVERAGE

- 18.6 Tamika Catchings, 2002
- 8.3 Nadine Malcolm, 2001
- 7.1 Tan White, 2005
- 6.9 Briann January, 2009

MOST FG MADE

SEASON

- 184 Tamika Catchings, 2002
- 90 Nadine Malcolm, 2001
- 85 Tan White, 2005

GAME

13 Tamika Catchings vs. Orlando, 8/7/02

MOST FG ATTEMPTED

SEASON

- 439 Tamika Catchings, 2002
- 254 Tan White, 2005

GAME

22 Tamika Catchings at Detroit, 8/9/02

FG PERCENTAGE

SEASON MINIMUM 45 FGA

- .495 Kelly Schumacher (46-93), 2001
- .471 Jeanette Pohlen (48-102), 2011
- .446 Sasha Goodlett (33-74), 2012
- .437 La'Tangela Atkinson (38-87), 2006

GAME

MINIMUM 5 FGA

- 1.000 Khadijah Whittington (5-5) vs. New York, 9/11/08
 - .800 Sasha Goodlett (4-5) at Connecticut, 9/19/12
- .800 Jeanette Pohlen (4-5) at Connecticut, 7/28/11
- .800 Nadine Malcolm (8-10) vs. Minnesota, 6/16/01 .800 Alison Bales (4-5) at Seattle, 7/27/07
- .800 La'Tangela Atkinson (4-5) at New York, 8/8/06

3-POINT FG MADE

SEASON

- 76 Tamika Catchings, 2002
- 48 Jeanette Pohlen, 2011
- 36 Coretta Brown, 2003

GAME

- 6 Tamika Catchings at Orlando, or, 7/3/02
- 5 Jeanette Pohlen at Phoenix, ot, 6/19/11
- 5 Tan White at Seattle, 6/4/05
- 5 Coretta Brown at Connecticut, 20T. 6/26/03
- 5 Tamika Catchings (five times)

3-POINT FG ATTEMPTED

SEASON

- 193 Tamika Catchings, 2002
- 102 Jeanette Pohlen, 2011
- 100 Coretta Brown, 2003

GAME

- 12 Tamika Catchings at Washington, 8/6/02
- 10 Coretta Brown at Charlotte, 5/29/03

85

INDIANA FEVER ROOKIE RECORDS

3-POINT FG PERCENTAGE

SEASON

MINIMUM 20 FGA

- 468 Jeanette Pohlen (29-62), 2011
- .411 Nadine Malcolm (23-46), 2001
- .368 Jené Morris (14-38), 2010
- .360 Coretta Brown (36-100), 2003 GAME

MINIMUM 4 FGA

- 1.000 Tamika Catchings (6-6) at Orlando, ot, 7/3/02
- Jeanette Pohlen (5-5) at Phoenix, ot. 6/19/11 1 000
- 1.000 Nadine Malcolm (4-4) at New York, 7/9/01
- .833 Coretta Brown (5-6) at Connecticut, 20T, 6/26/03 .800 Jené Morris (4-5) at Seattle, 6/25/10

MOST FT MADE

SEASON

- 150 Tamika Catchings, 2002
- 74 Briann January, 2009
- 56 Nadine Malcolm, 2001

GAME

- Tamika Catchings vs. New York, 6/8/02 14
- 11 Tan White vs. Detroit, ot, 6/15/05

MOST FT ATTEMPTED

SEASON

- 184 Tamika Catchings, 2002
- 87 Briann January, 2009
- 63 Danielle McCulley, 2000

GAME

16 Tamika Catchings vs. New York, 6/8/02

FT PERCENTAGE

SEASON

MINIMUM 45 FTA

- .871 Nadine Malcolm (56-62), 2001
- .851 Briann January (74-87), 2009
- .815 Tamika Catchings (150-184), 2002
- .810 Tan White (47-58), 2005

GAME

MINIMUM 6 FTA

- 1.000 Tan White (6-6) at Houston, 20T, 5/29/05
- 1.000 Tamika Catchings (12-12) at Detroit, 6/2/02
- 1.000 1.000 Tamika Catchings (6-6) vs. Utah, 7/10/02
- Tamika Catchings (6-6) at Orlando, 6/11/02
- 1.000 Nadine Malcolm (6-6) at Miami, 6/5/01

REBOUNDS

SEASON

- 276 Tamika Catchings, 2002
- Nadine Malcolm, 2001 91
- 87 Ebony Hoffman, 2004

GAME

15 Tamika Catchings vs. Charlotte, 8/3/02

MOST GAMES, 10+ REBOUNDS

12 Tamika Catchings, 2002

- HIGHEST REBOUNDING AVERAGE 8.6 Tamika Catchings, 2002
 - 2.9 Ebony Hoffman, 2004
 - 2.9 Nadine Malcolm, 2001

ASSISTS

SEASON

- 118 Tamika Catchings, 2002
 - 77 Briann January, 2009
 - 70 Niele Ivey, 2001

GAME

Tamika Catchings (four times)

HIGHEST ASSISTS PER GAME AVERAGE

- 3.7 Tamika Catchings, 2002
- 2.3 Briann January, 2009
- 2.2 Niele Ivev. 2001

STEALS

SEASON

- 94 Tamika Catchings, 2002
- 36 Briann January, 2009
- 33 Niele Ivey, 2001
- 30 Tan White, 2005

GAME

Tamika Catchings vs. Minnesota, 7/26/02

BLOCKED SHOTS

SEASON

- 43 Tamika Catchings, 2002
- 29 Kelly Schumacher, 2001

GAME

- Khadijah Whittington vs. Washington, 5/17/08 4
- 4 Tamika Catchings vs. Miami, 8/11/02
- Kelly Schumacher vs. Detroit, 6/22/01

FEVER TOP SCORING PERFORMANCES

PLAYER	FG-A	FT-A	TP
Katie Douglas vs. Washington, 7/28/09	9-19	15-16	34
Tamika Catchings vs. New York, 8/13/11	7-17	17-19	32
Katie Douglas vs. Connecticut, 7/30/09	10-21	10-12	32
Tamika Catchings at New York, 8/22/03	11-20	6-6	32
Tamika Catchings vs. Orlando, 8/7/02	13-20	1-1	32
Tamika Catchings vs. New York, 6/8/02	7-15	14-16	32
Tamika Catchings vs. Connecticut, 6/8/12	10-15	5-5	31
Tamika Catchings vs. New York, 7/10/03	11-20	4-6	31
Olympia Scott vs. Utah, 7/10/02	11-17	9-11	31
Katie Douglas vs. Phoenix, 9/9/12	12-18	4-5	30
Katie Douglas vs. Atlanta, 9/11/11	11-18	3-4	30
Tamika Catchings vs. Atlanta, 8/6/10	10-20	10-11	30
Tamika Catchings at New York, 6/13/06	10-19	7-10	30
Tamika Catchings at Connecticut, 9/19/04	9-15	10-12	30
Tamika Catchings at Washington, 7/29/03	9-21	7-7	30
Nikki McCray at Portland, 6/20/02	11-13	6-7	30
Shavonte Zellous vs. Phoenix, 6/8/13	10-13	3-4	29
Katie Douglas vs. Atlanta, 8/18/12	11-16	0-0	29
Tamika Catchings vs. Phoenix, 8/13/10	10-16	5-5	29
Katie Douglas at Seattle, 6/25/10	9-14	8-10	29
Anna DeForge vs. Connecticut, 8/15/07	11-19	2-2	29
Tamika Whitmore vs. Charlotte, 6/18/06	10-16	8-8	29
Tamika Catchings at Washington, 7/24/03	9-13	7-8	29
Tamika Catchings vs. Charlotte, 6/17/03	8-17	12-13	29
Monica Maxwell vs. Los Angeles, 6/28/00	9-18	7-8	29
Tamika Catchings vs. Tulsa, 6/28/13	9-18	9-9	28
Katie Douglas at Phoenix, 8/8/10	11-17	3-3	28
Tamika Catchings at Chicago, 5/22/10	11-17	5-8	28
Katie Douglas at Phoenix, 8/8/09	8-27	6-6	28
Tamika Catchings at Washington, 7/21/09	6-15	14-14	28
Katie Douglas at New York, 6/26/09	11-27	1-1	28
Tamika Catchings vs. Phoenix, 5/24/05	6-13 10-20	15-17 3-5	28 28
Tamika Catchings at Washington, 8/6/02 Tamika Catchings vs. Los Angeles, 7/12/12	8-16	3-3 10-10	20 27
Katie Douglas vs. New York, 6/10/11	10-18	1-2	27
Tamika Catchings at Minnesota, 6/6/10	7-9	10-10	27
Tamika Catchings vs. Phoenix, 9/2/09	9-18	6-7	27
Tamika Catchings vs. Los Angeles, 7/22/06	12-20	3-6	27
Tamika Catchings vs. Charlotte, 6/18/06	9-16	5-6	27
Tamika Catchings at Detroit, 6/2/02	7-10	12-12	27
Tamika Catchings at San Antonio, 9/7/12	9-16	5-5	26
Katie Douglas vs. Phoenix, 6/28/11	9-15	2-3	26
Tamika Catchings at San Antonio, 8/16/11	9-15	7-8	26
Tamika Catchings at Connecticut, 8/15/10	7-15	10-10	26
Tammy Sutton-Brown vs. Phoenix, 9/14/08	9-13	8-12	26
Tamika Catchings at Washington, 9/2/08	8-17	6-8	26
Ebony Hoffman at New York, 6/26/08	11-19	1-1	26
Katie Douglas at Detroit, 5/21/08	7-11	9-9	26
Tamika Whitmore at Chicago, 7/21/07	11-16	3-3	26
Tamika Catchings at Detroit, 6/16/07	5-10	14-16	26
Tamika Whitmore vs. San Antonio, 8/5/06	11-23	2-5	26
Anna DeForge at Los Angeles, 7/7/06	11-17	0-0	26
Tamika Whitmore at Phoenix, 6/23/06	10-17	6-6	26
Tamika Catchings vs. Washington, 6/7/06	8-15	8-8	26
Tamika Whitmore at Minnesota, 6/2/06	11-19	3-3	26
Tamika Catchings vs. Houston, 7/7/05	10-17	5-5	26
Tan White at Seattle, 6/4/05	10-19	1-1	26
Tamika Catchings vs. Phoenix, 7/2/03	7-18	9-11	26
Coretta Brown at Connecticut, 6/26/03	8-12	5-6	26

Katie Douglas, Tamika Catchings, Olympia Scott & Nikki McCray are the only Fever stars to score 30 points in the regular season.

FEVER DOUBLE-DOUBLE PERFORMANCES

2013

Tamika Catchings vs. New York, 9/13/13 (23 points, 10 rebounds) Erlana Larkins at Chicago, 9/6/13 (13 points, 12 rebounds) Tamika Catchings at Chicago, 9/6/13 (10 points, 10 rebounds) Erlana Larkins at Atlanta, 9/4/13 (10 points, 17 rebounds) Tamika Catchings at New York, 8/30/13 (22 points, 10 rebounds) Tamika Catchings at Minnesota, 8/24/13 (22 points, 10 rebounds) Erlana Larkins vs. Los Angeles, 8/8/13 (11 points, 13 rebounds) Tamika Catchings vs. Chicago, 8/3/13 (17 points, 10 rebounds) Tamika Catchings at Washington, 7/21/13 (23 points, 10 rebounds) Jessica Breland vs. Seattle, 6/30/13 (10 points, 10 rebounds) Karima Christmas at Atlanta, 6/25/13 (16 points, 10 rebounds) Tamika Catchings vs. Phoenix, 6/8/13 (14 points, 10 rebounds) Erlana Larkins vs. Atlanta, 5/31/13 (10 points, 10 rebounds)

Tamika Catchings vs. Tulsa, 9/23/12 (20 points, 10 rebounds) Tamika Catchings at Minnesota, 9/17/12 (19 points, 10 rebounds) Tamika Catchings vs. Minnesota, 9/14/12 (14 points, 12 rebounds) Tamika Catchings at San Antonio, 9/7/12 (26 points, 11 rebounds) Tamika Catchings vs. Chicago, 9/1/12 (17 points, 10 rebounds) Tamika Catchings at Seattle, 8/23/12 (18 points, 11 rebounds) Tamika Catchings vs. Washington, 8/16/12 (14 points, 14 rebounds) Tamika Catchings vs. San Antonio, 7/5/12 (17 points, 15 rebounds) Tamika Catchings vs. Connecticut, 6/21/12 (13 points, 10 rebounds) Tamika Catchings at Atlanta, 5/27/12 (25 points, 12 rebounds) Jessica Davenport vs. Atlanta, 5/19/12 (18 points, 10 rebounds)

Tamika Catchings vs. Washington, 9/7/11 (17 points, 10 rebounds) Jessica Davenport at Connecticut, 7/28/11 (10 points, 10 rebounds) Tamika Catchings at Connecticut, 7/17/11 (18 points, 15 rebounds) Tamika Catchings vs. Connecticut, 6/25/11 (13 points, 12 rebounds) Tamika Catchings at Phoenix, 6/19/11 (17 points, 15 rebounds) * Briann January vs. Tulsa, 6/14/11 (12 points, 10 assists)

<u>201</u>0

Tamika Catchings vs. Minnesota, 8/22/10 (17 points, 14 rebounds) Tamika Catchings at Los Angeles, 8/10/10 (11 points, 11 rebounds) Tamika Catchings at Phoenix, 8/8/10 (24 points, 10 rebounds) Tamika Catchings vs. Chicago, 7/27/10 (16 points, 10 rebounds) Tamika Catchings at New York, 7/18/10 (22 points, 10 rebounds) Tamika Catchings vs. Atlanta, 7/16/10 (23 points, 11 rebounds) Tamika Catchings vs. Connecticut, 6/13/10 (18 points, 13 rebounds) Tamika Catchings at Tulsa, 5/29/10 (15 points, 10 rebounds)

2009

Tamika Catchings at Chicago, 9/10/09 (16 points, 10 rebounds) Tamika Catchings at New York, 9/8/09 (17 points, 10 rebounds) Tammy Sutton-Brown vs. Washington, 9/6/09 (13 points, 11 rebounds) Tamika Catchings at Detroit, 9/4/09 (14 points, 13 rebounds) Tamika Catchings vs. Phoenix, 9/2/09 (27 points, 12 rebounds) Ebony Hoffman at Minnesota, 8/13/09 (24 points, 10 rebounds) Katie Douglas at Phoenix, 8/8/09 (28 points, 10 rebounds) Ebony Hoffman vs. Washington, 7/28/09 (10 points, 10 rebounds) Tamika Catchings at Washington, 7/21/09 (28 points, 10 rebounds) Tammy Sutton-Brown vs. Connecticut, 7/2/09 (14 points, 14 rebounds) Tamika Catchings vs. New York, 6/27/09 (13 points, 11 rebounds) Tamika Catchings at New York, 6/26/09 (24 points, 11 rebounds) Ebony Hoffman at New York, 6/26/09 (17 points, 14 rebounds) Tammy Sutton-Brown vs. Seattle, 6/9/09 (10 points, 10 rebounds)

Ebony Hoffman at Minnesota, 9/9/08 (10 points, 10 rebounds) Tammy Sutton-Brown at Minnesota, 9/9/08 (19 points, 11 rebounds) Tamika Catchings at Atlanta, 9/8/08 (20 points, 10 rebounds) Tamika Catchings at Detroit, 9/5/08 (20 points, 10 rebounds) Tammy Sutton-Brown at Chicago, 7/22/08 (14 points, 10 rebounds) Tamika Catchings vs. Atlanta, 7/16/08 (18 points, 12 rebounds) Tammy Sutton-Brown vs. Chicago, 7/2/08 (11 points, 12 rebounds) Tammy Sutton-Brown at New York, 6/26/08 (23 points, 15 rebounds) Ebony Hoffman vs. Sacramento, 6/24/08 (23 points, 13 rebounds) Ebony Hoffman vs. San Antonio, 6/15/08 (10 points, 10 rebounds) Tammy Sutton-Brown at Atlanta, 6/13/08 (16 points, 12 rebounds) Tan White vs. Los Angeles, 5/29/08 (20 points, 10 rebounds) Ebony Hoffman vs. Los Angeles, 5/29/08 (10 points, 11 rebounds)

Tammy Sutton-Brown vs. Connecticut, 8/15/07 (19 points, 10 rebounds) Tamika Whitmore vs. Washington, 7/31/07 (17 points, 15 rebounds) Tamika Catchings vs. Chicago, 7/18/07 (22 points, 13 rebounds) * Tamika Catchings vs. Chicago, 7/8/07 (16 points, 11 assists) Tamika Catchings at Los Angeles, 7/5/07 (17 points, 11 rebounds) Tamika Catchings at Detroit, 6/16/07 (26 points, 14 rebounds) Tamika Catchings vs. Phoenix, 6/15/07 (17 points, 15 rebounds) Tamika Catchings vs. Seattle, 6/13/07 (14 points, 10 rebounds) Tammy Sutton-Brown vs. New York, 6/10/07 (22 points, 13 rebounds) Tamika Catchings at Washington, 6/8/07 (24 points, 12 rebounds)

2006

Tamika Catchings vs. Connecticut, 8/9/06 (14 points, 12 rebounds) Tamika Catchings vs. Houston, 7/16/06 (11 points, 10 rebounds) Tamika Catchings vs. Detroit, 6/29/06 (17 points, 13 rebounds) Tamika Catchings vs. Charlotte, 6/18/06 (27 points, 13 rebounds) Tamika Catchings vs. Washington, 6/7/06 (26 points, 11 rebounds) Tamika Catchings vs. Detroit, 5/20/06 (16 points, 14 rebounds) Ebony Hoffman vs. Detroit, 5/20/06 (13 points, 13 rebounds)

2005

Tamika Catchings vs. Charlotte, 8/20/05 (18 points, 16 rebounds) Natalie Williams vs. Charlotte, 8/20/05 (11 points, 10 rebounds) Tamika Catchings vs. Connecticut, 8/6/05 (17 points, 13 rebounds) Tamika Catchings at New York, 7/31/05 (10 points, 10 rebounds) Tamika Catchings vs. Washington, 7/29/05 (22 points, 11 rebounds) Tamika Catchings at Connecticut, 7/26/05 (13 points, 10 rebounds) Tamika Catchings at Minnesota, 7/19/05 (12 points, 11 rebounds) Tamika Catchings vs. Detroit, 7/15/05 (20 points, 14 rebounds) Tamika Catchings at Washington, 6/18/05 (20 points, 15 rebounds) Tamika Catchings vs. Detroit, 6/15/05 (20 points, 16 rebounds)

Tamika Catchings at Minnesota, 9/3/04 (12 points, 10 rebounds) Natalie Williams at Washington, 9/1/04 (16 points, 12 rebounds) Tamika Catchings at Houston, 7/31/04 (18 points, 13 rebounds) Tamika Catchings at Seattle, 7/22/04 (15 points, 10 rebounds) Stephanie White vs. Houston, 7/14/04 (11 points, 10 assists) Natalie Williams at Connecticut, 7/6/04 (16 points, 15 rebounds) Tamika Catchings vs. Phoenix, 7/3/04 (19 points, 13 rebounds) Natalie Williams at Charlotte, 6/26/04 (11 points, 11 rebounds) Tamika Catchings vs. New York, 6/19/04 (25 points, 12 rebounds) Natalie Williams at New York, 6/11/04 (10 points, 10 rebounds) Deanna Jackson vs. Washington, 5/23/04 (14 points, 12 rebounds) Natalie Williams vs. New York, 5/21/04 (11 points, 12 rebounds)

FEVER DOUBLE-DOUBLE PERFORMANCES

2003

Natalie Williams vs. Connecticut, 8/25/03 (20 points, 10 rebounds) Natalie Williams vs. Cleveland, 8/23/03 (15 points, 11 rebounds) Tamika Catchings at New York, 8/22/03 (32 points, 14 rebounds) Natalie Williams vs. Charlotte, 8/16/03 (15 points, 17 rebounds) Tamika Catchings vs. Washington, 8/12/03 (20 points, 15 rebounds) * Tamika Catchings at Cleveland, 8/10/03 (21 points, 10 assists) Tamika Catchings vs. Houston, 8/7/03 (20 points, 13 rebounds) Natalie Williams vs. Houston, 8/7/03 (14 points, 10 rebounds) Tamika Catchings at Connecticut, 8/3/03 (14 points, 11 rebounds) Natalie Williams at Washington, 7/29/03 (21 points, 13 rebounds) Tamika Catchings vs. Detroit, 7/16/03 (22 points, 13 rebounds) Tamika Catchings at Cleveland, 6/29/03 (19 points, 10 rebounds) Tamika Catchings at Connecticut, 6/26/03 (25 points, 16 rebounds) Natalie Williams at Detroit, 6/24/03 (14 points, 11 rebounds) Natalie Williams at Minnesota, 6/21/03 (12 points, 10 rebounds) Natalie Williams vs. Connecticut, 6/20/03 (18 points, 11 rebounds) Tamika Catchings vs. Charlotte, 6/17/03 (29 points, 10 rebounds) Natalie Williams at Sacramento, 6/14/03 (24 points, 11 rebounds) Tamika Catchings at Sacramento, 6/14/03 (11 points, 10 rebounds) Tamika Catchings vs. Washington, 5/31/03 (15 points, 11 rebounds)

2002

Tamika Catchings at Detroit, 8/9/02 (21 points, 12 rebounds) Tamika Catchings vs. Orlando, 8/7/02 (32 points, 12 rebounds) * Coquese Washington vs. Orlando, 8/7/02 (10 points, 11 assists) Tamika Catchings at Washington, 8/6/02 (28 points, 10 rebounds) Olympia Scott at Washington, 8/6/02 (15 points, 10 rebounds) Tamika Catchings vs. Charlotte, 8/3/02 (14 points, 15 rebounds) Tamika Catchings at Sacramento, 7/30/02 (24 points, 11 rebounds) Tamika Catchings vs. New York, 7/19/02 (21 points, 12 rebounds) Olympia Scott vs. Los Angeles, 7/17/02 (12 points, 10 rebounds) Olympia Scott vs. Miami, 7/12/02 (14 points, 11 rebounds) Tamika Catchings vs. Cleveland, 7/8/02 (24 points, 10 rebounds) Tamika Catchings vs. Sacramento, 6/28/02 (21 points, 12 rebounds) Tamika Catchings at Utah, 6/18/02 (14 points, 11 rebounds) Tamika Catchings vs. New York, 6/8/02 (32 points, 14 rebounds) Tamika Catchings at Washington, 6/7/02 (15 points, 11 rebounds) Tamika Catchings vs. Detroit, 6/1/02 (23 points, 13 rebounds)

2001

* Rita Williams vs. Detroit, 8/12/01 (20 points, 10 assists)
Jurgita Streimikyle vs. Utah, 7/18/01 (12 points, 11 rebounds)
Angie Braziel at Houston, 7/6/01 (10 points, 10 rebounds)
Olympia Scott vs. Detroit, 6/22/01 (14 points, 10 rebounds)
Olympia Scott vs. Minnesota, 6/16/01 (13 points, 10 rebounds)
Olympia Scott at Minnesota, 6/12/01 (12 points, 10 rebounds)
Monica Maxwell vs. Seattle, 6/4/01 (11 points, 12 rebounds)

2000

Kara Wolters vs. Detroit, 8/7/00 (14 points, 10 rebounds)
Monica Maxwell vs. Charlotte, 7/22/00 (18 points, 10 rebounds)
Kara Wolters at Orlando, 7/6/00 (16 points, 10 rebounds)
Kara Wolters at Houston, 6/24/00 (18 points, 10 rebounds)
Alicia Thompson vs. Orlando, 6/3/00 (22 points, 15 rebounds)

^{*} indicates double-double in points and assists

OPPONENT TEAM RECORDS

MOST POINTS SCORED

SEASON

2518 (74.1 per game) in 2010

2510 (73.8) in 2011 2501 (73.6) in 2009

GAME

111 at Detroit, 6/18/00

106 vs. Phoenix, 9/2/09

102 at New York, 30T, 6/26/08

96 vs. Minnesota. 6/7/09

95 at Connecticut, 9/13/09

94 at Los Angeles, 8/16/13

HALF

66 at Detroit (2nd), 6/18/00

60 vs. San Antonio (2nd), 7/5/12

60 vs. Minnesota (1st), 6/7/09

55 at Connecticut (2nd), 9/13/09

55 vs. Phoenix (1st), 9/2/09 55 vs. Washington (2nd), 8/12/03

QUARTER

34 vs. Minnesota (1st), 6/7/09

32 vs. Phoenix (3rd), 9/2/09

31, five times (last vs. Washington (3rd), 7/19/13)

OVERTIME

19 at Houston (2nd), 2ot, 5/29/05

17 at New York, ot, 9/16/04

16 at New York (1st), 3ot, 6/26/08

HIGHEST SCORING AVERAGE

SEASON

74.1 (2518 points) in 2010

73.8 (2510) in 2011

73.6 (2501) in 2009

FEWEST POINTS SCORED **SEASON**

2129 (66.5 per game) in 2002

2133 (62.7) in 2005 GAMÈ

42 vs. Washington, 9/4/04

44 at New York, 8/8/06

45 vs. Washington, 7/6/02

45 vs. Seattle, 7/14/00

HALF

14 at Washington (1st), 7/8/08

16 at Washington (1st), 7/21/13

17 at San Antonio (1st), 5/23/06

19, four times (last at Washington (2nd), 7/13/13)

OUARTER

4 vs. Seattle (2nd), 6/13/07

5 at New York (3rd), 8/8/06

5 at San Antonio (2nd), 5/23/06

OVERTIME

1 vs. Connecticut, ot, 7/30/09

4 at New York (2nd), 3oT, 6/26/08

4 vs. Los Angeles (1st), 2ot, 5/29/08

4 vs. Detroit, ot, 6/15/05

4 at Houston (1st), 20T, 5/29/05

LOWEST SCORING AVERAGE

SEASON

62.7 (2133 points) in 2005

66.0 (2245) in 2004

MOST FG MADE

SEASON

925 in 2012

925 in 2011 909 in 2009

GAME

41 vs. Phoenix, 9/2/09

37 at Minnesota, 8/24/13

36, six times (last at Los Angeles, 8/16/13)

FEWEST FG MADE

SEASON

775 in 2005

804 in 2004 804 in 2002

GAME

12 at Minnesota, 6/6/10 15 at Charlotte, 7/23/05

16, five times (last at Chicago, 7/6/10)

MOST FG ATTEMPTED

SEASON

2192 in 2007

2182 in 2011

2154 in 2012 GAME

86 at Phoenix, ot, 6/19/11

86 vs. Los Angeles, 20T, 5/29/08

85 vs. Minnesota, 8/22/10

85 at New York, 30T, 6/26/08

FEWEST FG ATTEMPTED

SEASON

1798 in 2005

1817 in 2002

GAME

41 vs. Charlotte, 8/20/05

43, three times (last vs. San Antonio, 7/21/05)

HIGHEST FG PERCENTAGE

SEASON

.4492 (853-1899) in 2001 .4491 (839-1868) in 2000

GAME

.632 at Los Angeles (36-57), 8/16/13 .632 vs. Minnesota (36-57), 6/7/09

.615 at New York (32-52), 6/5/07

.604 vs. Utah (29-48), 7/10/02

LOWEST FG PERCENTAGE

SEASON

.402 (881-2192) in 2007 .416 (885-2128) in 2010

.419 (891-2127) in 2008

GAME

.207 at Minnesota (12-58), 6/6/10

.242 vs. San Antonio (16-66), 7/23/03

.262 at Connecticut (17-65), 5/27/08

MOST 3-POINT FG MADE

SEASON

181 in 2010 179 in 2011

178 in 2012

GAME

12 vs. New York, 8/3/10

12 at Connecticut, 20T, 6/26/03

11 vs. Connecticut, 7/13/11

OPPONENT TEAM RECORDS

FEWEST 3-POINT FG MADE

SEASON

109 in 2000

121 in 2004

MOST 3-POINT FG ATTEMPTED

SEASON

547 in 2010

537 in 2012 534 in 2011

GAME

28 at Phoenix, ot. 6/19/11

28 at Connecticut, 6/11/10 27 at New York, ot, 7/18/10

27 vs. Connecticut, от, 7/30/09 27 at Connecticut, 20T, 6/26/03

FEWEST 3-POINT FG ATTEMPTED

SEASON

352 in 2004 358 in 2000

GAME

2 at Detroit, 7/17/05

3 vs. Los Angeles, 8/8/13

3 vs. San Antonio, 9/10/04

3 at Washington, 7/1/04

3 vs. Utah. 7/18/01

HIGHEST 3-POINT FG PERCENTAGE

SEASON

.373 (157-421) in 2003 .357 (131-367) in 2001

.344 (121-352) in 2004

GAME

.857 at Connecticut (6-7), 7/26/05

.833 at Washington (5-6), ot, 7/29/03

LOWEST 3-POINT FG PERCENTAGE

SEASON

.304 (109-358) in 2000

.309 (137-444) in 2006

MOST 3-POINT FG ATTEMPTS, NONE MADE

9 vs. Cleveland (0-9), 8/23/03

8 at Detroit (0-8), 5/21/08

7 vs. San Antonio (0-7), ot. 7/24/07

MOST FT MADE

SEASON

567 in 2010 540 in 2008

529 in 2009

GAMF

40 at Detroit, 6/18/00

35 at Connecticut, 9/19/04

FEWEST FT MADE SEASON

359 in 2002

412 in 2001

413 in 2006

GAME

2 at New York, 8/30/12

2 vs. Seattle, 7/5/11

2 vs. Connecticut, 8/15/07

2 vs. New York, 8/27/05

MOST FT ATTEMPTED

SEASON

716 in 2010

706 in 2008

695 in 2004

GAME

54 at Detroit. 6/18/00

43 at Connecticut, 9/19/04

FEWEST ET ATTEMPTED

SEASON 503 in 2002

559 in 2006

GAME

2 vs. Connecticut, 8/15/07 3 at New York, 8/30/12

4 vs. Seattle, 7/5/11

4 vs. New York, 8/27/05

HIGHEST FT PERCENTAGE SEASON

.793 (490-618) in 2013

.792 (567-716) in 2010 .768 (490-638) in 2003

GAME

MINIMUM 12 FTA

1.000 vs. Connecticut (13-13), 6/25/11

1.000 at San Antonio (13-13), 6/1/04

1.000 at New York (12-12), 6/11/11

.957 at Chicago (22-23), ot, 5/22/10

.947 vs. New York (18-19), 6/7/03

LOWEST FT PERCENTAGE

SEASON

.707 (412-583) in 2001

.714 (359-503) in 2002

GAME

.357 vs. Tulsa (5-14), 7/8/10

.385 vs. Portland (5-13), 6/27/01

MOST REBOUNDS

SEASON

1171 in 2008

1169 in 2012 1167 in 2009

GAME

50 at Atlanta, 20T, 6/6/09

48 at Chicago, 20T, 8/7/07

47 at Atlanta, or, 9/4/13

47 vs. Los Angeles, 7/12/12

47 vs. Sacramento, 8/5/07

FEWEST REBOUNDS SEASON

932 in 2002 954 in 2000

GAME

17 at San Antonio, 6/1/04

18 at Seattle, 6/21/02

MOST OFFENSIVE REBOUNDS SEASON

369 in 2007 359 in 2011

356 in 2012

GAME

24 vs. Washington, 9/6/09

23 vs. Los Angeles, 7/12/12

21 vs. Detroit, 5/31/08

OPPONENT TEAM RECORDS

FEWEST OFFENSIVE REBOUNDS

SEASON

279 in 2005 281 in 2004

GAME

1 at New York, 6/5/07

1 vs. Los Angeles, 7/22/06 2 vs. Charlotte, 6/5/04

2 at Houston, 7/8/03

MOST DEFENSIVE REBOUNDS

SEASON

849 in 2009

839 in 2013

833 in 2008

GAME

38 at Atlanta, 20T, 6/6/09

37 vs. Los Angeles, 20T, 5/29/08

36 at Los Angeles, 6/22/08

FEWEST DEFENSIVE REBOUNDS

SEASON

633 in 2000

644 in 2002

GAME

10 at New York, 6/11/11

10 vs. Washington, 9/4/04

11 vs. New York, 7/19/02

MOST ASSISTS

SEASON

585 in 2001

570 in 2002

GAME

29 at Connecticut, 9/13/09

29 at Los Angeles, 8/6/01

28 at Minnesota, 6/2/06

FEWEST ASSISTS

SEASON

435 in 2005

475 in 2007

477 in 2008

GAME

5 vs. Chicago, 8/3/13

5 vs. Washington, 7/31/07

5 at New York, 8/8/06

5 at San Antonio, 8/11/05

5 at Charlotte, 6/26/04

MOST STEALS

SEASON

294 in 2008 282 in 2010

280 in 2007

GAME

20 at Detroit, 6/18/00

17 vs. New York, 6/10/07

16, four times (last at Atlanta, 6/25/13)

FEWEST STEALS SEASON

226 in 2002

227 in 2003

GAME

0 at Detroit, 8/11/07

1 at Detroit, 6/16/06

1 vs. Utah, 7/10/02

MOST BLOCKED SHOTS

SEASON

171 in 2013

170 in 2003

168 in 2012

GAME 12 vs. Los Angeles, 20T, 5/29/08

11 at Atlanta, 6/26/12

11 vs. Seattle, 9/13/04

10, eight times (last at Los Angeles, 8/21/12)

FEWEST BLOCKED SHOTS

SEASON

75 in 2000

105 in 2006

MOST PERSONAL FOULS

SEASON

700 in 2009

687 in 2010 685 in 2006

GAME

34 vs. Minnesota, ot, 8/22/10 34 vs. Washington, 6/3/07

34 vs. Detroit. 5/20/06

32 vs. Phoenix, ot, 7/1/01

FEWEST PERSONAL FOULS

SEASON

603 in 2004 604 in 2013

GAME

8 at New York, 9/8/09 10 vs. Connecticut, 6/21/12

10 at Chicago, 7/10/09

10 at Los Angeles, 8/4/01

10 at New York, 7/20/03

MOST DISQUALIFICATIONS SEASON

9 in 2002

8 in 2009

8 in 2006

FEWEST DISQUALIFICATIONS

SEASON

1 in 2011, 2004

2 in 2008, 2005

MOST TURNOVERS

SEASON

638 in 2009 617 in 2006

610 in 2007

GAME

28 at Seattle, 7/9/06

27 at Atlanta, 20T, 6/6/09

27 vs. San Antonio, 8/5/06

26, five times (last vs. Washington, 5/15/10)

FEWEST TURNOVERS

SEASON 466 in 2004

466 in 2001

GAME

5 at Miami, 6/30/02

6 vs. Phoenix, 6/15/07 6 at Sacramento, 8/3/01

In the Fever's first victory at KeyArena in Seattle, July 9, 2006, the Storm committed an opponent-record 28 turnovers.

OPPONENT INDIVIDUAL RECORDS

MOST POINTS

- Cappie Pondexter, at New York, ot, 7/18/10 40
- 35 Maya Moore, at Minnesota, 8/24/13
- 34 Chamique Holdsclaw, at Washington, 7/24/03
- Cappie Pondexter, vs. New York, 7/10/12
- 33 Lindsey Harding, vs. Washington, 7/30/10 32
- Angel McCoughtry, vs. Atlanta, 9/11/11 Diana Taurasi, at Phoenix, ot. 6/19/11 32
- 32 Nykeska Sales, vs. Connecticut, 8/15/07
- Deanna Nolan, vs. Detroit, ot, 6/15/05 32
- 10 times (last by Angel McCoughtry, vs. Atlanta, 8/6/10)

MOST FG MADE

- Maya Moore, at Minnesota, 8/24/13
- Cappie Pondexter, at New York, ot, 7/18/10 14
- 13 seven times (last by Tina Charles, vs. Connecticut, 6/12/13)

MOST FG ATTEMPTED

- 24 Seimone Augustus, at Minnesota, 6/2/06
- seven times (last by Lindsay Whalen, vs. Minnesota, 7/11/13)

HIGHEST FG PERCENTAGE

MINIMIMUM 6 FGA

- 1.000 Michelle Snow (9-9), at Houston, 20T, 5/29/05
- 1.000 Erika de Souza (6-6), vs. Atlanta, 8/10/13
- 1 000 Mistie Mims (6-6), vs. Connecticut, 6/8/12
- .909 LaToya Thomas (10-11), at Cleveland, 6/29/03
- Deanna Nolan (8-9), at Detroit, 9/5/08
- .875 Nneka Ogwumike (7-8), vs. Los Angeles, 8/8/13
- .875 Plenette Pierson (7-8), vs. Phoenix, 5/24/05
- .875 Dawn Staley (7-8), at Charlotte, 8/20/03

MOST 3-POINT FG MADE

- 6 Maya Moore, at Minnesota, 9/17/12
- Danielle McCray, at Connecticut, 7/17/11
- Nicole Powell, vs. New York, 8/3/10
- Katie Douglas, at Connecticut, 20T, 6/26/03
- Crystal Robinson, at New York, 6/25/02

MOST 3-POINT FG ATTEMPTED

- 12 Diana Taurasi, at Phoenix, ot. 6/19/11
- Diana Taurasi, vs. Phoenix, 6/8/13
- six times (last by Renee Montgomery, at Connecticut, 6/11/10)

HIGHEST 3-POINT FG PERCENTAGE MINIMUM 4 FGA

- 1 000 Tan White (5-5), vs. Connecticut, 7/13/11
- Shay Murphy (4-4), vs. Chicago, ot, 7/7/12 1.000 1.000
- Lindsay Whalen (4-4), at Connecticut, 7/26/05 1.000
- Tina Thompson (4-4), at Houston, 7/31/04
- Nicole Powell (6-7), vs. New York, 8/3/10 .857
- 833 Sue Bird (5-6), vs. Seattle, 7/5/11
- Leilani Mitchell (5-6), at New York, ot, 7/18/10 .833
- Shanna Crossley (5-6), vs. San Antonio, 8/27/09 .833
- .833 Tina Thompson (5-6), vs. Houston, 6/7/08

MOST FT MADE

- 14 Angel McCoughtry, vs. Atlanta, 7/16/10
- 13 Chamique Holdsclaw, at Washington, 7/24/03 12
- Angel McCoughtry, at Atlanta, ot, 9/4/13 12 Angel McCoughtry, vs. Atlanta, 9/11/11
- Angel McCoughtry, vs. Atlanta, 8/6/10
- nine times (last Tina Thompson, at Seattle, 8/17/13)

MOST FT ATTEMPTED

- 17 Angel McCoughtry, vs. Atlanta, 7/16/10
- Angel McCoughtry, vs. Atlanta, 8/6/10
- Chamique Holdsclaw, at Washington, 7/1/04 16
- Angel McCoughtry, at Atlanta, ot, 9/4/13 14
- Angel McCoughtry, vs. Atlanta, 9/11/11 14
- Tina Thompson, at Houston, 7/31/04 Lisa Leslie, vs. Los Angeles, 7/17/02 14

HIGHEST FT PERCENTAGE

MINIMUM 10 FTA

- Chamique Holdsclaw (13-13), at Washington, 7/24/03 1.000
- 1.000 Lauren Jackson (11-11), at Seattle, 6/4/05
- 1.000 Angel McCoughtry (10-10), at Atlanta, 8/1/10
- 1.000 Sancho Lyttle (10-10), vs. Atlanta, 6/19/10
- 1.000 Katie Smith (10-10), vs. Detroit, 7/20/07

MOST REBOUNDS

- 20 Nneka Ogwumike, vs. Los Angeles, 7/12/12
- 20 Sancho Lyttle, vs. Atlanta, 6/19/10
- Candice Dupree, at Chicago, 20T, 8/7/07 20
- Candice Dupree, at Phoenix, ot, 6/19/11 18
- Sylvia Fowles, at Chicago, 7/6/10
- 12 Cheryl Ford, at Detroit, 6/16/06 17 Sylvia Fowles, at Chicago, 8/6/13
- 17 Sylvia Fowles, at Chicago, 6/27/10
- 17 Erika de Souza, at Atlanta, 20T, 6/6/09

MOST OFFENSIVE REBOUNDS

- 12 Nneka Ogwumike, vs. Los Angeles, 7/12/12
 - Candice Dupree, at Phoenix, ot, 6/19/11 8
- Taj McWilliams-Franklin, vs. Connecticut, 8/9/06
- Natalie Williams, at Utah, 7/29/00
- Erika de Souza, vs. Atlanta, 7/17/09
- Yolanda Griffith, vs. Sacramento, 6/21/00

MOST DEFENSIVE REBOUNDS

- Sancho Lyttle, vs. Atlanta, 6/19/10
- Sylvia Fowles, at Chicago, 7/6/10 14 Ann Wauters, vs. San Antonio, 8/27/09
- 14 Candace Parker, vs. Los Angeles, 20T, 5/29/08
- Candice Dupree, at Chicago, 20T, 8/7/07 14

MOST ASSISTS

- 13 Ticha Penicheiro, at Sacramento, 7/30/02
- Teresa Weatherspoon, at New York, 6/30/00

MOST STEALS

- Chamique Holdsclaw, at Washington, 7/20/00
- 7 Angel McCoughtry, at Atlanta, 6/25/13
- 6 Sancho Lyttle, at Houston, 6/28/08
- Lisa Leslie, vs. Los Angeles, 6/25/04
- Deanna Nolan, vs. Detroit, 6/9/04
- Stacey Thomas, vs. Portland, 7/3/00

MOST BLOCKED SHOTS

- 6 Tina Charles, at Connecticut, 6/11/10
- Alison Bales, at Atlanta, 5/16/10
- Candace Parker, vs. Los Angeles, 20T, 5/29/08 6
- 6 Tammy Sutton-Brown, vs. Charlotte, 7/28/04
- 6 Lisa Leslie, at Los Angeles, 7/19/04
- Margo Dydek, at Utah, 7/29/00 6 12 times (last: Erika de Souza, at Atlanta, 7/19/11)

MOST TURNOVERS

- 9 Kelly Miller, vs. Phoenix, 7/18/06
- six times (last by Cappie Pondexter, vs. New York, 8/13/11)

OPPONENT TOP SCORING & DOUBLE-DOUBLE PERFORMANCES

TOP SCORING PERFORMANCES

PLAYER	FG-A	FT-A	TP
Cappie Pondexter, at New York, 7/18/10	14-21	7-8	40
Maya Moore, at Minnesota, 8/24/13	15-21	2-3	35
Chamique Holdsclaw, at Washington, 7/24/03	10-16	13-13	34
Cappie Pondexter, vs. New York, 7/10/12	13-19	5-5	33
Lindsey Harding, vs. Washington, 7/30/10	11-18	9-9	33
Angel McCoughtry, at Atlanta, 9/11/11	9-14	12-14	32
Diana Taurasi, at Phoenix, ot, 6/19/11	10-23	9-12	32
Nykesha Sales, vs. Connecticut, 8/15/07	13-22	2-2	32
Deanna Nolan, vs. Detroit, 6/15/05	11-21	9-9	32
Angel McCoughtry, vs. Atlanta, 8/6/10	9-17	12-16	31
Janel McCarville, at New York, 6/26/08	13-22	5-6	31
Seimone Augustus, at Minnesota, 6/2/06	13-24	4-5	31
Sheryl Swoopes, at Houston, 5/29/05	11-23	8-12	31
Tina Thompson, at Houston, 7/31/04	8-17	11-14	31
Angel McCoughtry, at Atlanta, 9/4/13	9-16	12-14	30
Tina Charles, vs. Connecticut, 6/12/13	13-17	4-7	30
Cappie Pondexter, vs. New York, 8/13/11	12-21	4-6	30
Katie Douglas, vs. Connecticut, 6/22/07	10-18	6-7	30
Chamique Holdsclaw, at Washington, 7/20/00	12-18	6-8	30
Tari Phillips, at New York, 6/30/00	13-19	3-4	30

DOUBLE-DOUBLE PERFORMANCES

2013

Mistie Bass, at Connecticut, 9/15/13 (16 points, 12 rebounds)
Erika de Souza, at Atlanta, 9/4/13 (17 points, 15 rebounds)
Diana Taurasi, at Phoenix, 8/14/13 (17 points, 11 assists)
Sylvia Fowles, at Chicago, 8/6/13 (14 points, 17 rebounds)
Tina Charles, at Connecticut, 8/1/13 (22 points, 12 rebounds)
Plenette Pierson, vs. New York, 7/23/13 (14 points, 11 rebounds)
Alex Montgomery, vs. New York, 7/23/13 (11 points, 11 rebounds)
Glory Johnson, vs. Tulsa, 6/28/13 (11 points, 11 rebounds)
Tina Charles, vs. Connecticut, 6/12/13 (30 points, 10 rebounds)
DeWanna Bonner, vs. Phoenix, 6/8/13 (24 points, 11 rebounds)
Sancho Lyttle, vs. Atlanta, 5/31/13 (11 points, 11 rebounds)

2012

Tina Charles, at Connecticut, 9/19/12 (17 points, 12 rebounds)
Sancho Lyttle, at Atlanta, 9/5/12 (10 points, 12 rebounds)
Nneka Ogwumike, at Los Angeles, 8/21/12 (12 points, 10 rebounds)
Nneka Ogwumike, vs. Los Angeles, 7/12/12 (22 points, 20 rebounds)
Sylvia Fowles, vs. Chicago, 7/7/12 (24 points, 16 rebounds)
Sylvia Fowles, at Chicago, 6/27/12 (19 points, 10 rebounds)
Courtney Paris, at Tulsa, 6/23/12 (10 points, 11 rebounds)
Crystal Langhorne, at Washington, 6/15/12 (22 points, 13 rebounds)
Tina Charles, vs. Connecticut, 6/8/12 (12 points, 14 rebounds)
Asjha Jones, vs. Connecticut, 6/8/12 (12 points, 10 rebounds)
Sylvia Fowles, at Chicago, 5/25/12 (21 points, 10 rebounds)
Sancho Lyttle, vs. Atlanta, 5/19/12 (18 points, 10 rebounds)

2011

Alison Bales, vs. Atlanta, 9/11/11 (15 points, 11 rebounds)
Crystal Langhorne, vs. Washington, 9/7/11 (18 points, 15 rebounds)
Tina Charles, at Connecticut, 9/2/11 (10 points, 16 rebounds)
Sancho Lyttle, at Atlanta, 8/30/11 (14 points, 11 rebounds)
Sylvia Fowles, at Chicago, 8/7/11 (21 points, 12 rebounds)
Tina Charles, at Connecticut, 7/28/11 (13 points, 10 rebounds)
Erika de Souza, at Atlanta, 7/19/11 (15 points, 11 rebounds)
Tina Charles, vs. Connecticut, 7/17/11 (18 points, 11 rebounds)
Tina Charles, vs. Connecticut, 7/13/11 (15 points, 11 rebounds)
Tina Charles, vs. Connecticut, 6/25/11 (12 points, 11 rebounds)
Candice Dupree, at Phoenix, or, 6/19/11 (21 points, 18 rebounds)

2010

Erika de Souza, at Atlanta, 5/16/10 (14 points, 11 rebounds)
Sylvia Fowles, at Chicago, 5/22/10 (22 points, 12 rebounds)
Rebekkah Brunson, at Minnesota, 6/6/10 (10 points, 12 rebounds)
Tina Charles, at Connecticut, 6/11/10 (12 points, 12 rebounds)
Sancho Lyttle, vs. Atlanta, 6/19/10 (20 points, 20 rebounds)
Sylvia Fowles, at Chicago, 6/27/10 (11 points, 17 rebounds)
Crystal Langhorne, at Washington, 6/29/10 (14 points, 10 rebounds)
Sylvia Fowles, at Chicago (26 points, 18 rebounds)
Crystal Langhorne, at Washington, 7/24/10 (15 points, 13 rebounds)
Janel McCarville, vs. New York, 8/3/10 (11 points, 10 rebounds)
Tina Thompson, at Los Angeles, 8/10/10 (21 points, 13 rebounds)
Tina Charles, at Connecticut, 8/15/10 (18 points, 13 rebounds)
Taj McWilliams-Franklin, at New York, 8/17/10 (14 points, 10 rebounds)

2009

Nicole Powell, vs. Sacramento, 8/29/09 (19 points, 11 rebounds) Ann Wauters, vs. San Antonio, 8/27/09 (18 points, 14 rebounds) Rebekkah Brunson, at Sacramento, 8/20/09 (16 points, 10 rebounds) Nicole Powell, at Sacramento, 8/20/09 (14 points, 10 rebounds) Nicky Anosike, at Minnesota, 8/13/09 (14 points, 10 rebounds) Lisa Leslie, at Los Angeles, 8/10/09 (21 points, 16 rebounds) Candice Dupree, vs. Chicago, 8/5/09 (19 points, 13 rebounds) Sandrine Gruda, vs. Connecticut, 7/30/09 (19 points, 10 rebounds) Erika de Souza, vs. Atlanta, 7/17/09 (23 points, 14 rebounds) Candice Dupree, vs. Chicago, 7/15/09 (17 points, 10 rebounds) Lisa Leslie, vs. Los Angeles, 6/12/09 (21 points, 17 rebounds) Erika De Souza, at Atlanta, 6/6/09 (16 points, 17 rebounds)

2008

Rebekkah Brunson, at Sacramento, 7/26/08 (15 points, 10 rebounds) Nicky Anosike, vs. Minnesota, 7/24/08 (11 points, 10 rebounds) Jia Perkins, at Chicago, 7/22/08 (13 points, 10 rebounds) Candice Dupree, vs. Chciago, 7/208 (20 points, 13 rebounds) Sancho Lyttle, at Houston, 6/28/08 (15 points, 10 rebounds) Candace Parker, at Los Angeles, 6/22/08 (10 points, 10 rebounds) Ann Wauters, vs. San Antonio, 6/15/08 (19 points, 10 rebounds) Candace Parker, vs. Los Angeles, 5/29/08 (16 points, 16 rebounds) Nakia Sanford, vs. Washington, 5/17/08 (14 points, 11 rebounds)

2007

Deanna Nolan, at Detroit, 8/11/07 (26 points, 10 rebounds)
Chasity Melvin, at Chicago, 8/7/07 (26 points, 10 rebounds)
Tangela Smith, at Phoenix, 7/29707 (18 points, 12 rebounds)
Lauren Jackson, at Seattle, 7/27/07 (27 points, 10 rebounds)
Nakia Sanford, at Washington, 7/1/07 (15 points, 10 rebounds)
DeLisha Milton-Jones, at Washington, 7/1/07 (10 points, 14 rebounds)
Margo Dydek, vs. Connecticut, 6/22/07 (10 points, 10 rebounds)
Katle Feenstra, at Detroit, 6/16/07 (14 points, 11 rebounds)

2006

Taj McWilliams-Fran, vs. Connecticut, 8/9/06 (14 points, 14 rebounds) Mistie Williams, vs. Houston, 7/16/06 (11 points, 12 rebounds) Lisa Leslie, at Los Angleles, 7/7/06 (22 points, 15 rebounds) Lindsay Whalen, vs. Connecticut, 7/1/06 (10 points, 10 rebounds) Alana Beard, at Washington, 6/27/06 (24 points, 10 rebounds) Cheryl Ford, at Detroit, 6/16/06 (15 points, 18 rebounds) Tangela Smith, at Charlotte, 6/9/06 (16 points, 11 rebounds) Nicole Ohlde, at Minnesota, 6/2/06 (13 points, 14 rebounds) Sophia Young, at San Antonio, 5/23/06 (12 points, 10 rebounds)

2005

Cheryl Ford, at Detroit, 8/25/05 (14 points, 10 rebounds)
Chasily Melvin, vs. Washington, 8/18/05 (20 points, 10 rebounds)
Lisa Leslie, at Los Angeles, 8/13/05, (15 points, 11 rebounds)
Taj McWilliams-Fran, vs. Connecticut, 8/6/05 (14 points, 12 rebounds)
Lauren Jackson, at Seattle, 6/4/05 (24 points, 15 rebounds)
Janell Burse, at Seattle, 6/4/05 (15 points, 10 rebounds)

OPPONENT TOP SCORING & DOUBLE-DOUBLE PERFORMANCES

2004

Tina Thompson, at Houston, 7/31/04 (31 points, 10 rebounds) Lisa Leslie, at Los Angeles, 7/19/04 (23 points, 10 rebounds) * Lindsay Whalen, at Connecticut, 7/6/04 (16 points, 10 assists) Taj McWilliams-Franklin, vs. Connecticut, 6/22/04 (18 points, 14 rebounds)

Yolanda Griffity, vs. Sacramento, 6/16/04 (17 points, 13 rebounds) Chamique Holdsclaw, vs. Washington, 5/23/04 (17 points, 10 rebounds) Elena Baranova, vs. New York, 5/21/04 (10 points, 11 rebounds)

2003

Chamique Holdsclaw, at Washington, 7/29/03 (28 points, 15 rebounds) Elena Baranova, vs. New York, 7/10/03 (12 points, 12 rebounds) Cheryl Ford, vs. Detroit, 7/6/03 (10 points, 10 rebounds) Simone Edwards, vs. Seattle, 6/28/03 (14 points, 11 rebounds)

- * Sue Bird, vs. Seattle, 6/28/03 (11 points, 11 assists)
- * Shannon Johnson, vs. Connecticut, 6/20/03 (16 points, 10 assists)
- * Ticha Penicheiro, at Sacramento, 6/14/03 (16 points, 10 assists) Lisa Leslie, at Los Angeles, 6/12/03 (21 points, 13 rebounds) Chamique Holdsclaw, vs. Washington, 5/31/03 (17 points, 12 rebounds)

2002

Penny Taylor, at Cleveland, 8/13/02 (22 points, 10 rebounds)
Katie Douglas, vs. Orlando, 8/7/02 (15 points, 12 rebounds)
Svetlana Abrosimova, vs. Minnesota, 7/26/02 (11 points, 11 rebounds)
Lisa Leslie, vs. Los Angeles, 7/17/02 (14 points, 14 rebounds)
Mwadi Mabika, vs. Los Angeles, 7/17/02 (27 points, 10 rebounds)
Sheri Sam, vs. Miami, 7/12/02 (15 points, 10 rebounds)
Margo Dydek, vs. Utah, 7/10/02 (16 points, 11 rebounds)
Margo Dydek, at Utah, 6/18/02 (12 points, 12 rebounds)

2001

Lisa Leslie, at Los Angeles, 8/6/01 (23 points, 13 rebounds)
Natalie Williams, at Utah, 8/4/01 (10 points, 10 rebounds)
Tari Phillips, at New York, 7/9/01 (20 points, 14 rebounds)
Tari Phillips, vs. New York, 7/8/01 (24 points, 13 rebounds)
*Dawn Staley, vs. Charlotte, 6/29/01 (10 points, 10 assists)
Tammy Sutton-Brown, vs. Charlotte, 6/29/01 (20 points, 10 rebounds)
Tari Phillips, at New York, 6/2/01 (21 points, 12 rebounds)


2000

Chamique Holdsclaw, vs. Washington, 8/3/00 (22 points, 11 rebounds)
Natalie Williams, at Utah, 7/29/00 (22 points, 15 rebounds)
Tari Phillips, at New York, 6/30/00 (30 points, 12 rebounds)
Lisa Leslie, vs. Los Angeles, 6/28/00 (13 points, 13 rebounds)
Yolanda Griffith, vs. Sacramento, 6/21/00 (16 points, 16 rebounds)

Shannon Johnson, vs. Orlando, 6/3/00 (16 points, 10 assists)
Marlies Askamp, at Miami, 6/1/00 (13 points, 10 rebounds)

^{*} indicates double-double in points and assists

PLAYOFF HISTORY AND RECORDS



ywnba

PLAYOFF HISTORY AND RECORDS

ALL TII	ME DI V	YOFF SUM	MADV															
		d:				26-2	5 (510))										
		ord:						,,										
		rd:																
		Semifinals.						7)										
		Finals																
		ıls																
		Sames:																
Hor	ne Reco	ord:				8-2	(.800)											
Roa	ad Reco	rd:				3-7	(.300)											
All-Time	e Series	Record:				9-9	(.500)											
Cor	nference	Semifinals.				6-4	(.600)											
Cor	nference	Finals				2-4	(.333)											
		ils																
		ins, One Ye																
		sses, One \							, 2011	, 2012)							
		ive Series W																
		ive Series W								- /	_,							
		ive Games \								3 (8/2	5/07 to 8	3/31/0/)					
Most Co	onsecut	ive Games \	Non, On	ie Season: .		3 (8	25/07	to 8/31	/0/)	FCE	2012 F	-al- 20	010 FF 1	0010 F	CE)			
		ive Games \										nais, zi	JIZ EF, 2	2012 6	:31)			
		ive Series L ive Games I								UU9-10	')							
		ive Games I								13 EF.	2011 E	F. 2009	Finals.	2007 E	EF. 20	06 ES	SF)	
																	,	
		M STATISTI	CS															
OFFEN YEAR		FG-A	DCT	3FG-A	DCT	FT-A	DCT	OR	DR	TR	AVG	^	PF-D	ST	TO	BS	PTS	AVG
2002	G 3	75-170		19-54		29-40		34	58	92	30.7	A 46	52-1	31 11	46	4	198	66.0
2002	3 4	83-236		21-46		69-86		50	75	125	31.3	46 46	87-2	34	36	11	256	64.0
2005	2	53-133		10-31		23-35		25	44	69	34.5	20	54-2	10	32	7	139	69.5
2007	6	161-421		43-120		97-125		56	168	224	37.3	94	112-1	49	78	21	462	77.0
2008	3	71-187		19-65		61-68		22	70	92	30.7	45	66-0	21	51	11	222	74.0
2009	10	292-672		55-176		195-244		89	241	330	33.0	168	208-2	91	150	50	834	83.4
2010	3	75-180		15-44		57-67		27	61	88	29.3	37	54-0	26	38	14	222	74.0
2011	6	160-388		37-104		87-109		73	139		35.3	89	112-0	48	104	27	444	74.0
2012	10	281-637	.441	62-176	.352	159-196	.811	110	214	324	32.4	134	170-1	75	146	45	783	78.3
2013	4	105-244		24-67		62-77		38	96	134	33.5	61	84-0	19	57	14	296	74.0
DEFEN	ISE																	
YEAR	G	FG-A	PCT	3FG-A	PCT	FT-A	PCT	OR	DR	TR	AVG	Α	PF-D	ST	TO	BS	PTS	AVG
2002	3	86-170	.506	12-34	.353	30-42	.714	22	55	77	25.7	59	49-0	21	33	3	214	71.3
2005	4	81-194	.418	16-46	.348	73-93	.785	25	85	110	27.5	48	79-1	17	50	12	251	62.8
2006	2	61-132		6-18	.333	38-56		26	50	76	38.0	37	45-0	10	25	7	166	83.0
2007	6	181-435		37-102		64-93		67	184	251	41.8	108	128-0	29	90	26	463	77.2
2008	3	86-199		16-43		55-60		33	74	107	35.7	43	71-1	25	50	9	243	81.0
2009	10	301-688		65-174		173-210			238	348	34.8	144	222-3	71	161	49	840	84.0
2010	3	88-201		17-47		36-43		36	66	102	34.0	44	58-0	16	45	8	229	76.3
2011	6	180-400		32-83		80-116		65	146		35.2	99	105-1	60	85	30	472	78.7
2012 2013	10 4	283-683 100-245		50-147 8-40	.340	124-150 72-90		125 33	200 85	325 118	32.5 29.5	137 53	192-2 80-1	79 35	143 43	50 23	740 280	74.0 70.0
		CORDS		\/E ^	DC	A D D	- 4 D 4 *	ICEC		^	мс				ОТ			
HEAD (YEA		APPI	EARAN	ICE2			MS		V-L		CT.			
Nell Fortner 2001-03							1				3		-2	.333				
Brian Winters 2004-07 Lin Dunn 2008 to presen							3 6				12 36		5-7)-16		417			
TOTAL				2006 10	present		10				50 51		5-16 5-25		556 510			
		DINO																
PLAYO		DING CORDS WH	EN		SINICI	E-GAME F	ECUE	חי	cı	DIEC	RECOR	חי						
	seed	HW CUND	LIV		SINGL	.E-GAIVIE F 9-7	COUR	U	31		RECOR 3-2	U						
	Seed					12-8					i-2 i-2							
	Seed					1-4					1-2 1-2							
	Sood					1-4					2							

Indiana's loss to Atlanta in the 2011 East Finals marked the first time a higher-seeded Fever team lost a WNBA playoff series.

1-3

6-1

0-1

3-7

4-6

13-6

2-3

11-14

#4 Seed

Higher-Seeded Team

Same-Seeded Team

Lower-Seeded Team

PLAYOFF HISTORY AND RECORDS

WNBA SEEDS BY SEASON	EAST 1	EAST 2	EAST 3	EAST 4	WEST 1	WEST 2	WEST 3	WEST 4
2000 - Fever Did Not Advance	NYL	CLE	ORL	WAS	LAS	HOU	SAC	PHO
2001 - Fever Did Not Advance	CLE	NYL	MIA	CHA	LAS	SAC	UTA	HOU
2002 - East No. 4	NYL	CHA	WAS	IND	LAS	HOU	UTA	SEA
2003 – Fever Did Not Advance	DET	CHA	CON	CLE	LAS	HOU	SAC	MIN
2004 – Fever Did Not Advance	CON	NYL	DET	WAS	LAS	SEA	MIN	SAC
2005 – East No. 2	CON	<u>IND</u>	NYL	DET	SAC	SEA	HOU	LAS
2006 - East No. 3	CON	DET	<u>IND</u>	WAS	LAS	SAC	HOU	SEA
2007 – East No. 2	DET	<u>IND</u>	CON	NYL	PHO	SAN	SAC	SEA
2008 – East No. 4	DET	CON	NYL	<u>IND</u>	SAN	SEA	LAS	SAC
2009 – East No. 1	<u>IND</u>	ATL	DET	WAS	PHO	SEA	LAS	SAN
2010 - East No. 3	WAS	NYL	<u>IND</u>	ATL	SEA	PHO	SAN	LAS
2011 – East No. 1	<u>IND</u>	CON	ATL	NYL	MIN	SEA	PHO	SAN
2012 – East No. 2	CON	IND	ATL	NYL	MIN	LAS	SAN	SEA
2013 - East No. 4	CHI	ATL	WAS	IND	MIN	LAS	PHO	SEA

ATTENDANCE RECORDS LARGEST SEASON TOTAL

132,594 in 2009 (10 games) 106,024 in 2012 (10 games) 50,213 in 2007 (6 games) 48,825 in 2011 (6 games) 38,841 in 2010 (3 games) 33,657 in 2002 (3 games)

LARGEST SEASON AVERAGE

13,259 in 2009 (10 games) 12,947 in 2010 (3 games) 11,219 in 2002 (3 games) 10,602 in 2012 (10 games) 8,369 in 2007 (6 games) 8,138 in 2011 (6 games)

LARGEST HOME ATTENDANCE 18,165 vs. Minnesota, 10/19/12

18,165 vs. Phoenix, 10/7/09
18,165 vs. Phoenix, 10/4/09
18,165 vs. Detroit, 9/26/09
15,213 vs. Minnesola, 10/21/12
10,198 vs. New York, 8/16/02
9,655 vs. Washington, 9/19/09
9,623 vs. Detroit, 8/31/07
9,225 vs. Connecticut, 10/8/12
9,210 vs. Detroit, 9/25/09
9,036 vs. Atlanta, 9/27/11
8,777 vs. Connecticut, 9/10/05
8,253 vs. Atlanta, 9/22/11

LARGEST AWAY ATTENDANCE

17,313 at Phoenix, 10/9/09 16,758 at Phoenix, 10/1/09 16,682 at New York, 9/1/10 14,624 at New York, 8/26/10 14,322 at Minnesota, 10/14/12 13,478 at Minnesota, 10/17/12 12,471 at New York, 8/20/02 11,617 at Phoenix, 9/29/09 10,988 at New York, 8/18/02 10,153 at Detroit, 9/2/03 9,856 at Detroit, 8/3/03 8,830 at Detroit, 8/3/03 8,508 at New York, 9/17/11



October 7, 2009: A capacity crowd of 18,165 looks on at Bankers Life Fieldhouse during Game 4 of the WNBA Finals between the Fever and Phoenix Mercury. Indiana led the series 2-1 with a chance to win its first WNBA crown before this throng of onlookers. Phoenix won the game, 90-77, and captured the title two nights later in Phoenix.

GAME-BY-GAME RESULTS

200)2 WNRA	FASTER	RN CONFEREN	ICE SEM	IFINALS #4 INDI	ANA FEVER vs. #1 NE	W YORK LIBERTY						
	Date	Site		Series	IND Points	IND Rebounds	IND Assists	OPP Points	Attend.				
1	8/16/02		W, 73-55	1-0	Catchings 29	Richardson 14	McCray 5	Whitmore 18	10.198				
2	8/18/02	at NY	L, 65-84	1-1	Catchings 20	Catchings 14	Washington 5	Whitmore 24	10,988				
3	8/20/02	at NY	L, 60-75	1-2	McCray 14	Richardson 9	Washington 7	Johnson 19	12,471				
200)5 wnba	EASTER	RN CONFEREN	ICE SEM	IFINALS #2 INDI	ANA FEVER vs. #3 NE	W YORK LIBERTY						
Gm	Date	Site	Result	Series	IND Points	IND Rebounds	IND Assists	OPP Points	Attend.				
1	8/30/05		W, 63-51	1-0	Catchings 19	Catchings 12	Miller 3	Johnson 17	7,729				
2	9/1/05	at IND	W, 58-50	2-0	Catchings 19	Catchings 12	Streimikyte 4	Hammon 14	5,085				
200)5 wnba	EASTER	RN CONFEREN	ICE FINA	LS #2 INDIANA I	FEVER vs. #1 CONNE	CTICUT SUN						
Gm	Date	Site		Series	IND Points	IND Rebounds	IND Assists	OPP Points	Attend.				
1	9/8/05	at IND	L, 68-73	0-1	Miller 14	Catchings 8	Bevilaqua 4	McW-Franklin 24	8,777				
2	9/10/05	at CON	L, 67-77 (ot)	0-2	Catchings 21	Williams 11	Catchings 5	McW-Franklin 15	7,588				
200	2006 WNBA EASTERN CONFERENCE SEMIFINALS #3 INDIANA FEVER vs. #2 DETROIT SHOCK												
						ANA FEVER vs. #2 DE		0000					
	Date	Site		Series	IND Points	IND Rebounds	IND Assists	OPP Points	Attend.				
1	8/17/06 8/19/06		L, 56-68	0-1 0-2	Catchings 17	Atkinson 11 Whitmore 10	Catchings 5	Nolan 18	7,261 8,830				
2	0/19/00	al DE I	L, 83-98	0-2	Whitmore 41	Willimore TO	DeForge 3	Ford 23	0,030				
200	17 WNRA	EASTEE	RN CONFEREN	ICE SEM	IEINIAI S #2 INIDI	ANA FEVER vs. #3 CC	MINECTICUT SUM						
	Date	Site		Series	IND Points	IND Rebounds	IND Assists	OPP Points	Attend.				
1			L, 88-93 (3ot)		DeForge 31	Catchings 20	Catchings 7	Sales 25	7,271				
2	8/25/07		W, 78-59	1-1	DeForge 26	Catchings 13	White/Whitmore 4	Douglas 11	7,298				
3	8/27/07	at IND	W, 93-88 (ot)	2-1	Catchings 30	Catchings 13	Catchings 6	Douglas 27	6,012				
200	7 WNBA	FASTER	RN CONFEREN	ICF FINA	IS #2 INDIANA I	FEVER vs. #1 DETROI	T SHOCK	· ·					
	Date	Site		Series	IND Points	IND Rebounds	IND Assists	OPP Points	Attend.				
1	8/31/07		W, 75-65	1-0	Catchings 22	Catchings 11	Bevilagua 4	Pierson 19	9,623				
2	9/2/07	at DET	L, 63-77	1-1	DeForge 13	three with 4	Whitmore 4	Nolan 24	10,153				
3	9/3/07	at DET	L, 65-81	1-2	Sutton-Brown 17	Sam/Sutton-Brown 10	Sam, Whitmore 4	Nolan 30	9,856				
			RN CONFEREN			ANA FEVER vs. #1 DE	TROIT SHOCK						
	Date	Site		Series	IND Points	IND Rebounds	IND Assists	OPP Points	Attend.				
1	9/18/09		L, 72-81	0-1	Catchings/Hoffman 19		Catchings 7	Nolan 22	7,613				
2	9/21/08		W, 89-82 (ot)	1-1	Catchings 27	Hoffman 12	Bevilaqua 5	Nolan/Pierson 16	8,219				
3	9/23/08	at DE I	L, 61-80	1-2	Sutton-Brown 20	Hoffman 10	Catchings 8	Nolan 21	8,296				
200	0 14/8/0 4	FACTER	ON CONFEDEN	ICE CEM	IFINIAL C #1 INDI	ANA EEVED #4 \AV	ACLUMICTON MAYOTICS						
	Date	Site	RN CONFEREN Result	Series	IFINALS #1 INDI. IND Points	IND Rebounds	ASHINGTON MYSTICS IND Assists	OPP Points	Attend.				
1			Kesuit S W, 88-79	1-0	Catchings 26	Catchings 12	three with 3	Langhorne 18	6,332				
2	9/19/09		W, 81-74 (ot)		Catchings 24	Catchings 16	Catchings/Douglas 5		9,655				
			RN CONFEREN			FEVER vs. #3 DETROI		Earlyhorne 10	7,000				
	Date	Site		Series	IND Points	IND Rebounds	IND Assists	OPP Points	Attend.				
1	9/23/09		L, 56-72	0-1	Douglas 16	Catchings 11	Bevilaqua/Douglas 5	Zellous 23	7,214				
2	9/25/09		W, 79-75	1-1	Catchings 22	Catchings 9	Catchings 5	Nolan 23	9,210				
3	9/26/09		W, 72-67	2-1	Sutton-Brown 17	Catchings 8	Catchings 5	Nolan 16	18,165				
	9 WNBA				ER vs. #1 PHOENIX ME	•	J						
	Date	Site		Series	IND Points	IND Rebounds	IND Assists	OPP Points	Attend.				
1		at PHO	L, 116-120 (o		Douglas 30	Hoffman 8	January 7	Pondexter/Taylor 23	11,617				
2	10/1/09		W, 93-84	1-1	Catchings 19	Catchings 9	Catchings 11	Taurasi 20	16,758				
3	10/4/09	at IND	W, 86-85	2-1	Hoffman 18	Catchings 12	Catchings/Douglas 7	Pondexter 23	18,165				
4	10/7/09	at IND	L, 77-90	2-2	Catchings 24	Catchings 12	Catchings/Douglas 4	Pondexter 22	18,165				
5	10/9/09	at PHO	L, 86-94	2-3	Sutton-Brown 22	Catchings 9	Douglas 9	Taurasi 26	17,313				
			RN CONFEREN			ANA FEVER vs. #2 NE							
	Date	Site		Series	IND Points	IND Rebounds	IND Assists	OPP Points	Attend.				
1	8/26/10		L, 73-85	0-1	Catchings 18	Davenport 8	Catchings 6	Pondexter 28	14,624				
3	8/29/10 9/1/10	at NY	W, 75-67 L. 74-77	1-1 1-2	Catchings 17 Douglas 24	Catchings 13 Catchings 6	Douglas 5 Douglas 4	Pondexter 24 Pondexter 30	7,535 16,682				
J	111110	ativi	L, /4-//	1-7	Douglas 24	oatorings 0	Douglas 4	I DUIDEVIEL 20	10,002				

GAME-BY-GAME RESULTS

2011 WNBA EASTERN CONFERENCE SEMIFINALS #1 INDIANA FEVER vs. #4 NEW YORK LIBERTY												
	Date	Site	Result	Series	IND Points	IND Rebounds	IND Assists	OPP Points	Attend.			
1	9/15/11	at IND	W, 74-72	1-0	Douglas 25	Sutton-Brown 7	Bobbitt, Phillips 3	Pondexter 18	7,608			
2	9/17/11	2 at NY	L, 72-87	1-1	Douglas 20	Catchings 9	Bobbitt, Phillips 4	Powell 19	8,508			
3	9/19/11	at IND	W, 72-62	2-1	Douglas 21	Catchings 8	Catchings 4	Powell 19	7,368			
201	1 WNBA	EASTER	RN CONFERE	NCE FINA	LS #1 INDIANA I	EVER vs. #3 ATLANT	A DREAM					
Gm	Date	Site	Result	Series	IND Points	IND Rebounds	IND Assists	OPP Points	Attend.			
1	9/22/11	at IND	W, 82-74	1-0	Smith 25	Catchings 13	three with 3	Harding 17	8,253			
2	9/25/11	at ATL	L, 77-94	1-1	Douglas 25	Catchings 9	Douglas 6	Castro Marques 30	8,052			
3	9/27/11	at IND	L, 67-83	1-2	Douglas 16	Douglas/Sutton-Bro 9	Catchings/Phillips 3	McCoughtry 26	9,036			
2012 WNBA EASTERN CONFERENCE SEMIFINALS #2 INDIANA FEVER vs. #3 ATLANTA DREAM												
	Date	Site	Result	Series	IND Points	IND Rebounds	IND Assists	OPP Points	Attend.			
1	9/28/12		L. 66-75	0-1	Douglas 13	Catchings 11	Catchings/January 3	Harding 23	7.776			
2	9/30/12	at ATL	W, 103-88	1-1	Catchings 25	Catchings 13	January 7	McCoughtry 22	6,890			
3	10/2/12	at IND	W, 75-64	2-1	Douglas 24	Larkins 20	January 5	Harding 17	6,840			
2012 WNBA EASTERN CONFERENCE FINALS #2 INDIANA FEVER vs. #1 CONNECTICUT SUN												
Gm	Date	Site	Result	Series	IND Points	IND Rebounds	IND Assists	OPP Points	Attend.			
1	10/5/12	at CON	L, 64-76	0-1	Douglas 27	Catchings 9	Catchings 5	Charles 18	7,599			
2	10/8/12	at IND	W, 78-76	1-1	Douglas 24	Larkins 11	Douglas/January 2	Lawson 18	9,225			
3	10/11/12	at CON	W, 87-71	2-1	Catchings 22	Catchings 13	Catchings/January 4	Charles 18	6,516			
201	2 WNBA	FINALS	#2 INDI	ANA FEVE	R vs. #1 MINNESOTA	LYNX						
Gm	Date	Site	Result	Series	IND Points	IND Rebounds	IND Assists	OPP Points	Attend.			
1	10/14/12	at MIN	W, 76-70	1-0	Catchings 20	Larkins 15	January 6	Augustus 23	14,322			
2	10/17/12	at MIN	L, 71-83	1-1	Catchings 27	Catchings 8	Phillips 4	Augustus 27	13,478			
3	10/19/12	at IND	W, 76-59	2-1	Zellous 30	Larkins 15	Davenport 4	Brunson 12	18,165			
4	10/21/12	at IND	W, 87-78	3-1	Catchings 25	Larkins 13	Catchings 8	Whalen 22	15,213			
201	3 WNBA	EASTER	RN CONFERE	NCE SEMI	FINALS #4 INDI	ANA FEVER vs. #1 CH	ICAGO SKY					
	Date	Site	Result	Series	IND Points	IND Rebounds	IND Assists	OPP Points	Attend.			
1	9/20/13	at CHI	W, 85-72	1-0	Zellous 20	Larkins 11	January 6	Delle Donne 20	5,895			
2	9/22/13	at IND	W, 79-57	2-0	Catchings 18	Catchings 12	January 4	Fowles 14	7,144			
201	3 WNBA	EASTER	RN CONFERE	NCE FINA	LS #4 INDIANA I	EVER vs. #2 ATLANT.	A DREAM					
	Date	Site	Result	Series	IND Points	IND Rebounds	IND Assists	OPP Points	Attend.			
1	9/26/13	at ATL	L, 79-84	0-1	Catchings 21	Larkins 12	Christmas/Clarendo 4	Hayes 23	4,238			
2	9/29/13	at IND	L, 53-67	0-2	Catchings 24	Larkins 7	Zellous 3	McCoughtry 27	7,051			

¹ game played at Comcast Center (College Park, Md.)

² game played at Prudential Center (Newark, N.J.)



Before a second straight sellout crowd at Bankers Life Fieldhouse, the Indiana Fever captured the 2012 WNBA championship with an 87-78 win over the Minnesota Lynx. It was the first professional basketball crown in Indianapolis since the Indiana Pacers won an ABA title in 1973. SEATED: Strength & Conditioning Coach Emily Novitsky, Erin Phillips, Briann January, Katie Douglas, Tamika Catchings, Jeanette Pohlen. STANDING: COO & GM Kelly Krauskopf, Assistant Trainer Jenny Brennan, Jessica Davenport, Karima Christmas, Shavonte Zellous, Tammy Sutton-Brown, Sasha Goodlett, Assistant Coach Stephanie White, Erlana Larkins, Head Coach Lin Dunn, Assistant Coach Mickie DeMoss, Operations Coordinator Scott Agness, Trainer Todd Champlin.

Bankers Life Fieldhouse has been host to five sellout crowds during the Fever's 2009 and 2012 runs to the WNBA Finals.

HIGHEST AVERAGE PPG

SEASON

83.4 in 2009

78.3 in 2012 77.0 in 2007

SERIES

91.6 vs. Phoenix, 2009 Finals 86.3 vs. Connecticut, 2007 ESF

84.5 vs. Washington, 2009 ESF

LOWEST AVERAGE PPG

SEASON 64.0 in 2005

66.0 in 2002

SERIES

60.5 vs. New York, 2005 ESF

66.0 vs. Atlanta, 2013 EF

66.0 vs. New York, 2002 ESF

MOST POINTS SCORED SEASON

834 in 2009

783 in 2012 462 in 2007

444 in 2011

SERIES

458 vs. Phoenix, 2009 Finals

310 vs. Minnesota, 2012 Finals

259 vs. Connecticut, 2007 ESF

244 vs. Atlanta, 2012 ESF 229 vs. Connecticut, 2012 EF

GAME

116 at Phoenix, ot, 9/29/09

103 at Atlanta, 9/30/12

93 at Phoenix, 10/1/09 93 vs. Connecticut, ot, 8/27/07

HALF

56 at Atlanta (2nd), 9/30/12

53 at Phoenix (1st), 9/29/09

52 at Phoenix (2nd), 9/29/09

51 at Atlanta (1st), 9/25/11

50 at Chicago (1st), 9/20/13

QUARTER

33 at Phoenix (3rd), 9/29/09

32 at Washington (4th), 9/17/09

31 at Atlanta (3rd), 9/30/12

31 at Phoenix (1st), 10/1/09

31 at Phoenix (1st), 9/29/09 30 at Detroit (3rd), 8/19/06

OVERTIME

16 vs. Connecticut, 8/27/07

14 at Detroit, 9/21/08

12 vs. Washington, 9/19/09 11 at Phoenix, 9/29/09

FEWEST POINTS SCORED

SEASON

139 in 2006

198 in 2002

SERIES

121 vs. New York, 2005 ESF

132 vs. Atlanta, 2013 EF

135 vs. Connecticut, 2005 EF

GAME

53 vs. Atlanta, 9/29/13 56 at Detroit, 9/23/09

56 vs. Detroit, 8/17/06

58 vs. Connecticut, 9/8/05

58 vs. New York, 9/1/05

HALF

19 at Detroit (2nd), 9/23/09

ESF -

FF-

Finals

Semifinals

Eastern Conference

Eastern Conference

19 at Detroit (1st), 9/23/08 20 vs. Atlanta (2nd), 9/29/13

25 at Connecticut (1st), 8/23/07

QUARTER

6 at Minnesota (4th), 10/19/12

6 at Detroit (3rd), 9/23/09 7 at Detroit (1st), 9/23/08

7 at Connecticut (1st), 8/23/07

8 at Connecticut (2nd), 10/5/12 8 at New York (4th), 9/1/10

OVERTIME

6 at Connecticut (2nd), 8/23/07

LARGEST WINNING MARGIN **GAME**

+22 vs. Chicago (79-57), 9/22/13

+19 vs. Connecticut (78-59), 8/25/07

+18 vs. New York (73-55), 8/16/02

+17 vs. Minnesota (76-59), 10/19/12 +16 at Connecticut (87-71), 10/11/12

HALF

+20 vs. Chicago (47-27, 1st), 9/22/13

+19 at Connecticut (43-24, 1st), 10/11/12

+19 vs. Connecticut (40-21, 1st), 8/25/07

+18 vs. Minnesota (45-27, 1st), 10/19/12 QUARTER

+14 vs. Minnesota (25-11, 3rd), 10/19/12

+13 vs. Minnesota (24-11, 2nd), 10/19/12

+13 vs. New York (21-8, 1st), 8/29/10

+13 at Detroit (24-11, 3rd), 9/23/08

OVERTIME

+7 vs. Washington (12-5), 9/19/09

+7 at Detroit (14-7), 9/21/08

+5 vs. Connecticut (16-11), 8/27/07

ANY TIME OF GAME

+37 vs. Minnesota (1:58, 3rd quarter, led 70-33), 10/19/12

+26 vs. Chicago (7:50, 4th quarter, led 72-46), 9/22/13

+25 vs. Connecticut (1:32, 3rd quarter, led 59-34), 8/25/07

+24 at Connecticut (6:04, 3rd quarter, led 54-30), 10/11/12 +23 vs. New York (2:26, 2nd half, led 71-48), 8/16/02

LARGEST LOSING MARGIN

GAME

-19 at Detroit (80-61), 9/23/08

-19 at New York (84-65), 8/18/02

-17 at Atlanta (94-77), 9/25/11

-16 vs. Atlanta (83-67), 9/27/11

-16 at Detroit (72-56), 9/23/09

-16 at Detroit (81-65), 9/3/07

HALF

-30 at Detroit (49-19, 1st), 9/23/08

-19 at New York (46-27, 2nd), 8/20/02

-18 at Detroit (37-19, 2nd), 9/23/09

QUARTER

-23 at Detroit (30-7, 1st), 9/23/08

-16 at Phoenix (35-19, 2nd), 10/9/09

-15 vs. Minnesota (21-6, 4th), 10/19/12

-13 at Detroit (25-12, 2nd), 9/2/07

OVERTIME

-10 at Connecticut (17-7), 9/10/05

ANY TIME OF GAME

-31 at Detroit (5:34, 2nd quarter, trailed 41-10), 9/23/08

-29 at Detroit (2:42, 4th quarter, trailed 68-39), 9/2/07

-24 vs. Atlanta (2:50, 4th quarter, trailed 80-56), 9/27/11

-24 at New York (1:50, 4th quarter, trailed 85-61), 9/17/11

-24 at New York (6:33, 2nd half, trailed 71-47), 8/18/02

BEST COMEBACKS

BY FEVER

- 22 (6:36, 2nd guarter, trailed 39-17) vs. Connecticut, 8/27/07 (Won 93-
- 11 (7:26, 1st guarter, trailed 11-0) vs. Connecticut, 10/8/12 (Won 78-76)
- 11 (1:10, 2nd guarter, trailed 51-40) at Phoenix, 10/9/09 (Lost 86-94) BY OPPONENTS
- 15 (40-25, 2nd guarter, led 40-25) vs. New York, 9/15/11 (Won 74-72)
- 15 (14:40, 1st half, led 17-2) at New York, 8/20/02 (Lost 75-60)
- 13 (6:00, 1st quarter, led 16-3) at Detroit, 9/3/07 (Lost 81-65)

LARGEST SWING IN POINTS [FROM DOUBLE-DIGIT DEFICIT] BY FEVER

27 (6:36, 2nd guarter, trailed 39-17; 0:04.00, overtime, led 93-88) vs. Connecticut, 8/27/07 (Won, 93-88)

BY OPPONENTS

- 34 (14:40, 1st half, led 17-2; 1:28, 2nd half, trailed 73-54) at New York, 8/20/02 (Lost 75-60)
- 33 (6:00, 1st guarter, led 16-3; 3:58, 4th guarter, trailed 78-58) at Detroit, 9/3/07 (Lost 81-65)
- 27 (9:01, 2nd guarter, led 23-11; 1:33, 4th guarter, trailed 81-66) at Minnesota, 10/17/12 (Lost 83-71)

MOST FG MADE

SEASON

292 in 2009

281 in 2012

161 in 2007

160 in 2011

SERIES

170 vs. Phoenix, 2009 Finals

106 vs. Minnesota, 2012 Finals

95 vs. Connecticut, 2007 ESF

88 vs. Connecticut, 2012 EF

87 vs. Atlanta, 2012 ESF

GAME

45 at Phoenix, or, 9/29/09

34 at Connecticut, 10/11/12

34 at Atlanta, 9/30/12

34 at Connecticut, 30T, 8/23/07

FEWEST FG MADE

SEASON 53 in 2006

71 in 2008

SERIES

34 vs. New York, 2005 ESF

46 vs. Atlanta, 2013 EF

49 vs. Connecticut, 2005 EF

GAME

16 vs. New York, 9/1/05

18 vs. Atlanta, 9/29/13

18 at New York, 8/30/05

MOST FG ATTEMPTED

SEASON

672 in 2009

637 in 2012

421 in 2007

388 in 2011

SERIES

363 vs. Phoenix, 2009 Finals

256 vs. Minnesota, 2012 Finals

226 vs. Connecticut, 2007 ESF

209 vs. Atlanta, 2011 EF

GAME

88 at Connecticut, 30T, 8/23/07

81 at Phoenix, ot, 9/29/09

75 at Phoenix, 10/9/09

FEWEST FG ATTEMPTED

SEASON

133 in 2006

170 in 2002

SERIES

103 vs. New York, 2005 ESF GAME

46 at Indiana, 8/30/05

52 at Minnesota, 10/17/12

52 at New York, 8/20/02

HIGHEST FG PERCENTAGE SEASON

.44118 (75-170) in 2002

.44113 (281-637) in 2012

.435 (292-672) in 2009

.430 (105-244) in 2013 SERIES

.484 (59-122) vs. Chicago, 2013 ESF

468 (170-363) vs. Phoenix, 2009 Finals

.463 (87-188) vs. Atlanta, 2012 ESF

.456 (88-193) vs. Connecticut, 2012 EF

.441 (75-170) vs. New York, 2002 ESF

GAME

.556 (45-81) at Phoenix, ot. 9/29/09

.548 (34-62) at Connecticut, 10/11/12

.531 (34-64) at Atlanta, 9/30/12

.509 (28-55) vs. New York, 8/16/02

LOWEST FG PERCENTAGE **SEASON**

.352 (83-236) in 2005

.380 (71-187) in 2008

SERIES

.330 (34-103) vs. New York, 2005 ESF

.338 (66-195) vs. Detroit, 2007 EF

.368 (49-133) vs. Connecticut, 2006 EF

GAME

.2807 (16-57) vs. New York, 9/1/05

.2813 (18-64) vs. Atlanta, 9/29/13

.323 (21-65) vs. Detroit, 8/31/07 .324 (23-71) vs. Washington, ot, 9/19/09

MOST 3-POINT FG MADE

SEASON

62 in 2012 55 in 2009

43 in 2007

32 vs. Phoenix, 2009 Finals

26 vs. Minnesota, 2012 Finals 24 vs. Connecticut, 2007 ESF

22 vs. Connecticut, 2012 EF

GAME

11 at Detroit, от, 9/21/08

10, five times (last: at Chicago, 9/20/13)

FEWEST 3-POINT FG MADE

SEASON

10 in 2006

SERIES

8 vs. Washington, 2009 ESF

10 vs. Detroit, 2006 ESF

10 vs. Connecticut, 2005 EF

GAME

2 vs. Phoenix, 10/7/09

2 at Detroit, 9/23/08

3 vs. Connecticut, 9/28/12

3 vs. Washington, ot, 9/19/09

MOST 3-POINT FG ATTEMPTED

SEASON

176 in 2012

176 in 2009

120 in 2007 104 in 2011

SERIES

93 vs. Phoenix, 2009 Finals

80 vs. Minnesota, 2012 Finals

65 vs. Detroit. 2008 ESF

64 vs. Detroit. 2007 EF

GAME

26 at Detroit, or, 9/21/08

23 vs. Minnesota, 10/21/12

23 vs. Detroit, 8/31/07

22 at Minnesota, 10/14/12

22 vs. Detroit, 9/19/08

FEWEST 3-POINT FG ATTEMPTED

SEASON

31 in 2006

44 in 2010

46 in 2005 SERIES

22 vs. Connecticut, 2005 EF

24 vs. New York, 2005 ESF

CAME

10 vs. Connecticut, 9/8/05

10 at Connecticut, ot, 9/10/05

HIGHEST 3-POINT FG PERCENTAGE

SEASON

.457 (21-46) in 2005

.3583 (43-120) in 2007 .3582 (24-67) in 2013

.356 (37-104) in 2011

.352 (62-176) in 2012

SERIES

.458 (11-24) vs. New York, 2005 ESF

.469 (15-32) vs. Chicago, 2013 ESF

.455 (10-22) vs. Connecticut, 2005 EF

.449 (22-49) vs. Connecticut, 2012 EF

.429 (24-56) vs. Connecticut, 2007 ESF

GAME

.625 (10-16) at Chicago, 9/20/13

.625 (10-16) at Connecticut, 10/11/12

.600 (6-10) vs. Connecticut, 9/8/05

.500 (10-20) vs. Connecticut, ot, 8/27/07

.500 (5-10) vs. New York. 8/30/05

LOWEST 3-POINT FG PERCENTAGE

SEASON

.292 (19-65) in 2008

.313 (55-176) in 2009

.323 (10-31) in 2006

SERIES

.229 (8-35) vs. Washington, 2009 ESF

.257 (9-35) vs. Atlanta, 2013 EF

.292 (19-65) vs. Detroit, 2008 ESF

.297 (19-64) vs. Detroit, 2007 EF

.298 (14-47) vs. Atlanta, 2012 ESF

GAME

.111 (2-18) vs. Phoenix. 10/7/09

.118 (2-17) at Detroit, 9/23/08

.150 (3-20) vs. Washington, ot, 9/19/09

MOST FT MADE

SEASON

195 in 2009

159 in 2012 97 in 2007

SERIES

86 vs. Phoenix, 2009 Finals

72 vs. Minnesota, 2012 Finals

61 vs. Detroit. 2008 ESF 57 vs. New York, 2010 ESF

GAME

34 at Detroit, ot. 9/21/08

32 vs. Washington, ot, 9/19/09

29 vs. Minnesota, 10/21/12 28 at Atlanta, 9/30/12

28 vs. Detroit, 9/26/09

FEWEST FT MADE

SEASON

23 in 2006

29 in 2002 SERIES

23 vs. Detroit. 2006 ESF

27 vs. Connecticut, 2005 EF GAME

5 at New York, 9/17/11

6 at Detroit, 9/23/09

6 at New York, 8/20/02

7 vs. Atlanta, 9/27/11

MOST FT ATTEMPTED

SEASON

244 in 2009

196 in 2012 125 in 2007

109 in 2011

SERIES

110 vs. Phoenix, 2009 Finals

78 vs. Minnesota, 2012 Finals 78 vs. Atlanta, 2012 ESF

75 vs. Detroit, 2007 EF

GAME

41 at Atlanta, 9/30/12

38 vs. Washington, ot, 9/19/09

37 at Detroit, ot, 9/21/08

33 vs. Detroit. 8/31/07

31 vs. Minnesota, 10/21/12 31 vs. Detroit. 9/26/09

FEWEST FT ATTEMPTED

SEASON

35 in 2006 40 in 2002

SERIES

34 vs. Connecticut, 2005 EF

35 vs. Detroit, 2006 ESF

GAME

9 at Minnesota, 10/14/12

9 at Detroit, 9/23/09 9 at Detroit, 9/23/08

10 at New York, 9/17/11

10 at New York, 8/20/02

The Fever and Shock combined to make 43 straight FTs to begin their game on Sept. 21, 2008, Together, they finished 54-for-58.

HIGHEST FT PERCENTAGE

SEASON

.897 (61-68) in 2008

.851 (57-67) in 2010

.811 (159-196) in 2012

SERIES

.923 (72-78) vs. Minnesota, 2012 Finals

.900 (45-50) vs. Connecticut, 2007 ESF

.897 (61-68) vs. Detroit. 2008 ESF

GAME

1.000 (9-9) at Minnesota, 10/14/12

1.000 (9-9) at Detroit, 9/23/08

.955 (21-22) vs. Minnesota, 10/19/12

.935 (29-31) vs. Minnesota, 10/21/12

.929 (13-14) at Connecticut, 30T, 8/23/07

LOWEST FT PERCENTAGE

SEASON

.657 (23-35) in 2006

SERIES

.657 (23-35) vs. Detroit, 2006 ESF

.693 (52-75) vs. Detroit, 2007 EF

.718 (56-78) vs. Atlanta, 2012 ESF

GAME

.500 (5-10) at New York, 9/17/11

.545 (12-22) at Detroit, 9/3/07

.600 (6-10) at New York, 8/20/02 .619 (13-21) at Detroit, 8/19/06

MOST REBOUNDS

SEASON

330 in 2009

324 in 2012

223 in 2007

212 in 2011 SERIES

165 vs. Phoenix, 2009 Finals

128 vs. Minnesota, 2012 Finals 123 vs. Connecticut, 2007 ESF

121 vs. Atlanta, 2011 EF

GAME

52 at Connecticut, 30T, 8/23/07

46 vs. Atlanta, 10/2/12

45 vs. Washington, ot. 9/19/09

43 vs. Atlanta, 9/27/11

41 vs. Atlanta, 9/22/11

41 vs. New York, 8/29/10

FEWEST REBOUNDS

SEASON

69 in 2006 88 in 2010

SERIES

60 vs. Connecticut, 2005 EF

64 vs. Atlanta, 2013 EF

65 vs. New York, 2005 ESF

GAME

20 at Minnesota, 10/17/12 22 at New York, 9/1/10

23 at Detroit, 9/2/07

25 at Connecticut, 10/5/12

25 at New York, 8/26/10

MOST OFFENSIVE REBOUNDS

SEASON

110 in 2012

89 in 2009

73 in 2011 57 in 2007

SERIES

47 vs. Atlanta, 2011 EF

41 vs. Minnesota, 2012 Finals

40 vs. Phoenix, 2009 Finals

38 vs. Atlanta, 2012 ESF GAME

18 vs. Atlanta, 9/27/11

18 vs. Washington, ot, 9/19/09

17 at Atlanta, 9/25/11

17 at Detroit, 8/19/06

16 vs. Atlanta, 10/2/12

FEWEST OFFENSIVE REBOUNDS

SEASON

22 in 2008 25 in 2006

SERIES

15 vs. Chicago, 2013 ESF

21 vs. New York, 2005 ESF

22 vs. Detroit. 2008 ESF

23 vs. Atlanta, 2013 EF

23 vs. Detroit, 2009 EF

GAME

2 at Minnesota, 10/17/12

2 at Detroit, 9/2/07 5 vs. New York, 9/15/11

5 vs. Detroit. 9/25/09

5 at Detroit, 9/23/08

MOST DEFENSIVE REBOUNDS

SEASON

241 in 2009 214 in 2012

166 in 2007

139 in 2011

SERIES

125 vs. Phoenix, 2009 Finals

95 vs. Connecticut, 2007 ESF

87 vs. Minnesota, 2012 Finals

74 vs. Atlanta. 2011 EF

GAME

41 at Connecticut, 30T, 8/23/07

33 at Phoenix, 10/1/09

30 vs. Atlanta, 10/2/12

30 vs. Chicago, 9/22/13

FEWEST DEFENSIVE REBOUNDS

SEASON

44 in 2006

58 in 2002

SERIES

31 vs. Connecticut, 2005 EF

41 vs. Atlanta, 2013 EF

44 vs. Detroit, 2006 ESF

44 vs. New York, 2005 ESF

GAME

12 vs. Connecticut. 9/8/05

13 at New York, 8/18/02

LARGEST REBOUND MARGIN

SERIES

+20 vs. New York (65-45), 2005 ESF

+19 vs. Chicago (70-51), 2013 ESF

+15 vs. New York (92-77), 2002 ESF

GAME

+21 vs. Atlanta (46-25), 10/2/12

+13 vs. New York (38-25), 9/1/05

+11 at Chicago (32-21), 9/20/13 +11 vs. New York (35-24), 8/16/02

LARGEST REBOUND DEFICIT

SERIES

-33 vs. Detroit (100-133), 2007 EF

-20 vs. Detroit (88-108), 2009 EF

-15 vs. Detroit (107-92), 2008 ESF

GAME

-20 at Detroit (23-43), 9/2/07

-14 at New York (25-39), 8/26/10 -14 vs. Detroit (27-41), 9/25/09

-12 at Minnesota (20-32), 10/17/12

MOST ASSISTS

SEASON

168 in 2009

134 in 2012 94 in 2007

SERIES

89 vs. Phoenix, 2009 Finals

56 vs. Minnesota, 2012 Finals

54 vs. Connecticut, 2007 ESF

50 vs. Atlanta, 2011 EF GAME

24 at Phoenix, 10/9/09

23 at Chicago, 9/20/13

21 at Atlanta, 9/25/11

21 at Phoenix, ot, 9/29/09

18, four times (last: at Washington, 9/17/09)

FEWEST ASSISTS

SEASON

20 in 2006

37 in 2010 SERIES

20 vs. Detroit. 2006 ESF

GAME

6 vs. Connecticut, 10/8/12

8 at New York, 8/30/05

9 vs. Atlanta, 9/29/13

9 vs. Detroit, 8/17/06

MOST STEALS

SEASON

91 in 2009

75 in 2012

49 in 2007

48 in 2011 SERIES

35 vs. Phoenix, 2009 Finals

34 vs. Detroit, 2009 EF

28 vs. Minnesota, 2012 Finals

27 vs. Connecticut, 2007 ESF

GAME

18 vs. Washington, 9/25/09 11 vs. New York, 9/19/11

11 VS. New York, 9/19/11

11 at Connecticut, ot, 9/10/05

11 at Detroit, 9/2/07

10 vs. Connecticut, 8/25/07

FEWEST STEALS

SEASON

10 in 2006

11 in 2002

SERIES

9 vs. Chicago, 2013 ESF 10 vs. Atlanta, 2013 EF

10 vs. Detroit, 2006 ESF

11 vs. New York, 2002 ESF

GAME

1 at New York, 8/18/02

3 at Chicago, 9/20/13

3 vs. Minnesota, 10/21/12

3 at New York, 8/20/02

MOST BLOCKED SHOTS

SEASON

50 in 2009

45 in 2012 27 in 2011

21 in 2007

SERIES

28 vs. Phoenix, 2009 Finals 20 vs. Minnesota, 2012 Finals

17 vs. Atlanta, 2011 EF

16 vs. Atlanta, 2012 ESF

GAME

10 vs. Atlanta, 10/2/12

9 vs. Phoenix, 10/4/09 8 vs. Atlanta, 9/22/11

8 vs. Washington, ot, 9/19/09

FEWEST BLOCKED SHOTS

SEASON 4 in 2002

7 in 2006

SERIES

2 vs. Connecticut, 2005 EF 4 vs. New York, 2002 ESF

GAME

0 at New York, 9/17/11

0 at Detroit, or, 9/21/08

1, six times (last: at Chicago, 9/20/13)

MOST PERSONAL FOULS

SEASON

208 in 2009 170 in 2012

112 in 2011

112 in 2011 112 in 2007

SERIES

111 vs. Phoenix, 2009 Finals

69 vs. Minnesota, 2012 Finals

66 vs. Detroit, 2008 ESF

62 vs. Atlanta, 2011 EF

GAME

35 at Detroit, 8/19/06

30 at Phoenix, ot, 9/29/09

29 at Connecticut, ot, 9/10/05

FEVER TEAM PLAYOFF RECORDS

FEWEST PERSONAL FOULS

SEASON

52 in 2002

54 in 2010

56 in 2006

SERIES

34 vs. New York, 2005 ESF

42 vs. Atlanta, 2013 EF

42 vs. Chicago, 2013 ESF 43 vs. Washington, 2009 ESF

GAME

12 vs. Atlanta, 10/2/12

14 vs. Connecticut, 10/8/12

14 vs. Atlanta, 9/28/12

15, six times (most recent at Minnesota, 10/17/12)

MOST DISQUALIFICATIONS

SEASON

2 in 2009, 2006, 2005

SERIES

2 vs. Phoenix, 2009 Finals

2 vs. Connecticut, 2005 EF

2 vs. Detroit, 2006 ESF

GAME

2 vs. Connecticut (Tamika Catchings, Deanna Jackson), ot, 9/10/05

2 vs. Detroit (Ebony Hoffman, Tamika Whitmore), 8/19/06

MOST TURNOVERS

SEASON

150 in 2009

146 in 2012

104 in 2011

78 in 2007 SERIES

61 vs. Phoenix, 2009 Finals

59 vs. Atlanta, 2012 ESF

57 vs. Atlanta, 2011 EF

56 vs. Minnesota, 2012 Finals

GAME

23 at Connecticut, 30T, 8/23/07

22 at Minnesota, 10/17/12

21, three times (most recent vs. Detroit, 9/26/09)

FEWEST TURNOVERS

SEASON

32 in 2006

36 in 2005

SERIES

15 vs. New York, 2005 ESF

21 vs. Connecticut, 2005 EF

24 vs. Chicago, 2013 ESF

28 vs. Detroit, 2007 EF

GAME

6 at New York, 8/30/05

7 vs. Connecticut, 10/8/12

7 vs. Detroit. 8/31/07

8 at Connecticut, 10/5/12 8 vs. Minnesota, 10/21/12



The Eastern Conference Champions in 2009, the Fever beat Detroit to end three straight years of playoff elimination by the Shock. The championship game at Bankers Life Fieldhouse wound up being the Shock's final game before moving its franchise to Tulsa. **STANDING**: Briann January, Tammy Sutton-Brown, Shay Murphy, Tamecka Dixon, Katie Douglas, Jessica Davenport, Ebony Hoffman, Christina Wirth and Jessica Moore. **KNEELING**: Tully Bevilaqua and Tamika Catchings.

SEASONS PLAYED

CAREER

- Tamika Catchings, 2002, 2005 to present 10
- Tully Bevilaqua, 2005-10 6
- 6 Katie Douglas, 2008-13
- Ebony Hoffman, 2005-10
- Tammy Sutton-Brown, 2007-12
- Briann January, 2009 to present
- Jessica Davenport, 2009-13
- Shavonte Zellous, 2010 to present
- Tan White, 2005-08

GAMES PLAYED

CAREER

- 51 Tamika Catchings, 2002 to present
- 35 Tammy Sutton-Brown, 2007-12
- 29 Katie Douglas, 2008-13
- 28 Tully Bevilaqua, 2005-10
- 27 Briann January, 2009 to present
- 25 Jessica Davenport, 2009-13
- Shavonte Zellous, 2010 to present 22
- 22 Ebony Hoffman, 2005-10
 - 20 Erin Phillips, 2011-13
 - 1/ Erlana Larkins, 2012 to present
 - 14 Jeanette Pohlen, 2011 to present
- 14 Tan White, 2005-08

CONSECUTIVE

- 51 Tamika Catchings, 8/16/02 to present
- Tammy Sutton-Brown, 8/23/07 to 10/5/12
- Katie Douglas, 9/18/08 to 10/11/12
- 28 Tully Bevilagua, 8/30/05 to 9/1/10 19 Shavonte Zellous, 9/17/11 to present

SEASON

- 10 Tamika Catchings, 2009, 2012
- 10 Briann January, 2009, 2012
- 10 Erlana Larkins, 2012 10
- Erin Phillips, 2012 10 Shavonte Zellous, 2012
- Tully Bevilaqua, 2009 10
- Tamecka Dixon, 2009
- 10 Katie Douglas, 2009
- 10 Ebony Hoffman, 2009
- 10 Jessica Moore, 2009 10 Tammy Sutton-Brown, 2009

GAMES STARTED

CAREER

- 50 Tamika Catchings, 2002 to present
- 29 Tammy Sutton-Brown, 2007-12
- Katie Douglas, 2008-13 28 28 Tully Bevilaqua, 2005-10
- Ebony Hoffman, 2005-10
- 15 Erin Phillips, 2011-13
- 14 Briann January, 2009 to present

CONSECUTIVE

- Tamika Catchings, 8/16/02 to 9/25/11 36
- 29 Tammy Sutton-Brown, 8/23/07 to 9/28/12 Katie Douglas, 9/18/08 to 10/11/12
- 26 Tully Bevilaqua, 8/30/05 to 9/1/10
- 16 Ebony Hoffman, 9/19/09 to 9/1/10
- 14 Tamika Catchings, 9/28/12 to present
- Briann January, 9/28/12 to present 14

SEASON

- 10 Tamika Catchings, 2009, 2012
- 10 Briann January, 2012 10 Tully Bevilagua, 2009
- Katie Douglas, 2009
- 10 Ebony Hoffman, 2009
- 10 Tammy Sutton-Brown, 2009

MINUTES PLAYED

CAREER

- 1744 Tamika Catchings, 2002 to present
- 922 Katie Douglas, 2008-13
- Tammy Sutton-Brown, 2007-12
- 813 Tully Bevilaqua, 2005-10
- 744 Briann January, 2009 to present
- 580 Ebony Hoffman, 2005-10
- 547 Erin Phillips, 2011-13
- 513 Shavonte Zellous, 2010 to present 449 Erlana Larkins, 2012 to present
- 277 Jessica Davenport, 2009-13

SEASON

- 361 Katie Douglas, 2009
- 357 Tamika Catchings, 2009
- 354 Tamika Catchings, 2012
- 341 Briann January, 2012
- 320 Erlana Larkins, 2012
- 311 Tammy Sutton-Brown, 2009
- 301 Erin Phillips, 2012
- 295 Ebony Hoffman, 2009 279
- Shavonte Zellous, 2012
- 228 Briann January, 2009
- SERIES (4 OR 5 GAMES) 187 Katie Douglas vs. Phoenix. 2009 Finals
 - 177 Tamika Catchings vs. Phoenix, 2009 Finals
 - 155 Ebony Hoffman vs. Phoenix, 2009 Finals
 - 150 Tammy Sutton-Brown vs. Phoenix. 2009 Finals
 - Briann January vs. Minnesota, 2012 Finals 146
 - 144 Tamika Catchings vs. Minnesota, 2012 Finals
 - 143 Erin Phillips vs. Minnesota, 2012 Finals
 - 139 Shavonte Zellous vs. Minnesota, 2012 Finals 136
 - Erlana Larkins vs. Minnesota, 2012 Finals 120 Briann January vs. Phoenix, 2009 Finals
- SERIES (2 OR 3 GAMES)
 - 117 Anna DeForge vs. Connecticut, 2007 ESF
 - Tamika Catchings vs. Connecticut, 2007 ESF
 - 115 Tully Bevilagua vs. Connecticut, 2007 ESF
 - Tamika Catchings vs. Detroit, 2008 ESF 113 Tamika Catchings vs. Connecticut, 2012 EF 112
 - 110 Coquese Washington vs. New York, 2002 ESF

GAME

- 46.40 Tamika Catchings at Connecticut, 3or, 8/23/07
- 46:36 Tully Bevilaqua at Connecticut, 30T, 8/23/07
- 46:26 Anna DeForge at Connecticut, 30T, 8/23/07
 - 44 Tamika Catchings at Connecticut, ot, 9/10/05 Kelly Miller at Connecticut, ot, 9/10/05

POINTS **SEASON** CAREER 56 Tamika Catchings, 2012 Tamika Catchings, 2002 to present Tamika Catchings, 2009 866 56 Tammy Sutton-Brown, 2009 423 Katie Douglas, 2008-13 56 Tammy Sutton-Brown, 2007-12 Katie Douglas, 2009 271 Briann January, 2009 to present 47 Ebony Hoffman, 2009 Shavonte Zellous, 2010 to present 212 46 Briann January, 2012 Ebony Hoffman, 2005-10 Katie Douglas, 2011 208 40 169 Tully Bevilaqua, 2005-10 39 Erlana Larkins, 2012 162 Erin Phillips, 2011-13 39 Tamika Whitmore, 2007 152 Tamika Whitmore, 2006-07 38 Erin Phillips, 2012 SERIES (4 OR 5 GAMES) 142 Erlana Larkins, 2012 to present SEASON 33 Ebony Hoffman vs. Phoenix, 2009 Finals Tamika Catchings vs. Phoenix, 2009 Finals 190 Tamika Catchings, 2012 172 Tamika Catchings, 2009 30 Tammy Sutton-Brown vs. Phoenix, 2009 Finals Tamika Catchings vs. Minnesota, 2012 Finals 155 Katie Douglas, 2009 27 Tammy Sutton-Brown, 2009 27 Katie Douglas vs. Phoenix, 2009 Finals Ebony Hoffman, 2009 SERIES (2 OR 3 GAMES) 119 Katie Douglas, 2011 118 28 Anna DeForge vs. Connecticut, 2007 ESF 115 Briann January, 2012 23 Katie Douglas vs. New York, 2011 ESF Shavonte Zellous, 2012 Tamika Whitmore vs. Connecticut, 2007 ESF 106 23 106 Briann January, 2009 22 Tamika Catchings vs. New York, 2002 ESF 101 Erin Phillips, 2012 GAME Tamika Whitmore at Detroit, 8/19/06 101 Anna DeForge, 2007 15 SERIES (4 OR 5 GAMES) 12 Katie Douglas at Phoenix, or, 9/29/09 89 Tamika Catchings vs. Minnesota, 2012 Finals 12 Ebony Hoffman at Phoenix, ot, 9/29/09 82 Ebony Hoffman vs. Phoenix, 2009 Finals 12 Anna DeForge at Connecticut, 8/23/07 Tamika Catchings vs. Phoenix, 2009 Finals 81 SERIES (2 OR 3 GAMES) MOST FG ATTEMPTED 75 Anna DeForge vs. Connecticut, 2007 ESF CAREER 66 Katie Douglas vs. New York, 2011 ESF 667 Tamika Catchings, 2002 to present 61 Tamika Catchings vs. Detroit, 2008 ESF 358 Katie Douglas, 2008-13 256 Tamika Catchings vs. New York, 2002 ESF 61 Tammy Sutton-Brown, 2007-12 Briann January, 2009 to present GAME 229 41 Tamika Whitmore at Detroit, 8/19/06 175 Ebony Hoffman, 2005-10 31 Anna DeForge at Connecticut, 3oT, 8/23/07 171 Shavonte Zellous, 2010 to present 30 Shavonte Zellous vs. Minnesota, 10/19/12 170 Tully Bevilagua, 2005-10 30 Katie Douglas at Phoenix, ot, 9/29/09 136 Erin Phillips, 2011-13 Tamika Whitmore, 2006-07 30 Tamika Catchings vs. Connecticut, ot, 8/27/07 127 29 Tamika Catchings vs. New York, 8/16/02 105 Jessica Davenport, 2009-13 SEASON 27 Tamika Catchings at Minnesota, 10/17/12 27 149 Tamika Catchings, 2012 Katie Douglas at Connecticut, 10/5/12 27 Katie Douglas, 2009 Ebony Hoffman at Phoenix, ot. 9/29/09 141 27 Tamika Catchings at Detroit, ot, 9/21/08 122 Tamika Catchings, 2009 Briann January, 2012 HAI F 108 Tammy Sutton-Brown, 2009 25 Tamika Whitmore at Detroit (2nd), 8/19/06 106 20 Tamika Catchings at Atlanta (2nd), 9/30/12 94 Katie Douglas, 2011 Tamika Catchings vs. New York (2nd), 8/16/02 93 Shavonte Zellous, 2012 18 18 Tamika Catchings vs. Connecticut (2nd), 8/27/07 87 Tamika Whitmore, 2007 QUARTER 85 Ebony Hoffman, 2009 18 Tamika Catchings at Atlanta (4th), 9/30/12 80 Erin Phillips, 2012 Tamika Whitmore at Detroit (3rd), 8/19/06 SERIES (4 OR 5 GAMES) Tammy Sutton-Brown at Phoenix (1st), 10/9/09 14 73 Katie Douglas vs. Phoenix, 2009 Finals OVERTIME Tamika Catchings vs. Phoenix, 2009 Finals 66 Katie Douglas at Phoenix, 9/29/09 Tamika Catchings vs. Minnesota, 2012 Finals 63 SERIES (2 OR 3 GAMES) 7 Tamika Whitmore at Connecticut (3rd), 3oT, 8/23/07 55 Tamika Whitmore vs. Connecticut, 2007 ESF

MOST FG MADE

CAREER

- 267 Tamika Catchings, 2002 to present
- 144 Katie Douglas, 2008-13
- 120 Tammy Sutton-Brown, 2007-12
 - 91 Briann January, 2009 to present
 - 84 Ebony Hoffman, 2005-10
 - 72 Shavonte Zellous, 2010 to present
 - 60 Erin Phillips, 2011-13
 - 58 Tamika Whitmore, 2006-07
 - 56 Erlana Larkins, 2012 to present
 - Jessica Davenport, 2009-13

- 49 Katie Douglas vs. New York, 2011 ESF
- 1Q Anna DeForge vs. Connecticut, 2007 ESF

GAME

25 Tamika Whitmore at Detroit, 8/19/06

- 22 Anna DeForge at Connecticut, 3oT, 8/23/07
- Katie Douglas at Phoenix, ot, 9/29/09

3-POINT FG MADE

CAREER

- Tamika Catchings, 2002 to present 65
- 50 Katie Douglas, 2008-13
- 34 Tully Bevilaqua, 2005-10
- Briann January, 2009 to present 22

Shavonte Zellous, 2010 to present

- 19 Erin Phillips, 2011-13
- Anna DeForge, 2006-07 Tamika Whitmore, 2006-07 15

SEASON

11

17

- 18 Katie Douglas, 2009
- 17 Tamika Catchings, 2012
- 17 Katie Douglas, 2011
- 15 Erin Phillips, 2012
- Tamika Whitmore, 2007 13 12 Briann January, 2009
- 11 Katie Douglas, 2012
- Anna DeForge, 2007 10 Tully Bevilaqua, 2009

SERIES (4 OR 5 GAMES)

- Katie Douglas vs. Phoenix, 2009 Finals 10
- Briann January vs. Phoenix, 2009 Finals
- 8 Tamika Catchings vs. Minnesota, 2012 Finals

SERIES (2 OR 3 GAMES)

- Katie Douglas vs. New York, 2011 ESF
- Tamika Whitmore vs. Connecticut, 2007 ESF
- Katie Douglas vs. Atlanta, 2011 EF
- Tamika Catchings vs. New York, 2002 ESF

GAME

- Katie Douglas at Connecticut, 10/5/12
- Katie Douglas at Atlanta, 9/25/11
- Tangela Smith vs. Atlanta, 9/22/11
- six times (last: Jeanette Pohlen at Connecticut, 10/11/12)

3-POINT FG ATTEMPTED

CAREER

- 203 Tamika Catchings, 2002 to present
- 145 Katie Douglas, 2008-13
- 104 Tully Bevilagua, 2005-10
- 70 Shavonte Zellous, 2010 to present
- 65 Briann January, 2009 to present
- Erin Phillips, 2011-13
- 36 Anna DeForge, 2006-07
- 34 Ebony Hoffman, 2005-10
- 30 Tamika Whitmore, 2006-07

SEASON

- 58 Katie Douglas, 2009
- 52 Tamika Catchings, 2012 39
- Katie Douglas, 2011 36 Tamika Catchings, 2009
- Tully Bevilagua, 2009

SERIES (4 OR 5 GAMES)

- Katie Douglas vs. Phoenix, 2009 Finals 35
- 24 Tamika Catchings vs. Minnesota, 2012 Finals
- 22 Shavonte Zellous vs. Minnesota, 2012 Finals

SERIES (2 OR 3 GAMES)

- 22 Katie Douglas vs. New York, 2011 ESF
- 21 Tamika Catchings vs. New York, 2002 ESF
- 18 Tully Bevilaqua vs. Detroit, 2008 ESF

GAME

- 11 Anna DeForge at Connecticut, 30T, 8/23/07
- Tamika Catchings at Minnesota, 10/14/12
- Katie Douglas at Connecticut, 10/5/12
- Katie Douglas at New York, 9/17/11

MOST FT MADE

CAREER

- 267 Tamika Catchings, 2002 to present
- 99 Tammy Sutton-Brown, 2007-12
- Katie Douglas, 2008-13
- Briann January, 2009 to present
- 51 Shavonte Zellous, 2010 to present
- 30 Erlana Larkins, 2012 to present
- 28 Ebony Hoffman, 2005-10
- 27 Tully Bevilaqua, 2005-10 23 Erin Phillips, 2011-13
- 21 Tamika Whitmore, 2006-07

SEASON

- 61 Tamika Catchings, 2012
- 51 Tamika Catchings, 2009
- 36 Tamika Catchings, 2007
- Katie Douglas, 2009
- 34 Briann January, 2009
- 31 Tammy Sutton-Brown, 2009
- Tamika Catchings, 2008 28

SERIES (4 OR 5 GAMES)

- 27 Tamika Catchings vs. Minnesota, 2012 Finals
- Shavonte Zellous vs. Minnesota, 2012 Finals
- 17 Tamika Catchings vs. Phoenix, 2009 Finals

SERIES (2 OR 3 GAMES)

- 28 Tamika Catchings vs. Detroit, 2008 ESF
- 23 Tamika Catchings vs. Connecticut, 2007 ESF
- 21 Tamika Catchings vs. Atlanta, 2012 ESF

GAME 16 Tamika Catchings vs. Connecticut, ot, 8/27/07

- 14 Tamika Catchings at Detroit, ot, 9/21/08
- 13 Tammy Sutton-Brown at Detroit, ot, 9/21/08

MOST CONSECUTIVE FT MADE Tamika Catchings, 10/17/12 to 9/22/13 (last 2 at Minnesota,

- 10/17/12; 6-6 vs. Minnesota, 10/19/12; 9-9 vs. Minnesota, 10/21/12; 3-3 at Chicago, 9/20/13; first 5 vs. Chicago, Shavonte Zellous, 10/2/12 to 9/22/13 (last 1 vs. Atlanta,
 - 10/2/12: 0-0 at Connecticut, 10/5/12: 0-0 vs. Connecticut. 10/8/12; 0-0 at Connecticut, 10/11/12; 2-2 at Minnesota, 10/14/12; 5-5 at Minnesota, 10/17/12; 7-7 vs. Minnesota, 10/19/12: 4-4 vs. Minnesota, 10/21/12: 3-3 at Chicago. 9/20/13; first 2 vs. Chicago, 9/22/13)
- Tamika Catchings, 9/19/08 to 9/21/08 (last 11 vs. Detroit, 9/19/08; first 12 at Detroit, ot, 9/21/08)
- Anna DeForge, 8/23/07 to 9/3/07 (3-3 at Connecticut, 3oT, 8/23/07; 8-8 vs. Connecticut, 8/25/07; 1-1 vs. Connecticut, OT, 8/27/07; 6-6 vs. Detroit, 8/31/07; 0-0 at Detroit, 9/2/07; 2-2 at Detroit, 9/3/07)

MOST FT ATTEMPTED

CAREER

- 315 Tamika Catchings, 2002 to present
- 138 Tammy Sutton-Brown, 2007-12
- Katie Douglas, 2008-13
- 77 Briann January, 2009 to present
- 63 Shavonte Zellous, 2010 to present
- 38 Ebony Hoffman, 2005-10
- 36 Erlana Larkins, 2012 to present
- 36 Tully Bevilaqua, 2005-10
- 29 Erin Phillips, 2011-13
- 26 Tamika Whitmore, 2006-07

SEASON

43

- Tamika Catchings, 2012 68
- Tamika Catchings, 2009 60
- Tammy Sutton-Brown, 2009 45 Katie Douglas, 2009
- Tamika Catchings, 2007 41 Briann January, 2009 40
- SERIES (4 OR 5 GAMES)
 - Tamika Catchings vs. Minnesota, 2012 Finals 28
 - Tammy Sutton-Brown vs. Phoenix, 2009 Finals
 - 22 Tamika Catchings vs. Phoenix, 2009 Finals

SERIES (2 OR 3 GAMES)

- 30 Tamika Catchings vs. Detroit, 2008 ESF
- 24 Tamika Catchings vs. Atlanta, 2012 ESF
- 24 Tamika Catchings vs. Connecticut, 2007 ESF

GAME

- 17 Tamika Catchings vs. Connecticut, ot, 8/27/07
- 15 Tamika Catchings at Detroit, ot, 9/21/08
- Tammy Sutton-Brown at Detroit, ot, 9/21/08
- 13 Tamika Catchings vs. Detroit, 8/31/07

REBOUNDS

CAREER

- 466 Tamika Catchings, 2002 to present
- 168 Tammy Sutton-Brown, 2007-12
- Erlana Larkins, 2012 to present 150
- 102 Ebony Hoffman, 2005-10 95 Katie Douglas, 2008-13
- 66 Jessica Davenport, 2009-13
- 63 Tully Bevilaqua, 2005-10
- Briann January, 2009 to present
- 59 Shavonte Zellous, 2010 to present
- Tamika Whitmore, 2006-07

SEASON

- Erlana Larkins, 2012 109
- 104 Tamika Catchings, 2009
- 85 Tamika Catchings, 2012
- 66 Tamika Catchings, 2007
- Tammy Sutton-Brown, 2009 50
- Tamika Catchings, 2011 Ebony Hoffman, 2009 48
- Erlana Larkins, 2013

SERIES (4 OR 5 GAMES) 48

- Erlana Larkins vs. Minnesota, 2012 Finals Tamika Catchings vs. Phoenix, 2009 Finals
- 27 Ebony Hoffman vs. Phoenix, 2009 Finals

SERIES (2 OR 3 GAMES)

- 46 Tamika Catchings vs. Connecticut, 2007 ESF
 - 35 Tamika Catchings vs. Atlanta, 2012 ESF
 - 32 Erlana Larkins vs. Atlanta, 2012 ESF
- 32 Tamika Catchings vs. New York, 2002 ESF

GAME

- 20 Erlana Larkins vs. Atlanta, 10/2/12
- Tamika Catchings at Connecticut, 30T, 8/23/07
- 16 Tamika Catchings vs. Washington, ot, 9/19/09
- 15 Erlana Larkins vs. Minnesota, 10/19/12
- 15 Erlana Larkins at Minnesota, 10/14/12

OFFENSIVE REBOUNDS

CAREER

- 112 Tamika Catchings, 2002 to present
- Erlana Larkins, 2012 to present 62
- Tammy Sutton-Brown, 2007-12
- 34 Katie Douglas, 2008-13
- Ebony Hoffman, 2005-10 25
- 22 Jessica Davenport, 2009-13
- 18 Shavonte Zellous, 2010 to present
- 16 Briann January, 2009 to present
- 15 Karima Christmas, 2012 to present
- 15 Tully Bevilagua, 2005-10
- Sheri Sam, 2007 15

SEASON

- 49 Erlana Larkins, 2012
- 24 Tamika Catchings, 2009
- 19 Tamika Catchings, 2011
- Tamika Catchings, 2012 18
- 17 Tammy Sutton-Brown, 2011
- Tammy Sutton-Brown, 2009 15
- 15 Sheri Sam, 2007

SERIES (4 OR 5 GAMES)

22 Erlana Larkins vs. Minnesota, 2012 Finals

SERIES (2 OR 3 GAMES)

- Erlana Larkins vs. Atlanta, 2012 ESF
- Erlana Larkins vs. Connecticut. 2012 EF
- Tamika Catchings vs. Atlanta, 2012 ESF 12
- 12 Tamika Catchings vs. New York, 2002 ESF

GAME

- Erlana Larkins vs. Atlanta, 10/2/12
- Erlana Larkins vs. Minnesota, 10/19/12
- Erlana Larkins at Minnesota, 10/14/12 Natalie Williams at Connecticut, ot. 9/10/05

DEFENSIVE REBOUNDS

CAREER

- 354 Tamika Catchings, 2002 to present
- 114 Tammy Sutton-Brown, 2007-12
- 88 Erlana Larkins, 2012 to present
- 77 Ebony Hoffman, 2005-10
- 61 Katie Douglas, 2008-13 48 Tully Bevilaqua, 2005-10
- 46 Briann January, 2009 to present
- 44 Jessica Davenport, 2009-13
- Shavonte Zellous, 2010 to present
- 35 Tamika Whitmore, 2006-07

SEASON

- Tamika Catchings, 2009
- 67 Tamika Catchings, 2012
- 60 Erlana Larkins, 2012
- Tamika Catchings, 2007
- 41 Tammy Sutton-Brown, 2009
- 37 Ebony Hoffman, 2009

SERIES (4 OR 5 GAMES)

- Tamika Catchings vs. Phoenix, 2009 Finals 41
- Erlana Larkins vs. Minnesota, 2012 Finals 26
- Ebony Hoffman vs. Phoenix, 2009 Finals

SERIES (2 OR 3 GAMES)

- Tamika Catchings vs. Connecticut, 2007 ESF 38
- Tamika Catchings vs. Atlanta, 2012 ESF 23
- 22 Tamika Catchings vs. Connecticut, 2012 EF

GAME

12

- 18 Tamika Catchings at Connecticut, 30T, 8/23/07
 - 12 Erlana Larkins at Atlanta, 9/26/13
 - 12 Tamika Catchings vs. Chicago, 9/22/13
 - 12 Tamika Catchings at Connecticut, 10/11/12 Tamika Catchings vs. Phoenix, 10/4/09
 - seven times (last: Erlana Larkins vs. Chicago, 9/22/13)

ASSISTS CAREER

- 178 Tamika Catchings, 2002 to present
- 88 Briann January, 2009 to present
- Katie Douglas, 2008-13
- 63 Tully Bevilagua, 2005-10
- 39 Erin Phillips, 2011-13
- 34 Shavonte Zellous, 2010 to present

SEASON

- 54 Tamika Catchings, 2009
- 40 Katie Douglas, 2009
- Briann January, 2012 38
- 31 Tamika Catchings, 2012
- 30 Briann January, 2009 20
- Tully Bevilaqua, 2009 Tully Bevilaqua, 2007
- 19 Tamika Catchings, 2007

SERIES (4 OR 5 GAMES)

- Tamika Catchings vs. Phoenix, 2009 Finals 33
- Katie Douglas vs. Phoenix, 2009 Finals 25
- Briann January vs. Phoenix, 2009 Finals 16

SERIES (2 OR 3 GAMES)

- 18 Tamika Catchings vs. Detroit, 2008 ESF
- Briann January vs. Atlanta, 2012 ESF 15
- 15 Tamika Catchings vs. Connecticut, 2007 ESF Coquese Washington vs. New York, 2002 ESF

14 GAME

- Tamika Catchings at Phoenix, 10/1/09
- Katie Douglas at Phoenix, 10/9/09 Tamika Catchings vs. Minnesota, 10/21/12 8
- Tamika Catchings at Detroit, 9/23/08

STEALS CAREER

- 114 Tamika Catchings, 2002 to present
 - 36 Tully Bevilaqua, 2005-10
 - 34 Katie Douglas, 2008-13
 - 23 Briann January, 2009 to present
 - 23 Ebony Hoffman, 2005-10
 - 22 Tammy Sutton-Brown, 2007-12

SEASON

- 33 Tamika Catchings, 2009
- 23 Tamika Catchings, 2012 16 Briann January, 2012
- Katie Douglas, 2009
- 13 Tamika Catchings, 2011
- 13 Tamika Catchings, 2007
- 12 Tully Bevilagua, 2009

SERIES (4 OR 5 GAMES)

- Tamika Catchings vs. Phoenix, 2009 Finals
- Tamika Catchings vs. Minnesota, 2012 Finals

SERIES (2 OR 3 GAMES)

- 12 Tamika Catchings vs. Detroit, 2009 EF
- Tamika Catchings vs. New York, 2010 ESF
- 8 Tamika Catchings vs. Atlanta, 2012 ESF 8 Tamika Catchings vs. Detroit, 2007 EF
- GAME
 - 6 Tamika Catchings vs. Detroit, 9/25/09
 - Erin Phillips vs. New York, 9/19/11
 - Tamika Catchings at Phoenix, 10/9/09
 - Katie Douglas vs. Detroit, 9/25/09
 - nine times (last: Erlana Larkins at Minnesota, 10/17/12)

BLOCKED SHOTS

CAREER

- 48 Tamika Catchings, 2002 to present
- 44 Tammy Sutton-Brown, 2007-12
- Jessica Davenport, 2009-13
- Ebony Hoffman, 2005-10 15
- 14 Erlana Larkins, 2012 to present
- 14 Shavonte Zellous, 2010 to present
- 10 Katie Douglas, 2008-13

SEASON

- 18 Tamika Catchings, 2012
- 14 Tamika Catchings, 2009
- 14 Tammy Sutton-Brown, 2009
- 12 Tammy Sutton-Brown, 2007 11
- Tammy Sutton-Brown, 2011 Erlana Larkins, 2012
- 8 Shavonte Zellous, 2012
- Jessica Davenport, 2009 8

SERIES (4 OR 5 GAMES)

- Tamika Catchings vs. Minnesota, 2012 Finals
- Tamika Catchings vs. Phoenix, 2009 Finals
- Jessica Davenport vs. Phoenix, 2009 Finals

SERIES (2 OR 3 GAMES)

- 10 Tammy Sutton-Brown vs. Detroit, 2007 EF 7
- Tammy Sutton-Brown vs. Atlanta, 2011 EF Tammy Sutton-Brown vs. Washington, 2009 ESF 6

GAME

- Tammy Sutton-Brown vs. Detroit, 8/31/07
- 4 Tamika Catchings vs. Minnesota, 10/14/12
- 4 Tamika Catchings vs. Atlanta, 10/2/12
- Tangela Smith vs. Atlanta, 9/22/11 4
- 4 Tamika Catchings vs. Washington, ot, 9/19/09
- Tammy Sutton-Brown vs. Washington, ot, 9/19/09

PERSONAL FOULS CAREER

- 152 Tamika Catchings, 2002 to present
- Tammy Sutton-Brown, 2007-12 86
- Tully Bevilagua, 2005-10 73
- Briann January, 2009 to present 72 Ebony Hoffman, 2005-10
- 56 Shavonte Zellous, 2010 to present
- 47 Katie Douglas, 2008-13
- 41 Erin Phillips, 2011-13
- Erlana Larkins, 2012 to present
- 36 Jessica Davenport, 2009-13

SEASON

- 38 Ebony Hoffman, 2009
- 34 Tamika Catchings, 2009
- 32 Briann January, 2012
- Tammy Sutton-Brown, 2009
- 29 Tamika Catchings, 2012
- 27 Shavonte Zellous, 2012
- 26 Erin Phillips, 2012
- 25 Tully Bevilagua, 2009
- Jessica Moore, 2009 24
- 23 Briann January, 2009

SERIES (4 OR 5 GAMES)

- 22 Ebony Hoffman vs. Phoenix, 2009 Finals
- Tamika Catchings vs. Phoenix, 2009 Finals
- 15 Jessica Moore vs. Phoenix, 2009 Finals

SERIES (2 OR 3 GAMES)

- 13 Tammy Sutton-Brown vs. Detroit, 2007 EF
- 12 Briann January vs. Atlanta, 2012 ESF
- 12 Tamika Catchings vs. Detroit, 2008 ESF
- Tammy Sutton-Brown vs. Detroit, 2008 ESF Sheri Sam vs. Connecticut, 2007 ESF

TURNOVERS CAREER

- 137 Tamika Catchings, 2002 to present
- 71 Tammy Sutton-Brown, 2007-12
- 59 Briann January, 2009 to present
- 56 Katie Douglas, 2008-13
- Tully Bevilagua, 2005-10 35 31
- Erin Phillips, 2011-13
- 29 Ebony Hoffman, 2005-10
- Erlana Larkins, 2012 to present 28
- 28 Tamika Whitmore, 2006-07
- 27 Jessica Davenport, 2009-13

SEASON

- 34 Tamika Catchings, 2009
- 30 Briann January, 2012
- Tammy Sutton-Brown, 2009 30
- Tamika Catchings, 2012 27
- 19 Katie Douglas, 2009
- 18 Erlana Larkins, 2012
- Ebony Hoffman, 2009 18
- Tamika Whitmore, 2007 18

SERIES (4 OR 5 GAMES)

- Tamika Catchings vs. Phoenix, 2009 Finals
- Tammy Sutton-Brown vs. Phoenix, 2009 Finals

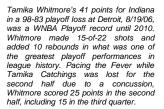
SERIES (2 OR 3 GAMES)

- Tamika Catchings vs. Detroit, 2009 EF 14
- 14 Olympia Scott vs. New York, 2002 ESF
- 14 Tamika Whitmore vs. Connecticut, 2007 ESF

GAME

Olympia Scott at New York, 8/20/02







Shavonte Zellous' 30 points in Game 3 of the 2012 WNBA Finals matched the thirdhighest scoring output in Indiana playoff history. Zellous hit 10-of-17 shots in the game while staking the Fever to a stunning 37-point third-quarter advantage (70-33), which is the largest lead in Finals history. Zellous shot 18-of-18 from the FT line during the series and closed the 2012 campaign with 19 straight free throws made



Erlana Larkins established a new Fever record with 109 rebounds during the 2012 playoffs season. She matched a league standard with nine offensive rebounds and grabbed 20 boards overall in Game 3 of the East Semis to match Tamika Catchings' mark which is second in league playoffs history. She twice registered 15 rebounds in the Finals which fell one shy of the single-game mark in a championship series.

PLAYOFF SCORING AND DOUBLE-DOUBLE PERFORMANCES

FEVER TOP SCORING PERFORMANCES

PLAYER	FG-A	FT-A	TP
Tamika Whitmore at Detroit, 8/19/06	15-25	4-4	41
Shavonte Zellous vs. Minnesota, 10/19/12	10-17	7-7	30
Katie Douglas at Phoenix, 9/29/09	12-21	2-2	30
Tamika Catchings at Detroit, 9/2/07	6-13	16-17	30
Tamika Catchings vs. Connecticut, 8/27/07	6-13	16-17	30
Tamika Catchings vs. New York, 8/16/02	11-19	3-4	29
Tamika Catchings at Minnesota, 10/17/12	9-14	6-7	27
Katie Douglas at Connecticut, 10/5/12	11-19	0-0	27
Ebony Hoffman at Phoenix, 9/29/09	12-14	1-1	27
Tamika Catchings at Detroit, 9/21/08	5-11	14-15	27
Anna DeForge vs. Connecticut, 8/25/07	8-11	8-8	26
Tamika Catchings vs. Minnesota, 10/21/12	7-16	9-9	25
Tamika Catchings at Atlanta, 9/30/12	6-17	10-12	25
Katie Douglas at Atlanta, 9/25/11	8-15	4-4	25
Tangela Smith vs. Atlanta, 9/22/11	9-15	2-2	25
Katie Douglas vs. New York, 9/15/11	9-18	3-4	25
Tamika Catchings vs. Atlanta, 9/26/13	6-13	9-10	24
Katie Douglas vs. Connecticut, 10/8/12	9-19	5-6	24
Katie Douglas vs. Atlanta, 10/2/12	9-19	3-3	24
Briann January at Atlanta, 9/30/12	10-17	3-3	24
Katie Douglas at New York, 9/1/10	8-13	5-5	24
Tamika Catchings vs. Phoenix, 10/7/09	11-17	2-2	24
Tamika Whitmore at Detroit, 9/2/07	9-22	2-3	24
Tamika Whitmore vs. Connecticut, 8/27/07	9-22	2-3	24
Tamika Catchings at Connecticut, 10/11/12	7-16	6-6	22
Tammy Sutton-Brown at Phoenix, 10/9/09	8-13	6-9	22
Tamika Catchings vs. Detroit, 8/31/07	5-15	10-13	22
Tamika Catchings at Atlanta, 9/26/13	6-12	7-10	21
Tamika Catchings vs. Connecticut, 10/8/12	7-16	5-6	21
Katie Douglas vs. New York, 9/19/11	7-15	5-6	21
Tamika Catchings at New York, 9/1/10	8-18	3-4	21
Tamika Catchings at Connecticut, 9/10/05	8-18	4-4	21
Shavonte Zellous at Chicago, 9/20/13	7-11	3-3	20
Tamika Catchings at Minnesota, 10/14/12	6-20	6-6	20
Katie Douglas at New York, 9/17/11	7-16	3-3	20
Tammy Sutton-Brown at Detroit, 9/23/08	8-12	4-4	20
Tamika Catchings at New York, 8/18/02	7-14	5-5	20

FEVER DOUBLE-DOUBLE PERFORMANCES

2013
Erlana Larkins at Atlanta, 9/26/13 (15 points, 12 rebounds)
Tamika Catchings vs. Chicago, 9/22/13 (18 points, 12 rebounds)
Erlana Larkins vs. Chicago, 9/22/13 (14 points, 11 rebounds)
Erlana Larkins at Chicago, 9/20/13 (12 points, 11 rebounds)

2012

Erlana Larkins vs. Minnesota, 10/19/12 (10 points, 15 rebounds) Erlana Larkins at Minnesota, 10/14/12 (16 points, 15 rebounds) Tamika Catchings at Connecticut, 10/11/12 (22 points, 13 rebounds) Erlana Larkins vs. Atlanta, 10/2/12 (16 points, 20 rebounds) Tamika Catchings vs. Atlanta, 10/2/12 (16 points, 11 rebounds) Tamika Catchings at Atlanta, 9/30/12 (25 points, 13 rebounds) Tamika Catchings vs. Atlanta, 9/28/12 (10 points, 11 rebounds)

Tamika Catchings vs. Atlanta, 9/22/11 (12 points, 13 rebounds)

Tamika Catchings vs. New York, 8/29/10 (17 points, 13 rebounds)

2009

Tamika Catchings vs. Phoenix, 10/7/09 (24 points, 12 rebounds) Tamika Catchings vs. Phoenix, 10/4/09 (14 points, 12 rebounds) * Tamika Catchings at Phoenix, 10/1/09 (19 points, 11 assists)

2008

Tamika Catchings at Detroit, 9/21/08 (27 points, 10 rebounds) Ebony Hoffman at Detroit, 9/21/08 (15 points, 12 rebounds)

Tammy Sutton-Brown at Detroit, 9/4/07 (17 points, 10 rebounds) Tamika Catchings at Detroit, 9/2/07 (30 points, 13 rebounds) Tamika Catchings vs. Detroit, 8/31/07 (22 points, 11 rebounds) Tamika Catchings vs. Connecticut, 8/27/07 (30 points, 13 rebounds) Tamika Catchings vs. Connecticut, 8/25/07 (15 points, 13 rebounds) Tamika Whitmore at Connecticut, 8/23/07 (24 points, 14 rebounds) Tamika Catchings at Connecticut, 8/23/07 (14 points, 20 rebounds)

2006

Tamika Whitmore at Detroit, 8/19/06 (41 points, 10 rebounds)

Natalie Williams at Connecticut, 9/10/05 (17 points, 11 rebounds) Natalie Williams vs. New York, 9/1/05 (13 points, 10 rebounds) Tamika Catchings vs. New York, 9/1/05 (19 points, 12 rebounds) Tamika Catchings at New York, 8/30/05 (19 points, 12 rebounds)

Tamika Catchings at New York, 8/18/02 (20 points, 14 rebounds) Tamika Catchings vs. New York, 8/16/02 (29 points, 11 rebounds)

^{*} indicates double-double in points and assists

PLAYOFF SCORING AND DOUBLE-DOUBLE PERFORMANCES

OPPONENT TOP SCORING PERFORMANCES

OPPONENT TOP SCORING PERFO	RIVIANCE	:5	
PLAYER	FG-A	FT-A	TP
Iziane Castro Marques, at Atlanta, 9/25/11	13-22	2-4	30
Cappie Pondexter, at New York, 9/1/10	12-24	4-4	30
Deanna Nolan, at Detroit, 9/4/07	11-21	1-1	30
Cappie Pondexter, at New York, 8/26/10	9-23	5-6	28
Angel McCoughtry, vs. Atlanta, 9/29/13	10-21	6-6	27
Seimone Augustus, at Minnesota, 10/17/12	11-23	2-2	27
Angel McCoughtry, at Atlanta, 9/25/11	11-23	4-6	27
Katie Douglas, vs. Connecticut, 8/27/07	9-19	4-5	27
Angel McCoughtry, vs. Atlanta, 9/27/11	7-10	11-19	26
Diana Taurasi, at Phoenix, 10/9/09	7-15	8-8	26
Nykesha Sales, at Connecticut, 8/23/07	8-17	6-8	25
Cappie Pondexter, vs. New York, 8/29/10	8-22	7-7	24
Cappie Pondexter, at Phoenix, 10/9/09	11-20	0-0	24
Deanna Nolan, at Detroit, 9/2/07	8-18	4-4	24
Taj McWilliams-Franklin, vs. Connecticut, 9/8/05	7-14	9-9	24
Tamika Whitmore, at New York, 8/18/02	10-12	3-4	24
Tiffany Hayes, at Atlanta, 9/26/13	8-14	4-5	23
Seimone Augustus, at Minnesota, 10/14/12	8-15	5-8	23
Lindsey Harding, vs. Atlanta, 9/28/12	8-14	6-7	23
Iziane Castro Marques, vs. Atlanta, 9/27/11	7-15	4-6	23
Cappie Pondexter, vs. Phoenix, 10/4/09	11-22	0-0	23
Cappie Pondexter, at Phoenix, 9/29/09	8-14	6-7	23
Penny Taylor, at Phoenix, 9/29/09	7-10	7-8	23
Cheryl Ford, at Detroit, 8/19/06	10-15	3-5	23
Maya Moore, at Minnesota, 10/17/12	7-15	6-6	23
Lindsay Whalen, vs. Minnesota, 10/21/12	9-12	4-4	22
Angel McCoughtry, at Atlanta, 9/30/12	6-12	9-11	22
Cappie Pondexter, vs. Phoenix, 10/7/09	7-15	7-8	22
Diana Taurasi, at Phoenix, 9/29/09	5-17	9-11	22
Deanna Nolan, vs. Detroit, 9/19/08	8-11	2-2	22
Asjha Jones, vs. Connecticut, 8/27/07	10-18	1-2	21
Lindsay Whalen, vs. Connecticut, 8/27/07	9-20	1-2	21
Deanna Nolan, at Detroit, 9/23/08	9-19	1-1	21
Elena Delle Donne, at Chicago, 9/20/13	6-10	8-8	20
Essence Carson, vs. New York, 8/29/10	9-19	0-0	20
Diana Taurasi, at Phoenix, 10/1/09	7-22	4-5	20
Asjha Jones, at Connecticut, 8/23/07	9-22	1-1	20
Plenette Pierson, at Detroit, 8/19/06	6-11	8-13	20
Tori Phillips, at New York, 8/18/02	8-11	4-7	20
•			

OPPONENT DOUBLE-DOUBLE PERFORMANCES

OPPONENT DOUBLE-DOUBLE PERFORMANCES
2013
Sylvia Fowles, vs. Chicago, 9/22/13 (14 points, 14 rebounds) Sylvia Fowles, at Chicago, 9/20/13 (16 points, 10 rebounds)
2012
Maya Moore, at Minnesota, 10/14/12 (14 points, 10 rebounds)
Rebekkah Brunson, at Minnesota, 10/14/12 (10 points, 10 rebounds)
Tina Charles, at Connecticut, 10/11/12 (18 points, 10 rebounds) Asjha Jones, vs. Connecticut, 10/8/12 (17 points, 10 rebounds)
Tina Charles, at Connecticut, 10/5/12 (18 points, 15 rebounds)
2011
Sancho Lyttle, vs. Atlanta, 9/27/11 (10 points, 11 rebounds)
2010
Taj McWilliams-Franklin, at New York, 8/26/10 (15 points, 10 rebounds)
2009
none
2008
none
2007
Plenette Pierson, vs. Detroit, 8/31/07 (19 points, 10 rebounds)
Cheryl Ford, vs. Detroit, 8/31/07 (15 points, 11 rebounds)
Lindsay Whalen, vs. Connecticut, 8/27/07 (21 points, 10 rebounds)
*Lindsay Whalen, at Connecticut, 8/23/07 (13 points, 10 assists) Margo Dydek, at Connecticut, 8/23/07 (11 points, 11 rebounds)
Asjha Jones, at Connecticut, 8/23/07 (20 points, 10 rebounds)
2006
Cheryl Ford, at Detroit, 8/19/06 (23 points, 10 rebounds)
Cheryl Ford, vs. Detroit, 8/17/06 (11 points, 10 rebounds)
2005
none

2002

none

^{*} indicates double-double in points and assists

OPPONENT SINGLE-GAME TEAM PLAYOFF RECORDS

MOST POINTS SCORED

GAME

120, Phoenix, ot, 9/29/09

98, Detroit, 8/19/06

94, Atlanta, 9/25/11

94, Phoenix, 10/9/09

93, Connecticut, 30T, 8/23/07

90, Phoenix, 10/7/09

HALF

60. Detroit (2nd), 8/19/06

56, Phoenix (1st), 9/29/09

55, Atlanta (1st), 9/25/11

51, Phoenix (1st), 10/9/09

50, New York (1st), 9/17/11

QUARTER

35. Detroit (4th), 8/19/06

34, Atlanta (1st), 9/25/11

33, Phoenix (1st), 10/7/09

31, Phoenix (1st), 9/29/09 30, three times (last: New York (2nd), 9/17/11)

OVERTIME

17, Connecticut, ot, 9/10/05

15, Phoenix, ot, 9/29/09

FEWEST POINTS SCORED

GAME

50. New York, 9/1/05

51, New York, 8/30/05

55, New York, 8/16/02

57, Chicago, 9/22/13

HALF

16, New York (1st), 9/1/05

23, Connecticut (2nd), ot, 9/10/05

QUARTER

8, Detroit (3rd), 9/21/08

8, Connecticut (2nd), 8/25/07

9, Detroit (4th), 9/2/07

MOST FG MADE

35, Detroit, 8/19/06

35, Connecticut, 30T, 8/23/07

FEWEST FG MADE

17, Chicago, 9/22/13

17, New York, 9/1/05

MOST FG ATTEMPTED

95, Connecticut, 30T, 8/23/07

79, Phoenix, 10/4/09

78, Atlanta, 10/2/12

FEWEST FG ATTEMPTED

46. New York, 8/30/05

46, Connecticut, 9/8/05

HIGHEST FG PERCENTAGE

.593, New York (32-54), 8/18/02

.549, Atlanta (39-71), 9/25/11

.533, Atlanta (32-60), 9/26/13

.528, Detroit (28-53), 9/19/08

LOWEST FG PERCENTAGE

.298, Chicago (17-57), 9/22/13

.351, Minnesota (20-57), 10/19/12 .354, New York (17-48), 9/1/08

.368, Connecticut (35-95), 30T, 8/23/07

MOST 3-POINT FG MADE

12, Phoenix, ot, 9/29/09

10, Phoenix, 10/9/09

10, Phoenix, 10/7/09 9, New York, 8/26/10

9, Connecticut, ot, 8/27/07

FEWEST 3-POINT FG MADE

1. Atlanta. 9/29/13

1, Atlanta, 9/29/13
1, Chicago, 9/22/13

1. Atlanta. 9/28/12

2, New York, 8/16/02

2, Detroit, 8/19/06

MOST 3-POINT FG ATTEMPTED

28. Connecticut, 3oT, 8/23/07

24, Phoenix, 10/7/09

23, Phoenix, 10/1/09

22, Phoenix, ot, 9/29/09

FEWEST 3-POINT FG ATTEMPTED

6, Detroit, 8/19/06

HIGHEST 3-POINT FG PERCENTAGE

.667, Atlanta (8-12), 9/27/11

.600, Detroit (6-10), 9/2/07 .588, Phoenix (10-17), 10/9/09

.545, Phoenix (12-22), ot, 9/29/09

.545, Detroit (6-11), 9/19/08

LOWEST 3-POINT FG PERCENTAGE

.083, Atlanta (1-12), 9/29/13

.100, Atlanta (1-10), 9/28/12

.125, Chicago (1-8), 9/22/13 .150, Connecticut (3-20), 8/25/07

.176, Phoenix (3-17), 10/4/09

.176, Washington (3-17), ot, 9/19/09

MOST FT MADE

32, Phoenix, ot, 9/29/09

26, Detroit, 8/19/06

25, Atlanta, 9/30/12

25, Connecticut, 9/8/05

FEWEST FT MADE

3, Atlanta, 10/2/12

6, New York, 8/20/02

7, New York, 9/19/11

7, Connecticut, ot, 8/27/07

MOST FT ATTEMPTED

40, Detroit, 8/19/06

38, Phoenix, ot, 9/29/09

33, Atlanta, 9/27/11

32, Connecticut, ot, 9/10/05

32, Connecticut, 9/8/05

FEWEST FT ATTEMPTED

5, Atlanta, 10/2/12

9, New York, 9/19/11 9, New York, 8/20/02

10. Atlanta. 9/28/12

10, Connecticut, ot, 8/27/07

OPPONENT SINGLE-GAME TEAM PLAYOFF RECORDS

HIGHEST FT PERCENTAGE

.960, Phoenix (24-25), 10/9/09

.952, New York (20-21), 9/17/11

.952, Detroit (20-21), ot, 9/21/08

.950, Connecticut (19-20), 10/5/12

LOWEST FT PERCENTAGE

.471, Detroit (8-17), 8/31/07

.529, Atlanta (9-17), 9/22/11

.545. Atlanta (12-22), 9/25/11 .600, Atlanta (3-5), 10/2/12

MOST REBOUNDS

48. Connecticut, 3oT, 8/23/07

47, Detroit, 9/3/07

43. Atlanta. 9/29/13

43, Washington, ot, 9/19/09

43, Detroit, 8/31/07

43, Detroit, 9/2/07

FEWEST REBOUNDS

20, New York, 8/30/05

21, Chicago, 9/20/13

24, New York, 8/16/02

MOST ASSISTS

27. Connecticut, 30T. 8/23/07

24, Detroit, 8/19/06

FEWEST ASSISTS

6, Minnesota, 10/19/12

7, Chicago, 9/22/13

7. New York, 8/29/10

9, New York, 9/1/05

MOST STEALS

16, Minnesota, 10/17/12

15, Atlanta, 9/27/11

14, Atlanta, 9/28/12

13, Atlanta, 9/22/11

FEWEST STEALS

1, Detroit, 8/31/07

2, Minnesota, 10/21/12

2. New York, 9/1/05

MOST BLOCKED SHOTS

9. Atlanta, 9/29/13

9, Phoenix, 10/1/09

8, Chicago, 9/20/13

8, Detroit, 9/23/09

7, three times (last by Phoenix, 10/9/09)

FEWEST BLOCKED SHOTS

0, Detroit, 9/23/08

0, New York, 8/20/02

MOST TURNOVERS

24, Detroit, 9/26/05

24, Detroit, 9/25/05

23, Washington, ot, 9/19/09

20. Detroit. 9/19/08

FEWEST TURNOVERS

6. New York. 8/18/02

9, Chicago, 9/20/13

9, Atlanta, 10/2/12 10. Detroit. 8/31/07

10, Detroit, 8/19/06 10, New York, 8/30/05

In its Ione win of the 2012 WNBA Finals, Minnesota set an opponent playoffs record against the Fever with 16 steals.

OPPONENT SINGLE-GAME INDIVIDUAL PLAYOFF RECORDS

MOST POINTS SCORED

GAME

- 30 Iziane Castro Marques, Atlanta, 9/25/11
- 30 Cappie Pondexter, New York, 9/1/10
- Deanna Nolan, Detroit, 9/3/07
- 28 Cappie Pondexter, New York, 8/26/10
- 27 Angel McCoughtry, Atlanta, 9/29/13
- 27 Seimone Augustus, Minnesota, 10/17/12
- 27 Angel McCoughtry, Atlanta, 9/25/11 Katie Douglas, Connecticut, ot, 8/27/07 27
- 26 Angel McCoughtry, Atlanta, 9/27/11
- Diana Taurasi, Phoenix, 10/9/09 26

HALF

- 23 Seimone Augustus, Minnesota (2nd), 10/17/12
- Cappie Pondexter, New York (1st), 8/26/10 23
- 20 Angel McCoughtry, Atlanta (1st), 9/25/11
- Deanna Nolan, Detroit (1st), 9/3/07
- 19 Cappie Pondexter, New York (1st), 9/1/10
- Penny Taylor, Phoenix (1st), 9/29/09 18

QUARTER

- Seimone Augustus, Minnesota (3rd), 10/17/12 15
- 15 Cappie Pondexter, New York (2nd), 8/26/10
- 15 Deanna Nolan, Detroit (2nd), 9/2/07
- Angel McCoughtry, Atlanta (1st), 9/25/11 13
- Diana Taurasi, Phoenix (2nd), 10/9/09
- 12 four times (last: Elena Delle Donne, Chicago (1st), 9/20/13) OVERTIME

- 7 Cappie Pondexter, Phoenix, 9/29/09
- 5 Katie Douglas, Connecticut, 9/10/05
- 5 Lindsay Whalen, Connecticut (2nd), 8/23/07

MOST FG MADE

- 13 Iziane Castro Margues, Atlanta, 9/25/11
- 12 Cappie Pondexter, New York, 9/1/10
- Seimone Augustus, Minnesota, 10/17/12
- 11 Angel McCoughtry, Atlanta, 9/25/11
- 11 Cappie Pondexter, Phoenix, 10/9/09
- 11 Cappie Pondexter, Phoenix, 10/4/09
- 11 Deanna Nolan, Detroit, 9/3/07

MOST FG ATTEMPTED

- 24 Cappie Pondexter, New York, 9/1/10
- 23 Seimone Augustus, Minnesota, 10/17/12
- 23 Angel McCoughtry, Atlanta, 9/25/11
- Cappie Pondexter, New York, 8/26/10
- 22 five times (last: Iziane Castro Marques, Atlanta, 9/25/11)

MOST 3-POINT FG MADE

- 7 Deanna Nolan, Detroit, 9/3/07
- Izianne Castro Marques, Atlanta, 9/27/11
- Cappie Pondexter, New York, 8/26/10
- Katie Douglas, Connecticut, ot, 8/27/07
- 4 five times (last:Diana Taurasi, Phoenix, 10/9/09)

MOST 3-POINT FG ATTEMPTED

- 12 Katie Douglas, Connecticut, 30T, 8/23/07
- 12 Katie Douglas, Connecticut, ot, 8/27/07
- four times (last: Maya Moore, Minnesota, 10/14/12)

MOST FT MADE

- Angel McCoughtry, Atlanta, 9/27/11 11
- 10 Shavonte Zellous, Detroit, 9/23/09
- Angel McCoughtry, Atlanta, 9/30/12
- Diana Taurasi, Phoenix, ot, 9/29/09
- Taj McWilliams-Franklin, Connecticut, 9/8/05

MOST FT ATTEMPTED

- 19 Angel McCoughtry, Atlanta, 9/27/11
- 13 Plenette Pierson, Detroit, 8/19/06
- 12 Swin Cash, Detroit, 8/19/06 11 Angel McCoughtry, Atlanta, 9/30/12
- 11 Diana Taurasi, Phoenix, ot, 9/29/09
- 11 Shavonte Zellous, Detroit, 9/23/09

MOST REBOUNDS

- 15 Tina Charles, Connecticut, 10/5/12
- 15 Cheryl Ford, Detroit, 9/3/07
- 14 Sylvia Fowles, Chicago, 9/22/13
- 14 Monique Currie, Washington, ot, 9/19/09
- 13 Erika de Souza, Atlanta, 9/22/11 13 Cheryl Ford, Detroit, 9/25/09

MOST ASSISTS

- Lindsay Whalen, Connecticut, 30T, 8/23/07
 - Teresa Weatherspoon, New York, 8/18/02

MOST STEALS

- 8 Katie Douglas, Connecticut, 30T, 8/23/07
- 5 Monica Wright, Minnesota, 10/17/12
- Sancho Lyttle, Atlanta, 9/28/12
- four times (last: Armintie Herrington, Atlanta, 9/26/13)


MOST BLOCKED SHOTS

- 4 Elena Delle Donne, Chicago, 9/20/13
- Rebekkah Brunson, Minnesota, 10/17/12
- Δ Tina Charles, Connecticut, 10/5/12
- Diana Taurasi, Phoenix, 10/1/09 Taj McWilliams-Franklin, Detroit, ot, 9/21/08
- Plenette Pierson, Detroit, 8/31/07

MOST TURNOVERS

- Katie Douglas, Connecticut, ot, 8/27/07
- Taj McWilliams-Franklin, New York, 9/1/10 6
- Kara Braxton, Detroit, 9/25/09
- Alexis Hornbuckle, Detroit, 9/25/09
- 6 Lindsey Harding, Washington, ot, 9/19/09

FRANCHISE HISTORY



EMNBa

June 7, 1999

Indianapolis, Miami, Portland and Seattle awarded WNBA expansion franchises to begin play in 2000.

June 25, 1999

Sold 1,000th season ticket to Dorothy Mengering, the mother of late-night talk show host David Letterman.

July 22, 1999

Hired Kelly Krauskopf as the team's first Chief Operating Officer. Krauskopf becomes the highest-ranking female front office executive at any of the city's professional sports franchises.

July 30, 1999

Sold 2,000th season ticket to Indianapolis 500 veteran racecar driver Lyn St. James. "When the WNBA was initially launched in 1997, I was actually surprised that Indianapolis, with its tremendous basketball tradition and the support that surrounds basketball here, was not one of the cities on the list," St. James said. "I am certainly pleased to see that Indianapolis has now been awarded a franchise, and I am confident that the team will be embraced by the loyal basketball fans in Indiana."

August 13, 1999

Sold 3,000th season ticket to San Diego Padres' All-Star outfielder Tony Gwynn, just days after he became the 22nd player in Major League Baseball history to reach the 3,000-hit plateau. "I was glad to hear that Indiana was awarded a franchise." Gwynn said, who has a home in Indianapolis. "I have seen first hand how kids look up to professional athletes. My wife and I are looking forward to the opportunity for our kids to watch these WNBA players, who are not only great athletes, but great role models."

August 17, 1999

Named Nell Fortner as the team's first head coach and general manager. Already committed to the U.S. women's national team through the 2000 Olympic Games, Fortner is scheduled to join the team in 2001, following her Olympic commitment.

August 27, 1999

Sold 4,500th season ticket to Grammy Award-winning recording artist and Anderson, Ind., native Sandi Patty. "I have come to love and respect women's sports, and I think this is a wonderful opportunity for Indianapolis and the state of Indiana," Patty said. The team also announces its 2000 individual game ticket prices at a press conference at Market Square Arena. The average ticket price to attend a WNBA game at Bankers Life Fieldhouse will be \$13, with prices ranging from \$5 to \$85.

September 23, 1999

Sold 5,000th season ticket to Indiana Pacers Head Coach Larry Bird. "I think Indiana's WNBA franchise will be a huge success, and I'm happy to be a part of helping to ensure that success," Bird said. "Indiana fans love their basketball and I think they will embrace the WNBA team and the high quality of play it will bring to Indiana." Bird said.

October 1, 1999

Sold 5.500th season ticket to former U.S. Senator Birch Bavh. enabling the franchise to meet the league's minimum goal two weeks ahead of schedule. Said Bayh, "I have long believed that both our daughters and our sons need to experience the benefits that come with participating in sporting activities." Bayh introduced the 1972 Title IX law, which provided equal opportunities for female participation in athletics.

October 12, 1999

WNBA President Val Ackerman visits Indianapolis as the quest speaker at a WNBA corporate luncheon. Ackerman speaks to 220 corporate representatives at The Columbia Club on Monument

October 20, 1999

Named Hall-of-Famer Anne Donovan as the team's head coach for the 2000 season. Donovan will coach the team in the absence of Fortner and become the team's lead assistant coach upon Fortner's return

November 15, 1999

Awarded the first pick in the 2000 WNBA Expansion Draft in a random drawing at the WNBA League Meetings when the team's designated ping-pong ball was the first out of the selection receptacle.

December 15, 1999

Selected Gordana Grubin (Los Angeles) with the first pick, Sandy Brondello (Detroit) with the eighth pick, Nyree Roberts (Washington) with the ninth pick, Kara Wolters (Houston) with the 16th pick, Rita Williams (Washington) with the 17th pick and Chantel Tremitiere (Utah) with the 24th pick in the 2000 WNBA Expansion Draft. Acquired Stephanie White from Miami, in exchange for Sandy Brondello and a first-round pick in the 2000 WNBA Draft. Acquired Monica Maxwell from Washington, in exchange for selecting Nyree Roberts and a fourth-round pick in the 2000 WNBA Draft.

December 17, 1999

Unveiled team name and logo before 300 in attendance at the Arts Garden in Circle Centre Mall. Pacers Sports & Entertainment President Donnie Walsh, Fever Chief Operating Officer Kelly Krauskopf, Head Coach Anne Donovan, Indianapolis Mayor Stephen Goldsmith and Stephanie White speak at the unveiling.

April 28, 2000

Chris Denari was named the team's first radio and television playby-play announcer.

April 29, 2000

Local tryouts conducted at Butler University's Hinkle Fieldhouse, with over 200 women competing with hopes of landing a spot on the 11-player Fever roster. After two days of basketball, one player, Texlin Quinney from Buffalo, N.Y., made the final cut and found herself on the Fever's opening day roster.

May 1, 2000

Members of the media get their first glimpse of the new WNBA franchise as the morning begins with media day. Later that day, the team opens training camp and holds its first practice on Emmis Court in Bankers Life Fieldhouse. Karen Wilkins, Shantel Hardison, Monick Foote, Stacey Lovelace, Katasha Artis, Donna Harrington, Alicia Thompson and Texlin Quinney are assigned to the Fever by the WNBA.

The Fever's home opener in its 10th anniversary season (2009) was exactly 10 years to the day after the franchise was founded.

May 10, 2000

Conducted first public practice on the main court of Bankers Life Fieldhouse. Following the 40-minute practice session, fans remained to watch the Indiana Pacers at Philadelphia 76ers in Game 3 of the NBA Eastern Conference Semifinals. The game was broadcast live on the Bankers Life Fieldhouse scoreboard.

May 20, 2000

The first preseason game featured a Purdue University reunion at Mackey Arena, as the Fever hosted the Orlando Miracle at West Lafayette. Orlando was coached by Carolyn Peck, who had been the head coach of the 1999 national champion Purdue women's team that included Fever player Stephanie White.

May 26 2000

Concluded a four-game preseason schedule with a win at Orlando. Indiana finishes the preseason with a 1-3 mark after dropping its first three games - two to Sacramento and one to Orlando.

May 28, 2000

The Fever's inaugural season opening-day roster: Usha Gilmore, Donna Harrington, Monica Maxwell, Stephanie White, Texlin Quinney, Jurgita Streimikyte, Alicia Thompson, Chantel Tremitiere, Beverly Williams, Rita Williams and Kara Wolters.

June 1, 2000

First regular season game in franchise history takes place at Miami. The nationally televised game airs on Lifetime Television for Women. The Fever trailed most of the game until a Rita Williams' 3-pt FG with 2:48 remaining gives the franchise its first lead and its first victory, 57-54.

June 3, 2000

Orlando visits Indianapolis for the first WNBA regular season game ever played at Bankers Life Fieldhouse. Indiana relinquishes a nine-point halftime lead, and Orlando wins the game, 88-82.

June 5, 2000

Indiana beats Miami for the second time in three games to open its inaugural season, recording its first win at Bankers Life Fieldhouse, 80-59.

July 24, 2000

Charlotte defeats Indiana 82-78 in the first overtime game in franchise history.

August 9, 2000

First WNBA season concludes with a 67-51 win over Charlotte as 11,701 fans visit Bankers Life Fieldhouse on Fan Appreciation Night.

April 20, 2001

With the first of five draft selections, Indiana selects Tamika Catchings with the No. 3 pick in the 2001 WNBA Draft.

JUNE 1, 2002

After missing all of the 2001 season due to a college injury, Tamika Catchings makes her pro debut in a 79-62 opening win over the Shock.

JUNE 8, 2002

In the fifth game of her pro career, Catchings nets a thenfranchise-record 32 points in a win over the Liberty.

JULY 3, 2002

Rookie sensation Tamika Catchings set a Fever record with 6-of-6 shooting from beyond the 3-point arc during an overtime loss at Orlando.

JULY 20, 2002

Indiana finished the season 9-4 after its July 20 trade to bring point guard Coquese Washington from the Houston Comets. With Washington in the starting lineup, Indiana went 7-3 down the stretch, including wins in six of its final seven regular season games.

JULY 26, 2002

En route to a WNBA record 94 steals for the season, Catchings tied a league record with nine steals during a 73-63 home win over Minnesota.

AUGUST 7 2002

Indiana notched what was a franchise record fourth straight win with a 70-63 victory over Orlando to keep the Fever in playoff contention. Tamika Catchings matched her own season high and franchise record with 32 points in the win.

AUGUST 13, 2002

Clinched the first playoff berth in franchise history with a 60-56 win at Cleveland on the final day of the regular season.

August 16, 2002

Defeated New York, 73-55, in Game 1 of the First Round of the 2002 WNBA Playoffs – the first playoff game in Fever history. Tamika Catchings scores 29 points at Bankers Life Fieldhouse. Catchings was honored as the WNBA's Rookie of the Year in a pregame ceremony.

August 18, 2002

Lost to New York, 84-65, in Game 2 of the first-round series of the 2002 WNBA Playoffs. It was the first road playoff game in franchise history. New York's victory tied the series, 1-1.

August 20, 2002

Lost the decisive Game 3 of the first-round series of the 2002 WNBA Playoffs at New York, 75-60. New York won the series, 2-1.

May 29, 2003

Sold franchise-record 18,345 tickets for the home opener against the Washington Mystics. Indiana won 71-60 before a national TV audience on ABC-TV and the first sellout in franchise history.

June 26, 2003

Defeated Connecticut, 94-90, in the first double-overtime game in franchise history. Indiana defeated the Sun during the Fever's first visit to Mohegan Sun Arena and registered a single-game scoring record.

July 10, 2003

Defeated New York, 76-69, to stay undefeated ($\overline{0}$ -0) at home and extend home court win streak to a franchise-record 13 games dating to 2002.

July 23, 2003

Defeated San Antonio, 81-47, at Bankers Life Fieldhouse to record what was the largest margin of victory, 34 points, in franchise history.

September 26, 2003

Nell Fortner resigned as head coach and general manager. Kelly Krauskopf assumed general manager duties.

December 3, 2003

Participating in the WNBA Draft Lottery, Indiana improved its draft position in the 2004 WNBA Draft by moving from the No. 5 selection to the No. 3 pick.

December 11, 2003

Named Brian Winters as head coach.

June 25, 2004

Defeated the Los Angeles Sparks for the first time in franchise history, posting a 71-67 win at Bankers Life Fieldhouse.

Kelly Miller scored 18 points to lead the Fever to a 70-62 win against the Houston Comets. The win was Indiana's first against the Houston franchise.

July 16, 2004

Claimed first place in the Eastern Conference for the first time in franchise history after an 85-73 victory over Detroit.

September 4, 2004

Routed Washington, Minnesota and Washington again by a combined 52 points - the largest three-game victory margin in franchise history - to claim a share of the Eastern Conference lead.

September 19, 2004

Fell to Eastern Conference champion Connecticut, losing a fourth straight game to finish the season with a 15-19 record. Tamika Catchings scored a season-high 30 points, including 21 in the second half.

September 27, 2004

Kelly Miller and Connecticut's Wendy Palmer named co-recipients of the WNBA's Most Improved Player Award.

October 8, 2004

Tamika Catchings received All-WNBA honors for a consecutive season. Catchings was named to the All-WNBA Second Team.

December 1, 2004

Moved to the No. 2 pick of the 2005 WNBA Draft after entering the WNBA Draft Lottery in the No. 3 position, marking the second consecutive year the team moved up in the draft lottery.

April 21, 2005

Announced retirement of Stephanie White. White was the lone remaining player from the Fever's inaugural season roster.

June 4, 2005

Kelly Miller's 3-point play with 0.9 seconds remaining lifted the Fever past New York, 62-59, in one of the most dramatic finishes in franchise history. Miller's running right-hander through the lane broke a tie as Indiana stayed unbeaten at home (4-0).

June 20, 2005

Tamika Catchings earned her sixth WNBA Player of the Week award. After scoring 20 points with a career-high 16 rebounds, plus eight assists and six steals against Detroit, her steal helped secure a win against Charlotte one night later. She scored 12 points with four assists and four rebounds against the Sting, and in a loss to Washington, she scored 20 points with 15 rebounds.

July 9, 2005

The leading vote-getter in the Eastern Conference, Tamika Catchings started her third WNBA All-Star Game and finished with 18 points, six rebounds, two assists and two steals.

July 18, 2005

For the second time in 2005, Tamika Catchings was named the WNBA's Player of the Week. In leading the Fever to three straight wins, she posted 18 points, nine rebounds and eight steals in a win over rival Connecticut. Two nights later, she posted her third double-double of the season with 20 points and 14 boards against Detroit. She capped the week with 21 points, four rebounds and four assists – and helped preserve a 59-58 road win at Detroit.

August 14, 2005

Broke the previous franchise record for wins in a season after a 62-56 victory at Phoenix. It was the Fever's 17th win in 2005.

August 18, 2005

Defeated Washington, 67-57, to secure a playoff berth for the second time in franchise history.

August 22, 2005

For the third time in 2005 and the eighth time in her career, Tamika Catchings earned the WNBA's Player of the Week award. She shot 9-of-11 with 23 points in a win over Washington and followed with 18 points and 16 rebounds in a win over Charlotte.

August 23, 2005

In a preview to the Eastern Conference Finals, the Fever won its fourth straight game and secured the No. 2 seed in the WNBA Playoffs while defeating Connecticut on the road, 69-63. The win put Indiana eight games above .500 for the first time in its history.

August 30, 2005

Defeated New York, 63-51, in Madison Square Garden in Game 1 of the First Round of the 2005 WNBA Playoffs, for the first road playoff victory in franchise history.

September 1, 2005

Defeated New York, 58-50, in Bankers Life Fieldhouse to sweep the first-round playoff series, 2-0, and advance to the Eastern Conference Finals for the first time in franchise history. Tamika Catchings and Natalie Williams both had double-doubles. Catchings honored as the WNBA's Defensive Player of the Year and named to the WNBA's All-Defense First Team, along with Tully Bevilagua.

September 8, 2005

Lost to Connecticut, 73-68, in Bankers Life Fieldhouse in Game 1 of the Eastern Conference Finals. Sun take the series lead 1-0.

September 10, 2005

Indiana lost Game 2 of the Eastern Conference Finals at Connecticut, 77-67. Natalie Williams capped her pro career with 11 rebounds with a season-high 17 points.

When the Fever set the franchise record for wins in 2005, it was the first of three straight seasons with identical 21-13 records.

JULY 12, 2006

Tamika Catchings was the WNBA's leading vote-getter for the WNBA All-Star Game, but was held from participation because of injury. Teammate Tamika Whitmore attended her first All-Star Game, scoring nine points in an East victory.

JULY 29, 2006

Despite a home loss to Washington, the Fever clinched its third playoff berth, and its second in two seasons. With eight games and two weeks remaining in the regular season, it was the earliest that Indiana had ever clinched a playoff spot.

AUGUST 11, 2006

Anna DeForge scored 20 points to pace the Fever in an 87-68 win at Connecticut, matching the club record with its 21st victory of the season. At 21-12, it also marked the first time in franchise history that the club moved nine games over .500.

AUGUST 17, 2006

Tamika Catchings named WNBA Defensive Player of the Year for a second straight season. She joined Tully Bevilaqua on the WNBA All-Defense First Team.

AUGUST 19, 2006

Tamika Whitmore posted one of the most memorable games in WNBA Playoff history by scoring a record 41 points in a Game 2 loss at Detroit. Whitmore had 16 points by halfitime, added 15 points in the third and 10 in the fourth quarter as the Fever fell short in a 98-83 decision to close the first round of the playoffs. With Tamika Catchings injured much of the second half, Whitmore was virtually unstoppable. She finished 15-of-25 shooting and was 10-of-10 at the foul line. She also added a team-high 10 rebounds.

JULY 15, 2007

Paced by starters Anna DeForge and Tamika Catchings and joined by Tammy Sutton-Brown, the Fever was represented by three players in the WNBA All-Star Game – the most in its history. DeForge's jumper with 39 seconds remaining iced the East's win. Catchings finished with 15 points and 11 rebounds.

JULY 18, 2007

Following a 75-74 home defeat of the Chicago Sky, the Fever moved to 16-4 overall and claimed the best 20-game record in the history of the Eastern Conference. The win capped a franchise-record six-game win streak and gave the Fever the best record in the WNBA. The Fever's afternoon crowd of 10,542 was its best daytime crowd in history.

AUGUST 23, 2007

Connecticut beat Indiana 93-88, at Connecticut, in what was the first triple overtime game in WNBA Playoffs history. Indiana was led by Anna DeForge's 31 points and Tamika Catchings' 20 rebounds. It was Catchings' first game since July 20.

AUGUST 27, 2007

In a decisive Game 3 of a first-round playoff series with Connecticut, Indiana staged the largest comeback in WNBA Playoffs history to advance to the Eastern Conference Finals. Trailling by 22 in the second quarter, the Fever rallied and sent the game into overtime. Tamika Catchings led the assault with 30 points, 13 rebounds and six assists.

AUGUST 31, 2007

A home crowd of 9,623 was the best in Fever playoff history, and a 75-65 win over the Detroit Shock gave the Fever its first-ever lead in a conference finals series.

DECEMBER 12, 2007

Lin Dunn named the fourth head coach in Fever history.

FFBRUARY 19, 2008

Fever GM Kelly Krauskopf announced a blockbuster trade with the Connecticut Sun that brought Indianapolis native, Purdue All-American and 2006 All-Star Game MVP Katie Douglas back to her hometown.

MAY 27, 2008

With Katie Douglas scoring 23 points in a nationally televised game on ESPN2, the Fever handed conference rival Connecticut its largest home defeat in history, 75-46, at Mohegan Sun Arena. It was Douglas' first game against her former team.

MAY 29, 2008

Katie Douglas scored 20 points in a fourth straight game to begin her Fever career, while leading Indiana to an 82-78 doubleovertime victory over Los Angeles. The teams combined for a league-record 27 blocked shots.

JUNE 15, 2008

After nine months of rehabilitation following a torn Achilles' tendon, Tamika Catchings made her 2008 debut during a home loss to San Antonio.

JUNE 24, 2008

Tamika Catchings became the first recipient of the Dawn Staley Leadership Award, recognizing the player who best exemplifies the characteristics of a leader in the community and reflects Staley's leadership, spirit, charitable efforts and love for the game.

JUNE 26, 2008

In what was the longest game in Fever history, Indiana fell 102-96 to the New York Liberty, in three overtimes at Madison Square Garden. Ebony Hoffman scored a career-high 26 points.

JULY 10, 2008

In anticipation of its outdoor game in New York, the Fever conducted an early evening outdoor practice with sunshine and 90-degree temperatures beating down upon the Fever's hardwood court, re-located to a parking lot one block south of Bankers Life Fieldhouse.

JULY 19, 2008

Indiana beat New York 71-55 in the Liberty Outdoor Classic, in what was the first regular season pro basketball game ever played outdoors. Under the lights and beneath a clear July sky at Arthur Ashe Stadium, Katie Douglas scored 20 points before 19,393 fans – the largest crowd ever to attend a Fever game.

JULY 27, 2008

Snapping a three-game road losing streak, Indiana outlasted defending WNBA champion Phoenix with an 88-84 win behind 25 points from Tamika Catchings.

AUGUST 23, 2008

Two Fever players captured medals in the 2008 Olympics in Beijing, China. Tamika Catchings captured a second Olympic gold medal as the United States beat Australia, 92-65. Tully Bevilaqua earned her first Olympic medal, a silver.

AUGUST 30, 2008

For the first time in Fever history, three players score 20 points in the same game. Tamika Catchings had 23 points. Katie Douglas and Tammy Sutton-Brown each scored 21. Indiana downed Atlanta. 87-72.

SEPTEMBER 2, 2008

Indiana all but secured its fourth straight playoff berth by overcoming a halftime deficit and downing the Washington Mystics, 79-68, at the Verizon Center. Tamika Catchings finished with a season-high 26 points.

SEPTEMBER 14, 2008

Indiana set a team scoring record during a 103-89 win over Phoenix to end the regular season. Three players finished with at least 20 points: Tammy Sutton-Brown had 26, followed by 24 from Katie Douglas and 20 from Ebony Hoffman.

SEPTEMBER 19. 2008

Capping a season in which she averaged 10.4 points and 7.8 rebounds, Ebony Hoffman was named the WNBA's Most Improved Player. Hoffman finished fourth in the WNBA in rebounding and second in 3-point field goal percentage.

SEPTEMBER 21, 2008

Behind 27 points and 10 rebounds from Tamika Catchings, Indiana beat Detroit 89-82 to gain a 1-1 tie in its Eastern Conference Semifinal series.

JUNE 26, 2009

Katie Douglas scored a franchise-record 26 points in one half to almost single-handedly bring the Fever back from a 17-point deficit at New York. Indiana forced overtime on a last-second jumper by Tamika Catchings, and won 82-81 for its fifth straight win.

JULY 15, 2009

In front of 10,050 Kids Day fans for what was its largest regular season crowd of the year, Indiana defeated Chicago for its 10th consecutive victory, 84-74.

JULY 17, 2009

Behind 25 points from Katie Douglas, Indiana beat Atlanta 84-79 to record its 11th consecutive win. The longest streak in Fever history, it was the seventh-longest in league history.

JULY 25, 2009

With Fever coach Lin Dunn and her staff patrolling the East sidelines, Tamika Catchings and Katie Douglas represented the Fever in the 2009 WNBA All-Star Game. The West defeated the East. 130-118.

JULY 28, 2009

Katie Douglas scored a franchise-record 34 points in an 85-81 win over the Washington Mystics, breaking the club's seven-year mark of 32 points. Douglas made 15 of 16 free throws, shot 9 of 19 from the floor and added nine rebounds in the performance.

JULY 30, 2009

Matching the Fever's previous scoring record with 32 points in a 94-85 win over Connecticut, Katie Douglas became the first Indiana player ever to record consecutive games of 30+ points. She broke the franchise scoring mark two nights earlier.

AUGUST 15, 2009

As a part of its season-long 10th anniversary celebration, the franchise announced an all-decade team as chosen by its fans. Named to the team were Tully Bevilaqua, Tamika Catchings, Anna DeForge, Katie Douglas, Ebony Hoffman, Tammy Sutton-Brown, Stephanie White, Tan White, Tamika Whitmore and Natalie Williams.

AUGUST 27, 2009

The Fever got 20 points and eight rebounds from Tamika Catchings as the Fever downed San Antonio 77-66 to set a single-season franchise record with its 12th consecutive home win.

SEPTEMBER 16, 2009

On the day the WNBA playoffs began, the Fever was saddened by the passing of co-owner Melvin Simon. To honor his memory, the Fever wore a black memory band across the shoulder of its jerseys through the remainder of the WNBA Playoffs.

SEPTEMBER 19, 2009

Tamika Catchings had 24 points and 16 rebounds as the Fever used overtime to beat the Washington Mystics, 91-74, and advance to the Eastern Conference Finals.

SEPTEMBER 26, 2009

In front of a capacity crowd courtesy of balcony seats purchased by Pacers president Larry Bird, the Fever beat the Shock 72-67 in Game 3 of the conference finals to claim its first Eastern Conference crown.

SEPTEMBER 29, 2009

In an historic Game 1 of WNBA Finals, Indiana fell 120-116 in overtime at Phoenix, in the highest-scoring game in WNBA history. Katie Douglas had four 3-pointers and 30 points to lead the Fever. Ebony Hoffman had 27 points and eight rebounds.

OCTOBER 1, 2009

Tamika Catchings' 19 points led five Fever players in doublefigures as Indiana beat Phoenix, 93-84, in Game 2 of the WNBA Finals. It was the first Finals victory in Fever history.

OCTOBER 4, 2009

Fever hosted its first WNBA Finals game in Indianapolis as Indiana took a 2-0 series lead in front of another sellout crowd at Bankers Life Fieldhouse. Indiana won Game 3 of the Finals, 86-85.

OCTOBER 7, 2009

In front of a third straight sellout crowd at Bankers Life Fieldhouse, Indiana lost Game 4 of Finals, falling 90-77 to the Mercury.

OCTOBER 9, 2009

In a deciding fifth game of the WNBA Finals, Tamika Catchings brought the Fever within a basket, 88-86, with 1:00 to play, but Phoenix scored eight free throws down the stretch to seal the outcome, 94-86. Tammy Sutton-Brown led Indiana with 22 points.

JUNE 6, 2010

Indiana coasted to its largest margin of victory in franchise history, blistering the Minnesota Lynx by 38 points, 89-51 at Target Center. Tamika Catchings had 27 points and 10 rebounds.

JULY 10, 2010

Scoring 47 out of a possible 60 points, Katie Douglas captured the 3-point shooting contest at the WNBA "Stars at the Sun" all-star showcase.

JULY 14, 2010

On Kids Day, Indiana welcomed its largest crowd of the season (10,076) and one of three crowds eclipsing the 10,000 mark as the Fever showed an attendance increase for the fourth straight year.

JULY 18, 2010

Tamika Catchings scored nine of her 22 points in overtime to lift the Fever to an 84-81 victory at New York. Katie Douglas had 21 points and Ebony Hoffman added 15 to help the Fever beat the Liberty for the seventh straight time and move into first place in the Eastern Conference. Indiana overcame a career-high 40 points by Cappie Pondexter. Catchings' tiebreaking 3-pointer gave the Fever the lead for good, 78-75 with 4 minutes left in the extra period.

AUGUST 6, 2010

Tamika Catchings scored 30 points during a 95-93 win over Atlanta, pulling the Fever percentage points ahead of the Dream for first place in the East. Catchings hit game-winning free throws with 3.5 seconds remaining. Earlier in the game, she became the first player in WNBA history to score 4,500 points, grab 2,000 rebounds and hand out 1,000 assists. In the same game, Douglas hit the 500th 3-point field goal of her career to become the WNBA's first player with 500 3FGs and 500 assists.

AUGUST 8, 2010

Tamika Catchings scored 24 points and grabbed 10 rebounds to lead the Fever past Phoenix 104-82, putting Indiana atop the Eastern Conference with two weeks left in the regular season.

AUGUST 11, 2010

Indiana won 82-76 at Los Angeles to sweep two games with the Sparks for just the second time in franchise history.

AUGUST 13, 2010

Indiana scored a franchise-record 110 points while beating Phoenix 110-90 and clinching a playoff spot for the sixth consecutive season.

AUGUST 29, 2010

After dropping Game 1 of the Eastern Conference Semifinals in New York, the Fever responded with a 75-67 win at Bankers Life Fieldhouse

SEPTEMBER 1, 2010

Katie Douglas scored 24 points and Tamika Catchings added 21, but it was not enough for the Fever to overcome Cappie Pondexter and the Liberty. Pondexter scored 30 points and New York outscored Indiana 8-2 down the stretch to claim a 77-74 Game 3 victory and a 2-1 outcome in the best-of-three playoff series.

OCTOBER 3, 2010

Tamika Catchings helped the United States to a gold medal victory at the FIBA World Championships conducted in the Czech Republic. Tully Bevilaqua earned a bronze medal with Australia.

JUNE 13, 2011

Katie Douglas was named the WNBA's Eastern Conference Player of the Week after opening the season with 21.0 points per game through the Fever's first three games. Douglas' week included a 27-point effort in a win over New York that included a team-record six 3-pointers.

JUNE 14, 2011

Katie Douglas became the first player in WNBA history to record 500 career 3-pointers and 500 career steals. In a win over Tulsa, Douglas recorded 22 points with six 3-pointers, and added a steal to reach the milestone.

JULY 9, 2011

Tamika Catchings passed Ticha Penicheiro to become the WNBA's career steals leader with six thefts in a win over the Washington Mystics. Catchings tied a league record with five steals in the fourth quarter.

JULY 23, 2011

As part of 2011 All-Star festivities in San Antonio, and in celebration of the WNBA's 15th season, Tamika Catchings was named as one of the league's Top 15 Players of All-Time.

AUGUST 13, 2011

Matching her own career scoring high, Tamika Catchings scored 32 points in a win over the New York Liberty. She made a Fever-record 17 free throws and became the sixth player in WNBA history to reach the 5,000-point plateau.

SEPTEMBER 7, 2011

Katie Douglas scored 21 points to lead four double-figure scorers in an 87-69 win over the Washington Mystics, as Indiana clinched the top seed in the WNBA Eastern Conference playoffs for the second time in franchise history.

SEPTEMBER 15, 2011

Erin Phillips' 14-foot jumper with 1.5 seconds remaining lifted Indiana to a 74-72 playoff victory over New York at Bankers Life Fieldhouse. Katie Douglas finished with a game-high 25 points as the Fever took a 1-0 lead in the Eastern Conference Semifinals.

SEPTEMBER 19, 2011

Katie Douglas scored 21 points and Tamika Catchings added 17 to help Indiana past New York, 72-62, to advance past the Liberty, 2-1, into the Eastern Conference Finals.

SEPTEMBER 22, 2011

A four-time Defensive Player of the Year and a top-five vote-getter in MVP balloting in 8 of 9 previous seasons, Tamika Catchings was named the WNBA's Most Valuable Player for the first time in her career. Catchings accepted the award from WNBA President Laurel Richie in a news conference at Bankers Life Fieldhouse.

SEPTEMBER 22, 2011

Tangela Smith knocked down a Fever playoff record five 3pointers while scoring a career high 25 points as Indiana beat Allanta 82-74 in Game 1 of the Eastern Conference Finals. The win drew the Fever within one victory of a second trip to the WNBA Finals.

Indiana's eight-year run of reaching the postseason is the second-longest in league history and the longest active streak in the East.

JUNE 21, 2012

The Fever celebrated the 40th anniversary of Title IX by welcoming the "Father of Title IX," former U.S. Senator Birch Bayh, and celebrity honoree Ann Meyers Drysdale, by unleashing a franchise-record 15 3-pointers as part of a 95-61 win over Connecticut. A WNBA-record eight different players made 3-pointers for the Fever.

JULY 7, 2012

Already the WNBA's all-time leader in free throws, Tamika Catchings used six FTs in an 88-86 overtime win over Chicago to become the first WNBA player to reach 1,500 in a career.

AUGUST 11, 2012

A tri-captain on the U.S. Olympic Women's Basketball Team, Tamika Catchings won her third Olympic gold medal as the USA defeated France, 86-50. Catchings started all eight games in the Olympic Tournament, averaging 6.1 points and 4.9 rebounds per game, and finishing second on the team with 13 steals.

AUGUST 23, 2012

Indiana trimmed a 13-point deficit to one before Briann January found Shavonte Zellous for a wide-open 3-pointer at the buzzer as the Fever won at Seattle, 68-66, for just the second time in history.

SEPTEMBER 1, 2012

Indiana won for the seventh time in eight games, beating Chicago 81-64 to clinch the club's eighth consecutive playoff berth. Briann January paced the Fever with 19 points and four assists as Indiana completed a 5-game sweep of the Sky in 2012.

SEPTEMBER 9, 2012

Katie Douglas scored a season-high 30 points during an 89-83 home win over Phoenix to become just the 10th player in league history to reach 5,000 career points.

SEPTEMBER 17, 2012

Indiana fell for the second time in three nights to defending champ Minnesota. The 86-79 loss to the Lynx in Minneapolis overshadowed a 19-point, 10-rebound double-double for Tamika Catchings which included three 3-pointers. Catchings joined teammate Katie Douglas as the only players in WNBA history to reach career milestones of 500 steals and 500 3-point field goals.

SEPTEMBER 19, 2012

In a 73-67 loss at Connecticut, Katie Douglas notched four 3-pointers to move past Tamika Catchings' club mark of 76 in a season, established in 2002. Douglas finished with 80, matching Becky Hammons for the league lead and joining Katie Smith and Diana Taurasi as the only players to reach 80 in a single year.

SEPTEMBER 28, 2012

Tamika Catchings was the recipient of an unprecedented fifth WNBA Defensive Player of the Year award. Joining her on the league's All-Defense Team was Briann January.

SEPTEMBER 30, 2012

Facing early elimination and watching its top scorers shoot just 2-14 before halftime, Indiana got 24 points and seven assists from Briann January to surprise Atlanta on the road, 103-88, in Game 2 of the Eastern Conference Semifinals. Tamika Catchings caught for 18 points in the fourth quarter to finish with 25 and Erlana Larkins, inserted into the starting lineup, finished with 16 points and seven rebounds.

OCTOBER 2, 2012

Katie Douglas scored a game-high 24 points while Erlana Larkins pulled down 20 rebounds to help Indiana to a 75-64 win over Atlanta and advance to the Eastern Conference Finals. Larkins' rebounding effort included a WNBA-record tying nine offensive rebounds. Her total was the second-best in WNBA Playoffs history, matching Tamika Catchings with an Indiana record.

OCTOBER 8, 2012

A frantic, last-second outlet pass from Tamika Catchings to Briann January resulted in a missed layup and buzzer-beating jump shot by Shavonte Zellous as Indiana once again staved off elimination, beating Connecticut 78-76 to force a decisive Game 3 in the East Finals. Katie Douglas finished with 24 points before a Bankers Life Fieldhouse playoff crowd of 9,225.



Spontaneous eruption by Fever fans and players was matched only by dejection on the Connecticut bench as an unlikely Catchings-to-January-to-Zellous game-winning scramble sent the 2012 East Finals to a decisive Game 3 in Connecticut. Zellous' buzzer-beating jumper broke a 76-76 tie just moments after the Sun missed an apparent game-winning free throw.

Indiana was 4-0 in elimination games in the 2012 playoffs, turning back Atlanta & Connecticut before ousting Minnesota in the Finals.

OCTOBER 11, 2012

The story of the game in the decisive game of the East Finals appeared to be the loss of Fever star Katie Douglas, who sustained a left ankle injury in the early moments of the first quarter. But the eventual story was the resilient Fever's sharpshooting in the absence of their top scorer in the playoffs. Indiana made 10-0f-16 3-point field goal attempts and ran past Connecticut on the road, 87-71, to advance to the WNBA Finals for the second time in four seasons.

OCTOBER 14, 2012

Facing the defending champs on the road, Indiana was a prohibitive underdog entering the WNBA Finals opener at Minnesota. Forty minutes later and on the strength of 20 points from Tamika Catchings and 15 rebounds by Erlana Larkins, the Fever beat the Lynx 76-70 to take a 1-0 lead in the WNBA Finals.

OCTOBER 19, 2012

As the WNBA Finals returned to Indianapolis, Pacers Sports & Entertainment and the Fever announced a marquee partnership with athletic retailer Finish Line. The Finish Line logo will appear on team jerseys beginning in the 2013 season.

OCTOBER 19, 2012

Before a sellout crowd of 18,165 at Bankers Life Fieldhouse, the Fever produced a 76-59 rout to take a 2-1 series lead over the

Lynx. Shavonte Zellous led the Fever assault with a career-high 30 points as Indiana thoroughly blasted Minnesota – at one point leading 70-33, the largest lead (37) by any team in Finals history.

OCTOBER 21, 2012

The elusive championship that had eluded the Fever franchise through its first 12 seasons had finally arrived in Indianapolis! Behind 25 points from Tamika Catchings and 13 rebounds from Erlana Larkins, Indiana turned back Minnesota, 87-78, to clinch the WNBA Finals series 3-1 and claim the first pro basketball title in Indianapolis since an ABA title by the Indiana Pacers in 1973. It was the first WNBA crown for every member of the Fever team and coaching staff. Catchings was named the Finals MVP.

OCTOBER 23, 2012

Indianapolis Mayor Greg Ballard declared the day as "Fever World Champions Day" as fans and Central Indiana residents were encouraged to join the Fever's championship celebration. After flocking through the streets of downtown Indianapolis, nearly 3,000 fans gathered in the Indiana University Health Entry Pavilion to honor the WNBA Champions.

OCTOBER 30, 2012

The Fever's chief executive since the club's founding in 1999, Kelly Krauskopf was promoted to President and General Manager.



The WNBA Champion Indiana Fever posed with fans during its Championship Celebration on Oct. 23, 2012. Lin Dunn paid a tribute to its fans, many of whom she proclaimed as the team's "founding fans," referring to longtime season ticket holders who joined the team on its day of honor. Mayor Greg Ballard proclaimed the day as "Fever World Champions Day" in the City of Indianapolis. FRONT ROW: Briann January, Katie Douglas, Erin Phillips, Shavonte Zenette Pohlen, Assistant Coach Stephanie White, Assistant Coach Mickie DeMoss. BACK ROW: Jessica Davenport, Karima Christmas, Tamika Catchings, Erlana Larkins, Tammy Sutton-Brown, Sasha Goodlett, COO/GM Kelly Krauskopf, Head Coach Lin Dunn.

MAY 25, 2013

The defending WNBA champion was honored as Grand Marshal of the 2013 IPL 500 Festival Parade, just hours after a seasonopening victory at San Antonio. Held on the eve of the Indianapolis 500 to celebrate the world's largest single-day sporting event, visitors from around the country lined the streets of Indianapolis for one of the nation's premier parades. The event was televised locally on WISH-TV and nationally on NBC Sports Network.

MAY 31, 2013

The defending champions welcomed a capacity crowd at Bankers Life Fieldhouse to open the 2013 home schedule and celebrate the 2012 crown. A WNBA championship banner was hung in the rafters while members of the team received championship rings. To commemorate the evening, every fan in attendance received a replica championship ring courtesy of Kroger.

JUNE 14, 2013

Hail to the Chief and the Champs! The Indiana Fever visited the White House to be honored by President Barack Obama for its 2012 WNBA championship.

JULY 9, 2013

Lin Dunn received a one-year contract extension through the 2014 season and current assistant coach Stephanie White was elevated to associate head coach beginning in 2014.

JULY 21, 2013

On her 34th birthday, Tamika Catchings overcame a bloodied nose to record the 84th double-double of her career at Washington. She scored 23 points with 10 rebounds, adding six assists and three steals. A day later she was named the Eastern Conference Player of the Week.

JULY 23, 2013

While Lin Dunn and her coaching staff directing the East All-Stars at Mohegan Sun Arena, Fever guard Shavonte Zellous made her

first All-Star appearance. The West beat the East, 102-98, in the first All-Star Game ever led by two female coaches.

JULY 23, 2013

The Women's Basketball Hall of Fame announced during All-Star Weekend that Fever coach Lin Dunn would head a cast of six inductees in the Hall's class of 2014.

SEPTEMBER 2, 2013

With double-doubles in three of four games between Aug. 24 to Sept. 6, Tamika Catchings was named the East's player of the week. The award represented the 20th player of the week award of her career, the most by any WNBA player in history.

SEPTEMBER 4, 2013

Erlana Larkins matched a franchise record by pulling down 17 rebounds in an overtime loss at Atlanta.

SEPTEMBER 7, 2013

Indiana locked up its ninth consecutive playoff berth with a 69-60 win over the Connecticut Sun at Bankers Life Fieldhouse.

SEPTEMBER 20, 2013

Indiana placed five scorers in double figures, including 20 points from Shavonte Zellous as the Fever dismantled playoff favorite Chicago in Game 1 of the East Semifinals, 85-72, at Chicago.

SEPTEMBER 22, 2013

With Shavonte Zellous receiving the league's Most Improved Player Award in a pregame announcement, Indiana completed an opening round sweep of the Chicago Sky, 79-57 in Game 2 of the East Semis. Zellous finished with 10 points and Tamika Catchings and Erlana Larkins each contributed double-doubles as the Fever upset the East's top seed by a 35-point margin over two games.



President Barack Obama welcomed the 2012 WNBA champions to the White House on Friday, June 14, 2013.

The 2013 Fever was just the fourth team in WNBA history to reach the playoffs after enduring a losing streak of at least 7 games.

DRAFT HISTORY

2000 WNBA Expansion Draft

December 15, 1999

First Round

Gordana Grubin, from Los Angeles, 1st overall

Second Round

Sandy Brondello, from Detroit, 8th overall (1)

Third Round

Nyree Roberts, from Washington, 9th overall (2)

Fourth Round

Kara Wolters, from Houston, 16th overall Fifth Round

Rita Williams, from Washington, 17th overall

Sixth Round

Chantel Tremitiere, from Utah, 24th overall

2000 WNBA Draft

April 25, 2000

Second Round

Jurgita Streimikyte, Lithuania, 26th overall

Third Round

Usha Gilmore, Rutgers, 42nd overall

Fourth Round

Latina Davis, Tennessee, 50th overall (3) Renee Robinson, Virginia, 58th overall (3)

2001 WNBA Draft

April 20, 2001

First Round

Tamika Catchings, Tennessee, 3rd overall Kelly Schumacher, Connecticut, 14th overall

Second Round

Niele Ivev. Notre Dame, 19th overall Third Round

Marlena Williams, Missouri, 35th overall

Fourth Round

April Brown, Louisiana State, 51st overall

2002 WNBA Draft

April 19, 2002

First Round

Tawana McDonald, Georgia, 13th overall

Second Round

Zuzi Klimesova, Vanderbilt, 17th overall

Third Round

Kelly Komara, Purdue, 34th overall

Fourth Round

LaKeisha Taylor, Arizona, 49th overall Jillian Danker, Vanderbilt, 52nd overall

2003 WNBA Dispersal Draft

April 24, 2003

First Round

Sylvia Crawley, Portland, 7th overall (4)

2003 WNBA Draft

April 25, 2003

First Round

Gwen Jackson, Tennessee, 6th overall (4)

Second Round

DeTrina White. Louisiana State. 20th overall

Third Round

Ashley McElhiney, Vanderbilt, 35th overall

2004 WNBA Dispersal Draft

January 6, 2004

First Round

Deanna Jackson, Cleveland, 5th overall

2004 WNBA Draft

April 17, 2004

First Round

Ebony Hoffman, USC, 9th overall

Third Round

leva Kublina, Virginia Tech, 31st overall

2005 WNBA Draft

April 16, 2005

First Round

Tan White, Mississippi State, 2nd overall Second Round

Yolanda Paige, West Virginia, 16th overall

Third Round

Ashley Earley, Vanderbilt, 29th overall

2006 WNBA Draft

April 5, 2006

First Round

La'Tangela Atkinson, North Carolina, 9th overall

Second Round

Kasha Terry, Georgia Tech, 26th overall

Third Round

Jessica Foley, Duke, 38th overall Marina Kuzina, Russia, 40th overall

2007 WNBA DRAFT

APRIL 4, 2007

First Round

Alison Bales, Duke, 9th overall

Second Round

Lyndsey Medders, Iowa State, 22nd overall

Third Round

Ashley Key, NC State, 35th overall

2008 WNBA DRAFT

APRIL 9, 2008

Second Round

Khadijah Whittington, NC State, 26th overall

2009 WNBA DRAFT APRIL 9, 2009

First Round

Briann January, Arizona State, 6th overall Second Round

Christina Wirth, Vanderbilt, 19th overall

Third Round

Danielle Campbell, Purdue, 32nd overall

2010 WNBA DRAFT

APRIL 8, 2010

First Round

Jené Morris, San Diego State, 11th overall

Second Round

Armelie Lumanu, Mississippi State, 23rd overall

Third Round

Joy Cheek, Duke, 35th overall

2011 WNBA DRAFT

APRIL 11, 2011

First Round

Jeanette Pohlen, Stanford, 9th overall

Third Round

Jori Davis, Indiana, 33rd overall

FeverBasketball.com

2012 WNBA DRAFT

APRIL 16, 2012

First Round

Sasha Goodlett, Georgia Tech, 11th overall

Third Round

Courtney Hurt, Virginia Commonwealth, 34th overall

DRAFT HISTORY

2013 WNBA DRAFT

APRII 11, 2013

First Round

Layshia Clarendon, California, 9th overall

Second Round

Jasmine Hassell, Georgia, 21st overall

Third Round

Jennifer George, Florida, 33rd overall

2014 WNBA DRAFT

APRIL 14, 2010

First Round

Natasha Howard, Florida State, 5th overall Natalie Achonwa, Notre Dame, 9th overall

Third Round

Haiden Palmer, Gonzaga, 29th overall

Draft Transactions

- (1) Acquired Stephanie White from Miami, in exchange for Sandy Brondello and a 2000 first-round draft pick, following the 2000 Expansion Draft.
- (2) Acquired Monica Maxwell from Washington, in exchange for selecting Nyree Roberts and a 2000 fourth-round draft pick, following the 2000 Expansion Draft.
- (3) Acquired Latavia Coleman from Houston, in exchange for Latina Davis and Renee Robinson, following the 2000 Draft.
- (4) Acquired Natalie Williams and Coretta Brown from San Antonio, in exchange for Sylvia Crawley and Gwen Jackson, following the 2003 Dispersal Draft and the 2003 Draft.

Draft Selections by Schools

Arizona-1

Arizona State-1

California-1

Connecticut-1

Duke-3

Florida-1

Florida State-1

Georgia-2

Georgia Tech-2

Gonzaga-1

Indiana-1

Indiana-1 Iowa State-1

Louisiana State-2

Mississippi State-2

Missouri-1

North Carolina-1

NC State-2 Notre Dame-2

Purdue-2

Rutgers-1

San Diego State-1

Stanford-1

Tennessee-3 USC-1

Vanderbilt-5

Virginia-1

Virginia Commonwealth-1

Virginia Tech-1

West Virginia-1



The Indiana Fever chose a pair of ACC post players with the fifth and ninth overall selections in the 2014 WNBA Draft presented by State Farm, grabbing Natasha Howard (left) from Florida State and Natalie Achonwa (right) from Notre Dame with first-round selections. Indiana picked Gonzaga guard Haiden Palmer with the 29th overall selection to complete its draft. An honorable mention All-American by the Associated Press and WBCA, Howard was a first-team All-ACC selection while leading Florida State to an NCAA second-round appearance. She possesses a nearly 7-foot wingspan and was regarded as perhaps the most athletic post player in the draft. Achonwa, meanwhile, was a second-team AP All-American and onther first-team All-ACC selection. A versatile scorer and rebounder, she tore her left ACL in an NCAA regional final game with Baylor on March 31 and will not play in the 2014 WNBA season. Indiana's first-round duo represents the first time the Fever has selected twice in the first round of the draft since picking Tamika Catchings and Kelly Schumacher in 2001. Catchings, too, entered the draft following a torn ACL in her senior season and was forced to sit out the ensuing summer. The Fever's No. 5 selection of Howard was Indiana's highest draft pick since 2005, with Indiana's nine straight years of playoff appearances resulting in lower annual draft position.

Indiana's 2014 draft represented the first time since 2001 that the Fever owned two first-round selections.

2012 FINAL STATISTICS REGULAR SEASON (22-12)

				FIE	LD GC	ALS	3-I	POINT	FG	FR	EE THI	ROWS	RE	BOUN	IDS								
PLAYER	G	GS	MIN	FG	FGA	PCT	FG	FGA	PCT	FT	FTA	PCT	OFF	DEF	TOT	AST	PF	DQ	STL	TO	BLK	PTS	AVG
Catchings	34	34	1036	200	463	.432	50	132	.379	140	162	.864	62	196	258	107	84	0	70	59	29	590	17.4
Douglas	32	32	990	184	445	.413	80	189	.423	81	96	.844	33	88	121	71	55	0	48	53	10	529	16.5
January	31	26	879	99	245	.404	46	107	.430	76	87	.874	13	42	55	122	78	1	36	76	4	320	10.3
Zellous	31	31	692	79	214	.369	19	55	.345	57	74	.770	27	57	84	54	71	0	23	43	15	234	7.5
Davenport	34	2	514	84	179	.469	1	3	.333	60	81	.741	35	80	115	22	62	0	23	51	26	229	6.7
Phillips	29	8	620	62	159	.390	28	64	.438	25	29	.862	24	56	80	63	49	0	22	35	3	177	6.1
Pohlen	34	3	574	55	128	.430	32	76	.421	7	10	.700	13	44	57	38	39	0	20	31	10	149	4.4
Larkins	34	2	526	55	108	.509	0	0	.000	31	36	.861	70	78	148	36	62	0	34	34	5	141	4.1
Sutton-Brown	33	32	541	49	116	.422	0	0	.000	32	40	.800	28	65	93	24	39	0	24	22	27	130	3.9
Christmas	16	0	174	16	51	.314	7	22	.318	7	14	.500	13	23	36	13	11	0	13	8	4	46	2.9
Hodges	12	0	107	14	44	.318	7	27	.259	3	6	.500	2	5	7	7	3	0	3	4	6	38	3.2
Goodlett	26	0	197	33	74	.446	0	0	.000	14	20	.700	18	23	41	6	17	0	8	9	7	80	3.1
FEVER	34 -		6850	930	2226	.418	270	675	.400	533	655	.814	338	757	1095	563	570	1	324	464	146	2663	78.3
OPPONENTS	34 -		6850	925	2154	.429	178	537	.331	431	576	.748	356	813	1169	485	644	4	242	592	168	2459	72.3

PLAYOFFS (7-3)

				FIE	ELD GO	DALS	3-1	POINT	FG	FR	EE TH	ROWS	RE	BOUN	DS								
PLAYER	G	GS	MIN	FG	FGA	PCT	FG	FGA	PCT	FT	FTA	PCT	OFF	DEF	TOT	AST	PF	DQ	STL	TO	BLK	PTS	AVG
Catchings	10	10	354	56	149	.376	17	52	.327	61	68	.897	18	67	85	31	29	0	23	27	18	190	19.0
Douglas	7	6	172	35	77	.455	11	31	.355	12	16	.750	4	10	14	9	7	0	7	11	0	93	13.3
January	10	10	341	46	108	.426	5	22	.227	18	20	.900	6	17	23	38	32	1	16	30	3	115	11.5
Zellous	10	5	279	37	93	.398	8	30	.267	24	28	.857	10	19	29	17	27	0	9	17	8	106	10.6
Phillips	10	9	301	38	80	.475	15	29	.517	10	14	.714	10	12	22	16	26	0	6	10	1	101	10.1
Larkins	10	9	320	39	72	.542	0	0	.000	21	27	.778	49	60	109	12	23	0	7	18	8	99	9.9
Davenport	7	0	71	13	27	.481	0	0	.000	1	1	1.000	6	10	16	5	8	0	1	10	5	27	3.9
Sutton-Brown	7	1	60	8	14	.571	0	1	.000	8	18	.444	4	10	14	3	7	0	2	3	1	24	3.4
Pohlen	6	0	69	7	9	.778	5	5	1.000	0	0	.000	0	4	4	2	5	0	3	5	0	19	3.2
Christmas	3	0	32	2	8	.250	1	6	.167	4	4	1.000	3	5	8	1	5	0	1	2	1	9	3.0
Goodlett	1	0	0	0	0	.000	0	0	.000	0	0	.000	0	0	0	0	1	0	0	0	0	0	0.0
TEAM	10	-	2000	281	637	.441	62	176	.352	159	196	.811	110	214	324	134	170	1	75	146	45	783	78.3
OPPONENTS	10		2000	283	683	414	50	147	340	124	150	827	125	200	325	137	192	2	79	143	50	740	74 0

2012 DAY-BY-DAY RESULTS

MAY						SEPTEM	BER			
19	ATLANTA	W	92-84		9,403	1	CHICAGO	W	81- 64	9,307
25	at Chicago	W	83-72		6,198	5	at Atlanta	L	64- 71	4,112
27	at Atlanta	W	78- 62		7,282	7	at San Antonio	W	82- 78	8,097
JUNE						9	PHOENIX	W	89-83	7,971
2	NEW YORK	W	91-68		8,006	12	SEATTLE	W	72- 48	6,337
3	at New York	L	72-87		4,905	14	MINNESOTA	L	64- 66	8,819
8	CONNECTICUT	L	81-89		6,041	17	at Minnesota	L	79-86	9,523
15	at Washington	L	66- 67		8,050	19	at Connecticut	L	67- 73	5,811
16	CHICAGO	W	84- 70		6,098	21	at Washington	W	66-53	7,702
19	at Connecticut	L	85-88	OT	6,503	23	TULSA	W	91-58	9,225
21	CONNECTICUT	W	95- 61		6,326	Eastern (Conference Semifinals			
23	at Tulsa	W	73- 70		4,209	28	ATLANTA	L	66- 75	7,776
26	at Atlanta	L	58- 70		8,388	30	at Atlanta	W	103-88	6,890
27	at Chicago	W	81- 72		6,312	OCTOBE	R			
JULY						2	ATLANTA	W	75- 64	6,840
5	SAN ANTONIO	L	72-88		6,088	Eastern (Conference Finals			
7	CHICAGO	W	88-86	OT	6,155	5	at Connecticut	L	64- 76	7,599
10	NEW YORK	W	84-82		9,216	8	CONNECTICUT	W	78- 76	9,225
12	LOS ANGELES	L	74-77		7,244	11	at Connecticut	W	87- 71	6,516
AUGUST						WNBA Fi	nals			
16	WASHINGTON	W	84-66		6,834	14	at Minnesota	W	76- 70	14,322
18	ATLANTA	W	86- 72		9,302	17	at Minnesota	L	71-83	13,478
21	at Los Angeles	L	69- 79		8,402	19	MINNESOTA	W	76- 59	18,165
23	at Seattle	W	68- 66		5,819	21	MINNESOTA	W	87- 78	15,213
25	at Phoenix	W	85- 72		9,079					
28	WASHINGTON	W	83- 68		6,525					
30	at New York	W	76- 63		5,315					

Indiana's 2012 championship was the first pro basketball title in Indianapolis since the ABA Pacers in 1973.

2011 FINAL STATISTICS REGULAR SEASON (21-13)

	FIELD GOALS 3-POINT FG FREE T														DS								
PLAYER	G	GS	MIN	FG	FGA	PCT	FG	FGA	PCT	FT	FTA	PCT	OFF	DEF	TOT	AST	PF	DQ	STL	TO	BLK	PTS	AVG
Catchings	33	33	1040	168	384	.438	32	92	.348	143	162	.883	63	170	233	115	69	0	67	73	30	511	15.5
Douglas	32	32	940	166	357	.465	66	150	.440	47	70	.671	31	95	126	91	48	0	41	65	8	445	13.9
Davenport	34	8	717	145	274	.529	0	3	.000	73	104	.702	50	113	163	17	77	1	27	55	45	363	10.7
Phillips	31	22	689	91	197	.462	26	61	.426	60	72	.833	16	72	88	74	52	0	30	45	0	268	8.6
January	10	10	286	25	70	.357	7	22	.318	29	35	.829	5	9	14	50	33	0	15	33	0	86	8.6
Smith	33	32	711	88	237	.371	32	94	.340	30	34	.882	27	75	102	49	80	2	22	42	16	238	7.2
Sutton-Brown	34	26	645	68	139	.489	0	3	.000	52	70	.743	41	65	106	19	65	0	36	33	41	188	5.5
Zellous	33	2	463	57	130	.438	9	34	.265	58	74	.784	21	59	80	45	74	1	12	32	15	181	5.5
Pohlen	34	2	539	48	102	.471	29	62	.468	13	15	.867	10	37	47	33	32	0	13	21	4	138	4.1
Bobbitt	31	3	439	41	115	.357	17	44	.386	23	30	.767	12	29	41	54	33	0	30	37	0	122	3.9
Ely	33	0	355	39	109	.358	5	24	.208	20	29	.690	19	54	73	9	46	0	6	25	6	103	3.1
FÉVER	34	-	6825	936	2114	.443	223	589	.379	548	695	.788	295	778	1073	556	609	4	299	502	165	2643	77.7
OPPONENTS	34		6825	925	2182	424	179	534	335	481	655	734	359	776	1135	537	647	1	269	542	134	2510	73.8

PLAYOFFS (3-3)

				FIE	ELD GO	DALS	3-1	POINT	FG	FR	EE TH	ROWS	RE	BOUN	DS								
PLAYER	G	GS	MIN	FG	FGA	PCT	FG	FGA	PCT	FT	FTA	PCT	OFF	DEF	TOT	AST	PF	DQ	STL	TO	BLK	PTS	AVG
Douglas	6	6	201	40	94	.426	17	39	.436	21	25	.840	12	18	30	16	11	0	5	13	1	118	19.7
Catchings	6	5	190	19	57	.333	4	15	.267	18	23	.783	19	31	50	14	17	0	13	15	3	60	10.0
Smith	6	6	165	22	54	.407	9	22	.409	4	4	1.000	9	23	32	10	19	0	5	13	6	57	9.5
Sutton-Brown	6	6	172	19	41	.463	0	0		19	22	.864	17	24	41	8	15	0	5	16	11	57	9.5
Zellous	5	1	96	15	35	.429	4	10	.400	9	15	.600	3	10	13	7	14	0	2	6	3	43	8.6
Davenport	6	0	99	20	36	.556	0	0		6	7	.857	9	14	23	0	14	0	3	10	1	46	7.7
Phillips	6	6	160	15	40	.375	0	8	.000	9	11	.818	1	13	14	18	9	0	9	17	1	39	6.5
Ely	3	0	13	3	7	.429	1	1	1.000	0	0		1	0	1	1	0	0	2	1	0	7	2.3
Pohlen	5	0	35	4	8	.500	2	4	.500	0	0		2	2	4	3	5	0	1	1	0	10	2.0
Bobbitt	6	0	69	3	16	.188	0	5	.000	1	2	.500	0	4	4	12	8	0	3	6	1	7	1.2
TEAM	6	-	1200	160	388	.412	37	104	.356	87	109	.798	73	139	212	89	112	0	48	104	27	444	74.0
OPPONENTS	6	-	1200	180	400	.450	32	83	.386	80	116	.690	65	146	211	99	105	1	60	85	30	472	78.7

6,991 6,199 8,514 8,015 11,521 7,608 8,508 7,368 8,253 8,052 9,036

2011 DAY-BY-DAY RESULTS

JUNE					SEPTEMB	ER		
4	CHICAGO	W	65- 57	8,024	2	at Connecticut	L	55-83
10	NEW YORK	L	80-81	7,703	4	at Chicago	W	88-80
11	at New York	W	86-80	7,835	7	WASHINGTON	W	87- 69
14	TULSA	W	82-74	6,024	9	at New York	L	75-83
17	at Seattle	L	54-68	8,178	11	ATLANTA	L	88- 93
19	at Phoenix	L	89- 93 C			onference Semifinals		
21	at Washington	W	89-80	7,980	15	NEW YORK	W	74- 72
25	CONNECTICUT	W	75- 70	7,100	17	at New York	L	72-87
26	at Minnesota	W	78- 75	7,117	19	NEW YORK	W	72- 62
28	PHOENIX	W	91-86	6,625	Eastern Co	onference Finals		
JULY					22	ATLANTA	W	82- 74
5	SEATTLE	W	78- 61	6,525	25	at Atlanta	L	77- 94
9	WASHINGTON	W	68- 57	7,056	27	ATLANTA	L	67- 83
13	CONNECTICUT	W	90- 78	9,045				
15	MINNESOTA	L	70-80	7,538				
17	at Connecticut	L	71- 76	7,075				
19	at Atlanta	L	74-84	7,645				
21	CHICAGO	W	77- 63	8,050				
28	at Connecticut	W	69- 58	6,329				
29	at Washington	W	61-59	11,587				
31	LOS ANGELES	W	98- 63	9,256				
AUGUST								
5	at Tulsa	W	85- 65	5,013				
7	at Chicago	L	69-88	5,794				
9	SAN ANTONIO	W	81- 68	7,520				
13	NEW YORK	W	82- 71	9,237				
16	at San Antonio	W	65- 63	6,358				
18	at Los Angeles	L	70- 75	8,102				
21	WASHINGTON	W	83- 51	7,935				
27	ATLANTA	L	80-86	9,242				
30	at Atlanta	L	90- 92	6,467				

The 2011 season featured Indiana's fourth trip to the Eastern Conference Finals since 2005.

2010 FINAL STATISTICS REGULAR SEASON (21-13)

	REE TI	HROWS	S RE	BOUN	IDS																		
PLAYER	G	GS	MIN	FG	FGA	PCT	FG	FGA	PCT	FT	FTA	PCT	OFF	DEF	TOT	AST	PF	DQ	STL	TO	BLK	PTS	AVG
Catchings	34	34	1068	207	428	.484	47	105	.448	157	185	.849	57	185	242	135	93	3	77	93	30	618	18.2
Douglas	34	34	1014	170	379	.449	68	174	.391	59	71	.831	26	91	117	111	55	0	46	67	13	467	13.7
Sutton-Brown	34	34	875	103	229	.450	0	1	.000	70	99	.707	69	105	174	29	90	0	33	55	55	276	8.1
Hoffman	34	33	815	106	267	.397	26	82	.317	34	40	.850	44	100	144	43	91	1	40	53	13	272	8.0
January	30	7	657	65	175	.371	21	59	.356	71	86	.826	20	39	59	94	75	0	37	68	4	222	7.4
Davenport	33	0	469	96	168	.571	1	7	.143	50	69	.725	27	66	93	15	65	0	14	40	27	243	7.4
Zellous	27	0	418	47	130	.362	7	25	.280	59	79	.747	14	42	56	35	55	0	12	33	16	160	5.9
Murphy	15	1	221	28	80	.350	5	19	.263	16	28	.571	20	41	61	23	20	0	8	18	2	77	5.1
Bevilagua	34	27	659	46	120	.383	26	77	.338	14	24	.583	18	55	73	54	64	0	48	40	4	132	3.9
Moore	33	0	431	38	89	.427	0	1	.000	25	30	.833	29	40	69	14	60	0	6	30	4	101	3.1
Morris	25	0	196	28	66	.424	14	38	.368	2	3	.667	3	11	14	12	28	0	8	17	2	72	2.9
Cheek	7	0	34	5	12	.417	1	3	.333	4	4	1.000	0	3	3	1	7	0	0	5	0	15	2.1
Quigley	3	0	18	2	4	.500	0	0	.000	2	2	1.000	0	1	1	1	2	0	2	3	1	6	2.0
FEVER	34	-	6875	941	2147	.438	216	591	.365	563	720	.782	327	779	1106	567	705	4	331	551	171	2661	78.3
ODDONENTS	3/	_	6975	995	2120	116	101	5/17	221	567	716	702	330	793	1122	107	697	2	282	603	120	2510	7/11

PLAYOFFS (1-2)

					FIELD	GOALS	S 3	-POIN	TFG	F	REE TH	HROWS	S RE	BOUN	IDS								
PLAYER	G	GS	MIN	FG	FGA	PCT	FG	FGA	PCT	FT	FTA	PCT	OFF	DEF	TOT	AST	PF	DQ	STL	TO	BLK	PTS	AVG
Catchings	3	3	107	19	46	.413	5	14	.357	13	16	.813	5	21	26	9	7	0	9	3	2	56	18.7
Douglas	3	3	95	11	24	.458	3	9	.333	10	12	.833	3	6	9	10	8	0	4	3	1	35	11.7
Hoffman	3	3	89	12	36	.333	2	6	.333	7	8	.875	5	9	14	4	10	0	3	3	3	33	11.0
Sutton-Brown	3	3	90	10	21	.476	0	0	.000	9	11	.818	5	8	13	1	7	0	4	8	2	29	9.7
Davenport	3	0	46	9	17	.529	0	0	.000	3	3	1.000	6	10	16	0	5	0	2	4	4	21	7.0
January	3	0	59	5	16	.313	1	5	.200	9	10	.900	1	3	4	6	6	0	1	8	0	20	6.7
Bevilaqua	3	3	66	6	14	.429	4	9	.444	0	0	.000	0	2	2	4	5	0	2	5	0	16	5.3
Zellous	3	0	31	3	5	.600	0	1	.000	6	7	.857	1	1	2	2	3	0	0	2	1	12	4.0
Moore	3	0	16	0	1	.000	0	0	.000	0	0	.000	1	1	2	1	3	0	1	0	1	0	0.0
Morris	1	0	2	0	0	.000	0	0	.000	0	0	.000	0	0	0	0	0	0	0	0	0	0	0.0
TEAM	3	-	600	75	180	.417	15	44	.341	57	67	.851	27	61	88	37	54	0	26	38	14	222	74.0
OPPONENTS	3	-	600	88	201	.438	17	47	.362	36	43	.837	36	66	102	44	58	0	16	45	8	229	76.3

2010 DAY-BY-DAY RESULTS

MAY							AUGUST	
15		WASHINGTON	L	65-72		9,752	1 at Atlanta L 74-90	6,270
16	at	Atlanta	L	62-66		7,337	3 NEW YORK L 72-82	7,540
22	at	Chicago	W	92-86	OT	6,477	6 ATLANTA W 95-93	9,214
23		CHICAGO	W	69- 61		7,665	8 at Phoenix W 104-82	10,995
29	at	Tulsa	L	74- 79		4,005	10 at Los Angeles W 82-76	10,586
JUNE							13 PHOEŇIX W 110-90	10,002
3		SAN ANTONIO	W	79- 57		7,574	15 at Connecticut W 79-66	7,915
5		NEW YORK	W	78- 73		8,090	17 at New York L 57-78	8,953
6	at	Minnesota	W	89- 51		6,444	20 at San Antonio L 61-75	10,807
11	at	Connecticut	L	77-86		7,603	22 MINNESOTA L 79-83 OT	10,015
13		CONNECTICUT	W	77- 67		7,302	Eastern Conference Semifinals	
17		SEATTLE	W	72-65		7,520	26 at New York L 73-85	14,624
19		ATLANTA	W	94- 91		8,187	29 NEW YORK W 75- 67	7,535
25	at	Seattle	L	81-85		9,083	SEPTEMBER	
27	at	Chicago	W	70- 64		4,051	1 at New York L 74-77	16,682
29	at	Washington	L	65- 68		8,464		
JULY								
6	at	Chicago	W	58- 51		3,732		
8		TULSA	W	100-72		7,077		
14		CONNECTICUT	L	68- 77		10,076		
16		ATLANTA	W	89- 70		7,532		
18	at	New York	W	84- 81	OT	9,508		
22		LOS ANGELES	W	76- 57		7,898		
24	at	Washington	W	78- 73		9,786		
27		CHICAGO	W	78- 74		6,853		
30		WASHINGTON	L	73- 77		8,207		

2009 FINAL STATISTICS REGULAR SEASON (22-12)

					FIELD	GOAL:	S	3-POII	NT FG	FF	REE T	HROWS	S RE	BOUN	DS								
PLAYER	G		GS	MIN	FG	FGA F	PCT	FG	FGA P	CT F	[F	TA PC	T OF	F DE	F T01	AST	PF	DQ	STL	TO	BLK	PTS	AVG
Douglas	31	31	1003	188	459	.410	66	189	.349	105	122	.861	24	96	120	85	45	0	56	75	7	547	17.6
Catchings	34	34	1084	157	407	.386	40	122	.328	158	181	.873	86	159	245	107	92	0	99	88	18	512	15.1
Hoffman	34	34	1005	122	313	.390	25	72	.347	69	77	.896	56	143	199	52	106	3	57	82	12	338	9.9
Sutton-Brown	27	25	680	95	204	.466	0	0		76	102	.745	44	114	158	23	76	2	15	49	40	266	9.9
January	33	4	683	64	192	.333	25	87	.287	74	87	.851	23	40	63	77	78	1	36	57	3	227	6.9
Griffith	3	0	41	6	12	.500	0	0		7	9	.778	4	3	7	0	6	0	0	3	2	19	6.3
Bevilaqua	34	32	861	68	181	.376	37	107	.346	36	54	.667	12	67	79	97	76	0	62	48	8	209	6.1
Moore	31	9	613	57	121	.471	0	1	.000	34	46	.739	40	56	96	14	85	0	19	32	6	148	4.8
Murphy	24	0	186	34	89	.382	11	32	.344	21	26	.808	23	19	42	10	30	0	6	9	2	100	4.2
Dixon	32	1	424	55	134	.410	4	10	.400	18	21	.857	10	41	51	37	45	0	12	27	3	132	4.1
Whittington	3	0	25	6	10	.600	0	0		0	0		2	3	5	2	2	0	0	0	0	12	4.0
Davenport	26	0	181	29	55	.527	0	0		14	20	.700	15	25	40	6	38	0	7	21	14	72	2.8
Wirth	21	0	121	8	29	.276	5	14	.357	1	1	1.000	3	12	15	13	12	0	3	3	1	22	1.0
White	2	0	18	1	6	.167	0	3	.000	0	0		0	2	2	4	1	0	1	0	1	2	1.0
FEVER	34		6925	890	2212	.402	213	637	.334	613	746	.822	342	780	1122	527	692	6	373	531	117	2606	76.6
OPPONENTS	34		6925	909	2118	.429	154	483	.319	529	692	.764	318	849	1167	498	700	8	271	638	116	2501	73.6

PLAYOFFS (6-4)

	FIELD GOALS 3-POINT F									F	ree ti	HROW:	S RE	BOUN	IDS								
PLAYER	G	GS	MIN	FG	FGA	PCT	FG	FGA	PCT	FT	FTA	PCT	OFF	DEF	TOT	AST	PF	DQ	STL	TO	BLK	PTS	AVG
Catchings	10	10	357	56	122	.459	9	36	.250	51	60	.850	24	80	104	54	34	1	33	34	14	172	17.2
Douglas	10	10	361	51	141	.362	18	58	.310	35	43	.814	14	21	35	40	14	0	14	19	6	155	15.5
Sutton-Brown	10	10	311	56	106	.528	0	0		31	45	.689	15	41	56	5	30	0	9	30	14	143	14.3
Hoffman	10	10	295	47	85	.553	6	15	.400	19	22	.864	11	37	48	8	38	0	11	18	5	119	11.9
January	10	0	228	30	78	.385	12	29	.414	34	40	.850	7	17	24	30	23	0	4	13	0	106	10.6
Bevilaqua	10	10	224	18	53	.340	10	32	.313	7	10	.700	5	18	23	20	25	0	12	11	1	53	5.3
Davenport	9	0	55	14	25	.560	0	0		9	11	.818	1	10	11	3	9	0	2	3	8	37	4.1
Moore	10	0	120	8	24	.333	0	0		6	8	.750	9	8	17	3	24	1	5	3	2	22	2.2
Dixon	10	0	62	9	26	.346	0	2	.000	3	5	.600	2	5	7	2	5	0	1	5	0	21	2.1
Wirth	5	0	27	3	7	.429	0	2	.000	0	0		0	3	3	2	4	0	0	2	0	6	1.2
Murphy	4	0	9	0	5	.000	0	2	.000	0	0		1	1	2	1	2	0	0	0	0	0	0.0
TEAM	10		2050	292	672	.435	55	176	.313	195	244	.799	89	241	330	168	208	2	91	150	50	834	83.4
OPPONENTS	10		2050	301	688	.438	65	174	.374	173	210	.824	110	238	348	144	222	3	71	161	49	840	84.0

2009 DAY-BY-DAY RESULTS

JUNE						
6	at	Atlanta	L	86-87	20T	8,709
7		MINNESOTA	L	74- 96		9,234
9		SEATTLE	W	73-66		7,253
12		LOS ANGELES	W	73-61		9,320
19	at	Detroit	W	66-54		7,725
21		DETROIT	W	82-70		7,610
26	at	New York	W	82-81	OT	9,304
27		NEW YORK	W	63-54		8,481
JULY						
2		CONNECTICUT	W	67-53		6,468
5		ATLANTA	W	78- 74		7,024
10	at	Chicago	W	83- 54		4,021
15		CHICÁGO	W	84- 74		10,050
17		ATLANTA	W	84- 79		7,975
19	at	Connecticut	L	61- 67		6,517
21	at	Washington	W	82- 70		9,798
23	at	San Antonio	L	65-84		9,985
28		WASHINGTON	W	85- 81		5,904
30		CONNECTICUT	W	94- 85	OT	6,538
AUGUST						
2	at	Washington	W	87- 79		11,595
5		CHICAGO	W	76- 67		6,581
8	at	Phoenix	W	90-83		9,867
10	at	Los Angeles	L	63- 75		8,263
13	at	Minnesota	W	91-81		7,156
15		DETROIT	W	82- 59		9,963
20	at	Sacramento	L	62- 67		6,290
22	at	Seattle	L	60- 74		8,273
27		SAN ANTONIO	W	77- 66		6,836
29		SACRAMENTO	L	78- 79		8,579

	_				
SEPTEMBE	ĸ				
2		PHOENIX	L	90-106	7,446
4	at	Detroit	L	63-70 OT	7,230
6		WASHINGTON	W	72- 61	9,702
8	at	New York	W	69- 63	7,583
10	at	Chicago	L	79-86	2,902
13	at	Connecticut	L	85- 95	9,047
Eastern Cor	nfere	nce Semifinals			
17	at	Washington++	W	88- 79	6,332
19		WASHINGTON	W	81-74 OT	9,655
Eastern Cor	nfere	nce Finals			
23	at	Detroit	L	56-72	7,214
25		DETROIT	W	79-75	9,210
26		DETROIT	W	72-67	18,165
WNBA Final	ls				
29	at	Phoenix	L	116-120 OT	11,617
OCTOBER					
1	at	Phoenix	W	93-84	16,758
4		PHOENIX	W	86-85	18,165
7		PHOENIX	L	77-90	18,165
9	at	Phoenix	L	86-94	17,313

⁺⁺ at Comcast Center (College Park, Md.)

2008 FINAL STATISTICS REGULAR SEASON (17-17)

				FIEL	D GOA	LS	3-P0	INT FO	3	FREI	ETHR	OWS	REB	OUND:	S								
PLAYER	G	GS	MIN	FG	FGA	PCT	FG	FGA	PCT	FT	FTA	PCT	OFF	DEF	TOT	AST	PF	DQ	STL	TO	BLK	PTS	AVG
Douglas	33	33	1134	170	458	.371	57	176	.324	119	149	.799	41	94	135	106	54	0	53	100	11	516	15.6
Catchings	25	17	694	101	258	.391	38	88	.432	92	115	.800	48	109	157	83	74	1	49	61	11	332	13.3
Sutton-Brown	33	33	956	143	289	.495	0	1	.000	103	153	.673	63	145	208	17	113	2	20	69	57	389	11.8
Hoffman	33	33	1013	141	303	.465	26	57	.456	34	41	.829	94	164	258	61	121	3	47	79	26	342	10.4
White	33	22	894	119	325	.366	39	120	.325	51	60	.850	27	74	101	80	88	0	43	85	14	328	9.9
Bevilaqua	30	30	876	64	158	.405	30	89	.337	17	28	.607	12	56	68	65	73	0	59	35	4	175	5.8
Baker	13	0	110	12	37	.324	0	1	.000	25	34	.735	7	15	22	15	15	0	9	11	1	49	3.8
Ngoyisa	31	1	226	30	63	.476	0	0	.000	23	32	.719	20	33	53	7	45	0	6	31	7	83	2.7
Bales	14	0	126	14	36	.389	2	5	.400	7	9	.778	7	15	22	2	18	0	5	3	14	37	2.6
Mann	5	0	31	1	4	.250	0	1	.000	0	0	.000	1	3	4	1	0	0	1	1	1	2	0.4
Feaster	33	0	301	30	89	.337	23	75	.307	2	2	1.000	9	14	23	26	23	0	5	14	3	85	2.6
Bond	32	1	325	26	90	.289	9	42	.214	13	16	.813	7	24	31	27	56	0	15	33	4	74	2.3
Lewis	8	0	56	7	20	.350	2	7	.286	0	0	.000	2	4	6	2	2	0	3	6	1	16	2.0
Whittington	22	0	186	17	44	.386	0	0	.000	9	17	.529	10	24	34	6	42	0	9	12	11	43	2.0
Terry	2	0	24	1	5	.200	0	0	.000	0	0	.000	1	4	5	2	3	0	0	6	0	2	1.0
FEVER OPPONENTS	34 34		6950 6950		2179 2127	.402 .419	226 135	662 415	.341 .325	495 540	656 706	.755 .765	349 338	778 833	1127 1171	500 477	727 659	6 2	324 294	585 608	165 130	2473 2457	72.7 72.3

PLAYOFFS (1-2)

				FIEL	D GOA	LS	3-PC	INT FO	3	FREI	E THRO	OWS	REB	DUND	S								
PLAYER	G	GS	MIN	FG	FGA	PCT	FG	FGA	PCT	FT	FTA	PCT	OFF	DEF	TOT	AST	PF	DQ	STL	TO	BLK	PTS	AVG
Catchings	3	3	113	15	34	.441	3	11	.273	28	30	.933	3	20	23	18	12	0	3	11	2	61	20.3
Sutton-Brown	3	3	93	12	31	.387	0	0		20	21	.952	6	10	16	1	12	0	1	6	4	44	14.7
Hoffman	3	3	102	14	33	.424	4	11	.364	2	3	.667	4	21	25	5	11	0	6	3	2	34	11.3
Douglas	3	3	93	7	22	.318	1	8	.125	7	10	.700	1	6	7	7	7	0	4	10	2	22	7.3
Bevilaqua	3	3	94	7	24	.292	5	18	.278	1	1	1.000	1 4	3	7	7	8	0	3	1	0	20	6.7
White	3	0	42	6	16	.375	1	4	.250	3	3	1.000	2	1	3	2	5	0	2	6	0	16	5.3
Lewis	2	0	25	3	8	.375	2	5	.400	0	0	.000	0	2	2	3	3	0	0	3	0	8	4.0
Mann	3	0	30	4	9	.444	2	6	.333	0	0	.000	1	0	1	1	4	0	1	4	0	10	3.3
Feaster	2	0	8	1	2	.500	1	2	.500	0	0	.000	0	0	0	0	0	0	0	1	0	3	1.5
Whittington	3	0	24	2	8	.250	0	0	.000	0	0	.000	1	6	7	1	4	0	1	3	1	4	1.3
Ngoyisa	1	0	2	0	0	.000	0	0	.000	0	0	.000	0	1	1	0	0	0	0	1	0	0	0.0
TEAM	3		625	71	187	.380	19	65	.292	61	68	.897	22	70	92	45	66	0	21	51	11	222	74.0
OPPONENTS	3		625	86	100	432	16	43	372	55	60	917	33	74	107	43	71	1	25	50	Q	243	81 N

2008 DAY-BY-DAY RESULTS

2000 DA 1	-01-	DATRESOLIS										
MAY							AUGUS	Т				
17		WASHINGTON	W	64-53		10,533	28		CONNECTICUT	L	58- 84	6,435
21	at	Detroit	L	71- 76		6,832	30		ATLANTA	W	87- 72	9,280
27	at	Connecticut	W	75- 46		5,245	SEPTEN	/IBER				
29		LOS ANGELES	W	82-78	20T	9,235	2	at	Washington	W	79- 68	7,244
31		DETROIT	L	65-74		9,219	5	at	Detroit	L	68- 90	9,287
JUNE							8	at	Atlanta	W	81- 77	7,706
7		HOUSTON	W	84- 75		8,214	9	at	Minnesota	L	76- 86	6,706
11	at	San Antonio	L	53-64		6,262	11		NEW YORK	W	74- 59	7,062
13	at	Atlanta	W	76- 67		8,167	14		PHOENIX	W	103-89	8,776
15		SAN ANTONIO	L	60- 70		7,412		Confere	ence Semifinals			
18		NEW YORK	W	83- 69		6,333	19		DETROIT	L	72-81	7,613
20	at	Seattle	L	70- 78		7,393	21	at	Detroit	W	89-82 OT	8,219
22	at	Los Angeles	L	63- 77		9,463	23	at	Detroit	L	61-80	8,296
24		SACRAMENTO	W	78- 73		6,020						
26	at	New York	L	96-102	3OT	7,899						
28	at	Houston	L	61- 75		7,008						
JULY												
2		CHICAGO	W	74- 67		6,196						
5		CONNECTICUT	W	81- 74		6,329						
8	at	Washington	L	48- 50		7,587						
12		CHICAGO	W	66- 57		7,134						
16		ATLANTA	L	77- 81		9,303						
18		SEATTLE	L	59- 65		7,450						
19	at	New York	W	71- 55		9,393						
22	at	Chicago	L	60-68		3,035						
24		MINNESOTA	L	80-84	OT	6,010						
26	at	Sacramento	L	62-70		7,082						
27	at	Phoenix	W	88-84		7,924						

Tamika Catchings' six-year run leading the Fever in scoring and rebounds per game was interrupted in 2008 by Douglas & Hoffman.

2007 FINAL STATISTICS REGULAR SEASON (21-13)

				FIEL	D GOA	LS	3-PC	INT FO	ì	FREI	E THR	ows	RFB	OUND	s								
PLAYER	G	GS	MIN	FG	FGA	PCT	FG	FGA	PCT	FT	FTA	PCT	OFF	DEF	TOT	AST	PF	DQ	STL	TO	BLK	PTS	AVG
Catchings	21	21	678	108	259	.417	23	74	.311	109	133	.820	54	135	189	98	64	0	66	62	22	348	16.6
Sutton-Brown	34	33	860	149	307	.485	0	0	.000	111	155	.716	66	118	184	30	115	1	35	85	47	409	12.0
Whitmore	34	25	880	139	335	.415	21	70	.300	71	93	.763	45	125	170	51	86	1	20	84	11	370	10.9
White	34	9	841	136	352	.386	43	127	.339	53	63	.841	25	65	90	65	76	2	36	100	10	368	10.8
DeForge	34	34	795	112	268	.418	43	105	.410	29	32	.906	28	83	111	52	36	0	26	46	4	296	8.7
Bevilaqua	34	34	901	66	150	.440	33	89	.371	15	22	.682	15	60	75	92	88	0	56	53	2	180	5.3
Sam	33	4	591	63	186	.339	8	32	.250	29	42	.690	35	62	97	42	58	0	29	39	6	163	4.9
Hoffman	34	10	582	57	128	.445	2	5	.400	28	34	.824	40	97	137	26	69	0	21	41	18	144	4.2
Bales	17	0	169	24	42	.571	0	0	.000	7	8	.875	12	33	45	2	14	0	4	7	13	55	3.2
Sharp	34	0	454	40	97	.412	9	29	.310	21	29	.724	10	22	32	49	17	0	13	26	0	110	3.2
Strother	12	0	69	10	31	.323	6	15	.400	2	2	1.000	16	3	9	3	5	0	0	2	0	28	2.3
Terry	9	0	54	3	12	.250	0	0	.000	3	4	.750	5	9	14	1	18	1	2	11	3	9	1.0
FEVER	34	34	6875	907	2167	.419	188	546	.344	478	617	.775	341	812 1	153	511	646	5	308	589	136	2480	72.9
OPPONENTS	34	34	6875	881	2192	.402	158	483	.327	450	608	.740	369	795 1	164	475	663	7	280	610	114	2370	69.7

PLAYOFFS (3-3)

				FIEL	D GOA	LS	3-PC	DINT FO	3	FRE	E THR	ows	REB	OUND	S								
PLAYER	G	GS	MIN	FG	FGA	PCT	FG	FGA	PCT	FT	FTA	PCT	OFF	DEF	TOT	AST	PF	DQ	STL	TO	BLK	PTS	AVG
DeForge	6	6	197	35	75	.467	11	28	.393	20	20	1.000	1 4	18	22	6	10	0	8	9	1	101	16.8
Whitmore	6	0	184	39	87	.448	13	23	.565	8	13	.615	6	26	32	16	19	0	3	18	1	99	16.5
Catchings	6	6	196	27	73	.370	5	19	.263	36	41	.878	12	54	66	19	15	0	13	10	3	95	15.8
Sam	6	5	185	19	51	.373	4	8	.500	6	12	.500	15	17	32	13	19	0	6	5	1	48	8.0
Bevilaqua	6	6	215	13	44	.295	8	28	.286	10	12	.833	5	11	16	19	17	1	11	8	0	44	7.3
Sutton-Brown	6	6	123	15	43	.349	0	0		12	21	.571	7	21	28	4	15	0	1	8	12	42	7.0
Hoffman	4	0	42	5	12	.417	0	2	.000	0	0		3	6	9	1	3	0	0	2	1	10	2.5
Strother	3	0	15	3	7	.429	1	3	.333	0	0		0	3	3	2	1	0	1	0	0	7	2.3
White	5	1	82	4	15	.267	1	6	.167	0	0		2	7	9	10	10	0	5	9	2	9	1.8
Sharp	6	0	46	1	10	.100	0	3	.000	5	6	.833	2	3	5	3	1	0	1	2	0	7	1.2
Bales	4	0	17	0	4	.000	0	0		0	0		0	2	2	1	2	0	0	1	0	0	0.0
TEAM	6	6	1300	161	421	.382	43	120	.358	97	125	.776	56	168	224	94	112	1	49	78	21	462	77.0
OPPONENTS	6	6	1300	181	435	.416	37	102	.363	64	93	.688	67	184	251	108	128	0	29	90	26	463	77.2

2007 DAY-BY-DAY RESULTS

MAY

19		MINNESOTA	W	83-64		9,210
24		LOS ANGELES	W	83-70		5,058
29	at	Minnesota	W	89-75		6,238
JUNE						
3		WASHINGTON	W	70-66		6,972
5	at	New York	L	67-78		7,282
6		HOUSTON	W	84-59		5,909
8	at	Washington	W	74-69		7,110
10		NEW YORK	W	80-61		6,938
13		SEATTLE	W	90-62		5,838
15		PHOENIX	L	78-89		6,579
16	at	Detroit	W	77-67		8,812
22		CONNECTICUT	L	74-78		7,240
24	at	New York	W	74-63		7,554
29	at	Connecticut	L	67-72		7,617
JULY						
1	at	Washington	W	69-62		7,233
5	at	Los Angeles	W	57-56		8,262
8		CHICAGO	W	86-70		8,247
10	at	Houston	W	79-77		7,226
12		NEW YORK	W	79-63		7,095
18		CHICAGO	W	75-74		10,542
20		DETROIT	L	80-89		9,210
21	at	Chicago	L	65-68		3,383
24		SAN ANTONIO	L	63-71	OT	6,028
26	at	Sacramento	L	50-60		13,320
27	at	Seattle	L	75-89		8,052
29	at	Phoenix	L	75-80		7,495
31		WASHINGTON	W	66-57		6,012

AUGUST						
4	at	Connecticut	L	59-84		9,493
5		SACRAMENTO	W	63-55		6,645
7	at	Chicago	W	75-70	20T	5,029
11	at	Detroit	L	69-74		10,857
15		CONNECTICUT	L	74-77		6,433
17	at	San Antonio	W	59-55		8,952
19		DETROIT	W	72-66		8,899
Eastern Co	nfere	ence Semifinals				
23	at	Connecticut	L	88-93	30T	7,271
25		CONNECTICUT	W	78-59		7,298
27		CONNECTICUT	W	93-88	OT	6,012
Eastern Co	nfere	ence Finals				
31		DETROIT	W	75-65		9,623
SEPTEMBE	R					
2	at	Detroit	L	63-77		10,153
3	at	Detroit	L	65-81		9,856

2006 FINAL STATISTICS REGULAR SEASON (21-13)

				FIEL			3-P0	INT FO	3	FREI	E THRO	ows	REB	OUND	S								
PLAYER	G	GS	MIN	FG	FGA	PCT	FG	FGA	PCT	FT	FTA	PCT	OFF	DEF	TOT	AST	PF	DQ	STL	TO	BLK	PTS	AVG
Catchings	32	32	1071	162	398	.407	32	107	.299	165	204	.809	68	172	240	119	90	0	94	79	35	521	16.3
Whitmore	34	34	1057	199	435	.457	15	38	.395	115	140	.821	53	112	165	61	91	1	46	94	12	528	15.5
DeForge	34	34	1001	123	313	.393	48	127	.378	54	66	.818	40	106	146	76	58	0	39	55	9	348	10.2
White	34	0	745	113	304	.372	19	88	.216	57	76	.750	32	50	82	52	66	1	27	51	9	302	8.9
Bevilaqua	34	34	999	76	185	.411	33	106	.311	38	53	.717	10	67	77	79	72	0	71	54	1	223	6.6
Hoffman	34	33	851	82	208	.394	0	8	.000	54	70	.771	73	120	193	46	104	1	37	73	16	218	6.4
Frohlich	20	0	169	26	68	.382	8	22	.364	6	8	.750	14	21	35	9	27	0	5	13	0	66	3.3
Atkinson	33	1	417	38	87	.437	5	17	.294	18	39	.462	25	51	76	22	31	0	18	34	5	99	3.0
Scott	21	0	159	23	53	.434	0	1	.000	4	8	.500	8	25	33	7	29	0	7	15	2	50	2.4
Terry	10	0	53	11	19	.579	0	0	.000	1	5	.200	4	10	14	0	14	0	0	8	3	23	2.3
Smith	18	2	173	12	39	.308	8	22	.364	3	4	.750	9	15	24	7	21	0	3	13	1	35	1.9
Sharp	23	0	155	8	35	.229	3	15	.200	3	3	.000	3	6	9	23	3	0	7	8	0	22	1.0
FEVER	34		6850	873	2144	.407	171	551	.310	518	676	.766	339	755	1094	501	606	3	354	528	93	2435	71.6
OPPONENTS	34		6850	883	2043	.432	137	444	.309	413	559	.739	288	773	1061	507	685	8	259	617	105	2316	68.1

PLAYOFFS (0-2)

				FIEL	D GOA	LS	3-PC	OINT FO	3	FRE	E THR	OWS	REB	OUND:	S								
PLAYER	G	GS	MIN	FG	FGA	PCT	FG	FGA	PCT	FT	FTA	PCT	OFF	DEF	TOT	AST	PF	DQ	STL	TO	BLK	PTS	AVG
Whitmore	2	2	68	19	40	.475	2	7	.286	13	13	1.000	4	9	13	2	9	1	1	10	0	53	26.5
Catchings	2	2	62	10	31	.323	4	8	.500	4	6	.667	2	10	12	7	8	0	2	6	1	28	14.0
DeForge	2	2	65	5	15	.333	2	8	.250	0	0	.000	4	3	7	3	7	0	1	0	0	12	6.0
Hoffman	2	2	52	6	9	.667	0	0	.000	0	5	.000	2	4	6	1	10	1	3	3	4	12	6.0
Scott	2	0	26	5	9	.556	0	1	.000	0	0	.000	3	2	5	0	5	0	1	3	0	10	5.0
Bevilaqua	2	2	62	2	10	.200	1	3	.333	4	6	.667	0	6	6	2	7	0	1	0	0	9	4.5
White	2	0	34	4	10	.400	1	4	.250	0	1	.000	0	3	3	2	6	0	0	4	0	9	4.5
Atkinson	2	0	30	2	9	.222	0	0	.000	2	4	.500	10	7	17	3	2	0	1	2	2	6	3.0
Smith	1	0	1	0	0	.000	0	0	.000	0	0	.000	0	0	0	0	0	0	0	0	0	0	0.0
FEVER	2		400	53	133	.398	10	31	.323	23	35	.657	25	44	69	20	54	2	10	32	7	139	69.5
OPPONENTS	2		400	61	132	.462	6	18	.333	38	56	.679	26	50	76	37	45	0	10	25	7	166	83.0

2006 DAY-BY-DAY RESULTS

MAY							AUGUST					
20		DETROIT	W	67-60		9,312	1	at	Detroit	L	66-70	8,654
23	at	San Antonio	W	62-53		6,676	3		MINNESOTA	W	69-59	6,002
26	at	Chicago	W	75-60		3,151	5		SAN ANTONIO	W	76-70	8,003
30		NEW YORK	W	91-70		7,629	8	at	New York	W	77-44	9,043
31	at	Houston	L	60-73		4,450	9		CONNECTICUT	L	63-71	7,368
JUNE							11	at	Connecticut	W	87-68	9,341
2	at	Minnesota	L	87-92		6,362	13		CHICAGO	L	73-80	8,381
7		WASHINGTON	W	83-70		6,562		Confere	ence Semifinals			
9	at	Charlotte	L	59-70		5,014	17		DETROIT	L	56-68	7,261
11		SEATTLE	W	69-62		7,654	19	at	Detroit	L	83-98	8,830
13	at	New York	W	80-78	OT	7,797						
16	at	Detroit	L	63-71		10,135						
18		CHARLOTTE	W	92-85	OT	6,802						
21		CHICAGO	W	77-55		6,310						
23	at	Phoenix	W	83-73		5,968						
25	at	Sacramento	L	61-82		12,947						
27	at	Washington	W	74-67		6,003						
29		DETROÏT	W	66-56		5,886						
JULY												
1		CONNECTICUT	L	66-76		7,033						
7	at	Los Angeles	L	60-72		8,155						
9	at	Seattle	W	74-62		8,222						
15	at	Charlotte	L	65-75		7,801						
16		HOUSTON	W	60-56		6,670						
18		PHOENIX	W	71-65		7,807						
22		LOS ANGELES	L	68-73		8,223						
25		SACRAMENTO	W	75-60		5,554						
29		WASHINGTON	L	67-74		7,272						
30	at	Chicago	W	69-64		3,433						

Tamika Whitmore had career numbers in rebounds, steals and assists in 2006, and was named a WNBA All-Star for the first time.

2005 FINAL STATISTICS REGULAR SEASON (21-13)

				FIEL	D GOA	LS	3-P0	INT FO	3	FREI	ETHR	OWS	REB	OUND:	S								
PLAYER	G	GS	MIN	FG	FGA	PCT	FG	FGA	PCT	FT	FTA	PCT	OFF	DEF	TOT	AST	PF	DQ	STL	TO	BLK	PTS	AVG
Catchings	34	34	1174	157	410	.383	35	123	.285	152	193	.788	69	195	264	143	96	1	90	91	16	501	14.7
Miller	34	34	1057	122	278	.439	37	114	.325	67	79	.848	26	60	86	81	81	1	40	53	2	348	10.2
Williams	34	34	804	103	248	.415	0	0		45	67	.672	74	112	186	31	105	3	35	56	12	251	7.4
White	34	3	693	85	254	.335	25	81	.309	47	58	.810	21	32	53	53	62	1	30	70	7	242	7.1
Bevilaqua	31	31	873	63	162	.389	44	116	.379	24	44	.545	12	51	63	80	69	0	60	51	0	194	6.3
Streimikyte	34	20	686	82	178	.461	3	6	.500	19	27	.704	37	64	101	32	75	0	29	36	11	186	5.5
Jackson	34	0	472	56	139	.403	0	3	.000	50	68	.735	37	40	77	23	55	0	17	32	12	162	4.8
Schumacher	34	14	516	58	138	.420	2	11	.182	17	21	.810	26	42	68	14	59	0	10	33	24	135	4.0
Hoffman	33	0	497	47	116	.405	1	2	.500	25	30	.833	34	63	97	16	59	0	21	23	10	120	3.6
Paige	13	0	78	6	22	.273	1	5	.200	3	4	.750	2	7	9	13	1	0	2	6	0	16	1.2
Brown	6	0	23	2	5	.400	2	5	.400	0	0		0	2	2	3	1	0	1	3	0	6	1.0
Benningfield	10	0	52	3	8	.375	0	2	.000	3	4	.750	3	3	6	4	5	0	1	4	1	9	0.9
TEAM	34 34		6925	784 775	1958	.400	150 123	468 367	.321	452 460	595 642	.760 717	341 279	671 711	1012	493 435	668	6	336	477 558	95 113	2170	63.8

PLAYOFFS (2-2)

				FIEL	D GOA	LS	3-PC			FRE	E THR	OWS	REB	OUND	S								
PLAYER	G	GS	MIN	FG	FGA	PCT	FG	FGA	PCT	FT	FTA	PCT	OR	DR	TOT	AST	PF	DQ	STL	TO	BKS	PTS	AVG
Catchings	4	4	146	21	59	.356	5	12	.417	22	28	.786	13	24	37	9	8	1	1	11	13	69	17.3
Williams	4	4	134	17	40	.425	0	1	.000	13	16	.813	13	17	30	6	5	0	2	1	14	47	11.8
Miller	4	4	155	12	39	.308	9	17	.529	7	10	.700	0	7	7	10	5	0	0	5	13	40	10.0
Jackson	4	0	84	10	23	.435	1	1	1.000	14	17	.824	4	10	14	2	2	1	2	1	17	35	8.8
Bevilaqua	4	4	152	8	25	.320	6	14	.429	5	7	.714	1	8	9	11	7	0	1	10	12	27	6.8
Schumacher	4	0	42	9	19	.474	0	0	.000	2	2	1.000	7	1	8	2	2	0	4	0	6	20	5.0
Streimikyte	4	4	96	6	23	.261	0	0	.000	6	6	1.000	10	8	18	5	5	0	1	6	11	18	4.5
White	4	0	16	0	8	.000	0	1	.000	0	0	.000	2	0	2	1	0	0	0	0	1	0	0.0
TEAM	4		825	83	236	.352	21	46	.457	69	86	.802	50	75	125	46	34	2	11	36	87	256	64.0
OPPONENT	4		825	81	194	418	16	46	348	73	93	785	25	85	110	48	17	1	12	50	79	251	62.8

2005 DAY-BY-DAY RESULTS

MAY							AUGUST
22		CHARLOTTE	W	68-58		9,205	4 SEATTLE W 78-68 9,290
24		PHOENIX	W	83-76		6,597	6 CONNECTICUT L 65-74 9,370
26	at	New York	W	67-59		7,897	7 at Washington L 60-61 8,794
29	at	Houston	L	78-86	2OT	5,582	11 at San Antonio W 57-50 6,629
JUNE							13 at Los Angeles L 59-69 9,099
1		SACRAMENTO	W	61-60		7,037	14 at Phoenix W 62-56 6,279
4	at	Seattle	L	77-83		8,651	18 WASHINGTON W 67-57 8,727
7	at	Sacramento	L	51-65		7,725	20 CHARLOTTE W 62-53 9,823
10		NEW YORK	W	62-59		7,573	23 at Connecticut W 69-63 5,596
15		DETROIT	W	84-79	OT	7,815	25 at Detroit L 40-55 11,903
16	at	Charlotte	W	60-57		4,079	27 NEW YORK W 75-50 9,823
18	at	Washington	L	78-88	2OT	9,311	Eastern Conference Semifinals
24		MINNESOTA	W	57-55		8,475	30 at New York W 63-51 7,729
28		LOS ANGELES	L	58-61		7,716	SEPTEMBER
JULY							1 NEW YORK W 58-50 5,085
7		HOUSTON	L	63-65		8,120	Eastern Conference Finals
13		CONNECTICUT	W	64-53		8,799	8 CONNECTICUT L 68-73 8,777
15		DETROIT	W	62-57		8,507	10 at Connecticut L 67-77 OT 7,588
17	at	Detroit	W	59-58		9,627	
19	at	Minnesota	L	45-66		6,219	
21		SAN ANTONIO	W	66-53		7,197	
23	at	Charlotte	W	63-46		5,107	
26	at	Connecticut	L	55-68		5,711	
29		WASHINGTON	W	62-58		8,420	
31	at	New York	L	53-67		11,381	

The Fever defense led the WNBA in 2005 by allowing just 62.7 points per game.

2004 FINAL STATISTICS **REGULAR SEASON (15-19)**

				FIEL	D GOA	LS	3-P0	INT FO	3	FREI	E THR	ows	REB	OUND:	S								
PLAYER	G	GS	MIN	FG	FGA	PCT	FG	FGA	PCT	FT	FTA	PCT	OFF	DEF	TOT	AST	PF	DQ	STL	TO	BLK	PTS	AVG
Catchings	34	33	1149	180	468	.385	56	167	.335	152	178	.854	79	170	249	115	90	2	67	77	38	568	16.7
Williams	34	34	956	133	293	.454	0	4	.000	83	119	.697	93	142	235	62	122	3	40	65	23	349	10.3
Miller	34	34	1096	126	326	.387	46	112	.411	50	57	.877	28	80	108	106	81	3	37	74	5	348	10.2
Schumacher	32	7	601	92	196	.469	5	13	.385	35	45	.778	36	68	104	25	67	0	10	52	31	224	7.0
Jackson	34	32	804	92	251	.367	0	12	.000	52	73	.712	57	56	113	53	82	3	29	52	6	236	6.9
Rasmussen	33	4	692	56	135	.415	10	27	.370	30	38	.789	41	72	113	47	51	0	21	35	14	152	4.6
White	22	12	450	27	72	.375	13	39	.333	24	34	.706	8	20	28	52	30	0	24	30	5	91	4.1
Brown	26	0	398	37	108	.343	20	56	.357	10	16	.625	10	24	34	41	31	0	7	31	1	104	4.0
lvey	15	1	179	11	37	.297	8	24	.333	4	6	.667	2	8	10	18	20	0	4	6	3	34	2.3
Hoffman	30	13	334	26	83	.313	5	17	.294	3	4	.750	34	53	87	21	51	1	15	27	5	60	2.0
Starbird	12	0	117	6	23	.261	3	10	.300	5	6	.833	6	3	9	11	7	0	6	9	0	20	1.7
Ndiaye-Diatta	10	0	74	5	19	.263	0	0		2	4	.500	2	9	11	4	7	0	1	8	3	12	1.2
FEVÉR	34		6850	791	2011	.393	166	481	.345	450	580	.776	396	705	1101	555	639	12	261	486	134	2198	64.6
OPPONENTS	34		6850	804	1865	.431	121	352	.344	516	695	.742	281	688	969	514	603	1	268	466	162	2245	66.0

2004 DAY-BY-DAY RESULTS

MAY						
21		NEW YORK	W	69-67		8,002
23		WASHINGTON	L	67-68		6,465
28	at	Charlotte	L	41-63		5,544
JUNE						
1	at	San Antonio	W	79-60		6,417
5		CHARLOTTE	W	70-57		7,396
9		DETROIT	L	79-83		6,665
11	at	New York	W	72-68		10,510
12	at	Detroit	L	68-72		8,772
16		SACRAMENTO	W	63-50		6,422
19		NEW YORK	W	70-65		7,179
22		CONNECTICUT	L	58-63		6,126
25		LOS ANGELES	W	71-67		8,273
26	at	Charlotte	L	37-46		6,355
29	at	Detroit	W	69-68		6,542
JULY						
1	at	Washington	L	64-69		14,956
3		PHOENIX	W	61-60		8,917
6	at	Connecticut	L	77-79	OT	5,388
8		MINNESOTA	W	58-56		6,112
11		CONNECTICUT	L	61-65		6,748
14		HOUSTON	W	70-62		8,493
16		DETROIT	W	85-73		7,848
19	at	Los Angeles Seattle	L	51-82		9,830
22	at	Phoenix	L	54-59		8,579
24	at		L	56-71		8,966
25	at	Sacramento	L	62-71		7,621
28 31	-4	CHARLOTTE Houston	L	53-63 54-62		7,171
AUGUST	at	Housion	L	34-02		10,654
	moo e	luring break for Olyn	opical			
SEPTEMBI		iuring break for Olym	ipicsj			
JEF I EIVIDI	at	Washington	W	75-58		10,321
3	at	Minnesota	W	69-61		13,560
4	aı	WASHINGTON	W	69-42		9,165
10		SAN ANTONIO	ľ	65-82		8.380
13		SEATTLE	i	70-76		9,656
16	at	New York	i	71-77	OT	5,945
19	at	Connecticut	i	60-80	O1	8,132
17	aı	Connecticut	L	00-00		0,132

Seven straight road losses in 2004 (July 1 to July 31) is a franchise record.

2003 FINAL STATISTICS REGULAR SEASON (16-18)

				FIEL	D GOA	LS	3-P0				E THRO	ows	REB	OUND	s								
PLAYER	G	GS	MIN	FG	FGA	PCT	FG	FGA	PCT	FT	FTA	PCT	OFF	DEF	TOT	AST	PF	DQ	STL	TO	BLK	PTS	AVG
Catchings	34	34	1210	221	512	.432	74	191	.387	155	183	.847	82	190	272	114	122	2	72	102	35	671	19.7
Williams	34	34	1054	176	363	.485	0	1	.000	105	148	.709	109	146	255	46	138	2	43	70	21	457	13.4
White	28	10	577	60	173	.347	29	84	.345	45	48	.938	14	27	41	58	60	0	34	37	6	194	6.9
Rasmussen	33	25	814	94	200	.470	7	15	.467	31	39	.795	44	71	115	64	65	0	24	48	15	226	6.8
Brown	30	2	522	61	164	.372	36	100	.360	28	33	.848	11	30	41	31	30	0	21	36	4	186	6.2
Schumacher	34	1	480	81	169	.479	4	9	.444	23	27	.852	40	59	99	20	63	0	7	32	24	189	5.6
lvey	27	21	651	45	116	.388	33	84	.393	12	17	.706	5	27	32	71	40	0	29	28	7	135	5.0
McCray	34	32	734	52	138	.377	7	32	.219	20	24	.833	18	33	51	49	67	1	37	44	2	131	3.9
Washington	20	10	348	19	67	.284	14	48	.292	11	13	.846	2	27	29	48	32	0	14	30	2	63	3.2
Pettis	31	0	148	15	52	.288	6	27	.222	13	17	.765	5	14	19	8	17	0	4	8	1	49	1.6
Aziz	7	0	44	4	14	.286	0	0		2	4	.500	2	7	9	1	5	0	0	3	4	10	1.4
Henning	23	1	290	11	42	.262	0	9	.000	2	8	.250	2	23	25	29	28	0	14	13	0	24	1.0
FEVER	34		6875	839	2011	.417	210	600	.350	449	563	.798	334	654	988	539	668	5	299	474	121	2337	68.7
OPPONENTS	34		6875	837	1908	.439	157	421	.373	490	638	.768	309	677	986	570	631	4	227	512	170	2321	68.3

2003 DAY-BY-DAY RESULTS

140

MAY						
29	at	Charlotte	L	57-66		5,008
31		WASHINGTON	W	71-60		18,345
JUNE						
7		NEW YORK	W	86-66		8,502
10	at	Seattle	L	51-78		5,638
12	at	Los Angeles	L	66-74		7,928
14	at	Sacramento	W	79-67		6,982
17		CHARLOTTE	W	71-60		7,855
20		CONNECTICUT	W	84-74		8,383
21	at	Minnesota	L	58-66		5,755
24	at	Detroit	L	60-68		3,532
26	at	Connecticut	W	94-90	20T	4,112
28		SEATTLE	W	79-70		7,890
29	at	Cleveland	L	53-66		7,304
JULY						
2		PHOENIX	W	79-68		6,195
6		DETROIT	W	85-54		6,765
8	at	Houston	L	56-60		7,604
10		NEW YORK	W	76-69		7,192
16		DETROIT	L	68-70		7,232
20	at	New York	L	65-73		12,936
23		SAN ANTONIO	W	81-47		6,243
24	at	Washington	W	80-75		13,849
26		MINNESOTA	L	65-70		9,191
29	at	Washington	W	92-91	OT	13,461
AUGUST						
2	at	Detroit	L	58-72		10,335
3	at	Connecticut	Ļ	55-66		5,333
7		HOUSTON	L	55-68		7,020
9		CLEVELAND	L	62-66		7,162
10	at	Cleveland	L	67-71		6,691
12		WASHINGTON	L	80-84		5,927
16		CHARLOTTE	W	69-63		7,240
20	at	Charlotte	L	50-80		6,110
22	at	New York	W	64-51		15,424
23		CLEVELAND	W	59-46		13,093
25		CONNECTICUT	L	62-72		7,543

Until a new single-game scoring mark vs. Phoenix in 2008, the club record for points was 94 in a 2OT win at Connecticut, 6/26/03.

2002 FINAL STATISTICS REGULAR SEASON (16-16)

				FIEL	D GOA	LS	3-P0			FREI	E THR	OWS	REB	OUND:	S								
PLAYER	G	GS	MIN	FG	FGA	PCT	FG	FGA	PCT	FT	FTA	PCT	OFF	DEF	TOT	AST	PF	DQ	STL	TO	BLK	PTS	AVG
Catchings	32	32	1167	184	439	.419	76	193	.394	150	184	.815	92	184	276	118	105	2	94	82	43	594	18.6
McCray	32	32	1058	132	318	.415	21	66	.318	84	103	.816	29	68	97	70	73	2	28	82	3	369	11.5
Scott	31	31	975	113	232	.487	0	4	.000	66	82	.805	80	131	211	52	127	2	38	69	13	292	9.4
Williams	20	1	484	39	135	.289	17	67	.254	25	34	.735	10	27	37	43	34	0	21	29	2	120	6.0
Thompson	18	2	314	39	109	.358	7	29	.241	12	17	.706	12	30	42	14	20	0	7	18	2	97	5.4
Malcolm	29	28	599	58	158	.367	12	41	.293	28	37	.757	22	39	61	21	42	0	13	34	3	156	5.4
Washington	11	8	325	26	70	.371	14	31	.452	14	20	.700	7	26	33	48	22	0	23	24	2	80	7.3
Pettis	32	0	375	38	107	.355	9	43	.209	28	39	.718	17	22	39	17	22	0	8	24	0	113	3.5
Schumacher	31	1	352	45	89	.506	0	1	.000	18	26	.692	18	41	59	13	49	0	7	21	23	108	3.5
lvey	31	23	439	25	71	.352	19	50	.380	17	21	.810	6	22	28	39	31	0	16	22	3	86	2.8
Moore	18	2	128	16	38	.421	0	1	.000	10	14	.714	9	20	29	3	16	0	5	14	1	42	2.3
Maxwell	18	0	170	14	47	.298	5	17	.294	2	2	1.000	12	19	31	7	16	0	7	6	4	35	1.9
Klimesova	11	0	39	2	12	.167	0	0		1	1	1.000	1	4	5	2	2	0	1	2	1	5	0.5
FEVER	32		6425	731	1825	.401	180	543	.331	455	580	.784	315	633	948	447	559	6	268	438	100	2097	65.5
OPPONENTS	32		6425	804	1817	.442	162	464	.349	359	503	.714	288	644	932	507	647	9	226	470	145	2129	66.5

PLAYOFFS (1-2)

				FIEL	D GOA	LS	3-P0	INT FO	3	FREI	E THRO	OWS	REB	OUND:	S								
PLAYER	G	GS	MIN	FG	FGA	PCT	FG	FGA	PCT	FT	FTA	PCT	OFF	DEF	TOT	AST	PF	DQ	STL	TO	BLK	PTS	AVG
Catchings	3	3	103	22	45	.489	8	21	.381	9	11	.818	12	20	32	7	7	0	4	11	1	61	20.3
Schumacher	3	0	52	13	20	.650	2	2	1.000	4	8	.500	6	3	9	3	6	0	0	2	2	32	10.7
Washington	3	3	110	9	27	.333	6	16	.375	1	1	1.000	1	5	6	14	10	0	3	6	0	25	8.3
McCray	3	3	99	10	27	.370	1	6	.167	3	5	.600	1	3	4	11	4	0	1	5	0	24	8.0
Scott	3	3	99	8	16	.500	0	0		5	5	1.000	7	17	24	5	11	0	1	14	1	21	7.0
Malcolm	3	3	69	7	13	.538	1	4	.250	2	3	.667	1	5	6	0	9	1	0	2	0	17	5.7
Pettis	3	0	43	5	15	.333	1	3	.333	5	7	.714	6	3	9	2	0	0	0	4	0	16	5.3
Thompson	1	0	2	1	1	1.000	0	0		0	0		0	0	0	0	0	0	0	0	0	2	2.0
lvey	3	0	9	0	1	.000	0	1	.000	0	0		0	1	1	3	2	0	1	0	0	0	0.0
Maxwell	2	0	8	0	3	.000	0	1	.000	0	0		0	0	0	1	0	0	0	0	0	0	0.0
Moore	2	0	6	0	2	.000	0	0		0	0		0	1	1	0	3	0	1	0	0	0	0.0
FEVER	3		600	75	170	.441	19	54	.352	29	40	.725	34	58	92	46	52	1	11	46	4	198	66.0
OPPONENTS	3		600	86	170	.506	12	34	.353	30	42	.714	22	55	77	59	49	0	21	33	3	214	71.3

2002 DAY-BY-DAY RESULTS

шмг							ALICUCA					
JUNE							AUGUST		0111010777			
1		DETROIT	W	79-62		13,014	3		CHARLOTTE	W	69-48	11,106
2	at	Detroit	W	78-65		5,681	6	at	Washington	W	64-55	14,986
5		HOUSTON	L	45-56		6,814	7		ORLANDO	W	70-63	8,628
7	at	Washington	L	68-89		14,970	9	at	Detroit	L	54-55	7,524
8		NEW YORK	W	71-62		7,021	11		MIAMI	W	77-63	15,488
11	at	Orlando	W	75-69		4,323	13	at	Cleveland	W	60-56	11,461
13	at	Charlotte	L	64-75		4,021	Eastern	Confer	ence Semifinals			
15		CLEVELAND	L	68-79		7,697	16		NEW YORK	W	73-55	10,198
18	at	Utah	L	71-79		5,103	18	at	New York	L	65-84	10,988
20	at	Portland	W	81-72		6,465	20	at	New York	L	60-75	12,471
21	at	Seattle	L	51-63		5,232						
25	at	New York	1	55-74		12,444						
28		SACRAMENTO	W	67-60		6,556						
30	at	Miami	ï	59-65		7,597						
JULY						.,						
3	at	Orlando	L	71-79	OT	4,715						
6	a.	WASHINGTON	W	50-45	٠.	7,393						
8		CLEVELAND	W	68-57		5,670						
10		UTAH	ï	69-82		9,560						
12		MIAMI	ī	62-68		7,110						
17		LOS ANGELES	ī	58-73		7,029						
19		NEW YORK	ī	62-70		6,771						
22		CHARLOTTE	w	73-72		6,115						
26		MINNESOTA	W	73-63		8.973						
28	at		VV	62-80		13,141						
30	at at	Los Angeles Sacramento	L			6,482						
			L	65-74								
31	at	Phoenix	W	58-56		10,100						

2001 FINAL STATISTICS REGULAR SEASON (10-22)

				FIEL	D GOA	LS	3-P0	INT FO	3	FREI	E THRO	ows	REB	OUND	S								
PLAYER	G	GS	MIN	FG	FGA	PCT	FG	FGA	PCT	FT	FTA	PCT	OFF	DEF	TOT	AST	PF	DQ	STL	TO	BLK	PTS	aVG
Williams	32	29	1042	115	293	.392	41	109	.376	109	130	.838	25	79	104	114	71	0	72	100	11	380	11.9
Streimikyte	27	26	707	99	207	.472	0	9	.000	48	57	.842	45	94	139	52	81	2	37	52	19	246	9.1
Scott	32	30	775	99	217	.456	0	2	.000	82	111	.739	52	109	161	40	108	1	22	72	12	280	8.8
Thompson	22	7	381	76	174	.437	17	43	.395	17	23	.739	21	42	63	25	24	0	9	22	7	186	8.5
Malcolm	31	23	705	90	212	.425	23	56	.411	56	62	.871	31	60	91	26	75	2	13	48	3	257	8.3
Grubin	27	9	481	62	167	.371	17	58	.293	29	39	.744	18	31	49	33	30	0	7	34	0	170	6.3
White	30	0	504	52	137	.380	23	57	.404	42	55	.764	13	42	55	58	50	0	26	38	14	169	5.6
Braziel	23	0	341	50	115	.435	0	1	.000	27	35	.771	21	56	77	7	27	0	9	20	13	127	5.5
Schumacher	28	5	380	46	93	.495	3	5	.600	17	20	.850	23	47	70	10	41	0	5	21	29	112	4.0
Hall	13	0	123	14	34	.412	0	3	.000	8	14	.571	5	11	16	4	11	0	4	7	0	36	2.8
lvey	32	26	708	38	102	.373	25	70	.357	14	15	.933	16	39	55	70	51	0	33	35	5	115	3.6
Maxwell	15	3	238	16	53	.302	7	31	.226	8	12	.667	12	26	38	14	19	0	5	22	3	47	3.1
FEVER	32		6475	762	1822	.418	157	446	.352	472	591	.799	286	649	935	458	600	5	242	491	118	2153	67.3
OPPONENTS	32		6475	853	1899	.449	131	367	.357	412	583	.707	306	660	966	585	616	6	256	466	140	2249	70.3

2001 DAY-BY-DAY RESULTS

MAY						
31		HOUSTON	L	78-82		10,041
JUNE						
2	at	New York	L	58-75		16,050
4		SEATTLE	L	71-74	OT	7,021
5	at	Miami	L	61-63		6,462
9	at	Cleveland	L	76-86		6,284
12	at	Minnesota	W	65-60		6,351
16		MINNESOTA	W	67-65		8,067
18		ORLANDO	L	65-72		7,682
22		DETROIT	W	77-56		7,116
23	at	Detroit	W	74-70		5,459
27		PORTLAND	L	65-68		7,302
29		CHARLOTTE	L	67-75		8,024
JULY						
1		PHOENIX	W	86-78	OT	7,459
6	at	Houston	L	64-79		10,513
8		NEW YORK	L	56-58		8,364
9	at	New York	L	65-72		13,791
11		CLEVELAND	L	58-76		7,025
13		ORLANDO	W	74-60		8,770
14	at	Charlotte	L	58-71		6,066
18		UTAH	L	57-61		7,347
20		WASHINGTON	W	73-65		7,493
22	at	Washington	L	61-69		16,021
24	at	Charlotte	L	66-75		4,360
27	at	Cleveland	W	67-63		9,981
28		MIAMI	L	63-69		10,871
AUGUST						
1		WASHINGTON	W	70-64		11,142
3	at	Sacramento	L	69-81		8,856
4	at	Utah	L	54-65		8,568
6	at	Los Angeles	L	66-81		8,166
10	at	Miami	L	67-72	OT	9,013
12		DETROIT	W	83-66		15,198
14	at	Orlando	L	72-78		8,570

Indiana scored 18 points in OT to record the first overtime win in franchise history on July 1, 2001, against Phoenix, 86-78.

2000 RECAP

2000 FINAL STATISTICS REGULAR SEASON (9-23)

				FIEL	D GOA	LS	3-P0	INT FO	3	FREI	E THRO	ows	REB	OUND	S								
PLAYER	G	GS	MIN	FG	FGA	PCT	FG	FGA	PCT	FT	FTA	PCT	OFF	DEF	TOT	AST	PF	DQ	STL	TO	BLK	PTS	aVG
Wolters	31	30	793	148	264	.561	0	0		74	100	.740	46	118	164	39	99	2	12	73	49	370	11.9
Williams	32	29	1014	112	274	.409	49	131	.374	79	108	.731	22	73	95	101	69	1	76	69	3	352	11.0
Maxwell	32	32	1029	110	285	.386	62	156	.397	50	58	.862	40	120	160	63	92	0	49	64	16	332	10.4
Thompson	31	26	792	131	255	.514	18	40	.450	30	42	.714	48	109	157	41	85	4	24	53	4	310	10.0
Grubin	29	20	720	90	239	.377	28	91	.308	31	40	.775	20	56	76	63	47	0	31	60	0	239	8.2
White	32	12	635	66	166	.398	27	70	.386	71	86	.826	14	46	60	57	49	0	31	47	6	230	7.2
McCulley	29	2	456	63	153	.412	3	17	.176	46	63	.730	45	37	82	19	63	1	16	37	22	175	6.0
Streimikyte	27	6	424	46	117	.393	2	6	.333	27	35	.771	25	46	71	44	67	1	16	32	23	121	4.5
Tremitiere	25	3	318	18	51	.353	4	9	.444	10	16	.625	6	25	31	51	30	0	10	30	1	50	2.0
Gaither	6	0	24	3	8	.375	0	0		0	0		1	2	3	1	2	0	0	1	1	6	1.0
Quinney	17	0	118	6	14	.429	0	0		3	5	.600	11	5	16	15	12	0	4	10	0	15	0.9
Gilmore	4	0	21	1	5	.200	0	1	.000	0	0		3	2	5	2	6	0	0	4	0	2	0.5
FEVER	32		6425	796	1838	.433	193	521	.370	428	569	.752	285	647	932	501	642	9	271	518	126	2213	69.2
OPPONENTS	32		6425	839	1868	.449	109	358	.304	503	669	.752	321	633	954	528	612	5	267	476	75	2290	71.6

2000 DAY-BY-DAY RESULTS

JUNE						
1	at	Miami	W	57-54		11,212
3		ORLANDO	L	82-88		12,575
5		MIAMI	W	80-59		9,505
9	at	Detroit	L	76-80		5,013
10		NEW YORK	L	62-70		11,009
12		CLEVELAND	L	70-83		9,006
17	at	Orlando	W	79-54		7,300
18	at	Detroit	L	74-111		5,108
21		SACRAMENTO	L	58-70		9,638
23		NEW YORK	L	60-69		13,178
24	at	Houston	L	67-93		12,152
28		LOS ANGELES	L	73-82		11,697
30	at	New York	L	70-72		11,953
JULY						
1		MIAMI	L	52-54		9,949
3		PORTLAND	L	64-68		12,060
6	at	Orlando	L	60-72		7,081
8		PHOENIX	L	65-66		11,659
12	at	Washington	W	81-58		11,953
14		SEATTLE	W	64-45		10,920
15	at	Cleveland	L	55-79		9,736
20	at	Washington	L	74-85		19,093
22		CHARLÖTTE	W	80-59		12,671
24	at	Charlotte	L	78-82	OT	5,055
26	at	Phoenix	L	65-79		9,487
28	at	Portland	W	73-58		8,072
29	at	Utah	L	71-79		8,803
AUGUST						
1	at	Seattle	L	60-66		8,670
3		WASHINGTON	L	71-75		10,804
4		CLEVELAND	W	87-75		11,685
6	at	Minnesota	L	75-80		8,644
7		DETROIT	L	63-74		12,213
9		CHARLOTTE	W	67-51		11,701

In a game pitting two expansion teams on Lifetime Television, Indiana defeated the Miami Sol in the first game for both franchises.

La'Tanc	gela Atkir	nson																	#22
Height: 6-		Weight: 1			e: March 2			Co	llege/Co	untry:	North C	arolina 1	06						
	April 5, 2006 Narch 23, 20						-round draf	t pick											
	: April 27, 20 Nay 14, 201:		d as free aç	gent															
YEAR 2006 IND	G-GS 33-1	MIN 417	FG-A 38-87	PCT .437	3FG-A 5-17	PCT .294	FT-A 18-39	PCT .462	OR 25	DR 51	TR 76	AVG 2.3	AST 22	PF-DQ 31-0	ST 18	TO 34	BLK 5	PTS 99	AVG 3,0
2006 IND	2-0	30	2-9	.222	0-0	.000	2-4	.500	10	7	17	8.5	3	2-0	1	2	2	6	3.0
Leigh A																			#2
	-3 : May 1, 200 May 19, 200				e: February	28, 1979		Со	llege/Co	untry:	Syracu	se '01							
YEAR 2003 IND	G-GS 7-0	MIN 44	FG-A 4-14	PCT .286	3FG-A 0-0	PCT .000	FT-A 2-4	PCT .500	OR 2	DR 7	TR 9	AVG 1.3	AST 1	PF-DQ 5-0	ST 0	TO 3	BLK 4	PTS 10	AVG 1.4
Sherill E	Baker																		#5
	-8 : May 22, 20 May 21, 200				e: Decemb	er 3, 1982	!	Co	llege/Co	untry:	Georgia	1'06							
YEAR 2008 IND	G-GS 13-0 STATISTIC	MIN 110	FG-A 12-37	PCT .324	3FG-A 0-1	PCT .000	FT-A 25-34	PCT .735	OR 7	DR 15	TR 22	AVG 1.7	AST 15	PF-DQ 15-0	ST 9	TO 11	BLK 1	PTS 49	AVG 3.8
Alison E		DNOTTE	AI																#43
Height: 6-	-7	Weight: 2			e: April 4, 1			Co	llege/Co	untry:	Duke 'C	17							1173
	April 4, 2007 uly 4, 2008,					aft													
YEAR	G-GS	MIN	FG-A	PCT	3FG-A	PCT	FT-A	PCT	OR	DR	TR	AVG	AST	PF-DQ	ST	TO	BLK	PTS	AVG
2007 IND 2008 IND	17-0 14-0	169 126	24-42 14-36	.571 .389	0-0 2-5	.000 .400	7-8 7-9	.875 .778	12 7	33 15	45 22	2.6 1.6	2	14-0 18-0	4 5	7	13 14	55 37	3.2 2.6
2 YEARS	31-0	295	38-78	.487	2-5	.400	14-17	.823	19	48	67	2.2	4	32-0	9	10	27	92	3.0
PLAYOFF 2007 IND	STATISTIC 4-0	CS 17	0-4	.000	0-0	.000	0-0	.000	0	2	2	0.5	1	2-0	0	1	0	0	0.0
Jenni B	enningfi	eld																	#42
Height: 6-		Weight: 1			e: October	6, 1981		Co	llege/Co	untry:	Vander	bilt '04							
	May 8, 2006		neu as nee	ayeni															
YEAR 2005 IND	G-GS 10-0	MIN 52	FG-A 3-8	PCT .375	3FG-A 0-2	PCT .000	FT-A 3-4	PCT .750	OR 3	DR 3	TR 6	AVG 0.6	AST 4	PF-DQ 5-0	ST 1	TO 4	BLK 1	PTS 9	AVG 0.9
Tully Da																			411
Tully Be Height: 5-	7	Weight: 1			e: July 19,	1972		Co	llege/Co	untry:	Austral	а							#41
Acquired:	: February 2	23, 2005, s	igned as fr	ee agent															
YEAR	G-GS	MIN	FG-A	PCT	3FG-A	PCT	FT-A	PCT	OR	DR	TR	AVG	AST	PF-DQ	ST	TO	BLK	PTS	AVG
2005 IND 2006 IND	31-31 34-34	873 1007	63-162 76-185	.389 .411	44-116 33-106	.379 .311	24-44 38-53	.545 .717	12 10	51 67	63 77	2.0 2.3	80 79	69-0 72-0	60 71	51 54	0 1	194 223	6.3
2000 IND	34-34	901	66-150	.440	33-100	.371	15-22	.682	15	60	75	2.2	92	88-0	56	53	2	180	5.3
2008 IND	30-30	876	64-158	.405	30-89	.337	17-28	.607	12	56	68	2.3	65	73-0	59	35	4	175	5.8
2009 IND	34-32	861	68-181	.376	37-107	.346	36-54	.667	12	67	79	2.3	97	76-0	62	48	8	209	6.1
2010 IND 6 YEARS	34-27 197-188	659 5177	46-120 383-956	.383 .401	26-77 203-584	.338 .348	14-24 144-225	.583 .640	18 79	55 356	73 435	2.1 2.2	54 467	64-0 442-0	48 356	40 281	4 19	132 1113	3.9 5.6
Playoff St		3177	303 730	. 101	203 304	.010	177 223	.010	,,	550	700	2.2	107	772 0	330	201	17	1113	5.0
2005 IND	4-4	152	8-25	.320	6-14	.429	5-7	.714	1	8	9	2.3	11	12-0	7	10	1	27	6.8
2006 IND	2-2	62	2-10	.200	1-3	.333	4-6	.667	0	6	6	3.0	2	7-0 17.1	1	0	0	9	4.5
2007 IND 2008 IND	6-6 3-3	215 94	13-44 7-24	.295 .292	8-28 5-18	.286 .278	10-12 1-1	.833 1.000	5 4	11 3	16 7	2.7 2.3	19 7	17-1 8-0	11 3	8 1	0	44 20	7.3 6.7
2009 IND	10-10	224	18-53	.340	10-32	.313	7-10	.700	5	18	23	2.3	20	25-0	12	11	1	53	5.3
2010 IND	3-3	66	6-14	.429	4-9	.444	0-0	.000	0	2	2	0.7	4	5-0	2	5	0	16	5.3
6 YEARS	28-28	813	54-170	.318	34-104	.327	27-36	.750	15	48	63	2.3	63	74-1	36	35	2	169	6.0

In six Fever seasons, Tully Bevilaqua started 188 of the 197 games in which she played, and made six trips to the playoffs.

Shanno Height: 5-: Acquired: Waived: M	2 February 1	Weight: 1 14, 2010, s	30 signed as fre		e: Decemb	er 6, 1985	i	Co	ollege/Cou	untry:	Tennes	ssee '08							#0
YEAR 2011 IND	G-GS 31- 3	MIN 439	FG-A 41-115	PCT .357	3FG-A 17-44	PCT .386	FT-A 23-30	PCT .767	OR 12	DR 29	TR 41	AVG 1.3	AST 54	PF-DQ 33-0	ST 30	TO 37	BLK 0	PTS 122	AVG 3.9
PLAYOFF 2011 IND	STATISTI 6-0	CS 69	3-16	.188	0-5	.000	1-2	.500	0	4	4	0.7	12	8-0	3	6	1	7	1.2
LaTova	Rond																		#10
Height: 5-	7	Weight: 1			e: February	13, 1984		Co	ollege/Cou	untry:	Missou	ri '06							# 10
YEAR 2008 IND PLAYOFF 2008 IND	G-GS 32-1 STATISTI	MIN 325	FG-A 26-90	PCT .289	3FG-A 9-42	PCT .214	FT-A 13-16	PCT .813	OR 7	DR 24	TR 31	AVG 1.0	AST 27	PF-DQ 56-0	ST 15	TO 33	BLK 4	PTS 74	AVG 2.3
Angie B	raziel																		#45
	May 15, 20		69 hivers from 0 Washington, FG-A 50-115	Charlotte					ollege/Cou r Nikki Mc OR 21	,				draft pick PF-DQ 27-0	ST 9	TO 20	BLK 13	PTS 127	AVG 5.5
			00 110	. 100	0.	.000	27 00			00		0.0	•	2, 0	,	20			
Jessica Height: 6-: Acquired: Waived: S	3 February 1	Weight: 1 13, 2013, s	70 igned as fre		e: February	/ 23, 1988	1	Co	ollege/Cou	untry:	North C	Carolina "	11						#51
YEAR 2013 IND	G-GS 30-2	MIN 439	FG-A 69-157	PCT .439	3FG-A 0-0	PCT .000	FT-A 20-27	PCT .741	OR 50	DR 71	TR 121	AVG 4.0	AST 17	PF-DQ 38-0	ST 17	TO 34	BLK 31	PTS 158	AVG 5.3
Coretta	Brown																		#14
Height: 5-1 Acquired: Waived: N	May 1, 200		46 an Antonio,		e: October alie William		ange for S		vley and C)3						
YEAR 2003 IND 2004 IND 2005 IND 3 YEARS	G-GS 30-2 26-0 6-0 62-2	MIN 522 398 23 943	FG-A 61-164 37-108 2-5 100-277	PCT .372 .343 .400 .361	3FG-A 36-100 20-56 2-5 58-161	PCT .360 .357 .400 .360	FT-A 28-33 10-16 0-0 38-49	PCT .848 .625 .000 .776	OR 11 10 0 21	DR 30 24 2 56	TR 41 34 2 77	AVG 1.4 1.3 0.3 1.3	AST 31 41 3 75	PF-DQ 30-0 31-0 1-0 63-0	ST 21 7 1 29	TO 36 31 3 70	BLK 4 1 0 5	PTS 186 104 6 296	AVG 6.2 4.0 1.0 4.9

Coretta Brown's 26 points on June 26, 2003 were the most (tied) by a Fever rookie not named Tamika Catchings.

Tamika	Catching	IS																	#24
Height: 6- Drafted: A		Weight : 1 1, First ro	67 E und (3rd ove		e: July 21, 1 01 WNBA Di			Co	llege/Co	untry:	Tennes	see '01							
YEAR	G-GS	MIN	FG-A	PCT	3FG-A	PCT	FT-A	PCT	OR	DR	TR	AVG	AST	PF-DQ	ST	то	BLK	PTS	AVG
2001 IND			, INJURED L																
2002 IND	32-32	1167	184-439	.419	76-193	.394	150-184	.815	92	184	276	8.6	118	105-2	94	82	43	594	18.6
2003 IND	34-34	1210	221-512	.432	74-191	.387	155-183	.847	82	190	272	8.0	114	122-2	72	102	35	671	19.7
2004 IND	34-33	1149	180-468	.385	56-167	.335	152-178	.854	79	170	249	7.3	115	90-2	67	77	38	568	16.7
2005 IND	34-34	1174	157-410	.383	35-123	.285	152-193	.788	69	195	264	7.8	143	96-1	90	91	16	501	14.7
2006 IND	32-32	1071	162-398	.407	32-107	.299	165-204	.809	68	172	240	7.5	119	90-0	94	79	35 22	521	16.3
2007 IND	21-21	678 694	108-259	.417 .391	23-74	.311	109-133	.820 .800	54 48	135 109	189	9.0	98 83	64-0 74-1	66 49	62 61	11	348	16.6
2008 IND 2009 IND	25-17 34-34	1084	101-258 157-407	.386	38-88 40-122	.432	92-115 158-181	.873	46 86	159	157 245	6.3 7.2	107	92-0	99	88	18	332 512	13.3 15.1
2010 IND	34-34	1068	207-428	.484	47-105	.448	157-185	.849	57	185	245	7.1	135	93-3	77	93	30	618	18.2
2010 IND	33-33	1040	168-384	.438	32-92	.348	143-162	.883	63	170	233	7.1	115	69-0	67	73	30	511	15.5
2011 IND	34-34	1036	200-463	.432	50-132	.379	140-162	.864	62	196	258	7.6	107	84-0	70	59	29	590	17.4
2012 IND	30-30	942	179-452	.396	36-112	.321	136-158	.861	45	168	213	7.1	71	74-0	85	51	31	530	17.7
13 YRS	377-368	12298	2024-4878		539-1506		1709-2038		805	2033	2838	7.5	1325	1053-11	930	918	338	6296	16.7
	STATISTIC		2024 4070	.415	337 1300	.550	1707 2030	.007	003	2000	2000	7.5	1323	1000 11	750	710	550	0270	10.7
2002 IND	3-3	103	22-45	.489	8-21	.381	9-11	.818	12	20	32	10.7	7	7-0	4	11	1	61	20.3
2005 IND	4-4	146	21-59	.356	5-12	.417	22-28	.786	13	24	37	9.3	9	13-1	8	11	1	69	17.3
2006 IND	2-2	62	10-31	.323	4-8	.500	4-6	.667	2	10	12	6.0	7	8-0	2	6	1	28	14.0
2007 IND	6-6	196	27-73	.370	5-19	.263	36-41	.878	12	54	66	11.0	19	15-0	13	10	3	95	15.8
2008 IND	3-3	113	15-34	.441	3-11	.273	28-30	.933	3	20	23	7.7	18	12-0	3	11	2	61	20.3
2009 IND	10-10	357	56-122	.459	9-36	.250	51-60	.850	24	80	104	10.4	54	34-1	33	34	14	172	17.2
2010 IND	3-3	107	19-46	.413	5-14	.357	13-16	.813	5	21	26	8.7	9	7-0	9	3	2	56	18.7
2011 IND	6-5	190	19-57	.333	4-15	.267	18-23	.783	19	31	50	8.3	14	17-0	13	15	3	60	10.0
2012 IND	10-10	354	56-149	.376	17-52	.327	61-68	.897	18	67	85	8.5	31	29-0	23	27	18	190	19.0
2013 IND	4-4	116	18-46	.391	2-10	.200	16-22	.727	6	25	31	7.8	9	10-0	6	11	1	54	13.5
10 YEARS	51-50	1744	267-667	.400	65-203	.320	267-315	.848	112	354	466	9.1	178	152-2	114	137	48	866	17.0
Joy Che																			#21
Height: 6-	·1 \	Weight: 2	001 F	Rirthdat	e: June 25,	1000		Co		instru.	Duka 1								
								CC	llege/Co	unu y:	Duke I	U							
		, Third ro	und (35th ove					CC	niege/Co	unu y:	Duke I	U							
Waived: N	Лау 14, 2010	, Third roi D	und (35th ove	erall), 20				CC.	niege/Co	unu y:	Duke 1	U							
Waived: N Acquired:	May 14, 2010 July 11, 20	, Third roi D		erall), 20				CC.	niege/Co	unu y:	Duke 1	U							
Waived: N Acquired:	Лау 14, 2010	, Third roi D	und (35th ove	erall), 20				G.	illege/Co	unu y:	Duke 1	U							
Waived: N Acquired: Waived: N	May 14, 2010 July 11, 20 May 3, 2011	, Third roo) 10, re-sig	und (35th ove ned as free a	erall), 20 agent	010 WNBA D	raft	ET A		J				лет	DE DO	ет	TO	DI V	DTC	AVC
Waived: N Acquired: Waived: N YEAR	May 14, 2010 : July 11, 20 May 3, 2011 G-GS	, Third roo 0 10, re-sig MIN	und (35th ove ned as free a FG-A	erall), 20 agent PCT	010 WNBA D 3FG-A	PCT	FT-A	PCT	OR	DR	TR	AVG	AST 1	PF-DQ	ST	TO 5		PTS	AVG
Waived: M Acquired: M Waived: M YEAR 2010 IND	May 14, 2010 July 11, 20 May 3, 2011 G-GS 7-0	, Third roo 0 10, re-sig MIN 34	und (35th ove ned as free a	erall), 20 agent	010 WNBA D	raft	FT-A 4-4		J				AST 1	PF-DQ 7-0	ST 0	TO 5	BLK 0	PTS 15	AVG 2.1
Waived: M Acquired: Waived: M YEAR 2010 IND PLAYOFF	May 14, 2010 : July 11, 20 May 3, 2011 G-GS 7-0 : STATISTIC	, Third roo 0 10, re-sig MIN 34 CS	ned as free a FG-A 5-12	erall), 20 agent PCT	010 WNBA D 3FG-A	PCT		PCT	OR	DR	TR	AVG							
Waived: M Acquired: M Waived: M YEAR 2010 IND	May 14, 2010 : July 11, 20 May 3, 2011 G-GS 7-0 : STATISTIC	, Third roo 0 10, re-sig MIN 34	ned as free a FG-A 5-12	erall), 20 agent PCT	010 WNBA D 3FG-A	PCT		PCT	OR	DR	TR	AVG							
Waived: M Acquired: M Waived: M YEAR 2010 IND PLAYOFF 2010 IND	May 14, 2010 July 11, 20 May 3, 2011 G-GS 7-0 STATISTIC	, Third roo 0 10, re-sig MIN 34 CS O NOT PL	ned as free a FG-A 5-12	erall), 20 agent PCT	010 WNBA D 3FG-A	PCT		PCT	OR	DR	TR	AVG							2.1
Waived: M Acquired: M Waived: M YEAR 2010 IND PLAYOFF 2010 IND Karima	Ay 14, 2010 - July 11, 20 Ay 3, 2011 G-GS 7-0 - STATISTIC DIE	, Third roo 0 10, re-sig MIN 34 CS D NOT PL	ned as free a FG-A 5-12	erall), 20 agent PCT .417	3FG-A 1-3	PCT .333	4-4	PCT 1.000	OR 0	DR 3	TR 3	AVG 0.4							
Waived: M Acquired: M Waived: M YEAR 2010 IND PLAYOFF 2010 IND Karima Height: 6-	Ay 14, 2010 - July 11, 20 Ay 3, 2011 G-GS 7-0 - STATISTIC DIE Christma 0	, Third roo 0 10, re-sig MIN 34 CS O NOT PL Weight: 1	red as free a FG-A 5-12 AY	erall), 20 agent PCT .417	3FG-A 1-3	PCT .333	4-4	PCT 1.000	OR	DR 3	TR 3	AVG 0.4							2.1
Waived: M Acquired: M Waived: M YEAR 2010 IND PLAYOFF 2010 IND Karima Height: 6-	Ay 14, 2010 - July 11, 20 Ay 3, 2011 G-GS 7-0 - STATISTIC DIE Christma 0	, Third roo 0 10, re-sig MIN 34 CS O NOT PL Weight: 1	ned as free a FG-A 5-12	erall), 20 agent PCT .417	3FG-A 1-3	PCT .333	4-4	PCT 1.000	OR 0	DR 3	TR 3	AVG 0.4							2.1
Waived: M Acquired: M Waived: M YEAR 2010 IND PLAYOFF 2010 IND Karima Height: 6-	Ay 14, 2010 - July 11, 20 Ay 3, 2011 G-GS 7-0 - STATISTIC DIE Christma 0	, Third roo 0 10, re-sig MIN 34 CS O NOT PL Weight: 1	red as free a FG-A 5-12 AY	erall), 20 agent PCT .417	3FG-A 1-3	PCT .333	4-4	PCT 1.000	OR 0	DR 3	TR 3	AVG 0.4						15	2.1
Waived: M Acquired: M YEAR 2010 IND PLAYOFF 2010 IND Karima Height: 6- Acquired:	Ay 14, 2010 - July 11, 20 Ay 3, 2011 G-GS 7-0 - STATISTIC DIE Christma 0 V - July 2, 201	, Third roo 10, re-sig MIN 34 CS D NOT PL 38 Weight: 1 2, from To	red as free a FG-A 5-12 AY 80 Fullsa, in excha	PCT .417	3FG-A 1-3	PCT .333	989	PCT 1.000	OR 0	DR 3	TR 3 Duke '1	AVG 0.4	1	7-0	0	5	0	15	2.1 # 11
Waived: M Acquired: M YEAR 2010 IND PLAYOFF 2010 IND Karima Height: 6- Acquired: YEAR	May 14, 2010: July 11, 20 May 3, 2011 G-GS 7-0 STATISTIC DIC Christma 0 July 2, 201.	, Third roo) 10, re-sig MIN 34 CS) NOT PL 38 Weight: 1 22, from To	FG-A 5-12 AY 80 Eulsa, in excha	PCT Birthdat ange for	3FG-A 1-3 te: September Roneeka He	PCT .333	989 FT-A	PCT 1.000	OR 0	DR 3	TR 3 Duke '1	AVG 0.4	AST	7-0	0 ST	5 TO	0 BLK	15 PTS	#11 AVG
Waived: M Acquired: M YEAR 2010 IND PLAYOFF 2010 IND Karima Height: 6- Acquired: YEAR 2012 IND	Aiy 14, 2010 Aiy 14, 2010 Aiy 3, 2011 G-GS 7-0 STATISTIC Christma 0 V July 2, 201 G-GS 16-0	, Third roo) 10, re-sig MIN 34 CS) NOT PL 3S Weight: 1 2, from To MIN 174	FG-A 16-51 103 Sife over	PCT .417 Birthdat ange for .314	3FG-A 1-3 Te: September Roneeka Ho 3FG-A 7-22	PCT .333	989 FT-A 7-14	PCT 1.000	OR 0	DR 3	TR 3 Duke '1 TR 36	AVG 0.4 1 AVG 2.3	AST 13	7-0 PF-DQ 11-0	0 ST 13	5 TO 8	BLK 4	15 PTS 46	#11 AVG 2.9
Waived: M Acquired: M YEAR 2010 IND PLAYOFF 2010 IND Karima Height: 6- Acquired: YEAR 2012 IND 2013 IND 2 YEARS	Aigy 14, 2010 Aigy 11, 20 Aigy 3, 2011 G-GS 7-0 STATISTIC Christma 0 V G-GS 16-0 34-28	, Third roo 10, re-sig MIN 34 CS D NOT PL 35 Weight: 1 2, from To MIN 174 913 1087	red as free a FG-A 5-12 AY 80 FG-A ulsa, in exch: FG-A 16-51 101-271	PCT .417 Birthdat ange for PCT .314 .273	3FG-A 1-3 3FG-A 1-3 3FG-A 7-22 30-100	PCT .333 er 11, 1 odges PCT .318 .300	989 FT-A 7-14 60-74	PCT 1.000 Cc PCT .500 .811	OR 0	DR 3	TR 3 Duke '1 TR 36 141	AVG 0.4 AVG 2.3 4.1	AST 13 37	7-0 PF-DQ 11-0 81-1	ST 13 63	TO 8 42 50	0 BLK 4 11	PTS 46 292 338	2.1 #11 AVG 2.9 8.6
Waived: M Acquired: M YEAR 2010 IND PLAYOFF 2010 IND Karima Height: 6- Acquired: YEAR 2012 IND 2013 IND 2 YEARS	Aigy 14, 2010 Aigy 14, 2010 Aigy 3, 2011 G-GS 7-0 STATISTIC Christma 0 V July 2, 201 G-GS 16-0 34-28 50-28	, Third roo 10, re-sig MIN 34 CS D NOT PL 38 Weight: 1 2, from To MIN 174 913 1087 CS 32	red as free a FG-A 5-12 AY 80 FG-A ulsa, in exch: FG-A 16-51 101-271	PCT .417 Birthdat ange for PCT .314 .273	3FG-A 1-3 :e: Septembe : Roneeka Ho 3FG-A 7-22 30-100 37-122 1-6	PCT .333 .333	989 FT-A 7-14 60-74 67-88	PCT 1.000 Cc PCT .500 .811	OR 0 OR 13 64 77 3	DR 3 untry: DR 23 77 100 5	TR 3 Duke '1 TR 36 141 177 8	AVG 0.4 AVG 2.3 4.1 3.5 2.7	AST 13 37 50	7-0 PF-DQ 11-0 81-1 92-1 5-0	ST 13 63	5 TO 8 42	BLK 4 11 15	PTS 46 292 338 9	2.1 #11 AVG 2.9 8.6 6.8 3.0
Waived: M Acquired: M YEAR 2010 IND PLAYOFF 2010 IND Height: 6- Acquired: YEAR 2012 IND 2013 IND 2 YEARS PLAYOFF 2012 IND 2013 IND 2013 IND	Aigney 14, 2010 Aigney 14, 2011 Aigney 3, 2011 Aign	MIN 34 CS D NOT PL 38 Weight: 1 74 913 1087 CS 32 123	FG-A 5-12 AY 80 FG-A 16-51 101-211 117-322 2-8 18-45	PCT .417 Birthdat ange for PCT .314 .273 .363 .250 .400	3FG-A 1-3 1-3 1-3 3FG-A 7-22 30-100 37-122 1-6 2-7	PCT .333 PCT .318 .300 .303 .167 .286	989 FT-A 7-14 60-74 67-88 4-4 5-8	PCT 1.000 Ccc PCT .500 .811 .761 1.000 .625	OR 0 Ollege/Col OR 13 64 77 3 12	DR 3 untry: DR 23 77 100 5 12	TR 3 Duke 1 TR 36 141 177 8 24	AVG 0.4 AVG 2.3 4.1 3.5 2.7 6.0	AST 13 37 50	7-0 PF-DQ 11-0 81-1 92-1 5-0 15-0	ST 13 63 76 1 4	TO 8 42 50 2 14	BLK 4 11 15	PTS 46 292 338 9 43	#11 AVG 2.9 8.6 6.8 3.0 10.8
Waived: M Acquired: Waived: M YEAR 2010 IND PLAYOFF 2010 IND Karima Height: 6- Acquired: YEAR 2012 IND 2013 IND 2 YEARS PLAYOFF 2012 IND	Aignorman (Aignorman Aignorman Aigno	, Third roo 10, re-sig MIN 34 CS D NOT PL 38 Weight: 1 2, from To MIN 174 913 1087 CS 32	FG-A 5-12 AY 80 FJ-S-12 AY FG-A 16-51 101-271 117-322 2-8	PCT .417 Birthdat ange for PCT .314 .273 .363 .250	3FG-A 1-3 :e: Septembe : Roneeka Ho 3FG-A 7-22 30-100 37-122 1-6	PCT .333 .333	989 FT-A 7-14 60-74 67-88	PCT 1.000 Cc PCT 500 .811 .761 1.000	OR 0 OR 13 64 77 3	DR 3 untry: DR 23 77 100 5	TR 3 Duke '1 TR 36 141 177 8	AVG 0.4 AVG 2.3 4.1 3.5 2.7	AST 13 37 50	7-0 PF-DQ 11-0 81-1 92-1 5-0	ST 13 63 76 1	TO 8 42 50 2	BLK 4 11 15	PTS 46 292 338 9	2.1 #11 AVG 2.9 8.6 6.8 3.0
Waived: N Acquired: Waived: N YEAR 2010 IND PLAYOFF 2010 IND Karima Height: 6- Acquired: YEAR 2012 IND 2013 IND 2 YEARS PLAYOFF 2012 IND 2013 IND 2013 IND 2013 IND 2 YEARS	Aigu 14, 2010, July 11, 20 Aigu 3, 2011 G-GS 7-0 STATISTIC Christma 0 V July 2, 201. G-GS 16-0 34-28 50-28 STATISTIC 3-0 4-4 7-4	, Third roi) 10, re-sig MIN 34 CS) NOT PL 35 Weight: 1 2, from Ti MIN 174 913 1087 CS 32 123 163	FG-A 5-12 AY 80 FG-A 16-51 101-211 117-322 2-8 18-45	PCT .417 Birthdat ange for PCT .314 .273 .363 .250 .400	3FG-A 1-3 1-3 1-3 3FG-A 7-22 30-100 37-122 1-6 2-7	PCT .333 PCT .318 .300 .303 .167 .286	989 FT-A 7-14 60-74 67-88 4-4 5-8	PCT 1.000 Ccc PCT .500 .811 .761 1.000 .625	OR 0 Ollege/Col OR 13 64 77 3 12	DR 3 untry: DR 23 77 100 5 12	TR 3 Duke 1 TR 36 141 177 8 24	AVG 0.4 AVG 2.3 4.1 3.5 2.7 6.0	AST 13 37 50	7-0 PF-DQ 11-0 81-1 92-1 5-0 15-0	ST 13 63 76 1 4	TO 8 42 50 2 14	BLK 4 11 15	PTS 46 292 338 9 43	2.1 #11 AVG 2.9 8.6 6.8 3.0 10.8 7.4
Waived: N Acquired: Waived: N YEAR 2010 IND PLAYOFF 2010 IND Earling Earling YEAR 2012 IND 2013 IND 2 YEARS PLAYOFF 2012 IND 2013 IND 2 YEARS Layshia	Aign 14, 2010 Aign 17, 20 Aign 27, 20 Aign	, Third roi) 10, re-sig MIN 34 CS) NOT PL 38 Weight: 1 2, from Ti MIN 174 913 1087 CS 32 123 163 On	FG-A 5-12 AY 80 Eulsa, in exchi- 101-271 117-322 2-8 18-45 20-53	PCT .417 Birthdat ange for PCT .314 .273 .363 .250 .400 .377	3FG-A 1-3 1-3 1-3 1-3 1-3 1-3 1-4 1-6 2-7 3-13	PCT .333 .300 .303 .167 .286 .231	989 FT-A 7-14 60-74 67-88 4-4 5-8	PCT 1.000 Ccc PCT 500 8111 7.761 1.000 625 7.750	OR 0 OR 13 64 77 3 12 15	DR 3	TR 3 Duke 1 TR 36 141 177 8 24 32	AVG 0.4 AVG 2.3 4.1 3.5 2.7 6.0 4.6	AST 13 37 50	7-0 PF-DQ 11-0 81-1 92-1 5-0 15-0	ST 13 63 76 1 4	TO 8 42 50 2 14	BLK 4 11 15	PTS 46 292 338 9 43	#11 AVG 2.9 8.6 6.8 3.0 10.8
Waived: N Acquired: N YEAR 2010 IND PLAYOFF 2010 IND Karima Height: 6- Acquired: YEAR 2012 IND 2013 IND 2 YEARS PLAYOFF 2012 IND 2013 IND 2 YEARS LAYSHiz Height: 5-	Aign 14, 2010 Aign 27, 2011 Ai	, Third roi) 10, re-sig MIN 34 SS O NOT PL 38 Weight: 1 22, from To MIN 174 913 1087 SS 32 123 163 On Weight: 1	FG-A 5-12 AY 80 E 101-271 117-322 2-8 18-05-3 40 E	PCT .417 Birthdat ange for .214 .273 .363 .250 .400 .377	3FG-A 1-3 1-3 1-3 1-3 1-3 1-3 1-3 1-3 1-3 1-6 2-7 2-7 3-13 1-6 2-7 3-13 1-6 2-7 1-6 2-7 1-6 2-7 1-7 1-6 2-7 1-7 1-7 1-7 1-7 1-7 1-7 1-7 1-7 1-7 1	PCT .333 .333 .333 .333 .333 .333 .333 .3	989 FT-A 7-14 60-74 67-88 4-4 5-8	PCT 1.000 Ccc PCT 500 8111 7.761 1.000 625 7.750	OR 0 Ollege/Col OR 13 64 77 3 12	DR 3	TR 3 Duke 1 TR 36 141 177 8 24 32	AVG 0.4 AVG 2.3 4.1 3.5 2.7 6.0 4.6	AST 13 37 50	7-0 PF-DQ 11-0 81-1 92-1 5-0 15-0	ST 13 63 76 1 4	TO 8 42 50 2 14	BLK 4 11 15	PTS 46 292 338 9 43	2.1 #11 AVG 2.9 8.6 6.8 3.0 10.8 7.4
Waived: N Acquired: N YEAR 2010 IND PLAYOFF 2010 IND Karima Height: 6- Acquired: YEAR 2012 IND 2013 IND 2 YEARS PLAYOFF 2012 IND 2013 IND 2 YEARS LAYSHiz Height: 5-	Aign 14, 2010 Aign 27, 2011 Ai	, Third roi) 10, re-sig MIN 34 SS O NOT PL 38 Weight: 1 22, from To MIN 174 913 1087 SS 32 123 163 On Weight: 1	FG-A 5-12 AY 80 Eulsa, in exchi- 101-271 117-322 2-8 18-45 20-53	PCT .417 Birthdat ange for .214 .273 .363 .250 .400 .377	3FG-A 1-3 1-3 1-3 1-3 1-3 1-3 1-3 1-3 1-3 1-6 2-7 2-7 3-13 1-6 2-7 3-13 1-6 2-7 1-6 2-7 1-6 2-7 1-7 1-6 2-7 1-7 1-7 1-7 1-7 1-7 1-7 1-7 1-7 1-7 1	PCT .333 .333 .333 .333 .333 .333 .333 .3	989 FT-A 7-14 60-74 67-88 4-4 5-8	PCT 1.000 Ccc PCT 500 8111 7.761 1.000 625 7.750	OR 0 OR 13 64 77 3 12 15	DR 3	TR 3 Duke 1 TR 36 141 177 8 24 32	AVG 0.4 AVG 2.3 4.1 3.5 2.7 6.0 4.6	AST 13 37 50	7-0 PF-DQ 11-0 81-1 92-1 5-0 15-0	ST 13 63 76 1 4	TO 8 42 50 2 14	BLK 4 11 15	PTS 46 292 338 9 43	2.1 #11 AVG 2.9 8.6 6.8 3.0 10.8 7.4
Waived: N Acquired: Waived: N YEAR 2010 IND PLAYOFF 2010 IND Earlina Height: 6 Acquired: YEAR 2012 IND 2013 IND 2 YEARS PLAYOFF 2012 IND 2013 IND 2 YEARS Layshia Height: 5 Drafted: A	Aign 14, 2010 Aign 14, 2010 Aign 27, 2011 Ai	, Third roi of the control of the co	FG-A 5-12 AY 80 Eulsa, in exchi- 101-271 117-322 2-8 18-45 20-53 40 Eund (9th ove	PCT .417 Birthdat ange for .314 .273 .363 .400 .377	3FG-A 1-3 1-3 e: Septembe Roneeka Ho 3FG-A 7-22 30-100 37-122 1-6 2-7 3-13	PCT .333 PCT .318 .300 .303 .167 .286 .231	989 FT-A 7-14 60-74 67-88 4-4 5-8 9-12	PCT 1.000 Ccc PCT .500 .811 .761 1.000 .625 .750 Ccc	OR 0 OR 13 64 77 3 12 15	DR 3 untry: DR 23 77 100 5 12 17	TR 3 Duke 1 TR 36 141 177 8 24 32	AVG 0.4 AVG 2.3 4.1 3.5 2.7 6.0 4.6	AST 13 37 50 1 9	7-0 PF-DQ 11-0 81-1 92-1 5-0 15-0 20-0	ST 13 63 76 1 4 5	TO 8 42 50 2 14 16	BLK 4 11 15 1 2 3	PTS 46 292 338 9 43 52	2.1 #11 AVG 2.9 8.6 6.8 3.0 10.8 7.4 #5
Waived: N Acquired: N YEAR 2010 IND PLAYOFF 2010 IND Karima Height: 6- Acquired: N 2012 IND 2013 IND 2 YEARS PLAYOFF 2012 IND 2013 IND 2 YEARS Layshia Height: 5- Drafted: A	Aign 14, 2010; Aign 14, 2010; Aign 23, 2011 G-GS 7-0 STATISTIC O Christma 0 4-2 S-2 S-2 S-3-0 S-3-0	, Third roi) 10, re-sig MIN 34 SS SS Weight: 1 174 913 1087 SS 32 123 163 On Weight: 1 37 On	FG-A 5-12 AY 80 Fulsa, in exch. FG-A 16-51 101-271 117-322 2-8 18-45 20-53 40 E und (9th over	PCT .314 .273 .363 .400 .377	3FG-A 1-3 Te: September Ronecka He 3FG-A 7-22 30-100 37-122 1-6 2-7 3-13 Te: May 2, 19 13 WNBA Di 3FG-A	PCT .333 .300 .303 .307 .286 .231 .PCT	989 FT-A 7-14 60-74 67-88 4-4 5-8 9-12	PCT 1.000 Ccc PCT 1.000 PCT Ccc PCT	OR 0 OR 13 64 77 3 12 15 OR 00 OR	DR 3 untry: DR 23 77 100 5 12 17	TR 3 Duke '1 TR 36 141 177 8 24 32 Californ	AVG 0.4 1 AVG 2.3 4.1 3.5 2.7 6.0 4.6 AVG 4.6 AVG 4.6	AST 13 37 50 1 9 10	7-0 PF-DQ 11-0 81-1 92-1 5-0 15-0 20-0	ST 13 63 76 1 4 5 5	TO 8 42 50 2 14 16	BLK 4 11 15 1 2 3 BLK	PTS 46 292 338 9 43 52	2.1 #11 AVG 2.9 8.6 6.8 3.0 10.8 7.4 #5
Waived: N Acquired: N YEAR 2010 IND PLAYOFF 2010 IND EXAMPLE 2010 IND Karima Height: 6- Acquired: YEAR 2012 IND 2013 IND 2 YEARS PLAYOFF 2012 IND 2013 IND 2 YEARS Layshia Height: 5- Drafted: A YEAR 2013 IND	Aign 14, 2010 Aign 14, 2010 Aign 27, 2011 Ai	Third rot o o o to t	FG-A 5-12 AY 80 Eulsa, in exchi- FG-B 16-51 101-271 117-322 2-8 18-45 20-53	PCT .417 Birthdat ange for .314 .273 .363 .400 .377	3FG-A 1-3 1-3 e: Septembe Roneeka Ho 3FG-A 7-22 30-100 37-122 1-6 2-7 3-13	PCT .333 PCT .318 .300 .303 .167 .286 .231	989 FT-A 7-14 60-74 67-88 4-4 5-8 9-12	PCT 1.000 Ccc PCT .500 .811 .761 1.000 .625 .750 Ccc	OR 0 OR 13 64 77 3 12 15	DR 3 untry: DR 23 77 100 5 12 17	TR 3 Duke 1 TR 36 141 177 8 24 32	AVG 0.4 AVG 2.3 4.1 3.5 2.7 6.0 4.6	AST 13 37 50 1 9	7-0 PF-DQ 11-0 81-1 92-1 5-0 15-0 20-0	ST 13 63 76 1 4 5	TO 8 42 50 2 14 16	BLK 4 11 15 1 2 3	PTS 46 292 338 9 43 52	2.1 #11 AVG 2.9 8.6 6.8 3.0 10.8 7.4 #5
Waived: N Acquired: N YEAR 2010 IND PLAYOFF 2010 IND Examinate Height: 6- Acquired: VEAR 2012 IND 2013 IND 2 YEARS PLAYOFF 2012 IND 2013 IND 2 YEARS Layshia Height: 5- Drafted: # YEAR 2013 INOT PLAYOFF PLAY	Agy 14, 2010; Agy 14, 2010; Agy 3, 2011 G-GS 7-0 STATISTIC O July 2, 201 G-GS 16-0 34-28 50-28 STATISTIC 3-0 4-4 7-4 Clarend 9 G-GS 3-0 4-4 5-7-4 STATISTIC G-GS 3-0 4-4 STATISTIC	, Third rot of of the control of the	FG-A 5-12 2-8 18-45 20-53 40 FG-A 55-166	PCT .314 .273 .363 .363 .377 .38irthdat arallo, 20 .250 .400 .377 .251 .371 .371 .371 .371 .371 .371 .371 .37	3FG-A 1-3 ae: September Roneeka He 3FG-A 7-22 30-100 37-122 1-6 2-7 3-13 ae: May 2, 19 13 WNBA Dr 3FG-A 7-27	PCT .333 .300 .303 .167 .286 .231 .259	989 FT.A 7-14 60-74 67-88 4-4 5-8 9-12 FT.A 9-22	PCT 1.000 Ccc PCT 1.000 PCT .750 Ccc PCT .409	OR 0 OR 13 64 77 3 12 15 OR 18	DR 3 untry: DR 23 77 100 5 12 17 untry: DR 36	TR 3 Duke 1 TR 36 141 1777 8 24 32 Californ TR 54	AVG 0.4 AVG 1.8 AVG 1.8	AST 13 37 50 1 9 10	PF-DQ 11-0 81-1 92-1 5-0 15-0 20-0	ST 13 63 76 1 4 5 5	TO 8 42 50 2 14 16	BLK 4 11 15 1 2 3 3	PTS 46 292 338 9 43 52 PTS 126	2.1 #111 AVG 2.9 8.6 6.8 3.0 10.8 7.4 #5
Waived: N Acquired: N YEAR 2010 IND PLAYOFF 2010 IND EXAMPLE 2010 IND Karima Height: 6- Acquired: YEAR 2012 IND 2013 IND 2 YEARS PLAYOFF 2012 IND 2013 IND 2 YEARS Layshia Height: 5- Drafted: A YEAR 2013 IND	Aign 14, 2010 Aign 14, 2010 Aign 27, 2011 Ai	Third rot o o o to t	FG-A 5-12 AY 80 Fulsa, in exch. FG-A 16-51 101-271 117-322 2-8 18-45 20-53 40 E und (9th over	PCT .314 .273 .363 .400 .377	3FG-A 1-3 Te: September Ronecka He 3FG-A 7-22 30-100 37-122 1-6 2-7 3-13 Te: May 2, 19 13 WNBA Di 3FG-A	PCT .333 .300 .303 .307 .286 .231 .PCT	989 FT-A 7-14 60-74 67-88 4-4 5-8 9-12	PCT 1.000 Ccc PCT 1.000 PCT Ccc PCT	OR 0 OR 13 64 77 3 12 15 OR 00 OR	DR 3 untry: DR 23 77 100 5 12 17	TR 3 Duke '1 TR 36 141 177 8 24 32 Californ	AVG 0.4 1 AVG 2.3 4.1 3.5 2.7 6.0 4.6 AVG 4.6 AVG 4.6	AST 13 37 50 1 9 10	7-0 PF-DQ 11-0 81-1 92-1 5-0 15-0 20-0	ST 13 63 76 1 4 5 5	TO 8 42 50 2 14 16	BLK 4 11 15 1 2 3 BLK	PTS 46 292 338 9 43 52	2.1 #11 AVG 2.9 8.6 6.8 3.0 10.8 7.4 #5

Exclusively with Indiana, Catchings ranks among WNBA career leaders in points, rebounds, assists, steals, blocks, FTs & 3-pt FGs.

leight: 6		Weight: 2			e: June 24,	1985		Col	lege/Cou	untry:	Ohio St	ate '07							
Acquired	: June 17, 2	009, signe	ed as free ag	ent															
/EAR	G-GS	MIN	FG-A	PCT	3FG-A	PCT	FT-A	PCT	OR	DR	TR	AVG	ΔST	PF-DQ	ST	то	BLK	PTS	Α
009 IND	26-0	181	29-55	.527	0-0	.000	14-20	.700	15	25	40	1.5	6	38-0	7	21	14	72	_
10 IND	33-0	469	96-168	.571	1-7	.143	50-69	.725	27	66	93	2.8	15	65-0	14	40	27	243	
11 IND	34-8	717	145-274	.529	0-3	.000	73-104	.702	50	113	163	4.8	17	77-1	27	55	45	363	1
12 IND	34-2	514	84-179	.469	1-3	.333	60-81	.741	35	80	115	3.4	22	62-0	23	51	26	229	
13 IND			S. INJURED			.000	00 01		00	00		0.1		02 0		٠.			
YEARS		1881	354-676	.524	2-13	.154	197-274	.719	127	284	411	3.2	60	242-1	71	167	112	907	
AYOFF			334 070	.524	2 13	.134	177 214	.,,,,	127	204	411	5.2	00	272 1	, ,	107	112	707	
09 IND	9-0	55	14-25	.560	0-0	.000	9-11	.818	1	10	11	1.2	3	9-0	2	3	8	37	
10 IND	3-0	46	9-17	.529	0-0	.000	3-3	1.000	6	10	16	5.3	0	5-0	2	4	4	21	
11 IND	6-0	99	20-36	.556	0-0	.000	6-7	.857	9	14	23	3.8	0	14-0	3	10	1	46	
12 IND	7-0	71	13-27	.481	0-0	.000	1-1	1.000	6	10	16	2.3	5	8-0	1	10	5	27	
3 IND			S, INJURED		0.0	.000		1.000	·	10	10	2.5	J	0 0		10	J	21	
EARS	25-0	271	56-105	.533	0-0	.000	19-22	.864	22	44	66	2.6	8	36-0	8	27	18	131	
L/ 11 (O	200	27.	00 100	.000	0.0	.000	.,	.001		• • •	00	2.0	·	000	Ü				
	eForge																		į
ight: 5- quired		Weight: 1 , 2006, fro	60 E om Phoenix,		e: April 14, ange for Kel			Col	lege/Cou	untry:	Nebras	ka '98							
AR	G-GS	MIN	FG-A	PCT	3FG-A	PCT	FT-A	PCT	OR	DR	TR	AVG	AST	PF-DQ	ST	то	BLK	PTS	ŀ
AK 06 IND	34-34	1001	123-313	.393	48-127	.378	54-66	.818	40	106	146	4.3	76	58-0	39	55	9	348	•
77 IND	34-34	795	112-268	.418	43-105	.410	29-32	.906	28	83	111	3.3	52	36-0	26	46	4	296	
EARS	68-68	1796	235-581	.404	91-232	.392	83-98	.847	68	192	257	3.8	128	94-0	65	101	15	644	
	STATISTIC		233-301	.404	71-232	.372	03-70	.047	00	172	237	3.0	120	74-0	03	101	13	044	
06 IND	2-2	.3 65	5-15	.333	2-8	.250	0-0	.000	4	3	7	3.5	3	7-0	1	0	0	12	
77 IND	6-6	197	35-75	.467	11-28	.393	20-20	1.000	4	18	22	3.7	6	10-0	8	9	1	101	
EARS	8-8	262	40-90	.444	13-36	.361	20-20	1.000	8	21	29	3.6	9	17-0	9	9	1	113	
LAINS	0-0	202	40-70	.444	13-30	.501	20-20	1.000	U	21	27	3.0	,	17-0	,	,		113	
meck	ca Dixon																		
ight: 5	-9	Weight: 1	48 E	Birthdat	e: Decembe	er 14, 19	75	Col	lege/Cou	untry:	Kansas	'96							
quired	: May 4, 200	9, signed	as free ager	nt															
tired: F	ebruary 18,	2010																	
AR	0.00	MIN	FC A	PCT	2FC A	PCT	FT-A	PCT	OR	DR	TR	AVC	AST	PF-DQ	ST	то	BLK	PTS	
	G-GS		FG-A		3FG-A							AVG							4
9 IND	32-1	424	55-134	.410	4-10	.400	18-21	.857	10	41	51	1.6	37	45-0	12	27	3	132	
AYUFF 19 IND	STATISTIC 10-0	.s 62	9-26	.346	0-2	.000	3-5	.600	2	5	7	0.7	2	5-0	1	5	0	21	
טאוו פנ		02	9-20	.340	0-2	.000	3-3	.000	2	э	1	0.7	2	5-0		5	U	21	
atie D																			
	ouglas	Weight: 1	65 E	Birthdat	e: May 7, 1	979		Col	lege/Cou	untry:	Purdue	'01							į
ight: 6	ouglas -0	Weight: 1	65 E				a Whitmore,						and rig	hts to Jess	ica Fol	ley			i
ight: 6- quired	ouglas -0 : February 1	Weight: 1 9, 2008, f	rom Connec	ticut, in (exchange fo	or Tamika		a 2008 fir	st-round	draft p	ick (9th	overall),					RI K	PTS	
ight: 6- quired AR	ouglas -0 : February 1 G-GS	Weight: 1 9, 2008, fi MIN	rom Connec	ticut, in o	exchange fo 3FG-A	or Tamika PCT	FT-A	a 2008 fir PCT	st-round OR	draft p	ick (9th TR	overall), AVG	AST	PF-DQ	ST	TO	BLK 11		
ght: 6- quired AR 18 IND	ouglas -0 : February 1 G-GS 33-33	Weight: 1 9, 2008, fi MIN 1134	FG-A 170-458	PCT .371	exchange fo 3FG-A 57-176	PCT .324	FT-A 119-149	a 2008 fir PCT .799	or OR 41	draft p DR 94	ick (9th TR 135	overall), AVG 4.1	AST 106	PF-DQ 54-0	ST 53	TO 100	11	516	
ght: 6- quired AR 18 IND 19 IND	ouglas -0 : February 1 G-GS 33-33 31-31	Weight: 1 9, 2008, fi MIN 1134 1003	FG-A 170-458 188-459	PCT .371 .410	3FG-A 57-176 66-189	PCT .324 .349	FT-A 119-149 105-122	a 2008 fir PCT .799 .861	OR 41 24	draft p DR 94 96	ick (9th TR 135 120	overall), AVG 4.1 3.9	AST 106 85	PF-DQ 54-0 45-0	ST 53 56	TO 100 75	11 7	516 547	
ght: 6- quired AR 08 IND 19 IND 0 IND	ouglas -0 : February 1 G-GS 33-33 31-31 34-34	Weight: 1 9, 2008, fi MIN 1134 1003 1014	FG-A 170-458 188-459 170-379	PCT .371 .410 .449	3FG-A 57-176 66-189 68-174	PCT .324 .349 .391	FT-A 119-149 105-122 59-71	a 2008 fir PCT .799 .861 .831	OR 41 24 26	DR 94 96 91	TR 135 120 117	overall), AVG 4.1 3.9 3.4	AST 106 85 111	PF-DQ 54-0 45-0 55-0	ST 53 56 46	TO 100 75 67	11 7 13	516 547 467	
ght: 6- quired AR 08 IND 09 IND 0 IND 1 IND	ouglas -0 : February 1 G-GS 33-33 31-31 34-34 32-32	Weight: 1 9, 2008, fi MIN 1134 1003 1014 940	FG-A 170-458 188-459 170-379 166-357	PCT .371 .410 .449 .465	3FG-A 57-176 66-189 68-174 66-150	PCT .324 .349 .391 .440	FT-A 119-149 105-122 59-71 47-70	a 2008 fir PCT .799 .861 .831 .671	OR 41 24 26 31	DR 94 96 91 95	TR 135 120 117 126	AVG 4.1 3.9 3.4 3.9	AST 106 85 111 91	PF-DQ 54-0 45-0 55-0 48-0	ST 53 56 46 41	TO 100 75 67 65	11 7 13 8	516 547 467 445	
ght: 6- quired AR 98 IND 9 IND 0 IND 1 IND 2 IND	ouglas -0 : February 1 G-GS 33-33 31-31 34-34 32-32 32-32	Weight: 1 9, 2008, fi MIN 1134 1003 1014 940 990	FG-A 170-458 188-459 170-379 166-357 184-445	PCT .371 .410 .449 .465 .413	3FG-A 57-176 66-189 68-174 66-150 80-189	PCT .324 .349 .391 .440 .423	FT-A 119-149 105-122 59-71 47-70 81-96	a 2008 fir PCT .799 .861 .831 .671 .844	OR 41 24 26 31 33	DR 94 96 91 95 88	TR 135 120 117 126 121	AVG 4.1 3.9 3.4 3.9 3.8	AST 106 85 111 91 71	PF-DQ 54-0 45-0 55-0 48-0 55-0	ST 53 56 46 41 48	TO 100 75 67 65 53	11 7 13 8 10	516 547 467 445 529	
ight: 6- quired AR 08 IND 09 IND 10 IND 11 IND 12 IND 13 IND	ouglas -0 : February 1 G-GS 33-33 31-31 34-34 32-32 32-32 4-4	Weight: 1 9, 2008, fi MIN 1134 1003 1014 940 990 143	FG-A 170-458 188-459 170-379 166-357 184-445 21-54	PCT .371 .410 .449 .465 .413 .389	3FG-A 57-176 66-189 68-174 66-150 80-189 7-27	PCT .324 .349 .391 .440 .423 .259	FT-A 119-149 105-122 59-71 47-70 81-96 11-11	a 2008 fir PCT .799 .861 .831 .671 .844 1.000	OR 41 24 26 31 33 5	DR 94 96 91 95 88 6	TR 135 120 117 126 121 11	AVG 4.1 3.9 3.4 3.9 3.8 2.8	AST 106 85 111 91 71 6	PF-DQ 54-0 45-0 55-0 48-0 55-0 3-0	ST 53 56 46 41 48 7	TO 100 75 67 65 53 11	11 7 13 8 10 2	516 547 467 445 529 60	
ight: 6- quired AR 08 IND 09 IND 10 IND 11 IND 12 IND 13 IND 'EARS	ouglas -0 : February 1 G-GS 33-33 31-31 34-34 32-32 32-32 4-4 166-166	Weight: 1 9, 2008, fi MIN 1134 1003 1014 940 990 143 5224	FG-A 170-458 188-459 170-379 166-357 184-445	PCT .371 .410 .449 .465 .413	3FG-A 57-176 66-189 68-174 66-150 80-189	PCT .324 .349 .391 .440 .423	FT-A 119-149 105-122 59-71 47-70 81-96	a 2008 fir PCT .799 .861 .831 .671 .844	OR 41 24 26 31 33	DR 94 96 91 95 88	TR 135 120 117 126 121	AVG 4.1 3.9 3.4 3.9 3.8	AST 106 85 111 91 71	PF-DQ 54-0 45-0 55-0 48-0 55-0	ST 53 56 46 41 48	TO 100 75 67 65 53	11 7 13 8 10	516 547 467 445 529	,
ght: 6- quired AR 08 IND 09 IND 10 IND 11 IND 12 IND 13 IND EARS AYOFF	ouglas -0 : February 1 G-GS 33-33 31-31 34-34 32-32 32-32 4-4 166-166 : STATISTIC	Weight: 1 9, 2008, fi MIN 1134 1003 1014 940 990 143 5224	FG-A 170-458 188-459 170-379 166-357 184-445 21-54 899-2152	PCT .371 .410 .449 .465 .413 .389 .418	3FG-A 57-176 66-189 68-174 66-150 80-189 7-27 344-905	PCT .324 .349 .391 .440 .423 .259 .380	FT-A 119-149 105-122 59-71 47-70 81-96 11-11 422-519	a 2008 fir PCT .799 .861 .831 .671 .844 1.000 .813	OR 41 24 26 31 33 5 160	DR 94 96 91 95 88 6 470	TR 135 120 117 126 121 11 630	overall), AVG 4.1 3.9 3.4 3.9 3.8 2.8 3.8	AST 106 85 111 91 71 6 470	PF-DQ 54-0 45-0 55-0 48-0 55-0 3-0 260-0	ST 53 56 46 41 48 7 251	TO 100 75 67 65 53 11 371	11 7 13 8 10 2 51	516 547 467 445 529 60 2564	
ght: 6- quired AR 08 IND 09 IND 10 IND 11 IND 12 IND 13 IND EARS AYOFF 08 IND	ouglas -0 -0 -0 -0 -0 -0 -0 -0 -0 -0 -0 -0 -0	Weight: 1 9, 2008, fi MIN 1134 1003 1014 940 990 143 5224 CS	FG-A 170-458 188-459 170-379 166-357 184-445 21-54 899-2152	PCT .371 .410 .449 .465 .413 .389 .418	3FG-A 57-176 66-189 68-174 66-150 80-189 7-27 344-905	PCT .324 .349 .391 .440 .423 .259 .380	FT-A 119-149 105-122 59-71 47-70 81-96 11-11 422-519	a 2008 fir PCT .799 .861 .831 .671 .844 1.000 .813	OR 41 24 26 31 33 5 160 1	DR 94 96 91 95 88 6 470 6	TR 135 120 117 126 121 11 630	overall), AVG 4.1 3.9 3.4 3.9 3.8 2.8 3.8	AST 106 85 111 91 71 6 470	PF-DQ 54-0 45-0 55-0 48-0 55-0 3-0 260-0	ST 53 56 46 41 48 7 251	TO 100 75 67 65 53 11 371	11 7 13 8 10 2 51	516 547 467 445 529 60 2564	
ght: 6- quired AR 08 IND 09 IND 10 IND 11 IND 12 IND 13 IND EARS AYOFF 08 IND 09 IND	ouglas -0 : February 1 G-GS 33-33 31-31 34-34 32-32 32-32 4-4 166-166 : STATISTIC	Weight: 1 9, 2008, fi MIN 1134 1003 1014 940 990 143 5224 CS 93 361	FG-A 170-458 188-459 170-379 166-357 184-445 21-54 899-2152 7-22 51-141	PCT .371 .410 .449 .465 .413 .389 .418 .318 .362	3FG-A 57-176 66-189 68-174 66-150 80-189 7-27 344-905	PCT .324 .349 .391 .440 .423 .259 .380	FT-A 119-149 105-122 59-71 47-70 81-96 11-11 422-519 7-10 35-43	a 2008 fir PCT .799 .861 .831 .671 .844 1.000 .813 .700	OR 41 24 26 31 33 5 160 1 14	DR 94 96 91 95 88 6 470 6 21	TR 135 120 117 126 121 11 630 7 35	overall), AVG 4.1 3.9 3.4 3.9 3.8 2.8 3.8 2.3 3.5	AST 106 85 111 91 71 6 470 7	PF-DQ 54-0 45-0 55-0 48-0 55-0 3-0 260-0 7-0 14-0	ST 53 56 46 41 48 7 251	TO 100 75 67 65 53 11 371 10	11 7 13 8 10 2 51	516 547 467 445 529 60 2564 22 155	
ight: 6- quired AR D8 IND D9 IND 10 IND 11 IND 12 IND 13 IND 'EARS AYOFF D8 IND D9 IND	Ouglas -0 -1	Weight: 1 9, 2008, fi MIN 1134 1003 1014 940 990 143 5224 CS 93 361 95	FG-A 170-458 188-459 170-379 166-357 184-445 21-54 899-2152 7-22 51-141 11-24	PCT .371 .410 .449 .465 .413 .389 .418 .318 .362 .458	3FG-A 57-176 66-189 68-174 66-150 80-189 7-27 344-905 1-8 18-58 3-9	PCT .324 .349 .391 .440 .423 .259 .380 .125 .310 .333	FT-A 119-149 105-122 59-71 47-70 81-96 11-11 422-519 7-10 35-43 10-12	a 2008 fir PCT .799 .861 .831 .671 .844 1.000 .813 .700 .814 .833	OR 41 24 26 31 33 5 160 1 14 3	DR 94 96 91 95 88 6 470 6 21 6	TR 135 120 117 126 121 11 630 7 35 9	overall), AVG 4.1 3.9 3.4 3.9 3.8 2.8 3.8 2.3 3.5 3.0	AST 106 85 111 91 71 6 470 7 40 10	PF-DQ 54-0 45-0 55-0 48-0 55-0 3-0 260-0 7-0 14-0 8-0	ST 53 56 46 41 48 7 251 4 14 4	TO 100 75 67 65 53 11 371 10 19 3	11 7 13 8 10 2 51 2 6	516 547 467 445 529 60 2564 22 155 35	
ght: 6- quired AR 08 IND 09 IND 10 IND 11 IND 12 IND 13 IND EARS AYOFF 08 IND 09 IND 10 IND	Ouglas -0 -1: February 1 -0 -33-33 -33-33 -31-31 -34-34 -32-32 -32-32 -4-4 -166-166 - STATISTIC -3-3 -3-3 -6-6	Weight: 1 9, 2008, fi MIN 1134 1003 1014 940 990 143 5224 CS 93 361 95 201	FG-A 170-458 188-459 170-379 166-357 184-445 21-54 899-2152 7-22 51-141 11-24 40-94	PCT .371 .410 .449 .465 .413 .389 .418 .362 .458 .426	3FG-A 57-176 66-189 68-174 66-150 80-189 7-27 344-905 1-8 18-58 3-9 17-39	PCT .324 .349 .391 .440 .423 .259 .380 .125 .310 .333 .436	FT-A 119-149 105-122 59-71 47-70 81-96 11-11 422-519 7-10 35-43 10-12 21-25	a 2008 fir PCT .799 .861 .831 .671 .844 1.000 .813 .700 .814 .833 .840	OR 41 24 26 31 33 5 160 1 14 3 12	DR 94 96 91 95 88 6 470 6 21 6 18	TR 135 120 117 126 121 11 630 7 35 9 30	overall), AVG 4.1 3.9 3.4 3.9 3.8 2.8 3.8 2.3 3.5 3.0 5.0	AST 106 85 111 91 71 6 470 7 40 10 16	PF-DQ 54-0 45-0 55-0 48-0 55-0 3-0 260-0 7-0 14-0 8-0 11-0	ST 53 56 46 41 48 7 251 4 14 4 5	TO 100 75 67 65 53 11 371 10 19 3 13	11 7 13 8 10 2 51 2 6 1	516 547 467 445 529 60 2564 22 155 35 118	
ght: 6- quired AR 18 IND 19 IND 0 IND 1 IND 2 IND 3 IND EARS AYOFF 18 IND 19 IND 0 IND 1 IND 2 IND	Ouglas -0 -0 -1 -0 -0 -0 -0 -0 -0 -0 -0 -0 -0 -0 -0 -0	Weight: 1 9, 2008, fi MIN 1134 1003 1014 940 940 143 5224 CS 93 361 95 201 172	FG-A 170-458 188-459 170-379 166-357 184-445 21-54 899-2152 7-22 51-141 11-24 40-94 35-77	PCT .371 .410 .449 .465 .413 .389 .418 .362 .458 .426 .455	3FG-A 57-176 66-189 68-174 66-150 80-189 7-27 344-905 1-8 18-58 3-9	PCT .324 .349 .391 .440 .423 .259 .380 .125 .310 .333	FT-A 119-149 105-122 59-71 47-70 81-96 11-11 422-519 7-10 35-43 10-12	a 2008 fir PCT .799 .861 .831 .671 .844 1.000 .813 .700 .814 .833	OR 41 24 26 31 33 5 160 1 14 3	DR 94 96 91 95 88 6 470 6 21 6	TR 135 120 117 126 121 11 630 7 35 9	overall), AVG 4.1 3.9 3.4 3.9 3.8 2.8 3.8 2.3 3.5 3.0	AST 106 85 111 91 71 6 470 7 40 10	PF-DQ 54-0 45-0 55-0 48-0 55-0 3-0 260-0 7-0 14-0 8-0	ST 53 56 46 41 48 7 251 4 14 4	TO 100 75 67 65 53 11 371 10 19 3	11 7 13 8 10 2 51 2 6	516 547 467 445 529 60 2564 22 155 35	
ght: 64 AR 8 IND 9 IND 0 IND 1 IND 2 IND 2 IND 3 IND 5 IND 6 IND 1 IND 1 IND 1 IND 1 IND 2 IND 1 IND 2 IND 3 IND 5 IND 6	Ouglas -0 -0 -1 -0 -0 -0 -0 -0 -0 -0 -0 -0 -0 -0 -0 -0	Weight: 1 9, 2008, fi MIN 1134 1003 1014 940 940 143 5224 CS 93 361 95 201 172	FG-A 170-458 188-459 170-379 166-357 184-445 21-54 899-2152 7-22 51-141 11-24 40-94	PCT .371 .410 .449 .465 .413 .389 .418 .362 .458 .426 .455	3FG-A 57-176 66-189 68-174 66-150 80-189 7-27 344-905 1-8 18-58 3-9 17-39	PCT .324 .349 .391 .440 .423 .259 .380 .125 .310 .333 .436	FT-A 119-149 105-122 59-71 47-70 81-96 11-11 422-519 7-10 35-43 10-12 21-25	a 2008 fir PCT .799 .861 .831 .671 .844 1.000 .813 .700 .814 .833 .840	OR 41 24 26 31 33 5 160 1 14 3 12	DR 94 96 91 95 88 6 470 6 21 6 18	TR 135 120 117 126 121 11 630 7 35 9 30	overall), AVG 4.1 3.9 3.4 3.9 3.8 2.8 3.8 2.3 3.5 3.0 5.0	AST 106 85 111 91 71 6 470 7 40 10 16	PF-DQ 54-0 45-0 55-0 48-0 55-0 3-0 260-0 7-0 14-0 8-0 11-0	ST 53 56 46 41 48 7 251 4 14 4 5	TO 100 75 67 65 53 11 371 10 19 3 13	11 7 13 8 10 2 51 2 6 1	516 547 467 445 529 60 2564 22 155 35 118	
ght: 6- quired AR 98 IND 9 IND 0 IND 1 IND 2 IND 3 IND EARS AYOFF 98 IND 9 IND 0 IND 1 IND 2 IND 3 IND	Ouglas -0-0 February 1 G-GS 33-33 31-31 34-34 32-32 32-32 4-4 166-166 F STATISTIC 3-3 6-6 7-6 DID N	Weight: 1 9, 2008, fi MIN 1134 1003 1014 940 990 143 5224 CS 93 361 95 201 172 OT DRES	FG-A 170-458 188-459 170-379 166-357 184-445 21-54 899-2152 7-22 51-141 11-24 40-94 35-77 SS, INJUREE	PCT .371 .410 .449 .465 .413 .389 .418 .362 .458 .426 .455	3FG-A 57-176 66-189 68-174 66-150 80-189 7-27 344-905 1-8 18-58 3-9 17-39 11-31	PCT .324 .349 .391 .440 .423 .259 .380 .125 .310 .333 .436 .355	FT-A 119-149 105-122 59-71 47-70 81-96 11-11 422-519 7-10 35-43 10-12 21-25 12-16	a 2008 fir PCT .799 .861 .831 .671 .844 1.000 .813 .700 .814 .833 .840 .750	OR 41 24 26 31 33 5 160 1 4 3 12 4	DR 94 96 91 95 88 6 470 6 21 6 18 10	TR 135 120 117 126 121 11 630 7 35 9 30 14	overall), AVG 4.1 3.9 3.4 3.9 3.8 2.8 3.8 2.3 3.5 3.0 5.0 2.0	AST 106 85 111 91 71 6 470 7 40 10 16 9	PF-DQ 54-0 45-0 55-0 48-0 55-0 3-0 260-0 7-0 14-0 8-0 11-0 7-0	ST 53 56 46 41 48 7 251 4 14 4 5 7	TO 100 75 67 65 53 11 371 10 19 3 13	11 7 13 8 10 2 51 2 6 1 1	516 547 467 445 529 60 2564 22 155 35 118 93	
ight: 6-4 quired AR 08 IND 099 IND 10 IND 11 IND 12 IND 13 IND 'EARS AYOFFA 09 IND 11 IND 12 IND 12 IND 13 IND 12 IND 14 IND 15 IND 16 IND 17 IND 17 IND 18 IND 18 IND 19 IND 11 IND 11 IND 12 IND 14 IND 15 IND 16 IND 17 IND 17 IND 18 IND 18 IND 18 IND 19 IND 11 IND 18 IND 19 IND 19 IND 19 IND 10 IND 11 IND 18 IND 18 IND 19 IND 19 IND 19 IND 19 IND 19 IND 19 IND 19 IND 19 IND 10 IND 10 IND 11 IND 18 IND 18 IND 18 IND 18 IND 18 IND 18 IND 18 IND 19 IND 18	Ouglas -0 -0 -0 -0 -0 -0 -0 -0 -0 -	Weight: 1 9, 2008, fi MIN 1134 1003 1014 940 143 5224 CS 93 361 95 201 172 OT DRES 922	FG-A 170-458 188-459 170-379 166-357 184-445 21-54 899-2152 7-22 51-141 11-24 40-94 35-77 SS, INJUREE	PCT .371 .410 .449 .465 .413 .389 .418 .362 .458 .426 .455) .402	3FG-A 57-176 66-189 68-174 66-150 80-189 7-27 344-905 1-8 18-58 3-9 17-39 11-31	PCT	FT-A 119-149 105-122 59-71 47-70 81-96 11-11 422-519 7-10 35-43 10-12 21-25 12-16	a 2008 fir PCT .799 .861 .831 .671 .844 1.000 .813 .700 .814 .833 .840 .750	OR 41 24 26 31 33 5 160 1 14 3 12 4	DR 94 96 91 95 88 6 470 6 21 6 18 10	rR 135 120 117 126 121 11 630 7 35 9 30 14 95	overall), AVG 4.1 3.9 3.4 3.9 3.8 2.8 3.8 2.3 3.5 3.0 5.0 2.0 3.4	AST 106 85 111 91 71 6 470 7 40 10 16 9	PF-DQ 54-0 45-0 55-0 48-0 55-0 3-0 260-0 7-0 14-0 8-0 11-0 7-0	ST 53 56 46 41 48 7 251 4 14 4 5 7	TO 100 75 67 65 53 11 371 10 19 3 13	11 7 13 8 10 2 51 2 6 1 1	516 547 467 445 529 60 2564 22 155 35 118 93	,
ight: 6-6 AR 18 IND 19 IND 10 IND 11 IND 11 IND 12 IND 15 IND 15 IND 16 IND 17 IND 17 IND 18 IND 19 IND 19 IND 11 IND 11 IND 11 IND 11 IND 12 IND 13 IND 12 IND 13 IND 15 IND 17 IND 18	Ouglas -0 -0 -0 -0 -0 -0 -0 -0 -0 -	Weight: 1 9, 2008, fi MIN 1134 1003 1014 940 990 143 5224 CS 93 361 95 201 172 OT DRES	FG-A 170-458 188-459 170-379 166-357 184-445 21-54 899-2152 7-22 51-141 11-24 40-94 35-77 SS, INJUREE	PCT .371 .410 .449 .465 .413 .389 .418 .362 .458 .426 .455) .402	3FG-A 57-176 66-189 68-174 66-150 80-189 7-27 344-905 1-8 18-58 3-9 17-39 11-31	PCT	FT-A 119-149 105-122 59-71 47-70 81-96 11-11 422-519 7-10 35-43 10-12 21-25 12-16	a 2008 fir PCT .799 .861 .831 .671 .844 1.000 .813 .700 .814 .833 .840 .750	OR 41 24 26 31 33 5 160 1 4 3 12 4	DR 94 96 91 95 88 6 470 6 21 6 18 10	rR 135 120 117 126 121 11 630 7 35 9 30 14 95	overall), AVG 4.1 3.9 3.4 3.9 3.8 2.8 3.8 2.3 3.5 3.0 5.0 2.0 3.4	AST 106 85 111 91 71 6 470 7 40 10 16 9	PF-DQ 54-0 45-0 55-0 48-0 55-0 3-0 260-0 7-0 14-0 8-0 11-0 7-0	ST 53 56 46 41 48 7 251 4 14 4 5 7	TO 100 75 67 65 53 11 371 10 19 3 13	11 7 13 8 10 2 51 2 6 1 1	516 547 467 445 529 60 2564 22 155 35 118 93	
ight: 6- quired AR BI IND IO IND I	Ouglas O G-GS 33-33 31-31 34-34 32-32 32-32 4-4 166-166 F STATISTIK 3-3 6-6 DID N 29-28 Ely-Gash 2: February 4	Weight: 1 9, 2008, fi 19, 2008, fi 103 1014 940 143 5224 CS 93 361 95 201 172 OT DRES 922 Weight: 1 , 2011, sig	FG-A 170-458 188-459 170-379 166-357 184-445 21-54 899-2152 7-22 51-141 11-24 40-94 35-77 SS, INJUREE 144-358	PCT .371 .410 .449 .465 .413 .389 .418 .362 .458 .426 .455) .402	3FG-A 57-176 66-189 68-174 66-150 80-189 7-27 344-905 1-8 18-58 3-9 17-39 11-31 50-145	PCT	FT-A 119-149 105-122 59-71 47-70 81-96 11-11 422-519 7-10 35-43 10-12 21-25 12-16 85-106	a 2008 fir PCT .799 .861 .831 .671 .844 1.000 .813 .700 .814 .833 .840 .750	OR 41 24 26 31 33 5 160 1 14 3 12 4	DR 94 96 91 95 88 6 470 6 21 6 18 10	rR 135 120 117 126 121 11 630 7 35 9 30 14 95	overall), AVG 4.1 3.9 3.4 3.9 3.8 2.8 3.8 2.3 3.5 3.0 5.0 2.0 3.4	AST 106 85 111 91 71 6 470 7 40 10 16 9	PF-DQ 54-0 45-0 55-0 48-0 55-0 3-0 260-0 7-0 14-0 8-0 11-0 7-0	ST 53 56 46 41 48 7 251 4 14 4 5 7	TO 100 75 67 65 53 11 371 10 19 3 13	11 7 13 8 10 2 51 2 6 1 1	516 547 467 445 529 60 2564 22 155 35 118 93	
ght: 64 quired AR 88 IND 9 IND 0 IND 1 IND 2 IND 3 IND EARS WIND 9 IND 0 IND 1 IND 2 IND 3 IND 5 IND 6 IND 6 IND 6 IND 6 IND 7 IND	Ouglas -0 -0 -1 -0 -0 -0 -0 -0 -0 -0 -0 -0 -0 -0 -0 -0	Weight: 1 9, 2008, fi 9, 2008, fi 1134 1003 1014 940 990 143 5224 CS 93 361 95 201 172 OT DRES 922 Weight: 1, 2011, siq	FG-A 170-458 188-459 170-379 166-357 184-445 21-54 899-2152 7-22 51-141 11-24 40-94 35-77 SI, INJUREE 144-358 82 Egned as free	PCT	3FG-A 57-176 66-189 68-174 66-150 80-189 7-27 344-905 1-8 18-58 3-9 17-39 11-31 50-145 e: August 9	PCT	FT-A 119-149 105-122 59-71 47-70 81-96 11-11 422-519 7-10 35-43 10-12 21-25 12-16 85-106	a 2008 fir PCT .799 .861 .831 .671 .844 1.000 .813 .700 .814 .833 .840 .750	OR 41 24 26 31 33 5 160 1 14 3 12 4	DR 94 96 91 95 88 6 470 6 21 6 18 10	rR 135 120 117 126 121 11 630 7 35 9 30 14 95	overall), AVG 4.1 3.9 3.4 3.9 3.8 2.8 3.8 2.3 3.5 3.0 5.0 2.0 3.4	AST 106 85 111 91 71 6 470 7 40 10 16 9	PF-DQ 54-0 45-0 55-0 48-0 55-0 3-0 260-0 7-0 14-0 8-0 11-0 7-0	ST 53 56 46 41 48 7 251 4 14 4 5 7	TO 100 75 67 65 53 11 371 10 19 3 13	11 7 13 8 10 2 51 2 6 1 1	516 547 467 445 529 60 2564 22 155 35 118 93	
ight: 6- quired AR 18 IND 19 IND 10 IND 11 IND 12 IND EARS AYOFF 18 IND 19 IND 11 IND 12 IND 12 IND 13 IND EARS AYOFF 14 IND 15 IND 16 IND 17 IND 18 IND 18 IND 19 IND 19 IND 19 IND 19 IND 19 IND 19 IND 10 IND 11 IND 11 IND 11 IND 12 IND 13 IND 14 IND 15 IND 16 IND 17 IND 18 IND 19 IND 19 IND 19 IND 10 IND 11	Ouglas O G-GS 33-33 31-31 34-34 32-32 32-32 4-4 16-16-16 5TATISTIC 3-3 6-6 DID N 29-28 Ely-Gash 2 February 1 February 1	Weight: 1 9, 2008, if MIN 1134 1003 1014 940 990 203 361 95 201 172 OT DRES 922 Weight: 1 2, 2011, si 4, 2012, s,	FG-A 170-458 188-459 170-379 166-357 184-445 21-54 899-2152 7-22 40-94 35-77 SIS, INJUREE 144-358 82 82 89 88 88 88 88 88 88 88 88 88	PCT .371 .410 .449 .455 .418 .362 .458 .426 .455 .) .402	3FG-A 57-176 66-189 68-174 66-150 80-189 7-27 344-905 1-8 18-58 3-9 17-39 11-31 50-145 e: August 9 (injured pric (injured dur	PCT	FT-A 119-149 105-122 59-71 47-70 81-96 11-11 422-519 7-10 35-43 10-12 21-25 12-16 85-106	a 2008 fir PCT .799 .861 .831 .671 .844 1.000 .813 .700 .814 .833 .840 .750 .802	OR 41 24 26 31 33 5 160 14 3 3 4 4 34 lege/Cot	draft p DR 94 96 91 95 88 6 470 6 21 6 18 10 61	TR 135 120 117 126 6 121 1 630 7 35 9 30 14 95	overall), AVG 4.1 3.9 3.4 3.9 3.8 2.8 3.8 2.3 3.5 3.0 2.0 3.4	AST 106 85 1111 6 470 7 40 10 16 9 82	PF-DQ 54-0 45-0 55-0 48-0 55-0 3-0 260-0 7-0 14-0 8-0 11-0 7-0	ST 53 56 46 41 48 7 251 4 14 4 5 7 34	TO 1000 75 67 65 53 11 371 10 19 3 13 11 56	11 7 13 8 10 2 51 2 6 1 1 0	516 547 467 445 529 60 2564 22 155 35 118 93 423	
ight: 6- quired AR 38 IND 99 IND 10 IND 11 IND 12 IND 13 IND 16 IND 17 IND 18 IND 19 IND 10 IND 11 IND 11 IND 12 IND 13 IND 14 IND 15 IND 16 IND 17 IND 17 IND 18 IND 19 IND 10 IND 11 IND 12 IND 13 IND 14 IND 15 IND 16 IND 17 IND 18 IND 19 IND 10 IND 11 IND 12 IND 14 IND 15 IND 16 IND 17 IND 18 IND 18 IND 18 IND 18 IND 19 IND 10 IND 11 IND 11 IND 12 IND 13 IND 14 IND 15 IND 16 IND 17 IND 18 IND 18 IND 18 IND 19 IND 10 IND 10 IND 11 IND 11 IND 12 IND 13 IND 14 IND 15 IND 16 IND 16 IND 17 IND 18 IND 1	Ouglas -0 -0 -0 -0 -0 -0 -0 -0 -0 -	Weight: 1 134 1003 1014 940 990 341 172 2011, sign Weight: 1 2017, sign Weight: 1 2013, sign Weight: 1 3, 2013, sign Weight: 1	FG-A 170-458 188-459 170-379 166-357 184-445 21-54 899-2152 7-22 51-141 11-24 40-94 35-77 SS, INJUREE 144-358 82 82 82 82 83 84 85 85 86 87 87 87 88 87 88 88 88 88 88 88 88 88	PCT .371 .410 .449 .465 .413 .389 .418 .362 .455455455402	3FG-A 57-176 66-189 68-174 66-150 80-189 7-27 344-905 1-8 18-58 3-9 17-39 11-31 50-145 e: August 9 (injured pric (injured dur	PCT 324 349 391 440 423 259 380 125 310 333 436 355 345 PCT	FT-A 119-149 105-122 59-71 47-70 81-96 11-11 422-519 7-10 35-43 10-12 21-25 12-16 85-106	a 2008 fir PCT .799 .861 .799 .861 .671 .844 1.000 .813 .700 .814 .833 .840 .750 .802	OR 41 24 26 31 33 5 160 1 1 4 3 12 4 4 34 lege/Cot	draft p DR 94 96 91 95 88 6 470 6 21 6 18 10 61 DR	TR 135 120 117 126 630 7 35 9 30 14 95 Tennes	AVG AVG 4.1 3.9 3.4 3.9 3.8 2.8 3.8 2.3 3.5 3.0 2.0 3.4 AVG	AST 106 85 1111 91 71 6 470 7 40 10 16 9 82	PF-DQ 54-0 45-0 55-0 48-0 55-0 3-0 260-0 7-0 11-0 7-0 47-0	ST 53 56 46 41 48 7 251 4 14 4 5 7 34	TO 1000 75 67 65 53 11 371 10 19 3 13 11 56	11 7 13 8 10 2 51 2 6 1 1 0	516 547 467 445 529 60 2564 22 155 35 118 93 423	
ight: 6-duired AR 08 IND 19 IND 10 IND 10 IND 11 IND 12 IND 13 IND EARS 10 IND 10 IND 10 IND 11 IND 12 IND 13 IND EARS 14 IND 15 IND EARS AVOFF 16 IND 17 IND 18 IND 18 IND 19 IND 10 IND 10 IND 10 IND 11 IND 12 IND 13 IND EARS AR 11 IND 11 IND 11 IND 12 IND 13 IND 14 IND 15 IND 16 IND 17 IND 18 IND	G-GS 33-33 31-31 34-34 32-32 32-32 4-4 166-166 F STATISTIK 3-3 10-10 29-28 Ely-Gash 2: February 1 February 1 February 1 G-GS 33-0	Weight: 1 1003 1014 940 143 5224 CS 93 361 95 201 172 OT DRES 922 Weight: 1 2,2011, sign 4, 2012, s.	FG-A 170-458 188-459 170-379 166-357 184-445 21-54 899-2152 7-22 40-94 35-77 SIS, INJUREE 144-358 82 82 89 88 88 88 88 88 88 88 88 88	PCT .371 .410 .449 .455 .418 .362 .458 .426 .455 .) .402	3FG-A 57-176 66-189 68-174 66-150 80-189 7-27 344-905 1-8 18-58 3-9 17-39 11-31 50-145 e: August 9 (injured pric (injured dur	PCT	FT-A 119-149 105-122 59-71 47-70 81-96 11-11 422-519 7-10 35-43 10-12 21-25 12-16 85-106	a 2008 fir PCT .799 .861 .831 .671 .844 1.000 .813 .700 .814 .833 .840 .750 .802	OR 41 24 26 31 33 5 160 14 3 3 4 4 34 lege/Cot	draft p DR 94 96 91 95 88 6 470 6 21 6 18 10 61	TR 135 120 117 126 6 121 1 630 7 35 9 30 14 95	overall), AVG 4.1 3.9 3.4 3.9 3.8 2.8 3.8 2.3 3.5 3.0 2.0 3.4	AST 106 85 1111 6 470 7 40 10 16 9 82	PF-DQ 54-0 45-0 55-0 48-0 55-0 3-0 260-0 7-0 14-0 8-0 11-0 7-0	ST 53 56 46 41 48 7 251 4 14 4 5 7 34	TO 1000 75 67 65 53 11 371 10 19 3 13 11 56	11 7 13 8 10 2 51 2 6 1 1 0	516 547 467 445 529 60 2564 22 155 35 118 93 423	
ght: 6-quired AR 8-8-IND 9-IND 0-IND 1-IND 1-IND 3-IND 5-IND 1-IND 9-IND 1-IND 1-IND 1-IND 1-IND 1-IND 2-IND 3-IND 5-IND 6-IND 6-	Ouglas -0 -0 -0 -0 -0 -0 -0 -0 -0 -	Weight: 1 1003 1014 940 143 5224 CS 93 361 95 201 172 OT DRES 922 Weight: 1 2,2011, sign 4, 2012, s.	FG-A 170-458 188-459 170-379 166-357 184-445 21-54 899-2152 7-22 51-141 11-24 40-94 35-77 SS, INJUREE 144-358 82 82 82 82 83 84 85 85 86 87 87 87 88 87 88 88 88 88 88 88 88 88	PCT .371 .410 .449 .465 .413 .389 .418 .362 .455455455402	3FG-A 57-176 66-189 68-174 66-150 80-189 7-27 344-905 1-8 18-58 3-9 17-39 11-31 50-145 e: August 9 (injured pric (injured dur	PCT 324 349 391 440 423 259 380 125 310 333 436 355 345 PCT	FT-A 119-149 105-122 59-71 47-70 81-96 11-11 422-519 7-10 35-43 10-12 21-25 12-16 85-106	a 2008 fir PCT .799 .861 .799 .861 .671 .844 1.000 .813 .700 .814 .833 .840 .750 .802	OR 41 24 26 31 33 5 160 1 1 4 3 12 4 4 34 lege/Cot	draft p DR 94 96 91 95 88 6 470 6 21 6 18 10 61 DR	TR 135 120 117 126 630 7 35 9 30 14 95 Tennes	AVG AVG 4.1 3.9 3.4 3.9 3.8 2.8 3.8 2.3 3.5 3.0 2.0 3.4 AVG	AST 106 85 1111 91 71 6 470 7 40 10 16 9 82	PF-DQ 54-0 45-0 55-0 48-0 55-0 3-0 260-0 7-0 11-0 7-0 47-0	ST 53 56 46 41 48 7 251 4 14 4 5 7 34	TO 1000 75 67 65 53 11 371 10 19 3 13 11 56	11 7 13 8 10 2 51 2 6 1 1 0	516 547 467 445 529 60 2564 22 155 35 118 93 423	

Katie Douglas led Indiana in points per game during each of her first two seasons after returning to her hometown.

Height: 5-1	<u>easter</u> 1 V	Veight: 1	68	Birthdat	e: February	11, 1976	,	Col	lege/Cou	ıntry:	Harvard	1 '98							#2
Acquired:		2008, sigr	ned as free						•	,									
YEAR 2008 IND	G-GS 33-0	MIN 301	FG-A 30-89	PCT .337	3FG-A 23-75	PCT .307	FT-A 2-2	PCT 1.000	OR 9	DR 14	TR 23	AVG 0.7	AST 26	PF-DQ 23-0	ST 5	TO 14	BLK 3	PTS 85	AV 2
LAYOFF : 008 IND	STATISTIC 2-0	S 8	1-2	.500	1-2	.500	0-0	.000	0	0	0	0.0	0	0-0	0	1	0	3	1
indo Er	ählich																		#1
<u>inda Fr</u> leight: 6-2		Veight: 1	78	Birthdat	e: June 23,	1979		Col	lege/Cou	ıntry:	UNLV 1	02							#1
	February 11 oril 13, 2007		signed as fre	ee agent															
EAR	G-GS	MIN	FG-A	PCT	3FG-A	PCT	FT-A	PCT	OR	DR	TR	AVG	AST	PF-DQ	ST	TO		PTS	
006 IND LAYOFF : 006 IND	20-0 STATISTIC	169 S NOT PL	26-68 AV	.382	8-22	.364	6-8	.750	14	21	35	1.8	9	27-0	5	13	0	66	3
atryna		7140111																	#2
leight: 6-3	V	Veight: 1 00, off wa	70 nivers from U		e: August 1	3, 1975		Col	lege/Cou	ıntry:	Notre D	ame '97							
	ay 27, 2001		F0 4	DCT	250 /	DOT	FT 4	DOT	65	00	T.	AVC	ACT	DE DO		Τ.	D: "	DTC	.,
EAR 000 IND	G-GS 6-0	MIN 24	FG-A 3-8	PCT .375	3FG-A 0-0	PCT .000	FT-A 0-0	PCT .000	OR 1	DR 2	TR 3	AVG 0.5	AST 1	PF-DQ 2-0	ST 0	TO 1	1	PTS 6	AV
Isha Gil																			#3
			57 ound (42nd		e: August 2 2000 WNB/			Col	lege/Cou	ıntry:	Rutgers	s '00							
EAR 000 IND	G-GS 4-0	MIN 21	FG-A 1-5	PCT .200	3FG-A 0-1	PCT .000	FT-A 0-0	PCT .000	OR 3	DR 2	TR 5	AVG 1.3	AST 2	PF-DQ 6-0	ST 0	TO 4	BLK 0	PTS 2	A۱
Sasha G																			#4
			239 und (11th o		e: August 9 012 WNBA			Col	lege/Cou	ıntry:	Georgia	a Tech '1	2						
EAR	G-GS	MIN	FG-A	PCT	3FG-A	PCT	FT-A	PCT	OR	DR	TR		AST	PF-DQ	ST	TO	BLK	PTS	
012 IND 013 IND	26-0 25-1	197 187	33-74 19-53	.446 .358	0-0 0-0	.000	14-20 6-7	.700 .857	18 16	23 24	41 40	1.6 1.6	6 4	17-0 17-0	8	9 10	7 2	80 44	
YEARS	51-1 STATISTIC	384	52-127	.409	0-0	.000	20-27	.741	34	47	81	1.6	10	34-0	10	19	9	124	2
012 IND	1-0	4	0-0	.000	0-0	.000	0-0	.000	0	0	0	0.0	0	1-0	0	0	0	0	(
olanda	Griffith																		#3
			75 signed as fre		e: March 1,	1970		Col	lege/Cou	ıntry:	Florida	Atlantic '	93						
EAR 009 IND	G-GS 3-0	MIN 41	FG-A 6-12	PCT .500	3FG-A 0-0	PCT .000	FT-A 7-9	PCT .778	OR 4	DR 3	TR 7	AVG 2.3	AST 0	PF-DQ 6-0	ST 0	TO 3	BLK 2	PTS 19	A۱
Sordana	Grubin																		#1
eight: 5-7 rafted: De	v ecember 15		65 irst round (enix, in exch	1st overa		NBA Expa		t	lege/Cou	ıntry:	Yugosla	avia							
EAR	G-GS	MIN	FG-A	PCT	3FG-A	PCT	FT-A	PCT	OR	DR	TR	AVG	AST	PF-DQ	ST	то	BLK	PTS	A۱
000 IND 001 IND	29-20 27-9	720 481	90-239 62-167	.377 .371	28-91 17-58	.308 .293	31-40 29-39	.775 .744	20 18	56 31	76 49	2.6 1.8	63 33	47-0 30-0	31 7	60 34	0	239 170	8
YEARS	56-29	1201	152-406	.374	45-149	.302	60-79	.759	38	87	125	2.2	96	77-0	38	94	0	409	7
icki Ha	I		00	D: 11 :		0.40:0					-	00							#
			80 livers from (e: October I	კ, 1969		Col	lege/Cou	ıntry:	rexas '	93							
EAR	G-GS	MIN	FG-A	PCT	3FG-A	PCT	FT-A	PCT	OR	DR	TR	AVG		PF-DQ	ST	то			
001 IND	13-0	123	14-34	.412	0-3	.000	8-14	.571	5	10	15	1.2	6	10-0	5	8	0	36	

WNBA legend and two-time Olympic gold medalist Yolanda Griffith ended her playing career with the Fever in 2009.

Donna l	Harringto	n																	#50
Height: 6-	3 1	Veight: 1	90 l ed to the Fe		e: Septemb				ollege/Co	untry:	Old Dor	minion '8	8						
	uly 11, 2000		eu to the re	ver by ti	IC WINDA IO	ilowing c	amp ii youts												
YEAR 2000 IND	G-GS 8-0	MIN 67	FG-A 1-6	PCT .167	3FG-A 0-0	PCT	FT-A 6-10	PCT .600	OR 4	DR 5	TR 9	AVG 1.1	AST 5	PF-DQ 16-0	ST 2	TO 11	BLK 1	PTS 8	AVG 1.0
Jasmine	e Hassell																	#12	, #21
Height: 6-	2 N	Veight: 2			e: April 9, 1			Co	ollege/Co	untry:	Georgia	113							
			d round (21s e d : May 24,				3; Acquired	l: June 2	21, 2013; V	Vaived	I: Augus	st 2, 201	3; Acqı	uired: Aug	ust 27,	2013			
YEAR	G-GS	MIN	FG-A	PCT	3FG-A	PCT	FT-A	PCT	OR	DR	TR	AVG	AST	PF-DQ	ST	то	BLK	PTS	AVG
2013 IND	18-0	153	12-45	.267	0-1	.000	8-17	.471	10	9	19	1.1	7	21-0	4	7	1	32	1.8
2013 IND	STATISTIC 3-0	.S 13	0-3	.000	0-0	.000	0-0	.000	0	2	2	0.7	1	4-0	0	2	0	0	0.0
Cania II	onnina																		#2 A
Sonja H Height: 5-		Veight: 1	43	Birthdat	e: October	4, 1969		Co	ollege/Co	untry:	Stanfor	d '91							#34
	June 2, 200 ebruary 6, 2		d as free age	ent															
YEAR	G-GS	MIN	FG-A	PCT	3FG-A	PCT	FT-A	PCT	OR	DR	TR	AVG	AST	PF-DQ	ST	TO	BLK	PTS	AVG
2003 IND	23-1	290	11-42	.262	0-9	.000	2-8	.250	2	23	25	1.1	29	28-0	14	13	0	24	1.0
Roneek	a Hodges	S																	#5
Height: 5-		Weight: 1	65 I San Antonio		e: July 19,		mith	Co	ollege/Co	untry:	Florida	State '05	j						
			in exchange																
YEAR	G-GS	MIN	FG-A	PCT	3FG-A	PCT	FT-A	PCT	OR	DR	TR	AVG	AST	PF-DQ	ST	то	BLK	PTS	AVG
2012 IND	12-0	107	14-44	.318	7-27	.259	3-6	.500	2	5	7	0.6	7	3-0	3	4	6	38	3.2
Ebony F																		#34	#32
Height: 6- Drafted: A		Veight : 2 4, First ro	210 I und (9th ove		e: August 2 04 WNBA D			Co	ollege/Co	untry:	USC '0	4							
YEAR	G-GS	MIN	FG-A	PCT	3FG-A	PCT	FT-A	PCT	OR	DR	TR	AVG	AST	PF-DQ	ST	то	BI K	PTS	AVG
2004 IND	30-13	334	26-83	.313	5-17	.294	3-4	.750	34	53	87	2.9	21	51-1	15	27	5	60	2.0
2005 IND 2006 IND	33-0 34-33	497 851	47-116 82-208	.405 .394	1-2 0-8	.500 .000	25-30 54-70	.833 .771	34 73	63 120	97 193	2.9 5.7	16 46	59-0 104-1	21 37	23 73	10 16	120 218	3.6 6.4
2007 IND	34-10	582	57-128	.445	2-5	.400	28-34	.824	40	97	137	4.0	26	69-0	21	41	18	144	4.2
2008 IND 2009 IND	33-33 34-34	1013 1005	141-303 122-313	.465 .390	26-57 25-72	.456 .347	34-41 69-77	.829 .896	94 56	164 143	258 199	7.8 5.9	61 52	121-3 106-3	47 57	79 82	26 12	342 338	10.4 9.9
2010 IND	34-33	815	106-267	.397	26-82	.317	34-40	.850	44	100	144	4.2 4.8	43	91-1	40	53	13	272	8.0
	232-156 STATISTIC		581-1418	.410	85-243	.350	247-296	.834	375	740	1115	4.0	265	601-9	238	378	100	1494	6.4
2005 IND 2006 IND	DIE 2-2	NOT PL 52	.AY 6-9	.667	0-0	.000	0-5	.000	2	4	6	3.0	1	10-1	3	3	4	12	6.0
2007 IND	4-0	42	5-12	.417	0-2	.000	0-0	.000	3	6	9	2.3	1	3-0	0	2	1	10	2.5
2008 IND 2009 IND	3-3 10-10	102 296	14-33 47-85	.424 .465	4-11 6-15	.364 .456	2-3 19-22	.667 .829	4 11	21 37	25 48	8.3 4.8	5 8	11-0 38-0	6 11	3 18	2 5	34 118	11.3 11.9
2010 IND	3-3	89	12-36	.333	2-6	.333	7-8	.875	5	9	14	4.7	4	10-0	3	3	3	33	11.0
6 YEARS	22-18	580	84-175	.480	12-34	.353	28-38	.737	25	77	102	4.6	19	72-1	23	29	15	208	9.5
Niele Ive																			#33
Height: 5- Drafted: A		Veight: 1 1, Second	45 d round (19th		e: Septemb), 2001 WN		977	Co	ollege/Co	untry:	Notre D	ame '01							
YEAR	G-GS	MIN	FG-A	PCT	3FG-A	PCT	FT-A	PCT	OR	DR	TR	AVG	AST	PF-DQ	ST	то	BLK	PTS	AVG
2001 IND 2002 IND	32-26 31-23	708 439	38-102 25-71	.373	25-70 19-50	.357	14-15 17-21	.933 .810	16 6	39 22	55 28	1.7 0.9	70 39	51-0 31-0	33 16	35 22	5 3	115 86	3.6 2.8
2002 IND	27-21	651	45-116	.388	33-84	.393	12-17	.706	5	27	32	1.2	71	40-0	29	28	7	135	5.0
2004 IND 4 YEARS	15-1 105-71	179 1977	11-37 119-326	.297 .365	8-24 85-228	.333	4-6 47-59	.667 .797	2 29	8 96	10 125	0.7 1.2	18 198	20-0 142-0	4 82	6 91	3 18	34 370	2.3 3.5
PLAYOFF	STATISTIC	S																	
2002 IND	3-0	9	0-1	.000	0-1	.000	0-0	.000	0	1	1	0.3	3	2-0	1	0	0	0	0.0
	Jackson		F0	Diade de	Dh	15 10	70	0	-1110		Al-b	- Dii-		00					#5
	January 6,		n pick of 200 y Chicago ir	4 WNBA		Draft	17	C	ollege/Co	unity:	майат	a-Dil IIIIN	yndm '	UZ					
					·		FT 4	DCT	OB	DD	TD	A1/C	ACT	DE DO	C.T.	то.	ע ים	DTC	A1/C
YEAR 2004 IND	G-GS 34-32	MIN 804	FG-A 92-251	PCT .367	3FG-A 0-12	PCT .000	FT-A 52-73	PCT .712	OR 57	DR 56	TR 113	3.3	AST 53	PF-DQ 82-3	ST 29	TO 52	6 6	PTS 236	AVG 6.9
2005 IND 2 YEARS	34-0	472	56-139	.403	0-3	.000	50-68	.735	37	40	77	2.3	23	55-0	17	32	12	162	4.8
PLAYOFF	68-32 STATISTIC		148-390	.379	0-15	.000	102-141	.723	94	96	190	2.8	76	137-3	46	84	18	398	5.9
2005 IND	4-0	84	10-23	.435	1-1	1.000	14-17	.824	4	10	14	3.5	2	17-1	2	1	2	35	8.8

During a career year in 2008, Hoffman ranked second in the WNBA in 3-pt FG accuracy and fourth in rebounds per game.

G-GS 33-4 30-7 10-10 31-26 32-32 136-79 STATISTIC 10-0 3-0 DID NO 10-10 4-4 27-14	MIN 683 657 286 879 946 3452 S	FG-A 64-192 65-175 25-70 99-245 110-316 363-998 30-78 5-16 SS; INJUREE 46-108 10-27 91-229	PCT .333 .371 .357 .404 .348 .364 .385 .313	3FG-A 25-87 21-59 7-22 46-107 35-98 134-373 12-29 1-5	PCT .287 .356 .318 .430 .357 .359 .414 .200	FT-A 74-87 71-86 29-35 76-87 60-74 310-369 34-40 9-10	PCT .851 .826 .829 .874 .811 .840	OR 23 20 5 13 12 73	DR 40 39 9 42	TR 63 59 14 55	AVG 1.9 2.0 1.4 1.8	AST 77 94 50	PF-DQ 78-1 75-0 33-0	ST 36 37 15	TO 57 68 33	BLK 3 4 0	PTS 227 222 86	
33-4 30-7 10-10 31-26 32-32 136-79 STATISTIC 10-0 3-0 DID NO 10-10 4-4 27-14 Nesova	683 657 286 879 946 3452 S 228 59 DT DRES: 338 119 744	64-192 65-175 25-70 99-245 110-316 363-998 30-78 5-16 S; INJURED 46-108 10-27	.333 .371 .357 .404 .348 .364 .385 .313	25-87 21-59 7-22 46-107 35-98 134-373 12-29 1-5	.287 .356 .318 .430 .357 .359	74-87 71-86 29-35 76-87 60-74 310-369	.851 .826 .829 .874 .811 .840	23 20 5 13 12	40 39 9 42	63 59 14	1.9 2.0 1.4	77 94 50	78-1 75-0 33-0	36 37 15	57 68	3 4	227 222	
30-7 10-10 31-26 32-32 136-79 STATISTIC 10-0 3-0 DID NO 10-10 4-4 27-14	657 286 879 946 3452 S 228 59 DT DRES: 338 119 744	65-175 25-70 99-245 110-316 363-998 30-78 5-16 S; INJURED 46-108 10-27	.371 .357 .404 .348 .364 .385 .313 .313	21-59 7-22 46-107 35-98 134-373 12-29 1-5	.356 .318 .430 .357 .359	71-86 29-35 76-87 60-74 310-369 34-40	.826 .829 .874 .811 .840	20 5 13 12	39 9 42	59 14	2.0 1.4	94 50	75-0 33-0	37 15	68	4	222	
10-10 31-26 32-32 136-72 116-70 3-0 DID NO 10-10 4-4 27-14 nesova V	286 879 946 3452 S 228 59 DT DRES: 338 119 744	25-70 99-245 110-316 363-998 30-78 5-16 S; INJURED 46-108 10-27	.357 .404 .348 .364 .385 .313) .426 .370	7-22 46-107 35-98 134-373 12-29 1-5	.318 .430 .357 .359	29-35 76-87 60-74 310-369 34-40	.829 .874 .811 .840	5 13 12	9	14	1.4	50	33-0	15		0		
32-32 136-79 STATISTIC 10-0 3-0 DID NO 10-10 4-4 27-14 nesova Wril 19, 2002	879 946 3452 S 228 59 DT DRES: 338 119 744	99-245 110-316 363-998 30-78 5-16 S; INJUREE 46-108 10-27	.404 .348 .364 .385 .313 .426 .370	46-107 35-98 134-373 12-29 1-5	.430 .357 .359	76-87 60-74 310-369 34-40	.874 .811 .840	13 12	42									
136-79 STATISTIC 10-0 3-0 DID NO 10-10 4-4 27-14 DESOVA Wril 19, 2002	3452 S 228 59 OT DRES: 338 119 744	363-998 30-78 5-16 S; INJUREE 46-108 10-27	.364 .385 .313) .426 .370	134-373 12-29 1-5 5-22	.359 .414	310-369 34-40	.840		,-			122	78-1	36	76	4	320	1
10-0 3-0 DID NO 10-10 4-4 27-14 10-10 Wril 19, 2002	S 228 59 DT DRES: 338 119 744	30-78 5-16 S; INJURED 46-108 10-27	.385 .313) .426 .370	12-29 1-5 5-22	.414	34-40		73	65	77	2.4	118	84-0	34	79	6	315	
10-0 3-0 DID NO 10-10 4-4 27-14 nesova W	228 59 OT DRES: 338 119 744	5-16 S; INJURED 46-108 10-27	.313) .426 .370	1-5 5-22			050	10	195	268	2.0	461	348-2	158	313	17	1170)
3-0 DID NO 10-10 4-4 27-14 nesova W	59 DT DRES: 338 119 744	5-16 S; INJURED 46-108 10-27	.313) .426 .370	1-5 5-22														
DID NO 10-10 4-4 27-14 nesova wril 19, 2002	338 119 744	S; INJURED 46-108 10-27	.426 .370	5-22	.200	9-10	.000	7	17	24	2.4	30	23-0	4	13	0	106	1
10-10 4-4 27-14 nesova vril 19, 2002	338 119 744	46-108 10-27	.426 .370				.900	1	3	4	1.3	6	6-0	1	8	0	20	
4-4 27-14 nesova v oril 19, 2002	119 744	10-27	.370		227	10.00	000	,	17	22	2.2	20	22.1	1/	20	2	115	
27-14 nesova V vril 19, 2002	744				.227	18-20	.900	6	17	23	2.3	38	32-1	16	30	3	115	
nesova V oril 19, 2002		71-227	.371	4-9 22-65	.444	6-7 67-77	.857 .870	2 16	9 46	11 62	2.8	14 88	12-0 73-1	2 23	8 59	0	30 271	
V oril 19, 2002	/eight: 1			22-00	.330	07-77	.670	10	40	02	2.3	00	/3-1	23	39	3	2/1	
ril 19, 2002	leight: 1																	#
ne 2, 2003	, Second	81 I round (17th		e: January 2 , 2002 WNE			Co	llege/Cou	ıntry:	Vandert	oilt '02							
G-GS	MIN	FG-A	PCT	3FG-A	PCT	FT-A	PCT	OR	DR	TR	AVG	AST	PF-DQ	ST	TO	BLK	PTS	1
11-0	39	2-12	.167	0-0	.000	1-1	1.000	1	4	5	0.5	2	2-0	1	2	1	5	
1-0	3	0-1	.000	0-0	.000	2-2	1.000	0	0	0	0.0	0	1-0	0	0	0	2	
12-0	42	2-13	.154	0-0	.999	3-3	1.000	1	4	5	0.4	2	3-0	1	2	1	7	
STATISTIC		۸٧																
טוט	NOI PL	n I																
arkins w	loight: 2	ns I	Rirthdata	a· Λnril 2 10	286		Co	llege/Cor	ıntrv:	North C	arolina 1	18						_
				5. April 2, 1	700		CO	ilege/cot	and y.	NOI III C	aromia c	10						
G-GS	MIN	FG-A	PCT	3FG-A	PCT	FT-A	PCT	OR	DR	TR	AVG	AST	PF-DQ	ST	то	BLK	PTS	1
34-2	526	55-108	.509	0-0	.000	31-36	.861	70	78	148	4.4	36	62-0	34	34	5	141	
34-34	1022	103-189	.545	0-0	.000	63-89	.708	104	161	265	7.8	64		48		11	269	
		158-297	.532	0-0	.000	94-125	.752	174	239	413	6.1	100	162-0	82	81	16	410	
														_				
				0 0													,,	
				0 0								-						
14-13	449	30-102	.349	0-0	.000	30-30	.033	02	00	100	10.7	17	30-0	0	20	14	142	
Lewis																		
٧				e: August 2	6, 1982		Co	llege/Cou	ıntry:	Louisiar	na State '	'02						
August 14, 2 By 21, 2009		ned as tree	agent															
G.GS	MIN	FG-A	PCT	3FG-A	PCT	FT.Δ	PCT	OR	DR	TR	ΔVG	ΔSΤ	PF-DO	ST	ΤO	BI K	PTS	
8-0	56	7-20	.350	2-7		0-0	.000	2	4		0.8	2	2-0	3		1	16	
									_									
2-0	25	3-8	.375	2-5	.400	0-0	.000	0	2	2	1.0	3	3-0	0	3	0	8	
<u>Malcolm</u>	Joinsht, 1	70 1	Dirthdat	a. Mauamba	- 27 107	ıc	Co	llogo/Co.	untro.	Drovido	noo (07							- 1
April 27, 200								ilege/Coc	iiiu y.	riovide	nice 97							
•																		
G-GS	MIN	FG-A	PCT	3FG-A	PCT	FT-A	PCT	OR	DR	TR			PF-DQ	ST	TO			-
		148-370	.400	35-97	.367	82-99	.828	53	99	152	2.5	4/	117-2	26	82	6	413	
3-3	S 69	7-13	.538	1-4	.250	2-3	.667	1	5	6	2.0	0	9-1	0	2	0	17	
lone		-																
	/eight: 1	85 I	Birthdat	e: August 1	0, 1983		Cn	llege/Cni	ıntrv:	UC San	ita Barba	ra '05						į
July 4, 2008	, from Atl						-	J	. ,.									
G-GS	MIN	FG-A	PCT	3FG-A	PCT	FT-A	PCT	OR	DR	TR	AVG	AST	PF-DQ	ST	TO	BLK	PTS	
5-0	31	1-4	.250	0-1	.000	0-0	.000	1	3	4	0.8	1	0-0	1	1	1	2	
STATISTIC																		
3-0	30	4-9	.444	2-6	.333				0	1	0.3							
2	DID arkins Warch 14, 2 G-GS 34-34 68-36 14-13 Lewis Waugust 14, 2 y 21, 2009 G-GS 8-0 STATISTIC 2-0 lalcolm April 27, 2003 G-GS 31-23 G-GS 31-25 G	DID NOT PL Arkins Weight: 2 March 14, 2012, sign G-GS MIN 34-2 526 34-34 1022 68-36 1548 TATATISTICS 10-9 315 4-4 134 14-13 449 Lewis Weight: 1 April 27, 2001, assign y 5, 2003 G-GS MIN 31-23 705 31-23 705 32-29-28 599 60-51 1304 TATATISTICS 2-9 35 MIN 31-23 705 31-23 705 31-23 705 31-23 705 31-23 705 31-23 705 31-23 705 31-23 705 31-23 705 31-23 705 31-23 705 31-23 705 31-304 MIN 31-304 Min 31-304 Meight: 1 Meight: 1 Meight: 1 Min 31-32 31-33 69 Min 31-34 69	### Weight: 205 March 144, 2012, signed as free a land and a lan	### APPLICATION OF THE PROPERTY OF THE PROPERY OF THE PROPERTY OF THE PROPERTY OF THE PROPERTY OF THE PROPERTY	### August 20 Birthdate: April 2, 19 ### August 20 Birthdate: April 2, 19 ### August 20 Birthdate: April 2, 19 ### August 20 August 2 ### August 3 ### Au	### Actions Weight: 205	### Actions Weight: 205	### April 2015 Birthdate: April 2, 1986 Co ### April 2, 1986 Co	### April 2	## Arkins Weight: 205	### Arkins Weight: 205 Birthdate: April 2, 1986 College/Country: North C	### AVG ###	## Archives Weight: 205 Birthdate: April 2, 1986 College/Country: North Carolina US	## Archival Velght: 205	### Arch 14, 2012, signed as free agent G-GS MIN FG-A PCT 3FG-A PCT FT-A PCT OR DR TR AVG AST PF-DQ ST 34-4 1, 2012, signed as free agent G-GS MIN FG-A PCT 3FG-A PCT FT-A PCT OR DR TR AVG AST PF-DQ ST 34-4 1, 2012, signed as free agent G-GS MIN FG-A PCT 3FG-A PCT FT-A PCT OR DR TR AVG AST PF-DQ ST 34-4 1, 2012, signed as free agent G-GS MIN FG-A PCT 3FG-A PCT FT-A PCT OR DR TR AVG AST PF-DQ ST 34-4 1, 2012, signed as free agent G-GS MIN FG-A PCT 3FG-A PCT FT-A PCT OR DR TR AVG AST PF-DQ ST 34-4 1, 2014, signed as free agent G-GS MIN FG-A PCT 3FG-A PCT FT-A PCT OR DR TR AVG AST PF-DQ ST 34-4 1, 2014, signed as free agent G-GS MIN FG-A PCT 3FG-A PCT FT-A PCT OR DR TR AVG AST PF-DQ ST 34-3 1, 2014, signed as free agent G-GS MIN FG-A PCT 3FG-A PCT FT-A PCT OR DR TR AVG AST PF-DQ ST 34-3 1, 2014, signed as free agent G-GS MIN FG-A PCT 3FG-A PCT FT-A PCT OR DR TR AVG AST PF-DQ ST 34-3 1, 2014, signed as free agent G-GS MIN FG-A PCT 3FG-A PCT FT-A PCT OR DR TR AVG AST PF-DQ ST 34-4 1, 2014, signed as free agent G-GS MIN FG-A PCT 3FG-A PCT FT-A PCT OR DR TR AVG AST PF-DQ ST 34-4 1, 2014, signed as free agent G-GS MIN FG-A PCT 3FG-A PCT FT-A PCT OR DR TR AVG AST PF-DQ ST 34-4 1, 2014, signed as free agent G-GS MIN FG-A PCT 3FG-A PCT FT-A PCT OR DR TR AVG AST PF-DQ ST 34-4 1, 2014, signed as free agent G-GS MIN FG-A PCT 3FG-A PCT FT-A PCT OR DR TR AVG AST PF-DQ ST 34-4 1, 2014, signed as free agent G-GS MIN FG-A PCT 3FG-A PCT FT-A PCT OR DR TR AVG AST PF-DQ ST 34-4 1, 2014, signed as free agent Weight: 150 Birthdate: August 10, 1983 1014-1008, from Atlanta, in exchange for Alison Bales College/Country: UC Santa Barbara 105 COLLEGE/COUNTRY: UC Santa Barbara 1	Arkins Weight: 205 Birthdate: April 2, 1986 Gollege/Country: North Carolina *08 FG-A Roral * PF-DQ ST * TO *	## Weight: 205 Birthdate: April 2, 1986 College/Country: North Carolina '08 ## Weight: 205 Signed as free agent ## GGS MIN FGA PCT 3FG-A PCT FT-A PCT QR DR TR AVG AST PF-DQ ST TO BLK ## 34-2 526 55-108 5.09 0-0 0.00 0.31-36 8.61 70 78 148 4.4 36 6.20 34 34 5 ## 34-34 1022 103-189 5.45 0-0 0.00 63-89 7.08 104 161 265 7.8 64 100-0 48 47 11 ## 10-9 315 39-72 5.42 0-0 0.000 21-27 7.78 49 60 109 10-9 12 23-0 7 18 8 ## 4-4 134 17-30 5.67 0-0 0.000 9-9 1.000 13 28 41 10.3 5 15-0 1 10 6 ## 14-13 449 56-102 5.49 0-0 0.000 30-36 833 62 88 160 10.7 17 38-0 8 28 14 ## 14-13 449 56-102 5.49 0-0 0.000 30-36 8.33 62 88 160 10.7 17 38-0 8 28 14 ## 14-14 2.008, signed as free agent Sirthdate: August 26, 1982 College/Country: Louislana Stale '02 ## 14-13 449 56-102 5.49 0-0 0.00	Archita Weight: 205 Birthdate: April 2, 1986

In 14 career playoff games with Indiana, Erlana Larkins averages a double-double: 10.1 points and 10.7 rebounds.

Monica I leight: 5-9		Veight: 1			e: Decembe				lege/Cou			a Tech	99						
	December lay 21, 2003		from Washi	ngton, fo	r selecting	Nyree Ro	berts in the	2000 WN	IBA Expa	insion I	Draft								
YEAR 1000 IND	G-GS	MIN	FG-A	PCT	3FG-A 62-156	PCT	FT-A	PCT	OR	DR	TR		AST	PF-DQ	ST	TO	BLK	PTS	AV
000 IND 001 IND	32-32 15-3	1029 238	110-285 16-53	.386 .302	7-31	.397 .226	50-58 8-12	.862 .667	40 12	120 26	160 38	5.0 2.5	63 14	92-0 19-0	49 5	64 22	16 3	332 47	10
002 IND	18-0	170	14-47	.298	5-17	.294	2-2	1.000	12	19	31	1.7	7	16-0	7	6	4	35	1
YEARS	65-35	1437	140-385	.364	74-204	.363	60-72	.833	64	165	229	3.5	84	127-0	61	92	23	414	6
	STATISTIC																		
002 IND	2-0	8	0-3	.000	0-1	.000	0-0	-	0	0	0	0.0	1	0-0	0	0	0	0	0.
ikki Mo	·Crav																		#1
eight: 5-1		Veight: 1	58	Birthdat	e: Decembe	er 17, 19	71	Col	lege/Cou	intry:	Tennes:	see '95							// 1
			om Washin erall) draft p		h 2002 sec	ond (17th	overall) an	d fourth-ro	ound (49t	h overa	all) draft	picks, ir	n excha	nge for An	gie Bra	aziel an	id 2002	2 first (4	4th
EAR	G-GS	MIN	FG-A	PCT	3FG-A	PCT	FT-A	PCT	OR	DR	TR	AVG	ΛСΤ	PF-DQ	ST	то	BLK	PTS	۸۱/
DO2 IND	32-32	1058	132-318	.415	21-66	.318	84-109	.816	29	68	97	3.0	70	73-2	28	82	3	369	11
03 IND	34-32	734	52-138	.377	7-32	.219	20-24	.833	18	33	51	1.5	49	67-1	37	44	2	131	3
/EARS	66-64	1792	184-456	.404	28-98	.286	104-127	.819	47	101	148	2.2	119	140-3	65	126	5	500	7.
	STATISTIC		10 / 400		20 /0	.200	101 121	.0.7	7,	.51	. 70		,		55	.20		500	- 1
02 IND	3-3	99	10-27	.370	1-6	.167	3-5	.600	1	3	4	1.3	11	4-0	1	5	0	24	8
nielle	McCulle	٠V																	#
ight: 6-3	3 \	Veight: 1			e: January		to	Col	lege/Cou	ıntry: \	Westerr	Kentuc	ky '98						.,
	May 2, 200 uly 13, 2001		ed to the Fe	ver by th	e winba to	iowing ca	amp tryouts												
EAR	G-GS	MIN	FG-A	PCT	3FG-A	PCT	FT-A	PCT	OR	DR	TR	AVG	AST	PF-DQ	ST	то	BLK	PTS	ΑV
00 IND	29-2	456	63-153	.412	3-17	.176	46-63	.730	45	37	82	2.8	19	63-1	16	37	22	175	6
01 IND	8-2	90	5-18	.278	1-1	1.000	17-18	.944	4	15	19	2.4	4	11-0	1	9	2	28	3
EARS	37-4	546	68-171	.398	4-18	.222	63-81	.778	49	52	101	2.7	23	74-1	17	46	24	203	5
																			,
elly Mil	ller																		
elly Mi eight: 5-1	10 N	Veight: 1			e: Septemb				lege/Cou										#
eight: 5-1 cquired:	10 \ February 5	, 2004, fro		, with a f	irst-round d	raft pick	8 (9th overall)						nd sec	ond-round	draft (18th ov	erall) p	oicks	#
eight: 5-1 equired: aded: Fe	10 V February 5, ebruary 3, 2	, 2004, fro 006, to Ph	m Charlotte noenix in ex	, with a f change f	irst-round d or Anna De	raft pick Forge	(9th overall)	, in excha	nge for 2	004 fir:	st (3rd o	verall) a							
eight: 5-1 equired: aded: Fe	February 5, 2 G-GS	, 2004, fro 006, to Ph MIN	m Charlotte noenix in ex FG-A	, with a f change f PCT	irst-round d or Anna De 3FG-A	raft pick Forge PCT	(9th overall)	, in excha	nge for 2 OR	004 fir	st (3rd o	verall) a	AST	PF-DQ	ST	то	BLK	PTS	AV
eight: 5-1 equired: aded: Fe AR 04 IND	February 5, 2 Bebruary 3, 2 G-GS 34-34	, 2004, fro 006, to Ph MIN 1096	m Charlotte noenix in ex	, with a f change f PCT .387	irst-round d or Anna De 3FG-A 46-112	raft pick Forge PCT .411	(9th overall) FT-A 50-57	PCT .877	or 2 OR 28	004 fir:	st (3rd o TR 108	verall) a AVG 3.2	AST 106	PF-DQ 81-3	ST 37	TO 74	BLK 5	PTS 348	AV 10
eight: 5-1 equired: aded: Fe AR 04 IND 05 IND	February 5, 2 ebruary 3, 2 G-GS 34-34 34-34	, 2004, fro 006, to Ph MIN 1096 1057	m Charlotte noenix in ex FG-A 126-326 122-278	, with a f change f PCT	irst-round d or Anna De 3FG-A 46-112 37-114	raft pick Forge PCT .411 .325	(9th overall) FT-A 50-57 67-79	PCT .877 .848	or 2 OR 28 26	004 firs	st (3rd o	verall) a	AST 106 81	PF-DQ 81-3 81-1	ST	TO 74 53	BLK	PTS 348 348	AV 10 10
eight: 5-1 cquired: aded: Fe EAR 04 IND 05 IND YEARS	February 5, 2 Bebruary 3, 2 G-GS 34-34	, 2004, fro 006, to Ph MIN 1096 1057 2153	m Charlotte noenix in ex FG-A 126-326	e, with a fi change f PCT .387 .439	irst-round d or Anna De 3FG-A 46-112	raft pick Forge PCT .411	(9th overall) FT-A 50-57	PCT .877	or 2 OR 28	004 fir:	TR 108 86	AVG 3.2 2.5	AST 106	PF-DQ 81-3	ST 37 40	TO 74	BLK 5 2	PTS 348	AV (10.10.10.10.10.10.10.10.10.10.10.10.10.1
eight: 5-1 equired: aded: Fe AR 04 IND 05 IND YEARS AYOFF	February 5, 2 Bebruary 3, 2 G-GS 34-34 34-34 68-68	, 2004, fro 006, to Ph MIN 1096 1057 2153	m Charlotte noenix in ex FG-A 126-326 122-278	e, with a fi change f PCT .387 .439	irst-round d or Anna De 3FG-A 46-112 37-114	raft pick Forge PCT .411 .325	(9th overall) FT-A 50-57 67-79	PCT .877 .848	or 2 OR 28 26	004 firs	TR 108 86	AVG 3.2 2.5	AST 106 81	PF-DQ 81-3 81-1	ST 37 40	TO 74 53	BLK 5 2	PTS 348 348	AV 10. 10.
eight: 5-1 cquired: raded: Fe EAR 004 IND 005 IND YEARS LAYOFF 005 IND	G-GS 34-34 34-34 68-68 STATISTIC 4-4	, 2004, fro 006, to Pt MIN 1096 1057 2153 :S 155	FG-A 126-326 122-278 248-604 12-39	PCT .387 .439	3FG-A 46-112 37-114 83-226	PCT .411 .325 .367	(9th overall) FT-A 50-57 67-79 117-136	PCT .877 .848 .860	OR 28 26 54	DR 80 60 140	TR 108 86 194	AVG 3.2 2.5 2.9	AST 106 81 187	PF-DQ 81-3 81-1 162-4	ST 37 40 77	TO 74 53 127	BLK 5 2 7	PTS 348 348 696	#3 AV0 10. 10. 10.
eight: 5-1 cquired: raded: Fe EAR 004 IND 005 IND YEARS LAYOFF 005 IND	G-GS 34-34 34-34 68-68 STATISTIC 4-4	, 2004, fra 006, to Ph MIN 1096 1057 2153 :S 155	FG-A 126-326 122-278 248-604 12-39	PCT .387 .439 .411 .308	3FG-A 46-112 37-114 83-226 9-17	PCT .411 .325 .367 .529	(9th overall) FT-A 50-57 67-79 117-136 7-10	PCT .877 .848 .860	OR 28 26 54	DR 80 60 140	TR 108 86 194 7	AVG 3.2 2.5 2.9	AST 106 81 187	PF-DQ 81-3 81-1 162-4	ST 37 40 77	TO 74 53 127	BLK 5 2 7	PTS 348 348 696	AV(10. 10. 10.
eight: 5-1 cquired: raded: Fe EAR 004 IND 005 IND YEARS LAYOFF 005 IND ackie N eight: 6-2 cquired:	G-GS 34-34 34-34 68-68 STATISTIC 4-4	, 2004, fro 006, to Pt MIN 1096 1057 2153 :S 155 Veight: 2 02, assign	FG-A 126-326 122-278 248-604 12-39	PCT .387 .439 .411 .308	3FG-A 46-112 37-114 83-226 9-17	PCT .411 .325 .367 .529	(9th overall) FT-A 50-57 67-79 117-136 7-10	PCT .877 .848 .860	OR 28 26 54 0	DR 80 60 140	TR 108 86 194 7	AVG 3.2 2.5 2.9	AST 106 81 187	PF-DQ 81-3 81-1 162-4	ST 37 40 77	TO 74 53 127	BLK 5 2 7	PTS 348 348 696	AV 10 10 10
eight: 5-1 cquired: aded: Fe EAR 104 IND 105 IND YEARS LAYOFF 105 IND ackie N eight: 6-2 cquired: aived: Al	10 N February 5, 2 Sebruary 3, 2 G-GS 34-34 34-34 34-34 68-68 STATISTIC 4-4 Moore 2 N April 25, 20 pril 30, 2003 G-GS	, 2004, fro 006, to Ph MIN 1096 1057 2153 SS 155 Veight: 2 02, assign MIN	FG-A 126-326 122-278 248-604 12-39	PCT Birthdat ever by V PCT	irst-round d or Anna De 3FG-A 46-112 37-114 83-226 9-17 e: Novembe WNBA follor	PCT	FT-A 50-57 67-79 117-136 7-10 pr tryouts	PCT .877 .848 .860 .700 Col	OR 28 26 54 0	DR 80 60 140 7	TR 108 86 194 7 Long Be	AVG 3.2 2.5 2.9 1.8 AVG	AST 106 81 187 10	PF-DQ 81-3 81-1 162-4 13-0	ST 37 40 77 5	TO 74 53 127 5	BLK 5 2 7 0	PTS 348 348 696 40	AV 10 10 10 10
eight: 5-1 cquired: aded: Fe MAR MOUNT IND MOUST IND MEARS LAYOFF MOUST IND MOUST IND MOUST IND MOUST IND MOUST IND MOUST IND MOUST IND MOUST IND MOUST IND MOUST IND	10 N February 5, 2 Sebruary 3, 2 G-GS 34-34 468-68 STATISTIC 4-4 Moore 2 N April 25, 20 pril 30, 200; G-GS 18-2	, 2004, fro 006, to Ph MIN 1096 1057 2153 :S 155 Weight: 2 02, assign 3 MIN 128	m Charlotte noenix in exi FG-A 126-326 122-278 248-604 12-39 04 Ineed to the F	PCT .387 .439 .411 .308	irst-round dor Anna De 3FG-A 46-112 37-114 83-226 9-17 e: November	PCT .411 .325 .367 .529 er 6, 1979 wing cam	(9th overall) FT-A 50-57 67-79 117-136 7-10 pi ptryouts	PCT .877 .848 .860 .700	OR 28 26 54 0	DR 80 60 140 7	TR 108 86 194 7	AVG 3.2 2.5 2.9 1.8	AST 106 81 187 10	PF-DQ 81-3 81-1 162-4 13-0	ST 37 40 77 5	TO 74 53 127 5	BLK 5 2 7 0	PTS 348 348 696 40	AV 10 10 10 10 #
eight: 5-1 equired: aded: Fe EAR 04 IND 05 IND /EARS AYOFF 05 IND ackie M eight: 6-2 equired: aived: Al EAR 02 IND AYOFF	10 V February 5, 2 G-GS 34-34 34-34 68-68 STATISTIC 4-4 Moore 2 V April 25, 20 pril 30, 200: G-GS 18-2 STATISTIC	, 2004, fro 006, to PP MIN 1096 1057 2153 :S 155 Weight: 2 02, assign 3 MIN 128 :S	FG-A 126-326 122-278 248-604 12-39 04 1ed to the F FG-A 16-38	PCT .439 .411 .308 Birthdat ever by V	irst-round dor Anna De 3FG-A 46-112 37-114 83-226 9-17 e: November WNBA follor 3FG-A 0-1	PCT	FT-A 50-57 67-79 117-136 7-10 pp tryouts FT-A 10-14	PCT .877 .848 .860 .700 Col	OR 28 26 54 0	DR 80 60 140 7 untry:	TR 108 86 194 7 Long Be	AVG 3.2 2.5 2.9 1.8 each Sta	AST 106 81 187 10 te '01	PF-DQ 81-3 81-1 162-4 13-0 PF-DQ 16-0	ST 37 40 777 5	TO 74 53 127 5	BLK 5 2 7 0 BLK 1	PTS 348 348 696 40 PTS 42	AV 10 10 10 #
eight: 5-1 cquired: caded: Fe EAR 004 IND 005 IND YEARS LAYOFF 005 IND ackie N eight: 6-2 cquired: aived: A EAR 002 IND LAYOFF	10 N February 5, 2 Sebruary 3, 2 G-GS 34-34 468-68 STATISTIC 4-4 Moore 2 N April 25, 20 pril 30, 200; G-GS 18-2	, 2004, fro 006, to Ph MIN 1096 1057 2153 :S 155 Weight: 2 02, assign 3 MIN 128	FG-A 126-326 122-278 248-604 12-39	PCT Birthdat ever by V PCT	irst-round d or Anna De 3FG-A 46-112 37-114 83-226 9-17 e: Novembe WNBA follor	PCT	FT-A 50-57 67-79 117-136 7-10 pr tryouts	PCT .877 .848 .860 .700 Col	OR 28 26 54 0	DR 80 60 140 7	TR 108 86 194 7 Long Be	AVG 3.2 2.5 2.9 1.8 AVG	AST 106 81 187 10	PF-DQ 81-3 81-1 162-4 13-0	ST 37 40 77 5	TO 74 53 127 5	BLK 5 2 7 0	PTS 348 348 696 40	AV(10. 10. 10. 4.
eight: 5-1 cquired: raded: Fe EAR 004 IND 0055 IND YEARS LAYOFF 005 IND ackie N eight: 6-2 cquired: raived: A EAR 002 IND LAYOFF 002 IND COUNTY EAR EAR 002 IND COUNTY EAR	10 N February 5, 25 beruary 3, 23 34-34 34-34 68-68 STATISTIC 4-4 Moore 2 April 25, 20 pril 30, 200: G-GS 18-2 STATISTIC 2-0	, 2004, fro 006, to Pr MIN 1096 1057 2153 :S 155 Weight: 2 02, assign 3 MIN 128 :S 6	FG-A 12-39 12-39 12-39 12-39 12-39 12-39 12-39 12-39 12-39 12-278 12-39	PCT .421 .000	3FG-A 46-112 37-114 83-226 9-17 e: Novembe WNBA follor 3FG-A 0-1	PCT .000 .000	FT-A 50-57 67-79 117-136 7-10 pp tryouts FT-A 10-14	PCT .877 .848 .860 .700 Col PCT .714 .000	OR 28 26 54 0 Ulege/Cou	DR 80 60 140 7 Intry:	TR 108 86 194 7 7 Long Be	AVG 3.2 2.5 2.9 1.8 each Sta AVG 1.6 0.5	AST 106 81 187 10 te '01	PF-DQ 81-3 81-1 162-4 13-0 PF-DQ 16-0	ST 37 40 777 5	TO 74 53 127 5	BLK 5 2 7 0 BLK 1	PTS 348 348 696 40 PTS 42	AV(10. 10. 10. 4.
eight: 5-1 cquired: aded: Fe EAR 04 IND 055 IND YEARS AYOFF 05 IND ackie N eight: 6-2 cquired: aived: A EAR 02 IND AYOFF 102 IND ESSICA eight: 6-3	10 N February 5, 2 bruary 3, 2 G-GS 34-34 34-34 68-68 5TATISTIC 4-4 Moore 2 N April 25, 20 Pril 30, 2003 G-GS 18-2 STATISTIC 2-0	, 2004, fro , 2004, fro , 2006, to Ph MIN 1096 1057 2153 :S 155 Veight: 2 02, assign 3 MIN 128 :S 6	FG-A 12-39 12-39 12-39 12-39 12-39 12-39 12-39 12-39 12-39 12-278 12-39	PCT .388 Birthdat ever by \(\) PCT .421 .000 Birthdat	irst-round dor Anna De 3FG-A 46-112 37-114 83-226 9-17 e: November WNBA follor 3FG-A 0-1	PCT .000 .000	FT-A 50-57 67-79 117-136 7-10 pp tryouts	PCT .877 .848 .860 .700 Col PCT .714 .000	OR 28 26 54 0	DR 80 60 140 7 Intry:	TR 108 86 194 7 7 Long Be	AVG 3.2 2.5 2.9 1.8 each Sta AVG 1.6 0.5	AST 106 81 187 10 te '01	PF-DQ 81-3 81-1 162-4 13-0 PF-DQ 16-0	ST 37 40 777 5	TO 74 53 127 5	BLK 5 2 7 0 BLK 1	PTS 348 348 696 40 PTS 42	AV 10 10 10 10 #
eight: 5-1 cquired: 6 cquired: 6 care care care cos ind care city care care care care care care care care	10 N February 5, 2 bruary 3, 2 G-GS 34-34 34-34 68-68 5TATISTIC 4-4 Moore 2 N April 25, 20 Pril 30, 2003 G-GS 18-2 STATISTIC 2-0	, 2004, fro , 2004, fro , 2006, to Ph MIN 1096 1057 2153 :S 155 Veight: 2 02, assign 3 MIN 128 :S 6	m Charlotte localix in exi FG-A 126-326 122-278 248-604 12-39 04 12-39 FG-A 16-38 0-2	PCT .388 Birthdat ever by \(\) PCT .421 .000 Birthdat	3FG-A 46-112 37-114 83-226 9-17 e: Novembe WNBA follor 3FG-A 0-1	PCT .000 .000	(9th overall) FT-A 50-57 67-79 117-136 7-10 9 10 p tryouts FT-A 10-14 0-0	PCT .877 .848 .860 .700 Col PCT .714 .000	OR 28 26 54 0 Ulege/Cou	DR 80 60 140 7 Intry:	TR 108 86 194 7 7 Long Be	AVG 1.6 0.5 Licut '05	AST 106 81 187 10 te '01	PF-DQ 81-3 81-1 162-4 13-0 PF-DQ 16-0	ST 37 40 777 5	TO 74 53 127 5	BLK 5 2 7 0 BLK 1	PTS 348 348 696 40 PTS 42 0	AV 2 0 #3
eight: 5-1- eight: 5-2- eight: 5-2- eight: 5-2- eight: 5-2- eight: 6-2- eight:	10 N February 5. 2 6-GS 34-34 34-34 68-68 STATISTIC 4-4 Moore 2 2 April 25, 20 pril 30, 200: G-GS 18-2 2-0 Moore 3 June 11, 20	, 2004, fro , 2004, fro , 2006, to Pr MIN 1096 1057 2153 :S 155 Weight: 2 02, assign MIN 128 :S 6	m Charlotte localix in exi FG-A 126-326 122-278 248-604 12-39 04 12-39 FG-A 16-38 0-2 75 d as free against free agains	, with a the change for the change f	irst-round dor Anna De 3FG-A 46-112 37-114 83-226 9-17 e: Novembe WNBA follor 3FG-A 0-1 0-0	PCT	(9th overall) FT-A 50-57 67-79 117-136 7-10 p) pryouts FT-A 10-14 0-0	PCT .877 .848 .860 .700 Col PCT .714 .000 Col	OR 28 26 54 0 OR OR 9 O OR 9	DR 80 60 140 7 Intry: 1	TR 108 86 194 7	AVG 1.6 0.5 Licut '05	AST 106 81 187 10 AST 3	PF-DQ 81-3 81-1 162-4 13-0 PF-DQ 16-0 3-0	ST 37 40 777 5 ST 5 1	TO 74 53 127 5	BLK 5 2 7 0 0 BLK 1 0	PTS 348 348 696 40 PTS 42 0	AV 2 0 #3
eight: 5-1 equired: equired: each equired: e	10 N February 3, 2 G-GS 34-34 34-34 68-68 STATISTIC 4-4 Moore 2 N April 25, 200 18-2 STATISTIC 2-0 Moore 3 N June 11, 20	2004, frod 0006, to Pf MIN 10996 1057 2153 S 155 155 155 S Veight: 2 02, assign 128 S 6	m Charlotte noenix in eximal continuous from 126-326 122-278 248-604 12-39 104 12-39 105 16-38 1	, with a tachange from the change from the cha	irst-round dor Anna De 3FG-A 46-112 37-114 83-226 9-17 e: Novembe WNBA follor 3FG-A 0-1 0-0 e: July 9, 19 3FG-A 0-1 0-1	raft pick Forge PCT .411 .325 .367 .529 er 6, 1976 .000 .000	(9th overall) FT-A 50-57 67-79 117-136 7-10 pi ptryouts FT-A 10-14 0-0 FT-A 34-46 25-30	PCT .714 .000 .739 .833	OR 28 26 54 0 0 llege/Cot OR 9 0 0 CR 40 29 29 COR 40 29 CR 40 29 CR 6 CR	DR 80 60 140 7 Intry: 1 DR 20 1	TR 108 86 194 7 1 Long Be TR 29 1 1 TR 96 69	AVG 3.2 2.5 2.9 1.8 AVG 1.6 0.5 AVG	AST 106 81 187 10 te '01 AST 3 0	PF-DQ 81-3 81-1 162-4 13-0 PF-DQ 16-0 3-0 PF-DQ 85-0 60-0	ST 37 40 777 5 5 ST 5 1 ST 19 6	TO 74 53 127 5 5 TO 14 0	BLK 5 2 7 0 0 BLK 1 0	PTS 348 696 40 PTS 42 0 PTS 148 101	AV 10 10 10 10 ## AV 2 0 #3 AV 4 3
eight: 5-3- cquired:	10 V February 5. 2 G-GS 34-34 34-34 68-68 STATISTIC 4-4 Moore V April 25, 20 pril 30, 200: G-GS 18-2 STATISTIC 2-0 Moore 3 June 11, 2C G-GS 31-9 33-0 64-9	2004, frod 006, to Pt MIN 1096 1057 2153 SS 155 155 Veight: 2 02, assign 128 SS 6 Veight: 138 MIN 128 SS 6	m Charlotte loenix in exi FG-A 126-326 122-278 248-604 12-39 04 12-39 04 16-38 0-2 75 d as free ag FG-A 57-121	, with a lackange for PCT	irst-round dor Anna De 3FG-A 46-112 37-114 83-226 9-17 e: Novembe WNBA follor 3FG-A 0-1 0-0	raft pick Forge PCT .411 .325 .367 .529 er 6, 1974 wing cam PCT .000 .000	(9th overall) FT-A 50-57 67-79 117-136 7-10 p tryouts FT-A 10-14 0-0	PCT .714 .000 Col	OR 28 26 54 0 OR lege/Cou	DR 80 60 140 7 Intry: DR 20 1 DR 56	TR 108 86 194 7 7 Long Be TR 29 1 Connec	AVG 3.2 2.5 2.9 1.8 aach Sta AVG 1.6 0.5 AVG 3.1	AST 106 81 187 10 10 AST 3 0	PF-DQ 81-3 81-1 162-4 13-0 PF-DQ 16-0 3-0	ST 37 40 77 5 5 ST 5 1 ST 19	TO 74 53 127 5 5 TO 14 0	BLK 5 2 7 0 0 BLK 1 0	PTS 348 696 40 PTS 42 0 PTS 148	AV 10 10 10 10 ## AV 2 0 #3 AV 4 3
eight: 5-3-quired: addition of the control of the c	10 N February 5. 2 G-GS 34-34 34-34 68-68 STATISTIC 4-4 Moore 2 April 25, 20 pril 30, 2003 G-GS 2 STATISTIC 2-0 Moore 3 N June 11, 20 G-GS 31-9 33-0 64-9 STATISTIC 30-0 ST	2004, fro ooo, lo Pt oo, lo P	m Charlotte moenix in eximal continuous from the from 126-326 122-278 248-604 12-39 104 12-39 105 16-38 16-3	, with a I change for the change for	irst-round dor Anna De 3FG-A 46-112 37-114 83-226 9-17 e: Novembe WNBA follor 3FG-A 0-1 0-0 8: July 9, 13 3FG-A 0-1 0-1 0-2	raft pick Forge PCT	(9th overall) FT-A 50-57 67-79 117-136 7-10 9) pt tryouts FT-A 10-14 0-0 FT-A 34-46 25-30 59-76	PCT .714 .000 .000 .707 .833 .776	OR 28 26 54 0 0 lege/Cou	DR 80 60 140 7 Intry: I	TR 108 86 194 7 Connec TR 29 1 Connec TR 96 69 165	AVG 3.2 2.5 2.9 1.8 ach Sta AVG 1.6 0.5 AVG 3.1 2.1 2.6	AST 106 81 187 10 10 AST 3 0 AST 14 14 28	PF-DQ 81-3 81-1 162-4 13-0 PF-DQ 16-0 3-0 PF-DQ 85-0 60-0 145-0	ST 37 40 777 5 ST 5 1 ST 19 6 25	TO 74 53 127 5 TO 14 0	BLK 1 0	PTS 348 696 40 PTS 42 0 PTS 148 101 249	AV 10 10 10 10 ## AV 2 0 #3 AV 4 3 3 3
ight: 5-1 quired: quired: AR 04 IND 05 IND 05 IND 07 IND 07 IND 06 IND 07 IND	10 N February 3, 2 G-GS 34-34 34-34 468-68 STATISTIC 4-4 Moore 2 April 25, 20 pril 30, 200: G-GS 18-2 June 11, 20 G-GS 31-9 33-0 64-9 STATISTIC 10-0	2004, frod 006, to Pt MIN 1096 1057 2153 S 155 Veight: 2 02, assign 128 S 6 Veight: 1 1044 S 120	m Charlotte noenix in exi FG-A 126-326 122-278 248-604 12-39 04 12-39 04 12-39 04 16-38 0-2 75 d as free ac FG-A 57-121 38-24	, with a I change from the cha	irst-round dor Anna De 3FG-A 46-112 37-114 83-226 9-17 e: Novembe WNBA follor 3FG-A 0-1 0-0 3FG-A 0-1 0-1 0-2 0-0	raft pick Forge PCT	(9th overall) FT-A 50-57 67-79 117-136 7-10 pip tryouts FT-A 10-14 0-0 FT-A 34-43 34-30 59-76 6-8	PCT	OR 28 26 54 0 OR 9 0 OR 28 67 69 9 9	DR 80 60 140 7 Intry: I	TR 108 86 194 7	AVG 3.2 2.5 5 2.9 1.8 AVG 1.6 0.5 AVG 3.1 2.1 2.6 1.7	AST 106 81 187 10 de '01 AST 3 0	PF-DQ 16-0 3-0 PF-DQ 85-0 60-0 145-0 24-1	ST 37 40 77 5 ST 5 1 ST 19 6 25 5	TO 74 53 127 5 TO 14 0	BLK 1 0 BLK 6 4 100 2	PTS 348 348 696 40 PTS 42 0 PTS 148 101 249 22	AV 10 10 10 10 # 4 AV 2 0 # 3 3 3 2
ight: 5-1 quired: AR 04 IND 05 IND 05 IND 05 IND 0 ICKIE N ight: 6-2 ight: 6-3 ight:	10 N February 5. 2 G-GS 34-34 34-34 68-68 STATISTIC 4-4 Moore V April 25, 20 pril 30, 200: G-GS 18-2 STATISTIC 2-0 Moore 3 N June 11, 20 G-GS 31-9 33-0 64-9 STATISTIC 10-0 3-0	2004, fro 7006, to PV 1009, to 1009, signe MIN 613, 431, 1004, to 1009, signe MIN 613, 431, 431, 431, 431, 431, 431, 431, 4	m Charlotte loenix in exi FG-A 126-326 122-278 248-604 12-39 04 16-38 0-2 75 d as free ag FG-A 57-121 38-89 95-210 8-24 0-1	, with a la change f PCT	irst-round dor Anna De 3FG-A 46-112 37-114 83-226 9-17 e: Novembe WNBA follor 3FG-A 0-1 0-0 3FG-A 0-1 0-1 0-2 0-0	raft pick Forge PCT	(9th overall) FT-A 50-57 67-79 117-136 7-10 p tryouts FT-A 10-14 0-0 FT-A 34-46 25-30 59-76 6-8 0-0	PCT .739 .833 .776 .000 .000	OR 28 26 54 0 0 lege/Cot OR 9 0 0 lege/Cot OR 40 29 69 69 9 1	DR 80 60 140 7 Intry: 1 DR 20 1 DR 56 40 96 8 1	TR 108 86 194 7 7 Connec TR 96 69 165 17 2	AVG 3.2 2.5 2.9 1.8 acach Sta AVG 1.6 0.5 AVG 3.1 2.1 2.6 1.7 0.7	AST 10 AST 3 0 AST 14 14 28 3 1	PF-DQ 81-3 3-0 16-0 48-0 48-0 48-0 48-0 48-0 48-0 48-0 48	ST 37 40 77 5 5 1 ST 5 1 9 6 25 5 1	TO 74 53 127 5 5 TO 14 0 TO 32 30 62 3 0 0	BLK 1 0 BLK 6 4 10 2 1	PTS 348 696 40 PTS 42 0 PTS 148 101 249 22 0	AV 2 0 #3 AV 4 3 3 3 2 0 0
eight: 6-2 cquired: eight carded: Fe EAR (0.41 NID 0.05 IND 0.55 I	10 Nore STATISTIC 2-0 31-34 34-34 34-34 34-34 36-88 STATISTIC 4-4 4-9 STATISTIC 2-0 Moore 3 June 11, 20 G-GS 31-9 33-0 64-9 STATISTIC 10-0 3-0 13-0	2004, frod 006, to Pt MIN 1096 1057 2153 S 155 Veight: 2 02, assign 128 S 6 Veight: 1 1044 S 120	m Charlotte noenix in exi FG-A 126-326 122-278 248-604 12-39 04 12-39 04 12-39 04 16-38 0-2 75 d as free ac FG-A 57-121 38-24	, with a I change from the cha	irst-round dor Anna De 3FG-A 46-112 37-114 83-226 9-17 e: Novembe WNBA follor 3FG-A 0-1 0-0 3FG-A 0-1 0-1 0-2 0-0	raft pick Forge PCT	(9th overall) FT-A 50-57 67-79 117-136 7-10 pip tryouts FT-A 10-14 0-0 FT-A 34-43 34-30 59-76 6-8	PCT	OR 28 26 54 0 OR 9 0 OR 28 69 69 9 9	DR 80 60 140 7 Intry: I	TR 108 86 194 7	AVG 3.2 2.5 5 2.9 1.8 AVG 1.6 0.5 AVG 3.1 2.1 2.6 1.7	AST 106 81 187 10 de '01 AST 3 0	PF-DQ 16-0 3-0 PF-DQ 85-0 60-0 145-0 24-1	ST 37 40 77 5 ST 5 1 ST 19 6 25 5	TO 74 53 127 5 TO 14 0	BLK 1 0 BLK 6 4 100 2	PTS 348 348 696 40 PTS 42 0 PTS 148 101 249 22	AV 2 0 #3 3 3 2 0 1
ight: 5-7 doi:10.10.10.10.10.10.10.10.10.10.10.10.10.1	10 N February 5. 2 February 5. 2 G-GS 34-34 34-34 68-68 STATISTIC 4-4 Moore 2 April 25, 20 pril 30, 200: G-GS 18-2 STATISTIC 2-0 Moore 3 N June 11, 20 G-GS 31-9 33-0 64-9 STATISTIC 10-0 3-0 13-0 prris	2004, frof min Min Min 1096 1057 2153 S 155 Veight: 2 02, assign 128 S 6 Veight: 1 104 4 131 136 136 136 136 136 136 136 136 136	mr Charlotte moenix in eximal continuous in eximal continuous from 126-326 122-278 248-604 12-39 104 12-39 105 105 105 105 105 105 105 105 105 105	, with a I a change f PCT	irst-round do r Anna De 3FG-A 46-112 37-114 83-226 9-17 e: Novembe WNBA follor 3FG-A 0-1 0-0 e: July 9, 19 3FG-A 0-1 0-2 0-0 0-0 0-0 0-0	raft pick Forge PCT	(9th overall) FT-A 50-57 67-79 117-136 7-10 p tryouts FT-A 10-14 0-0 FT-A 34-46 25-30 59-76 6-8 0-0	PCT .714 .000 .750 .000 .750 .000 .750	orge for 2 OR 28 26 54 0 OR 9 0 Ilege/Cot OR 9 1 10	DR 80 60 1440 7 Intry: 1 DR 20 1 DR 96 40 96 8 1 9	TR 108 86 194 7 7 Long Be TR 29 1 1 TR 96 9 165 17 2 19	AVG 3.2 2.5 2.9 1.8 ach Sta AVG 1.6 0.5 AVG 3.1 2.1 2.1 2.6 1.7 0.7 1.5	AST 10 AST 3 0 AST 14 14 28 3 1 4	PF-DQ 81-3 3-0 16-0 48-0 48-0 48-0 48-0 48-0 48-0 48-0 48	ST 37 40 77 5 5 1 ST 5 1 9 6 25 5 1	TO 74 53 127 5 5 TO 14 0 TO 32 30 62 3 0 0	BLK 1 0 BLK 6 4 10 2 1	PTS 348 696 40 PTS 42 0 PTS 148 101 249 22 0	AV 2 0 #3 3 3 2 0 1
eight: 5-5 eight sold in the control	10 N February 5. 2 Sebruary 3. 2 G-GS 34-34 34-34 68-68 STATISTIC 4-4 Moore 2 April 25, 20 pril 30, 200; G-GS 18-2 STATISTIC 2-0 Moore 3 June 11, 20 G-GS 31-9 33-0 64-9 STATISTIC 3-0 3-0 3-0 3-0 3-0 3-0 3-0 3-0 3-0 3-0	2004, frof min Min Min 1096 1067 2153 S 155 Weight: 2 2009, signed Min 128 S 6 Weight: 1 20 16 136 Veight: 1 20 16 136 Veight: 1 20 Veight: 1 20 Veight: 1 20 Veight: 1 36 Vei	mr Charlotte moenix in eximal continuous in eximal continuous from 126-326 122-278 248-604 12-39 104 12-39 105 105 105 105 105 105 105 105 105 105	with a fachange from the change from the chang	irst-round dor Anna De 3FG-A 46-112 37-114 83-226 9-17 e: Novembe WNBA follor 3FG-A 0-1 0-0 e: July 9, 19 3FG-A 0-1 0-2 0-0 0-0 0-0 0-0 e: July 21, 1	raft pick Forge PCT	(9th overall) FT-A 50-57 67-79 117-136 7-10 p tryouts FT-A 10-14 0-0 FT-A 34-46 25-30 59-76 6-8 0-0	PCT .714 .000 .750 .000 .750 .000 .750	OR 28 26 54 0 0 lege/Cot OR 9 0 0 lege/Cot OR 40 29 69 69 9 1	DR 80 60 1440 7 Intry: 1 DR 20 1 DR 96 40 96 8 1 9	TR 108 86 194 7 7 Long Be TR 29 1 1 TR 96 9 165 17 2 19	AVG 3.2 2.5 2.9 1.8 ach Sta AVG 1.6 0.5 AVG 3.1 2.1 2.1 2.6 1.7 0.7 1.5	AST 10 AST 3 0 AST 14 14 28 3 1 4	PF-DQ 81-3 3-0 16-0 48-0 48-0 48-0 48-0 48-0 48-0 48-0 48	ST 37 40 77 5 5 1 ST 5 1 9 6 25 5 1	TO 74 53 127 5 5 TO 14 0 TO 32 30 62 3 0 0	BLK 1 0 BLK 6 4 10 2 1	PTS 348 696 40 PTS 42 0 PTS 148 101 249 22 0	AV 2 0 #3 3 3 2 0 1
eight: 5-5 cquired: All pilot in the control of the	10 N February 5. 2 Sebruary 3. 2 G-GS 34-34 34-34 68-68 STATISTIC 4-4 Moore 2 April 25, 20 pril 30, 200; G-GS 18-2 STATISTIC 2-0 Moore 3 June 11, 20 G-GS 31-9 33-0 64-9 STATISTIC 3-0 3-0 3-0 3-0 3-0 3-0 3-0 3-0 3-0 3-0	2004, frof min Min Min 1096 1067 2153 S 155 Weight: 2 2009, signed Min 128 S 6 Weight: 1 20 16 136 Veight: 1 20 16 136 Veight: 1 20 Veight: 1 20 Veight: 1 20 Veight: 1 36 Vei	m Charlotte noenix in eximal continuous in eximal continuous from 126-326 122-278 248-604 12-39 104 12-39 105 105 105 105 105 105 105 105 105 105	with a fachange from the change from the chang	irst-round dor Anna De 3FG-A 46-112 37-114 83-226 9-17 e: Novembe WNBA follor 3FG-A 0-1 0-0 e: July 9, 19 3FG-A 0-1 0-2 0-0 0-0 0-0 0-0 e: July 21, 1	raft pick Forge PCT	(9th overall) FT-A 50-57 67-79 117-136 7-10 p tryouts FT-A 10-14 0-0 FT-A 34-46 25-30 59-76 6-8 0-0	PCT .714 .000 .750 .000 .750 .000 .750	orge for 2 OR 28 26 54 0 OR 9 0 Ilege/Cot OR 9 1 10	DR 80 60 1440 7 Intry: 1 DR 20 1 DR 96 40 96 8 1 9	TR 108 86 194 7 7 Long Be TR 29 1 1 TR 96 9 165 17 2 19	AVG 3.2 2.5 2.9 1.8 ach Sta AVG 1.6 0.5 AVG 3.1 2.1 2.1 2.6 1.7 0.7 1.5	AST 106 81 187 10 10 10 10 10 10 10 10 10 10 10 10 10	PF-DQ 81-3 3-0 16-0 48-0 48-0 48-0 48-0 48-0 48-0 48-0 48	ST 37 40 77 5 5 1 ST 5 1 9 6 25 5 1	TO 74 53 127 5 5 TO 14 0 TO 32 30 62 3 0 0	BLK 5 2 7 0 0 BLK 1 0 2 1 1 3	PTS 348 696 40 PTS 42 0 PTS 148 101 249 22 0	AV(10. 10. 10.
eight: 5-5 dagaretes on IND	10 North State of the Control of the	2004, frof 2006, to PM MIN MIN 1096 1057 2153 S 155 Weight: 2 202, assign 3 MIN 128 S 6 Weight: 15099, signer MIN 613 1044 S 120 16 136 Weight: 17 18 18 18 18 18 18 18 18 18 18 18 18 18	m Charlotte moenix in eximal continuous memorial memorial continuous memorial continuo	with a fachange in the change	irst-round do r Anna De 3FG-A 46-112 37-114 83-226 9-17 e: Novembe WNBA follor 3FG-A 0-1 0-0 e: July 9, 13 3FG-A 0-1 0-2 0-0 0-0 e: July 21, 10 WNBA D	raft pick Forge PCT	(9th overall) FT-A 50-57 67-79 117-136 7-10 9 pp tryouts FT-A 10-14 0-0 FT-A 34-46 25-30 59-76 6-8 0-0 6-8	PCT .714 .000 .750 .750 .750 .750 .750 .750 .750	onge for 2 OR 28 26 54 0 OR 9 0 Iege/Cot OR 9 1 10 Iege/Cot Iege/Cot Iege/Cot Iege/Cot	DR 80 60 140 7 Intry: 1 Intry:	TR 108 86 194 7	AVG 3.2 2.5 2.9 1.8 acach Sta 4VG 1.6 0.5 AVG 3.1 2.1 2.6 1.7 0.7 1.5 Ggo State	AST 106 81 187 10 10 10 10 10 10 10 10 10 10 10 10 10	PF-DQ 81-3 3-0 16-0 3-0 PF-DQ 85-0 60-0 145-0 27-1	ST 377 400 777 5 5 1 1 ST 19 6 225 5 1 6	TO 74 53 127 5 TO 14 0 TO 32 30 62 3 0 3	BLK 5 2 7 0 0 BLK 1 0 2 1 1 3	PTS 348 348 696 40 PTS 42 0 PTS 148 101 249 22 0 22	AV(10.10.10.10.10.10.10.10.10.10.10.10.10.1
eight: 5-5 (arafted) in Indiana (arafted) in Indian	10 Nore STATISTIC 2-0 Moore 3 June 11, 20 G-GS 31-34 A0-34 A	2004, frof 2006, to PM MIN MIN 1096 1057 2153 S 155 Weight: 2 202, assign 3 MIN 128 S 6 Weight: 15099, signer MIN 613 1044 S 120 16 136 Weight: 17 18 18 18 18 18 18 18 18 18 18 18 18 18	m Charlotte in existence in exi	with a la change f PCT .387 .439 .411 .308 Birthdat .000 Birthdat ent PCT .421 .471 .452 .333 .000 .320 Birthdat PCT .471 .471 .472 .452 .472 .472 .472 .472 .472 .472 .472 .47	irst-round dor Anna De 3FG-A 46-112 37-114 83-226 9-17 e: Novembe WNBA follor 3FG-A 0-1 0-0 e: July 9, 15 3FG-A 0-1 0-2 0-0 0-0 0-0 0-0 3FG-A	raft pick Forge PCT	(9th overall) FT-A 50-57 67-79 117-136 7-10 pi ptryouts FT-A 10-14 0-0 FT-A 34-43 25-30 59-76 6-8 0-0 6-8	PCT	OR 40 9 1 10 10 10 10 10 10 10 10 10 10 10 10 1	DR 80 60 140 7 Intry: DR 20 1 DR 56 40 96 8 1 9 9 DR 19 PR 1	TR 1088 86 194 7 Long Be TR 29 1 1 CConnec TR 96 69 165 17 2 19 San Die TR	AVG 3.1 2.6 1.7 0.7 1.5 Go State AVG	AST 106 81 187 10 AST 14 14 28 3 1 4	PF-DQ 81-3 81-1 162-4 13-0 PF-DQ 16-0 3-0 27-1 PF-DQ 27-1	ST 37 40 77 5 5 1 ST 5 1 ST 19 6 6 25 5 1 6 ST 5	TO 74 53 127 5 5 TO 14 0 TO 32 30 62 3 0 3 TO TO TO	BLK 5 2 7 0 0 BLK 1 0 2 1 3 3	PTS 348 348 696 40 PTS 148 101 1249 22 0 22 PTS	AV(10.10.10.10.10.10.10.10.10.10.10.10.10.1

Shay Mu Height: 5-1		Weight: 1	64	Birthdat	e: April 15,	1985		Co	llege/Co	untrv·	USC 'n'	7							#14
			d as free ag		0.74pm 10,	.,,,,			ogo, oo		000 0	,							
Waived: Ju	uly 11, 201	0	Ì	,															
YEAR	G-GS	MIN	FG-A	PCT	3FG-A	PCT	FT-A	PCT	OR	DR	TR	AVG	AST	PF-DQ	ST	то	BLK	PTS	AV
2009 IND	24-0	186	34-89	.382	11-32	.344	21-26	.808	23	19	42	1.8	10	30-0	6	9	2	100	4
2010 IND	15-1	221	28-80	.350	5-19	.263	16-28	.571	20	41	61	4.1	23	20-0	8	18	2	77	5
2 YEARS	39-1	407	62-169	.367	16-51	.314	37-54	685	43	60	103	2.6	33	50-0	14	27	4	177	4.
PLAYOFF	STATISTI																		
2009 IND	4-0	9	0-5	.000	0-2	.000	0-0		1	1	2	0.5	1	2-0	0	0	0	0	0.
Astou N			ດາ	Dirthdot	a. Naucomb	or F 107	,	Co	llogo/Co	unter c	Courthou	rn Mazar	ono /07	,					#4
Height: 6-3 Acquired:		Weight: 1 2004, sign	oz ied as free a		e: Novemb	81 3, 1973)	CO	llege/Co	unu y:	Souther	III IVdZdI	ene 97						
YEAR	G-GS	MIN	FG-A	PCT	3FG-A	PCT	FT-A	PCT	OR	DR	TR	AVG	AST	PF-DQ	ST	TO		PTS	
2004 IND	10-0	74	5-19	.263	0-0	.000	2-4	.500	2	9	11	0.9	4	7-0	1	8	3	12	1.
Dormodo	tto Nao	ulaa																	4г.
Bernade Height: 6-4		yisa Weight: 1	95	Rirthdat	e: August 2	6 1982		Co	llene/Co	untry	Democi	ratic Ren	uhlic o	f the Congo	1				#5
			Chicago, in o					CO	ilege/Co	unu y.	Democi	rauc rep	ublic 0	i ine congi	,				
								DC-			-			DE 2.2	-		D	D=-	
YEAR 2008 IND	G-GS 31-1	MIN	FG-A	PCT	3FG-A	PCT .000	FT-A 23-32	PCT .719	OR 20	DR 33	TR	AVG 1.7	AST 7	PF-DQ 45-0	ST 6	TO 31	BLK 7	PTS 83	AV 2
PLAYOFF		226 CS	30-63	.476	0-0	.000	23-32	.119	20	აა	53	1.7	1	43-0	0	31	,	03	2
2008 IND	1-0	2	0-0	.000	0-0	.000	0-0	.000	0	1	1	1.0	0	0-0	0	1	0	0	0
Yolanda																			#2
Height: 5-6		Weight: 1			e: Septemb		83	Co	llege/Co	untry:	West Vi	irginia '0!	5						
			round (16th	n overall)	, 2005 WN	BA Draft													
Waived: M	lay 3, 2000	,																	
YEAR	G-GS	MIN	FG-A	PCT	3FG-A	PCT	FT-A	PCT	OR	DR	TR	AVG	AST	PF-DQ	ST	TO	BLK	PTS	AV
2005 IND	13-0	78	6-22	.273	1-5	.200	3-4	.750	2	7	9	0.7	13	1-0	2	6	0	16	1.
n	D																		"0
Bridget Height: 5-9		M-1-1-1	F0	D:-45-4-4		1 1071		0-	II/C		Flacida.	102							#32
		Weight: 1	Phoenix, al		e: January a 2002 first		aft nick in		for Gord			73							
		,					p,												
YEAR	G-GS	MIN	FG-A	PCT	3FG-A	PCT	FT-A	PCT	OR	DR	TR	AVG	AST	PF-DQ	ST	TO		PTS	
2002 IND 2003 IND	32-0 31-0	375 148	38-107 15-52	.355	9-43 6-27	.209	28-39 13-17	.718 .765	17 5	22 14	39 19	1.2 0.6	17 8	22-0 17-0	8	24 8	0	113 49	3
2 YEARS	63-0	523	53-159	.333	15-70	.214	41-56	.732	22	36	58	0.6	25	39-0	12	32	1	162	1. 2.
PLAYOFF			33 137	.555	13 70	.214	41 30	.732	22	50	50	0.7	2.5	370	12	32		102	2.
2002 IND	3-0	43	5-15	.333	1-3	.333	5-7	.714	6	3	9	3.0	2	0-0	0	4	0	16	5.
<u>Erin Phi</u>																			#1:
Height: 5-8		Weight: 1			e: May 19,		in 2012 in a		llege/Co				to 2nd	round drai	ft piek f	o Coot	tle and	o 2rd	round
draft pick to			Seattle alon	g with a .	ara-rouna a	rait pick i	n 2012, In a	ı ınree-te	am trade	in whic	in the F	ever sen	t a zno	-round dra	it pick i	o Seat	ue and	a sru-	round
YEAR	G-GS	MIN	FG-A	PCT	3FG-A	PCT	FT-A	PCT	OR	DR	TR		AST	PF-DQ	ST	TO		PTS	
2011 IND	31-22	689	91-197	.462	26-61	.426	60-72	.833	16	72	88	2.8	74	52-0	30	45	0	268	8
2012 IND	29-8	620 383	62-159	.390	28-64	.438	25-29	.862 .750	24 4	56	80 19	2.8 1.1	63 29	49-0 22-0	22	35 14	3 1	177 107	6 5
2013 IND 3 YEARS	18-6 78-36	363 1692	36-98 189-454	.367 .416	23-48 77-173	.445	12-16 97-117	.829	4	15 143	187	2.4	166	123-0	15 67	94	4	552	7
PLAYOFF			107 434	.410	77 173	.445	,, ,,,	.027		143	107	2.7	100	123 0	07	74	7	552	,
2011 IND	6-6	160	15-40	.375	0-8	.000	9-11	.818	1	13	14	2.3	18	9-0	9	17	1	39	6
2012 IND	10-9	300	38-80	.475	15-29	.517	10-14	.714	10	12	22	2.2	16	26-0	6	10	1	101	10
2013 IND	4-0	87	7-16	.438	4-10	.400	4-4	1.000	2	3	5	1.3	5	6-0	3	4	0	22	5
3 YEARS	20-15	547	60-136	.441	19-47	.404	23-29	.793	13	28	41	2.1	39	41-0	18	31	2	162	8
Jeanette	e Pohler	1																	#3
Height: 6-0		Weight: 1	71	Birthdat	e: May 2, 1	989		Co	llege/Co	untry:	Stanfor	d '11							
			ound (9th o							,									
VEAR	0.00	NAIN!	FC 4	DCT	250 #	DCT	FT 4	DCT	OB	DD.	TD	AVIC	ACT	DE DC	CT.	то	DLIZ	DTC	
YEAR 2011 IND	G-GS 34-2	MIN 539	FG-A 48-102	PCT .471	3FG-A 29-62	PCT .468	FT-A 13-15	PCT .867	OR 10	DR 37	TR 47	AVG 1.4	AST 33	PF-DQ 32-0	ST 13	TO 21	BLK 4	PTS 138	AV 4
2011 IND 2012 IND	34-2 34-3	539 574	48-102 55-128	.471	29-62 32-76	.408	7-10	.700	13	44	47 57	1.4	38	32-0 39-0	20	31	10	149	4
2012 IND 2013 IND	13-0	191	13-38	.342	9-24	.375	6-6	1.000	6	19	25	1.9	4	11-0	6	10	10	41	3
	81-5	1304	116-268	.433	70-162	.432	26-31	.839	29	100	129	1.6	75	82-0	39	62	15	328	4.
3 YEARS																			
PLAYOFF																			
PLAYOFF 2011 IND	5-0	35	4-8	.500	2-4	.500	0-0	.000	2	2	4	0.8	3	5-0	1	1	0	10	
PLAYOFF 2011 IND 2012 IND	5-0 6-0	35 69	7-9	.778	5-5	1.000	0-0	.000	0	4	4	0.7	2	5-0	3	5	0	19	3
PLAYOFF 2011 IND	5-0	35																	

A native of East Chicago, Ind., Pettis ended her playing career with the Phoenix Mercury and later coached with the Mercury.

Allie Qui Height: 5-1		Weight: 1	40	Birthdate	e: June 20,	1986		Cn	llege/Co	untrv:	DePaul	'08							#22
	March 23	, 2010, sigr	ned as free a						g	, ·									
YEAR 2010 IND	G-GS 3-0	MIN 18	FG-A 2-4	PCT .500	3FG-A 0-0	PCT .000	FT-A 2-2	PCT 1.000	OR 0	DR 1	TR 1	AVG 0.3	AST 1	PF-DQ 2-0	ST 2	TO 3	BLK 1	PTS 6	AV (
Texlin Q	uinnev																		#1
Height: 6-0) .	Weight: 1			e: Septemb			Co	llege/Co	untry:	Seton F	lall '96							
Acquired: Waived: M			ed to the Fe	ver by the	e WNBA fo	llowing c	amp tryouts												
YEAR 2000 IND	G-GS 17-0	MIN 118	FG-A 6-14	PCT .429	3FG-A 0-0	PCT .000	FT-A 3-5	PCT .600	OR 11	DR 5	TR 16	AVG 0.9	AST 15	PF-DQ 12-0	ST 4	TO 10	BLK 0	PTS 15	AV
Kristen I	Rasmus																		#5
Height: 6-2 Acquired:		Weight: 1 03, signed	72 as free age		e: Novemb	er 1, 197	В	Co	llege/Co	untry:	Michiga	n State '	00						
YEAR	G-GS	MIN	FG-A	PCT	3FG-A	PCT	FT-A	PCT	OR	DR	TR	AVG	AST	PF-DQ	ST	TO	BLK	PTS	AV
2003 IND	33-25	814	94-200	.470	7-15	.467	31-39	.795	44	71	115	3.5	64	65-0	24	48	15	226	6.
2004 IND 2 YEARS	33-4 66-29	692 1506	56-135 150-335	.415 .448	10-27 17-42	.370 .405	30-38 61-77	.789 .792	41 85	72 143	113 228	3.4 3.5	47 111	51-0 116-0	21 45	35 83	14 29	152 378	4. 5.
Sheri Sa	ım																		#5
Height: 6-0 Acquired:		Weight: 1	60 th pick of 20		e: May 5, 1 A Disnersa			Co	llege/Co	untry:	Vander	bilt '96							
							FT 4	DOT	0.5		-	A110	ACT	DE DC	C.T.	τ.	D: :*	DTC	٨
YEAR 2007 IND	G-GS 33-4	MIN 591	FG-A 63-186	PCT .339	3FG-A 8-32	PCT .250	FT-A 29-342	PCT .690	OR 35	DR 62	TR 97	AVG 2.9	AST 42	PF-DQ 58-0	ST 29	TO 39	BLK 6	PTS 163	AV 4.
PLAYOFF 2007 IND		ICS 185	19-51	.373	4-8	.500	6-12	.500	15	17	32	5.3	13	19-0	6	5	1	48	8
Alessan Height: 6-5		tos de (Weight: 1		Dirthdot	e: Decemb	or 2 107	2	Co	ollege/Co	untro o	Drozil								#1
	June 6, 20	000, off wai	ivers from N		s. Decemb	CI Z, 177.	3	Co	niege/Co	unu y.	DIAZII								
YEAR 2000 IND	G-GS 3-0	MIN 11	FG-A 1-1	PCT 1.000	3FG-A 0-0	PCT .000	FT-A 1-6	PCT .167	OR 0	DR 2	TR 2	AVG 0.7	AST 0	PF-DQ 3-0	ST 0	TO 2	BLK 0	PTS 3	AV (
Kelly Sc	humacl	her																#20	, #1 ⁻
Height: 6-5		Weight: 1	80	Birthdate	e: October	14, 1977		Co	llege/Co	untry:	Connec	ticut '01						"20	, ,, ,
			und (14th ov ng with a 20), to New Yo	ork in exc	hange for	New \	York's 2	006 first-	round	draft pick (#	#9)				
YEAR	G-GS	MIN	FG-A	PCT	3FG-A	PCT	FT-A	PCT	OR	DR	TR	AVG	AST	PF-DQ	ST	TO	BLK		AV
2001 IND 2002 IND	28-5 31-1	380 352	46-93 45-89	.495 .506	3-5 0-1	.600	17-20 18-26	.850 .692	23 18	47 41	70 59	2.5 1.9	10 13	41-0 49-0	5 7	21 21	29 23	112 108	4. 3.
2002 IND	34-1	480	81-169	.479	4-9	.444	23-27	.852	40	59	99	2.9	20	63-0	7	32	24	189	5.
2004 IND	32-7	601	92-196	.469	5-13	.385	35-45	.778	36	68	104	3.3	25	67-0	10	52	31	224	7.
2005 IND	34-14	516	58-138	.420	2-11	.182	17-21	.810	26	42	68	2.0	14	59-0	10	33	24	135	4
5 YEARS PLAYOFF	159-28 CTATICTI	2329	322-685	.470	14-39	.359	110-139	.791	143	257	400	2.5	82	279-0	39	159	131	768	4.
2002 IND	3-0	52	13-20	.650	2-2	1.000	4-8	.500	6	3	9	3.0	3	6-0	0	2	2	32	10.
2005 IND 2 YEARS	4-0 7-0	42 94	9-19 22-39	.474	0-0 2-2	.000	2-2 6-10	1.000	7 13	1	8 17	2.0	2	6-0 12-0	2	0	4	20 52	5.
E TEMIS		71	22 37	.504	2.2	1.000	0 10	.000	15	7	.,	2.4	5	12.0	-	-	Ü	32	
Olympia		147 : 1 : 4	75	D: 11 1 1		107/					C: (1.00							#
Height: 6-2		Weight: 1	75 Detroit, alon	Birtndate	e: August 5	i, 1976 cound dra	ft nick in ov	CO chango f	llege/Co	untry:	Stantor	0 '98 d round	draft n	ick					
Acquired:	February	3, 2006, siç	gned as a fre enix, in exch	ee agent			it pick, iii ez	change i	or indiana	13 200	2 30001	iu-rouriu	urantp	IGK					
YEAR	G-GS	MIN	FG-A	PCT	3FG-A	PCT	FT-A	PCT	OR	DR	TR	AVG	AST	PF-DQ	ST	TO	BLK	PTS	AV
2001 IND	32-30	775	99-217	.456	0-2	.000	82-111	.739	52	109	161	5.0	40	108-1	22	72	12	280	8.
2002 IND	31-31	975	113-232	.487	0-4	.000	66-82	.805	80	131	211	6.8	52	127-2	38	69	13	292	9.
2003 IND			, SUSPEND		0.1	000	4.0	.500	8	2E	22	1.4	7	29-0	0	15	2	EO	2
2006 IND 3 YEARS	21-0 84-61	159 1909	23-53 235-502	.434 .468	0-1 0-7	.000	4-8 152-201	.500 .756	140	25 265	33 405	1.6 4.8	7 99	29-0 264-3	8 68	15 156	2 27	50 622	2. 7.
PLAYOFF	0.0.		233-302	.400	U-1	.000	102-201	.130	140	∠00	400	4.0	77	204-3	00	100	21	022	1.
2002 IND	3-3	99	8-16	.500	0-0	.000	5-5	1.000	7	17	24	8.0	5	11-0	1	14	1	21	7.
2006 IND	2-0	26	5-9	.556	0-1	.000	0-0	.000	3	2	5	2.5	0	5-0	1	3	0	10	5.
2 YEARS	5-3	125	13-25	.520	0-1	.000	5-5	1.000	10	19	29	5.8	5	16-0	2	17	1	31	5.2
L 1 L/ 11 10																			

K.B. Sh	arn																		#3
Height: 5-		Weight: 1	49	Birthdate	: April 18,	1981		Co	lege/Cou	untry:	Cincinn	ati '03							πο
			igned as fre igo, in exch		Bernadette	Ngoyisa			•										
YEAR	G-GS	MIN	FG-A	PCT	3FG-A	PCT	FT-A	PCT	OR	DR	TR	AVG	AST	PF-DQ	ST	то	BLK	PTS	AVG
2006 IND	23-0	155	8-35	.229	3-15	.200	3-3	1.000	3	6	9	0.4	23	3-0	7	8	0	22	1.0
2007 IND	34-0	454	40-97	.412	8-28	.285	21-29	.724	10 13	22	32 41	0.9	49	17-0 20-0	13	26 34	0	110	3.2
2 YEARS PLAYOFF	57-0 STATISTI	609 CS	48-132	.364	11-43	.256	24-32	.750	13	28	41	0.7	72	20-0	20	34	0	132	2.3
2006 IND		D NOT PL																	
2007 IND	6-0	46	1-10	.100	0-3	.000	5-6	.833	2	3	5	8.0	3	1-0	1	2	0	7	1.2
Charlot	te Smith																		#23
Height: 6-		Weight: 1	48	Birthdate	: August 2	3, 1973		Co	lege/Cou	untry:	North C	arolina 1	95						<i></i> 20
	: February 1 December 1		signed as fre	ee agent															
YEAR	G-GS	MIN	FG-A	PCT	3FG-A	PCT	FT-A	PCT	OR	DR	TR	AVG	AST	PF-DQ	ST	то	BLK	PTS	AVG
2006 IND	18-2	173	12-39	.308	8-22	.364	3-4	.750	9	15	24	1.3	7	21-0	3	13	1	35	1.9
PLAYOFF 2006 IND	STATISTI 1-0	CS 1	0-0	.000	0-0	.000	0-0	.000	0	0	0	0.0	0	0-0	0	0	0	0	0.0
2000 1140	10		0.0	.000	0.0	.000	0 0	.000	·	Ü	Ü	0.0	Ü	0.0	Ü	Ü	Ü	0	0.0
Tangela																			#5
Height: 6-		Weight: 1	58 gned as free		: April 1, 1	977		Co	lege/Co	untry:	Iowa '98	3							
			Antonio, in		for Ronee	ka Hodge	es												
YEAR	G-GS	MIN	FG-A	PCT	3FG-A	PCT	FT-A	PCT	OR	DR	TR	AVG	AST	PF-DQ	ST	TO		PTS	AVG
2011 IND	33-32 STATISTI	711	88-237	.371	32-94	.340	30-34	.882	27	75	102	3.1	49	80-2	22	42	16	238	7.2
2011 IND	6-6	165	22-54	.407	9-22	.409	4-4	1.000	9	23	32	5.3	10	19-0	5	13	6	57	9.5
Voto Ct	arbird																		#20
Kate Sta Height: 6-																			#30
	-1	Weight: 1	53	Rirthdate	· July 30	1975		Co	lege/Cor	ıntrv·	Stanfor	d '97							
		Weight : 1 24, 2004, s	53 signed as fre		: July 30,	1975		Co	lege/Co	untry:	Stanfor	d '97							
Acquired:	: February 2		signed as fre	ee agent			FT-A			•			AST	PF-DO	ST	то	BLK	PTS	AVG
Acquired: YEAR 2004 IND	: February : G-GS 12-0	24, 2004, s MIN 117	FG-A 6-23	PCT .261	3FG-A 3-10	1975 PCT .300	FT-A 5-6	PCT	lege/Cou OR 6	DR 3	Stanford TR 9	d '97 AVG 0.8	AST 11	PF-DQ 7-0	ST 6	TO 9	BLK 0	PTS 20	AVG 1.7
Acquired: YEAR	: February : G-GS 12-0	24, 2004, s MIN 117	igned as fre	PCT .261	3FG-A	PCT		PCT	OR	DR	TR	AVG							
YEAR 2004 IND 2005 IND	G-GS 12-0 DID N	24, 2004, s MIN 117 IOT PLAY	FG-A 6-23	PCT .261	3FG-A	PCT		PCT	OR	DR	TR	AVG							1.7
YEAR 2004 IND 2005 IND Jurgita Height: 6-	G-GS 12-0 DID N Streimik	24, 2004, s MIN 117 NOT PLAY syte Weight: 1	FG-A 6-23 , SUSPEND	PCT .261 DED LIST	3FG-A 3-10	PCT .300		PCT .833	OR	DR 3	TR 9	AVG 0.8							
YEAR 2004 IND 2005 IND Jurgita Height: 6- Drafted: A	G-GS 12-0 DID N Streimik -2 April 25, 200	MIN 117 IOT PLAY Syte Weight: 1 00, Second	FG-A 6-23 , SUSPEND	PCT .261 DED LIST Birthdate	3FG-A 3-10 :: May 14, 2000 WN	PCT .300		PCT .833	OR 6	DR 3	TR 9	AVG 0.8							1.7
YEAR 2004 IND 2005 IND Jurgita Height: 6- Drafted: A Acquired:	G-GS 12-0 DID N Streimik -2 April 25, 200 : March 17,	MIN 117 IOT PLAY Syte Weight: 1 00, Second	FG-A 6-23 , SUSPEND 65 I round (26t	PCT .261 DED LIST Birthdate	3FG-A 3-10 :: May 14, 2000 WN	PCT .300		PCT .833	OR 6	DR 3	TR 9 Lithuan	AVG 0.8	11				0	20	1.7
YEAR 2004 IND 2005 IND Jurgita Height: 6- Drafted: A Acquired: YEAR 2000 IND	G-GS 12-0 DID N Streimik -2 April 25, 200 : March 17, G-GS 27-6	MIN 117 IOT PLAY Syte Weight: 1 00, Second 2005, re-s MIN 424	FG-A 6-23 , SUSPEND 65 I round (26t) signed free a FG-A 46-117	PCT .261 Birthdate h overall), agent conl PCT .393	3FG-A 3-10 :: May 14, 2000 WN ract 3FG-A 2-6	PCT .300	5-6 FT-A 27-35	PCT .833	OR 6 Ilege/Cou	DR 3	TR 9 Lithuan TR 71	AVG 0.8 AVG 2.6	11 AST 44	7-0 PF-DQ 67-1	6 ST 16	9 TO 32	0 BLK 23	20 PTS 121	1.7 #7 AVG 4.5
YEAR 2004 IND 2005 IND Jurgita Height: 6- Drafted: A Acquired: YEAR 2000 IND 2001 IND	G-GS 12-0 DID N Streimik -2 April 25, 200 : March 17, G-GS 27-6 27-26	MIN 117 IOT PLAY Weight: 1 00, Second 2005, re-s MIN 424 707	FG-A 6-23 , SUSPEND 65 I round (26t) signed free a FG-A 46-117 99-207	PCT .261 Birthdate h overall), agent conf	3FG-A 3-10 :: May 14, 2000 WN ract 3FG-A	PCT .300	5-6	PCT .833	OR 6	DR 3	TR 9 Lithuan	AVG 0.8	11 AST	7-0	6 ST	9	0 BLK	20 PTS	1.7 #7
Acquired: YEAR 2004 IND 2005 IND Jurgita Height: 6- Drafted: A Acquired: YEAR 2000 IND 2001 IND 2002 IND	G-GS 12-0 DID N Streimik -2 April 25, 200 : March 17, G-GS 27-6 DID N	MIN 117 IOT PLAY Weight: 1 00, Second 2005, re-s MIN 424 707 IOT PLAY	FG-A 6-23 , SUSPEND 65 I round (26li signed free a 46-117 99-207 , SUSPEND	PCT .261 Birthdate h overall), agent confidence of the confidence	3FG-A 3-10 :: May 14, 2000 WN ract 3FG-A 2-6	PCT .300	5-6 FT-A 27-35	PCT .833	OR 6 Ilege/Cou	DR 3	TR 9 Lithuan TR 71	AVG 0.8 AVG 2.6	11 AST 44	7-0 PF-DQ 67-1	6 ST 16	9 TO 32	0 BLK 23	20 PTS 121	1.7 #7 AVG 4.5
Acquired: YEAR 2004 IND 2005 IND Jurqita Height: 6- Drafted: F Acquired: YEAR 2000 IND 2001 IND 2002 IND 2003 IND 2004 IND 2004 IND	G-GS 12-0 DID N Streimik -2 April 25, 200: March 17, G-GS 27-6 27-26 DID N DID N	MIN 424 700T PLAY IOT PLAY IOT PLAY Weight: 1 100, Second 2005, re-s MIN 424 701 TOT PLAY IOT	FG-A 6-23 , SUSPEND 65 I round (26t) signed free a FG-A 46-117 99-207	PCT .261 DED LIST Birthdate h overall), agent cont PCT .393 .472 DED LIST	3FG-A 3-10 :: May 14, 2000 WN ract 3FG-A 2-6 0-9	PCT .300	FT-A 27-35 48-57	PCT	OR 6 Ilege/Cou OR 25 45	DR 3 untry:	TR 9 Lithuan TR 71 139	AVG 0.8 ia AVG 2.6 5.1	AST 44 52	7-0 PF-DQ 67-1 81-2	ST 16 37	9 TO 32 52	0 BLK 23	PTS 121 246	1.7 #7 AVG 4.5 9.1
Acquired: YEAR 2004 IND 2005 IND Jurgita Height: 6- Drafted: /- Acquired: YEAR 2000 IND 2001 IND 2002 IND 2003 IND 2004 IND 2004 IND 2004 IND 2005 IND	G-GS 12-0 DID N Streimik -2 April 25, 200: March 17, G-GS 27-6 DID N DID N 34-20	MIN 424 TOT PLAY OT PLAY 686	FG-A 6-23 , SUSPEND 65 fround (26fi signed free a 46-117 99-207 , SUSPEND , SUSPEND 82-178	PCT261 DED LIST Birthdate h overall), agent conl PCT393472 DED LIST DED LIST DED LIST461	3FG-A 3-10 :: May 14, 2000 WN ract 3FG-A 2-6 0-9	PCT .300	FT-A 27-35 48-57	PCT .833	OR 6 Ilege/Con OR 25 45	DR 3	TR 9 Lithuan TR 71 139	AVG 0.8 AVG 2.6 5.1	AST 44 52	7-0 PF-DQ 67-1 81-2	ST 16 37	9 TO 32 52	0 BLK 23 19	PTS 121 246	1.7 #7 AVG 4.5 9.1
Acquired: YEAR 2004 IND 2005 IND Jurgita Height: 6- Drafted: Acquired: YEAR 2000 IND 2001 IND 2001 IND 2002 IND 2003 IND 2004 IND 2005 IND 3 YEARS	G-GS 12-0 DID N Streimik -2 April 25, 200 : March 17, G-GS 27-6 27-6 DID N DID N DID N 34-20 88-52	24, 2004, s MIN 117 IOT PLAY Weight: 1 00, Second 2005, re-s MIN 424 707 IOT PLAY IOT PLAY IOT PLAY 686 1817	FG-A 6-23 , SUSPEND 65 Ir ound (26ll igined free a 46-117 9-207 , SUSPEND	PCT261 DED LIST Birthdate h overall), agent confirmation of the confirmation of t	3FG-A 3-10 :: May 14, 2000 WN ract 3FG-A 2-6 0-9	PCT .300	FT-A 27-35 48-57	PCT	OR 6 Ilege/Cou OR 25 45	DR 3 untry:	TR 9 Lithuan TR 71 139	AVG 0.8 ia AVG 2.6 5.1	AST 44 52	7-0 PF-DQ 67-1 81-2	ST 16 37	9 TO 32 52	0 BLK 23 19	PTS 121 246	1.7 #7 AVG 4.5 9.1
Acquired: YEAR 2004 IND 2005 IND Jurgita Height: 6- Drafted: Acquired: YEAR 2000 IND 2001 IND 2001 IND 2002 IND 2003 IND 2004 IND 2005 IND 3 YEARS	G-GS 12-0 DID N Streimik -2 April 25, 200: March 17, G-GS 27-6 DID N DID N 34-20	24, 2004, s MIN 117 IOT PLAY Weight: 1 00, Second 2005, re-s MIN 424 707 IOT PLAY IOT PLAY IOT PLAY 686 1817	FG-A 6-23 , SUSPEND 65 fround (26fi signed free a 46-117 99-207 , SUSPEND , SUSPEND 82-178	PCT261 DED LIST Birthdate h overall), agent conl PCT393472 DED LIST DED LIST DED LIST461	3FG-A 3-10 :: May 14, 2000 WN ract 3FG-A 2-6 0-9	PCT .300	FT-A 27-35 48-57	PCT .833	OR 6 Ilege/Con OR 25 45	DR 3	TR 9 Lithuan TR 71 139	AVG 0.8 AVG 2.6 5.1	AST 44 52	7-0 PF-DQ 67-1 81-2	ST 16 37	9 TO 32 52	0 BLK 23 19	PTS 121 246	1.7 #7 AVG 4.5 9.1
Acquired: YEAR 2004 IND 2005 IND Jurgita Height: 6- Drafted: Acquired: YEAR 2000 IND 2001 IND 2002 IND 2002 IND 2003 IND 2005 IND 3 YEARS PLAYOFF 2005 IND	G-GS 12-0 DID N Streimik -2 April 25, 200 5: March 17, G-GS 27-6 27-26 DID N DID N DID N 34-20 88-52 F STATISTI	MIN 424 A 2004, S MIN 117 IOT PLAY Eyte Weight: 1 2005, Record 2005, re-s MIN 424 707 IOT PLAY IOT PLAY IOT PLAY 686 1817 CS	FG-A 6-23 , SUSPEND 65 I round (26ll signed free a 46-117 99-207 , SUSPEND , SUSPEND 82-178 227-502	PCT .261 DED LIST Birthdate h overall), agent conl PCT .393 .472 DED LIST DED LIST DED LIST .461 .452	3FG-A 3-10 :: May 14, 2000 WN ract 3FG-A 2-6 0-9	PCT .300 1972 BA Draft PCT .333 .000	FT-A 27-35 48-57	PCT .833 Coi	OR 6	DR 3	TR 9 Lithuan TR 71 139	AVG 0.8 AVG 2.6 5.1 3.0 3.5	AST 44 52 32 128	7-0 PF-DQ 67-1 81-2 75-0 223-3	ST 16 37 29 82	9 TO 32 52	0 BLK 23 19	PTS 121 246	1.7 #7 AVG 4.5 9.1 5.5 6.3 4.5
Acquired: YEAR 2004 IND 2005 IND Jurgita Height: 6- Drafted: 4- Acquired: YEAR 2000 IND 2001 IND 2001 IND 2003 IND 2004 IND 2004 IND 2005 IND 3 YEARS PLAYOFF 2005 IND Ann Str	G-GS 12-0 DID N Streimik -2 April 25, 200 : March 17, G-GS 27-6 DID N DID N DID N 34-20 88-52 F STATISTI 4-4	24, 2004, s MIN 117 IOT PLAY Eyte Weight: 1 100, Second 2005, re-s MIN 424 707 IOT PLAY IOT PLAY IOT PLAY 10T PLAY	FG-A 6-23 SUSPEND 65 I round (26ll igned free a 46-117 99-207 SUSPEND 82-178 227-502 6-23	PCT .261 Birthdate h overall), agent conl PCT .393 .472 DED LIST DED LIST DED LIST .461 .452 .261	3FG-A 3-10 :: May 14, 2000 WN ract 3FG-A 2-6 0-9 3-6 5-21 0-0	PCT .300 1972 BA Draft PCT .333 .000 .500 .238	FT-A 27-35 48-57 19-27 94-119 6-6	PCT	OR 6 OR 25 45 37 107	DR 3	TR 9 Lithuan TR 71 139 101 311 18	AVG 0.8 AVG 2.6 5.1 3.0 3.5 4.5	AST 44 52 32 128	7-0 PF-DQ 67-1 81-2 75-0 223-3	ST 16 37 29 82	9 TO 32 52	0 BLK 23 19	PTS 121 246	1.7 #7 AVG 4.5 9.1
Acquired: YEAR 2004 IND 2005 IND Jurgita Height: 6- Drafted: 6- Acquired: YEAR 2000 IND 2001 IND 2001 IND 2004 IND 2003 IND 2004 IND 2005 IND 3 YEARS PLAYOFF 2005 IND Ann Str Height: 6- Acquired:	G-GS 12-0 DID N Streimik 2 April 25, 200 : March 17, G-GS 27-6 DID N DID N DID N 34-20 88-52 F STATISTI 4-4	24, 2004, s MIN 117 IOT PLAY LYte Weight: 1 00, Second 2005, re-s MIN 424 707 IOT PLAY IOT PLAY IOT PLAY IOT PLAY CS 96 Weight: 1 2007, from	FG-A 6-23 SUSPEND 65 I round (26ll igned free a 46-117 99-207 SUSPEND 82-178 227-502 6-23	PCT .261 DED LIST Birthdate h overall), agent con PCT .393 .472 DED LIST DED LIST DED LIST DED LIST DED LIST JED LIST J	3FG-A 3-10 :: May 14, 2000 WN ract 3FG-A 2-6 0-9 3-6 5-21 0-0	PCT .300 1972 BA Draft PCT .333 .000 .500 .238 .000	FT-A 27-35 48-57 19-27 94-119 6-6	PCT	OR 6	DR 3	TR 9 Lithuan TR 71 139 101 311 18	AVG 0.8 AVG 2.6 5.1 3.0 3.5 4.5	AST 44 52 32 128	7-0 PF-DQ 67-1 81-2 75-0 223-3	ST 16 37 29 82	9 TO 32 52	0 BLK 23 19	PTS 121 246	1.7 #7 AVG 4.5 9.1 5.5 6.3 4.5
Acquired: YEAR 2004 IND 2005 IND Jurqita Height: 6- Drafted: Acquired: VEAR 2000 IND 2001 IND 2001 IND 2005 IND 2005 IND 3 YEARS PLAYOFF 2005 IND Ann Str Height: 6- Acquired: Drafted: F	G-GS 12-0 DID N Streimik 2-2 April 25, 200 27-6 27-26 DID N DID N DID N 34-20 88-52 F STATISTI 4-4 13 2 March 7, 2 5 Eebruary 6,	24, 2004, s MIN 117 IOT PLAY Eyte Weight: 1 107 IOT PLAY Weight: 1 IOT PLAY 686 1817 CS 96 Weight: 1 Weight: 1 Wood, from 2008, by A	FG-A 6-23 FO-A 6-23 FO-A 6-23 FO-A 6-24 FO-A 6-25 FG-A 6-20 FG-A 6-21 FG-A 6-23 FG-A 6-23	PCT .261 Birthdate h overall), agent con' PCT .393 .472 DED LIST DED LIST DED LIST DED LIST DED LIST DED LIST .461 .452 .261 Birthdate exchange NBA Expa	3FG-A 3-10 :: May 14, 2000 WN ract 3FG-A 2-6 0-9 3-6 5-21 0-0	PCT .300 1972 BA Draft PCT .333 .000 .500 .238 .000 er 11, 191 iia Scott	FT-A 27-35 48-57 19-27 94-119 6-6	PCT .833 Co PCT .771 .842 .704 .790 1.000	OR 6 OR 25 45 107 100	DR 3 untry: DR 46 94 64 204 8	TR 9 Lithuan TR 71 139 101 311 18	AVG 0.8 AVG 2.6 5.1 3.0 3.5 4.5	AST 44 52 32 128 5	7-0 PF-DQ 67-1 81-2 75-0 223-3 11-0	ST 16 37 29 82 5	9 TO 32 52 52	0 BLK 23 19 11 53	PTS 121 246 553 18	1.7 #7 AVG 4.5 9.1 5.5 6.3 4.5
Acquired: YEAR 2004 IND 2005 IND Jurgita Height: 6- Drafted: 6- Acquired: YEAR 2000 IND 2001 IND 2001 IND 2004 IND 2003 IND 2004 IND 2005 IND 3 YEARS PLAYOFF 2005 IND Ann Str Height: 6- Acquired:	G-GS 12-0 DID N Streimik 2 April 25, 200 : March 17, G-GS 27-6 DID N DID N DID N 34-20 88-52 F STATISTI 4-4	24, 2004, s MIN 117 IOT PLAY LYte Weight: 1 00, Second 2005, re-s MIN 424 707 IOT PLAY IOT PLAY IOT PLAY IOT PLAY CS 96 Weight: 1 2007, from	FG-A 6-23 7 SUSPEND 65 FG-A 46-17 99-207 SUSPEND 82-178 227-502 6-23	PCT .261 DED LIST Birthdate h overall), agent con PCT .393 .472 DED LIST DED LIST DED LIST DED LIST DED LIST JED LIST J	3FG-A 3-10 :: May 14, 2000 WN ract 3FG-A 2-6 0-9 3-6 5-21 0-0	PCT .300 1972 BA Draft PCT .333 .000 .500 .238 .000	FT-A 27-35 48-57 19-27 94-119 6-6	PCT	OR 6 OR 25 45 37 107	DR 3	TR 9 Lithuan TR 71 139 101 311 18	AVG 0.8 AVG 2.6 5.1 3.0 3.5 4.5	AST 44 52 32 128	7-0 PF-DQ 67-1 81-2 75-0 223-3	ST 16 37 29 82	9 TO 32 52	0 BLK 23 19 11 53	PTS 121 246	1.7 #7 AVG 4.5 9.1 5.5 6.3 4.5
Acquired: YEAR 2004 IND 2005 IND Jurqita Height: 6- Drafted: /- Acquired: YEAR 2000 IND 2001 IND 2002 IND 2003 IND 2005 IND 3 YEARS PLAYOFF 2005 IND Ann Str Height: 6- Acquired: Drafted: F	G-GS 12-0 12-0 10 N Streimik 2-2 April 25, 200 12-0 13-12-2 April 25, 200 13-12-2 1	MIN 117 117 117 117 117 117 117 117 117 117	FG-A 6-23 , SUSPEND 65 Ir ound (26ll igned free a 46-17 99-207 , SUSPEND 82-178 227-502 6-23 66 Phoenix, in kllanta in Wi	PCT 261 Birthdate to overall), 262 Birthdate to overall), 262 Birthdate to overall), 262 Birthdate to overall 263 Birthdate exchange to the control of the c	3FG-A 3-10 : May 14, 2000 WN ract 3FG-A 2-6 0-9 3-6 5-21 0-0 : Decembe for Olyminsion Dra 3FG-A	PCT .300 1972 BA Draft PCT .333 .000 .500 .238 .000 er 11, 198 bia Scott it	FT-A 27-35 48-57 19-27 94-119 6-6	PCT .833 Co PCT .771 .842 .790 1.000 Co PCT	OR 6 Ilege/Cot OR 25 45 37 107 10 OR OR	DR 3 untry: DR 46 94 64 204 8	TR 9 Lithuan TR 71 139 101 311 18 Connect	AVG 0.8 AVG 2.6 5.1 3.0 3.5 4.5 AVG	AST 44 52 32 128 5	7-0 PF-DQ 67-1 81-2 75-0 223-3 11-0	ST 16 37 29 82 5	9 TO 32 52 36 120 6	0 BLK 23 19 11 53 1	PTS 121 246 553 18	1.7 #7 AVG 4.5 9.1 5.5 6.3 4.5 #7

Tangela Smith's five 3-pointers in Game 1 of the 2011 Eastern Conference Finals were a Fever playoffs record.

Tammy	Sutton-E	Brown																	#8
Height: 6-	-4	Weight: 1	99 ned as free a		e: January	27, 1978		C	ollege/Cou	untry:	Rutgers	s '01							
YEAR	G-GS	MIN	FG-A	PCT	3FG-A	PCT	FT-A	PCT	OR	DR	TR	AVG	AST	PF-DQ	ST	то	BLK	PTS	AVG
2007 IND	34-33	860	149-307	.485	0-0	.000	111-155	.716	66	118	184	5.4	30	115-1	35	85	47	409	12.0
2008 IND 2009 IND	33-33 27-25	956 680	143-289 95-204	.495 .466	0-1 0-0	.000	103-153 76-102	.673 .745	63 44	145 114	208 158	6.3 5.9	17 23	113-2 76-2	20 15	69 49	57 40	389 266	11.8 9.9
2007 IND	34-34	875	103-229	450	0-0	000	70-102	.707	69	105	174	5.1	29	90-0	33	55	55	276	8.1
2010 IND	34-26	645	68-139	.489	0-3	.000	52-70	.743	41	65	106	3.1	19	65-0	36	33	41	188	5.5
2012 IND	33-32	541	49-116	.422	0-0	.000	32-40	.800	28	65	93	2.8	24	39-0	24	22	27	130	3.9
6 YEARS	195-183	4557	607-1284		0-5	.000	444-619	.717	311	612	923	4.7	142	498-5	163	313	267	1658	8.5
PLAYOFF	STATISTIC	CS																	
2007 IND	6-6	123	15-43	.349	0-0	.000	12-21	.571	7	21	28	4.7	4	15-0	1	8	12	42	7.0
2008 IND	3-3	93	12-31	.387	0-0	.000	20-21	.952	6	10	16	5.3	1	12-0	1	6	4	44	14.7
2009 IND	10-10	311	56-106	.433	0-0	.000	31-45	.689	15	41	56	5.6	5	30-0	9	30	14	143	14.3
2010 IND 2011 IND	3-3 6-6	90 172	10-21 19-41	.476 .463	0-0 0-0	.000	9-11 19-22	.818 .864	5 17	8 24	13 41	4.3 6.8	1 8	7-0 15-0	4 5	8 16	2 11	29 57	9.7 9.5
2011 IND	0-0 7-1	60	8-14	.571	0-0	.000	8-18	.444	4	10	14	2.0	3	7-0	2	3	1	24	3.4
6 YEARS	35-29	849	120-256	.469	0-1	.000	99-138	.717	54	114	168	4.8	22	86-0	22	71	44	339	9.7
Kasha 1	Terry																		#35
Height: 6-		Weight: 1	85	Birthdat	e: October	21, 1983		C	ollege/Cou	untry:	Georgia	Tech '0	6						
			round (26th	overall),	2006 WNB	A Draft													
Waived: N	Лау 22, 200	В																	
YFAR	G-GS	MIN	FG-A	PCT	3FG-A	PCT	FT-A	PCT	OR	DR	TR	AVG	AST	PF-DQ	ST	TO	DLV	PTS	AVG
2006 IND	10-0	53	11-19	.579	0-0	.000	1-5	.200	4	10	14	1.4	0	14-0	0	8	3	23	2.3
2007 IND	9-0	54	3-12	.250	0-0	.000	3-4	.750	5	9	14	1.6	1	18-1	2	11	3	9	1.0
2007 IND	2-0	24	1-5	.200	0-0	.000	0-0	.000	1	4	5	2.5	2	3-0	0	6	0	2	1.0
3 YEARS	21-0	131	15-36	.417	0-0	.000	4-9	.444	10	23	33	1.6	3	35-1	2	25	6	34	1.6
PLAYOFF	STATISTIC	CS																	
2006 IND	DII	O NOT PL																	
2007 IND	DII	O NOT PL	.AY																
AI: - T																			"40
	hompsor																		#43
Height: 6-		Weight: 1			e: June 30,			C	ollege/Cou	untry:	Texas	Tech '98							
			ed to the Fe	ver by tn	e winba to	llowing ca	imp tryouts												
	August 23, 2		d as free ag	ont															
	лунг 27, 200: Лау 21, 200:		u as nee ay	Jeni															
· · · · · · · · · · · · · · · · · · ·	21, 200																		
YEAR	G-GS	MIN	FG-A	PCT	3FG-A	PCT	FT-A	PCT	OR	DR	TR	AVG	AST	PF-DQ	ST	TO	BLK	PTS	AVG
2000 IND	31-26	792	131-255	.514	18-40	.450	30-42	.714	48	109	157	5.1	41	85-4	24	53	4	310	10.0
2001 IND	22-7	381	76-174	.437	17-43	.395	17-23	.739	21	42	63	2.9	25	24-0	9	22	7	186	8.5
2002 IND	18-2	314	39-109	.358	7-29	.241	12-17	.706	12	30	42	2.3	14	20-0	7	18	2	97	5.4
3 YEARS	71-35	1487	246-538	.457	42-112	.375	59-82	.720	81	181	262	3.7	80	129-4	40	93	13	593	8.4
2002 IND	STATISTIC 1-0	.S 2	1-1	1.000	0-0	.000	0-0	.000	0	0	0	0.0	0	0-0	0	0	0	2	2.0
ZUUZ IIND	1-0	2	1-1	1.000	0-0	.000	0-0	.000	U	U	U	0.0	U	0-0	U	U	U	2	2.0
Erin Th	orn																		#12
Height: 5-		Weight: 1	45	Birthdat	e: May 19,	1981		C	ollege/Cou	ıntrv·	Brinhar	n Young	·03						1112
			d as replace			1701		0.	onegerood	aria y.	Drigital	ii roung	03						
	: July 6, 201		a do Topidoo	mont pia	, 0.														
YEAR	G-GS	MIN	FG-A	PCT	3FG-A	PCT	FT-A	PCT	OR	DR	TR	AVG		PF-DQ	ST	TO			AVG
2013 IND	6-0	67	2-12	.167	1-6	.167	2-2	1.000	0	3	3	0.5	4	2-0	2	5	1	7	1.2
	Tremitie																		#3
Height: 5-		Weight: 1			e: October				ollege/Cou	untry:	Auburn	'91							
	Jecember 1: April 23, 200		Sixth round (24th over	'ali), 2000 t	MNRA EX	pansion Dra	π											
Retireu. F	ημιί 23, 200	1																	
YEAR	G-GS	MIN	FG-A	PCT	3FG-A	PCT	FT-A	PCT	OR	DR	TR	AVG	AST	PF-DQ	ST	TO	BI K	PTS	AVG
2000 IND	25-3	318	18-51	.353	4-9	.444	10-16	.625	6	25	31	1.2	51	30-0	10	30	1	50	2.0
Coaues	e Washir	naton																	#4
Height: 5-		Weight: 1	38	Birthdat	e: January	17, 1971		C	ollege/Cou	untry:	Notre D	ame '93							
			Houston in e						-	,									
Retired: F	ebruary 6, 2	2004																	
\/F.c=	0.00		FC :	DC-	050 (DC-	FT -	DC=			-			DE 2.2			B	D=0	***
YEAR	G-GS	MIN	FG-A	PCT	3FG-A	PCT	FT-A	PCT	OR	DR	TR	AVG	AST	PF-DQ	ST	TO	BLK	PTS	AVG
2002 IND	11-8	325 348	26-70	.371	14-31	.452 .292	14-20	.700	7	26	33	3.0	48	22-0	23	24	2	80	7.3
2003 IND 2 YEARS	20-10 31-18	348 673	19-67 45-137	.284 .328	14-48 28-79	.292	11-13 25-33	.846 .758	2 9	27 53	29 62	1.5 2.0	48 96	32-0 54-0	14 37	30 54	2 4	63 143	3.2 4.6
	STATISTIC		40-13/	.320	20-19	.534	20-33	./30	7	JJ	02	2.0	70	J4-U	31	54	4	143	4.0
2002 IND	3-3	110	9-27	.333	6-16	.375	1-1	1.000	1	5	6	2.0	14	10-0	3	6	0	25	8.3

Erica W Height: 5-		Weight:	135	Birthdate	e: August 2	6. 1986		Co	llege/Co	untry:	LSU '08	3							#7
Acquired:	: December	8, 2008,	sixth pick of																
Waived: J	June 11, 200)9																	
YEAR 2009 IND	G-GS 2-0	MIN 18	FG-A 1-6	PCT .167	3FG-A 0-3	PCT .000	FT-A 0-0	PCT .000	OR 0	DR 2	TR 2	AVG 1.0	AST 4	PF-DQ 1-0	ST 1	TO 0	BLK 1	PTS 2	AVG 1.0
Stephar	nie White	9																	#22
Height: 5-		Weight:			e: June 20,		4-11		llege/Co				2000 14	AIDA E	: 6	\A			
	: December April 21, 200		, from Miami	, in excha	ange ior Sa	пау вгоп	idello and a	2000 III'S	a-rouna a	rait pici	K, IOIIOV	ing the ∠	2000 W	пва Ехра	nsion L	лан			
YEAR	G-GS	MIN	FG-A	PCT	3FG-A	PCT	FT-A	PCT	OR	DR	TR	AVG	AST	PF-DQ	ST	то	BLK	PTS	AVG
2000 IND	32-12	635	66-166	.398	27-70	.386	71-86	.826	14	46	60	1.9	57	49-0	31	47	6	230	7.2
2001 IND 2002 IND	30-0	504	52-137 ', SUSPEND	.380	23-57	.404	42-55	.764	13	42	55	1.8	58	50-0	26	38	14	169	5.6
2002 IND 2003 IND	28-10	577	60-173	.347	29-84	.345	45-48	.938	14	27	41	1.5	58	60-0	34	37	6	194	6.9
2004 IND	22-12	450	27-72	.375	13-39	.333	24-34	.706	8	20	28	1.3	52	30-0	24	30	5	91	4.1
4 YEARS	112-34	2166	205-548	.374	92-250	.368	182-223	.816	49	135	184	1.6	225	189-0	115	152	31	684	6.1
Tan Wh																			#15
Height: 5- Drafted: A		Weight: 1	154 ound (2nd ov		e: Septemb 05 WNBA I		82	Co	llege/Co	untry:	Mississ	ippi State	e '05						
	June 4, 2009			,,															
YEAR	G-GS	MIN	FG-A	PCT	3FG-A	PCT	FT-A	PCT	OR	DR	TR	AVG	AST	PF-DQ	ST	TO	BLK	PTS	AVG
2005 IND	34-3	693	85-254	.335	25-81	.309	47-58	.810	21	32	53	1.6	53	62-1	30	70	7	242	7.1
2006 IND 2007 IND	34-0 34-9	745 841	113-304 136-352	.372 .386	19-88 43-127	.216 .339	57-76 53-63	.750 .841	32 25	50 65	82 90	2.4 2.6	52 65	66-1 76-2	27 36	51 100	9 10	302 368	8.9 10.8
2007 IND	33-22	894	119-325	.366	39-120	.325	51-60	.850	27	74	101	3.1	80	88-0	43	85	14	328	9.9
4 YEARS	135-34	3173	453-1235	.367	126-416	.303	208-257	.809	105	221	326	2.4	250	292-4	136	306	40	1240	9.2
PLAYOFF 2005 IND	STATISTIC 4-0	CS 16	0-8	.000	0-1	.000	0-0	.000	2	0	2	0.5	1	1-0	0	0	0	0	0.0
2006 IND	2-0	34	4-10	.400	1-4	.250	0-1	.000	0	3	3	1.5	2	6-0	0	4	0	9	4.5
2007 IND	5-1	82	4-15	.267	1-6	.167	0-0	.000	2	7	9	1.8	10	10-0	5	9	2	9	1.8
2008 IND 4 YEARS	3-0 14-1	42 174	6-16 14-49	.375 .286	1-4 3-15	.250 .200	3-3 0-4	1.000	2	1 11	3 17	1.0 1.2	2 15	5-0 22-0	2	6 19	0	16 34	5.3 2.4
11271110				.200	0.10	.200	٠.	.000	Ü					LL	•	.,	-	٠.	
Tamika Height: 6-	Whitmor	re Weight:	190	Rirthdata	e: June 5, 1	977		Cr	ollege/Co	ıntrv·	Memnh	is State	QQ						#91
Acquired:	: March 17,	2006, sig	ned as free a Connecticut,	agent			nick (0th ov		-					or Katio Do	nlac				
YEAR 2006 IND	G-GS 34-34	MIN 1057	FG-A 199-435	PCT .457	3FG-A 15-38	PCT .395	FT-A 115-140	PCT .821	OR 53	DR 112	TR 165	AVG 4.9	AST 61	PF-DQ 91-1	ST 46	TO 94	BLK 12	PTS 528	AVG 15.5
2007 IND	34-25	880	139-335	.415	21-70	.300	71-93	.763	45	125	170	5.0	51	86-1	20	84	11	370	10.9
2 YEARS	68-59	1937	338-33	.439	36-108	.333	186-233	.798	98	237	335	4.9	112	177-2	66	178	23	898	13.2
2006 IND	STATISTIC 2-2	JS 68	19-40	.475	2-7	.286	13-13	1.000	4	9	13	6.5	2	9-1	1	10	0	53	26.2
2007 IND	6-0	184	39-87	.448	13-23	.565	8-13	.615	6	26	32	5.3	16	19-0	3	18	1	99	16.5
2 YEARS	8-2	252	58-127	.457	15-30	.500	21-26	.808	10	35	45	5.6	18	28-1	4	28	1	152	19.0
Khadija	h Whittir	ngton																	#1
Height: 6-		Weight:			e: August 5			Co	llege/Co	untry:	NC Sta	te '08							
	Aprii 9, 2008 June 11, 200		round (26th	overall),	2008 WINB	A Dratt													
YEAR	G-GS	MIN	FG-A	PCT	3FG-A	PCT	FT-A	PCT	OR	DR	TR	AVG	AST	PF-DQ	ST	то	BLK	PTS	AVG
2008 IND	22-0	186	17-44	.386	0-0	.000	9-17	.529	10	24	34	1.5	6	42-0	9	12	11	43	2.0
2009 IND	3-0	25	6-10	.600	0-0	.000	0-0	.000	2 12	3	5	1.7	2	2-0	0	0	0	12	4.0
2 YEARS PLAYOFF	25-0 STATISTIC	211 CS	23-54	.426	0-0	.000	9-17	.529	12	27	39	1.6	8	44-0	9	12	11	55	2.2
2008 IND	3-0	24	2-8	.250	0-0	.000	0-0	.000	1	6	7	2.3	1	4-0	1	3	1	4	1.3
Beverly	/ Williams	S																	#4
Height: 5-		Weight:			e: January	14, 1976		Co	llege/Co	untry:	Texas '	88							
Acquired:	: May 24, 20 June 6, 2000		aivers from C	Cleveland	i														
Acquired:			aivers from C	PCT	I 3FG-A	PCT	FT-A	PCT	OR	DR	TR	AVG	AST	PF-DQ	ST	то	RI K	PTS	AVG

Tamika Whitmore's 528 points led the Fever in 2006.

Natalio I	Williams																		#12
Height: 6-		Weight: 2	10	Rirthdat	e: Novembe	er 30 19	70	Co	ollege/Co	ıntrv·	LICLA "	94							# IZ
							nge for Sylvi												
Retired: A	ugust 10, 2	005					,												
YEAR	G-GS	MIN	FG-A	PCT	3FG-A	PCT	FT-A	PCT	OR	DR	TR			PF-DQ	ST	TO		PTS	AVG
2003 IND	34-34	1054	176-363	.485	0-1	.000	105-148	.709	109	146	255	7.5	46	138-2	43	70	21	457	13.4
2004 IND	34-34	956	133-293	.454	0-4	.000	83-119	.697	93	142	235	6.9	62	122-3	40	65	23	349	10.3
2005 IND	34-34	804	103-248	.415	0-0	.000	45-67	.672	74	112	186	5.5	31	105-3	35	56	12	251	7.4
3 YEARS	STATISTIC	2814	412-904	.456	0-5	.000	233-334	.698	276	400	676	6.6	139	365-8	118	191	56	1057	10.4
2005 IND	4-4	134	17-40	.425	0-1	.000	13-16	.813	13	17	30	7.5	6	14-0	5	1	2	47	11.8
Dita Wil	liama																		# 22
Rita Wil Height: 5-		Weight: 1	35	Rirthdat	e: January	1/ 1076		Cr	ollege/Co	ıntrv:	Connec	ticut '09							#23
							Expansion D		niegereoi	ariti y.	Connec	ilicut 70							
			on in excha					run.											
YEAR	G-GS	MIN	FG-A	PCT	3FG-A	PCT	FT-A	PCT	OR	DR	TR	AVG	AST	PF-DQ	ST	то	BLK	PTS	AVG
2000 IND	32-29	1014	112-274	.409	49-131	.374	79-108	.731	22	73	95	3.0	101	69-1	76	69	3	352	11.0
2001 IND	32-29	1042	115-293	.392	41-109	.376	109-130	.838	25	79	104	3.3	114	71-0	72	100	11	380	11.9
2002 IND	20-1	484	39-135	.289	17-67	.254	25-34	.735	10	27	37	1.9	43	34-0	21	29	2	120	6.0
3 YEARS	84-59	2540	266-702	.379	107-307	.349	213-272	.783	57	179	236	2.8	258	174-1	169	198	16	852	10.1
Christin	a Wirth																		#34
Height: 6-		Weight: 1	72	Birthdat	e: April 18,	1987		Co	ollege/Co	untry:	Vander	bilt '09							
Drafted: A	pril 9, 2009	, Second r	round (19th	overall),	2009 WNB	A Draft			•	-									
YEAR	G-GS	MIN	FG-A	PCT	3FG-A	PCT	FT-A	PCT	OR	DR	TR	AVG	AST	PF-DQ	ST	то	BI K	PTS	AVG
2009 IND	21-0	121	8-29	.276	5-14	.357	1-1	1.000	3	12	15	0.7	13	12-0	3	3	1	22	1.0
	STATISTIC								-						-	-			
2009 IND	5-0	27	3-7	.429	0-2	.000	0-0	.000	0	3	3	0.6	2	4-0	0	2	0	6	1.2
Kara Wo	nltare																		#52
Height: 6-		Weight: 2	25	Birthdat	e: August 1	5, 1975		Co	ollege/Co	untry:	Connec	ticut '97							#32
			ifth round (1	7th over	all), 2000 V	/NBA Ex	pansion Dra		3	,									
Traded: A	pril 11, 200	1, to Sacra	amento for a	2001 fir	st-round pic	ck													
YEAR	G-GS	MIN	FG-A	PCT	3FG-A	PCT	FT-A	PCT	OR	DR	TR	AVG	AST	PF-DQ	ST	TO	BLK	PTS	AVG
2000 IND	31-30	793	148-264	.561	0-0	.000	74-100	.740	46	118	164	5.3	39	99-2	12	73	49	370	11.9
Shavon	te Zellou	IS																	#1
Height: 5-	10	Weight: 1	55 I	Birthdat	e: August 2	8, 1986		Co	ollege/Co	untry:	Pittsbur	gh '09							
Acquired:	May 27, 20	10, from 1	Γulsa, in exc	change fo	or 2011 sec	ond-rour	ıd draft pick		•	-									
YEAR	G-GS	MIN	FG-A	PCT	3FG-A	PCT	FT-A	PCT	OR	DR	TR	AVG	AST	PF-DQ	ST	TO	BLK	PTS	AVG
2010 IND	27-0	418	47-130	.362	7-25	.280	59-79	.747	14	42	56	2.1	35	55-0	12	33	16	160	5.9
2011 IND	33-2	463	57-130	.438	9-34	.265	58-74	.784	21	59	80	2.4	45	74-1	12	32	15	181	5.5
2012 IND	31-31	692	79-214	.369	19-55	.345	57-74	.770	27	57	84	2.7	54	71-0	23	43	15	234	7.5
2013 IND	29-29	908	146-352	.415	39-112	.348	96-123	.780	27	73	100	3.4	48	93-1	27	54	21	427	14.7
4 YEARS	120-62	2484	329-826	.398	74-226	.327	270-350	.771	89	231	320	2.7	182	293-2	74	162	67	1002	8.4
2010 IND	STATISTIC 3-0	JS 31	3-5	.600	0.1	.000	6-7	.857	1	1	2	0.7	2	3-0	0	2	1	12	4.0
2010 IND 2011 IND	3-0 5-1	96	3-5 15-35	.429	0-1 4-10	.400	6-7 9-15	.600	3	10	13	2.6	7	3-0 14-0	2	6	3	43	8.6
2011 IND	10-5	279	37-93	.398	8-30	.267	24-28	.857	10	19	29	2.0	17	27-0	9	17	8	106	10.6
2012 IND 2013 IND	4-4	107	17-38	.447	5-12	.417	12-13	.923	4	11	15	3.8	8	12-0	1	0	2	51	12.8
4 YEARS	22-10	513	72-171	.421	17-53	.321	51-63	.810	18	41	59	2.7	34	56-0	12	25	14	212	9.6

Additional players

In Fever history, there have been four players on a Fever regular-season roster who have never played any minutes in a regular season game. Those four players are Jenni Benningfield (2004), Tawana McDonald (2002), Kenya Robinson (2001) and Itoro Umoh-Coleman (2001).

The leading scorer and rebounder on the Fever's first team, Kara Wolters played just one season in Indiana.

ALL-TIME ROSTER BY UNIFORM NUMBERS (Listed chronologically by uniform number)

O Shannon Bobbitt, Olympia Scott

Shavonte Zellous, Khadijah Whittington

2 Erlana Larkins, Leigh Aziz3 K.B. Sharp, Chantel Tremit

K.B. Sharp, Chantel Tremitiere
 Doneeka Lewis, Coquese Washington, Beverly Williams

5 Layshia Clarendon, Roneeka Hodges, Tangela Smith, Sherrill Baker, Deanna Jackson, Danielle McCulley

6 Jackie Moore

7 Erica White, Ann Strother, Jurgita Streimikyte

8 Tammy Sutton-Brown, Kelly Miller

10 Jené Morris, LaToya Bond, Gordana Grubin

Karima Christmas, Texlin Quinney, Kelly Schumacher (2002-05)

12 Jasmine Hassell (2013-present), Erin Thorn, Natalie Williams

13 Erin Phillips, Linda Fröhlich, Zuzi Klimesova, Kenya Robinson, Alessandra Santos de Oliveira

14 Shay Murphy, Coretta Brown

15 Nikki McCray, Tan White

20 Briann January, Kelly Schumacher (2001)

21 Jasmine Hassell (6/21/13 to 8/2/13), Joy Cheek, Tamecka Dixon, Allison Feaster, Yolanda Paige,

Monica Maxwell

22 Allie Quigley, La'Tangela Atkinson, Stephanie White

23 Katie Douglas, Charlotte Smith, Rita Williams

24 Tamika Catchings

25 Itoro Umoh-Coleman

27 Katryna Gaither

30 Anna DeForge, Kate Starbird

 31 Jessica Moore
 32 Jeanette Pohlen, Ebony Hoffman (2005-10), Bridget Pettis

33 Yolanda Griffith, Niele Ivey, Usha Gilmore

34 Christina Wirth, Sonja Henning, Ebony Hoffman (2004)

35 Kasha Terry40 Tawana McDonald

41 Tully Bevilaqua

42 Jenni Benningfield, Nadine Malcolm
 43 Shyra Ely, Alison Bales, Alicia Thompson
 44 Vicki Hall, Kristen Mann, Astou Ndiaye-Diatta

45 Sasha Goodlett, Angie Braziel

50 Jessica Davenport, Donna Harrington, Bernadette Ngoyisa

51 Jessica Breland

52 Kristen Rasmussen, Kara Wolters

55 Sheri Sam

91 Tamika Whitmore

ALL-TIME ROSTER BY U.S. COLLEGES

(Listed alphabetically by school)

Alabama-Birmingham
Arizona State
Auburn
Brigham Young
California
Cincinnati
Clemson

Deanna Jackson
Briann January
Chantel Tremitiere
Erin Thorn
Layshia Clarendon
K.B. Sharp
Itoro Umoh-Coleman

Connecticut Jessica Moore, Kelly Schumacher, Ann Strother, Rita Williams, Kara Wolters

DePaul Allie Quiglev

Duke Alison Bales, Joy Cheek, Karima

Florida Bridget Pettis
Florida Atlantic Yolanda Griffith
Florida State Roneeka Hodges

Georgia Sherrill Baker, Jasmine Hassell, Tawana McDonald, Kelly Miller Georgia Tech Sasha Goodlett, Kasha Terry

Harvard Allison Feaster
Iowa Tangela Smith
Kansas Tamecka Dixon
Long Beach State Jackie Moore

Louisiana State Doneeka Lewis, Erica White

Louisiana Tech Monica Maxwell
Memphis State Tamika Whitmore
Michigan State Kristen Rasmussen
Mississippi State Missouri LaToya Bond
Nebraska Anna DeForge
New Orleans Kenya Robinson

North Carolina La'Tangela Atkinson, Jessica Breland,

Coretta Brown, Erlana Larkins,

Charlotte Smith

NC State Khadijah Whittington
Notre Dame Katryna Gaither, Niele Ivey.

re Dame Katryna Gaither, Niele Ivey, Coquese Washington

Ohio State Jessica Davenport
Old Dominion Donna Harrington
Pittsburgh Shavonte Zellous
Providence Nadine Malcolm

Purdue Katie Douglas, Stephanie White Rutgers Usha Gilmore, Tammy Sutton-Brown

San Diego State Jené Morris Seton Hall Texlin Quinney

Southern California Ebony Hoffman, Shay Murphy

Southern Nazarene Astou Ndiaye-Diatta

Stanford Sonja Henning, Jeanette Pohlen, Olympia Scott, Kate Starbird

Syracuse Leigh Aziz

Tennessee Shannon Bobbitt, Tamika Catchings,

Shyra Ely, Nikki McCray

Texas Vicki Hall, Beverly Williams
Texas Tech Angie Braziel, Alicia Thompson
UCLA Natalie Williams

UC Santa Barbara Kristen Mann
UNLV Linda Fröhlich

Vanderbilt Jenni Benningfield, Zuzi Klimesova, Sheri Sam, Christina Wirth

West Virginia Yolanda Paige Western Kentucky Danielle McCulley

HONOR ROLL

FEVER ALL-TIME AWARD WINNERS

WNBA TOP 15 PLAYERS OF ALL-TIME

2011 Tamika Catchings

WNBA ALL-DECADE TEAM

2006 Tamika Catchings

WNBA MOST VALUABLE PLAYER

2011 Tamika Catchings

WNBA FINALS MOST VALUABLE PLAYER

2012 Tamika Catchings

ALL-WNBA TEAM

2013 Tamika Catchings (2nd team)
2012 Tamika Catchings (1st team)
2011 Tamika Catchings (1st team)
2010 Tamika Catchings (1st team)
2010 Katle Douglas (2nd team)
2009 Tamika Catchings (1st team)

2009 Katie Douglas (2nd team) 2007 Tamika Catchings (2nd team) 2006 Tamika Catchings (1st team)

2005 Tamika Catchings (2nd team) 2004 Tamika Catchings (2nd team)

2003 Tamika Catchings (1st team) 2002 Tamika Catchings (1st team)

WNBA ALL-DEFENSE TEAM

2013 Tamika Catchings (1st team)
2013 Briann January (2nd team)
2012 Tamika Catchings (1st team)
2012 Briann January (1st team)
2011 Tamika Catchings (1st team)
2011 Katie Douglas (2nd team)
2010 Tamika Catchings (1st team)
2010 Tully Bevilaqua (2nd team)

2010 Katie Douglas (2nd team)
2009 Tamika Catchings (1st team)
2009 Tully Bevilaqua (1st team)
2008 Tully Bevilaqua (1st team)
2008 Tamika Catchings (1st team)
2008 Tamika Catchings (1st team)
2007 Tamika Catchings (1st team)

2007 Tamika Catchings (1st team) 2007 Tully Bevilaqua (2nd team) 2006 Tully Bevilaqua (1st team)

2006 Tamika Catchings (1st team) 2005 Tully Bevilagua (1st team)

2005 Tamika Catchings (1st team)

WNBA DEFENSIVE PLAYER OF THE YEAR

2012 Tamika Catchings2010 Tamika Catchings

2009 Tamika Catchings 2006 Tamika Catchings

2005 Tamika Catchings

WNBA MOST IMPROVED PLAYER

2013 Shavonte Zellous 2008 Ebony Hoffman 2004 * Kelly Miller

*Co-recipient with Connecticut's Wendy Palmer

WNBA ROOKIE OF THE YEAR

2002 Tamika Catchings

KIM PERROT SPORTSMANSHIP AWARD

2013 * Tamika Catchings 2010 Tamika Catchings

2007 Tully Bevilaqua

* Co-recipient with Chicago's Swin Cash

DAWN STALEY LEADERSHIP AWARD

2007 Tamika Catchings

WNBA COMMUNITY ASSIST AWARD

August 2013 Katie Douglas July 2013 Tamika Catchings July 2011 Tamika Catchings Katie Douglas August 2010 July 2006 Tamika Catchings Offseason 2005-06 Olympia Scott July 2005 Tamika Catchings Offseason 2004-05 Ebony Hoffman August 2004 Natalie Williams
June 2004 Tamika Catchings Offseason 2003-04 Niele Ivey August 2003 Tamika Čatchings June 2003 Nikki McCray Offseason 2002-03 Kelly Schumacher August 2002 Tamika Catchings Offseason 2001-02 Tamika Catchings

WNBA EASTERN CONFERENCE PLAYER OF THE MONTH

August 2012 Tamika Catchings July 2010 Tamika Catchings

WNBA EASTERN CONFERENCE PLAYER OF THE WEEK

Tamika Catchings

September 1, 2013 Tamika Catchings Tamika Catchings July 22, 2013 September 4, 2012 Tamika Catchings August 20, 2012 June 25, 2012 Tamika Catchings Tamika Catchings May 29, 2012 Tamika Catchings June 13, 2011 Katie Douglas August 9, 2010 Tamika Catchings July 18, 2010 Tamika Catchings August 10, 2009 Katie Douglas August 3, 2009 Katie Douglas July 6, 2009 Tammy Sutton-Brown June 29, 2009 Tamika Catchings September 15, 2008 Tammy Sutton-Brown June 2, 2008 Katie Douglas July 9, 2007 Tamika Catchings

WNBA PLAYER OF THE WEEK

June 11, 2007

July 24, 2006
July 18, 2005
June 20, 2005
August 22, 2005
June 21, 2004
June 7, 2004
June 30, 2003
August 12, 2002
June 30, 2003
June 30, 2003
June 30, 2003
June 30, 2002
June 3, 2002

HONOR ROLL

WNBA	ALL-STAR GAME AF	PEARAN	ICES													
Date 7/16/01	Player Rita Williams	Role Reserve	Min 9	FG-A 0-2	3P-A 0-2	FT-A 0-0	OFF 0	DEF 0	TOT 0	A 1	PF 0	ST 0	TO 0	BLK 0	PTS 0	Site Orlando, Fla. (TD Waterhouse Centre)
7/15/02	Tamika Catchings	Starter	21	4-12	2-5	2-2	3	6	9	1	3	1	1	4	12	Washington, D.C. (MCI Center)
7/12/03	Tamika Catchings Natalie Williams	Starter Reserve	30 22	6-15 3-5	4-6 0-0	1-2 0-0	2 7	2	4 11*	2 1	4 1	2	5 1	0	17* 6	New York, N.Y. (Madison Square Garden)
7/9/05	Tamika Catchings	+Starter	24	7-11	0-2	4-5	2	4	6	2	3	2	1	0	18	New York, N.Y. (Madison Square Garden)
7/12/06	Tamika Catchings Tamika Whitmore	++Starter Reserve	DI 17:32	NP-Injur 4-8	ed 1-2	0-0	2	2	4	0	0	1	5	2	9	New York, N.Y. (Madison Square Garden)
7/15/07	Tamika Catchings Anna DeForge Tammy Sutton-Brown	Starter Starter Reserve	27:17 13:14 10:11	5-14 1-5 0-1	1-4 0-1 0-0	4-4 0-0 0-0	4 0 0	7 0 3	11 0 3	7 1 0	3 0 3	1 0 0	1 0 3	0 0 0	15 2 0	Washington, D.C. (Verizon Center)
7/25/09	Tamika Catchings Katie Douglas Lin Dunn	++Starter Starter Head Coa	18:19 22:01 ch	3-10 4-11	0-3 3-9	1-2 0-0	1 1	3 2	4	5 5	0 1	0 1	2	1 2	7 11	Uncasvile, Conn. (Mohegan Sun Arena)
7/10/10	Tamika Catchings, USA #Katie Douglas, WNBA		5:39 24:06	1-3 6-15	1-1 2-8	0-0 1-2	0	1	1 2	4	0	1	0 2	0	3 15	Uncasville, Conn. (Mohegan Sun Arena)
7/23/11	Tamika Catchings Katie Douglas	++Starter Starter	19:11 19:11	4-10 5-8	1-4 3-6	2-2 2-2	0	4	4	2	3	3 2	1 1	1 1	11 15	San Antonio, Texas (AT&T Center)
7/23/11	Tamika Catchings Shavonte Zellous Lin Dunn	Starter Reserve Head Coa	13:00 18:53 ch	3-7 2-8	0-1 0-3	0-0 0-0	1 0	4 1	5 1	1 2	2	0 1	0 1	0	6 4	Uncasville, Conn. (Mohegan Sun Arena)

⁺⁺ Most votes in WNBA

- No All-Star Games were conducted in 2008 or 2012, due to tightened schedules to accommodate the 2008 Olympics in Beijing, China and 2012 Olympics in London, England.
- The 2010 All-Star showcase was billed as "Stars at the Sun," in a USA vs. WNBA format designed to serve as a training competition for USA Basketball, prior to the 2010 World Championships. Fan balloting determined guaranteed participants in the game. Tamika Catchings represented USA Basketball. Katie Douglas played for the WNBA.
- No All-Star Game was conducted in 2004. Natalie Williams represented the WNBA as part of a WNBA Select Team vs. Team USA exhibition at Radio City Music Hall in New York (Aug. 5, 2004). Tamika Catchings played for Team USA as part of training prior to the 2004 Olympics.

⁺ Most votes in Eastern Conference


^{*} All-Star Game Leader

[#] Champion, 3-point shooting competition

HONOR ROLL




In 2009, Fever coach Lin Dunn became the first Indiana coach named to lead the Eastern Conference All-Star Team. She was joined at the All-Star Game, played at Mohegan Sun Arena in Uncasville, Conn., by assistant coaches Gary Kloppenburg (left) and Jim Lewis (right) and trainer Craig Stull (not pictured). Representing the Fever on the team were All-Star starters Tamika Catchings (24) and Katie Douglas (23). Both Fever starters were selected by fan balloting. Catchings was the league's top overall vote-getter.



In 2013, Fever coach Lin Dunn led the Eastern Conference All-Stars for the second time. She was joined at the All-Star Game, played at Mohegan Sun Arena in Uncasville, Conn., by assistant coaches Stephanie White (not pictured) and Mickie DeMoss (second from left) and trainer Todd Champlin (right). Representing the Fever on the team were All-Star starters Tamika Catchings (standing, 4th from left) and Shavonte Zellous (seated, far left).

THE WNBA



EMNBa

ATLANTA DREAM

101 Marietta Street NW, Suite 200 Atlanta, GA 30303 Tel: (877) 977-7729 Fax: (678) 510-7489

Season Ticket Information: (877) 977-7729 www.AtlantaDream.net

Facebook: Facebook.com/AtlantaDream | Twitter: @AtlantaDream | Instagram: @AtlantaDream

SERIES RECORD

DREAM INDIVIDUAL

TEAM DIRECTORY
Owners Dream Too LLC (Mary Brock and Kelly Loeffler)
President and General Manager Angela Taylor
Chief Revenue OfficerAlton Byrd
Head Coach Michael Cooper
Assistant Coaches Karleen Thompson, Teresa Edwards
Athletic Trainer Michael Douglas
Senior Director of Marketing & CommunicationsTonya Alleyne
Tel.: (678) 510-7397
tonya.alleyne@atlantadream.net
Media Relations ManagerBrad Gust
Tel.: (678) 510-7396
brad.gust@atlantadream.net

QUICK FACTS	
Conference	Eastern
Arena	Philips Arena (10,160)
Colors	Dream Blue, Red
Flagship Radio	TBD
TV	FOX Sports South/Sports South

TEAM HISTORY	
Franchise Evolution	Atlanta Dream, 2008 to present
Franchise Record	97-107 (.475)
Franchise Playoff Record	13-15 (.464)
WNBA Titles	0
2013 Record	17-17, T-2nd in East
2013 Playoffs	WNBA Finals
beat Washington, 2-1; beat I	ndiana, 2-0; lost to Minnesota, 3-0

/ER	2014 SCHEDULE VS. FE
7:00 p.m. <i>(FSI)</i>	5/17 at Indiana
6:00 p.m.	
6:00 p.m. (107.5/1070 & WNDY/NBATV)	6/29 at Indiana
	7/1 at Atlanta
7:00 p.m. (FSI)	7/12 at Indiana
•	All times FT

At Indiana	Fever 9, Dream 4
At Atlanta	Fever 3, Dream 9
Playoffs	Fever 3, Dream 5
At Indiana	Fever 2, Dream 3
At Atlanta	Fever 1, Dream 2
REGULAR SEASON SER	RIES HIGHS
FEVER TEAM	_
Most Points	
Fewest Points	58 at Atlanta, 6/26/12
Largest Victory	
DREAM TEAM	
Most Points	93 at Indiana, 9/11/11
	62 at Atlanta, 5/27/12
Largest Victory	16 at Atlanta (76-60), 6/25/13
FEVER INDIVIDUAL	16 at Atlanta (90-74), 8/1/10
FEVER INDIVIDUAL	
FEVER INDIVIDUAL Points	, ,
FEVER INDIVIDUAL Points	30, Katie Douglas at Indiana 9/11/11

Overall Fever 12, Dream 13



ATLANTA DREAM

ALL-TIME SERI	ES RESULTS	S (12-13, 3-5)					
Date	Site	W/L	Score	Date	Site	W/L	Score
6/13/08	ATL	W	76-67	5/31/13	IND	L	77-86
7/16/08	IND	L	77-81	6/25/13	ATL	L	60-76
8/30/08	IND	W	87-72	8/10/13	IND	W	80-66
9/8/08	ATL	W	81-77	9/4/13	ATL	L	80-89 OT
6/6/09	ATL	L	86-87 2OT	PLAYOFFS			
7/5/09	IND	W	78-74	9/22/11	IND	W	82-74
7/17/09	IND	W	84-79	9/25/11	ATL	L	77-94
				9/27/11	IND	L	67-83
5/16/10	ATL	L	62-66				
6/19/10	IND	W	94-91	9/28/12	IND	L	66-75
7/16/10	IND	W	89-70	9/30/12	ATL	W	103-88
8/1/10	ATL	L	74-90	10/2/12	IND	W	75-64
8/6/10	IND	W	95-93				
				9/26/13	ATL	L	79-84
7/19/11	ATL	L	74-84	9/29/13	IND	L	53-67
8/27/11	IND	L	80-86				
8/30/11	ATL	L	90-92				
9/11/11	IND	L	88-93				
5/19/12	IND	W	92-84				
5/27/12	ATL	W	78-62				
6/26/12	ATL	L	58-70				
8/18/12	IND	W	86-72				
9/5/12	ATL	L	64-71				

2013 SEASON SERIES (1-3) INDIANA FEVER VS. ATLANTA

PLAYER	G-GS	MIN	FG-A	PCT	3FG-A	PCT	FT-A	PCT	OFF	DEF	TOT	AST	PF-DQ	STL	TO	BLK	PTS	AVG	н
Catchings	3-3	104	21-55	.382	3-13	.231	18-20	.900	4	19	23	9	6-0	8	3	3	63	21.0	22
Douglas	1-1	38	6-14	.429	3-8	.375	2-2	1.000	2	2	4	2	0-0	1	3	1	17	17.0	17
Zellous	3-3	104	15-41	.366	6-15	.400	12-16	.750	5	8	13	6	9-0	4	9	2	48	16.0	18
Phillips	2-2	55	8-15	.533	7-9	.778	0-0	.000	2	2	4	4	2-0	0	3	0	23	11.5	15
January	3-3	97	11-26	.423	4-6	.667	7-8	.875	0	9	9	17	9-0	2	10	1	33	11.0	13
Christmas	4-3	96	13-31	.419	4-10	.400	11-15	.733	6	7	13	3	12-0	7	8	1	41	10.3	16
Larkins	4-4	127	14-29	.483	0-0	.000	4-8	.500	22	21	43	4	10-0	6	8	2	32	8.0	10
Clarendon	3-0	60	7-18	.389	0-2	.000	0-0	.000	2	4	6	7	12-1	3	7	0	14	4.7	8
Breland	4-1	54	7-14	.500	0-0	.000	0-0	.000	3	7	10	1	5-0	5	5	2	14	3.5	6
Hassell	2-0	18	3-7	.429	0-0	.000	1-2	.500	3	1	4	1	1-0	0	0	0	7	3.5	7
Pohlen	2-0	30	1-5	.200	1-3	.333	0-0	.000	0	5	5	0	4-0	0	4	0	3	1.5	3
Goodlett	3-0	25	1-5	.200	0-0	.000	0-0	.000	3	3	6	2	3-0	1	3	1	2	0.7	2
Thorn	1-0	16	0-3	.000	0-2	.000	0-0	.000	0	1	1	0	0-0	1	1	0	0	0.0	0
FEVER	4	825	107-263	.407	28-68	.412	55-71	.775	52	89	141	56	73-1	38	72	13	297	74.3	80
DREAM	4	825	119-252	.472	16-56	.286	63-86	.733	35	94	129	73	67-0	45	61	26	317	79.3	89

2013 SEASON SERIES (3-1) ATLANTA DREAM VS. INDIANA

PLAYER	G-GS	MIN	FG-A	PCT	3FG-A	PCT	FT-A	PCT	OFF	DEF	TOT	AST	PF-DQ	STL	TO	BLK	PTS	AVG	Н
McCoughtry	4-4	136	31-63	.492	0-12	.000	30-37	.811	7	16	23	17	7-0	13	14	4	92	23.0	30
de Souza	4-4	113	21-34	.618	0-0	.000	11-16	.688	8	24	32	5	12-0	7	6	10	53	13.3	17
Lyttle	1-1	33	4-7	.571	0-0	.000	3-4	.750	4	7	11	3	3-0	3	1	1	11	11.0	11
Thomas	4-3	119	18-39	.462	3-11	.273	3-6	.500	1	11	12	12	9-0	4	8	1	42	10.5	15
Bentley	4-2	93	13-30	.433	6-14	.429	0-0	.000	0	3	3	16	6-0	7	3	0	32	8.0	11
Herrington	3-2	93	10-17	.588	0-0	.000	1-3	.333	2	7	9	8	4-0	5	6	0	21	7.0	13
Hayes	3-1	71	4-24	.167	2-8	.250	8-10	.800	2	11	13	4	8-0	3	8	1	18	6.0	7
Henry	4-0	53	9-15	.600	0-0	.000	4-4	1.000	7	4	11	2	6-0	0	4	5	22	5.5	8
Clements	3-0	32	5-10	.500	3-6	.500	0-0	.000	0	3	3	2	3-0	1	1	1	13	4.3	5
Willingham	4-3	72	4-13	.308	2-5	.400	3-6	.500	4	8	12	3	7-0	2	6	3	13	3.3	8
Armstrong	1-0	2	0-0	.000	0-0	.000	0-0	.000	0	0	0	0	0-0	0	0	0	0	0.0	0
Riley	2-0	8	0-0	.000	0-0	.000	0-0	.000	0	0	0	1	2-0	0	1	0	0	0.0	0
DREAM	4	825	119-252	.472	16-56	.286	63-86	.733	35	94	129	73	67-0	45	61	26	317	79.3	89
FEVER	4	825	107-263	.407	28-68	.412	55-71	.775	52	89	141	56	73-1	38	72	13	297	74.3	80

CHICAGO SKY

5500 W Howard St. Skokie, IL 60077 Tel: (312) 828-9550 Fax: (312) 676-4303 Ticket Information: (877) 329-9622

www.ChicagoSky.net

Facebook: Facebook.com/ChicagoSky | Twitter: @WNBAChicagoSky | Instagram: @ChicagoSky

TEAM DIRECTORY	
Owner	Michael Alter
President & CEO	Adam Fox
Head Coach & General Manager	Pokey Chatman
Assistant CoachesWayne "Tr	ee" Rollins, Christie Sides
Director of Basketball Operations	Ann Crosby
Athletic Trainer	TBD
Vice President of Operations	
	Tel.: (312) 994-5981
m	
Coordinator of Media Communications	
	Iniemiera@chicagosky.net

QUICK FACTS	
Conference	Eastern
Arena	Allstate Arena (7,000; expandable to 18,500)
Colors	Sky Blue, Yellow and White
	none
TV	WCIU, The U Too

TEAM HISTORY	
Franchise Evolution	Chicago Sky, 2006 to present
Franchise Record	113-159 (.415)
Franchise Playoff Record	0-2
WNBA Titles	0
2013 Record	24-10, 1st in East
2013 Playoffs	Eastern Conference Semifinals
	lost to Indiana, 2-0

2014 SCHEDULE VS. FEVER	
5/16 at Chicago	8:30 p.m. (107.5/1070)
	8:30 p.m. (107.5/1070)
7/17 at Indiana	7:00 p.m. (107/5/1070 & FSI)
7/22 at Chicago	8:00 p.m. (ESPN2)
8/16 at Indiana	7:00 p.m.)
All times ET	

SERIES RECORD	
Overall	Fever 27, Sky 6
At Indiana	
At Chicago	
Playoffs	
At Indiana	Fever 1, Sky 0
At Chicago	Fever 1, Sky 0
•	,
REGULAR SEASON SERIES HIGHS	
FEVER TEAM	
Most Points	92 at Chicago, ot, 5/22/10
Fewest Points	58 at Chicago, 7/6/10
Largest Victory2	9 at Chicago (83-54), 7/10/09
SKY TEAM	
Most Points	88 at Chicago, 8/7/11
Fewest Points	51 at Chicago, 7/6/10
Largest Victory	
FEVER INDIVIDUAL	
Points 28, Tamika Catcl	hings at Chicago, ot, 5/22/10
Rebounds13, Tamika	Catchings at Indiana, 7/18/07
Assists11, Tamika	Catchings at Indiana, 7/8/07
SKY INDIVIDUAL	ŭ

Points......26, Sylvia Fowles at Indiana, 6/16/1226, Chasity Melvin at Chicago, 20T, 8/7/07 Assists8, Jia Perkins at Chicago, 7/22/08



CHICAGO SKY

ALL-TIME SERIE	S RESULTS	S (27-6, 2-0)					
Date	Site	W/L	Score	Date	Site	W/L	Score
5/26/06	CHI	W	75-60	6/4/11	IND	W	65-57
6/21/06	IND	W	77-55	7/21/11	IND	W	77-63
7/30/06	CHI	W	69-64	8/7/11	CHI	L	69-88
8/13/06	IND	L	73-80	9/4/11	CHI	W	88-80
7/8/07	IND	W	86-70	5/25/12	CHI	W	83-72
7/18/07	IND	W	75-74	6/16/12	IND	W	84-70
7/21/07	CHI	L	65-68	6/27/12	CHI	W	81-72
8/7/07	CHI	W	75-70 2OT	7/7/12	IND	W	88-86 OT
				9/1/12	IND	W	81-64
7/2/08	IND	W	74-67				
7/12/08	IND	W	66-57	6/22/13	IND	L	61-71
7/22/08	CHI	L	60-68	8/3/13	IND	W	79-58
				8/6/13	CHI	W	64-58
7/10/09	CHI	W	83-54	9/6/13	CHI	W	82-77
7/15/09	IND	W	84-74				
8/5/09	IND	W	76-67	PLAYOFFS			
9/10/09	CHI	L	79-86	9/20/13	CHI	W	85-72
				9/22/13	IND	W	79-57
5/22/10	CHI	W	92-86 OT				
5/23/10	IND	W	69-61				
6/27/10	CHI	W	70-64				
7/6/10	CHI	W	58-51				
7/27/10	IND	W	78-74				

2013 SEASON SERIES (3-1) INDIANA FEVER VS. CHICAGO

PLAYER	G-GS	MIN	FG-A	PCT	3FG-A	PCT	FT-A	PCT	OFF	DEF	TOT	AST	PF-DQ	STL	TO	BLK	PTS	AVG	Н
Catchings	3-3	93	11-42	.262	2-7	.286	21-24	.875	9	19	28	3	5-0	9	3	6	45	15.0	18
Zellous	4-4	113	18-45	.400	6-16	.375	11-16	.688	6	7	13	6	12-0	8	6	5	53	13.3	17
January	4-4	117	15-47	.319	6-15	.400	13-15	.867	1	9	10	12	6-0	1	11	1	49	12.3	23
Christmas	4-4	119	17-41	.415	4-13	.308	4-5	.800	6	12	18	6	7-0	11	3	3	42	10.5	12
Larkins	4-4	116	7-18	.389	0-0	.000	18-19	.947	14	18	32	12	14-0	5	3	1	32	8.0	13
Breland	4-0	78	13-27	.481	0-0	.000	1-2	.500	7	13	20	3	10-0	0	4	6	27	6.8	8
Clarendon	4-0	61	5-16	.313	1-1	1.000	3-6	.500	1	4	5	7	6-0	0	2	0	14	3.5	6
Pohlen	3-0	34	3-4	.750	2-3	.667	2-2	1.000	0	2	2	1	3-0	0	2	0	10	3.3	7
Phillips	2-0	33	3-8	.375	0-2	.000	0-0	.000	0	0	0	5	2-0	0	0	0	6	3.0	4
Thorn	1-0	3	0-0	.000	0-0	.000	2-2	1.000	0	1	1	1	0-0	0	1	0	2	2.0	2
Goodlett	3-1	25	2-8	.250	0-0	.000	0-0	.000	1	4	5	1	4-0	0	0	0	4	1.3	2
Hassell	2-0	8	1-2	.500	0-0	.000	0-0	.000	0	0	0	1	2-0	0	1	0	2	1.0	2
FEVER	4	800	95-258	.368	21-57	.368	75-91	.824	45	89	134	58	71-0	34	39	22	286	71.5	82
SKY	4	800	97-250	.388	18-54	.333	52-71	.732	49	99	148	42	72-0	16	58	32	264	66.0	77

2013 SEASON SERIES (1-3) CHICAGO SKY VS. INDIANA

PLAYER	G-GS	MIN	FG-A	PCT	3FG-A	PCT	FT-A	PCT	OFF	DEF	TOT	AST	PF-DQ	STL	TO	BLK	PTS	AVG	н
Fowles	4-4	123	21-40	.525	0-0	.000	16-26	.615	11	24	35	1	11-0	2	13	14	58	14.5	23
Prince	4-4	112	22-51	.431	8-17	.471	6-7	.857	1	10	11	9	7-0	6	7	2	58	14.5	21
Delle Donne	3-3	101	12-31	.387	2-7	.286	13-14	.929	3	13	16	5	4-0	1	2	7	39	13.0	14
Cash	4-4	109	13-37	.351	4-7	.571	3-4	.750	9	11	20	9	14-0	2	6	3	33	8.3	13
Vandersloot	3-3	76	10-21	.476	3-9	.333	1-1	1.000	1	9	10	8	8-0	4	11	4	24	8.0	11
Quigley	4-0	59	6-25	.240	1-9	.111	3-4	.750	2	0	2	4	9-0	1	6	0	16	4.0	8
Young	4-2	83	6-16	.375	0-0	.000	2-4	.500	6	18	24	0	5-0	0	0	1	14	3.5	4
Murphy	4-0	60	3-15	.200	0-5	.000	6-7	.857	7	5	12	3	3-0	0	2	0	12	3.0	9
Swords	1-0	4	1-1	1.000	0-0	.000	0-0	.000	0	1	1	0	0-0	0	0	0	2	2.0	2
Campbell	3-0	29	2-8	.250	0-0	.000	0-2	.000	5	2	7	0	7-0	0	3	1	4	1.3	2
Warley	2-0	24	1-5	.200	0-0	.000	0-0	.000	4	5	9	0	2-0	0	0	0	2	1.0	2
Zoll-Norman	2-0	19	0-0	.000	0-0	.000	2-2	1.000	0	1	1	3	2-0	0	1	0	2	1.0	2
SKY	4	800	97-250	.388	18-54	.333	52-71	.732	49	99	148	42	72-0	16	58	32	264	66.0	77
FEVER	4	800	95-258	.368	21-57	.368	75-91	.824	45	89	134	58	71-0	34	39	22	286	71.5	82

CONNECTICUT SUN

1 Mohegan Sun Blvd. Uncasville, CT 06382 Tel: (860) 862-4000 Fax: (860) 862-4010 Ticket Information: (877) 786-8499 www.ConnecticutSun.com

Facebook: Facebook.com/ConnecticutSun | Twitter: @ConnecticutSun | Instagram: @ConnecticutSun

TEAM DIRECTORY		SERIES RECORD
Owner	The Mohegan Tribe	Overall
	ernor Mitchell Etess	At Indiana
	Raymond Pineault	At Orlando
Vice President and General	ManagerChristopher Sienko	At Connecticut
	Anne Donovan	Playoffs
	Jennifer Gillom, Steven Key	At Indiana
	ons Manager Catherine Proto	At Connecticut
	Jeremy Norman	
	oachLisa White	REGULAR SEASO
	ions ManagerBill Tavares	FEVER TEAM
	Tel.: (860) 862-4073	Most Points
	btavares@connecticutsun.com	Fewest Points
Publicist	Jen Hildebrand	
	Tel.: (860) 862-4087	
	jhildebrand@connecticutsun.com	Largest Victory
	•	SUN TĚAM
QUICK FACTS		Most Points
Conference	Eastern	Fewest Points
Arena	Mohegan Sun Arena (9,323)	Largest Victory
Colors	Navy Blue, Red, Gold, Orange	FEVER INDIVIDUAL
TV	TBD	Points
TEAM HISTORY		Rebounds
Franchise Evolution	Connecticut Sun 2003-present	Assists
	Orlando Miracle 1999-2002;	SUN INDIVIDUAL
Franchise Record	276-226 (.550)	Points
Franchise Playoff Record	21-20 (.512)	Rebounds
WNBA Titles	0	Assists
2013 Record	10-24, 6th in East	
2013 Playoffs	did not qualify	
2014 SCHEDULE VS. FEVE		

SERIES RECORD	
Overall	Fever 21, Sun 32
At Indiana	Fever 13, Sun 14
At Orlando	Fever 2, Sun 3
At Connecticut	Fever 6, Sun 15
Playoffs	Fever 4, Sun 4
At Indiana	Fever 3, Sun 1
At Connecticut	Fever 1, Sun 3
REGULAR SEASON SERIES HIGHS	
FEVER TEAM	
Most Points	95 at Indiana, 6/21/12
Fewest Points	55 at Connecticut, 9/2/11
	.55 at Connecticut, 7/26/05
Largest Victory34	
SUN TĚAM	. ,
Most Points	.95 at Connecticut, 9/13/09
Fewest Points	. 46 at Connecticut, 5/27/08
Largest Victory28 at	Connecticut (83-55), 9/2/11
FEVER INDIVIDUAL	
Points32, Tamika C	Catchings at Indiana, 8/7/02
32, Katie I	Douglas at Indiana, 7/30/09
Rebounds 16, Tamika Catchii	ngs at Connecticut, 6/26/03
Assists11, Coquese Wa	shington at Indiana, 8/7/02
SUN INDIVIDUAL	
Points32, Nykesh	
Rebounds16, Tina Cha	arles at Connecticut, 9/2/11
Assists10, Lindsay Whaler	n at Connecticut, ot, 7/6/04
10, Shannon J	Johnson at Indiana, 6/20/03
10, Shannon	Johnson at Indiana, 6/3/00



All times ET

CONNECTICUT SUN

ALL-TIME S	SERIES	RESULT	S (21-32, 4-4)								
Date	Site	W/L	Score	Date	Site	W/L	Score	Date	Site	W/L	Score
6/3/00	IND	L	82-88	6/22/07	IND	L	74-78	6/12/13	IND	L	61-73
6/17/00	ORL	W	79-54	6/29/07	CON	L	67-72	7/6/13	IND	W	78-66
7/6/00	ORL	L	60-72	8/4/07	CON	L	59-84	8/1/13	CON	L	64-70
				8/15/07	IND	L	74-77	9/7/13	IND	W	69-60
6/18/01	IND	L	65-72					9/15/13	CON	L	80-82 OT
7/13/01	IND	W	74-60	5/27/08	CON	W	75-46				
8/14/01	ORL	L	72-78	7/5/08	IND	W	81-74	PLAYOFFS			
				8/28/08	IND	L	58-84	8/8/05	IND	L	68-73
6/11/02	ORL	W	75-69					8/10/05	CON	L	67-77 OT
7/3/02	ORL	L	71-79 OT	7/2/09	IND	W	67-53				
8/7/02	IND	W	70-63	7/19/09	CON	L	61-67	8/23/07	CON	L	88-93 3OT
				7/30/09	IND	W	94-85	8/25/07	IND	W	78-59
6/20/03	IND	W	84-74	9/13/09	CON	L	85-95	8/27/07	IND	W	93-88 OT
6/26/03	CON	W	94-90 2OT								
8/3/03	CON	L	55-66	6/11/10	CON	L	77-86	10/5/12	CON	L	64-76
8/25/03	IND	L	62-72	6/13/10	IND	W	77-67	10/8/12	IND	W	78-76
				7/14/10	IND	L	68-77	10/11/12	CON	W	87-71
6/22/04	IND	L	58-63	8/15/10	CON	W	79-66				
7/6/04	CON	L	77-79 OT								
7/11/04	IND	L	61-65	6/25/11	IND	W	75-70				
9/19/04	CON	L	60-80	7/13/11	IND	W	90-78				
				7/17/11	CON	L	71-76				
7/13/05	IND	W	64-53	7/28/11	CON	W	69-58				
7/26/05	CON	L	55-68	9/2/11	CON	L	55-83				
8/6/05	IND	L	65-74								
8/23/05	CON	W	69-63	6/8/12	IND	L	81-89				
				6/19/12	CON	L	85-88 OT				
7/1/06	IND	L	66-76	6/21/12	IND	W	95-61				
8/9/06	IND	L	63-71	9/19/12	CON	L	67-73				
8/11/06	CON	W	87-68								

2013 SEASON SERIES (2-3) INDIANA FEVER VS. CONNECTICUT

PLAYER	G-GS	MIN	FG-A	PCT	3FG-A	PCT	FT-A	PCT	OFF	DEF	TOT	AST	PF-DQ	STL	TO	BLK	PTS	AVG	HI
Catchings	3-3	87	15-41	.366	6-16	.375	12-16	.750	3	11	14	3	7-0	13	8	0	48	16.0	22
Douglas	1-1	40	5-14	.357	1-6	.167	3-3	1.000	2	1	3	0	2-0	1	2	0	14	14.0	14
Zellous	4-4	123	21-52	.404	3-13	.231	10-13	.769	4	8	12	5	10-0	3	3	2	55	13.8	20
Christmas	5-4	157	23-50	.460	2-12	.167	12-13	.923	12	17	29	7	12-0	10	9	5	60	12.0	21
January	4-4	126	15-38	.395	6-11	.545	2-3	.667	2	14	16	13	10-0	5	8	0	38	9.5	14
Larkins	5-5	140	20-36	.556	0-0	.000	5-11	.455	11	18	29	7	15-0	3	4	2	45	9.0	12
Breland	4-1	75	15-29	.517	0-0	.000	5-7	.714	10	11	21	1	6-0	3	7	6	35	8.8	17
Pohlen	2-0	54	4-11	.364	2-7	.286	4-4	1.000	3	7	10	0	3-0	3	2	0	14	7.0	12
Clarendon	5-2	127	13-31	.419	0-4	.000	2-9	.222	5	11	16	17	12-0	3	7	0	28	5.6	10
Hassell	4-0	44	3-15	.200	0-1	.000	3-8	.375	2	2	4	2	6-0	4	1	1	9	2.3	9
Phillips	1-1	22	0-2	.000	0-0	.000	2-2	1.000	2	0	2	2	1-0	1	1	0	2	2.0	2
Goodlett	3-0	30	1-7	.143	0-0	.000	2-2	1.000	5	5	10	1	1-0	0	3	0	4	1.3	4
FEVER	5	1025	135-326	.414	20-70	.286	62-91	.681	61	105	166	58	85-0	49	71	16	352	70.4	80
SUN	5	1025	139-321	.433	17-55	.309	56-74	.757	57	118	175	71	93-0	33	82	25	351	70.2	82

2013 SEASON SERIES (3-2) CONNECTICUT SUN VS. INDIANA

PLAYER	G-GS	MIN	FG-A	PCT	3FG-A	PCT	FT-A	PCT	OFF	DEF	TOT	AST	PF-DQ	STL	TO	BLK	PTS	AVG	HI
Charles	3-3	101	29-51	.569	0-0	.000	8-13	.615	8	20	28	6	6-0	2	8	6	66	22.0	30
Hightower	3-3	101	15-30	.500	3-8	.375	5-6	.833	4	5	9	6	8-0	3	9	3	38	12.7	17
Lawson	1-1	36	5-14	.357	2-6	.333	0-0	.000	3	2	5	4	2-0	0	6	0	12	12.0	12
White	2-1	52	9-20	.450	2-8	.250	3-6	.500	0	5	5	4	6-0	1	4	1	23	11.5	13
Montgomery	3-3	97	13-39	.333	5-13	.385	2-2	1.000	0	2	2	15	5-0	2	8	0	33	11.0	16
Griffin	5-5	141	14-35	.400	3-7	.429	16-17	.941	13	19	32	2	15-0	7	3	1	47	9.4	17
Bass	5-2	122	20-39	.513	0-0	.000	2-3	.667	10	24	34	7	12-0	5	14	6	42	8.4	16
Castro Marque	es 5-2	83	11-28	.393	2-5	.400	8-11	.727	5	10	15	5	10-0	2	5	1	32	6.4	19
Greene	5-5	150	13-27	.481	0-1	.000	5-6	.833	6	19	25	9	12-0	4	8	3	31	6.2	13
Carter	3-0	64	7-22	.318	0-7	.000	1-2	.500	3	5	8	4	4-0	3	9	2	15	5.0	7
Walker	1-0	3	1-1	1.000	0-0	.000	0-0	.000	0	0	0	0	1-0	0	0	0	2	2.0	2
Pedersen	4-0	44	1-11	.091	0-0	.000	4-4	1.000	3	3	6	4	6-0	3	3	2	6	1.5	4
Faris	3-0	32	1-4	.250	0-0	.000	2-4	.500	2	4	6	5	6-0	1	0	0	4	1.3	3
SUN	5	1025	139-321	.433	17-55	.309	56-74	.757	57	118	175	71	93-0	33	82	25	351	70.2	82
FEVER	5	1025	135-326	.414	20-70	.286	62-91	.681	61	105	166	58	85-0	49	71	16	352	70.4	80

The Fever and Sun have gone to overtime eight times in series history.

LOS ANGELES SPARKS

865 S. Figueroa St., Suite 104 Los Angeles, CA 90017 Tel: (213) 929-1300 Fax: (213) 929-1325 Ticket Information: (877) 44-SPARKS www.LASparks.com

Facebook: Facebook.com/LosAngelesSparks | Twitter: @LA_Sparks | Instagram: @LA_Sparks

TEANN DIRECTORT
Ownership
Executive Vice President & General ManagerPenny Toler
Head Coach
Assistant CoachesGail Goestenkors, Gary Kloppenburg
Athletic TrainerCourtney Watson
Team Manager/Scout Thomas Archie
Video CoordinatorWilliam Scott
Director of CommunicationsStacey Mitch
Tel.: (213) 929-1313
smitch@la-sparks.com
·
QUICK FACTS
ConferenceWestern
Arena Staples Center (13,141)
ColorsPurple, Teal & Yellow
TVTime Warner Cable SportsNet
TEAM HISTORY
Franchise EvolutionLos Angeles Sparks, 1997 to present
Franchise Record
Franchise Playoff Record33-28 (.541)
WNBA Titles
2013 Record
2013 Playoffs
lost to Phoenix, 2-1
2014 SCHEDIJI E VS. FEVER
2014 SCHEDULE VS. FEVER 7/15 Los Angeles
7/28 at Los Angeles 10:30 p.m. (107.5/1070 & NBATV)
(107.6/1070 & 10A117)

TEAM DIRECTORY

All times ET

SERIES RECORD	
Overall	Fever 8, Sparks 17
	Fever 6, Sparks 6
	Fever 2, Sparks 11
Ü	•
REGULAR SEASON SERIES	HIGHS
FEVER TEAM	
Most Points	98 at Indiana, 7/31/11
Fewest Points	51 at Los Angeles, 7/19/04
Largest Victory	35 at Indiana (98-63), 7/31/11
SPARKS TEAM	
Most Points	
Fewest Points	56 at Los Angeles, 7/5/07
	31 at Los Angeles (82-51), 7/19/04
FEVER INDIVIDUAL	3 ()
Points 29	9, Monica Maxwell at Indiana, 6/28/00
	13, Erlana Larkins at Indiana, 8/8/13
Assists8, Coquese	e Washington at Los Angeles, 7/28/02
SPARKS INDIVIDUAL	3 3 .
Points28,	Kristi Toliver at Los Angeles, 8/16/13
Rebounds 20,	Nneka Ogwumike at Indiana, 7/12/12
	Nikki Teasley at Los Angeles, 6/12/03



LOS ANGELES SPARKS

ALL-TIME SERIE	S RESULTS	S (8-17)					
Date	Site	W/L	Score	Date	Site	W/L	Score
6/28/00	IND	L	73-82	5/29/08	IND	W	82-78 2OT
				6/22/08	LA	L	63-77
8/6/01	LA	L	66-81				
				6/12/09	IND	W	73-61
7/17/02	IND	L	58-73	8/10/09	LA	L	63-75
7/28/02	LA	L	62-80				
				7/22/10	IND	W	76-57
6/12/03	LA	L	66-74	8/10/10	LA	W	82-76
6/25/04	IND	W	71-67	7/31/11	IND	W	98-63
7/19/04	LA	L	51-82	8/18/11	LA	L	70-75
6/28/05	IND	L	58-61	7/12/12	IND	L	74-77
8/13/05	LA	L	59-69	8/21/12	LA	L	69-79
717101			/ 0. TO	0/0/40			
7/7/06	LA	L	60-72	8/8/13	IND	L	64-74
7/22/06	IND	L	68-73	8/16/13	LA	L	72-94
E/24/07	INID	14/	02.70				
5/24/07	IND	W	83-70				
7/5/07	LA	W	57-56				

2013 SEASON SERIES (0-2) INDIANA FEVER VS. LOS ANGELES

PLAYER	G-GS	MIN	FG-A	PCT	3FG-A	PCT	FT-A	PCT	OFF	DEF	TOT	AST	PF-DQ	STL	TO	BLK	PTS	AVG	н
Catchings	2-2	57	13-29	.448	1-8	.125	6-8	.750	0	8	8	4	7-0	4	6	1	33	16.5	17
January	2-2	52	9-26	.346	1-7	.143	4-6	.667	0	3	3	6	6-0	1	3	0	23	11.5	15
Christmas	2-2	52	8-15	.533	1-4	.250	3-3	1.000	5	3	8	1	6-0	1	3	0	20	10.0	13
Larkins	2-2	64	7-14	.500	0-0	.000	5-8	.625	9	9	18	3	5-0	9	2	0	19	9.5	11
Phillips	2-1	42	5-8	.625	4-4	1.000	2-4	.500	0	0	0	1	1-0	3	0	0	16	8.0	16
Zellous	1-1	37	2-9	.222	0-0	.000	4-6	.667	2	1	3	4	3-0	1	2	0	8	8.0	8
Breland	2-0	28	3-11	.273	0-0	.000	1-2	.500	3	5	8	1	2-0	1	2	1	7	3.5	4
Clarendon	2-0	38	3-11	.273	0-2	.000	0-0	.000	1	2	3	1	3-0	0	3	0	6	3.0	4
Goodlett	2-0	11	2-3	.667	0-0	.000	0-0	.000	0	1	1	0	0-0	0	1	0	4	2.0	2
Pohlen	2-0	20	0-6	.000	0-3	.000	0-0	.000	1	1	2	1	0-0	2	0	0	0	0.0	0
FEVER	2	400	52-132	.394	7-28	.250	25-37	.676	21	33	54	22	33-0	22	24	2	136	68.0	72
SPARKS	2	400	66-112	.589	3-9	.333	33-38	.868	9	54	63	41	31-0	14	30	6	168	84.0	94

2013 SEASON SERIES (2-0) LOS ANGELES SPARKS VS. INDIANA

PLAYER	G-GS	MIN	FG-A	PCT	3FG-A	PCT	FT-A	PCT	OFF	DEF	TOT	AST	PF-DQ	STL	TO	BLK	PTS	AVG	Н
Parker	2-2	54	13-26	.500	0-1	.000	9-10	.900	1	11	12	7	2-0	3	4	3	35	17.5	18
Toliver	2-2	60	12-21	.571	2-5	.400	7-7	1.000	0	3	3	5	4-0	1	5	0	33	16.5	28
Ogwumike	2-2	48	13-15	.867	0-0	.000	4-4	1.000	1	11	12	5	6-0	3	3	1	30	15.0	16
Lavender	2-0	45	14-19	.737	0-0	.000	0-0	.000	3	8	11	3	3-0	1	2	1	28	14.0	18
Harding	2-2	68	6-12	.500	0-0	.000	4-4	1.000	1	8	9	12	3-0	0	10	0	16	8.0	12
Beard	2-2	37	3-7	.429	0-0	.000	4-5	.800	1	1	2	2	4-0	3	0	0	10	5.0	7
Coleman	2-0	28	1-5	.200	0-1	.000	3-6	.500	0	4	4	1	1-0	0	0	1	5	2.5	3
O'Hea	2-0	37	1-3	.333	1-2	.500	2-2	1.000	2	4	6	4	3-0	3	2	0	5	2.5	3
Abdi	1-0	3	1-1	1.000	0-0	.000	0-0	.000	0	0	0	0	0-0	0	0	0	2	2.0	2
Hoffman	2-0	14	2-3	.667	0-0	.000	0-0	.000	0	4	4	0	2-0	0	1	0	4	2.0	4
Mathies	2-0	7	0-0	.000	0-0	.000	0-0	.000	0	0	0	2	3-0	0	1	0	0	0.0	0
SPARKS	2	400	66-112	.589	3-9	.333	33-38	.868	9	54	63	41	31-0	14	30	6	168	84.0	94
FEVER	2	400	52-132	.394	7-28	.250	25-37	.676	21	33	54	22	33-0	22	24	2	136	68.0	72

MINNESOTA LYNX

600 First Avenue North Minneapolis, MN 55403 Tel: (612) 673-1600 Fax: (612) 673-8407 Ticket Information: (612) 673-8400 www.LynxBasketball.com

Facebook: Facebook.com/MinnesotaLynx | Twitter: @MinnesotaLynx | Instagram: @MinnesotaLynx

TEAM DIRECTORY	
Owner	Glen Taylor
Chief Executive Officer	Rob Moor
President	Chris Wright
Executive Vice President	Roger Griffith
Head Coach	Cheryl Reeve
	Jim Peterson, Shelley Patterson
Head Athletic Trainer	Čhuck Barta
Public Relations Manager	Ashley Carlson
	Tel.: (612) 673-1208
	acarlson@lynxbasketball.com
QUICK FACTS	
Conforance	Mostorn

QUICK FACTS	
Conference	Western
Arena	Target Center (9,181)
Colors	Blue, Green, Silver, Light Blue and Red
Flagship Radio	KLCI 106.1 FM
TV	FOX Sports North
	·

TEAM HISTORY	
Franchise Evolution	Minnesota Lynx, 1999 to present
Franchise Record	245-257 (.488)
Franchise Playoff Record	20-9 (.690)
WNBA Titles	
2013 Record	26-8, 1st in West
2013 Playoffs	WNBA Champions
defeate	d Seattle, 2-0; defeated Phoenix, 2-0
	defeated Atlanta, 3-0

2014 SCHEDULE VS. FEVER	
6/22 at Minnesota	7:00 p.m. (NBATV)
8/5 at Indiana	7:00 p.m. (107.5/1070 & WNDY)
All times ET	

SERIES RECORD	
	Fever 12, Lynx 14
	Fever 6, Lynx 7
At Minnesota	Fever 6, Lynx 7
	Fever 3, Lynx 1
	Fever 2, Lynx 0
At Minnesota	Fever 1, Lynx 1
	,
REGULAR SEASON SEE	RIES HIGHS
FEVER TEAM	
Most Points	
Fewest Points	45 at Minnesota, 7/19/05
Largest Victory	38 at Minnesota (89-51), 6/6/10
LYNX TEAM	
	96 at Indiana, 6/7/09
	51 at Minnesota, 6/6/10
Largest Victory	
FEVER INDIVIDUAL	
	27, Tamika Catchings at Minnesota, 6/6/10
	, Tamika Catchings at Indiana, ot, 8/22/10
Assists	9, Tamika Catchings at Indiana, 7/24/08
LYNX INDIVIDUAL	
	35, Maya Moore at Minnesota, 8/24/13
	16, Nicky Anosike at Minnesota, 8/13/09
Assists	8, Nicole Ohlde at Minnesota, 6/2/06
	8, Helen Darling at Indiana, 7/8/04
	8, Teresa Edwards at Indiana, 7/26/03



MINNESOTA LYNX

ALL-TIME SERI	ES RESULTS	S (12-14, 3-1)		_			
Date	Site	W/L	Score	Date	Site	W/L	Score
8/6/00	MIN	L	75-80	6/7/09	IND	L	74-96
				8/13/09	MIN	W	91-81
6/12/01	MIN	W	65-60				
6/16/01	IND	W	67-65	6/6/10	MIN	W	89-51
				8/22/10	IND	L	79-83 OT
7/26/02	IND	W	73-63				
				6/26/11	MIN	W	78-75
6/21/03	MIN	L	58-66	7/15/11	IND	L	70-80
7/26/03	IND	L	65-70				
				9/14/12	IND	L	64-66
7/8/04	IND	W	58-56	9/17/12	MIN	L	79-86
9/3/04	MIN	W	69-61				
				7/11/13	IND	L	62-69
6/24/05	IND	W	57-55	8/24/13	MIN	L	77-84
7/19/05	MIN	L	45-66				
				PLAYOFFS			
6/2/06	MIN	L	87-92	10/14/12	MIN	W	76-70
8/3/06	IND	W	69-59	10/17/12	MIN	L	71-83
				10/19/12	IND	W	76-59
5/19/07	IND	W	83-64	10/21/12	IND	W	87-78
5/29/07	MIN	W	89-75				
7/24/08	IND	L	80-84 OT				
9/9/08	MIN	L	76-86				

2013 SEASON SERIES (0-2) INDIANA FEVER VS. MINNESOTA

PLAYER	G-GS	MIN	FG-A	PCT	3FG-A	PCT	FT-A	PCT	OFF	DEF	TOT	AST	PF-DQ	STL	TO	BLK	PTS	AVG	HI
Zellous	2-2	59	10-21	.476	5-10	.500	8-8	1.000	3	3	6	2	4-0	0	2	2	33	16.5	19
Catchings	2-2	69	10-24	.417	3-7	.429	8-9	.889	4	16	20	6	4-0	6	6	2	31	15.5	22
Larkins	2-2	67	8-14	.571	0-0	.000	1-1	1.000	5	4	9	4	7-0	1	5	1	17	8.5	11
January	2-2	63	7-21	.333	1-7	.143	1-1	1.000	1	2	3	11	7-0	1	4	2	16	8.0	9
Phillips	1-0	27	3-12	.250	2-6	.333	0-0	.000	0	2	2	3	2-0	0	3	0	8	8.0	8
Pohlen	1-0	11	2-3	.667	2-3	.667	0-0	.000	1	1	2	0	0-0	0	2	0	6	6.0	6
Christmas	2-2	42	3-13	.231	2-7	.286	3-6	.500	4	4	8	2	2-0	4	3	0	11	5.5	9
Clarendon	2-0	38	5-10	.500	1-2	.500	0-0	.000	0	1	1	5	5-0	1	1	0	11	5.5	11
Breland	1-0	8	1-2	.500	0-0	.000	0-0	.000	0	0	0	1	0-0	2	0	1	2	2.0	2
Hassell	1-0	11	1-4	.250	0-0	.000	1-3	.333	0	3	3	0	2-0	0	1	0	3	3.0	3
Goodlett	1-0	4	0-0	.000	0-0	.000	1-2	.500	0	0	0	0	1-0	0	1	0	1	1.0	1
FEVER	2	400	50-124	.403	16-42	.381	23-30	.767	18	36	54	34	34-0	15	30	8	139	69.5	77
LYNX	2	400	66-131	.504	5-12	.417	16-21	.762	13	50	63	33	28-0	17	24	9	153	76.5	84

2013 SEASON SERIES (2-0) MINNESOTA LYNX VS. INDIANA

PLAYER	G-GS	MIN	FG-A	PCT	3FG-A	PCT	FT-A	PCT	OFF	DEF	TOT	AST	PF-DQ	STL	TO	BLK	PTS	AVG	н
Moore	2-2	74	18-33	.545	3-7	.429	5-7	.714	3	10	13	5	6-0	7	4	3	44	22.0	35
Augustus	1-1	35	8-10	.800	0-1	.000	1-1	1.000	1	1	2	2	2-0	0	2	0	17	17.0	17
Whalen	2-2	69	14-36	.389	0-0	.000	4-5	.800	1	13	14	9	5-0	2	6	0	32	16.0	23
Wright	2-1	54	10-23	.435	0-1	.000	4-4	1.000	2	8	10	7	4-0	3	4	2	24	12.0	22
Brunson	2-2	72	8-14	.571	0-0	.000	2-4	.500	2	9	11	3	2-0	2	2	2	18	9.0	11
McCarville	2-2	56	7-11	.636	2-3	.667	0-0	.000	3	4	7	7	3-0	2	0	0	16	8.0	12
Jarry	2-0	11	1-1	1.000	0-0	.000	0-0	.000	1	0	1	0	2-0	0	2	0	2	1.0	2
Harris	1-0	4	0-0	.000	0-0	.000	0-0	.000	0	2	2	0	1-0	0	0	0	0	0.0	0
Peters	2-0	22	0-3	.000	0-0	.000	0-0	.000	0	3	3	0	2-0	0	1	2	0	0.0	0
Rodgers	1-0	4	0-0	.000	0-0	.000	0-0	.000	0	0	0	0	1-0	1	0	0	0	0.0	0
LYNX	2	400	66-131	.504	5-12	.417	16-21	.762	13	50	63	33	28-0	17	24	9	153	76.5	84
FEVER	2	400	50-124	.403	16-42	.381	23-30	.767	18	36	54	34	34-0	15	30	8	139	69.5	77

NEW YORK LIBERTY

Two Pennsylvania Plaza New York, NY 10121 Tel: (212) 564-9622 Fax: (212) 465-6250 Ticket Information: (212) 465-6766 www.NYLiberty.com

Facebook: Facebook.com/NewYorkLiberty | Twitter: @NYLiberty | Instagram: @NewYorkLiberty

TEAM DIRECTORY
Executive Chairman, Madison Square Garden
President & CEO, Cablevision Systems CorpJames L. Dolan
President & CEO, MSG Tad Smith
President, MSG Sports Dave Howard
Exec. VP-Marketing, MSG Sports Michael Guth
Exec. VP-Tickets/Clubs/Corporate Hospitality, MSG Sports
Howard Jacobs
Sr. VP, Marketing Brian Grossman
VP, Sales Strategy and PlanningKristin Bernert
Head Coach and General ManagerBill Laimbeer
Assistant CoachesBarbara Farris, Katie Smith
Athletic Trainer Laura Ramus
Vice President, Communications, MSG Sports Stacey Escudero
Tel: (212) 465-5902
stacey.escudero@thegarden.com
Manager, Communications
Tel.: (212) 465-5962
hasim.phillips@msg.com
OHICK EVCES
QUICK FACTS Conference Eastern
Arena
ColorsBlack, Seafoam Green, Light Blue, Orange and White
TV MSG Network
IVWOO Network
TEAM HISTORY
Franchise Evolution New York Liberty, 1997 to present
Franchise Record
Franchise Playoff Record24-31 (.436)
WNBA Titles
2013 Record

SEDIES DECORD
SERIES RECORD Overall
At Indiana
At New York
Playoffs Fever 6, Liberty 5
At Indiana
At New York
7 K 1 C 1 C 1 C 1 C 1 C 1 C 1 C 1 C 1 C 1
REGULAR SEASON SERIES HIGHS
FEVER TEAM
Most Points
Fewest Points 55 at New York, 6/25/02
Largest Victory33 at New York (77-44), 8/8/06
LIBERTY TEAM
Most Points
Fewest Points
Largest Victory19 at New York (74-55), 6/25/02
FEVER INDIVIDUAL
Points32, Tamika Catchings at Indiana, 8/13/11
32, Tamika Catchings at New York, 8/22/03
32, Tamika Catchings at Indiana, 6/8/02
Rebounds16, Erlana Larkins at Indiana, 7/23/13
Assists9, Tamika Catchings at Indiana, 6/5/10
LIBERTY INDIVIDUAL
Points40, Cappie Pondexter at New York, ot, 7/18/10
Rebounds
Assists12, Teresa Weatherspoon at New York, 6/30/00



2014 SCHEDULE VS. FEVER

All times ET

NEW YORK LIBERTY

ALL-TIME	SERIES	RESULT	S (32-20, 6-5)								
Date	Site	W/L	Score	Date	Site	W/L	Score	Date	Site	W/L	Score
6/10/00	IND	L	62-70	6/5/07	NY	L	67-78	6/5/13	*** NY	L	68-75 OT
6/23/00	IND	L	60-69	6/10/07	IND	W	80-61	7/13/13	*** NY	W	74-53
6/30/00	NY	L	70-72	6/24/07	NY	W	74-63	7/23/13	IND	L	72-77
				7/12/07	IND	W	79-63	8/30/13	*** NY	W	73-67
6/2/01	NY	L	58-75					9/13/13	IND	W	66-63
7/8/01	IND	L	56-58	6/18/08	IND	W	83-69				
7/9/01	NY	L	65-72	6/26/08	NY	L	96-102 3OT	PLAYOFFS			
				7/19/08	** NY	W	71-55	8/16/02	IND	W	73-55
6/8/02	IND	W	71-62	9/11/08	IND	W	74-59	8/18/02	NY	L	65-84
6/25/02	NY	L	55-74					8/20/02	NY	L	60-75
7/19/02	IND	L	62-70	6/26/09	NY	W	82-81 OT				
				6/27/09	IND	W	63-54	8/30/05	NY	W	63-51
6/7/03	IND	W	86-66	9/8/09	NY	W	69-63	9/1/05	IND	W	58-50
7/10/03	IND	W	76-69								
7/20/03	NY	L	65-73	6/5/10	IND	W	78-73	8/26/10	NY	L	73-85
8/22/03	NY	W	64-51	7/18/10	NY	W	84-81 OT	8/29/10	IND	W	75-67
				8/3/10	IND	L	72-82	9/1/10	NY	L	74-77
5/21/04	IND	W	69-67	8/17/10	NY	L	57-78				
6/11/04	NY	W	72-68					9/15/11	IND	W	74-72
6/19/04	IND	W	70-65	6/10/11	IND	L	80-81	9/17/11	*** NY	L	72-87
9/16/04	* NY	L	71-77 OT	6/11/11	*** NY	W	86-80	9/19/11	IND	W	72-62
				8/13/11	IND	W	82-71				
5/26/05	NY	W	67-59	9/9/11	*** NY	L	75-83	* played at Ra			
6/10/05	IND	W	62-59								at Arthur Ashe
7/31/05	NY	L	53-67	6/2/12	IND	W	91-68	Stadium, loca		ISTA Billi	e Jean King
8/27/05	IND	W	75-50	6/3/12	*** NY	L	72-87	National Tenn			
				7/10/12	IND	W	84-82	*** played at F	Prudential (Center (N	ewark, NJ)
5/30/06	IND	W	91-70	8/30/12	*** NY	W	76-63				
6/13/06	NY	W	80-78 OT								
8/8/06	NY	W	77-44								

2013 SEASON SERIES (3-2) INDIANA FEVER VS. NEW YORK

PLAYER	G-GS	MIN	FG-A	PCT	3FG-A	PCT	FT-A	PCT	OFF	DEF	TOT	AST	PF-DQ	STL	TO	BLK	PTS	AVG	н
Catchings	5-5	154	33-84	.393	10-23	.435	16-18	.889	6	34	40	11	14-0	16	3	3	92	18.4	23
January	5-5	157	22-49	.449	6-21	.286	13-17	.765	2	9	11	15	13-0	8	11	0	63	12.6	21
Zellous	5-5	146	21-55	.382	4-18	.222	14-22	.636	3	12	15	6	15-1	1	9	2	60	12.0	21
Douglas	1-1	29	3-13	.231	1-8	.125	4-4	1.000	1	2	3	0	0-0	1	1	0	11	11.0	11
Larkins	5-5	153	18-27	.667	0-0	.000	10-16	.625	11	32	43	11	16-0	9	5	1	46	9.2	15
Christmas	5-3	134	7-36	.194	3-16	.188	8-10	.800	10	14	24	6	14-0	11	3	1	25	5.0	10
Phillips	4-0	71	7-20	.350	3-9	.333	3-4	.750	0	6	6	4	3-0	7	4	0	20	5.0	12
Goodlett	3-0	22	5-9	.556	0-0	.000	0-0	.000	1	1	2	0	4-0	0	1	0	10	3.3	6
Clarendon	5-1	89	7-27	.259	2-6	.333	0-0	.000	0	5	5	4	7-0	2	6	0	16	3.2	8
Breland	3-0	26	3-7	.429	0-0	.000	2-4	.500	5	3	8	1	3-0	1	2	5	8	2.7	4
Hassell	4-0	45	1-11	.091	0-0	.000	0-0	.000	2	1	3	3	8-0	0	2	0	2	0.5	2
FEVER	5	1025	127-338	.376	29-101	.287	70-95	.737	41	119	160	61	97-1	56	51	12	353	70.6	74
LIBERTY	5	1025	116-281	.413	15-50	.300	88-104	.846	33	147	180	65	88-1	28	90	14	335	67.0	77

2013 SEASON SERIES (2-3) NEW YORK LIBERTY VS. INDIANA

PLAYER	G-GS	MIN	FG-A	PCT	3FG-A	PCT	FT-A	PCT	OFF	DEF	TOT	AST	PF-DQ	STL	TO	BLK	PTS	AVG	Н
Carson	1-1	41	8-12	.667	1-1	1.000	4-4	1.000	0	6	6	2	2-0	1	4	1	21	21.0	21
Pondexter	4-4	140	16-51	.314	5-15	.333	21-23	.913	0	17	17	8	4-0	4	15	0	58	14.5	24
Milton-Jones	2-0	40	6-9	.667	2-3	.667	9-10	.900	0	4	4	2	2-0	0	1	2	23	11.5	18
Bone	5-1	99	17-34	.500	0-0	.000	14-17	.824	8	13	21	3	15-1	3	8	1	48	9.6	13
Pierson	5-4	115	19-46	.413	0-0	.000	4-7	.571	5	23	28	14	7-0	2	12	2	42	8.4	14
Montgomery	5-0	138	15-41	.366	1-7	.143	8-10	.800	8	35	43	8	12-0	4	9	2	39	7.8	13
Braxton	5-5	102	11-24	.458	0-0	.000	8-11	.727	7	22	29	7	17-0	2	15	1	30	6.0	8
K. Smith	5-4	144	7-21	.333	4-12	.333	10-10	1.000	2	6	8	9	7-0	4	7	1	28	5.6	8
Young	4-3	62	10-17	.588	0-1	.000	1-2	.500	2	8	10	1	12-0	1	4	2	21	5.3	10
Mitchell	5-1	81	4-15	.267	2-9	.222	8-8	1.000	0	5	5	9	6-0	3	5	1	18	3.6	8
Williams	5-2	49	3-10	.300	0-2	.000	0-0	.000	0	6	6	2	4-0	4	7	1	6	1.2	6
Warley	1-0	15	0-1	.000	0-0	.000	1-2	.500	1	2	3	0	0-0	0	0	0	1	1.0	1
LIBERTY	5	1025	116-281	.413	15-50	.300	88-104	.846	33	147	180	65	88-1	28	90	14	335	67.0	77
FEVER	5	1025	127-338	.376	29-101	.287	70-95	.737	41	119	160	61	97-1	56	51	12	353	70.6	74

PHOENIX MERCURY

201 East Jefferson Street Phoenix, AZ 85004 Tel: (602) 514-8333 Fax: (602) 379-7540 Ticket Information: (602) 252-WNBA

www.phoenixmercury.com

Facebook: Facebook.com/PhoenixMercury | Twitter: @PhoenixMercury | Instagram: @PhoenixMercury

TEX IIII BII LEGI GILLI	
Managing Partner	Robert Sarver
President	Jason Rowley
General Manager	Jim Pitman
Vice President	Ann Meyers Drysdale
Head Coach & Director of Player I	PersonnelSandy Brondello
Assistant Coaches	Julie Hairgrove, Todd Troxell
	Tamara Poole
Director, Communications & Crea	tive StrategiesVince Kozar
	Tel: (602) 379-7994
	vkozar@phoenixmercury.com
	Rebecca Clark
	Tel: (602) 379-7560
	rclark@phoenixmercury.com
	. ,
QUICK FACTS	
	Western
Arena	US Airways Center (10,200)
Colors	Orange, Purple and Gray
TV	FOX Sports Arizona
TEAM HISTORY	
Franchise Evolution	Phoenix Mercury, 1997 to present
	275-285 (.491)
Franchise Playoff Record	23-20 (.535)
WNBA Titles	2 (2007, 2009)
	19-15, 3rd in West
2013 Playoffs	Western Conference Finals
defeated Los A	ingeles, 2-1; lost to Minnesota, 2-0
2014 SCHEDULE VS. FEVER	
6/27 at Indiana	7:00 p.m. (FSI)
8/2 at Phoenix	10:00 p.m. (107.5/1070)
All times ET	, , ,

TEAM DIRECTORY

SERIES RECORD	
Overall	Fever 16, Mercury 9
	Fever 9, Mercury 4
	Fever 7, Mercury 5
	Fever 2, Mercury 3
	Fever 1, Mercury 1
	Fever 1, Mercury 2
REGULAR SEASON S	ERIES HIGHS
FEVER TEAM	
Most Points	110 at Indiana, 8/13/10
	56 at Phoenix, 7/24/04
MERCURY TEAM	, , , , , , , , , , , , , , , , , , ,
Most Points	
	56 at Phoenix, 8/14/05
FEVER INDIVIDUAL	(
Points	30, Katie Douglas at Indiana, 9/9/12
	15, Tamika Catchings at Indiana, 6/15/07
MERCURY INDIVIDUA	
Points	32, Diana Taurasi at Phoenix, ot, 6/10/11
	18, Candice Dupree at Phoenix, ot, 6/10/11
	11, Diana Taurasi at Phoenix, 8/14/13



PHOENIX MERCURY

ALL-TIME SERIE	S RESULTS	(16-9, 2-3)					
Date	Site	W/L	Score	Date	Site	W/L	Score
7/8/00	IND	L	65-66	8/8/10	PHO	W	104-82
7/26/00	PHO	L	65-79	8/13/10	IND	W	110-90
7/1/01	IND	W	86-78	6/19/11 6/28/11	PHO IND	L W	89-93 OT 91-86
7/31/02	PHO	W	58-56	8/25/12	PHO	W	85-72
7/2/03	IND	W	79-65	9/9/12	IND	W	89-83
7/3/04	IND	W	61-60	6/8/13	IND	L	67-82
7/24/04	PHO	L	56-71	8/14/13	PHO	L	58-75
5/24/05	IND	W	83-76	PLAYOFFS			
8/14/05	PHO	W	62-56	9/29/09 10/1/09	PHO PHO	L W	116-120 OT 93-84
6/23/06	PHO	W	83-73	10/4/09	IND	W	86-85
7/18/06	IND	W	71-65	10/7/09	IND	Ĺ	77-90
				10/9/09	PHO	Ĺ	86-94
6/15/07	IND	L	78-89				
7/29/07	PHO	L	75-80				
7/27/08 9/14/08	PHO IND	W W	88-84 103-89				
7/14/00	טאוו	۷V	103-09				
8/8/09	PHO	W	90-83				
9/2/09	IND	L	90-106				

2013 SEASON SERIES (0-2) INDIANA FEVER VS. PHOENIX

PLAYER	G-GS	MIN	FG-A	PCT	3FG-A	PCT	FT-A	PCT	OFF	DEF	TOT	AST	PF-DQ	STL	TO	BLK	PTS	AVG	Н
Zellous	1-1	33	10-13	.769	6-7	.857	3-4	.750	0	1	1	0	5-0	1	1	1	29	29.0	29
Catchings	2-2	64	11-33	.333	2-8	.250	6-10	.600	3	15	18	4	7-0	7	0	0	30	15.0	16
Phillips	1-1	32	5-10	.500	3-6	.500	1-2	.500	0	1	1	2	3-0	1	1	0	14	14.0	14
January	2-2	56	5-21	.238	0-4	.000	3-3	1.000	0	5	5	8	4-0	4	10	0	13	6.5	7
Christmas	2-1	45	3-14	.214	0-3	.000	4-4	1.000	4	2	6	0	4-0	5	3	0	10	5.0	6
Pohlen	1-0	21	2-7	.286	1-3	.333	0-0	.000	1	1	2	2	0-0	1	0	0	5	5.0	5
Clarendon	2-1	44	3-16	.188	0-1	.000	1-3	.333	5	2	7	4	3-0	1	3	0	7	3.5	7
Breland	2-0	25	2-9	.222	0-0	.000	2-2	1.000	1	3	4	0	4-0	0	3	4	6	3.0	4
Larkins	2-2	58	3-5	.600	0-0	.000	0-0	.000	4	11	15	2	6-0	1	1	0	6	3.0	6
Thorn	1-0	8	1-1	1.000	1-1	1.000	0-0	.000	0	0	0	1	0-0	0	3	0	3	3.0	3
Goodlett	2-0	13	1-5	.200	0-0	.000	0-0	.000	0	1	1	0	1-0	0	0	0	2	1.0	2
FEVER	2	400	46-134	.343	13-33	.394	20-28	.714	18	42	60	23	37-0	21	27	5	125	62.5	67
MERCURY	2	400	59-121	.488	8-30	.267	31-40	.775	19	61	80	39	33-0	18	34	10	157	78.5	82

2013 SEASON SERIES (2-0) PHOENIX MERCURY VS. INDIANA

PLAYER	G-GS	MIN	FG-A	PCT	3FG-A	PCT	FT-A	PCT	OFF	DEF	TOT	AST	PF-DQ	STL	TO	BLK	PTS	AVG	Н
Bonner	2-2	67	12-25	.480	3-11	.273	12-14	.857	3	15	18	6	1-0	6	5	1	39	19.5	24
Taurasi	2-2	72	13-26	.500	5-12	.417	7-9	.778	1	9	10	16	6-0	1	5	2	38	19.0	26
Griner	1-1	28	5-8	.625	0-0	.000	4-4	1.000	1	7	8	1	2-0	1	3	0	14	14.0	14
Dupree	2-2	60	12-21	.571	0-0	.000	2-2	1.000	3	8	11	7	3-0	2	5	1	26	13.0	16
Kizer	2-0	30	5-7	.714	0-1	.000	2-2	1.000	3	2	5	1	9-0	3	3	1	12	6.0	10
Houston	2-1	31	5-13	.385	0-2	.000	0-2	.000	2	5	7	2	3-0	1	3	2	10	5.0	6
Gilbreath	2-2	52	4-10	.400	0-1	.000	0-0	.000	1	2	3	5	2-0	0	2	1	8	4.0	6
James	1-0	5	0-0	.000	0-0	.000	3-4	.750	0	1	1	0	0-0	2	0	0	3	3.0	3
Hornbuckle	1-0	18	1-3	.333	0-2	.000	0-1	.000	1	3	4	0	3-0	0	4	0	2	2.0	2
Prahalis	1-0	9	1-3	.333	0-1	.000	0-0	.000	0	2	2	1	1-0	1	1	0	2	2.0	2
Thomas	2-0	26	1-5	.200	0-0	.000	1-2	.500	4	7	11	0	3-0	1	2	2	3	1.5	3
MERCURY	2	400	59-121	.488	8-30	.267	31-40	.775	19	61	80	39	33-0	18	34	10	157	78.5	82
FEVER	2	400	46-134	.343	13-33	.394	20-28	.714	18	42	60	23	37-0	21	27	5	125	62.5	67

The Fever and Mercury played the highest scoring game in WNBA Playoffs history on Sept. 29, 2009 – PHO 120, IND 116.

SAN ANTONIO STARS

One AT&T Center San Antonio, TX 78219 Tel: (210) 444-5000 Fax: (210) 444-5003 Ticket Information: (210) 444-5090 www.SASilverStars.com

Facebook: Facebook.com/SAStarsBasketball | Twitter: @SAStars | Instagram: @SAStars

TEAM DIRECTORY	SERIES RECORD
Owner	Overall Fever 14, Silver Stars 12
Chairman & CEOPeter Holt	At IndianaFever 7, Silver Stars 6
President of Business Operations/GovernorRick Pych	At UtahFever 0, Silver Stars 3
Head Coach & General ManagerDan Hughes	At San AntonioFever 7, Silver Stars 3
Assistant CoachesVickie Johnson, James Wade	
Athletic TrainerLaTonya Holley	REGULAR SEASON SERIES HIGHS
Strength and Conditioning CoachChrissy Stragisher	FEVER TEAM
Communications ManagerPreston Petri	Most Points
Tel.: (210) 444-5738	Fewest Points 53 at San Antonio, 6/11/08
ppetri@attcenter.com	Largest Victory
	SILVER STARS TEAM
QUICK FACTS	Most Points
Conference	Fewest Points
ArenaAT&T Center (9,839)	Largest Victory 19 at San Antonio (84-65), 7/23/09
ColorsSilver and Black	FEVER INDIVIDUAL
Flagship RadioKTKR-AM 760	Points
TVFOX Sports Southwest	Rebounds15, Tamika Catchings at Indiana, 7/5/12
	Assists6, Briann January at San Antonio, 9/7/12
TEAM HISTORY	Briann January at San Antonio, 7/23/09
Franchise EvolutionSan Antonio Stars, 2014-present	6, Sheri Sam at Indiana, от, 7/24/07
San Antonio Silver Stars, 2003-13;	6, Tamika Catchings at San Antonio, 8/11/05
	6, Kelly Miller at San Antonio, 6/1/04
Franchise Record252-308 (.450)	SILVER STARS INDIVIDUAL
Franchise Playoff Record10-21 (.323)	Points29, Adrienne Goodson at Utah, 7/29/00
WNBA Titles0	Rebounds
2013 Record	Assists10, Jennifer Azzi at Utah, 8/4/01
2013 Playoffs did not qualify	



2014 SCHEDULE VS. FEVER

All times ET

SAN ANTONIO SILVER STARS

ALL-TIME S	ERIES RESUL	TS (14-12)					
Da	te Site	W/L	Score	Date	Site	W/L	Score
7/29/0	00 UTA	L	71-79	6/11/08	SA	L	53-64
				6/15/08	IND	L	60-70
7/18/0)1 IND	L	57-61				
8/4/0)1 UTA	L	54-65	7/23/09	SA	L	65-84
				8/27/09	IND	W	77-66
6/18/0	D2 UTA	L	71-79				
7/10/0)2 IND	L	69-82	6/3/10	IND	W	79-57
				8/20/10	SA	L	61-75
7/23/0	3 IND	W	81-47				
				8/9/11	IND	W	81-68
6/1/0)4 SA	W	79-60	8/16/11	SA	W	65-63
9/10/0)4 IND	L	65-82				
				7/5/12	IND	L	72-88
7/21/0	05 IND	W	66-53	9/7/12	SA	W	82-78
8/11/0)5 SA	W	57-50				
				5/24/13	SA	W	79-64
5/23/0)6 SA	W	62-53	8/21/13	IND	W	80-63
8/5/0	06 IND	W	76-70				
7/24/0	7 IND	L	63-71 OT				
8/17/0)7 SA	W	59-55				

2013 SEASON SERIES (2-0) INDIANA FEVER VS. SAN ANTONIO

PLAYER	G-GS	MIN	FG-A	PCT	3FG-A	PCT	FT-A	PCT	OFF	DEF	TOT	AST	PF-DQ	STL	TO	BLK	PTS	AVG	Н
Zellous	2-2	65	15-27	.556	3-9	.333	6-7	.857	0	6	6	3	5-0	3	3	2	39	19.5	20
Catchings	2-2	62	14-30	.467	1-6	.167	9-9	1.000	3	9	12	3	6-0	1	8	6	38	19.0	19
Douglas	1-1	36	7-13	.538	2-5	.400	2-2	1.000	0	1	1	4	1-0	4	5	1	18	18.0	18
Larkins	2-2	60	6-12	.500	0-0	.000	4-4	1.000	8	11	19	7	7-0	4	2	0	16	8.0	8
January	2-2	59	6-13	.462	2-4	.500	1-2	.500	2	4	6	9	4-0	3	5	0	15	7.5	8
Phillips	1-0	23	2-4	.500	2-4	.500	0-0	.000	0	2	2	1	3-0	1	1	0	6	6.0	6
Breland	2-0	27	5-12	.417	0-0	.000	0-0	.000	2	5	7	2	1-0	1	1	2	10	5.0	6
Clarendon	1-0	22	1-4	.250	1-1	1.000	1-2	.500	0	1	1	4	4-0	1	1	0	4	4.0	4
Pohlen	1-0	5	1-2	.500	1-2	.500	0-0	.000	0	0	0	0	1-0	0	0	0	3	3.0	3
Christmas	2-1	29	0-5	.000	0-2	.000	5-6	.833	3	1	4	2	0-0	0	1	0	5	2.5	3
Goodlett	2-0	10	1-2	.500	0-0	.000	3-3	1.000	1	2	3	0	1-0	1	0	0	5	2.5	3
Hassell	1-0	2	0-0	.000	0-0	.000	0-0	.000	0	0	0	0	0-0	0	0	0	0	0.0	0
FEVER	2	400	58-124	.468	12-33	.364	31-35	.886	19	42	61	35	33-0	19	29	11	159	79.5	80
SILVER STAF	RS 2	400	46-115	.400	10-34	.294	25-35	.714	24	38	62	31	41-0	15	39	8	127	63.5	64

2013 SEASON SERIES (0-2) SAN ANTONIO SILVER STARS VS. INDIANA

PLAYER	G-GS	MIN	FG-A	PCT	3FG-A	PCT	FT-A	PCT	OFF	DEF	TOT	AST	PF-DQ	STL	TO	BLK	PTS	AVG	HI
Adams	2-1	44	8-18	.444	1-4	.250	9-10	.900	5	8	13	1	8-0	0	4	1	26	13.0	17
Perkins	2-2	60	8-22	.364	3-6	.500	0-0	.000	2	3	5	2	6-0	4	2	0	19	9.5	12
Johnson	2-1	50	5-15	.333	1-5	.200	5-6	.833	6	1	7	5	1-0	3	3	0	16	8.0	14
Whyte	2-0	32	5-9	.556	3-6	.500	3-4	.750	3	2	5	3	4-0	0	6	0	16	8.0	10
Appel	2-2	49	5-10	.500	0-0	.000	3-6	.500	1	11	12	4	7-0	3	7	3	13	6.5	9
Christon	2-1	49	4-13	.308	2-8	.250	2-2	1.000	1	5	6	4	1-0	2	2	0	12	6.0	10
Milton-Jones	1-1	27	3-7	.429	0-2	.000	0-2	.000	1	1	2	1	3-0	0	2	0	6	6.0	6
Robinson	2-2	51	4-10	.400	0-1	.000	2-2	1.000	1	2	3	10	6-0	3	5	2	10	5.0	6
Alexander	2-0	22	3-6	.500	0-0	.000	0-1	.000	2	4	6	1	2-0	0	3	2	6	3.0	4
Poppens	1-0	6	1-2	.500	0-0	.000	1-2	.500	1	0	1	0	2-0	0	0	0	3	3.0	3
Kraayeveld	1-0	10	0-3	.000	0-2	.000	0-0	.000	1	1	2	0	1-0	0	0	0	0	0.0	0
SILVER STAI	RS 2	400 400	46-115 58-124	.400	10-34 12-33	.294	25-35 31-35	.714 .886	24 19	38 42	62 61	31 35	41-0 33-0	15 19	39 29	8 11	127 159	63.5 79.5	64 80

SEATTLE STORM

3421 Thorndyke Ave. W. Seattle, WA 98119 Tel: (206) 217-WNBA Fax: (206) 281-5817

Ticket Information: (206) 217-WNBA www.StormBasketball.com Facebook: Facebook.com/SeattleStorm | Twitter: @SeattleStorm | Instagram: @SeattleStorm

President & CEO......Karen Bryant Head Coach and General ManagerBrian Agler Associate Head Coach Jenny Boucek Head Athletic TrainerTom Spencer Sports Performance CoachSusan Borchardt VP, Marketing & Communications......Shannon BurleyTel: (206) 272-2776

.....sburley@stormbasketball.com Senior Coordinator, Public Relations Kimberly VealeTel: (206) 272-2706kveale@stormbasketball.com

QUICK FACTS

Conference	Western
Arena	KeyArena at Seattle Center (9,686)
Colors	Green, Gold and Red
Flagship Radio	TBD
	TBD

TE AM LUCTODY

TEAM HISTORY	
Franchise Evolution	Seattle Storm, 2000 to present
Franchise Record	250-220 (.532)
Franchise Playoff Record	19-20 (.487)
WNBA Titles	
2013 Record	17-17, 4th in West
2013 Playoffs	Western Conference Semifinals
-	lost to Minnesota, 2-0

2014 SCHEDULE VS. FEVER

6/11 at Indiana	7:00 p.m. (107.5/1070 & WNDY)
7/31 at Seattle	10:00 p.m. (107.5/1070 & NBATV)
All times ET	

SERIES	RECORD	

Overall F	ever 1	2, Storm 1	4
At Indiana	Fever	10, Storm	3
At Seattle	Fever	2, Storm 1	1

REGULAR SEASON SERIES HIGHS FEVER TEAM Fewest Points51 at Seattle, 6/10/03 STORM TEAM Largest Victory......27 at Seattle (78-51), 6/10/03 FEVER INDIVIDUAL

Rebounds	14, Tamika Catchings at Seattle, 6/17/11
Assists	
	7, Tamika Catchings at Indiana, 6/28/03

STORM INDIVIDUAL

Points	28, Lauren Jackson at Seattle, 6/25/10
Rebounds	
Assists	11, Sue Bird at Indiana, 6/28/03



SEATTLE STORM

ALL-TIME SERIE	S RESULTS	5 (12-14)					
Date	Site	W/L	Score	Date	Site	W/L	Score
7/14/00	IND	W	64-45	6/20/08	SEA	L	70-78
8/1/00	SEA	L	60-66	7/18/08	IND	L	59-65
6/4/01	IND	L	71-74	6/9/09	IND	W	73-66
				8/22/09	SEA	L	60-74
6/21/02	SEA	L	51-63				
				6/17/10	IND	W	72-65
6/10/03	SEA	L	51-78	6/25/10	SEA	L	81-85
6/28/03	IND	W	79-70				
				6/17/11	SEA	L	54-68
7/22/04	SEA	L	54-59	7/5/11	IND	W	78-61
9/13/04	IND	L	70-76				
				8/23/12	SEA	W	68-66
6/4/05	SEA	L	77-83	9/12/12	IND	W	72-48
8/4/05	IND	W	78-68				
G/ 1/ 00		••	70 00	6/30/13	IND	W	71-63
6/11/06	IND	W	69-62	8/17/13	SEA	Ľ	70-77
7/9/06	SEA	W	74-62	0/1//10	SEA	-	70 77
11 1100	JLA	**	17 02				
6/13/07	IND	W	90-62				
7/27/07		V V					
1/2//0/	SEA	L	75-89				

2013 SEASON SERIES (1-1) INDIANA FEVER VS. SEATTLE

PLAYER	G-GS	MIN	FG-A	PCT	3FG-A	PCT	FT-A	PCT	OFF	DEF	TOT	AST	PF-DQ	STL	TO	BLK	PTS	AVG	Н
Catchings	2-2	71	8-25	.320	3-9	.333	20-24	.833	1	11	12	7	6-0	3	4	1	39	19.5	21
Zellous	1-1	36	5-13	.385	2-3	.667	2-2	1.000	0	5	5	0	4-0	1	4	1	14	14.0	14
January	2-2	45	5-15	.333	3-7	.429	8-9	.889	1	2	3	5	8-0	3	2	1	21	10.5	17
Larkins	2-2	58	8-8	1.000	0-0	.000	4-6	.667	4	9	13	3	4-0	1	5	1	20	10.0	14
Christmas	2-2	64	6-21	.286	3-12	.250	4-4	1.000	3	0	3	4	7-0	4	1	0	19	9.5	12
Breland	2-0	35	7-12	.583	0-0	.000	3-4	.750	8	4	12	2	4-0	1	5	1	17	8.5	10
Hassell	1-0	9	2-2	1.000	0-0	.000	0-0	.000	0	2	2	0	1-0	0	1	0	4	4.0	4
Clarendon	2-0	34	3-10	.300	1-3	.333	0-0	.000	3	4	7	4	6-0	0	3	1	7	3.5	4
Goodlett	1-0	6	0-3	.000	0-0	.000	0-0	.000	2	0	2	0	0-0	0	0	0	0	0.0	0
Phillips	1-1	20	0-2	.000	0-1	.000	0-0	.000	0	0	0	1	1-0	0	0	0	0	0.0	0
Pohlen	1-0	15	0-0	.000	0-0	.000	0-0	.000	0	2	2	0	0-0	0	0	1	0	0.0	0
Thorn	1-0	8	0-2	.000	0-0	.000	0-0	.000	0	0	0	1	0-0	0	0	0	0	0.0	0
FEVER	2	400	44-113	.389	12-35	.343	41-49	.837	22	39	61	27	41-0	13	29	7	141	70.5	71
STORM	2	400	46-102	.451	8-20	.400	40-43	.930	11	35	46	23	41-0	13	31	4	140	70.0	77

2013 SEASON SERIES (1-1) SEATTLE STORM VS. INDIANA

PLAYER	G-GS	MIN	FG-A	PCT	3FG-A	PCT	FT-A	PCT	OFF	DEF	TOT	AST	PF-DQ	STL	TO	BLK	PTS	AVG	HI
Thompson	2-2	62	7-17	.412	3-9	.333	15-16	.938	1	9	10	2	7-0	3	4	1	32	16.0	23
Stricklen	2-1	49	10-18	.556	4-8	.500	2-2	1.000	2	3	5	0	4-0	3	1	0	26	13.0	15
Wright	2-2	66	9-22	.409	0-1	.000	7-8	.875	0	4	4	11	5-0	4	6	0	25	12.5	16
Little	2-2	62	6-11	.545	0-1	.000	7-8	.875	2	7	9	1	8-0	1	4	0	19	9.5	10
Johnson	2-2	55	4-16	.250	0-0	.000	6-6	1.000	0	4	4	5	7-0	1	8	0	14	7.0	8
Quinn	2-1	42	5-12	.417	0-0	.000	0-0	.000	1	3	4	1	3-0	0	2	0	10	5.0	6
Hawkins	2-0	27	3-4	.750	0-0	.000	3-3	1.000	1	5	6	0	4-0	1	2	1	9	4.5	9
Robinson	1-0	6	1-1	1.000	0-0	.000	0-0	.000	1	0	1	1	1-0	0	0	0	2	2.0	2
Clark	2-0	27	1-1	1.000	1-1	1.000	0-0	.000	2	0	2	0	2-0	0	1	1	3	1.5	3
Bravard	1-0	1	0-0	.000	0-0	.000	0-0	.000	0	0	0	0	0-0	0	0	0	0	0.0	0
Sanford	1-0	3	0-0	.000	0-0	.000	0-0	.000	1	0	1	2	0-0	0	0	1	0	0.0	0
STORM	2	400	46-102	.451	8-20	.400	40-43	.930	11	35	46	23	41-0	13	31	4	140	70.0	77
FEVER	2	400	44-113	.389	12-35	.343	41-49	.837	22	39	61	27	41-0	13	29	7	141	70.5	71

The Fever is 2-11 all-time at KeyArena including Shavonte Zellous' buzzer-beating, game-winning 3-pointer on Aug. 23, 2012.

TULSA SHOCK

Williams Center Tower One One West Third Street, Suite 1100 Tulsa, OK 74103 Tel: (918) 949-9700 Fax: (918) 949-9797 www.TulsaShock.net

Facebook: Facebook.com/TulsaShock | Twitter: @TulsaShock | Instagram: @TulsaShock

TEAM DIRECTORY
Ownership Group Bill Cameron, David Box, Pat Chernicky,
Scott and Katie Schofield
Managing PartnerSam Combs
President, Chief Revenue Officer
Head CoachFred Williams
Assistant Cookin
Assistant CoachesBridget Pettis, Ed Baldwin
Athletic Trainer Allison Russell
Strength and Conditioning CoachJohn Jackson
Media and Community Relations ManagerAimee Cooper
Tel.: (918) 949-9715
acooper@tulsashock.net
QUICK FACTS
ConferenceWestern
Conference Western Arena BOK Center (7,479)
ConferenceWestern
Conference Western Arena BOK Center (7,479) Colors Yellow, Black and Red
Conference Western Arena BOK Center (7,479) Colors Yellow, Black and Red Flagship Radio TBD
Conference Western Arena BOK Center (7,479) Colors Yellow, Black and Red
Conference Western Arena BOK Center (7,479) Colors Yellow, Black and Red Flagship Radio TBD TV TBD
Conference Western Arena BOK Center (7,479) Colors Yellow, Black and Red Flagship Radio TBD TV TBD TEAM HISTORY
Conference Western Arena BOK Center (7,479) Colors Yellow, Black and Red Flagship Radio TBD TV TBD TEAM HISTORY Franchise Evolution Tulsa Shock, established 2010
Conference Western Arena BOK Center (7,479) Colors Yellow, Black and Red Flagship Radio TBD TV TBD TEAM HISTORY Franchise Evolution Tulsa Shock, established 2010 Detroit Shock, 1998 to 2009
Conference Western Arena BOK Center (7,479) Colors Yellow, Black and Red Flagship Radio TBD TV TBD TEAM HISTORY Franchise Evolution Tulsa Shock, established 2010 Detroit Shock, 1998 to 2009 Franchise Record 239-293 (.449)
Conference Western Arena BOK Center (7,479) Colors Yellow, Black and Red Flagship Radio TBD TV TBD TEAM HISTORY Franchise Evolution Tulsa Shock, established 2010 Detroit Shock, 1998 to 2009 Franchise Record 239-293 (.449) Franchise Playoff Record 30-19 (.612)
Conference Western Arena BOK Center (7,479) Colors Yellow, Black and Red Flagship Radio TBD TV TBD TEAM HISTORY Franchise Evolution Tulsa Shock, established 2010 Detroit Shock, 1998 to 2009 Franchise Record 239-293 (.449) Franchise Playoff Record 30-19 (.612) WNBA Titles 3 (2003, 2006, 2008)
Conference Western Arena BOK Center (7,479) Colors Yellow, Black and Red Flagship Radio TBD TV TBD TEAM HISTORY Franchise Evolution Tulsa Shock, established 2010 Detroit Shock, 1998 to 2009 Franchise Record 239-293 (449) Franchise Playoff Record 30-19 (612) WNBA Titles 3 (2003, 2006, 2008) 2013 Record 11-23, 6th in West
Conference Western Arena BOK Center (7,479) Colors Yellow, Black and Red Flagship Radio TBD TV TBD TEAM HISTORY Franchise Evolution Tulsa Shock, established 2010 Detroit Shock, 1998 to 2009 Franchise Record 239-293 (.449) Franchise Playoff Record 30-19 (.612) WNBA Titles 3 (2003, 2006, 2008)

TEAM DIDECTORY

2014 SCHEDULE VS. FEVER

All times ET

SERIES RECORD	
Overall	Fever 25, Shock 19
At Indiana	Fever 16, Shock 5
At Detroit	Fever 6, Shock 13
At Tulsa	Fever 3, Shock 1
Playoffs	Fever 4, Shock 7
	Fever 3, Shock 2
At Detroit	Fever 1, Shock 5
REGULAR SEASON SERIE	S HIGHS
FEVER TEAM	
Most Points	100 at Indiana, 7/8/10
	40 at Detroit, 8/25/05
Largest Victory	33 at Indiana (91-58), 9/23/12
SHOCK TEAM	
Most Points	111 at Detroit, 6/18/00
Fewest Points	54 at Detroit, 6/19/09
	54 at Indiana, 7/6/03
	37 at Detroit (111-74), 6/18/00
FEVER INDIVIDUAL	
Points28	B, Tamika Catchings at Indiana, 6/28/13
Rebounds16, T	amika Catchings at Indiana, от, 6/15/05
Assists	10, Briann January at Indiana, 6/14/11
	10, Rita Williams at Indiana, 8/12/01
SHOCK INDIVIDUAL	
Points32	2, Deanna Nolan at Indiana, ot, 6/15/05
	18, Cheryl Ford at Detroit, 6/16/06
	8, Elaine Powell at Indiana, 7/16/03



TULSA SHOCK

ALL-TIME S	SERIES	RESULT	S (25-19, 4-7)								
Date	Site	W/L	Score	Date	Site	W/L	Score	Date	Site	W/L	Score
6/9/00	DET	L	76-80	5/20/06	IND	W	67-60	6/23/12	TUL	W	73-70
6/18/00	DET	L	74-111	6/16/06	DET	L	63-71	9/23/12	IND	W	91-58
8/7/00	IND	L	63-74	6/29/06	IND	W	66-56				
				8/01/06	DET	L	66-70	6/28/13	IND	W	80-69
6/22/01	IND	W	77-56					7/25/13	TUL	W	71-60
6/23/01	DET	W	74-70	6/16/07	DET	W	77-67				
8/12/01	IND	W	83-66	7/20/07	IND	L	80-89	PLAYOFFS			
				8/11/07	DET	L	69-74	8/17/06	IND	L	56-68
6/1/02	IND	W	79-62	8/19/07	IND	W	72-66	8/19/06	DET	L	83-98
6/2/02	DET	W	78-65								
8/9/02	DET	L	54-55	5/21/08	DET	L	71-76	8/31/07	IND	W	75-65
				5/31/08	IND	L	65-74	9/2/07	DET	L	63-77
6/24/03	DET	L	60-68	9/5/08	DET	L	68-90	9/3/07	DET	L	65-81
7/6/03	IND	W	85-54								
7/16/03	IND	L	68-70	6/19/09	DET	W	66-54	9/19/08	IND	L	72-81
8/2/03	DET	L	58-72	6/21/09	IND	W	82-70	9/21/08	DET	W	89-82 OT
				8/15/09	IND	W	82-59	9/23/08	DET	L	61-80
6/9/04	IND	L	79-83	9/4/09	DET	L	63-70				
6/12/04	DET	L	68-72					9/23/09	DET	L	56-72
6/29/04	DET	W	69-68	5/29/10	TUL	L	74-79	9/25/09	IND	W	79-75
7/16/04	IND	W	85-73	7/8/10	IND	W	100-72	9/26/09	IND	W	72-67
6/15/05	IND	W	84-79 OT	6/14/11	IND	W	82-74				
7/15/05	IND	W	62-57	8/5/11	TUL	W	85-65				
7/17/05	DET	W	59-58								
8/25/05	DET	L	40-55								

2013 SEASON SERIES (2-0) INDIANA FEVER VS. TULSA

PLAYER	G-GS	MIN	FG-A	PCT	3FG-A	PCT	FT-A	PCT	OFF	DEF	TOT	AST	PF-DQ	STL	TO	BLK	PTS	AVG	н
Catchings	2-2	61	18-33	.545	3-7	.429	12-12	1.000	5	9	14	6	5-0	9	5	5	51	25.5	28
Zellous	2-2	67	9-21	.429	1-6	.167	10-12	.833	0	10	10	6	10-0	4	7	1	29	14.5	19
Christmas	2-2	54	8-15	.533	5-6	.833	2-3	.667	2	6	8	4	2-0	4	4	0	23	11.5	12
Breland	2-0	32	7-12	.583	0-0	.000	0-0	.000	5	4	9	3	2-0	1	2	1	14	7.0	8
January	2-2	63	5-18	.278	1-3	.333	0-0	.000	0	4	4	6	6-0	4	6	1	11	5.5	8
Larkins	2-2	56	3-6	.500	0-0	.000	4-4	1.000	4	5	9	5	6-0	4	4	1	10	5.0	6
Goodlett	2-0	17	4-6	.667	0-0	.000	0-0	.000	1	4	5	0	1-0	0	0	1	8	4.0	8
Clarendon	1-0	15	1-3	.333	0-1	.000	1-1	1.000	0	2	2	0	2-0	1	2	0	3	3.0	3
Phillips	1-0	18	0-4	.000	0-3	.000	2-2	1.000	0	0	0	0	0-0	0	0	1	2	2.0	2
Hassell	1-0	3	0-0	.000	0-0	.000	0-0	.000	0	0	0	0	0-0	0	1	0	0	0.0	0
Thorn	1-0	12	0-2	.000	0-2	.000	0-0	.000	0	1	1	1	1-0	1	0	0	0	0.0	0
FEVER	2	400	55-120	.458	10-28	.357	31-34	.912	17	45	62	31	35-0	28	34	11	151	75.5	80
SHOCK	2	400	45-120	.375	12-35	.343	27-36	.750	23	32	55	23	34-1	18	36	13	129	64.5	69

2013 SEASON SERIES (0-2) TULSA SHOCK VS. INDIANA

PLAYER	G-GS	MIN	FG-A	PCT	3FG-A	PCT	FT-A	PCT	OFF	DEF	TOT	AST	PF-DQ	STL	TO	BLK	PTS	AVG	Н
Cambage	2-1	42	9-13	.692	0-0	.000	5-6	.833	3	8	11	0	3-0	1	7	7	23	11.5	13
Williams	2-0	46	7-17	.412	3-7	.429	6-7	.857	0	2	2	4	2-0	2	3	3	23	11.5	16
Johnson	2-2	56	6-20	.300	0-0	.000	10-14	.714	9	7	16	2	11-1	4	5	0	22	11.0	11
Powell	2-2	43	8-11	.727	3-3	1.000	3-4	.750	4	4	8	2	2-0	1	2	0	22	11.0	21
Jackson-Jone	s 1-0	19	3-4	.750	0-0	.000	1-2	.500	3	1	4	1	1-0	2	1	0	7	7.0	7
Wiggins	2-2	43	3-15	.200	2-8	.250	2-2	1.000	2	1	3	2	4-0	4	2	0	10	5.0	8
Diggins	2-1	49	4-16	.250	1-5	.200	0-0	.000	0	4	4	6	3-0	3	8	1	9	4.5	7
Hodges	2-0	26	3-8	.375	2-5	.400	0-1	.000	0	1	1	1	1-0	0	1	0	8	4.0	5
Lacy	2-1	27	1-10	.100	1-6	.167	0-0	.000	1	2	3	1	3-0	0	1	0	3	1.5	3
Goodrich	2-1	37	1-4	.250	0-1	.000	0-0	.000	1	2	3	4	2-0	1	6	0	2	1.0	2
Paris	1-0	12	0-2	.000	0-0	.000	0-0	.000	0	0	0	0	2-0	0	0	2	0	0.0	0
SHOCK	2	400	45-120	.375	12-35	.343	27-36	.750	23	32	55	23	34-1	18	36	13	129	64.5	69
FEVER	2	400	55-120	.458	10-28	.357	31-34	.912	17	45	62	31	35-0	28	34	11	151	75.5	80

Indiana's 33-point win, 91-58, on Sept. 23, 2012 was the largest margin of victory in series history.

WASHINGTON MYSTICS

601 F Street NW, 3rd floor Washington, D.C., 20004 Tel: (202) 628-3200 Fax: (202) 527-7539 Ticket Information: (877) DC-HOOP1

www.WashingtonMystics.com Facebook: Facebook.com/WashingtonMystics | Twitter: @WashMystics | Instagram: @OfficialWashingtonMystics

SERIES RECORD

TEAM DIRECTORT	SERIES RECORD
OwnerMonumental Sports & Entertainment	Overall Fever 35, Mystics 17
ChairmanTed Leonsis	At IndianaFever 19, Mystics 7
President & Managing Partner Sheila C. Johnson	At Washington Fever 16, Mystics 10
General Manager & Head Coach Mike Thibault	Playoffs Fever 2, Mystics 0
Assistant CoachesMarianne Stanley, Eric Thibault	At IndianaFever 1, Mystics 0
Director of Basketball OperationsMaria Giovannetti	At Washington Fever 1, Mystics 0
Head Athletic TrainerNavin Hettiarachchi	
Director of Corporate & Mystics Communications Ketsia Colimon	REGULAR SEASON SERIES HIGHS
Tel: (202) 527-7535	FEVER TEAM
kcolimon@monumentalsports.com	Most Points
	Fewest Points
QUICK FACTS	Largest Victory 32 at Indiana (83-51), 8/21/11
Conference Eastern	MYSTICS TEAM
ArenaVerizon Center (10,100)	Most Points
ColorsRed, White, Navy and Silver	Fewest Points
Flagship RadioWebcast	Largest Victory
TVComcast SportsNet	FEVER INDIVIDUAL
	Points
TEAM HISTORY	Rebounds 15, Tamika Whitmore at Indiana, 7/31/07
Franchise EvolutionWashington Mystics, 1998 to present	15, Tamika Catchings at Washington, 6/18/05
Franchise Record	15, Tamika Catchings at Indiana, 8/12/03
Franchise Playoff Record 4-14 (.222)	Assists10, Coquese Washington at Washington, 7/24/03
WNBA Titles0	MYSTICS INDIVIDUAL
2013 Record17-17, T-2nd in East	Points 34, Chamique Holdsclaw at Washington, 7/24/03
2013 Playoffs Eastern Conference Semifinals	Rebounds



...... 15, Chamique Holdsclaw at Washington, 7/29/03

TEAM DIRECTORY

.....lost to Atlanta, 2-0

7/2 at Washington 7:00 p.m. (107.5/1070 & NBATV)

2014 SCHEDULE VS. FEVER

All times ET

WASHINGTON MYSTICS

ALL-TIME	SERIES I	RESULT	S (35-17, 2-0)								
Date	Site	W/L	Score	Date	Site	W/L	Score	Date	Site	W/L	Score
7/12/00	WAS	W	81-58	6/3/07	IND	W	70-66	6/16/13	WAS	L	60-64
7/20/00	WAS	L	74-85	6/8/07	WAS	W	74-69	7/19/13	IND	W	77-70
8/3/00	IND	L	71-75	7/1/07	WAS	W	69-62	7/21/13	WAS	W	65-52
				7/31/07	IND	W	66-57	9/10/13	IND	L	67-69
7/20/01	IND	W	73-65								
7/22/01	WAS	L	61-69	5/17/08	IND	W	64-53	PLAYOFFS			
8/1/01	IND	W	70-64	7/8/08	WAS	L	48-50	9/17/09	WAS	W	88-79
				9/2/08	WAS	W	79-68	9/19/09	IND	W	81-74 OT
6/7/02	WAS	L	68-89								
7/6/02	IND	W	50-45	7/21/09	WAS	W	82-70				
8/6/02	WAS	W	64-55	7/28/09	IND	W	85-81				
				8/2/09	WAS	W	87-79				
5/31/03	IND	W	71-60	9/6/09	IND	W	72-61				
7/24/03	WAS	W	80-75								
7/29/03	WAS	W	92-91 OT	5/15/10	IND	L	65-72				
8/12/03	IND	L	80-84	6/29/10	WAS	L	65-68				
				7/24/10	WAS	W	78-73				
5/23/04	IND	L	67-68	7/30/10	IND	L	73-77				
7/1/04	WAS	L	64-69								
9/1/04	WAS	W	75-58	6/21/11	WAS	W	89-80				
9/4/04	IND	W	69-42	7/9/11	IND	W	68-57				
				7/29/11	WAS	W	61-59				
6/18/05	WAS	L	78-88 OT	8/21/11	IND	W	83-51				
7/29/05	IND	W	62-58	9/7/11	IND	W	87-69				
8/7/05	WAS	L	60-61								
8/18/05	IND	W	67-57	6/15/12	WAS	L	66-67				
				8/16/12	IND	W	84-66				
6/7/06	IND	W	83-70	8/28/12	IND	W	83-68				
6/27/06	WAS	W	74-67	9/21/12	WAS	W	66-53				
7/29/06	IND	L	67-74								

2013 SEASON SERIES (2-2) INDIANA FEVER VS. WASHINGTON

PLAYER	G-GS	MIN	FG-A	PCT	3FG-A	PCT	FT-A	PCT	OFF	DEF	TOT	AST	PF-DQ	STL	TO	BLK	PTS	AVG	Н
Catchings	4-4	120	25-56	.446	2-8	.250	8-8	1.000	7	17	24	15	7-0	9	5	4	60	15.0	23
Zellous	4-4	124	20-55	.364	3-15	.200	16-17	.941	4	12	16	10	16-0	1	8	3	59	14.8	17
Christmas	4-4	122	13-30	.433	6-15	.400	4-5	.800	9	11	20	2	15-1	6	4	1	36	9.0	12
January	4-4	110	10-42	.238	5-13	.385	8-10	.800	3	4	7	16	11-0	2	9	0	33	8.3	16
Larkins	4-4	122	9-20	.450	0-0	.000	8-12	.667	12	23	35	6	10-0	5	8	2	26	6.5	12
Clarendon	3-0	53	7-20	.350	1-4	.250	1-1	1.000	1	0	1	2	6-0	4	5	0	16	5.3	7
Phillips	2-0	39	3-13	.231	2-4	.500	2-2	1.000	0	2	2	6	4-0	2	1	0	10	5.0	5
Breland	4-0	52	6-22	.273	0-0	.000	6-6	1.000	6	16	22	2	1-0	2	3	2	18	4.5	6
Hassell	2-0	13	1-4	.250	0-0	.000	3-4	.750	3	0	3	0	1-0	0	0	0	5	2.5	5
Thorn	1-0	20	1-4	.250	0-1	.000	0-0	.000	0	0	0	0	1-0	0	0	1	2	2.0	2
Goodlett	3-0	24	2-5	.400	0-0	.000	0-0	.000	2	3	5	0	1-0	0	1	0	4	1.3	2
FEVER	4	800	97-271	.358	19-60	.317	56-65	.862	47	88	135	59	73-1	31	45	13	269	67.3	77
MYSTICS	4	800	90-229	.393	16-50	.320	59-70	.843	32	111	143	44	76-1	20	71	24	255	63.8	70

2013 SEASON SERIES (2-2) WASHINGTON MYSTICS VS. INDIANA

PLAYER	G-GS	MIN	FG-A	PCT	3FG-A	PCT	FT-A	PCT	OFF	DEF	TOT	AST	PF-DQ	STL	TO	BLK	PTS	AVG	HI
Latta	4-4	128	16-43	.372	9-22	.409	13-14	.929	1	9	10	10	6-0	4	6	0	54	13.5	17
Vaughn	4-2	75	14-29	.483	0-1	.000	5-7	.714	7	12	19	3	12-1	1	10	8	33	8.3	15
Currie	4-4	114	12-33	.364	1-5	.200	7-9	.778	3	20	23	8	12-0	4	8	1	32	8.0	15
Langhorne	4-4	112	11-21	.524	0-0	.000	9-11	.818	8	21	29	4	8-0	0	10	2	31	7.8	16
Ajavon	4-3	80	9-27	.333	1-7	.143	10-12	.833	1	3	4	4	12-0	4	8	1	29	7.3	10
Snow	4-2	74	13-22	.591	0-0	.000	1-1	1.000	6	18	24	0	12-0	0	6	4	27	6.8	10
Hill	4-1	77	6-19	.316	4-12	.333	10-11	.909	2	7	9	7	3-0	0	8	2	26	6.5	12
Ruffin-Pratt	4-0	57	4-13	.308	0-1	.000	3-4	.750	2	7	9	3	6-0	1	4	0	11	2.8	8
McKenith	4-0	33	4-9	.444	1-2	.500	1-1	1.000	0	3	3	1	2-0	3	1	0	10	2.5	8
Meesseman	4-0	46	1-13	.077	0-0	.000	0-0	.000	2	10	12	4	3-0	3	6	6	2	0.5	2
Hollingsworth	1-0	5	0-0	.000	0-0	.000	0-0	.000	0	1	1	0	0-0	0	0	0	0	0.0	0
MYSTICS	4	800	90-229	.393	16-50	.320	59-70	.843	32	111	143	44	76-1	20	71	24	255	63.8	70
FEVER	4	800	97-271	.358	19-60	.317	56-65	.862	47	88	135	59	73-1	31	45	13	269	67.3	77

WOMEN'S NATIONAL BASKETBALL ASSOCIATION

Olympic Tower, 645 Fifth Ave New York, NY 10022 (212) 688-(WNBA) 9622 www.wnba.com

WNBA TEAMS

Eastern Conference
Atlanta Dream
Chicago Sky
Connecticut Sun
Indiana Fever
New York Liberty
Washington Mystics
Western Conference
Los Angeles Sparks
Minnesota Lynx
Phoenix Mercury
San Antonio Stars
Seattle Storm
Vashington Mystics
Ussa Shock

WNBA TIMELINE



April 24, 1996

Women's basketball announces "We Got Next" as the NBA Board of Governors approves the concept of a WNBA.

August 7, 1996

Val Ackerman is named first president of the WNRA

October 23, 1996

Houston Comets forward Sheryl Swoopes becomes the first player signed by the WNBA.

October 30, 1996

WNBA announces eight teams to compete in the inaugural season – Charlotte, Cleveland, Houston, Los Angeles, New York, Phoenix, Sacramento and Utah.

January 22, 1997

The league's first 16 players are allocated to teams, an elite group comprised of Olympians and collegiate stars.

April 19, 1997

WNBA and Spalding introduce the league's official orange-andoatmeal game ball during WNBA Pre-Draft Camp at Disney's Wide World of Sports complex in Orlando.

April 28, 1997

Tina Thompson is the first No. 1 draft pick, selected by the Houston Comets in the inaugural WNBA Draft.

June 21, 1997

The New York Liberty and the Los Angeles Sparks tip-off the first WNBA game at the Great Western Forum in Los Angeles. Sparks guard Penny Toler scores the league's first basket at 19:01. New York wins 67-57.

June 23, 1997

Utah Starzz becomes first team to pass the 100-point mark in a 102-89 victory over the Los Angeles Sparks.

July 2, 1997

New York Liberty center Rebecca Lobo wins her 100th consecutive personal victory when the Liberty defeat the Houston Comets 70-67. Winning streak comprises Lobo's 35-0 senior season at the University of Connecticut, 60-0 as member of U.S. Olympic Team and 5-0 as a member of the Liberty. The streak ends at 102.

August 30, 1997

The Houston Comets become the first WNBA Champions, employing the unstoppable Cynthia Cooper and a suffocating defense for a 65-51 victory over the New York Liberty at The Summit

October 1, 1997

The WNBA announces that franchises in Detroit and Washington will join the fold as expansion teams for the 1998 season.

April 22, 1998

The league announces the addition of expansion teams in Orlando and Minnesota for the 1999 season, bringing the total number of teams to 12.

June 19, 1998

Los Angeles Sparks center Lisa Leslie sets a WNBA record by pulling down 21 rebounds in the Sparks' victory over the New York Liberty.

June 21, 1998

Lisa Leslie notches her seventh-straight double-double, setting a WNBA record.

July 18, 1998

Houston's Cynthia Cooper becomes the first player to reach 1,000 points during Comets' 75-44 rout of the Sacramento Monarchs.

July 29, 1998

Sacramento Monarchs guard Ticha Penicheiro dishes out 16 assists in a 75-67 loss vs. the Cleveland Rockers to set a WNBA record.

August 29, 1998

In Game 2 of the WNBA Finals, the Houston Comets, trailing the Phoenix Mercury 1-0 in the best-of-three series, erases a 12-point deficit in the final 7:24 to force overtime. Houston wins the series and claims its second of four titles

April 29, 1999

The WNBA and WNBPA reaches final accord as the league's first Collective Bargaining Agreement is signed.

June 7, 1999

WNBA announces the addition of four expansion teams for the 2000 season – Indiana, Miami, Portland and Seattle. The WNBA family now includes 16 teams.

June 29, 1999

The Sacramento Monarchs and the Minnesota Lynx combine for a WNBA-record 21 three-pointers (10 by Sacramento, 11 by Minnesota) in the Monarchs' 86-72 victory over the Lynx.

July 14, 1999

Whitney Houston sings the National Anthem in front of an electrified crowd on hand at Madison Square Garden to witness the Inaugural WNBA All-Star Game. The West defeats the East 79-61 and Lisa Leslie is named MVP.

July 27, 1999

Sheryl Swoopes records the WNBA's first triple-double with 15 points, 14 rebounds and 10 assists in an 85-46 win over Detroit at the Compaq Center.

Indiana was awarded its franchise alongside Miami, Portland and Seattle, on June 7, 1999.

September 4, 1999

New York Liberty guard Teresa Weatherspoon nails a shot from beyond the midcourt line with 2.4 seconds remaining to give the Liberty a 68-67 victory over the Houston Comets in Game 2 of the WNBA Finals. The shot sends the series to a decisive Game 3, which the Comets win to claim their third straight WNBA title.

June 7, 2000

Cleveland Rockers forward Eva Nemcova ends her record-streak of 66 consecutive free throws with a miss against Orlando. Nemcova did not miss from the foul line from June 14, 1999 to June 5, 2000.

July 17, 2000

The West defeats the East 73-61 at the 2000 WNBA All-Star Game, hosted by the Phoenix Mercury at America West Arena. Houston's Tina Thompson captures MVP honors.

August 25, 2000

Cleveland Rockers guard Suzie McConnell Serio is named the recipient of the first Kim Perrot Sportsmanship Award presented by American General, named in honor of Houston's Kim Perrot, who died of cancer in 1999.

August 26, 2000

Cynthia Cooper turns in a clutch performance to earn her fourth WNBA Finals MVP as the Houston Comets claim fourth straight title by defeating the New York Liberty. In Game 1 at Madison Square Garden, Cooper converts a crucial three-point play with 25.4 seconds remaining to push the Comets' lead to five. In Game 2, she scores six of her 25 points in overtime and nine of Houston's final 18 points. It marks Cooper's last appearance in the WNBA Finals. She retires as the WNBA's all-time scoring leader.

June 2, 2001

Houston's Van Chancellor becomes first WNBA coach to record 100 victories as the Comets defeat the Detroit Shock 74-73.

June 7, 2001

Utah Starzz center Margo Dydek records the WNBA's second triple-double, setting a league record for blocked shots in the process as her 12 points, 11 rebounds and 10 blocks leads Utah to an 82-79 win over Orlando.

July 3, 2001

Washington and Seattle battle through quadruple overtime – the longest game in WNBA history – before the Mystics edge the Storm 72-69.

July 7, 2001

Minnesota Lynx guard Katie Smith sets the WNBA single-game scoring record with a 46-point performance, including six three-pointers, in a 100-95 overtime loss to Los Angeles.

July 14, 2001

The West wins the 2001 WNBA All-Star Game in Orlando, defeating the East 80-72. Lisa Leslie earns her second All-Star MVP award.

July 30, 2001

Lisa Leslie scores her 2,538th point to become the WNBA's career scoring leader, surpassing Cynthia Cooper.

August 10, 2001

Katie Smith scores 22 points in Minnesota's 65-51 win over Seattle to break the WNBA single-season scoring record of 686 points set by Cynthia Cooper in 1999.

August 11, 2001

Los Angeles becomes the first team to go undefeated at home for an entire season, finishing 16-0 at the STAPLES Center.

August 27, 2001

The Charlotte Sting, after dropping the opener of the Eastern Conference Finals at home, go into Madison Square Garden and take both games against the Liberty to derail New York's hopes of making a third consecutive trip to the WNBA Finals. Charlotte advances to the Finals after a 1-10 season start.

September 1, 2001

The Los Angeles Sparks claim their first WNBA Championship to give the city of Los Angeles a sweep of professional basketball titles in 2001. Lisa Leslie becomes the first WNBA player to capture all three MVP awards in the same season, joining NBA greats Shaquille O'Neal, Michael Jordan and Willis Reed as the only pro hoopsters to accomplish this feat.

Sparks coach Michael Cooper becomes the first person to claim NBA and WNBA titles, having won five championships as a player with the Lakers.

September 1, 2001

The WNBA welcomes its 10 millionth fan prior to Game 2 of the WNBA Finals at the STAPLES Center.

November 13, 2001

The Seattle Storm win the first pick in the 2002 WNBA Draft in the inaugural WNBA Draft Lottery.

June 4, 2002

Katie Smith becomes the WNBA's all-time career leader for threepointers (233), surpassing Cynthia Cooper (232).

June 5. 2002

Teresa Weatherspoon becomes the first WNBA player to record 1,000 assists during the Liberty's 60-59 victory over the Detroit Shock at Madison Square Garden.

June 8, 2002

The Orlando Miracle and the Cleveland Rockers square off for the longest game in WNBA history. The Miracle claims a 103-99 victory in the 2:57 contest that spans three overtime periods.

June 22, 2002

Utah Starzz forward Natalie Williams records the first 20/20 performance in WNBA history when she scores 22 points and grabs 20 rebounds in Utah's 77-61 win over the Sacramento Monarchs at ARCO Arena.

July 15, 2002

The West earns its fourth straight victory in the 2002 WNBA All-Star Game in Washington, D.C., edging the East 81-76. Lisa Leslie takes All-Star MVP honors for the second straight year and third time in her career.

July 22, 2002

Lisa Leslie becomes the first WNBA player to record 3,000 points during the Sparks' 92-84 victory over Orlando at the STAPLES Center. Leslie records 24 points and 21 rebounds (tying the league record she set on 6/19/98) in the victory.

July 30, 2002

Lisa Leslie becomes the first WNBA player to dunk in a game when she throws down a one-handed breakaway layup with 4:44 remaining in the first half in Los Angeles' 82-73 loss to Miami at the STAPLES Center.

August 9, 2002

Margo Dydek becomes the first WNBA player to record 500 career

August 15, 2002

Washington Mystics forward Chamique Holdsclaw becomes the first player to lead the league in both scoring (19.9 ppg) and rebounding (11.6 rpg) in a single season.

August 29, 2002

Los Angeles Sparks rookie guard Nikki Teasley nails the gamewinning shot in the waning seconds of Game 2 of the WNBA Finals to give the Sparks their second consecutive WNBA Championship, defeating the New York Liberty.

Lisa Leslie earns WNBA Finals MVP honors for the second straight year.

October 8, 2002

The NBA Board of Governors votes to restructure the WNBA to allow individual team ownership, to allow teams to be owned by non-NBA owners and to be located in non-NBA markets.

October 21, 2002

The WNBA announces that the Miracle will be relocated from Orlando to a city to be designated by the WNBA.

November 27, 2002

The Miami Heat organization elects not to assume ownership of the Sol.

December 5, 2002

The WNBA announces that the Utah Starzz will relocate to San Antonio for the 2003 season.

December 30, 2002

The Portland Trailblazers organization elects not to assume ownership of the Fire.

January 10, 2003

San Antonio announces "Silver Stars" as its official team name.

January 28, 2003

The Connecticut Sun join the WNBA for 2003, as the Mohegan Tribe of Indians become the first non-NBA owner in league history. The Orlando Miracle become the Connecticut Sun.

April 24, 2003

The WNBA holds the second annual Draft Lottery and a Dispersal Draft to disseminate players from the Miami Sol and Portland Fire. The Cleveland Rockers win the lottery, while the Detroit Shock make Ruth Riley, formerly of the Sol, the first selection in the Dispersal Draft.

April 25, 2003

At 3 a.m., the WNBA and the WNBAPA sign the league's second Collective Bargaining Agreement. The agreement is for four years, with a league option for a fifth, and gives WNBA players the first free agency rights in the history of women's professional team sports.

April 25, 2003

The league holds the 2003 WNBA Draft, and Cleveland takes Mississippi State's LaToya Thomas as the first overall pick.

May 23, 2003

Chamique Holdsclaw breaks the WNBA record for rebounds in a game grabbing 24 in the Washington Mystics season-opening win over the Charlotte Sting. She also added 22 points and become the first WNBA player to record two 20-point, 20-rebound performances in a career.

June 7, 2003

Seattle Storm center Lauren Jackson becomes the youngest player in WNBA history to reach the 1,000 point milestone at age 22.

June 10, 2003

Minnesota's Katie Smith becomes the first WNBA player to record 300 three-point field goals in her career.

July 12, 2003

The West captures its fifth straight WNBA All-Star victory at New York's Madison Square Garden by defeating the East All-Stars 84-75, while Los Angeles's Nikki Teasley earns MVP honors.

August 25, 2003

Nikki Teasley finishes the year averaging 11.5 points, 6.3 assists, and 5.1 rebounds becoming the first player in WNBA history to average more than ten points, five assists, and five rebounds in a season.

September 14, 2003

Seattle's Lauren Jackson becomes the first international player to win the WNBA's Most Valuable Player award.

September 16, 2003

The Detroit Shock win their first WNBA title against the Los Angeles Sparks in front of a sell-out crowd and record attendance of 22.076.

Detroit's Ruth Riley records a career high 27 points in Game Three and earns the series MVP.

September 23, 2003

Rebecca Lobo, one of three original WNBA players, (together with Sheryl Swoopes and Lisa Leslie) signed by the league, retires after a seven-year career.

December 3, 2003

The Phoenix Mercury win the first pick in the WNBA Draft in the 2004 WNBA Draft Lottery.

December 17, 2003

The Board of Governors announces three rules changes. The three-point line moves from 19' 9" to 20' 6¼", and the lane is widened from 12' to the NBA width of 16'. The 30-second shot clock resets to 20 seconds (as opposed to 30 seconds under the previous rule) when a defensive foul or other defensive violation occurs with less than 20 seconds remaining on the shot clock.

The Indiana Fever made its first postseason appearance as part of the 2002 WNBA Playoffs.

January 6, 2004

The WNBA holds a Dispersal Draft to disseminate the players from the Cleveland Rockers. The Phoenix Mercury select forward Penny Taylor with the first overall selection.

April 17, 2004

The league holds the 2004 WNBA Draft, and Phoenix takes the University of Connecticut's Diana Taurasi as the #1 overall pick.

June 17, 2004

Ticha Penicheiro passes Teresa Weatherspoon to take over the number one spot in career assists.

July 29, 2004

Lisa Leslie scores her 4,000th career point and becomes the first WNBA player to reach the milestone.

August 2-31, 2004

The WNBA stops play to give players the opportunity to compete in the 2004 Olympic Games in Athens, Greece.

August 5, 2004

USĂ Basketball defeats the WNBA All-Stars 74-58 as the two teams face-off in the historic game at Radio City Music Hall in New York City. The game was a send off for the US Women's National Team as they prepared to compete in the 2004 Olympic Games in Athens.

September 10, 2004

Lisa Leslie records the WNBA's third triple-double, tying Margo Dydek's record for blocked shots in the process as her 29 points, 15 rebounds and 10 blocked shots leads Los Angeles to an 81-63 victory over the Detroit Shock.

October 12, 2004

The Seattle Storm win their first WNBA title against the Connecticut Sun before a sell-out crowd of 17,072. For the first time in WNBA history, all three games of the WNBA Finals were sell-outs.

Seattle guard Betty Lennox averaged 22.3 points for the three games on her way to earning the series MVP.

December 1, 2004

The Charlotte Sting beat the odds to win the first pick in the 2005 WNBA Draft in the fourth annual WNBA Draft Lottery. Charlotte had only a 9.7 percent chance of capturing the first pick.

February 8, 2005

NBA Commissioner David Stern announces that the WNBA will be expanding to Chicago for the 2006 season. The Chicago Sky becomes the second WNBA team to be owned and run by an entity outside of the NBA. In 2003, the Connecticut Sun became the first independently owned and operated WNBA team.

February 15, 2005

Donna Orender is appointed by David Stern as the second president of the WNBA.

April 16, 2005

The league holds the 2005 WNBA Draft, and Charlotte takes the University of Minnesota center Janel McCarville as the #1 overall pick.

May 24, 2005

Sheila Johnson, co-founder of Black Entertainment Television, becomes the WNBA's first African-American female owner when she joined Ted Leonsis' Lincoln Holdings LLC, which in turn purchased the Washington Mystics from Washington Wizards' owner Abe Pollin.

July 13, 2005

Katie Smith becomes the first woman in U.S. basketball history to score 5,000 points in her professional career (WNBA and ABL).

August 18, 2005

Anne Donovan becomes the first female WNBA coach – and fourth overall in the league – to win 100 games.

September 18, 2005

Sheryl Swoopes becomes the first three-time WNBA Most Valuable Player in league history.

September 20, 2005

The Sacramento Monarchs clinch the 2005 WNBA Championship, bringing the city of Sacramento their first basketball title.

October 24, 2005

The Minnesota Lynx beat the odds to win the first pick in the 2006 WNBA Draft in the fifth annual WNBA Draft Lottery. Minnesota had only a 16.7 percent chance of capturing the first pick.

February 1, 2006

The WNBA announces the 2006 WNBA Draft and Pre-Draft Camp will be held in Boston, site of the NCAA Women's Final Four. The WNBA events will conclude a week-long celebration of women's basketball emanating from Boston.

April 5, 2006

The league holds the 2006 WNBA Draft, and Minnesota takes the Louisiana State University's Seimone Augustus as the #1 overall pick.

June 13, 2006

The WNBA All-Decade Team is selected by fans, a panel of national and WNBA-market media and the league's current players and coaches. The team is comprised of the 10 best and most influential players from its first 10 years of play. Players named were: Sue Bird, Tamika Catchings, Cynthia Cooper, Yolanda Griffith, Lauren Jackson, Lisa Leslie, Katie Smith, Dawn Staley, Sheryl Swoopes and Tina Thompson. Van Chancellor, who led the Houston Comets to consecutive WNBA championships in the league's first four seasons, was named the WNBA's Coach of Decade.

June 23, 2006

In a game against the San Antonio, Los Angeles Sparks center Lisa Leslie scores the 5,000th point in her WNBA career and becomes the first player in WNBA history to reach that milestone.

July 12, 2006

The 2006 WNBA All-Star Game takes place at New York City's Madison Square Garden. Four rookies – Seimone Augustus, Cappie Pondexter, Sophia Young and Candice Dupree – are named All-Stars. The East squad, led by All-Star MVP Katie Douglas of the Connecticut Sun, earns its first victory with a 98-82 decision. Off the court, the inaugural All-Star Salute: Celebrating Inspiration Luncheon is a key highlight of the festivities as former Secretary of State Madeleine Albright is the keynote speaker.

August 10, 2006

Diana Taurasi scores a WNBA single-game record 47 points in a triple-overtime game against Houston. Taurasi would also finish the 2006 season with new WNBA records for most points in a single-season (860) and highest scoring average in a single season (25.3).

August 30, 2006

As part of the League's 10th Anniversary season, the WNBA Greatest Moment presented by AOL.com is unveiled during Game 1 of the 2006 WNBA Finals. Fans, who were able to log on to www.aol.com/wnba, voted Teresa Weatherspoon's half-court, buzzer-beater – a shot that propelled the New York Liberty to victory in Game 2 of the 1999 WNBA Finals and on to a deciding Game 3 against the Houston Comets – as their favorite moment in the WNBA's 10-year history.

September 3, 2006

Lisa Leslie of the Los Angeles Sparks is named MVP for the third time in her career after having also earned the honor in 2001 and 2004. Leslie joined the Houston Comets' Sheryl Swoopes as the only players in WNBA history to capture MVP honors three times.

September 9, 2006

The 2006 WNBA Finals see the Detroit Shock earn their second league championship when they topped the Sacramento Monarchs in the first WNBA Finals match up ever to reach a fifth and deciding game. The historic game featured a sellout crowd of 19,671 at Joe Louis Arena in Detroit, the second highest Finals crowd in WNBA history. Detroit's Deanna Nolan is named Finals MVP.

October 26, 2006

The Phoenix Mercury wins the sixth annual Draft Lottery and earns the top pick in the 2007 WNBA Draft. It marks the first time that the team whose odds of winning the top pick were mathematically the smallest actually came away with the #1 pick.

November 7, 2006

The WNBA announces the creation of the Dawn Staley Community Leadership Award. The award will be presented to the player who best exemplifies the characteristics of a leader in the community and will reflect Staley's contagious leadership, spirit, charitable efforts and love for the game.

December 7, 2006

The WNBA Board of Governors approves the sale of the Los Angeles Sparks to an investment group led by Katherine E. Goodman and Carla J. Christofferson.

December 13, 2006

The Charlotte Bobcats Organization announces that it will no longer operate the Charlotte Sting.

January 8, 2007

The WNBA holds a Dispersal Draft to disseminate the players from the Charlotte Sting. The Chicago Sky select guard Monique Currie with the first overall selection.

January 30, 2007

Rule changes are announced for the 2007 season and include the following: the backcourt rule requires offensive teams to bring the ball across the mid-court line within eight seconds rather than 10 seconds; the timeout rule requires that officials grant requests for a timeout (full or 20-second) by a player in the game or the head coach; and the teams will now be able to designate 11 active players and up to two inactive players on playoff rosters, with the ability to activate any inactive players on a game-by-game basis.

January 31, 2007

The WNBA Board of Governors approves the sale of the Houston Comets to Hilton Koch/Hilton Acquisitions, LLC.

February 16, 2007

Electronic Arts announces that six WNBA players are featured in a new videogame NBA STREET Homecourt. Sue Bird, Tamika Catchings, Lauren Jackson, Lisa Leslie, Sheryl Swoopes and Diana Taurasi are the first female professional athletes to ever be featured and go head-to-head with their male counterparts in a videogame.

March 31, 2007

Former University of Texas Head Coach Jody Conradt becomes the inaugural recipient of the WNBA Inspiring Coach Award.

April 4, 2007

The 2007 WNBA Draft presented by adidas takes place in Cleveland, marking the second straight year that the draft was held immediately following the NCAA Women's Division I Championship Game and conducted in the same city as the Final Four. The Phoenix Mercury make Lindsey Harding the top overall pick before trading her to the Minnesota Lynx in exchange for Tangela Smith. The fast-paced draft earned a place in league history when Jessica Davenport, the second overall pick, was subsequently traded from San Antonio to New York in exchange for all-star guard Becky Hammon and a future selection. It marked the first time in WNBA history that the top two picks were traded on Draft Day.

July 15, 2007

The 2007 WNBA All-Star Game, the league's eighth such contest, is played in front of a sellout audience on July 15 at the Verizon Center in Washington, D.C. A crowd of 19,487 fans witnessed the East defeat the West, 103-99, as Cheryl Ford of the Detroit Shock clinched the MVP honors. A key highlight of the All-Star festivities in 2007 was the second annual All-Star Salute: Inspiring Women Luncheon, featuring keynote speaker and Secretary of State Dr. Condoleezza Rice.

July 15, 2007

Signaling a major milestone in its second decade, the WNBA reaches an eight-year agreement with ESPN to have ABC, ESPN and ESPN2 televise games through the 2016 season. The agreement was announced in conjunction with the 2007 WNBA All-Star Game by Donna Orender, WNBA President, and John Skipper, ESPN Executive Vice President, Content. The agreement extends the WNBA's relationship with ESPN, which began with the leaque's inaugural season in 1997, to 20 seasons.

July 24, 2007

Seattle's Lauren Jackson scores 47 points in a 97-96 overtime loss to the Washington Mystics, tying Diana Taurasi for the WNBA record for most points in a single game.

July 27, 2007

Lauren Jackson scores her 4,000th career point during a 89-75 win over the Indiana Fever, becoming the youngest and fastest player in league history to reach the milestone. Jackson reaches the milestone in 209 games.

September 5, 2007

Lauren Jackson is named MVP of the league for the second time after having also earned the honor in 2003. Jackson led the WNBA in scoring, rebounding and double-doubles and was also named the WNBA's Player of the Week on five occasions. Jackson joined Lisa Leslie, Sheryl Swoopes and Cynthia Cooper as the only players in WNBA history to capture multiple MVP honors.

September 16, 2007

The 2007 WNBA Finals see the Phoenix Mercury win their first-ever championship behind the play of Diana Taurasi, Penny Taylor and Cappie Pondexter, who was named Finals MVP. It marked the first time that a the WNBA Championship has been won on the road, and Mercury head coach Paul Westhead became the first head coach to win both a WNBA title and an NBA title (1980, Los Angeles Lakers). Total attendance for the 2007 WNBA Finals between the Phoenix Mercury and the Detroit Shock was 74,178, establishing a new all-time WNBA Finals record. In addition, Game 5's crowd of 22,076 at The Palace of Auburn Hills tied the all-time, single-game attendance record for the WNBA Finals.

October 17, 2007

WNBA President Donna Orender announces that the City of Atlanta was awarded a WNBA expansion team for the 2008 season. The new team will be owned and operated by Atlanta businessman J. Ronald Terwilliger.

October 23, 2007

The Los Angeles Sparks win the seventh annual Draft Lottery and earned the top pick in the 2008 WNBA Draft. The Sparks won the lottery for the first time in franchise history, after tying the Minnesota Lynx for fewest wins in 2007.

January 23, 2008

The Atlanta expansion franchise unveils their team name, logo and colors. The Atlanta Dream's color scheme will consist of sky blue and red.

January 28, 2008

The WNBA and the WNBAPA sign the league's third collective bargaining agreement covering six seasons, commencing with the 2008 season and continuing through 2013.

January 29, 2008

Rule changes are announced for the 2008 season and include the following: the inbounding rule will permit a player to pass the ball anywhere (frontcourt or backcourt) on the court during the final minute of the fourth period and the final minute of any overtime period; players not occupying lane spaces shall now remain behind the three-point line (above the free-throw line extended) during free-throws; and instant-replay rules will now require automatic video reviews by the officiating crew in the case of flagrant fouls that result in ejections and other player altercations.

February 6, 2008

The WNBA holds an Expansion Draft to build the inaugural roster of the Atlanta Dream. The Dream selected one player from each team, including Betty Lennox, Katie Feenstra, Erika DeSouza and Kristin Haynie. The Dream also orchestrated trades for Iziane Castro Marques and Ivory Latla.

February 28, 2008

Force 10 Hoops, L.L.C., the entity owned by Seattle businesswomen and civic leaders Anne Levinson, Ginny Gilder, Lisa Brummel and Dawn Trudeau, purchases the Seattle Storm. Seven WNBA teams now fall under the independent ownership model: the Atlanta Dream, Chicago Sky, Connecticut Sun, Houston Comets, Los Angeles Sparks, Seattle Storm and Washington Mystics.

April 4, 2008

North Carolina State Head Coach Kay Yow is honored with the WNBA's Inspiring Coach Award during the Women's Final Four activities in Tampa, Florida.

April 9, 2008

The 2008 WNBA Draft presented by adidas takes place in Tampa, marking the third year that the draft was held immediately following the NCAA Women's Division I Championship Game and conducted in the same city as the Final Four. Candace Parker, Sylvia Fowles and Candice Wiggins were selected as the top three overall picks.

May 17, 2008

Candace Parker of the Los Angeles Sparks nearly posts a triple-double in her pro debut on vs. Phoenix. She had 34 points, 12 rebounds and 8 assists. Her 34 points broke the record for a rookie in a debut game.

May 29, 2008

On May 29 in a double-overtime loss at Indiana, Candace Parker becomes the first player in WNBA history to record a 5x5, which is total of five or more in five different categories. Parker had 16 points, 16 rebounds, six blocks, five assists and five steals.

June 6, 2008

Tina Thompson of the Houston Comets becomes just the second player in WNBA history to reach the 5,000 point milestone, joining Lisa Leslie.

June 22 & 24, 2008

Candace Parker dunks in back-to-back games, joining Lisa Leslie as the only players to have dunked in a WNBA game.

June 24, 2008

Tamika Catchings became the first recipient of the Dawn Staley Leadership Award, recognizing the player who best exemplifies the characteristics of a leader in the community and reflects Staley's leadership, spirit, charitable efforts and love for the game.

June 28, 2008

Lisa Leslie of the Los Angeles Sparks becomes the first WNBA player to record 3,000 career rebounds.

July 30, 2008

Robin Roberts, co-anchor of ABC News' Good Morning America, is honored as the recipient of the 2008 WNBA Inspiration Award. Roberts is the keynote speaker at the WNBA Inspiring Women Luncheon in San Francisco, an event that also honored the U.S. Olympic Women's Basketball Team and served as a final send-off to the Beijing for the Olympic Games.

July 28-Aug. 27, 2008

The WNBA stops play to give players the opportunity to compete in the 2008 Olympic Games in Beijing, China. The U.S. Olympic Women's Basketball Team defeated Australia in the gold medal game, while Russia defeated China for the bronze. The United States has now won four consecutive Olympic gold medals.

September 5, 2008

Ticha Penicheiro of the Sacramento Monarchs becomes the first player in WNBA history to record 2,000 career assists.

October 3, 2008

Los Angeles Sparks forward Candace Parker is named the Hanns-G 'Go Beyond' Rookie of the Year as well as the WNBA Most Valuable Player presented by T-Mobile. It marks the first time a rookie won both awards in the same year. The top overall pick in the 2008 WNBA Draft, Parker capped a season in which she also earned All-WNBA First Team honors, two Hanns-G 'Go Beyond' Rookie of the Month Awards (May and July), one Player of the Week Award (Aug. 31) and the Peak Performer Rebounding Award.

October 5, 2008

The 2008 WNBA Finals see the Detroit Shock sweep the San Antonio Silver Stars in three games. The Shock earned their third championship in six years. Detroit's Katie Smith was named Finals MVP.

December 2, 2008

The League announces that the Houston Comets, an original member of the WNBA, would suspend operations.

December 9, 2008

The WNBA holds a Dispersal Draft of the Houston Comets players. Teams drafted in inverse order of their regular-season finish in 2008. The Atlanta Dream selected Sancho Lyttle with the first pick, the Washington Mystics chose Matee Ajavon with the second selection and the Chicago Sky took Mistie Williams with the third pick.

December 9, 2008

The Atlanta Dream win the eighth annual WNBA Draft Lottery and earned the top pick in the 2009 WNBA Draft. The winning team had 420 chances out of 1,000 to receive the first overall selection. The lottery went exactly according to odds for the first time in WNBA history.

February 5, 2009

The WNBA Board of Governors votes to allow the expanded use of instant replay by game officials. The two modifications will allow referees to use instant replay 1.) to determine at any point during a game whether a field goal was correctly scored as a two- or three-point field goal, and, for the purposes of awarding the correct number of free throws, whether a shooter was fouled while taking a two- or three-point attempt and 2.) when the game clock malfunctions during a play concluding with no time remaining on the clock (0:00) at the end of any quarter or overtime period.

April 7, 2009

University of Tennessee head coach Pat Summit is named the recipient of the WNBA's Inspiring Coach Award.

April 9, 2009

The 2009 WNBA Draft presented by adidas takes place at the NBA Entertainment studios in Secaucus, NJ. Angel McCoughtry, Marissa Coleman and Kristi Toliver were selected as the top three overall picks.

May 13, 2009

WNBA LiveAccess, a new feature on WNBA.com that provides fans with free access to more than 200 live game Webcasts, is aunched and allows fans around the world to access live game Webcasts on individual team Web sites.

June 1, 2009

The Phoenix Mercury announces a groundbreaking marquee partnership with LifeLock to launch the first-ever branded jersey in WNBA or NBA history. The LifeLock name will appear on the front of Phoenix Mercury player jerseys and on warm-up suits through the 2011 season.

June 5, 2009

The Los Angeles Sparks reach an agreement with the Farmer's Insurance Group of Companies to become the second team to secure a marquee partnership and wear branded jerseys. The Farmer's Insurance Group of Companies name and logo will appear on player jerseys.

June 14, 2009

Tamika Raymond is named the recipient of the 2009 Dawn Staley Community Leadership Award.

July 17, 2009

Sue Bird of the Seattle Storm reaches the 3,000-point plateau, becoming just the third player in league history to score 3,000 points and hand out 1,000 career assists. (Shannon Johnson and Vickie Johnson)

July 29, 2009

Cokie Roberts, political commentator for ABC News, senior news analyst for NPR News, and bestselling author, is honored as the recipient of the 2009 WNBA Inspiration Award. Roberts served as the keynote speaker at the WNBA Inspiring Women Luncheon in Chicago.

August 10, 2009

Lisa Leslie of the Los Angeles Sparks becomes the first player in WNBA history to record 6,000 career points.

August 15, 2009

Lauren Jackson of the Seattle Storm scores her 5,000th point against the Atlanta Dream, becoming the youngest and fastest player in league history to reach the milestone. Jackson joins Lisa Leslie, Tina Thompson and Katie Smith as the WNBA's 5,000 point scorers.

September 5, 2009

Diana Taurasi of the Phoenix Mercury scores her 4,000th point, eclipsing Lauren Jackson as the youngest and fastest player in league history to reach the milestone. Taurasi accomplishes the feat in 197 games.

September 26, 2009

Lisa Leslie tallies 22 points and 9 rebounds in the final game of her WNBA career as the Los Angeles Sparks are defeated by the Phoenix Mercury in the Western Conference Finals. Leslie had previously announced that 2009 would be her final season, and retires as the all-time WNBA leader in points (6,263) and rebounds (3,307).

September 29, 2009

The Mercury's Diana Taurasi wins the WNBA Most Valuable Player Award presented by Kia Motors, marking the first MVP honor of her professional career. Taurasi tallied 20.4 points per game and recorded 20+ points in 20 games in 2009.

October 9, 2009

The Phoenix Mercury defeats the Indiana Fever to clinch the WNBA Championship for the second time in three years. Finals MVP Diana Taurasi, Cappie Pondexter and Penny Taylor led the Mercury and held off a late rally by the tenacious Fever for a 94-86 victory in the deciding Game 5. The 2009 WNBA Finals also featured three sellouts plus the highest total attendance figure (82,018) in WNBA Finals history. Overall, average attendance for the 2009 WNBA Playoffs increased 18.5% over 2008 (9,979 vs. 8,420).

October 20, 2009

The Detroit Shock relocates to Tulsa, Oklahoma under the ownership of Bill Cameron, David Box and Tulsa Pro Hoops, LLC. Nolan Richardson is named the team's general manager and head coach.

October 29, 2009

Kathy Betty becomes managing partner of the Atlanta Dream after the investment group Dream Too, LLC purchases the team from Terwilliger.

November 5, 2009

The Minnesota Lynx win the ninth annual WNBA Draft Lottery and earned the top pick in the 2010 WNBA Draft. Minnesota had 428 chances out of 1,000 to receive the first overall selection by virtue of owning New York's combinations (261) in addition to its own (167).

November 20, 2009

The Maloof Family announces that they will no longer operate the Sacramento Monarchs.

December 4, 2009

The WNBA Competition Committee and Board of Governors approves the expanded use of instant replay by game officials in the following situations: 1.) To determine at any point during the game whether a 24-second shot clock violation occurred prior to the release of a successful field goal attempt or prior to a foul being committed and 2.) To determine during the last minute of regulation play and the last minute of any overtime period which player last touched the ball prior to it going out-of-bounds or whether the ball was last touched simultaneously by two opponents.

December 14, 2009

The WNBA holds a Dispersal Draft of the Sacramento Monarchs players. The New York Liberty selected Nicole Powell with the first pick while the Minnesota Lynx chose Rebekkah Brunson second and the Connecticut Sun took DeMya Walker third. The Chicago Sky selected Courtney Paris and the San Antonio Silver Stars took Laura Harper to round out the top five picks. Teams drafted in inverse order of their regular-season finish in 2009.

January 23, 2010

The Tulsa franchise, with new ownership that brought the team from its former home in Detroit, announces it will keep the name "Shock," and unveils a new logo and color scheme featuring black, red and gold.

April 8, 2010

The 2010 WNBA Draft presented by adidas takes place at the NBA Entertainment studios in Secaucus, NJ. Tina Charles, Monica Wright, Kelsey Griffin, Epiphanny Prince and Jayne Appel, respectively, were the top five selections.

May 15, 2010

The newly relocated Shock – complete with new ownership, a new head coach in Nolan Richardson, new colors and a new logo – tipoff their first game in Tulsa, Oklahoma.

August 8, 2010

Tina Thompson surpasses Lisa Leslie's WNBA career scoring mark of 6,263, making her the highest scoring player in league history.

August 13, 2010

Phoenix's Tangela Smith plays in her 411th career game, breaking Vickie Johnson's previous record for most career games played.

August 15, 2010

In a game against Indiana, rookie Tina Charles of the Connecticut Sun sets WNBA single-season records for most double-doubles and total rebounds in a single season.

September 7, 2010

Atlanta's Angel McCoughtry scores a WNBA Playoffs record 42 points in Game Two of the Eastern Conference Finals, a 105-93 victory over the New York Liberty. In that same game, New York's Cappie Pondexter tallies 36 points. Their combined total of 78 points set a WNBA record for most total points by two players in the same post-season game.

September 16, 2010

The Seattle Storm won the 2010 WNBA championship by defeating the Atlanta Dream 87-84 in Game 3 of the WNBA Finals in Atlanta's Philips Arena. The Storm swept the Dream 3-0 in the best-of-five series and Seattle center Lauren Jackson, the league's regular season MVP, was named MVP of The Finals. It is the Storm's second championship and first since 2004.

December 3, 2010

Donna Orender steps down as WNBA President to launch her own marketing, media and strategy company.

February 28, 2011

As part of WNBA Live - Manchester 2011 - a new, multiyear partnership between the Manchester (Eng.) City Council and the NBA, WNBA and USA Basketball - it is announced that the Atlanta Dream will participate in the first WNBA game played in Europe. The game is set for May 29, 2011 vs. Standard Life Team GB (Great Britain's national team) at Manchester Evening News The partnership will promote women in sport and encourage participation in team sports.

March 3, 2011

At a press conference at the AT&T Center in San Antonio, the WNBA announces that the Silver Stars will host the 2011 All-Star Game for the first time in franchise history. The contest, set for Saturday, July 23, is to be the second WNBA All-Star Game played in a Western Conference venue and the first since the 2000 game was held in Phoenix.

March 8, 2011

In honor of Women's History Month and International Women's Day, the WNBA officially announced plans to celebrate its 15th season. Among those would be the selection of the Top 15 Players and the Top 15 Moments in league history. Key among other planned celebrations would be a nationally televised game (ESPN2) in which the New York Liberty would visit the Los Angeles Sparks on June 21, fifteen years to the date of the league's inaugural game in 1997 featuring those same two teams.

April 7, 2011

The Washington Mystics sign a marquee partnership with Inova Health System, becoming the fifth WNBA team to have such a partnership. Players will wear Inova Hospital System's name and logo on the front of their home and away jerseys during the 2011 WNBA season.

April 7, 2011

The WNBA and partner adidas unveiled new uniforms for all 12 teams featuring Revolution 30 technology and women's basketball specific TECHFIT base layers.

April 11, 2011

The WNBA becomes the first professional sports league to conduct its annual Draft at ESPN headquarters in Bristol, Conn. The Minnesota Lynx made Maya Moore the top overall selection of the 2011 WNBA Draft presented by adidas. Australian native Elizabeth Cambage, selected second by the Tulsa Shock, and Courtney Vandersloot, tapped third by the Chicago Sky, rounded out the top three picks.

April 21, 2011

Laurel J. Richie, a veteran of more than three decades in consumer marketing, corporate branding, public relations and corporate management, is appointed President of the WNBA, NBA Commissioner David Stern announced. Laurel leaves her post as Senior Vice President and Chief Marketing Officer for Girl Scouts of the USA to join the WNBA.

June 21, 2011

The Los Angeles Sparks host the New York Liberty at STAPLES Center in the WNBA's 15th Anniversary Game, played 15 years to the day of the league's inaugural matchup between the same two teams in LA. The Sparks win, 96-91.

July 9, 2011

Tamika Catchings passes Ticha Penicheiro to become the WNBA's career steals leader with six thefts in a win over the Washington Mystics. Catchings tied a league record with five steals in the fourth quarter.

July 23, 2011

In honor of the WNBA's 15th season, the league unveiled its "Top 15 Players of All Time" during a halftime ceremony live on ABC at the 2011 WNBA All-Star Game presented by adidas. The players named were: Sue Bird, Tamika Catchings, Cynthia Cooper, Yolanda Griffith, Becky Hammon, Lauren Jackson, Lisa Leslie, Ticha Penicheiro, Cappie Pondexter, Katie Smith, Dawn Stalev, Sheryl Swoopes, Diana Taurasi, Tina Thompson, and Teresa Weatherspoon.

August 22, 2011

The WNBA and Boost Mobile, an industry leader in no-contract wireless service, announced a landmark multiyear marketing partnership that made Boost Mobile the first league-wide marquee partner of the WNBA. As part of the deal, the Boost Mobile brand logo was subsequently featured on the front of the game jerseys of 10 of the WNBA's 12 teams. It marked the first time the WNBA had a league partner with jersey branding for multiple teams throughout the season other than adidas, the league's official outfitter

October 2, 2011

Despite falling to the host Minnesota Lynx in Game 1 of the WNBA Finals, Atlanta Dream forward Angel McCoughtry set Finals records for points in a quarter (19 in the third), points in a half (27 in the second), and consecutive points (14 from late in the first half into the third quarter).

October 5, 2011

The Atlanta Dream's Angel McCoughtry surpasses the WNBA Finals record (set by her in 2010) for most points in a single game with 38 in a loss to the host Minnesota Lynx.

October 7, 2011

In a celebration of its 15th season, the WNBA and partner Boost Mobile unveiled the Top 15 Moments in league history as voted by fans. The top moment was Teresa Weatherspoon's half-court shot at the buzzer to win Game 2 of the 1999 WNBA Finals for the New York Liberty and send that series to a decisive third game. Ranking second was the WNBA's first game (NY Liberty at LA Sparks, June 21, 1997).

October 7, 2011

The Minnesota Lynx captured their first WNBA title with a 73-67 win over the Atlanta Dream. Lynx guard/forward Seimone Augustus was named Finals MVP after leading the Lynx to a sweep in the best-of-five series. Augustus posted 22 points and seven assists in Game 1 and had a franchise-playoff record 36 points in Game 2, including 15 in the fourth quarter.

April 16, 2012

The 2012 WNBA Draft presented by Boost Mobile takes place at ESPN headquarters in Bristol, CT, marking the second straight year that the draft was held on the campus of the league's broadcast partner. Stanford's Nnemkadi Ogwumike (Sparks), Tennessee's Shekinna Stricklen (Storm), Notre Dame's Devereaux Peters (Lynx), Tennessee's Glory Johnson (Shock), and Miami's Shenise Johnson (Silver Stars) are the top five picks.

Indiana was the East's No. 1 seed in the WNBA Playoffs in 2011, for the second time in franchise history.

June 3, 2012

Angel McCoughtry of the Atlanta Dream sets the WNBA's singlegame mark for most successful free throws without a miss, going 17-for-17 vs. Chicago.

June 15, 2012

With a win over Phoenix on June 15, the defending champion Minnesota Lynx set a WNBA record for the best start to a season, going 10-0 out of the gate before being upended by Seattle.

June 16, 2012

Already the WNBA's career steals leader, Tamika Catchings also took over the top spot in league history for career free throws made when she hit six of eight from the charity stripe against Chicago.

June 17, 2012

Connecticut's Tina Charles, with 23 points and 22 rebounds at Atlanta, became the first player in WNBA history to log three 20-20 games in a career.

July 14-August 15, 2012

The WNBA temporarily stops play to give players the opportunity to compete in the 2012 Olympic Games in London. The U.S. Olympic Women's Basketball Team – comprised of 12 WNBA players – defeated France in the gold medal game. The win gave the United States women their fifth consecutive Olympic gold medal and, dating back to the bronze medal game in 1992, stretched the team's winning streak to 41 games.

September 18, 2012

Already the WNBA's all-time leading scorer, Tina Thompson (Seattle) became the first player in the history of the league to surpass 7,000 career points with her jump shot at the 9:03 mark of the second quarter of the Storm's victory over visiting Chicago at KeyArena. The milestone capped a season in which Thompson also became the first WNBA player to top 15,000 minutes played and 2,450 field goals made.

September 22, 2012

Temeka Johnson of the Tulsa Shock finished the regular season with the league's best single-season mark in history for three-point FG percentage (.531, 34 of 64). On the same day, Tiche Penicheiro of the Chicago Sky plays the final game of her career and, with two assists, increases her WNBA career record to 2.599.

September 26, 2012

The WNBA Draft Lottery (to determine the order of selection of the 2013 WNBA Draft) was held for the first time at ESPN's studios in Bristol, Conn., live during the 6 p.m. ET edition of SportsCenter. The Phoenix Mercury ultimately won the top pick, followed in succession by the Chicago Sky, Tulsa Shock, and Washington Mystics.

October 21, 2012

Indiana defeated the defending champion Minnesota Lynx 3-games-to-1, giving the Fever its first WNBA championship in franchise history. Following Game 4, an 87-78 home win at Indianapolis' Bankers Life Fieldhouse, Indiana forward Tamika Catchings was named MVP of the WNBA Finals presented by Boost Mobile. Catchings, a three-time Olympic gold medalist and the league's 2011 MVP, averaged 22.3 points, 6 rebounds, and 2 steals during the Finals.

December 13, 2012

Following the league's Board of Governor's Meeting, the WNBA announces it will implement new rules regarding flopping and defensive three-seconds, while also extending the three-point line from 20 feet, 6 1/4 inches to 22 feet, 1 3/4 inches, consistent with the distance inherent in all FIBA competitions. The rules will go into effect beginning with the 2013 season.

March 28, 2013

The WNBA and ESPN announce an extension of their partnership for another six years, paving the way for WNBA games to be televised on ABC, ESPN, and ESPN2 through 2022. The announcement, made by John Skipper, President of ESPN, Inc. and Co-Chairman of the Disney Media Networks, and Laurel J. Richie, WNBA President, extends the WNBA's television relationship with ESPN to 26 years. With the deal, up to 30 live games will be televised on ABC, ESPN or ESPN2 each season, including exclusive telecasts of the WNBA Finals presented by Boost Mobile.

March 28, 2013

On the same day as the WNBA and ESPN announce an extension of their partnership, the league also introduced a new brand identity. The refreshed identity reflects how far the level of play has come in 16 years as stronger, more agile players have made the game more competitive. The cornerstone of the new WNBA visual identity is a more modern "Logowoman" -- the player silhouette within the logo -- that better embodies the athleticism and diversity of current WNBA players while leveraging the distinctive orange-and-oatmeal color scheme of the league's iconic game ball.

April 15, 2013

For the first time in the WNBA's 17 seasons, the league's Draft was televised live in primetime. The 2013 WNBA Draft presented by State Farm took place for the third straight year at ESPN headquarters in Bristol, Conn., this time airing live at 8 p.m. ET on ESPN2. One of the most anticipated draft classes in league history was led by the "3 to See" -- Brittney Griner of Baylor, Elena Delle Donne of Delaware, and Notre Dame's Skylar Diggins. The Phoenix Mercury selected Griner with the No. 1 overall pick; the Chicago Sky then took Delle Donne with the No. 2 selection, and the Tulsa Shock claimed Diggins third.

May 27, 2013

Britiney Griner, the No. 1 overall pick in the 2013 Draft, registered two dunks in her very first game, becoming the first WNBA player ever to dunk multiple times in the same game.

June 8, 2013

The WNBA became the first U.S. professional basketball league to implement "Ref Cam" as part of a game telecast. A wireless, HD, mini point of view camera positioned at eye-level on game official Lamont Simpson, "Ref Cam" allowed viewers to virtually be on the court during the live ABC broadcast when Indiana hosted Phoenix.

July 6, 2013

Mike Thibault moved ahead of Van Chancellor to become the head coach with the most regular-season victories in WNBA history. Thibault reached the milestone with the Washington Mystics' 62-59 win over the Seattle Storm. The win was Thibault's 212th regular-season victory as a WNBA head coach.

July 27, 2013

The Los Angeles Sparks' Candace Parker was crowned MVP of the 2013 Boost Mobile WNBA All-Star Game after setting an All-Star Game record with 23 points, topping the mark of 22 set by Swin Cash in 2009. Parker shot 10-for-13 from the field and chipped in 11 rebounds. Leading into the All-Star Game, the Chicago Sky's Elena Delle Donne became the first rookie ever to lead all vote-getters for the event.

September 8, 2013

Second-year guard Riguna Williams sets a WNBA single-game scoring record with 51 points in the Tulsa Shock's win at San Antonio. The 51-point effort surpassed the previous mark of 47 set by Phoenix's Diana Taurasi in 2006 and Seattle's Lauren Jackson in 2007.

September 15, 2013

Guard Katie Smith, a veteran of 15 WNBA seasons and a seventime WNBA All-Star, finished her illustrious career ranked No. 1 in league history in 3-point shots made (906); second in total points (6,452, trailing only Tina Thompson) and minutes played (15,725); fourth in free throws made (1,440); and fifth in field goals made (2.053).

September 22, 2013

Forward Tina Thompson, the only player to play in each of the WNBA's first 17 seasons, played her final game as Seattle was eliminated from the playoffs by Minnesota in the Western Conference Semifinals. The nine-time WNBA All-Star selection ended her career ranked as the league's all-time leader in points (7,488), field goals made (2,630), and minutes played (16,088); second in free throws made (1,480) and total rebounds (3,070); and fourth in three-point field goals made (748).

October 10, 2013

After advancing to the WNBA Finals for the third consecutive season, the Western Conference champion Minnesota Lynx toppled the Atlanta Dream 3-games-to-0, giving Minnesota its second WNBA title in franchise history and its second crown in a three-year span. Following an 86-77 Game 3 victory at Gwinnett Arena in suburban Atlanta, Lynx forward Maya Moore, the runnerup for the regular-season MVP award, was named the MVP of the Finals. The Georgia native averaged 20 points, 6 rebounds, and over 2 assists during the Finals series.

December 10, 2013

The 13th annual WNBA Draft Lottery (to determine the order of selection of the 2014 WNBA Draft presented by State Farm) was conducted in a televised event live on ESPN during SportsCenter for the second straight year. The Connecticut Sun, which had 442 chances out of 1,000 to receive the first overall selection, the most of any of the four teams in the lottery mix, ultimately won the top pick, followed in succession by the Tulsa Shock, San Antonio Silver Stars, and New York Liberty.

January 14, 2014

The WNBA's San Antonio franchise officially changed its nickname from Silver Stars to Stars.

February 5, 2014

The WNBA and NBA Board of Governors unanimously approved the purchase of the Los Angeles Sparks by an investment group led by Earvin "Magic" Johnson and controlling owner of the Los Angeles Dodgers, Mark R. Walter. The investment group includes Dodger co-owners Todd L. Boehly, Robert L. Patton and Stan Kasten.

March 7, 2014

The Women's National Basketball Association (WNBA) and the Women's National Basketball Players Association (WNBPA) entered into a new eight-year collective bargaining agreement, commencing with the 2014 season and continuing through 2021. The new collective bargaining agreement includes an additional 12th roster spot, salary cap increases and reduced revenue sharing thresholds, making it more likely that the players will share in league revenue growth. In addition, a new "Time Off Bonus" " (up to \$50,000 per team) can be earned by a player who limits the amount of time she will play professional basketball (and/or play for a national team) during the off-season.

FINAL STANDINGS

EAST Chicago Atlanta Washington Indiana New York Connecticut	W 24 17 17 16 11 10	L 10 17 17 18 23 24	PCT .706 .500 .500 .471 .324 .294	GB - 7 7 8 13 14	HOME 14-3 13-4 10-7 9-8 6-11 8-9	ROAD 10-7 4-13 7-10 7-10 5-12 2-15	LAST-10 8-2 3-7 6-4 5-5 1-9 3-7	STREAK Lost 1 Lost 4 Won 3 Lost 1 Lost 7 Won 1
WEST Minnesota Los Angeles Phoenix Seattle San Antonio Tulsa	W 26 24 19 17 12	L 8 10 15 17 22 23	PCT .765 .706 .559 .500 .353 .324	GB - 2 7 9 14 15	HOME 15-2 15-2 10-7 9-8 8-9 7-10	ROAD 11-6 9-8 9-8 8-9 4-13 4-13	R-2 7-3 6-4 6-4 3-7 4-6	Won 1 Won 3 Lost 1 Won 2 Won 1 Lost 2

AWARD WINNERS

All-WNBA First Team (selected by position)

Forward Maya Moore Minnesota Lynx
Forward Candace Parker Los Angeles Sparks
Center Sylvia Fowles Chicago Sky
Guard Diana Taurasi Phoenix Mercury
Guard Lindsay Whalen Minnesota Lynx

All-WNBA Second Team (selected by position)

Forward Tamika Calchings Indiana Fever
Forward Elena Delle Donne Chicago Sky
Center Tina Charles Connecticut Sun
Guard Angel McCoughtry Atlanta Dream
Guard Selmone Augustus Minnesota Lynx

WNBA Most Valuable Player: Candace Parker (Los Angeles Sparks)

Kim Perrot Sportsmanship Award: Tamika Catchings (Indiana Fever) and Swin Cash (Chicago Sky)

WNBA Coach of the Year: Mike Thibault (Washington Mystics)
WNBA Defensive Player of the Year: Sylvia Fowles (Chicago Sky)
WNBA Rookie of the Year: Elena Delle Donne (Chicago Sky)
WNBA Most Improved: Shavonte Zellous (Indiana Fever)
WNBA Sixth Woman of the Year: Riquna Williams (Tulsa Shock)

Peak Performers:

Scoring: Angel McCoughtry (Atlanta Dream) Rebounding: Sylvia Fowles (Chicago Sky) Assists: Danielle Robinson (San Antonio Silver Stars)

All-Defensive First Team (selected by position)

iii-Delelisive Filst Tealii (:	sciected by position)	
Forward	Tamika Catchings	Indiana Fever
Forward	Angel McCoughtry	Atlanta Dream
Center	Sylvia Fowles	Chicago Sky
Guard	Armintie Herrington	Atlanta Dream
Guard	Tanisha Wright	Seattle Storm
All-Defensive Second Tear	n (selected by position)	
Forward	Rebekkah Brunson	Minnesota Lynx
Forward	Glory Johnson	Tulsa Shock
Center	Erika de Souza	Atlanta Dream
Guard	Briann January	Indiana Fever
Guard	Jia Perkins	San Antonio Silver Stars
Guard	Danielle Robinson	San Antonio Silver Stars
All-Rookie Team		
Forward/Guard	Elena Delle Donne	Chicago Sky
Center	Brittney Griner	Phoenix Sun
Guard	Alex Bentley	Atlanta Dream
Center	Kelsey Bone	New York Liberty
Guard	Skylar Diggins	Tulsa Shock
Guaru	okylai biggiris	raisa orioon

From statistics to awards to milestones, Fever forward Tamika Catchings is one of the WNBA's most elite veteran stars.

WNRA TEAM STATISTICS

WNB.	A TE	AM ST	ATIST	ICS																	_
TEAMS' STATISTICS FIELD GOALS 3-PT. F.G.'S FREE THROWS REBOUNDS MISCELLANEOUS SCORING																					
TEAM	G		ATT.	PCT.	MADE	ATT.	PCT.	MADE		PCT.	OFF.	DEF.	TOT.	AST	PF	DQ	STL	TO	BLK	PTS	AVG.
MIN	34	1109	2341	.474	131	359	.365	469	594	.790	333	922	1255	698	562	5	262	412	162	2818	82.9
LA PHO	34 34	1078 986	2271 2179	.475 .453	110 163	318 538	.346	520 575	668 709	.778 .811	305 265	870 928	1175 1193	639 574	617 696	3 9	287 203	476 515	166 175	2786 2710	81.9 79.7
CHI	34	964	2297	.420	164	488	.336	609	748	.814	360	903	1263	518	568	1	246	435	225	2701	79.4
TUL	34	913	2252	.405	227	679	.334	564	718	.786	351	765	1116	514	614	3	272	513	126	2617	77.0
ATL WAS	34 34	999 929	2360 2251	.423	119 157	432 453	.275 .347	497 551	671 699	.741 .788	364 337	848 870	1212 1207	565 541	620 634	3	347 256	515 512	145 123	2614 2566	76.9 75.5
SA	34	923	2305	.400	194	613	.316	412	552	.746	335	756	1091	556	558	2	281	455	126	2452	72.1
CON	34	936	2341	.400	141	468	.301	402	545	.738	347	804	1151	469	563	1	257	484	130	2415	71.0
SEA IND	34 34	855 866	2029 2203	.421	196 187	590 555	.332 .337	504 489	615 626	.820 . 781	272 361	758 727	1030 1088	469 464	602 612	3	205 326	534 451	84 120	2410 2408	70.9 70.8
NY	34	915	2263	.404	120	366	.328	417	550	.758	364	911	1275	522	611	4	201	564	92	2367	69.6
OPPO	IFNTS	' STATI	STICS																		
	FIEL	D GOAI	_S	3-PT.	F.G.'S			THRO			UNDS			ELLANI					SCOR		
TEAM IND	MAD 889	EATT. 2034	PCT. .437	MADE 128	ATT. 405	PCT. .316	MADE 490	ATT. 618	PCT. .793	OFF. 305	DEF. 839	TOT. 1144	AST 485	PF 604	DQ 3	STL 237	TO 556	BLK 171	PTS 2396	AVG. 70.5	DIFF. +0.4
SEA	916	2106	.435	140	467	.300	519	648	.801	296	777	1073	533	593	1	283	449	139	2491	73.3	-2.4
MIN	917	2265	.405	185	581	.318	481	618	.778	316	780	1096	562	598	4	203	485	115	2500	73.5	+9.4
CHI LA	942 954	2329 2313	.404 .412	159 137	453 471	.351 .291	459 504	595 655	.771 .769	307 357	822 787	1129 1144	535 534	664 601	5 3	229 278	450 520	161 109	2502 2549	73.6 75.0	+5.9 +7.0
WAS	949	2298	.412	164	520	.315	501	645	.777	349	822	1171	610	622	3	249	479	141	2563	75.4	+0.1
ATL	948	2256	.420	135	417	.324	532	675	.788	344	869	1213	533	588	4	278	579	130	2563	75.4	+1.5
CON NY	993 963	2278 2360	.436	135 207	398 613	.339	492 484	640 621	.769 .779	379 339	900 852	1279 1191	514 538	553 558	2	289 298	510 410	110 153	2613 2617	76.9 77.0	-5.8 -7.4
SA	1002		.455	166	478	.347	478	597	.801	316	925	1241	593	580	3	240	504	154	2648	77.9	-5.8
TUL	1013		.451	165	500	.330	502	642	.782	337	876	1213	560	658	6	293	525	175	2693	79.2	-2.2
PHO	987	2404	.411	188	556	.338	567	741	.765	349	813	1162	532	638	5	266	399	116	2729	80.3	-0.6
RANK	(WIT	HIN L	EAGU	E																	
TEAMS	s' STA	TISTICS																			
Points/	nama		ATL 6	CHI 4	CON 9	IND 11	LA 2	MIN 1	NY 12	PHO 3	SA 8	SEA 10	TUL 5	WAS 7							
FG pct.			4	6	11	12	1	2	9	3	10	5	8	7							
FT pct.			11	2	12	7	8	4	9	3	10	1	6	5							
3-pt FG Off. Re			12 1t	5 4	11 6	4	3 10	1 9	8 1t	10 12	9 8	7 11	6 5	2 7							
Def. Re			7	4	8	12	5t	2	3	1	11	10	9	5t							
Rebour	nds/gar	ne	4	2	8	11	7	3	1	6	10	12	9	5							
Assists Steals/	/game		4	8 9	10t 7	12 2	2	1	7 12	3 11	5 4	10t 10	9 5	6 8							
Turnov			9t	2	6	3	5	1	12	9t	4	11	8	7							
Blocks/	gm 🌷		5	1	6	10	3	4	11	2	7t	12	7t	9							
Pers.Fo		1	10 5t	4 1t	3 1t	7 5t	9 5t	2 11	6 9t	12 12	1 3t	5 9t	8 5t	11 3t							
				11	п	υί	JI	"	71	12	JI	71	Ji	JI							
OPPOI	NENIS	' STATI																			
Points/	name		ATL 6t	CHI 4	CON 8	IND 1	LA 5	MIN 3	NY 9	PHO 12	SA 10	SEA 2	TUL 11	WAS 6t							
FG pct.			7	1	9	10	5	2	3	4	12	8	11	6							
FT pct.			9	4	2	10	3	6	7	1	11	12	8	5							
3-pt FG Off. Re			6 8	12 3	10 12	4 2	1 11	5 4t	8 7	9 9t	11 4t	2 1	7 6	3 9t							
Def. Re			9	5t	11	7	3	2	8	4	12	i	10	5t							
Rebour		ne	9t	3	12	4t	4t	2	8	6	11	1	9t	7							
Assists Steals/			4t 7t	7 2	2 10	1	6 7t	10 1	8 12	3 6	11 4	4t 9	9 11	12 5							
Turnov			1	9	5	2	4	7	11	12	6	10	3	8							
Blocks/	gm 🌷		5	10	2	11	1	3	8	4	9	6	12	7							
Pers.Fo		1	9 4t	1 2t	12 10	5 6t	6 6t	7 4t	11 11t	3 2t	10 6t	8 11t	2	4 6t							
		N TEA				ICS, RA				21	OI.			Ot .							
- 5			ATL	CHI	CON	IND	LA	MIN	NY	PHO	SA	SEA	TUL	WAS							
Pts/gar	ne/diff.		4	3	11	5	2 2	1	12	7	5A 10	9	8 8	WAS 6							
Off. Re	b. Pct.		5	1	9	2	8	4	3	12	10	11	7	6							
Def. Re			7	1	12	10	8	2	3	4 10	9 11	5 9	11 8	6							
Total R	eu. PCI		4	1	12	5	1	2	3	IU	11	9	0	6							

The Fever has been among the WNBA's top three scoring defenses (points per game) in every season since 2005.

WNBA INDIVIDUAL STATISTICS

SCORING AVERAGE	G	FG	FT	PTS	AVG	ASSISTS PER GAME	G F	ast a'	VG
McCoughtry, Atl.	33	246	196	711	21.5	Robinson, S.A.	25 1	168 6.	7
Taurasi, Pho.	32	200	182	651	20.3	Taurasi, Pho.	32 1	197 6.	2
M. Moore, Min.	34	233	90	628	18.5	Whalen, Min.	34 1	197 5.	8
Delle Donne, Chi.	30	172	157	543	18.1	Vandersloot, Chi.	33 1	184 5.	6
Charles, Ct.	29	218	85	521	18.0	Harding, L.A.		170 5.	
Parker, L.A.	31	208	131	556	17.9	McCoughtry, Atl.		146 4.	
Catchings, Ind.	30	179	136	530	17.7	Latta, Was.		150 4.	
	30	171	127	507	16.9			130 4. 138 4.	
Pondexter, N.Y.						Wright, Sea.			
Augustus, Min.	31	213	58	504	16.3	Johnson, Sea.		127 4.	
Fowles, Chi.	32	198	124	520	16.3	Pondexter, N.Y.		119 4.	
Williams, Tul.	27	139	99	422	15.6	Diggins, Tul.	32 1	123 3.	8
Dupree, Pho.	32	204	78	486	15.2	Parker, L.A.		117 3.	8
Johnson, Tul.	29	152	130	435	15.0	January, Ind.	32 1	118 3.	7
Prince, Chi.	31	148	108	465	15.0	Toliver, L.A.	34 1	114 3.	4
Whalen, Min.	34	198	108	505	14.9	Thomas, Atl.	34 1	106 3.	1
Zellous, Ind.	29	146	96	427	14.7	Prince, Chi.	31 9	93 3.	0
Ogwumike, L.A.	34	192	109	495	14.6	M. Moore, Min.		101 3.	
Bonner, Pho.	34	160	118	492	14.5	Goodrich, Tul.		91 2.	
		170		488				99 2.	
Adams, S.A.	34		106		14.4	Ajavon, Was.			
Toliver, L.A.	34	181	69	480	14.1	McCarville, Min.		92 2.	
Thompson, Sea.	34	154	111	479	14.1	Bentley, Atl.	34 9	95 2.	8
Latta, Was.	34	158	83	471	13.9				
Perkins, S.A.	34	181	64	471	13.9	FIELD GOAL PCT.	FG	FGA	PCT
de Souza, Atl.	34	187	63	437	12.9	Fowles, Chi.	198	338	.586
Griner, Pho.	27	139	63	341	12.6	Ogwumike, L.A.	192	339	.566
Langhorne, Was.	34	169	69	408	12.0	Cambage, Tul.	106	189	.561
Wright, Sea.	34	146	100	405	11.9	Griner, Pho.	139	250	.556
Pierson, N.Y.	32	147	77	371	11.6	de Souza, Atl.	187	338	.553
Robinson, S.A.	25	115	51	281	11.2	Larkins, Ind.	103	189	.545
	33	144	53	364	11.0			413	.516
Johnson, S.A.						Augustus, Min.	213		
Harding, L.A.	33	134	88	360	10.9	Langhorne, Was.	169	328	.515
Little, Sea.	34	121	114	369	10.9	Dupree, Pho.	204	396	.515
Brunson, Min.	33	147	56	351	10.6	M. Moore, Min.	233	458	.509
Currie, Was.	34	121	92	356	10.5	Lavender, L.A.	107	211	.507
Johnson, Sea.	32	114	77	326	10.2	Brunson, Min.	147	296	.497
Wiggins, Tul.	32	103	61	324	10.1	Parker, L.A.	208	422	.493
Stricklen, Sea.	34	131	25	341	10.0	Whalen, Min.	198	407	.486
January, Ind.	32	110	60	315	9.8	Braxton, N.Y.	130	270	.481
Cash, Chi.	34	118	64	317	9.3	Toliver, L.A.	181	396	.457
ousii, oiii.	51	110	01	317	7.0	Taurasi, Pho.	200	439	.456
REBOUNDS PER GAME	G	OFF	DEF	TOT	AVG	Johnson, Tul.	152	341	.446
Fowles, Chi.	32	117	252	369	11.5	Robinson, S.A.	115	259	.444
Charles, Ct.	29	98	195	293	10.1	Griffin, Ct.	109	246	.443
de Souza, Atl.	34	90	247	337	9.9	Harding, L.A.	134	304	.441
Appel, S.A.	29	75	184	259	8.9				
Brunson, Min.	33	89	205	294	8.9	3-PT FIELD GOAL PCT.	3FG	3GA	PCT
Johnson, Tul.	29	95	163	258	8.9	M. Moore, Min.	72	159	.453
Parker, L.A.	31	44	225	269	8.7	Delle Donne, Chi.	42	96	.438
Larkins, Ind.	34	104	161	265	7.8	Prince, Chi.	61	154	.396
Ogwumike, L.A.	34	95	163	258	7.6	Latta, Was.	72	182	.396
Langhorne, Was.	34	81	164	245	7.2	Perkins, S.A.	45	116	.388
Catchings, Ind.	30	45	168	213	7.1	Toliver, L.A.	49	128	.383
Braxton, N.Y.	34	86	140	226	6.6	Williams, Tul.	45	118	.381
	32	48	156	204	6.4	Mitchell, N.Y.	32	85	.376
Dupree, Pho.									
Griner, Pho.	27	37	134	171	6.3	Thompson, Sea.	60	162	.370
M. Moore, Min.	34	59	151	210	6.2	Pondexter, N.Y.	38	103	.369
Bonner, Pho.	34	35	163	198	5.8	Wiggins, Tul.	57	157	.363
Thompson, Sea.	34	40	158	198	5.8	Powell, Tul.	38	105	.362
Pierson, N.Y.	32	63	123	186	5.8	Hodges, Tul.	41	114	.360
Cash, Chi.	34	43	148	191	5.6	January, Ind.	35	98	.357
Delle Donne, Chi.	30	42	125	167	5.6	Zellous, Ind.	39	112	.348
Bone, N.Y.	34	73	112	185	5.4	Taurasi, Pho.	69	199	.347
McCoughtry, Atl.	33	58	118	176	5.3	Stricklen, Sea.	54	157	.344
Montgomery, N.Y.	34	36	141	177	5.2	Hill, Was.	35	105	.333
	34	50	126	176	5.2		28	85	.329
Vaughn, Was.	34	61	109	170	5.2	Bentley, Atl.	26 36	110	.327
Griffin, Ct.						Montgomery, Ct.			
Currie, Was.	34	33	136	169	5.0	Adams, S.A.	42	129	.326

Waived and out of the league in 2010 and 2011, Erlana Larkins was eighth in the WNBA with 7.8 rebounds per game in 2013.

WNBA INDIVIDUAL STATISTICS

FREE THROW PCT.	FT	FTA	PCT	BLOCKS PER GAME	G	BLK	AVG
Delle Donne, Chi.	157	169	.929	Griner, Pho.	27	81	3.00
Latta, Was.	83	92	.902	Fowles, Chi.	32	78	2.44
Bonner, Pho.	118	131	.901	Cambage, Tul.	20	48	2.40
Prince, Chi.	108	120	.900	Parker, L.A.	31	57	1.84
Williams, Tul.	99	110	.900	Delle Donne, Chi.	30	54	1.80
Dupree, Pho.	78	87	.897	de Souza, Atl.	34	61	1.79
M. Moore, Min.	90	102	.882	Appel, S.A.	29	37	1.28
Augustus, Min.	58	66	.879	Vaughn, Was.	34	37	1.09
Johnson, Sea.	77	88	.875	Breland, Ind.	30	31	1.03
Thompson, Sea.	111	127	.874	Catchings, Ind.	30	31	1.03
Perkins, S.A.	64	74	.865	Peters, Min.	34	34	1.00
Catchings, Ind.	136	158	.861	M. Moore, Min.	34	33	0.97
Wright, Sea.	100	117	.855	Ogwumike, L.A.	34	33	0.97
Taurasi, Pho.	182	213	.854	Charles, Ct.	29	28	0.97
Cash, Chi.	64	75	.853	Bass, Ct.	33	29	0.88
Hill, Was.	59	70	.843	Brunson, Min.	33	29	0.88
Diggins, Tul.	75	90	.833	Vandersloot, Chi.	33	28	0.85
Vandersloot, Chi.	60	72	.833	Adams, S.A.	34	25	0.74
Toliver, L.A.	69	83	.831	Snow, Was.	34	25	0.74
Ogwumike, L.A.	109	132	.826	McCoughtry, Atl.	33	24	0.73
McCoughtry, Atl.	196	238	.824	Zellous, Ind.	29	21	0.72
Currie, Was.	92	113	.814	Meesseman, Was.	34	24	0.71
Pondexter, N.Y.	127	156	.814	Griffin, Ct.	34	23	0.68
Christmas, Ind.	60	74	.811	McCarville, Min.	32	21	0.66
January, Ind.	60	74	.811	Lavender, L.A.	34	22	0.65
Little, Sea.	114	142	.803	Thompson, Sea.	34	22	0.65
				i i			
STEALS PER GAME	G :	STL A	VG	MINUTES PER GAME	G	MIN	AVG
Catchings, Ind.	30	B5 2	.83	Pondexter, N.Y.	30	1027	34.2
McCoughtry, Atl.	33	89 2	.70	Dupree, Pho.	32	1057	33.0
Perkins, S.A.	34	80 2	.35	Bonner, Pho.	34	1119	32.9
Herrington, Atl.	28	65 2	.32	Charles, Ct.	29	951	32.8
Christmas, Ind.	34	63 1	.85	Robinson, S.A.	25	812	32.5
M. Moore, Min.	34	59 1	.74	Taurasi, Pho.	32	1032	32.3
Prince, Chi.	31 !	51 1	.65	Latta, Was.	34	1072	31.5
Ogwumike, L.A.	34	50 1	.47	M. Moore, Min.	34	1068	31.4
Larkins, Ind.	34	48 1	.41	McCoughtry, Atl.	33	1036	31.4
Vandersloot, Chi.	33	46 1	.39	Catchings, Ind.	30	942	31.4
Robinson, S.A.	25	34 1	.36	Delle Donne, Chi.	30	941	31.4
de Souza, Atl.	34	45 1	.32	Zellous, Ind.	29	908	31.3
Parker, L.A.	31	40 1	.29	Fowles, Chi.	32	1001	31.3
Diggins, Tul.			.28	Wright, Sea.	34	1050	30.9
Brunson, Min.			.27	Harding, L.A.	33	1011	30.6
Johnson, S.A.	33	42 1	.27	Perkins, S.A.	34	1037	30.5
Toliver, L.A.	34	43 1	.26	Little, Sea.	34	1030	30.3
Beard, L.A.	32	40 1	.25	Johnson, Tul.	29	875	30.2
Griffin, Ct.	34	42 1	.24	Larkins, Ind.	34	1022	30.1
Little, Sea.	34	42 1	.24	Prince, Chi.	31	930	30.0
Goodrich, Tul.	31	38 1	.23	Toliver, L.A.	34	1019	30.0
Wiggins, Tul.			.22	Herrington, Atl.	28	838	29.9
Bonner, Pho.	34	39 1	.15	de Souza, Atl.	34	1016	29.9
Currie, Was.			.15	Vandersloot, Chi.	33	985	29.8
Greene, Ct.			.12	Augustus, Min.	31	922	29.8
Wright, Sea.		38 1	.12	January, Ind.	32	946	29.6
Dupree, Pho.			.06	Whalen, Min.	34	1005	29.6
January, Ind.	32	34 1	.06	Brunson, Min.	33	965	29.2

The only team in history with four players having 50 or more steals, the '09 Fever broke its own mark for steals by a team.

WNBA PLAYOFFS FORMAT

The top four teams from each conference will qualify for the 2014 WNBA Playoffs. The first and fourth-place teams, and the second and third-place teams, will each play a best-of-three conference semifinal series. The winners of the semifinal series in each conference will then play in a best-of-three conference final.

Tiebreaker Procedure

The following tiebreak procedure shall be used to break ties for playoff eligibility, home court advantage and draft order. In determining draft order, non-playoff teams will always select before playoff teams.

Two-Way Tie Between Teams In The Same Conference

- 1. Better record in head-to-head games
- 2. Better winning percentage in own conference
- 3. Better winning percentage against all teams with .500 or better record at the end of the season
- 4. Better point differential in games head-to-head
- 5. Coin toss

Two-Way Tie Between Teams In The Different Conference

In order to break a tie, the following criteria will be utilized in the order set forth:

- Better record in head-to-head games
- 2. Better winning percentage against teams in the opposite conference
- 3. Better winning percentage against all teams with .500 or better record at the end of the season
- 4. Better point differential in games head-to-head
- 5. Coin toss

More Than Two Teams Tied

As many teams as possible will be eliminated at each step. As soon as one or more teams are eliminated at any step, the process must begin again from step (1).

- 1. Better winning percentage among all head-to-head games involving tied teams
- 2. Better winning percentage against teams in own conference (if all teams are from the same conference) or better record against teams in the opposite conference (if one or more teams are in different conferences)
- 3. Better winning percentage against all teams with .500 or better record at the end of the season
- 4. Better point differential in games involving tied teams
- 5. Coin toss

Scheduling

Conference Semifinals

The first and second place teams in each conference will have home court advantage in the Conference Semifinals and will host Game 1 and, if necessary, Game 3 of the series.

Conference Finals

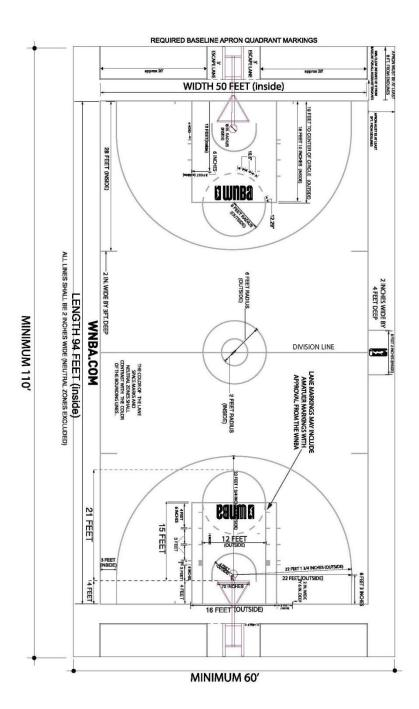
The team with the better regular season record will have home court advantage in the Conference Finals and will host Game 1 and, if necessary, Game 3 of the series.

WNBA Finals

The team with the better regular season record will have home court advantage in the WNBA Finals. The championship series will be played in a 2-2-1 format with the higher seed hosting the first two games and the final game, if necessary.



WNBA COURT DIAGRAM



The WNBA 3-point line was extended in 2013 to 22 feet, 1 ¾ inches to match the FIBA distance in international play.