



2013 Media Guide

HISTORY

TABLE OF CONTENTS

MEDIA	
Media Information	2
Media Directory	3
WNBA 2013 Key Dates	
Tito (2010 Ne) Duces minimum m	
PERSONNEL	
Team Directory	_
Feart Office Ct-ff	0
Front Office Staff	8
Mercury Coaching Staff	14
PLAYERS	
2013 Mercury Roster	
Player Bios	20
DeWanna Bonner	20
Candice Dupree	23
Candice DupreeAlexis Hornbuckle	26
Chardé Houston	29
Samantha Prahalis	
Diana Taurasi	
Penny Taylor	
Krystal Thomas	
Erin Thorn	
Brittney Griner	
Nikki Greene	48
Jalana Childs	
Megan Frazee	50
Ify Ibekwe	51
Lynetta Kizer	
2012 SEASON IN REVIEW	
Season Summary / Team Photo	54
Mercury Statistics	
WNBA Statistics	
WINDA SIGUSUCS	00
DECORDE	
RECORDS	
Mercury Honor Roll	70
Mercury Team Highs and Lows	71
Mercury Individual Records	76
Opponent Team Highs and Lows	81
Opponent Top Nights	82
Mercury Year by Year Statistics	83
US Airways Center Records	88
Miscellaneous Records	89
Coaching Records	
	102

Mercury in the Rafters104
1997 Season106
1998 Season
1999 Season110
2000 Season112
2001 Season114
2002 Season116
2003 Season118
2004 Season
2005 Season
2006 Season
2007 Season126
2008 Season128
2009 Season130
2010 Season
2011 Season
All-Time Roster
Year by Year Transactions
Draft History184
WNBA History187
WNBA Timeline191
PLAYOFFS
All-time Playoff Results202
Mercury Playoff Records222
Opponent Playoff Records
Opponent Playoff Records
Opponent Playoff Records
Opponent Playoff Records
Opponent Playoff Records 226 OPPONENTS WNBA Team PR Contacts 230 WNBA League PR Contacts 231
Opponent Playoff Records 226 OPPONENTS 230 WNBA Team PR Contacts 230 WNBA League PR Contacts 231 Atlanta Dream 232
Opponent Playoff Records 226 OPPONENTS 230 WNBA Team PR Contacts 231 WNBA League PR Contacts 231 Atlanta Dream 232 Chicago Sky 234
Opponent Playoff Records 226 OPPONENTS 330 WNBA Team PR Contacts 231 WNBA League PR Contacts 231 Atlanta Dream 232 Chicago Sky 234 Connecticut Sun 236 Indiana Fever 238
Opponent Playoff Records 226 OPPONENTS 230 WNBA Team PR Contacts 231 Atlanta Dream 232 Chicago Sky 234 Connecticut Sun 236 Indiana Fever 238 Los Angeles Sparks 240
Opponent Playoff Records 226 OPPONENTS 230 WNBA Team PR Contacts 231 Atlanta Dream 232 Chicago Sky 234 Connecticut Sun 236 Indiana Fever 238 Los Angeles Sparks 240 Minnesota Lynx 242
Opponent Playoff Records 226 OPPONENTS 30 WNBA Team PR Contacts 230 WNBA League PR Contacts 231 Atlanta Dream 332 Chicago Sky 234 Connecticut Sun 236 Indiana Fever 238 Los Angeles Sparks 240 Minnesota Lynx 244 New York Liberty 244
Opponent Playoff Records 226 OPPONENTS 330 WNBA Team PR Contacts 231 WNBA League PR Contacts 231 Atlanta Dream 232 Chicago Sky 234 Connecticut Sun 236 Indiana Fever 238 Los Angeles Sparks 240 Minnesota Lyrix 242 New York Liberty 244 San Antonio Silver Stars 246
Opponent Playoff Records 226 OPPONENTS 30 WNBA Team PR Contacts 230 WNBA League PR Contacts 231 Atlanta Dream 332 Chicago Sky 234 Connecticut Sun 236 Indiana Fever 238 Los Angeles Sparks 240 Minnesota Lynx 244 New York Liberty 244
Opponent Playoff Records 226 OPPONENTS 230 WNBA Team PR Contacts 231 Atlanta Dream 232 Chicago Sky 234 Connecticut Sun 236 Indiana Fever 238 Los Angeles Sparks 240 Minnesota Lynx 242 New York Liberty 244 San Antonio Silver Stars 246 Seattle Storm 248 Tulsa Shock 250
Opponent Playoff Records 226 OPPONENTS 230 WNBA Team PR Contacts 231 Atlanta Dream 232 Chicago Sky 234 Connecticut Sun 236 Indiana Fever 238 Los Angeles Sparks 240 Minnesota Lyrix 242 New York Liberty 244 San Antonio Silver Stars 246 Seattle Storm 248
Opponent Playoff Records 226 OPPONENTS 230 WNBA Team PR Contacts 231 WNBA League PR Contacts 231 Atlanta Dream 232 Chicago Sky 234 Connecticut Sun 236 Indiana Fever 238 Los Angeles Sparks 240 Minnesota Lynx 242 New York Liberty 244 San Antonio Silver Stars 246 Seattle Storm 248 Tulsa Shock 250 Washington Mystics 252
Opponent Playoff Records 226 OPPONENTS 230 WNBA Team PR Contacts 231 WNBA League PR Contacts 231 Atlanta Dream 232 Chicago Sky 234 Connecticut Sun 236 Indiana Fever 238 Los Angeles Sparks 240 Minnesota Lyrix 242 New York Liberty 244 San Antonio Silver Stars 246 Seattle Storm 248 Tulsa Shock 250 Washington Mystics 252 COMMUNITY RELATIONS/USAC
Opponent Playoff Records 226 OPPONENTS 230 WNBA Team PR Contacts 231 Atlanta Dream 232 Chicago Sky 234 Connecticut Sun 236 Indiana Fever 238 Los Angeles Sparks 240 Minnesota Lynx 242 New York Liberty 244 San Antonio Silver Stars 246 Seattle Storm 248 Tulsa Shock 250 Washington Mystics 252 COMMUNITY RELATIONS/USAC WNBA Community Relations 256
Opponent Playoff Records 226 OPPONENTS 30 WNBA Team PR Contacts 230 WNBA League PR Contacts 231 Atlanta Dream 332 Chicago Sky 234 Connecticut Sun 236 Indiana Fever 238 Los Angeles Sparks 240 Minnesota Lynx 244 San Antonio Silver Stars 246 Seattle Storm 248 Tulsa Shock 250 Washington Mystics 252 COMMUNITY RELATIONS/USAC WNBA Community Relations 256 Mercury Community Relations 258
Opponent Playoff Records 226 OPPONENTS 30 WNBA Team PR Contacts 230 WNBA League PR Contacts 231 Atlanta Dream 232 Chicago Sky 234 Connecticut Sun 236 Indiana Fever 238 Los Angeles Sparks 240 Minnesota Lynx 244 San Antonio Silver Stars 246 Seattle Storm 248 Tulsa Shock 250 Washington Mystics 252 COMMUNITY RELATIONS/USAC WNBA Community Relations 256 Mercury Community Relations 258 US Airways Center 259
Opponent Playoff Records 226 OPPONENTS 330 WNBA Team PR Contacts 231 WNBA League PR Contacts 231 Atlanta Dream 232 Chicago Sky 234 Connecticut Sun 236 Indiana Fever 238 Los Angeles Sparks 240 Minnesota Lynx 242 New York Liberty 244 San Antonio Silver Stars 246 Seattle Storm 248 Tulsa Shock 250 Washington Mystics 252 COMMUNITY RELATIONS/USAC WNIBA Community Relations 256 Mercury Community Relations 258 US Airways Center 259 Seating Chart 260
Opponent Playoff Records 226 OPPONENTS 320 WNBA Team PR Contacts 231 Atlanta Dream 232 Chicago Sky 234 Connecticut Sun 236 Indiana Fever 238 Los Angeles Sparks 240 Minnesota Lyrix 242 New York Liberty 244 San Antonio Silver Stars 246 Seattle Storm 248 Tulsa Shock 250 Washington Mystics 252 COMMUNITY RELATIONS/USAC WNBA Community Relations 256 Mercury Community Relations 258 US Airways Center 259 US Airways Center 250 Court Diagram 261
Opponent Playoff Records 226 OPPONENTS 330 WNBA Team PR Contacts 231 WNBA League PR Contacts 231 Atlanta Dream 232 Chicago Sky 234 Connecticut Sun 236 Indiana Fever 238 Los Angeles Sparks 240 Minnesota Lynx 242 New York Liberty 244 San Antonio Silver Stars 246 Seattle Storm 248 Tulsa Shock 250 Washington Mystics 252 COMMUNITY RELATIONS/USAC WNIBA Community Relations 256 Mercury Community Relations 258 US Airways Center 259 Seating Chart 260

Executive Editor: Bret Burchard **Assistant Editor:** Brooke Benavides

Layout: Page One Productions **Photography:** Barry Gossage, NBAE, Getty Images **Special Thanks to:** Bob Sertich, Ashley Moore, Elias Sports Bureau and Vince Kozar

The 2013 Phoenix Mercury Media Guide was written and edited by the Mercury Communications Department. The information contained in this publication was compiled by the Phoenix Mercury and is provided as a courtesy to our fans and the media and may be used only for personal or editorial purposes. Any commercial use of this information is prohibited without the prior written consent of the Phoenix Mercury. All WNBA and team insignias depicted in this publication are the property of the WNBA.



MEDIA GUIDELINES

On behalf of the entire Phoenix Mercury organization, welcome to the 2013 Women's National Basketball Association season. There is sure to be many exciting moments at US Airways Center this summer as the Mercury uses its record-setting offense to seek a third championship in six years. The Mercury Basketball Communications Department is here to serve and will accommodate your needs as quickly and thoroughly as possible. In an effort to continue to provide a professional working environment, please note the following guidelines.

CREDENTIALS

All media working at USAC are required to be credentialed. Season credentials will be made available to writers and broadcasters regularly assigned to the club. All single-game credential requests must be made to the Mercury communications department before noon the day before a weeknight game and by 4:00 p.m. on Friday for a Saturday or Sunday game. All single-game passes are distributed the day of the game and available for pick up at media will call located at guest relations in the Casino Arizona Pavilion.

PRESS ENTRANCE

The designated press entrance at USAC is located at Guest Relations in the Casino Arizona Pavilion, All members of the media must use this entrance, accessible from the street level of the attached parking garage through the double doors on the south side of the building.

PRESS PARKING

The Mercury provides a limited number of press parking spaces in the USAC garage, located on the east side of the arena on 1st Street. Members of the media with season credentials will be allowed entrance to the garage by showing their passes. All single-game parkers must be on the parking list and receive approval from the Mercury communications department to park in the garage.

PRESS SEATING

Media seating on press row at USAC is restricted to accredited working media representatives. All seating requests, including photographers, are filled on a first come, first served basis and must be submitted to the Mercury communications department. Press seating is located courtside between the team benches and in sections 102 and 103 (approximately 20 rows off the floor). All live broadcasters will be seated courtside.

TELEVISION CAMERA LOCATIONS

Television camera locations are available in approximately 16 different areas in the building. For more information, contact Dan Siekmann at (602) 379-7673.

PRACTICES

All Mercury practices are open to the media for the final 30 minutes. It is advisable to check with the Mercury communications department for all practice times and locations. Please be aware that all times are approximate and practices do run long or end early on any given day.

Media are not allowed on the court during practice, nor are the media allowed to talk with players or coaches during practice.

GAMES

Mercury players and coaches are available for pregame interviews, per WNBA guidelines, from 4:30 p.m. to 5:00 p.m. for a 6:00 p.m. game and from 5:30 p.m. to 6:00 p.m. for 7:00 p.m. games.

The Mercury locker room will be closed for a maximum of 10 minutes following a game. Assistance will be provided in arranging interviews for visiting players and coaches.

WORKING AREAS

Phones and working space for the media will be provided in the Al McCoy Media Center prior to, during and following all Mercury games. Workspace is available during games on press row.

WIRELESS INTERNET

Wireless internet access is provided throughout USAC. For the wireless login information, please see a member of the Basketball Communications staff in the Al McCoy Media Center on game day.

Thank you for your continued coverage of the Phoenix Mercury. We look forward to an exciting 2013 season. Please don't hesitate to contact me if you need anything.

Bret Burchard

Basketball Communications Manager Office: 602.514.8305 Email: bburchard@phoenixmercury.com Fax: 602 379 7540

MEDIA DIRECTORY





Odeen Domingo Arizona Republic Beat Writer



Al Bravo Associated Press Beat Writer



Kevin Ray Mercury Play-by-Play 15 Seasons

NEWSPAPERS

The Arizona Republic

200 E. Van Buren Phoenix, AZ 85004 Ph: (602) 444-8641 Fax: (602) 444-8686 Odeen Domingo (beat) Mark Faller (sports editor) Tom Blodgett (asst. sports editor)

WIRE SERVICES

Associated Press

RS50 N. Central Ave., #640 Phoenix, AZ 85004 Ph: (602) 258-8934 Fax: (602) 254-9573 Al Bravo (writer)

FS ARIZONA/SUNS PRODUCTIONS

201 E. Jefferson St Phoenix, AZ 85004 Ph: (602) 279-7900 Kevin Ray (play-by-play) Dan Siekmann (director of broadcasting) Bob Adloch (director/producer) David Hughes (director/producer) Marc Goldberg (director/producer)



April 7 & 9 NCAA Women's Final Four

2013 Player Orientation April 12-14

WNBA Draft - ESPN April 15

April 19-28 **Local Team Tryouts**

May 5 Training Camp Begins

May 10 Preseason Games begin

May 21 Last Possible Date For Preseason Games

May 23 Final Roster Cut-Down Date: 11 players, 5:00 pm EDT

May 24 Regular Season Begins

July 18 Mid-Season Cut Down Date (July 20 is Day 58 of 115 day season)

July 27 WNBA ALL-STAR GAME - 3:30 pm EDT

August 15 Trade Deadline, 8:00 pm EDT

September 2 Player Playoff Eligibility From Waivers, After Midnight

September 15 Regular Season Ends

September 19 Playoffs Begin

October 16 Last Possible Finals Date



PERSONNEL



TEAM DIRECTORY

US AIRWAYS CENTER 201 E. JEFFERSON ST. PHOENIX, AZ 85004

Tel: (602) 514-8333 Fax: (602) 379-7540

www.phoenixmercury.com

SENIOR MANAGEMENT

Managing Partner	Robert Sarver
Vice Chairman	
	Jahm Najafi
	Sam Garvin
President, Phoenix Suns	Jason Rowley
Executive VP, Finance/Administration	Jim Pitman
President and Chief Operating Officer, Mercu	ıryAmber Cox
Vice President	Ann Meyers Drysdale

DACKETRALL OPERATIONS STAFF

DASKEIDALL OPERATIONS STAFF	
General Manager and Head Coach	Corey Gaines
Assistant Coach	Julie Hairgrove
	Earl Cureton
Head Athletic Trainer	Tamara Poole
Equipment Manager	Eric Hallman
Strength and Conditioning Coach	Curtis Chaffee
Video Coordinator	Nick U'Ren
Team Physicians	Dr. Evan Lederman
	Dr. Amy Overlin

BASKETBALL COMMUNICATIONS

Basketball	Communications/	Operations	Manager	Bret Burchar	ď
Basketball	Communications /	Assistant	Bro	ooke Benavide	es

PUBLIC AND COMMUNITY RELATIONS

Director, Public and Community Relations	Casey Taggatz
Manager, Public and Community Relations	Rebecca Clark
Coordinator, Public and Community Relations.	Kandace Hurdle
	Kelsev Dickerson

MARKETING AND GAME ENTERTAINMENT

Vice President, Game Entertainment	Kip Helt
Game Entertainment Manager	Shaun Stanhibel
Game Entertainment Coordinator	Steve Friesen
Marketing Manager	Shayna Kuper
Marketing/PR Assistant	Ryan Cohan
Music Operator	Shawn Crespin
Hip Hop Squad Coach	Luis "Weezy" Egurrola
Scorch Assistant	Chase Bell
Mercury TV Director	Rob Hart
	Eric Rodriguez
Mercury TV Producer	Kevin Bonham
	Steven Mitchell
	Martin Flores
Mercury Editor	Robert Weinerth

MARKETING PARTNERSHIPS

Sr. Executive Vice President, Business Develop	mentLynn Agnello
Sr. Director of Sales	Dan Costello
	Carlissa Henry
Sr. Account Executive	Leah Kuan
Account Executive	lan Foss
	Michael Shockley
Digital Sales Manager	Mandy Medsker
Sr. Director of Activation	Devney Preuss
Sr. Activation Specialist	Nicole Taylor
Activation Specialist	Jorge Aguirre
	Jen Clark
	Amber Pensky
	Kyra Joiner
	Brennan Hickey
VP of Research	Scott Horowitz
Media Traffic Manager	Benicia Thompson
Accounting Manager	Sandra Vega
Executive Assistant	April Johnson
Database Business Manager	Blake Holmes

CREATIVE SERVICES

Director, Creative Design	Angela Woods
Creative Design Manager	Cheyenne Lopez
Sr. Graphic Designer	Zach Colman
Graphic Designer	Ashley Moore
	Brittany Gardella
Ir. Graphic Designer	Emily Schramm

SALES AND TICKETING	
Director, Ticket Operations	Daren Mitch
Asst. Director, Ticket Operations	Adam Somers
Assistant Ticket Managers:	Daniel Serna
g .	Kylie Rausch
Vice President, Sales	Jeff Ianello
Senior Director, Suite Sales & Service	
Manager, Suite and Premium Sales	Kevin Stevenson
Director, Group Sales	
Sr. Manager Group Sales	
Sr. Group Sales Account Executive	
Group Sales Account Executives:	
	Shawn McIntosh
Manager, Season Sales	Jordan Lopez
Manager of New Business Development:	
Account Executives:	
/ lecourt Executives.	Kelly Wilson
	China Nelson
Director, Premium Client Services	
Account Executives, Premier Client Services	0 /
Account Executives, Frenher Cheft Services	Tyson Christensen
	Graham Greytak
Sales & Service Coordinators:	,
Jaics & Jervice Coordinators	Courtney Giovanni
	Courtiey Glovallii

Media Guide 2013



X-FACTOR EXPERIENCE		Court Coming Manager	DI D-LL
	Kula Hudaan	Guest Services Manager	
Sr. Director, X-Factor Experience Sr. Manager, X-Factor Experience		Suite Services Manager Director of Traffic Support Services	
Sr. X-Factor Experience Specialist		Assistant Director of Traffic Support Services	
31. A-1 actor Experience Specialist	Julie Bohling	Director of Engineering	
	Andrew Danaher	Director, Event Booking	
	Sabrina Wallasch	Mail/Print Center Manager	
	Chris Baugh	Administrative Assistant	
	Chris Moran	Administrative Assistant	veroriica Aguileia
		HUMAN RESOURCES	
PHOENIXMERCURY.COM		VP, Human Resources	Karen Rausch
Vice President, Digital	Jeramie McPeek	Benefits Specialist	
Digital Director	Dan Hilton	Employment Manager	
Digital Manager		Administrative Assistant	Jennifer Turner
Digital Content Producer			
Digital Video Producer	Colin Kelly	INFORMATION SERVICES	
Digital Content Editor	Aaron Seidlitz	Vice President, Information Technology	
Digital Creative SpecialistArvin		IT Events Coord/Network Manager	
Digital Image Coordinator		Help Desk Manager/Admin. Support	
Digital Content Coordinator	Ben York	Systems Manager/Database Support	
		Database Manager/Support	Rick Garcia
SUITE SERVICES			
Suite Event Manager		GAME NIGHT PERSONNEL	
Account Executive, Suite Sales		Public Address Announcer	
Manager, Premier Client Services & Events		Team Photographer	
Suite Account Coordinator	Michael Pettit	Press Room Staff	
			Jordan Armstrong
MERCURY BROADCASTING	5 61		Ryan Milne
VP of Broadcasting		CTATICTICAL CDTIA	
Mercury Play-by-Play		STATISTICAL CREW Official Scorer	Inne Hade
Sr. Videographer	David Grapentine	Official Scorer	
Videographer		Official Timer	Barry Ringel
Executive Producer		Official Timer	Mike Lange
Sr. Producer	· ·	24-Second Clock Operator	
Sr. Producer		24-second Clock Operator	Mike Orcutt
Producer	Robby Gabrielli		Jim Poguette
Sports Editor	. ,	Scoreboard Operator	
		Scoreboard Operator	Doug King
Chief Engineer	Koger Durin	Director of Statistical IDS	
US AIRWAYS CENTER		Statistics Crew	
General Manager, Sports & Entertainment		Statistics Clew	Jeff Hosterman
& Sr. Vice President, Ticket Operations	Palph Marchetta		Tyler Barton
Vice President, Facility Management			Floyd Agosta
Manager of Facility Services			i ioya Agosta
Manager, Administrative Services		OTHER INFORMATION	
Sr. Director of Marketing & Promotions		Home CourtUS A	inways Center (10 200)
Telecommunications Manager		Tionic Court	201 E. Jefferson Street
Director of Security			Phoenix, AZ 85004
Event Security Coordinator			Opened 1992
Event occurry coordinator	Mark Posev	Phoenix Mercury Ticket Office	
Director of Event Operations		Team ColorsMercury	
Event Coordinator		.ca.n colorsIVCrcui	Mercury Orange
Assistant Director of Event Services		Executive Office	(602) 379-2000
A DOUBLET DIRECTOR OF EVERIL DELVICES	rinny riolacii	Executive Office	(002) 313 2000

PERSONNEL



Robert G. Sarver

Managing Partner

Robert Sarver is not simply the managing partner of Arizona's original sports franchise. The Tucson native and Valley resident is a successful businessman and a committed philanthropist, husband and father with a lifelong passion for basketball, the Suns, the state of Arizona, and above all—winning.

THE OWNER

As an 8-year-old boy. Robert Sarver attended his first Phoenix Suns basketball game after receiving tickets as a birthday gift from Donald Diamond, one of the franchise's original owners. Thirty-five years later in 2004, Sarver became the majority owner of one of the NBA's model franchises, assembling a group of investors that purchased the Suns, the WNBA's Phoenix Mercury, and the operating rights to US Airways Center.

In nine years under Sarver's leadership, the Suns have enjoyed virtually unparalleled success on the court. Phoenix owns the fifthbest record in the NBA since the start of the 2004-05 season (430-292, .596). His tenure includes three appearances in the Western Conference Finals and two of the three 60-win seasons in the franchise's 44-year history. With his goal to create sustained success, the Suns' payroll increased in each of Sarver's first five seasons as owner, and ranked in the top 10 in the league in three of those campaigns and three of the last six seasons.

Sarver's passion for winning extends beyond the men's game. His continued commitment to the WNBA in Phoenix has resulted in the Mercury winning two league championships in 2007 and 2009. The Mercury have made four Western Conference Finals appearances in the last six seasons. In 2009, the Mercury partnered with Tempe-based LifeLock and became the first team in NBA or WNBA history to secure a corporate-branded jersey.

Guided by his stated mission, the Suns and Mercury organizations are industry leaders in business innovation and community outreach and involvement.

Sarver is a member of the NBA's Board of Governors, Labor Relations Committee, Advisory Finance Committee, and Audit and Compensation Committee.

THE BUSINESSMAN

Sarver is the Chairman and CEO of Western Alliance Bancorporation, which has \$7 billion in assets and does business in Arizona, California, Nevada and Colorado. Western Alliance is the largest financial institution headquartered in Arizona. The company recently moved to the CityScape tower across the street from US Airways Center. More than 200 of the company's 1,000 employees are in Phoenix. Despite tough economic times, the bank has written more than \$1 billion in local business and real estate loans in Arizona over the last three years, and has continued to be one of the most active small business lenders in Arizona. The bank also financed the retail component of CityScape, demonstrating his commitment to the continued renaissance of downtown Phoenix.

Sarver is the co-founder of Southwest Value Partners, a 26-year-old contrarian real estate fund. He has served as a director of SkyWest Airlines since 2000 and Phoenix-based Meritage Corporation since 1996.

After the passing of his father, Jack, and with very little start-up capital, Sarver founded National Bank of Tucson in 1984, becoming the youngest person ever to found a national bank. Robert served as the company's president until its sale in 1994.

Media Guide 2013

PERSONNEL



THE PHILANTHROPIST

Sarver's ever-growing philanthropic efforts focus not simply on worthy causes but also giving back to Arizona and its local communities, both through Phoenix Suns Charities and his own personal contributions.

Under Sarver's leadership, Phoenix Suns Charities has made approximately \$7 million in donations to local non-profits. Most recently, PSC handed out over \$1 million in grants and scholarships to 120 non-profit organizations in 2012. And, most notably, Sarver has spear-headed SunsCentral, the team's 'adoption' of an inner-city high school in an effort to dramatically affect the graduation rate of the neighborhood school.

Among his proudest accomplishments, Sarver helped to build the Sarver Heart Center at the University of Arizona in memory of his late father, who was among the first to undergo heart bypass surgery. The center is composed of more than 150 physicians and scientists and aims to prevent and cure cardiovascular diseases through the three pillars of research, education and patient care. Pioneering doctors at the center have spearheaded the development of the SynCardia temporary Total Artificial Heart, an award-winning project that became the world's first and only total artificial heart to win FDA approval as a bridge to human heart transplant in patients near death from heart failure. The innovation earned SynCardia recognition from the Arizona BioIndustry Association as "Arizona Bioscience Company of the Year" in 2011 for "doing to the most to transform the world during the last 12 months." Sarver personally funded the initial stages of the project and currently sits on the Board of Trustees for the center.

Doctors and researchers at the center developed a hands-only CPR method called Continuous Chest Compression CPR that doubles a person's chance of surviving cardiac arrest, and are continuing a program of outreach and education to make use of the method more widespread.

The center recently started a women's heart health program focused on expanding research and providing statewide awareness programs about women's heart issues.

The Sarvers were also instrumental in helping to build the Children's Museum of Phoenix, located in downtown Phoenix. A \$1 million donation from the Penny and Robert Sarver Charitable Foundation aided in the completion of the 70,000-square-foot facility.

Sarver is on the board of directors for the Weil Foundation, established by Dr. Andrew Weil, an internationally recognized leader in integrative medicine.

THE PERSON

The 52-year-old Sarver is a 1979 graduate of Sabino High School in Tucson and a 1982 graduate of the University of Arizona. Sarver earned his bachelor's degree in business administration, and became a certified public accountant in 1983.

Sarver and wife Penny have three sons, Max, Jake and Zach. On their first date, Robert invited Penny to watch the NCAA Men's Basketball Tournament at his house. Sarver is a "soccer dad," who can regularly be found at one of his three boys' soccer games or coaching his sons in the Jr. Suns league at the YMCA.



PERSONNEL



Jason Rowley

Chief Operating Officer Phoenix Suns

Jason Rowley completed his first season as the Suns' President and his sixth season overall with the team. As President, Rowley is responsible for supervising all business operations of the Suns and oversees the club's interests in the management of US Airways Center, the Legends Entertainment District, and affiliated entities. Rowley previously served as the team's Chief

Operating Officer, as well as its Senior Vice President and General Counsel.

Rowley began his career in 2001 with the law firm of Snell & Wilmer in Phoenix, and while there he represented the Suns' current ownership group in their acquisition of the club in 2004. At Snell, his practice included private and public mergers and acquisitions, complex real estate transactions, securities regulation, entity formation, commercial contracts and general business law.

After leaving Snell, Rowley served two years as corporate counsel for The Van Tuyl Group, the nation's largest privately held automotive retailer. While at Van Tuyl, his practice focused on real estate and dealership acquisitions and development, as well as general corporate and contract law.

Rowley earned his bachelor's degree in 1994 from the University of Arizona. After graduation, Rowley joined the United States Navy, an experience he considers one of the proudest and most formative of his life. He worked as an intelligence analyst with the Commander 3rd Fleet Intelligence Division until his honorable discharge in 1998. He then returned to the University of Arizona to pursue his law degree, graduating in 2001.

Rowley is involved in a number of civic organizations. He is a Thunderbird, the non-profit group that hosts the Waste Management Phoenix Open, serves on the Board of Phoenix Suns Charities, and also serves on the Downtown Phoenix Partnership board. He was named the 2011 Phoenix Father of the Year by the Phoenix Father's Day Council.

PERSONNEL





Amber Cox

President and COO, Phoenix Mercury

Amber Cox enters her ninth season overall with the Phoenix Mercury and second season with the joint title of President and Chief Operating Officer, putting her in charge of all business and basketball operations. Cox joined the franchise prior to the 2005 season, one year before then-Head Coach Paul Westhead and assistant Corey Gaines introduced "The System" to

Phoenix. As the Mercury revolutionized the WNBA on the court with an up-tempo brand of basketball, Cox similarly revolutionized the branding of the Mercury product off the court.

Beginning her stint with the franchise as Director of Marketing for five seasons, Cox aggressively expanded the fan base, reaching not just female fanatics but mainstream sports fans as well, most recently with the "Man Up" and "Basketball is Basketball" campaigns. Also in her marketing role, Cox was actively involved in the 2009 LifeLock partnership, which became the first marquee partner of any American professional sports franchise, a trend that was subsequently followed by six other WNBA teams and through a league-wide initiative in 2011.

Upon her arrival in Phoenix, Cox also contributed to the marketing efforts of the Phoenix Roadrunners, the Valley's former minor league hockey team, from 2006-09.

Most recently, Cox directed the marketing and sales initiatives surrounding the selection of 6-foot-8 superstar Brittney Griner first overall in the 2013 WNBA Draft, leading to record-setting sales, website viewership and media impressions.

Recognizing her tremendous success and quick climb in the business industry the *Phoenix Business Journal* named Cox to its Forty-Under-40 Class of 2012.

Before joining the professional ranks, Cox served on the collegiate level as assistant director of athletics in charge of media relations and development at Columbia College in Columbia, Mo. She administered statewide marketing strategies to promote five sports and built internal promotion programs targeting students, faculty and staff. Her duties also included managing the sports information office and game operations, as well as serving as coordinator of the athletic department's fundraising and community relations efforts.

While in Missouri, she also served as the Sports Information Director for the American Midwest Conference (AMC) and the National Association of Intercollegiate Athletics (NAIA) Region V. She was responsible for the compilation and distribution of weekly statistical information to 18 member institutions and administered all-conference voting and player of the week selections for six sports.

Prior to that, Cox spent time as an account executive at Visionworks Marketing and Communications, supervising all phases of development plans for the firm's clients in addition to serving as the financial officer.

A Missouri native, Cox earned her bachelor's degree in communications/journalism and master's degree in business administration from William Woods University in Fulton, Mo.



Ann Meyers Drysdale

Vice President, Phoenix Mercury Vice President, Phoenix Suns

One of the true pioneers in women's basketball, Hall of Famer and award-winning broadcaster Ann Meyers Drysdale enters her second season as Vice President of both the Phoenix Mercury and the Phoenix Suns. The role follows five successful seasons as General Manager for the Mercury where she constructed the franchise's two WNBA championship

teams in 2007 and 2009.

Enshrined in the Naismith Basketball Hall of Fame in Springfield, Mass., as a player in 1993, Meyers Drysdale's basketball resume enters its fifth decade, which she documented in her autobiography "You Let Some Girl Beat You?" released in conjunction with the 40th anniversary of Title IX in the summer of 2012.

Meyers Drysdale's storied basketball life began when she became the first-ever high school player to make a United States National Team in 1974 and later was the first woman to receive a full athletic scholarship from UCLA. The UCLA basketball legend was a fourtime Kodak All-American, the first male or female to achieve that honor. Upon graduation, she held 12 of 13 school records and led the Bruins to a national championship in 1978. Meyers Drysdale became the first female to be named in the school's athletics Hall of Fame and had her jersey No. 15 retired. In addition to her basketball accomplishments, Meyers Drysdale competed in volleyball and won a national championship title in track in 1975.

As a standout player, the 5-9, 140-pound guard represented the United States in the 1976 Olympics, 1975 and '79 Pan American Games, and the 1975 and '79 World Championships. As part of the first women's US Olympic Basketball team, Meyers Drysdale earned a silver medal at the Montreal Games in 1976.

Meyers Drysdale remains the only female to sign a free-agent contract with an NBA team when she signed with the Indiana Pacers in 1979. After being released by the Pacers, she served as a color commentator for the Pacers broadcasts and was the first woman to broadcast an NBA game.

In 1978 she became the first player drafted in the Women's Professional Basketball League (WBL) and resumed her playing career with the New Jersey Gems, where she was named MVP after leading the league in steals and averaging 22.2 points. She also took home the title as one of only two women to win the ABC Sports Superstars competition three years in a row from 1981-1983 and was the only woman to participate in the men's competition.

Meyers Drysdale has established herself as an expert analyst on ESPN, NBC, ABC, FOX Sports and CBS and has done commentary for men's and women's basketball, softball, tennis, volleyball and baseball since 1979. Her illustrious broadcasting resume includes the 1984, 2000, 2004, 2008 and 2012 Summer Olympics as well as a stint as a broadcaster for the 1988-89 Loyola Marymount men's basketball team, coached by former Mercury Head Coach Paul Westhead and featuring current Mercury General Manager and Head Coach Corey Gaines, a guard on the team. In 2006, her incredible sports journalism contributions were honored as the winner of the United States Sports Academy's (USSA) Ronald Reagan Media Award, joining an elite group of winners that includes Howard Cosell, Bob Costas, Keith Jackson, Frank Deford and Rupert Murdoch.

In 2012, the U.S. Basketball Writers Association renamed its Women's National Player of the Year Award, the Ann Meyers Drysdale National Player of the Year Award, in honor of her impact in the sport. Current Mercury center Brittney Griner won the award in 2013.

Meyers Drysdale has five sisters and five brothers, including brother Dave Meyers, who played college basketball at UCLA under legendary coach John Wooden and won two NCAA Championships with teammate Bill Walton. He played five seasons (1975-80) for the Milwaukee Bucks after being one of four players traded from the Los Angeles Lakers for Kareem Abdul-Jabbar in 1975.

In 1986, Annie married former Los Angeles Dodgers Hall of Famer pitcher Don Drysdale and took the name Ann Meyers Drysdale. It was the first time that a married couple was members of their respective sports' Hall of Fame. The Southern California native and Drysdale, who passed away in 1993, have three children together: sons Don Jr. (D.J.) and Darren, and daughter Drew.

Media Guide 2013

PERSONNEL



Ann Meyers Drysdale

UCLA

- 1975-78 First four-time Kodak All-American (Male or Female)
- 1978 NCAA National Champion
- 1978 UCLA Athlete of the Year and Outstanding Basketball Player
- 1978 Broderick Award for Outstanding Collegiate Basketball Player
- 1978 Broderick Award for Outstanding Female Athlete
- Competed in Volleyball (1977-78), Track and Field (1975, 1979);
 1975 National Champions

AAL

- 1977, '78, '79 Three-time MU and National Champions for Anna's Banana's MVP 1978
- 1972, '73, '74 National General West

INTERNATIONAL TEAMS

- 1974 First high school player to make the USA National team, toured US vs. Soviets
- 1975, 1979 World Championship Games (Columbia 8th place, Korea – Gold Medal, captain)
- 1975, 1979 Pan Am Games (Mexico City Gold Medal, Puerto Rico – Silver Medal, captain; first woman to carry flag for USA 1979)
- 1975, 1979 Jones Cup (Taiwan two Gold Medals, captain in 1979)
- 1976 Olympic Games (Montreal Silver Medal; first time for Women's Basketball in the Olympics)
- 1977 World University Games (Bulgaria Silver Medal)
- 1979 Spatikade Games (Russia Silver Medal, captain)

PROFESSIONAL

- 1978 Number one player drafted in the WBL (first women's professional basketball league)
- 1979 Signed as a free-agent with the Indiana Pacers of the NBA; first and only woman to do so
- 1979-80 Signed with the New Jersey Gems of the WBL; MVP of the League

WOMEN'S SUPERSTARS

- 1979 Fourth-place finish
- 1980, '81, '82 First-place finish
- 1981 World Superstars, first and only woman to compete

SPEAKING

Has made presentations to athletic and corporate groups, including:

- AAU National Basketball Tourn.
- Nike Women's Sports Conference
- US Bank
- · Merrill Lynch
- New York Athletic Club
- · University of Nebraska

BROADCASTING

Worked both Men's and Women's basketball, softball, tennis, volleyball and soccer in her career that began in 1979.

- 1979-80 (12 games) Indian Pacers, color commentator; first woman on an NBA broadcast
- 1980-81 University of Hawaii Men's Basketball; color commentator
- 1982 Versatile Video; commentator
- 1983 Parade Magazine; co-host
- 1983 Metro Sports on ESPN, UCLA Men's Basketball; color commentator
- 1983-84, 87-89 ESPN, Women's Softball Nationals; color commentator
- 1984 ABC, Olympics, Los Angeles
- 1984 CBS, Men's Basketball and Women's NCM Basketball Finals, color commentator and features
- 1984 ESPN, Women's Regional Basketball Finals, semifinals for the NCAA Final; color commentator
- 1984 WTTV Indiana, Pre-game for Men's US Olympic Basketball vs. the NBA Pros; co-host
- 1984 ABC, Women's Olympic Basketball
- 1985 Sportstime, Big 8 Women's Basketball Finals
- 1985-89 ESPN, Women's West Regional Basketball Finals
- 1985-87 Sportsvision, No. 1 color commentator for Chicago-area college sports
- 1985-95 Prime Ticket, Women's collegiate basketball and softball
- 1986, '90, '94 WTBS, Goodwill Games
- 1988-89 SportsChannel, Loyola Marymount Univ. Men's Bball
- 1989-1990 KMPC Radio and UCLA Men's Basketball
- 1992-97 CBS TV Men's and Women's NCAA Basketball
- 1992-94 Creative Sports, Men's and Women's NCAA Basketball
- 1994 CBS TV Women's NCAA Volleyball
- 1994-96 ABC-TV, NCAA Women's Basketball
- 1994-96 NBC-TV, Hoop-It-Up
- 1996-Present ESPN, Women's NCAA Basketball, Regionals, Finals
- 1997-2003 NBC-TV, NBA, WNBA
- 2000, 2004, 2008 NBC-TV, Olympics

INDUCTIONS

- 1985 Orange County Sports Hall of Fame
- 1986 Cincinnati Sports HOF
- 1987 UCLA Sports Hall of Fame; first woman inducted
- · 1987 Women's Sports Hall of Fame; first team athlete inducted
- 1990 California High School Sports Hall of Fame
- 1993 National Basketball HOF
- 1995 National High School HOF
- 1996 Catholic Youth Organization Hall of Fame
- 1999 First class, Women's Basketball Hall of Fame
- 2007 First class, FIBA HOF

PERSONAL

- · Ann Elizabeth Meyers Drysdale
- · Graduate of Sonora High School
- Graduate of UCLA.
- · Sons: Don, Jr., Darren
- · Daughter: Drew
- Born: March 26,1955
- · Height: 5 feet, 9 inches
- Married in 1986 to the late Baseball Hall of Famer Don Drysdale



Corey Gaines

General Manager and Head Coach

Entering his sixth season as Head Coach of the Phoenix Mercury, Corey Gaines is the longest-tenured coach in franchise history and the all-time winningest coach for the Mercury, surpassing the legendary Cheryl Miller in 2011. Following the 2011 season, Gaines was given authority over player personnel when he was named General Manager in addition to his coaching responsibilities.

Gaines also serves as an assistant coach for the NBA's Phoenix Suns.

A 23-year veteran of the up-tempo, fastbreak style of play which has become a Phoenix staple, Gaines learned the system at Loyola Marymount as the point guard for Paul Westhead, the "Guru of Go." Westhead took over as head coach of the Mercury in 2006 and Gaines followed his mentor as the club's top assistant in charge of an offense that set WNBA records for scoring average in both 2006 (87.1) and 2007 (89.0).

After winning the first WNBA championship in franchise history in 2007, Gaines was named the seventh head coach in team history and in 2009 led the Mercury to its second title. The Mercury was the first team to secure a spot in postseason play that season and entered the playoffs as the WNBA's top seed, eventually defeating the Indiana Fever in five games in the WNBA Finals to hoist the 2009 championship trophy at US Airways Center on Oct. 9, 2009.

The Mercury has led the league in scoring in six of the eight seasons Gaines has been on the sideline as an assistant or head coach, setting league records four times, and establishing a style of play that is being replicated throughout the league.

As a collegiate athlete, the Los Angeles native spent his first three seasons at UCLA alongside Reggie Miller before transferring to LMU in 1986, redshirting during the 1986-87 campaign and starting at point guard the following season when he engineered a 26-game win streak as a teammate of Bo Kimble and Hank Gathers.

Gaines was originally selected by the Seattle Supersonics in the third round (65th overall) of the 1988 NBA Draft and spent five seasons with five different NBA teams, earning him a trip to the 1994 NBA Finals with the New York Knicks. Gaines competed 12 years internationally, including a stint as the starting point guard with Scavalini in Italy, playing against a Benetton team, which was coached at the time by former Phoenix Suns Head Coach Mike D'Antoni.

The 46-year-old re-joined Westhead in the ABA with the Long Beach Jam in 2003, serving as a player and an assistant helping the team to a championship. Gaines coached a squad with six current and former NBA players including Matt Barnes, Matt Carroll, Yuta Tabuse and Dennis Rodman.

PERSONNEL





Julie Hairgrove Assistant Coach

Top assistant Julie Hairgrove enters her ninth season with the Phoenix Mercury. Prior to joining the WNBA, she spent two seasons as an assistant coach at Loyola Marymount University.

As a college athlete, Hairgrove was a key contributor as a four-year starter at the University of Arizona, helping lead the Wildcats to the NCAA tournament in each of her four seasons. Hairgrove also served as team captain for three seasons.

In addition to playing basketball, Hairgrove worked as an assistant coach at Lute Olson's basketball camps and served on the Student-Athlete Advisory Board. She completed her bachelor's degree in social and behavioral sciences in communication and minored in business.

Hairgrove is the granddaughter of NCAA Hall of Famer and former University of Arizona coach Lute Olson. She and her husband Mike are the proud parents of three daughters, Madison (7), Hailey (5) and Grace (3).



Earl Cureton Assistant Coach

Earl Cureton enters his fifth season as a WNBA assistant coach and second on the Mercury sideline. Cureton previously worked for the Charlotte Sting from 2005-06 and for the Detroit Shock in 2009 where he worked under Rick Mahorn and coached current Mercury guard/forward Alexis Hornbuckle.

A 12-year NBA veteran, Cureton was originally drafted by the Philadelphia 76ers with the 58th overall pick in the 1979 NBA Draft. Known as "The Twirl," the 6-9 forward was a part of two NBA championships teams, the 76ers in 1982-83 and the Houston Rockets in 1993-94. Cureton also played for the Pistons, Bulls, Clippers, Hornets and Raptors during his career.

A basketball journeyman, Cureton has made coaching stops in the NBA, United States Basketball League, Continental Basketball Association following his retirement from the NBA in 1997, and was an assistant coach with the ABA's Long Beach Jam, alongside current Mercury Head

Coach Corey Gaines and under former Mercury Head Coach Paul Westhead. When Westhead left to become an assistant for the Orlando Magic, Cureton took over as head coach and led the Jam to an ABA Championship along with Gaines.

Most recently, Cureton served as an analyst for FOX Sports Detroit.

Cureton played collegiately at Division I Robert Morris University before transferring to University of Detroit Mercy for his final two seasons under head coach Dick Vitale.



Tamara Poole Head Athletic Trainer

A veteran of athletic training and sports medicine in women's professional sports, Tamara Poole enters her eighth season with the Mercury as Head Athletic Trainer. Just the second head trainer in Mercury history, Poole serves as a medical liaison with the team's medical and organizational staff and focuses her daily energy on injury prevention and management.

Prior to joining the Mercury staff, Poole served as Head Athletic Trainer of the WNBA's Connecticut Sun, Seattle Storm and served two seasons with the Charlotte Sting. Poole's experience also includes stints in the CBA, ABL and Italian Women's Professional League.

Poole graduated from California State Dominguez Hills in 1995 with a degree in physical education with an emphasis in athletic training and a minor in biology.



Pro Advantage Training

Pro Advantage Training, a leader in sports-performance training, is providing Strength and Conditioning training for the Mercury for the second-straight season.

Pro Advantage was founded in 2000 by Keith Wilson, former Strength and Conditioning Coordinator for the Arizona Diamondbacks and Milwaukee Brewers. Pro Advantage has training

facilities in Tempe and Gilbert and has grown to the level of working with international and domestic athletes from the NBA, WNBA, MLB. NFL. AFL and PGA.

In addition to working with professional athletes, Pro Advantage Training has very successful college, high school, youth and post-rehab training programs.

For more information about Pro Advantage Training, please visit www.proadvantagetraining.com.



PLAYERS





2013 PHOENIX MERCURY OFFICIAL ROSTER

MERCURY ALPHABETICAL ROSTER

NO.	PLAYER	POS.	HT.	WT.	BIRTHDATE	EXP	FROM/YEAR
24	DeWanna Bonner	G/F	6-4	137	08/21/1987	4	Auburn '09
33	Jalana Childs	F	6-2	192	04/13/1990	R	Kansas State '12
4	Candice Dupree	F	6-2	175	08/16/1984	7	Temple '06
40	Megan Frazee	F	6-3	182	03/29/1987	2	Liberty '09
54	Nikki Greene	F/C	6-4	198	09/06/1990	R	Penn State '13
42	Brittney Griner	C	6-8	199	10/18/1990	R	Baylor '13
14	Alexis Hornbuckle	G	5-10	164	10/16/1985	5	Tennessee '08
22	Chardé Houston	F	6-0	180	04/10/1986	5	Connecticut '08
25	Ify Ibekwe	F	6-2	149	10/05/1989	1	Arizona '11
12	Lynetta Kizer	F	6-4	230	04/04/1990	1	Maryland '12
99	Samantha Prahalis	G	5-7	133	01/23/1990	1	Ohio State '12
3	Diana Taurasi	G	6-0	163	06/11/1982	9	Connecticut '04
13	Penny Taylor	F	6-1	165	05/24/1981	10	Australia
34	Krystal Thomas	C	6-5	210	06/10/1989	2	Duke '11
5	Erin Thorn	G	5-9	140	05/19/1981	10	BYU '03

Head Coach: Corey Gaines (Loyola Marymount)

Assistant Coach: Julie Hairgrove (Arizona), Earl Cureton (Detroit Mercy)
Athletic Trainer: Tamara Poole (Cal. State-Dominguez Hills)
Strength And Conditioning Coach: Pro Advantage Training

NUMERICAL ROSTER

3	Diana Taurasi	14	Alexis Hornbuckle	34	Krystal Thomas
4	Candice Dupree	22	Chardé Houston	40	Megan Frazee
5	Erin Thorn	24	DeWanna Bonner	42	Brittney Griner
12	Lynetta Kizer	25	Ify Ibekwe	54	Nikki Greene
13	Penny Taylor	33	Jalana Childs	99	Samantha Prahalis



DEWANNA BONNER

GUARD/FORWARD

HEIGHT: 6-4 WEIGHT: 137

BIRTHDATE: August 21, 1987 BIRTHPLACE: Fairfield, Alabama COLLEGE: Auburn WNBA EXP: 4 years

ACQUIRED: Signed a multi-year contract extension as a restricted free

agent on April 11, 2013

24



WNBA REGULAR SEASON/CAREER HIGHS

Points
Field Goals Made
Field Goals Attempted
Three Point Field Goals Made
Three Point Field Goals Attempted
Free Throws Made
Free Throws Attempted
Offensive Rebounds
Defensive Rebounds
Total Rebounds
Assists
Steals
Blocks
Minutes Played

2012 SEASON HIGHS

38 at SAN, 7/3 **12** at CON, 9/7

28 vs. ATL, 7/7 6 at CON, 9/7 11 at CON, 9/7

13 at SAN, 7/3 13 at SAN, 7/3

7 vs. ATL, 7/79 Three Times

15 vs. ATL, 7/7 **6** Twice **6** vs. ATL, 7/7

4 at ATL, 5/31 **48** vs. ATL, 7/7 CAREER HIGHS

38 at SAN, 7/3/12 **12** at CON, 9/7/12

28 vs. ATL, 7/7/12

6 at CON, 9/7/12 11 at CON, 9/7/12

13 at SAN, 7/3/12 **13** at SAN, 7/3/12

7 vs. ATL, 7/7/12

12 vs. ATL, 5/28/10 **15** vs. ATL, 7/7/12

6 Twice

6 vs. ATL, 7/7/12 **5** vs. SAN, 8/20/11

48 vs. ATL, 7/7/12



DEWANNA BONNER (CONTINUED)

WNBA CAREER

CAREER CAPSULE

- WNBA champion (2009)
- Three-time WNBA Sixth Woman of the Year (2009, 2010, 2011)... Only player in league history to win the award multiple times... Only
 player in league history to win a voted-on postseason award in three consecutive seasons
- Matched or outscored opponent's entire bench nine times when coming off the bench herself
- Has scored at least 20 points off the bench eight times, the most in franchise history... Owns five of the top nine scoring efforts off the bench in franchise history
- June 6, 2009: Became first rookie in franchise history to record a double-double in a WNBA debut with 16 points and 11 rebounds
- Owns franchise record for career double-doubles (19)
- Owns 23 career double-digit rebound games, the most in franchise history
- Owns the highest career rebounding average in franchise history (6.5)
- Owns the third-highest career blocked shots average in franchise history (1.0)
- Owns 10 career 20-point, 10-rebound games, the most in franchise history
- Recorded five 20-point, 10-rebound games during the 2012 season, tying Jennifer Gillom's record for the most in a single-season
- One of just five players in franchise history to record multiple 30-point games in a single season (three in 2012). Others: Taurasi, Taylor, Pondexter, Gillom, Reed
- Signed a multi-year contract extension as a restricted free agent on April 11, 2013
- Originally selected with the fifth overall pick (first round) in the 2009 WNBA Draft on April 9, 2009

2012 WNRA SFASON

- Recorded career highs in scoring (20.6), rebounding (7.2), assists (2.2), steals (1.7) and minutes played (35.2)
- Averaged 20.6 points per game, second-most in WNBA for the 2012 season
- Scoring average increased 9.9 points per game from last season (10.7 in 2011), the fourth-largest scoring jump in WNBA history and the largest since Janeth Arcain in 2001 (10.1)
- First player not named Diana Taurasi to lead the Mercury in scoring since 2004.
- Recorded three 30-point efforts, including a WNBA season-high 38 points on July 3 at San Antonio, the most in the WNBA since July 18, 2010
- One of just five players in franchise history to record multiple 30-point games in a single season (2012). Others: Taurasi, Taylor, Pondexter, Gillom, Reed
- 20+ points in a single-season career-high 18 games, including a career-best streak of seven straight from Aug. 30-Sept. 18... Posted two
 streaks of at least six consecutive games with 20+ points (other: June 23-July 7)
- 17+ points in 26 games, including a career-best streak of 13 straight (May 31-July 7)
- Recorded 19 straight double-digit scoring efforts to start the season, the longest streak overall of her career
- Five 20-point, 10-rebound games, tying Jennifer Gillom's record for the most in a single-season... Owns a franchise-record 10 for her career
- Recorded five double-doubles...owns 19 for her career, the most in franchise history
- Three-time Sixth Woman of the Year started a career-high 32 games in place of the injured Penny Taylor (torn left ACL).
- 41 CAREER STARTS: 19.0 points, 7.5 rebounds
- 91 GAMES OFF BENCH: 11.1 points, 6.1 rebounds
- Played a league-high 35.0 minutes per game, the second-highest average in franchise history (35.8-Michele Timms, 1997)
- Led the league in free throws made (184) and free throws attempted (216)
- JUNE: 21.4 points, 7.6 rebounds
- SEPTEMBER: 22.1 points per game, second-highest average in the month in franchise history, highest when playing at least six games in the month of September.
- July 7: Only the third effort of at least 27 points and 15 rebounds in franchise history
- July 3: Perfect 13-of-13 from the free throw line, tying the second-most made free throws in a game without a miss in franchise history.
- Twice named Western Conference Player of the Week (June 4 and Sept. 4)... three career

COLLEGE CAREER

- Led the SEC in scoring in 2008-09, becoming the first Auburn player to do so
- As a senior in 2008-09, posted averages of 21.1 points (9th- NCAA Division I) and 8.5 rebounds in 33.0 minutes per game
- Was one of eight players in the country ranked in the top 25 in scoring and top 80 in rebounding in 2008-09
- Posted eight double-doubles in 2008-09
- Second player ever at Auburn to lead the team in scoring and rebounding all four years (Becky Jackson, 1981-84)
- Started all 126 games in which she appeared at Auburn
- Set an Auburn career scoring record with 2,162 points (prev. Becky Jackson)
- Set an Auburn single-season scoring record of 716 points (prev. Carolyn Jones)



- Ranks second on Auburn's all-time rebounding list with 1,047 total rebounds
- Her 600 career free throws stands as a school record, surpassing the previous mark by more than 150 made free throws
- Averaged 17.2 points and 8.3 rebounds in four seasons at Auburn

DEWANNA BONNER (CONTINUED)

- SEC Player of the Year (2009)
- Naismith, Wooden and Wade Award Finalist (2009)
- State Farm/WBCA All-America First Team (2008-09)
- USBWA and ESPN.com First Team All-American (2008-09)
- AP Second Team All-American (2008-09)
- Honorable Mention All-American (2007-08)
- Three-time First Team All-SEC (2008-09, 2007-08, 2006-07)
- Associated Press First Team All-SEC (2007-08)
- SEC All-Tournament Team (2007-08)
- SEC All-Freshman Team (2005-06)

INTERNATIONAL/NATIONAL TEAM

- Spent the 2012-13 offseason playing for Nadezhda Orenburg in Orenburg, Russia... Ranked second in rebounding (10.5 rebounds per game) during Euroleague play... Averaged 15.8 points in 34.7 minutes played per game
- Spent the 2011-12 offseason playing for Perfumerias Avenida in Salamanca, Spain... Ranked second in scoring (19.3 points per game) and third in rebounding (9.6) during Euroleague play
- Named a 2012 Euroleague All-Star
- Named the 2011 top shooting guard in Europe by Eurobasket.com
- Spent the 2010-11 offseason playing for Rivas Ecopolis in Madrid, Spain... Ranked third in scoring (18.8 points per game) and ninth in rebounding (8.5 rebounds) for Euroleague play
- Named a 2011 Euroleague All-Star
- Spent 2009-10 offseason playing for Frisco Sika Brno in Brno, Czech Republic
- Gold medalist USA Basketball U21 National Team FIBA Americas U21 Championship
- Gold medalist USA Basketball U20 National Team in FIBA Americas U20 Championship

PERSONAL

- Daughter of LaShelle Bonner and Greg McCall
- Has three siblings: two sisters (Vin'Centia Dewberry & Erica Mccall) and one brother (Justin Mccall)
- Wears No. 24 in honor of her mother, who wore the number in high school
- Attended Fairfield High School in Fairfield, AL, where she became the first athlete in school history to have her jersey retired on April 24, 2009
- · Aside from basketball, enjoys volleyball and cooking

CAREER SEASON STATISTICS

			FIELD	GOALS	3-	3-PT F.G.'S			E THI	ROWS		REBC	UND	S		MIS	CELL	ANE(OUS		SCORING	
YEAR TEAM	G	MIN	FG FC	A PCT	FG	FGA	PCT	FT	FTA	PCT	OFF	DEF	TOT	RPG	AST	APG	PF	DQ	STL	BLK	PTS PPG	
2009 PHOENIX	34	724	127 27	8 .457	2	13	.154	125	154	.812	70	126	196	5.8	13	0.4	70	0	23	25	381 11.2	
2010 PHOENIX	32	813	132 28	4 .465	19	53	.358	100	119	.840	67	129	196	6.1	40	1.3	58	0	22	37	383 12.0	
2011 PHOENIX	34	857	120 27	9 .430	35	102	.343	90	99	.909	62	176	238	7.0	27	8.0	61	0	34	36	365 10.7	
2012 PHOENIX	32	1120	212 58	2 .364	52	184	.283	184	216	.852	55	175	230	7.2	71	2.2	46	0	54	28	660 20.6	
TOTALS	132	3513	591 14	3 .415	108	352	.307	499	588	.849	254	606	860	6.5	151	1.1	235	0	133	126	1789 13.6	

CAREER PLAYOFF STATISTICS

			FIE	LD G	OALS	3-	PT F	.G.'S	FRE	E TH	ROWS		REBC	UND	S		MIS	CELL	.ANE	DUS		SCO	RING
YEAR TEAM	G	MIN	FG	FGA	PCT	FG	FGA	PCT	FT	FTA	PCT	OFF	DEF	TOT	RPG	AST	APG	PF	DQ	STL	BLK	PTS	PPG
2009 PHOENIX	11	186	34	69	.493	0	1	.000	29	35	.829	17	30	47	4.3	3	0.3	13	0	5	6	97	8.8
2010 PHOENIX	4	91	11	24	.458	3	4	.750	5	6	.833	3	10	13	3.3	2	0.5	14	0	3	7	30	7.5
2011 PHOENIX	5	179	23	66	.348	5	23	.217	12	14	.857	11	36	47	9.4	6	1.2	10	0	7	6	63	12.6
TOTALS	20	456	68	159	.428	8	28	.286	46	55	.836	31	76	107	5.4	11	0.6	37	0	15	19	190	9.5

CAREER FINALS STATISTICS

			FIE	LD G	OALS	3-	PT F.	G.'S	FRE	E TH	ROWS		REBO	UNE	S		MIS	CELL	.ANE	OUS		SCO	RING
YEAR TEAM	G	MIN	FG	FGA	PCT	FG	FGA	PCT	FT	FTA	PCT	OFF	DEF	TOT	RPG	AST	APG	PF	DQ	STL	BLK	PTS	PPG
2009 PHOENIX	5	75	11	25	.440	0	0	_	15	19	.789	7	9	16	3.2	1	0.2	6	0	2	5	37	7.4
TOTALS	5	75	11	25	.440	0	0	_	15	19	.789	7	9	16	3.2	1	0.2	6	0	2	5	37	7.4

PLAYERS



CANDICE DUPREE

FORWARD

HEIGHT: 6-2 COLLEGE: Temple WEIGHT: 175 WNBA EXP: 7 years

BIRTHDATE: August 16, 1984 Signed a multi-year contract ACQUIRED:

BIRTHPLACE: Midwest City, Oklahoma extension on Sept. 21, 2012





WNBA REGULAR SEASON/CAREER HIGHS

Points Field Goals Made Field Goals Attempted Three Point Field Goals Made Three Point Field Goals Attempted Free Throws Made Free Throws Attempted Offensive Rebounds **Defensive Rebounds Total Rebounds** Assists Steals Blocks

Minutes Played

2012 SEASON HIGHS

31 at TUL, 5/22

14 at TUL, 5/22

21 at TUL, 5/22

1 at LA, 6/8

4 Three Times

5 Twice

4 vs. MIN, 9/21

7 Three Times

10 Twice

4 Twice

2 Three Times

4 vs. LA, 5/26

37 Twice

CAREER HIGHS

32 at MIN, 7/24/10 14 at TUL, 5/22/12

26 at DET, 7/10/07

3 Twice

5 Twice

10 Three times

12 Twice

8 Twice

14 vs. IND, 8/7/07

20 vs. IND, 8/7/07

7 vs. DET. 8/31/08

5 at SAC, 7/7/09

4 Four Times 52 vs. SEA, 7/14/10



CANDICE DUPREE (CONTINUED)

WNBA CAREER

CAREER CAPSULE

- Three-time WNBA All-Star (2009, 2007, 2006)
- Has appeared in all 34 games in five of her seven seasons
- Has started all but four games she has played in, including all 34 in four of the last five seasons.
- Started 151 consecutive games from Aug. 5, 2007-June 17, 2012, ninth longest streak in WNBA history
- Started 77 consecutive games in a Mercury uniform (May 15, 2010-June 17, 2012), fifth-longest streak in franchise history (105-Jennifer Gillom)
- Holds Mercury franchise record for highest field goal percentage in a season (.664, 2010), which is the second-best performance in league history
- Holds Mercury franchise record for most field goals made in a game without a miss (9; June 12, 2010)... Made 14 consecutive field goals from June 10-12, 2010, tying the second-best performance in WNBA history
- Owns 21 double-digit rebound games in a Mercury uniform, second-most in franchise history (Bonner-23)
- Holds three of the top four single-game rebounding performances in franchise history, including a franchise-record 19 rebounds on Sept. 3, 2011
- Owns 21 career 20-point, 10-rebound performances and seven with the Mercury, third-most in franchise history (Bonner-10, Jennifer Gillom-8)
- Owns 48 career double-doubles, including a franchise record 20 in a Mercury uniform
- Recorded a single-season franchise record 10 double-doubles in 2011, including a franchise record four consecutive from June 10-21
- Owns franchise record for highest field goal percentage in a Mercury career (.584)
- Made 32 consecutive free throws from July 24, 2010-June 10, 2011, tying the fourth longest streak in franchise history
- A four-time Western Conference Player of the Week
- WNBA All-Rookie Team (2006)
- Signed a multi-year contract extension on Sept. 21, 2013
- Was acquired from Chicago on March 30, 2010 in a three-team trade that sent Cappie Pondexter and Kelly Mazzante to New York
- Originally selected sixth overall (first round) by the Chicago Sky in the 2006 WNBA Draft... Was the first draft pick in Chicago franchise history

2012 WNBA SEASON

- Missed 21 games due to a left knee injury... Had missed just one game in her career entering the season
- Missed 21 of the last 25 games after missing just one game in her team's previous 212
- Before injury: Scored double figures in eight straight games to start the season
- At least 13 points in seven straight games May 20-June 8, her longest streak in a Mercury uniform and longest overall since June 9-July 12, 2007 with Chicago (13 games)
- Recorded one back-to-back 20-point performance, owns six for her career, all coming with the Mercury
- One 30-point performance in 2012... two career (other: 32, July 24, 2010 at MIN)
- Shot better than 50 percent seven times... Better than 60 percent five times... Owns franchise record for highest field goal percentage in a Mercury career (.584)
- Recorded two double-doubles in 13 games played... owns 48 career... franchise-record 20 with Mercury
- Recorded two double-digit rebound performances... owns 21 with the Mercury, second-most in franchise history (Bonner-23)
- MAY 26: Blocked a career-high-tying four shots against the formidable front line of Los Angeles
- MAY 22: Career-high 14 made field goals... tied for third-most in a game in franchise history
- SEPT. 21: Signed a multi-year contract extension to remain with the Mercury

COLLEGE CAREER

- Graduated from Temple University, where she played for WNBA great Dawn Staley. The two later became the only coach-player duo to compete against each other in the WNBA in 2006
- As a senior, played in every game for the Owls, averaging 17.4 points and 8.0 rebounds
- In 2006, was nominated for pre-season John R. Wooden Award and pre-season WBCA/State Farm Wade Trophy
- In 2005, was named AP All-American Honorable Mention, Atlantic 10 Player of the Year and Atlantic 10 Defensive Player of the Year
- Two-Time Most Outstanding Player in the Atlantic 10 Tournament (2004, 2005)



CANDICE DUPREE (CONTINUED)

INTERNATIONAL/NATIONAL TEAM

- Spent the 2012-13 offseason playing for Spartak M VR in Moscow, Russia, averaging 14.6 points and 6.6 rebounds in Euroleague play
- Spent the 2011-12 offseason playing for Spartak M VR in Moscow, Russia
- Named the 2011 top power forward in Europe by Eurobasket.com
- Spent the 2010-11 offseason playing for Good Angels in Kosice, Slovakia.
- Averaged a double-double in 2011 Euroleague play with 15.4 points (17th best in Euroleague) and 10.2 rebounds (third best).
- Gold medalist USA Basketball National Team FIBA World Championship for Women 2010
- Spent 2009-10 playing for Good Angels in Kosice, Slovakia. She ranked first in all of Euroleague in rebounding (11.0 rpg) and third in scoring (18.9 ppg)
- Three-time Euroleague Women All-Star (2011, 2010, 2009) and starter in 2010 and 2011. In 2010, started alongside Mercury teammate Diana Taurasi, posting 11 points and a game-high nine rebounds
- Made her debut with USA Basketball Women's National Team in October 2009 at the Ekaterinburg International Invitational in Russia
- Spent 2008-09 offseason playing for Wisla Can-Pack in Krakow, Poland
- Spent 2007-08 offseason playing for Wisla Can-Pack in Krakow, Poland

PERSONAL

- Grew up in Tampa, Florida and owns a home there
- Has a twin sister, Crystal, and younger sister, Shayna
- Is very close to her mother, who she describes as her biggest inspiration and craziest fan
- Has a dog named Little Bit, a Shihpoo (half schitzoo and half toy poodle)
- Her game is often compared to that of Tim Duncan
- One of the most interesting places she's visited is Auschwitz, Poland, near where she played during the 2007-08 and 2008-09 offseasons
- Loves to shop for sneakers

CAREER SEASON STATISTICS

			FIELD G	OALS	3-	PT F.	G.'S	FREE TH	ROWS		REBO	OUND	S		MIS	CELL	ANE	OUS		SCORING
YEAR TEAM	G N	ΛIN	FG FGA	PCT	FG	FGA	PCT	FT FTA	PCT	OFF	DEF	TOT	RPG	AST	APG	PF	DQ	STL	BLK	PTS PPG
2006 CHICAGO 3	34 10	034	186 407	.457	0	5	.000	95 122	.779	55	133	188	5.5	60	1.8	72	0	43	25	467 13.7
2007 CHICAGO 3	33 1	078	210 471	.446	0	5	.000	124 160	.775	79	175	254	7.7	46	1.4	82	1	29	41	544 16.5
2008 CHICAGO 3	34 1	119	208 455	.457	1	7	.143	138 177	.780	77	193	270	7.9	78	2.3	78	0	36	45	555 16.3
2009 CHICAGO 3	34 1	186	204 476	.429	24	62	.387	102 130	.785	76	192	268	7.9	75	2.2	54	0	35	41	534 15.7
2010 PHOENIX 3	34 1	014	231 348	.664	0	1	.000	73 78	.936	75	182	257	7.6	45	1.3	84	0	35	28	535 15.7
2011 PHOENIX 3	34 10	075	198 361	.548	1	6	.167	98 115	.852	86	193	279	8.2	61	1.8	74	1	19	25	495 14.6
2012 PHOENIX 1	13 3	345	71 147	.483	0	1	.000	30 37	.811	16	46	62	4.8	17	1.3	20	0	8	7	172 13.2
TOTALS 2	16 6	251	13082665	491	26	87	299	660 819	806	464	1114	1578	73	382	1.8	464	2	205	212	3302 15 3

CAREER PLAYOFF STATISTICS

			FIE	LD G	OALS	3-	PT F.	G.'S	FRE	TH:	ROWS	- 1	REBC	DUND	S		MIS	CELL	.ANE	OUS		SCORIN	١G
YEAR TEAM	G	MIN	FG	FGA	PCT	FG	FGA	PCT	FT	FTA	PCT	OFF	DEF	TOT	RPG	AST	APG	PF	DQ	STL	BLK	PTS PP	G
2010 PHOENIX	4	129	34	54	.630	0	0	_	15	16	.938	10	23	33	8.3	5	1.3	13	0	6	3	83 20	8.0
2011 PHOENIX	5	163	35	58	.603	0	1	.000	7	8	.875	11	17	28	5.6	3	0.6	16	1	3	4	77 15	.4
TOTALS	۵	202	60	112	616	•	1	000	22	24	017	21	40	61	60	0	0.0	20	1	٥	7	160 17	10

CAREER ALL-STAR STATISTICS

	FIELD GOA Ar team G min FG FGA P					3-	PT F	.G.'S	FRE	E TH	ROWS		REBO	UNE	S		MIS	CELL	.ANE	OUS		SCO	RING
YEAR TEAM	G	MIN	FG	FGA	PCT	FG	FGA	PCT	FT	FTA	PCT	OFF	DEF	TOT	RPG	AST	APG	PF	DQ	STL	BLK	PTS	PPG
2006 CHICAGO) 1	12	4	8	.500	0	0	_	0	0	_	1	4	5	5.0	2	2.0	0	0	1	0	8	8.0
2007 CHICAGO)]	14	4	5	.800	0	0	_	0	0	_	0	4	4	4.0	0	0.0	0	0	1	0	8	8.0
2009 CHICAGO) 1	17	5	12	.417	1	2	.500	1	2	.500	4	2	6	6.0	2	2.0	0	0	1	0	12	12.0
TOTALS	3	43	13	25	.520	1	2	.500	1	2	.500	5	10	15	5.0	4	1.3	0	0	3	0	28	9.3



ALEXIS HORNBUCKLE

GUARD

HEIGHT: 5-10 WEIGHT: 164

ACQUIRED:

BIRTHDATE: October 16, 1985

BIRTHPLACE: Charleston, West Virginia COLLEGE: Tennessee '08

WNBA EXP: 5 years

Acquired from Minnesota in a sign-and-trade deal on Feb. 2,

2012, in exchange for a 2013 second round draft pick



WNBA REGULAR SEASON/CAREER HIGHS

Points Field Goals Made **Field Goals Attempted Three Point Field Goals Made** Three Point Field Goals Attempted Free Throws Made Free Throws Attempted Offensive Rebounds **Defensive Rebounds Total Rebounds** Assists Steals Blocks **Minutes Played**

2012 SEASON HIGHS

13 Twice

5 Five Times

14 vs. IND, 8/25

3 vs. SEA, 7/13

6 vs. SEA, 9/23

5 at NY, 9/5

7 at NY, 9/5

4 Three Times

9 Twice

11 vs. ATL, 7/7

5 Four Times 4 vs. I A. 7/10

2 Four Times 37 vs. ATL, 7/7

CAREER HIGHS

14 Twice

6 at MIN, 9/9/09

14 vs. IND, 8/25/12

3 Twice

6 vs. SEA, 9/23/12

6 Twice

10 at WAS, 9/6/08

7 at PHX, 6/14/08

9 Four Times

15 at PHX, 6/14/08

7 vs. SAN, 8/23/09

7 vs. HOU, 5/17/08

3 vs. NY, 6/25/10

40 vs. NY, 9/10/09

Media Guide 2013



ALEXIS HORNBUCKLE (CONTINUED)

WNBA CAREER

CAREER CAPSULE

- Two-time WNBA Champion (2008-Detroit, 2011-Minnesota)
- Only women's basketball player to win NCAA Championship and WNBA Title in same year
- Best statistical season in 2009 with the Detroit Shock: 6.7 points, 4.9 rebounds and 2.7 assists
- Drafted by the Detroit Shock in the first round (fourth overall) of the 2008 WNBA Draft
- Followed the Shock franchise to Tulsa following the 2009 season... Was traded to Minnesota on July 26, 2010 in exchange for Rashanda McCants
- Acquired by Phoenix on Feb. 2, 2012 in a sign-and-trade deal that sent a 2013 second round draft pick to the Lynx

2012 WNBA SEASON

- The only Mercury player to appear in all 34 games
- Started a career-high 25 games, her first starts since July 3, 2010
- Started 25 consecutive games after serving as a reserve in her previous 52 games
- As a starter: 8.2 points, 5.0 rebounds
- As a reserve: 1.8 points, 1.8 rebounds
- Single-season career-high 11 games with double figure scoring, including a career-best streak of five straight games (July 13-Aug. 25)
- At least four assists in four of the seven games without starting point guard Samantha Prahalis in the lineup...recorded six total games of four assists
- Two efforts (in a span of six games) of at least 10 points, five rebounds, three assists and three steals... four such efforts in her career

COLLEGE CAREER

- Two-time NCAA National Champion with the Tennessee Volunteers (2007, 2008)
- Two-time All-SEC First Team selection (2007, 2008)
- Named to the All-SEC Defensive Team in 2008
- Selected to the SEC All-Tournament Team in 2007
- All-SEC Freshman Team in 2005
- As a freshman was awarded Tennessee's diamond ring for best unifying the team
- After her junior season, joined Chamique Holdsclaw and Tamika Catchings as the only three Lady Vols to amass 900+ points, 500+ rebounds, 350+ assists, 250+ steals and 50+ blocks
- Tennessee's career leader in steals (373)
- Recorded 503 career assists, fourth-most in school history
- Her senior season recorded her 500th career assist in the same NCAA Final Four game that she hit the game-winning shot with 0.3 seconds left to beat LSU and advance to the championship game

INTERNATIONAL/NATIONAL TEAM

- Spent the 2012-13 offseason playing for Elitzur Holon in Israel averaging 18.1 points, 6.5 rebounds and 5.1 assists
- Spent the 2011-12 offseason playing for Hapoel Tel-Aviv in Israel averaging 17.0 points, 7.5 rebounds and 5.2 assists
- Spent the 2010-11 offseason playing for Ramat Hasharon in Israel and later for Tarsus in Turkey
- Spent the 2009-10 offseason playing for PeKa (Finland) and Elizur Holon (Israel)
- Was a member of the 2004 Pan-American games team that won Gold in Brazil

PERSONAL

- Modeled her game after Cynthia Cooper
- Grew up in Dunbar, West Virginia
- Loves almost all music, including R&B, jazz, gospel and hip hop
- Has an older brother
- Used to coach AAU in West Virgina and would like to coach after her WNBA career
- Has a black pit bull named Ali



PLAYERS

ALEXIS HORNBUCKLE (CONTINUED)

CAREER SEASON STATISTICS

		FIELD	GOALS	3-	PT F.	G.'S	FRE	: TH	ROWS		REBO	UND	S		MIS	CELL	ANE	DUS		SCO	RING
YEAR TEAM G N	MIN	FG FG	A PCT	FG	FGA	PCT	FT	FTA	PCT	OFF	DEF	TOT	RPG	AST	APG	PF	DQ	STL	BLK	PTS	PPG
2008 DETROIT 34	747	63 178	.354	16	45	.356	42	66	.636	53	85	138	4.1	71	2.1	97	1	79	10	184	5.4
2009 DETROIT 32 8	850	81 213	.380	25	64	.391	26	48	.542	46	112	158	4.9	86	2.7	93	2	42	9	213	6.7
2010 TULMIN. 28	510	44 12	.341	14	49	.286	24	30	.800	21	51	72	2.6	57	2.0	71	1	41	13	126	4.5
2011 MINNESOTA29 2	208	12 32	.375	5	17	.294	2	4	.500	6	27	33	1.1	16	0.6	30	0	10	3	31	1.1
2012 PHOENIX 34 8	865	86 25	7 .335	26	80	.325	23	38	.605	45	97	142	4.2	68	2.0	98	1	42	17	221	6.5
TOTALS 157 3	3179	286 80	.354	86	255	.337	117	186	.629	171	372	543	3.5	298	1.9	389	5	214	52	775	4.9

CAREER PLAYOFF STATISTICS

	FIELD GOA EAR TEAM G MIN FG FGA F					3-	PT F	.G.'S	FRE	E TH	ROWS	- 1	REBO	UND	S		MIS	CELL	.ANE	OUS		SCO	RING
YEAR TEAM	G	MIN	FG	FGA	PCT	FG	FGA	PCT	FT	FTA	PCT	OFF	DEF	TOT	RPG	AST	APG	PF	DQ	STL	BLK	PTS	PPG
2008 DETROIT	9	220	18	42	.429	6	16	.375	15	20	.750	12	32	44	4.9	19	2.1	21	0	11	7	57	6.3
2009 DETROIT	5	177	22	45	.489	3	9	.333	6	6	1.000	8	22	30	6.0	20	4.0	19	1	9	3	53	10.6
2011 MINNESOT	Ά4	15	3	5	.600	0	1	.000	5	5	1.000	3	2	5	1.3	5	1.3	1	0	0	2	11	2.8
TOTALS	18	412	43	92	.467	9	26	.346	26	31	.839	23	56	79	4.4	44	2.4	41	1	20	12	121	6.7

CAREER FINALS STATISTICS

			FIE	LD G	OALS	3-	PT F	.G.'S	FRE	E TH	ROWS		REBO	DUNE	S		MIS	CELI	.ANE	OUS		SCOI	RING
YEAR TEAM	G	MIN	FG	FGA	PCT	FG	FGA	PCT	FT	FTA	PCT	OFF	DEF	TOT	RPG	AST	APG	PF	DQ	STL	BLK	PTS	PPG
2008 DETROIT	3	76	6	16	.375	2	5	.400	7	10	.700	6	10	16	5.3	10	3.3	6	0	5	3	21	7.0
TOTALS	3	76	6	16	.375	2	5	.400	7	10	.700	6	10	16	5.3	10	3.3	6	0	5	3	21	7.0

PLAYERS



CHARDÉ HOUSTON

FORWARD

HEIGHT: 6-0 WEIGHT: 180

BIRTHDATE: April 10, 1986 BIRTHPLACE: Oceanside, California COLLEGE: Connecticut '08

WNBA EXP: 5 years

ACQUIRED: Acquired in a sign-and-trade deal that sent Phoenix's 2012 second round pick (18th overall) to the Lynx and Minnesota's second round pick (24th) to Phoenix



WNBA REGULAR SEASON/CAREER HIGHS

Points Field Goals Made **Field Goals Attempted Three Point Field Goals Made** Three Point Field Goals Attempted Free Throws Made Free Throws Attempted Offensive Rebounds **Defensive Rebounds Total Rebounds** Assists Steals Blocks

Minutes Played

2012 SEASON HIGHS

26 at WAS, 7/1

9 Three Times

22 Twice

5 Twice

11 Twice

4 Twice

6 Twice

4 at CHI, 6/29

5 vs. ATL, 7/7 8 vs. ATL, 7/7

4 Twice

3 Twice 2 vs. CON, 9/12

39 vs. ATL, 7/7

CAREER HIGHS

26 Three Times

12 at PHX, 7/29/10

23 at PHX, 7/29/10

5 Twice

11 Twice

8 vs. SEA, 9/5/09

9 vs. SEA, 9/5/09

4 Four Times

11 at PHX, 7/29/10

13 Twice

5 at SAC, 6/16/09

5 at NY, 8/23/09

3 Three Times

39 Twice



CHARDÉ HOUSTON (CONTINUED)

WNBA CAREER

CAREER CAPSULE

- WNBA champion (2011-Minnesota)
- 2009 WNBA All-Star
- Named the recipient of the Dawn Staley Community Leadership award in 2011
- Scored 24 points during her Mercury debut, a franchise record for a Phoenix debut
- Acquired by Phoenix on Feb. 24, 2012 in a sign-and-trade deal that also exchanged second round picks between the Mercury and Lynx.
- Selected by Minnesota in the third round (30th overall) of the 2008 WNBA Draft

2012 WNBA SEASON

- Recorded 15 double-digit scoring efforts in 27 games after not recording one in 27 games last season with the Lynx.
- June 23-July 7: SIX straight games of 10+ points, her longest single-season streak since July 12-31, 2009 (six straight)
- Missed seven games due to a left knee injury
- EIGHT GAMES BEFORE SURGERY: 14.3 points
- SIX GAMES BEFORE SURGERY: 15-of-36 (.417) 3FG
- June 29-July 3: Three straight games with at least four made 3-pointers, the longest streak of her career... five total
- Averaged 12.0 points in a Mercury uniform, second-highest average of her career, highest since 2009 (13.1)
- Career average with Minnesota: 9.5
- Recorded four 20-point performances, her most since 2010 (seven)
- Started 15 straight games before her injury, 20 overall, after not starting one in 27 games in Minnesota last season.
- MERCURY DEBUT: Scored 24 points, a franchise record for a Phoenix debut... Career-high five made 3-pointers... Started in place of injured Diana Taurasi

COLLEGE CAREER

- Two-time AP All-America Honorable Mention (2007 and 2008)
- Finished her career at UConn ranked 22nd on the all-time scoring list with 1,365 points and eighth all-time with 132 career blocks
- 2008 Big East Tournament Most Outstanding Player, recording 11.3 points and 7.0 rebounds while shooting 64.0 percent from the field during Uconn's three-game run to the '08 title
- Second Team All-Big East selection as a junior
- 2007 Big East All-Tournament Team
- Finalist for the Naismith Award (2007)
- 2006 Big East Honorable Mention
- Naismith Award Watch List (2006)
- All-Big East Third team as a freshman and Big East All-Freshman Team

INTERNATIONAL/NATIONAL TEAM

- Spent the 2012-13 offseason playing for Maccabi Ashdod in Israel
- Spent the 2011-12 offseason playing for Istanbul University (Turkey) and later Maccabi Ramat Hen (Israel)
- Spent the 2010-11 offseason playing for Good Angels Kosice (Slovakia) and later for Elizur Ramla (Israel)
- Spent the 2009-10 offseason playing for Tarbes (France) and later USK Praha (Czech Republic) and finally USK Praha (Prague)
- Spent the 2008-09 season playing for Raanana Hertzliya in Israel, averaging 23.8 points and 9.8 rebounds per game and was named the
- Member of the Gold Medal-winning Pan American Games team in 2007, the first U.S. squad to capture Gold since 1997

PERSONAL

- Born in Oceanside, Calif.
- Full name is Chardé Lakishia Houston
- Daughter of Dorothy Greene and Terry Houston
- Graduated from the University of Connecticut in 2008 with a degree in Sociology
- Became the all-time leading scorer in California high school history (3,837 points), breaking Cheryl Miller's mark
- Named to the McDonald's, WBCA and Street and Smith's All-American teams in 2004 after scoring 34.6 points per game in her senior season at San Diego High School
- Loves fashior
- Founded Project Y.O.U (Youth Opportunities Unlimited), a non-profit organization that's purpose is to educate, motivate and empower today's youth to uphold the torch of excellence in school and life
- Has her own online business, LoveBodyKarmah.com, selling apparel and jewelry



CHARDÉ HOUSTON (CONTINUED)

CAREER SEASON	STAT	ΓISTI	CS																		
	FI	ELD G	OALS	3-	PT F.	G.'S	FRE	E TH	ROWS		REBO	UND	S		MIS	CELL	ANE	OUS		SCO	RING
YEAR TEAM G MI	N FG	FGA	PCT	FG	FGA	PCT	FT	FTA	PCT	OFF	DEF	TOT	RPG	AST	APG	PF	DQ	STL	BLK	PTS	PPG
2008 MINNESOTA33 58	1 116	236	.492	0	0	_	60	81	.741	27	95	122	3.7	28	8.0	70	0	30	13	292	8.8
2009 MINNESOTA34 79	2 175	376	.465	23	69	.333	72	99	.727	44	142	186	5.5	59	1.7	107	2	43	21	445	13.1
2010 MINNESOTA34 75	8 153	368	.416	46	126	.365	50	71	.704	32	106	138	4.1	46	1.4	70	0	43	20	402	11.8
2011 MINNESOTA27 21	31	85	.365	6	23	.261	9	12	.750	10	37	47	1.7	14	0.5	34	0	9	2	77	2.9
2012 PHOENIX 27 69	4 126	309	.408	39	112	.348	34	47	.723	29	64	93	3.4	44	1.6	80	1	34	10	325	12.0
TOTALS 155 303	4 601	1374	.437	114	330	.345	225	310	.726	142	444	586	3.8	191	1.2	361	3	159	66	1541	9.9
CAREER PLAYOF	STA	TIST	ICS																		
CAREER PLAYOF		TIST ELD G		3-	PT F.	G.'S	FRE	E TH	ROWS	ı	REBO	UND	S		MIS	CELI	.ANE	ous		SCO	RING
YEAR TEAM G MI	FI		OALS	-		G.'S PCT			ROWS PCT				S RPG	AST	MIS APG				BLK		RING PPG
	FI N FG	ELD G	OALS	-									-	AST					BLK		
YEAR TEAM G MI	FI N FG	ELD G FGA	OALS PCT	FG		PCT	FT	FTA		OFF	DEF	TOT	RPG	AST 1	APG	PF	DQ		BLK 1 1	PTS	PPG
YEAR TEAM G MI 2011 MINNESOTA2 12	FI N FG	ELD G FGA 8 8	OALS PCT .375 .375	FG		PCT .000	FT 0	FTA 0		OFF 2	DEF	TOT 4	RPG 2.0	AST 1	APG 0.5	PF 2	DQ 0		1	PTS 6	PPG 3.0
YEAR TEAM G MI 2011 MINNESOTA2 12 TOTALS 2 12	FI N FG 3 2 3	ELD G FGA 8 8	OALS PCT .375 .375	FG 0 0		PCT .000 .000	FT 0 0	0 0		OFF 2 2	DEF	TOT 4 4	RPG 2.0 2.0	AST 1	APG 0.5 0.5	PF 2 2	DQ 0	STL 1	1	PTS 6 6	PPG 3.0
YEAR TEAM G MI 2011 MINNESOTA2 12 TOTALS 2 12	FI N FG 3 3 3 R ST/	ELD G FGA 8 8 ATIS T ELD G	OALS PCT .375 .375	FG 0 0	FGA	PCT .000 .000	FT 0 0	FTA 0 0	PCT - -	OFF 2 2	DEF 2 2 2	4 4 4 0UND	RPG 2.0 2.0	AST 1 AST	APG 0.5 0.5	PF 2 2	DQ 0 0	STL 1	1	PTS 6 6	3.0 3.0
YEAR TEAM G MI 2011 MINNESOTA2 12 TOTALS 2 12 CAREER ALL-STA	FI N FG 3 3 3 R ST/ FI N FG	ELD G FGA 8 8 ATIS T ELD G	OALS PCT .375 .375 TICS OALS	FG 0 0	FGA 1 PT F.	PCT .000 .000	FT 0 0	FTA O O E TH FTA	PCT - - ROWS	OFF 2 2	DEF 2 2 2	4 4 4 0UND	RPG 2.0 2.0	1 1	APG 0.5 0.5	PF 2 2	DQ 0 0	STL 1	1	PTS 6 6	PPG 3.0 3.0



SAMANTHA PRAHALIS

GUARD

HEIGHT: 5-7 WEIGHT: 133

BIRTHDATE: January 23, 1990

BIRTHPLACE: Commack, New York

COLLEGE: Ohio State '12 WNBA EXP: 1 year

ACQUIRED: Selected by the Mercury with

the sixth overall pick in the

2012 WNBA Draft





WNBA REGULAR SEASON/CAREER HIGHS

Points
Field Goals Made
Field Goals Attempted
Three Point Field Goals Made
Three Point Field Goals Attempted
Free Throws Made
Free Throws Attempted
Offensive Rebounds
Defensive Rebounds
Total Rebounds
Steals
Blocks
Minutes Played

2012 SEASON HIGHS

22 vs. LA, 6/23 **9** vs. ATL, 7/7

22 vs. ATL, 7/7

3 Four Times **8** vs. NY. 8/23

6 vs. LA, 7/10

8 vs. LA, 7/10 2 Four Times

5 Four Times 7 Twice

1 iwice9 at SAN, 6/14 Twice

1 Three Times 43 vs. ATL, 7/7 **CAREER HIGHS**

22 vs. LA, 6/23/12 **9** vs. ATL, 7/7/12

22 vs. ATL, 7/7/12

3 Four Times

8 vs. NY, 8/23/12 6 vs. LA, 7/10/12

8 vs. LA, 7/10/12 2 Four Times

5 Four Times

7 Twice

9 at SAN, 6/1/12 **4** Twice

1 Three Times 43 vs. ATL, 7/7/12



SAMANTHA PRAHALIS (CONTINUED)

WNBA CAREER

CAREER CAPSULE

- 2012 WNBA All-Rookie Team
- Totaled 13 assists in her first two games in the WNBA, the most by a rookie in a Mercury uniform and tied for fifth most in league history
- Recorded 43 assists in her first seven WNBA games, tied for the fifth most in league history... 53 in first nine WNBA games, tied for fourth most
- Had at least six assists in four straight games (May 31-June 8, 2012), the longest streak by a rookie in franchise history and the longest streak by a rookie in the league since Noelle Quinn in 2007 (five straight games)
- Named WNBA Rookie of the Month (June) with 13.8 points, 5.1 assists, 1.8 steals, 26-of-27 (.963) FT

2012 WNBA SEASON

- Totaled 13 assists in her first two games in the WNBA, the most by a rookie in a Mercury uniform and tied for fifth most in league history.
- Recorded 43 assists in her first seven WNBA games, tied for the fifth most in league history... 53 in first nine WNBA games, tied for fourth most
- Averaged 4.5 assists per game, most among rookies and tied for seventh-most in the league
- May 31-June 8: At least six assists in four straight games, the longest streak by a rookie in franchise history and the longest streak by a
 rookie in the league since Noelle Quinn in 2007 (five straight games)
- At least five assists 13 times
- Averaged 11.7 points per game, second among rookies, behind only Rookie of the Year Nneka Ogwumike
- Four 20-point performances
- 10+ points in 16 games, including six straight from June 17-July 1 (16.8)
- At least four rebounds in 14 games (as a 5-7 point guard)
- Seven efforts of at least 10 points, four rebounds and four assists
- Missed six games due to a right shoulder injury
- Played 31.6 minutes per game... tied for sixth-most in WNBA... most among rookies.
- June: Named WNBA Rookie of the Month with 13.8 points, 5.1 assists, 1.8 steals, 26-of-27 (.963) FT
- June 23: Scored 22 points, the most by a Mercury rookie since Aug. 8, 2006 (Cappie Pondexter-23)

COLLEGE CAREER

- 2011-12 Wade Trophy, Wooden and Lieberman Awards finalist
- 2011-12 Big Ten Player of the Year
- 2011-12 All-Big Ten First Team after ranking 1-2 in the conference in assists and scoring, and sixth in steals
- 2010-11 NCAA Dayton Regional All-Tournament Team,
- 2010-11 All-Big Ten Second Team (media) and Third Team (coaches)
- 2009-10 WBCA/State Farm and AP All-America Hon. Mention
- 2009-10 First Team All-Big Ten
- 2008-09 Big Ten Freshman of the Year
- 2008-09 All-Big Ten Second Team (media) and Hon. Mention (coaches)
- 2008-09 NCAA Reg. All-Tournament Team

INTERNATIONAL/NATIONAL TEAM

Spent part of the 2012-13 offseason playing for Maccabi Ashdod in Israel

PERSONAL

- Grew up in New York and frequently played at the historic Rucker Park and West 4th St. basketball courts
- Daughter of Kim and John Prahalis
- Has two siblings, Mallory and Mike
- Is a sneaker connoisseur
- Niece of Scott Ullger, former Major League Baseball player

CAREER SEASON STATISTICS

			HELD	GOALS	3-	PI I.	G.'S	FRE	: IH	ROWS		KFRC	UNL	15		MIS	CELL	.ANE	UUS		SCO	RING
YEAR TEAM	G	MIN	FG FG	A PCT	FG	FGA	PCT	FT	FTA	PCT	OFF	DEF	TOT	RPG	AST	APG	PF	DQ	STL	BLK	PTS	PPG
2012 PHOENIX	28	886	118 33	.352	29	107	.271	59	68	.868	13	76	89	3.2	127	4.5	71	1	44	3	324	11.6
TOTALS	28	886	118 33	.352	29	107	.271	59	68	.868	13	76	89	3.2	127	4.5	71	1	44	3	324	11.6

CAREER PLAYOFF STATISTICS

			FIELD G	3-PT F.G.'S			FREE THROWS			REBOUNDS				MISCELLANEOUS					SCORING			
YEAR TEAM	G	MIN	FG FGA	PCT	FG	FGA	PCT	FT	FTA	PCT	OFF	DEF	TOT	RPG	AST	APG	PF	DQ	STL	BLK	PTS	PPG
2012 PHOENIX	28	886	118 335	.352	29	107	.271	59	68	.868	13	76	89	3.2	127	4.5	71	1	44	3	324	11.6
TOTALS	28	886	118 335	.352	29	107	.271	59	68	.868	13	76	89	3.2	127	4.5	71	1	44	3	324	11.6



DIANA TAURASI

GUARD

HEIGHT: 6-0 WEIGHT: 163

BIRTHDATE: June 11, 1982 BIRTHPLACE: Glendale, California

Connecticut COLLEGE: WNBA EXP: 9 years

Signed a multi-year contract extension ACQUIRED:

with the Mercury on Sept. 12, 2011





WNBA REGULAR SEASON/CAREER HIGHS

Points Field Goals Made **Field Goals Attempted Three Point Field Goals Made** Three Point Field Goals Attempted Free Throws Made Free Throws Attempted Offensive Rebounds **Defensive Rebounds Total Rebounds** Assists Steals Blocks **Minutes Played**

25 vs. SAN, 9/1 8 vs. SAN, 9/1 15 vs. SAN, 9/1 3 Three Times 9 vs. SAN, 9/1 6 vs. SAN, 9/1 6 Twice 1 vs. SAN, 9/1 3 Twice 3 Twice 4 Three Times

2012 SEASON HIGHS

47 at HOU, 8/10/06 17 at HOU, 8/10/06 33 Twice 8 Twice 16 at HOU, 8/10/06 17 vs. HOU, 9/7/08 18 vs. HOU, 9/7/08 4 at HOU, 7/22/08 11 at NY, 7/26/09 13 at NY, 7/26/09 11 vs. CHI, 8/1/10 2 at CON, 9/7 7 vs. MIN, 8/8/06 2 Twice 5 Twice **30** vs. SAN, 9/1 49 vs. SEA, 7/14/10

CAREER HIGHS

Media Guide 2013

PLAYERS Masteria

DIANA TAURASI (CONTINUED)

WNBA CAREER

CAREER CAPSULE

- Two-time WNBA Champion (2009, 2007)
- Three-time Olympic gold medalist (2012, 2008, 2004)
- Five-time Euroleague Champion (2013, 2010, 2008, 2008, 2007)
- 2009 WNBA MVP
- 2009 WNBA Finals MVP
- Three-time USA Basketball Female Athlete of the Year (2012, 2008, 2006)
- Two-time Euroleague Player of the Year (2010, 2009)
- Five-time WNBA All-Star (2011, 2009, 2007, 2006, 2005)... There was no All-Star game in 2004, 2008, 2010 or 2012
- Seven-time All-WNBA First Team (2011, 2010, 2009, 2008, 2007, 2006, 2004)
- All-WNBA Second Team (2005)
- WNBA-best five-time Peak Performer as the league's leading scorer... four-straight from 2008-11... five times in the last seven seasons...
 won the closest scoring race in WNBA history in 2011, outscoring Atlanta's Angel McCoughtry by .07 points per game
- Named one the 15 greatest players in WNBA history during the league's 15th anniversary celebration in 2011
- WNBA All-Decade Team Honorable Mention in 2006
- 2004 WNBA Rookie of the Year
- No. 1 overall pick by Phoenix in the 2004 WNBA Draft
- Six-time ESPY award winner including three times for Best WNBA Player (2012, 2011, 2010), twice for Best Female College Athlete (2003, 2004) and once as the Best Female Athlete (2004)
- 14-time Player of the Week (once in 2011, three times in 2010, once in 2009, four times in 2008, twice in 2007, twice in 2006, once in 2005), fourth-most in WNBA history
- Mercury all-time franchise leader in 16 categories: seasons, games played, minutes played, points scored, scoring average, field goals
 made, field goal attempts, 3-pointers, 3-point attempts, free throws made, free throw attempts, rebounds, defensive rebounds, assists,
 steals, blocks.
- Was just the second player in WNBA history to record 5,000 career points, 1,000 rebounds and 1,000 assists
- Was the fastest player in WNBA history to record 4,500 points, 1,000 rebounds and 900 assists (224 games)
- Was the fastest player in league history to eclipse 4,000 career points (197 games)
- Was the first player in league history to record 500 or more points in each of her first five seasons... scored 500 or more points in eight consecutive WNBA seasons (2004-11), the longest streak by any player in league history
- The only player in WNBA history to score 600 or more points in six consecutive seasons (2006-2011).
- Only player in WNBA history to record 800 points in a season... has done so twice (860 in 2006, 820 in 2008)
- Since entering the league in 2004, has scored a league-high 5,535 points, over 1,100 more than second place (Lauren Jackson-4,385)
- Owns the WNBA record for most consecutive games with at least one made three-pointer (55 games, July 22, 2007-June 25, 2009)
- Scored in double figures in a franchise-record 50 consecutive games (July 1, 2009 Aug. 13, 2010)
- Owns league scoring records for scoring average in a season (25.3 ppg, 2006), points in a season (860, 2006), and shares single-game record (47, Aug. 10, 2006 at Houston, 3OT)
- Second player all-time to record multiple 40-point games in the same season (2006; Katie Smith)... Has most career 40-point games in WNBA history (three)
- Five career back-to-back 30-point performances, most in WNBA history (one in 2008, two in 2006, two in 2010)
- 34 career 30-point efforts, most in WNBA history
- Scored 20 or more points in a WNBA-record 13 consecutive games (final 12 games of 2006 and first game of 2007)
- Has scored 20 or more points 151 times in her career, the most in WNBA history
- Scored 10 or more points in a franchise-record 50 consecutive games from July 1, 2009 Aug. 13, 2010.
- Became the fourth player in league history with 600 made threes
- Owns seven career double-doubles, including two with points/assists

2012 SEASON

- Played in just eight games (4-4 Mercury record), the fewest of her nine-year WNBA career... Had never played fewer than 31 games in her previous eight seasons
- Missed 17 games rehabilitating a strained left hip flexor
- July 11: Named "Best WNBA Player" at the 2012 ESPYs, her third straight ESPY in that category and sixth career ESPY award. Others: "Best Female College Athlete" (2003 and 2004) and "Best Female Athlete" (2004).
- Led USA Women's Basketball to its fifth-consecutive gold medal, her third (2012, 2008, 2004), with a team-high 12.4 points per game and
 2.9 assists
- Named USA Basketball's Female Athlete of the Year for the third time in her career (2012, 2010, 2006)



DIANA TAURASI (CONTINUED)

COLLEGE CAREER

- Led UCONN to three consecutive national championships (2002, 2003, 2004)
- NCAA Final Four Most Outstanding Player in two consecutive seasons (2003, 2004)
- Naismith Player of the Year Award (best female player in the nation) winner in two consecutive seasons (2003, 2004)
- Just the fourth player ever to win back-to-back Naismith awards (Cheryl Miller, Dawn Staley, Chamique Holdsclaw)
- Named to the first women's Wooden Award All-American team for senior season
- 2003-04 Big East Player of the Year
- 2004 AP All-American
- 2002, 2003, 2004 All-BIG EAST First Team
- First player in UCONN history to finish career with 2,000 points, 600 assists and 600 rebounds
- 2003 USBWA National Player of the Year
- 2003 Honda Trophy Award winner for basketball
- 2003 Wade Trophy recipient
- 2003 BIG EAST All-Tournament team
- 2001 Kodak All-American and AP Second Team All-American
- 2001-02 Naismith Player of the Year and Honda Award for Women's Basketball Finalist
- Named Most Outstanding Player of the NCAA East Region in 2001
- Named 2001 BIG EAST Championship Most Outstanding Player, the first rookie ever to earn the honor
- 2001 BIG EAST All-Rookie Team

INTERNATIONAL/NATIONAL TEAM

- Won gold medal at the 2010 FIBA World Championships
- Five-time Euroleague Champion (2013, 2010, 2009, 2008, 2007)
- Two-time Euroleague Player of the Year (2010, 2009)
- Three-time Olympic gold medalist (2012, 2008, 2004)
- Three-time USA Basketball Female Athlete of the Year (2012, 2010, 2006)
- Member of the bronze medal-winning 2006 USA National Team at the World Championships in Brazil
- Youngest member of the gold medal-winning 2004 US Women's National Team in the Athens Olympics
- Earned a bronze medal as a member of the 2001 USA Junior World Championship team
- Earned a gold medal as a member of the 2000 USA Basketball Women's Junior World Championship Qualifying team
- Member of the 2001 All-FIBA Junior World Championship team
- Named July 2001 USA Basketball "Female Athlete of the Month"
- Spent the 2012-13 offseason playing for UMMC in Russia where she averaged 15.5 points and 4.7 assists per game
- Spent 2011-12 offseason playing for Galatasaray in Istanbul, Turkey where she led the league in scoring with 20.9 points per game.
- Spent 2010-11 offseason playing for Fenerbahce in Istanbul, Turkey
- Spent 2009-10 offseason playing for Spartak Moscow in Russia where she led the league in scoring with 24.9 points per game
- Spent 2008-09 offseason playing for Spartak Moscow in Russia where she led the league in scoring with 20.5 points per game
- Spent 2007-08 offseason playing for Spartak Moscow in Russia
- Spent 2006-07 offseason playing for Spartak Moscow in Russia
- Spent 2005-06 offseason playing for Dynamo in Russia

PERSONAL

- Born Diana Lurena Taurasi, goes by the nickname "Dee"
- Mother Lili is from Argentina and father Mario Taurasi, once a pro soccer goalie, hails from Taurasi, Italy
- Has an older sister. Jessika
- Spanish is the language of choice spoken in the Taurasi household
- Sociology major at UCONN
- Scored 3,047 career points at Don Lugo High School in Chino, CA
- Received the 2000 Cheryl Miller Award, presented by the LA Times to the best player in Southern California
- Lists "Above the Rim" as her favorite basketball movie and "Duck Tales" as her favorite cartoon growing up
- Would like to play one-on-one against Magic Johnson
- A favorite pass time is ironing
- First car was a 1986 Toyota Corolla that was "the ugliest thing"
- In 2006, launched official website: dianataurasi.com

CARFER SEASON STATISTICS



15 3.8 14 1 7 3

DIANA TAURASI (CONTINUED)

CAULTU 21	יכח	JIN 3	ווכוואו	C															
			FIELD GO	DALS	3-PT F.G	i.'S	FRE	E THROWS		REBC	UNDS	5		MIS	CELL	ANE	OUS		SCORING
YEAR TEAM	G	MIN	FG FGA	PCT	FG FGA	PCT	FT	FTA PCT	OFF	DEF	TOT I	RPG	AST	APG	PF	DQ	STL	BLK	PTS PPG
2004 PHOENIX	34	1130	209 503	.416	62 188 .	.330	98	129 .760	28	121	149	4.4	132	3.9	117	4	43	25	578 17.0
2005 PHOENIX	33	1089	175 427	.410	56 179	.313	121	151 .801	22	116	138	4.2	150	4.5	111	2	38	28	527 16.0
2006 PHOENIX	34	1152	298 660	.452	121 305 .	.397	143	183 .781	25	97	122	3.6	139	4.1	100	2	42	27	860 25.3
2007 PHOENIX	32	1025	206 468	.440	95 259 .	.367	106	127 .835	18	117	135	4.2	137	4.3	106	1	45	34	613 19.2
2008 PHOENIX	34	1083	258 579	.446	89 247 .	360	215	247 .870	26	146	172	5.1	121	3.6	125	2	46	46	820 24.1
2009 PHOENIX	31	976	200 434	.461	79 194 .	.407	152	170 .894	18	160	178	5.7	109	3.5	95	0	36	43	631 20.4
2010 PHOENIX	31	998	212 497	.427	80 214	.374	198	217 .912	12	120	132	4.3	146	4.7	110	0	38	19	702 22.6
2011 PHOENIX	32	965	208 463	.449	81 205 .	.395	195	216 .903	13	88	101	3.2	114	3.6	113	0	24	20	692 21.6
2012 PHOENIX	8	166	34 78	.436	17 43 .	.395	27	30 .900	1	12	13	1.6	18	2.3	16	0	4	4	112 14.0
TOTALS	269	8583	1800 4109	.438	680 1834	.371	1255	1470 .854	163	977	1140	4.2	1066	4.0	893	11	316	246	5535 20.6
CAREER DI	837																		
CAREER PL	AY	OFF :	SIAIISI	ICS															
			FIELD GO	DALS	3-PT F.G	i.'S	FRE	E THROWS		REBC	UNDS	5		MIS	CELL	ANE	OUS		SCORING
YEAR TEAM	G	MIN	FG FGA	PCT	FG FGA	PCT	FT	FTA PCT	OFF	DEF	TOT	RPG	AST	APG	PF	DQ	STL	BLK	PTS PPG
2007 PHOENIX	9	299	64 127	.504	32 82 .	390	19	26 .731	6	33	39	4.3	27	3.0	31	1	13	7	179 19.9
2009 PHOENIX	11	362	82 182	.451	31 85 .	365	50	56 .893	9	56	65	5.9	42	3.8	41	2	8	14	245 22.3

CAREER FINALS STATISTICS

			FIE	LD G	OALS	3-	3-PT F.G.'S F FG FGA PCT			: TH	ROWS		REBC	UND	S		MIS	CELL	.ANE	OUS		SCOR	ING
YEAR TEAM	G	MIN	FG	FGA	PCT	FG	FGA	PCT	FT	FTA	PCT	OFF	DEF	TOT	RPG	AST	APG	PF	DQ	STL	BLK	PTS	PPG
2007 PHOENIX	5	163	35	71	.493	18	46	.391	11	16	.688	5	25	30	6.0	12	2.4	21	1	7	6	99	19.8
2009 PHOENIX	5	175	32	86	.372	12	41	.293	26	31	.839	4	30	34	6.8	14	2.8	20	0	3	8	102	20.4
TOTALS	10	338	67	157	.427	30	87	.345	37	47	.787	9	55	64	6.4	26	2.6	41	1	10	14	201	20.1

2011 PHOENIX 5 156 33 83 .398 8 28 .286 26 28 .929 1 15 16 3.2 12 2.4 21 1 1 1 100 20.0 TOTALS 29 941 205 447 .459 84 219 .384 104 121 .860 19 122 141 4.9 96 3.3 107 5 29 25 598 20.6

2010 PHOENIX 4 125 26 55 .473 13 24 .542 9 11 .818 3 18 21 5.3

CAREER ALL-STAR STATISTICS

			FIE	LD G	OALS	3-	3-PT F.G.'S		FREE	: TH	HROWS		REBO	UNE	os		MIS	CELL	ANE	OUS		SCO	RING
YEAR TEAM	G	MIN	FG	FGA	PCT	FG	FGA	PCT	FT	FT/	A PCT	OFF	DEF	TOT	RPG	AST	APG	PF	DQ	STL	BLK	PTS	PPG
2005 PHOENIX	1	24	3	8	.375	2	6	.333	2	2	1.000	1	1	2	2.0	4	4.0	0	0	1	0	10	10.0
2006 PHOENIX	1	19	3	11	.273	3	8	.375	0	0	_	0	2	2	2.0	2	2.0	1	0	0	0	9	9.0
2007 PHOENIX	1	25	5	11	.455	2	8	.250	1	1	1.000	0	4	4	4.0	9	9.0	2	0	0	1	13	13.0
2009 PHOENIX	1	21	7	11	.636	2	6	.333	2	2	1.000	0	4	4	4.0	4	4.0	0	0	0	0	18	18.0
2011 PHOENIX	1	24	5	14	.357	3	11	.273	0	0	_	0	3	3	3.0	7	7.0	1	0	0	0	13	13.0
TOTALS	5	114	23	55	.418	12	39	.308	5	5	1.000	1	14	15	3.0	26	5.2	4	0	1	1	63	12.6



PENNY TAYLOR

FORWARD

HEIGHT: 6-1 WEIGHT:

165 BIRTHDATE: May 24, 1981

BIRTHPLACE: Melbourne, Australia

WNBA EXP: 10 years

ACQUIRED: Re-signed multi-year contract

extension with the Mercury on

September 12, 2011



WNBA REGULAR SEASON/CAREER HIGHS

Points Field Goals Made **Field Goals Attempted Three Point Field Goals Made** Three Point Field Goals Attempted Free Throws Made Free Throws Attempted Offensive Rebounds **Defensive Rebounds Total Rebounds** Assists Steals Blocks **Minutes Played**

2011 SEASON HIGHS

30 at SAN, 6/21 11 at SAN, 6/21

18 at CON, 8/26

5 at LA, 8/12

10 at CON, 8/26

13 vs. SAN, 8/20

13 vs. SAN, 8/20

3 Twice

10 at ATL, 6/24

10 at ATL, 6/24

10 vs. SAN, 6/17

5 vs. WAS, 7/15

1 11 Times 38 at LA, 8/12

CAREER HIGHS

33 vs. PHX, 8/1/03

13 vs. NY, 8/9/07

23 at ORL, 6/8/02

6 Twice

12 at TUL, 5/25/10

14 vs. HOU, 6/24/07

15 Twice

7 vs. MIN, 7/22/07

10 at ATL, 6/24/11

11 Four Times

10 vs. SAN, 6/17/11

6 vs. SEA, 7/17/07

4 Twice

51 vs. SEA, 7/14/10



PENNY TAYLOR (CONTINUED)

WNBA CAREER

CAREER CAPSULE

- Two-time WNBA Champion (2009, 2007)
- Two-time Olympic silver medalist for Australia (2008, 2004)
- 2006 World Championships MVP for Australia, gold medalist
- Three-time WNBA All-Star (2011, 2007, 2002)
- 2007 All-WNBA First Team
- 2011 All-WNRA Second Team
- No. 1 pick, 2004 Cleveland dispersal draft (Phoenix)
- No. 11 pick, 2001 WNBA Draft (Cleveland)
- Ten-year WNBA veteran, seven-year member of the Mercury... second-longest tenure in franchise history (Taurasi-9)... Did not play in 2008 due to commitment to the Australian National Team for the 2008 Beijing Olympic Games... Missed all of 2012 with a torn anterior cruciate ligament in her left knee sustained prior to the start of the season
- Eight 30-point efforts since joining the Mercury, tied for second-most in franchise history (Taurasi-34, Pondexter-8)
- Second highest career field goal percentage in franchise history (.487 entering 2013)
- Mercury franchise leader in career 3-point percentage (.406 entering 2013) and free throw percentage (.877)
- Shot better than 40 percent from the 3-point line five times in her career, including three straight seasons (2009-11)... Only Jennifer Azzi
 owns a longer record in WNBA history (five straight, 1999-2003)
- Since 2009, owns the highest 3-point percentage of any WNBA player to attempt at least 200 threes (.419)
- Second on the Mercury franchise career rebounding chart (923)
- Has made the second-most three-pointers in franchise history (238)
- Owns 10 career double-doubles, including one with points/assists
- Made a franchise-record 38 consecutive free throws from July 6-Aug. 17, 2010... Owns two of the three longest streaks in franchise history (34, June 9-24, 2007)

2012 WNBA SEASON

• Did not play in 2012 after tearing the anterior cruciate ligament in her left knee prior to the start of the season

2011 WNBA SEASON

- All-WNBA Second Team
- WNBA All-Star
- Surpassed Jennifer Gillom for second on the Mercury career rebounding chart (923)
- Shot a career-high 51.1 percent from the field
- Shot better than 40 percent from the 3-point line for the fifth time in her career and the third straight season... Only Jennifer Azzi owns a longer record in WNBA history (five straight, 1999-2003)
- Averaged 16.7 points per game, second-high average of her career, highest since 2007 (17.8)
- Second straight season averaging more than 15.0 points per game, third in the last four seasons
- Averaged 4.7 assists per game, second most of her career
- Averaged more than 4.5 assists per game in consecutive seasons for the first time in her career (5.0 in 2010)
- Averaged 4.7 rebounds, fourth-highest average of her career, most since 2007
- Averaged 21.0 points, 6.5 rebounds and 4.5 assists in two games without running mate Diana Taurasi
- Recorded two double-doubles, one with points/rebounds and one with points/assists
- Recorded one 30-point effort, the eighth of her career, tied for the second most in franchise history
- Scored 20+ points six times
- Aug. 11-26: Scored 14+ points in six straight games, her longest streak since 2007
- June 17-28: Recorded 5+ assists in six straight games
- June 17: Recorded her 100th career block
- June 25: Became the 25th player in league history to score 3,500 career points
- June 27: Named Western Conference Player of the Week, the second such award of her career
- July 5: Made her 300th career 3-point field goal
- July 26: Recorded 800th assist of her career
- Aug. 20: Shot 13-of-13 from the free throw line, the second most free throws made without a miss in WNBA history
- Missed five of the last six games of the regular season with muscle spasms...Returned for the playoffs



PENNY TAYLOR (CONTINUED)

INTERNATIONAL/NATIONAL TEAM

- Spent 2011-12 offseason playing for Fenerbahce in Istanbul, Turkey
- Named by Eurobasket.com the top Player of 2011 in Europe and the small forward of the year
- Spent 2010-11 offseason playing for Fenerbahce in Istanbul, Turkey
- Spent 2009-10 offseason playing for Fenerbahce in Istanbul, Turkey
- Spent 2008-09 offseason playing for UMMC Ekaterinburg in Ekaterinburg, Russia
- Helped lead the Australian National Team to a silver medal in the 2008 Olympics in Beijing, China
- Spent 2007-08 offseason playing for UMMC Ekaterinburg in Ekaterinburg, Russia
- Spent 2006-07 offseason playing for Famila Basket in Shio, Italy
- Spent 2005-06 offseason playing for Famila Basket in Shio, Italy
- Named the Most Valuable Player at the 2006 FIBA World Championships in Brazil
- 2006 gold medalist at the World Championships in Brazil
- 2004 silver medalist as a member of the Australian Women's National Team in Athens Olympics
- 2000 bronze medalist in the Sydney Olympics as a member of the Australian Women's National Team
- During the 2005 offseason, played for Termomeccanica La Spezia in the Italian Championship
- Played for WNBL Dandenong Rangers from 1998-2002
- Led the league in scoring with 25.5 ppg and steals with 2.5 spg during the 2000-01
- Named the WNBL Most Valuable Player during the 2000-01 season and was selected to the WNBL All-Star Five
- Member of the 1999 WNBL championship team
- 1997-98: Played for the AIS (Australian Institute of Sports)

PERSONAL

- Full name is Penelope Jane Taylor
- Has been a member of the Australian National Team since 1998
- Began playing basketball at the age of four and decided she wanted to pursue basketball professionally when she was offered a scholarship with the AIS
- Says her favorite place to be is on the beach with a good book
- Her parents are Michael Taylor and the late Denna Noble
- She has one brother (Phillip) and one sister (Heather)



PENNY TAYLOR (CONTINUED)

CAREER SEASON	STATISTICS				
	FIELD GOALS	3-PT F.G.'S	FREE THROWS	REBOUNDS	MISCELLANEOUS SCORIN
YEAR TEAM G MIN		FG FGA PCT	FT FTA PCT	OFF DEF TOT RPG	AST APG PF DQ STL BLK PTS PP
2001 CLEVELAND32 561 2002 CLEVELAND30 908		22 73 .301 38 111 .342	36 46 .783 87 102 .853	36 76 112 3.5 51 107 158 5.3	44 1.4 46 0 35 11 230 7.2 68 2.3 66 0 37 11 391 13.
2002 CLEVELAND30 900 2003 CLEVELAND34 898		34 99 .343	78 95 .821	44 104 148 4.4	80 2.4 53 0 38 10 398 11.
2003 CLEVELAND34 838 2004 PHOFNIX 33 107		41 96 .427	93 108 .861	51 109 160 4.8	82 2.5 108 1 52 14 434 13.
2004 PHOENIX 33 107		38 94 .404	102 118 .864	38 82 120 4.1	94 3.2 86 2 38 11 382 13.
2006 PHOFNIX 20 536		24 65 .369	57 66 .864	32 81 113 5.7	51 2.6 57 1 29 9 277 13.
2007 PHOENIX 34 1010		34 90 .378	175 198 .884	73 141 214 6.3	98 2.9 120 2 51 22 605 17.
2009 PHOFNIX 14 283		10 25 .400	43 48 .896	12 22 34 2.4	32 2.3 32 0 18 2 153 10.
2010 PHOENIX 32 959		46 104 .442	117 131 .893	32 109 141 4.4	161 5.0 88 2 47 9 509 15.
2011 PHOFNIX 29 864		45 112 .402	111 127 .874	28 113 141 4.9	135 4.7 67 1 49 11 484 16.
TOTALS 287 794		332 869 .382	899 1039 .865	397 944 1341 4.7	845 2.9 723 9 394 110 3863 13.
CAREER PLAYOFF	STATISTICS				
	FIELD GOALS	3-PT F.G.'S	FREE THROWS	REBOUNDS	MISCELLANEOUS SCORIN
YEAR TEAM G MIN		FG FGA PCT	FT FTA PCT	OFF DEF TOT RPG	AST APG PF DQ STL BLK PTS PP
2001 CLEVELAND3 59		2 11 .182	3 4 .750	2 7 9 3.0	3 1.0 4 0 6 1 21 7.0
2003 CLEVELAND3 99		3 10 .300	10 12 .833	1 12 13 4.3	3 1.0 10 0 6 1 45 15.
2007 PHOENIX 9 311		8 20 .400	62 68 .912	24 47 71 7.9	34 3.8 33 0 16 10 174 19.
2009 PHOENIX 11 265		15 31 .484	44 51 .863	10 28 38 3.5	37 3.4 23 0 4 2 157 14.
2010 PHOENIX 4 127		5 9 .556	15 17 .882	5 14 19 4.8	27 6.8 6 0 8 2 56 14.
2011 PHOENIX 5 154		4 13 .308	10 12 .833	4 22 26 5.2	15 3.0 17 0 4 1 58 11.
TOTALS 35 1014	4 165 350 .471	37 94 .394	144 164 .878	46 130 176 5.0	119 3.4 93 0 44 17 511 14.
CAREER FINALS S	TATISTICS				
	FIELD GOALS	3-PT F.G.'S	FREE THROWS	REBOUNDS	MISCELLANEOUS SCORIN
YEAR TEAM G MIN	N FG FGA PCT	FG FGA PCT	FT FTA PCT	OFF DEF TOT RPG	AST APG PF DQ STL BLK PTS PP
2007 PHOENIX 5 173	5 24 57 .421	2 10 .200	43 47 .915	16 23 39 7.8	16 3.2 20 0 9 4 93 18.
2009 PHOENIX 5 126	5 24 39 .615	6 9 .667	24 27 .889	5 11 16 3.2	13 2.6 10 0 3 0 78 15.
TOTALS 10 299	48 96 .500	8 19 .421	67 74 .905	21 34 55 5.5	29 2.9 30 0 12 4 171 17.
CAREER ALL-STAF	STATISTICS				
CARLLE ALL-SIAN	FIELD GOALS	3-PT F.G.'S	FREE THROWS	REBOUNDS	MISCELLANEOUS SCORIN
YEAR TEAM G MIN		FG FGA PCT	FT FTA PCT	OFF DEF TOT RPG	AST APG PF DO STL BLK PTS PP
2002 CLEVELAND1 17	4 8 .500	0 2 .000	1 1 1.000	1 2 3 3.0	0 0.0 0 0 2 0 9 9.0
2007 PHOENIX 1 15	1 6 .167	1 3 .333	1 2 .500	3 1 4 4.0	2 2.0 2 0 3 0 4 4.0
2011 PHOENIX 1 15	5 7 .714	1 3 .333	0 0 -	3 2 5 5.0	2 2.0 0 0 0 1 11 11.
TOTALS 3 47	10 21 .476	2 8 .250	2 3 .667	7 5 12 4.0	4 1.3 2 0 5 1 24 8.0



KRYSTAL THOMAS

CENTER

HEIGHT: 6-5 WEIGHT: 210

BIRTHDATE: June 10, 1989 BIRTHPLACE: Orlando, Florida

Duke '11 COLLEGE: WNBA EXP: 2 years

ACQUIRED: Signed with the Mercury on

May 25, 2012



WNBA REGULAR SEASON/CAREER HIGHS

Points Field Goals Made **Field Goals Attempted Three Point Field Goals Made** Three Point Field Goals Attempted Free Throws Made Free Throws Attempted Offensive Rebounds **Defensive Rebounds Total Rebounds** Assists Steals Blocks

Minutes Played

2012 SEASON HIGHS

15 vs. WAS, 6/20

7 Three Times

13 vs. TUL, 9/14

1 vs. CON, 9/12

5 at CHI, 6/29

8 Twice

8 vs. NY, 8/23

12 vs. SEA, 9/23

18 vs. SEA, 9/23 4 Twice

1 Five Times

3 vs. MIN, 6/15

36 at CHI, 6/29

CAREER HIGHS

15 vs. WAS, 6/20/12

7 Three Times

13 vs. TUL, 9/14/12

1 vs. CON, 9/12/12

5 at CHI, 6/29/12

8 Twice

8 vs. NY, 8/23/12

12 vs. SEA, 9/23/12

18 vs. SEA, 9/23/12

4 Twice

2 at MIN, 7/29/11

4 at SEA, 9/9/11

36 at CHI, 6/29/12



KRYSTAL THOMAS (CONTINUED)

WNBA CAREER

CAREER CAPSULE

- Recorded 10+ rebounds in a five straight games from Sept. 14-23, 2012, the longest streak in franchise history
- Owns franchise record for most offensive rebounds in a single season (93 in 2012)
- Recorded 10 double-digit rebound games in 2012, the second-most in a single-season in franchise history (11-Candice Dupree, 2011)
- Drafted by the Seattle Storm in the third round (36th overall) of the 2011 WNBA Draft
- Waived by Seattle on July 21, 2011 . . . re-signed to a seven-day contract on July 24, 2011
- Signed by the Phoenix Mercury to a seven-day contract on August 13, 2011
- Signed by the Mercury for the remainder of the season on August 20, 2011
- Waived on May 16, 2012, the last day of training camp... re-signed on May 25, 2012

2012 WNBA SEASON

- Averaged a career-high 8.0 rebounds per game, the second-highest single-season average in franchise history... fifth-highest average in the WNBA in 2012, trailing Olympians Tina Charles (10.5), Sylvia Fowles (10.4), and Candace Parker (9.7) and All-Star Rebekkah Brunson (8.9)
- Recorded 10 double-digit rebound games, the second-most in a single-season in franchise history... Candice Dupree recorded 11 such
 efforts in 34 games in 2011... Thomas' record came in a span of 24 games
- Sept. 14-23: 10+ rebounds in five straight games, the longest streak in franchise history
- Recorded at least seven rebounds in 19 games... At least five rebounds 23 times
- Grabbed 93 offensive rebounds, the most in a single-season in franchise history
- Averaged 3.2 offensive rebounds per game, fourth-most in the WNBA
- Recorded at least five offensive rebounds in seven games
- Averaged 10.1 rebounds per game in her last 10 games of the season, the most in the league in that span
- June 20-July 3: Six or more rebounds in six straight games (8.3 average), the longest streak of her career
- Sept. 7: Grabbed 16 rebounds, tying the third-most in a single game in franchise history... seven offensive rebounds, tying the second-most in franchise history.

COLLEGE CAREER

- Averaged 6.1 points and 5.8 rebounds in four years at Duke University
- Selected to the All-ACC Third Team as a senior
- Grabbed 300 rebounds in 2010-11, the third-most in Duke single-season history
- 2010-11: Named Full Court Press ACC Defensive Player of the Year
- 2010-11: Led the ACC in rebounding with a 9.0 average in the regular season (10.3 rebounds per game in conference play)

INTERNATIONAL/NATIONAL TEAM

- Spent 2012-13 offseason playing for Jiangsu in China where she averaged 17.6 points and 14.1 rebounds per game
- Spent 2011-12 offseason playing for Lyon in France

PERSONAL

- Full name is Krystal Victoria Thomas
- Daughter of the late Natalie Thomas... father is Victor Thomas
- Guardians are Don and Sheri Deluzio
- Has one brother, Victor (16), and three sisters, Loren (22), Erika (19) and Kelli (12)
- Deluzio family includes Alexa (22), Ben (18), Brynna (13), Joe (12)
- Enjoys public speaking

CAREER SEASON STATISTICS

			FIE	LD G	OALS	3-	3-PT F.G.'S F			E TH	ROWS		REBO	DUND	S		MIS	CELL	ANE	OUS		SCO	RING
YEAR TEAM	G	MIN	FG	FGA	PCT	FG	FGA	PCT	FT	FTA	PCT	OFF	DEF	TOT	RPG	AST	APG	PF	DQ	STL	BLK	PTS	PPG
2011 SEAPHO.	15	120	10	17	.588	0	0	_	3	6	.500	5	7	12	8.0	2	0.1	22	0	2	7	23	1.5
2012 PHOENIX	29	771	76	157	.484	0	1	.000	33	66	.500	93	140	233	8.0	27	0.9	92	1	5	26	185	6.4
TOTALS	44	891	86	174	.494	0	1	.000	36	72	.500	98	147	245	5.6	29	0.7	114	1	7	33	208	4.7

CAREER PLAYOFF STATISTICS

			FIE	LD G	OALS	3-	PT F.	G.'S	FRE	E THROWS		REBO	UNI	os		MIS	CELL	ANE	OUS		SCO	RING
YEAR TEAM	G	MIN	FG	FGA	PCT	FG	FGA	PCT	FT	FTA PCT	OFF	DEF	TOT	RPG	AST	APG	PF	DQ	STL	BLK	PTS	PPG
2011 SEAPHO.	4	20	1	3	.333	0	0	_	2	2 1.000	5	3	8	2.0	1	0.3	2	0	1	0	4	1.0
TOTALS	4	20	1	3	.333	0	0	-	2	2 1.000	5	3	8	2.0	1	0.3	2	0	1	0	4	1.0



ERIN THORN

GUARD

HEIGHT: COLLEGE: BYU '03 5-9 WEIGHT: 140 WNBA EXP: 10 years

BIRTHDATE: May 19, 1981 ACQUIRED: Signed with the Mercury as a free **BIRTHPLACE: Orem, Utah**

agent on March 12, 2013





WNBA REGULAR SEASON/CAREER HIGHS

	2012 SEASON HIGHS	CAREER HIGHS
Points	17 at PHX, 9/21	28 vs. CHI, 5/20/07
Field Goals Made	6 at PHX, 9/21	8 Four Times
Field Goals Attempted	10 at PHX, 9/21	15 vs. CHI, 5/20/07
Three Point Field Goals Made	5 at PHX, 9/21	7 vs. CHI, 5/20/07
Three Point Field Goals Attempted	9 at LA, 9/20	11 at ATL, 6/11/08
Free Throws Made	4 at LA, 9/20	9 at ATL, 7/3/10
Free Throws Attempted	4 at LA, 9/20	10 at ATL, 7/3/10
Offensive Rebounds	1 Five Times	3 at CHA, 7/29/06
Defensive Rebounds	3 at TUL, 7/10	7 Twice
Total Rebounds	3 Twice	8 Twice
Assists	5 at LA, 9/20	9 at ATL, 7/16/11
Steals	2 at LA, 9/20	5 at IND, 6/10/07
Blocks	-	1 11 Times
Minutes Played	29 at LA, 9/20	38 Three Times



ERIN THORN (CONTINUED)

WNBA CAREER

CAREER CAPSULE

- From 2009-12, has shot 40.1 percent from 3-point range, 40.9 percent from the field and 91.5 percent from the free throw line, making her the only player to reach the 40-40-90 benchmarks over the last four years
- Owns the fifth-highest three-point percentage in the league from 2009-12 among players with at least 200 attempted threes (.401)
- Owns a 37.2 percent career 3-point shooting average, eighth-best among active WNBA players (as of 2012)
- Best statistical season in 2007 with the New York Liberty: 9.7 points, 3.0 rebounds and 2.5 assists
- Signed with the Mercury as a free agent on March 12, 2013
- Signed with the Minnesota Lynx as a free agent on Feb. 13, 2012
- Signed with the Chicago Sky as a free agent on Jan. 7, 2009
- Drafted by New York in the second round (17th overall) of the 2003 WNBA Draft

COLLEGE CAREER

- Owns school record for career 3-pointers with 391
- Finished her career with 2,061 points, fourth-best in school history

INTERNATIONAL

- Spent the 2011-12 offseason playing for TED Ankara in Turkey where she averaged 10.4 points and 3.1 assists per game
- Spent the 2010-11 offseason playing for Tarbes in France
- Spent the 2008-09 offseason playing for Panathinaikos in Athens, Greece

PERSONAL

- Born and raised in Utah and has nine siblings
- Attended BYU where she studied Fitness and Wellness
- Lives in Las Vegas, Nev.
- Spent the 2012-13 offseason interning for NBC in Las Vegas
- Would like to work in broadcasting or as a scout after her WNBA career
- Spent two off-seasons (2004-06) working as BYU's Director of Basketball Operations

CAREER SEASON STATISTICS

		FIE	LD G	DALS	3-			FREE	E TH	ROWS	- 1	REBC	UND	S		MIS	CELL	ANE	OUS		SCOI	RING
YEAR TEAM G	MIN	FG	FGA	PCT	FG	FGA	PCT	FT	FTA	PCT	OFF	DEF	TOT	RPG	AST	APG	PF	DQ	STL	BLK	PTS	PPG
2003 NEW YORK 23	181	13	42	.310	8	33	.242	10	10	1.000	3	8	11	0.5	16	0.7	8	0	4	1	44	1.9
2004 NEW YORK 17	156	12	45	.267	9	31	.290	1	2	.500	0	8	8	0.5	8	0.5	5	0	4	1	34	2.0
2005 NEW YORK 21	203	21	54	.389	10	29	.345	4	4	1.000	4	10	14	0.7	13	0.6	12	0	4	0	56	2.7
2006 NEW YORK 27	378	55	132	.417	28	65	.431	28	31	.903	9	29	38	1.4	33	1.2	22	0	6	1	166	6.1
2007 NEW YORK 29	883	104	245	.424	48	123	.390	25	34	.735	17	70	87	3.0	73	2.5	40	0	25	1	281	9.7
2008 NEW YORK 32	380	36	106	.340	19	71	.268	10	11	.909	2	18	20	0.6	36	1.1	22	0	7	2	101	3.2
2009 CHICAGO 34	577	72	170	.424	37	92	.402	30	33	.909	13	40	53	1.6	53	1.6	32	0	20	0	211	6.2
2010 CHICAGO 34	683	70	170	.412	42	100	.420	32	36	.889	12	52	64	1.9	73	2.1	39	0	20	2	214	6.3
2011 CHICAGO 34	571	66	163	.405	32	81	.395	18	19	.947	9	49	58	1.7	83	2.4	12	0	11	3	182	5.4
2012 MINNESOTA26	195	17	47	.362	12	34	.353	6	6	1.000	5	19	24	0.9	24	0.9	3	0	4	0	52	2.0
TOTALS 277	4206	466	1174	397	245	659	372	164	186	882	74	303	377	14	412	15	195	Λ	105	11	1341	4 8

CAREER PLAYOFF STATISTICS

		FIE	LD G	OALS	3-	FR FCA PCT			: TH	ROWS		REBO	UNE)S		MIS	CELL	.ANE	DUS		SCO	RING
YEAR TEAM G	MIN	FG	FGA	PCT	FG	FGA	PCT	FT	FT/	PCT	OFF	DEF	TOT	RPG	AST	APG	PF	DQ	STL	BLK	PTS	PPG
2004 NEW YORK 2	3	1	1	1.000	1	1	1.000	0	0	_	0	0	0	0.0	0	0.0	0	0	0	0	3	1.5
2005 NEW YORK 2	10	1	2	.500	0	0	_	0	0	_	0	0	0	0.0	0	0.0	1	0	0	0	2	1.0
2007 NEW YORK 3	74	5	11	.455	3	8	.375	0	0	_	1	8	9	3.0	6	2.0	1	0	2	0	13	4.3
2008 NEW YORK 6	62	7	12	.583	4	7	.571	6	7	.857	0	2	2	0.3	6	1.0	1	0	1	0	24	4.0
2012 MINNESOTA6	18	6	9	.667	3	5	.600	1	1	1.000	1	1	2	0.3	1	0.2	1	0	0	1	16	2.7
TOTALS 19	166	20	35	.571	11	21	.524	7	8	.875	2	11	13	0.7	13	0.7	4	0	3	1	58	3.1

CAREER FINALS STATISTICS

			FIE	LD G	DALS	3-	3-PT F.G.'S		FREE	THROWS		REBO	UND	S		MIS	CELL	.ANE	OUS		SCOI	RING
YEAR TEAM	G	MIN	FG	FGA	PCT	FG	FGA	PCT	FT	FTA PCT	OFF	DEF	TOT	RPG	AST	APG	PF	DQ	STL	BLK	PTS	PPG
2012 MINNESOTA	12	11	5	7	.714	2	3	.667	1	1 1.000	1	1	2	1.0	0	0.0	1	0	0	1	13	6.5
ZIATOT	2	11	5	7	714	2	3	667	1	1 1 000	1	1	2	10	0	0.0	1	Λ	Λ	1	13	6.5



DRAFT PICKS



BRITTNEY GRINER

CENTER

COLLEGE: HEIGHT: 6-8 Baylor '13 WEIGHT: 199 WNBA EXP: Rookie

BIRTHDATE: October 10, 1990 ACQUIRED: Selected by the Mercury as the No. 1 **BIRTHPLACE: Houston, Texas**

overall pick in the 2013 WNBA Draft

COLLEGE CAREER

- Owns NCAA records for career blocked shots with 748 (the most of any men's or women's player) and dunks by a female player (18)
- Ranks second on the NCAA Division I women's scoring list with 3,283 career points
- First NCAA player to record 2.000 points and 500 blocks in a career
- During the 2012-13 season, led NCAA Division I women's basketball in field goal percentage (.607)
- Scored a Big 12-record 50 points during her senior night game on May 4, 2013
- AP National Player of the Year in 2012 and 2013, just the third player in history to win the award in back-to-back seasons
- Big 12 Player of the Year (2011, 2012, 2013)
- Big 12 Defensive Player of the Year (2010, 2011, 2012, 2013)
- All-Big 12 First Team (2010, 2011, 2012, 2013)
- All-Big 12 Defensive Team (2010, 2011, 2012, 2013)
- Naismith Trophy, Wade Trophy and Wooden Award winner in 2012 and 2013
- WBCA Women's Defensive Player of the Year (2011, 2012, 2013)
- WBCA All-Region (2010, 2011, 2012, 2013)
- USBWA Player of the Year in 2012 and 2013
- 2012 ESPN.com National Player of the Year
- Most Outstanding Player (MOP) NCAA Championship, Final Four (2012)
- MOP NCAA Championship, Des Moines Regional (2012)
- 2011 All-Tournament NCAA Championship, Dallas Regional
- 2012 Honda Cup winner
- 2010 USBWA Freshman of the Year
- 2010 Big 12 Freshman of the Year

INTERNATIONAL

- Was the only collegiate player to participate in the 2011 USA Women's Basketball Training Camp in Las Vegas, Nev... Teammate Diana Taurasi was also a participant and Mercury Head Coach Corey Gaines served as a camp instructor.
- Played on the 2011 European Tour with USA Basketball, averaging 12.8 points and 7.3 rebounds

PERSONAL

- Wears men's size 17 shoes
- Hand size is 9.5 inches, wider than LeBron James (9.25")
- Wingspan is 7-feet, 3.5-inches, longer than NBA center Andrew Bynum (7' 3")
- Standing vertical reach is nine feet
- Loves extreme sports and longboarding, idolizes Tony Hawk
- Favorite food is bacon
- Favorite movie is The Notebook
- She has two pet snakes, Audii and Sage
- Daughter of Ray and Sandra Griner
- Savs her father is her role model and if she weren't playing basketball, she would follow in his footsteps and become a police officer
- Three older siblings, D. Shkera, and Pier

COLLEGE CAREER SEASON STATISTICS

YEAR	GP	GS	FG	FGA	PCT	FT	FTA	PCT	OR	DR	TR	AVG	AST	BLK	STL	PTS	AVG
09-10	35	35	232	461	.503	180	263	.684	87	210	297	8.5	35	223	18	644	18.4
10-11	37	37	302	556	.543	247	318	.777	94	196	290	7.8	52	170	13	852	23.0
11-12	40	40	358	588	.609	212	265	.800	129	250	379	9.5	65	206	24	929	23.2
12-13	36	36	355	585	.607	148	208	.712	99	240	339	9.42	87	149	25	858	23.8
TOTAL	148	148	1.247	2,190	.569	787	1054	.747	409	896	1,305	8.82	239	748	80	3,283	22.2





NIKKI GREENE

FORWARD/CENTER

HEIGHT: 6-4 WEIGHT: 198

198

BIRTHDATE: September 6, 1990 BIRTHPLACE: Diboll, Texas COLLEGE: Penn State '13 WNBA EXP: Rookie

ACQUIRED: Selected by the Mercury in the

third round (26th overall) of

the 2013 WNBA Draft

54

COLLEGE CAREER

- She finished her career as the only player in Penn State history with 1,000 points, 900 rebounds and 200 blocks
- Ranked second in Penn State history for career blocks (215) and fourth in total rebounds (994) and blocks per game (1.6)
- 2012 All-Big Ten Third Team (media)
- 2012 All-Big Ten Honorable Mention (coaches)
- 2011 All-Big Ten Honorable Mention (media)
- 2011 Big Ten All-Defensive Team
- Big Ten Freshman of the Week (Dec. 14, 2009)



COLLEGE CAREER SEASON STATISTICS

SEASON	G	FGM	FGA	PCT	FTM	FTA	PCT	3PM	3PA	PCT	REB	AST	STL	BL	PTS	AVG
2009-10	31	86	196	.439	46	86	.535	0	0	.000	192	11	19	55	218	7.00
2010-11	35	124	287	.432	50	103	.485	0	0	.000	272	8	40	75	298	8.50
2011-12	33	120	254	.472	83	129	.643	0	0	.000	259	13	37	46	323	9.80
2012-13	32	112	231	.485	69	106	.651	0	0	.000	271	11	26	39	293	9.20
TOTAL	131	442	968	.457	248	424	.585	0	0	.000	994	43	122	215	1132	8.60

CAMP INVITEES



JALANA CHILDS

FORWARD

HEIGHT: 6-2 WEIGHT: 192

BIRTHDATE: April 13, 1990 BIRTHPLACE: Orlando, Florida COLLEGE: Kansas State '12

WNBA EXP: Rookie

ACQUIRED: Signed with the Mercury as a

free agent on March 7, 2013

33

COLLEGE CAREER

- Finished her college career with 1,237 points and 503 rebounds
- 2012 All-Big 12 first team
- 2011-12 Lowe's Senior CLASS Award candidate
- 2011-12 preseason All-Big 12 honorable mention team
- 2012 Winter Big 12 Community of Champions recipient
- 2010-11 All-Big 12 second team
- 2010 Commerce Bank Wildcat Classic MVP
- Named to the 34th Annual Blue Sky Classic all-tournament team
- Big 12 Freshman of the Week (Feb. 16, 2009)

INTERNATIONAL

 Spent the 2012-13 season playing with Hapoel Rishon Le-Zion, averaging 5.0 points and 3.5 rebounds in the Israeli League.

COLLEGE CAREER SEASON STATISTICS

SEASON	GP-GS	MIN/AVG	FG-FGA	PCT	FG-FGA	PCT	FT-FTA	PCT	OFF	DEF	TOT	AVG	PF	F0	AST	TO	BLK	STL	PTS	AVG
2008-09	33-3	313/9.5	44-83	.530	1-1	1.000	16-37	.432	22	33	55	1.7	47	1	10	20	1	5	105	3.2
2009-10	32-31	761/23.8	103-241	.427	0-0	.000	29-56	.518	66	76	142	4.4	82	4	28	44	17	9	235	7.3
2010-11	32-29	873/27.3	168-370	.454	3-8	.375	72-105	.686	49	86	135	4.2	73	3	33	49	17	22	411	12.8
2011-12	34-34	1090/32.1	197-443	.445	1-8	.125	91-117	.778	79	92	171	5.0	81	2	33	68	20	16	486	14.3
TOTAL	131-97	3037/23.2	512-1137	.450	5-17	.294	208-315	.660	216	287	503	3.8	283	10	104	181	55	52	1237	9.4



MEGAN FRAZEE

CENTER

HEIGHT: 6-3 WEIGHT: 182

BIRTHPLACE: Xenia, Ohio

WEIGHT: 182 BIRTHDATE: March 29, 1987 COLLEGE: Liberty '09 WNBA EXP: 2 years

ACQUIRED: Signed with the Mercury as a

free agent on April 24, 2013

40

WNBA CAREER

- Drafted by San Antonio in the second round (14th overall) of the 2009 WNBA Draft
- Waived by San Antonio on June 29, 2010

INTERNATIONAL

 Spent the 2012-13 season playing for the Samsun in Turkey, averaging 18.7 points, 34.1 minutes and 7.4 rebounds per game.



WNBA CAREER SEASON STATISTICS

YEAR	TEAM	G	GS	MIN	FGM-A	3PM-A	FTM-A	OFF	DEF	REB	AST	STL	BLK	TO	PF	PTS
2009	SAN	29	0	326	52-126	14-37	27-39	27	57	84	15	8	5	21	43	145
2010	SAN	10	0	101	12-32	1-9	13-19	7	14	21	1	0	0	6	10	38
TOTAL		39	0	427	64-158	15-46	40-58	34	71	105	16	8	5	27	53	183

CAMP INVITEES



IFY IBEKWE

FORWARD

HEIGHT: 6-2 COLLEGE: Arizona '11
WEIGHT: 149 WNBA EXP: 1 year

BIRTHDATE: October 5, 1989 ACQUIRED: Signed with the Mercury as a

BIRTHPLACE: Carson, California free agent on March 7, 2013

25

WNBA CAREER

- Selected by Seattle in the second round (24th overall) of the 2011 WNBA Draft
- Waived by Seattle on June 27, 2011

COLLEGE CAREER

- Pac-10 Defensive Player of the Year (2010, 2011)
- All-Pac-10 First Team (2009, 2010, 2011)
- Pac-10 All-Defensive Team (2009, 2010, 2011)
- Associated Press Honorable Mention All-America Team (2009)
- Pac-10 All-Freshman Team (2008)

INTERNATIONAL

 Spent the 2012-13 season playing for Union Hainaut in the French League, averaging 16.1 points and 11.3 rebounds per game



WNBA CAREER SEASON STATISTICS

TEAK	IEAW	u	us	IVIIIV	ruivi-A	SPIVI-A	r i ivi-A	OFF	DEL	KED	ASI	SIL	DLK	10	Pr	PIS
2011	SEA	3	0	8	0-2	0-0	0-0	0	3	3	0	0	0	1	0	0
TOTAL		3	0	8	0-2	0-0	0-0	0	3	3	0	0	0	1	0	0



LYNETTA KIZER

CENTER

HEIGHT: 6-4 COLLEGE: Maryland '12 WEIGHT: 230 WNBA EXP: 1 year

BIRTHDATE: April 4, 1990 ACQUIRED: Signed a rest of season contract

BIRTHPLACE: Woodbridge, Virginia with the Mercury on Aug. 31, 2012

12

WNBA CAREER

- Selected by the Tulsa Shock in the third round (29th overall) of the 2012 WNBA Draft.
- Waived by Tulsa on June 18, 2012
- Averaged 2.7 (19) points and 2.1 (15) rebounds in seven games with Tulsa
- Signed a seven-day contract with the Mercury on July 5 and a second on July 12.
- Re-signed by the Mercury to a rest of season contract on Aug. 31.

INTERNATIONAL

• Spent the 2012-13 season playing for the KB Stars in South Korea, averaging 18.5 points and 12.2 rebounds per game.



WNBA CAREER SEASON STATISTICS

YEAR	TEAM	G	GS	MIN	FGM-A	3PM-A	FTM-A	OFF	DEF	REB	AST	STL	BLK	TO	PF	PTS
2012	PHO	15	0	234	44-99	3-4	16-17	25	26	51	7	6	2	16	32	107
2012	TUL	7	0	66	3-17	0-2	13-14	7	8	15	0	4	0	3	7	19
TOTAL		22	0	299	47-116	3-6	29-31	32	34	66	7	10	2	19	39	126



Automitical in the



Media Guide 2013

A front office realignment following the 2011 season assigned **Amber Cox** as President and Chief Operating Officer, **Corey Gaines** as General Manager, in addition to his head coaching duties, and **Ann Meyers Drysdale** as Vice President; the trio immediately went to work, reshaping the roster to remain in title contention. Among the first acquisitions were plucking guard **Alexis Hornbuckle** and forward **Chardé Houston** from the league-champion Minnesota Lynx in a pair of sign-and-trade deals. While expected to be important contributors in the rotation, they became even more crucial when in March All-Star forward **Penny Taylor** suffered an ACL tear in her left knee while playing overseas, sidelining her for the entire WNBA season. It was a significant blow but three-time Sixth Woman of the Year **DeWanna Bonner** was poised to take on a starting role and Hornbuckle and Houston would bolster the team's depth. In April's Draft, the Mercury, eyeing a point guard to run the trademark up-tempo style offense, selected Big 10 Player of the Year **Samantha Prahalis** with the sixth overall pick.

The Mercury opened the 2012 season in Minnesota against the defending champion Lynx, but did so without the services of **Diana Taurasi**, who sustained a strained left hip flexor during training camp. Taurasi managed just 36 minutes in the season's first three games combined before the club shut her down indefinitely in favor of a more comprehensive rehabilitation.

Without the two leading scorers from 2011 (a combined 38.3 points per game from Taurasi and Taylor), the Mercury managed just four wins in the first half of the season and received two more injury blows before the Olympic break. **Candice Dupree**, who averaged 17.3 points and 6.5 rebounds through the season's first eight games, and Chardé Houston, who was having the best season of her career through the first half, both suffered left knee injuries that required surgery. Dupree missed 21 total games before returning and Houston missed seven. All in all, Mercury players combined to miss 107 games due to injury from nine different players.

One silver lining in all of the absences was the unprecedented opportunity for younger players to make a place in the league. Rookie point guard Samantha Prahalis started all 28 games she appeared in and played 31.6 minutes per game. She was named Rookie of the Month for June and averaged 11.6 points and 4.5 assists per game for the season, on her way to a second-place finish in Rookie of the Year voting.

DeWanna Bonner, promoted to a full-time starter after three seasons as the league's Sixth Woman of the Year, cemented herself as a star, averaging a career-high 20.6 points per game, second-most in the WNBA. She jumped nearly 10 points per game from 2011 (10.7), the fourth-highest scoring jump in league history.

Second-year center **Krystal Thomas** also made the most of an opportunity. After being waived on the final day of training camp, Thomas returned to the team a week into the regular season and was thrust into the starting lineup for the season's seventh game. Thomas started the final 25 games, after appearing in just 15 totals games in all of 2011, and graced the record books by closing the season with five straight double-digit rebounding efforts, the longest such streak in franchise history. Thomas soared in her sophomore campaign, averaging 8.0 rebounds per contest, the second-highest single-season average in franchise history and the fifth-best rate in the WNBA in 2012, trailing Olympians Tina Charles, Sylvia Fowles, Candace Parker and Rebekkah Brunson.

Despite the depleted roster, the Mercury earned big road victories against Western Conference-rival Seattle and the Eastern Conference regular season champion, Connecticut Sun, in the second half of the season.

The 7-27 finish left the Mercury with the second-worst record in the league and in the WNBA Draft Lottery for the first time since 2008. Broadcast on ESPN during the primetime edition of Sportscenter for the first time in league history, the Lottery took place just three days after the conclusion of the regular season. The Mercury owned a 27.6 percent chance at winning the top pick and in the end overcame the odds, securing the top pick in the draft for the third time in franchise history. The Mercury looks to return a fully healthy and experienced roster in 2013 and add the top player in arguably the most anticipated draft in league history.



2012 (7-27)

Back Row left to right: Basketball Communications Manager Bret Burchard, President & COO Amber Cox, Assistant Coach Earl Cureton, General Manager and Head Coach Corey Gaines, Avery Warley, Krystal Thomas, DeWanna Bonner, Nakia Sanford, Lynetta Kizer, Assistant Coach Julie Hairgrove, Strength Coach Curtis Chaffee, Equipment Manager Eric Hallman, Marketing Manager Shayna Kuper, PR/CR Director Rebecca Clark Front Row left to right: Briana Gilbreath, Samantha Prahalis, Penny Taylor, Diana Taurasi, Candice Dupree, Chardé Houston, Alexis Hornbuckle, Head Athletic Trainer Tamara Poole



PHOENIX MERCURY GAME-BY-GAME

REGULAR SEASON 2012

Date	Opponent	W/L	Орр	Home	Road	Total	High Scoring	High Rebounds	High Assists	Opp Scoring	Attendance
May 20	@Minnesota	L	83-105	0-0	0-1	0-1	Houston-24	Sanford-6	Prahalis-6	Augustus-19	12,611
May 22	@Tulsa	W	89-87	0-0	1-1	1-1	Dupree-31	Dupree-9	Prahalis-7	T. Johnson-16 Latta-16	5,341
May 26	LOS ANGELES	L	88-99	0-1	1-1	1-2	Dupree-24	Warley-9	Taurasi-4	Parker-27	10,200
May 31	@Atlanta	L	65-81	0-1	1-2	1-3	Bonner-22	Bonner-10	Prahalis-6	Kraayeveld-12 Lyttle-12	4,887
Jun 1	@San Antonio	L	66-85	0-1	1-3	1-4	Dupree-17 Bonner-17	Dupree-10	Prahalis-9	Hammon-30	6,534
Jun 3	TULSA	W	79-72	1-1	1-3	2-4	Bonner-23	Bonner-13	Prahalis-6	Lacy-19	7,178
Jun 8	@Los Angeles	L	74-90	1-1	1-4	2-5	Houston-22	Bonner-6 Gray-Lawson-6	Prahalis-6	Ogwumike-25	11,198
Jun 15	MINNESOTA	L	60-78	1-2	1-4	2-6	Bonner-18	Dupree-10	Prahalis-4	Whalen-29	7,394
Jun 17	@Tulsa	L	75-87	1-2	1-5	2-7	Bonner-24	Bonner-9	Prahalis-6	T. Johnson-22	4,200
Jun 20	WASHINGTON	W	80-77	2-2	1-5	3-7	Bonner-19	Warley-9	Bonner-3 Prahalis-3	Snow-21	5,751
Jun 23	LOS ANGELES	L	84-93	2-3	1-5	3-8	Bonner-24	Thomas-11	Prahalis-5	Toliver-29	9,670
Jun 27	@Minnesota	L	80-96	2-3	1-6	3-9	Bonner-23 Warley-7	Bonner-7	Prahalis-3 Riley-3	Augustus-16 Brunson-16	9,674
Jun 29	@Chicago	W	84-81	2-3	2-6	4-9	Bonner-27	Thomas-11	Prahalis-4 Houston-4	Cash-16	5,488
Jul 1	@Washington	L	77-90	2-3	2-7	4-10	Houston-26	Bonner-8 Thomas-8	Prahalis-5	Langhorne-22	10,789
Jul 3	@San Antonio	L	81-82	2-3	2-8	4-11	Bonner-38	Bonner-8 Thomas-8	Prahalis-5	Adams-24	6,912
Jul 7	ATLANTA	L	93-100(201)	2-4	2-8	4-12	Bonner-27	Bonner-15	Hornbuckle-4 Prahalis-4 Thomas-4	Lyttle-31	7,948
Jul 8	@Seattle	L	68-83	2-4	2-9	4-13	Bonner-12	Warley-13	Bonner-3	Bird-31	8,639
Jul 10	LOS ANGELES	L	71-90	2-5	2-9	4-14	Bonner-14 Prahalis-14	Tied with-7	Hornbuckle-3	Parker-22	9,336
Jul 13	SEATTLE	L	64-83	2-6	2-9	4-15	Bonner-18	Hornbuckle-8	Hornbuckle-5	Smith-19	7,647
Aug 16	@Seattle	L	58-72	2-6	2-10	4-16	Prahalis-15	Thomas-11	Bonner-4	Little-17	6,987
Aug 19	SAN ANTONIO	L	47-89	2-7	2-10	4-17	Hornbuckle-11	Hornbuckle-7 Thomas-7	Prahalis-4	Hammon-19	10,656
Aug 23	NEW YORK	L	77-89	2-8	2-10	4-18	Bonner-34	Thomas-14	Prahalis-4	Pondexter-31	7,039
Aug 25	INDIANA	L	72-85	2-9	2-10	4-19	Taurasi-19	Bonner-9 Warley-9 Thomas-9	Taurasi-3 Bonner-3	January-22	9,079
Aug 30	@Seattle	W	75-68	2-9	3-10	5-19	Bonner-24	Bonner-11	Prahalis-6	Little-11	6,379
Sep 1	SAN ANTONIO	W	94-90	3-9	3-10	6-19	Taurasi-25	Bonner-9	Prahalis-5	Young-32	5,964
Sep 5	@New York	L	59-87	3-9	3-11	6-20	Bonner-20	Hornbuckle-7 Gilbreath-7	Hornbuckle-5	Pierson-17	4,732
Sep 7	@Connecticut	W	91-82	3-9	4-11	7-20	Bonner-35	Thomas-16	Hornbuckle-5	Montgomery-25	8,379
Sep 9	@Indiana	L	83-89	3-9	4-12	7-21	Bonner-23	Hornbuckle-9	Bonner-5	Douglas-30	7,971
Sep 12	CONNECTICUT	L	78-100	3-10	4-12	7-22	Bonner-24	Bonner-10	Simon-4	Lawson-30	5,421
Sep 14	TULSA	L	84-92	3-11	4-12	7-23	Kizer-19	Thomas-11	Simon-6	Latta-20	6,719
Sep 16	CHICAGO	L	55-86	3-12	4-12	7-24	Houston-15	Thomas-13	Houston-3	Murphy-22	8,044
Sep 18	@Los Angeles	L	76-101	3-12	4-13	7-25	Bonner-23	Thomas-11	Bonner-6	Parker-26	8,579
Sep 21	MINNESOTA	L	66-89	3-13	4-13	7-26	Bonner-17	Thomas-11	Prahalis-8	Moore-21	7,217
Sep 23	SEATTLE	L	57-71	3-14	4-13	7-27	Bonner-13	Thomas-18	Prahalis-6	Little-14	7,576



PHOENIX MERCURY REGULAR SEASON STATISTICS

					LD GC			POIN		FRE		ROWS		BOUN									
PLAYER	G	GS	MIN	FG	FGA	PCT	FG	FGA	PCT	FT	FTA	PCT	OFF	DEF	TOT	AST	PF	DQ	STL	TO	BLK	PTS	avg
Bonner	32	32	1120	212	582	.364	52	184	.283	184	216	.852	55	175	230	71	46	0	54	75	28	660	20.6
Taurasi	8	8	166	34	78	.436	17	43	.395	27	30	.900	1	12	13	18	16	0	4	14	4	112	14.0
Dupree	13	12	345	71	147	.483	0	1	.000	30	37	.811	16	46	62	17	20	0	8	27	7	172	13.2
Houston	27	20	694	126	309	.408	39	112	.348	34	47	.723	29	64	93	44	80	1	34	52	10	325	12.0
Prahalis	28	28	886	118	335	.352	29	107	.271	59	68	.868	13	76	89	127	71	1	44	85	3	324	11.6
Gilbreath	11	2	258	24	71	.338	14	37	.378	15	19	.789	14	26	40	12	15	0	5	14	5	77	7.0
Hornbuckle	34	25	865	86	257	.335	26	80	.325	23	38	.605	45	97	142	68	98	1	42	72	17	221	6.5
Thomas	29	25	771	76	157	.484	0	1	.000	33	66	.500	93	140	233	27	92	1	5	66	26	185	6.4
Kizer (TOT)	22	0	299	47	116	.405	3	6	.500	29	31	.935	32	34	66	7	39	0	10	19	2	126	5.7
Kizer (PHO)	15	0	234	44	99	.444	3	4	.750	16	17	.941	25	26	51	7	32	0	6	16	2	107	7.1
Gray-Lawson	19	0	318	30	102	.294	6	38	.158	19	26	.731	14	24	38	23	40	0	7	18	3	85	4.5
Sanford	30	15	501	48	113	.425	4	16	.250	24	40	.600	44	55	99	18	88	0	15	38	9	124	4.1
Simon	8	0	97	13	45	.289	2	16	.125	2	2	1.000	1	11	12	15	10	0	4	14	0	30	3.8
Warley	28	3	497	33	70	.471	0	0	_	20	34	.588	66	93	159	5	82	1	12	32	14	86	3.1
Riley	9	0	84	5	28	.179	1	16	.063	14	17	.824	0	8	8	13	5	0	3	12	1	25	2.8
Tamane	2	0	15	0	2	.000	0	0	_	0	0	-	1	2	3	0	1	0	0	2	0	0	0.0
MERCURY	34	-	6850	920	2395	.384	193	655	.295	500	657	.761	417	855	1272	465	696	5	243	561	129	2533	74.5
OPPONENTS	34	-	6850	1063	2434	.437	259	670	.387	564	735	.767	367	862	1229	633	591	1	296	455	165	2949	86.7

																		EER H			
			E-GA							ERAG			_					:Tied t			
PLAYER	MIN	REB	AST	ST	TO	BL	PTS	MIN	REB	AST	STL	TO	BLK	PTS	FG	FGA	FT	FTA	REB	AST	PTS
Bonner	48	15	6	6	5	4	38	35.0	7.2	2.2	1.69	2.3	0.88	20.6	12C	28C	13C	13C	15C	6C	38C
Taurasi	30	3	4	2	3	2	25	20.8	1.6	2.3	0.50	1.8	0.50	14.0	17	33	17	18	13	11	47
Dupree	37	10	4	2	4	4	31	26.5	4.8	1.3	0.62	2.1	0.54	13.2	14C	26	10	12	20	7	32
Houston	39	8	4	3	5	2	26	25.7	3.4	1.6	1.26	1.9	0.37	12.0	12	23	8	9	13	5	26T
Prahalis	43	7	9	4	9	1	22	31.6	3.2	4.5	1.57	3.0	0.11	11.6	9C	22C	6C	8C	7C	9C	22C
Gilbreath	38	7	4	2	2	1	13	23.5	3.6	1.1	0.45	1.3	0.45	7.0	3C	110	5C	5C	7C	4C	13C
Hornbuckle	37	11	5	4	6	2	13	25.4	4.2	2.0	1.24	2.1	0.50	6.5	6	14C	6	10	15	7	14
Thomas	36	18	4	1	5	3	15	26.6	8.0	0.9	0.17	2.3	0.90	6.4	7C	13C	5C	8C	18C	4C	15C
Kizer (TOT)	27	7	2	2	4	1	19	13.6	3.0	0.3	0.45	0.9	0.09	5.7	9C	13C	6C	6C	7C	2C	19C
Kizer (PHO)	27	7	2	2	4	1	19	15.6	3.4	0.5	0.40	1.1	0.13	7.1							
Gray-Lawson	27	8	4	1	4	1	13	16.7	2.0	1.2	0.37	0.9	0.16	4.5	6	110	4T	5C	8C	5	13C
Sanford	30	8	4	2	3	2	10	16.7	3.3	0.6	0.50	1.3	0.30	4.1	10	14	15	18	15	5	25
Simon	28	6	6	3	7	0	16	12.1	1.5	1.9	0.50	1.8	0.00	3.8	6C	14C	2C	2C	6C	6C	16C
Warley	29	13	1	2	3	2	10	17.8	5.7	0.2	0.43	1.1	0.50	3.1	5C	7C	4C	4C	13C	10	10C
Riley	15	3	3	1	3	1	6	9.3	0.9	1.4	0.33	1.3	0.11	2.8	6	15	8	8	7	6	20
Tamane	11	2	0	0	1	0	0	7.5	1.5	0.0	0.00	1.0	0.00	0.0	3	4	1	1	5	1	6
MERCURY	250	63	19	13	25	9	94	201.5	37.4	13.7	7.15	16.5	3.79	74.5	47	103C	42	47	63C	30	127
OPPONENTS	250	55	27	14	20	9	105	201.5	36.1	18.6	8.71	13.4	4.85	86.7	44C	100	39	48	57	32	124

SEASON IN REVIEW



PHOENIX MERCURY MISCELLANEOUS STATISTICS

	RECORD	HOME	ROAD	OT.
Overall	7-27	3-14	4-13	0-1
EASTERN	3-9	1-5	2-4	0-1
WESTERN	4-18	2-9	2-9	

TEAM WINNING & LOSING STREAKS

	OVERALL	HOME	ROAD
	Loss - 7	Loss - 5	Loss - 2
Long:	Win - 2 Loss - 10	Win - 1 Loss - 7	Win - 1 Loss - 5

Last: Win - 09/07 @ CT 91-82 Win - 09/01 vs. SA 94-90 Win - 09/07 @ CT 91-82 Loss- 09/23 vs. SEA 57-71 Loss - 09/23 vs. SEA 57-71 Loss - 09/18 @ LA 76-101

	WON	LOST	OFFENSE	vs OPP	HOME ATTENDANCE
May	1	3	70+ 7-16	.500+ 3-13	17 Games
June	3	6	70< 0-11	.500< 4-13	132,839 Total
July	0	6	DEFENSE		7,814 Average
Aug.	1	4	70+ 6-27		10,656 High
Sep.	2	8	70< 1-0		

 MARGINS
 1
 2
 3
 4
 5
 6
 7
 8
 9
 10
 11
 12
 15
 16
 17
 18
 19
 20
 21
 22
 23

 Won By:
 1
 2
 1
 2
 2
 1
 1
 1
 1
 1
 1
 1
 1
 1
 1
 1
 1
 1
 1
 1
 1
 1
 1
 1
 1
 1
 1
 1
 1
 1
 1
 1
 1
 1
 1
 1
 1
 1
 1
 1
 1
 1
 1
 1
 1
 1
 1
 1
 1
 1
 1
 1
 1
 1
 1
 1
 1
 1
 1
 1
 1
 1
 1
 1
 1
 1
 1
 1
 1
 1
 1
 1
 1
 1
 1
 1
 1
 1
 1
 1
 1
 1</t

24 25 26 27 28 29 30 31 32 33 34 35 36 37 38 39 40 41 42 43 44 45 46+

Won By:

Lost By: 1 1 1 1

AT ST	ART OF:	OVERALL	HOME	ROAD	FG%	OVERALL	HOME	ROAD	
2nd	Ahead:	3-3	1-2	2-1	-44%	4-24	2-12	2-12	
	Behind:	3-23	1-12	2-11	45-49%	2-2	1-2	1-0	
	Tied:	1-1	1-0	0-1	50-54%	1-1	0-0	1-1	
					55-59%	0-0	0-0	0-0	
3rd	Ahead:	5-4	2-2	3-2	+60%	0-0	0-0	0-0	
	Behind:	2-22	1-11	1-11					
	Tied:	0-1	0-1	0-0					
4th	Ahead:	5-3	2-2	3-1					
	Behind:	1-23	1-12	0-11					
	Tied:	1-1	0-0	1-1					



PHOENIX MERCURY 2012 HIGH GAMES

PLAYER	MIN	FG	FT	OFF REB	DEF REB	TOT REB	AST	STL	TO	BLK	POINTS
DEWANNA BONNER	48C JUL. 7 vs Atl.	12C SEP. 7 at Conn.	13C JUL. 3 at S.A.	7C JUL. 7 vs Atl.	9 (3) AUG. 30 at Sea.	15C JUL. 7 vs Atl.	6C(2) SEP. 18 at L.A.	6C JUL. 7 vs Atl.	5T(2) JUL. 3 at S.A.	4 MAY. 31 at Atl.	38C JUL. 3 at S.A.
CANDICE DUPREE	37 (2) MAY. 26 vs L.A.	14C MAY. 22 at Tulsa	4 (3) SEP. 23 vs Sea.	4 SEP. 21 vs Minn.	7 (3) JUN. 15 vs Minn.	10 (2) JUN. 15 vs Minn.	4 (2) JUN. 3 vs Tulsa	2 (3) SEP. 23 vs Sea.	4 (2) JUN. 8 at L.A.	4T MAY. 26 vs L.A.	31 MAY. 22 at Tulsa
BRIANA GILBREATH	38C SEP. 14 vs Tulsa	3C(3) SEP. 14 vs Tulsa	5C SEP. 1 vs S.A.	4C SEP. 16 vs Chi.	5C SEP. 14 vs Tulsa	7C(2) SEP. 16 vs Chi.	4C(2) SEP. 14 vs Tulsa	2C AUG. 30 at Sea.	2C(5) SEP. 16 vs Chi.	1C(5) SEP. 16 vs Chi.	13C SEP. 1 vs S.A.
ALEXIS GRAY-LAWSON	27 (2) JUN. 8 at L.A.	4 (3) JUL. 10 vs L.A.	4T JUL. 10 vs L.A.	3C(2) JUL. 10 vs L.A.	5T(2) JUN. 8 at L.A.	8C JUN. 3 vs Tulsa	4 MAY. 31 at Atl.	1 (7) JUL. 8 at Sea.	4C MAY. 22 at Tulsa	1C(3) JUL. 10 vs L.A.	13C(2) JUL. 10 vs L.A.
ALEXIS HORNBUCKLE	37 JUL. 7 vs Atl.	5 (5) SEP. 14 vs Tulsa	5 SEP. 5 at N.Y.	4 (3) SEP. 23 vs Sea.	9T(2) JUL. 7 vs Atl.	11 JUL. 7 vs Atl.	5 (4) SEP. 18 at L.A.	4 JUL. 10 vs L.A.	6C SEP. 16 vs Chi.	2 (4) SEP. 16 vs Chi.	13 (2) SEP. 14 vs Tulsa
CHARDÉ HOUSTON	39T JUL. 7 vs Atl.	9 (3) JUL. 1 at Wash.	4 (2) JUL. 1 at Wash.	4T JUN. 29 at Chi.	5 JUL. 7 vs Atl.	8 JUL. 7 vs Atl.	4 (2) SEP. 9 at Ind.	3 (2) SEP. 7 at Conn.	5T MAY. 22 at Tulsa	2 SEP. 12 vs Conn.	26T JUL. 1 at Wash.
LYNETTA KIZER TulPho.	27C SEP. 16 vs Chi.	9C SEP. 14 vs Tulsa	6C MAY. 26 at Wash.	5C SEP. 14 vs Tulsa	4C(2) AUG. 16 at Sea.	7C(2) SEP. 14 vs Tulsa	2C SEP. 9 at Ind.	2C(3) SEP. 21 vs Minn.	4C SEP. 14 vs Tulsa	1C(2) SEP. 14 vs Tulsa	19C SEP. 14 vs Tulsa
LYNETTA KIZER Pho.	27C SEP. 16 vs Chi.	9C SEP. 14 vs Tulsa	3 SEP. 12 vs Conn.	5C SEP. 14 vs Tulsa	4T AUG. 16 at Sea.	7C(2) SEP. 14 vs Tulsa	2C SEP. 9 at Ind.	2T(2) SEP. 21 vs Minn.	4C SEP. 14 vs Tulsa	1C(2) SEP. 14 vs Tulsa	19C SEP. 14 vs Tulsa
SAMANTHA PRAHALIS	43C JUL. 7 vs Atl.	9C JUL. 7 vs Atl.	6C JUL. 10 vs L.A.	2C(4) JUL. 10 vs L.A.	5C(4) AUG. 19 vs S.A.	7C(2) JUL. 10 vs L.A.	9C JUN. 1 at S.A.	4C(2) JUN. 23 vs L.A.	9C JUL. 7 vs Atl.	1C(3) AUG. 23 vs N.Y.	JUN. 23 vs L.A.
ANDREA RILEY	15 JUN. 17 at Tulsa	2 JUN. 17 at Tulsa	6 JUN. 20 vs Wash.	0	3 JUN. 17 at Tulsa	3 JUN. 17 at Tulsa	3 JUN. 27 at Minn.	1 (3) JUN. 27 at Minn.	3 JUN. 15 vs Minn.	1T JUN. 17 at Tulsa	6 (2) JUN. 20 vs Wash.
NAKIA SANFORD	30 AUG. 23 vs N.Y.	4 (2) SEP. 23 vs Sea.	4 SEP. 12 vs Conn.	5 (2) SEP. 18 at L.A.	5 (3) JUL. 7 vs Atl.	8 SEP. 18 at L.A.	4 JUN. 3 vs Tulsa	2 (3) SEP. 12 vs Conn.	3 (2) SEP. 16 vs Chi.	2 (2) AUG. 16 at Sea.	10 (2) SEP. 23 vs Sea.
DYMOND SIMON	28C SEP. 14 vs Tulsa	6C SEP. 14 vs Tulsa	2C SEP. 14 vs Tulsa	1C AUG. 19 vs S.A.	6C SEP. 14 vs Tulsa	6C SEP. 14 vs Tulsa	6C SEP. 14 vs Tulsa	3C SEP. 14 vs Tulsa	7C SEP. 14 vs Tulsa	0C	16C SEP. 14 vs Tulsa
ZANE TAMANE	11 MAY. 20 at Minn.	0	0	1 MAY. 20 at Minn.	1 (2) MAY. 22 at Tulsa	2 MAY. 20 at Minn.	0	0	1T(2) MAY. 22 at Tulsa	0	0
DIANA TAURASI	30 SEP. 1 vs S.A.	8 SEP. 1 vs S.A.	6 SEP. 1 vs S.A.	1 SEP. 1 vs S.A.	3 (2) AUG. 30 at Sea.	3 (2) AUG. 30 at Sea.	4 (3) SEP. 1 vs S.A.	2 SEP. 7 at Conn.	3 (2) SEP. 7 at Conn.	2 (2) SEP. 7 at Conn.	25 SEP. 1 vs S.A.
KRYSTAL THOMAS	36C JUN. 29 at Chi.	7C(3) SEP. 18 at L.A.	5C JUN. 29 at Chi.	8C AUG. 23 vs N.Y.	12C SEP. 23 vs Sea.	18C SEP. 23 vs Sea.	4C(2) SEP. 23 vs Sea.	1 (5) SEP. 5 at N.Y.	5C(3) SEP. 21 vs Minn.	3 JUN. 15 vs Minn.	15C JUN. 20 vs Wash.
AVERY WARLEY	29C JUL. 8 at Sea.	5C JUN. 29 at Chi.	4C(2) JUL. 8 at Sea.	6C MAY. 26 vs L.A.	8C JUL. 8 at Sea.	13C JUL. 8 at Sea.	1C(5) SEP. 7 at Conn.	2C(3) JUL. 8 at Sea.	3C(4) AUG. 25 vs Ind.	2C(2) JUN. 20 vs Wash.	10C JUN. 29 at Chi.
MERCURY High Games	250 JUL. 7 vs Atl.	36 SEP. 14 vs Tulsa	24 JUL. 8 at Sea.	25 JUL. 7 vs Atl.	38 JUL. 7 vs Atl.	63 JUL. 7 vs Atl.	19 (3) SEP. 18 at L.A.	13 JUL. 7 vs Atl.	25 JUN. 17 at Tulsa	9 MAY. 26 vs L.A.	94 SEP. 1 vs S.A.
MERCURY Low Games	200 (33) SEP. 23 vs Sea.	17 (2) SEP. 5 at N.Y.	4 AUG. 16 at Sea.	6 JUL. 1 at Wash.	18 MAY. 20 at Minn.	28 MAY. 20 at Minn.	7 SEP. 16 vs Chi.	3 SEP. 9 at Ind.	10 (2) JUL. 10 vs L.A.	0 JUN. 3 vs Tulsa	47 AUG. 19 vs S.A.
OPPONENTS High Games	250 JUL. 7 vs Atl.	44 MAY. 20 at Minn.	29 JUN. 17 at Tulsa	22 JUL. 10 vs L.A.	33 (3) SEP. 23 vs Sea.	55 JUL. 10 vs L.A.	27 (2) SEP. 5 at N.Y.	14 (3) SEP. 16 vs Chi.	20 SEP. 23 vs Sea.	9 JUN. 15 vs Minn.	105 MAY. 20 at Minn.
OPPONENTS Low Games	200 (33) SEP. 23 vs Sea.	23 (2) AUG. 30 at Sea.	6 (2) SEP. 5 at N.Y.	4 (2) AUG. 16 at Sea.	12 SEP. 9 at Ind.	21 SEP. 7 at Conn.	11 (2) JUN. 17 at Tulsa	2 JUL. 8 at Sea.	6 SEP. 9 at Ind.	1 JUN. 20 vs Wash.	68 AUG. 30 at Sea.

"C" indicates a new career-high, "T" a tied career-high.

Numbers in parentheses indicate the number of games in which a player or team has reached a given total (if more than one).

SEASON IN REVIEW



2012 PHOENIX MERCURY HIGHS & LOWS

	HIGH	lS .	LOW	S
TOTAL PTS (REGULATION)	94	vs. San Antonio, 9/1	47*#	vs. San Antonio, 8/19
TOTAL PTS (OVERTIME)	93	vs. Atlanta, 7/7	93	vs. Atlanta, 7/7
PTS, 1ST HALF	52	at Connecticut, 9/7; vs. San Antonio, 9/1	22	vs. San Antonio, 8/19
PTS, 2ND HALF	58	vs. Los Angeles, 6/23	25	vs. San Antonio, 8/19
PTS, 1ST QUARTER	26	vs. Connecticut, 9/12; at Indiana, 9/9; at Connecticut, 9/7; vs. Washington, 6/20	12	vs. Indiana, 8/25; at Seattle, 7/8
PTS, 2ND QUARTER	29	vs. Tulsa, 9/14	8	vs. Los Angeles, 6/23
PTS, 3RD QUARTER	29	at Los Angeles, 6/8	6	vs. Seattle, 7/13
PTS, 4TH QUARTER	31	vs. Los Angeles, 6/23	5*	vs. San Antonio, 8/19
PTS, OT PERIOD	18	vs. Atlanta, 7/7	18	vs. Atlanta, 7/7
FGM	36	vs. Tulsa, 9/14	17	at New York, 9/5; vs. San Antonio, 8/19
FGA	103	vs. Atlanta, 7/7	60	at Indiana, 9/9
FG%	.547	at Tulsa, 5/22	.246*	at New York, 9/5
3PT FGM	12	at Minnesota, 5/20	2	at Seattle, 7/8; vs. Minnesota, 6/15; vs. Tulsa, 6/3
3PT FGA	28	at Connecticut, 9/7; vs. San Antonio, 9/1	11	vs. Los Angeles, 5/26
3PT FG%	.500	at Indiana, 9/9	.105	vs. Minnesota, 6/15
FTM	24	at Seattle, 7/8	4	at Seattle, 8/16
FTA	31	at Seattle, 7/8	5	at Seattle, 8/16
FT%	.947	at Washington, 7/1	.538	vs. Chicago, 9/16
OFF REBS	25	vs. Atlanta, 7/7	6	at Washington, 7/1
DEF REBS	38	vs. Atlanta, 7/7	18	at Minnesota, 5/20
TOTAL REBS	63	vs. Atlanta, 7/7	28	at Minnesota, 5/20
ASSISTS	19	vs. Tulsa, 9/14; at Tulsa, 5/22	7	vs. Chicago, 9/16
STEALS	13	vs. Atlanta, 7/7	3	at Indiana, 9/9
TURNOVERS	25	at Tulsa, 6/17	10	vs. Los Angeles, 7/10; vs. Washington, 6/20
BLOCKED SHOTS	9	vs. Los Angeles, 5/26	0	vs. Tulsa, 6/3
PTS IN THE PAINT	50	vs. Los Angeles, 6/23	18	at San Antonio, 7/3
SECOND CHANCE PTS	26	vs. Atlanta, 7/7	2	at Los Angeles, 6/8
FASTBREAK PTS	18	at Los Angeles, 6/8	0	vs. Minnesota, 9/21

2012 OPPONENTS HIGHS & LOWS

	HIGI	1 S	LOW	'S
TOTAL PTS (REGULATION)	105	at Minnesota. 5/20	68	at Seattle, 8/30
TOTAL PTS (OVERTIME)	100	vs. Atlanta, 7/7	100	vs. Atlanta, 7/7
PTS, 1ST HALF	56	at Minnesota. 5/20	25	vs. Tulsa, 6/3
PTS, 2ND HALF	57	vs. Connecticut, 9/12	31	vs. Chicago, 9/16
PTS, 1ST QUARTER	30	at Los Angeles, 9/18; vs. New York, 8/23	8	vs. Tulsa, 6/3
PTS, 2ND QUARTER	36	at Minnesota, 5/20	10	at Tulsa, 6/17
PTS, 3RD QUARTER	30	vs. Los Angeles, 5/26	14	at Atlanta, 5/31
PTS, 4TH QUARTER	31	at San Antonio, 7/3; at Tulsa, 6/17	12	vs. Chicago, 9/16
PTS, OT PERIOD	25	vs. Atlanta, 7/7	25	vs. Atlanta, 7/7
FGM	44	at Minnesota, 5/20	23	at Seattle, 8/30; vs. Tulsa, 6/3
FGA	89	vs. Atlanta, 7/7	55	at Seattle, 7/8
FG%	.571	at Minnesota. 5/20	.333	vs. Tulsa, 6/3
3PT FGM	14	vs. Connecticut, 9/12	1	vs. Los Angeles, 5/26
3PT FGA	30	at San Antonio, 7/3	8	vs. Los Angeles, 5/26
3PT FG%	.692	at Los Angeles, 9/18	.125	vs. Los Angeles, 5/26
FTM	29	at Tulsa, 6/17	6	at New York, 9/5; at Seattle, 8/16
FTA	40	at Tulsa, 6/17	7	at Seattle, 8/16
FT%	.947	vs. Los Angeles, 7/10	.467	vs. Washington, 6/20
OFF REBS	22	vs. Los Angeles, 7/10	4	at Seattle, 8/16; at Seattle, 7/8
DEF REBS	33	vs. Seattle, 9/23; vs. Los Angeles, 7/10; vs. Atlanta, 7/7	12	at Indiana, 9/9
TOTAL REBS	55	vs. Los Angeles, 7/10	21	at Connecticut, 9/7
ASSISTS	27	at New York, 9/5; at Minnesota, 6/27	11	at Tulsa, 6/17; vs. Tulsa, 6/3
STEALS	14	vs. Chicago, 9/16; vs. Atlanta, 7/7; at San Antonio, 6/1	2	at Seattle, 7/8
TURNOVERS	19	vs. Atlanta, 7/7	6	at Indiana, 9/9
BLOCKED SHOTS	9	vs. Minnesota, 6/15	1	vs. Washington, 6/20
PTS IN THE PAINT	58	at Minnesota, 5/20	18	at Seattle, 8/30
SECOND CHANCE PTS	23	vs. Los Angeles, 5/26; at Minnesota, 5/20	4	vs. Indiana, 8/25
FASTBREAK PTS	30	at San Antonio, 6/1	4	vs. Indiana, 8/25; at Seattle, 7/8; at Chicago, 6/29



2012 TOP INDIVIDUAL PERFORMANCES

PH	IOENIX MERCURY	OP	PONENTS
PTS (REGULATION) 38	DeWanna Bonner, at SAN, 7/3	32	Sophia Young, vs. SAN, 9/1
PTS (OT GAME) 27	DeWanna Bonner, vs. ATL, 7/7	31	Sancho Lyttle, vs. ATL, 7/7
PTS (HALF) 24	DeWanna Bonner, at SAN, 7/3 (1st)	26	Sue Bird, at SEA, 7/8
MINS 48	DeWanna Bonner, vs. ATL, 7/7	46	Sancho Lyttle, vs. ATL, 7/7
FGM 14	Candice Dupree, at TUL, 5/22	14	Sophia Young, vs. SAN, 9/1
FGA 28	DeWanna Bonner, vs. ATL, 7/7	27	Sancho Lyttle, vs. ATL, 7/7
3PT FGM 6	DeWanna Bonner, at CON, 9/7	7	Becky Hammon, at SAN, 6/1
3PT FGA 11	DeWanna Bonner, at CON, 9/7 Chardé Houston, at SAN, 7/3 Chardé Houston, at MIN, 5/20	9	Cappie Pondexter, vs. NY, 8/23 Becky Hammon, at SAN, 6/1
FTM 13	DeWanna Bonner, at SAN, 7/3	8	Cappie Pondexter, vs. NY, 8/23; Camille Little, at SEA, 7/8; Becky Hammon, at SAN, 7/3; Maya Moore, at MIN, 6/27; Kristi Toliver, vs. LA, 6/23; Temeka Johnson, at TUL, 6/17; Temeka Johnson, vs. TUL, 6/3
FTA 13	DeWanna Bonner, at SAN, 7/3	9	Camille Little, at SEA, 7/8; Tiffany Hayes, vs. ATL, 7/7; Maya Moore, at MIN, 6/27; Temeka Johnson, at TUL, 6/17; Temeka Johnson, vs. TUL, 6/3
OFF REBS 7	Krystal Thomas, at CON, 9/7 DeWanna Bonner, vs. ATL, 7/7 Krystal Thomas, vs. ATL, 7/7 Krystal Thomas, at CHI, 6/29	8	Nneka Ogwumike, vs. LA, 7/10
DEF REBS 12	Krystal Thomas, vs. SEA, 9/23	11	Candace Parker, vs. LA, 7/10; Jayne Appel, at SAN, 6/1
TOTAL REBS 18	Krystal Thomas, vs. SEA, 9/23	14	Nneka Ogwumike, vs. LA, 7/10; Candace Parker, vs. LA, 7/10; Sophia Young, at SAN, 7/3
ASSISTS 9	Samantha Prahalis, at SAN, 6/1	11	Danielle Robinson, at SAN, 6/1
STEALS 6	DeWanna Bonner, vs. ATL, 7/7	6	Alana Beard, at LA, 9/18
TURNOVERS 9	DeWanna Bonner, vs. ATL, 7/7	8	Becky Hammon, at SAN, 6/1
BLOCKS 4	DeWanna Bonner, at ATL, 5/31 Candice Dupree, vs. LA, 5/26	5	Aneika Henry, vs. ATL, 7/7 * Franchico Pocord L. WNIRA Pocord # LISAC Poc

^{* -} Franchise Record ! - WNBA Record # - USAC Record

WNBA STANDINGS

EASTERN CONFERENCE

WINS	LOSSES	PCT	GB	HOME	ROAD	LAST 10	STREAKS
25	9	.735	-	12-5	13-4	7-3	Won 3
22	12	.647	3	13-4	9-8	6-4	Won 2
19	15	.559	6	11-6	8- 9	7-3	Lost 1
15	19	.441	10	9-8	6-11	6-4	Won 1
14	20	.412	11	7-10	7-10	5-5	Won 1
5	29	.147	20	4-13	1-16	0-10	Lost 13
	25 22 19 15 14	25 9 22 12 19 15 15 19 14 20	25 9 .735 22 12 .647 19 15 .559 15 19 .441 14 20 .412	25 9 .735 - 22 12 .647 3 19 15 .559 6 15 19 .441 10 14 20 .412 11	25 9 .735 - 12-5 22 12 .647 3 13-4 19 15 .559 6 11-6 15 19 .441 10 9-8 14 20 .412 11 7-10	25 9 .735 - 12-5 13-4 22 12 .647 3 13-4 9-8 19 15 .559 6 11-6 8-9 15 19 .441 10 9-8 6-11 14 20 .412 11 7-10 7-10	25 9 .735 - 12-5 13-4 7-3 22 12 .647 3 13-4 9-8 6-4 19 15 .559 6 11-6 8-9 7-3 15 19 .441 10 9-8 6-11 6-4 14 20 .412 11 7-10 7-10 5-5

WESTERN CONFERENCE

TEAM	WINS	LOSSES	PCT	GB	HOME	ROAD	LAST 10	STREAKS
Minnesota	27	7	.794	-	16-1	11-6	7-3	Lost 1
Los Angeles	24	10	.706	3	16-1	8-9	6-4	Won 4
San Antonio	21	13	.618	6	12-5	9-8	4-6	Won 1
Seattle	16	18	.471	11	10-7	6-11	5-5	Won 3
Tulsa	9	25	.265	18	6-11	3-14	4-6	Lost 2
Phoenix	7	27	.206	20	3-14	4-13	2-8	Lost 7

2012 WNBA AWARD WINNERS

Most Valuable Plaver Coach of the Year Most Improved Player Rookie of the Year

Tina Charles, Connecticut Sun Carol Ross, Los Angeles Sparks Defensive Player of the Year Tamika Catchings, Indiana Fever Kristi Toliver, Los Angeles Sparks Nneka Ogwumike, Los Angeles

Peak Performers (league leaders)

Scoring: Angel McCoughtry, Atlanta Dream Rebounding: Tina Charles, Connecticut Sun Assists: Lindsay Whalen, Minnesota Lynx

Sixth Woman of the Year Renee Montgomery, Connecticut Sun



REGULAR SEASON – TEAMS' STATISTICS

	FIELD GOALS				3-PT. F.G.'S			FREE THROWS			REBOUNDS			MISCELLANEOUS						SCORING		
TEAM	G	MADE	ATT.	PCT.	MADE	ATT.	PCT.	MADE	ATT.	PCT.	OFF.	DEF.	TOT.	AST	PF	DQ	STL	TO	BLK	PTS	AVG.	
Minn.	34	1100	2326	.473	226	565	.400	497	658	.755	380	905	1285	706	602	4	260	517	159	2923	86.0	
L.A.	34	1059	2312	.458	194	540	.359	545	687	.793	382	872	1254	604	621	6	303	550	179	2857	84.0	
S.A.	34	1024	2301	.445	253	675	.375	489	631	.775	325	803	1128	642	531	1	302	444	116	2790	82.1	
Conn.	34	1013	2350	.431	199	559	.356	549	664	.827	351	819	1170	580	540	1	271	493	107	2774	81.6	
Atl.	34	1004	2314	.434	144	487	.296	520	704	.739	348	835	1183	613	589	4	333	559	159	2672	78.6	
Ind.	34	930	2226	.418	270	675	.400	533	655	.814	338	757	1095	563	570	1	324	464	146	2663	78.3	
Tulsa	34	932	2302	.405	271	714	.380	491	677	.725	331	671	1002	521	649	2	329	501	94	2626	77.2	
Chi.	34	957	2221	.431	209	615	.340	435	596	.730	364	824	1188	553	664	4	297	605	129	2558	75.2	
Phoe.	34	920	2395	.384	193	655	.295	500	657	.761	417	855	1272	465	696	5	243	561	129	2533	74.5	
N.Y.	34	968	2280	.425	204	575	.355	344	455	.756	341	794	1135	532	574	1	252	555	142	2484	73.1	
Sea.	34	870	2006	.434	238	679	.351	444	591	.751	228	855	1083	577	602	2	205	578	101	2422	71.2	
Wash.	34	882	2140	.412	144	478	.301	423	588	.719	340	721	1061	530	628	2	293	571	118	2331	68.6	

REGULAR SEASON - OPPONENTS' STATISTICS

	FIE	LD GO	ALS	3-P	T. F.G.	'S	FREE	THR	OWS	RI	EBOUN	IDS		MIS	CELL	ANEO	US		S	CORIN	G
TEAM	MADE	ATT.	PCT.	MADE	ATT.	PCT.	MADE	ATT.	PCT.	OFF.	DEF.	TOT.	AST	PF	DQ	STL	TO	BLK	PTS	AVG.	DIFF.
Sea.	877	2244	.391	212	620	.342	470	615	.764	360	785	1145	511	592	2	307	462	123	2436	71.6	-0.4
Ind.	925	2154	.429	178	537	.331	431	576	.748	356	813	1169	485	644	4	242	592	168	2459	72.3	+6.0
Chi.	922	2147	.429	195	551	.354	527	690	.764	276	746	1022	570	571	4	301	538	154	2566	75.5	-0.2
Atl.	947	2282	.415	205	571	.359	477	616	.774	343	831	1174	573	654	5	313	600	123	2576	75.8	+2.8
Minn.	947	2327	.407	222	678	.327	474	626	.757	339	713	1052	530	656	4	267	493	105	2590	76.2	+9.8
S.A.	978	2263	.432	236	615	.384	424	545	.778	340	847	1187	565	609	5	240	532	118	2616	76.9	+5.1
N.Y.	972	2264	.429	209	616	.339	472	632	.747	367	801	1168	567	515	0	295	491	127	2625	77.2	-4.1
Conn.	1008	2344	.430	211	617	.342	404	542	.745	348	853	1201	593	635	2	283	545	110	2631	77.4	+4.2
Wash.	981	2132	.460	170	462	.368	529	677	.781	325	782	1107	602	542	1	301	530	128	2661	78.3	-9.7
L.A.	992	2385	.416	208	645	.322	469	641	.732	382	759	1141	589	606	2	302	536	104	2661	78.3	+5.8
Tulsa	1047	2197	.477	240	635	.378	529	668	.792	342	919	1261	668	651	3	265	624	154	2863	84.2	-7.0
Phoe.	1063	2434	.437	259	670	.387	564	735	.767	367	862	1229	633	591	1	296	455	165	2949	86.7	-12.2

REGULAR SEASON – TEAMS' STATISTICS (PER GAME)

		FIE	ld goa	LS	3-	PT. F.G	.'S	FREE	THRO	WS	R	EBOUN	DS	MISCELLANEOUS				SCORING		
TEAM	G	MADE	ATT.	PCT.	MADE	ATT.	PCT.	MADE	ATT.	PCT.	OFF.	DEF.	TOT.	AST	PF	DQ	STL	TO	BLK	PTS
Atl.	34	29.53	68.06	.434	4.24	14.32	.296	15.29	20.71	.739	10.24	24.56	34.79	18.03	17.32	0.12	9.79	16.44	4.68	78.6
Chi.	34	28.15	65.32	.431	6.15	18.09	.340	12.79	17.53	.730	10.71	24.24	34.94	16.26	19.53	0.12	8.74	17.79	3.79	75.2
Conn.	34	29.79	69.12	.431	5.85	16.44	.356	16.15	19.53	.827	10.32	24.09	34.41	17.06	15.88	0.03	7.97	14.50	3.15	81.6
Ind.	34	27.35	65.47	.418	7.94	19.85	.400	15.68	19.26	.814	9.94	22.26	32.21	16.56	16.76	0.03	9.53	13.65	4.29	78.3
L.A.	34	31.15	68.00	.458	5.71	15.88	.359	16.03	20.21	.793	11.24	25.65	36.88	17.76	18.26	0.18	8.91	16.18	5.26	84.0
Minn.	34	32.35	68.41	.473	6.65	16.62	.400	14.62	19.35	.755	11.18	26.62	37.79	20.76	17.71	0.12	7.65	15.21	4.68	86.0
N.Y.	34	28.47	67.06	.425	6.00	16.91	.355	10.12	13.38	.756	10.03	23.35	33.38	15.65	16.88	0.03	7.41	16.32	4.18	73.1
Phoe.	34	27.06	70.44	.384	5.68	19.26	.295	14.71	19.32	.761	12.26	25.15	37.41	13.68	20.47	0.15	7.15	16.50	3.79	74.5
S.A.	34	30.12	67.68	.445	7.44	19.85	.375	14.38	18.56	.775	9.56	23.62	33.18	18.88	15.62	0.03	8.88	13.06	3.41	82.1
Sea.	34	25.59	59.00	.434	7.00	19.97	.351	13.06	17.38	.751	6.71	25.15	31.85	16.97	17.71	0.06	6.03	17.00	2.97	71.2
Tulsa	34	27.41	67.71	.405	7.97	21.00	.380	14.44	19.91	.725	9.74	19.74	29.47	15.32	19.09	0.06	9.68	14.74	2.76	77.2
Wash.	34	25.94	62.94	.412	4.24	14.06	.301	12.44	17.29	.719	10.00	21.21	31.21	15.59	18.47	0.06	8.62	16.79	3.47	68.6

REGULAR SEASON - OPPONENTS' STATISTICS (PER GAME)

		FIE	LD GOA	LS	3-	PT. F.G	.'S	FREI	E THRO	WS	R	EBOUN	DS		MI	SCELL	ANEO	US		SCORING
TEAM	G	MADE	ATT.	PCT.	MADE	ATT.	PCT.	MADE	ATT.	PCT.	OFF.	DEF.	TOT.	AST	PF	DQ	STL	TO	BLK	PTS
Atl.	34	27.85	67.12	.415	6.03	16.79	.359	14.03	18.12	.774	10.09	24.44	34.53	16.85	19.24	0.15	9.21	17.65	3.62	75.8
Chi.	34	27.12	63.15	.429	5.74	16.21	.354	15.50	20.29	.764	8.12	21.94	30.06	16.76	16.79	0.12	8.85	15.82	4.53	75.5
Conn.	34	29.65	68.94	.430	6.21	18.15	.342	11.88	15.94	.745	10.24	25.09	35.32	17.44	18.68	0.06	8.32	16.03	3.24	77.4
Ind.	34	27.21	63.35	.429	5.24	15.79	.331	12.68	16.94	.748	10.47	23.91	34.38	14.26	18.94	0.12	7.12	17.41	4.94	72.3
L.A.	34	29.18	70.15	.416	6.12	18.97	.322	13.79	18.85	.732	11.24	22.32	33.56	17.32	17.82	0.06	8.88	15.76	3.06	78.3
Minn.	34	27.85	68.44	.407	6.53	19.94	.327	13.94	18.41	.757	9.97	20.97	30.94	15.59	19.29	0.12	7.85	14.50	3.09	76.2
N.Y.	34	28.59	66.59	.429	6.15	18.12	.339	13.88	18.59	.747	10.79	23.56	34.35	16.68	15.15	0.00	8.68	14.44	3.74	77.2
Phoe.	34	31.26	71.59	.437	7.62	19.71	.387	16.59	21.62	.767	10.79	25.35	36.15	18.62	17.38	0.03	8.71	13.38	4.85	86.7
S.A.	34	28.76	66.56	.432	6.94	18.09	.384	12.47	16.03	.778	10.00	24.91	34.91	16.62	17.91	0.15	7.06	15.65	3.47	76.9
Sea.	34	25.79	66.00	.391	6.24	18.24	.342	13.82	18.09	.764	10.59	23.09	33.68	15.03	17.41	0.06	9.03	13.59	3.62	71.6
Tulsa	34	30.79	64.62	.477	7.06	18.68	.378	15.56	19.65	.792	10.06	27.03	37.09	19.65	19.15	0.09	7.79	18.35	4.53	84.2
Wash.	34	28.85	62.71	.460	5.00	13.59	.368	15.56	19.91	.781	9.56	23.00	32.56	17.71	15.94	0.03	8.85	15.59	3.76	78.3



2012 ALL-WNBA TEAMS

2012 ALL-ROOKIE TEAM

FIRST TEAM Player	Team	Position	Points
Candace Parker	Los Angeles Sparks	Forward	176
Tamika Catchings	Indiana Fever	Forward	161
Tina Charles	Connecticut Sun	Center	196
Cappie Pondexter	New York Liberty	Guard	128
Seimone Augustus	Minnesota Lynx	Guard	96

Player	Team	Position	Votes
Glory Johnson	Tulsa Shock	Forward	11
Nneka Ogwumike	Los Angeles Sparks	Forward	11
Tiffany Hayes	Atlanta Dream	Guard	9
Samantha Prahalis	Phoenix Mercury	Guard	9
Riquna Williams	Tulsa Shock	Guard	8

SECOND TEAM

Player	Team	Position	Point
Maya Moore	Minnesota Lynx	Forward	102
Sophia Young	San Antonio Silver Stars	Forward	67
Sylvia Fowles	Chicago Sky	Center	95
Kristi Toliver	Los Angeles Sparks	Guard	91
Lindsay Whalen	Minnesota Lynx	Guard	88

TEAMS' STATISTICS RANK WITHIN LEAGUE

	ATL	CHI	СТ	IND	LA	MIN	NY	PHO	SA	SEA	TUL	WAS
Points/game	5	8	4	6	2	1	10	9	3	11	7	12
FG pct.	4	7	6	9	2	1	8	12	3	5	11	10
FT pct.	9	10	1	2	3	7	6	5	4	8	11	12
3-pt FG pct.	11	9	6	1t	5	1t	7	12	4	8	3	10
Off. Reb./gm	6	4	5	9	2	3	7	1	11	12	10	8
Def. Reb./gm	5	6	7	10	2	1	9	3t	8	3t	12	11
Rebounds/game	5	4	6	9	3	1	7	2	8	10	12	11
Assists/game	3	8	5	7	4	1	9	12	2	6	11	10
Steals/game	1	6	8	3	4	9	10	11	5	12	2	7
Turnovers/gm	8	12	3	2	6	5	7	9	1	11	4	10
Blocks/gm	2t	6t	10	4	1	2t	5	6t	9	11	12	8
Pers.Fouls/gm	5	11	2	3	8	6t	4	12	1	6t	10	9
DQ/game	8t	8t	1t	1t	12	8t	1t	11	1t	5t	5t	5t

OPPONENTS' STATISTICS RANK WITHIN LEAGUE

	ATL	CHI	CT	IND	LA	MIN	NY	PHO	SA	SEA	TUL	WAS
Points/game	4	3	8	2	9t	5	7	12	6	1	11	9t
FG pct.	3	7	8	6	4	2	5	10	9	1	12	11
FT pct.	9	6	2	4	1	5	3	8	10	7	12	11
3-pt FG pct.	8	7	6	3	1	2	4	12	11	5	10	9
Off. Reb./gm	6	1	7	8	12	3	10t	10t	4	9	5	2
Def. Reb./gm	8	2	10	7	3	1	6	11	9	5	12	4
Rebounds/game	8	1	10	7	4	2	6	11	9	5	12	3
Assists/game	7	6	9	1	8	3	5	11	4	2	12	10
Steals/game	12	8t	5	2	10	4	6	7	1	11	3	8t
Turnovers/gm	2	5	4	3	6	9	10	12	7	11	1	8
Blocks/gm	5t	9t	3	12	1	2	7	11	4	5t	9t	8
Pers.Fouls/gm	2	10	5	4	7	1	12	9	6	8	3	11
DQ/game	1t	3t	7t	3t	7t	3t	12	10t	1t	7t	6	10t

COMBINATION TEAM/OPPONENT STATISTICS, RANK WITHIN LEAGUE

	ATL	CHI	CT	IND	LA	MIN	NY	PHO	SA	SEA	TUL	WAS
Pts/game/diff.	6	7	5	2	3	1	9	12	4	8	10	11
Off. Reb. Pct.	7	3	9	8	2	1	6	4	10	12	11	5
Def. Reb. Pct.	3	1	6	11	8	2	10	7	5	4	12	9
Total Reb. Pct.	5	1	6	10	3	2	8	4	9	11	12	7

SEASON IN REVIEW



REGULAR SEASON - WNBA LEADERS

SCORING AVERAGE	G	FG	FT	PTS	AVG	REBOUNDS PER GAME	G	OFF	DEF	TOT	AVG
McCoughtry, Atl.	24	177	132	514	21.4	Charles, Ct.	33	123	222	345	10.5
Bonner, Pho.	32	212	184	660	20.6	Fowles, Chi.	25	94	166	260	10.4
Pondexter, N.Y.	34	249	144	695	20.4	Parker, L.A.	33	83	237	320	9.7
Prince, Chi.	26	157	98	471	18.1	Brunson, Min.	31	108	169	277	8.9
Charles, Ct.	33	250	93	594	18.0	Thomas, Pho.	29	93	140	233	8.0
Toliver, L.A.	34	197	137	595	17.5	Catchings, Ind.	34	62	196	258	7.6
Parker, L.A.	33	228	98	573	17.4	Lyttle, Atl.	34	46	212	258	7.6
Catchings, Ind.	34	200	140	590	17.4	Ogwumike, L.A.	33	98	149	247	7.5
Augustus, Min.	29	192	52	481	16.6	Young, S.A.	33	68	170	238	7.2
Douglas, Ind.	32	184	81	529	16.5	Bonner, Pho.	32	55	175	230	7.2
Moore, Min.	34	199	87	558	16.4	G. Johnson, Tul.	34	95	137	232	6.8
Young, S.A.	33	212	113	537	16.3	Appel, S.A.	33	62	151	213	6.5
Fowles, Chi.	25	157	92	406	16.2	Langhorne, Was.	31	75	119	194	6.3
Lawson, Ct.	34	169	100	512	15.1	Moore, Min.	34	71	134	205	6.0
Langhorne, Was.	31	190	75	456	14.7	Wauters, Sea.	25	33	113	146	5.8
Hammon, S.A.	33	160	85	485	14.7	Cash, Chi.	34	55	142	197	5.8
Latta, Tul.	34	175	68	487	14.3	Warley, Pho.	28	66	93	159	5.7
Lyttle, Atl.	34	199	50	476	14.0	Pierson, N.Y.	26	48	93	141	5.4
Ogwumike, L.A.	33	178	105	462	14.0	Snow, Was.	32	59	114	173	5.4
Harding, Atl.	34	157	90	418	12.3	McWilliams-Frank, Min	33	55	122	177	5.4
Bird, Sea.	29	133	36	355	12.2	Little, Sea.	34	52	123	175	5.1
T. Johnson, Tul.	29	128	63	353	12.2	Vaughn, N.Y.	31	48	106	154	5.0
Houston, Pho.	27	126	34	325	12.0	Adams, S.A.	34	61	98	159	4.7
Pierson, N.Y.	26	122	63	312	12.0	Pondexter, N.Y.	34	20	134	154	4.5
Currie, Was.	34	129	127	407	12.0	Braxton, N.Y.	34	61	92	153	4.5
Adams, S.A.	34	141	82	402	11.8	Mims, Ct.	32	59	84	143	4.5
Montgomery, Ct.	34	116	117	396	11.6	Milton-Jones, L.A.	34	48	102	150	4.4
Carson, N.Y.	34	158	42	394	11.6	Pedersen, Tul.	27	36	82	118	4.4
Prahalis, Pho.	28	118	59	324	11.6	Larkins, Ind.	34	70	78	148	4.4
Whalen, Min.	33	148	72	381	11.5	Powell, N.Y.	34	41	106	147	4.3
G. Johnson, Tul.	34	131	130	392	11.5	Stricklen, Sea.	34	28	119	147	4.3
Beard, L.A.	33	137	66	375	11.4	Hornbuckle, Pho.	34	45	97	142	4.2
Brunson, Min.	31	138	76	352	11.4	Whalen, Min.	33	30	107	137	4.2
Little, Sea.	34	130	113	384	11.3	Henry, Atl.	34	53	87	140	4.1
Perkins, S.A.	33	128	46	351	10.6	Lavender, L.A.	34	50	84	134	3.9
Cash, Chi.	34	126	75	359	10.6	Johnson, S.A.	34	55	76	131	3.9
Williams, Tul.	33	116	75	345	10.5	Lawson, Ct.	34	17	114	131	3.9
January, Ind.	31	99	76	320	10.3	Douglas, Ind.	32	33	88	121	3.8
Milton-Jones, L.A.	34	123	65	340	10.0	Peters, Min.	30	44	69	113	3.8
D. Robinson, S.A.	34	146	43	335	9.9	Young, Chi.	33	44	78	122	3.7



REGULAR SEASON - WNBA LEADERS (cont'd)

ASSISTS PER GAME	G	AST	AVG	FIELD GOAL PCT.	FG	FGA	PCT
Whalen, Min.	33	178	5.4	Fowles, Chi.	157	246	.638
Bird, Sea.	29	155	5.3	Langhorne, Was.	190	338	.562
Hammon, S.A.	33	176	5.3	D. Robinson, S.A.	146	270	.541
Toliver, L.A.	34	166	4.9	Ogwumike, L.A.	178	333	.535
T. Johnson, Tul.	29	135	4.7	Young, S.A.	212	407	.521
Vandersloot, Chi.	34	157	4.6	McWilliams-Frank, Mi	122	235	.519
Prahalis, Pho.	28	127	4.5	Price, Atl.	108	212	.509
Harding, Atl.	34	153	4.5	Brunson, Min.	138	273	.505
Wright, Sea.	32	140	4.4	Whalen, Min.	148	293	.505
Pondexter, N.Y.	34	146	4.3	Charles, Ct.	250	501	.499
D. Robinson, S.A.	34	146	4.3	Lawson, Ct.	169	343	.493
Lawson, Ct.	34	136	4.0	Toliver, L.A.	197	401	.491
January, Ind.	31	122	3.9	Augustus, Min.	192	391	.491
Moore, Min.	34	124	3.6	G. Johnson, Tul.	131	272	.482
Parker, L.A.	33	110	3.3	Braxton, N.Y.	102	212	.481
Beard, L.A.	33	109	3.3	Parker, L.A.	228	474	.481
Latta, Tul.	34	111	3.3	Little, Sea.	130	274	.474
Catchings, Ind.	34	107	3.1	Pierson, N.Y.	122	262	.466
Prince, Chi.	26	80	3.1	Moore, Min.	199	428	.465
Mitchell, N.Y.	34	103	3.0	Bird, Sea.	133	290	.459
Thomas, Was.	34	94	2.8	Wright, Min.	103	225	.458
Montgomery, Ct.	34	89	2.6	McCoughtry, Atl.	177	396	.447
Bobbitt, Was.	28	72	2.6	Jones, Ct.	102	229	.445
McWilliams-Frank, Min.	33	84	2.5	Prince, Chi.	157	355	.442
Lyttle, Atl.	34	85	2.5	Hammon, S.A.	160	363	.441
Price, Atl.	34	85	2.5	Adams, S.A.	141	320	.441
Augustus, Min.	29	72	2.5	Beard, L.A.	137	314	.436
Hightower, Ct.	34	84	2.5	Pondexter, N.Y.	249	573	.435
Pierson, N.Y.	26	61	2.3	Catchings, Ind.	200	463	.432
Cash, Chi.	34	79	2.3	Latta, Tul.	175	407	.430
Bonner, Pho.	32	71	2.2	Harding, Atl.	157	369	.425
Douglas, Ind.	32	71	2.2	Young, Chi.	116	274	.423
Phillips, Ind.	29	63	2.2	Milton-Jones, L.A.	123	295	.417
Hayes, Atl.	34	73	2.1	T. Johnson, Tul.	128	308	.416
Smith, Sea.	34	73	2.1	Douglas, Ind.	184	445	.413
Williams, Tul.	33	69	2.1	Lyttle, Atl.	199	482	.413
Young, S.A.	33	69	2.1	Houston, Pho.	126	309	.408
Ajavon, Was.	33	67	2.0	Vandersloot, Chi.	118	291	.405
Hornbuckle, Pho.	34	68	2.0	Currie, Was.	129	319	.404
Wiggins, Min.	34	67	2.0	Carson, N.Y.	158	395	.400

SEASON IN REVIEW



REGULAR SEASON - WNBA LEADERS (cont'd)

3-PT FIELD GOAL PCT.	3FG	3GA	PCT	FREE THROW PCT.	FT	FTA	PCT
T. Johnson, Tul.	34	64	.531	Lawson, Ct.	100	107	.935
Murphy, Chi.	45	102	.441	Toliver, L.A.	137	152	.901
Phillips, Ind.	28	64	.438	Prince, Chi.	98	109	.899
Augustus, Min.	45	103	.437	Moore, Min.	87	99	.879
Hammon, S.A.	80	184	.435	Hammon, S.A.	85	97	.876
Lawson, Ct.	74	172	.430	January, Ind.	76	87	.874
January, Ind.	46	107	.430	Prahalis, Pho.	59	68	.868
Thompson, Sea.	41	96	.427	Pondexter, N.Y.	144	166	.867
Toliver, L.A.	64	151	.424	Catchings, Ind.	140	162	.864
Douglas, Ind.	80	189	.423	Wright, Sea.	67	78	.859
Pohlen, Ind.	32	76	.421	Augustus, Min.	52	61	.852
Mitchell, N.Y.	53	129	.411	Bonner, Pho.	184	216	.852
Prince, Chi.	59	145	.407	Montgomery, Ct.	117	138	.848
Lacy, Tul.	44	109	.404	Douglas, Ind.	81	96	.844
White, Ct.	27	67	.403	T. Johnson, Tul.	63	75	.840
Quinn, Was.	31	77	.403	Latta, Tul.	68	81	.840
Beard, L.A.	35	87	.402	Ajavon, Was.	67	81	.827
Kraayeveld, Atl.	35	87	.402	Williams, Tul.	75	91	.824
Smith, Sea.	44	110	.400	Milton-Jones, L.A.	65	79	.823
Wiggins, Min.	58	146	.397	Harding, Atl.	90	110	.818
Latta, Tul.	69	177	.390	Charles, Ct.	93	116	.802
Powell, N.Y.	47	121	.388	McCoughtry, Atl.	132	165	.800
Moore, Min.	73	188	.388	Beard, L.A.	66	83	.795
Perkins, S.A.	49	127	.386	Hayes, Atl.	92	117	.786
Bird, Sea.	53	138	.384	Christon, S.A.	50	64	.781
Catchings, Ind.	50	132	.379	Currie, Was.	127	164	.774
Thomas, Was.	35	96	.365	Zellous, Ind.	57	74	.770
Montgomery, Ct.	47	129	.364	Cash, Chi.	75	98	.765
Hodges, IndTul.	48	136	.353	Adams, S.A.	82	108	.759
Houston, Pho.	39	112	.348	Pierson, N.Y.	63	83	.759
Carson, N.Y.	36	105	.343	Lyttle, Atl.	50	66	.758
Christon, S.A.	54	158	.342	Davenport, Ind.	60	81	.741
Adams, S.A.	38	112	.339	Wright, Min.	71	96	.740
McCoughtry, Atl.	28	83	.337	Little, Sea.	113	153	.739
Vandersloot, Chi.	28	84	.333	Ogwumike, L.A.	105	143	.734
Pondexter, N.Y.	53	162	.327	Whalen, Min.	72	99	.727
Milton-Jones, L.A.	29	89	.326	Mims, Ct.	57	80	.713
Hornbuckle, Pho.	26	80	.325	Parker, L.A.	98	138	.710
Williams, Tul.	38	117	.325	Young, S.A.	113	160	.706
Stricklen, Sea.	37	117	.316	Fowles, Chi.	92	133	.692



REGULAR SEASON - WNBA LEADERS (cont'd)

STEALS PER GAME	G	STL	AVG	BLOCKS PER GAME	G	BLK	AVG	MINUTES PER GAME	G	MIN	AVG
STEALS PER GAME	G	STL	AVG	Parker, L.A.	33	76	2.30	Bonner, Pho.	32	1120	35.0
McCoughtry, Atl.	24	60	2.50	Charles, Ct.	33	47	1.42	Pondexter, N.Y.	34	1162	34.2
Lyttle, Atl.	34	82	2.41	McWilliams-Frank, Min.	33	46	1.39	Charles, Ct.	33	1096	33.2
Young, S.A.	33	74	2.24	Fowles, Chi.	25	30	1.20	Langhorne, Was.	31	999	32.2
G. Johnson, Tul.	34	73	2.15	Brunson, Min.	31	29	0.94	Young, S.A.	33	1049	31.8
Catchings, Ind.	34	70	2.06	Thomas, Pho.	29	26	0.90	Prahalis, Pho.	28	886	31.6
Beard, L.A.	33	66	2.00	Pierson, N.Y.	26	23	0.88	Lyttle, Atl.	34	1074	31.6
Prince, Chi.	26	47	1.81	Henry, Atl.	34	30	0.88	Toliver, L.A.	34	1071	31.5
Bonner, Pho.	32	54	1.69	Appel, S.A.	33	29	0.88	Lawson, Ct.	34	1066	31.4
Ajavon, Was.	33	53	1.61	Ogwumike, L.A.	33	29	0.88	Fowles, Chi.	25	778	31.1
Perkins, S.A.	33	53	1.61	Bonner, Pho.	32	28	0.88	Bird, Sea.	29	898	31.0
Prahalis, Pho.	28	44	1.57	Catchings, Ind.	34	29	0.85	Douglas, Ind.	32	990	30.9
Parker, L.A.	33	51	1.55	Snow, Was.	32	27	0.84	Beard, L.A.	33	1017	30.8
Williams, Tul.	33	51	1.55	Sutton-Brown, Ind.	33	27	0.82	Parker, L.A.	33	1014	30.7
Douglas, Ind.	32	48	1.50	Vaughn, N.Y.	31	25	0.81	Harding, Atl.	34	1040	30.6
Langhorne, Was.	31	46	1.48	Wisdom-Hylton, Was.	34	27	0.79	Catchings, Ind.	34	1036	30.5
Moore, Min.	34	50	1.47	Peters, Min.	30	23	0.77	Hammon, S.A.	33	998	30.2
Ogwumike, L.A.	33	46	1.39	Davenport, Ind.	34	26	0.76	Cash, Chi.	34	1021	30.0
Harding, Atl.	34	46	1.35	Thompson, Sea.	29	22	0.76	Prince, Chi.	26	780	30.0
D. Robinson, S.A.	34	46	1.35	Carson, N.Y.	34	25	0.74	Wright, Sea.	32	953	29.8
Powell, N.Y.	34	45	1.32	Robinson, Was.	33	24	0.73	Moore, Min.	34	1011	29.7
Toliver, L.A.	34	45	1.32	Wauters, Sea.	25	18	0.72	D. Robinson, S.A.	34	984	28.9
Fowles, Chi.	25	33	1.32	Milton-Jones, L.A.	34	24	0.71	T. Johnson, Tul.	29	833	28.7
Vandersloot, Chi.	34	44	1.29	Adams, S.A.	34	23	0.68	Augustus, Min.	29	826	28.5
Hightower, Ct.	34	43	1.26	Lyttle, Atl.	34	23	0.68	January, Ind.	31	879	28.4
Pondexter, N.Y.	34	43	1.26	Moore, Min.	34	22	0.65	Latta, Tul.	34	962	28.3
Houston, Pho.	27	34	1.26	Black, Tul.	29	18	0.62	G. Johnson, Tul.	34	958	28.2
Hornbuckle, Pho.	34	42	1.24	Braxton, N.Y.	34	21	0.62	Ogwumike, L.A.	33	920	27.9
Brunson, Min.	31	37	1.19	Riley, Chi.	33	20	0.61	Little, Sea.	34	947	27.9
Wright, Sea.	32	38	1.19	G. Johnson, Tul.	34	20	0.59	Carson, N.Y.	34	927	27.3
T. Johnson, Tul.	29	34	1.17	Lavender, L.A.	34	18	0.53	Milton-Jones, L.A.	34	926	27.2
January, Ind.	31	36	1.16	Cash, Chi.	34	17	0.50	Powell, N.Y.	34	922	27.1
Greene, Ct.	34	39	1.15	Hornbuckle, Pho.	34	17	0.50	Smith, Sea.	34	919	27.0
Price, Atl.	34	39	1.15	Little, Sea.	34	17	0.50	Brunson, Min.	31	837	27.0
Murphy, Chi.	29	32	1.10	Petrovic, Chi.	30	15	0.50	Whalen, Min.	33	891	27.0
Carson, N.Y.	34	37	1.09	Warley, Pho.	28	14	0.50	Mitchell, N.Y.	34	908	26.7
McWilliams-Frank, Mi.	33	34	1.03	Kraayeveld, Atl.	33	16	0.48	Vandersloot, Chi.	34	906	26.6
Young, Chi.	33	34	1.03	Walker, N.Y.	33	16	0.48	McWilliams-Frank, Min.		879	26.6
4 tied			1.03	Zellous, Ind.	31	15	0.48	Price, Atl.	34	904	26.6
				2 tied			0.48	Thomas, Pho.	29	771	26.6

SEASON IN REVIEW



2012 SINGLE-GAME RECORDS

SINGLE-GAME HIGHS - PLAYERS

Minutes 49, Henry, ATL at PHO, 7/7 (2 OT)

40, (4 times, most recently Pohlen,

IND at WAS, 9/21)

Field Goals 14, (3 times, most recently Young,

SA at PHO, 9/1)

FG Attempts 28, Bonner, PHO vs. ATL, 7/7 (2 OT)

> 26, Charles, CT vs. LA, 6/13 26, Bonner, PHO vs. NY, 8/23

3-Pt. Field Goals 7, (3 times, most recently Douglas,

IND vs. ATL, 8/18)

3-Pt. FG Attempts 13. Hammon, SA vs. MIN, 7/1

13, Lawson, CT at PHO, 9/12

17. (3 times, most recently Phoenix, at NY, 9/5)

45, Atlanta, vs. IND, 5/27

15, Indiana, vs. CT, 6/21

.695, Minnesota, at TUL, 7/10

31, Atlanta, vs. CHI, 6/2 (OT)

42, Chicago, vs. TUL, 6/8 (OT)

1.000, (9 times, most recently

30, Seattle, at WAS, 6/26

40, Tulsa, vs. PHO, 6/17

Lowest Free Throw Pct. .286, Chicago, vs. NY, 7/6

Free Throws 17. McCoughtry, ATL vs. CHI, 6/2 (OT)

Free Throws 14, Toliver, LA vs. TUL, 6/20 Free Throws 14, G. Johnson, TUL at MIN, 7/12

FT Attempts 17, McCoughtry, ATL vs. CHI, 6/2 (OT)

17, Parker, LA vs. MIN, 7/5

Off. Rebounds 12, Ogwumike, LA at IND, 7/12

Def. Rebounds 16, Fowles, CHI vs. TUL, 6/8 (OT)

16, Charles, CT at ATL, 6/17 22, Charles, CT at ATL, 6/17

Assists 14, Latta, TUL vs. LA, 8/30

7, (3 times, most recently Moore, Steals

MIN vs. LA, 9/4)

Turnovers 14, Toliver, LA vs. TUL, 5/29 Blocks 9. Parker, LA vs. TUL, 6/20

Points 38, Bonner, PHO at SA, 7/3

SINGLE-GAME HIGHS AND LOWS - TEAMS

Fewest Field Goals

Fewest FG Attempts

Field Goal Pct.

Lowest FG Pct.

3-Pt. FG Attempts

Fewest Free Throws

3-Pt. FG Pct.

Free Throws

FT Attempts

Free Throw Pct

Field Goals 44, Minnesota, vs. PHO, 5/20 Off. Rebounds 25, Phoenix, vs. ATL, 7/7 (2 OT)

> 23. Phoenix. vs. LA. 7/10 23, Los Angeles, at IND, 7/12

Fewest Off, Rebounds 2. Seattle, vs. WAS, 6/24 **FG** Attempts 103, Phoenix, vs. ATL, 7/7 (2 OT)

86, Minnesota, at LA, 7/5 Def. Rebounds 38, Phoenix, vs. ATL, 7/7 (2 OT)

Rebounds

36. (3 times, most recently

Minnesota, at ATL, 8/25)

Fewest Def. Rebounds 11, Tulsa, vs. MIN, 7/10

.246, Phoenix, at NY, 9/5 Rebounds 63, Phoenix, vs. ATL, 7/7 (2 OT) 3-Pt. Field Goals

55. Los Angeles, at PHO, 7/10

34, Seattle, at MIN, 5/27 Fewest Rebounds 19. Tulsa, vs. MIN, 7/10 .778, Los Angeles, at WAS, 9/7

Assists 29, (3 times, most recently

Atlanta, vs. WAS, 9/9)

Fewest Assists 6, Connecticut, at IND, 6/21

1, New York, at SA, 9/18 Personal Fouls 31, Phoenix, at TUL, 6/17

> Fewest Personal Fouls 7, Connecticut, vs. CHI, 8/26

> > 7, San Antonio, vs. SEA, 9/14

Fewest FT Attempts 2, New York, at SA, 9/18 Steals 17, Tulsa, vs. SA, 5/19

17, Indiana, vs. SEA, 9/12

New York, at WAS, 9/16) Turnovers 32, Washington, vs. TUL, 5/26

> Fewest Turnovers 6, (3 times, most recently

> > Chicago, at SEA, 9/18)



2012 WNBA ATTENDANCE

	НО	ME ATTENDAN	CE	R	OAD ATTENDA	NCE
TEAM	G	ATT	AVG	G	ATT	AVG
Atlanta Dream	17	92,708	5,453	17	134,512	7,912
Chicago Sky	17	94,746	5,573	17	121,717	7,160
Connecticut Sun	17	123,519	7,266	17	113,978	6,705
Indiana Fever	17	128,897	7,582	17	115,707	6,806
Los Angeles Sparks	17	172,990	10,176	17	140,056	8,239
Minnesota Lynx	17	164,617	9,683	17	123,534	7,267
New York Liberty	17	114,950	6,762	17	122,366	7,198
Phoenix Mercury	17	132,839	7,814	17	129,300	7,606
San Antonio Silver Stars	17	133,454	7,850	17	130,857	7,697
Seattle Storm	17	127,266	7,486	17	133,860	7,874
Tulsa Shock	17	88,453	5,203	17	137,239	8,073
Washington Mystics	17	146,861	8,639	17	118,174	6,951
Totals	204	1,521,300	7,457	204	1,521,300	7,457



RECORDS



MERCURY	HONOR	ROLL
WNRA AII-9	TAR	

WNBA ALL-STAR	
1999 (New York)	. Jennifer Gillom Michele Timms
2000 (Phoenix)	
2003 (New York)	
2005 (Connecticut)	
2006 (New York)	
2000 (New York)	Cappie Pondexter
2007 (Washington)	. Diana Taurasi
	Cappie Pondexter
(0	Penny Taylor
2009 (Connecticut)	. Diana Taurasi Cappie Pondexter
2011 (San Antonio)	
2011 (Sall Alitolilo)	Penny Taylor
WNBA MVP	,,
2009	Diana Taurasi
	. Diana Taurasi
WNBA FINALS MVP	
2007	
2007	
2007	Diana Taurasi
2007	. Diana Taurasi . Anna DeForge
2007	. Anna DeForge
2007	. Anna DeForge M. Jennifer Gillom
2007	. Anna DeForge M . Jennifer Gillom . Diana Taurasi
2007	. Anna DeForge . M . Jennifer Gillom . Diana Taurasi . Diana Taurasi
2007	. Anna DeForge . M . Jennifer Gillom . Diana Taurasi . Diana Taurasi
2007	. Anna DeForge . M . Jennifer Gillom . Diana Taurasi . Diana Taurasi . Diana Taurasi Penny Taylor
2007	. Anna DeForge . M . Jennifer Gillom . Diana Taurasi . Diana Taurasi . Diana Taurasi Penny Taylor . Diana Taurasi
2007	. Diana Taurasi . Anna DeForge .M . Jennifer Gillom . Diana Taurasi . Diana Taurasi . Diana Taurasi Penny Taylor . Diana Taurasi . Diana Taurasi . Diana Taurasi . Diana Taurasi . Cappie Pondexter
2007	. Diana Taurasi . Anna DeForge .M . Jennifer Gillom . Diana Taurasi . Diana Taurasi . Diana Taurasi Penny Taylor . Diana Taurasi . Cappie Pondexter . Diana Taurasi

ALL-WNBA SECOND TEAM

1997	Jennifer Gillom
2005	Diana Taurasi
2011	Penny Taylor
WNBA ALL-DECADE	TEAM
2006	Diana Taurasi (honorable mention)
1FTIL ANNIVEDCARY	TEAM

15TH ANNIVERSARY TEAM

2011 Diana Taurasi

WNBA SIXTH WOMAN OF THE YEAR

2009	 	 	 		 	DeWanna	Bonner
2010	 	 	 		 	DeWanna	Bonner
2011	 	 	 		 	DeWanna	Bonner

KIM PERROT SPORTSMANSHIP AWARD

2002 Jennifer Gillom

BRIDGET PETTIS HUSTLE AWARD

2009 DeWanna Bonner

WNBA ROOKIE OF THE YEAR

2004 Diana Taurasi

WNBA ROOKIE OF THE MONTH

June 2012..... Samantha Prahalis

PLAYER OF THE WEEK

Diana Taurasi 14 times
Cappie Pondexter 5 times
DeWanna Bonner 3 times
Anna DeForge 2 times
Candice Dupree 2 times
Jennifer Gillom 2 times
Penny Taylor 2 times
Brandy Reed 1 time

RECORDS



MERCURY TEAM HIGHS AND LOWS

TEAM OFFENSE

SCORING

Highest average, points per game, season

2010 (3,156/34)

2009 (3.156/34) 92.8

89.0 2011 (3025/34)

89.0 2007 (3.025/34)

88.5 2008 (3,010/34)

2006 (2,960/34)

Lowest average, points per game, season

61.7 2003 (2.097/34)

64.5 2001 (2064/32)

Most points, game

at Minnesota, July 24, 2010 (2OT)

at Tulsa, July 22, 2010

vs. Tulsa, June 12, 2010

vs. Sacramento, June 13, 2009 (OT) 115

vs. Charlotte, August 3, 2006 112 vs. Chicago, June 20, 2008 (OT) at Minnesota, July 13, 2011

Fewest points, game

at Seattle, June 3, 2004

46 at Houston, August 10, 2003

Largest margin of victory, game

vs. Tulsa, July 10, 2011 (102-63)

34 vs. San Antonio, August 19, 2005 (91-57) 33 at Charlotte, June 22, 2000 (90-57)

vs. Seattle, June 7, 2000 (82-49)

vs. Minnesota, July 29, 1999 (79-46) vs. Utah, June 26, 1998 (96-63)

at Tulsa, July 22, 2010 (123-91) 32

vs. Tulsa, June 12, 2010 (116-84

vs. San Antonio, July 21, 2004 (87-55)

vs. Utah. August 6, 1997 (78-46) vs. Minnesota, August 8, 2006 (99-68)

Largest margin of defeat, game

vs. San Antonio, August 19, 2012 (47-89)

41 at Seattle, July 19, 2002 (48-89)

BY HALF

31

Most points, first half

vs. Minnesota, July 29, 2010

at Tulsa, July 22, 2010 67

vs. Tulsa, July 10, 2011 60

Fewest points, first half

at Sacramento, July 29, 2001

at Cleveland, July 31, 1997 15

Largest lead at halftime

vs. Tulsa, July 10, 2011 (60-28)

29 vs. San Antonio, August 19, 2005 (53-24)

28 vs. Washington, August 4, 1998 (48-20)

26 at Tulsa, July 22, 2010 (67-41)

Largest halftime deficit overcome to win game

vs. Seattle, August 16, 2011

(trailed 28-43; won 81-79)

14 vs. Utah, August 17, 1997

(trailed 21-35; won 71-63 in OT)

12 at Sacramento, July 11, 2009 (trailed 42-54: won 107-105)

at Washington, June 22, 1999

(trailed 32-44; won 79-76)

at Detroit, July 8, 1998 (trailed 32-44; won 78-76)

Most points, second half

at Sacramento, July 11, 2009

at Minnesota, July 13, 2011

63 vs. Minnesota, September 3, 2008

61 vs. Houston, May 25, 2007

60 at Detroit, September 1, 2009 at Chicago, August 18, 2009

vs. Washington, August 4, 1998

Fewest points, second half

at San Antonio, June 5, 2003

19 vs. Los Angeles, June 21, 2003 vs. Charlotte, June 12, 2003

at Miami, August 3, 2001

BY QUARTER

Most points, quarter

39 at Minnesota, July 13, 2011 (fourth quarter)

vs. Atlanta, July 19, 2008 (third quarter) 38

vs. Los Angeles, July 5, 2011 (third quarter) at Chicago, August 18, 2009 (fourth quarter)

Fewest points, quarter

vs. San Antonio, August 19, 2012 (4th)

at Sacramento, May 20, 2006 (second quarter)

vs. San Antonio, August 28, 2008 (second quarter)

OVERTIME

Most points, overtime period

vs. Sacramento, June 13, 2009

at Minnesota, July 24, 2010

at Seattle, August 4, 2009

vs. Chicago, June 20, 2008

Fewest points, overtime period

vs. Los Angeles, July 25, 1997

Largest margin of victory, overtime period

vs. Sacramento, June 13, 2009 (115-104)

at Seattle, August 4, 2009 (101-90)

8 vs. Utah, August 17, 1997 (71-63)



FIELD GOAL PERCENTAGE

Highest field goal percentage, season

2010 (1151/2432)

461 2011 (1062/2303)

.460 2009 (1128/2454) .446 2000 (803/1800)

Lowest field goal percentage, season

.373 1997 (660/1768)

Highest field goal percentage, game

vs. Seattle, August 3, 2000 (28/44)

vs. Charlotte, August 3, 2006 (42/68)

.607 vs. Sacramento, July 15, 2009 (37/61)

603 vs. San Antonio, August 6, 2010 (36/63)

Lowest field goal percentage, game

at New York, September 5, 2012 (17/69) at Sacramento, July 29, 2001 (14/55)

FIELD GOALS

Most field goals per game, season

33.9 2010 (1151/34)

33.2 2009 (1128/34)

2006 (1079/34) 31 7

2008 (1069/34) 314

2007 (1063/34) 313

Fewest field goals per game, season

23.6 1997 (660/28)

2003 (801/34) 23.6

Most field goals, game

vs. Minnesota, July 29, 2010

at Minnesota, July 24, 2010 (2OT)

46 at Tulsa, July 22, 2010

45 vs. Atlanta, July 19, 2008

at San Antonio, August 3, 2010

vs. Tulsa, June 6, 2010

vs. Connecticut. July 6, 2007 (2 OT)

vs. Atlanta, September 5, 2009 42

at Houston, August 10, 2006 (3OT) vs. Charlotte, August 3, 2006

Fewest field goals, game

14 at Sacramento, July 29, 2001

at Charlotte, August 9, 1997

FIELD GOAL ATTEMPTS

Most field goal attempts per game, season

2008 (2485/34)

72 2 2009 (2454/34)

716 2006 (2434/34) 715

2010 (2432/34) 71.2

2007 (2419/34)

Fewest field goal attempts per game, season

56.3 2000 (1,800/32)

Most field goal attempts, game

103 vs. Atlanta, July 7, 2012 (2OT)

vs. Seattle, July 14, 2010 (3OT) 98

vs. Atlanta, July 19, 2008 97

vs. Connecticut, July 6, 2007 (2 OT) 96 at Houston, August 10, 2006 (3 OT)

93 at Los Angeles, July 15, 2003 (2 OT)

Most field goal attempts, regulation game

vs. Atlanta, July 19, 2008

vs. Atlanta, September 5, 2009 84

vs. Detroit. July 18, 2009 23

vs. Washington, June 20, 2007

Fewest field goal attempts, game

s. Seattle, August 3, 2000

vs. Minnesota, August 9, 1999 at Sacramento, August 20, 1997

THREE-POINT FIELD GOAL PERCENTAGE

Highest three-point field goal percentage, season

2009 (257/665) 386

.373 2011 (239/641)

.370 2004 (192/519)

Lowest three-point field goal percentage, season

1999 (134/456)

Highest three-point field goal percentage, game

800 vs. Charlotte, July 13, 2005 (4/5)

.778 vs. Houston, June 14, 2003 (7/9)

Lowest three-point field goal percentage, game

Seven times

THREE-POINT FIELD GOALS

Most three-point field goals per game, season

83 2007 (283/34)

2006 (265/34)

Fewest three-point field goals per game, season 2002 (100/32)

Most three-point field goals, game

at Tulsa, May 25, 2010

vs. Minnesota, September 11, 2011 15 at Sacramento, August 17, 2007

at Minnesota, July 13, 2011

vs. Minnesota, June 10, 2010

vs. Minnesota, July 22, 2007

Fewest three-point field goals, game

Seven times

THREE-POINT FIELD GOAL ATTEMPTS

Most 3-pt field goal attempts per game, season

23.6 2007 (802/34)

21.2 2006 (722/34)

Fewest 3-pt field goal attempts per game, season

2001 (313/32)

Most three-point field goal attempts, game

36 at Tulsa, May 25, 2010

at Detroit, July 8, 2007

35 vs. Los Angeles, August 11, 2007

Fewest three-point field goal attempts, game

at Seattle, June 28, 2000

vs. Minnesota, June 23, 2002

RECORDS



FREE THROW PERCENTAGE

Highest free throw percentage, season

2009 (643/752)

.851 2011 (662/778)

.848 2010 (638/752)

2008 (642/773) 817

2007 (616/754) .785 2006 (537/684)

Lowest free throw percentage, season

.682 2003 (379/556)

Highest free throw percentage, game

1.000 16 times

Most free throws made without a miss, game

at Los Angeles, July 6, 2010

Lowest free throw percentage, game

vs. Houston, August 14, 2001 (1/6)

vs. Washington, September 17, 2004 (4/11)

.480 vs. Los Angeles, July 7, 1999 (12/25)

FREE THROWS MADE

Most free throws made per game, season

19.47 2011 (662/34)

18.91 2009 (643/34)

18.88 2008 (642/34)

Fewest free throws made per game, season

11.1 2003 (379/34)

Most free throws made, game

vs. Chicago, July 1, 2011

at San Antonio, July 28, 2011 35

vs. Sacramento, August 4, 1997 vs. Los Angeles, July 17, 1999

Fewest free throws made, game

vs. Houston, August 14, 2001

at Washington, July 9, 2002

FREE THROW ATTEMPTS

Most free throw attempts per game, season

23.6 1998 (709/30)

22.9 2011 (778/34)

22.7 2008 (773/34)

Fewest free throw attempts per game, season

2003 (556/34)

Most free throw attempts, game

vs. San Antonio, August 22, 2003 47

45 vs. Chicago, July 1, 2011

vs. Sacramento, August 4, 1997

Fewest free throw attempts, game

at Washington, July 9, 2002

4 vs. Sacramento, August 17, 1999

REBOUNDS

Most rebounds per game, season

2012 (1272/34)

361 2008 (1226/34)

35.7 2010 (1215/34) 35.1 2011 (1194/34)

35.0 2009 (1190/34)

Fewest rebounds per game, season

26.9 2004 (916/34)

Most rebounds, game

vs. Atlanta, July 7, 2012 (2OT)

49 vs. Connecticut, August 7, 2011 (OT) at Minnesota, September 12, 2008

vs. Minnesota, June 17, 2009

vs. Portland, June 4, 2001 (OT)

Fewest rebounds, game

at Seattle, June 3, 2004

at Minnesota, June 27, 2003

OFFENSIVE REBOUNDS

Most offensive rebounds per game, season

12.3 2012 (417/34)

11.5 1997 (322/28)

11.0 2008 (375/34)

Fewest offensive rebounds per game, season

7.8 2004 (264/34)

Most offensive rebounds, game

vs. Atlanta, July 7, 2012 (2OT) 25 vs. Los Angeles, July 10, 2012 23

22 at Cleveland, July 31, 1997

at New York, June 29, 1997 21

Fewest offensive rebounds, game

at Connecticut, May 22, 2004

2 vs. Sacramento, July 15, 2009

DEFENSIVE REBOUNDS

Most defensive rebounds per game, season

27.1 2010 (920/34)

26.7 2009 (906/34)

26.0 2011 (884/34) 2007 (873/34)

25.7

25.1 2012 (855/34)

2008 (851/34) 25.0

Fewest defensive rebounds per game, season

18.9 2003 (643/34)

Most defensive rebounds, game

vs. Atlanta, July 7, 2012 (2OT)

37 at Minnesota, September 12, 2008

36 at Atlanta, June 24, 2011

at Connecticut, July 28, 2009

vs. Chicago, July 8, 2009

vs. Minnesota, August 8, 2006

Fewest defensive rebounds, game

vs. Charlotte, June 11, 2004

at Minnesota, August 4, 2003

at Seattle, June 3, 2004

at Utah, June 6, 2000



ASSISTS

Most assists per game, season

2010 (686/34) 20.1 2007 (683/34)

Fewest assists per game, season

13.3 2002 (427/32)

Most assists, game

30 Minnesota, July 13, 2011 vs. Minnesota, July 29, 2010 at Tulsa, July 22, 2010 29 at Los Angeles, August 12, 2011 (OT) vs. Tulsa, June 12, 2010 vs. Sacramento, July 15, 2009 at Atlanta, July 1, 2008

Fewest assists, game

at Seattle, July 25, 2003

PERSONAL FOULS

Most personal fouls per game, season

23.4 2008 (794/34) 22.0 2004 (748/34)

Fewest personal fouls per game, season

2007 (658/34)

Most personal fouls, game

at Minnesota, August 1, 2009 35 at Sacramento, June 12, 1999

Fewest personal fouls, game

Three times, most recently at Los Angeles, July 5, 2001

DISOUALIFICATIONS

Most disqualifications per game, season

2004 (13/34)

Fewest disqualifications per game, season

0.03 2002 (1/34)

Most disqualifications, game

3 vs. Indiana, August 18, 2005 at Sacramento, June 12, 1999

Six times, most recently at Houston, August 10, 2009 (3OT)

STEALS

Most steals per game, season

1997 (343/28)

Fewest steals per game, season

2011 (223/34) 2009 (225/34)

Most steals, game

20 vs. Utah, August 17, 1997 (OT) at Minnesota, June 27, 2003

Fewest steals, game

vs. San Antonio, June 17, 2011 at Los Angeles, June 10, 2011

BLOCKED SHOTS

Most blocked shots per game, season

2009 (181/34)

2005 (179/34) 5.26

Fewest blocked shots per game, season

2000 (91/32)

Most blocked shots, game

12 vs. Seattle, July 6, 2005 at Minnesota, June 27, 2009 at Los Angeles, August 7, 2007 vs. Detroit, August 16, 2005

Fewest blocked shots, game

Many times, most recently vs. Tulsa, June 3, 2012

TURNOVERS

Most turnovers per game, season

17.0 1997 (475/28)

Fewest turnovers per game, season

13.0 2006 (442/34)

Most turnovers, game

at Minnesota, August 1, 2009 at Houston, June 4, 2005

Fewest turnovers, game

Four times, most recently at Indiana, June 15, 2007

Four times, most recently vs. Minnesota, September 11, 2011

TEAM MISCELLANEOUS

GAMES WON AND LOST

Highest winning percentage, season

2009 (23-11) 2007 (23-11) 1998 (19-11) 633

Lowest winning percentage, season

.206 2012 (7-27) .235 2003 (8-26)

Most wins in a season

2009 (23-11) 2007 (23-11)

Most consecutive games won

8 August 1, 2006 - May 19, 2007 6 July 1-15, 2011 July 1-18, 2009 July 22-August 2, 2007 August 20, 1997-June 15, 1998 July 14-27, 2001

Most consecutive games won, one season

August 1-August 13, 2006 6 July 1-15, 2011 July 1-18, 2009 July 22-August 2, 2007

Most consecutive game lost

July 1-August 25, 2012

Most consecutive game lost, one season

July 1-August 25, 2012

Most losses in a season

27 2012 (7-27) 26 2003 (8-26) 21 2002 (11-21)

RECORDS



Highest winning percentage, home games, season .800 1998 (12-3)

.000 1330 (12-3)

Lowest winning percentage, home games, season

.177 2012 (3-14) .353 2003 (6-11)

Most consecutive home games won

11 July 17-August 17, 1999 9 August 4, 1997-June 15, 1998

Most consecutive home games lost

June 23-August 25, 2012

Highest winning percentage, road games, season

.647 2009 (11-6) 2007 (11-6)

.563 2000 (9-7) Lowest winning percentage, road games, season

.063 2002 (1-15)

Most consecutive road games won

July 5-28, 2009 June 24-July 1, 2008 July 25-August 2, 2007 June 13-24, 2000

Most consecutive road games lost

21 July 27, 2002 - August 11, 2002

OVERTIME GAMES

Most overtime games, season

4 2009

3 1997, 2003, 2010, 2011

Most consecutive overtime games, season
2 August 10-August 11, 1998

Most overtime games won, season

4 2009 2 1997, 2006

Most overtime games won, no losses, season

4 2009 2 2006

1 2000, 2007, 2008

Most consecutive overtime games won

July 9, 2006-September 10, 2009August 17, 1997-August 10, 1998

Most overtime games lost, season

2 2001, 2003, 2010, 2011

Most overtime games lost, no wins, season

2 2001

Most consecutive overtime games lost

3 8/7/11, 8/12/11, 7/7/12 2 5/22/10 & 7/14/10 6/4/01 & 7/1/01

Most overtime periods, game

3 vs. Seattle, July 14, 2010 at Houston, August 10, 2006

TEAM DEFENSE

POINTS

Fewest points allowed per game, season

65.2 1997 (1,826/28)

Most points allowed per game, season

93.8 2010 (3188/34) 89.2 2009 (3031/34) 88.5 2008 (3009/34) Fewest points allowed, game

38 vs. Houston, August 14, 2001 44 at Miami, June 24, 2000 45 vs. Minnesota, July 29, 2002

Most points allowed, game

124 at Minnesota, July 24, 2010 (2OT) 111 vs. Seattle, July 14, 2010 (3OT) at Seattle, August 4, 2007 at Detroit, July 8, 2007

Fewest points allowed, first half

vs. Charlotte, August 15, 1999
 vs. Minnesota, July 29, 1999

Most points allowed, first half

65 vs. Atlanta, May 28, 2010

Fewest points allowed, second half

vs. Seattle August 15, 2003
 vs. Detroit, August 16, 2005
 vs. Seattle, June 7, 2000

Most points allowed, second half

73 at Detroit, June 8, 2007

Fewest points allowed, quarter

7 vs. Minnesota, August 8, 2006 (second quarter)

Most points allowed, quarter

vs. Chicago, June 20, 2008 at Seattle, July 4, 2007 at Detroit, June 8, 2007

Fewest points allowed, overtime period

vs. Utah, August 17, 1997
 at Washington, August 3, 2003
 vs. Los Angeles, August 24, 1997

Most points allowed, overtime period

18 at Indiana, July 1, 2001

FIELD GOAL PERCENTAGE

Lowest opponents' field goal percentage, season .405 2007 (1,022/2,526)

Highest opponents' field goal percentage, season

2010 (1186/2605) 2002 (850/1,870)

Lowest opponents' field goal percentage, game

.226 at Miami, June 24, 2000 (14/62) .236 vs. Houston, August 14, 2001 (13/55)

Highest opponents' field goal percentage, game

.619 vs. Detroit, July 26, 2001

TURNOVERS

Most opponents' turnovers per game, season

1.4 1997 (599/28)

Fewest opponents' turnovers per game, season

13.1 2010 (445/34)

Most opponents' turnovers, overtime game

vs. Utah, August 17, 1997 (OT)
 at New York, August 11, 1998 (OT)

Most opponents' turnovers, regulation game

Four times, most recently vs. Houston, May 25, 2007

Fewest opponents' turnovers, game

5 at Connecticut, June 29, 2008



MERCURY INDIVIDUAL RECORDS

TENURE

Most Seasons

Diana Taurasi 7 **Penny Taylor**

Jennifer Gillom 6 Lisa Harrison Bridget Pettis

Kavte Christensen 5 Maria Stepanova Michele Timms Adrian Williams

GAMES

Most games, career

269 Diana Taurasi **Penny Taylor** 191 Lisa Harrison 187 Jennifer Gillom 123

Most consecutive games, career

Bridget Pettis, June 22, 1997-August 14, 2001 154 105 Jennifer Gillom, June 22, 1997-July 2, 2000 Lisa Harrison, June 24, 2000-July 15, 2003

MINUTES

Most minutes, career

8,566 Diana Taurasi 5.577 **Penny Taylor** 5.489 Jennifer Gillom 4,527 Lisa Harrison

Highest average minutes per game, career (Minimum 100 games)

33.1 Anna DeForge (3348/101) **Diana Taurasi** (8583/269) 31 91 31.86 Cappie Pondexter (4110/129)

Most minutes, season

1,152 Anna DeForge, 2004 Diana Taurasi, 2006 Anna DeForge, 2005

1130 Diana Taurasi, 2004

Highest average minutes per game, season

35.8 Michele Timms, 1997 (966/27) DeWanna Bonner 2012 (1120/32) 35.0 Anna DeForge, 2005 (1131/33) 343

Most minutes, game

Candice Dupree, vs. Seattle, July 14, 2010 (3OT) 52 Kelly Miller, at Houston, August 10, 2006 (3OT) Penny Taylor, vs. Seattle, July 14, 2010 (3OT) 51

Kristen Rasmussen, at Houston, August 10, 2006 (3OT)

SCORING

Most points, career

Diana Taurasi 5 5 3 5 2,844 **Penny Taylor** Jennifer Gillom 2.793 Cappie Pondexter 2.483

Most points, season

Diana Taurasi, 2006 860 820 Diana Taurasi, 2008 Diana Taurasi, 2010 702

Highest average points per game, career (Minimum 100 games)

20.6 **Diana Taurasi** (5535/269) Cappie Pondexter (2483/129) 19 2 15.3 Jennifer Gillom (2793/183)

Highest average points per game, season

25.3 Diana Taurasi, 2006 (860/34) 24.1 **Diana Taurasi**, 2008 (820/34) **Diana Taurasi**, 2010 (702/31) 22.6

Most points, game

Diana Taurasi, at Houston, August 10, 2006 (3OT) 47 44 Diana Taurasi, vs. Seattle, July 14, 2010 (3OT) Diana Taurasi, at Houston, July 27, 2006 41 Diana Taurasi, vs. San Antonio, June 18, 2010 30 38 DeWanna Bonner, at San Antonio, July 3, 2012 37 Diana Taurasi, at Seattle, June 11, 2008 Diana Taurasi, vs. Houston, May 25, 2007

Most games, 30 or more points, career

Diana Taurasi 34 8 Penny Taylor Cappie Pondexter

Most games, 20 or more points, career

Diana Taurasi 66 Cappie Pondexter 48 Jennifer Gillom **Penny Taylor**

Most consecutive games 20 or more points

Diana Taurasi, July 22, 2006-May 19, 2007 13 9 Diana Taurasi, August 2-30, 2011

Q Brandy Reed, July 13-28, 2000

DeWanna Bonner, August 30-September 18, 2012 Diana Taurasi, June 6-23, 2006

Most consecutive games 10 or more points

50 Diana Taurasi, July 1, 2009-August 14, 2010 Cappie Pondexter, July 25, 2007-July 27, 2008 36

27 Jennifer Gillom, June 29, 1998--June 21, 1999

26 Diana Taurasi, July 8, 2008-June 25, 2009 Diana Taurasi, August 18, 2005-July 16, 2006

RECORDS



FIELD GOAL PERCENTAGE

Highest field goal percentage, career (Minimum 400 field goals)

- Candice Dupree (500/856) 584 .487 Penny Taylor (954/1957) .466 Lisa Harrison (467/1002)
- **Diana Taurasi** (1800/4109) .438

Highest field goal percentage, season (Minimum 85 field goals made)

- .664 Candice Dupree, 2010 (231/348)
- Le'Coe Willingham, 2008 (139/244)
- .548 **Candice Dupree**, 2011 (198/361) .533 Le'Coe Willingham, 2009 (136/255)
- Penny Taylor, 2011 (164/321) 511
- Penny Taylor, 2010 (173/340) 509

Highest field goal percentage, game (Minimum 8 field goals made)

- Candice Dupree, vs. Tulsa, June 12 (9/9) 1 000
- Kamila Vodichkova, vs. LA, July 26, 2005 (10/11) 909 Maria Stepanova, vs. Detroit, July 26, 2001 (9/10) 900

Most field goals made, none missed, game

- Candice Dupree, vs. Tulsa, June 12, 2010 7
- Jen Lacy, vs. Charlotte, August 3, 2006 Lisa Harrison, at Seattle, May 31, 2001 6

Most field goals attempted, none made, game

- Tangela Smith, at Washington, June 13, 2007 12
- Slobodanka Tuvic, at Seatīle, July 25, 2003 11
- 10 Umeki Webb, vs. Utah, August 6, 1997

FIELD GOALS

Most field goals, career

- 1.800 Diana Taurasi Jennifer Gillom
- 1.009 954
- **Penny Taylor**
- Cappie Pondexter

Most field goals, season

- 298 Diana Taurasi, 2006
- 258 Diana Taurasi, 2008
- 236 Cappie Pondexter, 2009

Most field goals, game

- **Diana Taurasi**, at Houston, August 10, 2006 (3OT) Diana Taurasi, vs. Seattle, July 14, 2010 (3OT)
- 16 14 Candice Dupree, at Tulsa, May 22, 2012
 - Diana Taurasi, at Houston, July 27, 2006

FIELD GOAL ATTEMPTS

Most field goal attempts, career

- 4.109 Diana Taurasi
- 2 3 6 7 Jennifer Gillom
- Cappie Pondexter 2.023

Most field goal attempts, season

- 660 Diana Taurasi, 2006
- 582 DeWanna Bonner, 2012
- 579 Diana Taurasi, 2008

Most field goals attempted, game

- Diana Taurasi, vs. Seattle, July 14, 2010 (3OT) 33
 - Diana Taurasi, at Houston, August 10, 2006 (3OT)
- DeWanna Bonner, vs. Atlanta, July 7, 2012 (20T) 28 Diana Taurasi, at Houston, July 27, 2006

THREE-POINT FIELD GOAL PERCENTAGE

Highest 3-pt field goal percentage, career (Minimum 100 3-pt field goals made)

- **Penny Taylor** (238/586) 406
- .376 Anna DeForge (178/473)
- .371 Tangela Smith (129/347)

Diana Taurasi (680/1834)

Highest 3-pt FG percentage, season (Minimum 35 3-pt field goals made)

- Tangela Smith, 2009 (42/93)
- .442 Penny Taylor, 2010 (46/104)
- .427 Penny Taylor, 2004 (41/96)

Most 3-pt field goals made, none missed, game

- Cappie Pondexter, vs. Los Angeles, July 17, 2008 Shereka Wright, vs. Houston, June 1, 2004 Anna DeForge, vs. Minnesota, August 20, 2003
 - Jennifer Gillom, at Cleveland, July 2, 1998
- 3 By many

Most 3-pt field goals attempts, none made, game

- Michele Timms, at Houston, August 6, 1998
- By many

THREE-POINT FIELD GOALS

Most 3-pt field goals made, career

- Diana Taurasi 680
- 238 Penny Taylor
- 178 Anna DeForge

Most 3-pt field goals made, season

- 121 Diana Taurasi, 2006
- Diana Taurasi 2007 95
- 89 Diana Taurasi, 2008

Most 3-pt field goals made, game

- Diana Taurasi, at Tulsa, May 25, 2010
 - Diana Taurasi, at Houston, August 10, 2006 (3OT)
 - Diana Taurasi, vs. Minnesota, June 17, 2009
 - Diana Taurasi, at Seattle, June 11, 2008
 - Diana Taurasi, at Sacramento, August 17, 2007
 - Diana Taurasi, at New York, July 9, 2006 (OT)
 - Diana Taurasi, at Los Angeles, June 13, 2006
 - By many

Most consecutive 3-pt field goals made

- Michele Timms, August 6, 1997-June 11, 1998
- Edna Campbell, July 19, 1999-August 7, 1999 10

Most consecutive games, three-point field goal made

- Diana Taurasi, July 22, 2007-June 25, 2009 55
- 40 Diana Taurasi, June 30, 2006-July 17, 2007
- 28 Diana Taurasi, May 22-August 13, 2010



THREE-POINT FIELD GOAL ATTEMPTS

Most 3-pt field goal attempts, career

1.834 Diana Taurasi

Penny Taylor 586

501 Bridget Pettis

485 Cappie Pondexter

Most 3-pt field goal attempts, season

Diana Taurasi, 2006

Diana Taurasi 2007 259

247 Diana Taurasi, 2008

Most 3-pt field goal attempts, game

Diana Taurasi, at Houston, August 10, 2006 (3OT) 16

15 Diana Taurasi, at Sacramento, August 17, 2007 Diana Taurasi, vs. Sacramento, August 13, 2006

Diana Taurasi, vs. Washington, July 2, 2006 Diana Taurasi, vs. Connecticut, August 7, 2011 (OT) 13

Diana Taurasi, at Tulsa, May 25, 2010

Diana Taurasi, vs. Sacramento, June 13, 2009 (OT) Diana Taurasi, vs. Houston, July 8, 2008 Diana Taurasi, at San Antonio, August 2, 2007

Belinda Snell, vs. Houston, June 24, 2007

FREE THROW PERCENTAGE

Highest free throw percentage, career (Minimum 200 free throws)

877 **Penny Taylor** (698/796)

.874 Candice Dupree (201/230)

.854 **Diana Taurasi** (1255/470)

949 **DeWanna Bonner** (499/588) Cappie Pondexter (552/650)

Highest free throw percentage, season (Minimum 100 free throws)

.936 Candice Dupree. 2010 (73/78)

.912 Diana Taurasi, 2010 (198/217) 909 **DeWanna Bonner**, 2011 (90/99)

903 **Diana Taurasi**. 2011 (195/216)

901 Brandy Reed, 2000 (128/142)

Most free throws made, none missed, game

Diana Taurasi, at Minnesota, July 24, 2010 (20T)

13 DeWanna Bonner, at San Antonio, July 3, 2012 Diana Taurasi, at San Antonio, September 1, 2011 Penny Taylor, vs. San Antonio, August 20, 2011 Cappie Pondexter, at Sacramento, July 11, 2009 Penny Taylor, vs. Los Angeles, August 11, 2007

12 Cappie Pondexter, vs. Sacramento, June 13, 2009 (OT) Jennifer Gillom, vs. Portland, June 14, 2000 (OT) Kristi Harrower, vs. Los Angeles, July 17, 1999

Most free throw attempts, none made, game

Plenette Pierson, vs. Indiana, July 24, 2004 Tracy Reid, vs. Detroit, June 13, 2002 Maria Stepanova, vs. Washington, July 7, 2001 Marlies Askamp, vs. New York, July 18, 1998 Michelle Brogan, vs. Cleveland, July 10, 1998

FREE THROWS MADE

Most free throws made, career

1.255 Diana Taurasi

Penny Taylor 698

627 Jennifer Gillom

Most free throws made, season

215 Diana Taurasi, 2008

Diana Taurasi, 2010 198

195 Diana Taurasi, 2011

184 DeWanna Bonner, 2012

Penny Taylor, 2007 175

Most free throws made, game Diana Taurasi, vs. Houston, September 7, 2008

15 Cappie Pondexter, vs. Detroit, June 14, 2008

14 Diana Taurasi, at Minnesota, July 24, 2010 (20T)

Diana Taurasi, at Houston, July 22, 2008

Penny Taylor, vs. Houston, June 24, 2007

FREE THROW ATTEMPTS

Most free throw attempts, career

1,470 Diana Taurasi

Jennifer Gillom 826

Penny Taylor 796

Most free throw attempts, season

247 Diana Taurasi, 2008

Diana Taurasi, 2010 217 216 DeWanna Bonner, 2012

Diana Taurasi, 2011

201 Cappie Pondexter, 2008

198 Penny Taylor, 2007

Most free throw attempts, game Plenette Pierson, vs. Los Angeles, August 8, 2003

Diana Taurasi, vs. Houston, September 7, 2008 18

17 Cappie Pondexter, vs. Detroit, June 14, 2008

Most consecutive free throws

Penny Taylor, July 6-August 17, 2010

Tangela Smith, July 8, 2008-July 18, 2009 36

34 Penny Taylor, June 9, 2007 - June 24, 2007 32

Candice Dupree, July 24, 2010 - June 10, 2011

Diana Taurasi, July 14-27, 2010

REBOUNDS

Most rebounds, career

1.140 Diana Taurasi

923 Penny Taylor

913 Jennifer Gillom

860 DeWanna Bonner

Tangela Smith 756

Highest average rebounds per game, career (Minimum 100 games)

DeWanna Bonner (860/132) 65

6.0 Tangela Smith (756/127) 5.0 Jennifer Gillom (913/183)

49 Adrian Williams (639/130)

4.8 **Penny Taylor** (923/191)

Most rebounds, season

279 Candice Dupree, 2011

257 Candice Dupree, 2010

Adrian Williams, 2003 252 238 DeWanna Bonner, 2011

RECORDS



Highest average rebounds per game, season (Minimum 20 games or 200 rebounds)

- **Candice Dupree**. 2011 (279/34) Krystal Thomas, 2012 (233/29) 80
- **Candice Dupree**, 2010 (257/34) 76

Most rebounds, game

- Candice Dupree, vs. Los Angeles, September 3, 2011 19
- Krystal Thomas, vs. Seattle, September 23, 2012 18 Candice Dupree, vs. Indiana, June 19, 2011 (OT)
- Krystal Thomas, at Connecticut, September 7, 2012 16 Candice Dupree, at Minnesota, July 24, 2010 (2OT) Adrian Williams, vs. San Antonio, May 28, 2003
- DeWanna Bonner, vs. Atlanta, July 7, 2012 (20T) 15 Adrian Williams, at Los Angeles, July 15, 2003 (2OT) Marlies Askamp, vs. Cleveland, June 19, 1999 Jennifer Gillom, vs. Sacramento, June 14, 1999

Most games, 10+ rebounds, career

- **DeWanna Bonner** 23
- 21 Candice Dupree
- 14 Adrian Williams
- Jennifer Gillom 12
- 11 Marlies Askamp Kamila Vodichkova

- Most consecutive games, 10+ rebounds 5 Krystal Thomas, September 14-23, 2012
- Candice Dupree, June 10-21, 2011 4 Maria Stepanova, August 6-11, 1999
- DeWanna Bonner, September 3-9, 2011 3
- Kamila Vodichkova, August 23-27, 2005

OFFENSIVE REBOUNDS

Most offensive rebounds, career

- 266 **Penny Taylor**
- 263 Jennifer Gillom
- 254 DeWanna Bonner
- 222 Lisa Harrison

Highest average, offensive rebounds per game, career (Minimum 100 games)

- 1.9 DeWanna Bonner (254/132)
- 17 Maria Stepanova (189/114)
- 1.4 **Penny Taylor** (266/191)
 - Adrian Williams (187/130)

Most offensive rebounds, season

- Krystal Thomas, 2012
- 92 Marlies Askamp, 1999 86 Candice Dupree, 2011
- Le'Coe Willingham, 2008
- 75 Candice Dupree, 2010
- 73 Penny Taylor, 2007

Most offensive rebounds, game

- Candice Dupree, vs. Indiana, June 19, 2011 Le'Coe Willingham, at Los Angeles, June 6, 2008 Brandy Reed, at Charlotte, June 22, 2000
- 7 Krystal Thomas, at Connecticut, September 7, 2012 **DeWanna Bonner**, vs. Atlanta, July 7, 2012 Krystal Thomas, vs. Atlanta, July 7, 2012 Krystal Thomas, at Chicago, June 29, 2012 Candice Dupree, vs. Connecticut, August 7, 2011 Penny Taylor, vs. Minnesota, July 22, 2007 Adrian Williams, vs. San Antonio, May 28, 2003 Marlies Askamp, vs. Los Angeles, July 17, 1999 Marlies Askamp, at Minnesota, July 3, 1999

DEFENSIVE REBOUNDS

Most defensive rebounds, career

- 977 Diana Taurasi
- Penny Taylor 657
- 650 Jennifer Gillom 606 **DeWanna Bonner**

Highest average defensive rebounds per game, career (Minimum 100 games)

- DeWanna Bonner (606/132) 46 Tangela Smith (584/127)
- 3.6 Diana Taurasi (977/269)

Most defensive rebounds, season

- Candice Dupree, 2011
- Adrian Williams, 2003 184
- 182 Candice Dupree 2010 **DeWanna Bonner**, 2011 176

Most defensive rebounds, game

- Candice Dupree, vs. Los Angeles, September 3, 2011 13
- Krystal Thomas, vs. Seattle, September 23, 2012 12 Candice Dupree, at San Antonio, September 1, 2011 Candice Dupree, at Minnesota, July 24, 2010 (20T) **DeWanna Bonner**, vs. Atlanta, May 28, 2010 Adrian Williams, vs. Houston, June 14, 2003 Jennifer Gillom, vs. Sacramento, June 14, 1999
- DeWanna Bonner, at Seattle, September 9, 2011 11 Candice Dupree, at San Antonio, July 28, 2011 Diana Taurasi, at New York, July 26, 2009 Adrian Williams, at Los Angeles, July 15, 2003 (2OT) Adrian Williams, vs. Los Angeles, August 13, 2002 Jennifer Gillom, at Houston, July 28, 1998

ASSISTS

Most assists, career

- 1066 Diana Taurasi
- 653 Penny Taylor
- Michele Timms

Highest average assists per game, career (Minimum 100 games)

- 48 Michele Timms (551/116)
- 4.1 Cappie Pondexter (527/129)
- 4.0 **Diana Taurasi** (1066/269)

Most assists, season

- Cappie Pondexter, 2009
- 161 Penny Taylor, 2010
- 160 Temeka Johnson, 2010

Highest avg. assists per game, season

- Michele Timms, 1998 (158/30) 53 5.1 Michele Timms, 1997 (137/27)
- Penny Taylor, 2010 (161/32) 50
- Michele Timms, 1999 (151/30)

Most assists, game

12

- Cappie Pondexter, vs. Sacramento, July 15, 2009
- Temeka Johnson, at Los Angeles, August 12, 2011 (OT) Temeka Johnson, at Atlanta, June 29, 2010 Michelle Cleary, vs. Utah, July 19, 2000
- 11 Diana Taurasi, vs. Chicago, August 1, 2010 Temeka Johnson, vs. Washington, July 1, 2010
- 10 Diana Taurasi, at San Antonio, August 3, 2010 Temeka Johnson, vs. Minnesota, June 10, 2010 Kristen Veal, vs. Houston, June 10, 2001 Michele Timms, vs. Sacramento, August 17, 1999 Michele Timms, at Sacramento, June 12, 1999



Most games 10+ assists, career 4 Temeka Johnson

2 **Diana Taurasi**

Michele Timms

1 **Penny Taylor**

Cappie Pondexter Michelle Cleary Kristen Veal

PERSONAL FOULS

Most personal fouls, career

893 **Diana Taurasi** 564 Jennifer Gillom

558 Penny Taylor

Most personal fouls, season

125 **Diana Taurasi**, 2008120 **Penny Taylor**, 2007

117 **Diana Taurasi**, 2004

Most personal fouls, game 6 By many

DISOUALIFICATIONS

Most disqualifications, career

13 Tangela Smith

11 **Diana Taurasi**

9 Penny Taylor

Most consecutive games without a

disqualification, career

Lisa Harrison, May 31, 2000-August 25, 2005
 DeWanna Bonner, June 6, 2009-September 23, 2012

116 Michele Timms, June 22, 1997-August 14, 2001

STEALS

Most steals, career

316 Diana Taurasi

284 Penny Taylor

205 Jennifer Gillom

Highest average steals per game, career (Minimum 100 games)

1.62 Michele Timms (188/116)

1.49 **Penny Taylor** (284/191)

1.42 Anna DeForge (143/101)

Most steals, season

71 Michele Timms, 1997 68 Umeki Webb, 1997

66 Brandy Reed, 2000

Highest average steals per game, season (Min. 20 games or 35 steals)

2.63 Michele Timms, 1997 (71/27) 2.43 Umeki Webb, 1997 (68/28)

2.06 Brandy Reed, 2000 (66/32)

Most steals, game

9 Michelle Brogan, at Utah, July 27, 1998

8 Michele Timms, vs. Utah, August 17, 1997 (OT) Michele Timms, at Utah, July 3, 1997

7 Diana Taurasi, vs. Minnesota, August 8, 2006 Brandy Reed, vs. Los Angeles, July 21, 2000 Brandy Reed, at Charlotte, June 22, 2000

BLOCKED SHOTS

Most blocked shots, career

246 Diana Taurasi

184 Maria Stepanova

171 Tangela Smith

Highest averaged blocked shots per game, career (Minimum 100 games)

1.61 Maria Stepanova (184/114)

1.35 Tangela Smith (171/127)

0.95 **DeWanna Bonner** (126/132)

Most blocked shots, season

64 Maria Stepanova, 2001

62 Maria Stepanova, 1999

57 Tangela Smith, 2009

Highest averaged blocked shots per game, season (Minimum 20 games or 25 blocked shots)

2.53 Maria Stepanova, 2005 (38/15)

2.00 Maria Stepanova, 2001 (64/32)

1.94 Maria Stepanova, 1999 (62/32)

Most blocked shots, game

6 Plenette Pierson, at Los Angeles, June 8, 2005 Maria Stepanova, at Detroit, June 26, 1999

5 By many

TURNOVERS

Most turnovers, career

750 Diana Taurasi

436 Penny Taylor

425 Jennifer Gillom

Most turnovers, season

112 Diana Taurasi, 2005

Diana Taurasi, 2010

96 **Diana Taurasi**, 2011

Most turnovers, game

8

11 **Diana Taurasi**, vs. New York, July 3, 2010

9 Samantha Prahalis, vs. Atlanta, July 7, 2012

Kelly Miller, at Indiana, July 18, 2006

Diana Taurasi, at Sacramento, August 23, 2005 **Diana Taurasi**, vs. Washington, July 15, 2011

Candice Dupree, vs. Los Angeles, May 15, 2010

Diana Taurasi, vs. Minnesota, September 3, 2008

Penny Taylor, vs. Houston, August 5, 2005

Plenette Pierson, at Houston, June 4, 2005 Bridget Pettis, at Cleveland, June 28, 1997

RECORDS



OPPONENT TEAM HIGHS & LOWS

OPPONENT TEAM HIGHS

Most Points

124 at Minnesota, July 24, 2010 (2OT) 111 vs. Seattle, July 14, 2010 (3OT) at Detroit, July 8, 2007

at Seattle, August 4, 2007 124 at Minnesota, July 24, 2010 (20T) 110 at Indiana, August 13, 2010

at Houston (3 OT), August 10, 2006

Most Points, First Half

65 vs. Atlanta, May 28, 2010 61 at New York, August 14, 2010 at San Antonio, August 18, 2009 at Seattle, August 4, 2007

Most Points, Second Half

73 at Detroit, July 8, 200770 vs. Minnesota, September 3, 2008

Most Points, Quarter

40 Twice, most recently at Seattle, August 4, 2007 (first)

Most Field Goals Made

44 at Minnesota, May 20, 2012 43 at Indiana, August 13, 2010 42 at Minnesota, July 13, 2011 vs. Indiana, August 8, 2010 at Minnesota, July 24, 2010 (20T) at Detroit, September 1, 2009 40 vs. Seattle, July 14, 2010 (30T)

Most Field Goals Attempted

100 vs. Seattle, July 14, 2010 (3OT) 96 vs. Atlanta, May 28, 2010 95 at Minnesota, July 24, 2010 (2OT)

at Atlanta, July 30, 2009

Most Free Throws Made

at Sacramento, July 12, 2008

Most Free Throws Attempted

at Sacramento, June 12, 1999

Most 3-Point Field Goals Made

vs. San Antonio, July 11, 2007 vs. Connecticut, July 6, 2007

Most 3-Point Field Goals Attempted

32 vs. Indiana, July 29, 2007 at Chicago, July 27, 2007

Most Rebounds

vs. Seattle, July 14, 2010 (3OT)
 vs. Los Angeles, July 20, 2012
 at Detroit, July 8, 2007
 at Houston, August 10, 2006 (3 OT)

Most Offensive Rebounds

25 at Chicago, June 26, 200823 at Seattle, June 23, 2008

Most Defensive Rebounds

42 at Detroit, July 8, 2007

Most Assists

32 vs. New York, June 21, 2001

Most Steals

8 vs. New York, July 7, 1997

Most Blocked Shots

3 vs. Los Angeles, July 11, 2001

Most Turnovers

33 vs. Utah, August 17, 1997

Largest Margin of Victory

42 vs. San Antonio, August 19, 2012

Highest Field Goal Percentage

.619 vs. Detroit, July 26, 2001

OPPONENT TEAM LOWS

Fewest Points

44 at Miami, June 24, 2000

Fewest Points, First Half

15 vs. Charlotte, August 15, 1999

Fewest Points, Second Half

14 vs. Seattle, August 15, 2003

Fewest Points, Quarter

7 vs. Minnesota, August 8, 2006 (second)

Fewest Field Goals Made

14 at San Antonio, July 23, 2005 at Miami, June 24, 2000

Fewest Field Goals Attempted

vs. Charlotte, June 11, 2004 at Minnesota, August 3, 2003

Fewest Free Throws Made

2 Three times, most recently vs. Seattle, July 6, 2005

Fewest Free Throws Attempted

vs. Seattle, July 6, 2005 vs. Sacramento, July 20, 1998

Fewest Rebounds

17 at Houston, June 4, 2005

Fewest Offensive Rebounds

at Houston, July 27, 2006

Fewest Defensive Rebounds

at Houston, June 4, 2005 at Charlotte, July 1, 2004

Fewest Assists

4 vs. Houston, June 24, 1998

Fewest Steals

1 vs. Chicago, June 7, 2007 vs. Charlotte, May 11, 2004

Fewest Blocked Shots

0 19 times, most recently at Connecticut, August 26, 2011

Fewest Turnovers

5 at Connecticut, June 29, 2008

Lowest Field Goal Percentage

.226 at Miami, June 24, 2000



OPPONENT TOP NIGHTS

Points

- 38 Delisha Milton-Jones vs. Los Angeles, July 17, 2008
- Tina Thompson at Houston, August 10, 2006 (3OT)
- Seimone Augustus at Minnesota, July 24, 2010 (20T) Katie Smith vs. Minnesota, August 1, 2001
- Sylvia Fowles at Chicago, August 1, 2010 Lauren Jackson vs. Seattle, May 25, 2006

Field Goals Made

Sophia Young vs. San Antonio, September 1, 2012 Tina Thompson at Los Angeles, August 17, 2010 Sylvia Fowles vs. Chicago, August 1, 2010 Seimone Augustus at Minnesota, July 24, 2010 (2OT) Latasha Byears vs. Sacramento, July 20, 1998

Field Goals Attempted

Angel McCoughtry vs. Atlanta, May 28, 2010 Mwadi Mabika at Los Angeles, July 15, 2003

Free Throws Made

- Tamika Catchings at Indiana, May 24, 2005
- 13 Five times

Free Thows Attempted

19 Yolanda Griffiths at Sacramento, June 12, 1999

3-Point Field Goals Made

Becky Hammon at San Antonio, June 1, 2012 Becky Hammon, at San Antonio, July 28, 2011 Lauren Jackson vs. Seattle, July 14, 2010 (3OT) Shanna Crossley at San Antonio, August 2, 2007 Stacey Dales at Chicago, July 27, 2007 Shannon Johnson vs. Detroit, June 22, 2007

3-Point Field Goals Attempted

Four times, most recently Nicole Powell vs. Sacramento, July 15, 2009

Offensive Rebounds

Chastity Melvin at Chicago, June 26, 2008 Tamika Williams vs. Minnesota, June 23, 2002

Defensive Rebounds

- Tina Charles at Connecticut, June 25, 2010
- 15 Margo Dydek at Utah, July 26, 2002

Total Rebounds

- 23 Tina Charles at Connecticut, June 25, 2010
- 19 Janell Burse at Seattle, May 23, 2007
- 18 Yolanda Griffith at Sacramento, June 14, 2001 Yolanda Griffith at Sacramento, August 7, 1999

Assists

- 14 Ticha Penicheiro at Sacramento, May 30, 2003
- Shannon Johnson vs. Houston, July 8, 2008
- Suzie McConnell Serio at Cleveland, July 2, 1998

Steals

- Hamchetou Maiga-Ba, vs. Houston, June 24, 2007 Ticha Penicheiro at Sacramento, August 6, 2002 Teresa Weatherspoon at New York, August 11, 1998
- Nine Times, most recently Alana Beard at Los Angeles, September 18, 2012

Blocked Shots

- Margo Dydek at Utah, August 13, 1999 Margo Dydek vs. Utah, August 8, 1998
- Shameka Christon vs. New York, July 16, 2006 Lisa Leslie at Los Angeles, June 8, 2005 Margo Dydek vs. Utah, June 1, 2002 Lisa Leslie at Los Angeles, July 13, 1997

- 55 Sheryl Swoopes at Houston, August 10, 2006 (3OT)
- 50 Sue Bird vs. Seattle, July 14, 2010 (3OT) Nikki Teasley at Los Angeles, July 15, 2003 (2OT

RECORDS



GAMES I	PLAYED		MINUTE	S PLAYED	
1997	Several players	28	1997	Michele Timms	966
1998	Several players	30	1998	Jennifer Gillom	962
1999	Several players	32	1999	Jennifer Gillom	1,095
2000	Several players	32	2000	Brandy Reed	1,090
2001	Several players	32	2001	Lisa Harrison	915
2002	Several players	32	2002	Lisa Harrison	899
2003	Several players	34	2003	Anna DeForge	1,065
2004	Several players	34	2004	Anna DeForge	1,152
2005	Ashley Robinson	34	2005	Anna DeForge	1,131
2006	Diana Taurasi/Kristen Rasmussen	34	2006	Diana Taurasi	1,152
2007	Several Players	34	2007	Tangela Smith	1,072
2008	Five Players	34	2008	Diana Taurasi	1,083
2009	Five Players	34	2009	Cappie Pondexter	1,075
2010	Dupree/T. Smith/T. Johnson	34	2010	Candice Dupree	1,014
2011	Dupree/Bonner/Ferdinand-Harris	34	2011	Candice Dupree	1,075
2012	Alexis Hornbuckle	34	2012	DeWanna Bonner	1,120
TOTAL P	OINTS		FIELD GO	OALS MADE	
1997	Jennifer Gillom	440	1997	Jennifer Gillom	163
1998	Jennifer Gillom	624	1998	Jennifer Gillom	228
1999	Jennifer Gillom	485	1999	Jennifer Gillom	163
2000	Brandy Reed	608	2000	Brandy Reed	231
2001	Jennifer Gillom	395	2001	Jennifer Gillom	150
2002	Jennifer Gillom	473	2002	Jennifer Gillom	166
2003	Anna DeForge	405	2003	Anna DeForge	147
2004	Diana Taurasi	578	2004	Diana Taurasi	209
2005	Diana Taurasi		2005	Diana Taurasi	175
2006	Diana Taurasi	860	2006	Diana Taurasi	298
2007	Diana Taurasi	613	2007	Diana Taurasi	206
2008	Diana Taurasi	820	2008	Diana Taurasi	
2009	Cappie Pondexter	648	2009	Cappie Pondexter	236
2010	Diana Taurasi		2010	Candice Dupree	
2011	Diana Taurasi	693	2011	Diana Taurasi	
2012	DeWanna Bonner	660	2012	DeWanna Bonner	212
SCORING	G AVERAGE		FIELD G	OALS ATTEMPTED	
1997	Jennifer Gillom		1997	Jennifer Gillom	
1998	Jennifer Gillom	20.8	1998	Jennifer Gillom	492
1999	Jennifer Gillom		1999	Jennifer Gillom	
2000	Brandy Reed		2000	Brandy Reed	
2001	Jennifer Gillom		2001	Jennifer Gillom	
2002	Jennifer Gillom		2002	Jennifer Gillom	
2003	Anna DeForge		2003	Tamicha Jackson	
2004	Diana Taurasi	17.0	2004	Diana Taurasi	503
2005	Diana Taurasi	16.0	2005	Diana Taurasi	
2006	Diana Taurasi		2006	Diana Taurasi	
2007	Diana Taurasi	19.2	2007	Diana Taurasi	
2008	Diana Taurasi		2008	Diana Taurasi	
2009	Diana Taurasi		2009	Cappie Pondexter	
2010	Diana Taurasi	22.6	2010	Diana Taurasi	
2011	Diana Taurasi		2011	Diana Taurasi	
2012	DeWanna Bonner	20.6	2012	DeWanna Bonner	582



FIELD GO	OAL PERCENTAGE (Minim	num 85 made)	FREE	THROW PERCENTAGE	(Minimum 20 made)
1997	Toni Foster	.468 (94-201)	1997	Bridget Pettis	
1998	Michelle Griffiths	.505 (93-184)	1998	Bridget Pettis	
1999	Maria Stepanova	.485 (96-198)	1999	Marlies Askamp	
2000	Brandy Reed	.507 (231-456)	2000	Brandy Reed	901 (128-142)
2001	Maria Stepanova	.507 (143-282)	2001	Lisa Harrison	
2002	Lisa Harrison	.496 (120-242)	2002		
2003	Anna DeForge	.412 (147-357)	2003	Edwina Brown	
2004	Penny Taylor	.484 (150-310)	2004		
2005	Kamila Vodichkova	.494 (127-257)	2005	Penny Taylor	
2006	Diana Taurasi	.452 (298-660)	2006	Penny Taylor	
2007	Penny Taylor	.499 (198-397)	2007	Penny Taylor	884 (175-198)
2008	Le'Coe Willingham	.570 (139-244)	2008		870 (215-247)
2009	Le'Coe Willingham	.533 (136-255)	2009	Penny Taylor	
2010	Candice Dupree		2010		
2011	Candice Dupree	, ,	2011		rris974 (38/39)
2012	Chardé Houston		2012		
FREE TH	ROWS MADE		THRE	E-POINTERS MADE	
1997	Bridget Pettis	97	1997	Michele Timms	49
1998	Jennifer Gillom	137	1998	Bridget Pettis	35
1999	Jennifer Gillom	141	1999	Edna Campbell	38
2000	Brandy Reed	128	2000		35
2001	Jennifer Gillom	71	2001	Jennifer Gillom	24
2002	Jennifer Gillom	105	2002	Jennifer Gillom	36
2003	Plenette Pierson	64	2003	Anna DeForge	61
2004	Diana Taurasi	98	2004	U	70
2005	Diana Taurasi		2005	U	56
2006	Diana Taurasi	143	2006		121
2007	Penny Taylor		2007		95
2008	Diana Taurasi		2008		89
2009	Diana Taurasi	152	2009	Diana Taurasi	79
2010	Diana Taurasi		2010		80
2011	Diana Taurasi	195	2011	Diana Taurasi	81
2012	DeWanna Bonner		2012		52
FREE TH	ROWS ATTEMPTED		THRE	E-POINTERS ATTEMPT	ED
1997	Jennifer Gillom	121	1997	Michele Timms	142
1998	Jennifer Gillom	195	1998	Bridget Pettis	123
1999	Jennifer Gillom	177	1999	Edna Campbell	101
2000	Brandy Reed	142	2000	Tonya Edwards	114
2001	Jennifer Gillom	96	2001	Jennifer Gillom	70
2002	Jennifer Gillom	131	2002	Jennifer Gillom	93
2003	Plenette Pierson	101	2003		148
2004	Diana Taurasi	129	2004	Diana Taurasi	188
2005	Diana Taurasi	151	2005	Diana Taurasi	179
2006	Diana Taurasi		2006		305
2007	Penny Taylor		2007		259
2008	Diana Taurasi		2008		247
2009	Diana Taurasi		2009		194
2010	Diana Taurasi		2010		214
2011	Diana Taurasi		2011		205
2012	DeWanna Bonner		2012		184
			2012		

RECORDS



3-PT. FI	ELD GOAL PERCENTAGE	(Minimum 20 made)	ASSIST	S	
1997	Michele Timms	345 (49-142)	1997	Michele Timms	137
1998	Jennifer Gillom	, ,	1998	Michele Timms	158
1999	Edna Campbell	, ,	1999	Michele Timms	151
2000	Tonya Edwards	307 (35-101)	2000	Brandy Reed	86
2001	Jennifer Gillom	, ,	2001	Kristen Veal	
2002	Jennifer Gillom		2002	Gordana Grubin	104
2003	Anna DeForge	, ,	2003	Tamicha Jackson	
2004	Penny Taylor	` /	2004	Diana Taurasi	
2005	Penny Taylor	, ,	2005	Diana Taurasi	
2006	Diana Taurasi		2006	Diana Taurasi	
2007	Kelly Miller		2007	Kelly Miller	156
2008	Kelly Miller	` '	2008	Cappie Pondexter/Kelly Miller	
2009	Tangela Smith	, ,	2009	Cappie Pondexter	
2010	Penny Taylor	, ,	2010	Penny Taylor	
2011	Penny Taylor		2011	Penny Taylor	
2012	Chardé Houston		2012	Samantha Prahalis	
2012		15 10 (53 112)	20.2		
REBOU				S AVERAGE	
1997	Toni Foster		1997	Michele Timms	
1998	Jennifer Gillom		1998	Michele Timms	
1999	Marlies Askamp		1999	Michele Timms	
2000	Brandy Reed		2000	Michelle Cleary	
2001	Maria Stepanova		2001	Kristen Veal	
2002	Adrian Williams		2002	Gordana Grubin	
2003	Adrian Williams		2003	Tamicha Jackson	
2004	Penny Taylor		2004	Diana Taurasi	
2005	Kamila Vodichkova		2005	Diana Taurasi	
2006	Diana Taurasi		2006	Diana Taurasi	
2007	Tangela Smith		2007	Kelly Miller	
2008	Le'Coe Willingham		2008	Cappie Pondexter	
2009	DeWanna Bonner		2009	Cappie Pondexter	
2010	Candice Dupree		2010	Penny Taylor	
2011	Candice Dupree		2011	Penny Taylor	
2012	Krystal Thomas	233	2012	Samantha Prahalis	4.5
REBOU	ND AVERAGE		PERSO	NAL FOULS	
1997	Toni Foster	6.1	1997	Michele Timms	95
1998	Jennifer Gillom	7.3	1998	Umeki Webb	105
1999	Jennifer Gillom	5.8	1999	Jennifer Gillom	105
2000	Brandy Reed	5.8	2000	Jennifer Gillom	91
2001	Maria Stepanova	6.3	2001	Maria Stepanova	110
2002	Adrian Williams	6.9	2002	Jennifer Gillom	90
2003	Adrian Williams	7.4	2003	Kayte Christensen	104
2004	Penny Taylor	4.8	2004	Diana Taurasi	
2005	Kamila Vodichkova	7.0	2005	Diana Taurasi	111
2006	Kamila Vodichkova	6.7	2006	Jen Lacy	102
2007	Tangela Smith	6.5	2007	Penny Taylor	120
2008	Tangela Smith	7.0	2008	Diana Taurasi	125
2009	DeWanna Bonner	5.8	2009	Tangela Smith	107
2010	Candice Dupree	7.6	2010	Tangela Smith	
2011	Candice Dupree	8.2	2011	Diana Taurasi	113
2012	Krystal Thomas		2012	Alexis Hornbuckle	98



STEALS			TURNO	OVERS	
1997	Michele Timms	71	1997	Bridget Pettis	82
1998	Jennifer Gillom	50	1998	Jennifer Gillom	89
1999	Michele Timms	43	1999	Michele Timms	89
2000	Brandy Reed	66	2000	Brandy Reed	90
2001	Maria Stepanova	43	2001	Kristen Veal	
2002	Adrian Williams	48	2002	Adriana Moises	72
2003	Adrian Williams	57	2003	Tamicha Jackson	
2004	Penny Taylor	52	2004	Diana Taurasi	90
2005	Anna DeForge	41	2005	Diana Taurasi	112
2006	Diana Taurasi	42	2006	Diana Taurasi	79
2007	Penny Taylor	51	2007	Kelly Miller	86
2008	Diana Taurasi	46	2008	Cappie Pondexter	93
2009	Diana Taurasi	36	2009	Cappie Pondexter	86
2010	Penny Taylor	47	2010	Diana Taurasi	110
2011	Penny Taylor	49	2011	Diana Taurasi	96
2012	DeWanna Bonner	54	2012	Samantha Prahalis	85
	AVERAGE (Minimum 5 Ga	,		ED SHOTS	
STEALS 1997	Michele Timms	2.63	BLOCK 1997	Toni Foster	
	Michele Timms Jennifer Gillom	2.63 1.67		Toni Foster Umeki Webb	21
1997 1998 1999	Michele Timms Jennifer Gillom Michele Timms	2.63 1.67 1.43	1997	Toni Foster Umeki Webb Maria Stepanova	21
1997 1998	Michele Timms Jennifer Gillom	2.63 1.67 1.43	1997 1998	Toni Foster Umeki Webb	21
1997 1998 1999	Michele Timms		1997 1998 1999	Toni Foster. Umeki Webb Maria Stepanova Jennifer Gillom Maria Stepanova	21 62 29
1997 1998 1999 2000	Michele Timms Jennifer Gillom Michele Timms Brandy Reed Maria Stepanova Adrian Williams	2.63 1.67 1.43 2.06 1.34	1997 1998 1999 2000	Toni Foster. Umeki Webb. Maria Stepanova Jennifer Gillom. Maria Stepanova Adrian Williams.	21 62 29 64
1997 1998 1999 2000 2001	Michele Timms	2.63 1.67 1.43 2.06 1.34	1997 1998 1999 2000 2001	Toni Foster Umeki Webb Maria Stepanova Jennifer Gillom Maria Stepanova Adrian Williams Adrian Williams	21 62 29 64 29
1997 1998 1999 2000 2001 2002	Michele Timms Jennifer Gillom Michele Timms Brandy Reed Maria Stepanova Adrian Williams	2.63 1.67 1.43 2.06 1.34 1.50	1997 1998 1999 2000 2001 2002	Toni Foster. Umeki Webb. Maria Stepanova Jennifer Gillom. Maria Stepanova Adrian Williams.	21 62 29 64 29
1997 1998 1999 2000 2001 2002 2003	Michele Timms Jennifer Gillom Michele Timms Brandy Reed Maria Stepanova Adrian Williams Adrian Williams		1997 1998 1999 2000 2001 2002 2003	Toni Foster Umeki Webb Maria Stepanova Jennifer Gillom Maria Stepanova Adrian Williams Adrian Williams	21 62 64 29 19
1997 1998 1999 2000 2001 2002 2003 2004	Michele Timms Jennifer Gillom Michele Timms Brandy Reed Maria Stepanova Adrian Williams Adrian Williams Penny Taylor		1997 1998 1999 2000 2001 2002 2003 2004	Toni Foster Umeki Webb Maria Stepanova Jennifer Gillom Maria Stepanova Adrian Williams Adrian Williams Slobodanka Tuvic.	21 62 64 29 19 37 38
1997 1998 1999 2000 2001 2002 2003 2004 2005	Michele Timms Jennifer Gillom Michele Timms Brandy Reed Maria Stepanova Adrian Williams Adrian Williams Penny Taylor Penny Taylor Penny Taylor Penny Taylor		1997 1998 1999 2000 2001 2002 2003 2004 2005	Toni Foster Umeki Webb Maria Stepanova Jennifer Gillom Maria Stepanova Adrian Williams Adrian Williams Slobodanka Tuvic Maria Stepanova Diana Taurasi/Kristen Rasmu Tangela Smith	21 62 64 29 19 37 38 ssen27
1997 1998 1999 2000 2001 2002 2003 2004 2005 2006	Michele Timms Jennifer Gillom Michele Timms Brandy Reed Maria Stepanova Adrian Williams Penny Taylor Penny Taylor Penny Taylor		1997 1998 1999 2000 2001 2002 2003 2004 2005 2006	Toni Foster	21 62 64 29 19 37 38 ssen27
1997 1998 1999 2000 2001 2002 2003 2004 2005 2006 2007	Michele Timms Jennifer Gillom Michele Timms Brandy Reed Maria Stepanova Adrian Williams Adrian Williams Penny Taylor Penny Taylor Penny Taylor Penny Taylor		1997 1998 1999 2000 2001 2002 2003 2004 2005 2006 2007	Toni Foster Umeki Webb Maria Stepanova Jennifer Gillom Maria Stepanova Adrian Williams Adrian Williams Slobodanka Tuvic Maria Stepanova Diana Taurasi/Kristen Rasmu Tangela Smith Diana Taurasi Tangela Smith	
1997 1998 1999 2000 2001 2002 2003 2004 2005 2006 2007 2008	Michele Timms Jennifer Gillom Michele Timms Brandy Reed Maria Stepanova Adrian Williams Adrian Williams Penny Taylor Penny Taylor Penny Taylor Diana Taurasi Penny Taylor Penny Taylor	2.63 1.67 1.43 2.06 1.34 1.50 1.58 1.150 1.50 1.50 1.50 1.47	1997 1998 1999 2000 2001 2002 2003 2004 2005 2006 2007 2008	Toni Foster Umeki Webb Maria Stepanova Jennifer Gillom Maria Stepanova Adrian Williams Adrian Williams Slobodanka Tuvic Maria Stepanova Diana Taurasi/Kristen Rasmu Tangela Smith Diana Taurasi	
1997 1998 1999 2000 2001 2002 2003 2004 2005 2006 2007 2008 2009	Michele Timms Jennifer Gillom Michele Timms Brandy Reed Maria Stepanova Adrian Williams Adrian Williams Penny Taylor Penny Taylor Penny Taylor Penny Taylor Diana Taurasi Penny Taylor	2.63 1.67 1.43 2.06 1.34 1.50 1.58 1.58 1.50 1.50 1.50 1.47	1997 1998 1999 2000 2001 2002 2003 2004 2005 2006 2007 2008 2009	Toni Foster Umeki Webb Maria Stepanova Jennifer Gillom Maria Stepanova Adrian Williams Adrian Williams Slobodanka Tuvic Maria Stepanova Diana Taurasi/Kristen Rasmu Tangela Smith Diana Taurasi Tangela Smith	21629642937375646573736



MERCURY YEAR-BY-YEAR STATS

YEAR	G	FG	FGA	PCT	OFF	DEF	TOT	AVG	AST	AVG	STL	BLK	PTS	AVG
1997	28	660	1768	.373	322	599	921	32.9	437	15.6	343	80	1938	69.2
1998	30	787	1856	.424	327	614	941	31.4	543	18.1	288	86	2217	73.9
1999	32	762	1910	.399	343	659	1002	31.3	510	15.9	229	121	2177	68.0
2000	32	803	1800	.446	275	619	894	27.9	465	14.5	285	91	2243	70.1
2001	32	767	1894	.405	300	642	942	29.4	514	16.1	292	138	2064	64.5
2002	32	793	1889	.420	292	626	918	28.7	427	13.3	267	94	2091	65.3
2003	34	801	2095	.382	357	643	1000	29.4	461	13.6	310	111	2097	61.7
2004	34	826	1922	.430	264	652	916	26.9	501	14.7	282	137	2300	67.6
2005	34	826	1994	.414	342	720	1062	31.2	549	16.1	243	179	2361	69.4
2006	34	1079	2434	.443	334	811	1145	33.7	640	18.8	275	127	2960	87.1
2007	34	1063	2419	.439	279	873	1152	33.9	683	20.1	285	159	3025	89.5
2008	34	1069	2485	.430	375	851	1226	36.1	560	16.5	232	156	3010	88.5
2009	34	1128	2454	.460	284	906	1190	35.0	625	18.4	225	181	3156	92.8
2010	34	1151	2432	.473	295	920	1215	35.7	686	20.2	237	148	3192	93.9
2011	34	1062	2303	.461	310	884	1194	35.1	652	19.2	223	132	3025	89.0
2012	34	920	2395	.384	417	855	1272	37.4	465	13.7	243	129	2533	74.5

OPPONENTS YEAR-BY-YEAR STATS

YEAR	G	FG	FGA	PCT	OFF	DEF	TOT	AVG	AST	AVG	STL	BLK	PTS	AVG
1997	28	670	1622	.413	275	649	924	33.0	408	14.6	243	114	1826	65.2
1998	30	758	1747	.434	298	643	941	31.4	406	13.5	242	96	2025	67.5
1999	32	794	1911	.415	334	678	1012	31.6	494	15.4	234	108	2182	68.2
2000	32	773	1828	.423	334	635	969	30.3	486	15.2	224	91	2102	65.7
2001	32	785	1892	.415	333	698	1031	32.2	524	16.4	283	127	2169	67.8
2002	32	850	1870	.455	309	692	1001	31.3	532	16.6	268	127	2291	71.6
2003	34	834	1867	.447	303	811	1114	32.8	509	15.0	275	147	2270	66.8
2004	34	784	1845	.425	309	711	1020	30.0	456	13.4	226	137	2235	65.7
2005	34	855	1993	.429	319	705	1024	30.1	470	13.8	265	112	2354	69.2
2006	34	1023	2360	.433	408	875	1283	37.7	578	17.0	231	126	2879	84.7
2007	34	1022	2526	.405	445	945	1390	40.9	628	18.5	244	109	2904	85.4
2008	34	1036	2460	.421	440	858	1298	38.2	650	19.1	234	129	3009	88.5
2009	34	1094	2582	.424	421	864	1285	37.8	607	17.9	260	143	3031	89.1
2010	34	1186	2605	.455	397	883	1280	37.6	729	21.4	303	115	3188	93.8
2011	34	1071	2435	.440	346	818	1164	34.2	628	18.5	274	124	2923	86.0
2012	34	1063	2434	.437	367	862	1229	36.1	633	18.6	296	165	2949	86.7

ALL-TIME RECORDS VS. WNBA TEAMS

TEAM	w	L	PCT.
Atlanta	5	5	.500
Charlotte	11	8	.579
Chicago	12	2	.857
Cleveland	8	7	.533#
Connecticut	9	10	.474
Detroit	14	10	.583***
Houston	18	24	.429#
Indiana	7	16	.304
Los Angeles	22	39	.361
Miami	2	2	.500#
Minnesota	27	25	.519
New York	13	20	.394
Orlando	3	3	.500*
Portland	6	3	.667#
Sacramento	24	22	.522#
San Antonio	20	19	.513
Seattle	17	32	.347
Tulsa	10	2	.833
Utah	11	10	.524**
Washington	17	11	.607

[#] Franchise Folded

^{*} Franchise relocated to Connecticut

^{**}Franchise relocated to San Antonio

^{***} Franchise relocated to Tulsa



US AIRWAYS CENTER (FORMERLY AMERICA WEST ARENA) HIGHS

TEAM RECORDS

Mercury Scoring	116	June 12, 2010 vs. Tulsa
Opponent Scoring	111	July 14, 2010 vs. Seattle (3OT)
Mercury Rebounds	63	July 7, 2012 vs. Atlanta (20T)
Opponent Rebounds	57	July 14, 2010 vs. Seattle (3OT)
Mercury Assists	30	July 29, 2010 vs. Minnesota
		July 22, 2010 vs. Tulsa
Opponents Assists	32	June 21, 2001 vs. New York
Mercury Blocks	9	May 26, 2012 vs. Los Angeles May 28, 2010 vs. Atlanta August 21, 2009 vs. Washington August 19, 2007 vs. Sacramento
Opponent Blocks	13	July 11, 2001 vs. Los Angeles
Mercury Steals	20	August 17, 1997 vs. Utah
Opponent Steals	18	July 7, 1997 vs. New York
Mercury FG Percentage	.636 (28-44)	August 3, 2000 vs. Seattle
Opponent FG Percentage	.619 (26-42)	July 26, 2001 vs. Detroit

INDIVIDUAL RECORDS

Mercury Scoring	44	Diana Taurasi, July 14, 2010 vs. Seattle
Opponent Scoring	38	Delisha Milton-Jones, July 17, 2008 vs. Los Angeles
Mercury Rebounds	19	Candice Dupree, September 3, 2011 vs. Los Angeles
Opponent Rebounds	18	Yolanda Griffith, June 14, 1999 vs. Sacramento
Mercury Assists	15	Cappie Pondexter, July 15, 2009 vs. Sacramento
Opponents Assists	13	Shannon Johnson, July 8, 2008 vs. Houston
Mercury Blocks	5	Tangela Smith, August 8, 2009 vs. Indiana Diana Taurasi , June 21, 2009 vs. Seattle Diana Taurasi , September 3, 2008 vs. Minnesota LaToya Pringle, June 14, 2008 vs. Detroit Slobodanka Tuvic, September 4, 2004 vs. Seattle Maria Stepanova, August 11, 1999 vs. Detroit
Opponent Blocks	7	Margo Dydek, August 8, 1998 vs. Utah
Mercury Steals	8	Michele Timms, August 17, 1997 vs. Utah
Opponent Steals	7	Hamchetou Maiga-Ba, June 24, 2007 vs. Houston

US AIRWAYS CENTER (FORMERLY AMERICA WEST ARENA) LOWS

TEAM RECORDS

Mercury Scoring	47	August 19, 2012 vs. San Antonio
Opponent Scoring	38	August 14, 2001 vs. Houston
Mercury Rebounds	19	June 11, 2004 vs. Charlotte July 27, 2002 vs. Sacramento
Opponent Rebounds	19	August 6, 1997 vs. Utah
Mercury Assists	7	September 16, 2012 vs. Chicago July 5, 2008 vs. New York July 18, 2004 vs. Minnesota August 13, 2002 vs. Los Angeles
Opponents Assists	4	June 24, 2998 vs. Houston
Mercury Blocks	0	Five times
Opponent Blocks	0	15 times
Mercury Steals	2	August 9, 1999 vs. Minnesota
Opponent Steals	1	Three times
Mercury FG Percentage	.270 (17-63)	August 19, 2012 vs. San Antonio
Opponent FG Percentage	.236 (13-55)	August 14, 2001 vs. Houston





MERCURY MISCELLANEOUS RECORDS

MOST DOUBLE-FIGURE SCORING GAMES

Season: 33 Cappie Pondexter, 2009 **Diana Taurasi**, 2006

Career: 247 **Diana Taurasi**

Consecutive: 50 **Diana Taurasi**, July 1, 2009-August 14, 2010 29* **Diana Taurasi**, May 15-August 13, 2010

MOST 20-POINT SCORING GAMES

Season: 26 **Diana Taurasi**, 2006, 2008 Career: 151 **Diana Taurasi**

Consecutive: 9* **Diana Taurasi**, August 2-30, 2011

MOST 30-POINT SCORING GAMES

Season: 10 **Diana Taurasi**, 2008 Career: 34 **Diana Taurasi** Consecutive: 2 **Diana Taurasi** (five times) three others (two times each)

MOST DOUBLE-DOUBLES

Season: 10 Candice Dupree, 2011

8 Candice Dupree, 20106 Adrian Williams-Strong, 2003

Maria Stepanova, 1999
Jennifer Gillom, 1998

20 Candice Dupree

Career: 20 **Candice Dupree** Adrian Williams-Strong

Consecutive: 4* Maria Stepanova, August 6-11, 1999

4* **Candice Dupree**, June 10-21, 2011

MERCURY CONSECUTIVE GAMES PLAYED STREAKS

GAMES	PLAYER	DATES
154	Bridget Pettis	6/22/97 - 8/14/01
115	Lisa Harrison	6/24/00 - 7/19/03
105	Jennifer Gillom	6/22/97 - 7/2/00

MERCURY CONSECUTIVE GAMES STARTED STREAKS

GAMES	PLAYER	DATES
105	Jennifer Gillom	6/22/97 - 7/2/00
91	Kelly Miller	6/25/06 - 8/14/08
85	Anna DeForge	6/12/03 - 8/3/05
83	Jennifer Gillom	7/11/00 - 8/7/02
77	Candice Dupree	5/15/10 - 6/17/12
68	Tangela Smith	8/6/09 - 8/22/10
61	Diana Taurasi	7/3/07 - 8/14/08

^{*}within the same season

^{*}within the same season



MERCURY MISCELLANEOUS RECORDS (cont'd)

MERCURY 20-POINT, 10-REBOUND GAMES

PLAYER	POINTS, REBOUNDS	DATE	OPPONENT
Jennifer Gillom	23 points, 10 rebounds	6/29/97	at New York
Jennifer Gillom	24 points, 10 rebounds	7/08/98	at Detroit
Jennifer Gillom	28 points, 10 rebounds	7/10/98	vs. Cleveland
Jennifer Gillom	24 points, 11 rebounds	7/21/98	vs. Houston
Jennifer Gillom	23 points, 13 rebounds	7/28/98	at Houston
Jennifer Gillom	23 points, 10 rebounds	7/31/98	at Los Angeles
Jennifer Gillom	29 points, 15 rebounds	6/14/99	vs. Sacramento
Jennifer Gillom	25 points, 11 rebounds	6/21/99	at Orlando
Brandy Reed	32 points, 13 rebounds	6/22/00	at Charlotte
Brandy Reed	25 points, 10 rebounds	7/13/00	vs. Sacramento
Brandy Reed	21 points, 10 rebounds	7/21/00	vs. Los Angeles
Lisa Harrison	22 points, 10 rebounds	6/26/02	vs. Seattle
Adrian Williams	20 points, 11 rebounds	6/28/03	at Detroit
Penny Taylor	20 points, 10 rebounds	7/18/04	vs. Minnesota
Diana Taurasi	27 points, 11 rebounds	9.03/04	at Houston
Cappie Pondexter	26 points, 10 rebounds	5/31/06	vs. San Antonio
Penny Taylor	21 points, 10 rebounds	6/7/07	vs. Chicago
Penny Taylor	23 points, 10 rebounds	6/22/07	vs. Detroit
Tangela Smith	21 points, 11 rebounds	6/29/08	at Connecticut
Diana Taurasi	33 points, 10 rebounds	6/20/08	vs. Chicago
DeWanna Bonner	21 points, 10 rebounds	6/17/09	vs. Minnesota
Cappie Pondexter	22 points, 11 rebounds	7/1/09	vs. Seattle
Diana Taurasi	22 points, 10 rebounds	7/8/09	vs. Chicago
Diana Taurasi	34 points, 13 rebounds	7/26/09	at New York
DeWanna Bonner	24 points, 12 rebounds	5/22/10	vs. Seattle
Tangela Smith	21 points, 10 rebounds	7/3/10	vs. New York
Candice Dupree	25 points, 12 rebounds	7/6/10	at Los Angeles
Candice Dupree	32 points, 16 rebounds	7/24/10	at Minnesota (20T)
Candice Dupree	24 points, 12 rebounds	8/3/10	at San Antonio
DeWanna Bonner	20 points, 12 rebounds	8/22/10	at San Antonio
Candice Dupree	21 points, 18 rebounds	6/19/11	vs. Indiana (OT)
Candice Dupree	20 points, 13 rebounds	6/21/11	at San Antonio
Candice Dupree	20 points, 10 rebounds	8/20/11	vs. San Antonio
Candice Dupree	22 points, 19 rebounds	9/3/11	vs. Los Angeles
DeWanna Bonner	24 points, 11 rebounds	8/7/11	vs. Connecticut
DeWanna Bonner	25 points, 13 rebounds	8/11/11	vs. Atlanta
DeWanna Bonner	22 points, 10 rebounds	5/31/12	at Atlanta
DeWanna Bonner	23 points, 13 rebounds	6/3/12	vs. Tulsa
DeWanna Bonner	27 points, 15 rebounds	7/7/12	vs. Atlanta (20T)
DeWanna Bonner	24 points, 11 rebounds	8/30/12	at Seattle
DeWanna Bonner	24 points, 10 rebounds	9/12/12	vs. Connecticut

RECORDS



MERCURY MISCELLANEOUS RECORDS (cont'd)

MOST COMBINED POINTS, BOTH CLUBS

	COMBINED CONTINUED		
251	Mercury 127, Lynx 124 (2OT)	at Minnesota	7/24/10
221	Mercury 111, Comets 110 (3OT)	at Houston	8/10/06
220	Mercury 111, Sun 109 (2OT)	vs. Connecticut	7/6/07
219	Mercury 115, Monarchs 104 (OT)	vs. Sacramento	6/13/09
218	Storm 111, Mercury 107 (3OT)	vs. Seattle	7/14/10
217	Mercury 112, Lynx 105	at Minnesota	7/13/11
	Mercury 112, Sky 105 (OT)	vs. Chicago	6/20/08
214	Mercury 123, Shock 91	at Tulsa	7/22/10
213	Silver Stars 108, Mercury 105	vs. San Antonio	6/18/10
212	Mercury 107, Monarchs 105	at Sacramento	7/11/09
	Storm 111, Mercury 101	at Seattle	8/4/07
211	Mystics 107, Mercury 104	vs. Washington	7/1/10
207	Mystics 106, Mercury 101	vs. Washington	6/20/07
206	Mercury 110, Shock 96	at Tulsa	5/25/10
205	Mercury 106, Sky 99	at Chicago	8/19/09
204	Mercury 109, Dream 95	vs. Atlanta	8/11/11
	Lynx 106, Mercury 98	vs. Minnesota	7/20/11
203	Mercury 105, Silver Stars 98	at San Antonio	6/21/11
202	Mercury 110, Lynx 92	vs. Minnesota	7/29/10
	Monarchs 105, Mercury 97	at Sacramento	7/12/08
200	Silver Stars 101, Mercury 99	vs. San Antonio	6/17/11
	Mercury 116, Shock 84	vs. Tulsa	6/12/10
	Fever 110, Mercury 90	at Indiana	8/13/10
	Shock 101, Mercury 99	at Detroit	9/1/09

ALL-TIME LOWEST SCORING GAMES

MER	RCURY		OPP	ONENIS	
45	at Seattle	6/03/04	38	vs. Houston	8/14/01
46	at Houston	8/10/03	44	at Miami	6/24/00
47	vs. San Antonio	8/19/12	45	vs. Minnesota	7/29/02
	at Sacramento	7/29/01	46	vs. Minnesota	6/22/04
	at Minnesota	7/3/99		vs. Minnesota	7/29/99
48	at Seattle	7/19/02		vs. Utah	8/6/97
	at Houston	8/6/01	47	vs. Miami	7/4/01
49	at Sacramento	5/30/03	48	vs. New York	5/31/00
50	at Los Angeles	7/5/01		vs. Houston	7/19/99

COMBINED, BOTH CLUBS

COIV	IDINED, DUIN CLUDS		
94	Mercury 56, Comets 38	vs. Houston	8/14/01
99	Mercury 51, Liberty 48	vs. New York	5/31/00
101	Mercury 51, Silver Stars 50	vs. San Antonio	5/28/03
102	Sparks 54, Mercury 48 Mercury 57, Lynx 45	vs. Los Angeles vs. Minnesota	6/21/03 7/29/02
103	Lynx 56, Mercury 47 Starzz 52, Mercury 51	at Minnesota at Utah	7/3/99 7/12/97
105	Mercury 56, Lynx 49	vs. Minnesota	8/06/04
107	Mercury 60, Sol 47	vs. Miami	7/4/01
108	Sting 58, Mercury 50 Mercury 60, Comets 48	vs. Charlotte vs. Houston	6/12/03 7/19/99
109	Mercury 59, Shock 51 Mercury 58, Starzz 50	vs. Detroit vs. Utah	8/16/05 7/21/01
110	Sting 59, Mercury 51 Mercury 58, Comets 52 Mercury 56, Storm 54 Monarchs 63, Mercury 47 Comets 62, Mercury 48	vs. Charlotte vs. Houston at Seattle at Sacramento at Houston	6/11/04 7/11/02 7/27/01 7/29/01 8/6/01
111	Mercury 67, Sol 44	at Miami	6/24/00
113	Storm 58, Mercury 55	vs. Seattle	6/22/01



MERCURY MISCELLANEOUS RECORDS (cont'd)

TOP DEFENSIVE PERFORMANCES

MERCURY 100-POINT GAMES

ע אטו	EFENSIVE PEKFUKINIA	NCES	MEKCU	KY 100-POINT G	AIVIE2		
38	vs. Houston	8/14/01	SCORE	OPPONENT	DATE	W/L	
44	at Miami	6/24/00	127-124	at Minnesota	07/24/2010	Ŵ	20T
45	vs. Minnesota	7/29/02	123-97	at Tulsa	07/22/2010	W	
46	vs. Minnesota	6/22/04	116-84	vs. Tulsa	06/12/2010	W	
46	vs. Minnesota	7/29/99	115-104	vs. Sacramento	06/13/2009	W	OT
46	vs. Utah	8/06/97	112-105	at Minnesota	07/13/2011	W	
47	vs. Miami	7/04/01	112-105	vs. Chicago	06/20/2008	W	OT
48	vs. New York	5/31/00	112-84	vs. Charlotte	08/03/2006	W	
48	vs. Houston	7/19/99	111-109	vs. Connecticut	07/06/2007	W	20T
49	vs. San Antonio	7/23/05	111-85	vs. Houston	05/25/2007	W	
49	vs. Minnesota	8/06/03	111-110	at Houston	08/10/2006	W	3OT
49	vs. Seattle	6/07/00	110-92	vs. Minnesota	07/29/2010	W	
50	vs. San Antonio	5/28/03	110-96	at Tulsa	05/25/2010	W	
50	vs. Seattle	8/15/03	110-84	vs. Atlanta	07/19/2008	W	
50	vs. New York	7/07/97	109-95	vs. Atlanta	08/11/2011	W	
50	vs. Utah	7/21/01	107-111	vs. Seattle	07/14/2010	L	3OT
51	vs. Detroit	8/16/05	107-105	at Sacramento	07/11/2009	W	
52	vs. Washington	7/07/01	106-90	at Indiana	09/02/2009	W	
52	vs. Houston	7/11/02	106-99	at Chicago	08/18/2009	W	
53	vs. Seattle	6/26/02	106-93	vs. Minnesota	07/22/2007	W	
54	vs. Los Angeles	6/21/03	105-108	vs. San Antonio	06/18/2010	L	
54	vs. Charlotte	8/15/99	105-98	at San Antonio	06/21/2011	W	
54	vs. Washington	6/15/98	104-107	vs. Washington	07/01/2010	L	
54	at Sacramento	8/20/97	104-89	at Los Angeles	07/05/2009	W	
54	at Seattle	7/27/01	104-80	vs. Minnesota	06/17/2009	W	
55	vs. Seattle	9/04/04	103-87	vs. San Antonio	08/06/2010	W	
55	vs. San Antonio	7/21/04	103-92	at San Antonio	08/03/2010	W	
55	vs. New York	8/06/99	103-96	vs. Minnesota	09/03/2008	W	
55	vs. Minnesota	8/09/99	103-79	at Minnesota	07/25/2007	W	
55	vs. Cleveland	8/14/97	102-81	vs. Connecticut	06/18/2008	W	
55	at Utah	7/03/97	102-63	vs. Tulsa	07/10/2011	W	
			101-90	at Seattle	08/04/2009	W	OT
			101-91	at Sacramento	08/17/2007	W	
			101-82	vs. Los Angeles	07/05/2011	W	
			101-111	at Seattle	08/04/2007	L	
			101-106	vs. Washington	06/20/2007	L	
			100-82	vs. Atlanta	09/05/2009	W	
			100-81	vs. Sacramento	07/15/2009	W	
			100-83	vs. Los Angeles	08/11/2007	W	

RECORDS



MERCURY MISCELLANEOUS RECORDS (cont'd)

STREAKS AND EXTREMES

Longest regular season winning streak: 8 8/1/06 to 5/19/07 Longest single season winning streak: 7 8/1/06 to 8/13/06 Longest losing streak: 10 7/1/12 to 8/25/12 Longest win streak on road: 4 7/7/09 to 7/28/09 6/24/08 to 6/31/08 7/25/07 to 8/2/07 6/13/00 to 6/24/00 Longest losing streak on road: 21 7/29/01 to 8/11/02 Longest single season winning streak at home: 11 7/12/99 to 8/17/99 Longest losing streak at home: 7 6/23/12 to 8/25/12

ALL-TIME MERCURY LARGEST MARGINS OF VICTORY

(+)	OPPONENT	SCORE	DATE
39	vs. Tulsa	102-63	7/10/11
34	vs. San Antonio	91-57	8/19/05
33	vs. Seattle at Charlotte vs. Minnesota vs. Utah	82-49 90-57 79-46 96-63	7/07/00 6/22/00 7/29/99 6/26/98
32	vs. Tulsa vs. Tulsa vs. San Antonio vs. Utah	123-91 116-84 87-55 78-46	7/22/10 6/12/10 7/21/04 8/06/97

ALL-TIME MERCURY LARGEST MARGINS OF DEFEAT

(-)	OPPONENT	SCORE	DATE
42	vs. San Antonio	47-89	8/19/12
41	at Seattle	48-89	7/19/02
38	at New York	69-107	8/14/10
33	at New York	72-105	6/22/08
30	at Atlanta	76-106	7/30/09
29	at Minnesota	80-109	6/27/09
	at Detroit	82-111	7/8/07
	at Seattle	53-82	7/25/03
27	at Sacramento	78-105	5/20/06
	at Seattle	45-72	6/03/04
25	at Miami	61-86	7/03/02
	vs. New York	70-95	6/21/01
24	at Minnesota	51-75	8/02/02
23	at Los Angeles	63-86	7/02/05
	at Houston	46-69	8/10/03
	at Los Angeles	50-73	7/05/01
22	vs. Indiana	82-104	8/8/10
	vs. San Antonio	55-77	8/28/08
	at Sacramento	59-81	6/14/01
21	at Washington	56-77	6/21/05
	at Los Angeles	63-84	7/21/99
20	at Indiana	90-110	8/13/10
	at Washington	62-82	8/01/04
	at Sacramento	49-69	5/30/03
	at Charlotte	59-79	8/09/97



MERCURY MISCELLANEOUS RECORDS (cont'd)

ΔII.T	IMF	RECORD	RV	MONTH

	MAY	JUNE	JULY	AUGUST	SEPTEMBER
1997	0-0	2-2	6-6	8-4	0-0
1998	0-0	6-2	6-7	7-2	0-0
1999	0-0	3-5	7-7	5-5	0-0
2000	1-0	8-5	8-5	3-2	0-0
2001	0-2	4-6	7-5	2-6	0-0
2002	0-1	7-4	2-12	2-4	0-0
2003	1-3	2-8	1-8	4-8	0-0
2004	2-1	5-6	5-5	0-1	5-4
2005	1-3	2-7	7-3	6-5	0-0
2006	0-3	6-5	5-8	7-0	0-0
2007	4-1	5-6	8-3	6-1	0-0
2008	0-4	7-3	5-8	0-1	4-2
2009	0-0	6-4	8-2	6-3	3-2
2010	2-2	3-8	6-3	4-6	0-0
2011	0-0	4-4	7-3	6-5	2-3
2012	1-3	3-6	0-6	1-4	2-8
Totals	12-23	73-81	88-91	67-57	16-19

ALL-TIME RECORD BY DAY OF THE WEEK

	MON.	TUES.	WED.	THURS.	FRI.	SAT.	SUN.
1997	3-2	1-2	4-1	2-2	1-1	1-3	4-1
1998	5-2	1-3	4-0	2-2	3-1	1-2	3-1
1999	3-4	3-0	1-3	1-2	2-3	3-4	2-1
2000	1-1	4-1	6-1	4-0	2-2	3-4	0-3
2001	0-2	3-0	1-4	2-4	1-5	6-0	0-4
2002	2-2	1-3	2-5	2-0	0-6	1-3	3-2
2003	0-1	1-3	2-4	0-5	2-5	2-7	2-0
2004	0-0	3-1	4-2	3-2	3-4	3-4	1-4
2005	0-0	3-3	5-1	1-4	5-1	1-7	1-2
2007	0-0	5-1	1-4	4-0	5-2	4-2	4-2
2008	0-0	4-4	2-1	2-4	5-0	1-5	2-4
2009	0-0	3-2	6-1	4-1	1-2	7-3	2-2
2010	0-0	4-5	0-1	3-1	2-5	5-2	2-3
2011	0-0	5-3	1-2	4-1	4-5	3-1	3-2
2012	0-0	1-3	1-3	1-3	2-6	1-4	1-8
Totals	14-14	42-34	40-33	35-31	38-48	42-51	30-39

ALL-TIME RECORD BY CONFERENCE

	WESTERN	EASTERN
1997	9-3	7-9
1998	10-6	9-5
1999	7-13	8-4
2000	11-10	9-2
2001	8-13	5-6
2002	7-14	4-7
2003	5-19	3-7
2004	11-11	6-6
2005	12-10	4-8
2006	8-12	10-4
2007	17-5	6-6
2008	8-12	8-6
2009	13-7	10-4
2010	13-9	2-10
2011	11-11	8-4
2012	4-18	3-9
Totals	154-173	102-97



MERCURY MISCELLANEOUS RECORDS (cont'd)

YEARLY STATISTIC	CAL RANKINGS					
OFFENSE	POINTS	FG%	FT%	REBS	ASTS	STLS
1997	4th	8th	1st	3rd	5th	1st
1998	2nd	5th	4th	7th	2nd	3rd
1999	7th	11th	5th	5th	6th	10th
2000	6th	4th	3rd	14th	1st	2nd
2001	10th	9th	13th	13th	5th	3rd
2002	11th	9th	8th	13th	16th	5th
2003	14th	14th	13th	11th	13th	1st
2004	7th	3rd	4th	12th	9th	4th
2005	3rd	9th	4th	5th	5th	2nd
2006	1st	3rd	4th	6th	1st	7th
2007	1st	1st	1st	8th	1st	5th
2008	1st	3rd	1st	4th	5th	13th
2009	1st	1st	1st	5th	1st	12th
2010	1st	1st	1st	4th	1st	12th
2011	1st	1st	1st	4th	1st	12th
2012	9th	12th	5th	2nd	12th	11th
DEFENSE	POINTS	FG%	FT%	REBS	ASTS	STLS
1997	1st	T 4th	1st	7th	3rd	2nd
1998	3rd	9th	7th	3rd	1st	T 3rd
1999	5th	5th	11th	9th	3rd	5th
2000	4th	5th	6th	10th	6th	2nd
2001						
	11th	11th	15th	13th	13th	14th
2002	11th 14th	11th 16th	15th 3rd	13th 12th	13th 16th	14th 12th
2002 2003						
	14th 6th 4th	16th 13th 7th	3rd 8th 5th	12th 11th 5th	16th 5th 1st	12th T 12th 1st
2003	14th 6th 4th 11th	16th 13th 7th 8th	3rd 8th	12th 11th 5th 6th	16th 5th 1st 3rd	12th T 12th
2003 2004 2005 2006	14th 6th 4th 11th 14th	16th 13th 7th 8th 11th	3rd 8th 5th 3rd 3rd	12th 11th 5th 6th 14th	16th 5th 1st 3rd 11th	12th T 12th 1st 7th 1st
2003 2004 2005 2006 2007	14th 6th 4th 11th 14th 13th	16th 13th 7th 8th 11th 3rd	3rd 8th 5th 3rd 3rd 11th	12th 11th 5th 6th 14th 13th	16th 5th 1st 3rd 11th 13th	12th T 12th 1st 7th 1st 2nd
2003 2004 2005 2006 2007 2008	14th 6th 4th 11th 14th 13th 14th	16th 13th 7th 8th 11th 3rd 9th	3rd 8th 5th 3rd 3rd 11th 5th	12th 11th 5th 6th 14th 13th 14th	16th 5th 1st 3rd 11th 13th	12th T 12th 1st 7th 1st 2nd 2nd
2003 2004 2005 2006 2007 2008 2009	14th 6th 4th 11th 14th 13th 14th	16th 13th 7th 8th 11th 3rd 9th 6th	3rd 8th 5th 3rd 3rd 11th 5th	12th 11th 5th 6th 14th 13th 14th	16th 5th 1st 3rd 11th 13th 13th 10th	12th T 12th 1st 7th 1st 2nd 2nd 3rd
2003 2004 2005 2006 2007 2008 2009 2010	14th 6th 4th 11th 14th 13th 14th 13th 12th	16th 13th 7th 8th 11th 3rd 9th 6th 10th	3rd 8th 5th 3rd 3rd 11th 5th 1st	12th 11th 5th 6th 14th 13th 14th 13th	16th 5th 1st 3rd 11th 13th 13th 10th	12th T 12th 1st 7th 1st 2nd 2nd 3rd 10th
2003 2004 2005 2006 2007 2008 2009	14th 6th 4th 11th 14th 13th 14th	16th 13th 7th 8th 11th 3rd 9th 6th	3rd 8th 5th 3rd 3rd 11th 5th	12th 11th 5th 6th 14th 13th 14th	16th 5th 1st 3rd 11th 13th 13th 10th	12th T 12th 1st 7th 1st 2nd 2nd 3rd



MERCURY MISCELLANEOUS RECORDS (cont'd)

ALL-TIME OVERTIME RESULTS

DATE	OPPONENT	W/L	SCORE	ATTENDANCE
July 25, 1997	vs. Los Angeles	Ĺ	86-83	15,648
August 17, 1997	vs. Utah	W	71-63	14,591
August 24, 1997	vs. Los Angeles	W	73-68	17,747
August 10, 1998	at Cleveland*	W	82-80	13,011
August 11, 1998	at New York	L	79-78	15,524
June 14, 2000	vs. Portland	W	81-80	9,919
June 4, 2001	at Portland	L	71-69	7,041
July 1, 2001	at Indiana	L	86-78	7,459
July 15, 2003	at Los Angeles*	L	80-77	7,145
August 3, 2003	at Washington*	W	70-69	11,052
August 16, 2003	vs. Sacramento	L	65-61	10,203
June 26, 2004	vs. San Antonio	L	80-72	9,597
July 9, 2006	at New York	W	94-88	9,207
August 10, 2006	at Houston**	W	111-110	7,382
July 6, 2007	Connecticut*	W	111-109	7,131
June 20, 2008	vs. Chicago	W	112-105	7,311
June 13, 2009	vs. Sacramento	W	115-104	7,173
July 18, 2009	vs. Detroit	W	97-90	8,288
August 4, 2009	at Seattle	W	101-90	6,728
September 10, 2009	at Seattle	W	92-84	9,089
May 22, 2010	vs. Seattle	L	89-95	10,144
July 14, 2010	vs. Seattle***	L	107-111	13,508
July 24, 2010	at Minnesota**	W	127-124	8,518
June 19, 2011	vs. Indiana	W	93-89	7,701
August 7, 2011	vs. Connecticut	L	95-96	8,514
August 12, 2011	at Los Angeles	L	90-93	10,512
July 7, 2012	vs. Atlanta*	L	93-100	7,948

^{*}Double overtime **Triple overtime

OVERTIME RECORDS BY SEASON

SEASON	RECORD
1997	2-1
1998	1-1
1999	0-0
2000	1-0
2002	0-0
2003	1-2
2004	0-1
2005	0-0
2006	2-0
2007	1-0
2008	1-0
2009	4-0
2010	1-2
2011	1-2
2012	0-1
Overall	15-10



MERCURY MISCELLANEOUS RECORDS (cont'd)

ALL-TIME ATTENDANCE

YEAR	HOME TOTAL	AVERAGE	AWAY TOTAL	AVERAGE	OVERALL TOTAL	AVERAGE
1997	191,835	13,703	142,156	10,154	333,991	11,928
1998	206,476	13,765	168,759	11,251	375,235	12,508
1999	195,508	12,219	144,652	9,041	340,160	10,630
2000	162,078	10,130	150,353	9,397	312,431	9,763
2001	136,982	8,561	128,060	8,004	265,042	8,283
2002	139,796	8,737	145,843	9,115	285,641	8,926
2003	144,511	8,501	150,510	8,854	295,021	8,677
2004	129,848	7,638	154,344	9,079	284,192	8,359
2005	124,146	7,302	138,232	8,131	262,378	7,717
2006	127,430	7,495	150,557	8,856	277,987	8,176
2007	131,085	7,711	134,567	7,916	265,652	7,814
2008	144,867	8,522	144,604	8,506	289,471	8,514
2009	144,884	8,523	126,949	7,468	271,833	7,996
2010	152,686	8,982	123,143	7,244	275,829	8,113
2011	155,845	9,167	142,849	8,403	298,694	8,785
2012	132,839	7,814	129,300	7,000	262,139	7,710
TOTALS	2,420,816	9,205	2,274,878	8,650	4,695,694	8,927

ALL-TIME TOP HOME ATTENDANCE NIGHTS

DATE	ATTENDANCE	OPPONENT	W/L	SCORE
August 24, 1997	17,747	Los Angeles	W	73-68 (OT)
August 8, 1998	16,823	Utah	W	68-62
August 12, 1997	16,371	New York	W	77-67
June 22, 1997	16,102	Charlotte	W	76-59
June 25, 1997	15,648	Los Angeles	L	86-83 (OT)
May 15, 2010	14,772	Los Angeles	W	78-77
July 21, 1998	14,705	Houston	L	65-62
July 18, 1998	14,655	New York	L	69-63
August 17, 1997	14,591	Utah	W	71-63 (OT)
May 17, 2008	13,749	Los Angeles	L	94-99
lune 6, 2009	13 582	San Antonio	W	90-79



PHOENIX MERCURY ALL-TIME SCORING OFF THE BENCH

POINTS	MINUTES	PLAYER	OPPONENT	DATE
26	34	Plenette Pierson	at Los Angeles	7/15/03 (2OT)
	29	Bridget Pettis	at Minnesota	6/02/01
25	31	DeWanna Bonner	vs. Atlanta	8/11/11
24	32	DeWanna Bonner	vs. Connecticut	8/7/11
	21	DeWanna Bonner	at Minnesota	7/13/11
	28	DeWanna Bonner	vs. Los Angeles	6/14/10
	33	DeWanna Bonner	vs. Seattle	5/22/10 (3OT)
	26	Penny Taylor	vs. Minnesota	8/8/06
	33	Trisha Fallon	vs. Portland	8/11/01
23	24	Clarissa Davis-Wrightsil	at Washington	6/22/99
22	27	Penny Taylor	at San Antonio	7/28/06
	30	Brandy Reed	at Sacramento	7/22/00
21	20	DeWanna Bonner	vs. Minnesota	6/17/09
	33	Kamila Vodichkova	vs. San Antonio	6/15/05
20	18 33 24 24 27 32	Kara Braxton DeWanna Bonner DeWanna Bonner Plenette Pierson Adriana Moises Kristi Harrower	vs. Minnesota at Minnesota vs. Atlanta vs. Los Angeles vs. Seattle vs. Los Angeles	7/29/10 7/24/10 (2OT) 9/5/09 8/08/03 6/14/02 7/17/99

MERCURY OPPONENTS ALL-TIME SCORING GAMES OFF THE BENCH

POINTS	MINUTES	PLAYER	OPPONENT	DATE
32	26	Monica Wright	at Minnesota	6/1/10
26	32	Katie Smith	at Seattle	9/9/11
	26	Chardé Houston	vs. Minnesota	7/29/10
25	29	Renee Montgomery	at Connecticut	9/7/12
	39	Jantel Lavender	at Los Angeles	8/12/11
	31	Monique Currie	Washington	6/13/07
	29	Jae Kingi	at Detroit	6/29/01
24	26	Danielle Adams	at San Antonio	7/3/12
23	21	Tamicha Jackson	vs. Portland	7/21/02
22	31 23 29 20 33 30 21	Shay Murphy Liz Cambage Danielle Adams Kristi Toliver Chamique Holdsclaw Chamique Holdsclaw Ruthie Bolton	vs. Chicago vs. Tulsa at San Antonio at Chicago vs. Los Angeles at Los Angeles vs. Sacramento	9/16/12 9/8/11 6/21/11 8/18/09 7/14/06 6/13/06 7/27/02
21	27	Chardé Houston	at Minnesota	7/24/10 (2OT)
	22	Monica Wright	vs. Minnesota	6/10/10
	24	Belinda Snell	at San Antonio	6/23/09
	26	Tiffany Jackson	at New York	6/22/08
	28	Shanna Crossley	San Antonio	8/2/07
	26	Cathy Joens	Chicago	7/27/07
	31	Ashley Shields	Houston	5/25/07
	26	Becky Hammon	vs. New York	6/21/01
20	25	lvory Latta	vs. Tulsa	9/14/12
	28	Monique Currie	vs. Washington	6/20/12
	23	Jessica Davenport	vs. Indiana	6/19/11
	27	Amber Holt	at Tulsa	5/25/10



ALL-TIME OPENING NIGHT RESULTS

DATE June 22, 1997	OPPONENT vs. Charlotte	W/L W	SCORE 76-59	ATTENDANCE 16,102
June 11, 1998	at Sacramento	W	73-70	7,816
June 12, 1999	at Sacramento	L	96-85	11,221
May 31, 2000	vs. New York	W	51-48	10,540
May 30, 2001	vs. Utah	L	81-62	9,057
May 29, 2002	at Houston	L	61-56	7,887
May 22, 2003	vs. Sacramento	L	65-56	9,303
May 20, 2004	vs. Sacramento	L	72-66	10,493
May 21, 2005	vs. Sacramento	L	77-72	10,503
May 20, 2006	at Sacramento	L	105-78	17,317
May 19, 2007	San Antonio	W	81-72	10,401
May 17, 2008	vs. Los Angeles	L	94-99	13,749
June 6, 2009	vs. San Antonio	W	90-79	13,582
May 15, 2010	vs. Los Angeles	W	78-77	14,772
June 4, 2011	at Seattle	L	71-78	11,548
May 20, 2012	at Minnesota	L	83-105	12,611

ALL-TIME HOME OPENERS

DATE	OPPONENT	W/L	SCORE	ATTENDANCE
June 22, 1997	vs. Charlotte	W	76-59	16,102
June 14, 1998	vs. Los Angeles	W	70-60	13,057
June 14, 1999	vs. Sacramento	L	74-64	13,228
May 31, 2000	vs. New York	W	51-48	10,540
May 30, 2001	vs. Utah	L	81-62	9,057
June 1, 2002	vs. Utah	W	71-66	9,647
May 22, 2003	vs. Sacramento	L	65-56	9,303
May 20, 2004	vs. Sacramento	L	72-66	10,493
May 21, 2005	vs. Sacramento	L	77-72	10,503
May 25, 2006	vs. Seattle	L	94-81	10,401
May 19, 2007	vs. San Antonio	W	81-72	10,401
May 17, 2008	vs. Los Angeles	L	94-99	13,749
June 6, 2009	vs. San Antonio	W	90-79	13,582
May 15, 2010	vs. Los Angeles	W	78-77	14,772
June 17, 2011	vs. San Antonio	L	99-101	12,274
May 26, 2012	vs. Los Angeles	L	88-99	10,200

ALL-TIME OPENING NIGHT STARTING LINEUPS

1997	Tia Jackson, Toni Foster, Jennifer Gillom, Bridget Pettis, Michele Timms
1998	Toni Foster, Umeki Webb, Jennifer Gillom, Bridget Pettis, Michele Timms

1999 Clarissa Davis Wrightsil, Jennifer Gillom, Marlies Askamp, Edna Campbell, Michele Timms

2000 Brandy Reed, Jennifer Gillom, Maria Stepanova, Tonya Edwards, Michele Timms

2001 Lisa Harrison, Jennifer Gillom, Adrian Williams, Bridget Pettis, Kristen Veal

2002 Lisa Harrison, Jennifer Gillom, Adrian Williams, Gordana Grubin, Adriana Moises

2003 Lisa Harrison, Plenette Pierson, Nevirye Yilmaz, Tamicha Jackson, Edwina Brown

2004 Nikki McCray, **Penny Taylor**, Adrian Williams, **Diana Taurasi**, Anna DeForge

2005 Gwen Jackson, Shereka Wright, Ashley Robinson, **Diana Taurasi**, Anna DeForge

2006 Cappie Pondexter, Jennifer Lacy, Kamila Vodichkova, Kelly Miller, **Diana Taurasi**

Capple Fordexter, Jerninier Lacy, Karrina Vouicirkova, Kerly Willier, Diana Tauras

Cappie Pondexter, Penny Taylor, Tangela Smith, Diana Taurasi, Kelly Miller
 Diana Taurasi, Willnett Crockett, Tangela Smith, Kelly Miller, Cappie Pondexter

2009 Cappie Pondexter, Le'Coe Willingham, Tangela Smith, Diana Taurasi, Temeka Johnson

2010 Penny Taylor, Candice Dupree, Tangela Smith, Diana Taurasi, Temeka Johnson

2011 Penny Taylor, Candice Dupree, Kara Braxton, Diana Taurasi, Temeka Johnson

2012 DeWanna Bonner, Candice Dupree, Nakia Sanford, Chardé Houston, Samantha Prahalis



ALL-TIME SCORING MONTHS

PLAYER	YEAR	GAMES	POINTS	AVERAGE
MAY Cappie Pondexter Diana Taurasi Diana Taurasi Diana Taurasi Diana Taurasi	2008 2004 2010 2006 2008	4 3 4 3 4	107 70 92 70 84	26.8 23.3 23.0 22.3 21.0
JUNE Diana Taurasi Diana Taurasi Diana Taurasi Cappie Pondexter Cappie Pondexter	2008 2010 2006 2006 2008	10 10 11 11 10	262 229 251 248 224	26.2 22.9 22.8 22.5 22.4
JULY Diana Taurasi Diana Taurasi Jennifer Gillom Diana Taurasi Candice Dupree	2006 2010 1998 2008 2010	13 9 13 13 9	328 221 301 298 201	25.2 24.6 23.2 22.9 22.3
AUGUST Diana Taurasi Diana Taurasi Diana Taurasi Diana Taurasi Jennifer Gillom	2006 2008 2011 2007 1998	7 7 9 7 9	211 176 211 155 196	30.1 25.1 23.4 22.1 21.8
SEPTEMBER Diana Taurasi DeWanna Bonner Cappie Pondexter Cappie Pondexter Diana Taurasi Diana Taurasi	2011 2012 2008 2009 2004 2009	5 8 6 5 9	118 177 117 96 165 69	23.6 22.1 19.5 19.2 18.3 17.3

RECORDS



ALL-TIME BIGGEST LEADS THAT GOT AWAY

DATE	ODDONIENT	BIGGEST	DECLUT
DATE	OPPONENT	LEAD	RESULT
8/20/99	vs. Utah	22	62-70 L
5/22/08	vs. Seattle	21	83-87 L
7/09/04	at Minnesota	20	59-61 L
7/8/06	at Connecticut	19	77-82 L
7/01/01	at Indiana	19	78-86 (OT) L
7/27/10	at Seattle	18	85-91 L
7/04/98	at Charlotte	18	66-68 L
7/7/12	vs. Atlanta	17	93-100 (2OT) L
7/2/06	vs. Washington	17	78-81 L
7/31/05	at Detroit	17	66-63 L
6/21/02	at Houston	17	59-61 L
8/12/11	at Los Angeles	16	90-93 L
6/17/11	vs. San Antonio	16	99-101 L
6/22/07	vs. Detroit	16	84-87 L
6/12/99	at Sacramento	16	85-96 L
7/21/98	at Los Angeles	16	68-70 L
6/18/10	vs. San Antonio	15	105-108 L
8/08/03	vs. Los Angeles	15	64-67 L
6/29/01	at Detroit	15	71-75 L
6/29/10	at Atlanta	14	88-94 L
9/15/04	at Seattle	14	58-73 L
6/05/04	at Minnesota	14	68-76 L
8/13/03	vs. Detroit	14	76-78 L
7/3/12	at San Antonio	13	81-82 L
9/17/04	vs. Washington	13	67-74 L
6/05/03	at San Antonio	13	55-70 L
6/25/10	at Connecticut	12	79-82 L
9/13/09	vs. Los Angeles	12	78-81 L
7/22/08	at Houston	12	92-94 L
6/3/07	at New York	12	82-83 L
7/21/02	vs. Portland	12	75-87 L
6/17/00	vs. Minnesota	12	62-69 L
9/9/12	at Indiana	11	83-89 L
8/26/11	at Connecticut	11	92-95 L
7/26/11	vs. Seattle	11	77-83 L
8/10/10	at Chicago	11	82-91 L
6/8/10	at Los Angeles	11	91-92 L
7/8/07	at Detroit	11	82-111 L
6/04/01	at Portland	11	69-71 (OT) L
6/21/98	vs. Charlotte	11	71-72 L
9/12/12	vs. Connecticut	10	78-100 L
7/15/08	vs. San Antonio	10	87-97 L
9/11/04	vs. Detroit	10	72-80 L
7/22/97	vs. Houston	10	69-77 L
1/22/31	vs. Houston	10	U <i>J⁼11</i> L

ALL-TIME BIGGEST COMEBACKS

		BIGGEST	
DATE	OPPONENT	DEFICIT	RESULT
6/22/99	at Washington	19	79-76 W
8/16/11	vs. Seattle	18	81-79 W
8/27/09	at Los Angeles	18	98-90 W
6/6/08	at Los Angeles	18	85-79 W
8/15/03	vs. Seattle	18	64-50 W
7/24/10	at Minnesota	17	127-124 (2OT) W
5/29/07	vs. Sacramento	17	76-75 W
6/24/04	vs. New York	17	72-60 W
6/13/02	vs. Detroit	17	70-67 W
7/29/05	at Minnesota	16	69-65 W
8/11/01	vs. Portland	16	73-62 W
7/1/11	vs. Chicago	15	97-84 W
7/11/09	at Sacramento	15	107-105 W
7/13/97	at Los Angeles	15	57-56 W
6/19/11	vs. Indiana	14	93-89 W
7/8/08	vs. Houston	14	99-94 W
7/6/07	vs. Connecticut	14	111-109 W
7/29/02	vs. Minnesota	14	57-45 W
8/17/97	vs. Utah	14	71-63 W
7/17/08	vs. Los Angeles	13	99-92 W
7/17/07	vs. Seattle	13	89-79 W
8/18/09	at Chicago	12	106-99 W
7/26/09	at New York	12	94-88 W
7/31/07	at Houston	12	76-74 W
6/15/07	at Indiana	12	89-78 W
7/21/01	vs. Utah	12	59-50 W
7/08/98	at Detroit	12	78-76 W
7/13/11	at Minnesota	11	112-105 W
8/3/10	at San Antonio	11	103-92 W
8/1/10	vs. Chicago	11	97-96 W
7/27/07	at Chicago	11	98-96 W
7/26/01	vs. Detroit	11	63-62 W
7/17/99	vs. Los Angeles	11	84-76 W
8/10/98	at Cleveland	11	82-80 (OT) W
9/3/11	vs. Los Angeles	10	93-77 W
7/5/11	vs. Los Angeles	10	101-82 W
6/4/10	vs. Los Angeles	10	90-89 W
9/04/04	vs. Seattle	10	63-55 W
6/16/01	vs. Orlando	10	72-68 W
7/08/00	at Indiana	10	66-65 W
6/13/00	at Portland	10	75-69 W



COACHES AND RECORDS

YEAR	COACH	FINISH	REG. SEASON	PLAYOFFS
1997	Cheryl Miller	1st/West	16-12	0-1
1998	Cheryl Miller	2nd/West	19-11	3-3
1999	Cheryl Miller	T4th/West	15-17	_
2000	Cheryl Miller	4th/West	20-12	0-2
2001	Cynthia Cooper	5th/West	13-19	_
2002	Cynthia Cooper		6-4	
	Linda Sharp	7th/West	5-17	-
2003	John Shumate	7th/West	8-26	-
2004	Carrie Graf	5th/West	17-17	_
2005	Carrie Graf	5th/West	16-18	_
2006	Paul Westhead	T3rd/West	18-16	_
2007	Paul Westhead	1st/West	23-11	7-2
2008	Corey Gaines	7th/West	16-18	-
2009	Corey Gaines	1st/West	23-11	7-4
2010	Corey Gaines	2nd/West	15-19	2-2
2011	Corey Gaines	3rd/West	19-15	2-3
2012	Corey Gaines	6th/West	7-27	_

MERCURY CUMULATIVE COACHING RECORDS

Coach	Years	Record	Pct.	Playoffs	Pct.
Cheryl Miller	1997-00	70-52	.574	3-6	.333
Cynthia Cooper	2001-02	19-23	.452	_	_
Linda Sharp	2002	5-17	.227	_	_
John Shumate	2003	8-26	.235	_	_
Carrie Graf	2004-05	33-35	.485	_	_
Paul Westhead	2006-07	41-27	.603	7-2	.778
Corey Gaines	2008-12	80-90	.471	11-9	.550



HISTORY



MERCURY IN THE RAFTERS

MERCURY IN THE RAFTERS

In a unique ceremony at halftime of the club's nationally televised matchup with the Sacramento Monarchs on **June 6, 2006**, the Phoenix Mercury unveiled a tribute to four of the organization's pillars since its inception in 1997. The banner features photographs of the first three players ever to join the organization—forward Jennifer Gillom and guards Michele Timms and Bridget Pettis—and the original coach and general manager, Cheryl Miller. It hangs permanently in the northeast corner of the US Airways Center rafters.



"To celebrate the tenth anniversary of our league and our franchise without creating a lasting tribute to the four most important individuals in our team's history would have been a mistake. In honoring our past, we use these individuals as an example to our current and future players because they exemplify the will and spirit of Mercury basketball on the court and in our community. We look forward to the day when we will raise a championship banner alongside this tribute to Bridget Pettis, Jennifer Gillom, Michele Timms and Cheryl Miller."

- Jay Parry, June 6, 2006
President and Chief Operating Officer, Phoenix Mercury

MERCURY IN THE RAFTERS





JENNIFER GILLOM - 22

First player allocated to the Mercury in team history... played six seasons in Phoenix from 1997-2002... 1999 WNBA All-Star... 1998 All-WNBA First Team... 1997 All-WNBA Second Team... winner of the 2002 Kim Perrot Sportsmanship Award...two-time WNBA Player of the Week... averaged 15.3 points per game while in the Valley of the Sun... averaged 20.8 points per game in 1998 for the Mercury, a franchise-record which stood until 2006.

MICHELE TIMMS - 7

Second player allocated to the Mercury in team history... played five seasons in Phoenix from 1997-2001... 1999 WNBA All-Star...Owns career averages of 7.5 points and a franchise-record 4.8 assists per game... Owns Mercury records for assists in a season (158), assists per game in a single season (5.3), steals in a season (71) and steals per game in a single season (2.6).

BRIDGET PETTIS - 32

Selected by the Mercury in the 1997 Elite Draft (seventh overall), becoming the third player in franchise history... played in Phoenix from 1997-2001 and in 2006... made the first basket in franchise history, a three-pointer against Charlotte on June 22, 1997... played in 154 consecutive games, still a franchise record... owns career averages of 6.2 points, 2.0 rebounds and 1.4 assists... named a Mercury assistant coach on June 29, 2006.

CHERYL MILLER

First coach and general manager in team history... served in that position from 1997-2000... led the Mercury to three postseason appearances (1997, 1998, 2000), including a berth in the 1998 WNBA Finals... owns a 70-52 (.574) record as Mercury head coach, the most wins and second-highest winning percentage in team history.



1997 SEASON


When Phoenix became one of eight cities (Charlotte, Cleveland, Houston, Los Angeles, New York, Sacramento and Utah) awarded a women's professional basketball team, the organization was not aware of the overwhelming amount of support the team would receive. The city of Phoenix welcomed the women's team with open arms and showed their support by making Phoenix one of the top cities in attendance averaging 13,000 plus fans the first season. The spark was lit when one of the greatest pioneers of women's basketball, **Cheryl Miller**, was named Head Coach/General Manager of the Phoenix Mercury. With the allocation of **Jennifer Gillom** and **Michele Timms**, Miller led the Mercury to a winning record of 16-12, the Western Conference title and a playoff birth.

In the elite draft, two more key players were drafted by the Mercury, **Bridget Pettis** and **Nancy Lieberman-Cline** who added depth to the Mercury roster. The final roster included 10 active players and two developmental players. The Phoenix Mercury played their inaugural game on June 22, 1997 and defeated the Charlotte Sting 79-59 at America West Arena in front of a crowd of 16,102 fans. Gillom stepped it up and took control of the Mercury leading the team in scoring averaging 15.7 ppg for the season and ended the season being tied for fifth in the league in scoring and being named to the All-WNBA second team. Timms led the team in assists (5.1 apg); while, Foster led the team in rebounding (6.1 rpg). Pettis was second on the team in scoring (12.6 ppg) and ranked 12th in the league.

It didn't take long for Phoenix to make their mark in the WNBA. The first ever WNBA player trade was made on July 31, with the Mercury obtaining **Mikiko Hagiwara** from Sacramento for future considerations. Phoenix led the league in forcing their opponents to turn the ball over, with opponents averaging 21.4 turnovers per game. At the same time, the Mercury had the fewest turnovers in the league, averaging 17.0 turnovers per game. The Mercury also led the league in rebounding percentage with .508, as well as holding their opponents to a scoring low, an average of 65.2 points per game. Phoenix was tied with Los Angeles for the most steals in a single game (20) and was second behind Cleveland, for the most offensive rebounds in a single game (22).

There was one team that the Mercury fought against all season, the Los Angeles Sparks. In three meetings, the Mercury went into overtime twice and had a buzzer beater victory once. **Toni Foster** hit the only buzzer beater shot of the season on July 13 at Los Angeles in a 57-56 victory. In the final game of the season on August 24, the Mercury had a sellout crowd for an overtime victory of 73-68 against Los Angeles, which advanced Phoenix into the playoffs.

Phoenix made the playoffs and faced the New York Liberty in the semi-final game (single elimination game). Phoenix fell to New York, 59-41, in front of their home crowd of 16,751 at America West Arena. Gillom and reserve **Marlies Askamp** each posted 9 points and Gillom grabbed 7 rebounds.



1997 (16-12)

ROW ONE: Bridget Pettis, Nancy Lieberman-Cline, Tia Jackson, Umeki Webb, Tara Williams, Michele Timms.
ROW TWO: Trainer Carolyn Griffiths, Assistant Coach Steve Smith, Mikiko Hagiwara, Marlies Askamp,
Jennifer Gillom, Monique Ambers, Toni Foster, Head Coach Cheryl Miller.

HISTORY



1997 MERCURY FINAL STATISTICS

	_				LD GC			POINT			E THR			BOUN									
PLAYER			MIN	FG	FGA	PCT	FG	FGA		FT	FTA				TOT			DQ		TO	BLK	PTS	AVG
Gillom	28	28	874	163	376	.434	20	65	.308	94	121	.777	45	106	151	21	93	0	37	58	15	440	15.7
Pettis	28	28	842	107	321	.333	41	134	.306	97	108	.898	36	71	107	78	57	1	49	82	12	352	12.6
Timms	27	27	966	99	295	.336	49	142	.345	79	104	.760	23	76	99	137	95	0	71	80	3	326	12.1
Foster	28	28	736	94	201	.468	1	6	.167	57	81	.704	64	108	172	27	77	1	53	53	21	246	8.8
Askamp	28	1	517	70	178	.393	0	1	.000	71	93	.763	66	80	146	23	59	0	21	46	9	211	7.5
Webb	28	17	775	47	158	.297	1	15	.067	46	67	.687	42	75	117	68	92	2	68	55	8	141	5.0
Williams	12	0	84	16	39	.410	5	11	.455	0	0	-	1	7	8	3	9	0	3	4	0	37	3.1
Hagiwara (TOT)	26	7	360	25	86	.291	17	61	.279	9	16	.563	7	16	23	20	16	0	4	16	2	76	2.9
Hagiwara (PHO)	12	5	186	10	39	.256	8	28	.286	5	10	.500	5	9	14	10	10	0	2	7	0	33	2.8
Jackson	26	6	320	25	73	.342	3	8	.375	21	25	.840	24	31	55	26	31	0	23	37	8	74	2.8
Lieberman-Cline	25	0	279	25	77	.325	6	26	.231	8	10	.800	6	26	32	40	34	0	15	39	2	64	2.6
Ambers	19	0	85	4	9	.444	0	0	-	6	15	.400	10	10	20	4	13	0	0	7	2	14	0.7
Becenti	1	0	8	0	0	-	0	0	-	0	0	-	0	0	0	0	0	0	1	1	0	0	0.0
Tuter	3	0	3	0	2	.000	0	0	-	0	0	-	0	0	0	0	0	0	0	0	0	0	0.0
MERCURY	28		5675	660	1768	.373	134	436	.307	484	634	.763	322	599	921	437	570	4	343	475	80	1938	69.2
OPPONENTS	28		5675	670	1622	.413	89	313	.284	397	589	.674	275	649	924	408	598	11	243	599	114	1826	65.2
					AME H							E PER			-							IS	
PLAYER		IN I	REB /	AST	ST T	O BL	PTS		N R	EB	AST	STL	TO) B		PTS		FGA	FT	FT/	A RE	B AST	PTS
Gillom	4	IN 1	REB 1	AST 2	ST T	D BL	PTS 29	31.2	N R	EB	AST 0.8	STL 1.32	TO 2.1	B	54	15.7	13	FGA 27T	11	FT/	A REI	AST 5	36
Gillom Pettis	4	IN 1	13 9	AST 2 7	ST T (5 6 6	D BL 2	29 27	31.2 30.1	N R	EB 5.4 5.8	AST 0.8 2.8	STL 1.32 1.75	2.1 2.9	B 0.	54 43	15.7 12.6	13 10C	FGA 27T 19	11 110	FT/ 15	15 90	5 7T	36 27C
Gillom Pettis Timms	4	IN 1 2 2 2	13 9 7	AST 2 7 9	ST TO 6 6 8 8	D BL 2 2 2 2	29 27 24	31.2 30.1 35.8	N R 2 5 1 3 3 3	EB 5.4 5.8 5.7	0.8 2.8 5.1	1.32 1.75 2.63	2.1 2.9 3.0	B I 0. 9 0.	54 .43 .11	15.7 12.6 12.1	13 10C 9C	FGA 27T 19 18C	11 110 6T	FT/ 15 13(9	15 90 9	5 7T 10	36 27C 24C
Gillom Pettis Timms Foster	4 4 3	IN 1 2 2 2 2 7	13 9 7 12	2 7 9 3	ST TO 5 6 6 8 8 6 4 5	D BL 2 2 5 2 5 3	29 27 24 16	31.2 30.1 35.8 26.3	N R 2 5 1 3 3 3	EB 5.4 5.8 5.7 5.1	0.8 2.8 5.1 1.0	5TL 1.32 1.75 2.63 1.89	2.1 2.9 3.0 1.9) B 1 0. 9 0. 0 0	54 43 .11 75	15.7 12.6 12.1 8.8	13 10C 9C 7C	27T 19 18C 12C	11 11C 6T 7C	FT/ 15 130 9 80	A REI 15 2 90 9 120	5 7T 10 3T	36 27C 24C 16C
Gillom Pettis Timms Foster Askamp	4 4 3 3 3	IN 1 2 2 2 2 7	13 9 7 12 10	AST 2 7 9 3 4	ST T 5 6 6 8 8 6 4 5 2 5	D BL 5 2 8 2 5 2 5 3 5 2	29 27 24 16 16	31.2 30.1 35.8 26.3 18.5	N R	EB 5.4 5.8 5.7 5.1 5.2	0.8 2.8 5.1 1.0 0.8	1.32 1.75 2.63 1.89 0.75	2.1 2.9 3.0 1.9	B 0.00 0.00 0.00 0.00 0.00 0.00 0.00 0.	54 43 .11 75 32	15.7 12.6 12.1 8.8 7.5	13 10C 9C 7C 7	27T 19 18C 12C 12	11 110 6T 7C 11	FT/ 15 13(9 8C 14	A REI 15 90 9 120	5 7T 10 3T 4C	36 27C 24C 16C 23
Gillom Pettis Timms Foster Askamp Webb	4 4 3 3 3 3 3	IN 1 2 2 2 7 31 88	13 9 7 12 10 10	AST 2 7 9 3 4 7	5 6 8 6 4 5 5 6 4 5 6 6 6 6 6 6 6 6 6 6 6 6 6	BL 5 2 8 2 5 2 6 3 6 2 1	29 27 24 16 16 9	31.2 30.1 35.8 26.3 18.5 27.7	N R 5 5 3 3 3 6 5 5 7 4	i.8 i.7 i.1 i.2	0.8 2.8 5.1 1.0 0.8 2.4	1.32 1.75 2.63 1.89 0.75 2.43	2.1 2.9 3.0 1.9 1.6 2.0	B 0. 9 0. 0 0. 9 0. 0 0. 0 0. 0 0.	54 .43 .11 .75 .32 .29	15.7 12.6 12.1 8.8 7.5 5.0	13 10C 9C 7C 7	27T 19 18C 12C 12 11	11 110 6T 7C 11 6	15 130 9 80 14 6T	A REI 15 90 91 120 15	5 7T 10 3T 4C 8	36 27C 24C 16C 23 15
Gillom Pettis Timms Foster Askamp Webb Williams	4 4 4 3 3 3	IN 1 2 2 2 2 7 31 88 4	13 9 7 12 10 10 4	AST 2 7 9 3 4 7 1	5 6 8 6 4 5 6 4 5 6 4 1 1 1	D BL 5 2 8 2 5 2 5 3 5 2 1 0	29 27 24 16 16 9 9	31.2 30.1 35.8 26.3 18.5 27.7	N R 2 5 1 3 3 3 3 6 5 5 7 4	EB 5.4 6.8 6.7 6.1 6.2 4.2	0.8 2.8 5.1 1.0 0.8 2.4 0.3	5TL 1.32 1.75 2.63 1.89 0.75 2.43 0.25	2.1 2.9 3.0 1.9 1.6 2.0	B 0.00 0.00 0.00 0.00 0.00 0.00 0.00 0.	54 43 .11 75 32 29 00	15.7 12.6 12.1 8.8 7.5 5.0 3.1	13 10C 9C 7C 7 7 4C	27T 19 18C 12C 12 11 8C	11 11C 6T 7C 11 6	FT/ 15 130 9 80 14 6T 00	9 15 9 2 9 12 12 15 15 10 10 10 10 10 10 10 10 10 10 10 10 10	5 7T 10 3T 4C 8 1C	36 27C 24C 16C 23 15 9C
Gillom Pettis Timms Foster Askamp Webb Williams Hagiwara TOT)	4 4 4 3 3 3 1 2	IN 1 2 2 2 2 7 31 8 4 8	13 9 7 12 10 10 4 3	AST 2 7 9 3 4 7 1 2	5 6 8 6 8 6 4 5 5 6 6 8 6 8 6 6 8 6 8 6 8 6 8 6 8 6 8	D BL 5 2 8 2 6 3 6 2 1 0 6 1	29 27 24 16 16 9 9	31.2 30.1 35.8 26.3 18.5 27.7 7.0	N R 2 5 1 3 3 3 3 6 5 5 7 4 0 0	EB 5.4 5.7 5.1 5.2 1.2 1.7	0.8 2.8 5.1 1.0 0.8 2.4 0.3 0.8	1.32 1.75 2.63 1.89 0.75 2.43 0.25 0.15	2.1 2.9 3.0 1.9 1.6 2.0 0.3	B 0.00 0.00 0.00 0.00 0.00 0.00 0.00 0.	54 43 .11 .75 .32 .29 .00 .08	15.7 12.6 12.1 8.8 7.5 5.0 3.1 2.9	13 10C 9C 7C 7	27T 19 18C 12C 12 11	11 110 6T 7C 11 6	15 130 9 80 14 6T	9 15 9 2 9 12 12 15 15 10 10 10 10 10 10 10 10 10 10 10 10 10	5 7T 10 3T 4C 8 1C	36 27C 24C 16C 23 15
Gillom Pettis Timms Foster Askamp Webb Williams Hagiwara TOT) Hagiwara (PHO)	4 4 4 3 3 3 1 2 2	IN 1 2 2 2 37 31 8 4 8 8	13 9 7 12 10 10 4 3 3	AST 2 7 9 3 4 7 1 2 2	ST To 5 6 8 8 6 4 5 5 6 4 5 6 4 5 6 4 5 6 6 6 6 6 6 6	D BL 5 2 6 2 6 3 6 2 1 0 6 1 6 0	29 27 24 16 16 9 9	31.2 30.1 35.8 26.3 18.5 27.7 7.0 13.8 15.5	N R 2 5 1 3 3 3 3 6 5 5 7 4 0 0 0 1	EB 5.4 5.8 5.7 5.1 5.2 1.2 1.7 1.9	0.8 2.8 5.1 1.0 0.8 2.4 0.3 0.8 0.8	1.32 1.75 2.63 1.89 0.75 2.43 0.25 0.15 0.17	1.6 2.0 3.0 1.6 2.0 0.6 0.6	B	54 43 .11 75 32 29 00 08 00	15.7 12.6 12.1 8.8 7.5 5.0 3.1 2.9 2.8	13 10C 9C 7C 7 7 4C 4C	27T 19 18C 12C 12 11 8C 9C	11 11C 6T 7C 11 6 0C 2T	FT/ 15 130 9 80 14 6T 00 40	9 P. 15 P. 16 P. 1	5 7T 10 3T 4C 8 1C 2T	36 27C 24C 16C 23 15 9C
Gillom Pettis Timms Foster Askamp Webb Williams Hagiwara TOT) Hagiwara (PHO) Jackson	4 4 4 3 3 3 1 2 2	IN 1 2 2 2 2 7 31 8 4 8	REB / 13 9 7 12 10 10 4 3 3 6	AST 2 7 9 3 4 7 1 2 2 4	ST To 5 6 8 8 6 8 4 5 5 6 6 8 1 1 1 3 3 3 4 4 5 5 6 6 8 8 6 8 6 8 6 8 6 8 6 8 6 8 6 8	D BL 5 2 8 2 5 3 6 2 7 1 0 0 1 3	29 27 24 16 16 9 9	31.2 30.1 35.8 26.3 18.5 27.7 7.0 13.8 15.5	N R 2 5 1 3 3 3 3 6 5 5 7 4 0 0 0 1 1 3 1 3 1 3 1 3 1 3 1 4 1 0 1 0 1 0 1 0 1 0 1 0 1 0 1 0 1 0 1 0	EB 5.4 5.8 5.7 5.1 5.2 1.2 1.7 1.9 1.2	0.8 2.8 5.1 1.0 0.8 2.4 0.3 0.8	1.32 1.75 2.63 1.89 0.75 2.43 0.25 0.15	1.0 2.1 2.9 3.0 1.9 1.6 2.0 0.3 0.6 1.4	B	54 43 .11 75 32 29 00 08 00 31	15.7 12.6 12.1 8.8 7.5 5.0 3.1 2.9 2.8	13 10C 9C 7C 7 7 4C 4C 4C	27T 19 18C 12C 12 11 8C 9C	11 11C 6T 7C 11 6 0C 2T	FT/ 15 130 9 80 14 6T 00 40	9 15 120 15 100 4C 4C 3C 3C	5 7T 10 3T 4C 8 1C 2T 4C	36 27C 24C 16C 23 15 9C 9C
Gillom Pettis Timms Foster Askamp Webb Williams Hagiwara TOT) Hagiwara (PHO)	4 4 4 3 3 3 1 2 2	IN 1 2 2 2 37 31 8 4 8 8	13 9 7 12 10 10 4 3 3	AST 2 7 9 3 4 7 1 2 2	ST To 5 6 8 8 6 4 5 5 6 4 5 6 4 5 6 4 5 6 6 6 6 6 6 6	D BL 5 2 8 2 5 2 6 3 6 2 7 1 0 0 6 1 6 0 7 3	29 27 24 16 16 9 9	31.2 30.1 35.8 26.3 18.5 27.7 7.0 13.8 15.5	N R 2 5 1 3 3 3 3 6 5 5 7 4 0 0 0 1 1 3 1 3 1 3 1 3 1 3 1 4 1 0 1 0 1 0 1 0 1 0 1 0 1 0 1 0 1 0 1 0	EB 5.4 5.8 5.7 5.1 5.2 1.2 1.7 1.9	0.8 2.8 5.1 1.0 0.8 2.4 0.3 0.8 0.8	1.32 1.75 2.63 1.89 0.75 2.43 0.25 0.15 0.17	1.6 2.0 3.0 1.6 2.0 0.6 0.6	B	54 43 .11 75 32 29 00 08 00 31	15.7 12.6 12.1 8.8 7.5 5.0 3.1 2.9 2.8	13 10C 9C 7C 7 7 4C 4C 4C	27T 19 18C 12C 12 11 8C 9C 9C	11 11C 6T 7C 11 6 0C 2T	FT/ 15 130 9 80 14 6T 00 40	9 15 120 15 100 4C 4C 3C 3C	5 7T 10 3T 4C 8 1C 2T 4C	36 27C 24C 16C 23 15 9C 9C
Gillom Pettis Timms Foster Askamp Webb Williams Hagiwara TOT) Hagiwara (PHO) Jackson Lieberman-Cline Ambers	4 4 4 3 3 3 1 2 2 2 2 2	11 1 1 2 2 2 2 2 2 2 2 3 7 3 1 8 8 4 4 8 8 1 6 1 7 7 1 1 6 6	REB / 13 9 7 12 10 10 4 3 3 6	AST 2 7 9 3 4 7 1 2 2 4 5 1	ST To 5 6 8 8 6 8 4 5 5 6 6 8 1 1 1 3 3 3 4 4 5 5 6 6 8 8 6 8 6 8 6 8 6 8 6 8 6 8 6 8	D BL 5 2 8 2 6 3 6 2 7 1 0 0 6 1 6 0 7 3 7 1	29 27 24 16 16 9 9 7	31.2 30.1 35.8 26.3 18.5 27.7 7.0 13.8 15.5 12.3 11.2 4.5	N R 2 51 33 33 35 55 55 57 40 60 60 60 60 60 60 60 60 60 60 60 60 60	EB 5.4 5.7 5.1 5.2 1.2 1.7 1.9 1.2 1.1	0.8 2.8 5.1 1.0 0.8 2.4 0.3 0.8 0.8 1.0 1.6 0.2	1.32 1.75 2.63 1.89 0.75 2.43 0.25 0.15 0.17 0.88 0.60 0.00	10 2.1 2.9 3.0 1.9 1.6 2.0 0.3 0.6 1.4 1.6 0.4	B	54 43 .11 .75 .32 .29 .00 .08 .00 .31 .08	15.7 12.6 12.1 8.8 7.5 5.0 3.1 2.9 2.8 2.8 2.6 0.7	13 10C 9C 7C 7 4C 4C 4C 4C	FGA 27T 19 18C 12C 12 11 8C 9C 9C 8C 3C	FT 11 11C 6T 7C 11 6 0C 2T 3C 2C 2C	FT/ 15 130 9 80 14 6T 00 40 40 40	9 PER 15	5 7T 10 3T 4C 8 1C 2T 4C 5C 1C	36 27C 24C 16C 23 15 9C 9C 11C 9C 4C
Gillom Pettis Timms Foster Askamp Webb Williams Hagiwara TOT) Hagiwara (PHO) Jackson Lieberman-Cline	4 4 4 3 3 3 1 2 2 2 2 2	IN 1 2 2 2 37 31 88 4 4 88 86 17	REB / 13 9 7 12 10 10 4 3 6 5	AST 2 7 9 3 4 7 1 2 2 4 5	ST To 5 6 8 8 6 8 4 5 5 6 6 1 1 1 3 3 4 4 5 5 6 6 1 1 3 3 4 4 5 5 6 6 6 6 6 6 6 6 6 6 6 6 6 6 6 6	D BL 5 2 8 2 6 3 6 2 7 1 0 0 6 1 6 0 7 3 7 1 1	29 27 24 16 16 9 9 7 11 9	31.2 30.1 35.8 26.3 18.5 27.7 7.0 13.8 15.5 12.3	N R 2 51 33 33 35 55 55 57 40 60 60 60 60 60 60 60 60 60 60 60 60 60	EB 5.4 5.7 5.1 5.2 1.2 1.7 1.9 1.2 1.1	AST 0.8 2.8 5.1 1.0 0.8 2.4 0.3 0.8 0.8 1.0 1.6	1.32 1.75 2.63 1.89 0.75 2.43 0.25 0.15 0.17 0.88 0.60	10 2.1 2.9 3.0 1.9 1.6 2.0 0.3 0.6 0.6 1.4	B	54 43 .11 .75 .32 .29 .00 .08 .00 .31 .08	15.7 12.6 12.1 8.8 7.5 5.0 3.1 2.9 2.8 2.8	13 10C 9C 7C 7 7 4C 4C 4C 4C 1C 0C	27T 19 18C 12C 12 11 8C 9C 9C	FT 11 11C 6T 7C 11 6 0C 2T 3C 2C	FT/ 15 130 9 80 14 6T 00 40 40	9 PER 15	5 7T 10 3T 4C 8 1C 2T 4C 5C 1C	36 27C 24C 16C 23 15 9C 9C 11C 9C 4C 0C
Gillom Pettis Timms Foster Askamp Webb Williams Hagiwara TOT) Hagiwara (PHO) Jackson Lieberman-Cline Ambers	4 4 4 3 3 3 1 2 2 2 2 2	11N 122 122 123 124 125	REB / 13 9 7 12 10 10 4 3 3 6 5 4	AST 2 7 9 3 4 7 1 2 2 4 5 1	5 6 8 6 8 6 4 5 5 6 6 1 1 1 1 3 3 2 2 5 0 1 1	D BL 5 2 8 2 6 3 6 2 7 1 0 0 7 1 7 0 7 1 7 0 7 0 7 0 7 0 7 0 7 0 7 0 7 0 7 0 7 0	29 27 24 16 16 9 9 7 11 9	31.2 30.1 35.8 26.3 18.5 27.7 7.0 13.8 15.5 12.3 11.2 4.5	N R 2 51 33 33 35 55 57 40 60 60 60 60 60 60 60 60 60 60 60 60 60	EB 5.4 5.7 5.1 5.2 1.2 1.7 1.9 1.2 1.1	0.8 2.8 5.1 1.0 0.8 2.4 0.3 0.8 0.8 1.0 1.6 0.2	1.32 1.75 2.63 1.89 0.75 2.43 0.25 0.15 0.17 0.88 0.60 0.00	10 2.1 2.9 3.0 1.9 1.6 2.0 0.3 0.6 1.4 1.6 0.4	B	54 .43 .11 .75 .32 .29 .00 .08 .00 .31 .08 .11	15.7 12.6 12.1 8.8 7.5 5.0 3.1 2.9 2.8 2.8 2.6 0.7	13 10C 9C 7C 7 4C 4C 4C 4C	FGA 27T 19 18C 12C 12 11 8C 9C 9C 8C 3C	FT 11 11C 6T 7C 11 6 0C 2T 3C 2C 2C	FT/ 15 130 9 80 14 6T 00 40 40 40	9 120 120 15 100 4C	5 7T 10 3T 4C 8 1C 2T 4C 5C 1C	36 27C 24C 16C 23 15 9C 9C 11C 9C 4C
Gillom Pettis Timms Foster Askamp Webb Williams Hagiwara TOT) Hagiwara (PHO) Jackson Lieberman-Cline Ambers Becenti	4 4 4 4 3 3 3 3 3 1 1 2 2 2 2 2 2 1 1 1 5 1	11N 122 122 123 124 125	REB / 13 9 7 12 10 10 4 3 3 6 5 4 0	AST 2 7 9 3 4 7 1 2 2 4 5 1 0	ST To 5 6 8 8 6 8 4 5 2 5 6 1 1 1 3 3 4 2 5 6 1 1 1 1 3 3 4 2 5 6 1 1 1 1 1 1 1 1 1 1 1 1 1 1 1 1 1 1	D BL 2 2 3 2 5 3 5 2 1 0 0 6 1 1 0 0 0 0 0	29 27 24 16 16 9 9 7 11 9 4 0	31.2 30.1 35.8 26.3 18.5 27.7 7.0 13.8 15.5 12.3 11.2 4.5 8.0	N R 52 55 1 33 33 65 55 55 65 1 1 1 1 1 1 1 1 1 1 1 1 1 1	EB i.4 i.8 i.7 i.1 i.2 i.7 i.9 i.2 i.1 i.3 i.1 i.0 i.0	0.8 2.8 5.1 1.0 0.8 2.4 0.3 0.8 0.8 1.0 1.6 0.2 0.0	1.32 1.75 2.63 1.89 0.75 2.43 0.25 0.15 0.17 0.88 0.60 0.00 1.00	10 2.1 2.9 3.0 1.6 2.0 0.3 0.6 0.6 1.4 1.6	B	54 .43 .11 .75 .32 .29 .00 .08 .00 .31 .08 .11 .00 .00	15.7 12.6 12.1 8.8 7.5 5.0 3.1 2.9 2.8 2.8 2.6 0.7 0.0	13 10C 9C 7C 7 7 4C 4C 4C 4C 1C 0C	27T 19 18C 12C 12 11 8C 9C 9C 8C 0C	FT 11 11C 6T 7C 11 6 0C 2T 3C 2C 0C 0C	FT/ 15 130 9 80 14 6T 00 40 40 40 00 00	15 9C 9C 12C 15 10C 4C 4C 3C 5C 6C 4C 4C 0C 0C 0C 0C 0C	5 7T 10 3T 4C 8 1C 2T 4C 5C 1C 0C 0C	36 27C 24C 16C 23 15 9C 9C 11C 9C 4C 0C
Gillom Pettis Timms Foster Askamp Webb Williams Hagiwara TOT) Hagiwara (PHO) Jackson Lieberman-Cline Ambers Becenti Tuter	44 44 43 33 33 33 11 22 22 22 22 22 22 22 22 22 22 22 22	IN 1 2 2 2 2 2 2 2 2 2 2 2 2 2 2 2 2 2 2	REB / 13 9 7 12 10 10 4 3 3 6 5 4 0 0 47 45	AST 2 7 9 3 4 7 1 2 2 4 4 5 1 0 0 2 25 21	ST To 5 6 8 8 6 8 4 5 5 6 1 1 1 1 3 3 2 2 5 1 1 0 0 0 0 0	D BL 5 2 5 2 6 3 6 2 7 1 0 0 1 0 0 0 4 7	PTS 29 27 24 16 16 9 9 7 11 9 4 0 0	31.2 30.1 35.8 26.3 18.5 27.7 7.0 13.8 15.5 12.3 11.2 4.5 8.0	N R 2 55 1 33 3 35 5 55 7 4 7 0 8 0 10 0 7 35	EB 4 8 7 	0.8 2.8 5.1 1.0 0.8 2.4 0.3 0.8 0.8 1.0 1.6 0.2 0.0	1.32 1.75 2.63 1.89 0.75 2.43 0.25 0.15 0.17 0.88 0.60 0.00 1.00 0.00	10 2.1 2.9 3.0 1.6 2.0 0.3 0.6 0.6 1.4 1.6 0.4	B	54 43 .11 .75 .32 .29 .00 .08 .00 .31 .00 .00 .00 .00	15.7 12.6 12.1 8.8 7.5 5.0 3.1 2.9 2.8 2.6 0.7 0.0 0.0 69.2	13 10C 9C 7C 7 7 4C 4C 4C 4C 1C 0C 0C	27T 19 18C 12C 12 11 8C 9C 9C 9C 3C 0C 1C	FT 11 11C 6T 7C 11 6 0C 2T 3C 2C 0C 0C	FT/ 15 130 9 80 14 6T 00 40 40 40 00 00	9 15 15 100 15 1	5 7T 10 3T 4C 8 1C 2T 4C 5C 1C 0C 0C 27	36 27C 24C 16C 23 15 9C 9C 11C 9C 4C 0C 0C

1997 SEASON GAME-BY-GAME

Date	Opponent	Score	W/L	Record	Attend.	High Scorer	Opponent High Scorer
6/22	CHARLOTTE	76-59	W	1-0	16,102	Pettis - 17	Stinson - 18
6/24	@Houston	55-70	L	1-1	16,285	Foster - 13	Arcain - 23
6/28	@Cleveland	68-63	W	2-1	5,930	Gillom, Pettis - 14	Edwards - 14
6/29	@New York	57-65	L	2-2	17,780	Gillom - 23	Johnson - 20
7/3	@Utah	77-55	W	3-2	6,718	Gillom - 21	Palmer - 19
7/7	NEW YORK	69-50	W	4-2	13,731	Pettis - 25	Johnson - 11
7/9	HOUSTON	69-64	W	5-2	11,892	Gillom - 20	Cooper - 16
7/12	@Utah	51-52	L	5-3	7,076	Foster - 14	Palmer - 15
7/13	@Los Angeles	57-56	W	6-3	10,494	Timms - 17	Burgess - 12
7/16	SACRAMENTO	84-67	W	7-3	12,636	Gillom - 19	Gordon - 19
7/21	@Sacramento	70-57	W	8-3	5,913	Gillom - 19	Byears - 21
7/22	HOUSTON	69-77	L	8-4	12,581	Timms - 24	Cooper - 32
7/25	LOS ANGELES	83-86 (OT)	L	8-5	15,648	Gillom, Pettis - 17	Leslie - 17
7/28	CLEVELAND	64-76	L	8-6	11,012	Gillom - 19	Nemcova - 22
7/30	@Charlotte	67-68	L	8-7	9,166	Gillom - 16	Bullett - 20
7/31	@Cleveland	67-79	L	8-8	7,014	Askamp, Gillom - 12	Nemcova - 17
8/2	@New York	70-78	L	8-9	14,660	Timms - 20	Witherspoon - 20
8/4	SACRAMENTO	83-60	W	9-9	10,898	Pettis - 23	Bolton-Holifield - 22
8/6	UTAH	78-46	W	10-9	11,694	Timms - 18	Baranova - 16
8/7	@Houston	70-74	L	10-10	10,001	Timms - 24	Cooper - 34
8/9	@Charlotte	59-79	L	10-11	10,139	Pettis - 14	Stinson - 25
8/12	NEW YORK	77-67	W	11-11	16,371	Gillom - 23	Hampton - 14
8/14	CLEVELAND	61-55	W	12-11	11,818	Gillom - 19	Jones - 14
8/17	UTAH	71-63 (OT)	W	13-11	14,591	Gillom - 15	Palmer - 21
8/18	@Los Angeles	66-75	L	13-12	10,496	Gillom - 18	Leslie - 26
8/20	@Sacramento	69-54	W	14-12	10,484	Pettis - 18	Bolton-Holifield - 12
8/22	CHARLOTTE	78-63	W	15-12	15,114	Pettis - 27	Congreaves - 13
8/24	LOS ANGELES	73-68 (OT)	W	16-12	17,747	Gillom - 29	Dixon - 25



The second WNBA season got even hotter for the Phoenix Mercury. With the expansion of the league from 8 to 10 teams (Washington and Detroit) and a longer playoff series, Phoenix took their game all the way to the WNBA finals. Under the guidance of head coach **Cheryl Miller**, the team posted a 19-11 record and a second trip to the playoffs. The Mercury ended the regular season on a positive note posting a 7-2 record for the month of August, with a 4-0 record at home. **Jennifer Gillom** made two buzzer beater shots that not only led Phoenix into overtime victories, but also helped the Mercury advance to the playoffs. In June and July the Mercury posted a winning record of 12-9 with Gillom leading the way in scoring and rebounding. She was also named Player of the Week for the week of July 12th.


The 1998 Phoenix squad featured seven international players. The Mercury drafted the talented 6'8", 19 year old Russian, **Maria Stepanova**, in the first round (8th pick) of the 1998 draft. Three players were from Australia (**Michelle Griffiths, Kristi Harrower, Michele Timms**), one from Slovakia (**Andrea Kuklova**), Germany (**Marlies Askamp**) and Japan (**Mikiko Hagiwara**). Hagiwara, Kuklova and Stepanova all had traveling interpreters during the season.

Gillom became the second player in WNBA history (behind Cynthia Cooper) to surpass the 1,000 point mark in her career and ended the season with 1,064 points. She finished the season ranked second in the league in scoring, fifth in rebounding, sixth in three-point field goal percentage and tenth in steals. Gillom was named to the All-WNBA first team and led the team in scoring for the second straight season, averaging 20.8 ppg.

Phoenix faced the Cleveland Rockers in the first round of the WNBA playoffs. The Mercury finished the semi-final series with a 2-1 record. The Mercury defeated the Rockers in game one of the semi-finals in front of their home crowd (78-68). Phoenix had a heart breaking loss in game two in Cleveland by one point (67-66). In game three, **Bridget Pettis** led all scorers recording 27 points and 11 rebounds and helped secure the Mercury win (71-60). Gillom led the series against Cleveland averaging 19.7 ppg and 7.3 rpg. The Mercury advanced to the WNBA Finals where they faced the defending World Champion Houston Comets. The Mercury were victorious in game one at America West Arena (54-51). Michele Timms turned up the heat in game two of the Finals at Houston and led the team with 21 points (7-18 FG, 2-8 3-pt FG, 5-5 FT). The two teams went into overtime but the Comets came away with the win (74-69). The Comets won game three (80-71) and walked away with the WNBA Championship title. Gillom led the team in scoring and rebounding in the playoffs, posting an average of 17.0 ppg and 7.8 rpg.

The Mercury had arguably the best bench around the league. Phoenix was 11-2 when their bench scored 20+ points in a game. The bench posted an all-time high 47 points in an 88-59 victory vs. Washington on 8/4. Marlies Askamp led the bench during the season in scoring and rebounding, averaging 5.3 ppg and 3.3 rpg.

The Mercury fans filled the stands and kept Phoenix ranked in the top three in the league for attendance, averaging 13,765.



1998 (19-11)

ROW ONE: Kristi Harrower, Mikiko Hagiwara, Bridget Pettis, Jennifer Gillom, Michele Timms, Michelle Griffiths, Brandy Reed, Andrea Kuklova.

ROW TWO: Trainer Carolyn Griffiths, Assistant Coach Kathy Anderson, Assistant Coach Ernie Carr, Umeki Webb, Marlies Askamp,

Maria Stepanova, Toni Foster, Head Coach Cheryl Miller, Assistant Coach Carrie Graf.



1998 MERCURY FINAL STATISTICS

			FIE	LD GO	ALS	3-P	OINT	FG	FRE	E THR	ows	REE	BOUN	IDS								
PLAYER		S MIN		FGA	PCT	FG			FT	FTA		OFF	DEF	TOT			DQ		TO	BLK	PTS	AVG
Gillom	30 3		228	492	.463	31	82	.378	137	195	.703	62	157	219	42	94	1	50	89	10	624	20.8
Pettis	30 2		113	300	.377	35	123	.285	77	89	.865	34	69	103	62	75	0	29	62	9	338	11.3
Griffiths	30 2		93	184	.505	11	23	.478	78	98	.796	45	88	133	41	48	0	44	52	5	275	9.2
Timms	30 3			223	.318	31	104	.298	34	49	.694	18	56	74	158	76	0	38	69	4	207	6.9
Webb	30 3			161	.366	4	14	.286	39	59	.661	47	69	116	92	105	2	47	41	21	161	5.4
Askamp	26 (49	104	.471	0	0	-	41	62	.661	36	49	85	12	45	0	12	22	7	139	5.3
Reed	24 (95	.526	2	8	.250	22	31	.710	36	42	78	20	30	0	18	33	7	124	5.2
Foster	16		28	60	.467	0	0	-	23	30	.767	10	20	30	19	20	0	14	15	5	79	4.9
Kuklova	29			95	.400	1	7	.143	20	36	.556	19	18	37	31	40	0	18	40	4	97	3.3
Stepanova	20 (26	61	.426	0	0	-	14	22	.636	17	21	38	7	29	0	3	9	11	66	3.3
Jordan	6 (5	8	.625	0	0	-	5	7	.714	1	4	5	4	4	0	0	1	0	15	2.5
Harrower	30 (19	52	.365	11	32	.344	21	28	.750	2	19	21	52	25	0	15	31	3	70	2.3
Hagiwara	10 (8	21	.381	4	12	.333	2	3	.667	0	2	2	3	4	0	0	5	0	22	2.2
Johnson (TOT)	6 (0	6	.000	0	0	-	2	4	.500	3	7	10	0	5	0	2	3	0	2	0.3
MERCURY	30	607		1856	.424	130	405	.321	513	709	.724	327	614	941	543	595	3	288	483	86	2217	73.9
OPPONENTS	30	607	758	1747	.434	77	244	.316	432	601	.719	298	643	941	406	664	9	242	581	96	2025	67.5
				AME H							E PER			-				- CAF			ıs	
PLAYER		- SING		AME H			MIN			ERAG AST	E PER STL	GAN TO) B		PTS		 FGA				IS B AST	PTS
Gillom	MII 44	13		ST T	D BL	PTS 36	32.1	N R	EB 7.3	AST 1.4	STL 1.67	TO 3.0) B	33	20.8	13C	FGA 27T		FT /	A REI	AST 4C	36C
Gillom Pettis	MII 44 38	13 8	AST	ST T 5 7 4 6	D BL	PTS 36 23	32.1 28.3	N R	EB 7.3 6.4	1.4 2.1	STL 1.67 0.97	3.0 2.1) B	33 2 30	20.8 11.3	13C 10	FGA 27T 19C	11C	FT/ 150	A REI	AST 4C 7	36C 27
Gillom Pettis Griffiths	MII 44 38 38	13 8 9	AST 4 6 4	ST T 5 7 4 6 9 5	0 BL 2 1 1 2 2	36 23 18	32.1 28.3 26.0	N R	EB 7.3 6.4 1.4	1.4 2.1 1.4	5TL 1.67 0.97 1.47	3.0 2.1 1.7) B 0 0.	33 2 30 .17	20.8 11.3 9.2	13C 10 7C	27T 19C 13C	11 11 8C	150 13 90	A REI 131 9 9 90	4C 7 4C	36C 27 18C
Gillom Pettis Griffiths Timms	MII 44 38 38 41	13 8 9 7	AST 4 6 4 9	5 7 4 6 9 5 4 6	D BL 2 5 1 5 2 5 2	36 23 18 15	32.1 28.3 26.0 31.1	N R 1 7 3 3 0 4	7.3 6.4 1.4 1.5	1.4 2.1 1.4 5.3	1.67 0.97 1.47 1.27	3.0 2.1 1.7 2.3) B 0 0. 0 0. 7 0	33 30 .17 .13	20.8 11.3 9.2 6.9	13C 10 7C 9	27T 19C 13C 18	11 11 8C 6	150 13 90 90	A REI 3 13 1 9 2 9C 3 7T	AST 4C 7 4C 9T	36C 27 18C 24
Gillom Pettis Griffiths Timms Webb	44 38 38 41 45	13 8 9 7 7	4 6 4 9 8	5 7 4 6 9 5 4 6 4 4 4	D BL 2 2 1 2 2 2 3 3	36 23 18 15 15	32.1 28.3 26.0 31.1 28.2	N R 3 3 3 4 2 3	EB 7.3 6.4 1.4 1.5 6.9	1.4 2.1 1.4 5.3 3.1	1.67 0.97 1.47 1.27 1.57	3.0 2.1 1.7 2.3 1.4) B 0 0. 1 0. 7 0 3 0 4 0.	33 2 30 .17 .13 70	20.8 11.3 9.2 6.9 5.4	13C 10 7C 9 7C	27T 19C 13C 18 11C	11 0 11 8C 6 6	FT/ 150 13 90 90 61	A REI 3131 9 2 9C 2 7T 10	B AST 4C 7 4C 9T 8C	36C 27 18C 24 15C
Gillom Pettis Griffiths Timms Webb Askamp	44 38 38 41 45 24	13 8 9 7 7 11	4 6 4 9 8 2	5 7 4 6 9 5 4 6 4 4 2 4	D BL 2 2 1 2 2 2 3 3	36 23 18 15 15 13	32.1 28.3 26.0 31.1 28.2 12.3	N R 1 7 3 3 0 4 1 2 2 3 3 3	7.3 i.4 i.4 i.5 i.9	1.4 2.1 1.4 5.3 3.1 0.5	1.67 0.97 1.47 1.27 1.57 0.46	3.0 2.1 1.7 2.3 1.4 0.8	B 0. 0. 7 0 0. 8 0. 8 0. 8 0. 8	33 30 .17 .13 70 27	20.8 11.3 9.2 6.9 5.4 5.3	13C 10 7C 9 7C 6C	27T 19C 13C 18 11C	110 11 8C 6 6C 8	150 13 90 90 61	A REI 9 9 9C 7T 10	B AST 4C 7 4C 9T 8C 4	36C 27 18C 24 15C 16
Gillom Pettis Griffiths Timms Webb Askamp Reed	44 38 38 41 45 24	13 8 9 7 7 11 8	4 6 4 9 8 2 4	5 7 4 6 9 5 4 6 4 4 4 4 4 4 4 4 4 4 4 4 4 4 4 4 4	O BL 7 2 5 1 5 2 5 2 1 3 1 1	9TS 36 23 18 15 15 13	32.1 28.3 26.0 31.1 28.2 12.3	N R 3 3 3 3 5 3 3 3 3 3 3 3 3 3	7.3 i.4 i.4 i.5 i.9 i.3	1.4 2.1 1.4 5.3 3.1 0.5 0.8	1.67 0.97 1.47 1.27 1.57 0.46 0.75	3.0 2.1 1.7 2.3 1.4 0.8	B) B 0.00000000000000000000000000000000000	33 2 30 .17 .13 .70 .27 .29	20.8 11.3 9.2 6.9 5.4 5.3 5.2	13C 10 7C 9 7C 6C 6C	27T 19C 13C 18 11C 11 9C	11 11 8C 6 6C 8 5C	150 13 90 90 61 110	A REI 9 9 9C 7T 10 11C 8C	B AST 4C 7 4C 9T 8C 4 4C	36C 27 18C 24 15C 16 13C
Gillom Pettis Griffiths Timms Webb Askamp Reed Foster	MII 44 38 38 41 45 24 24	13 8 9 7 7 11 8 5	4 6 4 9 8 2 4 3	5 T T 5 7 4 6 9 5 4 6 4 4 4 4 4 2 4 3 4 2 2 4 3 2 2 2 2 2 2 2	D BL 2 1 1 2 3 4 1 1 1 2 2	9TS 36 23 18 15 15 13 14	32.1 28.3 26.0 31.1 28.2 12.3 10.6 13.6	N R 1 7 3 3 3 3 3 4 0 4 1 22 3 3 3 3 3 5 1	EB	1.4 2.1 1.4 5.3 3.1 0.5 0.8 1.2	1.67 0.97 1.47 1.27 1.57 0.46 0.75 0.88	3.0 2.1 1.7 2.3 1.4 0.8 1.4	B) B 0.0 0.1 0.1 0.7 0 0.3 0.4 0.1 0.1 0.1 0.1 0.1 0.1 0.1 0.1 0.1 0.1	33 2 30 17 13 70 27 29 31	20.8 11.3 9.2 6.9 5.4 5.3 5.2 4.9	13C 10 7C 9 7C 6C 6C 7	27T 19C 13C 18 11C 11 9C 12	110 110 8C 6 6C 8 5C 7	90 61 110 90 61 110 70	A REI 9 9 9 0 7 7 10 10 11 0 12 12	8 AST 4C 7 4C 9T 8C 4 4C 3T	36C 27 18C 24 15C 16 13C 16
Gillom Pettis Griffiths Timms Webb Askamp Reed	MIII 44 38 38 41 45 24 27 24	13 8 9 7 7 11 8 5	AST 4 6 4 9 8 2 4 3 3	5 7 4 6 9 5 4 6 4 4 4 4 4 4 4 4 4 4 4 4 4 4 4 4 4	D BL 2 3 4 1 1 1 2 2 2 2 2 2 4 3 4 1 4 1 2 2 2 2 2	9TS 36 23 18 15 15 13 14 10	32.1 28.3 26.0 31.1 28.2 12.3 10.6 13.6	N R 1 7 3 3 3 4 2 2 3 3 3 3 3 5 1 7 1	EB 7.3 6.4 1.4 1.5 6.9 6.3 1.9	1.4 2.1 1.4 5.3 3.1 0.5 0.8 1.2 1.1	1.67 0.97 1.47 1.27 1.57 0.46 0.75 0.88 0.62	3.0 2.1 1.7 2.3 1.4 0.8 1.4 0.9	B) B 0.0 0.1 0.7 0 35 0.0 1 0.3 0.3 0.4 0.3 0.4 0.9 0.4 0.9 0.4 0.9 0.4 0.9 0.9 0.9 0.9 0.9 0.9 0.9 0.9 0.9 0.9	33 2 30 17 13 70 27 29 31 14	20.8 11.3 9.2 6.9 5.4 5.3 5.2 4.9	13C 10 7C 9 7C 6C 6C 7 4C	27T 19C 13C 18 11C 11 9C 12 7C	11 0 11 8C 6 6C 8 5C 7 4C	90 61 110 8 100	9 131 9 9C 9C 7T 10 11 10 11 8C 12 5C	3 AST 4C 7 4C 9T 8C 4 4C 3T 3C	36C 27 18C 24 15C 16 13C 16 10C
Gillom Pettis Griffiths Timms Webb Askamp Reed Foster Kuklova Stepanova	MII 44 38 38 41 45 24 24	13 8 9 7 7 11 8 5 5	AST 4 6 4 9 8 2 4 3 3	5	D BL 2 5 1 5 2 5 2 1 1 1 1 2 2 5 2 2 2 2 2 2	9TS 36 23 18 15 13 13 14 10 15	32.1 28.3 26.0 31.1 28.2 12.3 10.6 13.6 11.7 6.5	N R 1 7 33 3 30 4 1 22 33 33 3 55 1 1 1	EB 7.3 7.4 7.5 7.5 7.5 7.6 7.7 7.7 7.7 7.7 7.7 7.7 7.7 7.7 7.7	AST 1.4 2.1 1.4 5.3 3.1 0.5 0.8 1.2 1.1 0.3	1.67 0.97 1.47 1.27 1.57 0.46 0.75 0.88 0.62 0.15	70 3.0 2.1 1.7 2.3 1.4 0.8 1.4 0.9	B) B 0 0.0.1 7 0 0.3 8 0.4 9 0.4 1 0.9 0 0.4 0 0.5 0 0.5	33 3 30 17 13 70 27 29 31 14 55	20.8 11.3 9.2 6.9 5.4 5.3 5.2 4.9 3.3	13C 10 7C 9 7C 6C 6C 7 4C 7C	27T 19C 13C 18 11C 11 9C 12	110 110 8C 6 6C 8 5C 7	90 61 110 90 61 110 70	9 PC 9C 131 9 9C 110 110 110 110 110 110 110 110 110 11	8 AST 4C 7 4C 9T 8C 4 4C 3T 3C 1C	36C 27 18C 24 15C 16 13C 16 10C 15C
Gillom Pettis Griffiths Timms Webb Askamp Reed Foster Kuklova Stepanova Jordan	MIII 44 38 38 41 45 24 27 24 20 17	13 8 9 7 7 11 8 5 5 8 2	AST 4 6 4 9 8 2 4 3 1 2	51 To 5 7 4 6 6 9 5 4 6 4 4 4 4 4 2 2 4 2 2 2 2 2 2 2 2 0 1 1	D BL 2 3 1 3 2 4 1 1 1 2 2 2 2 0	9 PTS 36 23 18 15 15 13 14 10 15 9	32.1 28.3 26.0 31.1 28.2 12.3 10.6 13.6 11.7 6.5 5.0	N R 1 7 3 3 3 3 4 4 2 2 3 3 3 3 3 5 3 7 1 1 0	EB	AST 1.4 2.1 1.4 5.3 3.1 0.5 0.8 1.2 1.1 0.3 0.7	1.67 0.97 1.47 1.27 1.57 0.46 0.75 0.88 0.62 0.15 0.00	10 3.0 2.1 1.7 2.3 1.4 0.8 1.4 0.9 1.4 0.5	B) B 0 0.07 0 0.07 0 0.08 0 0.08 0 0.09 0 0.09 0 0.00 0 0.00 0	33 3 30 17 13 70 27 29 31 14 55 00	20.8 11.3 9.2 6.9 5.4 5.3 5.2 4.9 3.3 3.3 2.5	13C 10 7C 9 7C 6C 6C 7 4C 7C 3T	27T 19C 13C 18 11C 11 9C 12 7C 13C 7	11 8C 6 6C 8 5C 7 4C 2C 4	FT/ 150 13 90 90 61 110 70 8 100 40 8	9 PC 9C 7T 10 11 10 10	B AST 4C 7 4C 9T 8C 4 4C 3T 3C 1C 3	36C 27 18C 24 15C 16 13C 16 10C 15C 9C
Gillom Pettis Griffiths Timms Webb Askamp Reed Foster Kuklova Stepanova Jordan Harrower	MIII 44 38 38 41 45 24 27 24 20 17 20	13 8 9 7 7 11 8 5 5 8 2 4	AST 4 6 4 9 8 2 4 3 3 1 2 7	51 To 5 7 4 6 6 9 5 4 6 4 4 4 4 4 4 4 4 4 4 4 4 4 4 4 4 4	D BL 2 5 1 5 2 5 1 1 7 2 7 7 7 7 7 7 7 7 7 7 7 7 7 7 7 7	9 PTS 36 23 18 15 15 13 13 14 10 15 9 7	32.1 28.3 26.0 31.1 28.2 12.3 10.6 13.6 11.7 6.5 5.0	N R 1 7 33 33 34 40 4 1 22 33 33 33 35 5 3 17 1 1 1 1 1 1 1 1 1 1 1 1 1 1 1 1 1	EB	1.4 2.1 1.4 5.3 3.1 0.5 0.8 1.2 1.1 0.3 0.7 1.7	1.67 0.97 1.47 1.27 1.57 0.46 0.75 0.88 0.62 0.15 0.00 0.50	10 3.0 2.1 1.7 2.3 1.4 0.8 1.4 0.9 1.4 0.5 0.2	B) B 0.0 0.1 0.7 0 0.3 0 14 0.3 0 14 0.0 0 14 0.0 0 15 0.0 0 0 0 0 0 0 0 0	33 2 30 17 13 70 27 29 31 14 55 00 10	20.8 11.3 9.2 6.9 5.4 5.3 5.2 4.9 3.3 3.3 2.5 2.3	13C 10 7C 9 7C 6C 6C 7 4C 7C 3T 3C	27T 19C 13C 18 11C 11 9C 12 7C 13C 7 5C	11 8C 6 6C 8 5C 7 4C 2C 4 4C	FT/ 150 13 90 61 110 70 8 100 40 8	A REI 9 9 9 7 10 11 10 11 10 12 12 12 12 12 14 16 17 10 10 10 10 10 10 10 10 10 10	3 AST 4 C 7 4 C 9 T 8 C 4 4 C 3 T 3 C 1 C 3 7 C	36C 27 18C 24 15C 16 13C 16 10C 15C 9C 7C
Gillom Pettis Griffiths Timms Webb Askamp Reed Foster Kuklova Stepanova Jordan Harrower Hagiwara	MIII 44 38 38 41 45 24 27 24 20 17 20 15	13 8 9 7 7 11 8 5 5 8 2 4 2	AST 4 6 4 9 8 2 4 3 3 1 2 7 2	51 To 5 7 4 6 6 9 5 4 6 6 4 2 2 2 2 2 2 2 2 2 0 1 2 2 0 2 2 0 1 2 2 0 2 2 0 1 2 0 1 2 0	D BL 2 5 1 5 2 5 1 1 1 1 2 2 6 2 1 1 1 1 2 0 1 1 0 1 1 1 1 1 1 1 1 1 1	PTS 36 23 18 15 15 13 14 10 15 9 7 8	32.1 28.3 26.0 31.1 28.2 12.3 10.6 13.6 11.7 6.5 5.0 11.8	N R 1 7 33 33 40 42 22 33 35 55 11 1 00 1 00 1 00 1 00 1 00 1 00 1	EB	1.4 2.1 1.4 5.3 3.1 0.5 0.8 1.2 1.1 0.3 0.7 1.7	1.67 0.97 1.47 1.27 1.57 0.46 0.75 0.88 0.62 0.15 0.00 0.50	10 3.0 2.1 1.7 2.3 1.4 0.8 1.4 0.9 1.4 0.5 0.2 1.0	B) B 0.0 0.1 0.7 0 7 0 0 0.3 0 1 0.3 0 1 0.0 0 1 0 0.0 0 1 0 0.0 0 0 0 0 0 0 0 0 0 0 0 0 0 0 0 0 0	33 3 30 17 13 70 27 29 31 14 55 00 10 00	20.8 11.3 9.2 6.9 5.4 5.3 5.2 4.9 3.3 3.3 2.5 2.3 2.2	13C 10 7C 9 7C 6C 6C 7 4C 7C 3T 3C 4	27T 19C 18 11C 11 9C 12 7C 13C 7 5C 9	FT 11C 11 8C 6 6C 8 5C 7 4C 2C 4 4C 2T	FT/ 150 13 90 90 61 110 70 8 100 40 8 40 40	A REI 131 9 19 10 11 10 11 10 11 10 10 10 10	B AST 4C 7 4C 9T 8C 4 4C 3T 3C 1C 3 7C 2T	36C 27 18C 24 15C 16 13C 16 10C 15C 9C 7C 9
Gillom Pettis Griffiths Timms Webb Askamp Reed Foster Kuklova Stepanova Jordan Harrower Hagiwara Johnson (TOT)	MIII 44 38 38 41 45 24 27 24 20 17 20 15	13 8 9 7 7 11 8 5 5 8 2 4 2 4	AST 4 6 4 9 8 2 4 3 3 1 2 7 2 0	51 To 5 7 4 6 6 9 5 4 6 6 4 4 4 4 2 2 2 2 2 2 2 2 2 2 2 2 0 1 1 3 3 1 4	D BL 2 5 1 5 2 5 1 1 7 2 7 7 7 7 8 8 8 8 8 8 8 8 8 8 8 8 8 8	PTS 36 23 18 15 15 13 14 10 15 9 7 8 1	32.1 28.3 26.0 31.1 28.2 12.3 10.6 11.7 6.5 5.0 11.8 5.9 5.3	N R 1 7 7 1 22 33 33 35 11 1 1 1 1 1 1 1 1 1 1 1 1 1 1	EB 7.3 6.4 1.4 1.5 6.9 1.3 1.9 1.3 1.9 1.8 1.7	AST 1.4 2.1 1.4 5.3 3.1 0.5 0.8 1.2 1.1 0.3 0.7 1.7 0.3 0.0	1.67 0.97 1.47 1.27 1.57 0.46 0.75 0.88 0.62 0.15 0.00 0.50 0.00 0.33	10 3.0 2.1 1.7 2.3 1.4 0.8 1.4 0.9 1.4 0.5 0.2 1.0 0.5	B) B 0.0 0.1 0.7 0 7 0.5 0.4 0.3 8 0.4 0.6 9 0.6 1 0.6 1 0.6 0.6 0.6 0.6 0.6 0.6 0.6 0.6 0.6 0.6	33 3 30 17 13 70 27 29 31 14 55 00 10 00 00	20.8 11.3 9.2 6.9 5.4 5.3 5.2 4.9 3.3 3.3 2.5 2.3 2.2 0.3	13C 10 7C 9 7C 6C 6C 7 4C 7C 3T 3C 4 0C	27T 19C 13C 18 11C 11 9C 12 7C 13C 7 5C 9 3C	FT 11C 11 8C 6 6C 8 5C 7 4C 2C 4 4C 2T 1C	FT): 150 133 90 67 110 70 8 100 40 40 40 40	PA REI 137 9 9C 7T 10 11(C 11(C 11(C 12(C 12(C 12(C 12(C 12(C	8C 4 4C 3T 3C 1C 3 7 7C 2T 0C	36C 27 18C 24 15C 16 13C 16 10C 15C 9C 7C 9
Gillom Pettis Griffiths Timms Webb Askamp Reed Foster Kuklova Stepanova Jordan Harrower Hagiwara	MIII 44 38 38 41 45 24 27 24 20 17 20 15	13 8 9 7 7 11 8 5 5 8 2 4 2 4 4 2 4	AST 4 6 4 9 8 2 4 3 3 1 2 7 2	51 To 5 7 4 6 6 9 5 4 6 6 4 2 2 2 2 2 2 2 2 2 0 1 2 2 0 2 2 0 1 2 2 0 2 2 0 1 2 0 1 2 0	D BL 2 5 1 6 2 6 1 7 1 1 1 2 2 1 1 1 2 2 1 1 1 1 2 1 2 7	PTS 36 23 18 15 15 13 14 10 15 9 7 8	32.1 28.3 26.0 31.1 28.2 12.3 10.6 13.6 11.7 6.5 5.0 11.8	N R 1 7 7 1 1 22 33 33 35 31 7 11 1 1 1 1 1 1 1 1 1 1 1 1 1 1 1 1	EB	1.4 2.1 1.4 5.3 3.1 0.5 0.8 1.2 1.1 0.3 0.7 1.7	1.67 0.97 1.47 1.27 1.57 0.46 0.75 0.88 0.62 0.15 0.00 0.50	10 3.0 2.1 1.7 2.3 1.4 0.8 1.4 0.9 1.4 0.5 0.2 1.0	B) B 0.0 0.1 0.0 0.7 0 0.3 0.4 0.3 0.4 0.0 0.0 0.0 0.0 0.0 0.0 0.0 0.0 0.0	33 3 30 17 13 70 27 29 31 14 55 00 10 00 00 87	20.8 11.3 9.2 6.9 5.4 5.3 5.2 4.9 3.3 3.3 2.5 2.5 2.3 2.2 0.3	13C 10 7C 9 7C 6C 6C 7 4C 7C 3T 3C 4	27T 19C 18 11C 11 9C 12 7C 13C 7 5C 9	FT 11C 11 8C 6 6C 8 5C 7 4C 2C 4 4C 2T	FT/ 150 150 133 900 900 611 110 700 8 1000 400 400 400 400 400 400 400 400 40	A REI 9 9C 9C 7T 10 10 11C 11C 12C 8C 8C 8C 9 4C 4C 47	8C 4 4C 3T 3C 1C 3 7C 2T 0C 27C	36C 27 18C 24 15C 16 13C 16 10C 15C 9C 7C 9

	0 0 2 2 1 3 0 1 1		•				
Date	Opponent	Score	W/L	Record	Attend.	High Scorer	Opponent High Scorer
6/11	@Sacramento	73-70	W	1-0	7,816	Gillom - 20	Bolton-Holifield - 15
6/14	LOS ANGELES	70-60	W	2-0	13,057	Gillom - 20	Leslie - 18
6/15	WASHINGTON	69-54	W	3-0	12,522	Gillom - 19	McCray - 20
6/21	CHARLOTTE	71-72	L	3-1	13,503	Pettis - 20	Reid - 21
6/24	HOUSTON	69-66	W	4-1	12,622	Pettis - 20	Cooper - 27
6/26	UTAH	96-63	W	5-1	13,676	Gillom - 19	Baranova - 12
6/28	@Washington	86-69	W	6-1	15,191	Pettis - 23	Page - 18
6/29	@New York	68-71	L	6-2	12,683	Griffiths - 15	Johnson, Witherspoon - 23
7/2	@Cleveland	76-61	W	7-2	7,990	Gillom - 29	Fijalkowski - 16
7/4	@Charlotte	66-68	L	7-3	8,210	Pettis - 7	Stinson - 19
7/8	@Detroit	78-76	W	8-3	9,276	Gillom - 24	Porter - 18
7/10	CLEVELAND	76-60	W	9-3	13,407	Gillom - 28	Braxton - 13
7/13	LOS ANGELES	72-62	W	10-3	13,071	Gillom - 27	Leslie - 13
7/15	DETROIT	73-60	W	11-3	13,002	Gillom - 17	Hlede - 16
7/18	NEW YORK	63-69	L	11-4	14,655	Griffiths - 14	Witherspoon - 24
7/20	SACRAMENTO	88-67	W	12-4	13,257	Pettis - 18	Byears - 28
7/21	HOUSTON	62-65	L	12-5	14,705	Gillom - 24	Cooper - 23
7/23	@Los Angeles	68-70	L	12-6	7,751	Gillom - 27	Dixon - 23
7/27	@Utah	80-90	L	12-7	8,624	Gillom - 31	Johnson - 15
7/28	@Houston	62-72	L	12-8	16,285	Gillom - 23	Cooper - 27
7/31	@Los Angeles	56-71	L	12-9	9,563	Gillom - 23	Mabika, Leslie - 15
8/4	WASHINGTON	88-59	W	13-9	13,589	Gillom - 21	Burge - 19
8/6	@Houston	64-75	L	13-10	16,285	Gillom - 19	Cooper - 21
8/8	UTAH	68-62	W	14-10	16,823	Pettis - 21	Dydek - 19
8/10	@Cleveland	82-80 (2 OT)	W	15-10	13,011	Gillom - 36	Nemcova - 19
8/11	@New York	78-79 (OT)	L	15-11	15,524	Gillom - 21	Witherspoon - 17
8/14	DETROIT	84-59	W	16-11	14,398	Gillom, Pettis - 23	Brondello - 20
8/16	@Sacramento	85-69	W	17-11	6,788	Gillom - 25	A. Barnes - 24
8/17	@Utah	75-64	W	18-11	13,762	Gillom - 20	Palmer - 16
8/19	SACRAMENTO	71-62	W	19-11	14,189	Gillom - 18	Byears - 18



Whitney Houston sang the national anthem as all the stars came out in New York for the Inaugural WNBA All-Star game at Madison Square Garden. **Jennifer Gillom** and **Michele Timms** were selected to play in the inaugural WNBA All-Star game on the Western Conference team on July 14 in New York. With Van Chancellor coaching the Western Conference team, the West defeated the Eastern Conference team, which was coached by Linda Hill-MacDonald, 79-61.


With an overall record of 15-17 and **Cheryl Miller** re-signing a multi-year contract, the Mercury heated things up in the second half of the season. If the season had been decided on second half performance alone, Phoenix would have fared much better than their fourth place Western Conference finish. Based on the last 18 games of the season, the Mercury would have ended the season with an 11-7 record placing themselves in second place in the Western Conference. In the last 18 games the Mercury averaged 68.1 ppg, 39.6 rpg, 16.4 apg and 7.7 spg while in the first half of the season they averaged 67.6 ppg, 32.2 rpg, 15.3 apg and 6.5 spg and a record of 4-10. Phoenix also ended the season holding three WNBA single game records. They had the most field goal attempts (79), the most three-point field goal attempts (29) and the fewest free throw attempts (4). The Mercury won 11 consecutive home games, from 7/17 through 8/17, which set a new franchise record and ranked Phoenix second in the WNBA record books (behind the Houston Comets) for the most consecutive home games won.

Gillom became one of two players in the league to record 1,500 career points (behind Cynthia Cooper) and led the team in scoring for the third straight season (15.2 ppg). Gillom also scored in double figures 82 out of 90 regular season games in the last three seasons. She also recorded her 550th career rebound vs. Utah on 8/20. Gillom became the only Mercury player to have started and played in every game (90 games) in the last three years. Timms was a close second, having not played in three games and not starting in one game.

Maria Stepanova stepped it up off the bench and recorded career-high numbers. Her 62 total blocks landed her ranked second in league for blocks per game (1.94 bpg). She had a streak of at least one blocked shot (41 total blocks) in 18 straight games from 7/17 through 8/20. Her career-high six blocks on 6/26 at Detroit was a Mercury franchise record for the most blocks in a single game. Stepanova recorded four consecutive double-doubles and ended the season with six double-doubles.

With the Mercury bench having so much depth, they outscored their opponents bench 19 out of 32 times and 12 out of 16 times at home. Maria Stepanova led the bench in scoring (7.8 ppg) and rebounding (5.1 rpg).

Once the American Basketball League (ABL) closed its doors, many of those talented players joined the WNBA and heated up the competition. With the competition fierce, America West Arena had no problem packing the house and maintaining Phoenix's top three ranking in the league for attendance.



1999 (15-17)

ROW ONE: Edna Campbell, Kristi Harrower, Bridget Pettis, Jennifer Gillom, Lisa Harrison, Michele Timms, Amanda Wilson. **ROW TWO:** Head Coach Cheryl Miller, Angela Aycock, Maria Stepanova, Michelle Griffiths, Marlies Askamp, Toni Foster, Assistant Coach Carrie Graf, Trainer Carolyn Griffiths.

Media Guide 2013

HISTORY



1999 MERCURY FINAL STATISTICS

			FIE	LD GO	OALS	3-P	OINT	FG I	FREE TH	ROWS	REB	OUN	DS								
PLAYER	GG			FGA	PCT	FG			FT FTA		OFF	DEF	TOT	AST		DQ		TO	BLK	PTS	AVG
Gillom	32 3			428	.381	18			141 177	.797	53	131	184	54	105	2	37	87	7	485	15.2
Campbell	28 2		95	261	.364	38			40 56	.714	11	42	53	37	53	0	25	48	10	268	9.6
Askamp	30 3		95	197	.482	0			93 114	.816	92	123	215	25	98	1	22	37	18	283	9.4
Davis-Wrightsil	14 9		52 96	120	.433	10		.303	16 24 55 88	.667	15 62	23 102	38	20 24	39	2	12 13	22 43	4	130	9.3 7.8
Stepanova Timms	32 2 30 2		96 68	198 192	.485 .354	1 31			55 88 38 49	.625 .776	17	62	164 79	24 151	86 87	1	15 43	45 89	62 7	248 205	7.8 6.8
Harrison	32 2		81	170	.354	1			30 44	.682	47	83	130	52	65	1	23	35	5	193	6.0
Pettis	32 2		65	214	.304	22			29 47	.617	29	30	59	45	57	1	26	30	2	181	5.7
Harrower	32 3		36	99	.364	12			59 73	.808	9	54	63	96	45	0	25	45	4	143	4.5
Foster	10 (7	12	.583	0	0		11 16	.688	4	4	8	1	6	0	0	4	1	25	2.5
Wilson	12 (4	12	.333	1		.200	3 3	1.000	4	2	6	2	3	0	1	2	i	12	1.0
Aycock	8 (Ö	4	.000	Ö		.000	4 4	1.000	0	ī	ĭ	3	5	Ö	2	6	0	4	0.5
Kuklova	5 (13	0	3	.000	0	0	_	0 0	_	0	0	0	0	2	0	0	1	0	0	0.0
Lange-Harris	1 (3	0	0	_	0	0	_	0 0	_	0	2	2	0	1	0	0	0	0	0	0.0
MERCURY	32	6400	762	1910	.399	134	456 .	.294	519 695	.747	343	659	1002	510	652	8	229	460	121	2177	68.0
OPPONENTS	32	6400	794	1911	.415	119	395	.301	475 637	.746	334	678	1012	494	676	15	234	479	108	2182	68.2
		- SINC	iLE-G	AME H	IGHS	_			AVERA	E PER	GAM	E	_				- CAI	REER	HIGH	IS	
PLAYER				AME H		– PTS	MIN			GE PER STL	GAM TO	E		PTS	FG	 FGA	- CAI	REER FT/			PTS
PLAYER Gillom				ST T		PTS 29	MIN 34.2	 I RE 5.8	B AST			- BI 0.2	L K I	PTS 15.2	FG 13				A REI	B AST	36
Gillom Campbell	MIN 40 39	15 6	AST 5 4	ST T 4 6 2	O BL 5 2 5 2	PTS 29 22	34.2 26.8	5.8 1.9	B AST 3 1.7 9 1.3	STL 1.16 0.89	TO 2.7 1.7	0.2 0.3	L K I 22	15.2 9.6	13 8C	FGA 27 16C	FT 11 4C	FT/ 15 40	150 60	B AST 5C 4C	36 22C
Gillom Campbell Askamp	MIN 40 39 35	15 6 15	AST 5 4 2	ST T 4 6 2 6 5 3	O BL 5 2 5 2 3 4	29 22 23	34.2 26.8 26.0	5.8 1.9 7.2	B AST 3 1.7 9 1.3 2 0.8	5TL 1.16 0.89 0.73	2.7 1.7 1.2	0.2 0.3 0.6	22 36 50	15.2 9.6 9.4	13 8C 7C	27 16C 12C	11 4C 11C	15 40 140	150 60 150	B AST 5C 4C 4	36 22C 23C
Gillom Campbell Askamp Davis-Wrightsil	MIN 40 39 35 30	15 6 15 7	AST 5 4 2 3	ST T 4 6 2 6 5 3	O BL 5 2 5 2 3 4 3 2	29 22 23 23	34.2 26.8 26.0 18.5	5.8 1.9 7.2 2.7	B AST 3 1.7 9 1.3 2 0.8 7 1.4	1.16 0.89 0.73 0.86	2.7 1.7 1.2 1.6	0.2 0.3 0.6 0.2	22 36 50 29	15.2 9.6 9.4 9.3	13 8C 7C 9C	27 16C 12C 17C	11 4C 11C 4C	15 40 140 70	150 150 60 150 70	B AST 5C 4C 4 4 3 3 C	36 22C 23C 23C
Gillom Campbell Askamp Davis-Wrightsil Stepanova	40 39 35 30 36	15 6 15 7 13	5 4 2 3 3	ST T 4 6 2 6 5 3 2 4	O BL 5 2 5 2 3 4 3 2 4 6	29 22 23 23 19	34.2 26.8 26.0 18.5 17.3	5.8 1.9 7.2 2.7 5.1	B AST 3 1.7 9 1.3 2 0.8 7 1.4 1 0.8	1.16 0.89 0.73 0.86 0.41	2.7 1.7 1.2 1.6 1.3	0.2 0.3 0.6 0.2	LK 1 22 36 50 29	15.2 9.6 9.4 9.3 7.8	13 8C 7C 9C 8C	27 16C 12C 17C 15C	11 4C 11C 4C 4C 6C	15 40 140 70 110	150 150 160 150 150 170	B AST 5C 4C 4 3C 3C 3C	36 22C 23C 23C 19C
Gillom Campbell Askamp Davis-Wrightsil Stepanova Timms	MIN 40 39 35 30 36 38	15 6 15 7 13 9	5 4 2 3 3 10	ST T 4 6 5 5 5 5 5 5 6 6 6 6 6 6 6 6 6 6 6 6	O BL 5 2 5 2 3 4 3 2 4 6 7 2	29 22 23 23 19 22	34.2 26.8 26.0 18.5 17.3 26.8	5.8 1.9 7.2 2.7 5.1 2.6	B AST 3 1.7 9 1.3 2 0.8 7 1.4 1 0.8 5 5.0	1.16 0.89 0.73 0.86 0.41 1.43	2.7 1.7 1.2 1.6 1.3 3.0	0.2 0.3 0.6 0.2 1.9 0.2	22 36 50 29 94 23	15.2 9.6 9.4 9.3 7.8 6.8	13 8C 7C 9C 8C 9	27 16C 12C 17C 15C 18	11 4C 11C 4C 6C 6T	15 40 140 70 110 9	A REI 150 2 60 2 150 2 70 2 130 90	B AST 5C 5C 4C 4C 3C 3C 3C 3C 10C	36 22C 23C 23C 19C 24
Gillom Campbell Askamp Davis-Wrightsil Stepanova Timms Harrison	MIN 40 39 35 30 36 38 39	15 6 15 7 13 9	AST 5 4 2 3 3 10 5	ST T 4 6 2 6 5 3 2 4 6 3 3 3	O BL 5 2 5 2 3 4 3 2 4 6 7 2 3 2	29 22 23 23 19 22 21	34.2 26.8 26.0 18.5 17.3 26.8 25.9	5.8 1.9 7.2 2.7 5.1 2.6 4.1	B AST 3 1.7 9 1.3 2 0.8 7 1.4 1 0.8 5 5.0 1 1.6	1.16 0.89 0.73 0.86 0.41 1.43 0.72	1.7 1.7 1.2 1.6 1.3 3.0 1.1	0.2 0.3 0.6 0.2 1.9 0.2	LK I 222 1 36 50 29 94 23 16	15.2 9.6 9.4 9.3 7.8 6.8 6.0	13 8C 7C 9C 8C 9	27 16C 12C 17C 15C 18 12C	11 4C 11C 4C 6C 6T 5C	15 40 140 70 110 9	150 150 150 150 150 70 70 130 90 90	B AST 5 5 4 6 4 6 3 6 3 6 3 6 10 6 5 6 6 6 6 6 6 6 6 6 6 6 6 6 6 6 6 6	36 22C 23C 23C 19C 24 21C
Gillom Campbell Askamp Davis-Wrightsil Stepanova Timms Harrison Pettis	MIN 40 39 35 30 36 38 39 30	15 6 15 7 13 9 9	AST 5 4 2 3 10 5 7	ST T 4 6 2 6 5 3 2 4 6 3 4 5 5 4	O BL 5 2 6 2 7 4 6 6 7 2 7 2 7 1	29 22 23 23 19 22 21 16	34.2 26.8 26.0 18.5 17.3 26.8 25.9 16.9	5.8 1.9 7.2 2.7 5.1 2.6 4.1	B AST 3 1.7 9 1.3 2 0.8 7 1.4 1 0.8 5 5.0 1 1.6 3 1.4	1.16 0.89 0.73 0.86 0.41 1.43 0.72 0.81	10 2.7 1.7 1.2 1.6 1.3 3.0 1.1 0.9	0.2 0.3 0.6 0.2 1.9 0.2 0.0	LK I 222 36 50 29 94 23 16	15.2 9.6 9.4 9.3 7.8 6.8 6.0 5.7	13 8C 7C 9C 8C 9 10C	27 16C 12C 17C 15C 18 12C 19	11 4C 11C 4C 6C 6T 5C	15 40 140 70 110 9 60	150 150 150 150 150 150 130 90 90 90	B AST 5C 5C 4C 4 3C 3C 3C 10C 5C 7T	36 22C 23C 23C 19C 24 21C 27
Gillom Campbell Askamp Davis-Wrightsil Stepanova Timms Harrison Pettis Harrower	MIN 40 39 35 30 36 38 39 30 36	15 6 15 7 13 9 9 7 6	AST 5 4 2 3 3 10 5 7 9	ST T 4 6 6 5 5 5 5 5 5 5 5 5 5 5 5 5 5 5 5 5	0 BL 5 2 5 2 3 4 3 2 4 6 7 2 3 2 5 1	29 22 23 23 19 22 21 16 20	34.2 26.8 26.0 18.5 17.3 26.8 25.9 16.9 20.8	5.8 1.9 7.2 2.7 5.1 2.6 4.1 1.8	B AST 3 1.7 9 1.3 2 0.8 7 1.4 1 0.8 6 5.0 1 1.6 3 1.4 0 3.0	1.16 0.89 0.73 0.86 0.41 1.43 0.72 0.81 0.78	10 2.7 1.7 1.2 1.6 1.3 3.0 1.1 0.9 1.4	0.2 0.3 0.6 0.2 1.9 0.2 0.0 0.0	22 36 50 29 94 23 16 06 13	15.2 9.6 9.4 9.3 7.8 6.8 6.0 5.7 4.5	13 8C 7C 9C 8C 9 10C 10 5C	27 16C 12C 17C 15C 18 12C 19 7C	FT 11 4C 11C 4C 6C 6T 5C 11	FT/ 15 40 70 110 9 60 13	150 150 150 150 150 170 130 90 90 90 90	B AST 5C 5C 4C 4 4 3 3C 3C 3C 10C 5C 7T 9C	36 22C 23C 23C 19C 24 21C 27 20C
Gillom Campbell Askamp Davis-Wrightsil Stepanova Timms Harrison Pettis Harrower Foster	40 39 35 30 36 38 39 30 36	18 REB 15 6 15 7 13 9 9 7 6	AST 5 4 2 3 3 10 5 7 9 1	ST T 4 6 6 5 5 5 5 5 5 5 5 5 5 5 5 5 5 5 5 5	O BL 5 2 5 2 3 4 3 2 4 6 7 2 3 2 5 1 4 1	29 22 23 23 19 22 21 16 20 5	34.2 26.8 26.0 18.5 17.3 26.8 25.9 16.9 20.8 4.2	5.8 1.9 7.2 2.7 5.1 2.6 4.1 1.8 2.0	B AST 3 1.7 9 1.3 2 0.8 7 1.4 1 0.8 5 5.0 1 1.6 3 1.4 0 3.0 3 0.1	1.16 0.89 0.73 0.86 0.41 1.43 0.72 0.81 0.78	10 2.7 1.7 1.2 1.6 1.3 3.0 1.1 0.9 1.4 0.4	0.2 0.3 0.6 0.2 1.9 0.2 0.0 0.0 0.0	LK 1 222 36 50 29 94 23 16 06 13	15.2 9.6 9.4 9.3 7.8 6.8 6.0 5.7 4.5 2.5	13 8C 7C 9C 8C 9 10C 10 5C 7	27 16C 12C 17C 15C 18 12C 19 7C 12	FT 11 4C 11C 4C 6C 6T 5C 11 12C 7	FT/ 15 40 140 70 110 9 60 13 120 8	A REI 150 60 150 150 70 130 90 90 90 90 90 12	B AST 5C 5C 4C 4 3C 3C 3C 10C 5C 7T 9C 3	36 22C 23C 23C 19C 24 21C 27 20C 16
Gillom Campbell Askamp Davis-Wrightsil Stepanova Timms Harrison Pettis Harrower Foster Wilson	MIN 40 39 35 30 36 38 39 30 36 9	18 REB 15 6 15 7 13 9 9 7 6 2	AST 5 4 2 3 3 10 5 7 9 1 1	ST T 4 6 6 2 6 5 3 2 6 3 4 4 5 3 6 6 1 1	O BL 5 2 5 2 6 2 7 2 8 4 6 7 2 3 1 1 1 1	29 22 23 23 19 22 21 16 20 5 6	34.2 26.8 26.0 18.5 17.3 26.8 25.9 16.9 20.8 4.2 2.8	5.8 1.9 7.2 2.7 5.1 2.6 4.1 1.8 2.0 0.8	B AST 3 1.7 9 1.3 2 0.8 7 1.4 1 0.8 5 5.0 1 1.6 3 1.4 0 3.0 3.0 3.0	1.16 0.89 0.73 0.86 0.41 1.43 0.72 0.81 0.78 0.00 0.08	10 2.7 1.7 1.2 1.6 1.3 3.0 1.1 0.9 1.4 0.4 0.2	0.2 0.3 0.6 0.2 1.9 0.2 0.7 0.0 0.0	LK 1 22 36 50 29 94 23 16 06 13 10	15.2 9.6 9.4 9.3 7.8 6.8 6.0 5.7 4.5 2.5	13 8C 7C 9C 8C 9 10C 10 5C 7 2C	27 16C 12C 17C 15C 18 12C 19 7C 12 4C	FT 11 4C 11C 4C 6C 6T 5C 11 12C 7 2C	FT/ 15 40 70 110 9 60 13 120 8	A REI 150 150 150 150 150 150 150 150 150 150	B AST 5C 5C 4C 4 3C 3C 3C 10C 7T 9C 3 1C	36 22C 23C 23C 19C 24 21C 27 20C 16 6C
Gillom Campbell Askamp Davis-Wrightsil Stepanova Timms Harrison Pettis Harrower Foster Wilson Aycock	MIN 40 39 35 30 36 38 39 30 36 9 9 10	18EB 15 6 15 7 13 9 9 7 6 2 1	AST 5 4 2 3 3 10 5 7 9 1 1 1 1	ST T 4 6 6 7 7 7 7 7 7 7 7 7 7 7 7 7 7 7 7 7	O BL 5 2 6 2 8 4 8 2 4 6 7 2 8 2 1 1 1 1 2 0	29 22 23 23 19 22 21 16 20 5 6 4	34.2 26.8 26.0 18.5 17.3 26.8 25.9 16.9 20.8 4.2 2.8 3.8	5.8 1.9 7.2 2.7 5.1 2.6 4.1 1.8 2.0 0.8 0.5	B AST 3 1.7 9 1.3 2 0.8 7 1.4 1 0.8 5 5.0 1 1.6 3 1.4 0 3.0 8 0.1 5 0.2 1 0.4	5TL 1.16 0.89 0.73 0.86 0.41 1.43 0.72 0.81 0.78 0.00 0.08 0.25	10 2.7 1.7 1.2 1.6 1.3 3.0 1.1 0.9 1.4 0.4 0.2 0.8	BI 0.2 0.8 0.2 1.9 0.2 0.0 0.0 0.0 0.0	LK 1 222 36 50 29 94 23 16 06 13 10 08	15.2 9.6 9.4 9.3 7.8 6.8 6.0 5.7 4.5 2.5 1.0 0.5	13 8C 7C 9C 8C 9 10C 10 5C 7 2C	27 16C 12C 17C 15C 18 12C 19 7C 12 4C 3C	FT 11 4C 11C 4C 6C 6T 5C 11 12C 7 2C 4C	FT/ 15 40 70 110 9 60 13 20 40	A REI 150 150 150 150 130 90 90 90 90 12 12 20 10	B AST 5C 5C 4C 4 3C 3C 3C 10C 7T 7T 9C 3 1 1C 1C	36 22C 23C 23C 19C 24 21C 27 20C 16 6C 4C
Gillom Campbell Askamp Davis-Wrightsil Stepanova Timms Harrison Pettis Harrower Foster Wilson Aycock Kuklova	MIN 40 39 35 30 36 38 39 30 36 9	18EB 15 6 15 7 13 9 7 6 2 1 0	AST 5 4 2 3 3 10 5 7 9 1 1	ST T 4 6 6 7 7 7 7 7 7 7 7 7 7 7 7 7 7 7 7 7	O BL 5 2 6 2 8 4 8 2 4 6 7 2 8 2 1 1 1 1 2 0	29 22 23 23 19 22 21 16 20 5 6	34.2 26.8 26.0 18.5 17.3 26.8 25.9 16.9 20.8 4.2 2.8	5.8 1.9 7.2 2.7 5.1 2.6 4.1 1.8 2.0 0.8 0.5 0.1	B AST 3 1.7 9 1.3 2 0.8 7 1.4 1 0.8 5 5.0 1 1.6 3 1.4 0 3 3 0.1 0 4 0.2 1 0.4 0 0.0	5TL 1.16 0.89 0.73 0.86 0.41 1.43 0.72 0.81 0.78 0.00 0.08 0.25 0.00	10 2.7 1.7 1.2 1.6 1.3 3.0 1.1 0.9 1.4 0.2 0.8 0.2	BI 0.2 0.8 0.2 0.2 0.2 0.0 0.0 0.0 0.0 0.0	LK 1 222 36 50 29 94 23 16 06 13 10 08 00	15.2 9.6 9.4 9.3 7.8 6.8 6.0 5.7 4.5 2.5 1.0 0.5 0.0	13 8C 7C 9C 8C 9 10C 10 5C 7 2C 0C 4	FGA 27 16C 12C 17C 15C 18 12C 19 7C 12 4C 3C 7	FT 11 4C 11C 4C 6C 6T 5C 11 12C 7 2C	FT/ 15 40 140 70 110 9 60 13 120 8 20 40	A REI 150 150 150 150 170 130 90 90 90 90 120 120 120 120 150 150 150 150 150 150 150 150 150 15	B AST 5C 5C 4C 4 3C 3C 3C 10C 7T 9C 3 1 1C 1C 3	36 22C 23C 23C 19C 24 21C 27 20C 16 6C 4C
Gillom Campbell Askamp Davis-Wrightsil Stepanova Timms Harrison Pettis Harrower Foster Wilson Aycock	MIN 40 39 35 30 36 38 39 30 36 9 9 10 4	18EB 15 6 15 7 13 9 9 7 6 2 1	AST 5 4 2 3 3 10 5 7 9 1 1 0	ST T 4 6 6 7 7 7 7 7 7 7 7 7 7 7 7 7 7 7 7 7	O BL 5 2 6 2 7 2 8 4 6 7 7 2 8 2 6 1 1 1 1 1 2 0 1 0 0 0	29 22 23 23 19 22 21 16 20 5 6 4 0	34.2 26.8 26.0 18.5 17.3 26.8 25.9 16.9 20.8 4.2 2.8 3.8 2.6	5.8 1.9 7.2 2.7 5.1 2.6 4.1 1.8 2.0 0.8 0.1 0.0	B AST 3 1.7 9 1.3 2 0.8 7 1.4 1 0.8 5 5.0 1 1.6 3 1.4 0 3 0.1 1 0.2 1 0.4 0 0.0 0 0.0	5TL 1.16 0.89 0.73 0.86 0.41 1.43 0.72 0.81 0.78 0.00 0.08 0.25	10 2.7 1.7 1.2 1.6 1.3 3.0 1.1 0.9 1.4 0.4 0.2 0.8	BI 0.2 0.3 0.6 0.2 0.7 0.0 0.0 0.0 0.0 0.0	LK 1 22 36 50 29 94 23 16 06 13 10 08 00 00	15.2 9.6 9.4 9.3 7.8 6.8 6.0 5.7 4.5 2.5 1.0 0.5	13 8C 7C 9C 8C 9 10C 10 5C 7 2C	27 16C 12C 17C 15C 18 12C 19 7C 12 4C 3C	FT 11 4C 11C 4C 6C 6T 5C 11 12C 7 2C 4C 4	FT/ 15 40 70 110 9 60 13 20 40	150 150 150 150 150 150 170 130 90 90 90 90 12 12 10 10 10 10 10 10 10 10 10 10 10 10 10	B AST 5C 5C 4C 4 3C 3C 3C 10C 7T 9C 3 1 1C 1C 3	36 22C 23C 23C 19C 24 21C 27 20C 16 6C 4C

Date	Opponent	Score	W/L	Record	Attend.	High Scorer	Opponent High Scorer
6/12	@Sacramento	85-96	Ĺ	0-1	11,221	Gillom - 23	Griffith - 31
6/14	SACRAMENTO	64-74	L	0-2	13,228	Gillom - 29	Bolton-Holifield, Holland-Corn - 16
6/19	CLEVELAND	76-67	W	1-2	13,024	Campbell - 21	Edwards, Nemcova - 14
6/21	@Orlando	76-80	L	1-3	7,771	Gillom - 25	Sam, Sales - 20
6/22	@Washington	79-76	W	2-3	11,060	Davis-Wrightsil - 23	McCray - 24
6/24	@Charlotte	72-88	L	2-4	4,514	Gillom - 20	Stinson - 23
6/26	@Detroit	66-60	W	3-4	7,651	Gillom - 17	Canty - 16
6/28	@Cleveland	51-70	L	3-5	9,752	Pettis - 13	Melvin - 15
7/1	@New York	67-83	L	3-6	13,739	Davis-Wrightsil - 20	Johnson - 22
7/3	@Minnesota	47-56	L	3-7	9,560	Gillom - 18	Reed - 14
7/7	LOS ANGELES	61-67	L	3-8	11,366	Gillom - 17	Mabika - 16
7/9	HOUSTON	70-71	L	3-9	12,236	Timms - 22	Swoopes - 18
7/11	@Los Angeles	58-67	L	3-10	6,392	Campbell - 17	Milton - 14
7/12	@Utah	80-66	W	4-10	5,030	Akamp - 23	Williams, Dydek - 22
7/17	LOS ANGELES	84-76	W	5-10	13,483	Gillom, Harrower - 20	Leslie - 21
7/19	HOUSTON	60-48	W	6-10	12,285	Gillom - 18	Cooper - 19
7/21	@Los Angeles	63-84	L	6-11	5,723	Gillom - 18	Leslie - 18
7/23	ORLANDO	73-67	W	7-11	12,226	Harrower - 16	S. Johnson - 22
7/25	WASHINGTON	72-59	W	8-11	11,776	Gillom - 16	McCray - 18
7/27	UTAH	86-73	W	9-11	11,990	Gillom - 21	Goodson - 17
7/29	MINNESOTA	79-46	W	10-11	12,120	Gillom - 22	Reed - 12
7/31	@Houston	70-77	L	10-12	16,285	Campbell - 15	Swoopes - 23
8/2	@Minnesota	56-73	L	10-13	9,374	Askamp - 12	Reed - 17
8/6	NEW YORK	68-55	W	11-13	12,884	Gillom - 15	Robinson - 27
8/7	@Sacramento	60-71	L	11-14	7,590	Stepanova - 19	Holland-Corn - 21
8/9	MINNESOTA	64-55	W	12-14	11,964	Gillom - 15	Edwards - 18
8/11	DETROIT	68-57	W	13-14	11,352	Stepanova - 16	Porter - 14
8/13	@Utah	64-67	L	13-15	7,493	Stepanova - 17	Dydek - 17
8/15	CHARLOTTE	65-54	W	14-15	11,868	Harrison - 21	Staley - 16
8/17	SACRAMENTO	71-59	W	15-15	11,328	Gillom - 28	Smith - 20
8/18	@Houston	60-70	L	15-16	11,497	Gillom - 14	Swoopes - 24
8/20	UTAH	62-70	L	15-17	12,378	Gillom, Stepanova - 17	Goodson - 22



Phoenix hosted the second annual WNBA All-Star Game on July 17, and **Brandy Reed** represented the Mercury on the Western Conference team that bested the East, 73-61.

The Mercury finished the season with a franchise-best 20-12 record and their third playoff berth in four seasons.

At the start of the season, the Mercury put together a franchise-record four-game road winning streak (6/13-6/24), and the team continued its winning ways by tying a franchise record with four consecutive overall wins from July 7-13. In August, the Mercury shot a scorching WNBA-record 63.6 percent from the field vs. the Seattle Storm.

Phoenix also secured a mention in the record books by holding the Miami Sol to a 2000 WNBA season-low and Mercury franchise-low 44 points, while limiting the Sol to a franchise-low 22.6 percent from the field.


Despite the injuries the team faced, many Mercury players excelled individually as well. Reed finished the season ranked third in the league and first on the team in scoring (19.0 ppg), while **Jennifer Gillom** (12.5 ppg) had the second-best scoring average for Phoenix. Reed (5.8 rpg) and **Michelle Griffiths** (4.0 rpg) were the top Mercury rebounders. The Mercury accomplished these milestones in spite of the numerous injuries to key players. **Michelle Cleary, Maria Stepanova** and **Michele Timms** all suffered season-ending knee injuries, while Gillom and Griffiths each missed time due to sprained ankles. To compensate for these injuries, Phoenix signed guards **Dena Head** and **Nicole Kubik** mid-season.

The 2000 season was one which saw Reed return to Phoenix through a trade after spending one season in Minnesota, and finish the year ranked third in the WNBA in free throw percentage, third in scoring, fifth in steals and tied for 15th in rebounding. Also, Michelle Cleary set a new franchise record for individual assists in a game with 12 assists on 7/19 vs. Utah, and Tonya Edwards was nominated for the second annual American Express Small Business Services WNBA Entrepreneurial Award. Edwards has a snack vending business out of Columbus, Ohio. In addition, Gillom set a new career high and also tied the Mercury's all-time record for most free throws in a game by shooting 12-12 from the line on 6/14 vs. Portland, and **Lisa Harrison** finished second in the league with a 1.36 steals-to-turnovers ratio. "The Sparkplug" Bridget Pettis kept her streak alive of consecutive games played with 122. Finally, rookie Adrain Williams was one of only two Mercury players (Reed is the other) to record a double-double this season.

Phoenix's impressive finish led the team to the playoffs for the third time in its four-year existence. In the First Round of the 2000 Playoffs, the Mercury faced the league's top team, the Los Angeles Sparks, and fought hard, but lost both games to their Western Conference foe.

The WNBA welcomed four new teams (Indiana Fever, Miami Sol, Portland Fire and Seattle Storm) to the league and the Mercury won all nine games against the 2000 expansion teams.

The 2000 season also featured the 2000 Olympics in Sydney, Australia. Four Mercury players joined their national teams in Sydney for the Games. **Trisha Fallon**, Michelle Griffiths and Michele Timms suited up for the host Australian National Team, and won a silver medal, and Maria Stepanova played for the Russian National Team.



2000 (20-12)

ROW ONE: Tonya Edwards, Michelle Cleary, Lisa Harrison, Jennifer Gillom, Adrain Williams, Bridget Pettis, Michele Timms.

ROW TWO: Assistant Coach Linda Sharp, Assistant Coach Tom Lewis, Mactabene Amachree, Michelle Griffiths, Maria Stepanova, Rankica Sarenac, Brandy Reed, Amanda Wilson, Head Coach Cheryl Miller, Assistant Coach Vonn Read, Trainer Carolyn Griffiths.

Media Guide 2013



2000 MERCURY FINAL STATISTICS

				LD GO			POINT		REE THE			OUNI	os								
PLAYER	GG		FG	FGA	PCT	FG	FGA I		FT FTA				TOT	AST		DQ		TO	BLK	PTS	AVG
Reed	32 3		231	456	.507	18			28 142	.901		128	187	86	52	0	66	90	21	608	19.0
Gillom	30 3		139	316	.440	19			79 106	.745	31	85	116	45	91	1	21	59	29	376	12.5
Edwards	32 3		112	298	.376	35			79 101	.782	19	57	76	58	80	0	36	63	9	338	10.6
Griffiths	28 2		70	137	.511	8			63 79	.797	40	71	111	49	88	2	30	36	6	211	7.5
Harrison	31 2		81	154	.526	8			30 37	.811	38	83	121	36	62	0	30	22	4	200	6.5
Pettis	32 6		60	168	.357	20			49 61	.803	19	41	60	46	62	1	31	39	4	189	5.9
Stepanova	15 1		24	54	.444	0	0		9 15	.600	15	33	48	8	42	1	4	22	9	57	3.8
Timms	8 8		11	30	.367	4			4 4	1.000	2	14	16	18	22	0	15	18	2	30	3.8
Sarenac	20 (23	44	.523	1			17 27	.630	11	19	30	8	30	0	0	17	1	64	3.2
Williams	28 2		29	72	.403	0	0		20 38	.526	24	47	71	16	42	0	14	29	4	78	2.8
Cleary	24 7		14	45	.311	10			19 27	.704	12	25	37	77	36	0	34	14	2	57	2.4
Head (TOT)	17 1	149	8	22	.364	1			10 16	.625	5	13	18	15	17	0	4	11	0	27	1.6
Head(PHO)	17 1	149	8	22	.364	1			10 16	.625	5	13	18	15	17	0	4	11	0	27	1.6
Kubik (TOT)	4 (1	3	.333	0			4 4	1.000	0	2	2	2	4	0	0	3	0	6	1.5
Kubik (PHO)	4 (1	-	.333	0			4 4	1.000	0	2	2	2	4	0	0	3	0	6	1.5
Wilson MERCURY	3 (32	6 425	0 803	1 1800	.000	0 124	0 394 .		2 4 613 661	.500 .776	0 275	1 619	1 894	465	2 630	0 5	0 285	0 429	0 91	2 2243	0.7 70.1
OPPONENTS	32 32	6425		1828	.446	135			21 574	.775			894 969	486	698	8	285	531		2102	70.1 65.7
OPPONENTS	32	0423	113	1020	.423	133	410 .	323 4	21 3/4	./33	334	033	909	400	030	۰	224	331	91	2102	03.7
		– SING							AVERAG										HIGH		
PLAYER	MIN	REB	AST	ST T	O BL	PTS	MIN	REB	AST	STL	TO	BL	K P	TS		FGA	FT	FT/	REE	AST	PTS
Reed	MIN 40	13	AST 8	ST T	O BL	PTS 32	34.1	REB 5.8	2.7	STL 2.06	TO 2.8	BL 0.6	K P	9.0	13C	FGA 23	11C	FT/	REE 13T	AST 8C	32C
Reed Gillom	MIN 40 44	13 9	AST 8 5	ST T 7 7 3 5 5	O BL 7 3 5 3	PTS 32 28	34.1 27.5	5.8 3.9	2.7 1.5	STL 2.06 0.70	2.8 2.0	0.6 0.9	K P 6 1 7 1	9.0 2.5	13C 13	FGA 23 27	11 C 12 C	FT/ 127 15	13T 15	8C 5T	32C 36
Reed Gillom Edwards	40 44 39	13 9 5	8 5 5	ST TO 7 7 3 5 5 3 5 5 5	O BL 7 3 5 3 5 2	32 28 19	34.1 27.5 28.9	5.8 3.9 2.4	2.7 1.5 1.8	2.06 0.70 1.13	2.8 2.0 2.0	0.6 0.9 0.2	K F 6 1 7 1 8 1	9.0 2.5 0.6	13C 13 10	23 27 22	11 C 12 C 9	127 15 10	13T 15 8	8C 5T 8	32C 36 25
Reed Gillom Edwards Griffiths	40 44 39 38	13 9 5 9	8 5 5 4	7 7 3 5 3 5 4 4 4	O BL 7 3 5 3 5 2 4 1	32 28 19 18	34.1 27.5 28.9 25.9	5.8 3.9 2.4 4.0	2.7 1.5 1.8 1.8	2.06 0.70 1.13 1.07	2.8 2.0 2.0 1.3	0.6 0.9 0.2 0.2	K P 6 1 7 1 8 1	9.0 2.5 0.6 7.5	13C 13 10 7T	23 27 27 22 13	11 C 12 C 9 9 9 C	127 15 10 9T	13T 15 8 9T	8C 5T 8 4T	32C 36 25 18T
Reed Gillom Edwards Griffiths Harrison	40 44 39 38 39	13 9 5 9	8 5 5 4 4	7 7 3 5 3 4 4 4 2	O BL 7 3 5 3 5 2 4 1 2 1	32 28 19 18 22	34.1 27.5 28.9 25.9 24.2	5.8 3.9 2.4 4.0 3.9	2.7 1.5 1.8 1.8 1.2	2.06 0.70 1.13 1.07 0.97	2.8 2.0 2.0 1.3 0.7	0.6 0.9 0.2 0.2 0.1	K P 6 1 7 1 8 1 1 3	9.0 2.5 0.6 7.5 6.5	13C 13 10 7T 10	23 27 22 22 13 12	11 C 12 C 9 9C 12 C	127 127 15 10 9T 130	13T 15 8 9T 9T	8C 5T 8 4T 5	32C 36 25 18T 22C
Reed Gillom Edwards Griffiths Harrison Pettis	40 44 39 38 39 30	13 9 5 9 7	8 5 5 4	7 7 3 5 4 4 2 3 5 5	O BL 7 3 5 3 5 2 4 1 2 1 5 1	32 28 19 18 22 22	34.1 27.5 28.9 25.9 24.2 18.2	5.8 3.9 2.4 4.0 3.9 1.9	2.7 1.5 1.8 1.8 1.2 1.4	2.06 0.70 1.13 1.07 0.97 0.97	2.8 2.0 2.0 1.3 0.7 1.2	0.6 0.9 0.2 0.2 0.1 0.1	K P 6 1 7 1 8 1 1 3 6 3 5	9.0 2.5 0.6 7.5 6.5 5.9	13C 13 10 7T 10 10	23 27 22 13 12 19	9 9 9C 12C 12C	127 127 15 10 9T 130	13T 15 8 9T 9T 9	8C 5T 8 4T 5 7	32C 36 25 18T 22C 27
Reed Gillom Edwards Griffiths Harrison Pettis Stepanova	MIN 40 44 39 38 39 30 26	13 9 5 9 7 8	8 5 5 4 4 5 1	5T To 7 7 7 7 7 7 7 7 7 7 7 7 7 7 7 7 7 7	O BL 7 3 5 3 5 2 4 1 2 1 5 1 4 2	9 PTS 32 28 19 18 22 22 9	34.1 27.5 28.9 25.9 24.2 18.2 11.3	5.8 3.9 2.4 4.0 3.9 1.9 3.2	2.7 1.5 1.8 1.8 1.2 1.4 0.5	2.06 0.70 1.13 1.07 0.97 0.97 0.27	2.8 2.0 2.0 1.3 0.7 1.2 1.5	0.6 0.9 0.2 0.2 0.1 0.1	K P 6 1 7 1 8 1 1 3 3 5 0 3	9.0 2.5 0.6 7.5 6.5 5.9 3.8	13C 13 10 7T 10 10 8	23 27 22 13 12 19 15	9 90 12C 12C 11 6	FT/ 121 15 10 9T 130 13	13T 15 8 9T 9T 9 13	8C 5T 8 4T 5 7	32C 36 25 18T 22C 27 19
Reed Gillom Edwards Griffiths Harrison Pettis Stepanova Timms	MIN 40 44 39 38 39 30 26 32	13 9 5 9 7 8 4	8 5 5 4 4 5 1 6	5T To 7 7 7 7 3 5 5 4 4 4 2 4 3 5 5 1 4 4 4 4 4 4 4 4 4 4 4 4 4 4 4 4 4	O BL 7 3 5 3 5 2 4 1 2 1 5 1 4 2 4 1	9 11	34.1 27.5 28.9 25.9 24.2 18.2 11.3 22.0	5.8 3.9 2.4 4.0 3.9 1.9 3.2 2.0	2.7 1.5 1.8 1.8 1.2 1.4 0.5 2.3	2.06 0.70 1.13 1.07 0.97 0.97 0.27 1.88	2.8 2.0 2.0 1.3 0.7 1.2 1.5 2.3	0.6 0.9 0.2 0.2 0.1 0.1 0.6 0.2	K P 6 1 7 1 8 1 1 3 6 3 8 1 1 5 3 5 5 5	9.0 2.5 0.6 7.5 6.5 5.9 3.8	13C 13 10 7T 10 10 8 9	23 27 22 13 12 19 15 18	9 9 9C 12C 11 6 6	FT/ 127 15 10 9T 130 13 11 9	13T 15 8 9T 9T 9 13 9	8C 5T 8 4T 5 7 3 10	32C 36 25 18T 22C 27 19 24
Reed Gillom Edwards Griffiths Harrison Pettis Stepanova Timms Sarenac	MIN 40 44 39 38 39 30 26 32 22	13 9 5 9 9 7 8 4 8	8 5 5 4 4 5 1 6 3	ST TO 7 7 7 3 5 5 3 4 4 4 2 4 3 5 5 1 4 4 4 6 6 6 6 6 6 6 6 6 6 6 6 6 6 6 6	0 BL 7 3 5 3 5 2 4 1 2 1 5 1 4 2 4 1 4 1	9 11 15	34.1 27.5 28.9 25.9 24.2 18.2 11.3 22.0 7.1	5.8 3.9 2.4 4.0 3.9 1.9 3.2 2.0 1.5	3 AST 2.7 1.5 1.8 1.8 1.2 1.4 0.5 2.3 0.4	2.06 0.70 1.13 1.07 0.97 0.97 0.27 1.88 0.00	2.8 2.0 2.0 1.3 0.7 1.2 1.5 2.3 0.9	BL 0.6 0.9 0.2 0.2 0.1 0.1 0.6 0.2	K P 6 1 7 1 8 1 1 3 (3 3 5 5 5	9.0 2.5 0.6 7.5 6.5 5.9 3.8 3.8	13C 13 10 7T 10 10 8 9 5C	23 27 22 13 12 19 15 18 8C	9 9C 12C 12C 11 6 6 7C	FT/ 121 15 10 9T 130 13 11 9	13T 15 8 9T 9T 9 13 9 8C	8C 5T 8 4T 5 7 3 10 3C	32C 36 25 18T 22C 27 19 24 15C
Reed Gillom Edwards Griffiths Harrison Pettis Stepanova Timms Sarenac Williams	MIN 40 44 39 38 39 30 26 32 22 27	13 9 5 9 9 7 8 4 8 10	8 5 5 4 4 5 1 6 3 3	ST To 7 7 7 7 7 7 7 7 7 7 7 7 7 7 7 7 7 7	0 BL 7 3 5 3 5 2 4 1 2 1 5 1 4 2 4 1 4 1 3 1	9 11 15 12	34.1 27.5 28.9 25.9 24.2 18.2 11.3 22.0 7.1 12.5	5.8 3.9 2.4 4.0 3.9 1.9 3.2 2.0 1.5 2.5	3 AST 2.7 1.5 1.8 1.8 1.2 1.4 0.5 2.3 0.4 0.6	2.06 0.70 1.13 1.07 0.97 0.97 0.27 1.88 0.00 0.50	2.8 2.0 2.0 1.3 0.7 1.2 1.5 2.3 0.9 1.0	0.6 0.9 0.2 0.1 0.1 0.6 0.2 0.0 0.1	K P 6 1 7 1 8 1 1 1 3 3 5 5 4	9.0 2.5 0.6 7.5 5.5 5.9 3.8 3.8 3.2 2.8	13C 13 10 7T 10 10 8 9 5C 6C	23 27 22 13 12 19 15 18 8C 8C	9 9C 12C 12C 11 6 6 7C 4C	FT/ 121 15 10 9T 130 13 11 9 8C 6C	13T 15 8 9T 9T 9 13 9 8C 10C	8C 5T 8 4T 5 7 3 10 3C 3C 3C	32C 36 25 18T 22C 27 19 24 15C 12C
Reed Gillom Edwards Griffiths Harrison Pettis Stepanova Timms Sarenac Williams Cleary	MIN 40 44 39 38 39 30 26 32 22 27 37	13 9 5 9 9 7 8 4 8 10 6	8 5 5 4 4 5 1 6 3 3 12	ST To 7 7 3 5 5 3 4 4 2 4 3 5 5 1 4 4 4 2 2 6 3 6 3 6 6 3 6 6 3 6 6 6 6 6 6 6 6	O BL 7 3 3 3 5 2 4 1 1 2 1 1 5 1 1 4 2 1 1 1 1 3 1 1 3 1 1	PTS 32 28 19 18 22 22 22 9 11 15 12 12	34.1 27.5 28.9 25.9 24.2 18.2 11.3 22.0 7.1 12.5 21.2	5.8 3.9 2.4 4.0 3.9 1.9 3.2 2.0 1.5 2.5	2.7 1.5 1.8 1.8 1.2 1.4 0.5 2.3 0.4 0.6 3.2	2.06 0.70 1.13 1.07 0.97 0.97 0.27 1.88 0.00 0.50 1.42	10 2.8 2.0 2.0 1.3 0.7 1.2 1.5 2.3 0.9 1.0 0.6	BL 0.6 0.9 0.2 0.1 0.1 0.6 0.2 0.0 0.1	K P 6 1 7 1 8 1 1 3 0 3 3 5 3 4 8	9.0 2.5 0.6 7.5 5.5 5.9 3.8 3.8 3.2 2.8 2.4	13C 13 10 7T 10 10 8 9 5C 6C 4C	23 27 22 13 12 19 15 18 8C 8C 6C	9 9 9C 12C 11 6 6 7C 4C 3C	FT/ 121 15 10 9T 130 13 11 9 8C 4C	9T 9T 98 91 98 91 90 100 60	8C 5T 8 4T 5 7 3 10 3C 3C 12C	32C 36 25 18T 22C 27 19 24 15C 12C 12C
Reed Gillom Edwards Griffiths Harrison Pettis Stepanova Timms Sarenac Williams Cleary Head (TOT)	MIN 40 44 39 38 39 30 26 32 22 27 37 23	13 9 5 9 9 7 8 4 8 10 6 3	AST 8 5 5 4 4 5 1 6 3 3 12 4	ST To 7 7 7 7 7 7 7 7 7 7 7 7 7 7 7 7 7 7	O BL 7 3 3 5 2 4 1 1 2 1 5 1 4 2 1 4 1 1 4 1 1 3 1 1 3 1 0	PTS 32 28 19 18 22 22 9 11 15 12 12 6	34.1 27.5 28.9 25.9 24.2 18.2 11.3 22.0 7.1 12.5 21.2 8.8	5.8 3.9 2.4 4.0 3.9 1.9 3.2 2.0 1.5 2.5 1.1	3 AST 2.7 1.5 1.8 1.8 1.2 1.4 0.5 2.3 0.4 0.6 3.2 0.9	2.06 0.70 1.13 1.07 0.97 0.97 0.27 1.88 0.00 0.50 1.42 0.24	10 2.8 2.0 2.0 1.3 0.7 1.2 1.5 2.3 0.9 1.0 0.6 0.6	BL 0.6 0.9 0.2 0.1 0.1 0.6 0.2 0.0 0.1 0.0	K P 6 1 7 1 8 1 1 3 (3 3 5 5 4 8 0	9.0 2.5 0.6 7.5 5.5 5.9 3.8 3.2 2.8 2.4 1.6	13C 13 10 7T 10 10 8 9 5C 6C	23 27 22 13 12 19 15 18 8C 8C	9 9C 12C 12C 11 6 6 7C 4C	FT/ 121 15 10 9T 130 13 11 9 8C 6C	13T 15 8 9T 9T 9 13 9 8C 10C	8C 5T 8 4T 5 7 3 10 3C 3C 3C	32C 36 25 18T 22C 27 19 24 15C 12C
Reed Gillom Edwards Griffiths Harrison Pettis Stepanova Timms Sarenac Williams Cleary Head (TOT) Head (PHO)	MIN 40 44 39 38 39 30 26 32 22 27 37 23 23	13 9 5 9 9 7 8 4 8 10 6 3 3	AST 8 5 5 4 4 5 1 6 3 3 12 4 4 4	ST T 7 7 7 7 7 7 7 7 7 7 7 7 7 7 7 7 7 7	O BL 7 3 5 3 5 2 4 1 2 1 5 1 4 2 4 1 4 1 3 1 3 1 0 0	PTS 32 28 19 18 22 22 9 11 15 12 6 6	34.1 27.5 28.9 25.9 24.2 18.2 11.3 22.0 7.1 12.5 21.2 8.8 8.8	5.8 3.9 2.4 4.0 3.9 1.9 3.2 2.0 1.5 2.5 1.1	3 AST 2.7 1.5 1.8 1.8 1.2 1.4 0.5 2.3 0.4 0.6 3.2 0.9 0.9	\$TL 2.06 0.70 1.13 1.07 0.97 0.97 0.27 1.88 0.00 0.50 1.42 0.24 0.24	10 2.8 2.0 2.0 1.3 0.7 1.2 1.5 2.3 0.9 1.0 0.6 0.6	BL 0.6 0.9 0.2 0.1 0.1 0.6 0.2 0.0 0.1 0.0 0.0	K P 6 1 7 1 8 1 1 3 0 5 5 5 4 8 0 0	9.0 2.5 0.6 7.5 5.5 5.9 3.8 3.8 3.2 2.8 2.4 1.6	13C 13 10 7T 10 10 8 9 5C 6C 4C 6	23 27 22 13 12 19 15 18 8C 8C 6C 11	9 9C 12C 11 6 6 7C 4C 3C 8	FT/ 121 15 10 9T 13(13 11 9 8C 6C 4C 8	13T 15 8 9T 9T 9 13 9 8C 10C 6C 6	8C 5T 8 4T 5 7 3 10 3C 3C 12C 7	32C 36 25 18T 22C 27 19 24 15C 12C 12C
Reed Gillom Edwards Griffiths Harrison Pettis Stepanova Timms Sarenac Williams Cleary Head (TOT) Head (PHO) Kubik (TOT)	MIN 40 44 39 38 39 30 26 32 22 27 37 23 23 8	13 9 5 9 9 7 8 4 8 10 6 3 3 2	AST 8 5 5 4 4 5 1 6 3 3 12 4	ST TO 7 3 5 5 3 4 4 4 2 3 5 5 1 4 4 4 2 2 6 6 1 1 2 6 6 1 1 1 2 6 6 1 1 1 2 6 6 1 1 1 1	O BL 7 3 5 3 5 2 4 1 1 2 1 5 1 4 2 4 4 1 4 1 1 3 1 3 1 0 0 0 1	PTS 32 28 19 18 22 22 9 11 15 12 6 6 4	34.1 27.5 28.9 25.9 24.2 18.2 11.3 22.0 7.1 12.5 21.2 8.8 8.8 4.8	5.8 3.9 2.4 4.0 3.9 1.9 3.2 2.0 1.5 2.5 1.1 1.1	3 AST 2.7 1.5 1.8 1.8 1.2 1.4 0.5 2.3 0.4 0.6 3.2 0.9 0.9	\$TL 2.06 0.70 1.13 1.07 0.97 0.97 0.27 1.88 0.00 0.50 1.42 0.24 0.24	2.8 2.0 2.0 1.3 0.7 1.2 1.5 2.3 0.9 1.0 0.6 0.6 0.6	BL 0.6 0.9 0.2 0.1 0.1 0.6 0.2 0.0 0.1 0.0 0.0	K P 6 1 7 1 8 1 1 3 0 3 3 5 5 4 8 0 0 0 0	9.0 2.5 0.6 7.5 5.5 5.9 3.8 3.2 2.8 2.4 1.6 1.6	13C 13 10 7T 10 10 8 9 5C 6C 4C	23 27 22 13 12 19 15 18 8C 8C 6C	9 9 9C 12C 11 6 6 7C 4C 3C	FT/ 121 15 10 9T 130 13 11 9 8C 4C	13T 15 8 9T 9T 9 13 9 8C 10C 6C 6	8C 5T 8 4T 5 7 3 10 3C 3C 12C	32C 36 25 18T 22C 27 19 24 15C 12C 12C
Reed Gillom Edwards Griffiths Harrison Pettis Stepanova Timms Sarenac Williams Cleany Head (TOT) Head (PHO) Kubik (PHO)	## 40 44 39 38 39 30 26 32 22 27 37 23 23 8 8 8	18 REB 13 9 5 9 9 7 8 4 8 10 6 3 3 2 2	AST 8 5 5 4 4 5 1 6 3 3 12 4 4 1 1	ST TO 7 3 5 5 3 4 4 4 2 3 5 5 1 4 4 4 2 2 3 6 6 1 1 2 2 6 6 1 1 2 2 6 0 1 1 0 0 1 1 0 0 1 1 0 0 1 1	O BL 7 3 5 3 5 2 4 1 2 1 5 1 4 2 4 1 5 1 6 1 7 0 7 0 7 0 7 0 7 0 7 0 7 0 7 0 7 0 7 0	PTS 32 28 19 18 22 22 9 11 15 12 6 6 4 4	34.1 27.5 28.9 25.9 24.2 18.2 11.3 22.0 7.1 12.5 21.2 8.8 8.8 4.8	5.8 3.9 2.4 4.0 3.9 1.9 3.2 2.0 1.5 2.5 1.1 1.1 0.5 0.5	3 AST 2.7 1.5 1.8 1.8 1.2 1.4 0.5 2.3 0.4 0.6 3.2 0.9 0.9	STL 2.06 0.70 1.13 1.07 0.97 0.97 0.27 1.88 0.00 0.50 1.42 0.24 0.24 0.00 0.00	2.8 2.0 2.0 1.3 0.7 1.2 1.5 2.3 0.9 1.0 0.6 0.6 0.6 0.8	BL 0.6 0.9 0.2 0.1 0.1 0.6 0.2 0.0 0.1 0.0 0.0 0.0	K P 66 1 77 1 88 1 133 6 55 5 44 8 0 0 0 0	9.0 2.5 0.6 7.5 6.5 5.9 3.8 3.2 2.8 2.4 1.6 1.5	13C 13 10 7T 10 10 8 9 5C 6C 4C 6	23 27 22 13 12 19 15 18 8C 8C 6C 11	11C 12C 9 9C 12C 11 6 6 7C 4C 3C 8	FT/ 121 15 10 9T 13(13 11 9 8C 6C 4C 8	9T 91 133 9 8C 10C 6C 6	8 AST 8C 5T 8 4T 5 7 3 10 3C 3C 12C 7	32C 36 25 18T 22C 27 19 24 15C 12C 12C 15 4C
Reed Gillom Edwards Griffiths Harrison Pettis Stepanova Timms Sarenac Williams Cleary Head (TOT) Head (PHO) Kubik (TOT) Kubik (PHO) Wilson	40 44 39 38 39 30 26 32 22 27 37 23 23 8 8	REB 13 9 5 9 9 7 8 4 8 10 6 3 3 2 2 1	85 5 4 4 5 1 6 3 3 12 4 4 1 1 1	ST TO 7 7 3 5 5 3 5 5 4 4 4 2 4 4 3 5 5 6 6 6 6 6 6 6 6 6 6 6 6 6 6 6 6 6	O BL 7 3 3 5 2 4 1 1 2 1 5 1 4 2 4 1 1 4 1 1 3 1 1 3 1 1 2 0 0 1 0 0 0 0 0 0	PTS 32 28 19 18 22 22 9 11 15 12 6 6 4 4 2	34.1 27.5 28.9 25.9 24.2 18.2 11.3 22.0 7.1 12.5 21.2 8.8 4.8 4.8 3.0	5.8 3.9 2.4 4.0 3.9 1.9 3.2 2.0 1.5 2.5 1.1 1.1 0.5 0.5	3 AST 2.7 1.5 1.8 1.2 1.4 0.5 2.3 0.4 0.6 3.2 0.9 0.9 0.5 0.5	2.06 0.70 1.13 1.07 0.97 0.97 0.27 1.88 0.00 0.50 1.42 0.24 0.24 0.00 0.00	2.8 2.0 2.0 1.3 0.7 1.2 1.5 2.3 0.9 1.0 0.6 0.6 0.6 0.8 0.8	BL 0.6 0.9 0.2 0.1 0.1 0.6 0.2 0.0 0.1 0.0 0.0 0.0 0.0	K F 66 11 1 1 1 1 1 1 1 1 1 1 1 1 1 1 1 1	9.0 2.5 0.6 7.5 6.5 6.9 3.8 3.8 3.2 2.4 1.6 1.5 1.5 0.7	13C 13 10 7T 10 10 8 9 5C 6C 4C 6	23 27 22 13 12 19 15 18 8C 8C 6C 11	11C 12C 9 9C 12C 11 6 6 7C 4C 3C 8	FT/A 121 15 10 15 10 9T 13C 13C 13C 13C 6C 4C 8 4C 2T	9T 9T 9 13 9 8C 10C 6C 6 2C 2	8 AST 8C 5T 8 4T 5 7 3 10 3C 3C 12C 7	32C 36 25 18T 22C 27 19 24 15C 12C 12C 15 4C
Reed Gillom Edwards Criffiths Harrison Pettis Stepanova Timms Sarenac Williams Cleary Head (TOT) Head (PHO) Kubik (TOT) Kubik (PHO) Wilson MERCURY	40 44 39 38 39 30 26 32 22 27 37 23 23 8 8	13 9 5 9 7 8 4 8 10 6 3 3 2 2 1 40	AST 8 5 5 4 4 5 1 6 3 3 12 4 4 1 1 1 222	ST TO 7 7 3 5 5 3 5 5 4 4 4 2 3 5 5 1 1 2 2 6 6 6 6 6 6 6 6 6 6 6 6 6 6 6 6	0 BL 7 3 5 3 5 2 4 1 2 1 5 1 4 2 4 1 4 1 5 1 6 0 0 0 0 0 0 0	PTS 32 28 19 18 22 22 9 11 15 12 12 6 6 6 4 4 2 90	34.1 27.5 28.9 25.9 24.2 11.3 22.0 7.1 12.5 21.2 8.8 4.8 4.8 3.0 200.8	5.8 3.9 2.4 4.0 3.9 1.9 3.2 2.0 1.5 2.5 1.1 1.1 0.5 0.3 27.9	3 AST 2.7 1.5 1.8 1.2 1.4 0.5 2.3 0.4 0.6 3.2 0.9 0.9 0.5 0.5 0.5	\$TL 2.06 0.70 1.13 1.07 0.97 0.27 1.88 0.00 0.50 1.42 0.24 0.24 0.00 0.00 0.00 8.91	2.8 2.0 2.0 1.3 0.7 1.2 1.5 2.3 0.9 1.0 0.6 0.6 0.6 0.8 0.8	BL 0.6 0.9 0.2 0.1 0.1 0.6 0.2 0.0 0.0 0.0 0.0 0.0 0.0 0.0	K F 66 11 1 1 1 1 1 1 1 1 1 1 1 1 1 1 1 1	9.0 22.5 0.6 7.5 6.5 6.5 6.5 9.3 3.8 3.8 3.2 2.8 2.4 1.6 1.5 1.5 1.5 1.5 1.5 1.5 1.5 1.5	13C 13 10 7T 10 10 8 9 5C 6C 4C 6 1C 2	23 27 22 13 12 19 15 18 8C 8C 6C 11	9 9C 12C 12C 4C 3C 8 4C 2T 35	FTA 121 121 15 15 10 9T 130 13 11 9 8C 6C 4C 8 4C 2T 45	9T 9 13 9 8C 10C 6C 6 2C 2 47	8 AST 8C 5T 8 4T 5 7 3 10 3C 3C 12C 7	32C 36 25 18T 22C 27 19 24 15C 12C 12C 15 4C
Reed Gillom Edwards Griffiths Harrison Pettis Stepanova Timms Sarenac Williams Cleary Head (TOT) Head (PHO) Kubik (TOT) Kubik (PHO) Wilson	## 40	REB 13 9 5 9 7 8 4 8 10 6 3 3 2 2 1 40 43	85 5 4 4 5 1 6 3 3 12 4 4 1 1 1	ST TO 7 7 3 5 5 3 5 5 4 4 4 2 4 4 3 5 5 6 6 6 6 6 6 6 6 6 6 6 6 6 6 6 6 6	0 BL 7 3 5 3 5 2 4 1 2 1 5 1 4 2 4 1 4 1 5 1 6 0 0 0 0 0 0 0	PTS 32 28 19 18 22 22 9 11 15 12 6 6 4 4 2	34.1 27.5 28.9 25.9 24.2 18.2 11.3 22.0 7.1 12.5 21.2 8.8 4.8 4.8 3.0	5.8 3.9 2.4 4.0 3.9 1.9 3.2 2.0 1.5 2.5 1.1 1.1 0.5 0.3 27.9	3 AST 2.7 1.5 1.8 1.2 1.4 0.5 2.3 0.4 0.6 3.2 0.9 0.9 0.5 0.5 0.5	2.06 0.70 1.13 1.07 0.97 0.97 0.27 1.88 0.00 0.50 1.42 0.24 0.24 0.00 0.00	2.8 2.0 2.0 1.3 0.7 1.2 1.5 2.3 0.9 1.0 0.6 0.6 0.6 0.8 0.8	BL 0.6 0.9 0.2 0.1 0.1 0.6 0.2 0.0 0.0 0.0 0.0 0.0 0.0 0.0	K F 66 11 1 1 1 1 1 1 1 1 1 1 1 1 1 1 1 1	9.0 22.5 0.6 7.5 6.5 6.5 6.5 9.3 3.8 3.8 3.2 2.8 2.4 1.6 1.5 1.5 1.5 1.5 1.5 1.5 1.5 1.5	13C 13 10 7T 10 10 8 9 5C 6C 4C 6	23 27 22 13 12 19 15 18 8C 8C 6C 11	11C 12C 9 9C 12C 11 6 6 7C 4C 3C 8	FT/A 121 15 10 15 10 9T 13C 13C 13C 13C 6C 4C 8 4C 2T	9T 9T 9 13 9 8C 10C 6C 6 2C 2	8 AST 8C 5T 8 4T 5 7 3 10 3C 3C 12C 7	32C 36 25 18T 22C 27 19 24 15C 12C 12C 15 4C

Date 5/31	Opponent NEW YORK	Score 51- 48	W/L W	Record 1-0	Attend. 10,540	High Scorer Reed-22	Opponent High Scorer Johnson-14
6/3	@Houston	80- 62	W	2-0	12,385	Reed-32	Swoopes-31
6/6	@Utah	61- 76	Ĭ	2-1	4,520	Edwards-13, Reed-13	Williams-20
6/7	SEATTLE	82- 49	W	3-1	9,509	Reed-24	Vodichkova-12
6/10	@Los Angeles	57- 76	ï	3-2	6,349	Timms-11	Milton-17
6/13	@Portland	75- 69	w	4-2	7,738	Reed-23	Witherspoon-19
6/14	PORTLAND	81- 80(O		5-2	9,919	Gillom-28	Witherspoon-22
6/17	MINNESOTA	62- 69	', ii	5-3	10.498	Reed-22	Smith-26
6/20	@Minnesota	74- 55	W	6-3	6,461	Pettis-22	Lennox-14
6/22	@Charlotte	90- 57	W	7-3	8.425	Reed-32	Stinson-20
6/24	@Miami	67- 44	W	8-3	8,005	Edwards-12	Flores-8
6/25	@Cleveland	61- 64	ï	8-4	6,707	Reed-19	Brown-13, Nemcova-13, Melvin-13
6/28	@New York	69- 82	ī	8-5	13.054	Griffiths-17	Phillips-22
6/30	@Washington	66- 57	W	9-5	16,485	Reed-25	McCray-19
7/2	@Houston	58- 69	ï	9-6	13,865	Edwards-14	Cooper-20, Swoopes-20
7/6	DETROIT	81- 69	Ŵ	10-6	10,497	Reed-22	das Neves-12
7/8	@Indiana	66- 65	W	11-6	11,659	Sarenac-15	Grubin-18, Maxwell-18
7/11	MINNESOTA	64- 54	W	12-6	9,675	Harrison-22	Smith-24
7/13	SACRAMENTO	72- 64	W	13-6	9.747	Reed-25	Holland-Corn-19
7/14	@Utah	84- 87	ï	13-7	6,984	Reed-25	Hlede-20
7/19	UTAH	86- 76	W	14-7	9,327	Reed-31	Williams-20
7/21	LOS ANGELES	68- 74	ï	14-8	11,053	Reed-21	Leslie-30
7/22	@Sacramento	60- 61	Ĺ	14-9	9,480	Reed-22	Griffith-21
7/24	CLEVELAND	67- 57	W	15-9	9,327	Reed-31	Wauters-14
7/26	INDIANA	79- 65	W	16-9	9,487	Reed-24	Wolters-18
7/28	@Seattle	65- 55	W	17-9	8,767	Reed-25	Campbell-14
7/30	SACRAMENTO	63- 70	Ĺ	17-10	11,337	Gillom-23	Griffith-16
8/1	ORLANDO	84- 77	W	18-10	9,564	Gillom-28	A. Johnson-24
8/3	SEATTLE	85- 63	W	19-10	9,439	Edwards-15, Harrison-15	Barnes-17
8/5	LOS ANGELES	63- 77	ï	19-11	11,390	Reed-25	Leslie-22
8/7	HOUSTON	54- 71	ī	19-12	10,770	Reed-21	Thompson-26
8/9	@Portland	68- 60	W	20-12	9,469	Reed-18	Nygaard-14
-, -	O	00		'	-,0		



The 2001 season marked the fifth anniversary of the Phoenix Mercury and the WNBA. One of eight inaugural members of the league, the Mercury has seen the league raise the level of competition and expand to 16 teams over the years. Phoenix boasts and 83-71 overall record and captured a Western Conference title in 1997 and a trip to the WNBA finals in 1998.

On January 8, 2001, the Phoenix Mercury named **Cynthia Cooper** the second head coach in franchise history. Cooper, winner of four straight WNBA titles with the Houston Comets and two-time league MVP, took over for Cheryl Miller, who resigned following the 2000 season. Cooper guided the Mercury to a 13-19 record and a fifth-place finish in the Western Conference.

As a team, the Mercury enjoyed the longest winning streak in franchise history from July 14-27, where they won five games in a row This included two game-winning shots by fifth-year veteran **Jennifer Gillom**, who hit buzzer-beaters to defeat Detroit and Seattle during that streak. Another highlight saw all five starters score in double figures for the first time in Mercury history as Phoenix downed Minnesota on 7/14/01. Eight different players led the team in scoring throughout the year while ten different players led in rebounds.

Individually, **Maria Stepanova** (.507) and **Trisha Fallon** (.490) ranked among league leaders in field goal percentage while point guards **Kristen Veal** (4.3) and **Michele Timms** (4.1) finished fifth and sixth, respectively, among assist leaders. Veal also ranked first among WNBA rookies in the assist category. **Lisa Harrison** ranked eighth among WNBA free throw shooters with a .864 percentage.

Three of the original Mercury members, continued to make headlines in 2001. **Bridget Pettis** saw action in all 32 games in 2001, extending her streak to 154 games played over five seasons in the WNBA. She joins a select group of just six players who have appeared in every game in WNBA history. Jennifer Gillom notched her 2,000th career point on 6/10/01, becoming only the third player in WNBA history to reach this milestone. Michele Timms capped off her professional career and the 2001 season on 'Michele Timms Night' by hitting a three pointer with 7.5 seconds left in the 56-38 victory over Houston on 8/14/01.

Off the court, the Mercury continued their strong showing in the community with various appearances and programs. Mercury players volunteered their time at events such as spaghetti dinners, hospital visits, book drives, kid's clinics and Boys and Girls Club visits. For the month of July, Michele Timms was named the WNBA's Hometown Hero, honoring a player who donates time and energy to their local community. A \$5,000 check was presented in her name to the Mary Cobb 'Building Dream' Foundation, a program created by Cynthia Cooper that raises funds for breast cancer patients.



2001 (13-19)

ROW ONE: Adriana Moises, Bridget Pettis, Jennifer Gillom, Ilona Korstine, Kristen Veal, Michele Timms.

ROW TWO: Equipment Manager Val Turik, Trainer Carolyn Griffiths, Head Coach Cynthia Cooper, Lisa Harrison,
Slobodanka Tuvic, Maria Stepanova, Trisha Fallon, Adrian Williams, Jaynetta Saunders,
Assistant Coach Carrie Graf, Assistant Coach Eric Cooper.

2001 MERCURY FINAL STATISTICS

				FIE	LD G		3-P	POINT	FG	FREE T	HROWS	S RI	EBOUI	NDS								
PLAYER	G	GS	MIN	FG	FGA		FG	FGA		FT F	TA PCT	OF	F DEF		AST	PF	DQ	STL	TO	BLK	PTS	AVG
Gillom	32	32	858	150	355	.423	24	70	.343		96 .740	36		127	35	91	1	31	71	19	395	12.3
Stepanova	32	31	815	143	282	.507	0	2	.000		78 .615	66		201	41	110	3	43	50	64	334	10.4
Fallon	31	16	841	127	259	.490	15	37	.405		.815	35		77	33	43	0	35	47	12	322	10.4
Harrison	32	32	915	96	223	.430	3	9	.333		9 .864			139	52	58	0	39	49	1	246	7.7
Moises Pinto	7	0	123	14	36	.389	4	12	.333		12 .750		12	16	17	11	0	6	16	0	41	5.9
Pettis	32	1	497	53	159	.333	20	63	.317		6 .821	30		60	50	47	1	28	38	4	172	5.4
Timms	21	18	408	38	110	.345	14	46	.304		.800		34	45	87	42	0	21	42	2	98	4.7
Veal	29	14	658	35	125	.280	14	50	.280		2 .762	14		60	125	58	0	33	82	4	116	4.0
Williams	25	1	375	38	113	.336	0	0	-		28 .714	21	54	75	11	43	0	15	34	5	96	3.8
Reed	1	0	13	1	8	.125	0	0		1	1 1.000		3	3	0	0	0	0	0	0	3	3.0
Saunders	28	6	253	25	77	.325	1	3	.333		.680			40	7	28	0	10	14	8	68	2.4
Tuvic	30	0	325	13	42	.310	0	0			9 .475	18		63	17	49	0	16	28	17	54	1.8
Korstine	12	0	75	7_	25	.280	1	3	.333		7 .857	6	5	11	5	4	0	3	9	0	21	1.8
MERCURY	32		6450	767	1894		101		.323		87 .731	300		942		625	6	292	519	138	2064	64.5
OPPONENTS	32		6450	785	1892	.415	137	391	.350	462 5	84 .791	333	698	1031	524	603	4	283	517	127	2169	67.8
		_	SINGL	E-GA	ме н	IGHS -	_		_	– AVER	AGE PE	R GA	ME				_	– CA	REE	RHIGH	s	
PLAYER	MIM					IGHS - BL P		MIN			AGE PE	R GA	ME BLK	PTS	F	G F	 GA	– CA FT	REEI FTA			PTS
PLAYER Gillom	MIN 41		EB AST				rs	MIN 26.8	N RE	B AST					F (PTS 36
		l Ri	EB AST	ST	TO	BL P	rs 5		N RE	B AST	STL	TO	BLK	PTS		3 2	GΑ	FT	FTA	REB	AST	
Gillom	41	I RI	EB AST 1 4 1 5	ST 4	TO 7	BL P 1 3 2	rs 5 0	26.8	N RE 3 4.0 5 6.3	B AST 0 1.1 3 1.3	STL 0.97	TO 2.2	BLK 0.59	PTS 12.3	1.	3 2 C 1	GA	FT 12	FTA 15	REB 15	AST 5	36
Gillom Stepanova Fallon Harrison	41 39 42 42	1 RI	EB AST 1 4 1 5 7 3 9 4	ST 4 5 4 3	TO 7 4	BL P1 3 2 5 2 2 2 1 1	5 0 4 5	26.8 25.5 27.1 28.6	N RE 3 4.0 5 6.3 1 2.5 6 4.3	B AST 0 1.1 3 1.3 5 1.1 3 1.6	0.97 1.34 1.13 1.22	2.2 1.6 1.5 1.5	BLK 0.59 2.00 0.39 0.03	PTS 12.3 10.4 10.4 7.7	1: 9: 8: 1:	3 2 C 1 C 1	GA 27 7C 5C 5C	FT 12 6 8C 12	15 11 9C 13	15 13 7C 9T	5 5 5 4 5	36 20C 24C 22
Gillom Stepanova Fallon Harrison Moises Pinto	41 39 42 42 22	1 RI	EB AST 1 4 1 5 7 3 9 4 5 5	5 4 5 4 3 2	7 4 5 5 4	BL P1 3 2 5 2 2 2 1 1 0 1	5 0 4 5 3	26.8 25.5 27.1 28.6 17.6	N RE 3 4.0 5 6.3 1 2.5 6 4.3 6 2.3	B AST 0 1.1 3 1.3 5 1.1 3 1.6 3 2.4	0.97 1.34 1.13 1.22 0.86	2.2 1.6 1.5 1.5 2.3	BLK 0.59 2.00 0.39 0.03 0.00	PTS 12.3 10.4 10.4 7.7 5.9	1: 9: 8: 1: 4:	3 2 C 1 C 1 D 1	GA 27 7C 5C 5C	FT 12 6 8C 12 3C	15 11 9C 13 4C	15 13 7C 9T 5C	5 5C 4 5 5C	36 20C 24C 22 13C
Gillom Stepanova Fallon Harrison	41 39 42 42	1 RI	EB AS1 1 4 1 5 7 3 9 4 5 5 3 5	ST 4 5 4 3	7 4 5 5 4 4	BL P1 3 2 5 2 2 2 1 1	5 0 4 5 3	26.8 25.5 27.1 28.6 17.6	N RE 3 4.0 5 6.3 1 2.5 6 4.3 6 2.3 7 1.9	B AST 0 1.1 3 1.3 5 1.1 3 1.6 3 2.4	0.97 1.34 1.13 1.22	1.6 1.5 1.5 2.3 1.2	BLK 0.59 2.00 0.39 0.03	PTS 12.3 10.4 10.4 7.7 5.9 5.4	1: 9: 8: 1:	3 2 C 1 C 1 D 1	GA 27 7C 5C 5C	FT 12 6 8C 12	15 11 9C 13 4C 13	15 13 7C 9T 5C 9	5 5C 4 5 5C 7	36 20C 24C 22 13C 27
Gillom Stepanova Fallon Harrison Moises Pinto Pettis Timms	41 39 42 42 22 29 31	1 RI	EB AS1 1 4 1 5 7 3 9 4 5 5 8 5 7	5T 4 5 4 3 2 3 4	7 4 5 5 4 4 7	BL P1 3 2 5 2 2 2 1 1 0 1 1 2 1 1	5 0 4 5 3 6 4	26.8 25.5 27.1 28.6 17.6 15.5	N RE 3 4.0 5 6.3 1 2.1 6 4.3 6 2.3 1 2.1	B AST 0 1.1 3 1.3 5 1.1 3 1.6 3 2.4 9 1.6 1 4.1	5TL 0.97 1.34 1.13 1.22 0.86 0.88 1.00	1.6 1.5 1.5 2.3 1.2 2.0	BLK 0.59 2.00 0.39 0.03 0.00 0.13 0.10	PTS 12.3 10.4 10.4 7.7 5.9 5.4 4.7	1: 9: 8: 1: 4: 1: 9:	3 2 C 1 C 1 D 1 C 9	GA 27 7C 5C 5C 9C 19	FT 12 6 8C 12 3C 11 6	15 11 9C 13 4C 13 9	15 13 7C 9T 5C 9	5 5C 4 5 5C 7 10	36 20C 24C 22 13C 27 24
Gillom Stepanova Fallon Harrison Moises Pinto Pettis Timms Veal	41 39 42 42 22 29 31 36	1 RI	EB AS1 1 4 1 5 7 3 9 4 5 5 6 7 6 10	5T 4 5 4 3 2 3 4 5	7 4 5 5 4 4 7 6	BL P1 3 2 5 2 2 2 1 1 0 1 1 2 1 1 3 1	5 0 4 5 3 6 4	26.8 25.5 27.1 28.6 17.6 15.5 19.4 22.7	N RE 8 4.05 6.35 6.35 4.35 6.35 4.35 6.35 1.55 1.55 1.55 1.57 2.11	B AST 0 1.1 3 1.3 5 1.1 3 1.6 3 2.4 9 1.6 1 4.1 1 4.3	5TL 0.97 1.34 1.13 1.22 0.86 0.88 1.00 1.14	2.2 1.6 1.5 1.5 2.3 1.2 2.0 2.8	BLK 0.59 2.00 0.39 0.03 0.00 0.13 0.10 0.14	PTS 12.3 10.4 10.4 7.7 5.9 5.4 4.7 4.0	1: 9: 8: 1: 4: 1: 9: 6:	2 1 C 1 C 1 C 1 C 1 C 1 C 1 C 1 C 1 C 1	GA 27 7C 5C 5C 9C 19	FT 12 6 8C 12 3C 11 6 4C	15 11 9C 13 4C 13 9 6C	15 13 7C 9T 5C 9 9	5 5C 4 5 5C 7 10 10C	36 20C 24C 22 13C 27 24 16C
Gillom Stepanova Fallon Harrison Moises Pinto Pettis Timms Veal Williams	41 39 42 42 22 29 31 36 27	1 RI	EB AST 1 4 1 5 7 3 9 4 5 5 8 5 7 6 10 7 2	5T 4 5 4 3 2 3 4 5 3	7 4 5 5 4 4 7 6 4	BL P1 3 2 5 2 2 2 1 1 0 1 1 2 1 1 3 1 1 1	5 0 4 5 5 3 6 6 4 6 6 2	26.8 25.5 27.1 28.6 17.6 15.5 19.4 22.7	N RE 3 4.0 5 6.3 6 2.1 6 2.1 6 2.3 6 2.3 7 2.1 7 2.1 7 3.0	B AST 0 1.1 3 1.3 5 1.1 3 1.6 3 2.4 9 1.6 1 4.1 4.3 0 0.4	5TL 0.97 1.34 1.13 1.22 0.86 0.88 1.00 1.14 0.60	10 2.2 1.6 1.5 1.5 2.3 1.2 2.0 2.8 1.4	BLK 0.59 2.00 0.39 0.03 0.00 0.13 0.10 0.14 0.20	PTS 12.3 10.4 10.4 7.7 5.9 5.4 4.7 4.0 3.8	1: 9: 8: 1: 4: 4: 9: 6:	2 1 1 1 1 1 1 1 1 1 1 1 1 1 1 1 1 1 1 1	GA 27 7C 5C 5C 9C 19 18 9C 2C	12 6 8C 12 3C 11 6 4C 8C	15 11 9C 13 4C 13 9 6C 8C	REB 15 13 7C 9T 5C 9 9 6C 10	AST 5 5C 4 5 5C 7 10 10C 3	36 20C 24C 22 13C 27 24 16C 12T
Gillom Stepanova Fallon Harrison Moises Pinto Pettis Timms Veal Williams Reed	41 39 42 42 22 29 31 36 27 13	1 RI	EB AST 1 4 1 5 7 3 9 4 5 5 5 5 6 7 6 10 7 2	5T 4 5 4 3 2 3 4 5 3 0	7 4 5 5 4 4 7 6 4 0	BL P1 3 2 5 2 2 2 1 1 0 1 1 2 1 1 3 1 1 1 0 3	5 0 4 5 5 3 6 6 4 6 6 2 3 5	26.8 25.5 27.1 28.6 17.6 15.5 19.4 22.7 15.0	N RE 8 4.6 5 6.3 6 2.5 6 2.3 6 2.3 6 2.3 7 2.1 7 2.1 7 2.1 7 3.0 0 3.0	B AST 0 1.1 3 1.3 5 1.1 6 2.4 9 1.6 1 4.1 4.3 0 0.4 0 0.0	0.97 1.34 1.13 1.22 0.86 0.88 1.00 1.14 0.60 0.00	10 2.2 1.6 1.5 1.5 2.3 1.2 2.0 2.8 1.4 0.0	BLK 0.59 2.00 0.39 0.03 0.00 0.13 0.10 0.14 0.20 0.00	PTS 12.3 10.4 10.4 7.7 5.9 5.4 4.7 4.0 3.8 3.0	1: 9: 8: 1: 4: 4: 5: 6: 6: 6:	20 11 C 11 C 12 C 19 C 19 C 19 C 19 C 19 C 19 C 19 C 19	GA 27 7C 5C 5C 9C 19 18 9C 2C	FT 12 6 8C 12 3C 11 6 4C 8C 11	15 11 9C 13 4C 13 9 6C 8C 12	REB 15 13 7C 9T 5C 9 9 6C 10	5 5C 4 5 5C 7 10 10C 3 8	36 20C 24C 22 13C 27 24 16C 12T 32
Gillom Stepanova Fallon Harrison Moises Pinto Pettis Timms Veal Williams Reed Saunders	41 39 42 42 22 29 31 36 27 13 26	1 RI	EB AST 1 4 1 5 7 3 9 4 5 5 5 5 7 6 10 7 2 9 9 2	5T 4 5 4 3 2 3 4 5 3 0 2	7 4 5 5 4 4 7 6 4 0 2	BL P1 3 2 5 2 2 2 1 1 0 1 1 2 1 1 3 1 1 1 0 3 2 1	5 0 4 5 5 3 6 6 4 6 6 2 3 5 2	26.8 25.5 27.1 28.6 17.6 15.5 19.4 22.7 15.0 9.0	N RE 3 4.0 5 6.3 6 2.1 6 2.1 6 2.1 7 2.1 7 2.1 7 2.1 7 2.1 1.4	B AST 0 1.1 3 1.3 5 1.1 1.6 3 2.4 9 1.6 1 4.1 1 4.3 0 0.4 0 0.0 4 0.3	0.97 1.34 1.13 1.22 0.86 0.88 1.00 1.14 0.60 0.00 0.36	10 2.2 1.6 1.5 1.5 2.3 1.2 2.0 2.8 1.4 0.0 0.5	BLK 0.59 2.00 0.39 0.03 0.00 0.13 0.10 0.14 0.20 0.00 0.29	PTS 12.3 10.4 10.4 7.7 5.9 5.4 4.7 4.0 3.8 3.0 2.4	1: 9: 8: 1: 4: 4: 5: 6: 6: 6: 1:	20 11 C 11 C 11 C 12 C 13 C 13 C 13 C 13 C 13 C 13 C 13 C 13	GA 27 7C 5C 5C 9C 19 18 9C 2C 23	FT 12 6 8C 12 3C 11 6 4C 8C 11 5C	15 11 9C 13 4C 13 9 6C 8C 12 6C	REB 15 13 7C 9T 5C 9 9 6C 10 13	5 5C 4 5 5C 7 10 10C 3 8 2C	36 20C 24C 22 13C 27 24 16C 12T 32 12C
Gillom Stepanova Fallon Harrison Moises Pinto Pettis Timms Veal Williams Reed Saunders Tuvic	41 39 42 42 22 29 31 36 27 13 26 28	1 Ri	EB AST 1 4 1 5 7 3 4 4 5 5 5 5 5 7 6 10 7 2 2 7 3 9 2 7 3	5T 4 5 4 3 2 3 4 5 3 0 2 3	7 4 5 5 4 4 7 6 4 0 2 4	BL PT 3 2 2 5 2 2 2 1 1 1 0 1 1 2 1 1 3 1 1 0 3 2 1 3 8	rs 5 0 4 5 3 6 4 6 2 2 3	26.8 25.5 27.1 28.6 17.6 15.5 19.4 22.7 15.0 9.0	N RE 8 4.0 5 6.3 6 2.5 6 2.3 6 2.3 6 2.3 7 2.1 7 2.1 7 2.1 7 2.1 7 2.1 8 2.1 8 2.1 9 3.0 9 5.0 9 5	B AST 0 1.1 3 1.3 5 1.1 3 1.6 3 2.4 9 1.6 1 4.1 1 4.3 0 0.4 0 0.0 4 0.3 1 0.6	0.97 1.34 1.13 1.22 0.86 0.88 1.00 1.14 0.60 0.00 0.36 0.53	TO 2.2 1.6 1.5 1.5 2.3 1.2 2.0 2.8 1.4 0.0 0.5 0.9	BLK 0.59 2.00 0.39 0.03 0.00 0.13 0.10 0.14 0.20 0.00 0.29	PTS 12.3 10.4 10.4 7.7 5.9 5.4 4.7 4.0 3.8 3.0 2.4 1.8	1: 9: 8: 1: 4: 1: 9: 6: 6: 6: 1: 4: 4: 3:	3 2 1 C 1 C 1 C 1 C 1 C 1 C 1 C 1 C 1 C 1	GA 27 7C 5C 5C 5C 9C 19 18 9C 22 23 9C	FT 12 6 8C 12 3C 11 6 4C 8C 11 5C 4C	15 11 9C 13 4C 13 9 6C 8C 12 6C 10C	REB 15 13 7C 9T 5C 9 6C 10 13 9C 7C	AST 5 5 5 C 4 5 5 C 7 10 10 C 3 8 2 C 3 C	36 20C 24C 22 13C 27 24 16C 12T 32 12C 8C
Gillom Stepanova Fallon Harrison Moises Pinto Pettis Timms Veal Williams Reed Saunders Tuvic Korstine	41 39 42 42 22 29 31 36 27 13 26 28 21	I RI	EB AST 1 4 1 5 7 3 9 4 5 5 8 5 7 6 10 7 2 7 3 9 2 7 3 2 3	5T 4 5 4 3 2 3 4 5 3 0 2 3 3	7 4 5 5 4 4 7 6 4 0 2 4 2	BL PT 3 2 2 5 2 2 2 1 1 1 0 1 1 2 1 1 3 1 1 0 3 2 1 3 8 0 6	55 0 4 55 3 6 4 6 6 2 3 3 5 3 6	26.8 25.5 27.1 28.6 17.6 15.5 19.4 22.7 15.0 10.8 6.3	N RE 88 4.0 6.3 6.3 6.3 6.3 6.3 6.3 6.3 6.3	B AST 0 1.1 3 1.3 5 1.1 3 1.6 3 2.4 0 1.6 1 4.1 1 4.3 0 0.4 0 0.0 4 0.3 1 0.6 9 0.4	0.97 1.34 1.13 1.22 0.86 0.88 1.00 1.14 0.60 0.00 0.36 0.53 0.25	TO 2.2 1.6 1.5 1.5 2.3 1.2 2.0 2.8 1.4 0.0 0.5 0.9 0.8	BLK 0.59 2.00 0.39 0.03 0.00 0.13 0.10 0.14 0.20 0.00 0.29 0.57 0.00	PTS 12.3 10.4 10.4 7.7 5.9 5.4 4.7 4.0 3.8 3.0 2.4 1.8 1.8	1: 9: 8: 1: 4: 1: 9: 6: 6: 6: 1: 4: 3: 2:	3 2 1 C 1 C 1 C 1 C 1 C 1 C 1 C 1 C 1 C 1	GA 27 7C 5C 5C 5C 9C 19 18 9C 22C 23 9C 6C	FT 12 6 8C 12 3C 11 6 4C 8C 11 5C 4C 3C	15 11 9C 13 4C 13 9 6C 8C 12 6C 10C 4C	REB 15 13 7C 9T 5C 9 6C 10 13 9C 7C 2C	AST 5 5C 4 5 5C 7 10 10C 3 8 2C 3C 3C	36 20C 24C 22 13C 27 24 16C 12T 32 12C 8C 6C
Gillom Stepanova Fallon Harrison Moises Pinto Pettis Timms Veal Williams Reed Saunders Tuvic	41 39 42 42 22 29 31 36 27 13 26 28	1 1 1 1 1 1 1 1 1 1 1 1 1 1 1 1 1 1 1	EB AST 1 4 1 5 7 3 9 4 5 5 5 7 6 10 7 2 7 3 9 2 7 3 2 3 8 24	5T 4 5 4 3 2 3 4 5 3 0 2 3	7 4 5 5 4 4 7 6 4 0 2 4	BL PT 3 2 2 5 2 2 2 1 1 1 0 1 1 2 1 1 3 1 1 0 3 2 1 3 8	55 0 4 5 3 6 4 6 6 2 8 2 8 9	26.8 25.5 27.1 28.6 17.6 15.5 19.4 22.7 15.0 9.0	N RE 8 4.0 6.3 6.3 6.3 6.3 6.3 6.3 6.3 6.3 6.3 6.3	B AST 0 1.1 3 1.3 5 1.1 3 1.6 3 2.4 9 1.6 1 4.1 1 4.3 0 0.4 0 0.0 4 0.3 1 0.6 9 0.4 4 16.1	0.97 1.34 1.13 1.22 0.86 0.88 1.00 1.14 0.60 0.00 0.36 0.53 0.25 9.13	TO 2.2 1.6 1.5 1.5 2.3 1.2 2.0 2.8 1.4 0.0 0.5 0.9	BLK 0.59 2.00 0.39 0.03 0.00 0.13 0.10 0.14 0.20 0.00 0.29	PTS 12.3 10.4 10.4 7.7 5.9 5.4 4.7 4.0 3.8 3.0 2.4 1.8	1: 9: 8: 1: 4: 1: 9: 6: 6: 6: 1: 4: 4: 3:	3 2 1 1 C C C C C C C C C C C C C C C C C	GA 27 7C 5C 5C 5C 9C 19 18 9C 22 23 9C	FT 12 6 8C 12 3C 11 6 4C 8C 11 5C 4C	15 11 9C 13 4C 13 9 6C 8C 12 6C 10C	REB 15 13 7C 9T 5C 9 6C 10 13 9C 7C	AST 5 5 5 C 4 5 5 C 7 10 10 C 3 8 2 C 3 C	36 20C 24C 22 13C 27 24 16C 12T 32 12C 8C

(C=Set/T=Tied this season)

			Team/				High	High	High	Opponent	
Date	Opponent UTAH	W/L	Орр	Home ()-1	Road 0-0	Total 0-1	Scoring Edwards-15	Rebounds	Assists	Scoring Goodson-16	Attendance
May 30	@Seattle	L	62-81 70-83	0-1	0-0	0-1	Edwards/Harrison-14	Stepanova-7 Pettis-8	Cleary-3 Veal-5	Jackson-21	9,057
May 31 Jun 2	@Seallie @Minnesota	W	70 - 83 89-80	0-1	1-1	1-2	Pettis-26	Harrison-7	Cleary-6	Smith-22	7,567 10.040
Jun 4	@Portland	VV	69-71(OT)	0-1	1-7	1-3	Gillom-14	Gillom-11	Veal-5	Witherspoon-22	7,041
Jun 5	CHARLOTTE	W	76-69	1-1	1-2	2-3	Fallon-18		Veal-7	Stinson-21	7,041
Jun 10	HOUSTON	- 1	76-69 58-60	1-1	1-2	2-5 2-4	Gillom-15	Stepanova-8	Veal-10		
Jun 10 Jun 12	SACRAMENTO	L W	78-64	2-2	1-2	2 -4 3-4	Gillom-24	Harrison/Stepanova-6 Tuvic/Stepanova-7	Veal-10 Veal-9	Thompson-22 Griffith-17	8,883 7,113
Jun 14	@Sacramento	VV	70 - 04 59-81	2-2	1-3	3-5	Harrison-13	Stepanova-5	Veal-5	Griffith-15	5,611
		W		3-2	1-3	3-3 4-5		Williams-6			
Jun 16	ORLANDO NEW YORK	VV	72-68 70-95	3-2 3-3	1-3		Harrison-15 Pettis/Williams-12	Williams-7	Veal-8 Veal-3	Sales-14	8,323
Jun 21	SEATTLE	L		3-3	1-3	4-6	Fallon-12			Phillips-23	8,638
Jun 22 Jun 29	@Detroit	L	55-58 71-75	3-4 3-4	1-3	4-7 4-8	Gillom-25	Stepanova-6 Gillom-9	Timms-5	Jackson-17	7,123
		L			1-4		Fallon-18		Timms-5	Kingi-25 R. Williams-21	6,716
Jul 1	@Indiana	L	78-86(OT)	3-4		4-9		Stepanova-9	Timms-7		7,459
Jul 4	MIAMI	W	60-47	4-4	1-5	5-9	Veal-16	Gillom/Stepanova-5	Veal-4	Baranova-12	6,680
Jul 5	@Los Angeles	L	50-73	4-4	1-6	5-10	Williams-12	Fallon/Stepanova-5	Korstine/Timms-3	Leslie-23	6,591
Jul 7	WASHINGTON	W	66-52	5-4	1-6	6-10	Fallon-16	Stepanova-9	Timms-6	McCray-10	7,463
Jul 11	LOS ANGELES	Ļ	61-75	5-5	1-6	6-11	Gillom-15	Gillom/Timms-6	Veal-7	Figgs-16	7,649
Jul 13	@Cleveland	L	61-69	5-5	1-7	6-12	Stepanova-13	Timms-6	Timms-7	Jones-22	7,564
Jul 14	@Minnesota	W	80-67	5-5	2-7	7-12	Stepanova-19	Stepanova-9	Timms-5	Smith-27	6,373
Jul 19	PORTLAND	W	60-58	6-5	2-7	8-12	Gillom-18	Stepanova-10	Timms/Veal-4	Folkl-12	8,232
Jul 21	UTAH	W	59-50	7-5	2-7	9-12	Gillom-18	Saunders-9	Stepanova-5	Ferdinand-19	8,378
Jul 26	DETROIT	W	63-62	8-5	2-7	10-12	Stepanova-20	Gillom/Stepanova-5	Timms-5	Ndiaye-Diatta-23	8,508
Jul 27	@Seattle	W	56-54	8-5	3-7	11-12	Stepanova-11	Stepanova-9	Gillom-4	Randall-19	5,278
Jul 29	@Sacramento	Ļ	47-63	8-5	3-8	11-13	Fallon-18	Stepanova-8	Timms/Tuvic-3	Griffith-25	7,768
Aug 1	MINNESOTA	Ļ	63-68	8-6	3-8	11-14	Gillom/Stepanova-15	Tuvic-6	Timms/Veal-5	Smith-36	8,927
Aug 3	@Miami	L	61-72	8-6	3-9	11-15	Gillom-25	Moises Pinto-5	Tied with-2	Sam-25	9,011
Aug 5	@Orlando	L	69-78	8-6	3-10	11-16	Fallon-17	Gillom-7	Veal-7	S. Johnson-25	6,334
Aug 6	@Houston	L	48-62	8-6	3-11	11-17	Fallon-12	Stepanova-11	Moises/Veal-3	Arcain-18	13,310
Aug 8	@Los Angeles	L	67-79	8-6	3-12	11-18	Fallon-15	Gillom-6	Timms-6	Leslie-24	10,086
Aug 10	@Utah	L	57-69	8-6	3-13	11-19	Gillom-10	Stepanova/Tuvic-5	Timms-4	Goodson-15	11,311
Aug 11	PORTLAND	W	73-62	9-6	3-13	12-19	Fallon-24	Gillom-8	Gillom/Fallon-3	Stiles-18	10,823
Aug 14	HOUSTON	W	56-38	10-6	3-13	13-19	Fallon-14	Fallon/Harrison-7	Veal/Timms-4	Arcain-13	14,177



The 2002 season marked the sixth year for both the WNBA and one of its original eight teams, the Phoenix Mercury. In six seasons, Phoenix owns an overall record of 94-92. The "Mighty Mercury" won the Western Conference Title in 1997 and earned a trip to the WNBA Finals in 1998.

2002 could only be described as a frustrating year for the Mercury. In the first few days of training camp, the club learned that 6'8" Russian center **Maria Stepanova** would miss the season due to pregnancy. Rebounding from the loss of Stepanova, the team came out of the gate quickly, winning four out of the first five games. Soon after the hot start, things began to change. On June 26. Head Coach **Cynthia Cooper** resigned from her position to spend more time with her family and Assistant Coach **Linda Sharp** was named Interim Coach for the remainder of the season. When Cooper left, the team held a 6-4 record. The Mercury responded by winning their first game under Sharp, knocking off the Seattle Storm 62-53. After a home loss to the defending champion LA Sparks, the team embarked on a five-game road swing.

The road would prove to be a thorn in the Mercury's side all season, as they endured a 15-game losing streak on the road. The team finally earned a win in Portland on August 11, the last road game of the year, beating the Fire 73-70 to finish the season 1-15 away from America West Arena.

On August 7, the Mercury honored an original member of the team by retiring **Michele Timms'** jersey. "Timmsy's" #7 was sent to the rafters in front of 10,286 Mercury fans, the largest crowd of the season. After the halftime ceremony, the X-Factor was treated to a 59-57 Mercury victory.

The 2002 Mercury finished with a record of 11-21, missing the playoffs for the second consecutive season. On October 23, 2002, the Mercury announced the hiring of **John Shumate** as the club's third head coach in franchise history. Shumate joined the Mercury with a wealth of basketball knowledge having played in the NBA for several seasons before joining the Toronto Raptors coaching staff as an assistant and then the Phoenix Suns scouting staff.



2002 (11-21)

ROW ONE: Adriana Moises, Gordana Grubin, Lisa Harrison, Jennifer Gillom, Tracy Reid, Jaynetta Saunders, Susanna Bonfiglio, Kristen Veal. ROW TWO: Equipment Manager Jay Gaspar, Trainer Carolyn Griffiths, Kayte Christensen, Oksana Zakaluzhnaya, Assistant Coach Eric Cooper, Head Coach Linda Sharp, Assistant Coach Michele Timms, Slobodanka Tuvic, Adrian Williams, Video Coordinator Ron Dubois, Assistant Equipment Manager Michelle McCloskey.

Media Guide 2013

HISTORY



2002 MERCURY FINAL STATISTICS

				FIE	LD G		3-F	POINT	FG	FREE	THR	ows	R	EBOU	NDS								
PLAYER	G	GS	MIN	FG	FGA		FG		PCT		FTA		OF	F DEF	TOT	AST	PF	DC	STL (TO	BLK	PTS	AVG
Gillom	31	31	874	166	400	.415	36		.387	105	131	.802	36		116	37	90	0	29	61	21	473	15.3
Grubin	32	31	859	114	297	.384	29		.315	60	79	.759	16		64	104	59	0	36	58	3	317	9.9
Harrison	32	28	899	120	242	.496	2		.333	20	23	.870	43		126	40	62	0	31	45	3	262	8.2
Reed	5	4	85	15	41	.366	0	5 .	.000	8	11	.727	- 1	3	4	4	8	0	2	8	3	38	7.6
Williams	32	30	878	79	169	.467	0	0	-	42	60	.700	64		220	35	88	0	48	63	29	200	6.3
Moises Pinto	32	4	619	63	164	.384	19		288	48	60	.800	15		60	79	53	0	30	72	3	193	6.0
Bonfiglio	22	6	306	43	89	.483	0		.000	19	25	.760	16		37	23	35	0	12	18	0	105	4.8
Reid	24	12	421	48	117	.410	0		.000	17	28	.607	33		77	14	29	0	22	36	2	113	4.7
Christensen	30	2	413	48	95	.505	0		.000	24	35	.686	39		80	15	73	- 1	24	32	13	120	4.0
Saunders	27	1	302	39	103	.379	0		.000	21	32	.656	10		38	23	23	0	9	20	4	99	3.7
Tuvic	26	1	320	30	77	.390	1		.167	25	32	.781	11		63	11	53	0	9	31	9	86	3.3
Veal	23	10	361	24	79	.304	13		.277	10	13	.769	6	21	27	41	41	0	14	42	2	71	3.1
Zakaluzhnaya(TOT)	8	0	47	3	9	.333	0	0	-	2	4	.500	0	3	3	0	7	0	0	4	1	8	1.0
Zakaluzhnaya(PHO)	5	0	7	2	6	333	0	0	-	2	4	.500	0	3	3	0	4	0	0	4	0	6	1.2
MERCURY	32		6400	793	1889		100		305			.753	29			427	623		267	501	94	2091	65.3
OPPONENTS	32	_	6400	850	1870		155	388 .	399			.717	30	9 692	1001	532	600	6	268	491	127	2291	71.6
DI AVED			INGLE-							AVERA				DI I/	DTC						HIGHS	ACT	DTC
PLAYER	MIN		EB AST			BL P		MIN				TL	TO	BLK	PTS			GA	FT	FΤΑ	REB	AST	PTS
Gillom	38		3 4	3	6	3 2		28.2	3.7			.94	2.0	0.68	15.3			27	12	5	15	5	36
Grubin	38		7 8	5	4	1 2		26.8 28.1	2.0			.13	1.8	0.09	9.9	8		19	9	10	7T 12C	8C	23T
Harrison	40	- 1	2 3		5	1 2			0.8			.97 .40	1.4	0.60	8.2			15 23	12	13	13	5	22T
Reed Williams	30	1		2	4 5	2 2		17.0					1.6		7.6				11 8	12 8		8 4C	32
Moises Pinto	37 31		4 4	5	6	5 1 1 2		27.4 19.3	6.9 1.9			.50 .94	2.0	0.91	6.3			12 10C	8 6C	7C	14C 7C	6C	15C 20C
	27		5 3	3	4	0 1		13.9	1.9			.55	0.8	0.09	4.8			10C	4C	4C	5C	3C	12C
Bonfiglio Reid	33	- 3	7 2	3	5		6	17.5	3.2			.55 .92	1.5	0.00	4.8		10	16	4C 11	16	12	3C 4	22
Christensen	22		3 2	3	3	3 1		13.8	2.7			.92	1.1	0.06	4.7			8C	5C	5C	8C	2C	11C
Saunders	30			2	3	3 1		11.2	1.4			.33	0.7	0.45	3.7			oC 14C	4C	60	6C	3C	12C
Tuvic	26		3 2	4	6	2 1		12.3	2.4			.35 .35	1.2	0.15	3.3			14C	6C	10	8C	3	11C
Veal	31	4		5	6)	15.7	1.2			.61	1.8	0.09	3.1			IOC	4	6	6	10	16
Zakaluzhnaya (TOT)	10			0	2	i		5.9	0.4			.00	0.5	0.03	1.0		6	10	4	4	7	10	15
Zakaluzhnava (PHO)			2 0	0	2		5	7.4	0.4			.00	0.3	0.00	1.2		U	10	7	4	,	- 1	13
MERCURY	200			12	23	8 8		200.0					15.7	2.94	65.3	7	4	81	35	45		27	96
OPPONENTS	200			14	25	9 9		200.0					15.7	3.97	71.6			оі 78	34	45	48 49C	32	96

(- ---,-

			Team/				High	High	High	Opponent	
Date	Opponent	W/L	Opp	Home	Road	Total	Scoring	Rebounds	Assists	Scoring	Attendance
May 29	@Houston	Ĺ	56-61	0-0	0-1	0-1	Grubin-17	Harrison-7	Grubin-3	Swoopes-20	7,887
Jun 1	UTAH	W	71-66	1-0	0-1	1-1	Reid-16	Williams-10	Grubin-5	Goodson-18	9,647
Jun 3	WASHINGTON	W	71-65	2-0	0-1	2-1	Grubin-15	Williams-11	Grubin-7	Dales-Schuman-15	7,984
Jun 9	CHARLOTTE	W	80-77	3-0	0-1	3-1	Reed-20	Reid-7	Grubin-6	Stinson-24	7,875
Jun 13	DETROIT	W	70-67	4-0	0-1	4-1	Gillom-15	Williams-12	Grubin-7	Palmer-20	7,358
Jun 14	SEATTLE	L	82-90	4-1	0-1	4-2	Gillom-25	Williams-7	Grubin-6	Jackson-23	8,237
Jun 18	SACRAMENTO	W	78-63	5-1	0-1	5-2	Gillom-17	Gillom-7	Gillom-4	Holland-Corn-19	7,199
Jun 21	@Houston	L	59-61	5-1	0-2	5-3	Grubin-15	Harrison-12	Grubin-8	Swoopes-27	10,460
Jun 23	MINNESOTA	W	70-61	6-1	0-2	6-3	Harrison-14	Williams-9	Grubin-3	Williams-19	7,623
Jun 25	@Los Angeles	L	66-89	6-1	0-3	6-4	Grubin-10	Tuvic-7	Veal-7	Mabika-20	9,698
Jun 26	SEATTLE	W	62-53	7-1	0-3	7-4	Harrison-22	Williams-12	Grubin-5	Jackson-13	7,836
Jun 28	LOS ANGELES	L	72-84	7-2	0-3	7-5	Grubin-23	Grubin-Harrison-7	Grubin-5	Leslie-18	8,596
Jul 1	@Charlotte	L	68-90	7-2	0-4	7-6	Gillom-16	Tied with-4	Moises-6	Edwards-14	6,114
Jul 3	@Miami	L	61-86	7-2	0-5	7-7	Gillom-12	Christensen-8	Gillom-Grubin-Reid-2	Lennox-16	5,932
Jul 6	@Orlando	L	70-72	7-2	0-6	7-8	Grubin-23	Gillom-5	Gillom-Grubin-4	Douglas-19	8,140
Jul 8	@New York	L	71-77	7-2	0-7	7-9	Gillom-25	Grubin-Reid-Williams-5	Grubin-5	Whitmore-28	15,629
Jul 9	@Washington	L	54-68	7-2	0-8	7-10	Gillom-26	Williams-7	Saunders-3	Dales-Schuman-16	15,217
Jul 11	HOUSTOŇ	W	58- 52	8-2	0-8	8-10	Gillom-14	Williams-8	Grubin-4	Swoopes-20	8,495
Jul 13	@Utah	L	66-75	8-2	0-9	8-11	Gillom-14	Williams-9	Grubin-3	Williams-22	7,886
Jul 17	@Portland	L	61-73	8-2	0-10	8-12	Grubin-21	Reid-7	Grubin-5	Walker-17	7,231
Jul 19	@Seattle	L	48-89	8-2	0-11	8-13	Grubin-10	Saunders-Reid-4	Moises-Veal-3	Jackson-22	6,759
Jul 21	PORTLAND	L	75-87	8-3	0-11	8-14	Gillom-26	Williams-9	Moises-Grubin-5	Jackson-19	8,694
Jul 26	@Utah	L	61-74	8-3	0-12	8-15	Gillom-17	Williams-10	Veal-5	Dydek-21	8,230
Jul 27	SACRAMENTO	L	64-79	8-4	0-12	8-16	Christensen-10	Williams-4	Veal-3	Griffith-22	9,344
Jul 29	MINNESOTA	W	57- 45	9-4	0-12	9-16	Saunders-Williams-12	Williams-10	Moises-5	Abrosimova-13	9,177
Jul 31	INDIANA	L	56-58	9-5	0-12	9-17	Gillom-15	Harrison-6	Moises-5	Catchings-22	10,100
Aug 2	@Minnesota	L	51-75	9-5	0-13	9-18	Gillom-12	Williams-7	Saunders-Williams-3	Smith-22	12,544
Aug 4	@Detroit	L	75-91	9-5	0-14	9-19	Gillom-20	Gillom-6	Gillom-Moises-3	Cash-14	6,977
Aug 6	@Sacramento	L	70-73	9-5	0-15	9-20	Gillom-22	Williams-7	Moises-4	Penicheiro-21	6,591
Aug 7	CLEVELAND	W	59-57	10-5	0-15	10-20	Gillom-15	Williams-8	Moises-3	Wauters-16	10,286
Aug 11	@Portland	W	73-70	10-5	1-15	11-20	Grubin-17	Williams-Tuvic-8	Moises-Williams-Veal-3	Walker-10	10,548
Aug 13	LOS ANGELES	L	56-63	10-6	1-15	11-21	Williams-12	Williams-14	Williams-3	Leslie-23	11,347



The 2003 season marked the seventh anniversary for the WNBA, and one of it's charter franchises, the Phoenix Mercury. Under the direction of first-year head coach John Shumate, the 2003 Mercury finished the season with an 8-26 record. Although not the season they had hoped for, the record was certainly not indicative of the effort put forth both on and off the court by the Mercury.

The Mercury had the fourth pick in the 2003 Draft, the club's highest draft pick to date, and selected 6'2" forward **Plenette Pierson** from Texas Tech. The Mercury also added veteran leadership at the point guard position by selecting **Tamicha Jackson** in the WNBA's Dispersal Draft. After all their preseason moves, the Mercury found themselves with one of the youngest rosters in the WNBA.

With a new coach in place, and just four players returning from the 2002 squad, the 2003 Mercury spent the majority of the season trying to implement a new defensive style, as well as jell together as a team during the short 34-game season. Not an easy task for such a young squad.

On July 2, 2002 veteran forward **Adrian Williams** was named to the 2003 WNBA All-Star Team, the first Mercury player to be named to an All-Star Team since 2000. Williams joins **Michele Timms, Jennifer Gillom** and **Brandy Reed** as representatives of Phoenix in the All-Star Game. In her All-Star debut, the 6'4" Williams saw 19 minutes of action en route to nine points, six rebounds and two steals as the West defeated the East 84-75.

Signed by the Mercury as a free agent in April, **Anna DeForge** quickly stepped up as the Mercury's on-court leader. Returning to the league after a two-year absence, DeForge finished the season as the Mercury's leading scorer (11.9 ppg) and finished among the league's top ten in three-point shooting (.412). A strong candidate for the WNBA's Most Improved Player Award, DeForge led the Mercury in scoring on 14 occasions.

While the Mercury managed eight victories on the season, the club lost 17 games by nine points or less and eight games by less than five points. On July 15, the Mercury battled the two-time defending champion Los Angeles Sparks to double-overtime before falling one point shy of the victory. Phoenix would see another double-overtime contest August 3 at Washington, this time emerging victorious in the extra sessions.

Off the court, the Mercury continued their strong support within the community by making numerous appearances through team and league programs. Mercury players volunteered their time to assist Valley children in the WNBA's Read to Achieve Program and also visited numerous schools, YMCAs and other venues for basketball clinics and camps. For her offseason dedication to the community, forward **Kayte Christensen** won the WNBA's Community Assist Award in May for all of her efforts across the Valley.



2003 (8-26)

ROW ONE: Edniesha Curry, Anna DeForge, Edwina Brown, Lisa Harrison, Tamicha Jackson, Tamara Moore, Gergana Slavtcheva.

ROW TWO: Director of Communications Tami Nealy, Equipment Manager Jay Gaspar, Adrian Williams, Kayte Christensen,
Assistant Coach Carrie Graf, Head Coach John Shumate, Assistant Coach Gary Kloppenburg, Slobodanka Tuvic,
Plenette Pierson, Sonja Mallory, Trainer Carolyn Griffiths, Staff Assistant Adam Goldberg, General Manager Seth Sulka.



2003 MERCURY FINAL STATISTICS

				FIE	LD G		3-P	OINT	FG	FREE T	HROWS	R	EBOU									
PLAYER	G		MIN	FG	FGA	PCT			PCT		TA PCT	OF		TOT	AST	PF		STL	TO	BLK	PTS	AVG
DeForge	34		1065	147	357	.412	61		.412		9 .725	32		105	72	61	0	51	53	12	405	11.9
Williams	34	33	985	141	351	.402	0		000		.612	68		252	31	95	1	57	73	19	334	9.8
Jackson	34	34	958	124	361	.343	35		354		.810	24		82	146	62	0	52	76	4	300	8.8
Tuvic	17	14	365	45	116	.388	0		000		6 .804	31		67	12	61	2	10	32	15	127	7.5
Christensen	30	16	659	78	161	.484	0	0	-		.602	61		126	16	104	4	25	39	16	206	6.9
Pierson	33	5	602	67	177	.379	0		000		01 .634	37		80	22	87	I	19	42	13	198	6.0
Harrison	33	33	838	74	179	.413	0		000		.686	42		118	36	58	0	29	34	6	183	5.5
Castro Marques	16	0	178	25	71	.352	8		296		8 .611	6	6	12	9	11	0	6	10	1	69	4.3
Brown	34	6	524 176	41	152	.270	0		000		4 .818 9 .842	29	42 22	71 28	62	44 14	0	30 9	47	7 6	118 54	3.5
Moore (TOT)	26	0		19	42	.452							16		12	9		5	16			2.1 3.0
Moore (PHO) Mallory	11	0	110 44	11 4	26 9	.423	0	0 .	000		3 .846 2 1.000	3	6	19 10	8	7	0	5 1	10 6	4	33 10	5.0 1.7
	6 20	0	205	13	35	.371	5		227		2 1.000 3 .667	1	10	11	24	25	0	9	15	0	33	1.7
Curry Ivanyi	4	0	34	3	8	.375	0		000		0 .007	2	2	4	24	4	0	0	2	1	6	1.5
Pavlickova	8	0	29	3	7	.429	0	0 .			0 -	1	3	4	1	1	0	1	2	0	6	0.8
Slavtcheva	2	0	12	0	2	.000	0		000		0 -	0	0	0	i	2	0	0	1	0	0	0.0
MERCURY	34		6925	801	2095		116		332		56 .682	35			461	664		310	479	111	2097	61.7
OPPONENTS	34		6925	834	1867	447	136		367		26 .744	30		1114	509	667	4	275	610		2270	
OT I OILLING	34		0323	034	1007	777	.50	<i>371</i> .	30,	400 0		30		1114	303	00,	-			HIGHS	2270	00.0
		SI	NGLE-	GAMI	E HIG	HS				AVERAG	E PER (AME				(C=S			this se	ason)	
PLAYER	MIN				TO	BL P1		MIN	RE	B AST	STL	TO	BLK	PTS		GÈ	GA	et/T=	Tied FTA	this sea	AST	PTS
DeForge	43		B AST	ST 4	TO 5	BL P1	4	31.3	RE l 3.1	B AST 2.1	STL 1.50	TO 1.6	0.35	11.9	9	GŘ C2	GA 4C	FT 7C	Tied FTA 8C	this sea REB 9C	AST 7T	24C
DeForge Williams	43 46	9 16	B AST 7 3	ST 4 5	TO 5 4	BL P1 2 2 3 2	4	31.3 29.0	RE l 3.1 7.4	2.1 0.9	STL 1.50 1.68	1.6 2.1	0.35	11.9 9.8	9	G È C 2 C 1	GA 4C 8C	et/T= FT 7C 8	Tied FTA 8C 8T	this sea REB 9C 16C	AST 7T 4	24C 20C
DeForge Williams Jackson	43 46 36	9 16 6	7 3 9	ST 4 5 6	TO 5 4 5	BL P1 2 2 3 2 1 2	4 0 0	31.3 29.0 28.2	3.1 7.4 2.4	2.1 0.9 4.3	1.50 1.68 1.53	1.6 2.1 2.2	0.35 0.56 0.12	11.9 9.8 8.8	9	G È C 2 C 1 T 2	GA 4C 8C 1C	FT 7C 8 8	Tied FTA 8C 8T 10	this sea REB 9C 16C 7	7T 4 9C	24C 20C 21
DeForge Williams Jackson Tuvic	43 46 36 30	9 16 6 7	7 3 9 4	ST 4 5 6 2	5 4 5 4	BL P1 2 2 3 2 1 2 3 1	4 0 0 7	31.3 29.0 28.2 21.5	3.1 7.4 2.4 3.9	2.1 0.9 4 4.3 0 0.7	1.50 1.68 1.53 0.59	1.6 2.1 2.2 1.9	0.35 0.56 0.12 0.88	11.9 9.8 8.8 7.5	9 9 9 5	G È C 2 C 1 T 2 C 1	4C 8C 11C	et/T= FT 7C 8 8 7C	Tied FTA 8C 8T 10 10	this sea REB 9C 16C 7 8	7T 4 9C 4C	24C 20C 21 17C
DeForge Williams Jackson Tuvic Christensen	43 46 36 30 36	9 16 6 7	7 3 9 4 2	ST 4 5 6 2 3	5 4 5 4 4	BL P1 2 2 3 2 1 2 3 1 3 1 3 1	4 0 0 7	31.3 29.0 28.2 21.5 22.0	3.1 7.4 2.4 3.9 4.2	2.1 0.9 4 4.3 9 0.7 2 0.5	1.50 1.68 1.53 0.59 0.83	1.6 2.1 2.2 1.9 1.3	0.35 0.56 0.12 0.88 0.53	11.9 9.8 8.8 7.5 6.9	9 9 9 5 6	G F C 2 C 1 T 2 C 1 C 9	6A 8C 11C 11T 9C	FT 7C 8 8 7C 10C	FTA 8C 8T 10 10	this sea REB 9C 16C 7 8 12C	7T 4 9C 4C 2T	24C 20C 21 17C 16C
DeForge Williams Jackson Tuvic Christensen Pierson	43 46 36 30 36 34	9 16 6 7 12 6	7 3 9 4 2 5	ST 4 5 6 2 3 3	5 4 5 4 4 4 3	BL P1 2 2: 3 2: 1 2: 3 1: 3 1: 2 2	4 0 0 7 6	31.3 29.0 28.2 21.5 22.0 18.2	3.1 7.4 2.4 3.9 4.2 2.4	B AST 2.1 4 0.9 4 4.3 0 0.7 2 0.5 1 0.7	1.50 1.68 1.53 0.59 0.83 0.58	1.6 2.1 2.2 1.9 1.3 1.3	0.35 0.56 0.12 0.88 0.53 0.39	11.9 9.8 8.8 7.5 6.9 6.0	9 9 9 5 6	G F C 2 C 1 T 2 C 1 C 9	6A 4C 8C 11C 11T 9C 7C	et/T= FT 7C 8 8 7C 10C 12C	Tied FTA 8C 8T 10 10 16C 19C	this sea REB 9C 16C 7 8 12C 6C	7T 4 9C 4C 2T 5C	24C 20C 21 17C 16C 26C
DeForge Williams Jackson Tuvic Christensen Pierson Harrison	43 46 36 30 36 34 38	9 16 6 7 12 6 8	7 3 9 4 2 5 3	5T 4 5 6 2 3 3 3 3	5 4 5 4 4 4 3 4	BL P1 2 2: 3 2: 1 2: 3 1: 3 1: 2 2: 1 1:	4 0 0 7 6 6	31.3 29.0 28.2 21.5 22.0 18.2 25.4	3.1 7.4 2.4 3.9 4.2 2.4 3.6	B AST 2.1 4 0.9 4 4.3 9 0.7 2 0.5 4 0.7 5 1.1	1.50 1.68 1.53 0.59 0.83 0.58 0.88	1.6 2.1 2.2 1.9 1.3 1.3	0.35 0.56 0.12 0.88 0.53 0.39 0.18	11.9 9.8 8.8 7.5 6.9 6.0 5.5	9 9 9 5 6 11	G F C 2 C 1 T 2 C 1 C 1	9C 15	et/T= FT 7C 8 8 7C 10C 12C 12	FTA 8C 8T 10 10 16C 19C 13	this sea REB 9C 16C 7 8 12C 6C 12	7T 4 9C 4C 2T 5C 5	24C 20C 21 17C 16C 26C 22
DeForge Williams Jackson Tuvic Christensen Pierson Harrison Castro Marques	43 46 36 30 36 34 38 21	9 16 6 7 12 6 8 2	7 3 9 4 2 5 3 2	5 6 2 3 3 2	5 4 5 4 4 4 3 4 2	BL P1 2 2: 3 2: 1 2: 3 1: 3 1: 2 2: 1 1: 1 1:	4 0 0 7 6 6 6	31.3 29.0 28.2 21.5 22.0 18.2 25.4 11.1	3.1 7.4 2.4 3.9 4.2 2.4 3.6 0.8	B AST 2.1 4 0.9 4 4.3 9 0.7 0.5 4 0.7 1.1 8 0.6	1.50 1.68 1.53 0.59 0.83 0.58 0.88 0.38	1.6 2.1 2.2 1.9 1.3 1.3 1.0 0.6	0.35 0.56 0.12 0.88 0.53 0.39 0.18 0.06	11.9 9.8 8.8 7.5 6.9 6.0 5.5 4.3	9 9 9 5 6 11 1	G F C 2 C 1 T 2 C 1 C 1 C 1 C 1	9C 15 11 11 11 11 11	et/T= FT 7C 8 8 7C 10C 12C 12 3T	8C 8T 10 10 16C 19C 13 6C	this sea REB 9C 16C 7 8 12C 6C 12 4	AST 7T 4 9C 4C 2T 5C 5 2T	24C 20C 21 17C 16C 26C 22 12C
DeForge Williams Jackson Tuvic Christensen Pierson Harrison Castro Marques Brown	43 46 36 30 36 34 38 21 34	9 16 6 7 12 6 8 2 7	7 3 9 4 2 5 3 2 7	5T 4 5 6 2 3 3 3 2 3	5 4 5 4 4 3 4 2 4	BL P1 2 2: 3 2: 1 2: 3 1: 2 3 1: 1 1: 1 1: 1 1:	4 0 0 7 6 6 6 6	31.3 29.0 28.2 21.5 22.0 18.2 25.4 11.1 15.4	3.1 7.4 2.4 3.9 4.2 2.4 3.6 0.8 2.1	2.1 4 0.9 4 4.3 9 0.7 0.5 4 0.7 5 1.1 8 0.6 1.8	1.50 1.68 1.53 0.59 0.83 0.58 0.88 0.38 0.88	1.6 2.1 2.2 1.9 1.3 1.3 1.0 0.6 1.4	0.35 0.56 0.12 0.88 0.53 0.39 0.18 0.06 0.21	11.9 9.8 8.8 7.5 6.9 6.0 5.5 4.3 3.5	9 9 9 5 6 11 1	G F C 2 C 1 T 2 C 1 C 9 C 1 O C	4C 8C 11C 11T 9C 7C 15 11	et/T= FT 7C 8 8 7C 10C 12C 12C 3T 9	Tied FTA 8C 8T 10 10 16C 19C 13 6C 9	this see REB 9C 16C 7 8 12C 6C 12 4 9	AST 7T 4 9C 4C 2T 5C 5 2T 8	24C 20C 21 17C 16C 26C 22 12C 19
DeForge Williams Jackson Tuvic Christensen Pierson Harrison Castro Marques Brown Moore (TOT)	43 46 36 30 36 34 38 21 34 18	9 16 6 7 12 6 8 2 7 6	7 7 3 9 4 2 2 5 3 2 7 2	5T 4 5 6 2 3 3 2 3 2	5 4 5 4 4 4 3 4 2 4 3	BL P1 2 2 3 2 1 2 3 1 3 1 2 2 1 1 1 1 1 1 1 1 1 8	4 0 0 7 6 6 6 6	31.3 29.0 28.2 21.5 22.0 18.2 25.4 11.1 15.4 6.8	3.1 7.4 2.4 3.9 4.2 2.4 3.6 0.8 2.1 1.1	B AST 2.1 4 0.9 4 4.3 0 0.7 0.5 4 0.7 1.1 8 0.6 1.8 0.5	5TL 1.50 1.68 1.53 0.59 0.83 0.58 0.88 0.38 0.88 0.35	1.6 2.1 2.2 1.9 1.3 1.3 1.0 0.6 1.4 0.6	0.35 0.56 0.12 0.88 0.53 0.39 0.18 0.06 0.21 0.23	11.9 9.8 8.8 7.5 6.9 6.0 5.5 4.3 3.5 2.1	9 9 9 5 6 11 1	G F C 2 C 1 T 2 C 1 C 9 C 1 O C	9C 15 11 11 11 11 11	et/T= FT 7C 8 8 7C 10C 12C 12 3T	8C 8T 10 10 16C 19C 13 6C	this sea REB 9C 16C 7 8 12C 6C 12 4	AST 7T 4 9C 4C 2T 5C 5 2T	24C 20C 21 17C 16C 26C 22 12C
DeForge Williams Jackson Tuvic Christensen Pierson Harrison Castro Marques Brown Moore (TOT) Moore (PHO)	43 46 36 30 36 34 38 21 34 18	9 16 6 7 12 6 8 2 7 6	B AST 7 3 9 4 2 2 5 3 2 7 2 2	5T 4 5 6 2 3 3 2 2 2 2	5 4 5 4 4 4 3 4 2 4 3 3	BL P1 2 2 3 2 1 2 3 1 2 3 1 1 2 1 1 1 1 1 1 1 8 1 8	4 0 0 7 6 6 6 6 2	31.3 29.0 28.2 21.5 22.0 18.2 25.4 11.1 15.4 6.8 10.0	REI 3.1 7.4 2.4 3.9 4.2 2.4 3.6 0.8 2.1 1.1	B AST 2.1 9.09 4.4.3 9.0.7 2.0.5 4.0.7 1.1 8.0.6 1.8 0.5 0.7	5TL 1.50 1.68 1.53 0.59 0.83 0.58 0.88 0.38 0.38 0.35 0.45	1.6 2.1 2.2 1.9 1.3 1.3 1.0 0.6 1.4 0.6 0.9	0.35 0.56 0.12 0.88 0.53 0.39 0.18 0.06 0.21 0.23 0.36	11.9 9.8 8.8 7.5 6.9 6.0 5.5 4.3 3.5 2.1	9 9 9 5 6 11 10	G F C 2 C 1 T 2 C 1 C 1 O C 1	9C 11C 11T 9C 7C 15 11 4C 13	et/T= FT 7C 8 8 7C 10C 12C 12C 3T 9 8	Tied FTA 8C 8T 10 10 16C 19C 13 6C 9 8	this sea REB 9C 16C 7 8 12C 6C 12 4 9 7	AST 7T 4 9C 4C 2T 5C 5 2T 8 7	24C 20C 21 17C 16C 26C 22 12C 19 22
DeForge Williams Jackson Turvic Christensen Pierson Harrison Castro Marques Brown Moore (TOT) Moore (PHO) Mallory	43 46 36 30 36 34 38 21 34 18 18 22	9 16 6 7 12 6 8 2 7 6 4	B AST 7 3 9 4 2 5 3 2 7 2 2 0	5 6 2 3 3 2 2 2	5 4 5 4 4 3 4 2 4 3 3 3 3	BL PT 2 2 2 3 2 1 2 3 1 2 3 1 3 1 2 2 1 1 1 1 1 1 1 8 1 8 3 4	4 0 0 7 6 6 6 6 6 7	31.3 29.0 28.2 21.5 22.0 18.2 25.4 11.1 15.4 6.8 10.0 7.3	3.1 7.4 2.4 3.9 4.2 2.4 3.6 0.8 2.1 1.1 1.7	B AST 2.1 9.09 4.4.3 9.0.7 2.0.5 4.0.7 6.1.1 8.0.6 1.8 0.5 7.0.7	5TL 1.50 1.68 1.53 0.59 0.83 0.58 0.88 0.38 0.38 0.35 0.45 0.17	1.6 2.1 2.2 1.9 1.3 1.3 1.0 0.6 1.4 0.6 0.9 1.0	0.35 0.56 0.12 0.88 0.53 0.39 0.18 0.06 0.21 0.23 0.36 0.67	11.9 9.8 8.8 7.5 6.9 6.0 5.5 4.3 3.5 2.1 3.0 1.7	9 9 9 5 6 11 10 5 7	G F C 2 C 1 T 2 C 1 C 1 C 1 C 1	GA 4C 8C 11T 9C 7C 15 11 4C 13	et/T= FT 7C 8 8 7C 10C 12C 12C 3T 9 8	Tied FTA 8C 8T 10 16C 19C 13 6C 9 8	this sea REB 9C 16C 7 8 12C 6C 12 4 9 7	AST 7T 4 9C 4C 2T 5C 5 2T 8 7	24C 20C 21 17C 16C 26C 22 12C 19 22
DeForge Williams Jackson Tuvic Christensen Pierson Harrison Castro Marques Brown Moore (TOT) Moore (PHO) Mallory Curry	43 46 36 30 36 34 38 21 34 18 18 22 19	9 16 6 7 12 6 8 2 7 6 4 2	B AST 7 3 9 4 2 5 3 2 7 2 2 0 3	5T 4 5 6 2 3 3 2 2 2 1 4	5 4 5 4 4 3 4 2 4 4 3 3 3 3 3 3	BL PT 2 2 2 3 2 1 2 3 1 2 3 1 3 1 2 2 1 1 1 1 1 1 1 8 1 8 3 4 0 8	4 0 0 7 6 6 6 6 6 7	31.3 29.0 28.2 21.5 22.0 18.2 25.4 11.1 15.4 6.8 10.0 7.3 10.3	3.1 7.4 2.4 3.9 4.2 2.4 3.6 0.8 2.1 1.7 1.7 0.6	B AST 2.1 9.09 4.4.3 9.0.7 2.0.5 4.0.7 6.1.1 8.0.6 1.8 0.5 7.0.7 9.0.5 1.0.5	5TL 1.50 1.68 1.53 0.59 0.83 0.58 0.88 0.38 0.35 0.45 0.17 0.45	1.6 2.1 2.2 1.9 1.3 1.3 1.0 0.6 1.4 0.6 0.9 1.0 0.8	0.35 0.56 0.12 0.88 0.53 0.39 0.18 0.06 0.21 0.23 0.36 0.67	11.9 9.8 8.8 7.5 6.9 6.0 5.5 4.3 3.5 2.1 3.0 1.7	9 9 9 5 6 11 10 5 7	G F 2 2 2 2 2 2 2 2 2 2 2 2 2 2 2 2 2 2	GA 4C 8C 11C 11T 9C 7C 15 11 4C 13	et/T= FT 7C 8 8 7C 10C 12C 12 3T 9 8 2C 2C	Tied FTA 8C 8T 10 16C 19C 13 6C 9 8	this see REB 9C 16C 7 8 12C 6C 12 4 9 7	AST 7T 4 9C 4C 2T 5C 5 2T 8 7	24C 20C 21 17C 16C 26C 22 12C 19 22
DeForge Williams Jackson Tuvic Christensen Pierson Harrison Castro Marques Brown Moore (TOT) Moore (PHO) Mallory Curry Ivanyi	43 46 36 30 36 34 38 21 34 18 18 22 19	9 16 6 7 12 6 8 2 7 6 4	B AST 7 3 9 4 2 2 5 3 2 7 2 2 0 3	5T 4 5 6 2 3 3 2 2 1 4 0	5 4 5 4 4 3 4 2 4 3 3 3 3 3 2	BL PT 2 2:3 2:1 2:3 1: 2:3 1: 2: 2: 2: 1 1: 1: 1: 1: 1: 1: 1: 1: 1: 1: 1: 1:	4 0 0 7 6 6 6 6 6 7	31.3 29.0 28.2 21.5 22.0 18.2 25.4 11.1 15.4 6.8 10.0 7.3 10.3 8.5	3.1 7.4 2.4 3.9 4.2 2.4 3.6 0.8 2.1 1.7 1.7 0.6	B AST 2.1 4.0.9 4.4.3 9.0.7 2.0.5 4.0.7 6.1.1 8.0.6 1.8 0.5 7.0.7 7.0.0 6.1.2	5TL 1.50 1.68 1.53 0.59 0.83 0.58 0.38 0.38 0.38 0.35 0.45 0.17 0.45 0.00	1.6 2.1 2.2 1.9 1.3 1.3 1.0 0.6 1.4 0.6 0.9 1.0 0.8 0.5	0.35 0.56 0.12 0.88 0.53 0.39 0.18 0.06 0.21 0.23 0.36 0.67 0.00 0.25	11.9 9.8 8.8 7.5 6.9 6.0 5.5 4.3 3.5 2.1 3.0 1.7 1.7	99 99 55 66 111 10 55 77	G F 2 2 2 2 2 2 2 2 2 2 2 2 2 2 2 2 2 2	GA 14C 8C 11T 19C 7C 115 111 4C 13	et/T= FT 7C 8 8 7C 10C 12C 12C 3T 9 8 2C 2C 4	Tied FTA 8C 8T 10 16C 19C 13 6C 9 8 2C 3C 5	this see REB 9C 16C 7 8 12C 6C 12 4 9 7 4C 2C 7	AST 7T 4 9C 4C 2T 5C 5 2T 8 7	24C 20C 21 17C 16C 26C 22 12C 19 22 4C 8C 9
DeForge Williams Jackson Tuvic Christensen Pierson Harrison Castro Marques Brown Moore (TOT) Moore (PHO) Mallory Curry Ivanyi Pavlickova	43 46 36 30 36 34 38 21 34 18 18 22 19 10 8	9 16 6 7 12 6 8 2 7 6 4 2 3	B AST 7 3 9 4 2 2 5 3 2 7 2 2 0 3 1 1	5T 4 5 6 2 3 3 2 2 2 1 4 0 1	5 4 5 4 4 3 4 2 4 3 3 3 3 3 2 1	BL PT 2 2:3 2:1 2:3 1: 2:3 1: 2: 2: 2: 1 1: 1: 1: 1: 1: 1: 1: 1: 1: 1: 1: 1:	4 0 0 7 6 6 6 6 6 6 6 7 7	31.3 29.0 28.2 21.5 22.0 18.2 25.4 11.1 15.4 6.8 10.0 7.3 10.3 8.5 3.6	3.1 7.4 2.4 3.9 4.2 2.4 3.6 0.8 2.1 1.7 1.7 0.6 1.0	B AST 2.1 4.0.9 4.4.3 9.0.7 2.0.5 4.0.7 1.1 8.0.6 1.8 0.5 7.0.7 7.0.0 9.0.5 1.0.5 1.0.6 1.8 0.5 7.0.5 7.0.5 9.0.5 9.0.5 9.0.6	5TL 1.50 1.68 1.53 0.59 0.83 0.58 0.38 0.38 0.38 0.35 0.45 0.17 0.45 0.00 0.13	1.6 2.1 2.2 1.9 1.3 1.3 1.0 0.6 1.4 0.6 0.9 1.0 0.8 0.5 0.3	0.35 0.56 0.12 0.88 0.53 0.39 0.18 0.06 0.21 0.23 0.36 0.67 0.00 0.25 0.00	11.9 9.8 8.8 7.5 6.9 6.0 5.5 4.3 3.5 2.1 3.0 1.7 1.7 1.5 0.8	99 99 55 66 11 10 55 77 77	G F 22 2 2 2 2 2 2 2 2 2 2 2 2 2 2 2 2 2	GA 14C 8C 11C 11T 9C 7C 15 11 4C 5C 9 2C	Pet/T= FT 7C 8 8 7C 10C 12C 12 3T 9 8 2C 2C 4 1	## Tied ## FTA ## 8C	this see REB 9C 16C 7 8 12C 6C 12 4 9 7 4C 2C 7 2	AST 7T 4 9C 4C 2T 5C 5 2T 8 7 0C 3C 7 1T	24C 20C 21 17C 16C 26C 22 12C 19 22 4C 8C 9 2C
DeForge Williams Jackson Tuvic Christensen Pierson Harrison Harrison Moore (OT) Moore (PHO) Mallory Curry Ivanyi Pavlickova Slavtcheva	43 46 36 30 36 34 38 21 34 18 18 22 19 10 8	9 16 6 7 12 6 8 8 2 7 7 6 6 6 4 4 2 2 3 1 0 0	B AST 7 3 9 4 2 5 3 2 7 2 0 3 1 1 1	ST 4 5 6 2 3 3 3 2 2 2 1 4 0 1 0	5 4 5 4 4 3 4 2 4 3 3 3 3 3 2 1 1	BL P1 2 2 2 3 2 1 2 2 3 1 2 2 2 1 1 1 1 1 1 1	4 0 0 7 6 6 6 6 6 6 6 7 7	31.3 29.0 28.2 21.5 22.0 18.2 25.4 11.1 15.4 6.8 10.0 7.3 10.3 8.5 3.6 6.0	REI 3.1 7.4 2.4 3.9 4.2 2.4 3.6 0.8 2.1 1.7 1.7 0.6 1.0	B AST 2.1 4 0.9 4 4.3 9 0.7 0.5 4 0.7 6 1.1 8 0.6 1.8 0.5 7 0.7 7 0.0 1.2 9 0.5 9 0.	5TL 1.50 1.68 1.53 0.59 0.83 0.58 0.88 0.38 0.35 0.45 0.45 0.00 0.13 0.00	1.6 2.1 2.2 1.9 1.3 1.3 1.0 0.6 1.4 0.6 0.9 1.0 0.8 0.5 0.3	0.35 0.56 0.12 0.88 0.53 0.39 0.18 0.06 0.21 0.23 0.36 0.67 0.00 0.25 0.00	11.9 9.8 8.8 7.5 6.9 6.0 5.5 4.3 3.5 2.1 3.0 1.7 1.7 1.5 0.8	9999566111 1:55777	G F 22 2 2 2 2 2 2 2 2 2 2 2 2 2 2 2 2 2	44C 86C 11T 99C 77C 11T 99C 77C 111 14C 13	FT 7C 8 8 7C 10C 12C 12 3T 9 8 2C 2C 4 1 0C	FTA 8C 8T 10 10 16C 19C 13 6C 9 8 2C 5 2 0C	this see REB 9C 16C 7 8 12C 6C 12 4 9 7 4C 2C 7 2	AST 7T 4 9C 4C 2T 5C 5 2T 8 7 0C 3C 7 1T 1C	24C 20C 21 17C 16C 26C 22 12C 19 22 4C 8C 9 2C 0C
DeForge Williams Jackson Tuvic Christensen Pierson Harrison Castro Marques Brown Moore (TOT) Moore (PHO) Mallory Curry Ivanyi Pavlickova	43 46 36 30 36 34 38 21 34 18 18 22 19 10 8	9 166 66 77 122 66 88 22 77 66 66 44 22 33 11 00 47	B AST 7 3 9 4 2 5 3 2 7 2 0 0 3 1 1	5T 4 5 6 2 3 3 2 2 2 1 4 0 1	5 4 5 4 4 3 4 2 4 3 3 3 3 3 2 1	BL PT 2 2:3 2:1 2:3 1: 2:3 1: 2: 2: 2: 1 1: 1: 1: 1: 1: 1: 1: 1: 1: 1: 1: 1:	4 0 0 7 6 6 6 6 6 6 6 6 7	31.3 29.0 28.2 21.5 22.0 18.2 25.4 11.1 15.4 6.8 10.0 7.3 10.3 8.5 3.6	3.1 7.4 2.4 3.9 4.2 2.4 3.6 0.8 2.1 1.7 1.7 0.6 0.5 0.0	B AST 2.1 9 0.9 4 4.3 9 0.7 9 0.5 1 0.7 6 1.1 8 0.6 1.8 0.5 7 0.7 9 0.0 1.2 9 0.5 1.2 9 0.5 1.3 1.4 1.8 1.8 1.9 1.9 1.9 1.9 1.9 1.9 1.9 1.9 1.9 1.9	5TL 1.50 1.68 1.53 0.59 0.83 0.58 0.38 0.38 0.38 0.35 0.45 0.17 0.45 0.00 0.13	1.6 2.1 2.2 1.9 1.3 1.3 1.0 0.6 1.4 0.6 0.9 1.0 0.8 0.5 0.3	0.35 0.56 0.12 0.88 0.53 0.39 0.18 0.06 0.21 0.23 0.36 0.67 0.00 0.25 0.00	11.9 9.8 8.8 7.5 6.9 6.0 5.5 4.3 3.5 2.1 3.0 1.7 1.7 1.5 0.8	99 99 55 66 11 10 55 77 77	G F 2 2 1 2 2 1 2 2 1 2 2 1 2 2 2 2 2 2 2	GA 14C 8C 11C 11T 9C 7C 15 11 4C 5C 9 2C	Pet/T= FT 7C 8 8 7C 10C 12C 12 3T 9 8 2C 2C 4 1	## Tied ## FTA ## 8C	this see REB 9C 16C 7 8 12C 6C 12 4 9 7 4C 2C 7 2	AST 7T 4 9C 4C 2T 5C 5 2T 8 7 0C 3C 7 1T	24C 20C 21 17C 16C 26C 22 12C 19 22 4C 8C 9 2C

			Team/				High	High	High	Opponent	
Date	Opponent	W/L	Opp	Home	Road	Total	Scoring	Rebounds	Assists	Scoring	Attendance
May 22	SACRAMENTO	Ĺ	56 - 65	0-1	0-0	0-1	Brown-15	Christensen-7	Brown-4	Griffith-27	9,303
May 24	HOUSTON	L	62 - 69	0-2	0-0	0-	DeForge-12	Harrison-8	Brown-Jackson-3	Swoopes-23	8,758
May 28	SAN ANTONIO	W	51 - 50	1-2	0-0	1-2	Williams-14	Williams-16	Jackson-6	Ferdinand-15	6,840
May 30	@Sacramento	L	49 - 69	1-2	0-1	1-3	Pierson-13	Williams-8	Jackson-6	Griffith-22	17,317
Jun 3	@Houston	L	51 - 66	1-2	0-2	1-4	Jackson-Pierson-9	Williams-6	Brown-Daley-Jackson-3	Arcain-Thompson-14	6,639
Jun 5	@San Antonio	L	55 - 70	1-2	0-3	1-5	Williams-18	Williams-9	Jackson-4	Ferdinand-22	8,774
Jun 7	@Seattle	L	57 - 66	1-2	0-4	1-6	DeForge-16	Jackson-Williams-6	Jackson-7	Jackson-27	6,549
Jun 12	CHARLOTTE	L	50 - 58	1-3	0-4	1-7	Christensen-DeForge-10	Williams-8	Jackson-4	Stinson-19	6,464
Jun 14	HOUSTON	W	76-61	2-3	0-4	2-7	Jackson-18	Williams-14	Jackson-8	Arcain-15	7,260
Jun 17	SEATTLE	L	60-61	2-4	0-4	2-8	DeForge-22	Williams-10	Brown-5	Jackson-23	8,950
Jun 21	LOS ANGELES	L	48-54	2-5	0-4	2-9	Williams-14	Christensen-9	Jackson-7	Leslie-17	7,964
Jun 25	@New York	L	64-70	2-5	0-5	2-10	Williams-14	Williams-10	Jackson-6	Johnson-19	10,021
Jun 27	@Minnesota	L	59 - 67	2-5	0-6	2-11	Jackson-18	Williams-5	Jackson-4	Smith-18	6,237
Jun 28	@Detroit	W	68 - 65	2-5	1-6	3-11	Williams-20	Williams-11	Jackson-9	Nolan-14	6,928
Jul 2	@Indiana	L	68 - 79	2-5	1-7	3-12	Williams-18	DeForge-6	Jackson-Pierson-5	Catchings-26	6,195
Jul 5	@San Antonio	L	70 - 81	2-5	1-8	3-13	DeForge-14	Williams-9	Jackson-3	Ferdinand-16	9,370
Jul 10	CLEVELAND	L	67 - 68	2-6	1-8	3-14	DeForge-15	Christensen-Williams-7	DeForge-3	Thomas-20	8,420
Jul 15	@Los Angeles	L	77 - 80(2OT)	2-6	1-9	3-15	Pierson-26	Williams-15	Brown-7	Mabika-26	7,145
Jul 19	CONNECTICUT	L	67-75	2-7	1-9	3-16	DeForge-18	Williams-7	DeForge-Jackson-4	Douglas-16	7,602
Jul 24	@Los Angeles	L	65 - 82	2-7	1-10	3-17	Harrison-Pierson-12	Williams-9	Jackson-4	Milton-Teasley-16	9,859
Jul 25	@Seattle	L	53 - 82	2-7	1-11	3-18	Jackson-13	Williams-8	Tuvic-2	Jackson-26	6,753
Jul 29	NEW YORK	W	66-59	3-7	1-11	4-18	Tuvic-17	Williams-9	Tuvic-4	Johnson-17	8,811
Aug 1	@Cleveland	L	56-73	3-7	1-12	4-19	Christensen-Harrison-12	Christensen-8	Curry-3	Taylor-33	8,131
Aug 3	@Washington	W	70 - 69(2OT)	3-7	2-12	5-19	DeForge-14	Christensen-12	Jackson-6	Penn-13	11,052
Aug 4	@Minnesota	L	56 - 61	3-7	2-13	5-20	Jackson-Harrison-14	Harrison-5	Jackson-4	Sam-18	5,223
Aug 6	MINNESOTA	W	56 - 49	4-7	2-13	6-20	DeForge-15	DeForge-Williams-7	DeForge-4	Williams-12	8,282
Aug 8	LOS ANGELES	L	64 - 67	4-8	2-13	6-21	Pierson-20	Williams-6	Jackson-4	Teasley-16	9,219
Aug 10	@Houston	L	46 - 69	4-8	2-14	6-22	Pierson-Tuvic-8	Tuvic-5	Jackson-Williams-3	Thompson-21	8,535
Aug 13	DETROIT	L	76- 78	4-9	2-14	6-23	DeForge-21	Williams-8	Jackson-7	Nolan-20	7,132
Aug 15	SEATTLE	W	64-50	5-9	2-14	7-23	Jackson-20	Brown-Tuvic-6	DeForge-4	Bird-Jackson-14	9,423
Aug 16	SACRAMENTO	L	61-65(OT)	5-10	2-14	7-24	DeForge-15	DeForge-9	DeForge-7	Griffith-16	10,203
Aug 20	MINNESOTA	L	66-69	5-11	2-14	7-25	DeForge-18	Harrison-8	Brown-5	Burse-Smith-16	9,757
Aug 22	SAN ANTONIO	W	89-62	6-11	2-14	8-25	DeForge-24	Williams-6	Jackson-8	Dydek-22	10,123
Aug 23	@Sacramento	L	54- 61	6-11	2-15	8-26	DeForge-14	Williams-7	Jackson-4	Griffith-15	15,782



The 2004 season marked a new era in Mercury history with a new coach, new owners and the number one pick in both the draft and the dispersal draft. While the Mercury fell a game short of making the playoffs, the Mercury more than doubled their win total from the previous season and established themselves as an improved team and contender for the upcoming seasons.

In February 2004, as the WNBA entered its eighth season, the Phoenix Mercury became the first team in WNBA history to have individual owners invest in the team as **Anne Mariucci** and **Kathy Munro** paid 1 million for an initial 10 percent stake in the Mercury.

Two months later, the Phoenix Mercury announced the hiring of **Carrie Graf** as their head coach. Graf was no stranger to the Mercury, having spent four seasons as an assistant coach with the Mercury (1998, 1999, 2001 and 2003). Graf became the fifth head coach in Mercury history and led the Mercury to a 17-17 record in her first season.

Joining Graff on the sidelines was former Minnesota Lynx head coach **Brian Agler** and a familiar face in the Mercury organization, former guard/forward **Lisa Harrison** who retired in the offseason.

On April 17, 2004, history was made as the Mercury selected UCONN sensation **Diana Taurasi** with the first pick. Mercury joined **Penny Taylor** who was selected first overall in the dispersal draft.

With a new coach and new players, the Mercury started the season slow, falling to 8-12 after a home loss to Minnesota on July 19. However, after acquiring **Gwen Jackson** from the San Antonio Silver Stars for 2003 All-Star **Adrian Williams**, the Mercury went on to win eight of their next nine games.

The Mercury and the rest of the WNBA took a break from action during the month of August to let their players compete in the 2004 Olympics in Greece. The Mercury sent two players to the Olympics. Taurasi represented the United States and forward Taylor represented Australia. The two met face to face in the gold medal game, where the United States prevailed 73-63 and took home the gold medal. Taurasi scored eight points in that game and Taylor led Australia with 16 points in that game.

The Mercury returned to action on September 1, and won their first four games and improved to 16-13, but the Mercury dropped their next four games and fell one game short of making the playoffs.

Individually, the 2004 season was led by three players, Taurasi, Taylor and veteran guard **Anna DeForge**. The trio scored 1,500 of the Mercury's 2,300 points, or 65 percent of the team's offense (Taurasi 578, DeForge 488 and Taylor 434).

Taurasi became the first player in WNBA history to start her career with three consecutive 20+ point games. She went on to average 17.0 ppg and won the Rookie of the Year award and also was named to the All-WNBA First Team. DeForge finished the season averaging 14.4 points a game and was named to the WNBA select team that played the US Olympic team before they traveled to Greece. She also was named WNBA Player of the Week for the week of July 5.

Off the court, the Mercury continued their strong showing in the community with various appearances and team and league programs. Mercury players volunteered their time to assist Valley children in the WNBA's Read to Achieve and Mind, Body, Spirit programs and also visited numerous schools, YMCAs and other venues for basketball clinics and camps.



2004 (17-17)

Back Row left to right: Brian Agler, Carrier Graf, Lisa Harrison, Plenette Pierson, Kayte Christenson, Ashley Robinson, Lindsay Taylor, Slobodanka Tuvic, Gwen Jackson, Seth Sulka, Carolyn Griffiths
Front Row left to right: Shereka Wright, Tamara Moore, Penny Taylor, Diana Taurasi, Anna DeForge, Jae Cross. Nikki McCray

CAREER HIGHS



2004 MERCURY FINAL STATISTICS

				FIE	LD GC			OINT		FREE		ows		BOU									
PLAYER	G	GS	MIN	FG	FGA	PCT	FG	FGA	PCT	FT	FTA	PCT	OFF	DEF	TOT	AST	PF	DQ	STL	TO	BLK	PTS	AVG
Taurasi	34	34	1130	209	503	.416	62	188	.330	98	129	.760	28	121	149	132	117	4	43	90	25	578	17.0
DeForge	34	34	1152	165	396	.417	70	181	.387	88	102	.863	23	100	123	107	51	0	51	68	8	488	14.4
P. Taylor	33	33	1076	150	310	.484	41	96	.427	93	108	.861	51	109	160	82	108	1	52	81	14	434	13.2
Pierson	31	25	803	112	253	.443	0	3	.000	66	109	.606	46	85	131	26	102	4	26	49	17	290	9.4
Williams	11	8	145	27	60	.450	0	0	-	11	14	.786	10	11	21	5	16	0	11	15	5	65	5.9
Jackson (TOT)	33	4	426	46	93	.495	- 1	6	.167	24	32	.750	31	50	81	15	34	0	6	15	4	17	3.5
Jackson (PHO)	14	0	136	23	45	.511	1	5	.200	9	11	.818	11	16	27	4	11	0	3	4	1	56	4.0
Tuvic	33	26	691	37	99	.374	0	1	.000	17	24	.708	25	98	123	32	115	2	25	41	37	91	2.8
Moore	32	0	387	27	61	.443	3	10	.300	25	29	.862	7	21	28	53	46	0	26	34	9	82	2.6
McCray	27	9	371	30	67	.448	5	1	.455	4	7	.571	10	19	29	13	35	0	7	18	0	69	2.6
Wright	24	0	243	13	42	.310	6	13	.462	25	32	.781	17	10	27	8	19	0	3	15	1	57	2.4
Christensen	32	1	407	19	49	.388	0	0	-	12	19	.632	27	42	69	23	89	2	21	26	7	50	1.6
Cross (TOT)	18	0	143	6	18	.333	3	7	.429	8	11	.727	5	9	14	13	11	0	5	9	2	23	1.3
Cross (PHO)	13	0	128	6	18	.333	3	7	.429	5	7	.714	5	8	13	12	10	0	5	7	2	20	1.5
Robinson	19	0	130	7	14	.500	0	1	.000	3	7	.429	4	9	13	2	22	0	8	4	10	17	.0.9
L. Taylor	5	0	26	1	5	.200	1	3	.333	0	0	-	0	3	3	2	7	0	1	1	1	3	0.6
MERCURY	34		6825	826	1922	.430	192	519	.370	456	598	.763	264	652	916	501	748	13	282	464	137	2300	67.6
OPPONENTS	34		6825	784	1845	.425	133	348	.382	534	724	.738	309	711	1020	456	660	0	226	536	137	2235	65.7

		SIN	GLE-C	GAMI	E HIC	iHS			AV	ERAG	E PER	GAME	E			(C=S	et/T=	Tied t	his sea	son)	
PLAYER	MIN	REB	AST	ST	TO	BL	PTS	MIN	REB	AST	STL	TO	BLK	PTS	FG	ÈGΑ	ĒΤ	FTA	REB	AST	PTS
Taurasi	42	11	8	3	6	4	29	33.2	4.4	3.9	1.26	2.6	0.74	17.0	11C	24C	11 C	13C	11C	8C	29C
DeForge	40	8	7	5	6	2	31	33.9	3.6	3.1	1.50	2.0	0.24	14.4	11C	25C	8C	9C	9	7T	31C
P. Taylor	41	10	6	5	6	2	25	32.6	4.8	2.5	1.58	2.5	0.42	13.2	11	23	11	13	11	6T	33
Pierson	38	10	4	2	5	2	24	25.9	4.2	0.8	0.84	1.6	0.55	9.4	11T	20C	12	19	10C	5	26
Williams	29	7	1	2	4	1	14	13.2	1.9	0.5	1.00	1.4	0.45	5.9	9	18	8	8	16	4	20
Jackson (TOT)	37	9	3	2	2	1	17	12.9	2.5	0.5	0.18	0.5	0.12	3.5	7	20	6C	8	14	3T	17C
Jackson (PHÓ)	17	6	1	2	2	1	12	9.7	1.9	0.3	0.21	0.3	0.07	4.0							
Tuvic	38	9	4	3	3	5	9	20.9	3.7	1.0	0.76	1.2	1.12	2.8	5	11	7	10	9C	4T	17
Moore	29	3	4	3	5	2	9	12.1	0.9	1.7	0.81	1.1	0.28	2.6	7	13	8	8	7	7	22
McCray	28	4	3	2	2	0	10	13.7	1.1	0.5	0.26	0.7	0.00	2.6	11	23	12	16	9	9	30
Wright	25	4	2	1	3	1	16	10.1	1.1	0.3	0.13	0.6	0.04	2.4	5C	7C	5C	8C	4C	2C	16C
Christensen	24	7	4	3	4	2	5	12.7	2.2	0.7	0.66	0.8	0.22	1.6	6	9	10	16	12	4C	16
Cross (TOT)	21	3	3	1	1	1	7	7.9	0.8	0.7	0.28	0.5	0.11	1.3	7	16	8	10	8	6	25
Cross (PHO)	21	3	3	1	1	1	7	9.8	1.0	0.9	0.38	0.5	0.15	1.5							
Robinson	17	3	1	2	1	2	4	6.8	0.7	0.1	0.42	0.2	0.53	0.9	2C	2C	1C	2C	3C	1C	4C
L. Taylor	18	2	2	1	1	1	3	5.2	0.6	0.4	0.20	0.2	0.20	0.6	1C	2C	0C	0C	2C	2C	3C
MERCURY	225	40	23	16	22	9	87	200.7	26.9	14.7	8.29	13.6	4.03	67.6	36C	93	35	47	48	27	96
OPPONENTS	225	39	21	14	22	9	82	200.7	30.0	13.4	6.65	15.8	4.03	65.7	39	78	34	48	49	32	96

			Team/				High	High	High	Opponent	
Date	Opponent	W/L	Орр	Home	Road	Total	Scoring	Rebounds	Assists	Scoring	Attendance
May 20	SACRAMENTO	1	66 - 72	0-1	0-0	0-1	Taurasi-22	P. Taylor-5	DeForge/Taurasi-3	Griffith-17	10.493
May 22	@Connecticut	W	65- 58	0-1	1-0	1-1	Taurasi-26	DeForge/P. Taylor-7	DeForge-6	McWilliams-Frank-1	9,341
May 28	SEATTLE	W	84- 76	1-1	1-0	2-1	DeForge-24	P. Taylor-8	Taurasi-5	Bird-22	5,368
Jun 1	HOUSTON	W	73- 63	2-1	1-0	3-1	DeForge/P. Taylor-16	Taurasi-5	Taurasi-6	Thompson-19	5,147
							Wright-16				-,
Jun 3	@Seattle	L	45-72	2-1	1-1	3-2	DeForge-12	Williams-7	DeForge-5	Lennox-17	7,668
Jun 5	@Minnesota	L	68-76	2-1	1-2	3-3	Pierson-15	Pierson-5	DeForge-7	Williams-22	6,321
Jun 9	CONNECTICUT	W	75- 59	3-1	1-2	4-3	Taurasi-17	Pierson-10	DeForge/Taurasi-5	Sales-23	6,241
Jun 11	CHARLOTTE	L	51- 59	3-2	1-2	4-4	Taurasi-20	Pierson-5	Moore/Taurasi/P. Taylor-2	Sutton-Brown-18	6,914
Jun 18	LOS ANGELES	L	74-76	3-3	1-2	4-5	Taurasi-25	Pierson-8	Moore-4	Dixon-19	9,022
Jun 22	MINNESOTA	W	69-46	4-3	1-2	5-5	Taurasi-18	P. Tavlor-7	Moore-4	Havden-10	6,292
Jun 24	NEW YORK	W	72-60	5-3	1-2	6-5	DeForge-26	Tuvic-9	Taurasi-5	Hammon-20	7,975
Jun 26	SAN ANTONIO	L	72-80(OT)	5-4	1-2	6-6	P. Taylor-25	Christensen/Taurasi/Tuvic-4	Taurasi/P. Taylor-4	Johnson/Thomas-14	9,597
Jun 27	@Sacramento	L	57-63	5-4	1-3	6-7	Taurasi-16	P. Taylor-7	Moore-4	Lawson-13	7,453
Jun 29	@San Antonio	W	77-65	5-4	2-3	7-7	DeForge-26	Tuvic-8	Moore/Taurasi-4	Goodson/Johnson-14	8,924
Jul 1	@Charlotte	W	71-59	5-4	3-3	8-7	Taurasi-29	Taurasi/Tuvic-7	Taurasi-8	Feaster-15	6,683
Jul 3	@Indiana	L	60-61	5-4	3-4	8-8	DeForge-18	Tuvic-8	DeForge-4	Catchings-19	8,917
Jul 7	@Los Angeles	L	71-73	5-4	3-5	8-9	Taurasi-25	P. Taylor-6	Pierson-4	Mabika-14	11,140
Jul 9	@Minnesota	L	59-61	5-4	3-6	8-10	DeForge-25	Tuvic-9	DeForge-4	Smith-10	6,030
Jul 11	@New York	L	69-77	5-4	3-7	8-11	DeForge-31	Pierson/Taurasi-7	Taurasi-5	Johnson-17	12,976
Jul 18	MINNESOTA	L	60-63	5-5	3-7	8-12	P. Taylor-20	P. Taylor-10	P. Taylor-3	Smith-33	6,567
Jul 21	SAN ANTONIO	W	87-55	6-5	3-7	9-12	Pierson-20	P. Taylor-9	Taurasi-4	Bibrzycka/Goodson-12	6,904
Jul 22	@Sacramento	W	71-69	6-5	4-7	10-12	Taurasi-22	Taurasi-8	P. Taylor-6	Penicheiro-15	7,021
Jul 24	INDIANA	W	71-56	7-5	4-7	11-12	DeForge-21	DeForge-7	Taurasi-5	Catchings-15	8,966
Jul 30	@San Antonio	W	68- 59	7-5	5-7	12-12	DeForge-23	P. Taylor-7	Moore/P. Taylor-3	Thomas-17	8,861
Aug 1	@Washington	L	62-82	7-5	5-8	12-13	P. Taylor-16	DeForge/Jackson-4	Cross/Moore-3	Melvin-17	15,093
Sep 1	@Detroit	W	63-58	7-5	6-8	13-13	DeForge/Pierson-16	P. Taylor-10	P. Taylor-3	Nolan-20	8,733
Sep 3	@Houston	W	70-60	7-5	7-8	14-13	Taurasi-27	Taurasi-11	Taurasi-5	Swoopes-18	10,429
Sep 4	SEATTLE	W	63- 55	8-5	7-8	15-13	P. Taylor/Taurasi-18	Tuvic-9	Taurasi-7	Bird/Vodichkova-12	8,887
Sep 8	LOS ANGELES	W	72-58	9-5	7-8	16-13	Taurasi-21	Taurasi-6	Taurasi-8	Leslie-20	6,062
Sep 11	DETROIT	Ļ	72-80	9-6	7-8	16-14	P. Taylor-23	Pierson-8	DeForge/P. Taylor-3	Nolan-16	8,116
Sep 14	@Los Angeles	Ļ	60-73	9-6	7-9	16-15	DeForge/P. Taylor-12	P. Taylor-7	DeForge-5	Leslie-31	10,899
Sep 15	@Seattle	Ļ	58-73	9-6	7-10	16-16	Taurasi-20	Christensen-7	Taurasi-4	Jackson-25	7,855
Sep 17	WASHINGTON	L	67- 74	9-7	7-10	16-17	Taurasi-25	DeForge/P. Taylor/Taurasi-6	Taurasi-5	Beard-23	8,328
Sep 19	HOUSTON	W	78- 64	10-7	7-10	17-17	DeForge/Pierson-24	Taurasi-7	Taurasi-6	Thompson-17	8,969



The story of the 2005 Phoenix Mercury was one of peaks and valleys that left the team headed in the right direction for 2006, hungry for the postseason play that barely escaped its grasp for the second straight year.

Shorthanded to begin the season, the Mercury opened the 2005 campaign with a 3-10 record. Phoenix played the first several weeks of the season without what would become three-fifths of their starting line-up: **Penny Taylor, Kamila Vodichkova** and **Maria Stepanova**, who would all join the team at various points during the season. Stepanova, the final piece of the puzzle, returned to the club for the first time since the 2001 season, and helped to trigger one of the largest inseason turnarounds in WNBA history.


The 3-10 Mercury went 11-4 once Maria joined the squad, improbably climbing back into the hunt in the West. At one point from June 15 to August 25, Phoenix won eight straight home contests with the West. However, for the second straight season, Phoenix lost four of the team's pivotal final six games and was beaten out of the final Western Conference playoff spot.

In the process, though, Phoenix played an entertaining brand of basketball, especially at America West Arena. The Mercury scored 70+ points in 14 of the team's final 20 games after doing it just three times in the first 14. The Mercury were 11-6 when reaching the 70-point plateau, including 10-3 at home. Phoenix was also 15-4 when holding the opponent under 70 (1-14 when failing to do so).

It was a season of honors for Mercury guard and league icon **Diana Taurasi**. Taurasi became just the second player in Mercury history to reach 1,000 career points in just her second season in the league, joining **Jennifer Gillom**. Taurasi made her first trip to the All-Star game, becoming the first Mercury player to be voted-in as a starter since Michele Timms in 1999. Hosted by the Connecticut Sun, Taurasi was no doubt a crowd favorite, returning to the state of her collegiate glory. In addition, the 6-foot guard was named the WNBA's Player of the Week for the first time in her career for the week of August 1, 2005, after leading the team to a 2-0 record against conference foes in the playoff hunt, and nearly recording a triple-double on August 5th against Houston. Taurasi finished the season fourth in the league in scoring (16.0), fifth in assists (4.5) and scored 20 or more points seven different times, including a career-high 31 point effort in the season finale in Seattle.

It was a season of firsts for Phoenix against the rival Los Angeles Sparks. The Mercury won the season series (2-1) for the first time in franchise history, and won at Staples Center for the first ever. Phoenix enters the 2006 season having won three of the last four meetings against Los Angeles after losing the previous 18.

The Mercury hopes to capitalize on this, other momentum and renewed confidence, and return to the playoffs in their tenth-anniversary season.



2005 (16-18)

Back Row left to right: Seth Sulka, Carolyn Griffiths, Carrie Graf, Lisa Harrison, Sandora Irvin, Kamila Vodichkova, Maria Stepanova, Ashley Robinson, Gwen Jackson, Julie Brase, Michelle Timms and Denise Romero

Front Row left to right: Angelina Williams, Anna DeForge, Diana Taurasi, Penny Taylor, Shereka Wright, Belinda Snell and Niele Ivey

CARFER HIGHS



2005 MERCURY FINAL STATISTICS

FIELD GOALS 3-POIN							OINT	F FG	FRE	E THI	ROWS	RE	BOU	NDS									
PLAYER	G	GS	MIN	FG	FGA	PCT	FG	FGA	PCT	FT	FTA	PCT	OFF	DEF	TOT	AST	PF	DQ	STL	TO	BLK	PTS	AVG
Taurasi, Diana	33	33	1089	175	427	.410	56	179	.313	121	151	.801	22	116	138	150	111	2	38	112	28	527	16.0
Taylor, Penny	29	29	852	121	261	.464	38	94	.404	102	118	.864	38	82	120	94	86	2	38	77	11	382	13.2
DeForge, Anna	33	33	1131	142	364	.390	47	144	.326	102	120	.850	31	83	114	80	66	0	41	81	7	433	13.1
Vodichkova, K.	28	25	821	127	257	.494	3	7	.429	48	72	.667	60	136	196	63	86	2	28	58	22	305	10.9
Wright, Shereka	25	5	346	24	59	.407	11	35	.314	35	52	.673	18	32	50	23	13	0	14	28	3	94	3.8
Irvin, Sandora	12	0	122	14	44	.318	4	8	.500	12	15	.800	16	18	34	5	20	0	5	2	6	44	3.7
Snell, Belinda	20	0	226	19	55	.345	11	37	.297	16	18	.889	19	17	36	18	31	0	7	11	1	65	3.3
Robinson, A.	34	15	659	42	129	.326	0	1	0	19	38	.500	48	70	118	31	108	3	20	38	34	103	3.0
Jackson, Gwen	11	2	121	13	26	.500	2	4	.500	3	6	.500	8	15	23	3	12	0	0	10	3	31	2.8
Williams, A.	16	0	149	15	50	.300	4	18	.222	6	7	.857	9	14	23	9	17	0	4	11	7	40	2.5
Ivey, Niele	14	0	152	8	24	.333	2	10	.200	6	6	1.00	3	7	10	20	17	0	6	6	0	24	1.7
Ivey, Niele (TOT)	26	0	254	13	47	.277	5	22	.227	7	7	1.00	8	14	22	30	31	0	12	11	0	38	1.5
Harrison, Lisa	27	2	297	15	34	.441	0	1	0	11	14	.786	13	26	39	10	33	0	5	12	1	41	1.5
TEAM TOTALS	34	-	6800	826	1994	.414	178	539	.330	531	693	.766	342	720	1062	549	697	1	243	517	179	2361	69.4
OPPONENTS	34	-	6800	855	1993	.429	121	332	.364	523	720	.726	319	705	1024	470	672	0	265	483	112	2354	69.2

		SIN	GLE-C	AMI	E HIC	iHS			A۱	ERAGI	E PER	GAME				(C=S	et/T=	Tied t	his sea	son)		
PLAYER	MIN	REB	AST	ST	TO	BL	PTS	MIN	REB	AST	STL	TO	BLK	PTS	FG	FGA	FT	FTA	REB	AST	PTS	
Taurasi, Diana	40	9	8	4	9	3	31	33.0	4.2	4.5	1.2	3.4	8.0	16.0	11	25	11	16	- 11	8	31	
Taylor, Penny	40	9	7	4	8	2	31	29.4	4.1	3.2	1.3	2.7	0.4	13.2	11	16	11	13	- 11	7	33	
DeForge, Anna	40	7	9	5	5	2	20	34.3	3.5	2.4	1.2	2.5	0.2	13.1	11	25	8	10	9	9	31	
Vodichkova, K.	38	14	4	3	5	3	24	29.3	7.0	2.3	1.0	2.1	8.0	10.9	10	16	9	10	14	4	24	
Wright, Shereka	32	7	3	2	4	2	17	13.8	2.0	0.9	0.6	1.1	0.1	3.8	5	10	8	10	7	3	17	
Irvin, Sandora	25	7	2	2	2	4	13	10.2	2.8	0.4	0.4	0.2	0.5	3.7	6	10	6	6	7	2	13	
Snell, Belinda	27	6	3	2	3	1	16	11.3	1.8	0.9	0.4	0.6	0.1	3.3	5	8	4	4	6	3	16	
Robinson, A.	35	9	4	3	6	5	10	19.4	3.5	0.9	0.6	1.1	1.0	3.0	4	- 11	6	8	9	4	10	
Jackson, Gwen	18	6	2	0	3	1	6	11.0	2.1	0.3	0	0.9	0.3	2.8	7	20	6	8	14	3	17	
Williams, A.	22	4	3	2	3	4	11	9.3	1.4	0.6	0.3	0.7	0.4	2.5	3	8	5	6	4	3	- 11	
Ivey, Niele	31	4	5	3	2	0	7	10.9	0.7	1.4	0.4	0.4	0	1.7	5	9	6	6	6	7	14	
Ivey, Niele (TOT)	31	4	5	3	2	0	7	9.8	0.8	1.2	0.5	0.4	0	1.5	5	9	6	6	6	7	14	
Harrison, Lisa	27	6	2	2	4	1	8	11.0	1.4	0.4	0.2	0.4	0	1.5	10	15	12	13	12	5	22	
TEAM	200	41	23	13	28	12	91	200.0	31.2	16.1	7.1	15.2	5.3	69.4								
ODDONIENT																						

			Team/				High	High	High	Opponent	
Date	Opponent	W/L	Орр	Home	Road	Total	Scoring	Rebounds	Assists		Attendance
May 21	SÁCRAMENTO	L	72-77	0-1	0-0	0-1	Taurasi/DeForge-20	Robinson-8	Taurasi-3	Powell/Walker-13	10503
May 24	@Indiana	L	76-83	0-1	0-1	0-2	Taurasi-24	DeForge-7	Taurasi-5	Catchings-28	6597
May 26	@Charlotte	W	68-58	0-1	1-1	1-2	DeForge-20	Taurasi/Pierson-5	Taurasi-7	Smith-21	4049
May 28	@Connecticut	L	68-85	0-1	1-2	1-3	DeForge-20	Pierson-11	DeForge-9	McWilliams-Franklin-25	9341
Jun 2	SEATTLE	L	67-78	0-2	1-2	1-4	Taurasi-27	Jackson-6	Taurasi-5	Burse-21	7132
Jun 4	@Houston	L	57-59	0-2	1-3	1-5	DeForge-20	Robinson-9	Taylor-5	Canty-15	7439
Jun 8	@Los Angeles	W	66-63	0-2	2-3	2-5	Taurasi-26	Pierson/Vodichkova-7	Taurasi-5	Holdsdaw-25	7585
Jun 10	@Sacramento	L	61-73	0-2	2-4	2-6	Taylor-25	Taylor-8	DeForge-6	Griffith-16	7524
Jun 15	SAN ANTONIO	W	76-62	1-2	2-4	3-6	Vodichkova-21	Taylor-9	Taylor-6	Feenstra-15	9184
Jun 18	@New York	L	54-65	1-2	2-5	3-7	Vodichkova-14	Vodichkova-7	Taurasi-4	Wauters-19	12428
Jun 21	@Washington	L	56-77	1-2	2-6	3-8	DeForge-18	Vodichkova-11	Taurasi-5	Beard-19	10980
Jun 22	@Minnesota	L	59-75	1-2	2-7	3-9	Taurasi-14	Robinson-6	Taurasi-5	Ohlde-14	4817
Jun 25	CONNECTICUT	L	69-77	1-3	2-7	3-10	Taurasi-28	Wright-7	4 Tied with-3	Sales-22	8091
Jul 2	@Los Angeles	L	63-86	1-3	2-8	3-11	Vodichkova-16	Vodichkova-6	Taurasi-7	Leslie-22	8832
Jul 5	@San Antonio	W	76-69	1-3	3-8	4-11	Taylor-21	Vodichkova-14	Taurasi-8	Palmer/Daniel-17	6836
Jul 6	SEATTLE	W	73-61	2-3	3-8	5-11	Taylor-17	Stepanova-10	Taylor-5	Lennox-17	6919
Jul 13	CHARLOTTE	W	82-62	3-3	3-8	6-11	DeForge-19	Stepanova-7	Taurasi-8	Perkins-21	6063
Jul 15	WASHINGTON	W	77-66	4-3	3-8	7-11	Taylor-31	Taylor/Stepanova-7	Taylor-7	Beard-16	6116
Jul 21	NEW YORK	L	70-80	4-4	3-8	7-12	Taylor-20	Taurasi/Vodichkova-8	Taurasi-6	Hammon-21	6431
Jul 23	@San Antonio	W	66-49	4-4	4-8	8-12	Taylor-22	Vodichkova-12	Taylor-5	Feenstra-12	9098
Jul 26	LOS ANGELES	W	77-60	5-4	4-8	9-12	Vodichkova-24	3 Tied with-6	Taurasi-6	Holdsdaw-16	8249
Jul 29	@Minnesota	W	69-65	5-4	5-8	10-12	Taylor-20	Vodichkova-10	Vodichkova-4	Abrosimova-20	5723
Jul 31	@Detroit	L	63-66	5-4	5-9	10-13	DeForge-20	Vodichkova-8	Taurasi-7	Braxton-16	11130
Aug 3	MINNESOTA	W	70-64	6-4	5-9	11-13	Stepanova-18	Vodichkova-8	Taylor-4	Abrosimova-19	5865
Aug 5	HOUSTON	W	80-75	7-4	5-9	12-13	Taurasi-27	Taurasi-9	Taurasi-8	Thompson/Swoopes-18	7731
Aug 12	SACRAMENTO	W	76-62	8-4	5-9	13-13	Taylor-23	Stepanova-7	DeForge-5	Powell-20	7512
Aug 14	INDIANA	L	56-62	8-5	5-9	13-14	DeForge-18	Vodichkova-7	Taurasi-Taylor-4	Williams-15	6279
Aug 16	DETROIT	W	58-51	9-5	5-9	14-14	DeForge/Stepanova-14	Vodichkova-7	Taylor-5	Smith-11	6239
Aug 18	@Houston	L	66-77	9-5	5-10	14-15	Vodichkova-16	Vodichkova-7	Taylor-6	Thompson-20	5665
Aug 19	SAN ANTONIO	W	91-57	10-5	5-10	15-15	Taurasi-16	3 Tied with-6	Taurasi-7	Ely-13	6994
Aug 21	MINNESOTA	W	83-69	11-5	5-10	16-15	Taurasi-17	Irvin-6	3 Tied with-4	Ohlde/Abrosimova-14	6310
Aug 23	@Sacramento	L	70-76	11-5	5-11	16-16	Taurasi-19	Vodichkova-10	Taurasi-5	Griffith-25	8982
Aug 25	HOUSTON	L	72-80	11-6	5-11	16-17	Taurasi-19	Vodichkova-11	Taurasi-8	Thompson-18	8528
Aug 27	@Seattle	L	74-85	11-6	5-12	16-18	Taurasi-31	Vodichkova-10	Taurasi-6	Bird-20	11206



As the heat rose in the desert during the 2006 WNBA season, league and franchise records were toppled by the high-powered offense of the 10th anniversary Phoenix Mercury and its dominant backcourt of **Diana Taurasi** and rookie **Cappie Pondexter**.

The Mercury entered 2006 with just four returning players, newly built for the run-and-gun style of first-year head coach **Paul Westhead**. Joining All-Star Taurasi was collegiate standout Pondexter, who the Mercury selected with the second overall pick in the draft, a selection that helped the Phoenix assemble one of the most prolific scoring duos in league history. Guard **Kelly Miller** was brought in via trade to help push the tempo and **Penny Taylor** joined the team late.

With high expectations to begin the season, the young Mercury, still adapting to a new system and players, were humbled in a 27-point season-opening loss to the defending champion Sacramento Monarchs. Phoenix would drop its first four games of the season. Despite being slowed by foul trouble in the season-opening loss, the rookie made herself at home in the league quickly. Pondexter scored 30 points in backto-back games (the fourth and fifth overall games of her career) to become the third player all-time to accomplish the feat. It was a sign of things to come for the Mercury and its powerful offense.

In Pondexter's second 30-point effort on June 6 against Sacramento, Mercury All-Star Diana Taurasi posted her first 30-point game of the year, the first time in league history teammates scored 30 or more in the same game. Pondexter, named to the All-Rookie team at the season's conclusion, garnered one Player of the Week honor (June 5-11) while All-WNBA First Team member Taurasi won two (July 3-9, August 7-13).

Taurasi captured the attention of the entire league with the most productive offensive season in WNBA history. Dee now holds the league records for scoring average (25.3), points in a season (860) and points in a single game (47). She took ahold of league records for field goals made and attempted in a season and three-point field goals made and attempted in both a season and a game. Taurasi tied former Comets guard Cynthia Cooper's WNBA record with eight 30-point games in 2006 and joined current Shock guard Katie Smith as the only players to score 40 or more points multiple times in a single season. She scored 30 or more in back-to-back games twice, joining Cooper as the only players ever to do so.

Taurasi and Pondexter helped the Mercury find its mojo and become the most powerful offense in league history, averaging a WNBArecord 87.1 points per game, reaching triple digits twice, including a franchise-record 112-point explosion on August 3 vs. Charlotte.

Clicking on all cylinders, the Mercury closed the season by winning a franchise-record seven consecutive games, posting a perfect 7-0 August and finishing the season 18-16. It marked the Mercury's first winning season since 2000 and gave Phoenix the same record as three playoff teams, but unfortunately the club missed a postseason berth for the third consecutive season by the narrowest of margins. Missing the playoffs automatically qualified the Mercury for the draft lottery, where, despite a 2.5 percent chance (25 out of 1000), Phoenix won the No. 1 pick in the 2007 WNBA Draft.

The Mercury is rising in Phoenix and the future is bright.



2006 (18-16)

Back Row left to right: Equipment Manager Denise Romero, Trainer Tamara Poole, Assistant Coach Julie Brase-Hairgrove, Head Coach Paul Westhead, Kamila Vodichkova, Kristen Rasmussen, Kayte Christensen, Jen Lacy, Sandora Irvin, Assistant Coach Corey Gaines, Assistant Coach Bridget Pettis, General Manager Seth Sulka and Strength Coach Justin Walters

Front Row left to right: Kelly Miller, Ann Strother, Diana Taurasi, Crystal Smith, Jen Derevjanik, Cappie Pondexter, Belinda Snell and Penny Taylor

CAREER HIGHS

2006 MERCURY FINAL STATISTICS

				FIE	LD GO	DALS	3-	POIN	T FG	FRE	E TH	ROWS	RE	BOUN	IDS								
PLAYER	G	GS	MIN	FG	FGA	PCT	FG	FGA	PCT	FT	FTA	PCT	OFF	DEF	TOT	AST	PF	DQ	STL	TO	BLK	PTS	AVG
Taurasi, Diana	34	34	1152	298	660	0.452	121	305	0.397	143	183	0.781	25	97	122	139	100	0	42	79	27	860	25.3
Pondexter, Cappie	32	32	1068	219	495	0.442	47	126	0.373	139	163	0.853	37	70	107	98	84	0	37	45	4	624	19.5
Taylor, Penny	20	8	533	98	220	0.445	24	65	0.369	57	66	0.864	32	81	113	51	57	0	29	29	9	277	13.9
Miller, Kelly	27	24	812	109	259	0.421	30	79	0.380	48	62	0.774	41	103	144	94	74	0	28	73	6	296	11.0
Vodichkova, Kamila	28	27	737	111	250	0.444	0	7	0	50	65	0.769	46	141	187	41	89	0	28	53	19	272	9.7
Jackson, Tamicha	3	2	54	10	28	0.357	0	3	0	4	6	0.667	1	3	4	7	7	0	6	4	1	24	8.0
Lacy, Jennifer	33	3	506	61	128	0.477	0	4	0	40	58	0.690	42	60	102	14	102	0	12	45	12	162	4.9
Rasmussen, Kristen	34	32	907	64	125	0.512	6	14	0.429	12	20	0.600	72	136	208	72	98	0	28	33	27	146	4.3
Snell, Belinda	30	0	250	35	90	0.389	20	63	0.317	10	10	1.000	11	28	39	19	28	0	15	17	3	100	3.3
Derevjanik, Jennifer	31	8	460	38	75	0.507	4	15	0.267	16	26	0.615	11	46	57	68	42	0	23	25	7	96	3.1
Smith, Crystal	23	0	209	21	47	0.447	7	19	0.368	11	12	0.917	4	18	22	22	24	0	17	18	0	60	2.6
Strother, Ann	8	0	39	6	14	0.429	4	10	0.400	0	0	0	2	3	5	2	3	0	1	0	2	16	2.0
Stevenson, Mandisa	2	0	18	1	5	0.200	1	1	1.000	0	0	0	1	1	2	0	3	0	1	2	1	3	1.5
Pettis, Bridget	11	0	68	5	19	0.263	1	8	0.125	3	6	0.500	5	4	9	10	11	0	3	2	0	14	1.3
Irvin, Sandora	7	0	38	2	13	0.154	0	3	0	3	5	0.600	2	8	10	1	5	0	2	3	8	7	1.0
Christensen, Kayte	11	0	53	1	6	0.167	0	0	0	1	2	0.500	2	12	14	2	14	0	3	5	1	3	0.3
Christensen, Kayte(TOT)	17	0	141	9	22	0.409	0	0	0	3	4	0.750	11	22	33	6	35	0	3	16	1	21	1.2
TEAM TOTALS OPPONENTS	34 34	1	6900 6900	1079 1023	2434 2360	0.443 0.433	265 203	722 618	0.367 0.328	537 630	684 852		334 408	811 875	1145 1283	640 578	741 669	9 3	275 231	442 537	127 126	2960 2879	87.1 84.7

	9	SINGL	E-GA	ME	HIGI	HS			AV	ERAG	E PER	GAME				(C=S	et/T=	Tied t	his sea	son)	
PLAYER	MIN	REB	AST	ST	TO	BL	PTS	MIN	REB	AST	STL	TO	BLK	PTS	FG	ÈGΑ	FΤ	FTA	REB	AST	PTS
TAURASI, DIANA	44	9	9	7	6	4	47	33.4	3.6	4.1	1.2	2.3	0.8	25.3	17	33	11	16	11	9	47
Pondexter, Cappie	38	10	6	4	3	1	35	33.6	3.3	3.1	1.2	1.4	0.1	19.5	13	23	10	11	10	6	35
Taylor, Penny	48	9	7	4	3	4	24	26.7	5.7	2.6	1.5	1.5	0.5	13.9	11	22	11	13	11	7	33
Miller, Kelly	52	12	7	3	9	1	22	30.1	5.3	3.5	1.0	2.7	0.2	11.0	8	15	6	8	12	7	23
Vodichkova, Kamila	35	14	5	4	5	3	19	25.8	6.7	1.5	1.0	1.9	0.7	9.7	10	16	9	10	14	5	24
Lacy, Jennifer	26	8	2	1	4	2	16	15.7	3.1	0.4	0.4	1.4	0.4	4.9	7	9	4	7	8	2	16
Rasmussen, Kristen	52	14	6	4	5	3	13	26.3	6.1	2.1	0.8	1.0	0.8	4.3	8	11	11	12	14	6	19
Snell, Belinda	21	5	3	3	3	1	14	8.6	1.3	0.6	0.5	0.6	0.1	3.3	5	10	4	4	6	3	16
Derevjanik, Jennifer	32	7	5	3	3	2	13	15.4	1.8	2.2	0.7	8.0	0.2	3.1	5	7	2	4	7	5	13
Smith, Crystal	25	3	5	3	2	0	8	8.6	1.0	1.0	0.7	8.0	0	2.6	3	7	4	4	3	5	8
Strother, Ann	17	2	2	1	0	1	12	4.9	0.6	0.3	0.1	0	0.3	2.0	4	6	0	0	2	2	12
Irvin, Sandora	11	3	1	1	1	3	5	5.4	1.4	0.1	0.3	0.4	1.1	1.0	6	10	6	6	7	2	13
Christensen, Kayte	23	6	2	1	4	1	6	4.8	1.3	0.2	0.3	0.5	0.1	0.3	6	9	10	16	12	4	16
Christensen, Kayte (TOT)	23	6	2	1	4	1	6	8.2	1.9	0.4	0.2	0.9	0.1	1.2	6	9	10	16	12	4	16
TEAM	275	46	28	14	26	8	112	202.9	33.7	18.8	8.1	13.0	3.7	87.1							
ODDONENT												1E 0	77	047							

Date	Opponent	W/L	Team/ Opp	Home	Road	Total	High Scoring	High Rebounds	High Assists	Opponent Scoring	Attendance
May 20	@Sacramento	L	78-105	0-0	()-1	0-1	Taurasi/Jackson-14	Pettis-5	Pettis-6	Buescher-18	17317
May 25	SEATTLE	Ĺ	81-94	0-0	0-1	0-1	Taurasi-28	Vodichkova-5	Taurasi-4	Jackson-35	10401
May 31	SAN ANTONIO	Ĺ	76-82	0-2	0-1	0-3	Taurasi-28	Pondexter-10	Rasmussen-3	Wecker-18	5091
Jun 2	@Seattle	Ĺ	87-97	0-2	0-2	0-4	Pondexter-30	Derevianik-7	Taurasi-6	Jackson-27	7753
Jun 6	SACRAMENTO	W	90-76	1-2	0-2	1-4	Pondexter/Taurasi-30	Vodichkova-14	3 Tied with-4	Griffith-21	7121
Jun 9	DETROIT	W	93-79	2-2	0-2	2-4	Pondexter-27	Vodichkova-9	Taurasi-8	Ford-20	6157
Jun 13	@Los Angeles	Ľ	84-98	2-2	0-3	2-5	Taurasi-32	Vodichkova-9	Smith-5	Leslie-26	6770
Jun 16	CONNECTICUT	W	91-86	3-2	0-3	3-5	Taurasi-35	Rasmussen-14	Pondexter-6	Douglas-27	6378
Jun 18	@Minnesota	Ľ	82-94	3-2	0-4	3-6	Taurasi-23	Vodichkova-8	Derevianik-4	Augustus-32	5596
Jun 21	@Seattle	W	87-80	3-2	1-4	4-6	Pondexter-27	Vodichkova-8	Pondexter/Rasmussen-4	Jackson-28	7536
Jun 23	INDIANA	ï	73-83	3-3	1-4	4-7	Taurasi-21	Vodichkova-8	Taurasi/Vodichkova-3	Whitmore-26	5968
Jun 25	CHICAGO	W	90-77	4-3	1-4	5-7	Pondexter-23	Vodichkova-9	Miller-7	Dupree-15	6124
Jun 28	MINNESOTA	W	81-78	5-3	1-4	6-7	Pondexter-19	Rasmussen/Vodichkova-8	Taurasi-5	Augustus-24	11661
Jun 30	@Los Angeles	ï	83-85	5-3	1-5	6-8	Pondexter-21	Miller-12	Miller-4	Holdsclaw-18	8626
Jul 2	WASHINGTON	ī	78-81	5-4	1-5	6-9	Pondexter-25	Rasmussen-7	Miller-5	Melvin-20	6847
Jul 6	@Detroit	W	91-76	5-4	2-5	7-9	Pondexter-35	Vodichkova-8	Miller-6	Nolan-15	9832
Jul 8	@Connecticut	ï	77-82	5-4	2-6	7-10	Taurasi-25	Miller-10	Miller-6	Douglas-22	9341
Jul 9	@New York	W	94-88(OT)	5-4	3-6	8-10	Taurasi-36	Taurasi-9	Taurasi-5	Hammon-24	9207
Jul 14	LOS ANGELES	ï	85-95	5-5	3-6	8-11	Taurasi-34	Taurasi-7	3 Tied with-3	Leslie-30	8616
Jul 16	NFW YORK	W	80-70	6-5	3-6	9-11	Taurasi-29	Vodichkova-11	3 Tied with-3	Christon-18	6727
Jul 18	@Indiana	ï	65-71	6-5	3-7	9-12	Taylor-18	Vodichkova-8	Taurasi-5	Catchings-17	7807
Jul 19	@Washington	W	96-83	6-5	4-7	10-12	Taylor/Miller-22	Miller-8	Taylor-6	Beard-23	15103
Jul 22	@Charlotte	W	78-74	6-5	5-7	11-12	Taurasi-27	Rasmussen-12	Pondexter/Taurasi-4	Smith-25	6179
Jul 25	SEATTLE	L	85-91	6-6	5-7	11-13	Taurasi-27	Miller-8	Taurasi-5	Bird-25	7164
Jul 27	@Houston	L	95-98	6-6	5-8	11-14	Taurasi-41	Rasmussen-13	Pondexter-4	Stalev-21	7167
Jul 28	@San Antonio	L	96-98	6-6	5-9	11-15	Pondexter-27	Rasmussen-13	Derevjanik/Taurasi-5	Johnson-25	9088
Jul 30	HOUSTON	L	80-82	6-7	5-9	11-16	Taurasi-24	Taylor-8	Pondexter-6	Staley-17	7755
Aug 1	@Chicago	W	90-70	6-7	6-9	12-16	Taurasi-29	Vodichkova-11	Miller-6	Lovelace-14	5219
Aug 3	CHARLOTTE	W	112-84	7-7	6-9	13-16	Taurasi-25	Taylor-7	Miller-6	Currie-19	7078
Aug 5	LOS ANGELES	W	96-80	8-7	6-9	14-16	Taurasi-34	Rasmussen-6	Taurasi-7	Johnson-17	7952
Aug 8	MINNESOTA	W	99-68	9-7	6-9	15-16	Taylor-24	Taylor-9	Taylor-7	Augustus-19	8240
Aug 10	@Houston	W	111-110(3OT)	9-7	7-9	16-16	Taurasi-47	Rasmussen-10	Taurasi-9	Thompson-37	7382
Aug 12	@San Antonio	W	95-93	9-7	8-9	17-16	Taurasi-26	Rasmussen-9	Miller/Rasmussen-6	Johnson-28	10634
Aug 13	SACRAMENTO	W	81-71	10-7	8-9	18-16	Taurasi-29	3 Tied with-6	4 Tied with-3	Lawson-19	8150



The 2007 WNBA season saw a unique start. Despite a 2.5 percent chance (25 out of 1,000), Phoenix won the lottery for the No. 1 pick in the WNBA Draft. With this pick, General Manager **Ann Meyers Drysdale** made the groundbreaking decision to trade the draft rights to No. 1 pick Lindsey Harding to Minnesota for veteran post player **Tangela Smith**. The Mercury had closed out the 2006 season on a franchise-record seven game win-streak, and with the addition of Smith along with the return of its dominant backcourt of **Diana Taurasi** and rookie **Cappie Pondexter**, the team looked to pick up where they left off with the fast-paced offense of Head Coach **Paul Westhead**.

Phoenix started the season off that way with an opening day victory at home versus the conference rival San Antonio Silver Stars on May 19, 2007 in front of an electric home crowd, the "X-Factor", of over 10,000 fans. Phoenix would see continued early success, finishing the month of May with a 4-1 record. Taurasi scored a Mercury season-high 37 points on May 25 as Phoenix defeated Houston, 111-85, tied for the third-highest point-scoring game by one team in WNBA history.

The 2007 Mercury shattered league scoring records for the second consecutive season, averaging a league-high 89.0 points per game. Phoenix became just the second team in WNBA history to lead the league in scoring in back-to-back seasons, joining the 2001 and 2002 Los Angeles Sparks, who won back-to-back WNBA Championships. The squad also increased their all-time number of 100-point games from two to 12, all of which have come under coach Westhead.

The offensive guru became the second-winningest coach in franchise history, passing Carrie Graf. In his two seasons with the club, Westhead compiled a 41-27 record and a .603 winning percentage, the highest in franchise history. Westhead also owns the best 68-game record in team history and was the fastest Mercury coach to 40 wins.

After back-to-back home losses on June 20 to Washington and June 22 to Detroit dropped the Mercury to .500 at 7-7, Phoenix won sixteen of its last twenty games and turned the season around. Through those final 20 games Penny Taylor, a strong candidate for 2007 WNBA MVP, caught fire and averaged 20.8 points per game to end the season. Taylor also scored at least 25 points in four consecutive games (all victories) from June 30-July 6, tying the WNBA record for consecutive games of 25 or more points.

Phoenix would finish the season with a franchise-record 23 victories and finish a franchise-record 12 games over .500. Entering the 2007 season, no Mercury team had ever been 10 games above .500.

The Mighty Mercury entered the 2007 Playoffs as the No. 1 seed in the Western Conference. The team ended the longest postseason drought in WNBA history, clinching a playoff berth for the first time since the 2000 season on August 17. The Mercury would face 2007 WNBA MVP Lauren Jackson and the Seattle Storm in the first round.

In Game One of the series, the Mercury won their first postseason game in almost nine years as they defeated the Storm 101-84. In Game Two, Phoenix jumped out to an early 27-14 lead at the end of the first quarter and never looked back. "The Storm was over" as Phoenix ended seattle's playoff run, winning the series 2-0. Cappie Pondexter led the team in the series, scoring 23.0 points per game. Phoenix now faced the powerhouse San Antonio Silver Stars in the Western Conference Finals.

Game One against the Silver Stars was a different story, with the two teams tied, 20-20, at the end of the first period. The rest of the game was much the same, with **Becky Hammon** hitting a three-pointer to tie the game at 100. On the inbound, Pondexter was fouled and sent to the charity stripe, where she hit both shots to go up 1-0 in the series. The Mercury trailed, 47-42, at halftime in Game Two. Late in the game, Phoenix used a 12-2 run to go up, 96-86, in the last minute. The Mercury went on to defeat the Silver Stars, and won the series 2-0. Phoenix advanced to the WNBA Finals where they would face the Eastern Conference juggernaut Detroit Shock.

Game One of the Finals was a true nail-biter, with the Mercury trailing by just four points in the waning minutes of the game. Phoenix was unable to overcome the deficit and fell, 100-108. Game Two was all Mercury as they enjoyed a 48-23 halftime lead. Diana Taurasi led the Mercury to victory with a playoff career-high 30 points, and Phoenix evened the series at 1-1 heading back to the Valley of the Sun. The Mercury

(continued on next page)



WNBA CHAMPIONS 2007 (23-11)

Back Row left to right: Assistant Coach Julie-Brase Hairgrove, Head Coach Paul Westhead, Olympia Scott, Teana Miller,
Kelly Schumacher, Tangela Smith, Assistant Coach Bridgett Pettis and Assistant Coach Corey Gaines
Front Row left to right: Belinda Snell, Jen Derevjanik, Kelly Miller, Cappie Pondexter, Diana Taurasi, Penny Taylor, Kelly Mazzante and Jen Lacy

Media Guide 2013

HISTORY



struggled from the floor in Game Three and were defeated 83-88. It was now a must-win situation for Phoenix, who needed to win Game Four at home in order to force a fifth in Detroit. As the lead went back-and-forth in the dosing minutes of Game Four, Deanna Nolan hit a jump shot to go up, 76-75. Pondexter, the eventual WNBA Finals MVP, came back and hit a close bank shot with 21.7 seconds to go, and the Mercury defeated the Shock, 77-76. Game Five belonged to the Mighty Mercury, who got out to an early 30-17 lead, shooting 73.3% from the field in the first quarter. The Mercury never trailed as they went on to win 108-92. For the first time in WNBA history a champion was crowned on the road. For the sixth time in the 11-year league history, the WNBA scoring champion went on to become the eventual WNBA champion. The Sun shines brightly in the Land of the Mighty Mercury.

2007 MERCURY FINAL STATISTICS

				FIE	LD GO	DALS	3-	POINT	FG	FRE	E THE	ows	RE	BOUN	IDS								
PLAYER	G	GS	MIN	FG	FGA	PCT	FG	FGA	PCT	FT	FTA	PCT	OFF	DEF	TOT	AST	PF	DQ	STL	TO	BLK	PTS	AVG
Taurasi	32	32	1025	206	468	.440	95	259	.367	106	127	.835	18	117	135	137	106	1	45	84	34	613	19.2
Taylor	34	34	1010	198	397	.499	34	90	.378	175	198	.884	73	141	214	98	120	2	51	77	22	605	17.8
Pondexter	31	31	966	193	448	.431	36	108	.333	110	135	.815	15	97	112	123	59	0	29	69	8	532	17.2
Ta. Smith	34	34	1072	165	399	.414	20	61	.328	78	99	.788	54	166	220	44	101	1	40	56	56	428	12.6
K. Miller	34	34	1040	115	240	.479	27	70	.386	64	82	.780	47	121	168	156	94	1	42	86	5	321	9.4
Mazzante	34	3	488	64	165	.388	39	114	.342	15	15	1.000	11	45	56	38	28	0	26	20	2	182	5.4
Schumacher	34	0	543	57	125	.456	3	7	.429	34	46	.739	29	118	147	12	66	0	17	34	25	151	4.4
Snell	30	2	343	37	106	.349	26	79	.329	7	- 11	.636	12	34	46	44	31	0	20	18	4	107	3.6
Lacy	20	0	94	12	29	.414	1	3	.333	10	18	.556	10	9	19	2	26	0	3	10	0	35	1.8
Moises	4	0	31	2	5	.400	1	1	1.000	2	2	1.000	3	4	7	3	2	0	3	10	0	7	1.8
Derevjanik	23	0	200	13	30	.433	1	10	.100	9	- 11	.818	5	18	23	24	18	0	6	16	1	36	1.6
Scott	8	0	32	1	7	.143	0	0	-	6	8	.750	2	2	4	2	6	0	3	3	1	8	1.0
T. Miller	2	0	5	0	0	-	0	0	-	0	2	.000	0	1	1	0	1	0	0	0	1	0	0.0
MERCURY	34	-	6850	1063	2419	.439	283	802	.353	616	754	.817	279	873	1152	683	658	5	285	486	159	3025	89.0
OPPONENTS	34	-	6850	1022	2526	.405	290	762	.381	570	716	.796	445	945	1390	628	684	5	244	595	109	2904	85.4
	,	INGII	-GAM	F HIG	HS				AVER/	GF P	FR G	ME			CAR	FFR I	нісн	s (C	=Set/1	Γ=Tie	l this	season	١
PLAYER			AST S			PTS	MI						BLK	PTS					FTA	REB	AST	PTS	,
Taurasi	43	9		6 6	4	37	32.						1.06	19.2	1		33	11	16	11	9T	47	
Taylor	36	11		6 5	4	32	29.						0.65	17.8	13		23	14C	15C	11T	8C	33	
Pondexter	40	7	9	3 7	1	31	31.						0.26	17.2	1		3T	10	11	10	9C	35	
Ta. Smith	43	12	4	4 6	5	24	31.	5 6.	5 1.	3 1	.18	1.6	1.65	12.6	1	4 2	23	11	12	13	5	28	
K. Miller	36	11	9 .	4 7	2	17	30.	6 4.	9 4.	6 1.	24	2.5	0.15	9.4		3	15	7C	9C	12	9C	23	
Mazzante	34	7	4	4 4	1	15	14.	4 1.	6 1.	1 0.	.76	0.6	0.06	5.4	7	7	14	3T	4	9	6	18	
Schumacher	25	10	3	3 3	3	14	16.	0 4.	3 0.	4 0.	.50	1.0	0.74	4.4	8	3	18	11	12	12	3T	22	
Snell	37	7	5	2 3	1	17	11.	4 1.	5 1.	5 0.	.67 (0.6	0.13	3.6	6	C 1	5C	4	4	7C	5C	17C	
Lacy	12	4	1	1 2	0	8	4.7	7 1.	0 0.	1 0	.15 ().5	0.00	1.8		7	9	4	7	8	2	16	
Moises	10	3	1 :	2 4	0	3	7.8	3 1.	8 0.	R N	.75	2.5	0.00	1.8	6	ŝ	10	6	7	7	6	20	
Di.										J 0.													
Derevjanik	21	5		2 3	1	7	8.7	7 1.	0 1.	0.	26 ().7	0.04	1.6			7	4C	4T	7	5T	13	
Scott T. Miller	21 9 3	5	1 :	2 3 2 1 0 0	1	7 4 0		7 1.) 0.	0 1. 5 0.	0.3	26 38).7).4			1	1	7 17 9	4C 9	4T 14 8	7 17			

85.4

43C 96C 39 94 35 34 47 48 112

201.5 33.9 20.1 8.38 14.3 4.68 89.0

201.5

2007 SEASON GAME-BY-GAME

250 45 27 27 15 22 27 10 111

MERCURY

OPPONENTS

Date	Opponent	W/L	Team/Opp		Road	Total	High Scoring	High Rebounds	High Assists	Opponent Scoring	Attendance
May 19	SAN ANTONIO	W	81- 72	1-0	0-0	1-0	Taurasi-20	Taurasi-6	Pondexter-7	Hammon-15	10,401
May 23	@Seattle	L	87-100	1-0	0-1	1-1	Pondexter-31	K. Miller-7	Pondexter/K. Miller-5	Jackson-31	6,833
May 25	HOUSTON	W	111- 85	2-0	0-1	2-1	Taurasi-37	Ta. Smith-9	K. Miller-5	Thompson-32	8,001
May 29	SACRAMENTO	W	76- 75	3-0	0-1	3-1	Pondexter-23	Schumacher-6	Pondexter-5	Brunson-16	7,026
May 31	@San Antonio	W	97- 85	3-0	1-1	4-1	Ta. Smith-22	Schumacher-10	Taurasi-6	Hammon-25	5,247
Jun 2	@Connecticut	L	67- 76	3-0	1-2	4-2	Ta. Smith-18	Taylor-11	K. Miller-6	Jones-24	8,811
Jun 3	@New York	L	82-83	3-0	1-3	4-3	Pondexter-19	Mazzante/K. Miller-7	Taurasi-6	Moore-22	8,535
Jun 5	MINNESOTA	L	85- 90	3-1	1-3	4-4	Ta. Smith-24	Taylor-9	Taylor-6	Augustus-22	6,378
Jun 7	CHICAGO	W	80-66	4-1	1-3	5-4	Taurasi-22	Taylor-10	Pondexter-4	Melvin-15	6,161
Jun 9	@Sacramento	W	74- 70	4-1	2-3	6-4	Taurasi-26	Taylor-7	Taurasi-8	Brunson-17	6,956
Jun 13	@Washington	L	69-86	4-1	2-4	6-5	Taurasi-28	Schumacher-9	Pondexter-5	Currie-25	6,838
Jun 15	@Indiana	W	89- 78	4-1	3-4	7-5	Pondexter-22	K. Miller-11	K. Miller-8	Catchings/Sutton/Brown-17	6,579
Jun 20	WASHINGTON	L	101-106	4-2	3-4	7-6	Taurasi-25	Ta. Smith/Taylor-7	K. Miller-9	Beard-29	6,047
Jun 22	DETROIT	L	84- 87	4-3	3-4	7-7	Taylor-23	Taylor-10	Taurasi-8	Johnson-23	6,614
Jun 24	HOUSTON	W	90- 85	5-3	3-4	8-7	Taylor-30	Taylor-9	K. Miller-5	Smith-18	6,033
Jun 30	@Houston	W	92-75	5-3	4-4	9-7	Taylor-26	Taylor-6	K. Miller-9	Hodges-17	8,939
Jul 3	@Minnesota	W	95- 79	5-3	5-4	10-7	Taylor-26	Ta, Smith-8	Taurasi-9	Augustus-16	7,949
Jul 6	CONNECTICUT	W	111-109(2OT	6-3	5-4	11-7	Taylor-30	Ta. Smith/Taurasi-8	Taurasi-9	Jones/Sales-22	7,131
Jul 8	@Detroit	L	82-111	6-3	5-5	11-8	Ta, Smith-16	Ta. Smith-6	Derevianik-5	K. Smith-20	9,156
Jul 11	SAN ANTONIO	L	77- 87	6-4	5-5	11-9	Taurasi-27	Taylor-11	K. Miller/Ta. Smith/Taurasi-3	Young-26	13,569
Jul 17	SEATTLE	W	89- 79	7-4	5-5	12-9	Taylor-32	Ta, Smith-11	K. Miller-6	Jackson-33	7.804
Jul 20	LOS ANGELES	L	77-87	7-5	5-5	12-10	Pondexter-23	Ta. Smith-8	K. Miller-5	Spencer-24	6,362
Jul 22	MINNESOTA	W	106- 93	8-5	5-5	13-10	Taylor-28	Taylor-9	Pondexter/K. Miller-9	Augustus-23	6,602
Jul 25	@Minnesota	W	103- 79	8-5	6-5	14-10	Taylor-30	Taylor-8	K. Miller-8	Augustus/Stansbury-13	13,004
Jul 27	@Chicago	W	98- 96	8-5	7-5	15-10	Taurasi-26	Ta. Smith-8	Pondexter-7	Dales-23	4,053
Jul 29	INDIANA	W	80- 75	9-5	7-5	16-10	Pondexter-21	Ta. Smith-12	K. Miller-5	White-25	7.495
Jul 31	@Houston	W	76- 74	9-5	8-5	17-10	Taurasi-19	Ta. Smith-8	Taylor-6	Snow-21	8.084
Aug 2	@San Antonio	W	84- 79	9-5	9-5	18-10	Taurasi-24	Pondexter-7	Taylor-8	Crosslev-21	6,914
Aug 4	@Seattle	ï	101-111	9-5	9-6	18-11	Taurasi-28	Ta. Smith/Taylor-8	Taylor/Taurasi/Snell-3	Lennox-25	7,759
Aug 7	@Los Angeles	W	96- 93	9-5	10-6	19-11	Taylor-23	Schumacher-10	Pondexter-9	Brown/McWilliams-Frank-18	
Aug 9	NEW YORK	W	97- 86	10-5	10-6	20-11	Taylor-31	Ta. Smith-8	Taurasi-5	Christon/McCarville-25	6,971
Aug 11	LOS ANGELES	W	100-83	11-5	10-6	21-11	Taylor-28	K. Miller/Schumacher-8	Taurasi-8	Spencer-18	9,555
Aug 17	@Sacramento	W	101 - 91	11-5	11-6	22-11	Taurasi-32	Ta. Smith-7	Pondexter-6	Brunson-17	8,831
Aug 19	SACRAMENTO	W	87- 73	12-5	11-6	23-11	Taurasi-24	Tied with-5	Pondexter/Taurasi-3	Brunson-24	8,935



Phoenix kicked off its 12th season with Championship Saturday, where at the Mercury's home opener on May 17, 2008, the team received its 2007 championship rings while a banner was raised to commemorate the city's first WNBA championship. The 13,749 fans at US Airways Center marked the second-highest home opener attendance in franchise history, second only to the Mercury's inaugural game on June 22, 1997. The season concluded with overall increases in attendance, television ratings, and website traffic.

Behind first-year head coach Corey Gaines, the Mercury started the season 0-4. However, Phoenix turned it around by winning eight of its next 11 games to improve to 8-7 on July 1. That stretch included a five-game East Coast road trip on which Phoenix went 4-1.

The Mercury continued its high-scoring ways in 2008, becoming the first team in WNBA history to lead the league in scoring in three consecutive seasons. The club averaged 88.5 points per game and missed setting a WNBA record in scoring for the third-straight season by just a half-point. Phoenix recorded back-to-back 100-point games for the third time in franchise history, defeating the Connecticut Sun 102-81 on June 18 and the Chicago Sky 112-105 on June 20, the third highest-scoring game in WNBA history. The Mercury's 112 points matched the club's franchise record for points in a game as well.

Phoenix brought in a few new faces to help with rebounding and post scoring, an area the team looked to improve in 2008. Veteran post Barbara Farris was signed, as well as Le'Coe Willingham, who finished the season with the league's highest field goal percentage. The Mercury selected North Carolina's LaToya Pringle with the 13th overall pick in the 2008 WNBA Draft. Pringle became the first rookie in WNBA history to record five blocks in consecutive games, doing so on June 11 and 14.

The WNBA took a month-long hiatus in 2008 while the Olympic Games took place in Beijing, China. At that point, the Mercury owned a 12-15 record. Phoenix was one of just two teams in the league to have two players represent USA in the Olympics. Phoenix All-Stars Diana Taurasi and Cappie Pondexter helped the U.S. Olympic Women's Basketball Team to an undefeated 8-0 record and gold medal in the games, the second gold medal for Taurasi and first for Pondexter.

After a loss to San Antonio in the first game back from the break on August 28, the Mercury went on a three-game win streak from September 3-7. Phoenix went 4-3 after the month-long break, and finished 16-18 on the season, barely missing the postseason. Taurasi and Pondexter finished as the league's top two scorers, averaging 24.1 and 21.2 points per game, respectively. It was the first time in league history that teammates have finished a season No. 1 and 2 in scoring. Taurasi was named the 2008 WNBA Peak Performer in scoring after leading the league in scoring for the second time in her career (2006).

With the fifth overall pick in the 2009 WNBA draft and behind the fast-paced offense of coach Gaines, the Mercury look to return to the Western Conference playoffs in 2009.



2008 (16-18)

Back Row left to right: Basketball Communications Manager Eric Barkyoumb, Athletic Trainer Tamara Poole, General Manager Ann Meyers Drysdale, Head Coach Corey Gaines, Barbara Farris, LaToya Pringle, Tangela Smith, Olympia Scott, Brooke Smith, Assistant Coach Julie Hairgrove, Assistant Coach Bridget Pettis, Strength and Conditioning Coach Ben Hadley, Equipment Manager Tiffany Yallup. Front Row left to right: Kelly Miller, Allie Quigley, Le'Coe Willingham, Diana Taurasi, Cappie Pondexter, Kelly Mazzante, Jen Derevjanik, Yuko Oga

Media Guide 2013

HISTORY



2008 MERCURY FINAL STATISTICS

				FIE	LD GC	IALS	3-	POIN	l FG	FKE	E IHI		KE	ROUN	צעו								
PLAYER	G	GS	MIN	FG	FGA	PCT	FG	FGA	PCT	FT	FTA	PCT	OFF	DEF	TOT	AST	PF	DQ	STL	TO	BLK	PTS	AVG
Taurasi	34	34	1083	258	579	.446	89	247	.360	215	247	.870	26	146	172	121	125	2	46	83	46	820	24.1
Pondexter	32	32	1002	234	567	.413	41	131	.313	170	201	.846	26	93	119	135	82	1	38	93	5	679	21.2
T. Smith	25	25	722	111	266	.417	16	46	.348	39	45	.867	50	126	176	28	98	3	28	41	29	277	11.1
Willingham	34	27	834	139	244	.570	5	27	.185	60	81	.741	86	116	202	29	116	2	22	46	7	343	10.1
K. Miller	34	34	945	107	262	.408	20	52	.385	49	58	.845	50	98	148	135	66	0	22	84	4	283	8.3
Mazzante	34	2	641	68	205	.332	56	169	.331	5	6	.833	15	51	66	38	44	0	24	18	2	197	5.8
Pringle	29	7	377	43	96	.448	0	0	-	42	51	.824	52	50	102	9	71	0	10	27	44	128	4.4
B. Smith	10	0	134	16	28	.571	0	0	-	9	13	.692	10	26	36	9	29	0	2	9	3	41	4.1
Farris	34	8	553	44	93	.473	0	0	-	30	43	.698	38	92	130	8	87	0	20	35	4	118	3.5
Scott	6	0	69	8	22	.364	0	0	-	0	0	-	2	17	19	3	23	1	1	6	6	16	2.7
Oga	23	0	180	20	57	.351	0	10	.000	16	17	.941	5	12	17	14	13	1	7	22	0	56	2.4
Quigley	14	0	100	13	39	.333	2	11	.182	1	2	.500	6	5	11	4	9	0	6	6	1	29	2.1
Crockett	5	1	41	3	8	.375	0	0	-	3	5	.600	4	7	11	0	14	1	4	1	1	9	1.8
Derevjanik	17	0	145	5	19	.263	1	8	.125	3	4	.750	5	12	17	27	17	0	2	10	4	14	0.8
MERĆURY	34	-	6825	1069	2485	.430	230	701	.328	642	773	.831	375	851	1226	560	794	11	232	489	156	3010	88.5
OPPONENTS	34	-	6825	1036	2460	.421	243	695	.350	694	932	.745	440	858	1298	650	717	2	234	500	129	3009	88.5

																	CAK	сск п	IUDS		
	!	SINGL	LE-GA	ME	HIGI	HS			A۱	ERAG	E PER	GAME	E			(C=S	et/T=	Tied t	his sea	son)	
PLAYER	MIN	REB	AST	ST	TO	BL	PTS	MIN	REB	AST	STL	TO	BLK	PTS	FG	ÈGΑ	FΤ	FTA	REB	AST	PTS
Taurasi	38	10	9	3	8	5	37	31.9	5.1	3.6	1.35	2.4	1.35	24.1	17	33	17C	18C	11	9T	47
Pondexter	39	9	8	4	7	1	33	31.3	3.7	4.2	1.19	2.9	0.16	21.2	13T	27C	15C	17C	10	9	35
T. Smith	36	12	3	3	7	5	21	28.9	7.0	1.1	1.12	1.6	1.16	11.1	14	23	11	12	13	5	28
Willingham	32	12	3	2	4	1	17	24.5	5.9	0.9	0.65	1.4	0.21	10.1	7C	12C	6T	8T	12C	3T	17C
K. Miller	35	9	8	3	5	1	20	27.8	4.4	4.0	0.65	2.5	0.12	8.3	8	17C	8C	9	12	9	23
Mazzante	27	6	4	3	2	1	15	18.9	1.9	1.1	0.71	0.5	0.06	5.8	7	14	3	4	9	6	18
Pringle	24	8	2	3	3	5	14	13.0	3.5	0.3	0.34	0.9	1.52	4.4	4C	10C	10C	10C	8C	2C	14C
B. Smith	24	9	2	1	3	2	9	13.4	3.6	0.9	0.20	0.9	0.30	4.1	4C	6C	3C	5C	9C	2C	9C
Farris	32	8	2	2	3	1	11	16.3	3.8	0.2	0.59	1.0	0.12	3.5	8	13	8	10	12	5	20
Scott	15	6	1	1	2	2	6	11.5	3.2	0.5	0.17	1.0	1.00	2.7	11	17	9	14	17	5	31
Oga	17	3	4	1	3	0	8	7.8	0.7	0.6	0.30	1.0	0.00	2.4	4C	5C	3C	3C	3C	4C	8C
Quigley	24	5	3	3	2	1	11	7.1	0.8	0.3	0.43	0.4	0.07	2.1	5C	9C	1C	2C	5C	3C	11C
Crockett	15	4	0	2	1	1	7	8.2	2.2	0.0	0.80	0.2	0.20	1.8	3C	4C	1C	2C	4C	0C	7C
Derevjanik	16	4	4	1	3	2	4	8.5	1.0	1.6	0.12	0.6	0.24	0.8	5	7	4	4	7	5	13
MERCURY	225	49	29	11	21	9	112	200.7	36.1	16.5	6.82	14.4	4.59	88.5	45C	97C	35	47	49C	29C	112T
OPPONENTS	225	52	27	12	23	8	105	200.7	38.2	19.1	6.88	14.7	3.79	88.5	40C	94	39C	48	55	32	111

Date	Opponent	W/L	Team/Opp	Home	Road	Total	High Scoring	High Rebounds	High Assists	Opponent Scoring	Attendance
May 17	LOS ANGELES	L	94- 99	0-1	0-0	0-1	Pondexter-32	T. Smith-7	Pondexter-7	Parker-34	13,749
May 20	@San Antonio	L	76-81	0-1	0-1	0-2	Pondexter-23	K. Miller/T. Smith-6	Pondexter/K. Miller/Taurasi-4	Young-25	9,103
May 22	SEATTLE	L	83-87	0-2	0-1	0-3	Taurasi-23	Willingham/T. Smith-8	K. Miller-7	Jackson-30	7,059
May 31	@Minnesota	L	83- 94	0-2	0-2	0-4	Pondexter-31	T. Smith-10	K. Miller-4	Augustus-22	6,914
Jun 3	WASHINGTON	W	98- 93	1-2	0-2	1-4	Taurasi-29	T. Smith-9	K. Miller-5	Beard-33	7,561
Jun 6	@Los Angeles	W	85- 79	1-2	1-2	2-4	Taurasi-29	Willingham-12	Pondexter/K. Miller-4	Parker-19	13,142
Jun 11	@Seattle	L	77- 83	1-2	1-3	2-5	Taurasi-37	Pringle-7	Pondexter-7	Jackson-20	7,483
Jun 14	DETROIT	L	79-89	1-3	1-3	2-6	Pondexter-28	Willingham-10	Pondexter-5	Humphrey-28	7,696
Jun 18	CONNECTICUT	W	102-81	2-3	1-3	3-6	Taurasi-32	Pondexter-9	K. Miller-8	Jones-18	4,478
Jun 20	CHICAGO	W	112-105(OT)	3-3	1-3	4-6	Taurasi-33	Taurasi-10	K. Miller-6	Perkins-30	7,311
Jun 22	@New York	L	72-105	3-3	1-4	4-7	Taurasi-21	T. Smith-9	Mazzante-4	Jackson-21	8,688
Jun 24	@Washington	W	98-90	3-3	2-4	5-7	Taurasi-31	Taurasi-8	Taurasi-6	McWilliams-Frank-3	6,662
Jun 26	@Chicago	W	89- 79	3-3	3-4	6-7	K. Miller-17	T. Smith-12	Taurasi-9	Melvin-19	3,103
Jun 29	@Connecticut	W	87-80	3-3	4-4	7-7	Taurasi-25	T. Smith-11	Pondexter-8	Jones-16	9,518
Jul 1	@Atlanta	W	97- 79	3-3	5-4	8-7	Taurasi-28	Willingham-9	K. Miller-8	Lennox-18	9,795
Jul 5	NEW YORK	L	83-93	3-4	5-4	8-8	Taurasi-25	T. Smith-8	K. Miller-3	Christon-25	6,481
Jul 6	@Los Angeles	L	80- 91	3-4	5-5	8-9	CP/KM-14	Willingham-9	Pondexter-5	Parker-31	10,004
Jul 8	HOUSTON	W	99- 94	4-4	5-5	9-9	Taurasi-30	Willingham/T. Smith-6	Taurasi-6	Thompson-23	15,499
Jul 10	@Seattle	L	78-89	4-4	5-6	9-10	Pondexter-20	Willingham-7	Pondexter-5	Jackson-25	10,454
Jul 12	@Sacramento	L	97-105	4-4	5-7	9-11	Pondexter-33	T. Smith-8	Pondexter-8	Newton-18	7,044
Jul 15	SAN ANTONIO	L	87- 97	4-5	5-7	9-12	CP/DT-23	T. Smith-8	Pondexter-7	Young-26	6,451
Jul 17	LOS ANGELES	W	99- 92	5-5	5-7	10-12	Pondexter-27	Taurasi-8	Taurasi-6	Milton-Jones-38	7,981
Jul 19	ATLANTA	W	110-84	6-5	5-7	11-12	Taurasi-21	Pondexter/T. Smith-7	K. Miller-7	Latta-18	7,913
Jul 22	@Houston	L	92- 94	6-5	5-8	11-13	Taurasi-31	Taurasi-7	Pondexter-4	Thompson-19	6,134
Jul 24	@Sacramento	L	74-83	6-5	5-9	11-14	Pondexter-23	Willingham/Taurasi-7	K. Miller/Oga-4	Brunson-18	11,946
Jul 25	SEATTLE	W	94-80	7-5	5-9	12-14	Taurasi-31	Taurasi-9	Pondexter/K. Miller-4	Griffith-17	8,323
Jul 27	INDIANA	L	84-88	7-6	5-9	12-15	Taurasi-25	Willingham-8	K. Miller-5	Catchings-25	7,924
Aug 28	SAN ANTONIO	L	55-77	7-7	5-9	12-16	Taurasi-13	Taurasi-10	K. Miller-5	Young-18	7,931
Sep 3	MINNESOTA	W	103-96	8-7	5-9	13-16	Taurasi-32	Pondexter/Taurasi-7	Pondexter-6	Augustus-27	7,722
Sep 5	SACRAMENTO	W	81-69	9-7	5-9	14-16	Taurasi-26	Farris/Taurasi-8	K. Miller-7	Lawson-19	10,527
Sep 7	HOUSTON	W	99- 74	10-7	5-9	15-16	Taurasi-33	K. Miller-9	K. Miller-6	Williams-17	10,261
Sep 9	@Detroit	L	78-89	10-7	5-10	15-17	Pondexter-23	K. Miller/Taurasi-5	Pondexter/Taurasi-5	Nolan-18	7,495
Sep 12	@Minnesota	W	96-87	10-7	6-10	16-17	Taurasi-31	Willingham-9	K. Miller-6	Harding-20	8,343
Sep 14	@Indiana	L	89-103	10-7	6-11	16-18	Pondexter-23	B. Smith-9	Oga/Taurasi-3	Sutton-Brown-26	8,776



The 2009 WNBA season began the way the Mercury had hoped in a few ways. First, the Mercury selected Auburn guard/forward **DeWanna Bonner** with the fifth overall pick in the 2009 WNBA Draft. The Mercury would later state that the club would've selected her had they owned the first overall selection. General Manager **Ann Meyers Drysdale** made a number of moves in the offseason to bring in players like **Temeka Johnson** and **Nicole Ohlde** to surround the team's core with talented role players. Pair these offseason transactions with the opportunity to take advantage of a full training camp and preseason complete with stars **Diana Taurasi** and Cappie Pondexter, and the Mercury was prepared for a championship-calibler 2009 campaign.

Phoenix started off with a league-best 5-1 record through its first six games. That start included four 90-point games and a 115-104 overtime victory over the Sacramento Monarchs at US Airways Center on June 13. The Mercury's 115 points marked the most points scored in a single game (non-regulation) in WNBA history. Behind second-year Head Coach **Corey Gaines**, the Mercury won 14 of its first 19 games, marking the team's best 19-game start in franchise history. The Mercury lost consecutive games just once in 2009 on June 21 and 23. After those two losses, Phoenix won 18 of its last 26 games overall.

On July 17, 2009, the Mercury announced the return of one of the world's highest-profile players, **Penny Taylor**, to its lineup. Taylor had been a pivotal contributor to the club's championship success in 2007, and after her absence from the team for the 2008 WNBA season, the Mercury felt she was the missing piece needed for another championship run.

Diana Taurasi continued to make her mark on the franchise and WNBA in 2009. On Aug. 8 vs. Indiana, Taurasi became the franchise's all-time leader in games played, giving her the top spot on the club's lists for tenure, games and minutes played, scoring, field goals made, defensive rebounds and blocks. On Sept. 5, 2009, Taurasi became the fastest player in WNBA history to record 4,000 career points. DT3 eclipsed the milestone in 197 games, 12 games faster than any other player in WNBA history.

In 2009, the Mercury not only led the league in scoring for an unprecedented fourth-straight season, but set a new WNBA record for scoring average for the third time in four seasons with its blistering 92.8 points per game. The Mercury reached the century mark nine times in 2009, more than any other team in the league has in their respective franchise history. Phoenix also became the first franchise in WNBA history to lead the league in scoring, field goal percentage and free throw percentage in multiple seasons, joining the 2007 Mercury and 2000 Houston Comets. From the charity stripe, the 2009 Mercury shot an astonishing 85.5 percent, better than any team in the history of the WNBA or NBA.

Head Coach Corey Gaines guided the Mercury to a franchise-record tying 23-11 mark, earning the top overall seed in the 2009 WNBA Playoffs and home court advantage throughout. After narrowly missing the postseason in his first season as head coach in 2008, Phoenix became the first team in the WNBA to clinich a playoff berth in 2009.

The Mercury took on the San Antonio Silver Stars in the Western Conference Semifinals. In Game One of the best-of-three series at AT&T Center on Sept. 17, Phoenix fell 91-92 to the Silver Stars despite a 13-point fourth quarter from Penny Taylor. Heading back to Phoenix facing elimination, the Mercury handed the Silver Stars a 106-78 loss at US Airways Center on Sept. 19, thanks to 16 points and 13 rebounds in just 22 minutes from first-round draft pick and 2009 WNBA Sixth Woman of the Year DeWanna Bonner. Despite trailing after three quarters in Game Three on Sept. 21, Phoenix outscored San Antonio 34-23 in the final period to earn a 100-92 victory and advance to the Western Conference Finals.

On deck for the Mercury in the Western Conference Finals were the Los Angeles Sparks. In Game One, played at UCLA's Pauley Pavilion, the Mercury's three-point prowess helped the club earn a 103-94 victory to take a 1-0 lead in the best-of-three series heading back to Phoenix. Game Two was a different story, with the Mercury trailing from start to finish and suffering a low-scoring, 76-87 defeat, forcing another decisive Game Three. With a trip to the WNBA Finals on the line in Game Three on Sept. 26, the Mercury held the Sparks to just seven first quarter points and enjoyed a 15-point lead at the end of the first half. In Lisa Leslie's last WNBA game before retiring, Phoenix's defense scored 21 points off of 16 Los Angeles turnovers and held 2008 MVP Candace Parker to just six points, earning an 85-74 victory and the club's second WNBA Finals appearance in three seasons.

The Mercury faced the Eastern Conference's most elite team, the Indiana Fever, in the WNBA Finals. Game One at US Airways Center on Sept. 29 will not soon be forgotten. Tied 105-105 going into overtime, the Mercury trailed (115-116) with just 1:40 remaining before Cappie Pondexter, the 2007 WNBA Finals MVP, scored five-straight to push the game out of reach and secure a 120-116 victory in the highest-scoring game in WNBA



WNBA CHAMPIONS 2009 (23-11)

Back Row left to right: President/COO Jay Parry, Basketball Communications Manager Eric Barkyoumb, Head Trainer Tamara Poole, Head Coach Corey Gaines, Assistant Coach Bridget Pettis, DeWanna Bonner, Brooke Smith, Tangela Smith, Nicole Ohlde, Assistant Coach Julie Hairgrove, General Manager Ann Meyers Drysdale, Senior Marketing Director Amber Cox, PR/CR Manager Lesley Factor

Front Row left to right: Equipment Manager Denise Romero, Le'Coe Willingham, Ketia Swanier, Diana Taurasi, Cappie Pondexter, Kelly Mazzante, Temeka Johnson, Penny Taylor, Strength and Conditioning Coach Ben Hadley

Media Guide 2013

HISTORY

CADEED MICHO



history. In Game Two, Phoenix struggled from the field and lost Penny Taylor midgame due to injury, suffering an 84-93 defeat to even the series heading to Indiana for Games Three and Four. The Mercury was dealt a one-point (85-86) loss in a controversial Game Three at Conseco Fieldhouse and faced elimination going into Game Four on Oct. 7. With their backs against the wall, Phoenix evened the series, earning a 90-77 victory in Game Four and bringing the series back to the Valley of the Sun for a winner-take-all Game Five. On Oct. 9, in front of a sold-out US Airways Center crowd of 17,313 (the largest postseason attendance in Mercury history), the Mercury and Fever gave fans their money's worth. Tied 80-80 with less than five minutes remaining, Phoenix outscored Indiana 14-6 the rest of the way to seal a 94-86 victory and hoist the club's second WNBA championship trophy in three years.

The Mercury, with two championship trophies in-hand and a world-class core of players and coaches, looks to continue its championship success in 2010.

2009 MERCURY FINAL STATISTICS

				FIE	LD GC	ALS	3.	-POIN	T FG	FRE	E THE	ROWS	RE	BOUN	IDS								
PLAYER	G	GS	MIN	FG	FGA	PCT	FG	FGA	PCT	FT	FTA	PCT	OFF	DEF	TOT	AST	PF	DQ	STL	TO	BLK	PTS	AVG
Taurasi	31	31	976	200	434	.461	79	194	.407	152	170	.894	18	160	178	109	95	0	36	82	43	631	20.4
Pondexter	34	34	1075	236	513	.460	43	120	.358	133	151	.881	32	112	144	171	99	0	31	86	12	648	19.1
Bonner	34	0	724	127	278	.457	2	13	.154	125	154	.812	70	126	196	13	70	0	23	34	25	381	11.2
Taylor	14	1	283	50	108	.463	10	25	.400	43	48	.896	12	22	34	32	32	0	18	31	2	153	10.9
Willingham	34	34	713	136	255	.533	- 1	8	.125	67	79	.848	64	79	143	35	91	0	22	46	9	340	10.0
T. Smith	34	34	920	137	304	.451	42	93	.452	20	23	.870	35	148	183	27	107	4	34	37	57	336	9.9
Johnson	34	34	901	125	281	.445	36	87	.414	42	50	.840	8	112	120	157	79	1	29	76	4	328	9.6
Ohlde	21	0	311	38	71	.535	0	0	-	33	46	.717	19	40	59	6	55	- 1	5	29	20	109	5.2
Mazzante	31	2	433	36	99	.364	31	88	.352	3	3	1.000	7	33	40	17	42	0	10	10	3	106	3.4
Swanier	33	0	388	33	88	.375	11	33	.333	16	18	.889	7	46	53	54	34	0	15	46	3	93	2.8
Quigley	6	0	32	3	8	.375	2	4	.500	2	2	1.000	1	4	5	1	6	0	0	5	0	10	1.7
B. Smith	21	0	144	7	15	.467	0	0	-	7	8	.875	11	24	35	3	30	0	2	7	3	21	1.0
MERCURY	34	-	6900	1128	2454	.460	257	665	.386	643	752	.855	284	906	1190	625	740	6	225	500	181	3156	92.8
OPPONENTS	34	-	6900	1094	2582	.424	205	608	.337	638	851	.750	421	864	1285	607	671	2	260	460	143	3031	89.1

																	CAR	EEK H	IGHS		
		SING	E-GA	ME	HIGH	HS			A۱	ERAG	E PER	GAMI	E			(C=S	et/T=	Tied t	his sea	ison)	
PLAYER	MIN	REB	AST	ST	TO	BL	PTS	MIN	REB	AST	STL	TO	BLK	PTS	FG	ÈGΑ	ĒΤ	FTA	REB	AST	PTS
Taurasi	39	13	7	5	6	5	34	31.5	5.7	3.5	1.16	2.6	1.39	20.4	17	33	17	18	13C	9	47
Pondexter	41	11	15	3	7	2	29	31.6	4.2	5.0	0.91	2.5	0.35	19.1	13	27	15	17	11 C	15C	35
Bonner	30	3	3	3	21	21.3	5.8	0.4	0.68	1.0	0.74	11.2	7C	14C	9C	11C	11 C	2C	21 C		
Taylor	26	5	4	3	4	1	18	20.2	2.4	2.3	1.29	2.2	0.14	10.9	13	23	14	15	11	8	33
Willingham	33	7	5	3	5	2	26	21.0	4.2	1.0	0.65	1.4	0.26	10.0	11C	17C	7C	8	12	5C	26C
T. Smith	34	13	3	3	4	5	23	27.1	5.4	0.8	1.00	1.1	1.68	9.9	14	23	11	12	13T	5	28
Johnson	33	7	9	3	6	2	18	26.5	3.5	4.6	0.85	2.2	0.12	9.6	9	18	6	8	8	11	21
Ohlde	25	7	1	2	4	2	11	14.8	2.8	0.3	0.24	1.4	0.95	5.2	9	18	13	15	14	8	25
Mazzante	32	3	3	2	1	1	14	14.0	1.3	0.5	0.32	0.3	0.10	3.4	7	14	3T	4	9	6	18
Swanier	18	5	6	2	5	1	13	11.8	1.6	1.6	0.45	1.4	0.09	2.8	4C	9	4	4	5C	6C	13C
Quigley	9	2	1	0	2	0	3	5.3	0.8	0.2	0.00	0.8	0.00	1.7	5	9	2C	2T	5	3	11
B. Smith	17	6	1	1	3	1	4	6.9	1.7	0.1	0.10	0.3	0.14	1.0	4	6	3	5	9	2	9
MERCURY	225	48	29	14	28	10	115	202.9	35.0	18.4	6.62	14.7	5.32	92.8	45	97	35	47	49	29T	115C
OPPONENTS	225	49	28	13	24	9	109	202.9	37.8	17.9	7.65	13.5	4.21	89.1	42C	94	39	48	55	32	111

Date Jun 60 Jun 10 Jun 12 Jun 13 Jun 19 Jun 19 Jun 23 Jun 23 Jun 27 Jul 1 Jul 25 Jul 26 Jul 26 Jul 28 Jul 21 Aug 21 Aug 24 Aug 8 Aug 13 Aug 14 Aug 8 Aug 18	Opponent SAN ANTONIO NEW YORK @Sacramento SACRAMENTO MINNESOTA LOS ANGELES SEATTLE @San Antonio @Washington @Winnesota SEATTLE @Los Angeles CHICAGO @Sacramento SACRAMENTO DETROIT MINNESOTA @New York @Connecticut @Allanta @Memesota @Seattle INDIANA SAN ANTONIO @San Antonio @Chicago WASHINGTON @Los Angeles CONNECTICUT @Detroit	W/L	Team/Opp 90-79 90-79 91-84 71-90 91-84 71-90 115-104(07) 115-104(07) 104-80 89-80 84-93 88-91 93-81 104-89 90-70 107-105 100-81 97-90(07) 86-99 94-88 95-80 76-106-99 81-91 98-90 95-83 89-106 106-99 81-91 98-90 95-84 99-101	Home 1-0 2-0 3-0 4-0 5-0 5-1 5-1 5-1 6-1 6-1 7-1 7-1 8-1 9-2 9-2 9-2 9-2 9-2 9-2 9-2 10-3 10-3 10-4 10-4 11-4	Road 0-0 0-0 0-1 0-1 0-1 0-1 0-2 1-2 1-3 1-3 2-3 3-3 3-3 3-3 3-3 4-3 5-5-4 6-4 7-4 7-5 8-5 9-5 9-6	Total 1-0 2-1 3-1 5-1 5-2 6-3 6-3 6-4 8-4 10-4 11-4 12-5 13-5 14-5 14-6 15-6 16-7 17-7 18-8 18-9 19-9 20-9 20-9 20-9	High Scoring Taurasi-25 Pondexter-26 Bonner-13 Taurasi-31 Taurasi-31 Taurasi-31 Taurasi-31 Taurasi-32 Pondexter-24 DB/CP-19 CP/DT-22 Pondexter-24 DB/CP-19 CP/DT-22 Pondexter-23 Taurasi-22 Pondexter-34 Taurasi-34 Pondexter-34 Pondexter-35 Taurasi-34 Pondexter-36 Taurasi-31 Taurasi-19 Taurasi-19 Taurasi-19 Taurasi-19 Taurasi-19 Taurasi-19 Taurasi-16 Taurasi-21	High Rebounds Bonner-11 Tied with-5 Bonner-5 T. Smith-7 Bonner-10 T. Smith-8 Pondexter-5 Taurasi-8 Bonner/10 T. Smith-18 Bonner-10 T. Smith-13 Bonner-10 T. Smith-13 Bonner-10 Taurasi-13 T. Smith-13 T. Smith-14	High Assists Johnson-Planusis-5 Pondexter-4 Johnson-7 Pondexter-9 Johnson-7 Pondexter-6 Johnson-7 Pondexter-6 Johnson-6 CP/KS-3 Pondexter-8 Taurasi-6 Pondexter-8 Taurasi-6 Pondexter-8 Johnson-7 Johnson-8 Johnson-8 Johnson-8 Johnson-9 Jo	Opponent Scoring Young-25 Carson-18 Powell-19 Powell-18 Anosike/Houston-21 Lennox-16 Jackson-25 Snell-21 Beard-21 Hodges/Miggins-22 Cash/Jackson-17 Lennox/Thompson-17 Dupree-22 Powell-23 Powell-23 Smith-21 Anosike-21 Christon-21 Jekabsone-Zogota-1 MCCoughtry-17 Hollingsworth-17 Wiright-25 Douglas-28 Young-29 Young-29 Young-25 Ely-26 Langhorne-19 Leslie-23 Jekabsone-Zogota-2 Fort-27 Leslie-23 Jekabsone-Zogota-2 Fort-27	Attendance 13,582 13,582 13,582 13,582 13,582 1,7173 1,524 18,255 1,881 1,6692 1,888 1,590 1,590 1,590 1,7798 11,590 1,7799 11,590 1,7739 1,780 1,7739 1,780 1,7739 1,828 1,360 1,211 1,7739 1,827 1,828 1,360 1,211 1,590 1,5
Aug 27 Aug 29	@Los Angeles CONNECTICUT	W	98-90 95-84	10-4 11-4	9-5 9-5	19-9 20-9	Pondexter-26 Taurasi-21	Bonner-9 Taurasi-9	TJ/CP-6 Taurasi-5	Leslie-23 Jekabsone-Zogota-2	9,586 9,977
Sep 1 Sep 2 Sep 5 Sep 10 Sep 13	@Indiana ATLANTA @Seattle LOS ANGELES	W W W	106-90 100-82 92-84(ot) 78-81	11-4 11-4 12-4 12-4 12-5	10-6 10-6 11-6 11-6	21-10 22-10 23-10 23-11	Pondexter-25 Pondexter-25 Bonner-20 Taurasi-22 Johnson-14	Ohlde-7 Bonner-7 Taurasi-8 Willingham-7	Johnson-6 Taurasi-7 Pondexter-8 Taylor-4	Catchings-27 de Souza-23 Wright-24 Parker-24	7,446 10,424 9,089 12,968
Jep 15	LOS / VOLLES		, , , , , ,		0	20 11	301113011111			. dinci z i	.2,500



The foundation of the defending champion Phoenix Mercury seemed to be rocked just prior to the start of the 2010 season when All-Star guard Cappie Pondexter requested a trade to New York after winning two championships in four years in the Valley of the Sun, but General Manager Ann Meyers Drysdale quickly reassembled the club from inside out. As part of the three-team deal involving Pondexter, the Mercury acquired All-Star forward Candice Dupree from the Chicago Sky on March 30 and two-and-a-half weeks later forward Penny Taylor and guard Temeka Johnson re-signed multi-year deals with the club. It appeared then that the two-time WNBA champions had all of the right pieces to repeat in

The season tipped off on May 15 when the players and coaches received their rings as part of Championship Saturday and promptly defeated Los Angeles 78-77 thanks to a pair of made free throws by Taylor with 1.5 seconds left. It was a promising start as the Mercury has made the playoffs each year it has won the season opener.

After an overtime loss to Seattle a week later and a win over the relocated Tulsa Shock in the first of four record-setting matchups, the Mercury went on to win just three of its next 13 games stumbling to a 5-11 start. Similar to its two championship seasons, though, the month of July became the bright spot of the regular season and the Mercury seemed to round into championship form.

Racing to a 6-3 record for the month, the league's most potent offense averaged 105.3 points in those nine games highlighted by a WNBA record seven consecutive 90-point performances and back-to-back record nights. On July 22 the Mercury scored 123 points in a win at Tulsa, a WNBA record that lasted all of 48 hours. In its next game at Minnesota on July 24, the Mercury overcame a 14-point fourth quarter deficit to force overtime and eventually win 127-124 in 20T. The 251 combined points shattered the previous WNBA record for most points scored in a game set in 2006 during a triple overtime matchup between Phoenix (111) and Houston (110).

Sandwiched between the bombshell outings was another burst of fireworks coming in the form of a trade. After defeating the Shock on Thursday night, the Mercury acquired Tulsa forward **Kara Braxton** on Friday. The 6-6 forward added a physical presence that was absent from the Mercury front court and wasted no time making an impact. In her first game in front of the X-Factor on July 29, the same game Phoenix scored a WNBA record 69 first half points, Braxton poured in 20 points and grabbed six rebounds in just 18 minutes of play helping the Mercury to a 110-92 win over Minnesota.

An even larger factor in the club's turnaround was the emergence of Dupree who finally caught up to the Mercury's up-tempo pace. Through nine games in July, the 6-2 forward topped her previous season high in scoring five times, including a career-high 32 points at Minnesota, and recorded three double-doubles to average 22.3 points and 9.3 rebounds per game. On her way to setting a franchise record for highest field goal percentage in a season (.664), Dupree made 69.7% of her shots during the month and won her third career Player of the Week award.

The momentum carried into the first week of August when the Mercury won a season-best four consecutive games to cap off nine wins in a span of 11 games and moved above .500 (14-13) for the first time since starting the year 2-1. However, injuries and the decision to rest key players for the playoffs left the club with just one win in its final seven games.

Despite the 15-19 record, the Mercury still secured the second seed in the Western Conference and hosted San Antonio in the first round of the playoffs. Making the first postseason appearance of her career, Dupree led the Mercury to a Game One win with 32 points, the most ever scored by a postseason rookie. She followed that performance with a 19-point, 11-rebound double-double in Game Two to help Phoenix sweep San Antonio and advance to the Western Conference Finals.

The Western Conference Finals became the matchup every WNBA fan was anticipating: the defending champion Phoenix Mercury vs. the league-leading Seattle Storm. After a hard-fought Game One loss in Seattle the Mercury was forced into its eighth must-win situation in the last three postseasons (7-0). Playing in front of a raucous US Airways Center crowd for Game Two, the home team used a 20-1 run to take a 15-point first half lead and a 48-40 advantage into the break. The Mercury led by as many as 19 in the second half and by 13 with 5:35 left in the game behind Taurasi's game-high 28 points. The Storm took over from there, though, finishing the game on a 15-0 run capped by a Sue Bird threepointer with 2.8 seconds left to steal the 91-88 win and the series.



2010 (15-19)

Back Row left to right: COO Amber Cox, Basketball Communications Manager Bret Burchard, Director of Basketball Operations Bridget Pettis, Head Coach Corey Gaines, Candice Dupree, Tangela Smith, Kara Braxton, DeWanna Bonner, Brooke Smith, Assistant Coach Julie Hairgrove, President/General Manager Ann Meyers Drysdale, Equipment Manager Denise Romero, PR/CR Manager Lesley Factor Front Row left to right: Head Athletic Trainer Tamara Poole, Taylor Lilley, Ketia Swanier, Diana Taurasi, Penny Taylor, Temeka Johnson, Sequoia Holmes, Strength and Conditioning Coach Ben Hadley

Media Guide 2013

HISTOR



Aside from the final record, the changes in personnel did not seem to slow the 2010 edition of the Phoenix Mercury. Living up to reputation, head coach Corey Gaines' squad led the league in scoring for the fifth consecutive season with 93.9 points per game, setting a new WNBA record for the fourth time in the last five years. The league's most potent offense eclipsed the century mark 10 times during the regular season surpassing its record set in 2009. Along with 22 WNBA and franchise single game records tied or broken in four meetings with Tulsa, Phoenix also shot a franchise best 47.3% from the field and dished out a WNBA record 20.2 assists per game.

2010 MERCURY FINAL STATISTICS

				FIE	LD GO	ALS	3-	POIN	r FG	FRE	E THE	rows	RE	BOUN	IDS								
PLAYER	G	GS	MIN	FG	FGA	PCT	FG	FGA	PCT	FT	FTA	PCT	OFF	DEF	TOT	AST	PF	DQ	STL	TO	BLK	PTS	AVG
Taurasi	31	31	998	212	497	.427	80	214	.374	198	217	.912	12	120	132	146	110	0	38	110	19	702	22.6
Taylor	32	32	959	173	340	.509	46	104	.442	117	131	.893	32	109	141	161	88	2	47	76	9	509	15.9
Dupree	34	34	1014	231	348	.664	0	1	.000	73	78	.936	75	182	257	45	84	0	35	65	28	535	15.7
Bonner	32	4	813	132	284	.465	19	53	.358	100	119	.840	67	129	196	40	58	0	22	41	37	383	12.0
Braxton (TOT)	35	16	593	146	283	.516	1	4	.250	55	81	.679	55	108	163	45	91	0	33	93	22	348	9.9
Braxton (PHO)	13	0	224	56	103	.544	0	0	-	32	45	.711	28	34	62	16	36	0	8	27	5	144	11.1
T. Smith	34	34	992	118	299	.395	51	147	.347	27	36	.750	33	144	177	30	116	5	23	37	29	314	9.2
Johnson	34	34	928	122	297	.411	30	97	.309	39	49	.796	19	89	108	160	84	0	32	69	7	313	9.2
Lilley	21	1	227	23	58	.397	14	43	.326	10	11	.909	3	15	18	15	18	0	11	16	1	70	3.3
Ohlde	20	0	222	23	52	.442	0	0	-	14	23	.609	7	30	37	10	32	0	3	15	8	60	3.0
Swanier	32	0	322	36	92	.391	12	31	.387	11	21	.524	5	33	38	53	21	0	11	41	1	95	3.0
B. Smith	16	0	131	17	23	.739	0	0	-	6	7	.857	6	23	29	4	16	1	1	3	4	40	2.5
Holmes	15	0	119	8	39	.205	0	11	.000	11	15	.733	8	12	20	6	16	0	6	10	0	27	1.8
MERCURY	34	-	6950	1151	2432	.473	252	701	.359	638	752	.848	295	920	1215	686	679	8	237	519	148	3192	93.9
OPPONENTS	34	-	6950	1186	2605	.455	245	670	.366	571	769	.743	397	883	1280	729	673	3	303	445	115	3188	93.8

		SINGL								ERAG							et/T=		his sea		
PLAYER	MIN	REB	AST	ST	TO	BL	PTS	MIN	REB	AST	STL	TO	BLK	PTS	FG	FGA	FT	FTA	REB	AST	PTS
Taurasi	4	11	2	44	32.2	4.3	4.7	1.23	3.5	0.61	22.6	17	33T	17	18	13	11C	47			
Taylor	31	30.0	4.4	5.0	1.47	2.4	0.28	15.9	13	23	14	15	11T	8T	33						
Dupree										1.3	1.03	1.9	0.82	15.7	13C	26	10	12	20	7	32C
Bonner	37	13	5	3	5	3	24	25.4	6.1	1.3	0.69	1.3	1.16	12.0	9C	16C	9T	11T	13C	5C	24C
Braxton (TOT)	24	10	4	5	6	4	20	16.9	4.7	1.3	0.94	2.7	0.63	9.9	12	19C	8	11	13	4T	26
Braxton (PHO)	24	8	3	1	5	1	20	17.2	4.8	1.2	0.62	2.1	0.38	11.1							
T. Smith	41	10	3	3	3	3	21	29.2	5.2	0.9	0.68	1.1	0.85	9.2	14	23	11	12	13	5	28
Johnson	35	7	12	4	5	2	23	27.3	3.2	4.7	0.94	2.0	0.21	9.2	10C	18	6T	8	8	12C	23C
Lilley	37	4	4	2	4	1	14	10.8	0.9	0.7	0.52	0.8	0.05	3.3	5C	11 C	4C	5C	4C	4C	14C
Ohlde	22	8	3	1	3	2	11	11.1	1.9	0.5	0.15	0.8	0.40	3.0	9	18	13	15	14	8	25
Swanier	26	4	6	1	4	1	17	10.1	1.2	1.7	0.34	1.3	0.03	3.0	7C	11 C	4	5C	5	6T	17C
B. Smith	29	7	1	1	1	3	10	8.2	1.8	0.3	0.06	0.2	0.25	2.5	5C	6	3	5	9	2	10C
Holmes	25	4	2	1	2	0	8	7.9	1.3	0.4	0.40	0.7	0.00	1.8	4	8T	4T	6C	7	4	8T
MERCURY	275	45	30	14	24	9	127	204.4	35.7	20.2	6.97	15.3	4.35	93.9	47C	98C	35	47	49	30C	127C
OPPONENTS	275	57	27	17	19	8	124	204.4	37.6	21.4	8.91	13.1	3.38	93.8	43C	100C	39	48	57C	32	124C

Date	Opponent	W/L	Team/Opp	Home	Road	Total	High Scoring	High Rebounds	High Assists	Opponent Scoring	Attendance
May 15	LOS ANGELES	W	78-77	1-0	0-0	1-0	Dupree-17	Dupree-10	Johnson/Taurasi-3	Parker-24	14,772
May 22	SEATTLE	L	89-95(OT)	1-1	0-0	1-1	Bonner-24	Bonner-12	Johnson/Taylor-5	Jackson-25	10,144
May 25	@Tulsa	W	110-96	1-1	1-0	2-1	Taurasi-35	Dupree-14	Taylor-7	Holt-20	4,100
May 28	ATLANTA	L	93-96	1-2	1-0	2-2	Taurasi-30	Bonner-13	Taylor-7	McCoughtry-28	7.986
Jun' 1	@Minnesota	L	82-92	1-2	1-1	2-3	Taurasi-21	Dupree-9	Johnson-5	Wright-32	6,854
Jun 4	LOS ANGELES	W	90-89	2-2	1-1	3-3	Bonner-24	Dupree-8	Johnson-5	Parker-26	6,485
Jun 6	@Seattle	L	74-97	2-2	1-2	3-4	Bonner/Lilley-12	T. Smith-8	Taylor-6	Cash/Jackson/Little-16	7,827
Jun 8	@Los Angeles	L	91-92	2-2	1-3	3-5	Taurasi-21	T. Smith-9	Johnson/Taylor-7	Parker-22	7,993
Jun 10	MINNESOTA	W	99-88	3-2	1-3	4-5	Taurasi-31	Dupree-8	Johnson-10	Wright-21	5,506
Jun 12	TULSA	W	116-84	4-2	1-3	5-5	Dupree/Taurasi-18	Bonner-7	Taylor-8	Crosslev-17	6,580
Jun 18	SAN ANTONIO	L	105-108	4-3	1-3	5-6	Taurasi-39	Dupree-11	Johnson/Taurasi-7	Young-25	6,147
Jun 20	CONNECTICUT	L	94-96	4-4	1-3	5-7	Taurasi-24	Ohlde-7	Taylor-4	Charles-24	6.068
Jun 25	@Connecticut	L	79-82	4-4	1-4	5-8	Taurasi-26	Bonner-10	Taurasi-6	Charles-19	9,518
Jun 27	@Washington	L	85-95	4-4	1-5	5-9	Taurasi-18	Dupree-9	Taylor-5	Langhorne-31	7,547
Jun 29	@Atlanta	L	88-94	4-4	1-6	5-10	Taylor-31	Bonner-9	Johnson-12	McCoughtry-18	4,073
Jul 1	WASHINGTON	L	104-107	4-5	1-6	5-11	Dupree/Taylor-23	Dupree-9	Johnson-11	K. Smith-25	5,509
Jul 3	NEW YORK	W	97-82	5-5	1-6	6-11	Dupree-24	T. Smith-10	Taurasi-5	Pondexter-21	6,780
Jul 6	@Los Angeles	W	98-89	5-5	2-6	7-11	Taurasi-30	Dupree-12	Taurasi-7	Milton-Jones-20	8,336
Jul 14	SEATTLE	L	107-111(3OT)	5-6	2-6	7-12	Taurasi-44	Dupree-14	Taurasi/Taylor-5	Jackson-31	13,508
Jul 17	TULSA	W	97-88	6-6	2-6	8-12	Taylor-29	Taurasi-7	Taurasi-8	Robinson-15	8,564
Jul 22	@Tulsa	W	123-91	6-6	3-6	9-12	Taurasi-26	Ohlde-8	Johnson-7	Braxton-18	3,333
Jul 24	@Minnesota	W	127-124(2OT)	6-6	4-6	10-12	Dupree-32	Dupree-16	Johnson-9	Augustus-36	8,518
Jul 27	@Seattle	L	85-91	6-6	4-7	10-13	Taurasi-27	Taylor-7	Taurasi/Taylor-6	Jackson-33	8,044
Jul 29	MINNESOTA	W	110-92	7-6	4-7	11-13	Taylor-22	Dupree-8	Johnson/T. Smith-8	Houston-26	7,037
Aug 1	CHICAGO	W	97-96	8-6	4-7	12-13	Taurasi-35	DB/KB/CD-6	Taurasi-11	Fowles-35	11,237
Aug 3	@San Antonio	W	103-92	8-6	5-7	13-13	Dupree-24	Dupree-12	Taurasi-10	Young-24	6,116
Aug 6	SAN ANTONIO	W	103-87	9-6	5-7	14-13	T. Smith/Taylor-18	Braxton-7	Taylor-8	Hammon-21	12,909
Aug 8	INDIANA	L	82-104	9-7	5-7	14-14	Taurasi-21	Dupree-6	Taurasi-7	Douglas-28	10,995
Aug 10	@Chicago	L	82-91	9-7	5-8	14-15	Taurasi-28	T. Smith-10	Taylor-7	Fowles-24	4,089
Aug 13	@Indiana	L	90-110	9-7	5-9	14-16	Johnson-23	Braxton/Taylor-6	Taurasi-4	Catchings-29	10,002
Aug 14	@New York	L	69-107	9-7	5-10	14-17	Bonner-20	Braxton/Dupree-8	Johnson-4	Pondexter-28	9,645
Aug 17	@Los Angeles	W	90-84	9-7	6-10	15-17	Braxton-16	Dupree/Taylor-11	Taylor-7	Thompson-33	8,817
Aug 20	SEATTLE	L	73-78	9-8	6-10	15-18	Braxton-15	Bonner-7	Bonner-4	Cash-13	12,459
Aug 22	@San Antonio	L	82-83	9-8	6-11	15-19	Bonner-20	Bonner-12	DB/TL/KS-3	Hammon-30	8,331
0		_							1 1 -		.,



After winning championships in 2007 and 2009, optimism was high for 2011 based on the Phoenix Mercury's recent success in odd years. Adding to the apparent luck of the calendar, the team returned its core group from the 2010 squad that advanced to the Western Conference Finals and held a full training camp with its full complement of players, a rarity in the WNBA. **Diana Taurasi** and **Penny Taylor** received an unexpected, and much-needed, extended rest prior to the start of the season, **Candice Dupree** was entering her second full season in "The System" and **Kara Braxton** had a full training camp to condition for the up-tempo style.

All of the pieces seemed to be in place but the season got off to a slow start, both in schedule – the Mercury played just three games in the first three weeks of the WNBA season, and in success – Phoenix started 0-3. But then things began to click as the club won 10 of its next 11 games including a season-high six-game winning streak. The 11-game stretch started with an overtime win at home against perennial Eastern Conference power Indiana followed by a road win over San Antonio, handing the then-undefeated Silver Stars their first loss of the season. Highlighting the back end of the six-game win streak was a 39-point home win over the Tulsa Shock, the largest margin of victory in franchise history, and a 112-105 win at Minnesota, the highest scoring regulation game in WNBA history, that left the Mercury with the best record in the WNBA (10-4).

A week later, however, the Lynx entered the US Airways Center and snapped the Mercury's six-game winning streak in the final game before the All-Star Break, a game that featured six of the 12 West All-Stars. The Mercury lost four of its next five games after the break, but endured a more crucial loss on Aug. 4 when it traded starting center Braxton to the New York Liberty, two days after she was suspended for conduct detrimental to the team. In return Phoenix received reserve guard/forward **Sidney Spencer** but ultimately lost the interior presence acquired in 2010 that was expected to deliver the club's third championship.

So, Head Coach **Corey Gaines** adjusted and reserve players filled holes. The always high-octane Mercury played even faster, increasing the number of possessions and shots attempted and decreasing its number of turnovers; veteran center **Nakia Sanford** entered the starting lineup and served the role of the hard-working post player; and **DeWanna Bonner** emerged to win her third consecutive WNBA Sixth Woman of the Year award, becoming the only player in league history to win a voted-on postseason award three straight years. A sleeper in the first half of the season (9.5 points and 6.1 rebounds per game), Bonner increased her averages to 12.3 points and 8.2 rebounds per game in the 15 games following the trade.

The highlight win of the second half of the season came Aug. 16 when the Mercury defeated the Seattle Storm 81-79 at US Airways Center, snapping a nine-game series losing streak in the regular season and playoffs. Phoenix trailed by as many as 18 points in the game, tying it for the second-largest comeback in franchise history. Breaking the streak proved to be even more valuable come the postseason when the third-seeded Mercury drew the second-seeded Storm in a best-of-three first-round series.

Seattle routed the Mercury 80-61 at Key Arena in Game 1 holding the league's best shooting team to just 29.7 percent shooting from the field. Penny Taylor, who missed five of the last six regular season games with back spasms, led the Mercury with 13 points. With its back against the wall, the Mercury found renewed life in Phoenix, leading Game 2 from start to finish evening the series at 1-1. Candice Dupree, who was held to just eight points in Game 1, erupted for 29 points and seven rebounds, and DeWanna Bonner, who started every game in the 2011 postseason, added a double-double with 13 points and 13 rebounds. The win forced a decisive Game 3 at Key Arena where the Mercury had not won since 2009.

Phoenix trailed 20-9 after the first quarter and fell behind by as many as 18 points midway through the second quarter, but crawled back to within nine, 39-30, at the half. The Mercury eventually took its first lead 60-59 with 6:56 remaining in the game, but one possession later Taurasi fouled out of the game. With the league's leading scorer out, Taylor filled the vacancy scoring 11 of her 19 points in the final 6:00 and grabbing a franchise postseason record 17 rebounds in the game. Tied at 75 with 10.5 seconds remaining, Taylor drove baseline and missed the potential game winner, but the rebound bounced into Dupree's hands who hit a six-foot jumper with 1.9 seconds on the clock to seal the win and the series for Phoenix.

The Mercury advanced to the Western Conference Finals for the third straight year and ran into league-leading Minnesota who ended the best-of-three series convincingly in two games. The Lynx won Game 1 in Minnesota 95-67 and Game 2 in Phoenix 103-86.



2011 (19-15)

Back Row left to right: Basketball Communications Manager Bret Burchard, COO Amber Cox, Director of Basketball Operations Bridget Pettis, Assistant Coach Julie Hairgrove, Head Coach Corey Gaines, Candice Dupree, DeWanna Bonner, Nakia Sanford, Krystal Thomas, Head Athletic Trainer Tamara Poole, Strength and Conditioning Coach Ben Hadley, President and General Manager Ann Meyers Drysdale, PR/CR Director Lesley Factor, Equipment Manager Eric Hallman, Marketing Manager Shayna Kuper Front Row left to right: Sidney Spencer, Penny Taylor, Ketia Swanier, Diana Taurasi, Alexis Gray-Lawson, Marie Ferdinand-Harris, Temeka Johnson



2011 MERCURY FINAL STATISTICS

				FIE	LD GC	ALS	3-	POIN'	T FG	FRE	E THE	ROWS	RE	BOUN	IDS								
PLAYER	G	GS	MIN	FG	FGA	PCT	FG	FGA	PCT	FT	FTA	PCT	OFF	DEF	TOT	AST	PF	DQ	STL	TO	BLK	PTS	AVG
Taurasi	32	32	965	208	463	.449	81	205	.395	195	216	.903	13	88	101	114	113	0	24	96	20	692	21.6
Taylor	29	29	864	164	321	.511	45	112	.402	111	127	.874	28	113	141	135	67	- 1	49	65	11	484	16.7
Dupree	34	34	1075	198	361	.548	1	6	.167	98	115	.852	86	193	279	61	74	1	19	67	25	495	14.6
Bonner	34	5	857	120	279	.430	35	102	.343	90	99	.909	62	176	238	27	61	0	34	34	36	365	10.7
Braxton	18	18	356	81	145	.559	4	8	.500	25	42	.595	29	60	89	24	57	0	15	32	14	191	10.6
Ferdinand-Harris	34	2	593	87	260	.335	18	54	.333	38	39	.974	14	37	51	39	61	0	19	43	7	230	6.8
Johnson	30	30	717	74	170	.435	25	65	.385	19	22	.864	9	51	60	132	53	0	24	57	5	192	6.4
Sanford	33	16	476	46	95	.484	0	0	-	45	60	.750	50	87	137	12	73	1	7	29	7	137	4.2
Gray	27	0	308	33	83	.398	15	43	.349	23	28	.821	5	15	20	35	30	0	6	21	0	104	3.9
Swanier	29	4	429	27	79	.342	12	42	.286	11	16	.688	6	49	55	66	50	1	23	50	1	77	2.7
Spencer (TOT)	24	0	178	22	50	.440	7	16	.438	4	4	1.000	4	14	18	11	14	0	0	2	0	55	2.3
Spencer (PHO)	8	0	65	5	16	.313	3	4	.750	2	2	1.000	0	5	5	6	4	0	0	0	0	15	1.9
Sanni	14	0	73	10	15	.667	0	0	-	2	6	.333	4	6	10	0	23	0	3	13	1	22	1.6
Thomas (TOT)	15	0	120	10	17	.588	0	0	-	3	6	.500	5	7	12	2	22	0	2	10	7	23	1.5
Thomas (PHO)	8	0	98	9	16	.563	0	0	-	3	6	.500	4	4	8	1	15	0	0	3	5	21	2.6
MERCURY	34	-	6875	1062	2303	.461	239	641	.373	662	778	.851	310	884	1194	652	681	4	223	524	132	3025	89.0
OPPONENTS	34	-	6875	1071	2435	.440	228	623	.366	553	731	.756	346	818	1164	628	709	4	274	462	124	2923	86.0

	SINGLE-GAME HIGHS AVERAGE PER GAME																CAR	EER H	IGHS			
	9	SINGL	LE-GA	ME	HIGI	HS			A۱	ERAG	E PER	GAME	E			(C=S	et/T=	Tied t	his sea	son)		
PLAYER	MIN	REB	AST	ST	TO	BL	PTS	MIN	REB	AST	STL	TO	BLK	PTS	FG	ÈGΑ	FΤ	FTA	REB	AST	PTS	
Taurasi	38	8	8	3	8	4	36	30.2	3.2	3.6	0.75	3.0	0.63	21.6	17	33	17	18	13	11	47	
Taylor	38	10	10	5	4	1	30	29.8	4.9	4.7	1.69	2.2	0.38	16.7	13	23	14	15	11	10C	33	
Dupree	40	19	6	3	4	4	27	31.6	8.2	1.8	0.56	2.0	0.74	14.6	13	26	10	12	20	7	32	
Bonner	36	14	3	5	4	5	25	25.2	7.0	0.8	1.00	1.0	1.06	10.7	9	20C	9T	11	14C	5	25C	
Braxton	26	9	3	4	4	4	17	19.8	4.9	1.3	0.83	1.8	0.78	10.6	12	19	8	11	13	4	26	
Ferdinand-Harris	25	5	3	3	4	1	17	17.4	1.5	1.1	0.56	1.3	0.21	6.8	12	20	11	14	9	7	27	
Johnson	33	5	12	3	7	1	16	23.9	2.0	4.4	0.80	1.9	0.17	6.4	10	18	6	8	8	12T	23	
Sanford	27	11	3	- 1	3	2	14	14.4	4.2	0.4	0.21	0.9	0.21	4.2	10	14	15	18	15	5	25	
Gray	28	6	5	2	3	0	12	11.4	0.7	1.3	0.22	0.8	0.00	3.9	6C	9C	4C	4C	6C	5C	12C	
Swanier	28	5	9	3	6	1	8	14.8	1.9	2.3	0.79	1.7	0.03	2.7	7	11	4T	5	5T	9C	17	
Spencer (TOT)	17	4	3	0	1	0	9	7.4	0.8	0.5	0.00	0.1	0.00	2.3	8	19	6	6	12	5	25	
Spencer (PHO)	17	3	3	0	0	0	6	8.1	0.6	0.8	0.00	0.0	0.00	1.9								
Sanni	16	2	0	1	2	1	7	5.2	0.7	0.0	0.21	0.9	0.07	1.6	8	13	5	7	8	3	16	
Thomas (TOT)	22	4	1	2	3	4	4	8.0	0.8	0.1	0.13	0.7	0.47	1.5	2C	5C	2C	2C	4C	1C	4C	
Thomas (PHO)	22	4	1	0	1	4	4	12.3	1.0	0.1	0.00	0.4	0.63	2.6								
MERCURY	225	49	30	12	22	7	112	202.2	35.1	19.2	6.56	15.4	3.88	89.0	47	98	42C	47	49T	30T	127	
OPPONENTS	225	45	29	13	23	9	106	202.2	34.2	18 5	8 06	13.6	3 65	86.0	43	100	39	48				

Date	Opponent	W/L	Team/Opp	Home	Road	Total	High Scoring	High Rebounds	High Assists	Opponent Scoring A	ttendance
un 4	@Seattle	Ĺ	71-78	0-0	0-1	0-1	Taurasi-31	Braxton/Dupree-9	Taylor-5	Little-18	11,548
Jun 10	@Los Angeles	L	84-98	0-0	0-2	0-2	Taylor-18	Dupree-11	Johnson-6	Parker-22	10,616
Jun 17	SAN ANTÓNIO	L	99-101	0-1	0-2	0-3	Taurasi-20	Dupree-12	Taylor-10	Young-26	12,274
Jun 19	INDIANA	W	93-89(OT)	1-1	0-2	1-3	Taurasi-32	Dupree-18	Taylor-6	Davenport-20	7,701
Jun 21	@San Antonio	W	105-98	1-1	1-2	2-3	Taylor-30	Dupree-13	Johnson-6	Hammon-28	7,072
Jun 24	@Atlanta	W	92-83	1-1	2-2	3-3	Taurasi-20	Taylor-10	Taylor-8	McCoughtry-24	5,492
Jun 25	@Chicago	W	86-78	1-1	3-2	4-3	Taurasi-23	Braxton/Taylor-9	Taylor-7	Fowles-28	5,547
Jun 28	@Indiana	L	86-91	1-1	3-3	4-4	Bonner/Taurasi-15	Braxton-7	Gray/Taylor-5	Douglas-26	6,625
Jul 1	CHICAGO	W	97-84	2-1	3-3	5-4	Taurasi-24	Dupree-9	Taurasi-6	Prince-19	9,517
Jul 5	LOS ANGELES	W	101-82	3-1	3-3	6-4	Dupree/Taurasi-20	Braxton-5	Taurasi-7	Hoffman-21	9,826
Jul 8	@Tulsa	W	86-78	3-1	4-3	7-4	Taurasi-17	Bonner-13	Taylor-7	Cambage-19	4,081
Jul 10	TULSA	W	102-63	4-1	4-3	8-4	Taylor-18	Sanford-7	Taurasi-6	Jackson-19	7,696
Jul 13	@Minnesota	W	112-105	4-1	5-3	9-4	Taurasi-27	Dupree/Taylor-8	TJ/PT/DT-8	Augustus-22	11,820
Jul 15	WASHINGTON	W	78-64	5-1	5-3	10-4	Dupree-20	Taylor-8	Taylor-7	Langhorne-17	9,075
Jul 20	MINNESOTA	L	98-106	5-2	5-3	10-5	Taurasi-24	Bonner/Dupree-7	Taurasi-6	Augustus-25	12,118
Jul 26	SEATTLE	L	77-83	5-3	5-3	10-6	Taurasi-26	Braxton/Bonner-7	Johnson-5	Bird-18	6,108
Jul 28	@San Antonio	L	91-102	5-3	5-4	10-7	Taurasi-27	Dupree-14	Johnson/Taylor-5	Hammon-33	14,797
Jul 30	@New York	W	91-84	5-3	6-4	11-7	Taylor-29	Bonner-9	Swanier-7	Powell-16	7,214
Aug 2	@Minnesota	L	73-90	5-3	6-5	11-8	Taurasi-20	Bonner-8	Johnson-4	Moore-22	7,126
Aug 7	CONNECTICUT	L	95-96(OT)	5-4	6-5	11-9	Taurasi-29	Dupree-12	Taurasi-6	Montgomery-28	8,514
Aug 9	MINNESOTA	W	85-80	6-4	6-5	12-9	Taurasi-26	Dupree-11	Johnson-5	Moore-28	6,726
Aug 11	ATLANTA	W	109-95	7-4	6-5	13-9	Bonner-25	Bonner-13	Taylor-6	McCoughtry-25	7,940
Aug 12	@Los Angeles	L	90-93(OT)	7-4	6-6	13-10	Taylor-29	Bonner-10	Johnson-12	Lavender-25	10,512
Aug 16	SEATTLE	W	81-79	8-4	6-6	14-10	Taurasi-24	DB/NS/DT-5	Johnson/Taurasi-4	Bird-23	8,870
Aug 20	SAN ANTONIO	W	87-81	9-4	6-6	15-10	Taylor-28	Bonner-11	Taylor-5	Hammon-22	10,134
Aug 23	NEW YORK	L	70-74	9-5	6-6	15-11	Dupree-17	Taylor-9	Johnson/Taylor-4	Pondexter-25	8,871
Aug 26	@Connecticut	L	92-95	9-5	6-7	15-12	Taylor/Taurasi-26	Dupree/Sanford-11	Johnson-7	Charles-17	9,007
Aug 28	@Washington	W	86-79	9-5	7-7	16-12	Dupree-27	Sanford-9	Johnson-8	Langhorne-27	11,614
Aug 30	@Tulsa	W	96-74	9-5	8-7	17-12	Bonner-25	Bonner/Sanford-9	Bonner/Johnson-3	Cambage-16	3,590
Sep 1	@San Antonio	L	68-86	9-5	8-8	17-13	Bonner-23	Dupree-13	Swanier/Taurasi-3	Perkins-23	6,502
Sep 3	LOS ANGELES	W	93-77	10-5	8-8	18-13	Taurasi-24	Dupree-19	Johnson-9	Parker-32	9,620
Sep 8	TULSA	W	91-76	11-5	8-8	19-13	Taurasi-21	Bonner-10	Swanier-9	Cambage-22	8,189
Sep 9	@Seattle	L	70-85	11-5	8-9	19-14	Taurasi-36	Bonner-14	Johnson-3	Smith-26	9,686
Sep 11	MINNESOTA	L	90-96	11-6	8-9	19-15	Taurasi-19	Dupree-6	Swanier-4	Wright/Augustus/Moore-15	12,666



MONIQUE AMBERS - 42

6'4" - FORWARD - 169 LBS. - BIRTHDATE: DECEMBER 21, 1970 - ARIZONA STATE '93

WNBA REGULAR SEASON STATS

				FIE	LD GO	ALS	FREE	THR	OWS	RE	BOU	NDS						AVI	ERAGI	ES
SEA	TEAM	G	MIN	FGM	FGA	PCT	FTM	FTA	PCT	OR	DR	TOT	AST	STL	BLK	TO	PTS	RPG	APG	PPG
1997	PHOENIX	19	85	4	9	.444	6	15	.400	10	10	20	4	0	2	7	14	1.1	0.2	0.7
	TOTALS	19	85	4	9	.444	6	15	.400	10	10	20	4	0	2	7	14	1.1	0.2	0.7
THRF	F-POINT FIF	ID (GOALS	1997	0-0 ((000														

MARLIES ASKAMP - 14

6'5" - FORWARD - 198 LBS. - BIRTHDATE: AUGUST 7, 1970 - GERMANY

WNBA REGULAR SEASON STATS

				FIE	LD GO	ALS	FREE	THR	ows	RE	BOUN	NDS						AVI	ERAGI	:S
SEA	TEAM	G	MIN	FGM	FGA	PCT	FTM	FTA	PCT	OR	DR	TOT	AST	STL	BLK	TO	PTS	RPG	APG	PPG
1997	PHOENIX	28	517	70	178	.393	71	93	.763	66	80	146	23	21	9	46	211	5.2	8.0	7.5
1998	PHOENIX	26	319	49	104	.471	41	62	.661	36	49	85	12	12	7	22	139	3.3	0.5	5.3
1999	PHOENIX	30	781	95	197	.482	93	114	.816	92	123	215	25	22	18	37	283	7.2	8.0	9.4
	TOTALS	84	1617	214	479	.447	205	269	.762	194	252	446	60	55	34	105	633	5.0	0.7	7.5
THRE	E-POINT FIE	LD (GOALS:	: 1997,	0-1 (.000);	1998, 0	0.) 0-	00); 19	999, 0	-2 (.0	00). TO	OTAL,	0-3 (.0	000)					

WNBA POSTSEASON STATS

				FIE	LD GO	ALS	FREE	THR	ows	RE	BOUN	NDS						AV	ERAGI	ES
SEA	TEAM	G	MIN	FGM	FGA	PCT	FTM	FTA	PCT	OR	DR	TOT	AST	STL	BLK	TO	PTS	RPG	APG	PPG
1997	PHOENIX	1	19	2	6	.333	5	5	1.00	1	1	2	1	0	1	0	9	2.0	1.0	9.0
1998	PHOENIX	5	36	4	10	.400	1	4	.250	3	9	12	1	0	1	3	9	2.4	0.2	1.8
	TOTALS	6	55	6	16	.375	6	9	.667	4	10	14	2	0	2	3	18	2.3	0.3	3.0
THRE	E-POINT FIE	LD (GOALS:	: 1997,	0-0 (.	.000);	1998, 0	0.) 0-(00). TO	OTAL,	0-0 (.000)								

ANGELA AYCOCK - 23

6'2" - GUARD/FORWARD - 170 LBS. - BIRTHDATE: FEBRUARY 28, 1973 - KANSAS '95

				FIE	LD GO	ALS	FREE	THR	ows	RE	BOUN	NDS						AV	ERAGE	ES
SEA	TEAM	G	MIN	FGM	FGA	PCT	FTM	FTA	PCT	OR	DR	TOT	AST	STL	BLK	TO	PTS	RPG	APG	PPG
1999	PHOENIX	8	30	0	4	.000	4	4	1.00	0	1	1	3	2	0	6	4	0.1	0.4	0.5
	TOTALS	8	30	0	4	.000	4	4	1.00	0	1	1	3	2	0	6	4	0.1	0.4	0.5
THRE	E-POINT FIE	LD (GOALS	: 1999,	0-3 (.000)														



QUACY BARNES - 42

6'5" - CENTER - 185 LBS. - BIRTHDATE: SEPTEMBER 26, 1976 - INDIANA '98

WNBA REGULAR SEASON STATS

				FIE	LD GO	ALS	FREE	E THR	ows	RE	BOU	NDS						AV	ERAGI	ES .
SEA	TEAM	G	MIN	FGM	FGA	PCT	FTM	FTA	PCT	OR	DR	TOT	AST	STL	BLK	TO	PTS	RPG	APG	PPG
1998	SACRAMENTO	17	90	6	15	.400	4	11	.364	5	3	8	2	1	6	9	16	0.5	0.1	0.9
2000	SEATTLE	31	705	89	213	.418	30	56	.536	27	57	84	33	19	33	62	209	2.7	1.1	6.7
2001	SEATTLE	20	229	23	59	.390	21	27	.778	14	20	34	11	9	6	16	68	1.7	0.7	3.4
2002	PHOENIX	2	13	0	7	.000	3	4	.750	0	1	1	0	1	2	0	3	0.5	0.0	1.5
	TOTALS	70	1039	118	294	.401	58	98	.592	46	81	127	46	30	47	87	296	1.8	0.7	4.2
THRE	E-POINT FIE	LD (GOALS:	1998,	0-0 (.000);	2000, 1	1-9 (.1	11); 20	01, 1-	1 (1.0	00); 20	02, 0-0	00.)	0); TO	TALS,	2-10 (.200)		

RYNELDI BECENTI - 4

5'6" - GUARD - 140 LBS. - BIRTHDATE: AUGUST 11, 1971 - ARIZONA STATE '93

WNBA REGULAR SEASON STATS

				FIE	LD GO	ALS	FREE	: THR	ows	RE	BOU	NDS						AV	eragi	ES
SEA	TEAM	G	MIN	FGM	FGA	PCT	FTM	FTA	PCT	OR	DR	TOT	AST	STL	BLK	TO	PTS	RPG	APG	PPG
1997	PHOENIX	1	8	0	0	.000	0	0	.000	0	0	0	0	1	0	1	0	0.0	8.0	0.0
	TOTALS	1	8	0	0	.000	0	0	.000	0	0	0	0	1	0	1	0	0.0	8.0	0.0
THRE	E-POINT FIE	LD (GOALS	: 1997	0-0 (.000)														

SUSANNA BONFIGLIO - 53

5'8" - GUARD - 145 LBS. - BIRTHDATE: SEPTEMBER 8, 1974 - ITALY

				FIE	LD GO	ALS	FREE	THR	ows	RE	BOUN	NDS						AVE	ERAGE	ES
SEA	TEAM	G	MIN	FGM	FGA	PCT	FTM	FTA	PCT	OR	DR	TOT	AST	STL	BLK	TO	PTS	RPG	APG	PPG
2002	PHOENIX	22	306	43	89	.483	19	25	.760	16	21	37	23	35	0	18	105	1.7	1.0	4.8
	TOTALS	22	306	43	89	.483	19	25	.760	16	21	37	23	35	0	18	105	1.7	1.0	4.8
THREE	E-POINT FIE	LD (GOALS	: 2002	0-6 (.000).	TOTAL,	0-6 (.000)											



KARA BRAXTON - 45

6'6" - FORWARD/CENTER - 225 LBS. - BIRTHDATE: FEBRUARY 18, 1983 - GEORGIA '05

WNBA REGULAR SEASON RECORD

				FIE	LD GO	DALS	3.	PT F.	G.'S	FRE	: TH	ROWS	•	REBO	UND	S		MIS	CELL	ANEO	US		SCOR	ING
YEAR	TEAM	G	MIN	FG	FGA	PCT	FG	FGA	PCT	FT	FTA	PCT	OFF	DEF	TOT	RPG	AST	APG	PF	DQ	STL	BLK	PTS	PPG
2005	DETROIT	33	455	97	210	.462	0	1	.000	33	60	.550	42	58	100	3.0	14	0.4	78	0	18	13	227	6.9
2006	DETROIT	34	360	58	143	.406	0	2	.000	30	48	.625	42	75	117	3.4	26	8.0	83	1	11	11	146	4.3
2007	DETROIT	31	545	84	188	.447	0	0	_	39	58	.672	54	112	166	5.4	16	0.5	91	2	14	16	207	6.7
2008	DETROIT	33	590	107	258	.415	0	2	.000	81	109	.743	48	120	168	5.1	27	8.0	84	1	14	24	295	8.9
2009	DETROIT	28	504	106	201	.527	0	0	_	40	62	.645	66	101	167	6.0	41	1.5	79	0	19	18	252	9.0
2010	TULPHO	. 35	593	146	283	.516	1	4	.250	55	81	.679	55	108	163	4.7	45	1.3	91	0	33	22	348	9.9
2011	PHON.Y.	31	522	104	203	.512	5	11	.455	29	52	.558	46	82	128	4.1	34	1.1	85	0	20	20	242	7.8
	TOTALS	225	3570	702	1486	.472	6	20	.300	307	470	.653	353	656	1009	4.5	203	0.9	591	4	129	124	1717	7.6

WNBA PLAYOFF RECORD

				FIE	LD G	OALS	3-	-PT F.G.'S FI FGA PCT			E TH	ROWS	5	REBC	UND	S		MIS	CELL	ANEO	US		SCOI	RING
YEAR	TEAM	G	MIN	FG	FGA	PCT	FG	FGA	PCT	FT	FTA	PCT	OFF	DEF	TOT	RPG	AST	APG	PF	DQ	STL	BLK	PTS	PPG
2005	DETROIT	2	36	5	18	.278	0	0	_	5	6	.833	4	3	7	3.5	2	1.0	5	0	0	0	15	7.5
2006	DETROIT	10	123	22	52	.423	0	0	_	6	11	.545	8	20	28	2.8	6	0.6	27	0	8	4	50	5.0
2007	DETROIT	11	170	30	64	.469	0	1	.000	17	24	.708	21	39	60	5.5	5	0.5	29	0	3	8	77	7.0
2008	DETROIT	9	180	32	64	.500	0	0	_	13	20	.650	20	28	48	5.3	9	1.0	22	0	4	5	77	8.6
2009	DETROIT	5	96	20	37	.541	0	0	_	8	14	.571	12	22	34	6.8	7	1.4	10	0	4	7	48	9.6
2010	TULPHO.	4	53	16	27	.593	1	1	1.000	3	7	.429	4	6	10	2.5	3	8.0	7	0	1	1	36	9.0
2011	PHON.Y.	3	48	7	14	.500	0	1	.000	1	1	1.000	4	9	13	4.3	5	1.7	8	0	1	1	15	5.0
	TOTALS	44	706	132	276	478	- 1	3	.333	53	83	.639	73	127	200	4.5	37	0.8	108	0	21	26	318	7.2

WNBA FINALS RECORD

				FIE	LD G	OALS	3-	PT F.G.'S FR			: TH	ROWS		REBC	UND	IS		MIS	CELL	ANEO	US		SCO	RING
YEAR	TEAM	G	MIN	FG	FGA	PCT	FG	FGA	PCT	FT	FTA	PCT	OFF	DEF	TOT	RPG	AST	APG	PF	DQ	STL	BLK	PTS	PPG
2006	DETROIT	5	79	12	26	.462	0	0	_	5	9	.556	5	8	13	2.6	3	0.6	15	0	5	2	29	5.8
2007	DETROIT	5	75	16	38	.421	0	0	_	9	11	.818	15	19	34	6.8	4	0.8	8	0	0	3	41	8.2
2008	DETROIT	3	66	15	29	.517	0	0	_	1	4	.250	7	10	17	5.7	4	1.3	7	0	3	2	31	10.3
	TOTALS	13	221	43	93	.462	0	0	-	15	24	.625	27	37	64	4.9	11	8.0	30	0	8	7	101	7.8

WNBA ALL-STAR GAME RECORD

			FIE	LD G	OALS	3.	PT F.	G.'S	FRE	E TH	ROWS	•	REBC	UND	os		MIS	CELL	ANEO	US		SCO	RING
YEAR TEAM	G	MIN	FG	FGA	PCT	FG	FGA	PCT	FT	FTA	PCT	0FF	DEF	TOT	RPG	AST	APG	PF	DQ	STL	BLK	PTS	PPG
2007 DETROIT	1	12	2	7	.286	0	0	_	0	0	_	2	2	4	4.0	0	0.0	0	0	0	0	4	4.0
TOTALS	1	12	2	7	.286	0	0	-	0	0	-	2	2	4	4.0	0	0.0	0	0	0	0	4	4.0

EDWINA BROWN - 24

5'9" - GUARD - 163 LBS. - BIRTHDATE: JULY 1, 1978 - UNIVERSITY OF TEXAS '00

				FIE	LD GO	ALS	FREE	THR	ows	RE	BOUN	NDS						AVI	ERAGI	S
SEA	TEAM	G	MIN	FGM	FGA	PCT	FTM	FTA	PCT	OR	DR	TOT	AST	STL	BLK	TO	PTS	RPG	APG	PPG
2000	DETROIT	32	619	60	168	.357	67	80	.838	36	52	88	72	24	5	68	188	2.8	2.3	5.9
2001	DETROIT	32	800	85	232	.366	47	60	.783	31	70	101	87	33	7	68	237	3.2	2.7	7.4
2002	DETROIT	28	549	43	131	.328	23	32	.719	28	53	81	59	25	7	60	115	2.9	2.1	4.1
2003	PHOENIX	34	524	41	152	.270	36	44	.818	29	42	71	62	30	7	47	118	2.1	1.8	3.5
	TOTALS	126	2493	229-6	83.33	5173-2	216.800	0124-	217	341	280	115	26	243	658	2.7	2.2	5.2		



EDNA CAMPBELL - 12

5'8" - GUARD - 150 LBS. - BIRTHDATE: NOVEMBER 26, 1968 - TEXAS '91

WNBA REGULAR SEASON STATS

				FIE	LD GO	ALS	FREE	THR	OWS	RE	BOU	NDS						AV	ERAGI	ES
SEA	TEAM	G	MIN	FGM	FGA	PCT	FTM	FTA	PCT	OR	DR	TOT	AST	STL	BLK	TO	PTS	RPG	APG	PPG
1999	PHOENIX	28	750	95	261	.364	40	56	.714	11	42	53	37	25	10	48	268	1.9	1.3	9.6
	TOTALS	28	750	95	261	.364	40	56	.714	11	42	53	37	25	10	48	268	1.9	1.3	9.6
THRF	F POINT FIF	ID (OAI ·	1999	38-101	(376)														

MICHELLE CLEARY - 4

5'6" - GUARD - 126 LBS. - BIRTHDATE: JULY 16, 1974 - AUSTRALIA

WNBA REGULAR SEASON STATS

					FIE	LD GO	ALS	FREE THROWS		RE	BOU	NDS						AV	eragi	ES	
	SEA	TEAM	G	MIN	FGM	FGA	PCT	FTM	FTA	PCT	OR	DR	TOT	AST	STL	BLK	TO	PTS	RPG	APG	PPG
	2000	PHOENIX	24	509	14	45	.311	19	27	.704	12	25	37	77	34	2	14	57	1.5	3.2	2.4
	2001	PHOENIX	4	49	0	3	.000	2	2	1.00	2	1	3	9	2	0	3	2	0.8	2.3	0.5
2001 PHOENIX 4 49 0 3 .000 2 2 1.00 2 1 3 9 2 0 3 2 TOTALS 28 558 14 48 .292 21 29 .724 14 26 40 86 36 2 17 59														1.4	3.1	3.0					
THREE-POINT FIELD GOALS: 2000, 10-30 (.333); 2001, 0-2 (.000); TOTALS,													0-32 (313)							

KAYTE CHRISTENSEN - 20

6'3" - GUARD 170 LBS. - BIRTHDATE: NOVEMBER 16, 1980 - UCSB '02

WNBA REGULAR SEASON STATS

				FIE	LD GO	ALS	FREE	FREE THROWS			BOUN	NDS						AV	ERAGE	ES
SEA	TEAM	G	MIN	FGM	FGA	PCT	FTM	FTA	PCT	OR	DR	TOT	AST	STL	BLK	TO	PTS	RPG	APG	PPG
2002	PHOENIX	30	413	48	95	.505	24	35	.686	39	41	80	15	24	13	32	120	2.7	0.5	4.0
2003	PHOENIX	30	659	78	161	.484	50	83	.602	61	65	126	16	24	25	39	206	4.2	0.5	6.9
2004	PHOENIX	32	407	19	49	.388	12	19	.632	27	42	69	23	21	7	26	50	2.2	0.7	1.6
2005	PHOENIX	11	108	7	15	.467	4	7	.571	9	13	22	7	7	5	10	18	2.0	0.6	1.6
	TOTALS	103	1587	152	320	.475	90	144	.625	136	161	297	61	77	41	107	394	2.9	0.6	3.8
THREE	E-POINT FIE	LD (GOALS:	2002	, 0-1 (.000);	TOTAL:	S: 0-1	(.000)											

WILLNETT CROCKETT - 4

6'2" - FORWARD - 215 LBS. - BIRTHDATE: JULY 5, 1984 - CONNECTICUT '06

				FIE	LD G	JALS	3-	PI E	u. S	FKE	E IH	KUW	•	KFRC	JUNI	72		IVII	2CF	LLAN	EUU	15		SCO	KING
YEAR	TEAM	G	MIN	FG	FGA	PCT	FG	FGA	PCT	FT	FTA	PCT	OFF	DEF	TOT	RPG	AST	APG	PF	DQ	STL	TO	BLK	PTS	PPG
2008	PHOENIX	5	41	3	8	.375	0	0	_	3	5	.600	4	7	11	2.2	0	0.0	14	1	4	1	1	9	1.8
	TOTALS	5	41	3	8	.375	0	0	-	3	5	.600	4	7	11	2.2	0	0.0	14	1	4	1	1	9	1.8



JAY CROSS - 6

5'8" - GUARD 150 LBS. - BIRTHDATE: JANUARY 20, 1976 - AUSTRALIA

WNBA REGULAR SEASON STATS

				FIE	LD GO	ALS	FREE THROWS			RE	BOUI	NDS						AV	ERAG	ES
SEA TEAM G MIN FGM FGA PCT FTM FTA PC 2001 DETROIT 29 625 55 142 .387 26 36 .7									PCT	OR	DR	TOT	AST	STL	BLK	TO	PTS	RPG	APG	PPG
2001	DETROIT	29	625	55	142	.387	26	36	.722	20	43	63	74	31	8	53	169	2.2	2.6	5.8
2004	PHOENIX	13	128	6	18	.333	5	7	.714	5	8	13	12	5	2	7	20	1.0	0.9	1.5
2004	DET/PHX	18	143	6	18	.333	8	11	.727	5	9	14	13	5	2	9	23	0.8	0.7	1.3
	TOTALS	47	768	61	160	.381	34	-47	.723	25	52	77	87	36	10	62	192	1.6	1.9	4.1
THRE	F-POINT FIF	ID.	GOALS:	: 2001.	33-88	3 (.375)	: 2004	l. 6-18	(.333)	. TOI	ALS.	39-106	(.368))						

GRACE DALEY - 11

5'6" GUARD 147 LBS. - BIRTHDATE: JUNE 26, 1978 TULANE '00

WNBA REGULAR SEASON STATS

	FIELD GOALS	FREE THROWS	REBOUNDS		AVERAGES
SEA TEAM G MII	N FGM FGA PCT	FTM FTA PCT O	OR DR TOT AST	STL BLK TO	PTS RPG APG PPG
2000 MINNESOTA 30 577	7 57 147 .388	42 65 .646 3	32 40 72 57	12 0 50	173 2.4 1.9 5.8
2001 NEW YORK 15 66	10 21 .476	5 9 .556 3	3 5 8 10	8 1 7	25 0.5 0.7 1.7
2002 HOUSTON 23 185	16 37 .432	29 47 .617 1	13 10 23 16	3 1 17	63 1.0 0.7 2.7
2003 PHOENIX 3 28	1 5 .200	0 0 .000	1 1 2 3	0 1 3	2 0.7 1.0 0.7
TOTALS 71 850	84 210 .400	76 121 .628 4	19 56 105 86	23 3 77	263 1.5 1.2 3.7
THREE-POINT FIELD COAL	S-2000 17-56 (304	i) · 2001 0-5 (000) · 20	002 2-8 (250) - 2003	0-2 (000) TOTA	MS 10-71 (268)

WNBA POSTSEASON STATS

			FIE	LD GO	ALS	FREE	THR	ows	RE	BOU	NDS						AV	ERAG	ES
SEA TEAM	G	MIN	FGM	FGA	PCT	FTM	FTA	PCT	OR	DR	TOT	AST	STL	BLK	TO	PTS	RPG	APG	PPG
2001 NEW YORK	1	1	0	0	.000	0	0	.000	0	0	0	0	0	0	1	0	0.0	0.0	0.0
2002 HOUSTON	1	7	0	2	.000	2	2	1.00	2	0	2	0	0	0	1	2	2.0	0.0	2.0
TOTALS	0	2	0	0	0	2	2	2.0	0.0	2.0									
THREE-POINT FIE	LD (GOALS	: 2001,	0-0 (.000); 2	2002, 0	0.) 0-0	00). TO	OTALS	5, 0-0	(.000)								

CLARISSA DAVIS-WRIGHTSIL - 24

6'1" - FORWARD - 165 LBS. - BIRTHDATE: MAY 6, 1967 - TEXAS '89

WNBA REGULAR SEASON STATS

				FIE	LD GO	ALS	FREE	FREE THROWS FTM FTA PCT O			BOUN	NDS						AV	ERAGI	ES
SEA	TEAM	G	MIN	FGM	FGA	PCT	FTM	FTA	PCT	OR	DR	TOT	AST	STL	BLK	TO	PTS	RPG	APG	PPG
1999	PHOENIX	14	259	52	120	.433	16	24	.667	15	23	38	20	12	4	22	130	2.7	1.4	9.3
TOTALS 14 259 52 120 .433							16	24	.667	15	23	38	20	12	4	22	130	2.7	1.4	9.3
THRF	THREE-POINT FIELD GOALS: 1999.10-33 (.303)																			

ANNA DEFORGE - 30

5'10" - GUARD 160 LBS. - BIRTHDATE: APRIL 14, 1976 - NEBRASKA '98

				FIE	LD GO	ALS				RE	BOU	NDS						AV	ERAG	ES
SEA TEAM G MIN FGM FGA PCT FTM FTA P 2000 DETROIT 27 433 51 126 .405 25 32 .7							PCT	OR	DR	TOT	AST	STL	BLK	TO	PTS	RPG	APG	PPG		
2000	DETROIT	27	433	51	126	.405	25	32	.781	9	38	47	47	27	4	33	145	1.7	1.7	5.4
2003	PHOENIX	34	1065	147	357	.412	50	69	.725	32	73	105	72	51	12	53	405	3.1	2.1	11.9
2004	PHOENIX	34	1152	165	396	.417	88	102	.863	23	100	123	107	51	8	68	488	3.6	3.1	14.4
2005	PHOENIX	33	1131	142	364	.390	102	120	.850	31	83	114	80	41	7	81	433	3.5	2.4	13.1
	TOTALS	128	3781	505	1243	.406	265	323	.820	95	294	398	306	170	31	235	1471	3.0	2.3	11.5
THREE	-POINT FIF	ID C	COALS	วกกก	18-56	(321)	2003	61-149	(412)	. วกก	4 70-	191 (3	87)· 20	005 4	7-144	(326)	· ΤΩΤΔ	15 196	-529	371)

AVEDACES

ALL-TIME ROSTER

JEN DEREVJANIK - 24

5'10" - GUARD - 140 LBS. - BIRTHDATE: MARCH 29, 1982 - GEORGE MASON '04

WNBA REGULAR SEASON STATS

				FIE	LD GO	DALS	3-	S-PT F.G.'S FI			: TH	ROWS		REBO	UND	S		MI	SCEL	LAN.	IEOU	IS		SCO	RING
YEAR	TEAM	G	MIN	FG	FGA	PCT	FG	FGA	PCT	FT	FTA	PCT	0FF	DEF	TOT	RPG	AST	APG	PF	DQ	STL	TO	BLK	PTS	PPG
2004	CONN.	23	140	7	26	.269	3	12	.250	2	2	1.000	1	8	9	0.4	14	0.6	20	0	8	10	0	19	8.0
2005	CONN.	34	359	8	22	.364	1	7	.143	7	16	.438	10	20	30	0.9	40	1.2	47	0	11	26	2	24	0.7
2006	PHOENIX	31	467	38	75	.507	4	15	.267	16	26	.615	11	46	57	1.8	68	2.2	42	0	23	25	7	96	3.1
2007	PHOENIX	23	200	13	30	.433	1	10	.100	9	11	.818	5	18	23	1.0	24	1.0	18	0	6	16	1	36	1.6
2008	PHOENIX	17	145	5	19	.263	1	8	.125	3	4	.750	5	12	17	1.0	27	1.6	17	0	2	10	4	14	8.0
	TOTALS	128	1311	71	172	.413	10	52	.192	37	59	.627	32	104	136	1.1	173	1.4	144	0	50	87	14	189	1.5

WNBA POSTSEASON STATS

				FIE	LD G	OALS	3-	3-PT F.G.'S FI		FREE	: TH	IROWS	,	REBO	UNE)S		MI	SCE	LLAN	IEOL	IS		SCO	RING
YEAR	TEAM	G	MIN	FG	FGA	PCT	FG	FGA PCT F		FT	FTA	PCT	OFF	DEF	TOT	RPG	AST	APG	PF	DQ	STL	T0	BLK	PTS	PPG
2004	CONN.	1	1	0	0	_	0	0	_	0	0	_	0	0	0	0.0	0	0.0	0	0	0	0	0	0	0.0
2005	CONN.	8	82	2	5	.400	0	1	.000	2	4	.500	1	3	4	0.5	14	1.8	4	0	5	6	0	6	8.0
2007	PHOENIX	1	2	0	0	_	0	0	_	0	0	_	0	0	0	0.0	0	0.0	0	0	0	0	0	0	0.0
	TOTALS	10	85	2	5	.400	0	1	.000	2	4	.500	1	3	4	0.4	14	1.4	4	0	5	6	0	6	0.6

WNBA FINALS STATS

				FIE	LD G	OALS	3.	PT F.	G.'S	FRE	E TH	ROWS	5	REBO	UNE	os		MI	SCE	LLAN	EOU	IS		SCO	RING
YEAR	TEAM	G	MIN	FG	FGA	PCT	FG	FGA PCT F		FT	FTA	PCT	OFF	DEF	TOT	RPG	AST	APG	PF	DQ	STL	TO	BLK	PTS	PPG
2005	CONN.	4	56	2	4	.500	0	1	.000	2	4	.500	0	2	2	0.5	5	1.3	2	0	4	5	0	6	1.5
2007	PHOENIX	1	2	0	0	_	0	0	_	0	0	_	0	0	0	0.0	0	0.0	0	0	0	0	0	0	0.0
	TOTALS	5	58	2	4	.500	0	1	.000	2	4	.500	0	2	2	0.4	5	1.0	2	0	4	5	0	6	1.2

TONYA EDWARDS - 13

5'10" - GUARD - 160 LBS. - BIRTHDATE: MARCH 13, 1968 - TENNESSEE '90

WNBA REGULAR SEASON STATS

	FIELD GOALS FREE THROW EA TEAM G MIN FGM FGA PCT FTM FTA PO					ows	RE	BOUN	NDS						AVI	ERAGI	S		
SEA	TEAM G	MIN	FGM	FGA	PCT	FTM	FTA	PCT	OR	DR	TOT	AST	STL	BLK	TO	PTS	RPG	APG	PPG
1999	MINNESOTA 32	1,031	165	462	.357	79	98	.806	15	97	112	84	27	13	68	475	3.5	2.6	14.8
2000	PHOENIX 32	926	112	298	.376	79	101	.782	19	57	76	58	36	9	63	338	2.4	1.8	10.6
2001	PHX-CHAR 32	580	60	171	.351	64	84	.762	16	46	62	48	19	7	62	194	1.9	1.5	6.1
	TOTALS 96	2,537	337	931	.362	222	283	.785	50	200	250	190	82	29	193	1,007	2.6	2.0	10.5
THRE	E-POINT FIELD	GOALS	: 1999	66-19	92 (.34	4): 200	0. 35	-114 (.3	307):	2001.	10-36	(.278)	: TOTA	ALS 11	1-342	(.325)			

WNBA POSTSEASON STATS

				FIE	LD GO	ALS	FREE	THR	ows	RE	BOUN	NDS						AV	ERAG	ES
SEA	TEAM	G	MIN	FGM	FGA	PCT	FTM	FTA	PCT	OR	DR	TOT	AST	STL	BLK	TO	PTS	RPG	APG	PPG
2000	PHOENIX	2	61	5	20	.250	4	6	.667	1	5	6	5	4	0	2	17	30	2.5	8.5
	TOTALS	2	61	5	20	.250	4	6	.667	1	5	6	5	4	0	2	17	30	2.5	8.5

THREE-POINT FIELD GOALS: 2000, 3-13 (.231)

	WNBA AL	T-214K 214I2
EIELD COALS	EDEE THDOWS	REBOUNDS

				FIL	עט עט	MLJ	LVE	· IIIIN	UVVS	N.L	DOUI	נעוי						AVI	LKAGE	J
SEA 1	TEAM	G	MIN	FGM	FGA	PCT	FTM	FTA	PCT	OR	DR	TOT	AST	STL	BLK	TO	PTS	RPG	APG	PPG
1999	WEST	1	15	3-8	.375	0	0	.000	0	1	1	1	0	0	2	7	1.0	1.0	7.0	
	TOTALS	1	15	3	8	.375	0	0	.000	0	1	1	1	0	0	2	7	1.0	1.0	7.0

THREE-POINT FIELD GOALS: 1999, 1-4 (.250)



TRISHA FALLON - 9

6'5" - CENTER - 185 LBS. - BIRTHDATE: SEPTEMBER 26, 1976 - INDIANA '98

WNBA REGULAR SEASON STATS

				FIE	D GO	ALS	FREE	THR	OWS	RE	BOUN	NDS						AVI	RAGI	ES
SEA	TEAM	G	MIN	FGM	FGA	PCT	FTM	FTA	PCT	OR	DR	TOT	AST	STL	BLK	TO	PTS	RPG	APG	PPG
1999	MINNESOTA	26	281	24	80	.300	23	31	.742	9	13	22	22	11	6	16	77	0.8	8.0	3.0
2000	PHOENIX	DI	D NOT	PLAY																
2001	PHOENIX	31	841	127	259	.490	53	65	.815	35	42	77	33	35	12	47	322	2.5	1.1	10.4
2002	PHOENIX	DI	D NOT	PLAY																
	TOTALS	57	1122	151	339	.445	76	96	.792	44	55	99	55	46	18	63	399	1.7	1.0	7.0
THREE	E-POINT FIE	LD (GOALS:	1999,	6-17	(.353);	2001,	15-37	(.405);	TOT	ALS, 2	21-54 (.389)							

BARBARA FARRIS - 54

6'3" - FORWARD/CENTER - 195 LBS. - BIRTHDATE: SEPTEMBER 10, 1976 - TULANE '98

WNBA REGULAR SEASON STATS

				FIE	LD GO	DALS	3-	PT F.	FRE	: TH	ROWS		REBO	UND	S		MI	SCEL	Lan	NEOL	IS		SCO	ling	
YEAR	TEAM	G	MIN	FG	FGA	PCT	FG	FGA	PCT	FT	FTA	PCT	0FF	DEF	TOT	RPG	AST	APG	PF	DQ	STL	TO	BLK	PTS	PPG
2000	DETROIT	14	130	15	30	.500	0	1	.000	15	27	.556	16	16	32	2.3	2	0.1	30	0	6	14	1	45	3.2
2001	DETROIT	31	559	46	98	.469	0	0	_	37	58	.638	41	68	109	3.5	16	0.5	68	1	7	30	5	129	4.2
2002	DETROIT	32	564	49	117	.419	0	1	.000	45	61	.738	29	65	94	2.9	16	0.5	62	0	12	38	9	143	4.5
2003	DETROIT	34	522	43	99	.434	0	0	_	41	63	.651	29	53	82	2.4	23	0.7	62	0	10	41	4	127	3.7
2004	DETROIT	26	422	41	80	.513	0	0	_	36	54	.667	28	33	61	2.3	7	0.3	46	0	8	26	2	118	4.5
2005	DETROIT	34	444	25	73	.342	0	0	_	33	54	.611	31	53	84	2.5	19	0.6	55	0	8	43	1	83	2.4
2006	NEW YORK	34	944	95	221	.430	0	3	.000	71	98	.724	56	122	178	5.2	51	1.5	105	1	21	65	5	261	7.7
2007	NEW YORK	(28	237	20	58	.345	0	0	_	13	16	.813	16	27	43	1.5	13	0.5	32	0	6	19	1	53	1.9
2008	PHOENIX	34	553	44	93	.473	0	0	_	30	43	.698	38	92	130	3.8	8	0.2	87	0	20	35	4	118	3.5
	TOTALS	267	1371	37 Ω	960	135	0	5	በበበ	321	171	677	29/	520	217	3 N	155	0.6	5/17	2	99	711	32	1077	4.0

WNBA POSTSEASON STATS

				FIE	LD G	OALS	3-	PT F.	G.'S	FRE	E TH	ROWS	;	REBC	UND	S		MI	SCEL	LAN.	EOU	S		SCO	RING
YEAR	TEAM	G	MIN	FG	FGA	PCT	FG	FGA	PCT	FT	FTA	PCT	OFF	DEF	TOT	RPG	AST	APG	PF	DQ	STL	TO	BLK	PTS	PPG
2003	DETROIT	8	133	10	25	.400	0	1	.000	11	17	.647	8	12	20	2.5	4	0.5	14	0	1	10	0	31	3.9
2004	DETROIT	3	78	6	17	.353	0	0	_	6	8	.750	8	7	15	5.0	2	0.7	5	0	1	5	0	18	6.0
2005	DETROIT	2	12	0	1	.000	0	0	_	0	0	_	0	1	1	0.5	0	0.0	0	0	0	0	0	0	0.0
2007	NEW YORK	3	12	3	5	.600	0	0	_	0	0	_	0	0	0	0.0	0	0.0	3	0	0	2	0	6	2.0
	TOTALS	16	235	19	48	.396	0	1	.000	17	25	.680	16	20	36	2.3	6	0.4	22	0	2	17	0	55	3.4

WNBA FINALS STATS

				FIE	LD G	OALS	3-	PT F.	G.'S	FRE	E THRO	WS	- 1	REBO	DUNI	os		MI	SCE	LLAN	EOU	IS		SCO	RING
YEAR	TEAM	G	MIN	FG	FGA	PCT	FG	FGA	PCT	FT	FTA P	CT	0FF	DEF	TOT	RPG	AST	APG	PF	DQ	STL	TO	BLK	PTS	PPG
2003	DETROIT	3	42	2	7	.286	0	0	_	4	4 1.00	00	2	5	7	2.3	3	1.0	4	0	0	5	0	8	2.7
	TOTALS	3	42	2	7	.286	0	0	-	4	4 1.00	00	2	5	7	2.3	3	1.0	4	0	0	5	0	8	2.7



ALL-TIME ROSTER

MARIE FERDINAND-HARRIS - 9

5'9" - GUARD - 162 LBS. - BIRTHDATE: OCTOBER 13, 1978 - LOUISANA STATE '01

WNBA REGULAR SEASON RECORD

				FIE	LD G	OALS	3-			FREE	THI	ROWS		REBO	UND	S		MIS	CELL	ANEC	US		SCORING
YEAR	TEAM	G	MIN	FG	FGA	PCT	FG	FGA	PCT	FT	FTA	PCT	OFF	DEF	TOT	RPG	AST	APG	PF	DQ	STL	BLK	PTS PPG
2001	UTAH	32	864	143	290	.493	11	42	.262	69	113	.611	23	63	86	2.7	79	2.5	70	1	40	4	366 11.4
2002	UTAH	32	1065	176	371	.474	5	34	.147	132	171	.772	19	88	107	3.3	91	2.8	86	0	51	7	489 15.3
2003	SAN ANT.	34	1116	139	384	.362	16	52	.308	176	223	.789	28	99	127	3.7	90	2.6	87	0	58	6	470 13.8
2004	SAN ANT.	17	509	67	162	.414	10	27	.370	55	64	.859	18	36	54	3.2	29	1.7	34	0	32	2	199 11.7
2005	SAN ANT.	31	999	132	358	.369	20	65	.308	104	134	.776	40	76	116	3.7	68	2.2	74	0	46	5	388 12.5
2007	SAN ANT.	34	481	61	170	.359	6	27	.222	36	40	.900	33	48	81	2.4	28	8.0	55	0	19	3	164 4.8
2008	L.A.	33	680	91	246	.370	12	44	.273	82	92	.891	30	55	85	2.6	43	1.3	71	0	25	4	276 8.4
2009	L.A.	28	339	58	135	.430	4	22	.182	31	37	.838	17	24	41	1.5	24	0.9	44	1	15	2	151 5.4
2010	L.A.	30	728	101	247	.409	14	48	.292	52	62	.839	19	61	80	2.7	37	1.2	64	0	26	5	268 8.9
2011	PHOENIX	34	593	87	260	.335	18	54	.333	38	39	.974	14	37	51	1.5	39	1.1	61	0	19	7	230 6.8
	TOTALS	305	7373	1055	2623	402	116	415	280	775	975	795	241	587	828	27	528	17	646	2	331	45	3001 9 8

WNBA PLAYOFF RECORD

				FIE	LD G	DALS	3-	3-PT F.G.'S FI			E TH	ROWS	.	REBO	UND	S		MIS	CELL/	ANEO	US		SCO	RING
YEAR	TEAM	G	MIN	FG	FGA	PCT	FG	FGA	PCT	FT	FTA	PCT	OFF	DEF	TOT	RPG	AST	APG	PF	DQ	STL	BLK	PTS	PPG
2001	UTAH	2	69	7	16	.438	0	2	.000	15	18	.833	2	6	8	4.0	7	3.5	4	0	3	0	29	14.5
2002	UTAH	5	186	25	56	.446	1	5	.200	23	34	.676	4	18	22	4.4	13	2.6	16	0	10	0	74	14.8
2007	SAN ANT.	5	71	11	26	.423	0	2	.000	11	13	.846	7	12	19	3.8	6	1.2	7	0	10	0	33	6.6
2008	L.A.	6	111	15	39	.385	4	11	.364	11	12	.917	5	10	15	2.5	11	1.8	8	0	2	0	45	7.5
2009	L.A.	2	14	1	4	.250	1	2	.500	2	2	1.000	1	1	2	1.0	0	0.0	2	0	1	0	5	2.5
2010	L.A.	2	65	9	23	.391	3	7	.429	4	4	1.000	2	2	4	2.0	1	0.5	6	0	3	0	25	12.5
2011	PHOENIX	4	49	8	22	.364	2	4	.500	5	5	1.000	3	3	6	1.5	3	8.0	6	0	2	1	23	5.8
	TOTALS	26	565	76	186	.409	11	33	.333	71	88	.807	24	52	76	2.9	41	1.6	49	0	31	1	234	9.0

WNBA ALL-STAR GAME RECORD

				FIE	LD G	OALS	3-	PT F.	G.'S	FRE	E THI	ROWS	;	REBO	UNE	os		MIS	CELL	ANEO	US		SCO	RING
YEAR	TEAM	G	MIN	FG	FGA	PCT	FG	FGA PCT 0 -			FTA	PCT	OFF	DEF	TOT	RPG	AST	APG	PF	DQ	STL	BLK	PTS	PPG
2002	UTAH	1	9	1	3	.333	0	0	_	0	0	_	0	0	0	0.0	1	1.0	0	0	0	0	2	2.0
2003	SAN ANT.	1	19	3	7	.429	0	1	.000	0	0	_	0	0	0	0.0	1	1.0	4	0	2	0	6	6.0
2005	SAN ANT.	1	13	5	8	.625	0	0	_	0	0	_	0	0	0	0.0	1	1.0	1	0	2	0	10	10.0
	TOTALS	3	41	9	18	.500	0	1	.000	0	0	-	0	0	0	0.0	3	1.0	5	0	4	0	18	6.0

TONI FOSTER - 0

6'1" - FORWARD/CENTER - 175 LBS. - BIRTHDATE: OCTOBER 16, 1971 - IOWA '92

WNBA REGULAR SEASON STATS

				FIE	LD GO	ALS	FREE	THR	ows	RE	BOUN	IDS						AV	ERAGI	ES
SEA	TEAM	G	MIN	FGM	FGA	PCT	FTM	FTA	PCT	OR	DR	TOT	AST	STL	BLK	TO	PTS	RPG	APG	PPG
1997	PHOENIX	28	736	94	201	.468	57	81	.704	64	108	172	27	53	21	53	246	6.1	1.0	8.8
1998	PHOENIX	16	218	28	60	.467	23	30	.767	10	20	30	19	14	5	15	79	1.9	1.2	4.9
1999	PHOENIX	10	42	7	12	.583	11	16	.688	4	4	8	1	0	1	4	25	8.0	0.1	2.5
	TOTALS	54	996	129	273	.473	11 16 .688 91 127 .717			78	132	210	47	67	27	72	350	3.9	0.9	6.5

THREE-POINT FIELD GOALS: 1997, 1-6 (.167); 1998, 0-0 (.000); 1999, 0-0 (.000); TOTAL 1-6 (.167)

WNBA POSTSEASON STATS

				FIE	LD GO	ALS	FREE	THR	ows	RE	BOUN	NDS						AV	ERAGI	ES
SEA	TEAM	G	MIN	FGM	FGA	PCT	FTM	FTA	PCT	OR	DR	TOT	AST	STL	BLK	TO	PTS	RPG	APG	PPG
1997	PHOENIX	1	29	3	9	.333	1	2	.500	2	3	5	1	3	0	1	7	5.0	1.0	7.0
1998	PHOENIX	6	50	3	10	.300	4	4	1.0	3	5	8	5	4	0	2	10	1.3	1.0	1.7
	TOTALS	7	79	6	19	.316	5	6	.833	5	8	13	6	7	0	3	17	1.9	0.9	1.4
THRE	E-POINT FIE	LD (GOALS	: 1997,	0-0 (.000);	1998, 0	0.) 0-	00); T0	OTALS	0-0	(000.)								



BRIANA GILBREATH - 15

6'0" - GUARD - 150 LBS. - BIRTHDATE: AUGUST 16, 1990 - USC '12

WNBA REGULAR SEASON RECORD

	FIELD GOALS	3-PT F.G.'S	FREE THROWS REBOUNDS	MISCELLANEOUS	SCORING
YEAR TEAM G MIN	FG FGA PCT	FG FGA PCT	FT FTA PCT OFF DEF TOT RPC	AST APG PF DQ STL BLK	PTS PPG
2012 PHOENIX 11 258	24 71 .338	14 37 .378	15 19 .789 14 26 40 3.6	12 1.1 15 0 5 5	77 7.0
TOTALS 11 258	24 71 .338	14 37 .378	15 19 .789 14 26 40 3.6	12 1.1 15 0 5 5	77 7.0

JENNIFER GILLOM - 22

6'3" - GUARD - 180 LBS. - BIRTHDATE: JUNE 13, 1964 - MISSISSIPPI '86

WNBA REGULAR SEASON STATS

				FIELD GOALS	FREE THROWS	REBOUND	S						A۱	/ERA	GES
SEA	TEAM	G	MIN	FGM-FGA PCT	FTM-FTA PCT	OR-DR	TOT	AST	STL	BLK	TO	PTS	RPG	APG	PPG
1997	PHOENIX	28	874	163-376 .434	94-121 .777	45-106	151	21	37	15	58	440	5.4	8.0	15.7
1998	PHOENIX	30	962	228-492 .463	137-195 .703	62-157	219	42	50	10	89	624	7.3	1.7	20.8
1999	PHOENIX	32	1095	163-428 .381	141-177 .797	53-131	184	54	37	7	87	485	5.8	1.7	15.2
2000	PHOENIX	30	826	139-316 .440	79-106 .745	31-85	116	45	21	29	59	376	3.9	1.5	12.5
2001	PHOENIX	32	858	150-355 .423	71-96 .740	36-91	127	35	31	19	71	395	4.0	1.1	12.3
2002	PHOENIX	31	874	166-400 .415	105-131 .802	36-80	116	37	29	21	61	473	3.7	1.2	15.3
	TOTALS	183	5489	1009-2367.426	627-826 .759	263-650	913	234	205	101	425	2793	5.0	1.3	15.3
THREE	-POINT FIEL	D GC	DALS: 19	97, 20-65 (.308)	; 1998, 31-82 (.378	3); 1999, 18-	72 (.25	50); 20	000, 1	9-69 (.275)	; 2001,	24-70	(.343); 2002, 3

THREE-POINT FIELD GOALS: 1997, 20-65 (308); 1998, 31-82 (378); 1999, 18-72 (.250); 2000, 19-69 (.275); 2001, 24-70 (.343); 2002, 36-93 (.387). TOTALS, 148-451 (.328).

WNBA POSTSEASON STATS

				FIELD G	OALS	FREE TH	ROWS	REBOUND	S						A۱	/ERA	GES
SEA	TEAM	G	MIN	FGM-FG/	A PCT	FTM-FT/	A PCT	OR-DR	TOT	AST	STL	BLK	TO	PTS	RPG	APG	PPG
1997	PHOENIX	1	31	4-11	.364	0-0	.000	2-5	7	1	2	0	2	9	7.0	1.0	9.0
1998	PHOENIX	6	214	36-95	.379	22-26	.846	8-39	47	2	8	7	17	102	7.8	0.3	17.0
1999	PHOENIX	2	64	10-20	.500	5-10	.500	1-3	4	2	1	5	4	26	2.0	1.0	13.0
	TOTALS	9	309	50-136	.368	27-36	.750	11-47	58	5	11	12	23	137	6.4	0.6	15.2
Three-	Point Field Go	oals:	1997, 1-	3 (.333); 19	98, 8-1	16 (.500); 2	.000, 1-5	5 (.200); Tota	ıls, 10-2	24 (.41	7).						

WNBA ALL-STAR STATS

				FIELD (GOALS	FREE TH	IROWS	REBOUND	S						A۱	/ERAC	GES
SEA	TEAM	G	MIN	FGM-FG	A PCT	FTM-F1	A PCT	OR-DR	TOT	AST	STL	BLK	TO	PTS	RPG	APG	PPG
1999	WEST	1	18	2-6	.333	2-2	1.000	0-5	5	1	1	0	0	6	5.0	1.0	6.0
	TOTALS	1	18	2-6	.333	2-2	1.000	0-5	5	1	1	0	0	6	5.0	1.0	6.0
THREE	-POINT FIEL	D GC	DALS: 19	999, 0-1 (.	000)												



ALEXIS GRAY-LAWSON - 21

5'8" - GUARD - 180 LBS. - BIRTHDATE: APRIL 21, 1987 - CALIFORNIA '10

WNBA REGULAR SEASON RECORD

					FIE	LD G	OALS	3-	PT F.	G.'S	FRE	E TH	ROWS	5	REBO	UND)S		MIS	CELL	ANEO	US		SCORING	G
,	YEAR	TEAM	G	MIN	FG	FGA	PCT	FG	FGA	PCT	FT	FTA	PCT	OFF	DEF	TOT	RPG	AST	APG	PF	DQ	STL	BLK	PTS PP	G
	2011	PHOENIX	27	308	33	83	.398	15	43	.349	23	28	.821	5	15	20	0.7	35	1.3	30	0	6	0	104 3.9)
	2012	PHOENIX	19	318	30	102	.294	6	38	.158	19	26	.731	14	24	38	2.0	23	1.2	40	0	7	3	85 4.5	5
		TOTALS	46	626	63	185	341	21	81	259	42	54	778	19	39	58	13	58	13	70	0	13	3	189 4 1	

WNBA PLAYOFF RECORD

				FIE	LD G	DALS	3-	PT F	.G.'S	FRE	E TH	ROWS	5	REBO	UNI	os		MIS	CELL	ANEC	US		SCO	RING
YEAR	TEAM	G	MIN	FG	FGA	PCT	FG	FGA	PCT	FT	FTA	PCT	OFF	DEF	TOT	RPG	AST	APG	PF	DQ	STL	BLK	PTS	PPG
2011	PHOENIX	2	14	1	6	.167	1	1	1.000	1	2	.500	2	0	2	1.0	1	0.5	1	0	0	0	4	2.0
	TOTALS	2	14	1	6	.167	1	1	1.000	1	2	.500	2	0	2	1.0	1	0.5	1	0	0	0	4	2.0

MICHELLE GRIFFITHS - 12

6'1" - FORWARD/CENTER - 175 LBS. - BIRTHDATE: FEBRUARY 8, 1973 - AUSTRALIA

WNBA REGULAR SEASON STATS

				FIE	LD GO	ALS	FREE	THR	ows	RE	BOUN	NDS						AVI	RAGI	S	
SEA	TEAM	G	MIN	FGM	FGA	PCT	FTM	FTA	PCT	OR	DR	TOT	AST	STL	BLK	TO	PTS	RPG	APG	PPG	
1998	PHOENIX	30	779	93	184	.505	78	98	.796	45	88	133	41	44	5	52	275	4.4	1.4	9.2	
1999	PHOENIX	DID	NOT F	PLAY D	UE TO	O PREC	NANC	Y													
2000	PHOENIX	28	725	70	137	.511	63	79	.797	40	71	111	49	30	6	36	211	4.0	1.8	7.5	
	TOTALS	58	1,504	163	321	.508	141	177	.797	85	159	244	90	74	11	88	486	4.2	1.6	8.4	
THREE	-POINT FIE	LD C	GOALS:	1998,	11-23	(.478)	; 2000	8-25	(.320)	; TO1	ALS,	19-48 (.396)								

WNBA POSTSEASON STATS

				FIE	LD GO	ALS	FREE	THR	ows	RE	BOUN	NDS						AVI	ERAG	ES
SEA	TEAM	G	MIN	FGM	FGA	PCT	FTM	FTA	PCT	OR	DR	TOT	AST	STL	BLK	TO	PTS	RPG	APG	PPG
1998	PHOENIX	6	171	28	56	.500	13	20	.650	14	25	39	14	4	2	10	74	6.5	2.3	12.3
2000	PHOENIX	2	52	5	13	.385	11	14	.786	0	9	9	1	1	1	3	22	4.5	0.5	11.0
	TOTALS	8	223	33	69	.478	24	34	.706	14	34	48	15	5	3	13	96	6.0	1.9	12.0
THREE	E-POINT FIE	LD (GOALS:	: 1998,	5-11	(.455);	2000,	14 (.2	250); T	OTAL	S, 6 1	5 (.400))							

GORDANA GRUBIN - 6

5'8" - GUARD - 165 LBS. - BIRTHDATE: AUGUST 20, 1972 - YUGOSLAVIA

WNBA REGULAR SEASON STATS

				FIE	LD GO	ALS	FREE	THR	ows	RE	BOU	NDS						AV	ERAGE	ES
SEA	TEAM	G	MIN	FGM	FGA	PCT	FTM	FTA	PCT	OR	DR	TOT	AST	STL	BLK	TO	PTS	RPG	APG	PPG
1999	LA	32	708	96	238	.403	52	68	.765	18	54	72	90	24	2	53	284	2.3	2.8	8.9
2000	INDIANA	29	720	90	239	.377	31	40	.775	20	56	76	63	31	0	60	239	2.6	2.2	8.2
2001	INDIANA	27	481	62	167	.371	29	39	.744	19	30	49	33	7	0	34	170	18	1.2	6.3
2002	PHOENIX	32	859	114	297	.384	60	79	759	16	48	64	104	36	3	58	317	2.0	3.3	9.9

TOTALS 120 2,768362-941.385172-226.76173-188261 290 98 5 205 1,010 2.2 2.4 8.4

THREE-POINT FIELD GOALS: 2002, 0-6 (.000). TOTAL, 0-6 (.000)

WNBA POSTSEASON STATS

				FIE	LD GC	ALS	FREE	THR	ows	RE	BOU	NDS						AV	ERAGI	ES
SEA	TEAM	G	MIN	FGM	FGA	PCT	FTM	FTA	PCT	OR	DR	TOT	AST	STL	BLK	TO	PTS	RPG	APG	PPG
1999	LA	4	119	13	37	.351	1	2	.500	3	9	12	23	5	0	8	31	3.0	5.8	7.8
	TOTALS	4	119	13	37	.351	1	2	.500	3	9	12	23	5	0	8	31	3.0	5.8	7.8
TUDE	DOINT FIE	ID /	COVIC	1000	16/	(CC7)	TOTAL	16	(cc7)											



MIKIKO HAGIWARA - 24

5'9" - GUARD - 160 LBS. - BIRTHDATE: APRIL 27, 1970 - JAPAN

WNBA REGULAR SEASON STATS

				FIE	LD GO	ALS	FREE	THR	ows	RE	BOUN	NDS						AVI	ERAGI	ES
SEA	TEAM	G	MIN	FGM	FGA	PCT	FTM	FTA	PCT	OR	DR	TOT	AST	STL	BLK	TO	PTS	RPG	APG	PPG
1997	SACRAMENTO	12	186	10	39	.256	5	10	.500	5	9	14	10	2	0	7	33	1.2	0.8	2.8
1997	PHOENIX	14	174	15	47	.319	4	6	.667	2	7	9	10	2	2	9	43	0.6	0.7	3.1
1998	PHOENIX	10	59	8	21	.381	2	3	.667	0	2	2	3	0	0	5	22	0.2	0.3	2.2
	TOTALS	36	419	33	107	.308	11	19	.579	7	18	25	23	4	2	21	98	0.7	0.6	2.7
THREE	E-POINT FIE	LD (GOALS:	: 1997,	8-28	(.256)	(SAC),	9-33	(.273)	(PHC)); 19	98, 4-1	2 (.33	3)						

WNBA POSTSEASON STATS

				FIE	LD GO	ALS	FREE	THR	ows	RE	BOU	NDS						AVI	ERAGI	ES
SEA	TEAM	G	MIN	FGM	FGA	PCT	FTM	FTA	PCT	OR	DR	TOT	AST	STL	BLK	TO	PTS	RPG	APG	PPG
1997	PHOENIX	1	11	1	2	.500	0	0	.000	0	0	0	0	0	1	3	2	0.0	0.0	2.0
	TOTALS	1	11	1	2	.500	0	0	.000	0	0	0	0	0	1	3	2	0.0	0.0	2.0
THRE	F-POINT FIF	ID (COALS	1997	0-1 (000)														

KRISTI HARROWER - 4

5'4" - GUARD - 139 LBS. - BIRTHDATE: MARCH 4, 1975 - AUSTRALIA

WNBA REGULAR SEASON STATS

				FIE	LD GO	ALS	FREE	THR	ows	RE	BOU	NDS						AV	eragi	ES
SEA	TEAM	G	MIN	FGM	FGA	PCT	FTM	FTA	PCT	OR	DR	TOT	AST	STL	BLK	TO	PTS	RPG	APG	PPG
1998	PHOENIX	30	355	19	52	.365	21	28	.750	2	19	21	52	15	3	31	70	0.7	1.7	2.3
1999	PHOENIX	32	666	36	99	.364	59	73	.808	9	54	63	96	25	4	45	143	2.0	3.0	4.7
	TOTALS	62	1021	55	151	.364	80	101	.792	11	73	84	148	40	7	76	213	1.4	2.4	3.4
THRE	E-POINT FIE	LD (GOALS	: 1998,	, 11-32	(.344)	; 1999	, 12-4	3 (.279); TC	TAL 2	23-75 (.307)							

WNBA POSTSEASON STATS

				FIE	LD GC	ALS	FREE	THR	ows	RE	BOUN	NDS						AVI	ERAG	ES
SEA	TEAM	G	MIN	FGM	FGA	PCT	FTM	FTA	PCT	OR	DR	TOT	AST	STL	BLK	TO	PTS	RPG	APG	PPG
1998	PHOENIX	6	78	12	20	.600	0	0	.000	1	5	6	7	5	1	4	27	1.0	1.2	4.5
	TOTALS	6	78	12	20	.600	0	0	.000	1	5	6	7	5	1	4	27	1.0	1.2	45
THRE	F-POINT FIF	ID (COALS:	1998	3-7 (429)														

LISA HARRISON - 24

6'0" - GUARD - 167 LBS. - BIRTHDATE: JANUARY 2, 1971 - TENNESSEE '93

WNBA REGULAR SEASON STATS

				FIE	LD GO	ALS	FREE	THR	ows	RE	BOUN	NDS						AVI	ERAGI	ES
SEA	TEAM	G	MIN	FGM	FGA	PCT	FTM	FTA	PCT	OR	DR	TOT	AST	STL	BLK	TO	PTS	RPG	APG	PPG
1999	PHOENIX	32	821	81	171	.474	30	44	.682	47	83	130	53	23	5	35	193	4.1	1.7	6.0
2000	PHOENIX	31	750	81	154	.526	30	37	.811	38	83	121	36	30	4	22	200	3.9	1.2	6.5
2001	PHOENIX	32	915	96	223	.430	51	59	.864	39	100	139	52	39	1	49	246	4.3	1.3	7.7
2002	PHOENIX	32	899	120	242	.496	20	23	.870	43	83	126	40	31	3	45	262	3.9	1.3	8.2
2003	PHOENIX	33	838	74	179	.413	35	51	.686	42	76	118	36	29	6	34	183	5.5	3.6	1.1
2004	PHOENIX	DNF	-ASSI	STANT	COA	CH														
2005	PHOENIX	27	297	15	34	.441	11	14	.786	13	26	39	10	5	1	12	41	1.4	0.4	1.5
	TOTALS	187	4527	467	1002	.466	177	228	.776	222	451	673	226	157	20	197	1125	3.9	1.6	6.0

THREE-POINT FIELD GOALS: 1999, 1-10 (.100); 2000, 8-12 (.750); 2001, 3-9 (.333); 2002, 2-6 (.333); 2003, 0-3 (.000); 2005, 0-1 (.000); TOTALS: 14-41 (341)

HISTORY &



ALL-TIME ROSTER

DENA HEAD - 5

5'10" - GUARD - 175 LBS. - BIRTHDATE: AUGUST 16, 1970 - TENNESSEE '92

WNBA REGULAR SEASON STATS

				FIE	LD GO	ALS	FREE	THR	OWS	RE	BOUN	NDS						AVI	ERAGI	ES
SEA	TEAM	G	MIN	FGM	FGA	PCT	FTM	FTA	PCT	OR	DR	TOT	AST	STL	BLK	TO	PTS	RPG	APG	PPG
1997	UTAH	27	471	53	136	.390	38	45	.844	22	41	63	46	14	8	61	154	2.3	1.7	5.7
1998	UTAH	30	467	36	85	.424	23	33	.697	14	38	52	37	30	0	44	108	1.7	1.2	3.6
2000	PHOENIX	17	149	8	22	.364	10	16	.625	5	13	18	15	4	0	11	27	1.1	0.9	1.6
	TOTALS	70	1,087	97	243	.399	71	94	.755	41	92	133	98	48	8	116	289	1.8	1.3	3.9
THREE	E-POINT FIE	LD (GOALS:	1997,	10-32	(.313)	; 1998,	13-2	7 (.481)); 200	0, 1-	7 (.143); TOT	ALS, 2	4-66	(.364))			

WNBA POSTSEASON STATS

				FIE	LD GO	ALS	FREE	THR	ows	RE	BOUN	NDS						AVI	ERAGI	ES
SEA	TEAM	G	MIN	FGM	FGA	PCT	FTM	FTA	PCT	OR	DR	TOT	AST	STL	BLK	TO	PTS	RPG	APG	PPG
2000	PHOENIX	1	6	0	3	.000	0	0	.000	2	0	2	1	1	1	1	0	2.0	1.0	0.0
	TOTALS	1	6	0	3	.000	0	0	.000	2	0	2	1	1	1	1	0	2.0	1.0	0.0
THREE-POINT FIELD GOALS: 2000, 0-1 (000)																				

E.C. HILL - 4

5'7" - GUARD - 173 LBS. - BIRTHDATE: JULY 6, 1971 - NORTHERN ILLINOIS '94

WNBA REGULAR SEASON STATS

				FIE	LD GC	ALS	FREE	THR	ows	RE	BOU	NDS						AV	ERAGI	ES
SEA	TEAM	G	MIN	FGM	FGA	PCT	FTM	FTA	PCT	OR	DR	TOT	AST	STL	BLK	TO	PTS	RPG	APG	PPG.
2000	CHARLOTT	E 26	213	16	56	.286	2	5	.400	8	15	23	14	5	1	25	39	0.9	0.5	1.5
200	PHOENIX	3	8	0	1	.000	0	0	.000	0	0	0	1	1	0	0	0	0.0	0.3	0.0
	TOTALS	29	221	16	57	.281	2	5	.400	8	15	23	15	6	1	25	39	0.8	0.5	1.3
THR	EE-POINT FII	ELD (GOALS	: 2000	, 5-22	(.227)	; 2001,	0-0 (.000); 7	ΓΟΤΑΙ	S, 5-	22 (.22	7)							

SANDORA IRVIN - 25

6'3" - FORWARD - 185 - FEBRUARY 23, 1982 - TEXAS CHRISTIAN '05

WNBA REGULAR SEASON STATS

		REBOUNDS PER GAME														
YEAR	TEAM	G	GS	MPG	FG%	3 P %	FT%	OFF	DEF	RPG	APG	SPG	BPG	TO	PF	PPG
2005	PHOENIX	12	0	10.2	.318	.500	.800	1.3	1.5	2.8	0.4	0.42	0.50	0.17	1.67	3.7
2006	PHOENIX	7	0	5.4	.154	.000	.600	0.3	1.1	1.4	0.1	0.29	1.14	0.43	0.71	1.0
	TOTALS	19	0	8.4	.281	.364	.750	1.0	1.4	2.3	0.3	0.37	0.74	0.26	1.32	2.7

DALMA IVANYI - 6

5'10" - GUARD 135 LBS. - BIRTHDATE: MARCH 18, 1976 - FLORIDA INTERNATIONAL '99

				FIE	LD GO	ALS	FREE	THR	ows	RE	BOU	NDS						AVI	ERAGI	ES
SEA	TEAM	G	MIN	FGM	FGA	PCT	FTM	FTA	PCT	OR	DR	TOT	AST	STL	BLK	TO	PTS	RPG	APG	PPG
1999	UTAH	14	67	4	12	.333	3	4	.750	3	2	5	7	4	0	11	11	0.4	0.5	8.0
2000	UTAH	27	489	30	96	.313	21	28	.750	12	42	54	63	25	3	50	93	2.0	2.3	3.4
2003	PHOENIX	4	34	3	8	.375	0	0	.000	2	2	4	2	0	1	2	6	1.0	0.5	1.5
	TOTALS	45	590	37	116	.319	24	32	.750	17	46	63	72	29	4	63	110	1.4	1.6	2.4
THREE	E-POINT FIE	LD (GOALS:	1999,	0-4 (.000);	2000, 1	12-43	(.279);	2003	, 0-2	(.000)	TOTA	LS, 12	-45 (267)				



NIELE IVEY - 11

5'7" - GUARD 149 LBS. - BIRTHDATE: - NOTRE DAME '01

WNBA REGULAR SEASON STATS

				FIE	LD GO	ALS	FREE	THR	OWS	RE	BOUN	IDS						AV	ERAGI	ES
SEA	TEAM	G	MIN	FGM	FGA	PCT	FTM	FTA	PCT	OR	DR	TOT	AST	STL	BLK	TO	PTS	RPG	APG	PPG
2001	INDIANA	32	708	38	102	.373	14	15	.933	16	39	55	70	33	5	35	115	1.7	2.2	3.6
2002	INDIANA	31	439	25	71	.352	17	21	.810	6	22	28	39	16	3	22	86	0.9	1.3	2.8
2003	INDIANA	27	651	45	116	.388	12	17	.706	5	27	32	71	29	7	28	135	1.2	2.6	5.0
2004	INDIANA	15	179	11	37	.297	4	6	.667	2	8	10	18	20	3	6	34	0.7	1.2	2.3
2005	DETROIT	12	102	5	23	.390	1	1	1.000	5	7	12	10	32	0	5	14	1.0	8.0	1.2
2005	PHOENIX	14	152	8	24	.494	6	6	1.000	3	7	10	20	28	0	6	17	0.7	1.4	1.7
	TOTALS	131	2231	132	373	.354	54	66	.818	37	110	147	228	145	18	102	401	1.1	1.7	3.1
TUDE	DOINT FIR	100	CONIC	2001	25 70	(757)	2002	10.5	0 (70)	1). 20	07 7	7 0 4 /	707).	2004	0.24	(777)	. 2005	F 22 /	(227).	

THREE-POINT FIELD GOALS: 2001, 25-70 (.357); 2002, 19-50 (.380); 2003, 33-84 (.393); 2004, 8-24 (.333); 2005, 5-22 (227); TOTALS: 90-250 (.360)

GWEN JACKSON - 23

6'2" - GUARD 182 LBS. - BIRTHDATE: OCTOBER 23, 1980 - TENNESSEE '03

WNBA REGULAR SEASON STATS

REBOUNDS

SEA	TEAM	G	GS	MIN	FG	FGA	PCT	3FG	3FGA	PCT	FT	FTA	PCT	OFF	DEF TOT	AST	PF	STL	TO	BLK	PTS	AVG
2003	SAN ANTONIO	33	26	975	114	286	.399	5	30	.167	56	88	.636	86	119 205	20	85	15	46	17	289	8.8
2004	SAN ANTONIO) 19	4	290	23	48	.479	0	1	.000	15	21	.714	20	34 54	11	23	3	1	3	61	3.2
2004	PHOENIX	14	0	136	23	45	.511	1	5	.200	9	11	.818	11	16 27	4	11	3	4	1	56	4.0
2005	PHOENIX	11	2	121	13	26	500	2	4	.500	3	6	.500	8	15 23	3	12	0	10	3	31	2.8
	TOTALS	77	32	1522	173	405	.343	8	40	.200	82	125	.714	125	184 309	38	131	21	71	24	437	5.7

TAMICHA JACKSON - 35

5'6" - GUARD - 120 - APRIL 22, 1978 - LOUISIANA TECH '00

WNBA REGULAR SEASON STATS

DEROLINDS DED CAME

								KEDUU	MD3 LEL	UNIVIE							
YEAR	TEAM	G	GS	MPG	FG%	3 P %	FT%	OFF	DEF	RPG	APG	SPG	BPG	TO	PF	PPG	
2000	DETROIT	17	0	15.7	.387	.250	.743	0.5	1.0	1.5	2.1	1.29	0.00	1.24	1.76	6.8	
2001	PORTLAND	32	1	15.5	.325	.154	.696	0.3	1.1	1.4	1.6	0.88	0.00	1.41	1.09	4.1	
2002	PORTLAND	32	10	21.6	.419	.316	.697	0.6	1.2	1.8	3.0	1.72	0.03	2.00	1.84	9.8	
2003	PHOENIX	34	34	28.2	.343	.354	.810	0.7	1.7	2.4	4.3	1.53	0.12	2.24	1.82	8.8	
2004	WASH	25	12	16.2	.422	.400	.688	0.3	1.2	1.5	1.8	0.80	0.04	1.12	0.84	5.4	
2005	WASH	8	0	8.3	.154	.111	.000	0.1	0.6	0.8	1.3	0.63	0.00	0.50	0.63	1.1	
2006	PHOENIX	3	2	18.0	.357	.000	.667	0.3	1.0	1.3	2.3	2.00	0.33	1.33	2.33	8.0	
	TOTALS	151	59	19.5	.370	.297	.710	0.5	1.2	1.7	2.6	1.25	0.05	1.60	1.45	6.8	

TIA JACKSON - 3

6'0" - FORWARD - 148 LBS. - BIRTHDATE: APRIL 21, 1972 - IOWA '95

				FIE	LD GO	ALS	FREE	THR	ows	RE	BOUN	NDS						AVI	ERAGE	ES
SEA	TEAM	G	MIN	FGM	FGA	PCT	FTM	FTA	PCT	OR	DR	TOT	AST	STL	BLK	TO	PTS	RPG	APG	PPG
1997	PHOENIX	26	320	25	73	.342	21	25	.840	24	31	55	26	23	8	37	74	2.1	1.0	2.8
	TOTALS	26	320	25	73	.342	21	25	.840	24	31	55	26	23	8	37	74	2.1	1.0	2.8
THRF	F-POINT FIF	.375)																		

HISTORY

ALL-TIME ROSTER

TEMEKA JOHNSON - 2

5'3" - GUARD - 142 LBS. - BIRTHDATE: SEPTEMBER 6, 1982 - LOUISIANA STATE '05

WNBA REGULAR SEASON RECORD

	FIELD GOALS 3	-PT F.G.'S	FREE THROWS REB	OUNDS	MISCELLANEOUS	SCORING
YEAR TEAM G MII	I FG FGA PCT FG	FGA PCT	FT FTA PCT OFF DE	F TOT RPG AST	APG PF DQ ST	L BLK PTS PPG
2005 WASH. 34 973	125 273 .458 13	43 .302	52 66 .788 13 91	104 3.1 177	5.2 99 2 44	1 315 9.3
2006 L.A. 32 810	102 254 .402 3	26 .115	48 60 .800 15 82	97 3.0 161	5.0 57 0 47	1 255 8.0
2007 L.A. 11 200	29 88 .330 1	3 .333	11 16 .688 4 25	29 2.6 30	2.7 17 0 8	1 70 6.4
2008 L.A. 23 393	35 101 .347 0	10 .000	26 36 .722 12 31	43 1.9 71	3.1 38 0 24	2 96 4.2
2009 PHOENIX 34 90	125 281 .445 36	87 .414	42 50 .840 8 112	2 120 3.5 157	4.6 79 1 29	4 328 9.6
2010 PHOENIX 34 928	122 297 .411 30	97 .309	39 49 .796 19 89	108 3.2 160	4.7 84 0 32	7 313 9.2
2011 PHOENIX 30 717	74 170 .435 25	65 .385	19 22 .864 9 51	60 2.0 132	4.4 53 0 24	5 192 6.4
TOTALS 109 //02	9 612 1/6/ //19 109	2 7 7 7 7 7 7 7 7 7 7 7 7 7 7 7 7 7 7 7	237200 703 90 //91	561 2 9 999	45 427 3 20	2 21 1560 70

WNBA PLAYOFF RECORD

				FIE	LD G	DALS	3-	PT F.	G.'S	FREE	E TH	ROWS	.	REBO	UND	S		MIS	CELL	ANEO	US		SCO	RING
YEAR TEA	M	G	MIN	FG	FGA	PCT	FG	FGA	PCT	FT	FTA	PCT	OFF	DEF	TOT	RPG	AST	APG	PF	DQ	STL	BLK	PTS	PPG
2006 L.A.		5	140	20	48	.417	1	5	.200	5	6	.833	3	6	9	1.8	24	4.8	12	0	8	0	46	9.2
2008 L.A.		6	115	20	44	.455	2	7	.286	6	7	.857	3	11	14	2.3	21	3.5	10	0	6	1	48	8.0
2009 PHC	DENIX	11	267	30	76	.395	13	27	.481	10	12	.833	4	17	21	1.9	34	3.1	27	0	8	2	83	7.5
2010 PHC	DENIX	4	121	16	45	.356	4	12	.333	2	2	1.000	2	13	15	3.8	33	8.3	10	0	4	0	38	9.5
2011 PHC	DENIX	5	135	11	44	.250	2	18	.111	5	8	.625	1	11	12	2.4	25	5.0	11	0	4	0	29	5.8
TOT	ALS	31	778	97	257	.377	22	69	.319	28	35	.800	13	58	71	2.3	137	4.4	70	0	30	3	244	7.9

WNBA FINALS RECORD

				FIE	LD G	OALS	3	-PT F.	G.'S	FRE	E TH	ROWS	5	REBO	UND	S		MIS	CELL	ANEC	US		SCO	RING
YEAR	TEAM	G	MIN	FG	FGA	PCT	FG	FGA	PCT	FT	FTA	PCT	OFF	DEF	TOT	RPG	AST	APG	PF	DQ	STL	BLK	PTS	PPG
2009	PHOENIX	5	116	14	33	.424	8	12	.667	8	10	.800	2	11	13	2.6	15	3.0	13	0	3	1	44	8.8
	TOTALS	5	116	14	33	.424	8	12	.667	8	10	.800	2	11	13	2.6	15	3.0	13	0	3	1	44	8.8

PAULINE JORDAN - 11

6'3" - FORWARD/CENTER - 205 LBS. - BIRTHDATE: APRIL 27, 1968 - UNLV '90

WNBA REGULAR SEASON STATS

			ALS	FREE	THR	ows	KE	ROUI	NDS						AV	ERAGI	:5			
SEA	TEAM	G	MIN	FGM	FGA	PCT	FTM	FTA	PCT	OR	DR	TOT	AST	STL	BLK	TO	PTS	RPG	APG	PPG
1998	PHOENIX	6	30	5	8	.625	5	7	.714	1	4	5	4	0	0	1	15	0.8	0.6	2.5
	TOTALS	6	30	5	8	.625	5	7	.714	1	4	5	4	0	0	1	15	8.0	0.6	2.5
THRE	E-POINT FIE	LD (GOALS:	: 1998,	0-0 (.000)														

ILONA KORSTINE - 10

6'0" - FORWARD - 160 LBS. - BIRTHDATE: MAY 30, 1980 - RUSSIA

					FIE	LD GC	ALS	FREE	THR	ows	RE	BOU	NDS						AV	ERAGE	ES
5	SEA	TEAM	G	MIN	FGM	FGA	PCT	FTM	FTA	PCT	OR	DR	TOT	AST	STL	BLK	TO	PTS	RPG	APG	PPG
2	2001	PHOENIX	12	75	7	25	.280	6	7	.857	6	5	11	5	3	0	9	21	0.9	0.4	1.8
		TOTALS	12	75	7	25	.280	6	7	.857	6	5	11	5	3	0	9	21	0.9	0.4	1.8
7	THRE	E-DOINT FIE	ID (COALS	2001	1_7 (333)														



NICOLE KUBIK - 10

5'9" - GUARD - 145 LBS. - BIRTHDATE: MARCH 1, 1978 - NEBRASKA '00

WNBA REGULAR SEASON STATS

				FIE	LD GO	ALS	FREE	THR	ows	RE	BOU	NDS						AV	eragi	ES
SEA	TEAM	G	MIN	FGM	FGA	PCT	FTM	FTA	PCT	OR	DR	TOT	AST	STL	BLK	TO	PTS	RPG	APG	PPG
2000	PHOENIX	4	19	1	3	.333	4	4	1.00	0	2	2	2	0	0	3	6	0.5	0.5	1.5
2001	PHOENIX	3	21	1	4	.250	0	0	.000	0	2	2	5	4	0	3	2	0.7	1.7	0.7
	TOTALS	7	40	2	7	.286	4	4	1.00	0	4	4	7	4	0	6	8	0.6	1.0	1.1
THRE	E-POINT FIE	LD (GOALS	: 2000	, 0-1 (.000);	2001, 0	0.) 1-(00); TO	OTALS	6, 0-2	(.000)								

WNDA DOCTCEACON CTA

WNBA POSTSEASON STATS

				FIE	LD GO	IALS	FREE	RE	ROUL	NDS						AV	ERAGE	:5		
SEA	TEAM	G	MIN	FGM	FGA	PCT	FTM	FTA	PCT	OR	DR	TOT	AST	STL	BLK	TO	PTS	RPG	APG	PPG
2000	PHOENIX	2	5	0	2	.000	2	2	1.00	0	0	0	0	0	0	1	2	0.0	0.0	1.0
	TOTALS	2	5	0	2	.000	2	2	1.00	0	0	0	0	0	0	1	2	0.0	0.0	1.0

THREE-POINT FIELD GOALS: 2000, 0-0 (.000)

ANDREA KUKLOVA - 15

6'0" - GUARD/FORWARD - 150 LBS. - BIRTHDATE: - JULY 16, 1971 - SLOVAKIA

WNBA REGULAR SEASON STATS

				FIE	LD GC)ALS	FREE	THR	ows	RE	Boul	NDS						AV	eragi	ES
SEA	TEAM	G	MIN	FGM	FGA	PCT	FTM	FTA	PCT	OR	DR	TOT	AST	STL	BLK	TO	PTS	RPG	APG	PPG
1998	PHOENIX	29	340	38	95	.400	20	36	.556	19	18	37	31	18	4	40	97	1.3	1.1	3.3
1999	PHOENIX	5	13	0	3	.000	0	0	.000	0	0	0	0	0	0	1	0	0.0	0.0	0.0
	TOTALS	34	353	38	98	.388	20	36	.556	19	18	37	31	18	4	41	97	1.1	0.9	2.9
TUDE	DOINT FIF	ID (CALC	1000	17/	147).	1000 0	0/0	00). TO	TAI	17/	147)								

THREE-POINT FIELD GOALS: 1998, 1-7 (.143); 1999, 0-0 (.000); TOTAL, 1-7 (.143)

WNBA POSTSEASON STATS

				FIE	LD GO	ALS	FREE	THR	ows	RE	BOU	NDS						AVI	eragi	ES
SEA	TEAM	G	MIN	FGM	FGA	PCT	FTM	FTA	PCT	OR	DR	TOT	AST	STL	BLK	TO	PTS	RPG	APG	PPG
1998	PHOENIX	1	11	1	2	.500	0	0	.000	0	0	0	0	0	1	3	2	0.0	0.0	2.0
	TOTALS	1	11	1	2	.500	0	0	.000	0	0	0	0	0	1	3	2	0.0	0.0	2.0
TUDE	- DOINT FIE				/															

THREE-POINT FIELD GOALS: 1998, 0-1 (.000)

JENNIFER LACY - 21

6'3" - FORWARD - 175 LBS. - BIRTHDATE: MARCH 21, 1983 - PEPPERDINE '05

WNBA REGULAR SEASON STATS

				FIE	LD GO	ALS	FREE THROWS FTM FTA PCT			RE	Boul	NDS						AVI	ERAGE	ES
SEA	TEAM	G	MIN	FGM	FGA	PCT	FTM	FTA	PCT	OR	DR	TOT	AST	STL	BLK	TO	PTS	RPG	APG	PPG
2006	PHOENIX	33	504	61	128	.477	40	58	.690	42	60	102	14	12	12	45	162	3.1	0.4	4.9
2007	PHOENIX	20	94	12	29	.414	10	18	.556	10	9	19	2	3	0	10	35	1.0	0.1	1.8
	TOTALS	53	598	73	157	.465	50	76	.658	52	69	121	16	15	12	55	197	2.3	0.3	3.7

WNBA POSTSEASON STATS

				FIE	LD GC	ALS	FREE	THR	ows	RE	BOU	NDS						AVI	ERAGE	es :
SEA	TEAM	G	MIN	FGM	FGA	PCT	FTM	FTA	PCT	OR	DR	TOT	AST	STL	BLK	TO	PTS	RPG	APG	PPG
2007	PHOENIX	1	3	1	2	.500	0	2	.000	0	0	0	0	0	0	0	2	0.0	0.0	2.0
	TOTALS	1	3	1	2	.500	0	2	.000	0	0	0	0	0	0	0	2	0.0	0.0	2.0

THREE-POINT FIELD GOALS: 2006, (0-4) .000; 2007, (1-3) .333; TOTAL, (1-7) .143

HISTORY 🖠



ALL-TIME ROSTER

MERLELYNN LANGE-HARRIS - 23

6'6" - CENTER - 250 LBS. - BIRTHDATE: APRIL 28, 1969 - UNLV '92

WNBA REGULAR SEASON STATS

				FIE	LD GO	ALS	FREE	THR	ows	RE	Boul	NDS						AVI	ERAGI	ES
SEA	TEAM	G	MIN	FGM	FGA	PCT	FTM	FTA	PCT	OR	DR	TOT	AST	STL	BLK	TO	PTS	RPG	APG	PPG
1999	PHOENIX	1	3	0	0	.000	0	0	.000	0	2	2	0	0	0	0	0	2.0	0.0	0.0
	TOTALS	1	3	0	0	.000	0	0	.000	0	2	2	0	0	0	0	0	2.0	0.0	0.0

THREE-POINT FIELD GOALS: 1999, 0-0 (.000)

NANCY LIEBERMAN-CLINE - 10

5'10" - GUARD - 150 LBS. - BIRTHDATE: JULY 1, 1958 - OLD DOMINION '80

WNBA REGULAR SEASON STATS

				FIE	LD GC)ALS	FREE	THR	ows	RE	Boul	NDS						AV	eragi	ES
SEA	TEAM	G	MIN	FGM	FGA	PCT	FTM	FTA	PCT	OR	DR	TOT	AST	STL	BLK	TO	PTS	RPG	APG	PPG
1997	PHOENIX	25	279	25	77	.325	8	10	.800	6	26	32	40	15	2	39	64	1.3	1.6	2.6
	TOTALS	25	279	25	77	.325	8	10	.800	6	26	32	40	15	2	39	64	1.3	1.6	2.6
THRE	F-POINT FIF	ID (COALS	1997	6-26	(231)														

WNBA POSTSEASON STATS

						ALS													ERAGI	
SEA	TEAM	G	MIN	FGM	FGA	PCT	FTM	FTA	PCT	OR	DR	TOT	AST	STL	BLK	TO	PTS	RPG	APG	PPG
1997	PHOENIX	1	1	0	0	.000	0	0	.000	0	0	0	0	0	0	1	0	0.0	0.0	0.0
	TOTALS	1	1	0	0	.000	0	0	.000	0	0	0	0	0	0	1	0	0.0	0.0	0.0
THR	FF-POINT FIF	ID (GOALS	1997	0-0 (000)														

PAT LUCKEY - 28

6'1" - FORWARD - 173 LBS. - BIRTHDATE: MAY 14, 1975 - HOUSTON '96

WNBA REGULAR SEASON STATS

				FIE	LD GO	ALS	FREE	THR	OWS	RE	BOUN	NDS						AV	ERAGI	ES
SEA	TEAM	G	MIN	FGM	FGA	PCT	FTM	FTA	PCT	OR	DR	TOT	AST	STL	BLK	TO	PTS	RPG	APG	PPG
2001	PHOENIX	1	8	0	1	.000	0	0	.000	0	1	1	1	0	1	0	0	1.0	1.0	0.0
	TOTALS	1	8	0	1	.000	0	0	.000	0	1	1	1	0	1	0	0	1.0	1.0	0.0

THREE-POINT FIELD GOALS: 2001, 0-0 (.000)

SHEA MAHONEY - 30

6'2" - FORWARD - 178 LBS. - BIRTHDATE: JULY 3, 1977 - WESTERN KENTUCKY '99

				FIE	LD GO	ALS	FREE	THR	OWS	RE	BOUN	NDS						AV	ERAGE	:S
SEA	TEAM	G	MIN	FGM	FGA	PCT	FTM	FTA	PCT	OR	DR	TOT	AST	STL	BLK	TO	PTS	RPG	APG	PPG
2000	NEW YOR	K15	158	11	-38	.289	4	8	.500	10	20	30	4	2	1	5	27	2.0	0.3	1.8
2002	PHOENIX	3	13	2	3	.667	1	1	1.00	2	2	4	1	0	0	1	5	1.3	0.3	1.7
	TOTALS	18	171	13	41	.317	5	9	.556	12	22	34	5	2	1	6	32	1.9	0.3	1.8
THRE	E-POINT FIE	LD (GOALS:	2000	, 1-5 (.200);	2002, ()-1 (.0	00); T	CLATC	S, 1-6	(.167)								



KELLY MAZZANTE - 33

5'11" - GUARD - 157 LBS. - BIRTHDATE: FEBRUARY 2, 1982 - PENN STATE '04

WNBA REGULAR SEASON STATS

		FIELD G	OALS	3-PT	F.G.'S	FRE	E THROW	IS	REBO	DUND	S		MI	SCE	LLAN	NEOL	IS		SCOR	ING
YEAR TEAM	G MIN	FG FGA	PCT	FG FG	A PCT	FT	FTA PCT	OF	DEF	TOT	RPG	AST	APG	PF	DQ	STL	TO I	BLK	PTS	PPG
2004 CHARLOTTE	34 339	31 92	.337	13 52	.250	4	6 .667	9	24	33	1.0	9	0.3	22	0	7	20	2	79	2.3
2005 CHARLOTTE	27 226	21 72	.292	14 46	.304	8	10 .800	14	17	31	1.1	7	0.3	9	0	9	7	0	64	2.4
2006 CHARLOTTE	34 721	105 277	.379	64 16	7 .383	28	33 .848	23	76	99	2.9	64	1.9	37	0	47	48	6	302	8.9
2007 PHOENIX	34 488	64 165	.388	39 11	.342	15	15 1.000	11	45	56	1.6	38	1.1	28	0	26	20	2	182	5.4
2008 PHOENIX	34 641	68 205	.332	56 16	.331	5	6 .833	15	51	66	1.9	38	1.1	44	0	24	18	2	197	5.8
2009 PHOENIX	31 433	36 99	.364	31 88	.352	3	3 1.000	7	33	40	1.3	17	0.5	42	0	10	10	3	106	3.4
TOTALS 1	94 2847	325 910	.357	217 63	6 .341	63	73 .863	79	246	325	1.7	173	0.9	182	0	123	123	15	930	4.8

WNBA POSTSEASON STATS

				FIE	LD G	OALS	3-	3-PT F.G.'S F FG FGA PCT			: TH	ROWS	5	REBC	DUND)S		MI	SCE	LLAN	IEOU	IS	SCO	RING
YEAR	TEAM	G	MIN	FG	FGA	PCT	FG	FGA	PCT	FT	FTA	PCT	OFF	DEF	TOT	RPG	AST	APG	PF	DQ	STL	BLK	PTS	PPG
2007	PHOENIX	9	131	19	45	.422	18	42	.429	2	2	1.000	7	11	18	2.0	6	0.7	9	0	4	0	58	6.4
2009	PHOENIX	4	14	0	2	.000	0	1	.000	0	0	_	0	2	2	0.5	0	0.0	0	0	0	0	0	0.0
	TOTALS	13	145	19	47	.404	18	43	.419	2	2	1.000	7	13	20	1.5	6	0.5	9	0	4	0	58	4.5

WNBA FINALS STATS

				FIE	LD G	OALS	3-	PT F.	G.'S	FREE	TH	ROWS	•	REBO	UNE	os		MI	SCE	LLAN	IEOL	IS	SCO	RING
YEAR	TEAM	G	MIN	FG	FGA	PCT	FG	FGA	PCT	FT	FTA	PCT	OFF	DEF	TOT	RPG	AST	APG	PF	DQ	STL	BLK	PTS	PPG
2007	PHOENIX	5	72	11	26	.423	11	25	.440	0	0	_	4	4	8	1.6	3	0.6	7	0	3	0	33	6.6
2009	PHOENIX	2	4	0	0	_	0	0	_	0	0	_	0	0	0	0.0	0	0.0	0	0	0	0	0	0.0
	TOTALS	7	75	11	26	.423	11	25	.440	0	0	_	4	4	8	1.1	3	0.4	7	0	3	0	33	4.7

NIKKI MCCRAY - 15

5'11" - FORWARD 155 LBS. - BIRTHDATE: DECEMBER 17, 1971 - TENNESSEE '95

				FIE	LD GC	ALS	FREE	THR	ows	RE	BOU	NDS						AV	ERAGE	ES
SEA	TEAM	G	MIN	FGM	FGA	PCT	FTM	FTA	PCT	OR	DR	TOT	AST	STL	BLK	TO	PTS	RPG	APG	PPG
2004	PHOENIX	27	371	30	67	.448	4	7	.571	10	19	29	13	7	0	18	69	1.1	0.5	2.6
	TOTALS		27	371	30	67	.448	4-7	.571	10	9	29	13	7	0	18	69	1.1	0.5	2.6
THRF	F-POINT FIF	ID (GOALS	: 2004	. 5-11	(.455)	TOTAL	S. 5-	11 (.45	5).										



KELLY MILLER - 2

5'10" - GUARD - 140 LBS. - BIRTHDATE: SEPTEMBER 6, 1978 - GEORGIA '01

WNBA REGULAR SEASON STATS

				FIE	LD G	PCT FG FGA PCT				FRE	TH:	ROWS		REBO	UND	S		MI	SCEL	LAN	IEOU	IS		SCO	RING
YEAR	TEAM	G	MIN	FG	FGA	PCT	FG	FGA	PCT	FT	FTA	PCT	OFF	DEF	TOT	RPG	AST	APG	PF	DQ	STL	TO	BLK	PTS	PPG
2001	CHARLOTTE	26	225	22	57	.386	7	19	.368	4	5	.800	11	17	28	1.1	14	0.5	14	0	9	9	0	55	2.1
2002	CHARLOTTE	32	554	79	177	.446	24	51	.471	29	38	.763	31	37	68	2.1	49	1.5	39	0	22	27	1	211	6.6
2003	CHARLOTTE	34	523	68	167	.407	22	52	.423	31	40	.775	20	33	53	1.6	47	1.4	44	0	18	35	2	189	5.6
2004	INDIANA	34	1096	126	326	.387	46	112	.411	50	57	.877	28	80	108	3.2	106	3.1	81	3	37	74	5	348	10.2
2005	INDIANA	34	1057	122	278	.439	37	114	.325	67	79	.848	26	60	86	2.5	81	2.4	81	1	40	53	2	348	10.2
2006	PHOENIX	27	814	109	259	.421	30	79	.380	48	62	.774	41	103	144	5.3	94	3.5	74	0	28	73	6	296	11.0
2007	PHOENIX	34	1040	115	240	.479	27	70	.386	64	82	.780	47	121	168	4.9	156	4.6	94	1	42	86	5	321	9.4
2008	PHOENIX	34	945	107	262	.408	20	52	.385	49	58	.845	50	98	148	4.4	135	4.0	66	0	22	84	4	283	8.3
	TOTALS 2	255	6255	748	1766	424	213	549	.388	342	421	.812	254	549	803	3.1	682	2.7	493	5	218	441	25	2051	8.0

WNBA POSTSEASON STATS

				FIE	LD G	DALS	3-	-PT F.G.'S FF FGA PCT F			TH:	ROWS	- 1	REBO	UND	S		MI	SCEL	LAN.	IEOU	S		SCOI	RING
YEAR	TEAM	G	MIN	FG	FGA	PCT	FG	FG/	PCT	FT	FTA	PCT	OFF	DEF	TOT	RPG	AST	APG	PF	DQ	STL	TO	BLK	PTS	PPG
2001	CHARLOTTE	2	8	0	2	.000	0	0	_	0	2	.000	0	0	0	0.0	0	0.0	0	0	0	0	0	0	0.0
2002	CHARLOTTE	2	13	2	4	.500	1	1	1.000	0	0	_	0	2	2	1.0	0	0.0	3	0	0	1	0	5	2.5
2003	CHARLOTTE	2	23	4	10	.400	0	2	.000	0	0	_	0	1	1	0.5	2	1.0	2	0	0	1	0	8	4.0
2005	CHARLOTTE	4	155	12	39	.308	9	17	.529	7	10	.700	0	7	7	1.8	10	2.5	13	0	5	5	0	40	10.0
2007	PHOENIX	9	297	35	77	.455	8	26	.308	27	33	.818	19	29	48	5.3	32	3.6	18	0	12	18	1	105	11.7
	TOTALS	19	496	53	132	.402	18	46	.391	34	45	.756	19	39	58	3.1	44	2.3	36	0	17	25	1	158	8.3

WNBA FINALS STATS

				FIE	LD G	OALS	3-	·PT F.	G.'S	FRE	E TH	ROWS	5	REBC	UNE	S		MI	SCE	LLAN	EOU	S		SCO	RING
YEAR	TEAM	G	MIN	FG	FGA	PCT	FG	FGA	PCT	FT	FTA	PCT	OFF	DEF	TOT	RPG	AST	APG	PF	DQ	STL	TO	BLK	PTS	PPG
2001	CHARLOTTE	1	3	0	2	.000	0	0	_	0	0	_	0	0	0	0.0	0	0.0	0	0	0	0	0	0	0.0
2007	PHOENIX	5	166	18	47	.383	3	16	.188	15	19	.789	12	20	32	6.4	20	4.0	8	0	8	9	1	54	10.8
	TOTALS	6	169	18	49	.367	3	16	.188	15	19	.789	12	20	32	5.3	20	3.3	8	0	8	9	1	54	9.0

ADRIANA MOISES-PINTO - 4

5'6" GUARD 140 LBS. - BIRTHDATE: DECEMBER 16, 1978 - BRAZIL

				FIE	LD GO	ALS	FREE	THRO	OWS	RE	BOU	NDS						AVI	ERAGE	ES
SEA	TEAM	G	MIN	FGM	FGA	PCT	FTM	FTA	PCT	OR	DR	TOT	AST	STL	BLK	TO	PTS	RPG	APG	PPG
2001	PHOENIX	7	123	14	36	.389	9	12	.750	4	12	16	17	6	0	16	41	2.3	2.4	5.9
2002	PHOENIX	32	619	63	164	.384	48	60	.800	15	45	60	79	30	3	72	193	1.9	2.5	6.0
	TOTALS	29	642	77-20	0.385	57-72	.792	19-57	76	96	36	3	88	234	1.9	25	6.0			
THRE	E-POINT FIE	ID (COALS	. 2001	4-12	(333).	2002	19-66	(288)	TOT	214	23-78	(295)							



HISTORY

ALL-TIME ROSTER

NICOLE OHLDE - 30

6'5" - FORWARD/CENTER - 187 LBS. - BIRTHDATE: MARCH 13, 1982 - KANSAS STATE '04

WNBA REGULAR SEASON STATS

								F	REBOUNI	DS		MIS	CELLAN	EOUS		CORING
YEAR	TEAM	G	GS	MPG	FG%	3 P %	FT%	OFF	DEF	RPG	APG	SPG	BPG	TO	PF	PPG
2004	MINNESOTA	34	34	29.9	.442	.000	.706	2.4	3.3	5.7	1.8	0.47	1.32	2.18	3.03	11.7
2005	MINNESOTA	34	34	30.5	.455	.000	.817	1.9	3.9	5.7	2.3	0.62	0.65	2.47	2.71	11.2
2006	MINNESOTA	34	34	25.6	.453	.000	.664	1.8	3.8	5.6	1.6	0.59	0.74	2.18	2.91	9.6
2007	MINNESOTA	34	34	27.1	.374	_	.845	2.0	4.1	6.1	1.6	0.50	0.59	2.41	3.74	11.5
2008	MINNESOTA	34	34	16.4	.453	_	.785	1.3	2.0	3.3	1.3	0.29	0.65	1.47	2.59	5.8
2009	PHOENIX	21	0	14.8	.535	_	.717	0.9	1.9	2.8	0.3	0.24	0.95	1.38	2.62	5.2
2010	PHOTUL.	32	9	16.4	.443	_	.689	0.7	1.9	2.6	8.0	0.34	0.53	1.28	2.09	4.8
	TOTALS	223	179	23.5	.437	.000	.755	1.6	3.0	4.7	1.5	0.45	0.77	1.95	2.83	8.8

WNBA POSTSEASON STATS

								F	REBOUNI	DS		MIS	CELLAN	EOUS		SCORING
YEAR	TEAM	G	GS	MPG	FG%	3 P %	FT%	OFF	DEF	RPG	APG	SPG	BPG	TO	PF	PPG
2004	MINNESOTA	2	2	37.0	.478	_	.600	2.0	3.0	5.0	4.5	0.50	0.00	3.00	2.50	14.0
2009	PHOENIX	11	0	13.6	.636	_	.200	0.8	1.9	2.7	0.4	0.36	0.27	0.91	1.91	2.6
	TOTALS	13	2	17 2	556	_	467	10	21	3.1	10	0.38	0.23	123	2 00	44

WNBA FINALS STATS

							F	REBOUN	DS		MIS	CELLAN	IEOUS		SCORING
YEAR TEAM	G	GS	MPG	FG%	3 P %	FT%	OFF	DEF	RPG	APG	SPG	BPG	TO	PF	PPG
2009 PHOENIX	5	0	11.4	.556	_	.500	0.0	1.4	1.4	0.0	0.00	0.20	0.40	1.60	2.2
TOTALS	5	0	11.4	.556	-	.500	0.0	1.4	1.4	0.0	0.00	0.20	0.40	1.60	2.2

YUKO OGA - 1

5'7" - GUARD - 135 LBS. - BIRTHDATE: OCTOBER 17, 1982 - JAPAN

WNBA REGULAR SEASON STATS

			FIE	LD G	OALS	3-	·PT F.	G.'S	FRE	TH	ROWS	5	REBO	UNE	os		MI	SCE	LLAN	EOU	IS		SCO	RING
YEAR TEAM	G	MIN	FG	FGA	PCT	FG	FGA	PCT	FT	FTA	PCT	OFF	DEF	TOT	RPG	AST	APG	PF	DQ	STL	TO	BLK	PTS	PPG
2008 PHOENIX	23	180	20	57	.351	0	10	.000	16	17	.941	5	12	17	0.7	14	0.6	13	1	7	22	0	56	2.4
TOTALS	23	180	20	57	.351	0	10	.000	16	17	.941	5	12	17	0.7	14	0.6	13	1	7	22	0	56	2.4

MICHAELA PAVLICKOVA- 45

6'3" - FORWARD - 175 LBS. - BIRTHDATE: NOVEMBER 27, 1977 - DENVER '01

				FIE	LD GC	ALS	FREE	THR	ows	RE	BOUN	NDS						AV	ERAGI	ES
SEA	TEAM	G	MIN	FGM	FGA	PCT	FTM	FTA	PCT	OR	DR	TOT	AST	STL	BLK	TO	PTS	RPG	APG	PPG
2003	PHOENIX	8	29	3	7	.429	0	0	.000	1	3	4	1	1	0	2	6	0.5	0.1	8.0
	TOTALS	8	29	3	7	.429	0	0	.000	1	3	4	1	1	0	2	6	0.5	0.1	0.8
THRE	F-POINT FIF	ID (COALS	2003	0-0 ((000)														



BRIDGET PETTIS - 32

5'9" - GUARD - 150 - JANUARY 1, 1979 - FLORIDA '93

WNBA REGULAR SEASON STATS

								REBOU	NDS PER	R GAME						
YEAR	TEAM	G	GS	MPG	FG%	3 P %	FT%	OFF	DEF	RPG	APG	SPG	BPG	TO	PF	PPG
1997	PHOENIX	28	28	30.1	.333	.306	.898	1.3	2.5	3.8	2.8	1.75	0.43	2.93	2.04	12.6
1998	PHOENIX	30	28	28.3	.377	.285	.865	1.1	2.3	3.4	2.1	0.97	0.30	2.07	2.50	11.3
1999	PHOENIX	32	8	16.9	.304	.224	.617	0.9	0.9	1.8	1.4	0.81	0.06	0.94	1.78	5.7
2000	PHOENIX	32	6	18.2	.357	.267	.803	0.6	1.3	1.9	1.4	0.97	0.13	1.22	1.94	5.9
2001	PHOENIX	32	1	15.5	.333	.317	.821	0.9	0.9	1.9	1.6	0.88	0.13	1.19	1.47	5.4
2002	INDIANA	32	0	11.7	.355	.209	.718	0.5	0.7	1.2	0.5	0.25	0.00	0.75	0.69	3.5
2003	INDIANA	31	0	4.8	.288	.222	.765	0.2	0.5	0.6	0.3	0.13	0.03	0.26	0.55	1.6
2006	PHOENIX	11	0	6.2	.263	.125	.500	0.4	0.4	8.0	0.9	0.27	0.00	0.18	1.00	1.3
	TOTALS	228	71	17.1	.340	.270	.809	8.0	1.2	2.0	1.4	0.78	0.14	1.25	1.53	6.2

PLENETTE PIERSON - 54

6'2" - GUARD 170 LBS. - BIRTHDATE: AUGUST 31, 1981 - TEXAS TECH '03

				FIE	LD GO	ALS	FREE	THR	ows	RE	Bour	NDS						AVI	eragi	S
SEA	TEAM	G	MIN	FGM	FGA	PCT	FTM	FTA	PCT	OR	DR	TOT	AST	STL	BLK	TO	PTS	RPG	APG	PPG
2003	PHOENIX	33	602	67	177	.379	64	101	.634	37	43	80	22	19	13	42	198	2.4	0.7	6.0
2004	PHOENIX	31	803	112	253	.443	66	109	.606	46	85	131	26	26	17	49	290	4.2	8.0	9.4
2005	PHOENIX	12	318	36	105	.343	20	29	.690	19	40	59	13	10	13	32	92	4.9	1.1	7.7
2005	DETROIT	23	444	55	126	.437	67	96	.698	27	35	62	21	14	6	42	178	2.7	0.9	7.7
	TOTALS	99	2167	270	661	.408	217	335	.648	129	203	332	82	69	49	165	758	3.4	8.0	7.7
THRE	REE-POINT FIELD GOALS: 2003, 0-2 (.000); 2004, 0-3 (.000); 2005, 1-2 (.500). TOTALS: 1-7 (.143)																			



CAPPIE PONDEXTER - 23

5'8" - GUARD - 161 LBS. - BIRTHDATE: JANUARY 7, 1983 - RUTGERS '06

WNBA REGULAR SEASON STATS

	FIELD GOALS	3-PT F.G.'S	FREE THROWS RE	BOUNDS	MISCELLANEOUS	SCORING
YEAR TEAM G MIN	FG FGA PCT	FG FGA PCT	FT FTA PCT OFF DI	EF TOT RPG	AST APG PF DQ STL TO BLK	PTS PPG
2006 PHOENIX 32 1067	219 495 .442	47 126 .373	139 163 .853 37 7	0 107 3.3	98 3.1 84 3 37 45 4	624 19.5
2007 PHOENIX 31 966	193 448 .431	36 108 .333	110 135 .815 15 9	7 112 3.6	123 4.0 59 0 29 69 8	532 17.2
2008 PHOENIX 32 1002	234 567 .413	41 131 .313	170 201 .846 26 9	3 119 3.7	135 4.2 82 1 38 93 5	679 21.2
2009 PHOENIX 34 1075	236 513 .460	43 120 .358	133 151 .881 32 11	12 144 4.2	171 5.0 99 0 31 86 12	648 19.1
TOTALS 129 4110	8822023 436	167 485 344	552650 849 110 37	72 482 3 7	527 41 324 4 135 293 29	248319.2

WNBA POSTSEASON STATS

		FIELD G	OALS	3-	PT F.	G.'S	FRE	TH	ROWS	i 1	REBO	UND	S		MI	SCEI	LAN.	IEOU	S	SCORING
YEAR TEAM G	MIN	FG FGA	PCT	FG	FGA	PCT	FT	FTA	PCT	OFF	DEF	TOT	RPG	AST	APG	PF	DQ	STL	BLK	PTS PPG
2007 PHOENIX 9	300	74 160	.463	12	38	.316	55	63	.873	11	32	43	4.8	52	5.8	14	0	11	1	215 23.9
2009 PHOENIX 11	340	76 164	.463	9	36	.250	39	44	.886	11	29	40	3.6	39	3.5	26	0	13	0	200 18.2
TOTALS 20	640	150 324	.463	21	74	.284	94	107	.879	22	61	83	4.2	91	4.6	40	0	24	1	415 20.8

WNBA FINALS STATS

				FIE	LD G	OALS	3-	PT F.	G.'S	FRE	E TH	ROWS	5	REBO	UNE	os		MI	SCE	LLAN	EOU	IS	SCORING
YEAR	TEAM	G	MIN	FG	FGA	PCT	FG	FGA	PCT	FT	FTA	PCT	OFF	DEF	TOT	RPG	AST	APG	PF	DQ	STL	BLK	PTS PPG
2007	PHOENIX	5	168	40	94	.426	5	22	.227	25	30	.833	6	10	16	3.2	28	5.6	9	0	6	0	110 22.0
2009	PHOENIX	5	167	42	87	.483	5	17	.294	15	17	.882	9	12	21	4.2	24	4.8	12	0	6	0	104 20.8
	TOTALS	10	335	82	181	.453	10	39	.256	40	47	.851	15	22	37	3.7	52	5.2	21	0	12	0	214 21.4

WNBA ALL-STAR STATS

				FIE	LD G	DALS	3-	PT F.	G.'S	FREE	THI	ROWS	- 1	REBO	UND	S		MI	SCE	LLAN	IEOL	JS	SCO	RING
YEAR	TEAM	G	MIN	FG	FGA	PCT	FG	FGA	PCT	FT	FTA	PCT	0FF	DEF	TOT	RPG	AST	APG	PF	DQ	STL	BLK	PTS	PPG
2006	PHOENIX	1	16	2	8	.250	0	2	.000	0	0	_	1	1	2	2.0	4	4.0	1	0	1	0	4	4.0
2007	PHOENIX	1	16	5	12	.417	2	6	.333	0	0	_	0	1	1	1.0	2	2.0	1	0	2	1	12	12.0
2009	PHOENIX	1	18	3	10	.300	3	6	.500	0	0	_	3	6	9	9.0	6	6.0	2	0	1	0	9	9.0
	TOTALS	3	50	10	30	.333	5	14	.357	0	0	-	4	8	12	4.0	12	4.0	4	0	4	1	25	8.3

LATOYA PRINGLE

6'3" - FORWARD/CENTER - 162 LBS. - BIRTHDATE: SEPTEMBER 11, 1986 - NORTH CAROLINA '08

WNBA REGULAR SEASON STATS

	FIELD GOALS	3-P1 F.G.'S	FREE THROWS REBOUNDS	MISCELLANEOUS	SCORING
YEAR TEAM G MI	N FG FGA PCT	FG FGA PC	FT FTA PCT OFF DEF TOT RPG	AST APG PF DQ STL TO BLK	PTS PPG
2008 PHOENIX 29 37	7 43 96 .448	0 0 -	42 51 .824 52 50 102 3.5	9 0.3 71 0 10 27 44	128 4.4
TOTALS 29 37	7 43 96 .448	0 0 -	42 51 .824 52 50 102 3.5	9 0.3 71 0 10 27 44	128 4.4

ALLIE QUIGLEY - 14

5'10" - GUARD - 147 LBS. - BIRTHDATE: JUNE 20, 1986 - DEPAUL '08

				FIE	LD G	OALS	3-	PT F.	G.'S	FRE	E TH	ROWS	;	REBO	UND	S		MI	SCE	LLAN	EOU	IS		SCOI	RING
YEAR	TEAM	G	MIN	FG	FGA	PCT	FG	FGA	PCT	FT	FTA	PCT	OFF	DEF	TOT	RPG	AST	APG	PF	DQ	STL	TO	BLK	PTS	PPG
2008	PHOENIX	14	100	13	39	.333	2	11	.182	1	2	.500	6	5	11	0.8	4	0.3	9	0	6	6	1	29	2.1
2009	PHOENIX	6	32	3	8	.375	2	4	.500	2	2	1.000	1	4	5	8.0	1	0.2	6	0	0	5	0	10	1.7
	TOTALS	20	132	16	47	.340	4	15	.267	3	4	.750	7	9	16	0.8	5	0.3	15	0	6	11	1	39	2.0

HISTORY



ALL-TIME ROSTER

FELICIA RAGLAND-34

5'7" GUARD 133 LBS. - BIRTHDATE: FEBRUARY 3, 1980 - OREGON STATE '02

WNBA REGULAR SEASON STATS

				FIE	LD GO	ALS	FREE	THR	ows	RE	BOU	NDS						AV	ERAGE	ES
SEA	TEAM	G	MIN	FGM	FGA	PCT	FTM	FTA	PCT	OR	DR	TOT	AST	STL	BLK	TO	PTS	RPG	APG	PPG
2002	SEATTLE	31	432	48	125	.384	23	28	.821	27	21	48	23	27	1	29	141	1.5	0.7	4.5
2003	PHOENIX	3	39	1	12	083	2	2	1.00	0	2	2	2	2	1	3	5	0.7	0.7	1.7
	TOTALS	34	471	49	137	.358	25	30	.833	27	23	50	25	29	2	32	146	1.5	0.7	4.3
THRE	E-POINT FIE	LD (GOALS	: 2002	, 22-5	5 (.400); 2003	3, 1-5	(.200)	. TOT	ALS, 2	23-60 (.383)							

KRISTEN RASMUSSEN - 52

6'2" - FORWARD - 172 - NOVEMBER 1, 1978 - MICHIGAN STATE '00

WNBA REGULAR SEASON STATS

								REBOU	NDS PER	R GAME						
YEAR	TEAM	G	GS	MPG	FG%	3 P %	FT%	OFF	DEF	RPG	APG	SPG	BPG	TO	PF	PPG
2000	UTAH-MIA	26	7	17.8	.350	.286	.844	1.7	2.0	3.8	1.1	0.96	0.54	1.15	1.88	4.8
2001	MIAMI	28	3	14.9	.360	.250	.750	1.2	2.0	3.1	0.6	0.39	0.50	1.11	1.71	2.7
2002	MIAMI	31	5	21.7	.552	.429	.848	1.3	2.5	3.8	1.3	0.58	0.52	1.19	2.03	5.5
2003	INDIANA	33	25	24.7	.470	.467	.795	1.3	2.2	3.5	1.9	0.73	0.45	1.45	1.97	6.8
2004	INDIANA	33	4	21.0	.415	.370	.789	1.2	2.2	3.4	1.4	0.64	0.42	1.06	1.55	4.6
2005	HOU-CHAR	27	19	20.4	.480	.389	.733	1.0	2.0	3.0	0.9	0.52	0.59	0.74	2.37	4.7
2006	PHOENIX	34	32	26.7	.512	.429	.600	2.1	4.0	6.1	2.1	0.82	0.79	0.97	2.88	4.3
	TOTALS	212	95	21.3	.455	.391	.791	1.4	2.4	3.9	1.4	0.67	0.55	1.10	2.07	4.8

BRANDY REED - 23

6'1" - FORWARD 160 LBS. - BIRTHDATE: FEBRUARY 17, 1977 - SOUTHERN MISSISSIPPI '96

WNBA REGULAR SEASON STATS

				FIE	LD GO	ALS	FREE	THR	ows	RE	BOUN	IDS						AV	ERAGI	ES
SEA	TEAM	G	MIN	FGM	FGA	PCT	FTM	FTA	PCT	OR	DR	TOT	AST	STL	BLK	TO	PTS	RPG	APG	PPG
1998	PHOENIX	24	254	50	95	.526	22	31	.710	36	42	78	20	18	7	33	124	3.3	8.0	5.2
1999	MINNESOTA	25	757	168	366	.459	53	70	.757	55	96	151	64	29	17	63	402	6.0	2.6	16.1
2000	PHOENIX	32	1,090	231	456	.507	128	142	.901	59	128	187	86	66	21	90	608	5.8	2.7	19.0
2001	PHOENIX	1	13	1	8	.125	1	1	1.00	0	3	3	0	0	0	0	3	3.0	0.0	3.0
2002	PHOENIX	5	85	15	41	.366	8	11	.727	1	3	4	4	2	3	8	38	0.8	8.0	7.6
	TOTALS	87	2199	465	966	.481	212	255	.831	151	272	423	174	115	48	194	1175	4.9	2.0	13.5

THREE-POINT FIELD GOALS: 1998, 2-8 (.250); 1999, 13-38 (.342); 2000, 18-43 (.419); 2001, 0-0 (.000); 2002, 0-5 (.000); TOTALS, 33-94 (.351)

WNBA POSTSEASON STATS

				FIE	LD GO	ALS	FREE	THR	ows	RE	BOU	NDS						AV	ERAGI	ES
SEA	TEAM	G	MIN	FGM	FGA	PCT	FTM	FTA	PCT	OR	DR	TOT	AST	STL	BLK	TO	PTS	RPG	APG	PPG
1998	PHOENIX	6	62	9	25	.360	2	2	1.00	7	10	17	5	2	1	6	20	2.8	1.0	3.3
2000	PHOENIX	2	73	12	22	.545	3	4	.750	2	5	7	8	0	1	5	28	3.5	4.0	14.0
	TOTALS	8	135	21	47	.447	5	6	.833	9	15	24	13	2	2	11	48	3.0	1.6	6.0

THREE-POINT FIELD GOALS: 1998, 0-1 (.000); 2000, 1-4 (.250); TOTALS, 1-5 (.200)

WNBA ALL-STAR STATS

				FIE	LD GC	IALS	FREE	: IHK	ows	KŁ	ROUI	NDS						AVI	ERAGE	25
SEA	TEAM	G	MIN	FGM	FGA	PCT	FTM	FTA	PCT	OR	DR	TOT	AST	STL	BLK	TO	PTS	RPG	APG	PPG
2000	WEST	1	14	1	11	.091	1	2	.500	0	4	4	0	2	0	3	3	4.0	0.0	3.0
	TOTALS	1	14	1	11	.091	1	2	.500	0	4	4	0	2	0	3	3	4.0	0.0	3.0

THREE-POINT FIELD GOALS: 2000, 0-2 (.000)



TRACY REID - 00

5'11" - FORWARD 150 LBS. - BIRTHDATE: NOVEMBER 1, 1976 - NORTH CAROLINA '98

WNBA REGULAR SEASON STATS

				FIE	LD GO	ALS	FREE	THR	ows	RE	BOUN	NDS						AVI	ERAG	ES
SEA	TEAM	G	MIN	FGM	FGA	PCT	FTM	FTA	PCT	OR	DR	TOT	AST	STL	BLK	TO	PTS	RPG	APG	PPG
1998	CHARLOTTI	30	966	151	310	.487	111	181	.613	60	97	157	46	40	12	71	413	5.2	1.5	13.8
1999	CHARLOTTI	10	154	21	49	.429	6	14	.429	7	16	23	9	1	2	17	48	2.3	0.9	4.8
2000	CHARLOTTI	29	620	86	180	.478	39	72	.542	45	55	100	29	14	9	51	211	6.8	1.0	7.3
2001	MIAMI	21	278	32	63	.508	16	26	.615	10	27	37	13	15	5	25	80	1.8	0.6	3.8
2002	PHOENIX	24	421	48	117	.410	17	28	.607	33	44	77	14	22	2	36	113	3.2	0.6	4.7
	TOTALS	114	2439	338	719	.470	189	321	.589	155	239	394	111	92	30	200	865	3.5	1.0	7.6
THREE	E-POINT FII	ELD (GOALS:	1998,	0-2 (.000);	1999, (1-1 (.0	00); 20	000, 0)-2 (.0	000); 2	001, 0-	00.)	00); 20	002, 0	-1 (.00	0)		
TOTAL	S, 0-6 (.000	0).																		

WNBA POSTSEASON STATS

				FIE	LD GO	ALS	FREE	THR	ows	RE	BOU	NDS						AV	ERAGI	ES
SEA	TEAM	G	MIN	FGM	FGA	PCT	FTM	FTA	PCT	OR	DR	TOT	AST	STL	BLK	TO	PTS	RPG	APG	PPG
1998	CHARLOTTE	2	74	14	25	.560	4	11	.364	5	5	10	0	2	1	5	32	5.0	0.0	16.0
1999	CHARLOTTE	3	7	1	2	.500	0	0	.000	1	0	1	0	1	0	1	2	0.3	0.0	0.2
	TOTALS	5	81	15	27	.556	4	11	.364	6	5	11	0	3	1	6	34	2.2	0.0	6.8
THRE	E-POINT FIE	LD (GOALS:	: 1998,	0-0 (.000);	1999, 0	0.) 0-0	00); T0	OTALS	5, 0-0	(.000)								

ANDREA RILEY - 10

5'5" - GUARD - 136 LBS. - BIRTHDATE: JULY 22, 1988 - OKLAHOMA STATE '10

WNBA REGULAR SEASON RECORD

				FIE	LD G(DALS	3-	S-PT F.G.'S FI G FGA PCT			: TH	ROWS	i I	REBO	UND)S		MIS	CELL/	ANEO	US		SCO	RING
YEAR TE	EAM	G	MIN	FG	FGA	PCT	FG	FGA	PCT	FT	FTA	PCT	OFF	DEF	TOT	RPG	AST	APG	PF	DQ	STL	BLK	PTS	PPG
2010 L./	A.	29	224	27	89	.303	15	51	.294	31	37	.838	5	17	22	8.0	29	1.0	23	0	14	1	100	3.4
2011 TU	JLSA	33	626	64	204	.314	24	112	.214	47	55	.855	5	33	38	1.2	58	1.8	77	0	32	3	199	6.0
2012 PH	HOL.A.	11	99	5	33	.152	1	17	.059	14	17	.824	0	9	9	8.0	15	1.4	8	0	3	1	25	2.3
TO	OTALS	73	949	96	326	.294	40	180	.222	92	109	.844	10	59	69	0.9	102	1.4	108	0	49	5	324	4.4

WNBA PLAYOFF RECORD

			FII	ELD G	OALS	3-	PT F.	.G.'S	FRE	E TH	ROWS	5	REBC	UNE)S		MIS	CELL	ANEO	US		SCO	RING
YEAR TEAM	G	MIN	FG	FGA	PCT	FG	FGA	PCT	FT	FTA	PCT	OFF	DEF	TOT	RPG	AST	APG	PF	DQ	STL	BLK	PTS	PPG
2010 L.A.	1	2	0	1	.000	0	1	.000	0	0	_	0	1	1	1.0	0	0.0	0	0	0	0	0	0.0
TOTA	LS 1	2	0	1	.000	0	1	.000	0	0	_	0	1	1	1.0	0	0.0	0	0	0	0	0	0.0



ASHLEY ROBINSON- 43

6'4" - CENTER 180 LBS. - BIRTHDATE: AUGUST 12, 1980 - TENNESSEE '04

WNBA REGULAR SEASON STATS

 SEA
 TEAM
 G
 MIN
 FREILD GLS
 FREE THOM FAS | FAS |

THREE-POINT FIELD GOALS: 2004, 0-1 (.000); 2005, 0-1 (.000). TOTAL: 0-2 (.000)

NAKIA SANFORD - 43

6'4" - FORWARD/CENTER - 190 LBS. - BIRTHDATE: MAY 10, 1976 - KANSAS '03

WNBA REGULAR SEASON RECORD

				FIE	LD G	DALS	3-	·PT F.	G.'S	FRE	: TH	ROWS	i I	REBO	UND	S		MIS	CELL	ANEC	US		SCO	RING
YEAR	TEAM	G	MIN	FG	FGA	PCT	FG	FGA	PCT	FT	FTA	PCT	OFF	DEF	TOT	RPG	AST	APG	PF	DQ	STL	BLK	PTS	PPG
2003	WASH.	17	134	20	40	.500	0	0	_	9	20	.450	10	16	26	1.5	1	0.1	35	0	3	2	49	2.9
2004	WASH.	31	653	63	126	.500	0	0	_	43	75	.573	53	101	154	5.0	18	0.6	99	0	18	16	169	5.5
2005	WASH.	27	293	29	60	.483	0	0	_	30	62	.484	15	30	45	1.7	6	0.2	50	0	10	11	88	3.3
2006	WASH.	34	888	112	216	.519	0	0	_	77	125	.616	69	134	203	6.0	36	1.1	118	2	28	21	301	8.9
2007	WASH.	34	994	123	232	.530	0	0	_	129	194	.665	100	142	242	7.1	23	0.7	141	5	27	28	375	11.0
2008	WASH.	34	795	90	199	.452	0	0	_	49	123	.398	77	116	193	5.7	40	1.2	138	3	21	11	229	6.7
2009	WASH.	34	663	77	164	.470	0	0	_	59	102	.578	55	92	147	4.3	22	0.6	109	1	26	14	213	6.3
2010	WASH.	34	608	76	159	.478	0	0	_	53	76	.697	51	92	143	4.2	25	0.7	100	1	25	8	205	6.0
2011	PHOENIX	33	476	46	95	.484	0	0	_	45	60	.750	50	87	137	4.2	12	0.4	73	1	7	7	137	4.2
2012	PHOENIX	30	501	48	113	.425	4	16	.250	24	40	.600	44	55	99	3.3	18	0.6	88	0	15	9	124	4.1
	TOTALS	308	6006	684	1404	.487	4	16	.250	518	877	.591	524	865	1389	4.5	201	0.7	951	13	180	127	1890	6.1

WNBA PLAYOFF RECORD

				HE	LD G	UALS	3-	-PI I.G.'S FI		FRE	: IH	ROWS		KFRC	UNL	15		MIS	CELL	ANEO	US		SCO	RING
YEAR	TEAM	G	MIN	FG	FGA	PCT	FG	FGA	PCT	FT	FTA	PCT	OFF	DEF	TOT	RPG	AST	APG	PF	DQ	STL	BLK	PTS	PPG
2004	WASH.	3	62	4	12	.333	0	0	_	5	6	.833	8	11	19	6.3	0	0.0	12	0	2	1	13	4.3
2006	WASH.	2	60	5	15	.333	0	1	.000	3	11	.273	7	9	16	8.0	1	0.5	5	0	3	0	13	6.5
2009	WASH.	2	35	5	7	.714	0	0	_	0	2	.000	3	2	5	2.5	3	1.5	10	1	0	1	10	5.0
2010	WASH.	2	28	5	7	.714	0	0	_	1	2	.500	3	3	6	3.0	1	0.5	8	0	1	1	11	5.5
2011	PHOENIX	4	80	7	11	.636	0	0	_	5	10	.500	7	11	18	4.5	1	0.3	13	0	1	3	19	4.8
	TOTALS	13	264	26	52	.500	0	1	.000	14	31	.452	28	36	64	4.9	6	0.5	48	1	7	6	66	5.1



RANKICA SARENAC - 11

6'5" - CENTER - 222 LBS. - BIRTHDATE: JUNE 27, 1974 - BOSNIA

WNBA REGULAR SEASON STATS

				FIE	LD GC	ALS	FREE	THR	OWS	RE	BOU	NDS						AVI	ERAGI	ES
SEA	TEAM	G	MIN	FGM	FGA	PCT	FTM	FTA	PCT	OR	DR	TOT	AST	STL	BLK	TO	PTS	RPG	APG	PPG
2000	PHOENIX	20	142	23	44	.523	17	27	.630	11	19	30	8	0	1	17	64	1.5	0.4	3.2
	TOTALS	20	142	23	44	.523	17	27	.630	11	19	30	8	0	1	17	64	1.5	0.4	3.2
THRE	F-POINT FIF	ID (COALS	2000	1-1 (1.00)														

JAYNETTA SAUNDERS - 21

5'11" - GUARD - 145 LBS. - BIRTHDATE: AUGUST 21, 1979 - TEXAS A&M '01

WNBA REGULAR SEASON STATS

				FIE	LD GO	ALS	FREE	THR	ows	RE	BOUN	NDS						AV	ERAGI	ES
SEA	TEAM	G	MIN	FGM	FGA	PCT	FTM	FTA	PCT	OR	DR	TOT	AST	STL	BLK	TO	PTS	RPG	APG	PPG
2001	PHOENIX	28	253	25	77	.325	17	25	.680	13	27	40	7	10	8	14	68	1.4	0.3	2.4
2002	PHOENIX	27	302	39	103	.379	21	32	.379	10	28	38	23	9	4	20	99	1.4	0.9	3.7
	2002 PHOENIX 27 302 39 103 .379 21 32 .379 10 28 38 TOTALS 55 555 64 180 .356 38 57 .667 23 55 78													19	12	34	167	1.4	0.5	3.0
THRE	HREE-POINT FIELD GOALS: 2001, 1-3 (.333); 2002, 0-4 (.000). TOTALS, 1-7 (.143)																			

KELLY SCHUMACHER - 11

6'5" - CENTER - 183 LBS. - BIRTHDATE: OCTOBER 14, 1977 - CONNECTICUT '01

WNBA REGULAR SEASON STATS

				FIE	LD GO	ALS	FREE	THR	OWS	RE	BOUN	NDS						AV	ERAGI	ES
SEA	TEAM	G	MIN	FGM	FGA	PCT	FTM	FTA	PCT	OR	DR	TOT	AST	STL	BLK	TO	PTS	RPG	APG	PPG
2001	INDIANA	28	380	46	93	.495	17	20	.850	23	47	70	10	5	29	21	112	2.5	0.4	4.0
2002	INDIANA	31	352	45	89	.506	18	26	.692	18	41	59	13	7	23	21	108	1.9	0.4	3.5
2003	INDIANA	34	480	81	169	.479	23	27	.852	40	59	99	20	7	24	32	189	2.9	0.6	5.6
2004	INDIANA	32	601	92	196	.469	35	45	.778	36	68	104	25	10	31	52	224	3.3	8.0	7.0
2005	INDIANA	34	516	58	138	.420	17	21	.810	26	42	68	14	10	24	33	135	2.0	0.4	4.0
2006	NEW YORK	21	539	58	141	.411	45	63	.714	38	78	116	23	3	25	35	163	5.5	1.1	7.8
2007	PHOENIX	34	543	57	125	.456	34	46	.739	29	118	147	12	17	25	34	151	4.3	0.4	4.4
	TOTALS	214	3,410	437	951	.460	189	248	.762	210	453	663	117	59	181	228	1.082	3.1	0.5	5.0

WNBA POSTSEASON STATS

				FIE	LD GO	ALS	FREI	THR	ows	RE	BOU	NDS						AV	ERAG	ES	
SEA	TEAM	G	MIN	FGM	FGA	PCT	FTM	FTA	PCT	OR	DR	TOT	AST	STL	BLK	TO	PTS	RPG	APG	PPG	
2002	INDIANA	3	52	13	20	.650	4	8	.500	6	3	9	3	0	2	2	32	3.0	1.0	10.7	
2005	INDIANA	4	42	9	19	.474	2	2	1.000	7	1	8	2	2	4	0	20	2.0	0.5	5.0	
2007	PHOENIX	9	118	5	31	.161	1	2	.500	15	14	29	3	4	8	5	11	3.2	.3	1.2	
	TOTALS	16	212	27	70	.386	7	12	.583	28	18	46	8	6	14	7	63	2.9	.5	3.0	
THRE	E-POINT FIE	LD (GOALS:	2001,	(3-5)	.666;	2002, ((0-1)	.000; 20	003, (4-9)	.444; 2	004, (5-13)	.385;	2005,	(2-11)	.182; 2	006,	(2-8)	250;

2007, (3-7) .429; TOTAL, (19-54) .352



OLYMPIA SCOTT

6'2" - FORWARD/CENTER - 175 LBS. - BIRTHDATE: AUGUST 5, 1976 - STANFORD '98

WNBA REGULAR SEASON S	IAIS
-----------------------	------

				FIE	LD G	OALS	3-	PT F.	G.'S	FRE	TH:	ROWS	i 1	REBO	UND	S		MI	SCEL	LAN	IEOU	IS		SCOF	RING
YEAR	TEAM	G	MIN	FG	FGA	PCT	FG	FGA	PCT	FT	FTA	PCT	OFF	DEF	TOT	RPG	AST	APG	PF	DQ	STL	TO	BLK	PTS	PPG
1998	UTAH	29	466	58	135	.430	1	5	.200	37	65	.569	37	48	85	2.9	22	8.0	78	2	24	49	10	154	5.3
1999	UTAH-DET.	12	88	9	28	.321	0	0	_	7	12	.583	8	12	20	1.7	5	0.4	21	0	1	8	3	25	2.1
2000	DETROIT	28	369	37	89	.416	0	2	.000	26	40	.650	28	52	80	2.9	28	1.0	83	2	12	45	10	100	3.6
2001	INDIANA	32	775	99	217	.456	0	2	.000	82	111	.739	52	109	161	5.0	40	1.3	108	1	22	72	12	280	8.8
2002	INDIANA	31	975	113	232	.487	0	4	.000	66	82	.805	80	131	211	6.8	52	1.7	127	2	38	69	13	292	9.4
2004	CHARLOTTE	34	398	27	67	.403	0	1	.000	19	32	.594	28	37	65	1.9	10	0.3	78	0	9	36	13	73	2.1
2005	SACRAMENTO	18	170	14	39	.359	0	0	_	10	20	.500	17	16	33	1.8	5	0.3	27	0	4	22	2	38	2.1
2006	INDIANA	21	155	23	53	.434	0	1	.000	4	8	.500	8	25	33	1.6	7	0.3	29	0	7	15	2	50	2.4
2007	PHOENIX	8	32	1	7	.143	0	0	_	6	8	.750	2	2	4	0.5	2	0.3	6	0	3	3	1	8	1.0
2008	PHOENIX	6	69	8	22	.364	0	0	_	0	0	_	2	17	19	3.2	3	0.5	23	1	1	6	6	16	2.7
	TOTALS 2	219	3496	389	889	.438	- 1	15	.067	257	378	.680	262	449	711	3.2	174	0.8	580	8	121	325	72	1036	4.7

WNBA POSTSEASON STATS

				FIE	LD G	OALS	3-	PT F	.G.'S	FRE	: TH	IROWS	;	REBC	DUND	S		MI	SCEI	.LAN	EOU	IS		SCO	RING
YEAR	TEAM	G	MIN	FG	FGA	PCT	FG	FGA	PCT	FT	FT/	A PCT	OFF	DEF	TOT	RPG	AST	APG	PF	DQ	STL	TO I	BLK	PTS	PPG
2002	INDIANA	3	99	8	16	.500	0	0	_	5	5	1.000	7	17	24	8.0	5	1.7	11	0	1	14	1	21	7.0
2005	SACRAMENTO	7	38	4	8	.500	0	0	_	1	2	.500	2	5	7	1.0	5	0.7	8	0	0	3	1	9	1.3
2006	INDIANA	2	26	5	9	.556	0	1	.000	0	0	_	3	2	5	2.5	0	0.0	5	0	1	3	0	10	5.0
2007	PHOENIX	1	2	0	1	.000	0	0	_	0	0	_	0	0	0	0.0	0	0.0	0	0	0	0	0	0	0.0
	TOTALS	13	166	17	34	.500	0	1	.000	6	7	.857	12	24	36	2.8	10	0.8	24	0	2	20	2	40	3.1

WNBA FINALS STATS

		HE	LD G	UALS	3-	PI I.	G.'S	FRE	E IH	ROWS	•	KFRC	UNL)5		MI	SCE	LLAN	FOU	15		SCO	RING
YEAR TEAM G	MIN	FG	FGA	PCT	FG	FGA	PCT	FT	FTA	PCT	OFF	DEF	TOT	RPG	AST	APG	PF	DQ	STL	TO	BLK	PTS	PPG
2005 SACRAMENTO 3	7	2	4	.500	0	0	_	0	0	_	1	1	2	0.7	0	0.0	0	0	0	0	0	4	1.3
2007 PHOENIX 1	2	0	1	.000	0	0	_	0	0	_	0	0	0	0.0	0	0.0	0	0	0	0	0	0	0.0
TOTALS 4	9	2	5	.400	0	0	-	0	0	-	1	1	2	0.5	0	0.0	0	0	0	0	0	4	1.0

DYMOND SIMON - 1

5'5" - GUARD - 137 LBS. - BIRTHDATE: SEPTEMBER 29, 1989 - ARIZONA STATE '11

WNBA REGULAR SEASON RECORD

				FIE	LD G	OALS	3-	PT F.	G.'S	FRE	E THROW	S	REBO	DUND)S		MIS	CELL	ANEC	OUS		SCO	RING
YEAR	TEAM	G	MIN	FG	FGA	PCT	FG	FGA	PCT	FT	FTA PCT	OF	DEF	TOT	RPG	AST	APG	PF	DQ	STL	BLK	PTS	PPG
2012	PHOENIX	8	97	13	45	.289	2	16	.125	2	2 1.000	1	11	12	1.5	15	1.9	10	0	4	0	30	3.8
	TOTALS	8	97	13	45	.289	2	16	.125	2	2 1.000	1	11	12	1.5	15	1.9	10	0	4	0	30	3.8

CHARMIN SMITH - 2

5'10" - GUARD - 145 LBS. - BIRTHDATE: MAY 2, 1975 - STANFORD '97

			FIE	LD GC	DALS	FRE	E THR	ows	RE	BOU	NDS						AVI	ERAGI	ES
SEA TEAM	G	MIN	FGM	FGA	PCT	FTM	FTA	PCT	OR	DR	TOT	AST	STL	BLK	TO	PTS	RPG	APG	PPG
1999 MINNESOTA	13	56	1	9	.111	8	10	.800	2	7	9	2	1	0	5	10	0.7	0.2	8.0
2000 SEATTLE	32	516	16	56	.286	10	18	.556	14	33	47	53	16	3	32	52	1.5	1.7	1.6
2001 SEATTLE	32	589	17	63	.270	13	21	.619	18	37	55	39	17	1	26	58	1.7	1.2	1.8
2003 PHOENIX	4	17	0	2	.000	0	0	.000	1	3	4	1	0	0	0	0	1.0	0.3	0.0
TOTALS	81	1,178	34	130	.262	31	49	.633	35	80	115	95	34	4	63	120	1.4	1.2	1.5
THREE-POINT FIE	ID (COALS:	1999	0-4 ((000)	2000	10-32	(313)	2001	11-3	8 (280	a) · 200	3 0-2	(000)	TO.	TALS	21-76 (276)	



TANGELA SMITH - 50

6'3" - FORWARD/CENTER - 158 LBS. - BIRTHDATE: APRIL 1, 1977 - IOWA '98

	WNBA REGULAR SEASON SIAIS REBOUNDS MISCELLANEOUS SCORING (EAR TEAM G GS MPG FG% 3P% FT% OFF DEF RPG APG SPG BPG TO PF PPG															
								-		-				IEOUS		
		G	GS	MPG	FG%	3 P %	FT%	OFF	DEF	RPG	APG	SPG	BPG	TO	PF	PPG
	SACRAMENTO		10	25.3	.405	.357	.741	1.6	3.0	4.6	1.1	0.61	1.64	1.64	2.79	9.7
	SACRAMENTO		3	20.4	.443	.500	.653	1.5	2.4	3.8	0.5	0.84	1.23	1.23	2.32	8.3
	SACRAMENTO		32	28.9	.474	_	.783	1.9	3.7	5.6	1.3	0.94	2.00	1.88	3.34	12.1
			32	28.5	.420	.000	.729	1.5	4.1	5.6	1.3	1.06	1.72	2.06	3.31	11.2
	SACRAMENTO		32	33.2	.423	.357	.851	1.8	4.1	5.9	1.3	0.84	1.44	1.84	3.94	14.7
	SACRAMENTO		34	29.0	.440	.265	.707	1.8	3.7	5.5	1.5	1.26	0.94	1.65	3.03	12.6
	SACRAMENTO		33	26.7	.411	.172	.804	1.4	2.7	4.1	1.5	1.12	0.74	1.56	2.53	11.2
	CHARLOTTE		31	34.3	.417	.000	.798	1.5	3.8	5.2	1.3	1.65	1.03	2.71	3.39	13.6
	CHARLOTTE	34	34	28.6	.421	.365	.744	1.4	3.9	5.3	1.5	1.21	0.85	2.06	2.94	13.1
	PHOENIX	34	34	31.5	.414	.328	.788	1.6	4.9	6.5	1.3	1.18	1.65	1.65	2.97	12.6
	PHOENIX	25	25	28.9	.417	.348	.867	2.0	5.0	7.0	1.1	1.12	1.16	1.64	3.92	11.1
	PHOENIX	34	34	27.1	.451	.452	.870	1.0	4.4	5.4	8.0	1.00	1.68	1.09	3.15	9.9
2010	PHOENIX	34	34	29.2	.395	.347	.750	1.0	4.2	5.2	0.9	0.68	0.85	1.09	3.41	9.2
	TOTALS	415	368	28.6	.426	.345	.772	1.5	3.8	5.3	1.2	1.04	1.30	1.69	3.14	11.5
						WNI	BA POS	TSEAS	ON ST	ATS						
																CORING
YEAR	TEAM	G	GS	MPG	FG%	3P%	FT%	OFF .	DEF	RPG	APG	SPG	BPG	TO	PF	PPG
1999	SACRAMENTO	1	1	38.0	.375	_	.333	1.0	1.0	2.0	0.0	3.00	1.00	1.00	4.00	14.0
	SACRAMENTO		2	29.5	.409	_	.750	0.0	4.0	4.0	0.5	1.00	0.50	1.00	2.50	10.5
	SACRAMENTO		5	32.8	.383	_	.818	1.6	3.2	4.8	1.6	1.00	1.00	0.80	3.20	11.0
	SACRAMENTO		6	29.3	.397	.333	.700	1.5	6.2	7.7	1.8	0.83	0.50	1.83	2.83	12.8
2004	SACRAMENTO	6	6	30.8	.442	.222	.773	1.8	3.3	5.2	1.3	1.50	2.00	1.83	2.83	15.8
2007	PHOENIX	9	9	31.8	.407	.484	.800	1.8	6.0	7.8	1.7	1.00	1.78	1.44	3.56	11.7
2009	PHOENIX	11	11	26.4	.526	.526	.750	1.3	4.5	5.8	0.8	1.36	0.82	0.64	3.45	9.9
2010	PHOENIX	4	4	32.2	.483	.353	.750	1.5	5.0	6.5	2.3	0.50	1.25	1.25	4.00	9.3
	TOTALS	44	44	30.2	.433	.436	.737	1.5	4.7	6.2	1.4	1.14	1.18	1.23	3.30	11.7
							VNBA I	CINIALC	CTATO							
						v	VINDA					MIC	CELL AN	FOLIC		CODING
VEAD	TEAM	G	GS	MPG	FG%	3P%	FT%	OFF	REBOUNI Def	75 RPG	APG	SPG	CELLAN BPG	TO	PF 3	CORING PPG
	PHOFNIX	5	5	31.6		.409	.692	1.4	5.4				2.00			12.4
	PHOENIX		-		.440					6.8	1.4	1.20		1.40	4.00	
2009	TOTALS	5 10	5 10	29.5 30.6	.488 .462	.524 .465	1.000 . 733	1.4 1.4	5.4 5.4	6.8 6.8	0.8 1.1	1.60 1.40	1.20 1.60	0.80 1.10	3.20 3.60	10.6 11.5
	IUIALS	10	10	30.0	.462	.465	./33	1.4	5.4	6.8	1.1	1.40	1.00	1.10	3.00	11.5
						W	nba a	LL-STA	r stat	S						
								F	REBOUNI	os		MIS	CELLAN	IEOUS	9	CORING
YEAR	TEAM	G	GS	MPG	FG%	3 P %	FT%	OFF	DEF	RPG	APG	SPG	BPG	TO	PF	PPG
2006	CHARLOTTE	1	0	13.3	.000	.000	1.000	1.0	3.0	4.0	1.0	0.00	0.00	0.00	2.00	2.0
	TOTALS	1	0	13.3	.000	.000	1.000	1.0	3.0	4.0	1.0	0.00	0.00	0.00	2.00	2.0



BELINDA SNELL

5'11" - FORWARD - 170 LBS. - BIRTHDATE: JANUARY 10, 1981 - VICTORIA, AUSTRALIA

WNBA REGULAR SEASON STATS

			FIE	LD G	OALS	3-	PT F.	G.'S	FRE	: TH	ROWS	5	REBC	DUND	S		MI	SCEI	.LAN	IEOL	IS		SCOF	RING
YEAR	TEAM G	MIN	FG	FGA	PCT	FG	FGA	PCT	FT	FTA	PCT	OFF	DEF	TOT	RPG	AST	APG	PF	DQ	STL	TO I	BLK	PTS	PPG
2005	PHOENIX 20	227	19	55	.345	11	37	.297	16	18	.889	19	17	36	1.8	18	0.9	31	0	7	11	1	65	3.3
2006	PHOENIX 30	250	35	90	.389	20	63	.317	10	10	1.000	11	28	39	1.3	19	0.6	28	0	15	17	3	100	3.3
2007	PHOENIX 30	343	37	106	.349	26	79	.329	7	11	.636	12	34	46	1.5	44	1.5	31	0	20	18	4	107	3.6
	TOTALS 80	820	91	251	.363	57	179	.318	33	39	.846	42	79	121	1.5	81	1.0	90	0	42	46	8	272	3.4

WNBA POSTSEASON STATS

				FIE	LD G	OALS	3-	·PT F.	G.'S	FRE	E TH	ROWS	5	REBO	UND	S		MI	SCE	LLAN	EOU	S		SCO	RING
YEAR	TEAM	G	MIN	FG	FGA	PCT	FG	FGA	PCT	FT	FTA	PCT	OFF	DEF	TOT	RPG	AST	APG	PF	DQ	STL	TO	BLK	PTS	PPG
2007	PHOENIX	8	52	4	23	.174	4	18	.222	1	2	.500	6	3	9	1.1	7	0.9	9	0	1	2	0	13	1.6
	TOTALS	8	52	4	23	.174	4	18	.222	1	2	.500	6	3	9	1.1	7	0.9	9	0	1	2	0	13	1.6

WNBA FINALS STATS

				FIE	LD G	OALS	3.	·PT F.	G.'S	FRE	E TH	ROWS	;	REBO	UNE)S		MI	SCE	LLAN	EOU	IS		SCO	RING
YEAR	TEAM	G	MIN	FG	FGA	PCT	FG	FGA	PCT	FT	FTA	PCT	OFF	DEF	TOT	RPG	AST	APG	PF	DQ	STL	TO	BLK	PTS	PPG
2007	PHOENIX	4	30	3	12	.250	3	11	.273	0	0	_	5	0	5	1.3	5	1.3	6	0	1	1	0	9	2.3
	TOTALS	4	30	3	12	.250	3	11	.273	0	0	-	5	0	5	1.3	5	1.3	6	0	1	1	0	9	2.3

SIDNEY SPENCER - 1

6'3" - GUARD - 183 LBS. - BIRTHDATE: MARCH 7, 1985 - TENNESSEE '07

WNBA REGULAR SEASON RECORD

				FIE	LD G	DALS	3-	PT F.	G.'S	FREI	TH	ROWS	5	REBO	UND	S		MIS	CELL/	ANEO	US		SCO	RING
YEAR	TEAM	G	MIN	FG	FGA	PCT	FG	FGA	PCT	FT	FTA	PCT	OFF	DEF	TOT	RPG	AST	APG	PF	DQ	STL	BLK	PTS	PPG
2007	L.A.	34	828	118	300	.393	54	123	.439	37	42	.881	48	90	138	4.1	42	1.2	86	0	27	11	327	9.6
2008	L.A.	33	451	63	155	.406	31	81	.383	17	18	.944	28	34	62	1.9	18	0.5	48	0	14	4	174	5.3
2009	N.Y.	33	340	34	88	.386	22	57	.386	9	9	1.000	7	31	38	1.2	15	0.5	24	0	6	1	99	3.0
2010	N.Y.	20	168	22	43	.512	8	15	.533	0	0	_	2	14	16	8.0	6	0.3	12	0	6	0	52	2.6
2011	N.YPHO.	24	178	22	50	.440	7	16	.438	4	4	1.000	4	14	18	8.0	11	0.5	14	0	0	0	55	2.3
	TOTALS	1/1/1	1066	250	676	407	122	202	/110	67	77	010	90	107	272	10	02	0.6	10/	•	E7	16	707	40

WNBA PLAYOFF RECORD

				FIE	LD G	OALS	3-	PT F.	G.'S	FRE	E TH	IROWS	;	REBO	UNE	os		MIS	CELL	ANEO	US		SCO	RING
YEAR	TEAM	G	MIN	FG	FGA	PCT	FG	FGA	PCT	FT	FT/	A PCT	OFF	DEF	TOT	RPG	AST	APG	PF	DQ	STL	BLK	PTS	PPG
2008	L.A.	5	48	3	12	.250	0	3	.000	1	1	1.000	4	5	9	1.8	1	0.2	5	0	0	1	7	1.4
2010	N.Y.	3	7	0	2	.000	0	1	.000	0	0	_	0	1	1	0.3	0	0.0	1	0	0	0	0	0.0
2011	N.YPHO.	2	5	0	2	.000	0	0	_	0	0	_	0	1	1	0.5	0	0.0	0	0	1	0	0	0.0
	TOTALS	10	60	3	16	.188	0	4	.000	1	1	1.000	4	7	11	1.1	1	0.1	6	0	1	1	7	0.7



MARIA STEPANOVA - 8

6'8" - CENTER 187 LBS. - BIRTHDATE: FEBRUARY 23, 1979 - RUSSIA

WNBA REGULAR SEASON STATS

				FIE	LD GO	ALS	FREE	THR	ows	RE	BOU	NDS						AV	ERAG	ES
SEA	TEAM	G	MIN	FGM	FGA	PCT	FTM	FTA	PCT	OR	DR	TOT	AST	STL	BLK	TO	PTS	RPG	APG	PPG
1998	PHOENIX	20	130	26	61	.426	14	22	.636	17	21	38	7	3	11	9	66	1.9	0.3	3.3
1999	PHOENIX	32	554	96	198	.485	55	88	.625	62	102	164	24	13	62	43	248	5.1	8.0	7.8
2000	PHOENIX	15	170	24	54	.444	9	15	.600	15	33	48	8	4	9	22	57	3.2	0.5	3.8
2001	PHOENIX	32	815	143	282	.507	48	78	.615	66	135	201	41	43	64	50	334	6.3	1.3	10.4
2005	PHOENIX	15	409	68	144	.472	26	40	.650	29	51	80	23	20	38	22	162	5.3	1.5	10.8
	TOTALS	114	2,078	57	739	.483	152	243	.626	189	342	531	103	83	184	146	867	4.7	0.9	7.6
Three-	Point Field	Goal	s: 1998	; 0-0	(.000)	; 1999,	1-1 (1	.00); 2	2000, 0	0.)	000);	2001,	0-2 (.00	00); 2	005, 0	0.) 0-	00) To	otals, 1-3	3 (.33	3).

WNBA POSTSEASON STATS

				FIE	LD GO	ALS	FREE	THR	OWS	RE	BOUN	NDS						AV	ERAGI	ES
SEA	TEAM	G	MIN	FGM	FGA	PCT	FTM	FTA	PCT	OR	DR	TOT	AST	STL	BLK	TO	PTS	RPG	APG	PPG
1998	PHOENIX	4	22	5	11	.455	1	2	.500	3	3	6	1	1	1	1	11	1.5	0.3	2.8
	TOTALS	4	22	5	11	.455	1	2	.500	3	3	6	1	1	1	1	11	1.5	0.3	2.8
THRE	E-POINT FIE	LD (GOALS	: 1998,	0-0 (.000)														

ANN STROTHER - 43

6'3" - GUARD/FORWARD - 162 - DECEMBER 11, 1983 - CONNECTICUT '06

WNBA REGULAR SEASON STATS

REBOUNDS PER GAME

YEAR	TEAM	G	GS	MPG	FG%	3 P %	FT%	OFF	DEF	RPG	APG	SPG	BPG	TO	PF	PPG
2006	PHOENIX	8	0	4.9	.429	.400	.000	0.2	0.4	0.6	0.3	0.13	0.25	0.00	0.38	2.0
	TOTALS	8	0	4.9	.429	.400	.000	0.2	0.4	0.6	0.3	0.13	0.25	0.00	0.38	2.0

KETIA SWANIER - 11

5'7" - GUARD - 150 LBS. - BIRTHDATE: AUGUST 10, 1986 - CONNECTICUT '08

WNBA REGULAR SEASON RECORD

				FIE	LD G(OALS	3-	PT F.	G.'S	FRE	: TH	ROWS	,	REBO	UND	S		MIS	CELL/	ANEO	US		SCO	RING
YEAR	TEAM	G	MIN	FG	FGA	PCT	FG	FGA	PCT	FT	FTA	PCT	OFF	DEF	TOT	RPG	AST	APG	PF	DQ	STL	BLK	PTS	PPG
2008	CONN.	25	231	13	47	.277	7	30	.233	8	10	.800	5	24	29	1.2	26	1.0	17	0	14	1	41	1.6
2009	PHOENIX	33	388	33	88	.375	11	33	.333	16	18	.889	7	46	53	1.6	54	1.6	34	0	15	3	93	2.8
2010	PHOENIX	32	322	36	92	.391	12	31	.387	11	21	.524	5	33	38	1.2	53	1.7	21	0	11	1	95	3.0
2011	PHOENIX	29	429	27	79	.342	12	42	.286	11	16	.688	6	49	55	1.9	66	2.3	50	1	23	1	77	2.7
	TOTALS	119	1371	109	306	.356	42	136	.309	46	65	.708	23	152	175	1.5	199	1.7	122	1	63	6	306	2.6

WNBA PLAYOFF RECORD

				FIE	LD G	OALS	3-	PT F	.G.'S	FRE	TH	ROWS	,	REBO	UND	S		MIS	CELL	ANEC	US		SCO	RING
YEAR	TEAM	G	MIN	FG	FGA	PCT	FG	FGA	PCT	FT	FTA	PCT	OFF	DEF	TOT	RPG	AST	APG	PF	DQ	STL	BLK	PTS	PPG
2009	PHOENIX	9	91	8	27	.296	4	11	.364	0	0	_	2	7	9	1.0	13	1.4	10	0	2	0	20	2.2
2010	PHOENIX	2	9	1	3	.333	0	0	_	0	0	_	0	0	0	0.0	0	0.0	1	0	0	0	2	1.0
2011	PHOENIX	5	47	3	9	.333	0	4	.000	0	0	_	2	8	10	2.0	6	1.2	6	0	3	0	6	1.2
	TOTALS	16	147	12	39	.308	4	15	.267	0	0	_	4	15	19	1.2	19	1.2	17	0	5	0	28	1.8

WNBA FINALS RECORD

				FIE	LD G	OALS	3-	PT F	.G.'S	FRE	E TH	ROWS	;	REBC	UNE	os		MIS	CELL	ANEO	US		SCO	RING
YEAR	TEAM	G	MIN	FG	FGA	PCT	FG	FGA	PCT	FT	FTA	PCT	0FF	DEF	TOT	RPG	AST	APG	PF	DQ	STL	BLK	PTS	PPG
2009	PHOENIX	3	27	2	7	.286	1	3	.333	0	0	_	0	2	2	0.7	3	1.0	0	0	0	0	5	1.7
	TOTALS	3	27	2	7	.286	1	3	.333	0	0	_	0	2	2	0.7	3	1.0	0	0	0	0	5	1.7



ZANE TAMANE - 6

6'7" - CENTER - 176 LBS. - BIRTHDATE: SEPTEMBER 24, 1983 - WESTERN ILLINOIS '06

WNBA REGULAR SEASON RECORD

				FIE	LD G	OALS	3.	·PT F.0	G.'S	FRE	E TH	ROWS	•	REBO	UND)\$		MIS	CELL	ANEO	US		SCO	RING
YEAR	TEAM	G	MIN	FG	FGA	PCT	FG	FGA	PCT	FT	FTA	PCT	OFF	DEF	TOT	RPG	AST	APG	PF	DQ	STL	BLK	PTS	PPG
2012	PHOENIX	2	15	0	2	.000	0	0	_	0	0	_	1	2	3	1.5	0	0.0	1	0	0	0	0	0.0
	TOTALS	2	15	0	2	.000	0	0	_	0	0	_	1	2	3	1.5	0	0.0	1	0	0	0	0	0.0

STACEY THOMAS-9

5'10" - FORWARD - 154 LBS. - BIRTHDATE: AUGUST 29, 1978 - MICHIGAN '00

WNBA REGULAR SEASON STATS

		FIELD	GOALS	FREI	E THR	ows	RE	BOUN	IDS						AVI	ERAGI	S
SEA TEAM G	MIN	FGM F	GA PCT	FTM	FTA	PCT	OR	DR	TOT	AST	STL	BLK	TO	PTS	RPG	APG	PPG
2000 PORTLAND 32	863	58 1	63 .356	44	74	.595	48	78	126	101	54	15	68	163	3.9	3.2	5.1
2001 PORTLAND 32	413	22 6	.367	15	35	.429	31	39	70	41	30	10	40	59	2.2	1.3	1.8
2002 PORTLAND 32	621	51 1	48 .345	31	61	.508	34	60	94	67	42	12	36	143	2.9	2.1	4.5
2003 PHOENIX 19	187	15 4	6 .326	10	16	.625	10	17	27	10	11	8	10	46	1.4	0.5	2.4
TOTALS 11	5 2,084	146 4	17 .350	100	186	.538	123	194	317	219	137	45	154	411	2.8	1.9	3.6
THREE-POINT FIELD	GOALS	: 2000, 3·	12 (.250)	; 2001,	0-7 (.	000);	2002,	10-39	(.256)	; 2003	6, 6-22	(.27	3). TC	TALS,	19-80 (.238).	

LINDSAY TAYLOR - 44

6'0" - CENTER - 200 LBS. - BIRTHDATE: MAY 21, 1981 - UCSB '04

				FIE	LD GC	ALS	FREE	FREE THROWS FTM FTA PCT				NDS						AV	ERAGI	ES
SEA	TEAM	G	MIN	FGM	FGA	PCT	FTM	FTA	PCT	OR	DR	TOT	AST	STL	BLK	TO	PTS	RPG	APG	PPG
1997	PHOENIX	3	3	0	2	.000	0	0	.000	0	0	0	0	0	0	0	0	0.0	0.0	0.0
	TOTALS	3	3	0	2	.000	0	0	.000	0	0	0	0	0	0	0	0	0.0	0.0	0.0
THRE	F-POINT FIF	ID (COALS	1997	0-0 (000)														



MICHELE TIMMS - 7

5'7" - GUARD - 132 LBS. - BIRTHDATE: JUNE 28, 1965 - AUSTRALIA

WNBA REGULAR SEASON STATS

				FIE	LD GO	ALS	FREE	THR	ows	RE	BOU	NDS						AV	ERAGI	ES
SEA	TEAM	G	MIN	FGM	FGA	PCT	FTM	FTA	PCT	OR	DR	TOT	AST	STL	BLK	TO	PTS	RPG	APG	PPG
1997	PHOENIX	27	966	99	295	.336	79	104	.760	23	76	99	137	71	3	80	326	3.7	5.1	12.1
1998	PHOENIX	30	934	71	223	.318	34	49	.694	18	56	74	158	38	4	69	207	2.5	5.3	6.9
1999	PHOENIX	30	804	68	192	954	38	49	.776	17	62	79	151	43	7	89	205	2.6	5.0	6.8
2000	PHOENIX	8	176	11	30	.367	4	4	1.00	2	14	16	18	15	2	18	30	2.0	2.3	3.8
2001	PHOENIX	21	408	38	110	.345	8	10	.800	11	34	45	87	21	2	42	98	2.1	4.1	4.7
	TOTALS	116	3,288	287	850	.338	163	216	.755	71	242	313	551	188	18	298	866	2.7	4.8	7.5
TUDE	DOINT FIF	ID (CALC.	1007	40.17	0 / 7 4	-). 100	0 71	104/2	١٥٥١.	1000	71 00	(740)	- 2000	. 4 1-	7/27	r). 2001	14 4	- / 70	4). TOTA

THREE-POINT FIELD GOALS: 1997, 49-142 (345); 1998, 31-104 (298); 1999, 31-89 (348); 2000, 4-17 (235); 2001, 14-46 (304); TOTALS, 129-398 (324)

WNBA POSTSEASON STATS

				FIE	LD GO	ALS	FREE	THR	ows	RE	BOUN	NDS						AV	ERAGI	ES
SEA	TEAM	G	MIN	FGM	FGA	PCT	FTM	FTA	PCT	OR	DR	TOT	AST	STL	BLK	TO	PTS	RPG	APG	PPG
1997	PHOENIX	1	40	1	11	.091	3	5	.600	1	3	4	1	4	0	2	5	4.0	1.0	5.0
1998	PHOENIX	6	208	19	54	.352	10	10	1.00	2	18	20	31	5	0	21	54	3.3	5.2	9.0
	TOTALS	7	248	20	65	.308	13	15	.867	3	21	24	32	9	0	23	59	3.4	4.6	8.4
THRE	E-POINT FIE	LD (GOALS	: 1997,	0-2 (.000);	1998, 6	5-22 (.	273); 1	TOTAL	S, 6-2	24 (.25	0)							

WNBA ALL STAR STATS

				FIE	LD GO	ALS	FREE	FREE THROWS			BOU	NDS						AVI	ERAGE	ES
SEA	TEAM	G	MIN	FGM	FGA	PCT	FTM	FTA	PCT	OR	DR	TOT	AST	STL	BLK	TO	PTS	RPG	APG	PPG
1999	WEST	1	18	1	1	1.00	0	0	.000	0	4	4	4	1	0	3	3	4.0	4.0	3.0
	TOTALS	1	18	1	1	1.00	0	0	.000	0	4	4	4	1	0	3	3	4.0	4.0	3.0
THRE	E-POINT FIE	LD (GOALS	: 1999,	, 1-1 (1.00)														

MOLLY TUTER - 24

6'0" - GUARD - 145 LBS. - BIRTHDATE: AUGUST 25, 1975 - ARIZONA STATE '97

WNBA REGULAR SEASON STATS

				FIE	LD GO	ALS	FREE THROWS FTM FTA PCT			RE	BOU	NDS						AV	ERAGI	ES
SEA	TEAM	G	MIN	FGM	FGA	PCT	FTM	FTA	PCT	OR	DR	TOT	AST	STL	BLK	TO	PTS	RPG	APG	PPG
1997	PHOENIX	3	3	0	2	.000	0	0	.000	0	0	0	0	0	0	0	0	0.0	0.0	0.0
	TOTALS	3	3	0	2	.000	0	0	.000	0	0	0	0	0	0	0	0	0.0	0.0	0.0
THRE	F-POINT FIF	ID (GOALS	1997	0-0 (000)														

KRISTEN VEAL - 5

5'11" - GUARD - 150 LBS. - BIRTHDATE: JULY 24, 1981 - AUSTRALIA

				FIELD G	OALS	FREE TH	ROWS	REBOUND	S						A۱	VERA	GES
SEA	TEAM	G	MIN	FGM-FG/	\ PCT	FTM-FT/	A PCT	OR-DR	TOT	AST	STL	BLK	TO	PTS	RPG	APG	PPG
2001	PHOENIX	29	658	35-125	.280	32-42	.762	14-46	60	125	33	4	82	116	2.1	4.3	4.0
2002	PHOENIX	23	361	24-79	.304	10-13	.769	6-21	27	41	14	2	42	71	1.2	1.8	3.1
	TOTALS	52	1019	59-204	.289	42-55	.764	20-67	87	166	47	6	124	187	1.7	3.2	3.6
THREE	-POINT FIEL	D GC)ALS: 2	001, 14-50	(.280);	2002, 13-4	47 (.27	7). TOTALS, 2	27-97 (.278).							



KAMILA VODICHKOVA - 9

6'4" - CENTER - 190 - DECEMBER 19, 1972 - CZECH REPUBLIC

WNBA REGULAR SEASON STATS

			REBOUNDS PER GAME													
YEAR	TEAM	G	GS	MPG	FG%	3 P %	FT%	OFF	DEF	RPG	APG	SPG	BPG	TO	PF	PPG
2000	SEATTLE	23	19	21.3	.398	.200	.769	1.2	3.0	4.2	1.0	0.57	0.52	2.48	2.74	8.7
2001	SEATTLE	29	4	14.0	.418	.400	.864	0.9	1.6	2.4	0.8	0.55	0.24	1.17	1.93	5.2
2002	SEATTLE	32	30	25.5	.465	.342	.806	1.9	3.6	5.5	1.5	1.13	0.56	1.72	3.00	9.2
2003	SEATTLE	28	27	25.3	.474	.000	.812	2.0	3.1	5.1	1.1	0.71	0.75	1.89	3.61	10.1
2004	SEATTLE	34	34	25.7	.390	.500	.778	1.9	3.0	4.9	1.6	0.94	0.35	2.15	3.24	8.0
2005	PHOENIX	28	25	29.3	.494	.429	.667	2.1	4.9	7.0	2.3	1.00	0.79	2.07	3.07	10.9
2006	PHOENIX	28	27	26.3	.444	.000	.769	1.6	5.0	6.7	1.5	1.00	0.68	1.89	3.18	9.7
	TOTALS	202	166	24.0	.444	.298	.778	1.7	3.5	5.1	1.4	0.86	0.55	1.90	2.98	8.8

AVERY WARLEY - 23

6'3" - CENTER - 202 LBS. - BIRTHDATE: MAY 17, 1990 - LIBERTY '12

WNBA REGULAR SEASON RECORD

	FIELD GOALS	3-PT F.G.'S	FREE THROWS REBOUNDS	MISCELLANEOUS	SCORING
YEAR TEAM G MIN	FG FGA PCT	FG FGA PCT	FT FTA PCT OFF DEF TOT RPC	AST APG PF DQ STL BLK	PTS PPG
2012 PHOENIX 28 497	33 70 .471	0 0 -	20 34 .588 66 93 159 5.7	5 0.2 82 1 12 14	86 3.1
TOTALS 28 497	33 70 .471	0 0 -	20 34 .588 66 93 159 5.7	5 0.2 82 1 12 14	86 3.1

UMEKI WEBB - 21

5'10" - GUARD - 162 LBS. - BIRTHDATE: JUNE 26, 1975 - N.C. STATE '97

WNBA REGULAR SEASON STATS

				FIE	LD GC	DALS	FREE THROWS FTM FTA PCT				BOU	NDS						AV	ERAGI	ES
SEA	TEAM	G	MIN	FGM	FGA	PCT	FTM	FTA	PCT	OR	DR	TOT	AST	STL	BLK	TO	PTS	RPG	APG	PPG
1997	PHOENIX	28	775	47	158	.297	46	67	.687	42	75	117	68	68	8	55	141	4.2	2.4	5.0
1998	PHOENIX	30	846	59	161	.366	39	59	.661	47	69	116	92	47	21	41	161	3.9	3.1	5.4
	TOTALS	58	1621	106	319	.332	85	126	.675	89	144	233	160	115	29	96	302	4.0	2.8	5.2
THREE	E-POINT FIE	LD (GOALS:	: 1997,	, 1-15	(.067);	1998,	4-14 ((.286);	TOTA	LS, 5	-29 (.17	72)							

WNBA POSTSEASON STATS

				FIE	LD GO	ALS	FREE	THR	ows	RE	BOU	NDS						AV	ERAGI	ES
SEA	TEAM	G	MIN	FGM	FGA	PCT	FTM	FTA	PCT	OR	DR	TOT	AST	STL	BLK	TO	PTS	RPG	APG	PPG
1997	PHOENIX	1	33	2	9	.222	1	2	.500	3	3	6	2	0	0	1	5	6.0	2.0	5.0
1998	PHOENIX	6	15	6	21	.286	2	5	.600	6	9	15	18	1	2	9	16	2.5	3.0	2.7
	TOTALS	7	48	8	30	.267	3	7	.429	9	12	21	20	1	2	10	21	3.0	2.9	3.0
THREE	E-POINT FIE	LD (GOALS	: 1997,	0-0 (.000);	1998, 1	-5 (.2	00); T0	OTALS	, 1-5	(.200)								



ADRIAN WILLIAMS - 33

6'4" - CENTER - 182 LBS. - BIRTHDATE: FEBRUARY 15, 1977 - USC '99

WNBA REGULAR SEASON STATS

				FIE	LD GO	ALS	FREE THROWS FTM FTA PCT			RE	BOUN	IDS						AV	ERAGI	ES
SEA	TEAM	G	MIN	FGM	FGA	PCT	FTM	FTA	PCT	OR	DR	TOT	AST	STL	BLK	TO	PTS	RPG	APG	PPG
2000	PHOENIX	28	351	29	72	.403	20	38	.526	24	47	71	16	14	4	29	78	2.5	0.6	2.8
2001	PHOENIX	25	375	38	113	.336	20	28	.714	21	54	75	11	15	5	34	96	3.0	0.4	4.1
2002	PHOENIX	32	878	79	169	.467	42	60	.700	64	156	220	35	48	29	63	200	6.9	1.1	6.3
2003	PHOENIX	34	985	141	351	.402	52	85	.612	68	184	252	31	57	19	73	334	7.4	0.9	9.8
2004	PHOENIX	11	145	27	60	.450	11	14	.786	10	11	21	5	11	5	15	65	1.9	0.5	5.9
	TOTALS	130	2,734	314	765	.410	145	225	.644	187	452	639	98	145	62	214	773	4.9	8.0	5.9

THREE-POINT FIELD GOALS: THREE-POINT FIELD GOALS: 2000, 0-0 (.000); 2001, 0-0 (.000); 2002 0-0 (.000); 2003 0-1 (.000); 2004 0-0 (.000). TOTAL: 0-1 (.000).

WNBA POSTSEASON STATS

				FIE	LD GO	ALS	FREE	FREE THROWS			BOU	NDS						AV	ERAGI	ES
SEA	TEAM	G	MIN	FGM	FGA	PCT	FTM	FTA	PCT	OR	DR	TOT	AST	STL	BLK	TO	PTS	RPG	APG	PPG
2000	PHOENIX	2	30	2	4	.500	1	2	.500	1	3	4	1	0	2	1	5	2.0	0.5	2.5
	TOTALS	2	30	2	4	.500	1	2	.500	1	3	4	1	0	2	1	5	2.0	0.5	2.5
THREE	F-POINT FIF	ID (GOALS	2000	0-0 (000)														

ANGELINA WILLIAMS - 33

6'0" - FORWARD - 150 - JULY 21, 1983 - ILLINOIS '05

WNBA REGULAR SEASON STATS

								KEROU	MD2 LEI	GANE						
YEAR	TEAM	G	GS	MPG	FG%	3 P %	FT%	OFF	DEF	RPG	APG	SPG	BPG	TO	PF	PPG
2005	PHOENIX	16	0	9.3	.300	.222	.857	0.6	0.9	1.4	0.6	0.25	0.44	0.69	1.06	2.5
2006	DETROIT	21	0	6.3	.326	.250	.647	0.1	0.5	0.6	0.6	0.33	0.29	0.71	0.43	2.0
	TOTALS	37	0	7.6	.312	.231	.708	0.3	0.6	1.0	0.6	0.30	0.35	0.70	0.70	2.2

TARA WILLIAMS - 31

5'11" - GUARD - 170 LBS. - BIRTHDATE: JULY 23, 1974 - AUBURN '97

WNBA REGULAR SEASON STATS

				FIE	LD GO	ALS	FREE	THR	ows	RE	BOU	NDS						AVI	eragi	ES
SEA	TEAM	G	MIN	FGM	FGA	PCT	FTM	FTA	PCT	OR	DR	TOT	AST	STL	BLK	TO	PTS	RPG	APG	PPG
1997	PHOENIX	12	84	16	39	.410	0	0	.000	1	7	8	3	3	0	4	37	1.3	1.6	3.1
	TOTALS	12	84	16	39	.410	0	0	.000	1	7	8	3	3	0	4	37	1.3	1.6	3.1
THRF	F-POINT FIF	ID (GOALS	1997	5-11	(455)														

WNBA POSTSEASON STATS

				FIE	LD GC	OALS	FREE	THR	ows	RE	BOU	NDS						AVI	eragi	ES
SEA	TEAM	G	MIN	FGM	FGA	PCT	FTM	FTA	PCT	OR	DR	TOT	AST	STL	BLK	TO	PTS	RPG	APG	PPG
1997	PHOENIX	1	1	0	0	.000	0	0	.000	0	0	0	0	0	0	0	0	0.0	0.0	0.0
	TOTALS	1	1	0	0	.000	0	0	.000	0	0	0	0	0	0	0	0	0.0	0.0	0.0

THREE-POINT FIELD GOALS: 1997, 0-0 (.000)



LE'COE WILLINGHAM - 43

6'0" - FORWARD - 204 LBS. - BIRTHDATE: FEBRUARY 10, 1981 - AUBURN '04

WNBA REGULAR SEASON STATS

	FIELD GOALS	3-PT F.G.'S	FREE THROWS REBO	OUNDS	MISCELLANEOUS	SCORING
YEAR TEAM G MIN	FG FGA PCT	FG FGA PCT	FT FTA PCT OFF DEF	TOT RPG AST A	PG PF DQ STL TO BLK	PTS PPG
2004 PHOENIX 23 175	24 38 .632	0 1 .000	20 26 .769 22 21	43 1.9 7 0	0.3 16 0 8 12 2	68 3.0
2005 PHOENIX 18 91	7 17 .412	0 0 -	10 20 .500 10 7	17 0.9 3 0	0.2 16 0 2 14 0	24 1.3
2006 PHOENIX 29 209	25 53 .472	6 10 .600	7 13 .538 20 35	55 1.9 17 0	0.6 23 0 5 15 0	63 2.2
2007 PHOENIX 28 320	20 52 .385	0 4 .000	18 25 .720 27 50	77 2.8 11 0	0.4 44 0 8 19 6	58 2.1
2008 PHOENIX 34 834	139 244 .570	5 27 .185	60 81 .741 86 116	202 5.9 29 0	0.9 116 2 22 46 7	343 10.1
2009 PHOENIX 34 713	136 255 .533	1 8 .125	67 79 .848 64 79	143 4.2 35 1	.0 91 0 22 46 9	340 10.0
TOTALS 166 23/12	351 650 533	12 50 2/0	1922// 7/6 220 309	577 7 2 102 0	6 306 2 67 152 24	996 5 /

WNBA POSTSEASON STATS

				FIE	LD G	OALS	3-	PT F	.G.'S	FRE	: Th	IROWS		REBO	UND	os		MI	SCEL	LAN.	IEOU	IS	SCO	RING
YEAR	TEAM	G	MIN	FG	FGA	PCT	FG	FG/	PCT	FT	FT/	A PCT	0FF	DEF	TOT	RPG	AST	APG	PF	DQ	STL	BLK	PTS	PPG
2004	CONN.	8	60	7	18	.389	0	0	_	3	4	.750	8	11	19	2.4	1	0.1	4	0	0	1	17	2.1
2005	CONN.	3	10	0	2	.000	0	0	_	2	2	1.000	0	1	1	0.3	0	0.0	0	0	0	1	2	0.7
2006	CONN.	3	10	2	5	.400	1	1	1.000	0	0	_	3	1	4	1.3	0	0.0	0	0	0	1	5	1.7
2007	CONN.	3	41	6	8	.750	1	1	1.000	3	3	1.000	5	5	10	3.3	2	0.7	5	0	0	1	16	5.3
2009	PHOENIX	11	254	35	65	.538	0	1	.000	20	24	.833	21	27	48	4.4	10	0.9	26	0	4	5	90	8.2
	TOTALS	28	375	50	98	.510	2	3	.667	28	33	.848	37	45	82	2.9	13	0.5	35	0	4	9	130	4.6

WNBA FINALS STATS

				FIE	LD G	OALS	3-	PT F.	G.'S	FRE	E THROWS		REBO	UND	IS		MI	SCEL	LAN.	IEOU	S	SCO	RING
YEAR	TEAM	G	MIN	FG	FGA	PCT	FG	FGA	PCT	FT	FTA PCT	OFF	DEF	TOT	RPG	AST	APG	PF	DQ	STL	BLK	PTS	PPG
2004	CONN.	3	26	3	9	.333	0	0	_	1	1 1.000	4	6	10	3.3	0	0.0	0	0	0	0	7	2.3
2005	CONN.	2	9	0	2	.000	0	0	_	2	2 1.000	0	1	1	0.5	0	0.0	0	0	0	0	2	1.0
2009	PHOENIX	5	130	15	31	.484	0	0	_	9	10 .900	11	15	26	5.2	5	1.0	13	0	2	4	39	7.8
	TOTALS	10	165	18	42	.429	0	0	-	12	13 .923	15	22	37	3.7	5	0.5	13	0	2	4	48	4.8

AMANDA WILSON - 30

6'0" - FORWARD - 160 LBS. - BIRTHDATE: FEBRUARY 6, 1977 - LOUISIANA TECH '99

WNBA REGULAR SEASON STATS

				FIE	LD GO	ALS	FREE	THR	OWS	RE	BOUN	NDS						AV	ERAGI	ES
SEA	TEAM	G	MIN	FGM	FGA	PCT	FTM	FTA	PCT	OR	DR	TOT	AST	STL	BLK	TO	PTS	RPG	APG	PPG
1999	PHOENIX	12	34	4	12	.333	3	3	1.00	4	2	6	2	1	1	1	12	0.5	0.2	1.0
2000	PHOENIX	3	9	0	1	.000	2	4	.500	0	1	1	1	0	0	0	2	0.3	0.3	0.7
	TOTALS	15	43	4	13	.308	5	7	.714	4	3	7	3	1	1	1	14	0.5	0.2	0.9
THRE	F-POINT FIF	ID (COALS	1999	1-5 (300).	2000 ()-n (r	00) · T	OTAL	3 1-5	(200)								

SHEREKA WRIGHT - 50

5'10" - FORWARD - 155 - SEPTEMBER 21, 1981 - PURDUE '04

WNBA REGULAR SEASON STATS

DEBOLINDS DED CAME

								KEDUU	MD3 FEE	UMINE						
YEAR	TEAM	G	GS	MPG	FG%	3 P %	FT%	OFF	DEF	RPG	APG	SPG	BPG	TO	PF	PPG
2004	PHOENIX	24	0	10.1	.310	.462	.781	0.7	0.4	1.1	0.3	0.13	0.04	0.63	0.79	2.4
2005	PHOENIX	25	5	13.8	.407	.314	.673	0.7	1.3	2.0	0.9	0.56	0.12	1.12	0.52	3.8
	TOTALS	49	5	12.0	.366	.354	.714	0.7	0.9	1.6	0.6	0.35	0.08	0.88	0.65	3.1



NEVRIYE YILMAZ - 42

6'4" - CENTER - 190 LBS. - BIRTHDATE: JUNE 16, 1980 - TURKEY

WNBA REGULAR SEASON STATS

				FIE	LD GO	ALS	FREE	THR	OWS	RE	BOU	NDS						AV	ERAGI	ES
SEA	TEAM	G	MIN	FGM	FGA	PCT	FTM	FTA	PCT	OR	DR	TOT	AST	STL	BLK	TO	PTS	RPG	APG	PPG
2002	PHOENIX	5	34	7	15	.467	0	2	.000	3	0	3	2	0	0	4	14	0.6	0.4	2.8
	TOTALS	5	34	7	15	.467	0	2	.000	3	0	3	2	0	0	4	14	0.6	0.4	2.8

THREE-POINT FIELD GOALS: 2003, 0-0 (.000).

OKSANA ZAKALUZHNAYA - 13

6'6" - CENTER - 174 LBS. - BIRTHDATE: DECEMBER 18, 1977 - RUSSIA

				FIE	LD GO	ALS	FREE	THR	ows	RE	BOUN	NDS						AVI	ERAGI	ES
SEA	TEAM	G	MIN	FGM	FGA	PCT	FTM	FTA	PCT	OR	DR	TOT	AST	STL	BLK	TO	PTS	RPG	APG	PPG
2000	DETROIT	23	258	38	73	.521	10	11	.909	15	31	46	2	5	13	19	89	2.0	0.1	3.9
2001	DETROIT	DIE	NOT	PLAY																
2002	DET/PHX	8	47	3	9	.333	2	4	.500	0	3	3	0	0	1	4	8	0.4	0.0	1.0
	TOTALS	31	305	41	82	.500	12	15	.800	15	34	49	2	5	14	23	97	1.6	0.0	3.1
THRE	E-POINT FIE	LD (GOALS	: 2000	, 3-7 ((.429);	2002, (0.)	000); T	CLATC	ŝ, 3-7	(.429)								

Media Guide 2013

HISTORY



1997 MERCURY TRANSACTIONS

Activity Center

Becky Tibbets

June 20

Waived guard Ryneldi Becenti and guard

1997 141	ERCORT TRANSACTIONS		
October 30,	1996: Phoenix was one of eight cities	June 21	Start of regular season
	(Charlotte, Cleveland, Houston, Los Angeles, New York, Sacramento and Utah) selected to have a WNBA charter team	June 22	Inaugural WNBA regular season game Phoenix Mercury vs. Charlotte Sting at America West Arena
January 22	Forward/Center Jennifer Gillom and guard Michele Timms allocated to the Phoenix Mercury	July 5	Activated guard Molly Tuter from developmental squad
January 27		July 22	Waived guard Molly Tuter; Signed guard Ryneldi Becenti to active roster
,	WNBA team names and logos announced	July 28	Signed forward Desma Thomas to developmental squad
February 27	WNBA Elite Draft – selected guard Bridget Pettis (1st round, 7th overall) and Guard Nancy Lieberman-Cline (2nd round, 15th overall)	July 31	The first ever WNBA trade; Acquired forward Mikiko Hagiwara from Sacramento for future considerations; Waived guard Ryneldi Becenti
April 19-22 April 28	First WNBA Pre-Draft camp held in Orlando WNBA Draft — Forward/Center Toni Foster (1st round, 8th overall), Forward Tia Jackson	August 4	Re-signed guard Ryneldi Becenti to developmental squad; Waived forward Melissa Gurile
	(2nd round, 9th overall), guard Umeki Webb (3rd round, 24th overall), forward Monique Ambers (4th round,25th overall)	August 7	Activated guard Tara Williams; Placed guard Nancy Lieberman-Cline on Injured List
April 30	Phoenix Mercury open tryouts	August 13	Activated guard Nancy Lieberman-Cline; Placed forward Monique Ambers on
May 10	Announced the signing of Assistant Coach Steve Smith		Injured List
May 21	The inaugural eight WNBA uniforms	August 17	Jennifer Gillom named WNBA Player of the Week
,	unveiled in New York	August 24	End of regular season
May 22	Final roster allocations – Forward Marlies Askamp, guard Tara Williams (roster finalized with a maximum 10 active players and 2 developmental players)	August 28	1997 WNBA Playoffs - Semi-final Game Phoenix Mercury vs. New York Liberty at America West Arena (single game elimination)
May 28	Start of training camp	August 30	Jennifer Gillom named as a center on the
June 14	Pre-season game Phoenix Mercury vs. Los Angeles Sparks at Arizona State University		All-WNBA Second Team



HISTORY

February 7	Michele Timms was paired with Phoenix Suns guard Steve Nash for a 2-Ball Competition during the NBA All-Star weekend in New York	June 11 June 20	Start of regular season Activated center Marlies Askamp; Placed center Maria Stepanova on Injured List
February 18	3 WNBA Expansion Draft - Lost guard Tara Williams to the Detroit Shock	June 24	Activated guard Mikiko Hagiwara; Placed forward/center Toni Foster on the Injured List
March 17 March 1	Phoenix Mercury open tryouts Announced the signing of Assistant Coach Carrie Graf	June 28 July 6	Activated center Maria Stepanova; Placed forward Brandy Reed on the Injured List Acquired center Tiffani Johnson from
April 27	Announced the signing of Assistant Coach Kathy Anderson	July 6	Sacramento in exchange for forward/center Pauline Jordan
April 29	WNBA Draft — (roster changed from 10 active players to 11 active players and	July 8	Activated forward Brandy Reed; Waived center Tiffani Johnson
	developmental players eliminated). Drafted center Maria Stepanova (1st	July 12	Jennifer Gillom named WNBA Player of the Week
	round, 8th overall), guard/forward Andrea Kuklova (2nd round,18th overall), forward Brandy Reed (3rd round, 28th overall), guard/forward Karen Wilkins	July 27	Activated forward/center Toni Foster; Placed guard Mikiko Hagiwara on the Injured List
	(4th round, 38th overall)	July 31	Waived guard Mikiko Hagiwara
May 12	Start of training camp	August 19	End of regular season
May 17	Waived guard/forward Tonya Sampson	Aug. 22-25	1998 WNBA Playoffs - Semifinal Series
May 29	Waived forward Monique Ambers		Phoenix Mercury vs. Cleveland Rockers (best of three series)
May 30	Waived guard/forward Karen Wilkins	August 27	Jennifer Gillom named as a center on the
June 4	Waived guard/forward Tawona Alhaleem	0	All-WNBA First Team
June 8	Waived guard Laura Baker, guard Odile Santaniello and guard Desma Thomas	August 27	1998 WNBA Finals
June 10	Waived guard Dena Evans and forward Tia Jackson; Placed guard Mikiko Hagiwara and center Marlies Askamp on the Injured List	Sept 1	Phoenix Mercury vs. Houston Comets (best of three series)

Media Guide 2013

HISTORY



February 4	Announced the signing of Assistant Coach Howie Landa	Ce Tir	Inaugural WNBA All-Star Game in New York, Center Jennifer Gillom and guard Michele Timms represented the Mercury on the Western Conference team
April 6	Lost forward Brandy Reed to Minnesota in the 1999 Expansion Draft		
May 5	Drafted guard Edna Campbell (1st round, 10th overall), forward, Clarissa Davis- Wrightsil (2nd round, 22nd overall), forward Lisa Harrison (3rd round, 34th overall) and forward Amanda Wilson (4th round, 46th overall)	July 17	Waived forward Clarissa Davis-Wrightsil and guard/forward Andrea Kuklova
		July 19	Signed forward Angela Aycock and forward/center Toni Foster
		July 27	Re-signed Cheryl Miller to a multi-year contract
May 14	Start of training camp, Signed center Jenny Crouse and center MerleLynn Lange-Harris	August 20	End of regular season
May 25	Signed forward Trisha Stafford	October 27	Acquired forward Adia Barnes, guard Tonya
May 26	Signed forward/center Eva Antonikova		Edwards, guard/forward Trisha Fallon from Minnesota in exchange for center Marlies
June 2	Waived forward Trisha Stafford and forward/center Eva Antonikova		Askamp, guard Angela Aycock and guard Kristi Harrower
June 7	Waived center Jenny Crouse	Nov. 3	Phoenix selected to host the 2000 WNBA All- Star Game on July 17 at America West Arena
June 8	Waived guard Umeki Webb	D 15	,
June 9	Waived forward/center Toni Foster	Dec. 15	Lost guard Edna Campbell and forward/center Toni Foster to Seattle in the
June 10	1999 regular season roster finalized		WNBA Expansion Draft
June 12	Start of regular season		
June 20	Waived forward/center MerleLynn Lange-Harris		
July 7	Cheryl Miller underwent successful surgery to repair a ruptured achilles tendon in her right leg. Assistant coaches Carrie Graf and Howie Landa handled the coaching duties for the Mercury game vs. the Los Angeles Sparks		



HISTORY

January 18	Mercury schedule announced	June 9	Waived guard Nieves Anula
February 18	Acquired forward Brandy Reed from	June 19	Signed guard Dena Head
	Minnesota in exchange for Mercury's first round draft selection (5th overall) in 2000 WNBA Draft	June 19	Waived forward Mactabene Amachree; Placed center Rankica Sarenac on the Injured List with right Achilles tendonitis
February 26	5 2000 WNBA All-Star logo unveiled at Mercury Madness	July 4	Guard Michele Timms underwent surgery to repair her left knee
March 9	Signed Assistant Coaches Tom Lewis and Linda Sharp	July 5	Placed guard Michele Timms on the Injured List following surgery to her left knee;
April 1	Signed Assistant Coach Vonn Read		Activated center Rankica Sarenac
April 25	2000 WNBA Draft - Selected forward/center Adrian Williams (2nd round, 21st overall),	July 8	Center Maria Stepanova underwent surgery to repair a torn meniscus in her right knee
	forward Tauja Catchings (3rd round, 37th overall) and Shantia Owens (4th round, 53rd overall)	July 17	Cheryl Miller underwent surgery to repair her left knee. Assistant Coaches Tom Lewis and Vonn Read handled the coaching duties
April 25	Acquired fourth-round draft pick in 2001 WNBA Draft from Miami in exchange for		while Miller recovered. Phoenix was 1-2 without Miller on the sidelines
	Shantia Owens (4th round, 53rd overall)	July 19	Activated forward Amanda Wilson; Placed
May 3	Start of training camp		center Maria Stepanova on the Injured List following right knee surgery
May 5	Waived guard Jennifer Crow	July 27	Guard Michelle Cleary underwent surgery to
May 8	Waived forward Susan Blauser	July 27	repair a torn meniscus in her right knee
May 15	Waived guard Holly Rilinger	July 30	Signed guard Nicole Kubik; Placed guard
May 28	Suspended forward Mactabene Amachree and guard/forward Trisha Fallon		Michelle Cleary on the Injured List following right knee surgery
May 28	Placed forward Amanda Wilson on the Injured List with MCL right knee and guard Nieves Anula on the Injured List with right knee tendonitis	August 9	End of regular season
		August 11	2000 WNBA Playoffs — First Round Phoenix Mercury vs. Los Angeles Sparks (best-of- three series)
May 28	Waived forwards Adia Barnes and Stacy Hansmeyer	Dec. 1	Cheryl Miller steps down as head coach
May 29	Start of regular season		
June 5	Brandy Reed named WNBA Player of the Week		

Media Guide 2013

HISTORY



January 8	Announced the hiring of Head Coach Cynthia Cooper	June 2	Activated center Slobodanka Tuvic from the suspended list
February 16	5 Signed Assistant Coaches Carrie Graf and Eric Cooper	June 5	Waived guard Michelle Cleary; Signed guard Nicole Kubik
April 20	Drafted guard Kristen Veal (1st round, 13th overall), forward llona Korstine (2nd	June 5	Placed forward Adrian Williams on the Injured List; Activated forward Pat Luckey
	round, 29th overall), forward Tere Williams (3rd round, 45th overall), center Carolyn Moos (4th round, 53rd overall) and guard Megan Franza (4th round, 61st	June 16	Placed forward Pat Luckey on the Injured List with a strained left hamstring; Waived guard Nicole Kubik
April 27	overall) Signed free agents center Elena	June 16	Activated guard Michele Timms and forward Adrian Williams from the Injured
7 PI II 27	Kravchenko, center Fatou Kine N'Diaye,		List
forward Pat Lu	forward Pat Luckey and center Slobodanka Tuvic	June 22	Placed forward Brandy Reed on the suspended list for the remainder of the season
May 7	Waived guard Megan Franza	June 22	Traded guard Tonya Edwards to Charlotte
May 8	Signed free agent guards LaCresha Flannigan and Monet Sykes	0	in exchange for a 2002 second round
May 11	Waived guards LaCresha Flannigan and Monet Sykes	June 22	Activated forward Ilona Korstine from the suspended list
May 27	Placed forward Ilona Korstine, center Fatou Kine N'Diaye and center Slabedanka Twis on the supported list	June 29	Placed forward Ilona Korstine on the Injured List with right knee tendonitis
M 27	Slobodanka Tuvic on the suspended list Traded 2002 second round draft pick to Cleveland in exchange for guard Jaynetta Saunders	June 29	Waived forward Pat Luckey and signed
May 27			guard EC Hill
		July 5	Waived guard EC Hill; Activated forward Ilona Korstine from the Injured List
May 27	Placed guard Michele Timms and forward Pat Luckey on the Injured List	August 3	Placed guard Michele Timms on the Injured List; Activated guard Adriana
May 27	Waived center Elena Kravchenko, guard Nicole Kubik, center Carolyn Moos, forward Amanda Wilson and forward Tere Williams		Moises-Pinto
		August 8	Placed guard Kristen Veal on the Injured List; Activated guard Michele Timms
May 30	Start of regular season	August 14	Placed forward Ilona Korstine on the
May 31	Placed forward Brandy Reed on the		Injured List; Activated guard Kristen Veal
,	suspended list for conduct detrimental to the team	August 14	End of regular season



2002 N	MERCURY TRANSACTIONS		
March 4	Traded 8th overall in the 2002 draft to	May 29	Start of regular season
	Cleveland in exchange for forward Pollyana Johns-Kimbrough and the 15th overall to the Miami Sol in exchange for forward Tracy Reid and the 13th overall in	June 7	Waived center Quacy Barnes; Placed center Maria Stepanova (pregnant) on the Injured List
	the 2002 draft; Traded guard Bridget Pettis and the 13th overall in the 2002	June 9	Waived forward Shea Mahoney; Activated center Slobodanka Tuvic
	draft to the Indiana Fever for guard Gordana Grubin	June 18	Placed forward Brandy Reed on the suspended list; Activated guard Kristen Veal
April 26	2002 WNBA Draft - Selected forward Tootie Shaw (2nd round, 25th overall), Kayte Christensen (3rd round, 40th overall), and forward Amba Kongolo (4th	June 25	Placed forward Tracy Reid on Injured List with a right ankle sprain; Signed center Quacy Barnes
April 29	round, 56th overall) April 29 Signed free agent forward Shea Mahoney, guard Tiffany Moss, guard Kenya Larkin, guard Susanna Bonfiglio, guard Monet Sykes, and guard Gulsah Akkaya	June 26	Announced the resignation of Cynthia Cooper and named Linda Sharp as interim head coach
		July 1	Placed center Quacy Barnes on the Injured List with a strained lower back; Activated forward Tracy Reid
May 1 May 3	Waived guards Tiffany Moss and Monet Sykes Traded 2003 fourth round draft overall to	July 17	Waived center Quacy Barnes; Placed guard Susanna Bonfiglio on the Injured List; Signed center Oksana Zakaluzhnaya
,	Detroit in exchange for guard Claudia das Neves	July 25	Placed forward Tracy Reid on the Injured List with a sore right knee; Activated
May 5	Traded guard Claudia das Neves to Miami in exchange for 2003 third round draft pick	July 31	guard Susanna Bonfiglio Placed guard Susanna Bonfiglio on the Injured List following dental surgery;
May 6	y 6 Waived guard Kenya Larkin and forward Amba Kongolo; Signed free agent forward Marianna Balleggi and guard Milli Martinez		Activated forward Tracy Reid
		August 7	Activated guard Susanna Bonfiglio; Placed center Oksana Zakaluzhnaya on the Injured List for the remainder of the
May 14	Waived forwards Gulsah Akkaya and Tootie Shaw	August 13	season with a strained lower back End of regular season
May 23	Waived guard Milli Martinez; Signed free agent center Quacy Barnes	August 15	Lifu of regular season
May 24	Waived forward Marianna Balleggi and placed centers Maria Stepanova and Slobodanka Tuvic on the suspended list; Placed guard Kristen Veal (knee injuries) and center Quacy Barnes (strained lower back) on Injured List		

Media Guide 2013

Injured List

HISTORY



April 24 April 25	Selected guard Tamicha Jackson with the fourth pick in the WNBA Dispersal Draft 2003 WNBA Draft — Selected forward Plenette Pierson (1st round, 4th overall), forward Petra Ujhelyi (2nd round, 16th overall), guard Telisha Quarles (3rd round,	June 9	Waived guard Grace Daley; Activated guard Felicia Ragland from the Injured List; Waived guard Felicia Ragland; Signed center Slobodanka Tuvic to a free agent contract; Placed center Slobodanka Tuvic on the Injured List with a right foot stress fracture; Activated guard Iziane Castro-Marques
	31st overall) and guard Marion Jones (3rd round, 33rd overall)	June 17	Signed free agent guard Charmin Smith;
April 27	Signed forward Lisa Harrison, forward Adrian Williams, guard Jaynetta Saunders, guard Kristen Veal, forward Tracy Reid, forward Plenette Pierson and guard Tamicha Jackson to free agent contracts		Placed center Nevriye Yilmaz on the Injured List with a sore lower back
		June 28	Placed forward Michaela Pavlickova on the Injured List with a sore lower back; Activated center Slobodanka Tuvic
April 28	Traded forward Petra Ujhelyi and guard Telisha Quarles to Detroit in exchange for guard Edwina Brown and forward Lenae Williams	July 2	Waived guard Charmin Smith; Placed forward Michaela Pavlickova on the suspended list; Placed center Slobodanka Tuvic on the Injured List with a right foot
April 29	Start of training camp		stress fracture; Signed free agent guard Edniesha Curry and center Sonja Mallory
April 30	30 Signed free agent guard Edniesha Curry, guard Anna DeForge,guard Iziane Castro- Marques, forward Elizabeth Pickney and forward Jerica Watson	July 2	Forward Adrian Williams named to WNBA All-Star Team in New York City
		July 12	Fifth Annual WNBA All-Star Game at
May 3	Waived forward Elizabeth Pickney and signed guard Gergana Slavtcheva and center	July 15	Madison Square Garden in New York City Waived center Nevriye Yilmaz; Placed center
	Nevriye Yilmaz		Sonja Mallory on the Injured List with a sprained right knee; Activated center
May 6	Signed guard Grace Daley to a free agent contract		Slobodanka Tuvic; Signed free agent guard Gergana Slavtcheva; Placed guard Gergana
May 5	Waived forward Jerica Watson		Slavtcheva on the Injured List with right
May 20	Signed free agent guard Dalma Ivanyi		elbow tendonitis
May 21	May 21 Waived forward Lenae Williams, guard Jaynetta Saunders and guard Edniesha Curry; Placed guard Grace Daley and guard Iziane Castro Marques on the Injured list	July 31	Traded guard Stacey Thomas to Detroit in exchange for guard Tamara Moore
		August 6	Placed forward Kayte Christensen on the Injured List with a dislocated left index
May 22	Start of regular season		finger; Placed guard Iziane Castro-Marques
May 24	Waived guard Gergana Slavtcheva; Signed free agent guard Felicia Ragland		on the injured list with a sprained right knee; Activated guard Gergana Slavtcheva; Activated center Sonja Mallory
May 27	Waived forward Tracy Reid; Signed free agent guard Stacey Thomas	August 15	Activated forward Kayte Christensen; Placed
June 2	Waived guard Dalma Ivanyi; Signed free		guard Gergana Slavtcheva on the Injured List with right elbow tendonitis
	agent forward Michaela Pavlickova; Activated guard Grace Daley from the Injured List	August 22	End of regular season
June 3	Placed guard Felicia Ragland on the		



HISTORY

May 3	Released G Sheila Lambert, released C Sonja Mallory	July 8	Activated F/C Adrian Williams from the injured list, placed C Lindsay Taylor on injured list with a strained right Achilles
May 4	Signed F Penny Gaylor		
May 6	Released G Edneisha Curry		Tendon, signed G Jae Cross, placed G Jae Cross on the injured list with
May 15	Released F Linda Frohlich, released G		right knee tendonitis
	Erika Valek	July 18	Activated G Jae Cross from the injured
May 19	Waived G Iziane Castro Marques, waived G Tonya Edwards, placed C Sahley		list, placed F/C Adrian Williams on the injured list with strained right knee
	Robinson on injured reserve with left knee tendonitis, placed G Edwina Brown on injured reserve with a ruptured left Achilles tendon	Antonio Silver Stars in exchange Adrian Williams, placed G Nikki N	Acquired F Gwen Jackson from the San Antonio Silver Stars in exchange for F/C Adrian Williams, placed G Nikki McCray on the injured list with tendonitis in
June 7	Activated C Ashley Robinson from injured		both knees
	reserve, placed C Lindsay Taylor on injured reserve with a strained right Achilles tendon	August 1	Activated G Nikki McCray from the injured list, placed F/C Kayte Christensen on the injured list with a sore lower back
June 26	Placed F/C Adrian Williams on injured reserved with a strained right knee, activate C Lindsay Taylor from the injured list	Sept. 1	Placed F Shereka Wright on the injured list with a right ankle sprain, activated F/C Kayte Christensen from the injured list
July 5	Released G Edwina Brown		

Media Guide 2013



2005 l	MERCURY TRANSACTIONS		
Feb. 11	Signed forward DeMya Walker to an offer sheet. As a restricted free agent, the Sacramento Monarchs matched and retained her rights.	June 29	Signed center Maria Stepanova.
			Traded forward Plenette Pierson to the Detroit Shock for Andrea Draft Pick.
March 6 S	Signed center Kamila Vodichkova as a restricted free agent. The Seattle Storm did not match the contract offer.		Waived Andrea Stinson.
		July 1	Activated forward Sandora Irvin from the injured list.
March 10	Signed Belinda Snell as a free agent.		Placed forward Kayte Christensen on the
April 4	Signed Rita Williams and Latoya Turner.	July 7	injured list with a sore lower back. Waived forward Kayte Christensen.
April 16	Drafted forward Sandora Irvin (3rd overall), forward Angelina Williams (18th overall) and	July 15	Placed guard Belinda Snell on the injured list
	guard Jamie Carey.		with a sore lower back.
April 24	Signed Tamara Moore, Jae Cross and Maria Villaroel.		Signed guard Niele Ivey to a seven-day contract.
April 28	Waived Jamie Carey and Latoya Turner.	July 22	Signed guard Niele Ivey to a second seven- day contract.
May 3	Waived Maria Villarroell.	July 26	Activated guard Belinda Snell from the injured
, 	Waived guard Jae Cross, guard Tamara Moore, guard Rita Williams and center Lindsay Taylor.	July 20	list.
			Placed forward Shereka Wright on the injured list with a sprained left wrist.
May 20	Added Lisa Harrison.	July 29	Signed guard Niele Ivey to a third seven-day
June 2	Activated forward Penny Taylor from the suspended list.	·	contract.
	Placed forward Angelina Williams on the injured list.	Aug. 12	Activated guard Shereka Wright from the injured list.
June 8	Activated forward Kamila Vodichkova from the suspended list.		Placed guard Angelina Williams on the injured list with left foot plantar fasciitis.
	Placed forward Sandora Irvin on the injured list.		Signed guard Niele Ivey to a fourth seven-day contract.
June 18	Activated forward Angelina Williams from the injured list.	Aug.18	Activated Angelina Williams from the injured list.
	Placed guard Belinda Snell on the injured list with a sore lower back.		Forward/center Maria Stepanova was placed on the suspended list.
June 25	Activated guard Belinda Snell from the injured list. Placed forward Gwen Jackson on the injured list with a sprained left knee.	Oct. 11	Named Paul Westhead the fifth head coach
		N. 15	in team history
		Nov. 16	Forward Ashley Robinson selected in expansion draft by Chicago Sky



2006 MERCURY TRANSACTIONS

Feb. 4	Signed and traded guard Anna DeForge to the Indiana Fever for guard Kelly Miller	June 1	Waived Tamicha Jacksonsigned Jen Derevjanik	
March 2	Signed Kristen Rasmussen	June 12	Cappie Pondexter named WNBA Player of the	
April 5	Drafted Cappie Pondexter and Crystal Smith		Week (Jun. 5-11)	
	acquired the draft rights to Ann Strother	June 15	Waived Mandisa Stevensonsigned Kayte	
April 12	Signed Constance Jinks and Tera Bjorklund		Christensen	
April 13	Signed Mandisa Stevenson	June 29	Bridget Pettis retired and joined Mercury coaching staffactivated Penny Taylor from	
April 19	Signed Jennifer Lacy		suspended list	
April 20	Signed Bridget Pettis	July 8	Diana Taurasi and Cappie Pondexter named	
May 24	Waived Gwen Jacksonsigned Tamicha Jacksonsigned LaToya Davis		Western conference reserves in 2006 WNBA All-Star Game presented by Vonage	
May 1	Waived LaToya Davis	Aug. 9	Announced Kamila Vodichkova will miss the	
May 2	Waived Constance Jinks		remainder of the season with a torn ACL and	
May 3	Signed Amber Hall		MCL in her right knee	
May 5	Waived Tera Bjorklund	Sept. 12	Named Hall of Famer Ann Meyers Drysdale the third general manager in team history	
May 13	Waived Amber Hallsigned Andrea Gardner			
May 18	Waived Shereka Wrighttraded Angelina Williams to Detroit for two third-round picks in 2007			

2007 N	MERCURY TRANSACTIONS		
Jan. 8	Selected Kelly Mazzante with the fifth overall	April 5	Waived Kamila Vodichkova
	pick in the Charlotte dispersal draft	April 25	Waived Michelle Campbell and Jocelyn Penn
Feb. 5	Re-signed Jen Derevjanik and Jen Lacy	April 26	Waived Charity Egenti and Yolanda Jones
Feb. 15	Re-signed Kelly Miller	April 30	Waived Natalie Nakase
Feb. 21	Traded Sandora Irvin to the San Antonio Silver Stars for a 2008 second-round pick	May 10	Waived Chloe Kerr and Carrie Moore
March 2	Announced that Kamila Vodichkova will miss	May 14	Waived Chrissy Givens
IVIdICII Z	the 2007 season due to pregnancy	May 17	Waived Tyresa Smith, Leah Rush and Mandisa Stevenson
March 7	Acquired Olympia Scott from the Indiana Fever for Ann Strother	May 18	Waived Crystal Smith and Sandy Kim
March 8	Re-signed Penny Taylor	June 21	Waived Adriana Moises
March 20	0 , ,	July 5	Signed Teana Miller to a seven-day contract
April 2	Acquired Kelly Schumacher from the New York Liberty for a 2008 second-round pick	July 15	Signed Teana Miller for the remainder of the season
April 4	Acquired Tangela Smith from the Minnesota Lynx for the draft rights to No. 1 overall pick Lindsey Harding	Nov. 7	Named Corey Gaines Head Coach

HISTORY



2008 MERCURY TRANSACTIONS

Feb. 8	Re-signed Teana McKiver (formerly Miller)	April 30	Waived Keke Tardy and Teiosha George
Feb. 15	Re-signed Kelly Miller	May 5	Waived Jaysie Chambers
Feb. 21	Re-signed Kelly Mazzante	May 6	Waived Kristen Newlin and Marscilla Packer
March 7	Re-signed Jen Derevjanik	May 7	Traded Leilani Mitchell to New York for 2009
March 10	Signed Le'Coe Willingham		third round pick
March 11	Re-signed Tangela Smith	May 11	Signed Allie Quigley
March 14	Signed Barbara Farris	May 12	Waived Dominique Carter
March 20	Re-signed Diana Taurasi	May 14	Waived LaQuita Owens
April 9	Selected La Toya Pringle with the	May 15	Waived Amy Lewis
T	No. 13 overall pick (first round) of the	May 16	Waived Teana McKiver
	2008 WNBA Draft	June 15 Waived Willnett Crockett	Waived Willnett Crockett
	Selected Leilani Mitchell with the No. 25 overall pick (second round) of the 2008 WNBA Draft	August 6	Signed Olympia Scott for remainder of 2008 season
	Selected Marscilla Packer with the No. 41 overall pick (third round) of the 2008 WNBA Draft		

2000 8	MERCURY TRANSACTIONS		
2009 N	MERCURY IRANSACIIONS		
Jan. 21	Signed Alison Bales	April 20	Signed Laurie Koehn and waived Kim Smith.
Jan. 30	Acquired Nicole Ohlde from Minnesota in		Renounced the rights to Sequoia Holmes
	exchange for Kelly Miller and LaToya Pringle Ma	May 13	Waived Jessica Adair
March 20	Acquired A'Quonesia Franklin and Kim Smith	May 18	Signed Murriel Page
	from Sacramento in exchange for Barbara FarrisWaived A'Quonesia Franklin	May 31	Waived Murriel Page
M. J. oc	•	June 2	Waived Yuko Oga
March 26	Acquired Temeka Johnson from Los Angeles in exchange for a 2010 first-round draft pick	June 3	Waived Alison Bales, Sha Brooks and Laurie Koehn, Claimed Ketia Swanier off
April 9	Selected DeWanna Bonner with the fifth over- all pick (first round) of the 2009 WNBA Draft		waivers from Connecticut
April 0	, , ,	July 14	Waived Allie Quigley
April 9	Addit (34til Overdil) ill tile tillia lodila ol tile	July 17	Signed Penny Taylor
		Dec. 8, '08	Selected Sequoia Holmes with the fifth pick in the dispersal draft of Houston Comets players

Signed Taylor Lilley



Feb. 26

2010 MERCURY TRANSACTIONS

Signed Ashley Paris

March 10	Signed Lenae Williams	April 16	Re-signed Temeka Johnson and Penny Taylor	
March 30	Acquired Candice Dupree from Chicago in a		to multi-year deals	
	three-team trade that sent Cappie Pondexter	May 3 W	Waived Tyra Grant	
	and Kelly Mazzante to New York.	May 11	Waived Nyeshia Stevenson and Ashley Paris	
April 5	Signed Sequoia Holmes Drafted Tyra Grant (24th overall) and Nyeshia Stevenson (36th overall) in the second and third rounds, respectively, of the 2010 WNBA draft.	May 12	Waived Yuko Oga and Lenae Williams	
April 8		July 23	Acquired Kara Braxton from Tulsa in exchange for Nicole Ohlde and a 2011 first round pick.	
		August 20	Signed Kara Braxton to a contract extension.	
		August 23	Signed Diana Taurasi to a contract extension.	

April 10

2011 N	IERCURY TRANSACTIONS		
Feb. 22 Feb. 23	Signed Lauren Ervin to a training camp contract Signed Amanda Thompson to a training camp contract	April 27	Signed Olayinka Sanni and Yuko Oga to training camp contracts Waived Lauren Ervin
Feb. 24	Signed free agents Marie Ferdinand-Harris and Nakia Sanford Signed Alexis Gray-Lawson	April 27 May 17 May 31	Waived Eatler Ervin Waived Erlana Larkins Waived Taylor Lilley and Brittany Spears
March 11 March 21	1 Signed Erlana Larkins to a training camp	June 2 August 4	Waived Yuko Oga Acquired Sidney Spencer from New York in exchange for Kara Braxton
April 11	contract oril 11 Drafted Brittany Spears (19th overall) in the second round and Tahnee Robinson (31st overall) in the third round of the 2011 WNBA Draft Traded Tahnee Robinson to Connecticut for a 2012 third round selection		Waived Olayinka Sanni Signed Krystal Thomas to a seven-day contract Signed Krystal Thomas for remainder of the season
April 15	Waived Amanda Thompson		

HISTORY



2012 MERCURY TRANSACTIONS

Waived Zane Tamane

May 25

Jan. 12	Acquired Andrea Riley from Tulsa in exchange for Temeka Johnson	May 29 June 2	Re-signed Krystal Thomas	
Feb. 2	Acquired Alexis Hornbuckle via sign-and-trade deal sending Phoenix's 2013 second round pick to Minnesota	July 1 July 5	Re-signed Andrea Riley Waived Andrea Riley Signed Lynetta Kizer to 7-day contract	
Feb. 28	Acquired Chardé Houston from Minnesota via sign-and-trade and the Lynx's 2012 second	July 12	Signed Lynetta Kizer to a second 7-day contract	
	round draft pick (18th overall) in exchange for	August 9	Signed Dymond Simon to 7-day contract	
. "	the Mercury's second round pick (12th overall)	August 22	Signed Briana Gilbreath to 7-day contract	
April 5	Signed assistant coach Earl Cureton	August 23	Signed Dymond Simon to a second 7-day	
March 29	, , ,		contract	
while playing in Euroleague (torn left ACL)	August 29	Signed Briana Gilbreath to a second 7-day		
	April 13 Signed Chastity Reed, Dymond Simon, Zane Tamane, and Brittney Thomas to training camp contracts		contract	
		August 31	Signed Lynetta Kizer to rest of season contract, waived Alexis Gray-Lawson	
April 16	Selected Samantha Prahalis (sixth), C'eira Ricketts (24th), Christine Flores (30th) and	Sept. 5	Signed Briana Gilbreath to a third 7-day contract	
~	Amanda Johnson (33rd) in the WNBA Draft	Sept. 11	Waived Avery Warley	
May 3	Waived Brittney Thomas	Sept. 12	Signed Briana Gilbreath to a fourth 7-day	
May 8	Waived C'eira Ricketts and Christine Flores		contract, re-signed Dymond Simon to rest of	
May 16	Waived Amanda Johnson, Chastity Reed,		season contract	
	Andrea Riley, Dymond Simon and Krystal Thomas	Sept. 21	Re-signed Candice Dupree to a multi-year contract extension	

Pick 7 15

Pick 8 9

24

25

3

4



HISTORY

MERCURY DRAFT PICKS

1997 Pl	ayer Al	locations	- Januar	y 22
---------	---------	-----------	----------	------

- 1. Jennifer Gillom
- 2. Michele Timms

College

University of Mississippi

Australia

1997 Elite Draft - February 27	College	Rd.
1. Bridget Pettis	Florida	1
2. Nancy Lieberman-Cline	Old Dominion	2
1997 Draft - April 27	College	Rd.
1. Toni Foster	Iowa	1
2. Tia Jackson	Iowa	2

1997 Final Allocations - May 22

1. Marlies Askamp

4. Monique Ambers

2. Tara Williams

3. Umeki Webb

Colle	ege

Arizona State

North Carolina State

Germany Auburn

1998 Draft - April 29	College	Rd.	Pick
1. Maria Stepanova	Russia	1	8
2. Andrea Kuklova	Slovakia	2	18
3. Brandy Reed	Southern Mississippi	3	28
4. Karen Wilkins	Howard	4	38

1999 Draft - May 4	College	Rd.	Pick	
1. Edna Campbell	Texas	1	10	
2. Clarissa Davis-Wrightsil	Texas	2	22	
3. Lisa Harrison	Tennessee	3	34	
4 Amanda Wilson	Louisiana Tech	4	46	

2000 Draft - April 25	College	Rd.	Pick
1. Adrian Williams	USC	2	21
2. Tauja Catchings	Illinois	3	37
3. Shantia Owens*	Kentucky	4	53

^{*} Traded to the Miami Sol in exchange for Miami's fourth round draft pick in 2001 WNBA Draft.

2001 Draft - April 20	College	Rd.	Pick
1. Kristen Veal	Australia	1	13
2. Ilona Korstine	Russia	2	29
3. Tere Williams	Virginia Tech	3	45
4. Carolyn Moos	Stanford	4	53
5. Megan Franza	Washington	4	61

HISTORY



MERCURY DRAFT PICKS (CONTINUED)

2002 Draft - April 19	College	Rd.	Pick
1. Tootie Shaw	Wichita State	2	25
2. Kayte Christensen	UCSB	3	40
3. Amba Kongolo	N. Carolina Central	4	56
2003 WNBA Dispersal Draft – April 24	College	Rd.	Pick
1. Tamicha Jackson	Louisiana Tech	1	4
2003 Draft - April 25	College	Rd.	Pick
1. Plenette Pierson	Texas Tech	1	4
2. Petra Ujhelyi	South Carolina	2	16
3. Telisha Quarles	Virginia	3	31
4. Marion Jones	North Carolina	3	33
2004 WNBA Dispersal Draft – January 6	College	Rd.	Pick
1. Penny Taylor	Australia	1	1
2004 WNBA Draft - April 17	College	Rd.	Pick
1. Diana Taurasi	Connecticut	1	1
2. Chandi Jones	Houston	1	8
3. Ashley Robinson	Tennessee	2	14
4. Maria Villarroel	Oklahoma	3	27
2005 WNBA Draft - April 16	College	Rd.	Pick
1. Sandora Irvin	Texas Christian	1	3
2. Angelina Williams	Illinois	2	18
3. Jamie Carey	Texas	3	31
2006 WNBA Draft - April 16	College	Rd.	Pick
1. Cappie Pondexter	Rutgers	1	2
2. Liz Shimek**	Michigan State	2	18
3. Mistie Williams**	Duke	2	21
4. Crystal Smith	lowa	3	32
**Draft rights traded to the Houston Comets f	or 15th overall pick Ann Str	other	
2007 WNBA Draft - April 4	College	Rd.	Pick
1. Lindsey Harding**	Duke	1	1
2. Tyresa Smith	Delaware	2	18
3. Leah Rush	Oklahoma	3	28
4. Chrissy Givens	Middle Tennessee	3	31
5. Emily Westerberg	Arizona State	3	37
**Draft rights traded to the Minnesota Lynx fo	r Tangela Smith		



HISTORY

MERCURY DRAFT PICKS (CONTINUED)

2008 WNBA Draft - April 9	College	Rd.	Pick
1. LaToya Pringle	North Carolina	1	13
2. Leilani Mitchell	Utah	2	25
3. Marscilla Packer	Ohio State	3	41
2009 WNBA Draft – April 9	College	Rd.	Pick
1. DeWanna Bonner	Auburn	1	5
2. Sha Brooks	Florida	3	31
3. Jessica Adair	George Washington	3	34
2010 WNBA Draft – April 8	College	Rd.	Pick
1. Tyra Grant	Penn State	2	24
2. Nyeshia Stevenson	Oklahoma	3	36
2011 WNBA Draft – April 11	College	Rd.	Pick
Brittany Spears	Colorado	2	19
2. Tahnee Robinson**	Nevada	3	31
**T. I. I	l (C	1 . 1 . 1	IN MAIDA D

^{**}Traded to the Connecticut Sun in exchange for Connecticut's third round pick in the 2012 WNBA Draft

2012 WNBA Draft – April 16 1. Samantha Prahalis 2. C'eira Ricketts 3. Christine Flores	College Ohio State Arkansas Missouri	Rd. 1 2 3	Pick 6 24 30
4. Amanda Johnson	Oregon	3	33
2013 WNBA Draft – April 15 1. Brittney Griner 2. Nikki Greene	College Baylor Penn State	Rd. 1 3	Pick 1 26



WNBA HISTORY

League:

Women's National Basketball Association

League Office:

645 Fifth Ave; New York, NY 10022

WNBA Teams:

EASTERN CONFERENCE

Atlanta Dream Chicago Sky Connecticut Sun Indiana Fever New York Liberty Washington Mystics

WESTERN CONFERENCE

Los Angeles Sparks Minnesota Lynx Phoenix Mercury San Antonio Silver Stars Seattle Storm Tulsa Shock

History:

On April 24, 1996, women's basketball announced "We Got Next" as the NBA Board of Governors approved the concept of a Women's National Basketball Association (WNBA) to begin play in June 1997.

Since that day in 1996, there have been many firsts for the WNBA:
Val Ackerman — the first president of the WNBA
Sheryl Swoopes — the first player signed to the WNBA
Cynthia Cooper — the league's first Most Valuable Player
Houston Comets — the first WNBA champions
Lisa Leslie — the first WNBA player to dunk (July 30 2002 vs. Miami)
Lauren Jackson — the first international player to win MVP (2007)
Candace Parker — the first rookie to earn the league's MVP honor (2008)
Sylvia Fowles — the first goaltending call (June 3, 2008 vs. L.A.)

The inaugural WNBA season tipped off on June 21, 1997, with the New York Liberty taking on the Los Angeles Sparks at the Great Western Forum in Inglewood, Calif. A crowd of 14,284 watched as Sparks guard Penny Toler scored the first basket in WNBA history. The Liberty defeated the Sparks, 67-57.

Fifteen years later, in a rematch of those same two teams at Staples Center in Los Angeles, the increased skill, talent, and athleticism of WNBA players was evident as the Sparks, led by center/forward Candace Parker, defeated the Liberty 96-91. In 2011, the league also selected its "Top 15 Players of All Time." Voting was conducted among fans, media, and current players and coaches. Those named to the list were Sue Bird, Tamika Catchings, Cynthia Cooper, Yolanda Griffith, Becky Hammon, Lauren Jackson, Lisa Leslie, Ticha Penicheiro, Cappie Pondexter, Katie Smith, Dawn Staley, Sheryl Swoopes, Diana Taurasi, Tina Thompson, and Teresa Weatherspoon,

A Growing Game:

The influence of the WNBA can be seen in the explosive growth of organized women's basketball over the past 14 seasons. An estimated 100 million women play basketball worldwide, and the league reflects this trend, featuring 15 international players from six countries and territories at the start of the 2011 season. Female AAU youth basketball participation has increased 277 percent since 1991 (from 28,840 to 108,758 players). Female high school basketball participation has increased 17 percent since 1991 (from 387,802 to 456,967 players). And female NCAA basketball participation has increased 43 percent since 1991 (from 10,551 to 15,096 players).



Key Personnel:

Laurel J. Richie - President Renee Brown - Chief of Basketball Operations and Player Relations Christine Godleski - Chief Operating Officer Jamin Dershowitz – General Counsel Dee Kantner - Supervisor of Officials

Key Players:

Top veterans: Seimone Augustus (Lynx), Sue Bird (Storm), Rebekkah Brunson (Lynx), Swin Cash (Sky), Tamika Catchings (Fever), Tina Charles (Sun), Katie Douglas (Fever), Candice Dupree (Mercury), Sylvia Fowles (Sky), Becky Hammon (Silver Stars), Lindsey Harding (Dream), Lauren Jackson (Storm), Asiha Jones (Sun), Crystal Langhorne (Mystics), Angel McCoughtry (Dream), Maya Moore (Lynx), Candace Parker (Sparks), Cappie Pondexter (Liberty), Diana Taurasi (Mercury), Penny Taylor (Mercury), Tina Thompson (Storm), Lindsay Whalen (Lynx), Sophia Young (Silver Stars).

Rising young stars: Matee Ajavaon (Mystics), Danielle Adams (Silver Stars), DeWanna Bonner (Mercury), Liz Cambage (Shock), Essence Carson (Liberty), Renee Montgomery (Sun), Epiphanny Prince (Sky), Danielle Robinson (Silver Stars), Courtney Vandersloot (Sky), Kia Vaughn (Liberty)

Key Stats:

Ball size: 28.5" (high school and NCAA women's) 3-point line: 20' 61/4" (International) Length of game: Four 10-minute quarters

All-Star Game:

The San Antonio Silver Stars and the AT&T Center hosted the 2011 WNBA All-Star Game presented by adidas in San Antonio on Saturday, July 23, 2011.

The first WNBA All-Star Game was held in New York at Madison Square Garden in 1999. The Garden also hosted the event in 2003 and in 2006. Washington's Verizon Center (2002, 2007) is the other venue to host the game multiple times. Other All-Star Games were played in Phoenix (2000), Orlando (2001), and at Mohegan Sun Arena in Uncasville, Conn. (2009). Due to the Olympics, no All-Star Game was held in 2004 and 2008, although Radio City Music Hall in New York City was the site of an exhibition game on August 5, 2004, as the U.S. National Team, comprised mainly of WNBA greats, faced a squad of WNBA All-Stars in "WNBA vs. USA Basketball: The Game at Radio City." In 2010, the WNBA held a special event called "WNBA vs. USA Basketball: The Stars at the Sun" at Mohegan Sun Arena in order to accommodate the FIBA World Championship schedule.

Inspiring Women:

The Inspiring Woman Award is an annual honor that celebrates an individual who, on a daily basis, demonstrates her ability to inspire others through her commitment, passion and dedication to work, family, and community. Past honorees include Emmy-award winning news anchor Katie Couric (2011), U.S. Ambassador to the United Nations Susan Rice (2010), Emmy-award winning journalist Cokie Roberts (2009), Good Morning America's Robin Roberts (2008), Secretary of State Condoleezza Rice (2007), and the WNBA All-Decade Team (2006).

Dawn Staley Award:

The Dawn Staley Community Leadership Award was announced in 2006 and is now presented annually to the player who best exemplifies the characteristics of a leader in the community and reflects Staley's contagious leadership, spirit, charitable efforts, and love for the game. Winners include Chardé Houston (2010), Chamique Holdsclaw (2009), Tamika Raymond (2008), and Tamika Catchings (2007). A member of the WNBA's All-Decade Team, Staley, who retired following the 2006 season, established herself as one of the greatest ambassadors in women's basketball history, while also demonstrating outstanding leadership qualities as a coach on the collegiate level and as a philanthropist and humanitarian.

HISTORY



Marketing:

The WNBA maintains marketing, promotional, and media partnerships with a variety of top companies, each with varying levels of activation and integration in league operations.

Marketing and Promotional Partners: adidas, American Express, Bacardi, BBVA, Boost Mobile, CieAura, Coca-Cola,
Deuca Brand, EA Sports, Catarada, Canaral Mills Mileating, Crowning

Deuce Brand, EA Sports, Gatorade, General Mills/Wheaties, Growums, Hayworth, HP, InterContinental Hotels Group (IHG) Hotels, Jamba Juice, NewTek, Nike, Panasonic, Pepperidge Farm, Pirate's Booty, Russell Athletic, Sanofi Aventis, Sanofi Pasteur, Spalding

Media Partners: USA Today, Parenting Group, Essence, Heart & Soul

The WNBA's marketing partners utilize the league to support women's sports and reach its strong fanbase of women, families, and young girls through advertising in WNBA nationally televised games, national promotions, player endorsements, and special events.

On Aug. 22, 2011 the WNBA and Boost Mobile, an industry leader in no-contract wireless service, announced a landmark multiyear marketing partnership that makes Boost Mobile the first leaguewide marquee partner of the WNBA. As the league's most prominent partner, Boost Mobile is tied closely to the WNBA brand on a national level. As part of this partnership, the Boost Mobile brand is prominently featured on the front of the game jerseys of 10 teams. Additionally, special programming highlighting the "WNBA's Top 15 Moments presented by Boost Mobile" is included as part of the league's 15th season celebration.

The WNBA has an extensive, highly integrated relationship with adidas. The sporting goods and apparel giant has served as the official outfitter of the WNBA, having unveiled new uniforms across the league in 2007 and again in 2011. In 2008, adidas became the first-ever presenting partner of the WNBA's entire postseason, including both the playoffs and Finals, and was the presenting partner for the 2011 WNBA All-Star Game.

Five WNBA teams have entered the league's Marquee Partnership program, which includes multiyear deals featuring branded sponsorship of game jerseys – the Phoenix Mercury partnering with LifeLock, the Los Angeles Sparks with Farmers Insurance Group, the Seattle Storm with Microsoft search engine Bing, the New York Liberty with Foxwoods Resort Casino, and the Washington Mystics with Inova Health System.

Attendance/TV Ratings:

In 2011, WNBA attendance increased for the fifth consecutive year and regular-season TV viewership on ESPN2 reached its highest level since 2005, as fans responded to one of the most compelling seasons in the league's 15-year history.

Viewership for the league's showcase events also increased. Viewership for the WNBA All-Star Game on ABC was up 46 percent vs. the last All-Star on ABC in 2009 (there was no All-Star Game in 2010). Viewership for the 2011 WNBA Finals was up four percent over the 2010 championship series. U.S. ratings for the first round of the 2011 WNBA Draft on ESPN increased 47 percent vs. the first round of 2010 Draft on ESPN2.

The WNBA's broadcast coverage in 2011 included more than two dozen high-definition regular-season playoffs and Finals games on ESPN2 and ABC, as well as 70 regular-season games and up to six playoff games on NBA TV. In addition, all WNBA games were available online via WNBA LiveAccess unless: (a) They were televised on ABC or ESPN2 – in which case they streamed live on ESPN3.com and were later archived to WNBA.com, or (b) Their game window fell within a national broadcast window on ABC or ESPN2.

In July 2007, the WNBA signed a new, eight-year TV deal with ESPN that tipped off in 2009 and runs through 2016, the WNBA's 20th season. The agreement, which calls for ABC, ESPN, and ESPN2 to telecast WNBA games, includes rights fees, a first for any women's professional team sports league in the U.S.

Digital/Social Media:

WNBA Digital assets continued to increase in popularity as WNBA.com saw continued growth during the 2011 season, with daily unique visits up 13 percent and overall visits up 11 percent. WNBA games streamed online at WNBA.com via LiveAccess saw a 55 percent increase in unique users. In terms of social media, the WNBA YouTube channel experienced a 35 percent increase in video views this season. The WNBA Facebook page (www.Facebook.com/wnba) saw an 11 percent increase in fans.

Global Reach:

The WNBA has a wide impact on overseas markets. In 2011, WNBA games and programming reached a record 203 countries in 25 languages. In addition, for the sixth consecutive year, fans around the globe are able to view WNBA action via live Webcasts on WNBA.com.

End-of-season 2011 WNBA rosters featured 15 international players from seven countries and territories. Among the league's international contingent are the three-time MVP, Seattle Storm forward/center Lauren Jackson (Australia), the Indiana Fever's Tammy Sutton-Brown (Canada), the San Antonio Silver Stars' Sophia Young (St. Vincent), the Los Angeles Sparks' Ticha Penicheiro (Portugal), and Tulsa's Liz Cambage (Australia), whom the Shock selected with the No. 2 overall pick in the 2011 Draft.



WNBA Draft:

The 2012 WNBA Draft presented by Boost Mobile took place on April 16 at ESPN headquarters in Bristol, Conn. It was the second straight year in which the league's draft was held on the ESPN campus. The Los Angeles Sparks selected Stanford University forward Nnemkadi Ogwumike as the No. 1 overall pick. The Seattle Storm selected Shekinna Stricklen second, the Minnesota Lynx tabbed Devereaux Peters third, the Tulsa Shock chose Glory Johnson fourth, and the San Antonio Silver Stars took Jantel Lavender fifth to round out the first five selections. In 2011, Maya Moore, selected No. 1 overall by the Lynx, went on to become the fifth top pick in the past six seasons to win Rookie of the Year honors.

Ownership:

Six WNBA teams now fall under the independent ownership model: the Atlanta Dream, Chicago Sky, Connecticut Sun, Los Angeles Sparks, Seattle Storm, and Tulsa Shock.

The Tulsa Shock (formerly Detroit), which began play in Tulsa in 2010, is owned by Tulsa Pro Hoops L.L.C. The Connecticut Sun, which began operation in 2003 after relocating from Orlando, is owned by the Mohegan Tribe. The Chicago Sky is owned by Michael Alter.

Entering the 2012 season, 10 women also serve as majority or minority owners of WNBA teams: Dr. Sheila Johnson (Washington Mystics); Paula Madison, Kathy Goodman and Carla Christofferson (Los Angeles Sparks); Mary Brock and Kelly Loeffler (Atlanta); and Dawn Trudeau, Ginny Gilder, and Lisa Brummel of Force 10 Hoops L.L.C. (Seattle Storm). A 10th, musical artist Michelle Williams, formerly of "Destiny's Child," is a minority owner of the Chicago Sky.

Key Highlights:

WNBA player to become part owner of a team when she joined the existing ownership group of the Los Angeles Sparks led by Paula Madison and investors Kathy Goodman and Carla Christofferson.

In 2010, Tina Thompson of the Los Angeles Sparks became the all-time scoring leader with 6,413 points, surpassing her former teammate, Lisa Leslie (6,263) who retired following the 2009 season.

Tina Charles won the 2010 WNBA Rookie of the Year award after averaging 15.5 ppg, 11.7 rpg, and 1.7 bpg, while also setting league records for most rebounds (398) and doubles-doubles (22) in a season.

Lauren Jackson won the 2010 WNBA MVP presented by Kia Motors award and also took home 2010 WNBA Finals MVP honors.

Jackson also became the third player to earn WNBA MVP honors three times (2003, 2007, 2010), joining the Sparks' Lisa Leslie (2001, 2004, 2006) and the Houston Comets' Sheryl Swoopes (2000, 2002, 2005). Houston's Cynthia Cooper earned the award twice (1997, 1998). The others to capture MVP honors are the Sacramento Monarchs' Yolanda Griffith (1999), the Sparks' Candace Parker (2008, when she became the first rookie in league history to earn the award), and the Phoenix Mercury's Diana Taurasi (2009).

Lisa Leslie of the Los Angeles Sparks became the first – and only – WNBA player to capture the regular-season, All-Star, and Finals MVP awards in the same season (2001).

Candace Parker became the first WNBA player to win Rookie of the Year and Most Valuable Player in the same season (2008). The first selection in the 2008 WNBA Draft, she earned both honors after leading the league in double-doubles and rebounds per game, while also ranking second in blocks per game and fourth in points per game.

Lauren Jackson became the WNBA's youngest (26 years, 77 days) and fastest (209 games) to score her 4,000th career point on July 27, 2007. Diana Taurasi subsequently surpassed Jackson as the fastest to 4,000 points in terms of fewest games played when she reached the milestone on July 27, 2009 in just 197 games.

Taurasi rewrote the WNBA scoring records in 2006 when she led the league with 25.3 points per contest, became the first WNBA player to top 800 points in a single season (860), and the single-season mark for three-point field-goals (121), and the single-game mark for points (47, a number later equaled by the Storm's Lauren Jackson in 2007).

Sheryl Swoopes, who earned MVP and Defensive Player of the Year honors in 2000 and 2002, recorded the league's first triple-double (14 points, 15 rebounds, 10 assists) vs. the Detroit Shock on July 27, 1999.

Lisa Leslie became the first player to dunk in a WNBA game when she did so on July 30, 2002 versus the Miami Sol. Candace Parker, also of the Sparks, was the second, dunking versus the Indiana Fever on June 22, 2008.

WNBA Cares:

Through the WNBA Cares initiative, the league is deeply committed to creating programs that improve the quality of life for all people, with a special emphasis on promoting health and wellness, youth and family development, and education. WNBA teams and players donate countless dollars and hours each year through league programs including WNBA FIT, Breast Health Awareness, and WNBA Green.





WNBA TIMELINE

April 24, 1996	Women's basketball announces "We Got Next" as the NBA Board of Governors approves the concept of a WNBA.
August 7, 1996	Val Ackerman is named first president of the WNBA.
October 23, 1996	Houston Comets forward Sheryl Swoopes becomes the first player signed by the WNBA.
October 30, 1996	WNBA announces eight teams to compete in the inaugural season – Charlotte, Cleveland, Houston, Los Angeles, New York, Phoenix, Sacramento and Utah.
January 22, 1997	The league's first 16 players are allocated to teams, an elite group comprised of Olympians and collegiate stars.
April 19, 1997	WNBA and Spalding introduce the league's official orange-and-oatmeal game ball during WNBA Pre-Draft Camp at Disney's Wide World of Sports complex in Orlando.
April 28, 1997	Tina Thompson is the first No. 1 draft pick, selected by the Houston Comets in the inaugural WNBA Draft.
June 21, 1997	The New York Liberty and the Los Angeles Sparks tip-off the first WNBA game at the Great Western Forum in Los Angeles. Sparks guard Penny Toler scores the league's first basket at 19:01. New York wins 67-57.
June 23, 1997	Utah Starzz becomes first team to pass the 100-point mark in a 102-89 victory over the Los Angeles Sparks.
July 2, 1997	New York Liberty center Rebecca Lobo wins her 100th consecutive personal victory when the Liberty defeat the Houston Comets 70-67. Winning streak comprises Lobo's 35-0 senior season at the University of Connecticut, 60-0 as member of U.S. Olympic Team and 5-0 as a member of the Liberty. The streak ends at 102.
August 30, 1997	The Houston Comets become the first WNBA Champions, employing the unstoppable Cynthia Cooper and a suffocating defense for a 65-51 victory over the New York Liberty at The Summit.
October 1, 1997	The WNBA announces that franchises in Detroit and Washington will join the fold as expansion teams for the 1998 season.
April 22, 1998	The league announces the addition of expansion teams in Orlando and Minnesota for the 1999 season, bringing the total number of teams to 12.
June 19, 1998	Los Angeles Sparks center Lisa Leslie sets a WNBA record by pulling down 21 rebounds in the Sparks' victory over the New York Liberty.
June 21, 1998	Lisa Leslie notches her seventh-straight double-double, setting a WNBA record.
July 18, 1998	Houston's Cynthia Cooper becomes the first player to reach 1,000 points during Comets' 75-44 rout of the Sacramento Monarchs.
July 29, 1998	Sacramento Monarchs guard Ticha Penicheiro dishes out 16 assists in a 75-67 loss vs. the Cleveland Rockers to set a WNBA record.
August 29, 1998	In Game 2 of the WNBA Finals, the Houston Comets, trailing the Phoenix Mercury 1-0 in the best-of-three series, erases a 12-point deficit in the final 7:24 to force overtime. Houston wins the series and claims its second of four titles.
April 29, 1999	The WNBA and WNBPA reaches final accord as the league's first Collective Bargaining Agreement is signed.
June 7, 1999	WNBA announces the addition of four expansion teams for the 2000 season – Indiana, Miami, Portland and Seattle. The WNBA family now includes 16 teams.
June 29, 1999	The Sacramento Monarchs and the Minnesota Lynx combine for a WNBA-record 21 three-pointers (10 by Sacramento, 11 by Minnesota) in the Monarchs' 86-72 victory over the Lynx.
July 14, 1999	Whitney Houston sings the National Anthem in front of an electrified crowd on hand at Madison Square Garden to witness the Inaugural WNBA All-Star Game. The West defeats the East 79-61 and Lisa Leslie is named MVP.
July 27, 1999	Sheryl Swoopes records the WNBA's first triple-double with 15 points, 14 rebounds and 10 assists in an 85-46 win over Detroit at the Compaq Center.
September 4, 1999	New York Liberty guard Teresa Weatherspoon nails a shot from beyond the midcourt line with 2.4 seconds remaining to give the Liberty a 68-67 victory over the Houston Comets in Game 2 of the WNBA Finals. The shot sends the series to a decisive Game 3, which the Comets win to claim their third straight WNBA title.
June 7, 2000	Cleveland Rockers forward Eva Nemcova ends her record-streak of 66 consecutive free throws with a miss against Orlando. Nemcova did not miss from the foul line from June 14, 1999 to June 5, 2000.
July 17, 2000	The West defeats the East 73-61 at the 2000 WNBA All-Star Game, hosted by the Phoenix Mercury at America West Arena. Houston's Tina Thompson captures MVP honors.
August 25, 2000	Cleveland Rockers guard Suzie McConnell Serio is named the recipient of the first Kim Perrot Sportsmanship Award presented by American General, named in honor of Houston's Kim Perrot, who died of cancer in 1999.



August 26, 2000	Cynthia Cooper turns in a clutch performance to earn her fourth WNBA Finals MVP as the Houston Comets claim fourth straight title by defeating the New York Liberty. In Game 1 at Madison Square Garden, Cooper converts a crucial three-point play with 25.4 seconds remaining to push the Comets' lead to five. In Game 2, she scores six of her 25 points in overtime and nine of Houston's final 18 points. It marks Cooper's last appearance in the WNBA Finals. She retires as the WNBA's all-time scoring leader.
June 2, 2001	Houston's Van Chancellor becomes first WNBA coach to record 100 victories as the Comets defeat the Detroit Shock 74-73.
June 7, 2001	Utah Starzz center Margo Dydek records the WNBA's second triple-double, setting a league record for blocked shots in the process as her 12 points, 11 rebounds and 10 blocks leads Utah to an 82-79 win over Orlando.
July 3, 2001	Washington and Seattle battle through quadruple overtime – the longest game in WNBA history – before the Mystics edge the Storm 72-69.
July 7, 2001	Minnesota Lynx guard Katie Smith sets the WNBA single-game scoring record with a 46-point performance, including six three-pointers, in a 100-95 overtime loss to Los Angeles.
July 14, 2001	The West wins the 2001 WNBA All-Star Game in Orlando, defeating the East 80-72. Lisa Leslie earns her second All-Star MVP award.
July 30, 2001	Lisa Leslie scores her 2,538th point to become the WNBA's career scoring leader, surpassing Cynthia Cooper.
August 10, 2001	Katie Smith scores 22 points in Minnesota's 65-51 win over Seattle to break the WNBA single-season scoring record of 686 points set by Cynthia Cooper in 1999.
August 11, 2001	Los Angeles becomes the first team to go undefeated at home for an entire season, finishing 16-0 at the STAPLES Center.
August 27, 2001	The Charlotte Sting, after dropping the opener of the Eastern Conference Finals at home, go into Madison Square Garden and take both games against the Liberty to derail New York's hopes of making a third consecutive trip to the WNBA Finals. Charlotte advances to the Finals after a 1-10 season start.
September 1, 2001	The Los Angeles Sparks claim their first WNBA Championship to give the city of Los Angeles a sweep of professional basketball titles in 2001. Lisa Leslie becomes the first WNBA player to capture all three MVP awards in the same season, joining NBA greats Shaquille O'Neal, Michael Jordan and Willis Reed as the only pro hoopsters to accomplish this feat.
	Sparks coach Michael Cooper becomes the first person to claim NBA and WNBA titles, having won five championships as a player with the Lakers.
September 1, 2001	The WNBA welcomes its 10 millionth fan prior to Game 2 of the WNBA Finals at the STAPLES Center.
November 13, 2001	The Seattle Storm win the first pick in the 2002 WNBA Draft in the inaugural WNBA Draft Lottery.
June 4, 2002	Katie Smith becomes the WNBA's all-time career leader for three-pointers (233), surpassing Cynthia Cooper (232).
June 5, 2002	Teresa Weatherspoon becomes the first WNBA player to record 1,000 assists during the Liberty's 60-59 victory over the Detroit Shock at Madison Square Garden.
June 8, 2002	The Orlando Miracle and the Cleveland Rockers square off for the longest game in WNBA history. The Miracle claims a 103-99 victory in the 2:57 contest that spans three overtime periods.
June 22, 2002	Utah Starzz forward Natalie Williams records the first 20/20 performance in WNBA history when she scores 22 points and grabs 20 rebounds in Utah's 77-61 win over the Sacramento Monarchs at ARCO Arena.
July 15, 2002	The West earns its fourth straight victory in the 2002 WNBA All-Star Game in Washington, D.C., edging the East 81-76. Lisa Leslie takes All-Star MVP honors for the second straight year and third time in her career.
July 22, 2002	Lisa Leslie becomes the first WNBA player to record 3,000 points during the Sparks' 92-84 victory over Orlando at the STAPLES Center. Leslie records 24 points and 21 rebounds (tying the league record she set on 6/19/98) in the victory.
July 30, 2002	Lisa Leslie becomes the first WNBA player to dunk in a game when she throws down a one-handed breakaway layup with 4:44 remaining in the first half in Los Angeles' 82-73 loss to Miami at the STAPLES Center.
August 9, 2002	Margo Dydek becomes the first WNBA player to record 500 career blocks.
August 15, 2002	Washington Mystics forward Chamique Holdsclaw becomes the first player to lead the league in both scoring (19.9 ppg) and rebounding (11.6 rpg) in a single season.
August 29, 2002	Los Angeles Sparks rookie guard Nikki Teasley nails the game-winning shot in the waning seconds of Game 2 of the WNBA Finals to give the Sparks their second consecutive WNBA Championship, defeating the New York Liberty.
	Lisa Leslie earns WNBA Finals MVP honors for the second straight year.
October 8, 2002	The NBA Board of Governors votes to restructure the WNBA to allow individual team ownership, to allow teams to be owned by non-NBA owners and to be located in non-NBA markets.
October 21, 2002	The WNBA announces that the Miracle will be relocated from Orlando to a city to be designated by the WNBA.

November 27, 2002 The Miami Heat organization elects not to assume ownership of the Sol.



December 5, 2002	The WNBA announces that the Utah Starzz will relocate to San Antonio for the 2003 season.
December 30, 2002	The Portland Trailblazers organization elects not to assume ownership of the Fire.
January 10, 2003	San Antonio announces "Silver Stars" as its official team name.
January 28, 2003	The Connecticut Sun join the WNBA for 2003, as the Mohegan Tribe of Indians become the first non-NBA owner in league history. The Orlando Miracle become the Connecticut Sun.
April 24, 2003	The WNBA holds the second annual Draft Lottery and a Dispersal Draft to disseminate players from the Miami Sol and Portland Fire. The Cleveland Rockers win the lottery, while the Detroit Shock make Ruth Riley, formerly of the Sol, the first selection in the Dispersal Draft.
April 25, 2003	At 3 a.m., the WNBA and the WNBAPA sign the league's second Collective Bargaining Agreement. The agreement is for four years, with a league option for a fifth, and gives WNBA players the first free agency rights in the history of women's professional team sports.
April 25, 2003	The league holds the 2003 WNBA Draft, and Cleveland takes Mississippi State's LaToya Thomas as the first overall pick.
May 23, 2003	Chamique Holdsclaw breaks the WNBA record for rebounds in a game grabbing 24 in the Washington Mystics season- opening win over the Charlotte Sting. She also added 22 points and become the first WNBA player to record two 20- point, 20-rebound performances in a career.
June 7, 2003	Seattle Storm center Lauren Jackson becomes the youngest player in WNBA history to reach the 1,000 point milestone at age 22.
June 10, 2003	Minnesota's Katie Smith becomes the first WNBA player to record 300 three-point field goals in her career.
July 12, 2003	The West captures its fifth straight WNBA All-Star victory at New York's Madison Square Garden by defeating the East All-Stars 84-75, while Los Angeles's Nikki Teasley earns MVP honors.
August 25, 2003	Nikki Teasley finishes the year averaging 11.5 points, 6.3 assists, and 5.1 rebounds becoming the first player in WNBA history to average more than ten points, five assists, and five rebounds in a season.
September 14, 2003	Seattle's Lauren Jackson becomes the first international player to win the WNBA's Most Valuable Player award.
September 16, 2003	The Detroit Shock win their first WNBA title against the Los Angeles Sparks in front of a sell-out crowd and record attendance of 22,076.
	Detroit's Ruth Riley records a career high 27 points in Game Three and earns the series MVP.
September 23, 2003	Rebecca Lobo, one of three original WNBA players, (together with Sheryl Swoopes and Lisa Leslie) signed by the league, retires after a seven-year career.
December 3, 2003	The Phoenix Mercury win the first pick in the WNBA Draft in the 2004 WNBA Draft Lottery.
December 17, 2003	The Board of Governors announces three rules changes. The three-point line moves from 19' 9" to 20' 6¼", and the lane is widened from 12' to the NBA width of 16'. The 30-second shot clock resets to 20 seconds (as opposed to 30 seconds under the previous rule) when a defensive foul or other defensive violation occurs with less than 20 seconds remaining on the shot clock.
January 6, 2004	The WNBA holds a Dispersal Draft to disseminate the players from the Cleveland Rockers. The Phoenix Mercury select forward Penny Taylor with the first overall selection.
April 17, 2004	The league holds the 2004 WNBA Draft, and Phoenix takes the University of Connecticut's Diana Taurasi as the #1 overall pick.
June 17, 2004	Ticha Penicheiro passes Teresa Weatherspoon to take over the number one spot in career assists.
July 29, 2004	Lisa Leslie scores her 4,000th career point and becomes the first WNBA player to reach the milestone.
August 2-31, 2004	The WNBA stops play to give players the opportunity to compete in the 2004 Olympic Games in Athens, Greece.
August 5, 2004	USA Basketball defeats the WNBA All-Stars 74-58 as the two teams face-off in the historic game at Radio City Music Hall in New York City. The game was a send off for the US Women's National Team as they prepared to compete in the 2004 Olympic Games in Athens.
September 10, 2004	Lisa Leslie records the WNBA's third triple-double, tying Margo Dydek's record for blocked shots in the process as her 29 points, 15 rebounds and 10 blocked shots leads Los Angeles to an 81-63 victory over the Detroit Shock.
October 12, 2004	The Seattle Storm win their first WNBA title against the Connecticut Sun before a sell-out crowd of 17,072. For the first time in WNBA history, all three games of the WNBA Finals were sell-outs.
	Seattle guard Betty Lennox averaged 22.3 points for the three games on her way to earning the series MVP.
December 1, 2004	The Charlotte Sting beat the odds to win the first pick in the 2005 WNBA Draft in the fourth annual WNBA Draft Lottery. Charlotte had only a 9.7 percent chance of capturing the first pick.



February 15, 2005

Media Guide 2013

NBA Commissioner David Stern announces that the WNBA will be expanding to Chicago for the 2006 season. The February 8, 2005

Chicago Sky becomes the second WNBA team to be owned and run by an entity outside of the NBA. In 2003, the

Connecticut Sun became the first independently owned and operated WNBA team. Donna Orender is appointed by David Stern as the second president of the WNBA.

The league holds the 2005 WNBA Draft, and Charlotte takes the University of Minnesota center Janel McCarville as the April 16, 2005

#1 overall pick.

Sheila Johnson, co-founder of Black Entertainment Television, becomes the WNBA's first African-American female May 24, 2005

owner when she joined Ted Leonsis' Lincoln Holdings LLC, which in turn purchased the Washington Mystics from

Washington Wizards' owner Abe Pollin.

Katie Smith becomes the first woman in U.S. basketball history to score 5,000 points in her professional career (WNBA July 13, 2005

and ABL).

August 18, 2005 Anne Donovan becomes the first female WNBA coach – and fourth overall in the league – to win 100 games.

September 18, 2005 Sheryl Swoopes becomes the first three-time WNBA Most Valuable Player in league history.

September 20, 2005 The Sacramento Monarchs clinch the 2005 WNBA Championship, bringing the city of Sacramento their first basketball

The Minnesota Lynx beat the odds to win the first pick in the 2006 WNBA Draft in the fifth annual WNBA Draft Lottery. October 24, 2005

Minnesota had only a 16.7 percent chance of capturing the first pick.

February 1, 2006 The WNBA announces the 2006 WNBA Draft and Pre-Draft Camp will be held in Boston, site of the NCAA Women's Final Four. The WNBA events will conclude a week-long celebration of women's basketball emanating from Boston.

April 5, 2006 The league holds the 2006 WNBA Draft, and Minnesota takes the Louisiana State University's Seimone Augustus as the

#1 overall pick.

The WNBA All-Decade Team is selected by fans, a panel of national and WNBA-market media and the league's current June 13, 2006

> players and coaches. The team is comprised of the 10 best and most influential players from its first 10 years of play. Players named were: Sue Bird, Tamika Catchings, Cynthia Cooper, Yolanda Griffith, Lauren Jackson, Lisa Leslie, Katie Smith, Dawn Staley, Sheryl Swoopes and Tina Thompson. Van Chancellor, who led the Houston Comets to consecutive

WNBA championships in the league's first four seasons, was named the WNBA's Coach of Decade.

June 23, 2006 In a game against the San Antonio, Los Angeles Sparks center Lisa Leslie scores the 5,000th point in her WNBA career

and becomes the first player in WNBA history to reach that milestone.

July 12, 2006 The 2006 WNBA All-Star Game takes place at New York City's Madison Square Garden. Four rookies - Seimone

Augustus, Cappie Pondexter, Sophia Young and Candice Dupree – are named All-Stars. The East squad, led by All-Star MVP Katie Douglas of the Connecticut Sun, earns its first-ever victory with a 98-82 decision. Off the court, the inaugural All-Star Salute: Celebrating Inspiration Luncheon is a key highlight of the festivities as former Secretary of State

Madeleine Albright is the keynote speaker.

Diana Taurasi scores a WNBA single-game record 47 points in a triple-overtime game against Houston. Taurasi would August 10, 2006

also finish the 2006 season with new WNBA records for most points in a single-season (860) and highest scoring

average in a single season (25.3).

August 30, 2006 As part of the League's 10th Anniversary season, the WNBA Greatest Moment presented by AOL.com is unveiled

during Game 1 of the 2006 WNBA Finals. Fans, who were able to log on to www.aol.com/wnba, voted Teresa Weatherspoon's half-court, buzzer-beater – a shot that propelled the New York Liberty to victory in Game 2 of the 1999 WNBA Finals and on to a deciding Game 3 against the Houston Comets – as their favorite moment in the WNBA's 10-

year history.

Lisa Leslie of the Los Angeles Sparks is named MVP for the third time in her career after having also earned the honor September 3, 2006

in 2001 and 2004. Leslie joined the Houston Comets' Sheryl Swoopes as the only players in WNBA history to capture MVP honors three times.

September 9, 2006 The 2006 WNBA Finals see the Detroit Shock earn their second league championship when they topped the

Sacramento Monarchs in the first WNBA Finals match up ever to reach a fifth and deciding game. The historic game featured a sellout crowd of 19,671 at Joe Louis Arena in Detroit, the second highest Finals crowd in WNBA history.

Detroit's Deanna Nolan is named Finals MVP.

October 26, 2006 The Phoenix Mercury wins the sixth annual Draft Lottery and earns the top pick in the 2007 WNBA Draft. It marks the

first time that the team whose odds of winning the top pick were mathematically the smallest actually came away with

the #1 pick.

November 7, 2006 The WNBA announces the creation of the Dawn Staley Community Leadership Award. The award will be presented to

the player who best exemplifies the characteristics of a leader in the community and will reflect Staley's contagious

leadership, spirit, charitable efforts and love for the game.

E. Goodman and Carla J. Christofferson.

December 7, 2006

January 23, 2008

January 28, 2008

consist of sky blue and red.

HISTORY

The WNBA Board of Governors approves the sale of the Los Angeles Sparks to an investment group led by Katherine



December 13, 2006 The Charlotte Bobcats Organization announces that it will no longer operate the Charlotte Sting. The WNBA holds a Dispersal Draft to disseminate the players from the Charlotte Sting. The Chicago Sky select guard January 8, 2007 Monique Currie with the first overall selection. Rule changes are announced for the 2007 season and include the following: the backcourt rule requires offensive January 30, 2007 teams to bring the ball across the mid-court line within eight seconds rather than 10 seconds: the timeout rule requires that officials grant requests for a timeout (full or 20-second) by a player in the game or the head coach; and the teams will now be able to designate 11 active players and up to two inactive players on playoff rosters, with the ability to activate any inactive players on a game-by-game basis. January 31, 2007 The WNBA Board of Governors approves the sale of the Houston Comets to Hilton Koch/Hilton Acquisitions, LLC. February 16, 2007 Electronic Arts announces that six WNBA players are featured in a new videogame NBA STREET Homecourt. Sue Bird, Tamika Catchings, Lauren Jackson, Lisa Leslie, Sheryl Swoopes and Diana Taurasi are the first female professional athletes to ever be featured and go head-to-head with their male counterparts in a videogame. March 31, 2007 Former University of Texas Head Coach Jody Conradt becomes the inaugural recipient of the WNBA Inspiring Coach Award April 4, 2007 The 2007 WNBA Draft presented by adidas takes place in Cleveland, marking the second straight year that the draft was held immediately following the NCAA Women's Division I Championship Game and conducted in the same city as the Final Four. The Phoenix Mercury make Lindsey Harding the top overall pick before trading her to the Minnesota Lynx in exchange for Tangela Smith. The fast-paced draft earned a place in league history when Jessica Davenport, the second overall pick, was subsequently traded from San Antonio to New York in exchange for all-star guard Becky Hammon and a future selection. It marked the first time in WNBA history that the top two picks were traded on Draft Day. July 15, 2007 The 2007 WNBA All-Star Game, the league's eighth such contest, is played in front of a sellout audience on July 15 at the Verizon Center in Washington, D.C. A crowd of 19,487 fans witnessed the East defeat the West, 103-99, as Cheryl Ford of the Detroit Shock clinched the MVP honors. A key highlight of the All-Star festivities in 2007 was the second annual All-Star Salute: Inspiring Women Luncheon, featuring keynote speaker and Secretary of State Dr. Condoleezza Rice July 15, 2007 Signaling a major milestone in its second decade, the WNBA reaches an eight-year agreement with ESPN to have ABC, ESPN and ESPN2 televise games through the 2016 season. The agreement was announced in conjunction with the 2007 WNBA All-Star Game by Donna Orender, WNBA President, and John Skipper, ESPN Executive Vice President, Content. The agreement extends the WNBA's relationship with ESPN, which began with the league's inaugural season in 1997, to 20 seasons. July 24, 2007 Seattle's Lauren Jackson scores 47 points in a 97-96 overtime loss to the Washington Mystics, tying Diana Taurasi for the WNBA record for most points in a single game. Lauren Jackson scores her 4,000th career point during a 89-75 win over the Indiana Fever, becoming the youngest and July 27, 2007 fastest player in league history to reach the milestone. Jackson reaches the milestone in 209 games. Lauren Jackson is named MVP of the league for the second time in her career after having also earned the honor in September 5, 2007 2003. Jackson led the WNBA in scoring, rebounding and double-doubles and was also named the WNBA's Player of the Week on five occasions. Jackson joined Lisa Leslie, Sheryl Swoopes and Cynthia Cooper as the only players in WNBA history to capture multiple MVP honors. September 16, 2007 The 2007 WNBA Finals see the Phoenix Mercury win their first-ever championship behind the play of Diana Taurasi, Penny Taylor and Cappie Pondexter, who was named Finals MVP. The Mercury capped the most exciting WNBA season ever by defeating the defending champion Detroit Shock in five games. It marked the first time that a the WNBA Championship has been won on the road, and Mercury head coach Paul Westhead became the first head coach to win both a WNBA title and an NBA title (1980, Los Angeles Lakers). Total attendance for the 2007 WNBA Finals between the Phoenix Mercury and the Detroit Shock was 74,178, establishing a new all-time WNBA Finals record. In addition, Game 5's crowd of 22,076 at The Palace of Auburn Hills tied the all-time, single-game attendance record for the WNBA Finals (also set on Sept. 16 2003 of the 2003 WNBA Finals, Los Angeles at Detroit). October 17, 2007 WNBA President Donna Orender announces that the City of Atlanta was awarded a WNBA expansion team for the 2008 season. The new team will be owned and operated by Atlanta businessman J. Ronald Terwilliger. October 23, 2007 The Los Angeles Sparks win the seventh annual Draft Lottery and earned the top pick in the 2008 WNBA Draft. The Sparks won the lottery for the first time in franchise history, after tying the Minnesota Lynx for fewest wins in 2007.

commencing with the 2008 season and continuing through 2013.

The Atlanta expansion franchise unveils their team name, logo and colors. The Atlanta Dream's color scheme will

The WNBA and the WNBAPA sign the league's third collective bargaining agreement covering six seasons,



January 29, 2008	Rule changes are announced for the 2008 season and include the following: the inbounding rule will permit a player to pass the ball anywhere (frontcourt or backcourt) on the court during the final minute of the fourth period and the final minute of any overtime period; players not occupying lane spaces shall now remain behind the three-point line (above the free-throw line extended) during free-throws; and instant-replay rules will now require automatic video reviews by the officiating crew in the case of flagrant fouls that result in ejections and other player altercations.
February 6, 2008	The WNBA holds an Expansion Draft to build the inaugural roster of the Atlanta Dream. The Dream selected one player from each team, including Betty Lennox, Katie Feenstra, Erika DeSouza and Kristin Haynie. The Dream also orchestrated trades for Iziane Castro Marques and Ivory Latta.
February 28, 2008	Force 10 Hoops, L.L.C., the entity owned by Seattle businesswomen and civic leaders Anne Levinson, Ginny Gilder, Lisa Brummel and Dawn Trudeau, purchases the Seattle Storm. Seven WNBA teams now fall under the independent ownership model: the Atlanta Dream, Chicago Sky, Connecticut Sun, Houston Comets, Los Angeles Sparks, Seattle Storm and Washington Mystics.
April 4, 2008	North Carolina State Head Coach Kay Yow is honored with the WNBA's Inspiring Coach Award during the Women's Final Four activities in Tampa, Florida.
April 9, 2008	The 2008 WNBA Draft presented by adidas takes place in Tampa, marking the third year that the draft was held immediately following the NCAA Women's Division I Championship Game and conducted in the same city as the Final Four. Candace Parker, Sylvia Fowles and Candice Wiggins were selected as the top three overall picks.
May 17, 2008	Candace Parker of the Los Angeles Sparks nearly posts a triple-double in her pro debut on vs. Phoenix. She had 34 points, 12 rebounds and 8 assists. Her 34 points broke the record for a rookie in a debut game.
May 29, 2008	On May 29 in a double-overtime loss at Indiana, Candace Parker becomes the first player in WNBA history to record a 5x5, which is total of five or more in five different categories. Parker had 16 points, 16 rebounds, six blocks, five assists and five steals.
June 6, 2008	Tina Thompson of the Houston Comets becomes just the second player in WNBA history to reach the 5,000 point milestone, joining Lisa Leslie.
June 22& 24, 2008	Candace Parker dunks in back-to-back games, joining Lisa Leslie as the only players to have dunked in a WNBA game.
June 28, 2008	Lisa Leslie of the Los Angeles Sparks becomes the first WNBA player to record 3,000 career rebounds.
July 30, 2008	Robin Roberts, co-anchor of ABC News' Good Morning America, is honored as the recipient of the 2008 WNBA Inspiration Award. Roberts is the keynote speaker at the WNBA Inspiring Women Luncheon in San Francisco, an event that also honored the U.S. Olympic Women's Basketball Team and served as a final send-off to the Beijing for the Olympic Games.
July 28-Aug. 27, 2008	The WNBA stops play to give players the opportunity to compete in the 2008 Olympic Games in Beijing, China. The U.S. Olympic Women's Basketball Team defeated Australia in the gold medal game, while Russia defeated China for the bronze. The United States has now won four consecutive Olympic gold medals.
August 31, 2008	Katie Smith of the Detroit Shock reaches the 5,000 career point milestone, joining Lisa Leslie and Tina Thompson.
September 5, 2008	Ticha Penicheiro of the Sacramento Monarchs becomes the first player in WNBA history to record 2,000 career assists.
October 3, 2008	Los Angeles Sparks forward Candace Parker is named the Hanns-G 'Go Beyond' Rookie of the Year as well as the WNBA Most Valuable Player presented by T-Mobile. It marks the first time a rookie won both awards in the same year. The top overall pick in the 2008 WNBA Draft, Parker capped a season in which she also earned All-WNBA First Team honors, two Hanns-G 'Go Beyond' Rookie of the Month Awards (May and July), one Player of the Week Award (Aug. 31) and the Peak Performer Rebounding Award.
October 5, 2008	The 2008 WNBA Finals see the Detroit Shock sweep the San Antonio Silver Stars in three games. The Shock earned their third championship in six years. Detroit's Katie Smith was named Finals MVP.
December 2, 2008	The League announces that the Houston Comets, an original member of the WNBA, would suspend operations.
December 9, 2008	The WNBA holds a Dispersal Draft of the Houston Comets players. Teams drafted in inverse order of their regular- season finish in 2008.
	The Atlanta Dream selected Sancho Lyttle with the first pick, the Washington Mystics chose Matee Ajavon with the second selection and the Chicago Sky took Mistie Williams with the third pick.
December 9, 2008	The Atlanta Dream win the eighth annual WNBA Draft Lottery and earned the top pick in the 2009 WNBA Draft. The

odds for the first time in WNBA history.

overtime period.

February 5, 2009

winning team had 420 chances out of 1,000 to receive the first overall selection. The lottery went exactly according to

The WNBA Board of Governors votes to allow the expanded use of instant replay by game officials. The two modifications will allow referees to use instant replay 1.) to determine at any point during a game whether a field goal was correctly scored as a two- or three-point field goal, and, for the purposes of awarding the correct number of free throws, whether a shooter was fouled while taking a two- or three-point attempt and 2.) when the game clock malfunctions during a play concluding with no time remaining on the clock (0:00) at the end of any quarter or

April 8, 2010

HISTORY



April 7, 2009	University of Tennessee head coach Pat Summit is named the recipient of the WNBA's Inspiring Coach Award.
April 9, 2009	The 2009 WNBA Draft presented by adidas takes place at the NBA Entertainment studios in Secaucus, NJ. Angel McCoughtry, Marissa Coleman and Kristi Toliver were selected as the top three overall picks.
May 13, 2009	WNBA LiveAccess, a new feature on WNBA.com that provides fans with free access to more than 200 live game Webcasts, is launched and allows fans around the world to access live game Webcasts on individual team Web sites.
June 1, 2009	The Phoenix Mercury announces a groundbreaking marquee partnership with LifeLock to launch the first-ever branded jersey in WNBA or NBA history. The LifeLock name will appear on the front of Phoenix Mercury player jerseys and on warm-up suits through the 2011 season.
June 5, 2009	The Los Angeles Sparks reach an agreement with the Farmer's Insurance Group of Companies to become the second team to secure a marquee partnership and wear branded jerseys. The Farmer's Insurance Group of Companies name and logo will appear on player jerseys.
June 14, 2009	Tamika Raymond is named the recipient of the 2009 Dawn Staley Community Leadership Award.
July 17, 2009	Sue Bird of the Seattle Storm reaches the 3,000-point plateau, becoming just the third player in league history to score 3,000 points and hand out 1,000 career assists. (Shannon Johnson and Vickie Johnson)
July 29, 2009	Cokie Roberts, political commentator for ABC News, senior news analyst for NPR News, and bestselling author, is honored as the recipient of the 2009 WNBA Inspiration Award. Roberts served as the keynote speaker at the WNBA Inspiring Women Luncheon in Chicago.
August 10, 2009	Lisa Leslie of the Los Angeles Sparks becomes the first player in WNBA history to record 6,000 career points.
August 15, 2009	Lauren Jackson of the Seattle Storm scores her 5,000th point against the Atlanta Dream, becoming the youngest and fastest player in league history to reach the milestone. Jackson joins Lisa Leslie, Tina Thompson and Katie Smith as the WNBA's 5,000 point scorers.
September 5, 2009	Diana Taurasi of the Phoenix Mercury scores her 4,000th point, eclipsing Lauren Jackson as the youngest and fastest player in league history to reach the milestone. Taurasi accomplishes the feat in 197 games.
September 26, 2009	Lisa Leslie tallies 22 points and 9 rebounds in the final game of her WNBA career as the Los Angeles Sparks are defeated by the Phoenix Mercury in the Western Conference Finals. Leslie had previously announced that 2009 would be her final season, and retires as the all-time WNBA leader in points (6,263) and rebounds (3,307).
September 29, 2009	The Mercury's Diana Taurasi wins the WNBA Most Valuable Player Award presented by Kia Motors, marking the first MVP honor of her professional career. Taurasi tallied 20.4 points per game and recorded 20+ points in 20 games in 2009.
October 9, 2009	The Phoenix Mercury defeats the Indiana Fever to clinch the WNBA Championship for the second time in three years. Finals MVP Diana Taurasi, Cappie Pondexter and Penny Taylor led the Mercury and held off a late rally by the tenacious Indiana Fever for a 94-86 victory in the deciding Game 5. The 2009 WNBA Finals also featured three sellouts plus the highest total attendance figure (82,018) in WNBA Finals history. Overall, average attendance for the 2009 WNBA Playoffs increased 18.5% over 2008 (9,979 vs. 8,420).
October 20, 2009	The Detroit Shock relocates to Tulsa, Oklahoma under the ownership of Bill Cameron, David Box and Tulsa Pro Hoops, LLC. Nolan Richardson is named the team's general manager and head coach.
October 29, 2009	Kathy Betty becomes managing partner of the Atlanta Dream after the investment group Dream Too, LLC purchases the team from Terwilliger.
November 5, 2009	The Minnesota Lynx win the ninth annual WNBA Draft Lottery and earned the top pick in the 2010 WNBA Draft. Minnesota had 428 chances out of 1,000 to receive the first overall selection by virtue of owning New York's combinations (261) in addition to its own (167).
November 20, 2009	The Maloof Family announces that they will no longer operate the Sacramento Monarchs.
December 4, 2009	The WNBA Competition Committee and Board of Governors approves the expanded use of instant replay by game officials in the following situations: 1.) To determine at any point during the game whether a 24-second shot clock violation occurred prior to the release of a successful field goal attempt or prior to a foul being committed and 2.) To determine during the last minute of regulation play and the last minute of any overtime period which player last touched the ball prior to it going out-of-bounds or whether the ball was last touched simultaneously by two opponents.
December 14, 2009	The WNBA holds a Dispersal Draft of the Sacramento Monarchs players. The New York Liberty selected Nicole Powell with the first pick while the Minnesota Lynx chose Rebekkah Brunson second and the Connecticut Sun took DeMya Walker with the third selection. The Chicago Sky selected Courtney Paris and the San Antonio Silver Stars took Laura Harper to round out the top five picks. Teams drafted in inverse order of their regular-season finish in 2009.
January 23, 2010	The Tulsa franchise, with new ownership that brought the team from its former home in Detroit, announces it will keep the name "Shock," and unveils a new logo and color scheme featuring black, red and gold.

The 2010 WNBA Draft presented by adidas takes place at the NBA Entertainment studios in Secaucus, NJ. Tina Charles, Monica Wright, Kelsey Griffin, Epiphanny Prince and Jayne Appel, respectively, were the top five selections.



May 15, 2010

August 8, 2010

August 13, 2010

August 15, 2010

September 7, 2010

league history.

games played.

new logo - tip-off their first game in Tulsa, Oklahoma.

double-doubles and total rebounds in a single season.

Media Guide 2013

	combined total of 78 points set a WNBA record for most total points by two players in the same post-season game.
September 16, 2010	The Seattle Storm won the 2010 WNBA championship by defeating the Atlanta Dream 87-84 in Game 3 of the WNBA Finals in Atlanta's Philips Arena. The Storm swept the Dream 3-0 in the best-of-five series and Seattle center Lauren Jackson, the league's regular season MVP, was named MVP of The Finals. It is the Storm's second championship and first since 2004.
December 3, 2010	Donna Orender steps down as WNBA President to launch her own marketing, media and strategy company.
February 28, 2011	As part of WNBA Live - Manchester 2011 – a new, multiyear partnership between the Manchester (Eng.) City Council and the NBA, WNBA and USA Basketball – it is announced that the Atlanta Dream will participate in the first WNBA game played in Europe. The game is set for May 29, 2011 vs. Standard Life Team GB (Great Britain's national team) at Manchester Evening News Arena. The partnership will promote women in sport and encourage participation in team sports.
March 3, 2011	At a press conference at the AT&T Center in San Antonio, the WNBA announces that the Silver Stars will host the 2011 All-Star Game for the first time in franchise history. The contest, set for Saturday, July 23, is to be the second WNBA All-Star Game played in a Western Conference venue and the first since the 2000 game was held in Phoenix.
March 8, 2011	In honor of Women's History Month and International Women's Day, the WNBA officially announced plans to celebrate its 15th season. Among those would be the selection of the Top 15 Players and the Top 15 Moments in league history. Key among other planned celebrations would be a nationally televised game (ESPN2) in which the New York Liberty would visit the Los Angeles Sparks on June 21, fifteen years to the date of the league's inaugural game in 1997 featuring those same two teams.
March 28, 2011	Sheryl Swoopes, 40, returns to the WNBA, signing to play with the Tulsa Shock after a two-year hiatus. An inaugural member of the WNBA and a member of the league's All-Decade Team selected in 2006, Swoopes resume includes four WNBA championships as a member of the Houston Comets (1997-2000), three league MVP awards (2000, '02, '05) and three Defensive Player of the Year honors (2000, '02, '03).
April 7, 2011	The Washington Mystics sign a marquee partnership with Inova Health System, becoming the fifth WNBA team to have such a partnership. Players will wear Inova Hospital System's name and logo on the front of their home and away jerseys during the 2011 WNBA season.
April 7, 2011	The WNBA and partner adidas unveiled new uniforms for all 12 teams featuring Revolution 30 technology and women's basketball specific TECHFIT base layers.
April 11, 2011	The WNBA becomes the first professional sports league to conduct its annual Draft at ESPN headquarters in Bristol, Conn. The Minnesota Lynx made Maya Moore the top overall selection of the 2011 WNBA Draft presented by adidas. Australian native Elizabeth Cambage, selected second by the Tulsa Shock, and Courtney Vandersloot, tapped third by the Chicago Sky, rounded out the top three picks.
April 21, 2011	Laurel J. Richie, a veteran of more than three decades in consumer marketing, corporate branding, public relations and corporate management, is appointed President of the WNBA, NBA Commissioner David Stern announced. Laurel leaves her post as Senior Vice President and Chief Marketing Officer for Girl Scouts of the USA to join the WNBA.
June 21, 2011	The Los Angeles Sparks host the New York Liberty at STAPLES Center in the WNBA's 15th Anniversary Game, played 15 years to the day of the league's inaugural matchup between the same two teams in LA. The Sparks win, 96-91.
July 23, 2011	In honor of the WNBA's 15th season, the league unveiled its "Top 15 Players of All Time" during a halftime ceremony live on ABC at the 2011 WNBA All-Star Game presented by adidas. With consideration given to on-court performance and ability, leadership, sportsmanship, and community service, as well as to contributions to team success and women's basketball, voting was conducted by fans, select national and WNBA-market media, and by current players and coaches. The players named were: Sue Bird, Tamika Catchings, Cynthia Cooper, Yolanda Griffith, Becky Hammon, Lauren Jackson, Lisa Leslie, Ticha Penicheiro, Cappie Pondexter, Katie Smith, Dawn Staley, Sheryl Swoopes, Diana Taurasi, Tina Thompson, and Teresa Weatherspoon.

The newly relocated Shock – complete with new ownership, a new head coach in Nolan Richardson, new colors and a

Tina Thompson surpasses Lisa Leslie's WNBA career scoring mark of 6,263, making her the highest scoring player in

Phoenix's Tangela Smith plays in her 411th career game, breaking Vickie Johnson's previous record for most career

In a game against Indiana, rookie Tina Charles of the Connecticut Sun sets WNBA single-season records for most

Atlanta's Angel McCoughtry scores a WNBA Playoffs record 42 points in Game Two of the Eastern Conference Finals, a

105-93 victory over the New York Liberty. In that same game, New York's Cappie Pondexter tallies 36 points. Their

August 9, 2011

HISTORY

In a road game at the Phoenix Mercury, Minnesota Lynx all-stars Lindsay Whalen and Seimone Augustus become the

35th and 36th players to to surpass the 3,000-point mark for their respective careers, but the first pair of teammates to



	and soft papers to to surpass the 3,000-point mark for their respective careers, but the first pair of teammates to eclipse the mark in the same game. In the process, Augustus also tied the Mercury's Diana Taurasi as the fastest player in WNBA history to reach 3,000 (151 games).
August 22, 2011	The WNBA and Boost Mobile, an industry leader in no-contract wireless service, announced a landmark multiyear marketing partnership that made Boost Mobile the first league-wide marquee partner of the WNBA. As part of the deal, the Boost Mobile brand logo was subsequently featured on the front of the game jerseys of 10 of the WNBA's 12 teams. It marked the first time the WNBA had a league partner with jersey branding for multiple teams throughout the season other than adidas, the league's official outfitter.
October 2, 2011	Despite falling to the host Minnesota Lynx in Game 1 of the WNBA Finals, Atlanta Dream forward Angel McCoughtry set Finals records for points in a quarter (19 in the third), points in a half (27 in the second), and consecutive points (14 from late in the first half into the third quarter).
October 5, 2011	The Atlanta Dream's Angel McCoughtry surpasses the WNBA Finals record (set by her in 2010) for most points in a single game with 38 in a loss to the host Minnesota Lynx.
October 7, 2011	In a celebration of its 15th season, the WNBA and partner Boost Mobile unveiled the Top 15 Moments in league history as voted by fans. The top moment was Teresa Weatherspoon's half-court shot at the buzzer to win Game 2 of the 1999 WNBA Finals for the New York Liberty and send that series to a decisive third game. Ranking second was the WNBA's first ever game (NY Liberty at LA Sparks, June 21, 1997); third was Sparks' center Lisa Leslie throwing down the first dunk in WNBA history in the first half of a game vs. the Miami Sol.
October 7, 2011	The Minnesota Lynx captured their first WNBA title with a 73-67 win over the Atlanta Dream. Lynx guard/forward Seimone Augustus was named Finals MVP after leading the Lynx to a sweep in the best-of-five series. Augustus posted 22 points and seven assists in Game 1 and had a franchise-playoff record 36 points in Game 2, including 15 in the fourth quarter.
April 16, 2012	The 2008 WNBA Draft presented by Boost Mobile took place at ESPN headquarters in Bristol, CT, marking the second straight year that the draft was held on the campus of the league's broadcast partner. Stanford's Nnemkadi Ogwumike (Sparks), Tennessee's Shekinna Stricklen (Storm), Notre Dame's Devereaux Peters (Lynx), Tennessee's Glory Johnson (Shock), and Miami's Shenise Johnson (Silver Stars) were the top five picks.
June 3, 2012	Angel McCoughtry of the Atlanta Dream sets the WNBA's single-game mark for most successful free throws without a miss, going 17-for-17 vs. Chicago.
June 15, 2012	With a win over Phoenix on June 15, the defending champion Minnesota Lynx set a WNBA record for the best start to a season, going 10-0 out of the gate before being upended by Seattle.
June 16, 2012	Already the WNBA's career steals leader, Tamika Catchings also took over the top spot in league history for career free throws made when she hit six of eight from the charity stripe against Chicago.
June 17, 2012	Connecticut's Tina Charles, with 23 points and 22 rebounds at Atlanta, became the first player in WNBA history to log three 20-20 games in a career.
July 14-Aug. 15, 2012	The WNBA temporarily stops play to give players the opportunity to compete in the 2012 Olympic Games in London. The U.S. Olympic Women's Basketball Team – comprised of 12 WNBA players – defeated France in the gold medal game. The win gave the United States women their fifth consecutive Olympic gold medal and, dating back to the bronze medal game in 1992, stretched the team's winning streak to 41 games.
Sept. 18, 2012	Already the WNBA's all-time leading scorer, Tina Thompson (Seattle) became the first player in the history of the league to surpass 7,000 career points with her jump shot at the 9:03 mark of the second quarter of the Storm's victory over visiting Chicago at KeyArena. The milestone capped a season in which Thompson also became the first WNBA player to top 15,000 minutes played and 2,450 field goals made.
Aug. 28, 2012	A put-back basket against San Antonio by Minnesota Lynx center McWilliams-Franklin, moved the 14-year veteran and six-time All-Star into first place on the WNBA's career list for offensive rebounds, surpassing the 1,049 of Yolanda Griffith.
Sept. 22, 2012	Temeka Johnson of the Tulsa Shock finished the regular season with the league's best single-season mark in history for three-point FG percentage (.531, 34 of 64). On the same day, Ticha Penicheiro of the Chicago Sky plays the final game of her career and, with two assists, increases her WNBA career record to 2,599.
Sept. 26, 2012	The WNBA Draft Lottery (to determine the order of selection of the 2013 WNBA Draft) was held for the first time at ESPN's studios in Bristol, Conn., live during the 6 p.m. ET edition of SportsCenter. The Phoenix Mercury ultimately won the top pick, followed in succession by the Chicago Sky, Tulsa Shock, and Washington Mystics.
Oct. 21, 2012	Indiana defeated the defending champion Minnesota Lynx 3-games-to-1, giving the Fever its first WNBA championship in franchise history. Following Game 4, an 87-78 home win at Indianapolis' Bankers Life Fieldhouse, Indiana forward Tamika Catchings was named MVP of the WNBA Finals presented by Boost Mobile. Catchings, a three-time Olympic gold medalist and the league's 2011 MVP, averaged 22.3 points, 6 rebounds, and 2 steals during the Finals.



HISTORY

Media Guide 2013

Dec. 13, 2012

Following the league's Board of Governor's Meeting, the WNBA announces it will implement new rules regarding flopping and defensive three-seconds, while also extending the three-point line from 20 feet, 6 1/4 inches to 22 feet, 1 3/4 inches, consistent with the distance inherent in all FIBA competitions. The rules will go into effect beginning with the 2013 season.

March 28, 2013

The WNBA and ESPN announce an extension of their partnership for another six years, paving the way for WNBA games to be televised on ABC, ESPN, and ESPN2 through 2022. The announcement, made by John Skipper, President of ESPN, Inc. and Co-Chairman of the Disney Media Networks, and Laurel J. Richie, WNBA President, extends the WNBA's television relationship with ESPN to 26 years. With the deal, up to 30 live games will be televised on ABC, ESPN or ESPN2 each season, including exclusive telecasts of the WNBA Finals presented by Boost Mobile.

March 28, 2013

On the same day as the WNBA and ESPN announce an extension of their partnership, the league also introduced a new brand identity. The refreshed identity reflects how far the level of play has come in 16 years as stronger, more agile players have made the game more competitive. The cornerstone of the new WNBA visual identity is a more modern "Logowoman" – the player silhouette within the logo - that better embodies the athleticism and diversity of current WNBA players while leveraging the distinctive orange-and-oatmeal color scheme of the league's iconic game ball.

April 15, 2013

For the first time in the WNBA's 17 seasons, the league's Draft is televised live in primetime. The 2013 WNBA Draft presented by State Farm takes place for the third straight year at ESPN headquarters in Bristol, Conn., this time airing live at 8 p.m. ET on ESPN2. One of the most anticipated draft classes in league history is led by the "3 to See" – Brittney Griner of Baylor, Elena Delle Donne of Delaware and Notre Dame's Skylar Diggins. The Phoenix Mercury select Griner with the No. 1 overall pick; the Chicago Sky then take Delle Donne with the No. 2 selection and the Tulsa Shock claim Diggins third.





ALL-TIME PLAYOFF RESULTS

1997 WNRA	SEMIFINALS VS	NEW YORK LIBERTY
199/ WINDA	JEIVIIFIINALJ VJ.	NEW TORK LIDERTT

NO.	W-L	DATE	SITE	PHO/OPP	SERIES	HIGH SCORER	HIGH REB.	SCORER	ATTENDANCE
1.	L	8/28	AWA	41-59	0-1	Askamp/Gillom 9	Gillom 7	Lobo 16	16,751

1998 WNBA SEMIFINALS VS. CLEVELAND ROCKERS

NO.	W-L	DATE	SITE	PHO/OPP	SERIES	PHOENIX HIGH SCORER	PHOENIX HIGH REB.	OPP. HIGH SCORER	ATTENDANCE
1.	W	8/22	AWA	78-68	1-0	Gillom 21	Gillom 5	Fijalkowski 20	11,631
2.	L	8/24	Gund	66-67	1-1	Gillom 27	Gillom 10	Edwards 18	10,465
3.	W	8/25	Gund	71-60	2-1	Pettis 27	Pettis 11	Fiialkowski 17	8.420

1998 WNBA FINALS VS. HOUSTON COMETS

NO.	W-L	DATE	SITE	PHO/OPP	SERIES	PHOENIX HIGH SCORER	PHOENIX HIGH REB.	OPP. HIGH SCORER	ATTENDANCE
1.	W	8/27	AWA	54-51	1-0	Gillom 15	Griffiths 12	Cooper 29	13,634
2.	L	8/29	Compaq	69-74 (OT)	1-1	Timms 21	Gillom 9	Cooper 27	16,285
3.	1.	9/01	Compag	71-80	1-2	Griffiths 24	Gillom 6	Cooper 23	16.285

2000 WNBA FIRST ROUND VS. LOS ANGELES SPARKS

NO.	W-L	DATE	SITE	PHO/OPP	SERIES	PHOENIX HIGH SCORER	PHOENIX HIGH REB.	OPP. HIGH SCORER	ATTENDANCE
1.	L	8/11	AWA	71-86	0-1	Reed 17	Harrison 9	Leslie 20	6,167
2.	L	8/13	LA	76-101	0-2	Gillom/Harrison 16	Griffiths 6	Leslie 29	9,811

2007 WNBA CONFERENCE SEMIFINALS VS. SEATTLE STORM

NO.	W-L	DATE	SITE	PHO/OPP	SERIES	PHOENIX HIGH SCORER	PHOENIX HIGH REB.	OPP. HIGH SCORER	ATTENDANCE
1.	W	8/24	Key	101-84	1-0	Taylor/Taurasi 22	Smith 10	Lennox 23	8,833
2.	W	8/26	USAC	95-89	2-0	Pondexter 25	Smith 8	Jackson 22	7,428

2007 WNBA CONFERENCE FINALS VS. SAN ANTONIO SILVER STARS

NO.	W-L	DATE	SITE	PHO/OPP	SERIES	PHOENIX HIGH SCORER	HIGH REB.	HIGH SCORER	ATTENDANCE
1.	W	8/30	AT&T	102-100	1-0	Pondexter 26	Taylor 14	Hammon 32	14,592
2.	W	9/1	USAC	98-92	2-0	Pondexter 33	Smith 12	Young 19	8,106

2007 WNBA FINALS VS. DETROIT SHOCK

NO.	W-L	DATE	SITE	PHO/OPP	SERIES	PHOENIX HIGH SCORER	PHOENIX HIGH REB.	OPP. HIGH SCORER	ATTENDANCE	
1.	L	9/5	Det	100-108	0-1	Taylor 32	Taylor 7	Pierson 26	10,513	
2.	W	9/8	Det.	98-70	1-1	Taurasi 30	Smith 10	Nolan 12	16,752	
3.	L	9/11	USAC	83-88	1-2	Taurasi 22	Taylor 9	Smith 22	12,024	
4.	W	9/13	USAC	77-76	2-2	Pondexter 26	Taylor 9	Pierson 23	12,813	
5.	W	9/16	Det.	108-92	3-2	Taylor 30	Taurasi 7	Nolan 27	22,076	





ALL-TIME PLAYOFF RESULTS (cont'd)

2000 WARDA	CONFEDENCE	SEMIFINALS VS.	CAN ANTONIO	CIIVED CTADC
ZUUS VVINDA	CUNFERENCE	SEIVIIFINALS VS.	SAN ANTUNIU	SILVER STARS

NO.	W-L	DATE	SITE	PHO/OPP	SERIES	PHOENIX HIGH SCORER	PHOENIX HIGH REB.	OPP. HIGH SCORER	ATTENDANCE
1.	L	9/17	AT&T	91-92	0-1	Taylor 18	Taurasi 7	Young 24	5,721
2.	W	9/19	USAC	106-78	1-1	Taurasi 24	Bonner 13	Young 19	7,267
3.	W	9/21	USAC	100-92	2-1	Taurasi 30	T. Smith 8	Hammon 29	6,896

2009 WNBA CONFERENCE FINALS VS. LOS ANGELES SPARKS

NO.	W-L	DATE	SITE	PHO/OPP	SERIES	PHOENIX HIGH SCORER	PHOENIX HIGH REB.	OPP. HIGH SCORER	ATTENDANCE
1.	W	9/23	UCLA	103-94	1-0	Taurasi 28	T. Smith 6	Parker 28	6,389
2.	L	9/25	USAC	76-87	1-1	Taurasi 25	Pondexter 7	Parker 24	7,6268
3.	W	9/26	USAC	85-74	2-1	Taurasi 21	Taurasi 7	Leslie 22	7,226

2009 WNBA FINALS VS. INDIANA FEVER

NO.	W-L	DATE	SITE	PHO/OPP	SERIES	PHOENIX HIGH SCORER	PHOENIX HIGH REB.	OPP. HIGH SCORER	ATTENDANCE
1.	W	9/29	USAC	120-116 (OT)	1-0	Taylor/Pondexter 23	Taurasi 9	Douglas 30	11,617
2.	L	10/1	USAC	84-93	1-1	Taurasi 20	Taurasi 7	Catchings 19	16,758
3.	L	10/4	Conseco	85-86	1-2	Pondexter 23	T. Smith 10	Hoffman 18	18,165
4.	W	10/7	Conseco	90-77	2-2	Pondexter 22	Willingham 8	Catchings 24	18,165
5.	W	10/9	USAC	94-86	3-2	Taurasi 26	T. Smith 8	Sutton-Brown 22	17.313

2010 WNBA CONFERENCE SEMIFINALS VS. SAN ANTONIO SILVER STARS

NO.	W-L	DATE	SITE	PHO/OPP	SERIES	HIGH SCORER	HIGH REB.	SCORER	ATTENDANCE
1.	W	8/26	USAC	106-93	1-0	Dupree 32	Dupree 8	Hammon 19	8,927
2.	W	8/28	AT&T	92-73	2-0	Taurasi 23	Dupree 11	Hammon 21	6,763

2010 WNBA CONFERENCE FINALS VS. SEATTLE STORM

NO.	W-L	DATE	SITE	PHO/OPP	SERIES	PHOENIX HIGH SCORER	PHOENIX HIGH REB.	OPP. HIGH SCORER	ATTENDANCE
1.	L	9/2	Key	74-82	0-1	Taylor 16	Dupree 11	Jackson 23	9,686
2	1	9/5	LISAC	88-91	0-2	Taurasi 28	T Smith 7	Cash 23	9.010

2011 WNBA CONFERENCE SEMIFINALS VS. SEATTLE STORM

NO.	W-L	DATE	SITE	PHO/OPP	SERIES	PHOENIX HIGH SCORER	PHOENIX HIGH REB.	OPP. HIGH SCORER	ATTENDANCE
1.	L	9/15	Key	61-80	0-1	Taylor 13	Bonner 8	Wright 21	7,279
2.	W	9/17	USAC	92-83	1-1	Dupree 29	Bonner 13	Wright 18	9,356
3.	W	9/19	Kev	77-75	2-1	Dupree 20	Taylor 17	Bird 22	8.589

2011 WNBA CONFERENCE FINALS VS. MINNESOTA LYNX

NO.	W-L	DATE	SITE	PHO/OPP	SERIES	PHOENIX HIGH SCORER	PHOENIX HIGH REB.	OPP. HIGH SCORER	ATTENDANCE
1.	L	9/22	Target	67-95	0-1	Taurasi 22	Bonner 8	Augustus 21	8,912
2.	L	9/25	USAC	86-103	0-2	Bonner/ Taurasi 22	Dupree 11	McWilliams-Franklin,	/ 8,617



PHOENIX/NEW YORK 1997 SEMI-FINALS

In the inaugural WNBA season, the Phoenix Mercury made it all the way to the WNBA playoffs. With eight teams in the league and four in each conference, only four teams would advance to the playoffs. The East was made up of Charlotte, Cleveland, New York and Houston, while the West was made up of Phoenix, Los Angeles, Sacramento and Utah. The playoff series included two rounds of single elimination games. Phoenix faced New York in their first playoff appearance in front of a sold out crowd at America West Arena on 8/28. The closest the Mercury came to the lead was in the first half when they were down by one point (8-7). Phoenix fought a losing battle as they went on a 6-0 run late in the second half, but it wasn't enough momentum to keep the Mercury alive. Phoenix only came within five points the second half as New York defeated Phoenix 59-41. Phoenix was led by the efforts of Jennifer Gillom scoring nine points and grabbing seven rebounds while Marlies Askamp added nine points. New York went on to meet Houston in the WNBA Finals. The Comets defeated the Liberty, 65-51, at the Compag Center on 8/30.

SEMI-FINALS (PHOENIX 0, NEW YORK 1)

DATE	OPPONENT	SCORE	W-L	MERCURY HIGH PTS	MERCURY HIGH REBS	OPPONENT HIGH PTS	OPPONENT HIGH REBS
8/28/97	vs. New York	41-59	L	Askamp 9 Gillom 9	Gillom 7	Lobo 16	Hampton 14

(1-0) NEW YO	ORK LI	BERT	Υ 1	997 F	LAYOFFS	/ SE	MIFINAL	S											
PLAYER	G-GS	MIN	FG-FGA	PCT	3FG-FGA	PCT	FT-FTA	PCT	OFF	DEF	TOT	AST	PF-DQ	STL	TO	BLK	PTS	AVG	н
Lobo	1-1	34	6-13	.462	0-2	.000	4-8	.500	4	5	9	4	5-0	0	4	3	16	16.0	16
Hampton	1-1	35	4-6	.667	0-0	_	6-6	1.000	2	12	14	1	1-0	0	1	1	14	14.0	14
Johnson	1-1	34	5-10	.500	0-0	_	1-2	.500	0	7	7	2	1-0	1	1	1	11	11.0	11
Witherspoon	1-1	36	3-10	.300	1-1	1.000	0-0	_	1	6	7	2	3-0	3	3	2	7	7.0	7
Weatherspoon	1-1	40	3-4	.750	0-0	_	0-0	_	0	1	1	5	2-0	0	7	0	6	6.0	6
Trice	1-0	5	1-1	1.000	0-0	_	1-1	1.000	0	1	1	0	3-0	1	1	0	3	3.0	3
Wicks	1-0	6	1-3	.333	0-0	_	0-0	_	0	2	2	1	2-0	0	2	1	2	2.0	2
Ford	1-0	10	0-3	.000	0-1	.000	0-0	_	0	0	0	0	2-0	2	0	0	0	0.0	0
LIBERTY	1	200	23-50	.460	1-4	.250	12-17	.706	7	34	41	15	19-0	7	19	8	59	59.0	59
OPPONENTS	1	200	15-67	.224	1-11	.091	10-14	.714	14	18	32	9	17-0	11	13	3	41	41.0	41

(0-1) PHOENIX MERCURY	1997 PLAYOFFS	/ SEMIFINALS

PLAYER	G-GS	MIN	FG-FGA	PCT	3FG-FGA	PCT	FT-FTA	PCT	OFF	DEF	TOT	AST	PF-DQ	STL	TO	BLK	PTS	AVG	н
Askamp	1-0	19	2-6	.333	0-0	_	5-5	1.000	1	1	2	1	3-0	0	0	1	9	9.0	9
Gillom	1-1	31	4-11	.364	1-3	.333	0-0	_	2	5	7	1	2-0	2	2	0	9	9.0	9
Foster	1-1	29	3-9	.333	0-0	_	1-2	.500	2	3	5	1	2-0	3	1	0	7	7.0	7
Timms	1-1	40	1-11	.091	0-2	.000	3-5	.600	1	3	4	1	5-0	4	2	0	5	5.0	5
Webb	1-1	33	2-9	.222	0-0	_	1-2	.500	3	3	6	2	4-0	0	1	0	5	5.0	5
Pettis	1-1	27	2-15	.133	0-5	.000	0-0	_	3	3	6	2	1-0	2	2	0	4	4.0	4
Hagiwara	1-0	11	1-2	.500	0-1	.000	0-0	_	0	0	0	0	0-0	0	3	1	2	2.0	2
Jackson	1-0	8	0-4	.000	0-0	_	0-0	_	2	0	2	1	0-0	0	0	0	0	0.0	0
Lieberman-Cline	e 1-0	1	0-0	_	0-0	_	0-0	_	0	0	0	0	0-0	0	0	1	0	0.0	0
Williams	1-0	1	0-0	_	0-0	_	0-0	_	0	0	0	0	0-0	0	0	0	0	0.0	0
MERCURY	1	200	15-67	.224	1-11	.091	10-14	.714	14	18	32	9	17-0	11	13	3	41	41.0	41
OPPONENTS	1	200	23-50	.460	1-4	.250	12-17	.706	7	34	41	15	19-0	7	19	8	59	59.0	59

PLAYOFFS



1998 PLAYOFFS

PHOENIX/CLEVELAND 1998 SEMI-FINALS

The WNBA playoffs changed for the better in 1998. The same rules applied from the 1997 season, with four teams with the best records advancing, but the series changed from two rounds of single elimination games to two rounds of the best of three series. For the second year, Phoenix made it into the post season. In front of their home crowd, the Mercury posted a 78-68 victory over the Rockers in Game One on 8/22. Phoenix dominated the second half, with Jennifer Gillom posting 13 points. Phoenix then traveled to Cleveland on 8/24 for Game Two of the series. The Mercury came out strong in the first half but the Rockers slowly took the lead. Phoenix had a one-point advantage and a minute left to play when Merlakia Jones of Cleveland hit a lay-up for 67-66 win. Gillom hit 19 of her 27 points in the second half but it was not enough to give the Mercury the victory. The series was tied at one game a piece and the Mercury needed a win to advance to the WNBA Finals. Game Three was a battle at Cleveland on 8/25. The first half was a war with neither team being ahead by more than seven points at a time. The high energy from Bridget Pettis in the first half carried over into the second half as the Mercury dominated and won, 71-60. Pettis ended the game with 27 points, 14 points in the first half, and 11 rebounds, helping Phoenix get to the WNBA Finals. Gillom led the Mercury in the Cleveland series posting 19.7 ppg and 7.3 rpg in three games. The Mercury won the semi-final series, 2-1 and advanced themselves to the WNBA Finals, where they would face their season rivals, the Houston Comets.

SEMI-FINAL (PHOENIX 2, CLEVELAND 1)

DATE	OPPONENT	SCORE	W-L	MERCURY HIGH PTS	MERCURY HIGH REBS	OPPONENT HIGH PTS	OPPONENT HIGH REBS
8/22/98	vs. Cleveland	78-68	W	Gillom 21	Gillom 5	Fijalkowski 20	Fijalkowski 9
					Reed 5		
8/24/98	at Cleveland	66-67	L	Gillom 27	Gillom 10	Edwards 18	Braxton 10
8/25/98	at Cleveland	71-60	W	Pettis 27	Pettis 11	Fijalkowski 17	Fijalkowski 11

(1-2) CLEVEL!	AND ROCKERS	1998 PLAYOFFS /	SEMIFINALS
DI AVED	C CC MINI TC TCA	DCT TEC ECA DC	T FT FTA DC

PLAYER	G-GS	MIN	FG-FGA	PCT	3FG-FGA	PCT	FT-FTA	PCT	OFF	DEF	TOT	AST	PF-DQ	STL	TO I	BLK	PTS	AVG	НІ	
Fijalkowski	3-3	107	17-40	.425	0-1	.000	19-22	.864	6	21	27	4	13-0	2	5	2	53	17.7	20	
Braxton	3-3	83	10-26	.385	0-1	.000	12-14	.857	9	10	19	6	9-0	2	7	0	32	10.7	18	
Edwards	3-3	95	12-33	.364	1-6	.167	4-7	.571	4	6	10	10	5-0	6	8	0	29	9.7	18	
Jones	3-0	65	11-24	.458	1-2	.500	4-4	1.000	5	7	12	1	7-0	0	3	0	27	9.0	10	
Nemcova	3-3	92	9-28	.321	1-5	.200	2-2	1.000	4	5	9	14	10-0	2	8	2	21	7.0	9	
McConnell Serio	3-3	99	7-14	.500	3-7	.429	2-3	.667	3	4	7	15	9-0	8	9	1	19	6.3	8	
Scott	3-0	26	4-12	.333	0-0	_	1-1	1.000	3	4	7	0	4-0	0	0	1	9	3.0	5	
Brown	3-0	21	2-6	.333	0-0	_	1-2	.500	3	0	3	0	2-0	5	5	0	5	1.7	3	
Johnson	2-0	12	0-3	.000	0-2	.000	0-0	_	1	2	3	0	0-0	1	0	0	0	0.0	0	
ROCKERS	3	600	72-186	.387	6-24	.250	45-55	.818	38	59	97	50	59-0	26	45	6	195	65.0	68	
OPPONENTS	3	600	81-182	.445	13-32	.406	40-48	.833	30	66	96	57	60-1	25	42	5	215	71.7	78	

(2-1) PHOENIX MERCURY 1998 PLAYOFFS / SEMIFINALS

PLAYER	G-GS	MIN	FG-FGA	PCT	3FG-FGA	PCT	FT-FTA	PCT	OFF	DEF	TOT	AST	PF-DQ	STL	TO	BLK	PTS	AVG	н	
Gillom	3-3	105	22-48	.458	5-8	.625	10-11	.909	3	19	22	1	12-0	4	9	1	59	19.7	27	
Pettis	3-3	97	18-35	.514	2-8	.250	13-14	.929	7	7	14	9	4-0	6	5	1	51	17.0	27	
Griffiths	3-3	72	14-28	.500	3-5	.600	4-6	.667	7	8	15	8	7-0	1	4	1	35	11.7	14	
Timms	3-3	99	7-20	.350	3-7	.429	5-5	1.000	0	6	6	17	9-0	4	8	0	22	7.3	16	
Reed	3-0	45	8-19	.421	0-1	.000	2-2	1.000	5	10	15	3	5-0	1	4	0	18	6.0	8	
Stepanova	1-0	9	3-5	.600	0-0	_	0-0	_	1	1	2	1	6-1	1	0	1	6	6.0	6	
Askamp	3-0	29	4-9	.444	0-0	_	1-4	.250	3	7	10	1	5-0	0	2	0	9	3.0	6	
Foster	3-0	25	1-5	.200	0-0	_	4-4	1.000	2	2	4	0	3-0	4	2	0	6	2.0	6	
Webb	3-3	93	2-8	.250	0-2	.000	1-2	.500	2	4	6	12	9-0	1	7	1	5	1.7	2	
Harrower	3-0	22	2-4	.500	0-1	.000	0-0	-	0	2	2	5	0-0	2	1	0	4	1.3	4	
Kuklova	1-0	4	0-1	.000	0-0	_	0-0	-	0	0	0	0	0-0	1	0	0	0	0.0	0	
MERCURY	3	600	81-182	.445	13-32	.406	40-48	.833	30	66	96	57	60-1	25	42	5	215	71.7	78	
OPPONENTS	3	600	72-186	.387	6-24	.250	45-55	.818	38	59	97	50	59-0	26	45	6	195	65.0	68	



PHOENIX/HOUSTON 1998 WNBA FINALS

Head Coach Cheryl Miller led her team to the WNBA Finals where they met Houston in a best of three game series. In Game One of the Finals, in front of a packed America West Arena, Phoenix defeated Houston 54-51 on 8/27. With two minutes left to play, a lay-up by Jennifer Gillom and a free throw by Michelle Griffiths, secured the Mercury win. The Mercury then traveled to Houston for what would be a battle till the end. Phoenix dominated Game Two on 8/29, until Houston went on an 11-0 run with two minutes left to play. Michele Timms was fired up as she led the Mercury with 21 points, 12 of which came in the first half. Then with under a minute left to play, Cynthia Cooper kept Houston alive with a jump shot, which sent the game into overtime (66-66). The Mercury fought to stay on top but Gillom's three points were the only numbers they posted in overtime. The Mercury fell 74-69 in overtime. With the series tied at one a piece, Phoenix had to defeat Houston at a sold out Compaq Center on 9/1 to capture the WNBA title. The battle continued in Game Three as Phoenix and Houston traded baskets for the first five minutes but the Mercury ended the first half down by six. Phoenix jumped out in the second half with an 11-2 run to take over the lead but could not hold on till the end, losing 80-71. Gillom led the Mercury in the Finals, scoring 14.3 ppg and rebounding 7.7 rpg in three games.

FINALS (PHOENIX 1, HOUSTON 2)

DATE	OPPONENT	SCORE	W-L	MERCURY HIGH PTS	MERCURY HIGH REBS	OPPONENT HIGH PTS	OPPONENT HIGH REBS
8/27/98	vs. Houston	54-51	W	Gillom 15	Griffiths 12	Cooper 29	Swoopes 11
8/29/98	at Houston	69-74 (OT)	L	Timms 21	Gillom 9	Cooper 27	Swoopes 13
9/1/98	at Houston	71-80	L	Griffiths 24	Gillom 6	Cooper 23	Thompson 6

(= 1, 110 001 011 0011 101 101 101 101 101	(2-1) HOUSTON COMETS	1998 PLAYOFFS /	FINALS
--	------	------------------	-----------------	--------

PLAYER	G-GS	MIN	FG-FGA	PCT	3FG-FGA	PCT	FT-FTA	PCT	OFF	DEF	TOT	AST	PF-DQ	STL	TO	BLK	PTS	AVG	Н	
Cooper	3-3	123	27-62	.435	4-14	.286	21-27	.778	2	6	8	13	6-0	5	11	3	79	26.3	29	
Swoopes	3-3	117	13-37	.351	2-9	.222	10-11	.909	4	25	29	17	3-0	6	10	5	38	12.7	16	
Thompson	3-3	109	13-31	.419	4-11	.364	4-4	1.000	8	14	22	1	12-0	5	3	1	34	11.3	18	
Lamb	3-3	65	10-16	.625	0-0	_	0-0	_	3	8	11	0	10-0	1	3	3	20	6.7	12	
Perrot	3-3	109	6-24	.250	3-9	.333	3-6	.500	4	8	12	14	4-0	4	9	0	18	6.0	13	
Arcain	3-0	68	6-11	.545	0-0	_	0-0	_	1	6	7	3	5-0	2	1	1	12	4.0	6	
Moore	3-0	27	2-3	.667	0-0	_	0-1	.000	1	0	1	0	5-0	3	1	0	4	1.3	2	
Jackson	2-0	7	0-0	_	0-0	_	0-0	_	0	2	2	0	0-0	0	0	0	0	0.0	0	
COMETS	3	625	77-184	.418	13-43	.302	38-49	.776	23	69	92	48	45-0	26	39	13	205	68.3	80	
OPPONIENTS	3	625	75-187	401	13-41	317	31-44	705	28	70	98	43	56-1	19	42	14	194	647	71	

(1-2) PHOENIX MERCURY 1998 PLAYOFFS / FINALS

PLAYER	G-G5	MIN	FG-FGA	PCI	3FG-FGA	PCI	FI-FIA	PCI	OFF	DEF	101	ASI	PF-DQ	21r	10	BLK	PIS	AVG	н	
Gillom	3-3	109	14-47	.298	3-8	.375	12-15	.800	5	20	25	1	6-0	4	8	6	43	14.3	20	
Griffiths	3-3	99	14-28	.500	2-6	.333	9-14	.643	7	17	24	6	7-0	3	6	1	39	13.0	24	
Timms	3-3	109	12-34	.353	3-15	.200	5-5	1.000	2	12	14	14	11-1	1	13	0	32	10.7	21	
Pettis	3-3	86	12-25	.480	0-2	.000	2-5	.400	3	5	8	4	7-0	5	6	1	26	8.7	13	
Harrower	3-0	56	10-16	.625	3-6	.500	0-0	_	1	3	4	2	4-0	3	3	1	23	7.7	12	
Webb	3-3	65	4-13	.308	1-3	.333	2-3	.667	4	5	9	6	14-0	0	2	1	11	3.7	7	
Kuklova	3-0	39	4-6	.667	1-1	1.000	0-0	_	1	1	2	3	2-0	2	0	2	9	3.0	7	
Stepanova	3-0	13	2-6	.333	0-0	_	1-2	.500	2	2	4	0	2-0	0	1	0	5	1.7	3	
Foster	3-0	25	2-5	.400	0-0	_	0-0	_	1	3	4	5	1-0	0	0	0	4	1.3	2	
Reed	3-0	17	1-6	.167	0-0	_	0-0	_	2	0	2	2	1-0	1	2	1	2	0.7	2	
Askamp	2-0	7	0-1	.000	0-0	_	0-0	_	0	2	2	0	1-0	0	1	1	0	0.0	0	
MERCURY	3	625	75-187	.401	13-41	.317	31-44	.705	28	70	98	43	56-1	19	42	14	194	64.7	71	
OPPONENTS	3	625	77-184	.418	13-43	.302	38-49	.776	23	69	92	48	45-0	26	39	13	205	68.3	80	
	Gillom Griffiths Timms Pettis Harrower Webb Kuklova Stepanova Foster Reed Askamp MERCURY	Gillom 3-3 Griffiths 3-3 Timms 3-3 Pettis 3-3 Harrower 3-0 Webb 3-3 Kuklova 3-0 Stepanova 3-0 Foster 3-0 Reed 3-0 Askamp 2-0 MERCURY 3	Gillom 3-3 109 Griffiths 3-3 99 Timms 3-3 109 Pettis 3-3 86 Harrower 3-0 56 Webb 3-3 65 Kuklova 3-0 13 Stepanova 3-0 13 Foster 3-0 25 Reed 3-0 7 MERCURY 3 625	Gillom 3-3 109 14-47 Griffiths 3-3 99 14-28 Timms 3-3 109 12-34 Pettis 3-3 86 12-25 Harrower 3-0 56 10-16 Webb 3-3 65 4-13 Kuklova 3-0 39 2-6 Stepanova 3-0 13 2-6 Foster 3-0 25 2-5 Reed 3-0 17 1-6 Askamp 2-0 7 0-1 MERCURY 3 625 75-187	Gillom 3-3 109 14-47 .298 Griffiths 3-3 99 14-28 .500 Timms 3-3 109 12-34 .353 Pettis 3-3 86 12-25 .480 Harrower 3-0 56 10-16 .625 Webb 3-3 65 4-13 .308 Kuklova 3-0 39 4-6 .667 Stepanova 3-0 13 2-6 .330 Foster 3-0 25 2-5 .400 Reed 3-0 17 1-6 .167 Askamp 2-0 7 0-1 .000 MERCURY 3 625 75-187 .401	Gillom 3-3 109 14-47 .298 3-8 Griffiths 3-3 99 14-28 .500 2-6 Timms 3-3 109 12-34 .353 3-15 Pettis 3-3 86 12-25 .480 0-2 Harrower 3-0 56 10-16 .625 3-6 Webb 3-3 65 4-13 .308 1-3 Kuklova 3-0 39 4-6 .667 1-1 Stepanova 3-0 13 2-6 .333 0-0 Foster 3-0 25 2-5 .400 0-0 Reed 3-0 17 1-6 .167 0-0 Askamp 2-0 7 0-1 .000 0-0 MERCURY 3 625 75-187 .401 13-41	Gillom 3-3 109 14-47 298 3-8 .375 Griffiths 3-3 99 14-28 .500 2-6 .333 Timms 3-3 109 12-34 .353 3-15 .200 Pettis 3-3 86 12-25 .480 0-2 .000 Harrower 3-0 56 10-16 .625 3-6 .500 Webb 3-3 65 4-13 .308 1-3 .333 Kuklova 3-0 39 4-6 .667 1-1 1.000 Stepanova 3-0 13 2-6 .333 0-0 - Foster 3-0 25 2-5 .400 0-0 - Reed 3-0 17 1-6 .167 0-0 - Askamp 2-0 7 0-1 .000 0-0 - MERCURY 3 625 75-187 .401 13-41 .317	Gillom 3-3 109 14-47 298 3-8 375 12-15 Griffiths 3-3 99 14-28 500 2-6 333 9-14 Timms 3-3 109 12-34 353 3-15 200 5-5 Pettis 3-3 86 12-25 .480 0-2 .000 2-5 Harrower 3-0 56 10-16 .625 3-6 .500 0-0 Webb 3-3 65 4-13 .308 1-3 .333 2-3 Kuklova 3-0 39 4-6 .667 1-1 1.000 0-0 Stepanova 3-0 15 2-5 4.40 0-0 - 1-2 Foster 3-0 25 2-5 4.00 0-0 - 0-0 Reed 3-0 17 1-6 .167 0-0 - 0-0 Askamp 2-0 7 0-1 .000 <td< td=""><td>Gillom 3-3 109 14-47 .298 3-8 .375 12-15 .800 Griffiths 3-3 99 14-28 .500 2-6 .333 9-14 .643 Timms 3-3 109 12-34 .353 3-15 .200 5-5 1,000 Pettis 3-3 86 12-25 .480 0-2 .000 2-5 .400 Harrower 3-0 56 10-16 .625 3-6 .500 0-0 - Webb 3-3 65 4-13 .308 1-3 .333 2-3 .667 Kuklova 3-0 39 4-6 .667 1-1 1.000 0-0 - Stepanova 3-0 13 2-6 .333 0-0 - 1-2 .500 Foster 3-0 25 2-5 .400 0-0 - 0-0 - Reed 3-0 17 1-6 .167</td><td>Gillom 3-3 109 14-47 .298 3-8 .375 12-15 .800 5 Griffiths 3-3 99 14-28 .500 2-6 .333 9-14 .643 7 Timms 3-3 109 12-34 .353 3-15 .200 5-5 1.000 2 Pettis 3-3 86 12-25 .480 0-2 .000 2-5 .400 3 Harrower 3-0 56 10-16 .625 3-6 .500 0-0 - 1 Webb 3-3 65 4-13 .308 1-3 .333 2-3 .667 4 Kuklova 3-0 39 4-6 .667 1-1 1.000 0-0 - 1-2 .500 2 Stepanova 3-0 25 2-5 .400 0-0 - 0-0 - 1-2 .500 2 Foster 3-0 17 1-6</td><td>Gillom 3-3 109 14-47 .298 3-8 .375 12-15 .800 5 20 Griffiths 3-3 99 14-28 .500 2-6 .333 9-14 .643 7 17 Timms 3-3 109 12-34 .353 3-15 .200 5-5 1.000 2 12 Pettis 3-3 86 12-25 .480 0-2 .000 2-5 .400 3 5 Harrower 3-0 56 10-16 .625 3-6 .500 0-0 — 1 3 3 Webb 3-3 65 4-13 .308 1-3 .333 2-3 .667 4 5 Kuklova 3-0 39 4-6 .667 1-1 1.000 0-0 — 1 1 Stepanova 3-0 15 2-6 .333 0-0 — 1-2 .500 2 2 <td>Gillom 3-3 109 14-47 2.98 3-8 .375 12-15 .800 5 20 25 Griffiths 3-3 99 14-28 .500 2-6 .333 9-14 .643 7 17 24 Timms 3-3 109 12-34 .353 3-15 .200 5-5 1.000 2 12 14 Pettis 3-3 86 12-25 .480 0-2 .000 2-5 .400 3 5 8 Harrower 3-0 56 10-16 .625 3-6 .500 0-0 — 1 3 4 Webb 3-3 65 4-13 .308 1-3 .333 2-3 .667 4 5 9 Kuklova 3-0 13 4-6 .667 1-1 1.000 0-0 — 1 1 2 2 4 Foster 3-0 25 2-5</td><td>Gillom 3-3 109 14-47 .298 3-8 .375 12-15 .800 5 20 25 1 Griffiths 3-3 99 14-28 .500 2-6 333 9-14 .643 7 17 24 6 Timms 3-3 109 12-34 .353 3-15 200 5-5 1000 2 12 14 14 Pettis 3-3 86 12-25 .480 0-2 .000 2-5 .400 3 5 8 4 Harrower 3-0 56 10-16 .625 3-6 .500 0-0 - 1 3 4 2 Webb 3-3 65 4-13 .308 1-3 .333 2-3 .667 4 5 9 6 Kuklova 3-0 13 2-6 .633 0-0 - 1-2 .500 2 2 2 4</td><td>Gillom 3-3 109 14-47 2.98 3-8 .375 12-15 .800 5 20 25 1 60 Griffiths 3-3 99 14-28 .500 2-6 .333 9-14 .643 7 17 24 6 7-0 Timms 3-3 109 12-34 .353 3-15 .200 5-5 1.000 2 12 14 14 11-1 Pettis 3-3 86 12-25 .480 0-2 .000 2-5 .400 3 5 8 4 7-0 Harrower 3-0 56 10-16 .625 3-6 .500 0-0 - 1 3 4 2 4-0 Webb 3-3 65 4-13 .308 1-3 .333 2-3 .667 4 5 9 6 14-0 Kuklova 3-0 13 2-6 .333 0-0 -</td><td>Gillom 3-3 109 14-47 298 3-8 375 12-15 800 5 20 25 1 60 4 Griffiths 3-3 99 14-28 .500 2-6 .333 9-14 .643 7 17 24 6 7-0 3 Timms 3-3 109 12-34 .353 3-15 .200 5-5 1.000 2 12 14 14 11-1 1 Pettis 3-3 86 12-25 .480 0-2 .000 2-5 .400 3 5 8 4 7-0 5 Harrower 3-0 56 10-16 .625 3-6 .500 0-0 - 1 3 4 2 4-0 3 Webb 3-3 65 4-13 .308 1-3 .333 2-3 .667 4 5 9 6 14-0 0 Kuklova 3-</td><td>Gillom 3-3 109 14-47 298 3-8 375 12-15 800 5 20 25 1 60 4 8 Griffiths 3-3 99 14-28 .500 2-6 .333 9-14 .643 7 17 24 6 7-0 3 6 Timms 3-3 109 12-34 .353 3-15 .200 5-5 1.000 2 12 14 14 11-1 1 13 Pettis 3-3 86 12-25 .480 0-2 .000 2-5 .400 3 5 8 4 7-0 5 6 Harrower 3-0 56 10-16 .625 3-6 .500 0-0 - 1 3 4 2 4-0 3 3 Webb 3-3 65 4-13 .308 1-3 .333 2-3 .667 4 .5 9 6</td><td>Gillom 3-3 109 14-47 298 3-8 375 12-15 800 5 20 25 1 60 4 8 6 Griffiths 3-3 99 14-28 .500 2-6 .333 9-14 .643 7 17 24 6 7-0 3 6 1 Timms 3-3 109 12-34 .353 3-15 .200 5-5 1.000 2 12 14 14 11-1 1 13 0 Pettis 3-3 86 12-25 .480 0-2 .000 2-5 .400 3 5 8 4 7-0 5 6 1 Harrower 3-0 56 10-16 .625 3-6 .500 0-0 - 1 3 4 2 4-0 3 3 1 Webb 3-3 65 4-13 .308 1-3 .333 2-3</td><td>Gillom 3-3 109 14-47 .298 3-8 .375 12-15 .800 5 20 25 1 6-0 4 8 6 43 Griffiths 3-3 99 14-28 .500 2-6 .333 9-14 .643 7 17 24 6 7-0 3 6 1 39 Timms 3-3 109 12-34 .353 3-15 200 5-5 1.000 2 12 14 14 11-1 1 13 9 Pettis 3-3 86 12-25 .480 0-2 .000 2-5 .400 3 5 8 4 70 5 6 1 26 Harrower 3-0 56 10-16 .625 3-6 .500 0-0 - 1 3 4 2 40 3 3 1 23 Webb 3-3 4-6 .667 <t< td=""><td>Gillom 3-3 109 14-47 2.98 3-8 3.75 12-15 .800 5 20 25 1 6-0 4 8 6 43 14-3 Griffiths 3-3 99 14-28 .500 2-6 333 9-14 .643 7 17 24 6 7-0 3 6 1 39 13.0 Timms 3-3 109 12-34 .353 3-15 200 5-5 1.000 2 12 14 14 11-1 1 13 0 2 10.7 Pettis 3-3 86 12-25 .480 0-2 .000 2-5 .400 3 5 8 4 7-0 5 6 1.7 28 8 7 1.7 4 2 4-0 3 3 1.7 7 4 4 2 4-0 3 1 2 7 7 7 1</td><td>Gillom 3-3 109 14-47 298 3-8 375 12-15 800 5 20 25 1 60 4 8 6 4 8 6 4 8 6 4 8 6 4 8 6 4 8 6 4 8 6 4 8 6 4 8 6 4 8 6 4 8 6 4 8 6 4 8 6 4 8 6 4 3 2 Fitting 3-3 109 12-34 353 3-15 200 5-5 1,000 2 12 14 14 11-1 1 13 0 2 17 1 Harrower 3-0 56 10-16 .625 3-6 .500 0-0 - 1 3 4 2 4-0 3 3 1 2 7 1 2</td></t<></td></td></td<>	Gillom 3-3 109 14-47 .298 3-8 .375 12-15 .800 Griffiths 3-3 99 14-28 .500 2-6 .333 9-14 .643 Timms 3-3 109 12-34 .353 3-15 .200 5-5 1,000 Pettis 3-3 86 12-25 .480 0-2 .000 2-5 .400 Harrower 3-0 56 10-16 .625 3-6 .500 0-0 - Webb 3-3 65 4-13 .308 1-3 .333 2-3 .667 Kuklova 3-0 39 4-6 .667 1-1 1.000 0-0 - Stepanova 3-0 13 2-6 .333 0-0 - 1-2 .500 Foster 3-0 25 2-5 .400 0-0 - 0-0 - Reed 3-0 17 1-6 .167	Gillom 3-3 109 14-47 .298 3-8 .375 12-15 .800 5 Griffiths 3-3 99 14-28 .500 2-6 .333 9-14 .643 7 Timms 3-3 109 12-34 .353 3-15 .200 5-5 1.000 2 Pettis 3-3 86 12-25 .480 0-2 .000 2-5 .400 3 Harrower 3-0 56 10-16 .625 3-6 .500 0-0 - 1 Webb 3-3 65 4-13 .308 1-3 .333 2-3 .667 4 Kuklova 3-0 39 4-6 .667 1-1 1.000 0-0 - 1-2 .500 2 Stepanova 3-0 25 2-5 .400 0-0 - 0-0 - 1-2 .500 2 Foster 3-0 17 1-6	Gillom 3-3 109 14-47 .298 3-8 .375 12-15 .800 5 20 Griffiths 3-3 99 14-28 .500 2-6 .333 9-14 .643 7 17 Timms 3-3 109 12-34 .353 3-15 .200 5-5 1.000 2 12 Pettis 3-3 86 12-25 .480 0-2 .000 2-5 .400 3 5 Harrower 3-0 56 10-16 .625 3-6 .500 0-0 — 1 3 3 Webb 3-3 65 4-13 .308 1-3 .333 2-3 .667 4 5 Kuklova 3-0 39 4-6 .667 1-1 1.000 0-0 — 1 1 Stepanova 3-0 15 2-6 .333 0-0 — 1-2 .500 2 2 <td>Gillom 3-3 109 14-47 2.98 3-8 .375 12-15 .800 5 20 25 Griffiths 3-3 99 14-28 .500 2-6 .333 9-14 .643 7 17 24 Timms 3-3 109 12-34 .353 3-15 .200 5-5 1.000 2 12 14 Pettis 3-3 86 12-25 .480 0-2 .000 2-5 .400 3 5 8 Harrower 3-0 56 10-16 .625 3-6 .500 0-0 — 1 3 4 Webb 3-3 65 4-13 .308 1-3 .333 2-3 .667 4 5 9 Kuklova 3-0 13 4-6 .667 1-1 1.000 0-0 — 1 1 2 2 4 Foster 3-0 25 2-5</td> <td>Gillom 3-3 109 14-47 .298 3-8 .375 12-15 .800 5 20 25 1 Griffiths 3-3 99 14-28 .500 2-6 333 9-14 .643 7 17 24 6 Timms 3-3 109 12-34 .353 3-15 200 5-5 1000 2 12 14 14 Pettis 3-3 86 12-25 .480 0-2 .000 2-5 .400 3 5 8 4 Harrower 3-0 56 10-16 .625 3-6 .500 0-0 - 1 3 4 2 Webb 3-3 65 4-13 .308 1-3 .333 2-3 .667 4 5 9 6 Kuklova 3-0 13 2-6 .633 0-0 - 1-2 .500 2 2 2 4</td> <td>Gillom 3-3 109 14-47 2.98 3-8 .375 12-15 .800 5 20 25 1 60 Griffiths 3-3 99 14-28 .500 2-6 .333 9-14 .643 7 17 24 6 7-0 Timms 3-3 109 12-34 .353 3-15 .200 5-5 1.000 2 12 14 14 11-1 Pettis 3-3 86 12-25 .480 0-2 .000 2-5 .400 3 5 8 4 7-0 Harrower 3-0 56 10-16 .625 3-6 .500 0-0 - 1 3 4 2 4-0 Webb 3-3 65 4-13 .308 1-3 .333 2-3 .667 4 5 9 6 14-0 Kuklova 3-0 13 2-6 .333 0-0 -</td> <td>Gillom 3-3 109 14-47 298 3-8 375 12-15 800 5 20 25 1 60 4 Griffiths 3-3 99 14-28 .500 2-6 .333 9-14 .643 7 17 24 6 7-0 3 Timms 3-3 109 12-34 .353 3-15 .200 5-5 1.000 2 12 14 14 11-1 1 Pettis 3-3 86 12-25 .480 0-2 .000 2-5 .400 3 5 8 4 7-0 5 Harrower 3-0 56 10-16 .625 3-6 .500 0-0 - 1 3 4 2 4-0 3 Webb 3-3 65 4-13 .308 1-3 .333 2-3 .667 4 5 9 6 14-0 0 Kuklova 3-</td> <td>Gillom 3-3 109 14-47 298 3-8 375 12-15 800 5 20 25 1 60 4 8 Griffiths 3-3 99 14-28 .500 2-6 .333 9-14 .643 7 17 24 6 7-0 3 6 Timms 3-3 109 12-34 .353 3-15 .200 5-5 1.000 2 12 14 14 11-1 1 13 Pettis 3-3 86 12-25 .480 0-2 .000 2-5 .400 3 5 8 4 7-0 5 6 Harrower 3-0 56 10-16 .625 3-6 .500 0-0 - 1 3 4 2 4-0 3 3 Webb 3-3 65 4-13 .308 1-3 .333 2-3 .667 4 .5 9 6</td> <td>Gillom 3-3 109 14-47 298 3-8 375 12-15 800 5 20 25 1 60 4 8 6 Griffiths 3-3 99 14-28 .500 2-6 .333 9-14 .643 7 17 24 6 7-0 3 6 1 Timms 3-3 109 12-34 .353 3-15 .200 5-5 1.000 2 12 14 14 11-1 1 13 0 Pettis 3-3 86 12-25 .480 0-2 .000 2-5 .400 3 5 8 4 7-0 5 6 1 Harrower 3-0 56 10-16 .625 3-6 .500 0-0 - 1 3 4 2 4-0 3 3 1 Webb 3-3 65 4-13 .308 1-3 .333 2-3</td> <td>Gillom 3-3 109 14-47 .298 3-8 .375 12-15 .800 5 20 25 1 6-0 4 8 6 43 Griffiths 3-3 99 14-28 .500 2-6 .333 9-14 .643 7 17 24 6 7-0 3 6 1 39 Timms 3-3 109 12-34 .353 3-15 200 5-5 1.000 2 12 14 14 11-1 1 13 9 Pettis 3-3 86 12-25 .480 0-2 .000 2-5 .400 3 5 8 4 70 5 6 1 26 Harrower 3-0 56 10-16 .625 3-6 .500 0-0 - 1 3 4 2 40 3 3 1 23 Webb 3-3 4-6 .667 <t< td=""><td>Gillom 3-3 109 14-47 2.98 3-8 3.75 12-15 .800 5 20 25 1 6-0 4 8 6 43 14-3 Griffiths 3-3 99 14-28 .500 2-6 333 9-14 .643 7 17 24 6 7-0 3 6 1 39 13.0 Timms 3-3 109 12-34 .353 3-15 200 5-5 1.000 2 12 14 14 11-1 1 13 0 2 10.7 Pettis 3-3 86 12-25 .480 0-2 .000 2-5 .400 3 5 8 4 7-0 5 6 1.7 28 8 7 1.7 4 2 4-0 3 3 1.7 7 4 4 2 4-0 3 1 2 7 7 7 1</td><td>Gillom 3-3 109 14-47 298 3-8 375 12-15 800 5 20 25 1 60 4 8 6 4 8 6 4 8 6 4 8 6 4 8 6 4 8 6 4 8 6 4 8 6 4 8 6 4 8 6 4 8 6 4 8 6 4 8 6 4 8 6 4 3 2 Fitting 3-3 109 12-34 353 3-15 200 5-5 1,000 2 12 14 14 11-1 1 13 0 2 17 1 Harrower 3-0 56 10-16 .625 3-6 .500 0-0 - 1 3 4 2 4-0 3 3 1 2 7 1 2</td></t<></td>	Gillom 3-3 109 14-47 2.98 3-8 .375 12-15 .800 5 20 25 Griffiths 3-3 99 14-28 .500 2-6 .333 9-14 .643 7 17 24 Timms 3-3 109 12-34 .353 3-15 .200 5-5 1.000 2 12 14 Pettis 3-3 86 12-25 .480 0-2 .000 2-5 .400 3 5 8 Harrower 3-0 56 10-16 .625 3-6 .500 0-0 — 1 3 4 Webb 3-3 65 4-13 .308 1-3 .333 2-3 .667 4 5 9 Kuklova 3-0 13 4-6 .667 1-1 1.000 0-0 — 1 1 2 2 4 Foster 3-0 25 2-5	Gillom 3-3 109 14-47 .298 3-8 .375 12-15 .800 5 20 25 1 Griffiths 3-3 99 14-28 .500 2-6 333 9-14 .643 7 17 24 6 Timms 3-3 109 12-34 .353 3-15 200 5-5 1000 2 12 14 14 Pettis 3-3 86 12-25 .480 0-2 .000 2-5 .400 3 5 8 4 Harrower 3-0 56 10-16 .625 3-6 .500 0-0 - 1 3 4 2 Webb 3-3 65 4-13 .308 1-3 .333 2-3 .667 4 5 9 6 Kuklova 3-0 13 2-6 .633 0-0 - 1-2 .500 2 2 2 4	Gillom 3-3 109 14-47 2.98 3-8 .375 12-15 .800 5 20 25 1 60 Griffiths 3-3 99 14-28 .500 2-6 .333 9-14 .643 7 17 24 6 7-0 Timms 3-3 109 12-34 .353 3-15 .200 5-5 1.000 2 12 14 14 11-1 Pettis 3-3 86 12-25 .480 0-2 .000 2-5 .400 3 5 8 4 7-0 Harrower 3-0 56 10-16 .625 3-6 .500 0-0 - 1 3 4 2 4-0 Webb 3-3 65 4-13 .308 1-3 .333 2-3 .667 4 5 9 6 14-0 Kuklova 3-0 13 2-6 .333 0-0 -	Gillom 3-3 109 14-47 298 3-8 375 12-15 800 5 20 25 1 60 4 Griffiths 3-3 99 14-28 .500 2-6 .333 9-14 .643 7 17 24 6 7-0 3 Timms 3-3 109 12-34 .353 3-15 .200 5-5 1.000 2 12 14 14 11-1 1 Pettis 3-3 86 12-25 .480 0-2 .000 2-5 .400 3 5 8 4 7-0 5 Harrower 3-0 56 10-16 .625 3-6 .500 0-0 - 1 3 4 2 4-0 3 Webb 3-3 65 4-13 .308 1-3 .333 2-3 .667 4 5 9 6 14-0 0 Kuklova 3-	Gillom 3-3 109 14-47 298 3-8 375 12-15 800 5 20 25 1 60 4 8 Griffiths 3-3 99 14-28 .500 2-6 .333 9-14 .643 7 17 24 6 7-0 3 6 Timms 3-3 109 12-34 .353 3-15 .200 5-5 1.000 2 12 14 14 11-1 1 13 Pettis 3-3 86 12-25 .480 0-2 .000 2-5 .400 3 5 8 4 7-0 5 6 Harrower 3-0 56 10-16 .625 3-6 .500 0-0 - 1 3 4 2 4-0 3 3 Webb 3-3 65 4-13 .308 1-3 .333 2-3 .667 4 .5 9 6	Gillom 3-3 109 14-47 298 3-8 375 12-15 800 5 20 25 1 60 4 8 6 Griffiths 3-3 99 14-28 .500 2-6 .333 9-14 .643 7 17 24 6 7-0 3 6 1 Timms 3-3 109 12-34 .353 3-15 .200 5-5 1.000 2 12 14 14 11-1 1 13 0 Pettis 3-3 86 12-25 .480 0-2 .000 2-5 .400 3 5 8 4 7-0 5 6 1 Harrower 3-0 56 10-16 .625 3-6 .500 0-0 - 1 3 4 2 4-0 3 3 1 Webb 3-3 65 4-13 .308 1-3 .333 2-3	Gillom 3-3 109 14-47 .298 3-8 .375 12-15 .800 5 20 25 1 6-0 4 8 6 43 Griffiths 3-3 99 14-28 .500 2-6 .333 9-14 .643 7 17 24 6 7-0 3 6 1 39 Timms 3-3 109 12-34 .353 3-15 200 5-5 1.000 2 12 14 14 11-1 1 13 9 Pettis 3-3 86 12-25 .480 0-2 .000 2-5 .400 3 5 8 4 70 5 6 1 26 Harrower 3-0 56 10-16 .625 3-6 .500 0-0 - 1 3 4 2 40 3 3 1 23 Webb 3-3 4-6 .667 <t< td=""><td>Gillom 3-3 109 14-47 2.98 3-8 3.75 12-15 .800 5 20 25 1 6-0 4 8 6 43 14-3 Griffiths 3-3 99 14-28 .500 2-6 333 9-14 .643 7 17 24 6 7-0 3 6 1 39 13.0 Timms 3-3 109 12-34 .353 3-15 200 5-5 1.000 2 12 14 14 11-1 1 13 0 2 10.7 Pettis 3-3 86 12-25 .480 0-2 .000 2-5 .400 3 5 8 4 7-0 5 6 1.7 28 8 7 1.7 4 2 4-0 3 3 1.7 7 4 4 2 4-0 3 1 2 7 7 7 1</td><td>Gillom 3-3 109 14-47 298 3-8 375 12-15 800 5 20 25 1 60 4 8 6 4 8 6 4 8 6 4 8 6 4 8 6 4 8 6 4 8 6 4 8 6 4 8 6 4 8 6 4 8 6 4 8 6 4 8 6 4 8 6 4 3 2 Fitting 3-3 109 12-34 353 3-15 200 5-5 1,000 2 12 14 14 11-1 1 13 0 2 17 1 Harrower 3-0 56 10-16 .625 3-6 .500 0-0 - 1 3 4 2 4-0 3 3 1 2 7 1 2</td></t<>	Gillom 3-3 109 14-47 2.98 3-8 3.75 12-15 .800 5 20 25 1 6-0 4 8 6 43 14-3 Griffiths 3-3 99 14-28 .500 2-6 333 9-14 .643 7 17 24 6 7-0 3 6 1 39 13.0 Timms 3-3 109 12-34 .353 3-15 200 5-5 1.000 2 12 14 14 11-1 1 13 0 2 10.7 Pettis 3-3 86 12-25 .480 0-2 .000 2-5 .400 3 5 8 4 7-0 5 6 1.7 28 8 7 1.7 4 2 4-0 3 3 1.7 7 4 4 2 4-0 3 1 2 7 7 7 1	Gillom 3-3 109 14-47 298 3-8 375 12-15 800 5 20 25 1 60 4 8 6 4 8 6 4 8 6 4 8 6 4 8 6 4 8 6 4 8 6 4 8 6 4 8 6 4 8 6 4 8 6 4 8 6 4 8 6 4 8 6 4 3 2 Fitting 3-3 109 12-34 353 3-15 200 5-5 1,000 2 12 14 14 11-1 1 13 0 2 17 1 Harrower 3-0 56 10-16 .625 3-6 .500 0-0 - 1 3 4 2 4-0 3 3 1 2 7 1 2

PLAYOFFS



2000 PLAYOFFS

PHOENIX/LOS ANGELES 2000 FIRST ROUND

Phoenix made it to the post-season for the third time in four years and for the first time since the 1998 season. With the addition of four expansion teams in 2000, the playoffs featured the top four teams in each conference and three rounds of best-of-three game series. Phoenix entered the First Round as the fourth seed in the Western Conference and faced the top team in the league, the Los Angeles Sparks. The Sparks dominated the first game, never trailing, and building its biggest lead to 23 en route to an 86-71 victory at America West Arena. Lisa Leslie led L.A. with 20 points and 11 rebounds as the Sparks shot .515 from the field. Brandy Reed paced Phoenix with 17 points and was one of five Mercury players who scored in double figures. In the second game, the Sparks came out even stronger, shooting .557 from the field, including .640 in the second half, as they topped the Mercury 101-76 in Los Angeles. Phoenix led 10-8 at the 16-23 mark in the first half, but L.A. took the lead and never relinquished it as they swept the Mercury and advanced to the Western Conference Semi-Finals. Leslie again led the Sparks with 29 points, on 12-0f-17 shooting, and 8 rebounds, and Mwadi Mabika added 15 points and 8 boards.

FIRST ROUND (PHOENIX 0, LOS ANGELES 2)

DATE	OPPONENT	SCORE	W-L	MERCURY HIGH PTS	MERCURY HIGH REBS	HIGH PTS	HIGH REBS
8/11/00	vs. Los Angeles	71-86	L	Reed 17	Harrison 9	Leslie 20	Leslie 11
8/13/00	at Los Angeles	76-101	L	Gillom 16 Harrison 16	Griffiths 6	Leslie 29	Leslie 8 Mabika 8

(2-0) LOS AN	GELES	SPAF	RKS	2000	PLAYOF	FS / F	IRST RO	UND											
PLAYER	G-GS	MIN	FG-FGA	PCT	3FG-FGA	PCT	FT-FTA	PCT	OFF	DEF	TOT	AST	PF-DQ	STL	TO	BLK	PTS	AVG	н
Leslie	2-2	66	20-32	0.625	0-1	0.000	9-12	0.750	3	16	19	1	8-0	1	4	2	49	24	29
Mabika	2-2	62	11-21	0.524	7-13	0.538	1-2	0.500	4	9	13	2	5-0	0	2	1	30	15	15
Milton	2-2	68	11-19	0.579	0-0	0.000	8-10	0.800	4	5	9	7	5-0	2	4	2	30	15	19
Dixon	2-2	60	11-22	0.500	3-3	1.000	3-4	0.750	3	5	8	12	6-0	2	3	0	28	14	14
Figgs	2-2	50	5-10	0.500	2-3	0.667	4-4	1.000	0	6	6	10	4-0	1	4	0	16	8	9
Machanguana	2-0	32	4-7	0.571	0-0	0.000	4-6	0.667	5	1	6	0	6-0	1	1	1	12	6	10
McCrimmon	2-0	30	3-7	0.429	1-1	1.000	3-4	0.750	1	3	4	7	2-0	1	3	0	10	5	7
Feaster	2-0	22	2-7	0.286	1-5	0.200	2-2	1.000	2	5	7	2	6-0	2	1	0	7	3	7
Frett	2-0	3	1-1	1.000	0-0	0.000	3-4	0.750	0	0	0	0	0-0	0	0	0	5	2	5
Grgin	2-0	5	0-1	0.000	0-1	0.000	0-2	0.000	0	2	2	1	0-0	1	1	0	0	0	0
Sauer	1-0	2	0-0	0.000	0-0	0.000	0-0	0.000	0	1	1	0	1-0	0	0	0	0	0	0
SPARKS	2-10	400	68-127	0.535	14-27	0.519	37-50	0.740	22	53	91	42	43-0	11	23	6	187	93	101
OPPONENTS	2-10	400	53-119	0.445	11-40	0.275	30-42	0.714	12	36	59	34	45-0	11	23	10	147	73	76

(0-2) PHOENIX MERCURY 2000 PLAYOFFS / FIRST ROUND

DI AVED

u-u3	IAIIIA	ru-run	rci	Jru-run	rci	FITTIM	PCI	OFF	DEF	101	M) I	FF-DQ	JIL	. 10	DLK	FIJ	AVU	1111
2-2	73	12-22	0.545	1-4	0.250	3-4	0.750	2	5	7	8	5-0	0	5	1	28	14	17
2-2	64	10-20	0.500	1-5	0.200	5-10	0.500	1	3	4	2	10-0	1	4	5	26	13	16
2-2	68	12-17	0.706	0-2	0.000	2-2	1.000	4	7	11	10	5-0	3	3	0	26	13	16
2-2	52	5-13	0.385	1-4	0.250	11-14	0.786	0	9	9	1	5-0	1	3	1	22	11	13
2-0	41	7-18	0.389	5-11	0.455	2-2	1.000	1	4	5	6	7-0	1	3	0	21	10	14
2-2	61	5-20	0.250	3-13	0.231	4-6	0.667	1	5	6	5	8-0	4	2	0	17	8	12
2-0	30	2-4	0.500	0-0	0.000	1-2	0.500	1	3	4	1	3-0	0	1	2	5	2	3
2-0	5	0-2	0.000	0-0	0.000	2-2	1.000	0	0	0	0	2-0	0	1	0	2	1	2
1-0	6	0-3	0.000	0-1	0.000	0-0	0.000	2	0	2	1	0-0	1	1	1	0	0	0
0-0	0	0-0	0.000	0-0	0.000	0-0	0.000	0	0	0	0	0-0	0	0	0	0	0	0
0-0	0	0-0	0.000	0-0	0.000	0-0	0.000	0	0	0	0	0-0	0	0	0	0	0	0
2-10	400	53-119	0.445	11-40	0.275	30-42	0.714	12	36	59	34	45-0	11	23	10	147	73	76
2-10	400	68-127	0.535	14-27	0.519	37-50	0.740	22	53	91	42	43-0	11	23	6	187	93	101
	2-2 2-2 2-2 2-0 2-2 2-0 1-0 0-0 0-0 2-10	2-2 73 2-2 64 2-2 68 2-2 52 2-0 41 2-2 61 2-0 30 2-0 5 1-0 6 0-0 0 0-0 0 2-10 400	2-2 73 12-22 2-2 64 10-20 2-2 68 12-17 2-2 52 5-13 2-0 41 7-18 2-2 61 5-20 2-0 30 2-4 2-0 5 0-2 1-0 6 0-3 0-0 0 0-0 0-0 0 0-0 2-10 400 53-119	2-2 73 12-22 0.545 2-2 64 10-20 0.500 2-2 68 12-17 0.706 2-2 52 5-13 0.385 2-0 41 7-18 0.389 2-2 61 5-20 0.250 2-0 30 2-4 0.500 2-0 5 0-2 0.000 1-0 6 0-3 0.000 0-0 0 0.00 0.000 0-0 0 0.00 0.000 2-10 400 53-119 0.445	2-2 73 12-22 0.545 1-4 2-2 64 10-20 0.500 1-5 2-2 68 12-17 0.706 0-2 2-2 52 5-13 0.385 1-4 2-0 41 7-18 0.389 5-11 2-2 61 5-20 0.250 3-13 2-0 30 2-4 0.500 0-0 2-0 5 0-2 0.000 0-0 1-0 6 0-3 0.000 0-1 0-0 0 0-0 0.00 0-0 0-0 0 0-0 0.00 0-0 2-10 5 5-21 0.000 0-1 0-0 0 0.000 0-1 0-0 0 0.000 0-0 0-0 0 0.000 0-0 0-0 0 0.00 0.0 0-1 0 0 0 0	2-2 73 12-22 0.545 1-4 0.250 2-2 64 10-20 0.500 1-5 0.200 2-2 68 12-17 0.706 0-2 0.000 2-2 52 5-13 0.385 1-4 0.250 2-0 41 7-18 0.389 5-11 0.455 2-2 61 5-20 0.250 3-13 0.231 2-0 30 2-4 0.500 0-0 0.000 2-0 5 0-2 0.000 0-0 0.000 1-0 6 0-3 0.000 0-1 0.000 0-0 0 0.000 0-0 0.000 0-0 0 0.000 0-0 0.000 0-0 0 0.000 0-0 0.000 0-0 0 0.000 0-0 0.000 0-0 0 0.000 0-0 0.000 0-1 0.000 0	2-2 73 12-22 0.545 1-4 0.250 3-4 2-2 64 10-20 0.500 1-5 0.200 5-10 2-2 68 12-17 0.706 0-2 0.000 2-2 2-2 52 5-13 0.385 1-4 0.250 11-14 2-0 41 7-18 0.389 5-11 0.455 2-2 2-2 61 5-20 0.250 3-13 0.231 4-6 2-0 30 2-4 0.500 0-0 0.000 1-2 2-0 5 0-2 0.000 0-0 0.000 2-2 1-0 6 0-3 0.000 0-1 0.000 0-0 0-0 0 0 0.00 0-0 0.00 0-0 0-0 0 0 0 0 0 0 0 1-0 6 0 3 0.000 0 0 0	2-2 73 12-22 0.545 1-4 0.250 3-4 0.750 2-2 64 10-20 0.500 1-5 0.200 5-10 0.500 2-2 68 12-17 0.706 0-2 0.000 2-2 1.000 2-2 52 5-13 0.385 1-4 0.250 11-14 0.786 2-0 41 7-18 0.389 5-11 0.455 2-2 1.000 2-2 61 5-20 0.250 3-13 0.231 4-6 0.667 2-0 30 2-4 0.500 0-0 0.000 1-2 0.500 2-0 5 0-2 0.000 0-0 0.000 2-2 1.000 1-0 6 0-3 0.000 0-1 0.000 0-0 0.000 0-0 0 0-0 0.000 0-0 0.000 0-0 0.000 0-0 0 0-0 0.000 0-0	2-2 73 12-22 0.545 1-4 0.250 3-4 0.750 2 2-2 64 10-20 0.500 1-5 0.200 5-10 0.500 1 2-2 68 12-17 0.706 0-2 0.000 2-2 1.000 4 2-2 52 5-13 0.385 1-4 0.250 11-14 0.786 0 2-0 41 7-18 0.389 5-11 0.455 2-2 1.000 1 2-0 61 5-20 0.250 3-13 0.231 4-6 0.667 1 2-0 30 2-4 0.500 0-0 0.000 1-2 0.500 1 2-0 5 0-2 0.000 0-0 0.000 2-2 1.000 0 1-0 6 0-3 0.000 0-1 0.000 0-0 0.000 0 0-0 0 0 0.000 0 0.000	2-2 73 12-22 0.545 1-4 0.250 3-4 0.750 2 5 2-2 64 10-20 0.500 1-5 0.200 5-10 0.500 1 3 2-2 68 12-17 0.706 0-2 0.000 2-2 1.000 4 7 2-2 52 5-13 0.385 1-4 0.250 11-14 0.786 0 9 2-0 41 7-18 0.389 5-11 0.455 2-2 1.000 1 4 2-2 61 5-20 0.250 3-13 0.231 4-6 0.667 1 5 2-0 30 2-4 0.500 0-0 0.000 1-2 0.500 1 3 2-0 5 0-2 0.000 0-0 0.000 2-2 1.000 0 1 1-0 6 0-3 0.000 0-1 0.000 0-0 0.000 <t< td=""><td>2-2 73 12-22 0.545 1-4 0.250 3-4 0.750 2 5 7 2-2 64 10-20 0.500 1-5 0.200 5-10 0.500 1 3 4 2-2 68 12-17 0.706 0-2 0.000 2-2 1.000 4 7 11 2-2 52 5-13 0.385 1-4 0.250 11-14 0.786 0 9 9 2-0 41 7-18 0.389 5-11 0.455 2-2 1.000 1 4 5 2-2 61 5-20 0.250 3-13 0.231 4-6 0.667 1 5 6 2-0 30 2-4 0.500 0-0 0.000 1-2 0.500 1 3 4 2-0 5 0-2 0.000 0-0 0.000 2-2 1.000 0 0 0 1-0</td><td>2-2 73 12-22 0.545 1-4 0.250 3-4 0.750 2 5 7 8 2-2 64 10-20 0.500 1-5 0.200 5-10 0.500 1 3 4 2 2-2 68 12-17 0.706 0-2 0.000 2-2 1.000 4 7 11 10 2-2 52 5-13 0.385 1-4 0.250 11-14 0.786 0 9 9 1 2-0 41 7-18 0.389 5-11 0.455 2-2 1.000 1 4 5 6 2-2 61 5-20 0.250 3-13 0.231 4-6 0.667 1 5 6 5 2-0 30 2-4 0.500 0-0 0.000 1-2 1.000 0 0 0 0 0 0 0 0 0 0 0 0 <t< td=""><td>2-2 73 12-22 0.545 1-4 0.250 3-4 0.750 2 5 7 8 5-0 2-2 64 10-20 0.500 1-5 0.200 5-10 0.500 1 3 4 2 10-0 2-2 68 12-17 0.706 0-2 0.000 2-2 1.000 4 7 11 10 5-0 2-2 52 5-13 0.385 1-4 0.250 11-14 0.786 0 9 9 1 5-0 2-0 41 7-18 0.389 5-11 0.455 2-2 1.000 1 4 5 6 7-0 2-2 61 5-20 0.250 3-13 0.231 4-6 0.667 1 5 6 5 8-0 2-0 30 2-4 0.500 0-0 0.000 1-2 0.500 1 3 4 1 3-6 5<</td><td>2-2 73 12-22 0.545 1-4 0.250 3-4 0.750 2 5 7 8 5-0 0 2-2 64 10-20 0.500 1-5 0.200 5-10 0.500 1 3 4 2 10-0 1 2-2 68 12-17 0.706 0-2 0.000 2-2 1.000 4 7 11 10 5-0 3 2-2 52 5-13 0.385 1-4 0.250 11-14 0.786 0 9 9 1 5-0 1 2-0 41 7-18 0.389 5-11 0.455 2-2 1.000 1 4 5 6 7-0 1 2-2 61 5-20 0.250 3-13 0.231 4-6 0.667 1 5 6 5 8-0 4 2-0 30 2-4 0.500 0-0 0.000 2-2 1.000</td></t<><td>2-2 73 12-22 0.545 1-4 0.250 3-4 0.750 2 5 7 8 5-0 0 5 2-2 64 10-20 0.500 1-5 0.200 5-10 0.500 1 3 4 2 10-0 1 4 2-2 68 12-17 0.706 0-2 0.000 2-2 1.000 4 7 11 10 5-0 3 3 2-2 52 5-13 0.385 1-4 0.250 11-14 0.786 0 9 9 1 5-0 1 3 2-0 41 7-18 0.389 5-11 0.455 2-2 1.000 1 4 5 6 7-0 1 3 2-2 61 5-20 0.250 3-13 0.231 4-6 0.667 1 5 6 5 8-0 4 2 2-0 5 0-2<</td><td>2-2 73 12-22 0.545 1-4 0.250 3-4 0.750 2 5 7 8 5-0 0 5 1 2-2 64 10-20 0.500 1-5 0.200 5-10 0.500 1 3 4 2 10-0 1 4 5 2-2 68 12-17 0.706 0-2 0.000 2-2 1.000 4 7 11 10 5-0 3 3 0 2-2 52 5-13 0.385 1-4 0.250 11-14 0.786 0 9 9 1 5-0 1 3 1 2-0 41 7-18 0.389 5-11 0.455 2-2 1.000 1 4 5 6 7-0 1 3 0 2-2 61 5-20 0.250 3-13 0.231 4-6 0.667 1 5 6 5 8-0 4</td><td>2-2 73 12-22 0.545 1-4 0.250 3-4 0.750 2 5 7 8 5-0 0 5 1 28 2-2 64 10-20 0.500 1-5 0.200 5-10 0.500 1 3 4 2 10-0 1 4 5 26 2-2 68 12-17 0.706 0-2 0.000 2-2 1.000 4 7 11 10 5-0 3 3 0 26 2-2 52 5-13 0.385 1-4 0.250 11-14 0.786 0 9 9 1 5-0 1 3 1 22 2-0 41 7-18 0.389 5-11 0.455 2-2 1.000 1 4 5 6 7-0 1 3 0 21 2-0 61 5-20 0.250 3-13 0.231 4-6 0.667 1<!--</td--><td>2-2 64 10-20 0.500 1-5 0.200 5-10 0.500 1 3 4 2 10-0 1 4 5 26 13 2-2 68 12-17 0.706 0-2 0.000 2-2 1.000 4 7 11 10 5-0 3 3 0 26 13 2-2 52 5-13 0.385 1-4 0.250 11-14 0.786 0 9 9 9 1 5-0 1 3 0 22 11 2-0 41 7-18 0.389 5-11 0.455 2-2 1.000 1 4 5 6 7-0 1 3 0 21 10 2-2 61 5-20 0.250 3-13 0.231 4-6 0.667 1 5 6 5 8-0 4 2 0 17 8 2-0 30 2-4 <t< td=""></t<></td></td></td></t<>	2-2 73 12-22 0.545 1-4 0.250 3-4 0.750 2 5 7 2-2 64 10-20 0.500 1-5 0.200 5-10 0.500 1 3 4 2-2 68 12-17 0.706 0-2 0.000 2-2 1.000 4 7 11 2-2 52 5-13 0.385 1-4 0.250 11-14 0.786 0 9 9 2-0 41 7-18 0.389 5-11 0.455 2-2 1.000 1 4 5 2-2 61 5-20 0.250 3-13 0.231 4-6 0.667 1 5 6 2-0 30 2-4 0.500 0-0 0.000 1-2 0.500 1 3 4 2-0 5 0-2 0.000 0-0 0.000 2-2 1.000 0 0 0 1-0	2-2 73 12-22 0.545 1-4 0.250 3-4 0.750 2 5 7 8 2-2 64 10-20 0.500 1-5 0.200 5-10 0.500 1 3 4 2 2-2 68 12-17 0.706 0-2 0.000 2-2 1.000 4 7 11 10 2-2 52 5-13 0.385 1-4 0.250 11-14 0.786 0 9 9 1 2-0 41 7-18 0.389 5-11 0.455 2-2 1.000 1 4 5 6 2-2 61 5-20 0.250 3-13 0.231 4-6 0.667 1 5 6 5 2-0 30 2-4 0.500 0-0 0.000 1-2 1.000 0 0 0 0 0 0 0 0 0 0 0 0 <t< td=""><td>2-2 73 12-22 0.545 1-4 0.250 3-4 0.750 2 5 7 8 5-0 2-2 64 10-20 0.500 1-5 0.200 5-10 0.500 1 3 4 2 10-0 2-2 68 12-17 0.706 0-2 0.000 2-2 1.000 4 7 11 10 5-0 2-2 52 5-13 0.385 1-4 0.250 11-14 0.786 0 9 9 1 5-0 2-0 41 7-18 0.389 5-11 0.455 2-2 1.000 1 4 5 6 7-0 2-2 61 5-20 0.250 3-13 0.231 4-6 0.667 1 5 6 5 8-0 2-0 30 2-4 0.500 0-0 0.000 1-2 0.500 1 3 4 1 3-6 5<</td><td>2-2 73 12-22 0.545 1-4 0.250 3-4 0.750 2 5 7 8 5-0 0 2-2 64 10-20 0.500 1-5 0.200 5-10 0.500 1 3 4 2 10-0 1 2-2 68 12-17 0.706 0-2 0.000 2-2 1.000 4 7 11 10 5-0 3 2-2 52 5-13 0.385 1-4 0.250 11-14 0.786 0 9 9 1 5-0 1 2-0 41 7-18 0.389 5-11 0.455 2-2 1.000 1 4 5 6 7-0 1 2-2 61 5-20 0.250 3-13 0.231 4-6 0.667 1 5 6 5 8-0 4 2-0 30 2-4 0.500 0-0 0.000 2-2 1.000</td></t<> <td>2-2 73 12-22 0.545 1-4 0.250 3-4 0.750 2 5 7 8 5-0 0 5 2-2 64 10-20 0.500 1-5 0.200 5-10 0.500 1 3 4 2 10-0 1 4 2-2 68 12-17 0.706 0-2 0.000 2-2 1.000 4 7 11 10 5-0 3 3 2-2 52 5-13 0.385 1-4 0.250 11-14 0.786 0 9 9 1 5-0 1 3 2-0 41 7-18 0.389 5-11 0.455 2-2 1.000 1 4 5 6 7-0 1 3 2-2 61 5-20 0.250 3-13 0.231 4-6 0.667 1 5 6 5 8-0 4 2 2-0 5 0-2<</td> <td>2-2 73 12-22 0.545 1-4 0.250 3-4 0.750 2 5 7 8 5-0 0 5 1 2-2 64 10-20 0.500 1-5 0.200 5-10 0.500 1 3 4 2 10-0 1 4 5 2-2 68 12-17 0.706 0-2 0.000 2-2 1.000 4 7 11 10 5-0 3 3 0 2-2 52 5-13 0.385 1-4 0.250 11-14 0.786 0 9 9 1 5-0 1 3 1 2-0 41 7-18 0.389 5-11 0.455 2-2 1.000 1 4 5 6 7-0 1 3 0 2-2 61 5-20 0.250 3-13 0.231 4-6 0.667 1 5 6 5 8-0 4</td> <td>2-2 73 12-22 0.545 1-4 0.250 3-4 0.750 2 5 7 8 5-0 0 5 1 28 2-2 64 10-20 0.500 1-5 0.200 5-10 0.500 1 3 4 2 10-0 1 4 5 26 2-2 68 12-17 0.706 0-2 0.000 2-2 1.000 4 7 11 10 5-0 3 3 0 26 2-2 52 5-13 0.385 1-4 0.250 11-14 0.786 0 9 9 1 5-0 1 3 1 22 2-0 41 7-18 0.389 5-11 0.455 2-2 1.000 1 4 5 6 7-0 1 3 0 21 2-0 61 5-20 0.250 3-13 0.231 4-6 0.667 1<!--</td--><td>2-2 64 10-20 0.500 1-5 0.200 5-10 0.500 1 3 4 2 10-0 1 4 5 26 13 2-2 68 12-17 0.706 0-2 0.000 2-2 1.000 4 7 11 10 5-0 3 3 0 26 13 2-2 52 5-13 0.385 1-4 0.250 11-14 0.786 0 9 9 9 1 5-0 1 3 0 22 11 2-0 41 7-18 0.389 5-11 0.455 2-2 1.000 1 4 5 6 7-0 1 3 0 21 10 2-2 61 5-20 0.250 3-13 0.231 4-6 0.667 1 5 6 5 8-0 4 2 0 17 8 2-0 30 2-4 <t< td=""></t<></td></td>	2-2 73 12-22 0.545 1-4 0.250 3-4 0.750 2 5 7 8 5-0 2-2 64 10-20 0.500 1-5 0.200 5-10 0.500 1 3 4 2 10-0 2-2 68 12-17 0.706 0-2 0.000 2-2 1.000 4 7 11 10 5-0 2-2 52 5-13 0.385 1-4 0.250 11-14 0.786 0 9 9 1 5-0 2-0 41 7-18 0.389 5-11 0.455 2-2 1.000 1 4 5 6 7-0 2-2 61 5-20 0.250 3-13 0.231 4-6 0.667 1 5 6 5 8-0 2-0 30 2-4 0.500 0-0 0.000 1-2 0.500 1 3 4 1 3-6 5<	2-2 73 12-22 0.545 1-4 0.250 3-4 0.750 2 5 7 8 5-0 0 2-2 64 10-20 0.500 1-5 0.200 5-10 0.500 1 3 4 2 10-0 1 2-2 68 12-17 0.706 0-2 0.000 2-2 1.000 4 7 11 10 5-0 3 2-2 52 5-13 0.385 1-4 0.250 11-14 0.786 0 9 9 1 5-0 1 2-0 41 7-18 0.389 5-11 0.455 2-2 1.000 1 4 5 6 7-0 1 2-2 61 5-20 0.250 3-13 0.231 4-6 0.667 1 5 6 5 8-0 4 2-0 30 2-4 0.500 0-0 0.000 2-2 1.000	2-2 73 12-22 0.545 1-4 0.250 3-4 0.750 2 5 7 8 5-0 0 5 2-2 64 10-20 0.500 1-5 0.200 5-10 0.500 1 3 4 2 10-0 1 4 2-2 68 12-17 0.706 0-2 0.000 2-2 1.000 4 7 11 10 5-0 3 3 2-2 52 5-13 0.385 1-4 0.250 11-14 0.786 0 9 9 1 5-0 1 3 2-0 41 7-18 0.389 5-11 0.455 2-2 1.000 1 4 5 6 7-0 1 3 2-2 61 5-20 0.250 3-13 0.231 4-6 0.667 1 5 6 5 8-0 4 2 2-0 5 0-2<	2-2 73 12-22 0.545 1-4 0.250 3-4 0.750 2 5 7 8 5-0 0 5 1 2-2 64 10-20 0.500 1-5 0.200 5-10 0.500 1 3 4 2 10-0 1 4 5 2-2 68 12-17 0.706 0-2 0.000 2-2 1.000 4 7 11 10 5-0 3 3 0 2-2 52 5-13 0.385 1-4 0.250 11-14 0.786 0 9 9 1 5-0 1 3 1 2-0 41 7-18 0.389 5-11 0.455 2-2 1.000 1 4 5 6 7-0 1 3 0 2-2 61 5-20 0.250 3-13 0.231 4-6 0.667 1 5 6 5 8-0 4	2-2 73 12-22 0.545 1-4 0.250 3-4 0.750 2 5 7 8 5-0 0 5 1 28 2-2 64 10-20 0.500 1-5 0.200 5-10 0.500 1 3 4 2 10-0 1 4 5 26 2-2 68 12-17 0.706 0-2 0.000 2-2 1.000 4 7 11 10 5-0 3 3 0 26 2-2 52 5-13 0.385 1-4 0.250 11-14 0.786 0 9 9 1 5-0 1 3 1 22 2-0 41 7-18 0.389 5-11 0.455 2-2 1.000 1 4 5 6 7-0 1 3 0 21 2-0 61 5-20 0.250 3-13 0.231 4-6 0.667 1 </td <td>2-2 64 10-20 0.500 1-5 0.200 5-10 0.500 1 3 4 2 10-0 1 4 5 26 13 2-2 68 12-17 0.706 0-2 0.000 2-2 1.000 4 7 11 10 5-0 3 3 0 26 13 2-2 52 5-13 0.385 1-4 0.250 11-14 0.786 0 9 9 9 1 5-0 1 3 0 22 11 2-0 41 7-18 0.389 5-11 0.455 2-2 1.000 1 4 5 6 7-0 1 3 0 21 10 2-2 61 5-20 0.250 3-13 0.231 4-6 0.667 1 5 6 5 8-0 4 2 0 17 8 2-0 30 2-4 <t< td=""></t<></td>	2-2 64 10-20 0.500 1-5 0.200 5-10 0.500 1 3 4 2 10-0 1 4 5 26 13 2-2 68 12-17 0.706 0-2 0.000 2-2 1.000 4 7 11 10 5-0 3 3 0 26 13 2-2 52 5-13 0.385 1-4 0.250 11-14 0.786 0 9 9 9 1 5-0 1 3 0 22 11 2-0 41 7-18 0.389 5-11 0.455 2-2 1.000 1 4 5 6 7-0 1 3 0 21 10 2-2 61 5-20 0.250 3-13 0.231 4-6 0.667 1 5 6 5 8-0 4 2 0 17 8 2-0 30 2-4 <t< td=""></t<>

G.GS MIN EG-EGA PCT REG-EGA PCT FT-ETA PCT OFF DEF TOT AST PE-DO STI TO RIK PTS AVG. HI



PHOENIX/SEATTLE 2007 FIRST ROUND

Phoenix ended the longest postseason drought in WNBA history and made the playoffs for the first time since the 2000 season. Entering the postseason as the No. 1 seed in the Western Conference, Phoenix went up against the Seattle Storm in a best-of-three series. In Game One of the series at Key Arena, the Mighty Mercury won their first postseason game in almost nine years as they defeated the Storm, 101-84. Penny Taylor and Diana Taurasi both contributed a team-high 22 points as Phoenix turned 18 Seattle turnovers into 32 points. In Game Two in front of a home crowd at US Airways Center, the Mercury jumped ahead to an early 27-14 lead at the end of the first quarter. In the second and third quarters the two teams traded baskets, but in the fourth quarter the Storm outscored the Mercury, 26-19. The fourth quarter push was not enough, however, as the Mercury won, 95-89. The Storm was over as the Mercury ended Seattle's playoff run, winning the series 2-0. Cappie Pondexter led the team in the series, scoring 23.0 points per game. Phoenix would advance to the Western Conference Semi-Finals where they would face the San Antonio Silver Stars.

FIRST ROUND (PHOENIX 2, SEATTLE 0)

NO.	W-L	DATE	PHO/OPP	SITE	SERIES	MERCURY HIGH PTS	MERCURY HIGH REBS	OPPONENT HIGH PTS	OPPONENT HIGH REBS
1	W	8/24	101-84	Key	1-0	Taylor 22 Taurasi 22	Smith 10	Lennox 23	Jackson 9
2	W	8/26	95-89	USAC	2-0	Pondexter 25	Smith 8	Jackson 22	Jackson 14

(0-2) SEATTLE	STOF	RM	2007 P	LAYO	FFS / FIR	ST RO	UND												
PLAYER	G-GS	MIN	FG-FGA	PCT	3FG-FGA	PCT	FT-FTA	PCT	OFF	DEF	TOT	AST	PF-DQ	STL	TO	BLK	PTS	AVG	Н
Jackson	2-2	68	13-23	.565	3-10	.300	9-9	1.000	4	19	23	1	9-0	2	5	3	38	19.0	22
Lennox	2-2	62	13-36	.361	5-13	.385	5-5	1.000	5	8	13	4	9-1	2	4	0	36	18.0	23
Bird	2-2	71	11-24	.458	7-12	.583	4-4	1.000	0	4	4	10	4-0	4	6	0	33	16.5	21
Castro Marques	2-2	51	8-20	.400	4-13	.308	0-0	_	0	4	4	4	6-0	0	4	1	20	10.0	16
Wright	2-0	42	7-15	.467	0-2	.000	4-4	1.000	5	0	5	5	6-0	1	6	1	18	9.0	12
Palmer	2-0	27	8-16	.500	1-2	.500	0-1	.000	4	4	8	0	6-0	0	2	1	17	8.5	9
Robinson	2-2	52	4-11	.364	0-0	_	0-0	_	4	12	16	6	4-0	2	3	5	8	4.0	6
Gearlds	2-0	23	1-2	.500	1-1	1.000	0-0	_	1	2	3	3	2-0	1	1	0	3	1.5	3
Ndiaye-Diatta	1-0	4	0-1	.000	0-0	_	0-0	_	0	0	0	0	0-0	1	1	0	0	0.0	0

400 65-148 .439 21-53 .396 22-23 .957 23 53 76 33 46-1 13 32 11 173 86.5 89

400 65-150 .433 27-65 .415 39-44 .886 21 48 69 43 23-0 14 18 7 196 98.0 101

(2-0) PHOENIX MERCURY 2007 PLAYOFFS / FIRST ROUND

STORM

MERCURY

PLAYER	G-GS	MIN	FG-FGA	PCT	3FG-FG/	A PCT	FT-FTA	PCT	OFF	DEF	TOT	AST	PF-DQ	STL	.TO	BLK	PTS	AVG	н
Pondexter	2-2	65	15-32	.469	2-9	.222	14-14	1.000	2	8	10	10	0-0	4	3	0	46	23.0	25
Taurasi	2-2	64	15-32	.469	8-21	.381	4-6	.667	0	5	5	9	4-0	2	1	1	42	21.0	22
Taylor	2-2	65	13-25	.520	4-7	.571	10-10	1.000	3	8	11	11	6-0	4	6	0	40	20.0	22
K. Miller	2-2	70	9-15	.600	5-8	.625	3-4	.750	4	6	10	6	3-0	1	2	0	26	13.0	16
Ta. Smith	2-2	64	6-22	.273	3-6	.500	4-4	1.000	6	12	18	4	4-0	2	3	3	19	9.5	13
Mazzante	2-0	25	5-8	.625	4-7	.571	2-2	1.000	2	5	7	0	1-0	0	0	0	16	8.0	11
Snell	2-0	16	1-10	.100	1-7	.143	1-2	.500	1	3	4	1	3-0	0	0	0	4	2.0	4
Schumacher	2-0	31	1-6	.167	0-0	_	1-2	.500	3	1	4	2	2-0	1	3	3	3	1.5	2
MERCURY	2	400	65-150	.433	27-65	.415	39-44	.886	21	48	69	43	23-0	14	18	7	196	98.0	101
STORM	2	400	65-148	.439	21-53	.396	22-23	.957	23	53	76	33	46-1	13	32	11	173	86.5	89

PLAYOFFS



2007 PLAYOFFS

PHOENIX/SAN ANTONIO 2007 WESTERN CONFERENCE FINALS

The Mercury headed to San Antonio for Game One of a best-of-three series at the AT&T Center. The Mercury and Silver Stars traded baskets in the first quarter and were tied, 20-20 at the quarter break. At halftime Phoenix was up, 50-47 thanks to Diana Taurasi's 13 first-half points. With two seconds left in the fourth quarter, however, Becky Hammon hit a three-pointer to tie the game at 100. As the Mercury in-bounded the ball, Shanna Crossley fouled Cappie Pondexter, sending her to the free throw line. Pondexter hit both free throws, and the Mercury went on to win a true nail-biter, 102-100. Pondexter's team-high 26 points were crucial in a game which saw the lead change 14 times. The battle continued in Game Two in front of an electric Mercury home crowd. Although Pondexter contributed 16 first-half points, the Mercury trailed, 47-42 at halftime. Tied at 84 with 2:26 left in the final quarter, Phoenix used a 12-2 run to go up, 96-86 in the last minute. The Mercury went on to defeat the Silver Stars, 98-92 and won the series, 2-0. Pondexter's 33 points were a 2007 Mercury Playoff high. Phoenix advanced to the WNBA Finals for the first time since 1998, where they would face the Eastern Conference powerhouse Detroit Shock.

WESTERN CONFERENCE FINALS (PHOENIX 2, SAN ANTONIO 0)

NO.	W-L	DATE	PHO/OPP	SITE	SERIES	MERCURY HIGH PTS	MERCURY HIGH REBS	OPPONENT HIGH PTS	OPPONENT HIGH REBS
1	W	8/30	102-100	AT&T	1-0	Pondexter 26	Taylor 14	Hammon 32	Young 18
2	W	9/1	98-92	USAC	2-0	Pondexter 33	Smith 12	Young 19	Young/Riley 10

(0-2) SAN AN	ITONI	O SIL	VER STAI	RS	2007 PL	AYOFF	S / CON	FEREN	ICE F	INA	LS								
PLAYER	G-GS	MIN	FG-FGA	PCT	3FG-FG/	A PCT	FT-FTA	PCT	OFF	DEF	TOT	AST	PF-DQ	STL	.TO	BLK	PTS	AVG	н
Hammon	2-2	75	17-46	.370	9-25	.360	3-4	.750	3	5	8	12	7-1	2	6	0	46	23.0	32
Young	2-2	73	16-33	.485	0-0	_	11-12	.917	13	15	28	4	6-0	1	3	1	43	21.5	24
Crossley	2-0	27	8-16	.500	7-14	.500	3-3	1.000	0	1	1	2	5-0	0	2	0	26	13.0	20
Darling	2-2	43	7-14	.500	5-9	.556	0-0	_	2	3	5	9	4-0	4	4	0	19	9.5	13
Riley	2-2	54	9-18	.500	1-2	.500	0-0	_	2	10	12	9	7-0	1	2	5	19	9.5	13
Johnson	2-2	67	7-22	.318	3-7	.429	1-2	.500	3	9	12	5	6-0	2	1	0	18	9.0	9
Little	2-0	34	3-6	.500	0-0	_	5-8	.625	1	2	3	3	0-0	0	1	3	11	5.5	6
Ferdinand-Har	ris 2-0	27	3-9	.333	0-2	.000	4-4	1.000	3	2	5	3	2-0	3	2	0	10	5.0	6
SILVER STAR	S 2	400	70-164	.427	25-59	.424	27-33	.818	27	47	74	47	37-1	13	22	9	192	96.0	100
MERCURY	2	400	70-144	486	19-40	.475	41-47	.872	20	59	79	41	37-0	14	27	12	200	100.0	102

(2-0) PHOENIX MERCURY 2007 PLAYOFFS / CONFERENCE FINALS

PLAYER	G-GS	MIN	FG-FGA	PCT	3FG-FG/	\ PCT	FT-FTA	PCT	OFF	DEF	TOT	AST	PF-DO	STL	TO	BLK	PTS	AVG	н
Pondexter	2-2	67	19-34	.559	5-7	.714	16-19	.842	3	14	17	14	5-0	1	7	1		29.5	
Taylor	2-2	72	15-30	.500	2-3	.667	9-11	.818	5	16	21	7	7-0	3	5	6	41	20.5	23
Taurasi	2-2	72	14-24	.583	6-15	.400	4-4	1.000	1	3	4	6	6-0	4	3	0	38	19.0	20
K. Miller	2-2	62	8-15	.533	0-2	.000	9-10	.900	3	3	6	6	7-0	3	7	0	25	12.5	15
Ta. Smith	2-2	64	9-19	.474	3-3	1.000	3-3	1.000	3	15	18	4	8-0	1	3	3	24	12.0	17
Mazzante	2-0	34	3-11	.273	3-10	.300	0-0	_	1	2	3	3	1-0	1	1	0	9	4.5	9
Schumacher	2-0	24	2-10	.200	0-0	_	0-0	_	4	6	10	0	3-0	1	0	2	4	2.0	2
Snell	2-0	5	0-1	.000	0-0	-	0-0	_	0	0	0	1	0-0	0	1	0	0	0.0	0
MERCURY	2	400	70-144	.486	19-40	.475	41-47	.872	20	59	79	41	37-0	14	27	12	200	100.0	102
SILVER STARS	S 2	400	70-164	.427	25-59	.424	27-33	.818	27	47	74	47	37-1	13	22	9	192	96.0	100



PHOENIX/DETROIT 2007 WNBA FINALS

Head Coach Paul Westhead led his team to the WNBA Finals where they met Detroit in a best-of-five series. In Game One at the Palace of Auburn Hills the Mercury trailed, 35-41 at halftime. With three minutes to go in regulation, Phoenix trailed by just four points. The Mercury was forced to foul in the final minutes and could not overcome the deficit. Josing 100-108, Kara Braxton led the Shock in rebounds with 12 as Detroit outrebounded Phoenix, 48-30. Penny Taylor tied a WNBA Finals record for most points in a game with her game-high 32 points. Game Two at the Palace was a different story. The Mercury enjoyed a 48-32 halftime lead as the Shock struggled from the field. Phoenix recorded team playoff highs in both three-point field goals attempted and made, going 16-of-44 from behind the arc, while Detroit shot a meager 3-of-20 from three-point range. Diana Taurasi led the way with a playoff career-high 30 points as the Mercury won, 98-70, evening the series at 1-1. The two teams headed back to Phoenix for Game Three at US Airways Center. The Mercury trailed, 45-50 at the half and struggled from the field, shooting 16.1% from behind the arc. Diana Taurasi led the Mercury with 22 points and six rebounds, as the Mercury fell, 88-83. It was now a must-win situation for Phoenix, who would now have to win the next two games against the Shock. Game four at US Airways Center saw another close game, with both teams neck-and-neck late in the game. As both teams exchanged baskets in the closing minutes, Deanna Nolan hit a jump shot to go up, 76-75. Cappie Pondexter came back and hit a close bank shot with 21.7 seconds to go, sealing a 77-76 Mercury win. Pondexter led the team with a game-high 26 points. Game Five at the Palace of Auburn Hills saw a charged-up Mercury squad. Out to an early 30-17 first-quarter lead, Phoenix shot 73.3% from the field in the opening period, a WNBA Finals record for highest field goal percentage in a quarter by one team. The Mercury never trailed as Phoenix went on to win, 108-92, becoming the first team ever to win a WNBA Championship on the road.

WNBA FINALS (PHOENIX 3, DETROIT 2)

NO.	W-L	DATE	PHO/OPP	SITE	SERIES	MERCURY HIGH PTS	MERCURY HIGH REBS	OPPONENT HIGH PTS	OPPONENT HIGH REBS
1	L	9/5	100-108	Det	0-1	Taylor 32	Taylor 7	Pierson 26	Braxton 12
2	W	9/8	98-70	Det.	1-1	Taurasi 30	Smith 10	Nolan 12	Braxton 9
3	L	9/11	83-88	USAC	1-2	Taurasi 22	Taylor 9	Smith 22	Ford 13
4	W	9/13	77-76	USAC	2-2	Pondexter 26	Taylor 9	Pierson 23	Ford 14
5	W	9/16	108-92	Det.	3-2	Taylor 30	Taurasi 7	Nolan 27	Smith 6

(2-3) DETRO	IT SHOCK	2007 PLAYOFFS	/ WNBA F	INALS						
DIAVED	C CC MIN	I EC ECA DCT 7EC	ECA DCT	ET ETA	DCT	OFE DEE TOT	ACTRE DO CT	TO DIV DTC	AVC	ш

PLATER	G-G3	PILITAL	ru-rua	PCI	aru-ru <i>r</i>	IPCI	FI-FIA	PCI	OFF	DEL	101	ASI	Pr-DQ	SIL	. IU	DLN	PIS	AVG	пі
Nolan	5-5	184	30-69	.435	8-23	.348	19-21	.905	5	30	35	18	16-0	4	9	3	87	17.4	27
K. Smith	5-5	181	25-60	.417	17-38	.447	14-18	.778	3	15	18	18	15-1	4	6	1	81	16.2	22
Pierson	5-0	112	27-52	.519	0-0	_	17-20	.850	13	14	27	6	18-1	2	14	5	71	14.2	26
Cash	5-5	105	17-41	.415	0-2	.000	9-11	.818	6	10	16	8	12-0	3	11	0	43	8.6	13
Braxton	5-0	75	16-38	.421	0-0	_	9-11	.818	15	19	34	4	8-0	0	11	3	41	8.2	19
Johnson	5-1	118	13-35	.371	9-22	.409	3-5	.600	5	10	15	19	10-0	3	10	2	38	7.6	13
Feenstra	5-3	61	15-25	.600	0-0	_	5-7	.714	7	11	18	1	5-0	1	7	3	35	7.0	10
Ford	4-3	82	7-24	.292	0-1	.000	5-14	.357	12	24	36	2	12-0	2	8	1	19	4.8	5
Walker	2-0	6	1-2	.500	0-0	_	2-3	.667	0	4	4	1	1-0	0	0	0	4	2.0	4
Latta	5-0	28	2-10	.200	2-8	.250	3-4	.750	0	3	3	2	3-0	2	1	0	9	1.8	4
Powell	5-3	49	1-4	.250	0-0	_	4-4	1.000	2	2	4	7	5-0	4	4	0	6	1.2	2
T. Smith	1-0	0	0-0	_	0-0	_	0-0	_	0	0	0	0	0-0	0	0	0	0	0.0	0
SHOCK	5	1000	154-360	.428	36-94	.383	90-118	.763	68	142	210	86	105-2	25	82	18	434	86.8	108
MERCURY	5	1000	156-375	.416	51-152	.336	103-127	.811	63	116	179	92	105-1	42	56	24	466	93.2	108

(3-2) PHOENIX MERCURY 2007 PLAYOFFS / WNBA FINALS

PLAYER	G-GS	MIN	FG-FGA	PCT	3FG-FGA	PCT	FT-FTA	PCT	OFF	DEF	TOT	AST	PF-DQ	STL	TO	BLK	PTS	AVG	н
Pondexter	5-5	168	40-94	.426	5-22	.227	25-30	.833	6	10	16	28	9-0	6	7	0	110	22.0	27
Taurasi	5-5	163	35-71	.493	18-46	.391	11-16	.688	5	25	30	12	21-1	7	14	6	99	19.8	30
Taylor	5-5	173	24-57	.421	2-10	.200	43-47	.915	16	23	39	16	20-0	9	14	4	93	18.6	32
Ta. Smith	5-5	158	22-50	.440	9-22	.409	9-13	.692	7	27	34	7	20-0	6	7	10	62	12.4	18
K. Miller	5-5	166	18-47	.383	3-16	.188	15-19	.789	12	20	32	20	8-0	8	9	1	54	10.8	13
Mazzante	5-0	72	11-26	.423	11-25	.440	0-0	_	4	4	8	3	7-0	3	0	0	33	6.6	12
Snell	4-0	30	3-12	.250	3-11	.273	0-0	_	5	0	5	5	6-0	1	1	0	9	2.3	6
Lacy	1-0	3	1-2	.500	0-0	_	0-2	.000	0	0	0	0	2-0	0	0	0	2	2.0	2
Schumacher	5-0	64	2-15	.133	0-0	_	0-0	_	8	7	15	1	12-0	2	2	3	4	0.8	2
Derevjanik	1-0	2	0-0	_	0-0	_	0-0	_	0	0	0	0	0-0	0	0	0	0	0.0	0
Scott	1-0	2	0-1	.000	0-0	_	0-0	_	0	0	0	0	0-0	0	0	0	0	0.0	0
MERCURY	5	1000	156-375	.416	51-152	.336	103-127	.811	63	116	179	92	105-1	42	56	24	466	93.2	108
SHOCK	5	1000	154-360	.428	36-94	.383	90-118	.763	68	142	210	86	105-2	25	82	18	434	86.8	108

PLAYOFFS



2007 PLAYOFFS FINAL STATISTICS

(7-2) PHOENIX MERCURY 2007 PLAYOFFS / ALL ROUNDS COMBINED

PLAYER	G-GS	MIN	FG-FGA	PCT	3FG-FGA	PCT	FT-FTA	PCT	OFF	DEF	TOT	AST	PF-DQ	STL	.TO	BLK	PTS	AVG	Н
Pondexter	9-9	300	74-160	.463	12-38	.316	55-63	.873	11	32	43	52	14-0	11	17	1	215	23.9	33
Taurasi	9-9	299	64-127	.504	32-82	.390	19-26	.731	6	33	39	27	31-1	13	18	7	179	19.9	30
Taylor	9-9	311	52-112	.464	8-20	.400	62-68	.912	24	47	71	34	33-0	16	25	10	174	19.3	32
K. Miller	9-9	297	35-77	.455	8-26	.308	27-33	.818	19	29	48	32	18-0	12	18	1	105	11.7	16
Ta. Smith	9-9	286	37-91	.407	15-31	.484	16-20	.800	16	54	70	15	32-0	9	13	16	105	11.7	18
Mazzante	9-0	131	19-45	.422	18-42	.429	2-2	1.000	7	11	18	6	9-0	4	1	0	58	6.4	12
Lacy	1-0	3	1-2	.500	0-0	_	0-2	.000	0	0	0	0	2-0	0	0	0	2	2.0	2
Snell	8-0	52	4-23	.174	4-18	.222	1-2	.500	6	3	9	7	9-0	1	2	0	13	1.6	6
Schumacher	9-0	118	5-31	.161	0-0	-	1-2	.500	15	14	29	3	17-0	4	5	8	11	1.2	2
Derevjanik	1-0	2	0-0	_	0-0	-	0-0	_	0	0	0	0	0-0	0	0	0	0	0.0	0
Scott	1-0	2	0-1	.000	0-0	_	0-0	_	0	0	0	0	0-0	0	0	0	0	0.0	0
TEAM	9	1800	291-669	.435	97-257	.377	183-218	.839	104	223	327	176	165-1	70	101	43	862	95.8	108
OPPONENTS	9	1800	289-672	.430	82-206	.398	139-174	.799	118	242	360	166	188-4	51	136	38	799	88.8	108



MERCURY

SILVER STARS 3

3

PHOENIX/SAN ANTONIO 2009 WESTERN CONFERENCE SEMIFINALS

The Mercury entered the 2009 postseason as the No. 1 overall seed and faced the San Antonio Silver Stars in the best-of-three Western Conference Semifinals. In Game One at AT&T Center on Sep. 17, Phoenix fell 91-92 in a nail-biter. Facing elimination heading back to Phoenix, the Mercury retaliated, showing its offensive prowess defeating the Silver Stars in a 28-point landslide (106-78) thanks to a franchise postseason record 63.9 percent field goal shooting. Rookie sensation and WNBA Sixth Woman of the Year DeWanna Bonner poured in 16 points and 13 rebounds in just 22 minutes of play as the Phoenix bench outscored their San Antonio counterparts 44-13. In a decisive Game Three at US Airways Center two days later, Phoenix trailed going into the fourth quarter (66-69), but outscored San Antonio 34-23 in the final period to take a 100-92 come-from-behind victory and advance to the Western Conference Finals where they'd face the Los Angeles Sparks.

WESTERN CONFERENCE SEMIFINALS (PHOENIX 2, SAN ANTONIO 1)

NO.	W-L	DATE	PHO/OPP	SITE	SERIES	MERCURY HIGH PTS	MERCURY HIGH REBS	OPPONENT HIGH PTS	OPPONENT HIGH REBS
1	L	9/17	91-92	AT&T	0-1	Taylor 18	Taurasi 7	Young 24	Wauters 11
2	W	9/19	106-78	USAC	1-1	Taurasi 24	Bonner 13	Young 19	Wauters 5
3	W	9/21	100-92	USAC	2-1	Taurasi 30	T. Smith 8	Hammon 29	Young 8

(2-1) PHOENIX MERCURY 2009 PLAYOFFS / WESTERN CONFERENCE SEMIFINALS																			
PLAYER	G-GS	MIN	FG-FGA	PCT	3FG-FG/	A PCT	FT-FTA	PCT	OFF	DEF	TOT	AST	PF-DQ	STL	TO	BLK	PTS	AVG	н
Taurasi	3-3	94	26-46	.565	8-19	.421	9-9	1.000	4	14	18	16	6-0	3	10	4	69	23.0	30
Pondexter	3-3	84	17-39	.436	3-8	.375	13-14	.929	1	5	6	5	5-0	3	4	0	50	16.7	18
Taylor	3-0	66	14-22	.636	4-8	.500	11-11	1.000	2	10	12	13	8-0	1	3	2	43	14.3	18
Bonner	3-0	63	17-32	.531	0-1	.000	8-10	.800	10	15	25	2	4-0	1	3	1	42	14.0	16
T. Smith	3-3	67	10-17	.588	4-8	.500	4-6	.667	5	13	18	2	9-0	0	1	2	28	9.3	16
Johnson	3-3	73	10-18	.556	2-6	.333	0-0	_	0	5	5	10	7-0	2	3	0	22	7.3	11
Willingham	3-3	46	8-14	.571	0-0	_	2-2	1.000	4	3	7	2	5-0	1	1	1	18	6.0	10
Ohlde	3-0	53	7-8	.875	0-0	_	0-2	.000	6	9	15	4	5-0	2	4	0	14	4.7	8
B. Smith	1-0	6	2-2	1.000	0-0	_	0-0	_	0	0	0	0	1-0	1	0	0	4	4.0	4
Swanier	3-0	39	3-12	.250	1-4	.250	0-0	_	1	3	4	5	4-0	1	3	0	7	2.3	3
Mazzante	1-0	9	0-2	.000	0-1	.000	0-0	_	0	2	2	0	0-0	0	1	0	0	0.0	0

.870 33 79 112 59

.768 27 53 80

G.GS MIN FG.FGA DCT 3FG.FGA DCT FT.FTA DCT OFF DFF TOT AST DF.DO STI TO RIK DTS AVG. HI

54-0

49 49-0 22 29

15 35

10

297 99.0 106

92

262 87.3

47-54

(1-2) SAN ANTONIO SILVER STARS 2009 PLAYOFFS / WESTERN CONFERENCE SEMIFINALS

.458 43-56

600 114-212 .538 22-55 .400

600 96-208 .462 27-59

PLAILK	u-u3	IAIIIA	ru-run	rci	Jru-rur	\ FCI	FIFTIA	PCI	OFF	DEF	101	M) I	Pr-DQ	JIL	10	DLK	FIJ	AVU	***	
Young	3-3	96	22-48	.458	1-2	.500	13-19	.684	6	10	16	6	9-0	6	5	2	58	19.3	24	
Hammon	3-3	101	19-41	.463	8-21	.381	9-10	.900	0	8	8	6	4-0	5	7	0	55	18.3	29	
Johnson	3-3	90	18-25	.720	5-7	.714	5-6	.833	3	6	9	14	6-0	5	3	0	46	15.3	24	
Lawson-Wade	3-3	75	12-18	.667	8-13	.615	0-0	_	4	5	9	6	6-0	2	3	0	32	10.7	16	
Wauters	3-3	82	14-36	.389	0-0	_	4-5	.800	8	15	23	10	7-0	0	4	0	32	10.7	12	
Crossley	3-0	31	5-15	.333	5-10	.500	2-2	1.000	0	1	1	0	3-0	0	2	0	17	5.7	11	
Riley	3-0	44	4-8	.500	0-0	_	4-6	.667	4	3	7	1	7-0	1	1	4	12	4.0	7	
Frazee	1-0	7	0-1	.000	0-0	-	2-2	1.000	0	0	0	0	0-0	0	0	0	2	2.0	2	
Darling	3-0	34	1-5	.200	0-0	_	2-4	.500	1	3	4	3	4-0	1	1	0	4	1.3	2	
Perperoglou	3-0	33	1-9	.111	0-4	.000	2-2	1.000	1	0	1	2	3-0	2	2	1	4	1.3	2	
Snell	1-0	7	0-2	.000	0-2	.000	0-0	_	0	2	2	1	0-0	0	0	0	0	0.0	0	
SILVER STARS	3	600	96-208	.462	27-59	.458	43-56	.768	27	53	80	49	49-0	22	29	7	262	87.3	92	
MERCURY	3	600	114-212	.538	22-55	.400	47-54	.870	33	79	112	59	54-0	15	35	10	297	99.0	106	

PLAYOFFS

MEDCHDY

ODDONIENT



ODDONENT

2009 PLAYOFFS

PHOENIX/LOS ANGELES 2009 WESTERN CONFERENCE FINALS

The Mercury advanced to the Western Conference Finals where they faced the Los Angeles Sparks led by the WNBA's all-time leading scorer, Lisa Leslie. Game One was played at Pauley Pavilion in Los Angeles on Sept. 23, where Phoenix stole a 103-94 victory behind Diana Taurasi's 28 points. Game Two at US Airways Center on Sept. 25 saw the Mercury struggle offensively, managing just 76 points on 39.7 percent shooting and losing 76-87, pushing the series to a third game. Game Three (the next day) was also a low-scoring contest by the Mercury's record-setting offensive standards, but Phoenix held Los Angeles to just 25 first-half points on 24.1 percent shooting and stifled 2008 WNBA MVP Candace Parker, holding her to just six points on the night, earning an 85-74 victory and a trip to the WNBA Finals to face the East's top-seeded team, the Indiana Fever.

WESTERN CONFERENCE FINALS (PHOENIX 2, LOS ANGELES 1)

MEDCHDY

NO. W-L DATE			PHO/O	PP	SITE	SERIE	s	MERC				RCU GH R			PPO IGH	NENT PTS		PPONI GH RE	
1 W	9/		103-94		UCLA	1-0		Taurasi				mith			ırker			rker 10	
2 L	9/		76-87		USAC	1-1		Taurasi				ndext			ırker		Pa	rker 18	
3 W	9/		85-74		USAC	2-1		Taurasi	21		Tau	ırasi 7		Le	slie 2	22	Th	ompso	n 11
(2-1) PHO	FNIY M	FRCI	IRV 20	ng Pl	AYOFFS	/ WFS	TERN C	NFFR	FNC	F FIN	ΔΙς								
PLAYER			N FG-FGA									AST	PF-DO	STL	то	BLK	PTS	AVG	н
Taurasi	3-:			.480	11-25	.440	15-16	.938	1	12	13	12	15-2	2	6	2	74	24.7	28
Pondexter	3-			.447	1-11	.091	11-13	.846	1	12	13	10	9-0	4	8	0	46	15.3	19
Taylor	3-	0 7		.344	5-14	.357	9-13	.692	3	7	10	11	5-0	0	3	0	36	12.0	18
Willingham	3-:			.600	0-1	.000	9-12	.750	6	9	15	3	8-0	1	4	0	33	11.0	17
T. Smith	3-:	3 7	5 10-18	.556	5-9	.556	3-4	.750	2	10	12	3	13-0	7	2	1	28	9.3	14
Bonner	3-	0 4	7 6-12	.500	0-0	_	6-6	1.000	0	6	6	0	3-0	2	1	0	18	6.0	8
Johnson	3-:	3 7	8 6-25	.240	3-9	.333	2-2	1.000	2	1	3	9	7-0	3	2	1	17	5.7	9
Swanier	3-	0 2	5 3-8	.375	2-4	.500	0-0	_	1	2	3	5	6-0	1	2	0	8	2.7	5
Ohlde	3-	0 4	0 2-5	.400	0-0	_	0-1	.000	3	5	8	0	8-0	2	4	2	4	1.3	2
Mazzante	1-	0 1	0-0	_	0-0	_	0-0	_	0	0	0	0	0-0	0	0	0	0	0.0	0
MERCURY	3	60	0 91-208	.438	27-73	.370	55-67	.821	19	64	83	53	74-2	22	32	6	264	88.0	103
SPARKS	3	60	0 91-217	.419	16-50	.320	57-76	.750	40	83	123	48	54-2	15	41	16	255	85.0	94
(1-2) LOS	ANGFI	FS SP	ARKS 2	onna P	LAYOFF	S / WF	STERN	CONFF	RFN	CF FI	NAI '	\$							
PLAYER			N FG-FGA										PF-DO	STL	то	BLK	PTS	AVG	н
Leslie	3-			.542	0-0	_	9-20	.450	9	14	23	7	12-1	3	6	6	61	20.3	22
Parker	3-:			.568	0-1	.000	16-20	.800	11	26	37	6	15-1	1	4	5	58	19.3	28
Thompson	3-	3 11	0 15-43	.349	7-17	.412	12-12	1.000	9	16	25	9	6-0	1	8	3	49	16.3	25
Lennox	3-	0 7.	3 12-33	.364	6-16	.375	10-10	1.000	2	8	10	5	4-0	1	7	0	40	13.3	19
Milton-Jone	es 3-	3 9	1 11-31	.355	2-7	.286	4-8	.500	7	10	17	8	7-0	4	6	1	28	9.3	11
Quinn	3-:	3 7	3-15	.200	0-5	.000	4-4	1.000	1	7	8	9	6-0	4	9	1	10	3.3	8
Ferdinand-I	Harris 2-	0 14	1 1-4	.250	1-2	.500	2-2	1.000	1	1	2	0	2-0	1	0	0	5	2.5	5
Harrower	2-	0 1	3 2-3	.667	0-0	_	0-0	_	0	0	0	3	0-0	0	0	0	4	2.0	2
Bobbitt	2-	3 0	0-3	.000	0-2	.000	0-0	_	0	1	1	0	2-0	0	0	0	0	0.0	0
Hayden	1-	0 2	0-0	_	0-0	_	0-0	_	0	0	0	0	0-0	0	0	0	0	0.0	0
Wisdom-Hy	lton 1-	0 2	0-0	-	0-0	-	0-0	_	0	0	0	1	0-0	0	0	0	0	0.0	0
SPARKS	3	60	0 91-217	.419	16-50	.320	57-76	.750	40	83	123	48	54-2	15	41	16	255	85.0	94
MERCURY	3	60	0 91-208	.438	27-73	.370	55-67	.821	19	64	83	53	74-2	22	32	6	264	88.0	103



DI AVER

PHOENIX/INDIANA 2009 WNBA FINALS

Behind second-year Head Coach Corey Gaines, the Mercury advanced to the WNBA Finals for the second time in three seasons, where it faced the Eastern Conference's most elite team, the Indiana Fever. Game One of the best-of-five series would not soon be forgotten, as the two teams battled in an overtime thriller. After four quarters, the game was knotted at 105-105 heading into the extra period. There, the Mercury trailed (115-116) with just 1:40 remaining before Cappie Pondexter scored five-straight points to push the game out of the Fever's reach. Phoenix earned a 1-0 series lead, defeating Indiana 120-116 at US Airways Center in the highest-scoring WNBA game to date. The Mercury suffered an 84-93 loss in Game Two due in part to poor field goal shooting and the loss of Penny Taylor, who suffered an injury to the face and mouth, and now faced a two-game trip to Indiana with the series tied 1-1. Phoenix dropped a controversial Game Three, 85-86, and faced elimination heading back to the Valley of the Sun for a "win or go home" Game Four. The Mercury displayed its prolific shooting at US Airways Center on Oct. 7, winning the long-ball battle (10-2) and shooting better from three-point range than Indiana shot overall (41.7-40.8). Holding MVP candidate Katie Douglas to just seven points (2-of-14 shooting), the Mercury earned a 90-77 victory to force a decisive Game Five. Two days later, in front of a sold-out US Airways Center crowd of 17,313 (the largest postseason attendance in Phoenix history), Game 5 was tied (80-80) with just 4:29 left in regulation. From then on, Phoenix outscored Indiana 14-6, sealing a 94-86 victory and the Valley's second WNBA title in three years.

WNBA FINALS (PHOENIX 3, INDIANA 2)

NO.	W-L	DATE	PHO/OPP	SITE	SERIES	MERCURY HIGH PTS	MERCURY HIGH REBS	OPPONENT HIGH PTS	OPPONENT HIGH REBS
1	W	9/29	120-116 (OT)	USAC	1-0	CP/PT 23	Taurasi 9	Douglas 30	Hoffman 8
2	L	10/1	84-93	USAC	1-1	Taurasi 20	Taurasi 7	Catchings 19	Catchings 9
3	L	10/4	85-86	Conseco	1-2	Pondexter 23	T. Smith 10	Hoffman 18	Catchings 12
4	W	10/7	90-77	Conseco	2-2	Pondexter 22	Willingham 8	Catchings 24	Catchings 12
5	W	10/9	94-86	USAC	3-2	Taurasi 26	T. Smith 8	T. S-B 22	Catchings 9

G-GS MIN FG-FGA PCT 3FG-FGA PCT FT-FTA PCT OFF DEF TOT AST PF-DO STL TO BLK PTS AVG HI

LAIL	9 93		i d i dh		JI G I GA		111111		011	PLI	.01	77.	II DQ	311		DLIN		717.0	•••
Pondexter	5-5	167	42-87	.483	5-17	.294	15-17	.882	9	12	21	24	12-0	6	4	0	104	20.8	24
Taurasi	5-5	175	32-86	.372	12-41	.293	26-31	.839	4	30	34	14	20-0	3	17	8	102	20.4	26
Taylor	5-0	126	24-39	.615	6-9	.667	24-27	.889	5	11	16	13	10-0	3	6	0	78	15.6	23
T. Smith	5-5	148	20-41	.488	11-21	.524	2-2	1.000	7	27	34	4	16-0	8	4	6	53	10.6	16
Johnson	5-5	116	14-33	.424	8-12	.667	8-10	.800	2	11	13	15	13-0	3	12	1	44	8.8	14
Willingham	5-5	130	15-31	.484	0-0	_	9-10	.900	11	15	26	5	13-0	2	9	4	39	7.8	17
Bonner	5-0	75	11-25	.440	0-0	_	15-19	.789	7	9	16	1	6-0	2	3	5	37	7.4	15
Ohlde	5-0	57	5-9	.556	0-0	_	1-2	.500	0	7	7	0	8-0	0	2	1	11	2.2	6
Swanier	3-0	27	2-7	.286	1-3	.333	0-0	_	0	2	2	3	0-0	0	2	0	5	1.7	5
Mazzante	2-0	4	0-0	_	0-0	_	0-0	_	0	0	0	0	0-0	0	0	0	0	0.0	0
MERCURY	5	1025	165-358	.461	43-103	.417	100-118	.847	45	124	169	79	98-0	27	61	25	473	94.6	120
FEVER	5	1025	170-363	.468	32-93	.344	86-110	.782	40	125	165	89	111-2	35	61	28	458	91.6	116

(2-3) INDIANA FEVER 2009 PLAYOFFS / WNBA FINALS

` '					,														
PLAYER	G-GS	MIN	FG-FGA	PCT	3FG-FGA	PCT	FT-FTA	PCT	OFF	DEF	TOT	AST	PF-DQ	STL	TO	BLK	PTS	AVG	Н
Hoffman	5-5	155	33-52	.635	5-10	.500	11-13	.846	3	24	27	2	22-0	3	10	3	82	16.4	27
Catchings	5-5	177	30-66	.455	4-16	.250	17-22	.773	7	41	48	33	18-1	16	14	8	81	16.2	24
Douglas	5-5	187	27-73	.370	10-35	.286	15-16	.938	9	15	24	25	9-0	5	8	3	79	15.8	30
Sutton-Brown	5-5	150	30-62	.484	0-0	_	16-25	.640	7	19	26	2	12-0	3	14	4	76	15.2	22
January	5-0	120	18-41	.439	9-19	.474	15-19	.789	3	6	9	16	13-0	1	4	0	60	12.0	17
Davenport	4-0	36	13-21	.619	0-0	_	5-7	.714	1	5	6	3	5-0	0	1	7	31	7.8	18
Bevilaqua	5-5	103	9-21	.429	4-12	.333	4-4	1.000	1	7	8	8	12-0	3	5	1	26	5.2	14
Moore	5-0	60	5-15	.333	0-0	_	3-4	.750	7	4	11	0	15-1	4	0	2	13	2.6	5
Dixon	5-0	28	4-11	.364	0-1	.000	0-0	_	2	2	4	0	3-0	0	0	0	8	1.6	4
Wirth	2-0	8	1-1	1.000	0-0	_	0-0	_	0	2	2	0	1-0	0	1	0	2	1.0	2
Murphy	1-0	1	0-0	_	0-0	_	0-0	_	0	0	0	0	1-0	0	0	0	0	0.0	0
FEVER	5	1025	170-363	.468	32-93	.344	86-110	.782	40	125	165	89	111-2	35	61	28	458	91.6	116
MERCURY	5	1025	165-358	.461	43-103	.417	100-118	.847	45	124	169	79	98-0	27	61	25	473	94.6	120

PLAYOFFS



2009 PLAYOFFS FINAL STATISTICS

(7-4) PHOENIX MERCURY 20	009 PLAYOFFS / ALL	. ROUNDS COMBINED
--------------------------	--------------------	-------------------

PLAYER	G-GS	MIN	FG-FGA	PCI	3FG-FGA	PCI	FI-FIA	PCI	OFF	DEF	101	ASI	PF-DQ	SIL	10	BLK	PIS	AVG	н
Taurasi	11-11	362	82-182	.451	31-85	.365	50-56	.893	9	56	65	42	41-2	8	33	14	245	22.3	30
Pondexter	11-11	340	76-164	.463	9-36	.250	39-44	.886	11	29	40	39	26-0	13	16	0	200	18.2	24
Taylor	11-0	265	49-93	.527	15-31	.484	44-51	.863	10	28	38	37	23-0	4	12	2	157	14.3	23
T. Smith	11-11	290	40-76	.526	20-38	.526	9-12	.750	14	50	64	9	38-0	15	7	9	109	9.9	16
Bonner	11-0	186	34-69	.493	0-1	.000	29-35	.829	17	30	47	3	13-0	5	7	6	97	8.8	16
Willingham	11-11	254	35-65	.538	0-1	.000	20-24	.833	21	27	48	10	26-0	4	14	5	90	8.2	17
Johnson	11-11	267	30-76	.395	13-27	.481	10-12	.833	4	17	21	34	27-0	8	17	2	83	7.5	14
B. Smith	1-0	6	2-2	1.000	0-0	_	0-0	_	0	0	0	0	1-0	1	0	0	4	4.0	4
Ohlde	11-0	150	14-22	.636	0-0	_	1-5	.200	9	21	30	4	21-0	4	10	3	29	2.6	8
Swanier	9-0	91	8-27	.296	4-11	.364	0-0	_	2	7	9	13	10-0	2	7	0	20	2.2	5
Mazzante	4-0	14	0-2	.000	0-1	.000	0-0	_	0	2	2	0	0-0	0	1	0	0	0.0	0
MERCURY	11	2225	370-778	.476	92-231	.398	202-239	.845	97	267	364	191	226-2	64	128	41	1034	94.0	120
OPPONENTS	11	2225	357-788	.453	75-202	.371	186-242	.769	107	261	368	186	214-4	72	131	51	975	88.6	116



2010 PLAYOFFS

PHOENIX/SAN ANTONIO 2010 WESTERN CONFERENCE SEMIFINALS

Despite a 15-19 regular season record, the Mercury captured the No. 2 seed in the West and faced the San Antonio Silver Stars in the Conference Semifinals for the second consecutive season. Unlike the 2009 playoffs, however, Phoenix opened the series at home thanks to a new playoff format. Feeding off the home crowd in her first career postseason, fifth-year veteran Candice Dupree dropped in a game-high 32 points setting a WNBA record for points scored in a playoff debut. The performance paced the Mercury to a 106-93 Game One victory. In San Antonio for Game Two, Dupree continued her torrid pace with 19 points and 11 rebounds joining four starters in double figures, led by Diana Taurasi's game-high 23. The Mercury never trailed in the contest and cruised to a convincing 92-73 win to clinch the series and advance to the Conference Finals vs. top-seeded Seattle.

WESTERN CONFERENCE SEMIFINALS (PHOENIX 2, SAN ANTONIO 0)

NO.	W-L	DATE	PHO/OPP	SITE	SERIES	MERCURY HIGH PTS	MERCURY HIGH REBS	OPPONENT HIGH PTS	OPPONENT HIGH REBS	
1	W	8/26	106-93	USAC	1-0	Dupree 32	Dupree 8	Hammon 19	Young 9	
2	W	8/28	92-73	AT&T	2-0	Taurasi 23	Dupree 11	Hammon 21	Young 9	

(2-0) PHOEN	IX ME	RCUR	Y 201	0 PL/	YOFFS /	WEST	ERN CO	NFERI	NCE	SEM	IIFIN	ALS							
PLAYER	G-GS	MIN	FG-FGA	PCT	3FG-FG/	A PCT	FT-FTA	PCT	OFF	DEF	TOT	AST	PF-DQ	STL	TO	BLK	PTS	AVG	н
Dupree	2-2	64	20-30	.667	0-0	_	11-12	.917	4	15	19	2	8-0	4	1	2	51	25.5	32
Taurasi	2-2	58	15-25	.600	5-9	.556	2-2	1.000	2	7	9	13	6-0	3	5	0	37	18.5	23
Taylor	2-2	59	11-20	.550	0-4	.000	10-10	1.000	3	8	11	19	2-0	4	6	0	32	16.0	20
T. Smith	2-2	60	10-17	.588	3-9	.333	0-0	_	3	12	15	6	7-0	2	2	2	23	11.5	16
Braxton	2-0	26	9-15	.600	1-1	1.000	1-2	.500	3	2	5	1	3-0	0	4	1	20	10.0	14
Bonner	2-0	48	8-14	.571	2-2	1.000	0-0	_	2	6	8	2	8-0	2	2	5	18	9.0	9
Johnson	2-2	60	5-18	.278	1-5	.200	0-0	_	1	6	7	14	3-0	1	4	0	11	5.5	6
Lilley	2-0	6	1-3	.333	0-1	.000	0-0	_	0	1	1	1	0-0	0	0	0	2	1.0	2
B. Smith	2-0	9	1-2	.500	0-0	_	0-0	_	0	1	1	0	1-0	0	0	0	2	1.0	2
Swanier	2-0	9	1-3	.333	0-0	_	0-0	_	0	0	0	0	1-0	0	0	0	2	1.0	2
Holmes	1-0	1	0-0	_	0-0	_	0-0	_	0	0	0	0	0-0	0	0	0	0	0.0	0
MERCURY	2	400	81-147	.551	12-31	.387	24-26	.923	18	58	76	58	39-0	16	26	10	198	99.0	106
SILVER STAR	S 2	400	56-133	.421	16-35	.457	38-47	.809	17	42	59	37	30-0	12	29	5	166	83.0	93

(0-2) SAN ANTONIO SILVER STARS 2010 PLAYOFFS / WESTERN CONFERENCE SEMIFINALS PLAYER G GS MIN FG-FGA 3FG-FGA FT-FTA OFF DEF TOT AST STL RIK TΩ PF PTS Becky Hammon 2 2 74 11-28 7-18 11-11 7 3 40 Sophia Young 2 2 13-32 0-0 5-9 2 7 31 66 4 14 18 5 6 Edwige Lawson-Wade 2 2 57 7-13 5-8 6-6 0 3 3 8 4 7 25 Roneeka Hodges 2 2 3-7 57 9-17 0-0 1 2 3 3 0 0 3 21 0 Ruth Riley 2 31 5-11 0-0 5-5 2 4 3 15 Michelle Snow 2 2 5-15 0-0 4-6 8 2 4-8 2 7 Jayne Appel 0 24 0-0 3-4 5 2 0 0 3 11 Ashley Battle 2 0 1-5 1-2 3-4 1 5 6 6 Helen Darling 2 0 14 1-2 0-0 0-0 0 1 2 0 2 n Λ n Crystal Kelly 1 0 6 0-2 0-0 1-2 2 0 2 0 1 SILVER STARS 2 0 400 56-133 16-35 38-47 17 42 59 37 12 29 30 166 **MERCURY** 2 81-147 12-31 24-26 198 0 18 58 76 58 16 10 26 39

PLAYOFFS



162 81.0 88

173 86.5 91

2010 PLAYOFFS

MERCURY

STORM

PHOENIX/SEATTLE 2010 WESTERN CONFERENCE FINALS

The Mercury advanced to the Western Conference Finals for the third time in four seasons and faced top-seeded Seattle, which defeated Phoenix in each of five meetings during the regular season. Featuring the league's best record at 28-6 and a healthy WNBA MVP Lauren Jackson, the Storm posed a formidable challenge. In a defensive slugfest that saw neither team shoot better than 39% from the field, the Mercury suffered an eight point loss in Seattle in Game One. Candice Dupree once again filled up the stat sheet with her second straight double-double scoring 15 points and grabbing 11 rebounds. Back home for Game Two and facing elimination, the Mercury was poised to force a game three extending its lead to as many as 19 points in the second half and 13 with 5:35 remaining. However, the Storm closed the game on a 21-5 run including a game-winning three-pointer from Sue Bird with 2.8 seconds left ending Phoenix's season.

WESTERN CONFERENCE FINALS (PHOENIX 0, SEATTLE 2)

NO.	W-L	DATE	PHO/OPP	SITE	SERIES	MERCURY HIGH PTS	MERCURY HIGH REBS	OPPONENT HIGH PTS	OPPONENT HIGH REBS
1	L	9/2	74-82	Key	0-1	Taylor 16	Dupree 11	Jackson 23	Jackson 17
2	L	9/5	88-91	USAC	0-2	Taurasi 28	T. Smith 7	Cash 23	Cash 8 Jackson 8 Little 8

(0-2) PHOEN	-2) PHOENIX MERCURY 2010 PLAYOFFS / WESTERN CONFERENCE FINALS AYER G-GS MIN FG-FGA PCT 3FG-FGA PCT FT-FTA PCT OFF DEF TOT AST PF-DQ STL TO BLK PTS																		
PLAYER	G-GS	MIN	FG-FGA	PCT	3FG-FGA	PCT	FT-FTA	PCT	OFF	DEF	TOT	AST	PF-DQ S	STL	TO	BLK	PTS	AVG	Н
Taurasi	2-2	66	11-30	.367	8-15	.533	7-9	.778	1	11	12	2	8-1	4	11	3	37	18.5	28
Dupree	2-2	64	14-24	.583	0-0	_	4-4	1.000	6	8	14	3	5-0	2	1	1	32	16.0	17
Johnson	2-2	62	11-27	.407	3-7	.429	2-2	1.000	1	7	8	19	7-0	3	4	0	27	13.5	15
Taylor	2-2	68	7-18	.389	5-5	1.000	5-7	.714	2	6	8	8	4-0	4	3	2	24	12.0	16
Braxton	2-0	27	7-12	.583	0-0	_	2-5	.400	1	4	5	2	4-0	1	3	0	16	8.0	10
T. Smith	2-2	69	4-12	.333	3-8	.375	3-4	.750	3	8	11	3	9-0	0	3	3	14	7.0	10
Bonner	2-0	44	3-10	.300	1-2	.500	5-6	.833	1	4	5	0	6-0	1	1	2	12	6.0	8

400 57-133 .429 20-37 .541 28-37 .757 15 48 63 37 43-1 15 26 11

400 59-138 .428 18-51 .353 37-53 .698 24 54 78 35 40-0 15 28 6

(2-0) SEATTLE STORM 2010 PLAYOFFS / WESTERN CONFERENCE FINALS

PLAYER	G-GS	MIN	FG-FGA	PCT	3FG-FGA	\ PCT	FT-FTA	PCT	OFF	DEF	TOT	AST	PF-DQ	STL	TO	BLK	PTS	AVG
Jackson, L	2-2	71	14-30	0.467	4-12	0.333	11-13	0.846	6	19	25	0	5-0	1	5	2	43	21.5
Cash, S	2-2	61	10-24	0.417	3-9	0.333	8-9	0.889	5	5	10	7	6-0	4	6	0	31	15.5
Bird, S	2-2	75	8-24	0.333	4-14	0.286	3-4	0.750	0	11	11	18	5-0	3	2	2	23	11.5
Wright, T	2-2	61	8-21	0.381	2-7	0.286	5-8	0.625	0	4	4	7	8-0	1	4	0	23	11.5
Little, C	2-2	61	8-17	0.471	0-0	0.000	3-6	0.500	4	9	13	3	5-0	3	3	0	19	9.5
Abrosimova, S	2-0	33	6-13	0.462	4-7	0.571	3-7	0.429	3	2	5	0	4-0	1	4	0	19	9.5
Willingham, L	2-0	27	4-7	0.571	1-1	1.000	4-6	0.667	5	3	8	0	6-0	0	1	0	13	6.5
Vesela, J	1-0	12	1-2	0.500	0-1	0.000	0-0	0.000	1	1	2	0	1-0	2	1	2	2	2.0
STORM	2-10	400	59-138	0.428	18-51	0.353	37-53	0.698	24	54	96	35	40-0	15	28	6	173	86.5
MERCURY	2-10	400	57-133	0.429	20-37	0.541	28-37	0.757	15	48	84	37	43-1	15	26	11	162	81.0



PLAYOFFS

2010 PLAYOFFS FINAL STATISTICS

(2-2) PHOENIX MERCURY 2010 PLAYOFFS / ALL ROUNDS
--

PLAYER	G-GS	MIN	FG-FGA	PCT	3FG-FGA	PCT	FT-FTA	PCT	OFF	DEF	TOT	AST	PF-DQ	STL	TO	BLK	PTS	AVG	н
Dupree	4-4	129	34-54	.630	0-0	_	15-16	.938	10	23	33	5	13-0	6	2	3	83	20.8	32
Taurasi	4-4	125	26-55	.473	13-24	.542	9-11	.818	3	18	21	15	14-1	7	16	3	74	18.5	28
Taylor	4-4	127	18-38	.474	5-9	.556	15-17	.882	5	14	19	27	6-0	8	9	2	56	14.0	20
Johnson	4-4	121	16-45	.356	4-12	.333	2-2	1.000	2	13	15	33	10-0	4	8	0	38	9.5	15
T. Smith	4-4	129	14-29	.483	6-17	.353	3-4	.750	6	20	26	9	16-0	2	5	5	37	9.3	16
Braxton	4-0	53	16-27	.593	1-1	1.000	3-7	.429	4	6	10	3	7-0	1	7	1	36	9.0	14
Bonner	4-0	91	11-24	.458	3-4	.750	5-6	.833	3	10	13	2	14-0	3	3	7	30	7.5	9
Lilley	2-0	6	1-3	.333	0-1	.000	0-0	_	0	1	1	1	0-0	0	0	0	2	1.0	2
B. Smith	2-0	9	1-2	.500	0-0	_	0-0	_	0	1	1	0	1-0	0	0	0	2	1.0	2
Swanier	2-0	9	1-3	.333	0-0	_	0-0	_	0	0	0	0	1-0	0	0	0	2	1.0	2
Holmes	1-0	1	0-0	_	0-0	_	0-0	_	0	0	0	0	0-0	0	0	0	0	0.0	0
TEAM	4	800	138-280	.493	32-68	.471	52-63	.825	33	106	139	95	82-1	31	52	21	360	90.0	106
OPPONENTS	4	800	115-271	.424	34-86	.395	75-100	.750	41	96	137	72	70-0	27	57	11	339	84.8	93

PLAYOFFS



2011 PLAYOFFS

PHOENIX/SEATTLE 2011 WESTERN CONFERENCE SEMIFINALS

With a 19-15 record for the season, the Mercury finished third in the Western Conference and faced second-seeded Seattle in the Conference Semifinals. Phoenix opened the series with a 19-point loss on the road after the Storm held the league's most potent offense to just 61 points for the game, its lowest output during the 2011 season. Returning home for Game 2, Candice Dupree scored a game-high 29 points on a franchise-record-tying 12 made field goals (12-of-14) to lead the Mercury to a 92-83 victory, a game in which Phoenix led from start to finish. Back to Seattle for Game 3, the Mercury overcame an 18-point deficit to knock off the defending champion Storm and advanced to its third consecutive Western Conference Finals. After scoring 19 points, Diana Taurasi fouled out of the game with 6:38 remaining and Phoenix trailing 60-59, but Penny Taylor scored 11 of her 19 points in the final six minutes to lead the Mercury. She also added a franchise postseason record 17 rebounds in the contest. Dupree scored a team-high 20 points, including a game-winning offensive rebound basket with 1.5 seconds remaining. It marked the Mercury's first win at Key Arena since the 2009 regular season.

WESTERN CONFERENCE SEMIFINALS (PHOENIX 2, SEATTLE 1)

NO.	W-L	DATE	PHO/OPP	SITE	SERIES	MERCURY HIGH PTS	MERCURY HIGH REBS	OPPONENT HIGH PTS	OPPONENT HIGH REBS
1.	L	9/15	61-80	Key	0-1	Taylor 13	Bonner 8	Wright 21	Cash/Little 11
2.	W	9/17	92-83	USAC	1-1	Dupree 29	Bonner 13	Wright 18	Cash 5
3.	W	9/19	77-75	Key	2-1	Dupree 20	Taylor 17	Bird 22	Cash 10

(2-1) PHOEN	IX ME	RCUR	Y 201	11 PL <i>F</i>	YOFFS /	WES1	TERN CO	NFER	ENCE	SEN	IIFIN	ALS							
PLAYER	G-GS	MIN	FG-FGA	PCT	3FG-FG/	A PCT	FT-FTA	PCT	OFF	DEF	TOT	AST	PF-DQ	STL	TO	BLK	PTS	AVG	Н
Dupree	3-3	103	26-40	.650	0-1	.000	5-6	.833	6	9	15	2	10-1	1	7	3	57	19.0	29
Taurasi	3-3	96	18-50	.360	4-16	.250	16-17	.941	0	8	8	6	14-1	0	6	1	56	18.7	26
Taylor	3-3	94	16-28	.571	2-8	.250	10-12	.833	3	18	21	10	8-0	3	6	1	44	14.7	19
Bonner	3-3	111	11-36	.306	3-13	.231	5-6	.833	5	24	29	2	6-0	6	4	3	30	10.0	13
Johnson	3-3	81	7-26	.269	1-12	.083	3-4	.750	0	5	5	15	8-0	3	8	0	18	6.0	7
Sanford	2-0	44	3-3	1.000	0-0	-	3-5	.600	2	8	10	0	9-0	0	2	1	9	4.5	5
Ferdinand-Har	ris 2-0	22	2-10	.200	1-1	1.000	2-2	1.000	3	3	6	1	3-0	0	2	0	7	3.5	7
Swanier	3-0	26	2-5	.400	0-1	.000	0-0	_	2	5	7	5	4-0	1	1	0	4	1.3	2
Thomas	3-0	14	1-1	1.000	0-0	_	2-2	1.000	4	3	7	1	2-0	1	2	0	4	1.3	4
Gray	1-0	8	0-3	.000	0-0	_	1-2	.500	2	0	2	1	1-0	0	1	0	1	1.0	1
Spencer	1-0	3	0-2	.000	0-0	_	0-0	_	0	1	1	0	0-0	0	0	0	0	0.0	0
MERCURY	3	600	86-204	.422	11-52	.212	47-56	.839	27	84	111	43	65-2	15	40	9	230	76.7	92
STORM	3	600	79-197	.401	26-66	.394	54-70	.771	30	78	108	39	60-1	19	40	10	238	79.3	83

(1-2) SEATTLE STORM 2011 PLAYOFFS / WESTERN CONFERENCE SEMIFINALS

G-G2	INIIN	FG-FGA	PCI	3FG-FGA	PCI	FI-FIA	PCI	OFF	DEF	101	ASI	Pr-DQ	SIL	10	RLK	PIS	AVG	ш
3-3	84	20-34	.588	6-10	.600	10-12	.833	3	9	12	7	11-0	5	9	1	56	18.7	21
3-3	101	16-36	.444	9-18	.500	6-7	.857	4	8	12	8	4-0	3	2	0	47	15.7	22
3-3	82	13-34	.382	5-13	.385	14-20	.700	3	8	11	2	5-0	3	4	4	45	15.0	18
3-3	70	11-24	.458	0-1	.000	16-19	.842	4	14	18	7	13-1	2	10	0	38	12.7	17
3-3	96	8-24	.333	2-7	.286	3-4	.750	8	18	26	6	7-0	3	4	2	21	7.0	10
3-0	76	4-23	.174	4-14	.286	4-4	1.000	2	7	9	7	5-0	2	2	0	16	5.3	14
1-0	4	1-1	1.000	0-0	_	1-2	.500	0	1	1	0	0-0	0	0	0	3	3.0	3
3-0	37	3-8	.375	0-0	_	0-2	.000	3	6	9	0	7-0	0	2	3	6	2.0	4
3-0	39	3-11	.273	0-2	.000	0-0	_	3	7	10	2	6-0	1	2	0	6	2.0	4
1-0	4	0-1	.000	0-1	.000	0-0	_	0	0	0	0	1-0	0	0	0	0	0.0	0
2-0	6	0-1	.000	0-0	_	0-0	_	0	0	0	0	1-0	0	1	0	0	0.0	0
3	600	79-197	.401	26-66	.394	54-70	.771	30	78	108	39	60-1	19	40	10	238	79.3	83
3	600	86-204	.422	11-52	.212	47-56	.839	27	84	111	43	65-2	15	40	9	230	76.7	92
	3-3 3-3 3-3 3-3 3-0 1-0 3-0 1-0 2-0	3-3 84 3-3 101 3-3 82 3-3 70 3-3 96 3-0 76 1-0 4 3-0 37 3-0 39 1-0 4 2-0 6 3 600	3-3 84 20-34 3-3 101 16-36 3-3 82 13-34 3-3 70 11-24 3-3 96 8-24 3-0 76 4-23 1-0 4 1-1 3-0 37 3-8 3-0 39 3-11 1-0 4 0-1 2-0 6 0-1 3 600 79-197	3-3 84 20-34 .588 3-3 101 16-36 .444 3-3 82 13-34 .382 3-3 70 11-24 .458 3-3 96 8-24 .333 3-0 76 4-23 .174 1-0 4 1-1 1.000 3-0 37 3-8 .375 3-0 39 3-11 .273 1-0 4 0-1 .000 2-0 6 0-1 .000 3 600 79-197 .401	3-3 84 20-34 .588 6-10 3-3 101 16-36 .444 9-18 3-3 82 13-34 .382 5-13 3-3 70 11-24 .458 0-1 3-3 96 8-24 .333 2-7 3-0 76 4-23 .174 4-14 1-0 4 1-1 1.000 0-0 3-0 37 3-8 .375 0-0 3-0 39 3-11 .273 0-2 1-0 4 0-1 .000 0-1 2-0 6 0-1 .000 0-0 3 600 79-197 .401 26-66	3-3 84 20-34 .588 6-10 .600 3-3 101 16-36 .444 9-18 .500 3-3 82 13-34 .382 5-13 .385 3-3 70 11-24 .458 0-1 .000 3-3 96 8-24 .333 2-7 .286 3-0 76 4-23 .174 4-14 .286 1-0 4 1-1 1.000 0-0 - 3-0 37 3-8 .375 0-0 - 3-0 39 3-11 .273 .0-2 .000 1-0 4 0-1 .000 0-1 .000 2-0 6 0-1 .000 0-0 - 3 600 79-197 .401 .46-66 .394	3-3 84 20-34 .588 6-10 .600 10-12 3-3 101 16-36 .444 9-18 .500 6-7 3-3 82 13-34 .382 5-13 .385 14-20 3-3 70 11-24 .458 0-1 .000 16-19 3-3 96 8-24 .333 2-7 .286 3-4 3-0 76 4-23 .174 4-14 .286 4-4 1-0 4 1-1 1.000 0-0 - 1-2 3-0 37 3-8 .375 0-0 - 0-2 3-0 39 3-11 .273 0-2 .000 0-0 1-0 4 0-1 .000 0-1 .000 0-0 2-0 6 0-1 .000 0-1 .000 0-0 2-0 6 0-1 .000 0-0 - 0-0 3-0	3-3 84 20-34 .588 6-10 .600 10-12 .833 3-3 101 16-36 .444 9-18 .500 6-7 .857 3-3 82 13-34 .382 5-13 .385 14-20 .700 3-3 70 11-24 .458 0-1 .000 16-19 .842 3-3 96 8-24 .333 2-7 .286 .3-4 .750 3-0 76 4-23 .174 4-14 .286 4-4 1.000 1-0 4 1-1 1.000 0-0 - 1-2 .500 3-0 37 3-8 .375 0-0 - 0-2 .000 3-0 39 3-11 .273 0-2 .000 0-0 - 1-0 4 0-1 .000 0-1 .000 0-0 - 2-0 6 0-1 .000 0-0 - <td< td=""><td>3-3 84 20-34 .588 6-10 .600 10-12 .833 3 3-3 101 16-36 .444 9-18 .500 6-7 .857 4 3-3 82 13-34 .382 5-13 .385 14-20 .700 3 3-3 70 11-24 .458 0-1 .000 16-19 .842 4 3-3 96 8-24 .333 2-7 .286 3-4 .750 8 3-0 76 4-23 .174 4-14 .286 4-4 1.000 2 1-0 4 1-1 1.000 0-0 - 1-2 .500 0 3-0 37 3-8 .375 0-0 - 0-2 .000 3 1-0 4 0-1 .273 0-2 .000 0-0 - 3 1-0 4 0-1 .000 0-1 .000 0-0</td><td>3-3 84 20-34 .588 6-10 .600 10-12 .833 3 9 3-3 101 16-36 .444 9-18 .500 6-7 .857 4 8 3-3 82 13-34 .382 5-13 .385 14-20 .700 3 8 3-3 70 11-24 .458 0-1 .000 16-19 .842 4 14 3-3 96 8-24 .333 2-7 .286 3-4 .750 8 18 3-0 76 4-23 .174 4-14 .286 4-4 1.000 2 7 1-0 4 1-1 1.000 0-0 - 1-2 .500 0 1 3-0 37 3-8 .375 0-0 - 0-2 .000 3 6 3-0 39 3-11 .273 0-2 .000 0-0 - 3 7<</td><td>3-3 84 20-34 .588 6-10 .600 10-12 .833 3 9 12 3-3 101 16-36 .444 9-18 .500 6-7 .857 4 8 12 3-3 82 13-34 .382 5-13 .385 14-20 .700 3 8 11 3-3 70 11-24 .458 0-1 .000 16-19 .842 4 14 18 3-3 96 8-24 .333 2-7 .286 3-4 .750 8 18 26 3-0 76 4-23 .174 4-14 .286 4-4 1.000 2 7 9 1-0 4 1-1 1.000 0-0 - 1-2 .500 0 1 1 3-0 37 3-8 .375 0-0 - 0-2 .000 3 7 10 1-0 4</td><td>3-3 84 20-34 .588 6-10 .600 10-12 .833 3 9 12 7 3-3 101 16-36 .444 9-18 .500 6-7 .857 4 8 12 8 3-3 82 13-34 .382 5-13 .385 14-20 .700 3 8 11 2 3-3 70 11-24 .458 0-1 .000 16-19 .842 4 14 18 7 3-3 96 8-24 .333 2-7 .286 3-4 .750 8 18 26 6 3-0 76 4-23 .174 4-14 .286 4-4 1.000 2 7 9 7 1-0 4 1-1 1.000 0-0 - 1-2 .500 0 1 1 0 3-0 37 3-8 .375 0-0 - 0-2 <</td><td>3-3 84 20-34 .588 6-10 .600 10-12 .833 3 9 12 7 11-0 3-3 101 16-36 .444 9-18 .500 6-7 .857 4 8 12 8 4-0 3-3 82 13-34 .382 5-13 .385 14-20 .700 3 8 11 2 5-0 3-3 70 11-24 .458 0-1 .000 16-19 .842 4 14 18 7 13-1 3-3 96 8-24 .333 2-7 .286 3-4 .750 8 18 26 6 7-0 3-0 76 4-23 .174 4-14 .286 4-4 1.000 2 7 9 7 5-0 1-0 4 1-1 1.000 0-0 - 1-2 .500 0 1 1 0 0-0</td><td>3-3 84 20-34 .588 6-10 .600 10-12 .833 3 9 12 7 11-0 5 3-3 101 16-36 .444 9-18 .500 6-7 .857 4 8 12 8 4-0 3 3-3 82 13-34 .382 5-13 .385 14-20 .700 3 8 11 2 5-0 3 3-3 70 11-24 .458 0-1 .000 16-19 .842 4 14 18 7 13-1 2 3-3 96 8-24 .333 2-7 .286 3-4 .750 8 18 26 6 7-0 3 3-0 76 4-23 .174 4-14 .286 4-4 1.000 2 7 9 7 5-0 2 1-0 4 1-1 1.000 0-0 - 1-2 .500</td><td>3-3 84 20-34 .588 6-10 .600 10-12 .833 3 9 12 7 11-0 5 9 3-3 101 16-36 .444 9-18 .500 6-7 .857 4 8 12 8 4-0 3 2 3-3 82 13-34 .382 5-13 .385 14-20 .700 3 8 11 2 5-0 3 4 3-3 70 11-24 .458 0-1 .000 16-19 .842 4 14 18 7 13-1 2 10 3-3 96 8-24 .333 2-7 .286 3-4 .750 8 18 26 6 7-0 3 4 3-0 76 4-23 .174 4-14 .286 4-4 1.000 2 7 9 7 5-0 2 2 1-0 4 1-1</td></td<> <td>3-3 101 16-36 .444 9-18 .500 6-7 .857 4 8 12 8 4-0 3 2 0 3-3 82 13-34 .382 5-13 .385 14-20 .700 3 8 11 2 5-0 3 4 4 3-3 70 11-24 .458 0-1 .000 16-19 .842 4 14 18 7 13-1 2 10 0 3-3 96 8-24 .333 2-7 286 3-4 .750 8 18 26 6 7-0 3 4 2 3-0 76 4-23 .174 4-14 .286 4-4 1.000 2 7 9 7 5-0 2 2 0 1-0 4 1-1 1.000 0-0 - 1-2 .500 0 1 1 0 0-0 0 0</td> <td>3-3 84 20-34 .588 6-10 .600 10-12 .833 3 9 12 7 11-0 5 9 1 56 3-3 101 16-36 .444 9-18 .500 6-7 .857 4 8 12 8 4-0 3 2 0 47 3-3 82 13-34 .382 5-13 .385 14-20 .700 3 8 11 2 5-0 3 4 4 45 3-3 70 11-24 .458 0-1 .000 16-19 .842 4 14 18 7 13-1 2 10 0 38 3-3 96 8-24 .333 2-7 .286 3-4 .750 8 18 26 6 7-0 3 4 2 21 3-0 76 4-23 .174 4-14 .286 4-4 1.000 2</td> <td>3-3 84 20-34 588 6-10 600 10-12 .833 3 9 12 7 11-0 5 9 1 56 18.7 3-3 101 16-36 .444 9-18 .500 6-7 .857 4 8 12 8 4-0 3 2 0 47 15.7 3-3 82 13-34 .382 5-13 .385 14-20 .700 3 8 11 2 5-0 3 4 4 45 15.0 3-3 70 11-24 .458 0-1 .000 16-19 .842 4 14 18 7 13-1 2 10 0 38 12.7 3-3 96 8-24 .333 2-7 .286 3-4 .750 8 18 26 6 7-0 3 4 2 21 7.0 3-0 76 4-23 .174</td>	3-3 84 20-34 .588 6-10 .600 10-12 .833 3 3-3 101 16-36 .444 9-18 .500 6-7 .857 4 3-3 82 13-34 .382 5-13 .385 14-20 .700 3 3-3 70 11-24 .458 0-1 .000 16-19 .842 4 3-3 96 8-24 .333 2-7 .286 3-4 .750 8 3-0 76 4-23 .174 4-14 .286 4-4 1.000 2 1-0 4 1-1 1.000 0-0 - 1-2 .500 0 3-0 37 3-8 .375 0-0 - 0-2 .000 3 1-0 4 0-1 .273 0-2 .000 0-0 - 3 1-0 4 0-1 .000 0-1 .000 0-0	3-3 84 20-34 .588 6-10 .600 10-12 .833 3 9 3-3 101 16-36 .444 9-18 .500 6-7 .857 4 8 3-3 82 13-34 .382 5-13 .385 14-20 .700 3 8 3-3 70 11-24 .458 0-1 .000 16-19 .842 4 14 3-3 96 8-24 .333 2-7 .286 3-4 .750 8 18 3-0 76 4-23 .174 4-14 .286 4-4 1.000 2 7 1-0 4 1-1 1.000 0-0 - 1-2 .500 0 1 3-0 37 3-8 .375 0-0 - 0-2 .000 3 6 3-0 39 3-11 .273 0-2 .000 0-0 - 3 7<	3-3 84 20-34 .588 6-10 .600 10-12 .833 3 9 12 3-3 101 16-36 .444 9-18 .500 6-7 .857 4 8 12 3-3 82 13-34 .382 5-13 .385 14-20 .700 3 8 11 3-3 70 11-24 .458 0-1 .000 16-19 .842 4 14 18 3-3 96 8-24 .333 2-7 .286 3-4 .750 8 18 26 3-0 76 4-23 .174 4-14 .286 4-4 1.000 2 7 9 1-0 4 1-1 1.000 0-0 - 1-2 .500 0 1 1 3-0 37 3-8 .375 0-0 - 0-2 .000 3 7 10 1-0 4	3-3 84 20-34 .588 6-10 .600 10-12 .833 3 9 12 7 3-3 101 16-36 .444 9-18 .500 6-7 .857 4 8 12 8 3-3 82 13-34 .382 5-13 .385 14-20 .700 3 8 11 2 3-3 70 11-24 .458 0-1 .000 16-19 .842 4 14 18 7 3-3 96 8-24 .333 2-7 .286 3-4 .750 8 18 26 6 3-0 76 4-23 .174 4-14 .286 4-4 1.000 2 7 9 7 1-0 4 1-1 1.000 0-0 - 1-2 .500 0 1 1 0 3-0 37 3-8 .375 0-0 - 0-2 <	3-3 84 20-34 .588 6-10 .600 10-12 .833 3 9 12 7 11-0 3-3 101 16-36 .444 9-18 .500 6-7 .857 4 8 12 8 4-0 3-3 82 13-34 .382 5-13 .385 14-20 .700 3 8 11 2 5-0 3-3 70 11-24 .458 0-1 .000 16-19 .842 4 14 18 7 13-1 3-3 96 8-24 .333 2-7 .286 3-4 .750 8 18 26 6 7-0 3-0 76 4-23 .174 4-14 .286 4-4 1.000 2 7 9 7 5-0 1-0 4 1-1 1.000 0-0 - 1-2 .500 0 1 1 0 0-0	3-3 84 20-34 .588 6-10 .600 10-12 .833 3 9 12 7 11-0 5 3-3 101 16-36 .444 9-18 .500 6-7 .857 4 8 12 8 4-0 3 3-3 82 13-34 .382 5-13 .385 14-20 .700 3 8 11 2 5-0 3 3-3 70 11-24 .458 0-1 .000 16-19 .842 4 14 18 7 13-1 2 3-3 96 8-24 .333 2-7 .286 3-4 .750 8 18 26 6 7-0 3 3-0 76 4-23 .174 4-14 .286 4-4 1.000 2 7 9 7 5-0 2 1-0 4 1-1 1.000 0-0 - 1-2 .500	3-3 84 20-34 .588 6-10 .600 10-12 .833 3 9 12 7 11-0 5 9 3-3 101 16-36 .444 9-18 .500 6-7 .857 4 8 12 8 4-0 3 2 3-3 82 13-34 .382 5-13 .385 14-20 .700 3 8 11 2 5-0 3 4 3-3 70 11-24 .458 0-1 .000 16-19 .842 4 14 18 7 13-1 2 10 3-3 96 8-24 .333 2-7 .286 3-4 .750 8 18 26 6 7-0 3 4 3-0 76 4-23 .174 4-14 .286 4-4 1.000 2 7 9 7 5-0 2 2 1-0 4 1-1	3-3 101 16-36 .444 9-18 .500 6-7 .857 4 8 12 8 4-0 3 2 0 3-3 82 13-34 .382 5-13 .385 14-20 .700 3 8 11 2 5-0 3 4 4 3-3 70 11-24 .458 0-1 .000 16-19 .842 4 14 18 7 13-1 2 10 0 3-3 96 8-24 .333 2-7 286 3-4 .750 8 18 26 6 7-0 3 4 2 3-0 76 4-23 .174 4-14 .286 4-4 1.000 2 7 9 7 5-0 2 2 0 1-0 4 1-1 1.000 0-0 - 1-2 .500 0 1 1 0 0-0 0 0	3-3 84 20-34 .588 6-10 .600 10-12 .833 3 9 12 7 11-0 5 9 1 56 3-3 101 16-36 .444 9-18 .500 6-7 .857 4 8 12 8 4-0 3 2 0 47 3-3 82 13-34 .382 5-13 .385 14-20 .700 3 8 11 2 5-0 3 4 4 45 3-3 70 11-24 .458 0-1 .000 16-19 .842 4 14 18 7 13-1 2 10 0 38 3-3 96 8-24 .333 2-7 .286 3-4 .750 8 18 26 6 7-0 3 4 2 21 3-0 76 4-23 .174 4-14 .286 4-4 1.000 2	3-3 84 20-34 588 6-10 600 10-12 .833 3 9 12 7 11-0 5 9 1 56 18.7 3-3 101 16-36 .444 9-18 .500 6-7 .857 4 8 12 8 4-0 3 2 0 47 15.7 3-3 82 13-34 .382 5-13 .385 14-20 .700 3 8 11 2 5-0 3 4 4 45 15.0 3-3 70 11-24 .458 0-1 .000 16-19 .842 4 14 18 7 13-1 2 10 0 38 12.7 3-3 96 8-24 .333 2-7 .286 3-4 .750 8 18 26 6 7-0 3 4 2 21 7.0 3-0 76 4-23 .174

OPPONENT



2011 PLAYOFFS

PHOENIX/MINNESOTA 2011 WESTERN CONFERENCE FINALS

The Mercury advanced to the Western Conference Finals for the fourth time in five seasons and faced top-seeded Minnesota. The Lynx hosted Game 1 of the Conference Finals and controlled the entire contest, never trailing to Phoenix and leading by as many as 30 points. Much like Game 1 of the Conference Semifinals against Seattle, the Mercury sputtered out of the gate, shooting just 3-of-18 from the field in the first quarter. Diana Taurasi led all scorers with 22 points on 7-of-15 shooting. Facing elimination at home in Game 2, the Mercury played an even first half with the Lynx and entered the halftime break trailing by just two points but Minnesota outscored Phoenix 60-41 in the second half to secure its berth into the WNBA Finals. Taurasi and DeWanna Bonner scored a game-high 22 points each, combining for 44 of the team's 86 points. Candice Dupree contributed a game-high 11 rebounds.

WESTERN CONFERENCE FINALS (PHOENIX 0, MINNESOTA 2)

MERCURY

MERCURY

NO. 1 2	W-L L L	9/22 9/25		67-95 86-103		Target USAC	0-1 0-2		Taurasi Bonne Taurasi	22 r 22		Во	nner 8	3	Aug Mc Fra	gust Will	iams- n 21	Bri	unson Unson	13
(0-2) P	PHOEN R					AYOFFS / 3FG-FGA							AST	PF-DQ	STL	то	BLK	PTS	AVG	н
Taurasi		2-2	61	15-33	.455	4-12	.333	10-11	.909	1	7	8	6	7-0	1	6	0	44	22.0	22
Bonner		2-2	68	12-30	.400	2-10	.200	7-8	.875	6	12	18	4	4-0	1	4	3	33	16.5	22
Dupree	9	2-2	60	9-18	.500	0-0	_	2-2	1.000	5	8	13	1	6-0	2	3	1	20	10.0	18
Ferdina	ınd-Harı	ris 2-0	26	6-12	.500	1-3	.333	3-3	1.000	0	0	0	2	3-0	2	2	1	16	8.0	12
Taylor		2.2	CO	C 10	777	2.5	400	0.0		1	4	г	г	0.0	1	7	0	1.4	70	0

Ferdinand-Harris 2	2-0	26	6-12	.500	1-3	.333	3-3	1.000	0	0	0	2	3-0	2	2	1	16	8.0	12
Taylor 2	2-2	60	6-18	.333	2-5	.400	0-0	_	1	4	5	5	9-0	1	3	0	14	7.0	8
Johnson 2	2-2	54	4-18	.222	1-6	.167	2-4	.500	1	6	7	10	3-0	1	2	0	11	5.5	6
Sanford 2	2-0	36	4-8	.500	0-0	_	2-5	.400	5	3	8	1	4-0	1	2	2	10	5.0	6
Gray	1-0	6	1-3	.333	1-1	1.000	0-0	_	0	0	0	0	0-0	0	1	0	3	3.0	3
Swanier 2	2-0	22	1-4	.250	0-3	.000	0-0	_	0	3	3	1	2-0	2	0	0	2	1.0	2
Spencer	1-0	3	0-0	_	0-0	_	0-0	_	0	0	0	0	0-0	1	0	0	0	0.0	0
Thomas	1-0	5	0-2	.000	0-0	_	0-0	_	1	0	1	0	0-0	0	0	0	0	0.0	0

.000 **MERCURY** 2 400 58-146 .397 11-40 .275 26-33 .788 20 43 63 30 38-0 12 25 7 153 76.5 86 LYNX 2 400 75-144 .521 14-28 .500 34-43 .791 23 56 79 43 34-0 12 23 198 99.0 103

(2-0) MINNESOTA LYNX 2011 PLAYOFFS / WESTERN CONFERENCE FINALS PLAYER G-GS MIN FG-FGA PCT 3FG-FGA PCT FT-FTA PCT OFF DEF TOT AST PF-DO STL TO BLK PTS AVG HI

2-2	62	14-30	.467	0-3	.000	9-10	.900	0	5	5	8	1-0	3	1	1	37	18.5	21
2-2	59	12-21	.571	8-11	.727	4-6	.667	5	9	14	6	5-0	3	3	1	36	18.0	21
nk2-2	66	12-22	.545	0-0	_	11-12	.917	6	3	9	11	5-0	0	3	1	35	17.5	21
2-2	57	11-18	.611	0-0	_	3-3	1.000	6	16	22	3	6-0	2	2	2	25	12.5	13
2-2	61	9-19	.474	1-2	.500	3-4	.750	0	10	10	8	7-0	1	5	0	22	11.0	18
2-0	43	6-11	.545	5-10	.500	2-2	1.000	0	3	3	3	1-0	0	2	0	19	9.5	14
2-0	21	6-10	.600	0-0	_	2-6	.333	5	3	8	0	5-0	2	4	0	14	7.0	10
1-0	9	2-5	.400	0-1	.000	0-0	_	0	2	2	1	2-0	0	0	1	4	4.0	4
1-0	4	1-2	.500	0-0	_	0-0	_	0	3	3	0	0-0	1	0	0	2	2.0	2
1-0	4	1-1	1.000	0-0	_	0-0	_	0	0	0	3	0-0	0	0	2	2	2.0	2
2-0	14	1-5	.200	0-1	.000	0-0	_	1	2	3	0	2-0	0	2	1	2	1.0	2
2	400	75-144	.521	14-28	.500	34-43	.791	23	56	79	43	34-0	12	23	9	198	99.0	103
2	400	58-146	.397	11-40	.275	26-33	.788	20	43	63	30	38-0	12	25	7	153	76.5	86
	2-2 2-2 2-0 2-0 1-0 1-0 1-0 2-0	2-2 59 ank2-2 66 2-2 57 2-2 61 2-0 43 2-0 21 1-0 9 1-0 4 1-0 4 2-0 14 2 400	2-2 59 12-21 ank2-2 66 12-22 2-2 57 11-18 2-2 61 9-19 2-0 43 6-11 2-0 21 6-10 1-0 9 2-5 1-0 4 1-2 1-0 4 1-1 2-0 14 1-5 2 400 75-144	2-2 59 12-21 .571 ank2-2 66 12-22 .545 2-2 57 11-18 .611 2-2 61 9-19 .474 2-0 43 6-11 .545 2-0 21 6-10 .600 1-0 4 1-2 .500 1-0 4 1-1 1.000 2-0 14 1-5 .200 2 400 75-144 .521	2-2 59 12-21 .571 8-11 ank2-2 66 12-22 .545 0-0 2-2 57 11-18 .611 0-0 2-2 61 9-19 .474 1-2 2-0 43 6-11 .545 5-10 2-0 21 6-10 .600 0-0 1-0 9 2-5 .400 0-1 1-0 4 1-2 .500 0-0 1-0 4 1-1 1.000 0-0 2-0 14 1-5 .200 0-1 2 400 75-144 .521 14-28	2-2 59 12-21 .571 8-11 .727 ank2-2 66 12-22 .545 0-0 — 2-2 57 11-18 .611 0-0 — 2-2 61 9-19 .474 1-2 .500 2-0 43 6-11 .545 5-10 .500 2-0 21 6-10 .600 0-0 — 1-0 9 2-5 .400 0-1 .000 1-0 4 1-2 .500 0-0 — 1-0 4 1-1 1.000 0-0 — 2-0 14 1-5 .200 0-1 .000 2 400 75-144 .521 14-28 .500	2-2 59 12-21 .571 8-11 .727 4-6 ank2-2 66 12-22 .545 0-0 — 11-12 2-2 57 11-18 .611 0-0 — 3-3 2-2 61 9-19 .474 1-2 .500 3-4 2-0 43 6-11 .545 5-10 .500 2-2 2-0 21 6-10 .600 0-0 — 2-6 1-0 9 2-5 .400 0-1 .000 0-0 1-0 4 1-2 .500 0-0 — 0-0 1-0 4 1-1 1.000 0-0 — 0-0 1-0 4 1-1 1.000 0-0 — 0-0 2-0 14 1-5 .200 0-1 .000 0-0 2-0 10 75-144 .521 14-28 .500 34-83	2-2 59 12-21 .571 8-11 .727 4-6 .667 ank2-2 66 12-22 .545 0-0 — 11-12 .917 2-2 57 11-18 .611 0-0 — 3-3 1.000 2-2 61 9-19 .474 1-2 .500 3-4 .750 2-0 43 6-11 .545 5-10 .500 2-2 1.000 2-0 21 6-10 .600 0-0 — 2-6 .333 1-0 9 2-5 .400 0-1 .000 0-0 — 1-0 4 1-2 .500 0-0 — 0-0 — 1-0 4 1-1 1.000 0-0 — 0-0 — 2-0 14 1-5 .200 0-1 .000 0-0 — 2-0 14 1-5 .200 0-1 .000 0-0	2-2 59 12-21 .571 8-11 .727 4-6 .667 5 ank2-2 66 12-22 .545 0-0 — 11-12 .917 6 2-2 57 11-18 .611 0-0 — 3-3 1.000 6 2-2 61 9-19 .474 1-2 .500 3-4 .750 0 2-0 43 6-11 .545 5-10 .500 2-2 1.000 0 2-0 21 6-10 .600 0-0 — 2-6 .333 5 1-0 9 2-5 .400 0-1 .000 0-0 — 0 1-0 4 1-2 .500 0-0 — 0-0 — 0 1-0 4 1-1 1.000 0-0 — 0-0 — 0 2-0 14 1-5 .200 0-1 .000 0-0 —	2-2 59 12-21 .571 8-11 .727 4-6 .667 5 9 ank2-2 66 12-22 .545 0-0 — 11-12 .917 6 3 2-2 57 11-18 .611 0-0 — 3-3 1.000 6 16 2-2 61 9-19 .474 1-2 .500 3-4 .750 0 10 2-0 43 6-11 .545 5-10 .500 2-2 1.000 0 3 2-0 21 6-10 .600 0-0 — 2-6 .333 5 3 1-0 9 2-5 .400 0-1 .000 0-0 — 0-0 — 0 3 1-0 4 1-2 .500 0-0 — 0-0 — 0 0 2-0 14 1-5 .200 0-1 .000 0-0 —	2-2 59 12-21 .571 8-11 .727 4-6 .667 5 9 14 ank2-2 66 12-22 .545 0-0 — 11-12 .917 6 3 9 2-2 57 11-18 .611 0-0 — 3-3 1.000 6 16 22 2-2 61 9-19 .474 1-2 .500 3-4 .750 0 10 10 2-0 43 6-11 .545 5-10 .500 2-2 1.000 0 3 3 2-0 21 6-10 .600 0-0 — 2-6 .333 5 3 8 1-0 9 2-5 .400 0-1 .000 0-0 — 0-0 — 0 3 3 1-0 4 1-2 .500 0-0 — 0-0 — 0 0 3 3	2-2 59 12-21 .571 8-11 .727 4-6 .667 5 9 14 6 ank2-2 66 12-22 .545 0-0 — 11-12 .917 6 3 9 11 2-2 57 11-18 .611 0-0 — 3-3 1.000 6 16 22 3 2-2 61 9-19 .474 1-2 .500 3-4 .750 0 10 10 8 2-0 43 6-11 .545 5-10 .500 2-2 1,000 0 3 3 3 2-0 21 6-10 .600 0-0 — 2-6 .333 5 3 8 0 1-0 9 2-5 .400 0-1 .000 0-0 — 0 0 2 2 1 1-0 4 1-2 .500 0-0 — 0-0	2-2 59 12-21 .571 8-11 .727 4-6 .667 5 9 14 6 5-0 ank2-2 66 12-22 .545 0-0 — 11-12 .917 6 3 9 11 5-0 2-2 57 11-18 .611 0-0 — 3-3 1.000 6 16 22 3 6-0 2-2 61 9-19 .474 1-2 .500 3-4 .750 0 10 10 8 7-0 2-0 43 6-11 .545 5-10 .500 2-2 1.000 0 3 3 3 1-0 2-0 21 6-10 .600 0-0 — 2-6 .333 5 3 8 0 5-0 1-0 9 2-5 .400 0-1 .000 0-0 — 0 2 2 1 2-0 1-0	2-2 59 12-21 .571 8-11 .727 4-6 .667 5 9 14 6 5-0 3 nh2-2 66 12-22 .545 0-0 - 11-12 .917 6 3 9 11 5-0 0 2-2 57 11-18 .611 0-0 - 3-3 1.000 6 16 22 3 6-0 2 2-2 61 9-19 .474 1-2 .500 3-4 .750 0 10 10 8 7-0 1 2-0 43 6-11 .545 5-10 .500 2-2 1.000 0 3 3 3 3 1-0 0 2-2 0 21 6-10 .600 0-0 - 2-6 .333 5 3 8 0 5-0 2 1-0 0 9 2-5 .400 0-1 .000 0-0 - 0 2 2 2 1 1.000 0 3 3 3 0 0 0-0 1 1-0 4 1-2 .500 0-0 - 0 0-0 0-0 0 3 3 0 0 0-0 1 1-0 4 1-1 1.000 0-0 - 0 0-0 0 3 3 0 0 0-0 1 1-0 4 1-1 1.000 0-0 - 0 0-0 0-0 0 3 3 0 0 0-0 0 0-0 1-0 4 1-1 1.000 0-0 0-0 0-0 0-0 0 3 3 0 0 0-0 0 0-0 0-	2-2 59 12-21 .571 8-11 .727 4-6 .667 5 9 14 6 5-0 3 3 ank2-2 66 12-22 .545 0-0 — 11-12 .917 6 3 9 11 5-0 0 3 2-2 57 11-18 .611 0-0 — 3-3 1.000 6 16 22 3 6-0 2 2 2-2 61 9-19 .474 1-2 .500 3-4 .750 0 10 10 8 7-0 1 5 2-0 43 6-11 .545 5-10 .500 2-2 1.000 0 3 3 3 1-0 0 2 2-0 21 6-10 .600 0-0 — 2-6 .33 5 3 8 0 5-0 2 4 1-0 9 2-5 .400	2-2 59 12-21 .571 8-11 .727 4-6 .667 5 9 14 6 5-0 3 3 1 1	2-2 59 12-21 .571 8-11 .727 4-6 .667 5 9 14 6 5-0 3 3 1 36 ank2-2 66 12-22 .545 0-0 - 11-12 .917 6 3 9 11 5-0 0 3 1 35 2-2 57 11-18 .611 0-0 - 3-3 1.000 6 16 22 3 6-0 2 2 2 2 2 25 2-2 61 9-19 .474 1-2 .500 3-4 .750 0 10 10 8 7-0 1 5 0 22 2-2 2-2 61 9-19 .474 1-2 .500 3-4 .750 0 10 10 8 7-0 1 5 0 22 2-2 2-0 43 6-11 .545 5-10 .500 2-2 1.000 0 3 3 3 1-0 0 2 0 19 2-0 21 6-10 .600 0-0 - 2-6 .333 5 3 8 0 5-0 2 4 0 14 1-10 9 2-5 .400 0-1 .000 0-0 - 0 2 2 2 1 2-0 0 1 4 1-2 .500 0-0 - 0 0 0 0 3 3 0 0 0-0 1 0 0 2 2 1 1-0 4 1-1 1.000 0-0 - 0 0-0 0 0 3 3 0 0 0 0 0 0 2 2 2 2 2 2 2 2 2	2-2 59 12-21 .571 8-11 .727 4-6 .667 5 9 14 6 5-0 3 3 1 1 36 18.0 ank2-2 66 12-22 .545 0-0 - 11-12 .917 6 3 9 11 5-0 0 3 1 1 35 17.5 2-2 57 11-18 .611 0-0 - 3-3 1.000 6 16 22 3 6-0 2 2 2 2 25 12.5 2-2 61 9-19 .474 1-2 .500 3-4 .750 0 10 10 8 7-0 1 5 0 22 11.0 2-0 43 6-11 .545 5-10 .500 2-2 1.000 0 3 3 1 0 0 2 2 11.0 2-0 21 6-10 .600 0-0 - 2-6 .333 5 3 8 0 5-0 2 4 0 14 7.0 1-0 9 2-5 .400 0-1 .000 0-0 - 0 2 2 2 1 1 2 0 0 1 0 1 0 1 0 1 0 1 0 1

PLAYOFFS



2011 PLAYOFFS FINAL STATISTICS

(2-3) PHOEI	NIX ME	RCUR	Y		2011 PL	.AYOF	FS / ALL	ROUN	IDS (COMI	BINE	D							
PLAYER	G-GS	MIN	FG-FGA	PCT	3FG-FG/	A PCT	FT-FTA	PCT	OFF	DEF	TOT	AST	PF-DQ	STL	TO	BLK	PTS	AVG	НІ
Taurasi	5-5	156	33-83	.398	8-28	.286	26-28	.929	1	15	16	12	21-1	1	12	1	100	20.0	26
Dupree	5-5	163	35-58	.603	0-1	.000	7-8	.875	11	17	28	3	16-1	3	10	4	77	15.4	29
Bonner	5-5	179	23-66	.348	5-23	.217	12-14	.857	11	36	47	6	10-0	7	8	6	63	12.6	22
Taylor	5-5	154	22-46	.478	4-13	.308	10-12	.833	4	22	26	15	17-0	4	9	1	58	11.6	19
Johnson	5-5	135	11-44	.250	2-18	.111	5-8	.625	1	11	12	25	11-0	4	10	0	29	5.8	7
Ferdinand-Ha	ırris 4-0	49	8-22	.364	2-4	.500	5-5	1.000	3	3	6	3	6-0	2	4	1	23	5.8	12
Sanford	4-0	80	7-11	.636	0-0	_	5-10	.500	7	11	18	1	13-0	1	4	3	19	4.8	6
Gray	2-0	14	1-6	.167	1-1	1.000	1-2	.500	2	0	2	1	1-0	0	2	0	4	2.0	3
Swanier	5-0	47	3-9	.333	0-4	.000	0-0	_	2	8	10	6	6-0	3	1	0	6	1.2	2
Thomas	4-0	20	1-3	.333	0-0	_	2-2	1.000	5	3	8	1	2-0	1	2	0	4	1.0	4
Spencer	2-0	5	0-2	.000	0-0	_	0-0	_	0	1	1	0	0-0	1	0	0	0	0.0	0
TEAM	5	1000	144-350	.411	22-92	.239	73-89	.820	47	127	174	73	103-2	27	65	16	383	76.6	92
OPPONENT	S 5	1000	154-341	.452	40-94	.426	88-113	.779	53	134	187	82	94-1	31	63	19	436	87.2	103



Kelly Mazzante

MERCURY INDIVIDUAL CAREER PLAYOFF LEADERS

GAMES PLAYED		THREE POINT FIELD GO	ALS ATTEMPTED
Diana Taurasi	29	Diana Taurasi	219
Penny Taylor	29	Tangela Smith	86
Tangela Smith	24	Cappie Pondexter	74
Cappie Pondexter	20	Penny Taylor	73
Temeka Johnson	20	,,	
DeWanna Bonner	20	THREE-POINT FIELD GO	AL PERCENTAGE
Ketia Swanier	16	Tangela Smith	.477 (41-86)
		Penny Taylor	.438 (32-73)
MINUTES PLAYED		Kelly Mazzante	.419 (18-43)
Diana Taurasi	940	Jennifer Gillom	.417 (10-24)
Penny Taylor	857	Michelle Griffiths	.400 (6-15)
Tangela Smith	705		
Cappie Pondexter	640	FREE THROWS MADE	
Temeka Johnson	526	Penny Taylor	131
DeWanna Bonner	456	Diana Taurasi	104
POINTS		Cappie Pondexter	94
	F00	DeWanna Bonner	46
Diana Taurasi	598	Tangela Smith	28
Penny Taylor	445	FREE TUROVAIC ATTEME	TED
Cappie Pondexter	415	FREE THROWS ATTEMP	
Tangela Smith	251	Penny Taylor	148
DeWanna Bonner	190	Diana Taurasi	121
Candice Dupree	160	Cappie Pondexter	107
SCORING AVERAGE		DeWanna Bonner	55
Diana Taurasi	20.6	Tangela Smith	36
Cappie Pondexter	20.8	Jennifer Gillom	36
Candice Dupree	17.8	FREE THROW PERCENTA	ACE.
Penny Taylor	15.3	Penny Taylor	.885 (131-148)
Jennifer Gillom	15.2	Cappie Pondexter	.879 (94-107)
	13.2	Capple Folidextel	.679 (34-107)
FIELD GOALS MADE		REBOUNDS	
Diana Taurasi	205	Tangela Smith	160
Cappie Pondexter	150	Penny Taylor	154
Penny Taylor	141	Diana Taurasi	141
Tangela Smith	91	DeWanna Bonner	107
Candice Dupree	69	Cappie Pondexter	83
DeWanna Bonner	68		
Le'Coe Willingham	50	ASSISTS	
Jennifer Gillom	50	Penny Taylor	113
FIELD GOALS ATTEMPT	FD	Diana Taurasi	96
Diana Taurasi	447	Cappie Pondexter	91
Cappie Pondexter	324	Temeka Johnson	79
Penny Taylor	289	Tangela Smith	33
Tangela Smith	196	Kelly Miller	32
DeWanna Bonner	159	Michele Timms	32
Jennifer Gillom	136	STEALS	
		Penny Taylor	32
FIELD GOAL PERCENTA	CF	reilly layioi	
Lisa Harrison	UE	Diana Tauraci	
Liba Harribott	.706 (12-17)	Diana Taurasi	29
Nicole Ohlde		Tangela Smith	26
Nicole Ohlde Candice Dupree	.706 (12-17)	Tangela Smith Cappie Pondexter	26 24
Nicole Ohlde	.706 (12-17) .636 (14-22)	Tangela Smith Cappie Pondexter Temeka Johnson	26 24 16
Nicole Ohlde Candice Dupree	.706 (12-17) .636 (14-22) .616 (69-112)	Tangela Smith Cappie Pondexter	26 24
Nicole Ohlde Candice Dupree Brandy Reed Le'Coe Willingham	.706 (12-17) .636 (14-22) .616 (69-112) .545 (12-22) .538 (35-65)	Tangela Smith Cappie Pondexter Temeka Johnson	26 24 16
Nicole Ohlde Candice Dupree Brandy Reed Le'Coe Willingham THREE-POINT FIELD GO	.706 (12-17) .636 (14-22) .616 (69-112) .545 (12-22) .538 (35-65)	Tangela Smith Cappie Pondexter Temeka Johnson DeWanna Bonner	26 24 16
Nicole Ohlde Candice Dupree Brandy Reed Le'Coe Willingham THREE-POINT FIELD GO Diana Taurasi	.706 (12-17) .636 (14-22) .616 (69-112) .545 (12-22) .538 (35-65) VALS MADE 84	Tangela Smith Cappie Pondexter Temeka Johnson DeWanna Bonner BLOCKED SHOTS	26 24 16 15
Nicole Ohlde Candice Dupree Brandy Reed Le'Coe Willingham THREE-POINT FIELD GO Diana Taurasi Tangela Smith	.706 (12-17) .636 (14-22) .616 (69-112) .545 (12-22) .538 (35-65) ALS MADE 84 41	Tangela Smith Cappie Pondexter Temeka Johnson DeWanna Bonner BLOCKED SHOTS Tangela Smith Diana Taurasi	26 24 16 15
Nicole Ohlde Candice Dupree Brandy Reed Le'Coe Willingham THREE-POINT FIELD GO Diana Taurasi Tangela Smith Penny Taylor	.706 (12-17) .636 (14-22) .616 (69-112) .545 (12-22) .538 (35-65) PALS MADE 84 41 32	Tangela Smith Cappie Pondexter Temeka Johnson DeWanna Bonner BLOCKED SHOTS Tangela Smith	26 24 16 15
Nicole Ohlde Candice Dupree Brandy Reed Le'Coe Willingham THREE-POINT FIELD GO Diana Taurasi Tangela Smith	.706 (12-17) .636 (14-22) .616 (69-112) .545 (12-22) .538 (35-65) ALS MADE 84 41	Tangela Smith Cappie Pondexter Temeka Johnson DeWanna Bonner BLOCKED SHOTS Tangela Smith Diana Taurasi DeWanna Bonner	26 24 16 15 30 25

PLAYOFFS



MERCURY INDIVIDUAL PLAYOFF RECORDS

MOST POINTS			MOST THREE-POINT FIELD GOALS ATTEMPTED, NONE
ONE GAME: 33 Cappie Pondexter	vs. SAN	9/1/07	MADE
ONE HALF: 21 Cappie Pondexter	vs. IND	9/29/09	ONE GAME: 6 Tangela Smith vs. DET 9/11/07
21 Cappie Pondexter	at DET	9/5/07	ONE HALF: 4 Temeka Johnson at SAN 8/28/10
			4 Cappie Pondexter vs. LAS 9/25/09
MOST FIELD GOALS MADE			4 Cappie Pondexter vs. DET 9/11/07
ONE GAME: 12 Candice Dupree	vs. SEA	9/17/11	4 Bridget Pettis vs. NY 8/28/97
12 Candice Dupree	vs. SAN	8/26/10	-
12 Cappie Pondexter	vs. SAN	9/1/07	MOST REBOUNDS
ONE HALF: 8 Candice Dupree	vs. SEA	9/17/11	ONE GAME: 17 Penny Taylor at SEA 9/19/11
8 Candice Dupree	vs. SAN	8/26/10	ONE HALF: 10 DeWanna Bonner vs. SAN 9/19/09
8 Diana Taurasi	vs. SAN	9/19/09	
			MOST OFFENSIVE REBOUNDS
MOST FIELD GOALS ATTEMPTED)		ONE GAME: 6 Tangela Smith vs. DET 9/11/07
ONE GAME: 28 Cappie Pondexter	at DET	9/5/07	ONE HALF: 6 Tangela Smith vs. DET 9/11/07
ONE HALF: 15 Cappie Pondexter	at DET	9/5/07	
			MOST DEFENSIVE REBOUNDS
MOST FIELD GOALS ATTEMPTED), NONE MISSE	D	ONE GAME: 15 Penny Taylor at SEA 9/19/11
ONE GAME: 2 Nakia Sanford	vs. SEA	9/17/11	ONE HALF: 8 Penny Taylor at SEA 9/19/11
ONE HALF: 4 Tangela Smith	at SAN	8/28/10	8 DeWanna Bonner vs. SEA 9/17/11
MOST FIELD GOALS ATTEMPTED	NONE MADE		MOST ASSISTS
ONF GAME: 6 Temeka Johnson	vs. LAS	9/25/09	ONE GAME: 12 Penny Taylor at SAN 8/28/10
ONE HALF: 7 Diana Taurasi	at SFA	9/2/10	10 Diana Taurasi vs. SAN 8/26/10
ONE TIMES. 7 Diana ladiasi	dt SEA	3/2/10	10 Cappie Pondexter at DET 9/16/07
MOST FREE THROWS MADE			ONE HALF: 7 Penny Taylor at SAN 8/28/10
ONE GAME: 18 Penny Taylor	at DET	9/16/07	9724 to
ONE HALF: 10 Penny Taylor	at DET	9/16/07	MOST STEALS
10 Cappie Pondexter	vs. SAN	8/30/07	ONE GAME: 5 Penny Taylor vs. IND 10/9/09
		-//	5 Tangela Smith at LAS 9/23/09
MOST FREE THROWS MADE, NO	NE MISSED		ONE HALF: 4 Tangela Smith at LAS 9/23/09
ONE GAME: 18 Penny Taylor	at DET	9/16/07	3, 3, 3
ONE HALF: 10 Penny Taylor	at DET	9/16/07	MOST BLOCKED SHOTS
		, ,	ONE GAME: 4 DeWanna Bonner vs. SAN 8/26/10
MOST FREE THROWS ATTEMPT	ED		4 Diana Taurasi vs. IND 10/1/09
ONE GAME: 18 Penny Taylor	at DET	9/16/07	4 Tangela Smith vs. DET 9/11/07
ONE HALF: 12 Cappie Pondexter	at SAN	8/30/07	4 Penny Taylor vs. SAN 9/1/07
			4 Jennifer Gillom at LAS 8/13/00
MOST THREE-POINT FIELD GOA	LS MADE		ONE HALF: 4 Diana Taurasi vs. IND 10/1/09
ONE GAME: 7 Diana Taurasi	vs. SEA	9/5/10	4 Tangela Smith vs. DET 9/11/07
7 Diana Taurasi	at DET	9/8/07	
ONE HALF: 5 Diana Taurasi	at DET	9/8/07	MOST TURNOVERS
			ONE GAME: 6 Diana Taurasi vs. SAN 8/26/10
MOST THREE-POINT FIELD GOA	LS ATTEMPTED)	6 Diana Taurasi at SAN 9/17/09
ONE GAME: 14 Diana Taurasi	at DET	9/8/07	ONE HALF: 5 Diana Taurasi at SAN 9/17/09
ONE HALF: 8 Diana Taurasi	at DET	9/8/07	
			MOST MINUTES PLAYED
			ONE GAME: 42 Michele Timms at HOU (OT) 8/29



MERCURY TEAM PLAYOFF RECORDS

MOST POINTS	SCORED			MOST REBOU	NDS		
ONE GAME:	120	vs. Indiana	9/29/09	ONE GAME:	47	vs. Detroit	9/11/07
FIRST HALF:	64	vs. San Antonio	9/19/09	ONE HALF:	25	vs. San Antonio	9/19/09
SECOND HALF:	65	at Detroit	9/5/07		25	at Detroit	9/8/07
MOST FIELD O	OALS MADE			MOST OFFENS	SIVE REBOUNDS		
ONE GAME:	46	vs. San Antonio	9/19/09	ONE GAME:	18	vs. Detroit	9/11/07
ONE HALF:	27	vs. San Antonio	9/19/09	ONE HALF:	13	vs. Detroit	9/11/07
MOST FIELD S	OALC ATTEMPT	- D		MOST DEFEN	THE DEPOSITION		
	OALS ATTEMPT		0/0/07		SIVE REBOUNDS		0/20/10
ONE GAME:	84	at Detroit	9/8/07	ONE GAME:	33	at San Antonio	8/28/10
ONE HALF:	46	at Detroit	9/8/07	ONE HALF:	19	at San Antonio	8/28/10
HIGHEST FIEL	D GOAL PERCEN	TAGE		MOST ASSIST	S		
ONE GAME:	.639 (46-72)	vs. San Antonio	9/19/09	ONE GAME:	33	vs. San Antonio	8/26/10
ONE HALF:	.750 (27-36)	vs. San Antonio	9/19/09	ONE HALF:	18	vs. San Antonio	8/26/10
							, ,
MOST FREE TH	IROWS MADE			MOST PERSOI	NAL FOULS		
ONE GAME:	32	vs. Indiana	9/29/09	ONE GAME:	32	at Detroit	9/5/07
ONE HALF:	21	vs. Indiana	9/29/09	ONE HALF:	21	at Detroit	9/5/07
140CT FREE TI	IDOING ATTELED						
	IROWS ATTEMP	vs. Indiana	0/20/00	MOST STEALS		us Datroit	0/17/07
ONE GAME:	38		9/29/09	ONE GAME:	11	vs. Detroit	9/13/07
ONE HALF:	38 25	vs. Detroit vs. Indian	9/11/07 9/29/09		11 11	at Detroit at Seattle	9/5/07
ONE HALF.	25	VS. IIIUIdII	9/29/09		11	vs. New York	8/24/07
HICHEST EDEE	THDOW DEDCE	NTAGE (min. 10 at	tomnts)	ONE HALF:	7	at Seattle	8/28/97 8/24/07
ONE GAME:	1.000 (11-11)	at San Antonio	8/28/10	ONE HALL.	7	at Detroit	9/5/07
OTTE GANTE.	1.000 (11-11)	at Seattle	8/24/07		,	di Delioit	3/3/01
	1.000 (16-16)	vs. Cleveland	8/22/98	MOST BLOCK	ED SHOTS		
ONE HALF:	1.000 (16-16)	at Seattle	9/19/11	ONE GAME:	9	vs. Indiana	10/1/09
	1.000 (14-14)	vs. Indiana	10/9/09	ONE HALF:	6	at Detroit	9/5/07
	1.000 (15-15)	vs. Cleveland	8/22/98				, ,
				MOST TURNO	VERS		
MOST THREE	POINT FIELD GO	ALS MADE		ONE GAME:	19	at Cleveland	8/24/98
ONE GAME:	16	at Detroit	9/8/07	ONE HALF:	14	at Cleveland	8/24/98
ONE HALF:	10	at Detroit	9/8/07				
MOST TUBES	DOINT FIFE D. CO	ALS ATTEMPTED					
ONE GAME:	44	at Detroit	9/8/07				
ONE HALF:	26	at Detroit	9/8/07				
ONE HALL.	20	at Death	210101				
HIGHEST THR	EE-POINT FIELD	GOAL PERCENTAG	GE				
ONE GAME:	.600 (9-15)	at Seattle	9/2/10				
ONE HALF:	.833 (5-6)	at Seattle	9/2/10				

PLAYOFFS



MERCURY TEAM LOW PLAYOFF RECORDS

FEWEST POIN	ITS			FEWEST REB	OUNDS		
ONE GAME:	41	vs. New York	8/28/97	ONE GAME:	22	at Los Angeles	8/13/00
ONE HALF:	18	vs. New York	8/28/97	ONE HALF:	9	at Los Angeles	8/13/00
FEWEST FIELD	O GOALS MA	DE		FEWEST ASS	ISTS		
ONE GAME:	15	vs. New York	8/28/97	ONE GAME:	7	at Seattle	9/19/11
ONE HALF:	7	vs. New York	8/28/97	ONE HALF:	3	at Seattle	9/19/11
						_	
FEWEST FIELD			0/20/07		SONAL FOUL		0/04/07
ONE GAME: ONE HALE:	55 24	at Cleveland	8/28/97	ONE GAME:	11 5	at Seattle	8/24/07
ONE HALF:	24	at Los Angeles	8/13/00	ONE HALF:	5	vs. Seattle at Seattle	8/26/07
LOWEST FIEL	D GOAL PER	CENTAGE			J	at Seattle	8/24/07
ONE GAME:	.224 (15-67)		8/28/97	FEWEST STE	AIS		
ONE HALF:	.189 (7-37)	vs. New York	8/25/97	ONE GAME:	3	at Seattle	9/19/11
OTTE TIMEL.	.103 (1 31)	VS. IVEW TOTA	0/25/57	OTTE GANTE.	3	vs. Indiana	10/9/09
FEWEST FREE	THROWS M	ADE			3	vs. Seattle	8/26/07
ONE GAME:	5	vs. San Antonio	9/19/09		3	at Houston	9/1/98
ONE HALF:	1	at Seattle	9/15/11	ONE HALF:	0	vs. Minnesota	9/25/11
	1	vs. San Antonio	9/19/09	01121111211	Ü	vo. minicotta	3/23/11
	1	vs. Cleveland	8/24/98	FEWEST BLO	CKS		
			., ,	ONE GAME:	1	vs. Minnesota	9/25/11
FEWEST FREE	THROWS AT	TEMPTED			1	vs. Los Angeles	9/25/09
ONE GAME:	5	vs. San Antonio	9/19/09		1	at Detroit	9/16/07
ONE HALF:	1	vs. San Antonio	9/19/09		1	vs. Cleveland	8/22/98
				ONE HALF:	0	vs. Minnesota	9/25/11
LOWEST FREE	THROW PE	RCENTAGE			0	at Seattle	9/19/11
ONE GAME:	.636 (7-11)	vs. Houston	8/27/98		0	at Seattle	9/15/11
ONE HALF:	.333 (2-6)	at Cleveland	8/25/98		0	at San Antonio	8/28/10
					0	vs. Los Angeles	9/25/09
FEWEST THRI	EE-POINT FIE	LD GOALS MADE			0	vs. San Antonio	9/21/09
ONE GAME:	1	vs. New York	8/28/97		0	at Detroit	9/16/07
ONE HALF:	0	Seven Times			0	vs. Cleveland	8/22/98
		LD GOALS ATTEMP		FEWEST TUR		-+ C	0/24/07
ONE GAME:	9	at Cleveland vs. Seattle	8/24/98	ONE GAME:	8	at Seattle	8/24/07
ONE HALF:	3	vs. Seattle at Cleveland	9/17/11	ONE HALE	8	at Cleveland at Cleveland	8/25/98
	3	vs. New York	8/25/98	ONE HALF:	2	at Cleveland	8/25/98
	3	VS. INEW YORK	8/28/97				
LOWEST THR	EE-POINT FIE	LD GOAL PERCENTA	AGE				
ONE GAME:	.091 (1-11)	vs. New York	8/28/97				
ONE HALF:	.000 (0-3)	vs. Seattle	9/17/11				
	.000 (0-10)	at Indiana	10/4/09				
	.000 (0-8)	vs. Los Angeles	8/11/00				
	.000 (0-4)	at Houston	9/1/98				
	.000 (0-3)	at Cleveland	8/25/98				
	.000 (0-5)	vs. Cleveland	8/22/98				
	.000 (0-3)	vs. New York	8/28/97				



OPPON	IEN	NT INDIVIDU	JAL PLA	YOFF R	ECORDS				
MOST POIN	ITS				MOST THRE	F-PC	INT FIELD GOALS ATTE	MPTFD N	ONE MISSED
ONE GAME:		Becky Hammon	at SAN	8/30/07	ONE GAME:		Mwadi Mabika	vs. LAS	8/11/00
ONE HALF:	25	Becky Hammon	at SAN	8/30/07	OTTE GANTE.	7	Cynthia Cooper	vs. HOU	8/27/98
OIVE TIMEL.	23	beeky Hammon	dt 5/ ii v	0/30/01	ONE HALF:	5	Maya Moore	vs. MIN	9/25/11
MOST FIELI	D GO	ALS MADE			OIVE TIMEL.	,	Maya Moore	V3. WIIIV	3/23/11
ONE GAME:		Ebony Hoffman	vs. IND	9/29/09	MOST THRE	E-PC	DINT FIELD GOALS ATT	EMPTED.	NONE MADE
	12	Katie Douglas	vs. IND	9/29/09	ONE GAME:		Brianna January	at IND	10/7/09
	12	Becky Hammon	at SAN	8/30/07		4	Sheryl Swoopes	vs. HOU	8/29/98
	12	Lisa Leslie	at LAS	8/13/00		4	Kim Perrot	vs. HOU	8/27/98
ONE HALF:	9	Becky Hammon	at SAN	8/30/07	ONE HALF:	4	Lauren Jackson	at SEA	9/2/10
		•		, ,		4	Deanna Nolan	at DET	9/8/07
MOST FIELI	D GO	ALS ATTEMPTED				4	Katie Smith	at DET	9/5/07
ONE GAME:	28	Becky Hammon	at SAN	8/30/07					
ONE HALF:	18	Becky Hammon	at SAN	8/30/07	MOST REBO	OUN	DS		
					ONE GAME:	18	Candace Parker	vs. LAS	9/25/09
MOST FIELI	D GO	ALS ATTEMPTED, N	ONE MISSE	D		18	Sophia Young	at SAN	8/30/07
ONE GAME:	2	Tamecka Dixon	at IND	10/4/09	ONE HALF:	12	Lauren Jackson	at SEA	9/2/10
	2	Monica Lamb	at HOU	9/1/98		12	Candace Parker	vs. LAS	9/25/09
						12	Sophia Young	at SAN	8/30/07
MOST FIELI	D GO	ALS ATTEMPTED, N	ONE MADE						
ONE GAME:	4	Three Times			MOST OFFE	NSI	VE REBOUNDS		
ONE HALF:	6	Katie Douglas	at IND	10/7/09	ONE GAME:	8	Sophia Young	at SAN	8/30/07
					ONE HALF:	7	Sophia Young	at SAN	8/30/07
		ROWS MADE							
ONE GAME:		Katie Smith	at DET	9/5/07			VE REBOUNDS		
ONE HALF:	12	Katie Smith	at DET	9/5/07	ONE GAME:	13	Candace Parker	vs. LAS	9/25/09
					ONE HALF:	9	Lauren Jackson	at SEA	9/2/10
		ROWS ATTEMPTED	, DET	- /- /		9	Candace Parker	vs. LAS	9/25/09
ONE GAME:	16	Katie Smith	at DET	9/5/07					
ONE HALF:	16	Katie Smith	at DET	9/5/07	MOST ASSI		T 1 C . I .		1- 1
MOST FREE		SOUR MARE MONE	MICCER		ONE GAME: ONE HALF:		Tamika Catchings Sue Bird	vs. IND	10/1/09
ONE GAME:		ROWS MADE, NONE Camille Little	vs. SFA	0/17/11	ONE HALF:	7	Sue Bild	at SEA	9/2/10
ONE GAME:	8	Becky Hammon	vs. SEA vs. SAN	9/17/11 8/26/10	MOST STEA				
	8	Betty Lennox	vs. JAIN vs. LAS	9/26/09	ONE GAME:		Tamika Catchings	vs. IND	10/9/09
	8	Plenette Pierson	at DFT	9/5/07	ONE GAME.	4	Suzie McConnel Serio	at CLE	8/25/98
ONE HALF:	6	Edwige Lawson-Wac		8/26/10	ONL HALL.	4	Suzie Micconnei Seno	at CLL	0/23/30
ONE HALL.	6	Tina Thompson	vs. LAS	9/26/09	MOST BLO	CKEL	STORE		
	6	Betty Lennox	vs. LAS	9/26/09	ONE GAME:		Ashley Robinson	at SEA	8/24/07
	6	Plenette Pierson	at DFT	9/5/07	ONE HALF:	3	Ruth Riley	vs. SAN	9/17/09
	Ü	Tienette Tierson	dt DE1	3/3/01	ONE TIME!	3	Deanna Nolan	vs. DFT	9/13/07
MOST THRI	EE-P	OINT FIELD GOALS	MADE			J	Dearma (voidi)	15. DEI	21 121 01
ONE GAME:		Becky Hammon	at SAN	8/30/07	MOST TURI	NOV	ERS		
ONE HALF:	6	Becky Hammon	at SAN	8/30/07	ONE GAME:		Teresa Witherspoon	vs. NY	8/28/97
	-			-1 = =1 =:	ONE HALF:	5	Sheryl Swoopes	at HOU	8/29/98
MOST THRI	EE-P(OINT FIELD GOALS	ATTEMPTED			-	- /		-1 -1 = =
ONE GAME:	16	Becky Hammon	at SAN	8/30/07					
ONE HALF:	10	Becky Hammon	at SAN	8/30/07					
		•							





OPPONENT TEAM PLAYOFF RECORDS

MOST POINTS	SCORED			MOST THREE-	POINT FIELI	D GOALS ATTEMP	TED
ONE GAME:	116 (OT)	vs. Indiana	9/29/09	ONE GAME:	31	at San Antonio	8/30/07
OTTE GRAVIE	108	at Detroit	9/5/07	ONE HALF:	17	at San Antonio	8/30/07
ONE HALF:	67	at Detroit	9/5/07	ONE TIME!	17	at Seattle	8/24/07
OIVE TIMEL.	07	de Detroit	3/3/01		17	di Scattic	0/24/07
MOST FIELD (GOALS MADE			HIGHEST THR	EE-POINT FI	IELD GOAL PERCEI	NTAGE
ONE GAME:	45 (OT)	vs. Indiana	9/29/09	ONE GAME:	.625 (10-16	5) vs. San Antonio	8/26/10
	37	at Los Angeles	9/23/09	ONE HALF:	.750 (9-12)) vs. Seattle	9/17/11
ONE HALF:	25 (OT)	vs. Indiana	9/29/09				
	21	vs. Detroit	9/11/07	MOST REBOU	NDS		
	21	at Detroit	9/5/07	ONE GAME:	50	at Detroit	9/8/07
	21	vs. Seattle	8/26/07	ONE HALF:	28	at Detroit	9/5/07
MOST FIELD O	GOALS ATTEN	ЛРТЕD		MOST OFFEN	SIVE REBOU	NDS	
ONE GAME:	85	vs. San Antonio	9/1/07	ONE GAME:	21	at Cleveland	8/24/98
ONE HALF:	44	vs. Los Angeles	9/25/09	ONE HALF:	16	at Cleveland	8/24/98
	44	vs. San Antonio	9/1/07				-/- //
	44	vs. Seattle	8/26/07	MOST DEFEN	SIVE REBOU	NDS	
			-, -, -	ONE GAME:	34	at Seattle	9/15/11
HIGHEST FIEL	D GOAL PER	CENTAGE			34	vs. New York	8/28/97
ONE GAME:	.557 (34-61)) at Los Angeles	8/13/00	ONE HALF:	21	at Detroit	9/5/07
ONE HALF:	` /) at Los Angeles	8/13/00				-7-7
	,	, 0	, ,	MOST ASSIST	S		
MOST FREE TI	HROWS MAD	Ε		ONE GAME:	25	at San Antonio	8/30/07
ONE GAME:	35	at Detroit	9/5/07	ONE HALF:	13	at Minnesota	9/22/11
ONE HALF:	23	at Los Angeles	8/13/00		13	at San Antonio	8/28/10
		· ·	, ,		13 (OT)	vs. Indiana	9/29/09
MOST FREE TI	HROWS ATTE	MPTED			13	vs. Detroit	9/11/07
ONE GAME:	42	at Detroit	9/5/07		13	at San Antonio	8/30/07
ONE HALF:	28	at Los Angeles	8/13/00		13	at Los Angeles	8/13/00
HIGHEST FREI	TUDOW DE	DCENTACE		MOST PERSO	NAI FOULE		
ONE GAME:			0/24/07	ONE GAME:		vs. Indiana	0/20/00
ONE GAME: ONE HALF:	1.000 (11-11)	,	8/24/07	ONE GAME:	30 (OT)	vs. Indiana vs. Seattle	9/29/09
ONE HALF.	. ,	at Minnesota	9/22/11	ONE HALE:	30 17	vs. Seattle vs. Seattle	8/24/07
	1.000 (9-9)		9/15/11	ONE HALF.	1/	vs. seattle	8/24/07
	(/	vs. Los Angeles	9/25/09	MOST STEALS			
	1.000 (7-7)		8/24/07	MOST STEALS		us Claualand	0/22/00
	1.000 (4-4)		8/24/07	ONE GAME:	11 7	vs. Cleveland at Cleveland	8/22/98
	1.000 (3-3)	at Houston	9/1/98	ONE HALF:	/	at Cieveiand	8/24/98
MOST THREE-	POINT FIELD	GOALS MADE		MOST BLOCK	S		
ONE GAME:	13	vs. Seattle	9/19/11	ONE GAME:	9	at Indiana	10/4/09
	13	vs. San Antonio	9/21/09	ONE HALF:	6	at Indiana	10/4/09
	13	vs. Detroit	9/16/07				
	13	at San Antonio	8/30/07	MOST TURNO	VERS		
	13	at Seattle	8/24/07	ONE GAME:	19	vs. New York	8/28/97
ONE HALF:	8	vs. San Antonio	9/21/09	ONE HALF:	12	vs. New York	8/28/97
	8	vs. San Antonio	9/1/07				
	8	at Seattle	8/24/07				



OPPONENT TEAM LOW PLAYOFF RECORDS

FEWEST POI	NTS			FEWEST REB	OUNDS		
ONE GAME:	51	vs. Houston	8/27/98	ONE GAME:	20	vs. San Antonio	9/19/09
ONE HALF:	22	vs. Houston	8/27/98	ONE HALF:	9	vs. San Antonio	9/19/09
FEWEST FIEL	.D GOALS MAD	E		FEWEST ASS	ISTS		
ONE GAME:	21	vs. Houston	8/27/98	ONE GAME:	10	at Indiana	10/7/09
ONE HALF:	7	vs. Los Angeles	9/26/09		10	vs. Los Angeles	9/26/09
		, ,		ONE HALF:	3	at Indiana	10/7/09
FEWEST FIEL	D GOALS ATTE	MPTED			3	vs. Los Angeles	9/26/09
ONE GAME:	50	vs. New York	8/28/97			Ü	
ONE HALF:	24	vs. New York	8/28/97	FEWEST PER	SONAL FOULS		
				ONE GAME:	12	at Houston	9/1/98
LOWEST FIEL	LD GOAL PERC	ENTAGE		ONE HALF:	4	vs. Seattle	9/15/11
ONE GAME:	.323 (21-65)	vs. Houston	8/27/98		4	at Los Angeles	9/23/09
ONE HALF:	.241 (7-29)	vs. Los Angeles	9/26/09		4	vs. San Antonio	9/19/09
FEWEST FRE	E THROWS MA	DE		FEWEST STE	ALS		
ONE GAME:	6	vs. Houston	8/27/98	ONE GAME:	2	at Detroit	9/8/07
ONE HALF:	1	at Los Angeles	8/13/00	ONE HALF:	0	at Detroit	9/8/07
FEWEST FRE	E THROWS AT	TEMPTED		FEWEST BLO	CKS		
ONE GAME:	8	vs. Houston	8/27/98	ONE GAME:	1	Seven Times	
ONE HALF:	2	vs. Houston	8/27/98	ONE HALF:	0	12 Times	
LOWEST FRE	E THROW PER	CENTAGE		FEWEST TUR	NOVERS		
ONE GAME:	.550 (11-20)	at Seattle	9/19/11	ONE GAME:	8	vs. San Antonio	9/19/09
ONE HALF:	.200 (1-5)	at Los Angeles	8/13/00		8	at San Antonio	9/17/09
					8	vs. Los Angeles	8/11/00
FEWEST THR	EE-POINT FIEL	D GOALS MADE		ONE HALF:	0	vs. Minnesota	9/25/11
ONE GAME:	1	vs. New York	8/28/97				
ONE HALF:	0	at Houston	8/29/98				
	0	vs. Houston	8/27/98				
	0	vs. New York	8/28/97				
FEWEST THR	EE-POINT FIEL	D GOALS ATTEM	IPTED				
ONE GAME:	4	vs. New York	8/28/97				

ONE GAME:	4	vs. New York	8/28/97
ONE HALF:	2	vs. New York (1st	, 2nd) 8/28/97

LOWEST THREE-POINT FIELD GOAL PERCENTAGE

ONE GAME:	.111	at Indiana	10/7/09
ONE HALF:	.000 (0-6)	at Houston	8/29/98
	.000 (0-7)	vs. Houston	8/27/98
	.000 (0-2)	vs. New York	8/28/97





WNBA TEAM PR CONTACTS

EASTERN CONFERENCE

ATLANTA DREAM PR Contact: Tonya Alleyne

Email: tonya.alleyne@atlantadream.net W: 678-510-7397 C: 404-693-5181 Additional PR Contact: Brad Gust Email: brad.gust@atlantadream.net

W: 678-510-7396

C: 404-915-3383

CHICAGO SKY

PR Contact: Stephanie Perleberg Email: sperleberg@chicagosky.net W: 312.994.5984 C: 414-418-0840 Additional PR Contact: Michelle Henstock Email: mhenstock@chicagosky.net W: 312-994-5981 C: 606-776-1122

CONNECTICUT SUN

PR Contact: Bill Tavares Fmail: btavares@connecticutsun.com W: 860-862-4073 C: 860-961-0240 Additional PR Contact: Jen Hildebrand Email: jhildebrand@connecticutsun.com W: 860-862-4087 C: 860-961-2245

INDIANA FEVER

PR Contact: Kevin Messenger Email: kmessenger@pacers.com W: 317-917-2844 C: 317-370-3437 Additional PR Contact: Tim Edwards Email: tedwards@pacers.com W: 317-917-2853 H: 317-253-3446

NEW YORK LIBERTY

PR Contact: Hasim Phillips Email: hasim.phillips@msg.com W: Office: 212-465-5962 C: 732-470-9457 PR Contact: Stacey Escudero Email: Stacey.Escudero@thegarden.com W: Office: 212-465-5902 C: 917-572-2534

WASHINGTON MYSTICS

PR Contact: Ketsia Colimon Email: kcolimon@monumentalsports.com W: 202-527-7535 C: 571-235-6305 Additional PR Contact: Scott Hall Email: shall@monumentalsports.com Additional PR Contact: Daren Jenkins

Email: djenkins@monumentalsports.com

WESTERN CONFERENCE

LOS ANGELES SPARKS

PR Contact: Stacey Mitch Email: smitch@la-sparks.com W: 213-929-1313 C: 312-550-9048

PHOENIX MERCURY

PR Contact: Bret Burchard Email: bburchard@phoenixmercury.com W: 602-514-8305 C: 602-904-3751 Additional PR Contact: Rebecca Clark Email: rclark@phoenixmercury.com W: 602-379-7560 C: 602-503-2851

SEATTLE STORM

PR Contact: Kimberly Veale Email: KVeale@StormBasketball.com W: 206-272-2706 C: 510-599-9674 Additional PR Contact: Shannon Burley, VP Mktg Email: sburley@stormbasketball.com W: 206-272-2776 C: 503-577-6696

MINNESOTA LYNX

PR Contact: Alex King Email: king@lynxbasketball.com W: 612-673-1632 C: 612-597-5405 Additional PR Contact: Aaron Seehusen Email: seehusen@lynxbasketball.com

W: 612-673-1602 C: 763-350-5550

SAN ANTONIO SILVER STARS

PR Contact: Lindsey Campbell Email: lcampbell@attcenter.com W: 210-444-5738 C: 210-998-9000

TULSA SHOCK

PR Contact: Aimee Cooper Email: ACooper@tulsashock.net W: 918-949-9715 C: 918-527-0730

OPPONENTS



WNBA PR CONTACTS LEAGUE OFFICE

WNBA COMMUNICATIONS

RON HOWARD

Director, WNBA Communications 645 Fifth Avenue, 14th Floor New York, NY 10022 Email: rhoward@nba.com 212-407-8641 (office) 212-407-7919 (office fax) 201-293-1068 (cell)

DINA SKOKOS

Sr. Director, WNBA Communications 645 Fifth Avenue, 14th Floor New York, NY 10022 Email: dskokos@nba.com 212-407-8840 (office) 212-407-7919 (office fax) 201-682-9443 (cell)

SAMANTHA TAGER

Specialist, WNBA Communications 645 Fifth Avenue, 14th Floor New York, NY 10022 Email: stager@nba.com 212-407-8358 (office) 212-407-7919 (office fax) 914-882-1474 (cell)

WNBA.COM

BRIAN MARTIN

Mgr., Interactive Services 100 Plaza Drive Harmon Meadow Boulevard Secaucus, NJ 07094 Email: bmartin@nba.com 201-974-6848 (office) 212-920-5129 (cell)

JIM REILLY

Sr. Coordinator, Interactive Services 100 Plaza Drive Harmon Meadow Boulevard Secaucus, NJ 07094 Email: jreilly@nba.com 201-974-6168 (office) 973-714-7892 (cell)

ALL .COM REPS

webproducers@nba.com

WNBA SOCIAL MEDIA

SAM FARBER

Coordinator, Social Media Email: sfarber@nba.com 508-559-3520 (cell)

JAMES POORTEN

Department Assistant Email: jpoorten@nba.com 908-240-9463



ATLANTA DREAM

225 Peachtree Street NE, Suite 2400

Atlanta, GA 30303 Phone: (877) 977-7729 Fax: 678-510-7489

Conference: Eastern

Arena: Philips Arena (10,160)

TV: FOX Sports South and SportSouth

Team mascot: Star

Primary Colors: Dream blue and red Website: www.AtlantaDream.net

Facebook: www.facebook.com/atlantadream

Twitter: @AtlantaDream

2013 vs. Dream: August 3 at Phoenix

September 8 at Atlanta

19-15, third in the Eastern Conference 2012 Finish:

Lost to Indiana (1-2) in Eastern Conference Semifinals 2012 Playoffs:

DIRECTORY

OWNERSHIP AND EXECUTIVES

Ownership	Dream To	o LLC (Mary	Brock and Kelly Loeffler)
CEO			Ashley Preisinger
Assistant to the C	.EO		Ginger Sanford

BASKETBALL OPERATIONS	
Head Coach and General Manager	Fred Williams
Assistant Coach	Joe Ciampi
Assistant Coach	Julie Plank
Athletic Trainer/Director of Basketball Operations	Kim Moseley
Video Coordinator/Basketball	
Operations Assistant	Camensky Brysor
Strength and Conditioning	TBA
Team PhysicianD	r. Brandon Mines

MARKETING AND COMMUNICATIONS

Senior Director of Marketing and Communications	Ionya Alleyne
Media Relations Manager	Brad Gust
Manager of Game Operations	Alyse Costa
Merchandise Manager and Coordinator of Commun	
and Social Media	Alex Kotz
Graphic Designer	Eric Colson

MERCURY VS. DREAM 2012 (0-2)

DATE	SITE	SCORE	MERCURY HIGH SCORER	DREAM HIGH SCORER
May 31	Atlanta	Mercury 65, Dream 81	Bonner – 22	Lyttle/Kraayeveld - 12
July 7	Phoenix	Mercury 93, Dream 100 (20T)	Bonner – 27	Lyttle – 31

ALL-TIME SERIES RESULTS

Mercury vs. Dream at Phoenix	3-2
Mercury vs. Dream at Atlanta	2-3
Mercury vs. Dream Overall	5-5



SPONSORSHIP AND BUSINESS OPERATIONS

Director of Finance and	d Administration	Jeremy Lee
Manager of Corporate	Partnerships	Kristin Ritchie

TICKETS SALES AND SERVICE

Director of Ticket Sales and Service	Natalie White
Ticket Operations Manager	Adam Shelton
Senior Account Executive	Christopher Stephens
Account Executive	Clorise White
Account Executive	Beth Walsh
Account Executive	Wesley Willis
Inside Sales Representative	Carlita Broomfield
Inside Sales Representative	Jamal Brown
Inside Sales Representative	Omega Boddie

OPPONENTS



2012 SEASON SERIES (0-2) PHOENIX MERCURY VS. ATLANTA

				FIE	LD G	OALS	3-l	POIN	T FG	FRE	E TH	IROWS	RE	BOUI	NDS								
PLAYER	G	GS	MIN	FG	FGA	PCT			PCT	FT	FTA	PCT	OFF	DEF	TOT	AST	PF	DQ	STL	TO	BLK	PTS	AVG
Bonner	2	2	84	17	45	.378	4	12	.333	11	17	.647	8	17	25	5	1	0	9	4	4	49	24.5
Prahalis	2	2	75	12	31	.387	6	12	.500	0	0	-	2	5	7	10	6	0	5	14	1	30	15.0
Houston	2	2	62	10	33	.303	2	11	.182	2	2	1.000	6	8	14	1	6	0	3	3	1	24	12.0
Dupree	2	1	42	7	13	.538	0	0	_	6	6	1.000	0	4	4	3	2	0	0	3	1	20	10.0
Hornbuckle	2	1	52	4	17	.235	2	7	.286	1	2	.500	3	10	13	5	10	1	3	4	0	11	5.5
Thomas	2	1	35	4	8	.500	0	0	-	2	2	1.000	7	2	9	4	2	0	0	1	0	10	5.0
Gray-Lawson	2	0	31	3	12	.250	0	5	.000	1	2	.500	2	1	3	6	4	0	1	3	0	7	3.5
Warley	2	0	39	2	8	.250	0	0	-	1	2	.500	4	11	15	0	6	0	1	2	1	5	2.5
Sanford	2	1	28	1	6	.167	0	0	_	0	0	_	2	6	8	0	7	0	0	3	0	2	1.0
Kizer (TOT)	1	0	3	0	1	.000	0	0	_	0	0	_	0	0	0	0	1	0	0	0	0	0	0.0
Kizer (PHO)	1	0	3	0	1	.000	0	0	_	0	0	-	0	0	0	0	1	0	0	0	0	0	0.0
MERCURY	2		450	60	174	.345	14	47	.298	24	33	.727	34	64	98	34	45	1	22	38	8	158	79.0
DREAM	2		450	68	160	.425	13	40	.325	32	49	.653	21	63	84	40	28	0	21	36	14	181	90.5

2012 SEASON SERIES (2-0) ATLANTA DREAM VS. PHOENIX

				FIE	LD G	OALS	3-I	POIN	IT FG	FRE	E TH	IROWS	RE	BOUI	NDS								
PLAYER	G	GS	MIN	FG	FGA	PCT	FG	FG/	PCT	FT	FT/	PCT	OFF	DEF	TOT	AST	PF	DQ	STL	TO	BLK	PTS	AVG
Lyttle	2	2	68	18	40	.450	3	10	.300	4	6	.667	2	15	17	2	3	0	7	8	2	43	21.5
Hayes	2	1	63	10	19	.526	0	5	.000	11	14	.786	3	7	10	7	6	0	2	4	0	31	15.5
Kraayeveld	2	0	50	8	12	.667	6	9	.667	1	6	.167	5	8	13	2	0	0	0	5	3	23	11.5
McCoughtry	1	1	18	5	12	.417	0	3	.000	0	2	.000	2	0	2	3	1	0	1	5	2	10	10.0
Harding	2	2	49	8	18	.444	0	1	.000	0	0	-	1	5	6	8	1	0	3	2	0	16	8.0
Henry	2	1	64	5	16	.313	0	0	_	6	7	.857	4	9	13	3	4	0	1	1	7	16	8.0
Price	2	2	49	5	14	.357	0	0	_	4	6	.667	2	6	8	7	2	0	2	4	0	14	7.0
Swanier	2	0	45	4	10	.400	1	3	.333	4	4	1.000	1	6	7	7	4	0	4	5	0	13	6.5
Koehn	2	0	14	3	10	.300	3	9	.333	0	0	-	1	1	2	1	0	0	0	0	0	9	4.5
Leuchanka	2	1	26	2	8	.250	0	0	_	2	2	1.000	0	6	6	0	6	0	0	1	0	6	3.0
Paris	1	0	4	0	1	.000	0	0	_	0	2	.000	0	0	0	0	1	0	1	1	0	0	0.0
DREAM	2		450	68	160	.425	13	40	.325	32	49	.653	21	63	84	40	28	0	21	36	14	181	90.5
MERCURY	2		450	60	174	.345	14	47	.298	24	33	.727	34	64	98	34	45	1	22	38	8	158	79.0

SERIES FACTS

JEIGIES INCIS		
Mercury largest margin of victory	26 at Phoenix	(110-84, 7/19/08)
Mercury highest point total	110 at Phoenix	(110-84, 7/19/08)
Mercury lowest point total	65 at Atlanta	(65-81, 5/31/12)
Mercury last win at home	August 11, 2011	(109-95)
Mercury last loss at home	July 7, 2012	(93-100, 2OT)
Mercury last win on the road	June 24, 2011	(92-83)
Mercury last loss on the road	May 31, 2012	(65-81)
Dream largest margin of victory	30 at Atlanta	(76-106, 7/30/09)
Dream highest point total	106 at Atlanta	(76-106, 7/30/09)
Dream lowest point total	79 at Atlanta	(97-79 7/1/08)

ALL-TIME SERIES HISTORY VS. ATLANTA DREAM

DATE	SITE	SCORE	W/L
7/1/08	ATL	97-79	W
7/19/08	PHX	110-84	W
7/30/09	ATL	76-106	L
8/5/09	PHX	100-82	W
5/28/10	PHX	93-96	L
6/29/10	ATL	88-94	L
6/24/11	ATL	92-83	W
8/11/11	PHX	109-95	W
5/31/12	ATL	65-81	L
7/7/12	PHX	93-100 (2OT)	L





CHICAGO SKY

Address: 5500 W Howard St

Skokie, IL 60077 Tel: (312) 828-9550 Fax: 312-828-9979

Ticket Information: 866-SKY-WNBA

Arena: Allstate Arena 7,000 (expandable to 18,500)

Conference: Eastern

Website: www.chicagosky.net

TV: CN 1000

Team mascot: Sky Guy

Colors: Light blue, yellow and white

2013 vs. Sky: May 27 at Phoenix

September 11 at Chicago

2012 Finish: 14-20, fifth in the Eastern Conference

2012 Playoffs: Did Not Qualify

DIRECTORY

Principal Owner	Michael Alter
Chairman/Minority Owner	Margaret Stender
President/CEO	
General Manager/Head Coach	Pokey Chatman
Chief Financial Officer	Rommel Famatid
Vice President of Operations	Michelle Henstock
Assistant Coach	Jeff House
Assistant Coach	Christie Sides
Director of Basketball Operations/Strength and Conditioning Coach	
Head Athletic Trainer	TBD
Director of Community Relations and President of Sky Cares	Erika Swilley
Director of Media Relations	Stephanie Perleberg

MERCURY VS. SKY 2012 (1-1)

DATE	SITE	SCORE	MERCURY HIGH SCORER	SKY HIGH SCORER
June 29	Chicago	Mercury 84, Sky 81	Bonner – 27	Cash - 16
September 16	Phoenix	Mercury 55, Sky 86	Houston – 15	Murphy – 22

ALL-TIME SERIES RESULTS

Mercury vs. Sky at Phoenix 6-1 Mercury vs. Sky at Chicago 6-1 Mercury vs. Sky Overall 12-2



2012 SEASON SERIES (1-1) PHOENIX MERCURY VS. CHICAGO

					LD G				IT FG			IROWS		BOUI									
PLAYER	G	GS	MIN	FG	FGA	PCT	FG	FGA	PCT	FT	FTA	PCT	OFF	DEF	TOT	AST	PF	DQ	STL	TO	BLK	PTS	AVG
Bonner	1	1	39	9	19	.474	0	3	.000	9	12	.750	2	5	7	0	1	0	2	1	3	27	27.0
Houston	2	2	62	12	23	.522	4	6	.667	3	6	.500	4	5	9	7	7	0	1	7	0	31	15.5
Prahalis	1	1	33	5	15	.333	1	4	.250	3	3	1.000	2	2	4	4	3	0	1	5	0	14	14.0
Warley	1	0	22	5	6	.833	0	0	-	0	0	-	2	3	5	1	5	0	0	2	0	10	10.0
Hornbuckle	2	2	63	6	16	.375	4	6	.667	2	2	1.000	0	13	13	3	7	0	5	7	4	18	9.0
Gilbreath	1	1	28	2	11	.182	1	3	.333	3	4	.750	4	3	7	0	1	0	0	2	1	8	8.0
Thomas	2	2	67	4	11	.364	0	0	-	7	16	.438	11	13	24	4	6	0	0	5	1	15	7.5
Kizer (TOT)	1	0	27	2	6	.333	0	1	.000	2	2	1.000	2	2	4	0	3	0	0	0	0	6	6.0
Kizer (PHO)	1	0	27	2	6	.333	0	1	.000	2	2	1.000	2	2	4	0	3	0	0	0	0	6	6.0
Sanford	1	1	21	2	6	.333	0	1	.000	2	4	.500	0	3	3	0	5	0	0	3	0	6	6.0
Simon	1	0	26	2	13	.154	0	4	.000	0	0	_	0	2	2	2	2	0	1	2	0	4	4.0
Gray-Lawson	1	0	6	0	0	-	0	0	-	0	0	-	0	0	0	1	1	0	0	1	0	0	0.0
Riley	1	0	7	0	2	.000	0	1	.000	0	0	-	0	1	1	1	1	0	0	1	0	0	0.0
MERCURY	2		400	49	128	.383	10	29	.345	31	49	.633	27	52	79	23	42	0	10	37	9	139	69.5
SKY	2		400	60	138	.435	16	36	.444	31	41	.756	16	49	65	35	42	0	23	23	6	167	83.5

2012 SEASON SERIES (1-1) CHICAGO SKY VS. PHOENIX

					LD G				T FG			ROWS		BOUI									
PLAYER	G	GS	MIN	FG	FGA	PCT	FG	FGA	PCT	FT	FTA	PCT	OFF	DEF	TOT	AST	PF	DQ	STL	TO	BLK	PTS	AVG
Murphy	2	0	53	14	24	.583	7	10	.700	2	2	1.000	2	7	9	6	2	0	6	2	1	37	18.5
Prince	1	1	21	7	11	.636	1	2	.500	0	0	_	2	1	3	4	1	0	1	1	0	15	15.0
Cash	2	2	59	9	22	.409	2	6	.333	8	9	.889	3	10	13	4	4	0	2	4	2	28	14.0
Vandersloot	2	2	54	11	21	.524	3	6	.500	2	2	1.000	1	2	3	9	4	0	2	4	0	27	13.5
Fowles	1	1	37	3	12	.250	0	0	_	5	6	.833	2	8	10	1	2	0	1	0	0	11	11.0
Petrovic	2	1	41	5	14	.357	3	5	.600	5	5	1.000	0	1	1	3	7	0	3	3	3	18	9.0
Young	2	2	56	7	15	.467	0	0	_	2	6	.333	2	5	7	2	8	0	2	4	0	16	8.0
Riley	2	0	27	3	8	.375	0	3	.000	2	2	1.000	0	4	4	3	5	0	4	0	0	8	4.0
Willingham	2	0	30	1	7	.143	0	3	.000	3	4	.750	2	8	10	0	4	0	2	2	0	5	2.5
Penicheiro	1	0	16	0	1	.000	0	1	.000	1	1	1.000	0	1	1	3	2	0	0	1	0	1	1.0
Swords	1	1	7	0	3	.000	0	0	_	1	4	.250	2	2	4	0	3	0	0	0	0	1	1.0
SKY	2		400	60	138	.435	16	36	.444	31	41	.756	16	49	65	35	42	0	23	23	6	167	83.5
MERCURY	2		400	49	128	.383	10	29	.345	31	49	.633	27	52	79	23	42	0	10	37	9	139	69.5

SERIES FACTS

 Mercury largest margin of victory
 20 twice
 most recently at Phoenix (90-70, 7/8/09)

 Mercury highest point total
 112 at Phoenix
 (112-105 (OT), 6/20/08)

 Mercury lowest point total
 55 at Phoenix
 (55-68, 9/16/12)

 Mercury last win at home
 July 1, 2011
 (97-84)

 Mercury last loss at home
 September 16, 2012
 (55-86)

 Mercury last loss on the road
 June 29, 2012
 (84-81)

 Mercury last loss on the road
 August 10, 2010
 (82-91)

 Sky largest margin of victory
 31 at Phoenix
 (55-86, 9/16/12)

 Sky lowest point total
 105 at Phoenix
 (112-105 (OT), 6/20/08)

 Sky lowest point total
 66 at Phoenix
 (80-66, 6/7/07)

ALL-TIME SERIES HISTORY VS. CHICAGO SKY

DATE	SITE	SCORE	W/L	DATE	SITE	SCORE	W/L
6/25/06	PHX	90-77	W	8/18/09	CHI	106-99	W
8/1/06	CHI	90-70	W	8/1/10	PHX	97-94	W
7/7/07	PHX	80-66	W	8/10/10	CHI	82-91	L
7/27/07	CHI	98-96	W	6/25/11	CHI	86-78	W
6/20/08	PHX	112-105 (OT)	W	7/1/11	PHX	97-84	W
6/26/08	CHI	89-79	W	6/29/12	CHI	84-81	W
7/8/09	PHX	90-70	W	9/16/12	PHX	55-86	L



CONNECTICUT SUN

BUSINESS OFFICE

1 Mohegan Sun Blvd. Uncasville, CT 06382 Tel: 860-862-4000 Fax: 860-862-4010

Mohegan Sun Arena (9,318)

Radio: Webcast TV: TBD

Website: www.connecticutsun.com

2013 vs. Sun: June 29 at Connecticut

August 31 at Phoenix

2012 Finish: 25-9, first in the Eastern Conference

2012 Playoffs: Defeated New York (2-0) in Eastern Conference Semifinals

Lost to Indiana (1-2) in Eastern Conference Finals



Owner	The Mohegan Tribe
Chief Executive Officer/Governor	Mitchell Etess
Alternate Governor	Raymond Pineault
Vice President and General Manager.	Christopher Sienko
Head Coach	Anne Donovan
Assistant Coach	
Assistant Coach	Catherine Proto
Head Athletic Trainer	
Strength and Conditioning Coach	Lisa White
Video Coordinator	Wes Bohn
Vice President of Customer	
Relationship Management	Dave Martinelli
Media and Community Relations Mar	nagerBill Tavares
Game Operations Manager	Brennan Galloway
Sales Manager	Annmarie Gengo

Sales Representative	Katie Berube
Sales Representative	Lauren Plante
Sales Representative	
Sales Representative	Mike Ashby
Sales Representative	Meredith Ward
Publicist	
Administrative Assistant	Bill Tinnel
Team Physician	Asylum Hill Family Medicine
Team Orthopedist	Ammar Anbari, MD
Director of Box Office Operation	onsApril Paris
Event Production Supervisor	Frank Pavlich
Radio Play-by-Play	Bob Heussler
TV Play-by-Play	TBD
TV Color Analyst	TBD

MERCURY VS. SUN 2012 (1-1)

DATE	SITE	SCORE	MERCURY HIGH SCORER	SUN HIGH SCORER
September 7	Connecticut	Mercury 91, Sun 82	Bonner – 35	Montgomery - 25
September 12	Phoenix	Mercury 78, Sun 100	Bonner – 24	Lawson – 30

ALL-TIME SERIES RESULTS

Mercury vs. Miracle/Sun at Phoenix 8-5 Mercury vs. Miracle/Sun at Orl./Conn. 4-8 Mercury vs. Miracle/Sun Overall 12-13



2012 SEASON SERIES (1-1) PHOENIX MERCURY VS. CONNECTICUT

				FIE	LD G	OALS	3-l	POIN	IT FG	FRE	E TH	ROWS	REI	BOUI	NDS								
PLAYER	G	GS	MIN	FG	FGA	PCT			PCT	FT	FTA	PCT	OFF	DEF	TOT	AST	PF	DQ	STL	TO	BLK	PTS	AVG
Bonner	2	2	67	19	43	.442	7	15	.467	14	16	.875	4	13	17	4	2	0	4	7	0	59	29.5
Taurasi	1	1	18	5	10	.500	2	5	.400	4	4	1.000	0	2	2	1	1	0	2	3	2	16	16.0
Houston	2	1	43	7	16	.438	3	8	.375	5	8	.625	2	3	5	3	3	0	3	2	2	22	11.0
Sanford	2	2	52	7	13	.538	0	1	.000	4	7	.571	7	5	12	3	8	0	2	3	1	18	9.0
Simon	1	0	17	4	8	.500	0	1	.000	0	0	-	0	1	1	4	1	0	0	1	0	8	8.0
Gilbreath	2	0	43	5	11	.455	4	10	.400	0	0	-	1	3	4	4	5	0	1	2	1	14	7.0
Kizer (TOT)	2	0	25	4	10	.400	0	0	_	5	6	.833	4	4	8	0	5	0	0	2	1	13	6.5
Kizer (PHO)	2	0	25	4	10	.400	0	0	_	5	6	.833	4	4	8	0	5	0	0	2	1	13	6.5
Thomas	2	2	57	3	11	.273	0	1	.000	5	8	.625	8	17	25	2	10	0	0	6	0	11	5.5
Hornbuckle	2	2	60	4	14	.286	0	3	.000	0	0	-	2	4	6	8	8	0	0	6	0	8	4.0
Warley	1	0	20	0	1	.000	0	0	_	0	0	-	1	2	3	1	1	0	0	0	0	0	0.0
MERCURY	2		400	58	137	.423	16	44	.364	37	49	.755	29	54	83	30	44	0	12	37	7	169	84.5
SUN	2		400	58	137	.423	25	53	.472	41	48	.854	17	33	50	36	38	0	15	28	7	182	91.0

2012 SEASON SERIES (1-1) CONNECTICUT SUN VS. PHOENIX

				FIE	LD Ġ	OALS	3-I	POIN	T FG	FRE	E TH	ROWS	REI	BOUI	NDS								
PLAYER	G	GS	MIN	FG	FGA	PCT	FG	FGA	PCT	FT	FTA	PCT	OFF	DEF	TOT	AST	PF	DQ	STL	TO	BLK	PTS	AVG
Lawson	2	2	61	11	27	.407	8	18	.444	8	8	1.000	1	7	8	11	2	0	2	3	1	38	19.0
Charles	1	1	35	5	8	.625	1	1	1.000	7	7	1.000	0	3	3	1	0	0	0	1	2	18	18.0
Montgomery	2	0	56	10	21	.476	5	11	.455	8	9	.889	0	3	3	7	3	0	2	3	0	33	16.5
McCray	2	0	53	8	20	.400	7	15	.467	4	4	1.000	1	1	2	4	5	0	1	4	0	27	13.5
Mims	2	1	52	9	24	.375	0	0	_	5	9	.556	9	9	18	3	7	0	2	4	0	23	11.5
Greene	2	2	26	5	8	.625	0	2	.000	4	5	.800	3	1	4	4	3	0	0	5	0	14	7.0
White	2	0	23	4	9	.444	3	3	1.000	1	2	.500	0	3	3	1	5	0	4	2	0	12	6.0
Griffin	2	2	35	3	6	.500	0	1	.000	2	2	1.000	2	2	4	1	2	0	3	2	3	8	4.0
Hightower	2	2	40	3	11	.273	1	2	.500	0	0	-	0	2	2	3	7	0	1	2	1	7	3.5
Moore (TOT)	2	0	19	0	3	.000	0	0	_	2	2	1.000	1	2	3	1	4	0	0	1	0	2	1.0
Moore (CT)	2	0	19	0	3	.000	0	0	_	2	2	1.000	1	2	3	1	4	0	0	1	0	2	1.0
SUN	2		400	58	137	.423	25	53	.472	41	48	.854	17	33	50	36	38	0	15	28	7	182	91.0
MERCURY	2		400	58	137	.423	16	44	.364	37	49	.755	29	54	83	30	44	0	12	37	7	169	84.5

SERIES FACTS

Mercury largest margin of victory 21 at Phoenix (102-81, 6/18/2008) Mercury highest point total 111 at Phoenix (111-109 (2OT), 7/6/2007) Mercury lowest point total 65 at Connecticut (65-58, 5/20/2004) Mercury last win at home August 29, 2009 (95-84)(78-100) Mercury last loss at home September 12, 2012 Mercury last win on the road September 7, 2012 (91-82)Mercury last loss on the road August 26, 2011 (92-95)Mir./Sun largest margin of victory 22 at Phoenix (78-100, 9/12/12) Mir./Sun highest point total 100 at Phoenix (78-100, 9/12/12) Mir./Sun lowest point total 58 at Connecticut (65-58, 5/20/2004)

ALL-TIME SERIES HISTORY VS. ORLANDO MIRACLE/CONNECTICUT SUN

DATE	SITE	SCORE	W/L	DATE	SITE	SCORE	W/L
6/21/99	ORL	76-80	Ĺ	6/2/07	CON	67-76	Ĺ
7/23/99	PHX	73-67	W	7/6/07	PHX	111-109 (2OT)	W
8/1/00	PHX	84/-77	W	6/18/08	PHX	102-81	W
6/16/01	PHX	72-68	W	6/29/08	CON	87-80	W
8/5/01	ORL	72-69	L	7/28/09	CON	95-80	W
7/6/02	ORL	70-72	L	8/29/09	PHX	95-84	W
7/19/03	PHX	67-75	L	6/20/10	PHX	94-96	L
5/22/04	CON	65-58	W	6/25/10	CON	79-82	L
6/9/04	PHX	75-59	W	8/11/11	PHX	95-96 (OT)	L
5/28/05	CON	68-85	L	8/26/11	CON	92-95	L
6/25/05	PHX	69-77	L	9/7/12	CON	91-82	W
6/16/06	PHX	91-86	W	9/12/12	PHX	78-100	L
7/8/06	CON	77-82	L				



INDIANA FEVER

125 S. Pennsylvania Street Indianapolis, Ind. 46204 Tel: (317) 917-2500

Fax: (317) 917-2799

Ticket Information: (317) 917-2500

Single Game Ticket Information: (877) WNBA-TIX

Website: www.FeverBasketball.com

Conference: Eastern

Arena: Bankers Life Fieldhouse (9,643 | 18,165 with balcony)

Radio: 1070 The Fan TV: FOX Sports Indiana

Colors: Blue (PMS 282), Red (PMS 186), Gold (PMS 116)

2013 vs. Fever: June 8 at Indiana

August 14 at Phoenix

2012 Finish: 22-12, second in the Eastern Conference

2012 Playoffs: Defeated Connecticut (2-1) in Eastern Conference Finals

Defeated Minnesota (3-1) in WNBA Finals

DIRECTORY

Owner, Chairman and	
Chief Executive Officer, PS&E	Herbert Simon
President, PS&E	Jim Morris
President, Pacers Basketball	Larry Bird
Chief Operating Officer, PS&E	Rick Fuson
General Manager/Basketball Operations	David Morway
President & General Manager, Fever Basketball	Kelly Krauskopf
Senior VP/Chief Financial Officer	Kevin Bower
Senior VP/Marketing	Todd Taylor

BASKETBALL OPERATIONS

Head Coach	Lin Dunn
Assistant Coaches	Stephanie White and Mickie DeMoss
Athletic Trainer	Todd Champlin
Strength Coach	Emily Novitsky
Equipment Manager	Drew Stanich
Video Coordinator	Hansen Wong
NBA/WNBA Operations Coor	dinatorAshley Floyd
Team Physician	David Harsha, M.D.
Team OrthopedistsStephe	en Kollias, M.D., Scott A. Lintner, M.D.

BUSINESS, MARKETING & SALES OPERATIONS

Vice President of Business Operations	Julie Graue
Vice President of Corporate Partnerships	Terry Tiernon
Director of Community & Player Relations	Roberta Courtright
Director of Game Operations/Fan Developmen	ntDean Heaviland
Director of Media Relations	Kevin Messenger
Assoc. Director of Game Operations/	
Fan Development	Doug Morgan
Assoc. Director of Promotions	Karen Atkeson
Public Information Assistant	Tim Edwards

MERCURY VS. FEVER 2012 (0-2)

DATE	SITE	SCORE	MERCURY HIGH SCORER	FEVER HIGH SCO
August 25	at Phoenix	Mercury 72, Fever 85	Taurasi – 19	January – 22
September 9	at Indiana	Mercury 83, Fever 89	Bonner – 23	Douglas – 30

ALL-TIME SERIES RESULTS

Mercury vs. Fever at P	hoenix 4-7	
Mercury vs. Fever at Ir	ndiana 3-9	
Mercury vs. Fever Ove	erall 7-16	5



2012 SEASON SERIES (0-2) PHOENIX MERCURY VS. INDIANA

DI AVED			FIELD GOALS						FREE THROWS					NDS									
PLAYER	G	GS	MIN	FG	FGA	PCT	FG	FGA	PCT	FT	FTA	PCT	OFF	DEF	TOT	AST	PF	DQ	STL	TO	BLK	PTS	AVG
Bonner	2	2	66	13	33	.394	5	11	.455	6	7	.857	3	14	17	8	3	0	4	5	1	37	18.5
Houston	1	0	22	5	7	.714	1	2	.500	3	3	1.000	0	1	1	4	1	0	1	2	1	14	14.0
Taurasi	2	2	39	9	20	.450	4	12	.333	5	5	1.000	0	3	3	3	6	0	1	4	2	27	13.5
Kizer (TOT)	1	0	18	5	7	.714	1	1	1.000	0	0	-	1	1	2	2	3	0	0	1	0	11	11.0
Kizer (PHO)	1	0	18	5	7	.714	1	1	1.000	0	0	_	1	1	2	2	3	0	0	1	0	11	11.0
Hornbuckle	2	2	66	8	22	.364	3	5	.600	1	2	.500	3	11	14	6	9	0	1	7	1	20	10.0
Gilbreath	2	0	40	4	9	.444	1	3	.333	3	4	.750	3	4	7	1	3	0	0	3	1	12	6.0
Sanford	2	1	35	4	7	.571	0	1	.000	2	6	.333	4	3	7	0	6	0	2	4	1	10	5.0
Thomas	2	2	57	5	13	.385	0	0	_	0	0	-	5	7	12	3	5	0	0	6	0	10	5.0
Prahalis	1	1	27	2	6	.333	0	1	.000	0	0	-	0	1	1	2	6	1	2	2	0	4	4.0
Warley	2	0	28	4	9	.444	0	0	_	0	0	-	7	7	14	1	5	0	0	4	0	8	4.0
Simon	1	0	3	1	1	1.000	0	0	_	0	0	-	0	1	1	0	0	0	0	0	0	2	2.0
MERCURY	2		400	60	134	.448	15	36	.417	20	27	.741	26	53	79	30	47	1	11	39	7	155	77.5
FEVER	2		400	62	141	.440	16	38	.421	34	45	.756	19	38	57	36	25	0	22	19	8	174	87.0

2012 SEASON SERIES (2-0) INDIANA FEVER VS. PHOENIX

							NIO	IT FG	FREE THROWS				NDS										
PLAYER	G	GS	MIN	FG	FGA	PCT	FG	FG/	PCT	FT	FTA	PCT	OFF	DEF	TOT	AST	PF	DQ	STL	TO	BLK	PTS	AVG
Douglas	2	2	60	17	29	.586	4	11	.364	8	11	.727	2	5	7	3	4	0	2	0	0	46	23.0
Catchings	2	2	60	11	24	.458	4	8	.500	5	8	.625	3	5	8	7	4	0	7	2	3	31	15.5
January	2	2	58	10	19	.526	4	8	.500	6	7	.857	1	3	4	8	3	0	1	3	0	30	15.0
Phillips	2	0	44	6	14	.429	4	6	.667	2	2	1.000	1	6	7	5	1	0	3	4	0	18	9.0
Davenport	2	0	30	4	9	.444	0	0	-	6	8	.750	2	5	7	3	3	0	0	4	1	14	7.0
Christmas (TO	T) 5	1	57	6	17	.353	1	5	.200	8	9	.889	8	4	12	1	5	0	4	0	1	21	4.2
Christmas (INE))2	0	18	2	5	.400	0	1	.000	0	0	_	0	3	3	0	0	0	3	0	0	4	2.0
Goodlett	2	0	17	3	8	.375	0	0	-	2	3	.667	1	1	2	1	0	0	0	0	2	8	4.0
Larkins	2	0	34	3	9	.333	0	0	-	2	2	1.000	4	3	7	1	4	0	3	1	0	8	4.0
Pohlen	2	0	29	3	9	.333	0	1	.000	0	0	_	2	2	4	4	2	0	1	1	1	6	3.0
Zellous	2	2	32	2	13	.154	0	3	.000	1	2	.500	3	3	6	3	4	0	2	0	0	5	2.5
Sutton-Brown	2	2	19	1	2	.500	0	0	-	2	2	1.000	0	2	2	1	0	0	0	2	1	4	2.0
FEVER	2		400	62	141	.440	16	38	.421	34	45	.756	19	38	57	36	25	0	22	19	8	174	87.0
MERCURY	2		400	60	134	.448	15	36	.417	20	27	.741	26	53	79	30	47	1	11	39	7	155	77.5

SERIES FACTS

 Mercury largest margin of victory
 16 at Phoenix
 (106-90, 9/2/2009)

 Mercury highest point total
 106 at Indiana,
 (106-90, 9/2/2009)

 Mercury lowest point total
 56 twice
 most recently at Phoenix

most recently at Phoenix (56-62, 8/14/2005)

Mercury lowest point total 56 twice most recent Mercury last win at home June 19, 2011 (93-89 OT) Mercury last loss at home August 25, 2012 (72-85) Mercury last win on the road Mercury last loss on the road September 2, 2009 (106-90) Mercury last loss on the road September 9, 2012 (83-89)

Fever largest margin of victory 22 at Phoenix (82-104, 8/8/2010)

Fever highest point total 110 at Indiana (90-110, 8/8/2010) 56 at Phoenix Fever lowest point total (71-56,) 7/24/2004)

ALL-TIME SERIES HISTORY VS. INDIANA FEVER

DATE	SITE	SCORE	W/L	DATE	SITE	SCORE	W/L
7/8/00	IND	66-65	W	7/29/07	PHX	80-75	W
7/26/00	PHX	79-65	W	7/27/08	PHX	84-88	L
7/1/01	IND	78-86 (OT)	L	9/14/08	IND	89-103	L
7/31/02	PHX	56-58	L	8/8/09	PHX	83-90	L
7/2/03	IND	68-79	L	9/2/09	IND	106-90	W
7/3/04	IND	60-61	L	8/8/10	PHX	82-104	L
7/24/04	PHX	71-56	W	8/13/10	IND	90-110	L
5/24/05	IND	76-83	L	6/19/11	PHX	93-89 (OT)	W
8/14/05	PHX	56-62	L	6/28/11	IND	86-91	L
6/23/06	PHX	73-83	L	8/25/12	PHX	72-85	L
7/18/06	IND	65-71	L	9/9/12	IND	83-89	L
6/15/07	IND	89-78	W				



LOS ANGELES SPARKS

Front Office

965 S. Figueroa Street, Suite 104

Los Angeles, CA 90017 P: (213) 929-1300 F: (213) 929-1325

Sparks Ticket Information: 877-44-SPARKS

Arena: STAPLES Center (13,141)

Team mascot: Sparky

Colors: Purple, Yellow and Teal

TV: KDOC and Time Warner Cable SoCal 101

Website: LASparks.com

2013 vs. Sparks: June 14 at Phoenix

July 14 at Phoenix July 18 at Los Angeles

September 15 at Los Angeles
2012 Finish: 24-10, second in the Western Conference

2012 Playoffs: Defeated San Antonio (2-0) in Western Conference Semifinals

Lost to Minnesota (0-2) in Western Conference Finals

PARK

DIRECTORY

EXECUTIVE

Ownership	Williams Group Holdings LLC
Chairman & CEO	Paula Williams Madison
President	Vincent Malcolm
Executive Vice President/General Manager	
Director, Communications	Stacey Mitch
Director, Finance	
Director, Marketing	Christopher Forrest

BASKETBALL OPERATIONS

Head Coach
Assistant CoachSandy Brondello
Assistant Coach
Head Athletic Trainer
Team Manager/ScoutThomas Archie

MEDIA

Television	Time Warner Cable SportsNet
Television Play-by-Play	TBD
Analyst	TBD

MERCURY VS. SPARKS 2012 (0-5)

SITE	SCORE	MERCURY HIGH SCORER	SPARKS HIGH SCORER
Phoenix	Mercury 88, Sparks 99	Dupree – 24	Parker – 27
Los Angeles	Mercury 74, Sparks 90	Houston – 22	Ogwumike – 25
Phoenix	Mercury 84, Sparks 93	Bonner – 24	Toliver – 29
Phoenix	Mercury 71, Sparks 90	Bonner/Prahalis – 14	Parker – 22
Los Angeles	Mercury 76, Sparks 101	Bonner – 23	Parker – 26
	Phoenix Los Angeles Phoenix Phoenix	Phoenix Mercury 88, Sparks 99 Los Angeles Mercury 74, Sparks 90 Phoenix Mercury 84, Sparks 93 Phoenix Mercury 71, Sparks 90	PhoenixMercury 88, Sparks 99Dupree – 24Los AngelesMercury 74, Sparks 90Houston – 22PhoenixMercury 84, Sparks 93Bonner – 24PhoenixMercury 71, Sparks 90Bonner/Prahalis – 14

ALL-TIME SERIES RESULTS

Mercury vs. Sparks at Phoenix 14-17 Mercury vs. Sparks at Los Angeles 8-22 Mercury vs. Sparks Overall 22-39



2012 SEASON SERIES (0-5) PHOENIX MERCURY VS. LOS ANGELES

				3-POINT FG FREE THROWS REBOUNDS																			
PLAYER	G	GS	MIN	FG	FGA	PCT	FG	FGA	PCT	FT	FTA	PCT	OFF	DEF	TOT	AST	PF	DQ	STL	TO	BLK	PTS	AVG
Bonner	5	5	176	27	80	.338	7	28	.250	30	38	.789	8	25	33	14	5	0	8	8	3	91	18.2
Taurasi	1	1	26	6	12	.500	3	4	.750	3	4	.750	0	1	1	4	4	0	0	2	0	18	18.0
Dupree	3	3	86	18	38	.474	0	1	.000	7	8	.875	2	7	9	3	5	0	2	9	4	43	14.3
Houston	5	4	115	27	52	.519	6	16	.375	7	9	.778	3	13	16	8	13	0	8	9	2	67	13.4
Prahalis	4	4	123	16	46	.348	5	16	.313	10	14	.714	2	13	15	16	12	0	6	13	1	47	11.8
Thomas	3	3	87	15	23	.652	0	0	-	4	9	.444	8	16	24	3	12	0	1	6	5	34	11.3
Gilbreath	1	0	26	2	7	.286	2	7	.286	0	0	-	0	0	0	2	1	0	1	0	0	6	6.0
Gray-Lawson	4	0	72	7	21	.333	1	6	.167	7	8	.875	4	6	10	8	9	0	0	2	2	22	5.5
Warley	4	0	68	8	16	.500	0	0	-	2	3	.667	17	9	26	0	7	0	1	1	3	18	4.5
Hornbuckle	5	3	106	9	31	.290	1	6	.167	0	1	.000	9	9	18	11	10	0	5	9	2	19	3.8
Riley	2	0	18	2	7	.286	1	6	.167	2	3	.667	0	2	2	4	1	0	1	3	0	7	3.5
Sanford	4	2	61	6	17	.353	0	1	.000	1	2	.500	9	4	13	2	10	0	4	4	1	13	3.3
Kizer (TOT)	3	0	37	4	17	.235	0	1	.000	0	0	-	4	5	9	1	4	0	2	3	0	8	2.7
Kizer (PHO)	2	0	31	4	14	.286	0	0	-	0	0	-	4	5	9	1	4	0	2	3	0	8	4.0
Simon	1	0	4	0	1	.000	0	1	.000	0	0	-	0	1	1	1	0	0	0	1	0	0	0.0
MERCURY	5		1000	147	365	.403	26	92	.283	73	99	.737	66	111	177	77	93	0	39	74	23	393	78.6
SPARKS	5		1000	177	384	461	28	75	373	91	112	813	78	130	208	95	86	0	47	65	31	473	946

2012 SEASON SERIES (5-0) LOS ANGELES SPARKS VS. PHOENIX

				FIE	LD G																		
PLAYER	G	GS	MIN	FG	FGA	PCT	FG	FGA	PCT	FT	FTA	PCT	OFF	DEF	TOT	AST	PF	DQ	STL	TO	BLK	PTS	AVG
Parker	4	4	129	38	75	.507	5	11	.455	17	23	.739	12	34	46	17	3	0	3	11	13	98	24.5
Toliver	5	5	160	33	65	.508	7	22	.318	24	26	.923	8	10	18	26	12	0	4	11	0	97	19.4
Ogwumike	5	5	147	31	61	.508	0	1	.000	16	19	.842	20	23	43	4	11	0	12	4	4	78	15.6
Milton-Jones	5	5	144	24	54	.444	8	16	.500	14	17	.824	8	18	26	10	15	0	4	8	8	70	14.0
Beard	4	4	114	22	44	.500	3	8	.375	7	11	.636	- 1	8	9	14	14	0	13	5	1	54	13.5
Lavender	5	1	90	14	32	.438	0	0	-	4	4	1.000	13	13	26	2	6	0	4	9	2	32	6.4
Sykes	5	0	55	7	19	.368	3	8	.375	3	6	.500	4	6	10	6	8	0	4	2	0	20	4.0
Coleman	5	1	82	7	18	.389	2	8	.250	2	2	1.000	6	8	14	4	9	0	1	4	2	18	3.6
Hoffman	3	0	21	1	6	.167	0	1	.000	2	2	1.000	3	1	4	3	3	0	2	1	0	4	1.3
Miller	2	0	30	0	6	.000	0	0	-	2	2	1.000	0	4	4	2	1	0	0	2	0	2	1.0
Anosike	-1	0	2	0	0	_	0	0	-	0	0	_	0	1	1	0	0	0	0	1	1	0	0.0
O'Hea	1	0	20	0	1	.000	0	0	-	0	0	_	3	3	6	5	1	0	0	1	0	0	0.0
Riley (LA)	1	0	7	0	3	.000	0	0	-	0	0	_	0	1	1	2	3	0	0	1	0	0	0.0
SPARKS	5		1000	177	384	.461	28	75	.373	91	112	.813	78	130	208	95	86	0	47	65	31	473	94.6
MERCURY	5		1000	147	365	.403	26	92	.283	73	99	.737	66	111	177	77	93	0	39	74	23	393	78.6

SERIES FACTS

Mercury largest margin of victory 17 twice most recently at Phoenix (100-83, 8/11/2007)

Mercury highest point total 104 at Phoenix (104-89, 7/5/2009) 48 at Phoenix Mercury lowest point total (48-54, 6/21/2003) Mercury last win at home September 3, 2011 (93-77) Mercury last loss at home July 10, 2012 (71-90)August 17, 2010 Mercury last win on the road (90-84)Mercury last loss on the road September 18, 2012 (76-101) 25 at Los Angeles Sparks largest margin of victory (76-101, 9/18/12) Sparks highest point total 101 at Los Angeles (76-101, 9/18/12) Sparks lowest point total 54 at Phoenix (54-48, 6/21/2003)

ALL-TIME SERIES HISTORY VS. LOS ANGELES SPARKS

DATE SITE 7/13/97 LA	SCORE 57-56	W/L W	DATE 7/11/01	SITE PHX	SCORE 61-75	W/L L	DATE 6/13/06		SCORE 84-98	W/L L	DA 6/4		SITE PHX	SCORE 90-89	W/L W
7/25/97 PHX	83-86 (OT)	L	8/8/01	LA	67-79	L	6/30/06	LA	83-85	L	6/8	10	LA	91-92	L
8/18/97 LA	66-75	L	6/25/02	LA	66-89	L	7/14/06	PHX	85-95	L	7/6	10	LA	98-89	W
8/24/97 PHX	73-68 (OT)	W	6/28/02	PHX	72-84	L	8/5/06	PHX	96-80	W	8/17	/10	LA	90-84	W
6/14/98 PHX	70-60	W	8/13/02	PHX	56-63	L	7/20/07	PHX	87-77	L	6/10)/11	LA	84-98	L
7/13/98 LA	72-62	W	6/21/03	PHX	48-54	L	8/7/07	LA	96-93	W	7/5	/11	PHX	101-82	W
7/23/98 LA	68-70	L	7/15/03	LA	77-80 (2OT)) L	8/11/07	PHX	100-83	W	8/12	2/11	LA	90-93 (OT)	L
7/31/98 LA	56-71	L	7/24/03	LA	65-82	L	5/17/08	PHX	94-99	L	9/3	/11	PHX	93-77	W
7/7/99 PHX	61-67	L	8/8/03	PHX	64-67	L	6/6/08	LA	85-79	W	5/2	6/12	PHX	88-99	L
7/11/99 LA	58-67	L	6/18/04	PHX	74-76	L	7/6/08	LA	80-91	L	6/8	/12	LA	74-90	L
7/17/99 PHX	84-76	W	7/7/04	LA	71-73	L	7/17/08	PHX	99-92	W	6/2	3/12	PHX	84-93	L
7/21/99 LA	63-84	L	9/8/04	PHX	72-58	W	6/19/09	PHX	89-80	W	7/10)/12	PHX	71-90	L
6/10/00 LA	57-76	L	9/14/04	LA	60-73	L	7/5/09	LA	104-89	W	9/18	3/12	LA	76-101	L
7/21/00 PHX	68-74	L	5/8/05	LA	66-63	W	8/27/09	LA	98-90	W	,				
8/5/00 PHX	63-77	L	7/2/05	LA	63-86	L	9/13/09	PHX	78-81	L					
7/5/01 LA	50-73	L	7/26/05	PHX	77-60	W	5/15/10	PHX	78-77	W					



MINNESOTA LYNX

Address: 600 First Avenue North

Minneapolis, MN 55403 Tel: (612) 673-1600 Fax: (612) 673-8407

Ticket Information: (612) 673-8400 Radio: KLCI 106.1 FM (BOB 106)

TV: Fox Sports North Conference: Western

Arena: Target Center (Capacity - 9,181) Website: www.lynxbasketball.com

Team mascot: Prowl

Colors: Blue (PMS 647), Green (PMS 355), Silver (PMS 877), Light Blue (PMS 659), Red (PMS 186)

2013 vs. Lynx: June 6 at Minnesota

June 19 at Phoenix July 7 at Minnesota July 21 at Phoenix July 24 at Minnesota

2012 Finish: 27-7, first in the Western Conference

2012 Playoffs: Defeated Seattle (2-1) in Western Conference Semifinals Defeated Los Angeles (2-0) in Western Conference Finals

Lost to Indiana (1-3) in WNBA Finals

DIRECTORY

DIRECTOR	
Owner	Glen Taylor
Owner	Rob Moor
President	Chris Wright
Executive Vice President	Roger Griffith
Director of Business Operations	Carrey Knox
Head Coach	Cheryl Reeve
Assistant Coaches	Jim Petersen, Shelley Patterson
Basketball Operations and Video Coordinator	Paige Jackson
Head Athletic Trainer	Chuck Barta
Associate Athletic Trainer and Head Strength and Conditioning Coach	Keith Uzpen
Vice President, Team Medical Services	Dr. Sheldon Burns
Orthopaedic Surgeon	Dr. Joel Boyd
Public Relations Manager	Alex King
Community Relations Manager	Amanda Collins
Marketing Manager	Amy Kuehn
Associate Athletic Trainer and Head Strength and Conditioning Coach	Steve Beno

MERCURY VS. LYNX 2012 (0-4)

DATE	SITE	SCORE	MERCURY HIGH SCORER	LYNX HIGH SCORER
May 20	Minnesota	Mercury 83, Lynx 105	Houston – 24	Augustus – 19
June 15	Phoenix	Mercury 60, Lynx 78	Bonner – 18	Whalen – 29
June 27	Minnesota	Mercury 80, Lynx 96	Bonner – 23	Brunson/Augustus - 16
September 21	Phoenix	Mercury 66. Lynx 89	Bonner – 17	Moore – 21

ALL-TIME SERIES RESULTS

Mercury vs. Lynx at Phoenix 17-10 Mercury vs. Lynx at Minnesota 10-15 Mercury vs. Lynx Overall 27-25

OPPONENTS



2012 SEASON SERIES (0-4) PHOENIX MERCURY VS. MINNESOTA

					LD G				IT FG			ROWS		BOU									
PLAYER	G	GS	MIN	FG	FGA	PCT	FG	FGA	PCT	FT	FTA	PCT	OFF	DEF	TOT	AST	PF	DQ	STL	TO	BLK	PTS	AVG
Bonner	4	4	141	24	65	.369	7	21	.333	25	28	.893	7	12	19	6	9	0	6	11	2	80	20.0
Prahalis	4	4	124	19	47	.404	5	15	.333	10	12	.833	2	8	10	21	10	0	6	14	0	53	13.3
Houston	4	3	107	16	52	.308	7	23	.304	6	10	.600	2	9	11	5	9	0	4	6	0	45	11.3
Dupree	3	3	87	14	28	.500	0	0	_	4	6	.667	8	14	22	2	2	0	2	7	1	32	10.7
Gray-Lawson	3	0	54	7	23	.304	4	11	.364	4	5	.800	1	3	4	2	5	0	1	3	0	22	7.3
Kizer (TOT)	2	0	23	4	9	.444	1	1	1.000	5	6	.833	5	5	10	0	3	0	3	0	0	14	7.0
Kizer (PHO)	1	0	12	3	5	.600	1	1	1.000	0	0	-	1	3	4	0	1	0	2	0	0	7	7.0
Hornbuckle	4	2	77	8	25	.320	2	10	.200	0	0	-	3	8	11	2	13	0	3	6	3	18	4.5
Sanford	3	2	47	4	15	.267	0	0	_	4	4	1.000	7	6	13	1	11	0	0	3	0	12	4.0
Thomas	3	2	65	3	11	.273	0	0	_	4	6	.667	8	16	24	1	10	1	1	8	5	10	3.3
Warley	3	0	51	2	3	.667	0	0	_	4	4	1.000	2	11	13	0	8	0	2	3	2	8	2.7
Riley	2	0	24	0	8	.000	0	4	.000	2	4	.500	0	1	1	5	1	0	1	4	0	2	1.0
Tamane	1	0	11	0	2	.000	0	0	_	0	0	-	1	1	2	0	0	0	0	1	0	0	0.0
MERCURY	4		800	100	284	.352	26	85	.306	63	79	.797	42	92	134	45	79	1	28	67	13	289	72.3
LYNX	4		800	140	303	.462	26	67	.388	62	85	.729	50	117	167	88	70	0	36	55	29	368	92.0

2012 SEASON SERIES (4-0) MINNESOTA LYNX VS. PHOENIX

				FIE	LD G	OALS	3-I	POIN	T FG	FRE	E TH	ROWS	RE	BOU	NDS								
PLAYER	G	GS	MIN	FG	FGA	PCT	FG	FGA	PCT	FT	FTA	PCT	OFF	DEF	TOT	AST	PF	DQ	STL	TO	BLK	PTS	AVG
Augustus	4	4	99	28	59	.475	6	10	.600	3	3	1.000	2	10	12	10	3	0	4	8	2	65	16.3
Whalen	4	4	91	25	38	.658	1	1	1.000	9	14	.643	4	11	15	17	6	0	6	5	1	60	15.0
Moore	4	4	101	19	41	.463	5	15	.333	15	16	.938	6	15	21	15	9	0	7	7	3	58	14.5
Wright	4	0	82	14	32	.438	3	5	.600	10	12	.833	4	9	13	14	12	0	6	8	0	41	10.3
Brunson	4	4	85	13	26	.500	0	0	_	9	12	.750	11	24	35	3	8	0	3	5	5	35	8.8
McWilliams-Fran	nk 3	3	87	11	24	.458	0	1	.000	3	4	.750	7	12	19	8	5	0	5	1	8	25	8.3
Thorn	4	0	38	8	14	.571	6	11	.545	0	0	-	1	1	2	4	1	0	0	4	0	22	5.5
Harris	2	0	32	4	11	.364	1	2	.500	1	4	.250	2	7	9	3	1	0	0	1	5	10	5.0
Peters	4	1	71	7	20	.350	0	0	_	6	10	.600	9	12	21	8	10	0	0	6	4	20	5.0
Wiggins	4	0	79	6	27	.222	4	22	.182	4	4	1.000	2	10	12	3	7	0	4	5	0	20	5.0
Adair	3	0	35	5	11	.455	0	0	_	2	6	.333	2	6	8	3	8	0	1	3	1	12	4.0
LYNX	4		800	140	303	.462	26	67	.388	62	85	.729	50	117	167	88	70	0	36	55	29	368	92.0
MERCURY	4		800	100	284	.352	26	85	.306	63	79	.797	42	92	134	45	79	1	28	67	13	289	72.3

(79-46, 7/29/1999)

SERIES FACTS

Mercury largest margin of victory Mercury highest point total 127 at Minnesota (127-56, 7/3/1999) Mercury last win at home Mercury last loss at home ## September 21, 2012 (66-89)

July 13, 2011 (112-105)

Mercury last loss on the road Lynx largest margin of victors

September 21, 2012 (66-89)

July 13, 2011 (112-105)

June 27, 2012 (60-89) Lynx highest point total

127 at Minnesota (127-124 2OT, 7/24/2010) August 9, 2011 (85-80)

33 at Phoenix

September 21, 2012 (66-89) 29 at Minnesota (80-109, 6/27/2009)

124 at Minnesota (127-124 2OT, 7/24/2010)

Lynx lowest point total 46 twice most recently at Phoenix (69-46, 6/22/2004)

ALL-TIME SERIES HISTORY VS. MINNESOTA LYNX

DATE SITE	SCORE	W/L	DATE SITE	SCORE	W/L	DATE SITE	SCORE	W/L	DATE	SITE	SCORE	W/L
7/3/99 MIN	47-56	Ĺ	6/27/03 MIN	59-67	Ĺ	6/28/06 PHX	81-78	W	6/1/10	MIN	82-92	Ĺ
7/29/99 PHX	79-46	W	8/4/03 MIN	56-61	L	8/8/06 PHX	99-68	W	6/10/10	PHX	99-88	W
8/2/99 MIN	56-73	L	8/6/03 PHX	56-49	W	6/5/07 PHX	85-90	L	7/24/10	MIN	127-124 2OT	W
8/9/99 PHX	64-55	W	8/20/03 PHX	66-69	L	7/3/07 MIN	95-79	W	7/29/10	PHX	110-92	W
6/17/00 PHX	62-69	L	6/5/04 MIN	68-76	L	7/22/07 PHX	106-93	W	7/13/11	MIN	112-105	W
6/20/00 MIN	74-55	W	6/22/04 PHX	69-46	W	7/25/07 MIN	103-79	W	7/20/11	PHX	98-106	L
7/11/00 PHX	64-54	W	7/9/04 MIN	59-61	L	5/31/08 MIN	83-94	L	8/2/11	MIN	73-90	L
6/2/01 MIN	89-80	W	7/18/04 PHX	60-63	L	9/3/08 PHX	103-96	W	8/9/11	PHX	85-80	W
7/14/01 MIN	80-67	W	6/22/05 MIN	59-75	L	9/12/08 MIN	96-87	W	9/11/11	PHX	90-96	L
8/1/01 PHX	63-68	L	7/28/05 MIN	69-65	W	6/17/09 PHX	104-90	W	5/20/12	MIN	83-105	L
6/23/02 PHX	70-61	W	8/3/05 PHX	70-64	W	6/27/09 MIN	80-109	L	6/15/12	PHX	60-78	L
7/29/02 PHX	57-45	W	8/21/05 PHX	83-69	W	7/22/09 PHX	86-99	L	6/27/12	MIN	80-96	L
8/2/02 MIN	51-75	L	6/18/06 MIN	82-94	L	8/1/09 MIN	87-74	W	9/21/12	PHX	66-89	L



NEW YORK LIBERTY

Arena: Prudential Center (18,500)

165 Mulberry Street Newark, NJ 07102 Business: (212) 564-9622

Practice Facility: Madison Square Garden Training Center

711 Old Saw Mill River Road

Tarrytown, NY 10591

Colors: Black, Seafoam Green, Light Blue, Orange and White



September 10 at New York

2012 Finish: 15-19, fourth in the Eastern Conference

2012 Playoffs: Lost to Connecticut (0-2) in Eastern Conference Semifinals



TEAM EXECUTIVE MANAGEMENT

Executive Chairman	The Madison Square Garden Co.
President and CEO, Cablevision Systems Corporation	
President and Chief Executive Officer, The Madison Square Garden Co	Hank J. Ratner
President, MSG Sports	Dave Howard
Executive Vice President, Corporate Sales & Solutions – MSG Sports	Greg Economou
Senior Vice President, Finance & Controller – MSG Sports	John Cudmore
Executive Vice President, Marketing & Sales – MSG Sports	Howard Jacobs
Vice President, Marketing & Operations – NY Liberty	Kristin Bernert
Senior Vice President, Sports Team Operations – MSG Sports	Mark Piazza
Deputy General Counsel & Senior Vice President, Legal & Business Affairs – Teams	Marc Schoenfeld

BASKETBALL OPERATIONS

Head Coach and General Manager, New York Liberty	Bill Laimbeer
Assistant Coach	
Assistant Coach	Barbara Farris
Coaching Assistants	Teresa Weatherspoon
Coaching Assistants	Tamika Whitmore
Director of Player Performance	

COMMUNICATIONS

Vice President, Communications – MSG Sports......Stacey Escudero

MERCURY VS. LIBERTY 2012 (0-2)

SITE **SCORE** MERCURY HIGH SCORER LIBERTY HIGH SCORER DATE Mercury 77, Liberty 89 Pondexter - 31 August 23 Phoenix Bonner - 34 September 5 New York Mercury 59, Liberty 87 Bonner – 20 Pierson - 17

ALL-TIME SERIES RESULTS

Mercury vs. Liberty at Phoenix 10-6 Mercury vs. Liberty at New York 3-14 Mercury vs. Liberty Overall 13-20

OPPONENTS



2012 SEASON SERIES (0-2) PHOENIX MERCURY VS. NEW YORK

					LD G				II FG			KOW5		ROUI									
PLAYER	G	GS	MIN	FG	FGA	PCT	FG	FGA	PCT	FT	FTA	PCT	OFF	DEF	TOT	AST	PF	DQ	STL	TO	BLK	PTS	AVG
Bonner	2	2	69	17	45	.378	3	14	.214	17	18	.944	4	8	12	3	2	0	5	3	1	54	27.0
Hornbuckle	2	2	65	7	19	.368	1	3	.333	7	9	.778	2	7	9	5	7	0	3	6	1	22	11.0
Taurasi	1	1	16	2	6	.333	1	5	.200	5	5	1.000	0	2	2	1	0	0	0	1	0	10	10.0
Prahalis	2	2	44	4	15	.267	2	8	.250	2	2	1.000	0	4	4	4	0	0	1	5	1	12	6.0
Gilbreath	2	0	47	4	16	.250	1	5	.200	2	3	.667	3	6	9	1	1	0	0	2	1	11	5.5
Houston	1	0	14	2	9	.222	1	3	.333	0	0	-	2	1	3	0	2	0	1	1	0	5	5.0
Sanford	2	1	49	3	7	.429	0	1	.000	3	5	.600	5	2	7	2	6	0	2	2	0	9	4.5
Thomas	2	2	56	4	10	.400	0	0	-	1	2	.500	9	9	18	3	7	0	1	3	1	9	4.5
Kizer (TOT)	1	0	17	1	9	.111	0	0	_	0	0	-	3	1	4	1	3	0	0	1	0	2	2.0
Kizer (PHO)	1	0	17	1	9	.111	0	0	_	0	0	-	3	1	4	1	3	0	0	1	0	2	2.0
Warley	2	0	21	0	2	.000	0	0	-	2	4	.500	1	3	4	0	4	0	1	3	1	2	1.0
Simon	1	0	1	0	1	.000	0	0	-	0	0	-	0	0	0	0	1	0	0	0	0	0	0.0
MERCURY	2		400	44	139	.317	9	39	.231	39	48	.813	29	43	72	20	33	0	14	29	6	136	68.0
LIBERTY	2		400	66	140	.471	22	49	.449	22	29	.759	19	53	72	47	36	0	15	22	10	176	88.0

2012 SEASON SERIES (2-0) NEW YORK LIBERTY VS. PHOENIX

				FIE	LD G	UALS	3-I	אוטי	II FG	FKE	E IH	KOWS	KE	ROUI	VD2								
PLAYER	G	GS	MIN	FG	FGA	PCT	FG	FG/	PCT	FT	FTA	PCT	OFF	DEF	TOT	AST	PF	DQ	STL	TO	BLK	PTS	AVG
Pondexter	2	2	55	13	24	.542	7	14	.500	8	8	1.000	0	8	8	10	3	0	2	2	1	41	20.5
Pierson	2	2	48	12	23	.522	1	1	1.000	4	6	.667	5	3	8	6	3	0	2	3	0	29	14.5
Braxton	2	1	34	10	18	.556	0	1	.000	4	4	1.000	7	7	14	5	3	0	1	4	2	24	12.0
Powell	2	2	45	9	14	.643	6	9	.667	0	0	-	1	7	8	5	6	0	2	1	0	24	12.0
Mitchell	2	1	60	7	14	.500	4	9	.444	0	1	.000	1	4	5	11	1	0	3	1	0	18	9.0
Carson	2	1	46	4	17	.235	2	8	.250	3	4	.750	1	4	5	4	3	0	2	2	2	13	6.5
Montgomery	2	0	24	5	14	.357	2	7	.286	0	1	.000	2	3	5	1	3	0	2	2	0	12	6.0
Cain	1	0	14	2	2	1.000	0	0	_	0	0	-	0	6	6	0	1	0	0	2	3	4	4.0
Redmon	1	0	17	1	5	.200	0	0	-	1	2	.500	2	2	4	1	4	0	0	1	0	3	3.0
Vaughn	2	1	37	2	6	.333	0	0	-	1	1	1.000	0	7	7	3	4	0	1	2	1	5	2.5
Walker	2	0	20	1	3	.333	0	0	_	1	2	.500	0	2	2	1	5	0	0	1	1	3	1.5
LIBERTY	2		400	66	140	.471	22	49	.449	22	29	.759	19	53	72	47	36	0	15	22	10	176	88.0
MERCURY	2		400	44	139	.317	9	39	.231	39	48	.813	29	43	72	20	33	0	14	29	6	136	68.0

SERIES FACTS

Mercury largest margin of victory	19 at Phoenix	(69-50, 7/7/1997)
Mercury highest point total	97 at Phoenix	(97-86, 8/9/2007)
Mercury lowest point total	51 at Phoenix	(51-48, 5/31/2000)
Mercury last win at home	July 3, 2010	(97-82)
Mercury last loss at home	August 23, 2012	(77-89)
Mercury last win on the road	July 30, 2011	(91-84)
Mercury last loss on the road	September 5, 2012	(59-87)
Liberty largest margin of victory	38 at New York	(69-107, 8/14/2010)
Liberty highest point total	107 at New York	(69-107, 8/14/2010)
Liberty lowest point total	48 at Phoenix	(51-48, 5/31/2000)

ALL-TIME SERIES HISTORY VS. NEW YORK LIBERTY

DATE	SITE	SCORE	W/L	DATE	SITE	SCORE	W/L	DATE	SITE	SCORE	W/L
6/29/97	NY	57-65	L	6/21/01	PHX	70-95	L	8/9/07	PHX	97-86	W
7/7/97	PHX	69-50	W	7/8/02	NY	71-77	L	6/22/08	NY	72-105	L
8/2/97	NY	70-78	L	6/25/03	NY	64-70	L	7/5/08	PHX	83-93	L
8/12/97	PHX	77-67	W	7/29/03	PHX	66-59	W	6/10/09	PHX	91-84	W
6/29/98	NY	68-71	L	6/24/04	PHX	72-60	W	7/26/09	NY	94-88	W
7/18/98	PHX	63-69	L	7/11/04	NY	69-77	L	7/3/10	PHX	97-82	W
8/11/98	NY	78-79 (OT)	L	6/18/05	NY	54-65	L	8/14/10	NY	69-107	L
7/1/99	NY	67-83	L	7/21/05	PHX	70-80	L	7/30/11	NY	91-84	W
8/6/99	PHX	68-55	W	7/9/06	NY	94-88 (OT)	W	8/23/11	PHX	70-74	L
5/31/00	PHX	51-48	W	7/16/06	PHX	80-70	W	8/23/12	PHX	77-89	L
6/28/00	NY	69-82	L	6/3/07	NY	82-83	L	9/5/12	NY	59-87	L



SAN ANTONIO SILVER STARS

One AT&T Center Parkway San Antonio, TX 78219 Tel: (210) 444-5000 Fax: (210) 444-5699

Ticket Information: (210) 444-5090 Website: www.SASilverStars.com Arena: AT&T Center (9,839) Radio: Ticket 760 AM

Radio: Ticket 760 AM TV: FOX Sports Southwest

2013 vs. Silver Stars: June 25 at San Antonio

July 10 at Phoenix August 17 at San Antonio September 6 at Phoenix September 13 at Phoenix

2012 Finish: 21-13, fourth in the Western Conference

2012 Playoffs: Lost to Los Angeles (0-2) in Western Conference Semifinals

DIRECTORY ADMINISTRATION

ADMINISTRATION
OwnershipSpurs Sports & Entertainment
Chairman & CEOPeter Holt
President of Business OperationsRick Pych
President of Sports Franchises/Spurs GMR.C. Buford
Executive Vice President of
Corporate Partnership & BroadcastingLawrence Payne
Senior Vice President of Sales & MarketingFrank Miceli
Senior Vice President of
Finance & Corporate AdministrationLori Warren
Vice President of SalesJoe Clark
Vice President of Public & Government AffairsLeo Gomez
Vice President of Franchise Business OperationsTim Salier
Vice President of
Human Resources and Corporate AdministrationTammy Turner
Executive Director of Silver & Black Give BackLaura Dixon
BASKETBALL OPERATIONS
General Manager/Head CoachDan Hughes
Assistant CoachVickie Johnson
Assistant CoachJames Wade
Head Athletic TrainerTonya Holley
Team PhysiciansRichard Steffen, M.D., Paul Saenz, D.O.,
Timothy S. Palomera, M.D.
Coordinator of Video and Athletic Performance Chrissy Stragisher

Basketball Operations Manager	Melissa Martinez
Public Relations Manager	Lindsey Campbell

RUSINESS OPERATIONS

BUSINESS UPERATIONS
Senior Director of Franchise Business OperationsRyan Snider
Franchise Executive AssistantEvelyn Sealy
Senior Manager of Franchise Business OperationsJosh White
Ticket Sales ManagerSamantha Lepovetsky
WNBA Account ExecutiveAlma Lara
WNBA Sales RepresentativesChris Cardenas, Patrick Pena, Daniel Phillips, Yolanda Rodgers
Corporate Partnership Account ExecutivesAmy McClellon, Harmony Schwethelm
Franchise Service and Retention ManagerKassie Smiley
Franchise Service RepresentativeLauren Schlattner
Franchise Marketing ManagerJordan Mandelkorn
Game Operations and Special Events ManagerDaniel Casados
Ticket ManagerJason Dawbin
Franchise Community Responsibility CoordinatorAshley Combs
Event CoordinatorKenneth Hartmann
Marketing RepresentativeMartin Sharp
MEDIA

MERCURY VS. SILVER STARS 2012 (1-3)

DATE	SITE	SCORE
June 1	San Antonio	Mercury 66, Silver Stars 85
July 3	San Antonio	Mercury 81, Silver Stars 82
August 19	Phoenix	Mercury 47, Silver Stars 89
September 1	Phoenix	Mercury 94. Silver Stars 90

MERCURY HIGH SCORER SILVER STARS HIGH SCORER

Bonner/Dupree - 17	Hammon – 30
Bonner – 38	Adams – 24
Hornbuckle – 11	Hammon – 19
Taurasi – 25	Young - 32

ALL-TIME SERIES RESULTS

Mercury vs. Starzz/Silver Stars at Phoenix	19-10
Mercury vs. Starzz/Silver Stars at Utah/San Antonio	12-19
Mercury vs. Starzz/Silver Stars Overall	31-29

67 74 0 35 53 13



346 86.5

2012 SEASON SERIES (1-3) PHOENIX MERCURY VS. SAN ANTONIO

	_				LD G				T FG			ROWS		ROUI									
PLAYER	G	GS	MIN	FG	FGA	PCT	FG	FGA	PCT	FT	FTA	PCT	OFF	DEF	TOT	AST	PF	DQ	STL	TO	BLK	PTS	AVG
Taurasi	1	1	30	8	15	.533	3	9	.333	6	6	1.000	1	0	1	4	2	0	0	0	0	25	25.0
Bonner	4	4	143	27	79	.342	6	24	.250	27	29	.931	4	27	31	8	6	0	5	13	3	87	21.8
Dupree	1	1	29	7	14	.500	0	0	_	3	4	.750	3	7	10	0	2	0	0	4	0	17	17.0
Gilbreath	1	0	17	3	6	.500	2	2	1.000	5	5	1.000	3	2	5	0	1	0	0	2	1	13	13.0
Houston	2	2	63	10	27	.370	6	14	.429	0	0	_	1	5	6	4	10	0	2	6	1	26	13.0
Prahalis	4	4	137	12	47	.255	5	16	.313	11	13	.846	1	12	13	23	12	0	8	9	0	40	10.0
Hornbuckle	4	3	105	11	32	.344	4	12	.333	3	4	.750	9	12	21	7	10	0	7	8	1	29	7.3
Thomas	4	3	98	9	19	.474	0	0	_	2	6	.333	8	13	21	0	12	0	0	5	3	20	5.0
Kizer (TOT)	2	0	23	3	8	.375	0	0	_	2	2	1.000	1	1	2	0	3	0	0	2	0	8	4.0
Kizer (PHO)	1	0	20	3	8	.375	0	0	_	2	2	1.000	1	1	2	0	3	0	0	2	0	8	8.0
Sanford	4	1	50	5	9	.556	2	2	1.000	2	5	.400	4	8	12	2	12	0	1	4	1	14	3.5
Warley	4	1	77	2	5	.400	0	0	_	3	8	.375	8	16	24	1	14	0	1	6	0	7	1.8
Gray-Lawson	2	0	18	1	4	.250	0	2	.000	0	0	-	1	0	1	0	2	0	2	0	1	2	1.0
Simon	1	0	15	0	6	.000	0	4	.000	0	0	-	1	0	1	0	1	0	0	3	0	0	0.0
MERCURY	4		800	98	271	.362	28	85	.329	64	82	.780	45	103	148	49	87	0	26	63	11	288	72.0

2012 SEASON SERIES (3-1) SAN ANTONIO SILVER STARS VS. PHOENIX

800 123 289 .426 29 84 .345 71 87 .816 48 103 151

				FIE	LD G	OALS	3-I	POIN	T FG	FRE	E TH	ROWS	RE	BOU	NDS								
PLAYER	G	GS	MIN	FG	FGA	PCT	FG	FGA	PCT	FT	FTA	PCT	OFF	DEF	TOT	AST	PF	DQ	STL	TO	BLK	PTS	AVG
Hammon	4	4	116	24	55	.436	12	28	.429	21	22	.955	2	5	7	13	4	0	2	18	1	81	20.3
Young	4	4	123	28	52	.538	0	0	_	11	19	.579	10	24	34	8	12	0	12	1	1	67	16.8
Adams	4	1	78	21	43	.488	6	13	.462	14	15	.933	11	12	23	3	12	0	1	2	2	62	15.5
Perkins	4	0	86	15	42	.357	4	13	.308	4	5	.800	2	11	13	2	5	0	3	4	1	38	9.5
D. Robinson	4	4	107	12	24	.500	0	0	_	5	5	1.000	3	5	8	21	12	0	6	5	0	29	7.3
Johnson	4	0	70	9	27	.333	3	8	.375	7	9	.778	10	9	19	6	7	0	3	3	1	28	7.0
Christon	4	4	77	7	25	.280	3	18	.167	3	4	.750	5	7	12	7	7	0	2	3	2	20	5.0
Appel	3	3	61	3	6	.500	0	0	_	3	4	.750	3	24	27	2	4	0	2	2	2	9	3.0
Smith	2	0	31	1	5	.200	1	3	.333	2	2	1.000	0	2	2	2	5	0	1	3	1	5	2.5
Morrison	4	0	21	3	7	.429	0	0	_	0	0	_	2	2	4	0	5	0	0	1	1	6	1.5
Bevilagua	4	0	31	0	3	.000	0	1	.000	1	2	.500	0	2	2	3	1	0	3	3	1	1	0.3
SILVER STAF	RS 4		800	123	289	.426	29	84	.345	71	87	.816	48	103	151	67	74	0	35	53	13	346	86.5
MERCURY	4		800	98	271	.362	28	85	.329	64	82	.780	45	103	148	49	87	0	26	63	11	288	72.0

SERIES FACTS

SILVER STARS 4

Mercury largest margin of victory Mercury highest point total Mercury lowest point total Mercury last win at home Mercury last loss at home Mercury last win on the road Mercury last loss on the road

Mercury last loss on the road July 3, 2012
Starzz/Silver Stars largest margin of victory 42 at Phoenix
Starzz/Silver Stars highest point total 108 at Phoenix
Starzz/Silver Stars lowest point total 46 at Phoenix

34 at Phoenix (91-57, 8/19/2005) 105 twice most recently at Sa

105 twice most recently at San Antonio (105-98, 6/21/2011) 47 at Phoenix (47-89, 8/19/2012)

47 At F110CHIX (47-89, 8/19/2012) September 1, 2012 (94-90) August 19, 2012 (47-89) June 21, 2011 (105-98)

July 3, 2012 (81-82) 42 at Phoenix (47-89, 8/19/2012) 108 at Phoenix (105-108, 6/18/2010) 46 at Phoenix (78-46, 8/6/1997)

ALL-TIME SERIES HISTORY VS. UTAH STARZZ/SAN ANTONIO SILVER STARS

							, -	 							
DATE S	SITE	SCORE	W/L	DATE	SITE	SCORE	W/L	DATE	SITE	SCORE	W/L	DATE	SITE	SCORE	W/L
7/3/97 L	JTH	77-55	Ŵ	5/30/01	PHX	62-81	Ĺ	7/5/05	SAN	76-69	W	8/13/09	PHX	95-83	W
7/12/97 L	JTH	51-52	L	7/21/01	PHX	59-50	W	7/23/05	SAN	66-49	W	8/15/09	SAN	89-106	L
8/6/97 F	PHX	78-46	W	8/10/01	UTH	57-69	L	8/19/05	PHX	91-57	W	6/18/10	PHX	105-108	L
8/17/97 F	PHX	71-63 (OT)	W	6/1/02	PHX	71-66	W	5/31/06	PHX	76-82	L	8/3/10	SAN	103-92	W
6/26/98 F	PHX	96-63	W	7/13/02	UTH	66-75	L	7/28/06	SAN	96-98	L	8/6/10	PHX	103-87	W
7/27/98 L	JTH	80-90	L	7/26/02	UTH	61-74	L	8/12/06	SAN	95-93	W	8/22/10	SAN	82-83	L
8/8/98 F	PHX	68-62	W	5/28/03	PHX	51-50	W	5/19/07	PHX	81-72	W	6/17/11	PHX	99-101	L
8/17/98 U	JTH	75-64	W	6/5/03	SAN	55-70	L	5/31/07	SAN	97-85	W	6/21/11	SAN	105-98	W
7/12/99 L	JTH	80-66	W	7/5/03	SAN	70-81	L	7/11/07	PHX	77-87	L	7/28/11	SAN	91-102	L
7/27/99 F	PHX	86-73	W	8/22/03	PHX	89-62	W	8/2/07	SAN	84-79	W	8/20/11	PHX	87-81	W
8/13/99 L	JTH	64-67	L	6/26/04	PHX	72-80 (OT)	L	5/20/08	SAN	76-81	L	9/1/11	SAN	68-86	L
8/20/99 F	PHX	62-70	L	6/29/04	SAN	77-65	W	7/15/08	PHX	87-97	L	6/1/12	SAN	66-85	L
6/6/00 L	JTH	61-76	L	7/21/04	PHX	87-55	W	8/28/08	PHX	55-77	L	7/3/12	SAN	81-82	L
7/14/00 L	JTH	84-87	L	7/30/04	SAN	68-59	W	6/6/09	PHX	90-79	W	8/19/12	PHX	47-89	L
7/19/00 F	PHX	86-76	W	6/15/05	PHX	76-62	W	6/23/09	SAN	87-91	L	9/1/12	PHX	94-90	W



SEATTLE STORM

STORM OFFICE ADDRESS SEATTLE STORM 3421 THORNDYKE AVE. W. SEATTLE, WA 98119 STORM TRAINING FACILITY

Royal Brougham Pavilion, Seattle Pacific University

3414 Third Ave W
Seattle, WA 98119

Telephone: 206-217-WNBA (9622)

Home Court: KeyArena (Storm Capacity: 9,686)

305 Harrison St., Seattle, WA 98109 Team Colors: Green, Gold, and Red

Television: KONG 6/16 Radio: KPTK 1090 AM

Website: www.StormBasketball.com PA Announcer: Matt Pitman

Storm Ticket Information: 206-217-WNBA (9622) or 1-877-WNBA-TIX (9622-849)

2013 vs. Storm: June 2 at Seattle

August 1 at Seattle August 6 at Phoenix August 23 at Phoenix

2012 Finish: 16-18, fourth in the Western Conference

2012 Playoffs: Lost to Minnesota (1-2) in Western Conference Semifinals

DIRECTORY EXECUTIVE Ownership......Force 10 Hoops LLC

Chairman	Dawn Trudeau
President & CEO	Karen Bryant
Vice President, Marketing Partnerships	Dan Gibson
Vice President, Marketing & Communication	nsShannon Burley
Director, Finance & Human Resources	Tricia McLean
Director, Ticket Sales & Service	Jason England
BASKETBALL OPERATIONS	
General Manager/Head Coach	Brian Agler
Assistant Coach	Jenny Boucek
Assistant Coach	Nancy Darsch
Head Athletic Trainer	Tom Spencer
Strength & Conditioning Coach	TBD
Equipment Manager	Kayce Kirahara

Basketball Operations.......Derek Liebert

BUSINESS OPERATIONS

DODINESS OF ENGLISHED	
Media Relations	Kimberly Veale
Research & Analytics Sr. Manager	Kris Kolehmain
Marketing Partnerships Manager	Shanon Burke
Fan Development Sr. Manager	Navreet Gill
Merchandise Operations Manager	Heather Saldivar
Service & Experience Coordinator	Randy Cote
Ticket Operations Coordinator	Ryan Coffey
Fan Experience & Game Operations Manager.	Alicia Miller
Youth Basketball & Community	
Relations Coordinator	Jill Bell
MEDIA	
Radio/Television Play-by-Play	Dick Fain
Color Analyst	

MERCURY VS. STORM 2012 (1-4)

DATE	SITE	SCORE	MERCURY HIGH SCORER	STORM HIGH SCORER
July 8	Seattle	Mercury 68, Storm 83	Bonner – 12	Bird - 31
July 13	Phoenix	Mercury 64, Storm 83	Bonner – 18	Smith – 19
August 16	Seattle	Mercury 58, Storm 72	Prahalis – 15	Little - 17
August 30	Seattle	Mercury 75, Storm 68	Bonner – 24	Little - 11
September 23	Phoenix	Mercury 57, Storm 71	Bonner – 13	Little - 14

ALL-TIME SERIES RESULTS

Mercury vs. Storm at Phoenix	11-14
Mercury vs. Storm at Seattle	6-18
Mercury vs. Storm Overall	17-32



2012 SEASON SERIES (1-4) PHOENIX MERCURY VS. SEATTLE

	· · · · · · · · · · · · · · · · · · ·																						
PLAYER	G	cs	MIN		LD G FGA	OALS			T FG PCT			ROWS		BOU	NDS TOT	лст	DE	DΩ	сті	τn	BLK	DTC	AVG
	_																	-					
Bonner	5	5	159	23	82	.280	6	31	.194	22	25	.880	4	23	27	12	4	0	8	11	4	74	14.8
Taurasi	1	-1	28	3	13	.231	3	7	.429	4	6	.667	0	3	3	4	1	0	1	2	0	13	13.0
Prahalis	5	5	169	21	69	.304	3	21	.143	9	10	.900	0	13	13	20	9	0	8	9	0	54	10.8
Dupree	1	1	22	3	15	.200	0	0	_	4	4	1.000	1	2	3	1	1	0	2	1	0	10	10.0
Hornbuckle	5	5	154	17	44	.386	8	18	.444	1	4	.250	10	13	23	11	12	0	8	13	3	43	8.6
Kizer (TOT)	6	0	83	15	31	.484	1	2	.500	8	8	1.000	6	9	15	3	8	0	1	4	0	39	6.5
Kizer (PHO)	4	0	62	13	26	.500	1	1	1.000	6	6	1.000	4	7	11	3	6	0	1	3	0	33	8.3
Thomas	5	5	136	12	24	.500	0	0	_	6	12	.500	17	33	50	4	17	0	2	15	6	30	6.0
Sanford	5	0	74	12	22	.545	2	7	.286	3	4	.750	4	9	13	0	11	0	3	6	4	29	5.8
Gray-Lawson	2	0	46	4	16	.250	0	5	.000	3	5	.600	3	4	7	2	7	0	1	1	0	11	5.5
Houston	2	1	42	4	17	.235	0	4	.000	1	1	1.000	1	3	4	3	7	0	1	0	0	9	4.5
Warley	4	2	85	4	11	.364	0	0	_	5	8	.625	10	14	24	1	13	0	3	7	1	13	3.3
Gilbreath	1	0	20	1	2	.500	0	1	.000	1	1	1.000	0	3	3	0	1	0	2	1	0	3	3.0
Simon	1	0	3	0	1	.000	0	0	_	0	0	-	0	0	0	2	0	0	0	0	0	0	0.0
MERCURY	5		1000	117	342	.342	23	95	.242	65	86	.756	54	127	181	63	89	0	40	72	18	322	64.4
STORM	5		1000	135	321	421	40	112	357	67	82	817	36	144	180	91	81	1	29	76	20	377	75 A

2012 SEASON SERIES (4-1) SEATTLE STORM VS. PHOENIX

				FIE	LD G	OALS	3-l	POIN	T FG	FRE	E TH	ROWS	RE	BOUI	NDS								
PLAYER	G	GS	MIN	FG	FGA	PCT	FG	FGA	PCT	FT	FTA	PCT	OFF	DEF	TOT	AST	PF	DQ	STL	TO	BLK	PTS	AVG
Little	5	5	150	30	56	.536	1	5	.200	14	18	.778	8	23	31	6	12	0	2	14	6	75	15.0
Bird	5	5	127	23	41	.561	10	20	.500	7	9	.778	0	14	14	28	4	0	3	11	1	63	12.6
Stricklen	5	1	127	18	46	.391	8	20	.400	7	8	.875	8	22	30	8	9	0	5	4	0	51	10.2
Thompson	3	0	43	8	20	.400	6	12	.500	2	2	1.000	2	9	11	1	5	0	3	2	3	24	8.0
Smith	5	5	129	13	34	.382	5	16	.313	8	10	.800	1	15	16	14	9	0	2	8	1	39	7.8
Wright	4	4	120	8	32	.250	2	10	.200	13	15	.867	4	10	14	19	8	0	5	7	1	31	7.8
Wauters	2	0	35	3	9	.333	0	1	.000	9	10	.900	1	9	10	3	2	0	3	1	1	15	7.5
Clark	4	0	80	11	18	.611	3	6	.500	0	0	_	3	12	15	1	12	0	1	6	1	25	6.3
Abrosimova	4	0	71	9	25	.360	2	9	.222	3	4	.750	5	6	11	9	6	0	3	7	0	23	5.8
Jackson	2	2	35	4	14	.286	0	5	.000	2	4	.500	0	8	8	0	4	0	1	0	3	10	5.0
Kobryn	5	3	83	8	26	.308	3	8	.375	2	2	1.000	4	16	20	2	10	1	1	9	3	21	4.2
STORM	5		1000	135	321	.421	40	112	.357	67	82	.817	36	144	180	91	81	1	29	76	20	377	75.4
MERCURY	5		1000	117	342	.342	23	95	.242	65	86	.756	54	127	181	63	89	0	40	72	18	322	64.4

SERIES FACTS

Mercury largest margin of victory 33 at Phoenix (82-49, 6/7/2000) Mercury highest point total 107 at Phoenix (107-111 (3OT), 7/14/2010) Mercury lowest point total 45 at Seattle (45-72, 6/3/2004) Mercury last win at home August 16, 2011 (81-79) Mercury last loss at home September 23, 2012 (57-71) Mercury last win on the road August 30, 2012 (75-68)August 16, 2012 (58-72) Mercury last loss on the road Storm largest margin of victory 41 at Seattle (89-48, 7/19/2002)

Storm highest point total 111 twice most recently at Phoenix (107-111 (3OT), 7/14/2010)

Storm lowest point total 49 at Phoenix (49-82, 6/7/2000)

ALL-TIME SERIES HISTORY VS. SEATTLE STORM

HE SEIVE	LJ 111310	IXI V 3.	JEATTE	JIOKIN						
SITE	SCORE	W/L	DATE	SITE	SCORE	W/L	DATE	SITE	SCORE	W/L
PHX	82-49	Ŵ	6/2/05	PHX	67-78	Ĺ	9/10/09	SEA	92-84 (OT)	Ŵ
SEA	65-55	W	7/6/05	PHX	73-61	W	5/22/10	PHX	89-95 (OT)	L
PHX	85-63	W	8/27/05	SEA	74-85	L	6/6/10	SEA	79-97	L
SEA	70-83	L	5/25/06	PHX	81-94	L	7/14/10	PHX	107-111 (3OT)	L
PHX	55-58	L	6/2/06		87-97	L	7/27/10		85-91	L
SEA	56-54	W	6/21/06	SEA	87-80	W	8/20/10		73-78	L
PHX	82-90	L	7/25/06	PHX	85-91	L	6/4/11		71-78	L
PHX	62-53	W	5/23/07	SEA	87-100	L	7/26/11		77-83	L
	48-89	L	7/17/07		89-79	W	8/16/11		81-79	W
SEA	57-66	L	8/4/07	SEA	101-111	L	9/9/11		70-85	L
PHX	60-61	L	5/22/08	PHX	83-87	L	7/8/12		68-83	L
	53-82	L	6/11/08		77-83	L			64-83	L
	64-50				78-89	L			58-72	L
	84-76	W				W				W
	45-72	L	6/21/09	PHX	84-93	L	9/23/12	PHX	57-71	L
	63-55	W								
SEA	58-73	L	8/4/09	SEA	101-90 (OT)	W				
	SITE PHX SEA PHX SEA PHX SEA PHX SEA PHX SEA PHX SEA SEA	SITE SCORE PHX 82-49 SEA 65-55 PHX 85-63 SEA 70-83 PHX 55-58 SEA 56-54 PHX 82-90 PHX 62-53 SEA 57-66 PHX 60-61 SEA 53-82 PHX 60-61 SEA 53-82 PHX 64-50 PHX 84-76 SEA 45-72 PHX 63-55	SITE SCORE W/L PHX 82-49 W SEA 65-55 W PHX 85-63 W SEA 70-83 L PHX 55-58 L SEA 56-54 W PHX 82-90 L PHX 62-53 W SEA 57-66 L PHX 60-61 L SEA 53-82 L PHX 64-50 W PHX 84-76 W SEA 45-72 L PHX 63-55 W	SITE SCORE W/L DATE PHX 82-49 W 6/2/05 SEA 65-55 W 7/6/05 PHX 85-63 W 8/27/05 SEA 70-83 L 5/25/06 PHX 55-58 L 6/21/06 SEA 56-54 W 6/21/06 PHX 82-90 L 7/25/06 PHX 62-53 W 5/23/07 SEA 48-89 L 7/17/07 SEA 57-66 L 8/4/07 PHX 60-61 L 5/22/08 SEA 53-82 L 6/11/08 PHX 64-50 W 7/10/08 PHX 84-76 W 7/25/08 SEA 45-72 L 6/21/09 PHX 63-55 W 7/1/09	SITE SCORE W/L DATE SITE PHX 82-49 W 6/2/05 PHX SEA 65-55 W 7/6/05 PHX PHX 88-63 W 8/27/05 SEA SEA 70-83 L 5/25/06 PHX PHX 55-58 L 6/2/06 SEA PHX 82-90 L 7/25/06 PHX PHX 62-53 W 5/23/07 SEA SEA 48-89 L 7/17/07 PHX SEA 57-66 L 8/4/07 SEA PHX 60-61 L 5/22/08 PHX SEA 53-82 L 6/11/08 SEA PHX 64-50 W 7/10/08 SEA PHX 84-76 W 7/25/08 PHX SEA 45-72 L 6/21/09 PHX PHX 63-55 W 7/10/09 PHX	SITE SCORE W/L DATE SITE SCORE PHX 82-49 W 6/2/05 PHX 67-78 SEA 65-55 W 7/6/05 PHX 67-78 PHX 85-63 W 8/27/05 SEA 74-85 SEA 70-83 L 5/25/06 PHX 81-94 PHX 85-58 L 6/2/06 SEA 87-97 SEA 56-54 W 6/21/06 SEA 87-80 PHX 82-90 L 7/25/06 PHX 85-91 PHX 62-53 W 5/23/07 SEA 87-100 SEA 48-89 L 7/17/07 PHX 89-79 SEA 57-66 L 8/4/07 SEA 101-111 PHX 60-61 L 5/22/08 PHX 83-87 SEA 53-82 L 6/11/08 SEA 77-83 PHX 64-50 W <	SITE SCORE W/L DATE SITE SCORE W/L PHX 82-49 W 6/2/05 PHX 67-78 L SEA 65-55 W 7/6/05 PHX 73-61 W PHX 88-63 W 8/27/05 SEA 74-85 L SEA 70-83 L 5/25/06 PHX 81-94 L PHX 55-58 L 6/2/06 SEA 87-97 L SEA 56-54 W 6/21/06 SEA 87-80 W PHX 82-90 L 7/25/06 PHX 85-91 L PHX 82-90 L 7/25/06 PHX 85-91 L PHX 82-90 L 7/12/06 PHX 87-90 L SEA 48-89 L 7/17/07 PHX 89-79 W SEA 57-66 L 8/4/07 SEA 87-100 L	SITE SCORE W/L DATE SITE SCORE W/L DATE PHX 82-49 W 6/2/05 PHX 67-78 L 9/0/09 SEA 65-55 W 7/6/05 PHX 73-61 W 5/22/10 PHX 88-63 W 8/27/05 SEA 74-85 L 6/6/10 SEA 70-83 L 5/25/06 PHX 81-94 L 7/14/10 SEA 75-58 L 6/2/06 SEA 87-97 L 7/27/10 SEA 56-54 W 6/2/06 SEA 87-90 L 7/27/10 SEA 56-54 W 6/2/06 SEA 87-90 L 7/27/10 PHX 82-90 L 7/25/06 PHX 85-91 L 6/4/11 PHX 82-90 L 7/17/07 PHX 89-79 W 8/6/11 SEA 57-66 L 8/4/07	SITE SCORE W/L DATE SITE SCORE W/L DATE SITE PHX 82-49 W 6/2/05 PHX 67-78 L 9/10/09 SEA SEA 65-55 W 7/6/05 PHX 73-61 W 5/22/10 PHX PHX 85-63 W 8/27/05 SEA 74-85 L 6/6/10 SEA SEA 70-83 L 5/25/06 PHX 81-94 L 7/14/10 PHX PHX 55-58 L 6/2/06 SEA 87-97 L 7/27/10 SEA SEA 56-54 W 6/2/06 SEA 87-80 W 8/20/10 PHX PHX 82-90 L 7/25/06 PHX 85-91 L 6/4/11 SEA PHX 82-90 L 7/25/06 PHX 85-91 L 6/4/11 SEA SEA 48-89 L 7/17/07 <	SITE SCORE W/L DATE SITE SCORE W/L DATE SITE SCORE PHX 82-49 W 6/2/05 PHX 67-78 L 9/10/09 SEA 92-84 (0T) SEA 65-55 W 7/6/05 PHX 73-61 W 5/22/10 PHX 89-95 (0T) PHX 85-63 W 8/27/05 SEA 74-85 L 6/6/10 SEA 79-97 SEA 70-83 L 5/25/06 PHX 81-94 L 7/14/10 PHX 107-111 (30T) PHX 55-58 L 6/2/06 SEA 87-97 L 7/27/10 SEA 85-91 L 6/6/01 PHX 85-91 L 6/4/11 SEA 55-78 PHX 85-91 L 6/4/11 SEA 71-78 PHX 85-91 L 6/4/11 SEA 71-78 PHX 85-91 L 6/4/11 SEA 71-78 THX 71-78



TULSA SHOCK

Williams Center Tower One One West Third Street

Suite 1100 Tulsa. OK 74103 Phone: 918-949-9700 Fax: 918-949-9797 BOK Center (7,500)

Team Colors: Yellow, Black, Red

2013 vs. Shock: June 16 at Tulsa

> August 9 at Phoenix August 11 at Phoenix August 20 at Tulsa

2012 Finish: 9-25, fifth in the Western Conference

2012 Playoffs: Did Not Oualify



DIRECTORY OWNERSHIP GROUP

Bill Cameron, David Box, Pat Chernicky, Chris Christian, Sam and Rita Combs. Don and Pat Hardin. Paula Marshall, Stuart and Linda Price, Scott and Katie Schofield

Managing PartnerSam Combs

BASKETBALL OPERATIONS

President. Chief Revenue OfficeSteve Swetoha Head Coach......Garv Kloppenburg Assistant Coach and Director of Basketball Operations ... Kathy McConnell-Miller Associate Head CoachJason Glover Athletic TrainerAllison Russell Strength and Conditioning Coach.....John Jackson

BUSINESS OPERATIONS

Controller......Matthew Hepler Director of Human Resources and Office Manager......Christal Pellerin

MARKETING AND COMMUNICATIONS

Manager of Public and Community Relations.....Aimee Cooper Coordinator of Game Entertainment and Social MediaEmily Fergason Creative Services Coordinator.....Regan Robinett

SPONSORSHIP

Director of Partnerships......Marlene Livaudais Director of Partnerships.....Peter McAdams Partnership Activation Coordinator.....Trent Raleigh Partnership Activation Coordinator.....Shanna Skimbo

TICKET SALES

Director of Season Ticket SalesCarrie Kmetzo Manager of Ticket OperationsMike Moore Senior Account Executive......Keith Roberson

MERCURY VS. SHOCK 2012 (2-2)

DATE	SITE	SCORE	MERCURY HIGH SCORER	SHOCK HIGH SCORER
May 22	Tulsa	Mercury 89, Shock 87	Dupree – 31	T. Johnson/Latta – 16
June 3	Phoenix	Mercury 79, Shock 72	Bonner – 23	Lacy – 19
June 17	Tulsa	Mercury 75, Shock 87	Bonner – 24	T. Johnson – 22
September 14	Phoenix	Mercury 84, Shock 92	Kizer – 19	Latta – 20

ALL-TIME SERIES RESULTS

Mercury vs. Shock at Phoenix Mercury vs. Shock at Detroit/Tulsa 10-7 Mercury vs. Shock Overall 24-12



2012 SEASON SERIES (2-2) PHOENIX MERCURY VS. TULSA

					LD G				T FG			ROWS		BOU									
PLAYER	G	GS	MIN	FG	FGA	PCT	FG	FGA	PCT	FT	FTA	PCT	OFF	DEF	TOT	AST	PF	DQ	STL	TO	BLK	PTS	AVG
Bonner	3	3	101	22	51	.431	5	14	.357	14	16	.875	9	18	27	7	9	0	1	8	1	63	21.0
Kizer (TOT)	1	0	19	9	13	.692	0	0	_	1	1	1.000	5	2	7	0	3	0	1	4	1	19	19.0
Dupree	3	3	79	22	39	.564	0	0	_	6	9	.667	2	12	14	8	8	0	2	3	1	50	16.7
Simon	1	0	28	6	14	.429	2	6	.333	2	2	1.000	0	6	6	6	5	0	3	7	0	16	16.0
Houston	4	3	106	21	46	.457	5	14	.357	3	4	.750	7	10	17	5	17	1	6	11	1	50	12.5
Prahalis	3	3	90	13	30	.433	0	10	.000	9	9	1.000	2	9	11	19	8	0	4	8	0	35	11.7
Gilbreath	1	1	38	3	9	.333	3	6	.500	1	2	.500	0	5	5	4	2	0	1	2	0	10	10.0
Thomas	2	1	46	8	14	.571	0	0	_	0	2	.000	6	6	12	3	5	0	0	8	3	16	8.0
Gray-Lawson	3	0	58	7	16	.438	1	7	.143	4	6	.667	3	8	11	1	9	0	0	7	0	19	6.3
Hornbuckle	4	1	75	8	23	.348	1	8	.125	5	8	.625	3	6	9	7	9	0	5	5	2	22	5.5
Riley	2	0	21	3	10	.300	0	4	.000	2	2	1.000	0	4	4	2	2	0	1	3	1	8	4.0
Taurasi	1	1	10	1	2	.500	1	1	1.000	0	0	_	0	1	1	1	2	0	0	2	0	3	3.0
Warley	3	0	48	3	5	.600	0	0	_	2	3	.667	10	10	20	0	12	1	3	4	3	8	2.7
Sanford	4	4	77	3	10	.300	0	2	.000	2	2	1.000	2	8	10	8	8	0	1	5	1	8	2.0
Tamane	1	0	4	0	0	-	0	0	_	0	0	-	0	1	1	0	1	0	0	1	0	0	0.0
MERCURY	4		800	129	282	.457	18	72	.250	51	66	.773	49	106	155	71	100	2	28	82	14	327	81.8
SHOCK	4		800	111	281	.395	32	86	.372	84	111	.757	42	82	124	54	77	0	42	49	21	338	84.5

2012 SEASON SERIES (2-2) TULSA SHOCK VS. PHOENIX

						UALS			1 16			KOWS	KE	ROU	כעוי								
PLAYER	G	GS	MIN	FG	FGA	PCT	FG	FGA	PCT	FT	FTA	PCT	OFF	DEF	TOT	AST	PF	DQ	STL	TO	BLK	PTS	AVG
T. Johnson	4	4	107	20	45	.444	3	5	.600	22	24	.917	1	17	18	17	13	0	4	13	1	65	16.3
Latta	4	0	103	20	50	.400	7	16	.438	11	13	.846	1	9	10	10	8	0	0	7	0	58	14.5
Hodges (TOT)	1	1	31	4	9	.444	3	8	.375	1	2	.500	0	0	0	1	0	0	2	1	0	12	12.0
Williams	4	1	70	15	36	.417	3	13	.231	13	16	.813	4	-11	15	8	3	0	11	4	1	46	11.5
Holt	1	1	20	4	8	.500	1	2	.500	2	3	.667	4	1	5	1	0	0	1	0	0	11	11.0
G. Johnson	4	3	110	13	22	.591	0	0	_	17	23	.739	8	13	21	0	10	0	7	6	4	43	10.8
Lacy	4	1	79	13	31	.419	9	20	.450	4	7	.571	2	9	11	3	14	0	2	3	4	39	9.8
Christmas	3	1	40	4	12	.333	1	4	.250	8	9	.889	8	1	9	1	5	0	1	0	1	17	5.7
Pedersen	4	4	104	7	28	.250	2	5	.400	1	4	.250	4	12	16	7	8	0	6	5	4	17	4.3
Black	3	1	32	4	7	.571	0	0	_	2	4	.500	4	5	9	0	1	0	2	1	4	10	3.3
Morris	3	1	22	3	10	.300	2	6	.333	1	2	.500	1	2	3	2	5	0	1	1	0	9	3.0
Dorrell	4	2	68	4	20	.200	1	7	.143	2	4	.500	4	2	6	4	9	0	4	2	1	11	2.8
Kizer	1	0	9	0	2	.000	0	0	_	0	0	_	0	0	0	0	1	0	1	1	0	0	0.0
Paris (TOT)	2	0	8	0	2	.000	0	0	_	0	2	.000	1	0	1	0	1	0	1	1	1	0	0.0
Paris (TUL)	1	0	4	0	1	.000	0	0	_	0	0	_	1	0	1	0	0	0	0	0	1	0	0.0
SHOCK	4		800	111	281	.395	32	86	.372	84	111	.757	42	82	124	54	77	0	42	49	21	338	84.5
MERCURY	4		800	129	282	.457	18	72	.250	51	66	.773	49	106	155	71	100	2	28	82	14	327	81.8

SERIES FACTS

Mercury largest margin of victory 39 at Phoenix (102-63, 7/10/11) Mercury highest point total 123 at Tulsa (123-91, 7/22/2010) Mercury lowest point total 58 at Phoenix (58-51, 8/16/2005) Mercury last win at home June 3, 2012 (79-72) Mercury last loss at home September 14, 2012 (84-92) Mercury last win on the road May 22, 2012 (89-87) Mercury last loss on the road June 17, 2012 (75-87) Shock largest margin of victory 29 at Detroit (82-111, 7/8/2007) 111 at Detroit Shock highest point total (111-82, 7/8/2007) 51 at Phoenix Shock lowest point total (58-51, 8/16/2005)

ALL-TIME SERIES HISTORY VS. DETROIT/TULSA SHOCK

DATE	SITE	SCORE	W/L	DATE	SITE	SCORE	W/L	DATE	SITE	SCORE	W/L
7/8/98	DET	78-76	Ŵ	9/1/04	DET	63-58	Ŵ	5/25/10	TUL	110-96	Ŵ
7/15/98	PHX	73-60	W	9/11/04	PHX	72-80	L	6/12/10	PHX	116-84	W
8/14/98	PHX	84-59	W	7/31/05	DET	63-66	L	7/17/10	PHX	97-88	W
6/26/99	DET	66-60	W	8/16/05	PHX	58-51	W	7/22/10	TUL	123-91	W
8/11/99	PHX	68-57	W	6/9/06	PHX	93-79	W	7/8/11	TUL	86-78	W
7/6/00	PHX	81-69	W	7/6/06	DET	91-76	W	7/10/11	PHX	102-63	W
6/29/01	DET	71-75	L	6/22/07	PHX	84-87	L	8/30/11	TUL	96-74	W
7/26/01	PHX	63-62	W	7/8/07	DET	82-111	L	9/8/11	PHX	91-76	W
6/13/02	PHX	70-67	W	6/14/08	PHX	79-89	L	5/22/12	TUL	89-87	W
8/4/02	DET	75-91	L	9/9/08	DET	78-89	L	6/3/12	PHX	79-72	W
6/28/03	DET	68-65	W	7/18/09	PHX	97-90 (OT)	W	6/17/12	TUL	75-87	L
8/13/03	PHX	76-78	L	8/1/09	DET	99-101	L	9/14/12	PHX	84-92	L



WASHINGTON MYSTICS

601 F Street NW Washington, DC 20004 Tel: 202-628-3200 Fax: 202-661-5111

Ticket Information: 1-877-DC-HOOP1 Arena: Verizon Center (10,100) Colors: red, navy, silver and white

TV: TBD

2013 vs. Mystics: June 21 at Phoenix

June 27 at Washington

2012 Finish: 5-29, sixth in the Eastern Conference

2012 Playoffs: Did Not Qualify



DIRECTORY

Owner	Monumental Sports and Entertainment
Chairman	Ted Leonsis
President & Managing Partner	Sheila C. Johnson
Head Coach and General Manager	
Assistant Coach	
Assistant Coach	Eric Thibault
Director of Basketball Operations	Maria Giovannetti
Athletic Trainer	
Director of Corporate and Mystics Communication	Ketsia Colimon

MERCURY VS. MYSTICS 2012 (1-1)

DATE	SITE	SCORE	MERCURY HIGH SCORER	MYSTICS HIGH SCORER
June 20	Phoenix	Mercury 80, Mystics 77	Bonner – 19	Snow - 21
July 1	Washington	Mercury 77, Mystics 90	Houston – 26	Langhorne – 22

ALL-TIME SERIES RESULTS

Mercury vs. Mystics at Phoenix 9-5 Mercury vs. Mystics at Washington 8-6 Mercury vs. Mystics Overall 17-11



2012 SEASON SERIES (1-1) PHOENIX MERCURY VS. WASHINGTON

				HIE	LV G	UALS	3-I	חוטי	11 FG	FKE	E IN	KUWS	KE	ROUI	כעוי								
PLAYER	G	GS	MIN	FG	FGA	PCT	FG	FG/	PCT	FT	FTA	PCT	OFF	DEF	TOT	AST	PF	DQ	STL	TO	BLK	PTS	AVG
Bonner	2	2	76	14	40	.350	2	11	.182	9	10	.900	2	13	15	4	4	0	2	4	6	39	19.5
Prahalis	2	2	62	14	29	.483	2	4	.500	5	5	1.000	2	9	11	8	5	0	3	6	0	35	17.5
Houston	2	2	57	12	27	.444	4	11	.364	4	4	1.000	1	6	7	4	5	0	4	5	2	32	16.0
Thomas	2	2	67	9	13	.692	0	0	-	2	3	.667	6	8	14	0	6	0	0	3	2	20	10.0
Hornbuckle	2	2	43	4	14	.286	0	2	.000	3	6	.500	1	4	5	3	3	0	2	1	0	11	5.5
Riley	2	0	14	0	1	.000	0	1	.000	8	8	1.000	0	0	0	1	0	0	0	1	0	8	4.0
Warley	2	0	40	3	4	.750	0	0	-	1	2	.500	4	7	11	0	7	0	0	0	3	7	3.5
Sanford	1	0	9	1	1	1.000	0	0	-	1	1	1.000	0	1	1	0	4	0	0	1	0	3	3.0
Gray-Lawson	2	0	33	1	10	.100	0	2	.000	0	0	_	0	2	2	3	3	0	2	1	0	2	1.0
MERCURY	2		400	58	139	.417	8	31	.258	33	39	.846	16	50	66	23	37	0	13	23	13	157	78.5
MYSTICS	2		400	63	140	.450	12	30	.400	29	46	.630	21	50	71	44	34	0	11	29	6	167	83.5

2012 SEASON SERIES (1-1) WASHINGTON MYSTICS VS. PHOENIX

				FIE	LD G	OALS	3-F	NIO	T FG	FRE	E TH	ROWS	RE	BOU	NDS								
PLAYER	G	GS	MIN	FG	FGA	PCT	FG	FGA	PCT	FT	FTA	PCT	OFF	DEF	TOT	AST	PF	DQ	STL	TO	BLK	PTS	AVG
Langhorne	2	2	60	15	27	.556	1	1	1.000	4	8	.500	5	7	12	4	3	0	2	2	0	35	17.5
Snow	2	2	60	13	19	.684	0	0	-	5	7	.714	5	13	18	4	7	0	0	3	4	31	15.5
Currie	2	1	46	9	21	.429	3	8	.375	1	4	.250	1	6	7	6	5	0	0	4	0	22	11.0
Quinn	2	1	41	8	22	.364	1	3	.333	4	6	.667	2	3	5	3	1	0	1	2	0	21	10.5
Ajavon	2	2	41	4	13	.308	3	7	.429	5	5	1.000	1	1	2	9	2	0	1	3	1	16	8.0
Wisdom-Hylto	n 2	0	28	5	9	.556	0	0	-	3	6	.500	3	3	6	2	5	0	0	0	0	13	6.5
Novosel	2	0	26	3	6	.500	1	2	.500	5	7	.714	1	5	6	1	0	0	4	1	0	12	6.0
Thomas	2	1	46	3	12	.250	2	6	.333	1	2	.500	2	6	8	7	1	0	1	4	0	9	4.5
Robinson	-1	0	12	1	4	.250	0	0	-	1	1	1.000	0	1	1	0	5	0	1	3	1	3	3.0
Bobbitt	2	1	25	2	5	.400	1	3	.333	0	0	-	1	2	3	6	2	0	1	1	0	5	2.5
Lacy	- 1	0	14	0	2	.000	0	0	_	0	0	_	0	3	3	2	3	0	0	1	0	0	0.0
MYSTICS	2		400	63	140	.450	12	30	.400	29	46	.630	21	50	71	44	34	0	11	29	6	167	83.5
MERCURY	2		400	58	139	.417	8	31	.258	33	39	.846	16	50	66	23	37	0	13	23	13	157	78.5

SERIES FACTS

Mercury largest margin of victory
Mercury highest point total
Mercury lowest point total
Mercury last win at home
Mercury last loss at home
Mercury last win on the road
Mercury last loss on the road
Mystics largest margin of victory
Mystics highest point total
Mystics lowest point total

29 at Phoenix 104 at Phoenix 54 at Washington June 20, 2012 July 1, 2010 August 28, 2011 July 1, 2012 21 at Washington

107 at Phoenix

52 at Phoenix

(88-59, 8/4/1998) (104-107, 7/1/2010) (54-68, 7/9/2002) (80-77) (104-107) (86-79) (77-90) (56-77, 6/21/2005) (104-107, 7/1/2010) (52-66, 7/7/2001)

ALL-TIME SERIES HISTORY VS. WASHINGTON MYSTICS

DATE	SITE	SCORE	W/L	DATE	SITE	SCORE	W/L	DATE	SITE	SCORE	W/L
6/15/98	PHX	69-54	W	8/1/04	WSH	62-82	Ĺ	6/25/09	WAS	93-87	W
6/28/98	WSH	86-69	W	9/17/04	PHX	67-74	L	8/21/09	PHX	81-91	L
8/4/98	PHX	88-59	W	6/21/05	WAS	56-77	L	6/27/10	WAS	85-95	L
6/22/99	WSH	79-76	W	7/15/05	PHX	77-66	W	7/1/10	PHX	104-107	L
7/25/99	PHX	72-59	W	7/2/06	PHX	78-81	L	7/15/11	PHX	78-64	W
6/30/00	WSH	66-57	W	7/19/06	WAS	96-83	W	8/28/11	WAS	86-79	W
7/7/01	PHX	66-52	W	6/13/07	WAS	69-86	L	6/20/12	PHX	80-77	W
6/3/02	PHX	71-65	W	6/20/07	PHX	101-106	L	7/1/12	WAS	77-90	L
7/9/02	WSH	54-68	L	6/3/08	PHX	98-93	W				
8/3/03	WSH	70-69 (20T)	W	6/24/08	WAS	98-90	W				





COMMUNITY RELATIONS

EUR HERRING S



COMMUNITY RELATIONS





WNBA Cares League & Marketing Programs Overview

Through WNBA Cares, the WNBA is deeply committed to creating programs that improve the quality of life for all people with a special emphasis on programs that inspire youth and promote education, health and wellness and youth and family development.

WNBA Cares goal alignment focuses on Philanthropy, Service, Legacy and Inspiring Women. Since WNBA Cares launched, the league, players and teams have:

- PHILANTHROPY: Donated more than \$11 million to charity, with more than \$3.5 million raised in the fight against breast cancer
- SERVICE: More than 525,000 hours of hands-on service
- LEGACY: More than 40 places where kids and families can live, learn or play
- **INSPIRATION:** 27 current and former WNBA coaches and players have traveled to 27 countries across five continents as sport ambassadors inspiring youth and promoting health and wellness through basketball.

WNBA CARES WEEK

To promote the tip off of the season, the league and teams will partner with community and marketing partners to host community and fan engagement events that highlight our commitment to the community. WNBA Cares Week will take place from May 17-23.

COMMUNITY RELATIONS







NBA/WNBA FIT

The NBA/WNBA FIT platform is the league's comprehensive health and wellness program that encourages physical activity and healthy living for children and families. Through programs such as Dribble to Stop Diabetes, Jamba Juice FIT Clinics and Coke Live Positively, the NBA/WNBA informs, engages and educates its fans in healthy living practices.





BREAST HEALTH AWARENESS

The WNBA Breast Health Awareness program focuses on generating awareness and educating women about breast cancer in addition to raising funds for the initiative. This season, WNBA Breast Health Awareness Week will take place from August 18-August 24.





WNBA GREEN

The WNBA is committed to a long-term environmental plan through the implementation of sustainable business practices and procedures that decrease the league's carbon footprint and contribute to a clean, healthy environment. The WNBA Green Game will take place during the June 25 game between the Phoenix Mercury and San Antonio Silver Stars.



COMMUNITY RELATIONS

Phoenix Mercury Community Relations

Community outreach has been a cornerstone for the Phoenix Mercury since the franchise was started in 1997. The club works to create opportunities and serve as ambassadors for all girls and women in sports.

Throughout the season, the Phoenix Mercury partners with many Valley non-profits such as Elevate Phoenix, Florence Crittenton, Valley of the Sun United Way, Salvation Army, The Boys and Girls Clubs of Metropolitan Phoenix and numerous local schools.



In 2012, more than 8,000 kids and their families attended Mercury games as part of the Score for Kids program. Score for Kids is an avenue for women and men to support the Mercury by sending families to Phoenix Mercury games. The goal of the program is to build confidence and self-esteem in the kids who attend, exposing them to Mercury players and giving them positive role models to emulate.

2013 will mark the Mercury's sixth year of the Adopt-a-Team program. The Adopt-a-Team is a mentorship program in which a Title I high school girls' basketball team is selected to take part in year-round basketball and life skills lessons as well as attend Phoenix Mercury games. The program seeks to increase confidence, prepare students for life after high school graduation and encourage healthy living. The team also receives new equipment, uniforms and more.

The Mercury also continues to raise funds for one if its primary platforms, breast health awareness. Over the last three seasons the team's charitable donations to breast health organizations has surpassed \$65,000.

COMMUNITY RELATIONS



US Airways Center

From its planning inception in 1988 and eventual opening in June of 1992, US Airways Center (formerly America West Arena, as of January 6, 2006) was the benchmark for other cities and other sports facilities. Its design boasted innovations that had not been seen in arenas of its day including multi-story suite levels, attached premium parking facilities and integrated team practice facility. Both public and private critics saw US Airways Center as a catalytic project capable of stimulating urban growth.

In its first full year of operation, the arena received every award a new venue of its kind was afforded, including Best New Concert Venue by Performance Magazine and Best NBA Facility by acclaim of those who know best, the players themselves.

Through the course of the 90's, new facilities around the country followed the example of US Airways Center and new projects sprung up in nearly all the major western state metropolitan areas: Denver, Portland, Seattle, Salt Lake City and in 1999, Los Angeles and Dallas with dramatic new STAPLES Center and American Airlines Center. Technology changed, entertainment options proliferated and the city's emerging new downtown continued to evolve in positive ways.

The US Airways Center has completed a major \$70 million expansion and improvement project. Gone is the block exterior, replaced with soaring glass walls. The outdoor ticket office is now enclosed inside the 14,000 square foot Casino Arizona Pavilion, serving as a grand entrance highlighted by a 12 x 20 foot video wall. On the east side, the Bud Light Paseo is a flexible outdoor entertainment venue covered by a football field-length canopy featuring state-of-the-art sound and video projection systems, as well as the stylish Bud Light bar area and facilities that double as television studio facilities for Suns telecasts and a performance stage for music events. Other improvements include new technology installed in the bowl including a 900-foot LED ribbon, a center-hung scoreboard with HDTV screens, a new sound system, a new Courtside Club, Lexus Club and Verve Energy Lounge nightclub, and the APS Gorilla Green House, a 7,000 square foot family-friendly active home to the Phoenix Suns Gorilla. At street level the US Airways Center features a Starbucks, an expanded Team Shop and the Toyota Club. In 2012, US Airways Center opened Theatre Boxes on the Club Suite Level in the south end of the arena, featuring first-class amenities including a four-person suite and a reserved table in the all-inclusive lounge.





2013 Mercury Seating Chart



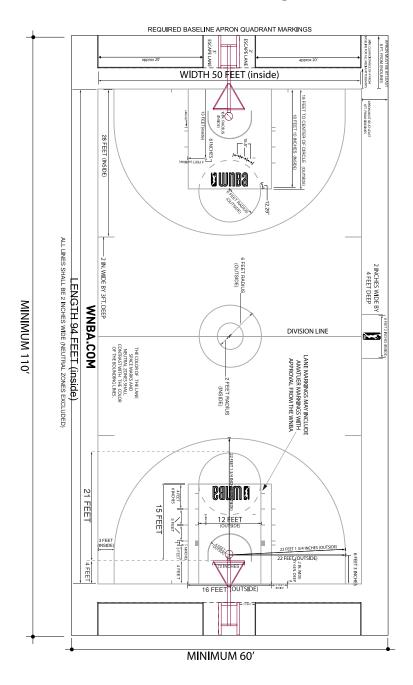
	SE	AT LOCATION	SEASON	HALF SEASON	FLEX 18	FLEX 12
ı	FLEX	PRINT CLUB SEATING				
		Press Row	\$203	N/A	N/A	N/A
		Sidelines Row A	\$165	N/A	N/A	N/A
		End Court Row A	\$135	N/A	N/A	N/A
ı		Sidelines Row B	\$115	N/A	N/A	N/A
		Row C	\$105	N/A	N/A	N/A

3. Wheelchair Accessible Price includes \$4.75 facility fee

SE	AT LOCATION	SEASON	HALF SEASON	FLEX 18	FLEX 12			
REG	REGULAR SEATING							
	Sidelines rows AA-10	\$68	\$69	\$71	\$72			
	Sidelines rows 12+	\$50	\$51	\$53	\$55			
	Corners/Ends rows AA-10	\$50	\$51	\$53	\$55			
	Corners	\$40	\$42	\$44	\$46			
	Corners/Ends	\$25	\$30	\$30	N/A			
	Ends	\$12	\$12	N/A	N/A			
	Corners/Ends	\$12	\$12	N/A	N/A			



Official Court Diagram





MAY	Sun Mon	19 27	vs Japan National Team vs Chicago	3PM Preseason 2PM
JUNE	Sun Thu Sat Fri Sun Wed Fri Tue Thu Sat	2 6 8 14 16 19 21 25 27 29	@ Seattle @ Minnesota @ Indiana vs Los Angeles @ Tulsa vs Minnesota vs Washington @ San Antonio @ Washington @ Connecticut	6PM 5PM 12:30PM 7PM 1:30PM 7PM 7PM 5PM 4PM 4PM
ATNI	Tue Sun Wed Sun Thu Sun Wed Sat	2 7 10 14 18 21 24 27	vs New York @ Minnesota vs San Antonio vs Los Angeles @ Los Angeles vs Minnesota @ Minnesota WNBA All-Star game in C	7PM 4PM 12:30PM 3PM 7PM 3PM 10AM Connecticut
AUGUST	Thu Sat Tue Fri Sun Wed Sat Tue Fri Sat	1 3 6 9 11 14 17 20 23 31	@ Seattle vs Atlanta vs Seattle vs Tulsa vs Tulsa vs Indiana @ San Antonio @ Tulsa vs Seattle vs Connecticut	7PM 7PM 7PM 7PM 3PM 7PM 5PM 5PM 7PM 7PM
SEPTEMBER	Fri Sun Tue Wed Fri Sun	6 8 10 11 13 15	vs San Antonio @ Atlanta @ New York @ Chicago vs San Antonio @ Los Angeles	7PM 12PM 4PM 5PM 7PM 12PM

