# MEDIA GUIDE



AUGUSTUS BRUNSON HARRIS JARRY McCARVILLE L. MOORE M. MOORE PETERS RODGERS WHALEN WRIGHT ADDITIONAL RIGHTS

SALL!

# **MEDIA GUIDE**



FRI

5:00 PM

16 5:00 PM

23

30

**روني (1997)** 7:00 PM

mystics 7:00 PM

22 6:00 PM

21

28

6:00 PM

15

29

				JULY			
	SUN	MON	TUE	WED	THU	FRI	SAT
1		1	2 2	3	4	5	6
			9:30 PM		11:00 AM		
8		8	2 DREAM	10	<b>()</b>	12	13 Short
	6:00 PM		8:00 PM		11:00 AM		7:00 PM
5	14	15	16	17	18	+ 19 7:00 PM	20
2	21 5:00 PM	22	23	24 500000 12:00 PM	25	26	27
9	28	29	30	31			





YNX FIFTEE

щ

ESOZ

NINN



AUGUSTUS BRUNSON HARRIS JARRY MCCARVILLE L. MOORE M. MOORE PETERS RODGERS WHALEN WRIGHT ADDITIONAL RIGHTS



Executive Editor
Editorial Contributors
Art Direction and Design
Senior VP of Marketing &
Communications (CMO)
Creative Services Manager
Production & Logistics Manager
Photography

AlexKing
Ashley Carlson & Paul Swanson
Addie Borgh
Ted Johnson
Henry Moore
John Schissel
David Sherman, NBA Photos

Copyright © 2013 Minnesota Lynx. All WNBA and team insignias depicted in this publication are the property of WNBA Properties, Inc., and the respective teams and may not be reproduced for commercial purposes without the prior written consent of WNBA Properties, Inc.

The information contained in this publication was compiled by the Minnesota Lynx and is provided as a courtesy to our fans and the media. The information may be used for personal or editorial purposes only. Any commercial use of this information is prohibited without the prior written consent of the Minnesota Lynx.

#### 600 First Avenue North Minneapoils, MN 55403

#### p. 612.673.8400 | f. 612.673.8407

#### PLAYERS

eimone Augustus
Rebekkah Brunson
mber Harris
Rachel Jarry
anel McCarville
indsey Moore
Naya Moore
Devereaux Peters
a'Shauna "sugar" Rodgers
indsay Whalen
Nonica Wright
dditional Rights

#### ADMINISTRATION

Staff Directory
Glen Taylor/Limited Partners
Rob Moor/Chris Wright
Roger Griffith/Carley Knox
Cheryl Reeve
Jim Petersen/Shelley Patterson/Paige Jackson
Medical Staff
Lynx Front Office/Target Center & AEG Staff
Prowl
Arena Map & Pricing

#### MEDIA

ublic Relations/Broadcast 40
Media Information/Key Dates.         41
VNBA PR Contacts
ynx Travel Party

#### 2012 SEASON

2012 Roster/Season Stats	45
Game-by-Game Stats/Day-by-Day Stats	46
Season Superlatives	47
Season Summary	48

#### 2012 PLAYOFFS

Playoff Stats	50
Finals Recap	51
Conference Finals Recap	52
Conference Semi-Finals Recap	53

### TABLE OF CONTENTS

#### HISTORY

2011 Team Roster/Day-by-Day Stats	
2011 Game-by-Game/Season Stats	56
2010 Team Roster/Day-by-Day Stats	
2010 Game-by-Game/Season Stats	
2009 Team Roster/Day-by-Day Stats	59
2009 Game-by-Game/Season Stats	60
2008 Team Roster/Day-by-Day Stats	61
2008 Game-by-Game/Season Stats	62
2007 Team Roster/Day-by-Day Stats	63
2007 Game-by-Game/Season Stats	64
2006 Team Roster/Day-by-Day Stats	65
2006 Game-by-Game/Season Stats	
2005 Team Roster/Day-by-Day Stats	67
2005 Game-by-Game/Season Stats	68
2004 Team Roster/Day-by-Day Stats	
2004 Game-by-Game/Season Stats	
2003 Team Roster/Day-by-Day Stats	
2003 Game-by-Game/Season Stats	72
2002 Team Roster/Day-by-Day Stats	73
2002 Game-by-Game/Season Stats	74
2001 Team Roster/Day-by-Day Stats	75
2001 Game-by-Game/Season Stats	
2000 Team Roster/Day-by-Day Stats	77
2000 Game-by-Game/Season Stats	
1999 Team Roster/Day-by-Day Stats	
1999 Game-by-Game/Season Stats	
All-Time Record vs. Eastern Conference	
All-Time Record vs. Western Conference	82
Former Player Stats	83
Lynx Draft History/Lynx Firsts	88
All-Time Transactions	
Historical Dates	

#### RECORDS

RECORDS
Lynx Individual Records
Lynx Team Highs
Lynx Team Lows
Opponents Individual Records 102
Opponents Team Highs/Lows 102
Two-Team Records 104
Target Center Records10
Miscellaneous Records
Year-By-Year Leaders
Individual Season Highs
Career Leaders
Top Games By Lynx/Opponents

#### **PLAYOFFS**

Individual Playoff Records	116
Lynx Playoff Highs/Lows	117
Opponents Individual Playoff Records	118
Opponents Team Playoff Highs/Lows	119
2011 Playoffs	120
2004 Playoffs	124
2003 Playoffs	125

#### PRESEASON

2013 Preseason Info 127
-------------------------

#### **OPPONENTS**

Atlanta Dream
Chicago Sky
Connecticut Sun
Indiana Fever
Los Angeles Sparks
New York Liberty
Phoenix Mercury
San Antonio Silver Stars
Seattle Storm
Tulsa Shock
Washington Mystics 140

#### **WNBA**

WNBA Directory/2012 Season Information 142	
2012 WNBA Leaders	
League History & Information	
League Milestones	
All-Time WNBA Award Winners	
All-Time WNBA Leaders	
Playoff Format and History 153	
2013 WNBA Draft154	
WNBA Community Relations	

#### COMMUNITY



**Chuck Barta** (Wisconsin La Crosse) **Keith Uzpen** 

**HEAD COACH: Cheryl Reeve** (La Salle)

Jim Petersen (Minnesota) **Shelley Patterson** 

(Washington State)

YNX FIFTEE

(Minnesota State, Mankato)

PLAYERS

NBA

0

SYNIN FIFTER

Then-Lynx Chief Operating Officer Roger Griffith poses for a picture with Kristin FolkI, the first player allocated to Minnesota by the WNBA.

AUGUSTUS BRUNSON HARRIS JARRY MCCARVILLE L. MOORE M. MOORE PETERS RODGERS WHALEN WRIGHT ADDITIONAL RIGHTS SCHEDULE TABLE OF CONTENTS 2013 ROSTER PLAYERS ADMINISTRATION MEDIA 2012 SEASON 2012 PLAYOFFS HISTORY RECORDS PLAYOFFS PRESEASON OPPONENTS WNBA COMMUNITY

PTS PPG

744 21.9

769 22.6

591 19.1

126 21.0

422 16.9

15 551 16.2

6 481 16.6

82 3.684 19.1

21

12

3

7

### SEIMONE AUGUSTUS

NOTABLE

#### WNBA Champion (2011)

- 2011 WNBA Finals MVP
- All-WNBA First-Team selection (2012) • All-WNBA Second-Team selection (2006, 2007, 2011)
- Olympic gold medalist (2012, 2008)
  WNBA All-Star (2011, 2007, 2006)
- WNBA Player of the Week (2011:3, 2010:1, 2009:1, 2008:1, 2006:1)
- WNBA Player of the Month (July 2011) Lynx franchise leader in points (3,684) and field goals (1,460)
- Single-season franchise record holder for points (769)

**WNBA STATS** 

G-GS MIN

09/MIN 6-6 178

07/MIN 34-33 1093 296 583 .508 26

49

FIELD GOALS

06/MIN 34-34 1124 283 620 456 30 85 353 148 165 897

**3-POINT FG** 

86 .570 9 14 .643 19 21 .905

10/MIN 25-25 832 176 410 .429 36 107 .336 34 51 .667 9 72 81 47 17 35

11/MIN 34-34 997 231 458 .504 25 60 .417 64 74 .865 19 101 120 75 30 45

12/MIN 29-29 826 192 391 .491 45 103 .437 52 61 .852 16 89 105 72 27 50

Totals 193-192 6.095 1.460 3.044 .480 191 494 .387 573 663 .864 128 587 715 415 180 349

08/MIN 31-31 1042 233 496 .470 20 63 .317 105 118 .890 28 92 120

- Reached 3,000 points in just 151 career games, matching Diana Taurasi as the fastest ever to the plateau
- One of three players in WNBA history to post a 50/45/85 season (2011)
- 88-time 20+ point games, most in franchise history
- 2006 WNBA Rookie of the Year
- First overall pick in 2006 WNBA Draft

**COLLEGE** Louisiana State '06 **EXPERIENCE** WNBA - 7- Years BIRTHDATE April 30, 1984 **BIRTHPLACE** Baton Rouge, La. HIGH SCHOOL Capital High School (Baton Rouge, La. DRAFTED 2006 1st Round/1st Overall (Minnesota)

83 32 52

9 12 13

ACQUIRED 2006 WNBA Draft

REBOUNDS

99 136 79 41 83

4 21 25

128 50 21 71 18

15 113

#### **CAREER HIGHS**

Minutes:	43, June 20, 2008 at Detroit
FGM:	16, July 29, 2007 at Sacramento
FGA:	28, June 24, 2006 vs. New York
B-FGM:	6, Sept. 4, 2012 vs. Los Angeles
B-FGA:	10 (2x), Sept. 4, 2012 vs. Los Angeles
FTM:	14, July 9, 2006 vs. San Antonio
FTA:	15, July 9, 2006 vs. San Antonio
Off Rebs:	4 (4x), MR: Aug. 7, 2011 at Los Angeles
Def Rebs:	8 (3x), MR: Aug. 10, 2010 at San Antoni
Rebounds:	9 (5x), MR: Aug. 31, 2012 vs. Tulsa
Assists:	10, June 10, 2008 at Connecticut
Steals:	4, July 3, 2008 at Los Angeles
Blocks:	3, July 25, 2006 at Charlotte
Points:	39, July 29, 2007 at Sacramento

#### **PLAYOFFS**

#33

HEIGHT 6-0 **WEIGHT** 166

**GUARD** 

			FIE	LD GO	ALS	3-	POINT	r FG	FRI	EE THI	ROWS	R	EBOUN	DS						
Year	G-GS	MIN	FG	FGA	PCT	FG	FGA	PCT	FT	FTA	PCT	OFF	DEF	TOT	AST	STL	TO	BLK	PTS	PPG
11/MIN	8-8	264	69	131	.527	7	16	.438	31	35	.886	4	32	36	30	7	13	5	176	22.0
12/MIN	9-9	315	61	143	.427	10	34	.294	29	36	.806	6	39	45	19	14	14	3	161	17.9
Totals	17-17	580	130	274	.474	17	50	.340	60	71	.845	10	71	81	49	21	27	8	337	19.8

FREE THROWS FG FGA PCT FG FGA PCT FT FTA PCT OFF DEF TOT AST STL TO BLK

62 .419 151 173 .873 37

AUGUSTUS BRUNSON HARRIS JARRY McCARVILLE L. MOORE M. MOORE PETERS RODGERS WHALEN WRIGHT ADDITIONAL RIGHTS



#### **Career Transactions**

Drafted by Minnesota in the first round (1st overall) of the 2006 WNBA Draft ... Signed by Minnesota on April 19, 2006 ... Re-signed by the Lynx to a four-year contract on Feb. 9, 2010.

#### WNBA Career Capsule

2012: Completed her seventh season in the WNBA by again leading the Lynx in scoring... Played in 29 games, missing two (June 6-9) due to a strained right quadriceps and three more (Sept. 9-14) with a sprained right foot... Ranked 9th in the league in scoring (16.6 ppg), 27th in assists (2.5 apg) and among the top 15 in all three shooting categories -- 13th in FG accuracy (49.1%), 4th in three-point accuracy (a career-best 43.7%) and 11th in FT accuracy (85.2%) -- while logging a career-low 28.5 mpg... Her 45 treys made are also a career high; she ran her string of consecutive made three-pointers to eight June 27 vs. Phoenix, one shy of the WNBA record... Drilled a career-high six three-pointers Sept. 4 vs. Los Angeles, part of a game-high 23-point performance; it was her franchise-record 88th career 20+ outing (8th this year, with Minnesota going 8-0)... Moved past Katie Smith (3605) into 1st place on the Lynx' career scoring list in the Sept. 4 game, as well, ending the season with 3684 points... Her nine rebounds Aug. 31 vs. Tulsa tied a career best... Tallied a game-high 23 points Aug. 25 at Atlanta, one of 13 times she was the Lynx' leading scorer... 2011: Wrapped up her sixth season in Minnesota by starting all 34 games for the first time since 2007 (third total)... Again led the Lynx in scoring, averaging 16.2 ppg to rank 8th in the WNBA, while logging a team-high 29.3 mpg (18th in the league)... Also placed among the top 12 in all three shooting categories -- FG accuracy (50.4%, 12th), three-point accuracy (41.7%, 9th) and FT accuracy (86.5%, 10th) -- to become only the third player in league history to post a 50/40/85 season (Lauren Jackson, 2007; Penny Taylor, 2010)... Named Western Conference Player of the Month for July, the first such honor of her career; she tallied 19.0 ppg (54.9%) and 3.6 rpg in eight July outings... Earned Western Conference Player of the Week recognition three times (July 25, Aug. 8, Aug. 29), hiking her career total to seven... Was Minnesota's leading scorer on 17 occasions, reaching double figures 30 times... Went over the 3000-point mark Aug. 9 at Phoenix, doing so in her 151st WNBA game to tie Diana Taurasi for the fastest ever to 3000... Finished with a season-high 26 points in that Phoenix game, one of nine 20+ efforts... Collected nine points and three assists in the 2011 WNBA All-Star Game, held July 23 in San Antonio... 2010: Finished her fifth season with the Lynx by averaging a career-low 16.9 ppg (ranking 8th in the WNBA) and shooting a career-low 42.9% from the floor... Started the final 25 games, having missed the first nine after undergoing abdominal surgery on Apr. 24; Minnesota went 11-14 with her in the lineup, following a 2-7 start... Ranked 3rd in the league in minutes played (33.3 mpg) and 32nd in three-point accuracy (33.6%)... Tallied 20+ points on 10 occasions (the Lynx were 8-2), hiking her career total to 71... Made her 1000th career FG on Aug. 10 at San Antonio... Scored the 2500th point of her career Aug. 1 vs. Seattle, reaching that mark in her 120th career game; only Cynthia Cooper (117) required fewer contests... Tallied 36 points July 24 vs. Phoenix, her lone 30+ effort of the year and the 13th of her career: Katie Smith held the previous club record with 12... The 36 points (and 14 FGM) are also Target Center records; Smith scored 34 points on three occasions... Named the WNBA's Western Conference Player of the Week for June 14-20... 2009: Saw her fourth WNBA campaign cut short after suffering a torn anterior cruciate ligament in her left knee June 17 at Phoenix... She underwent surgery on July 7, and was sidelined for the final 28 games... Appeared in six games prior to the injury, averaging 21.0 ppg and 4.2 rpg while shooting a blistering 57.0% from the floor -- including 64.3% (9-for-14) from three-point range -- and 90.5% from the FT line in 29.7 mpg... Named a member of USA Basketball's 2009-12 Women's National Team on Aug. 17... Racked up a pair of 30-point nights (June 10 vs. Los Angeles, June 16 at Sacramento), boosting her career tally to 12 games with 30+ and matching Katie Smith's franchise record in that category... Named the Western Conference Player of the Week on June 15, the third such honor of her career... 2008: Wrapped up her third season in a Lynx uniform by ranking as the WNBA's 3rd-leading scorer at 19.1 ppg... Started all 31 of her appearances, missing the first game of her WNBA career when a sprained toe on her right foot sidelined her June 28 at San Antonio... Also missed the season's final two games (Sept. 12-14) after sustaining a mild concussion Sept. 9 vs. Indiana... Left that contest in the first guarter, snapping her streak of 88 consecutive double-figure scoring nights, the second-longest such run in WNBA history (Cynthia Cooper, 92)... Scored her 2000th career point July 27 vs. Los Angeles, reaching the mark in her 93rd contest; only Cooper (90) accomplished that feat in fewer games... Earned Western Conference Player of the Week honors on June 2, her second career award... Poured in a season-high 30 points July 19 at San Antonio, her 10th career 30+ night... 2007: Completed her second season with the Lynx by again earning Second Team All-WNBA honors and finishing eighth in the league's Most Valuable Player balloting... Started all 34 games, ranking 2nd (behind only Lauren Jackson) in scoring at 22.6 ppg; her 769 total points surpass her own franchise record (744 in 2006) and mark the second-highest total in league annals (Diana Taurasi 860, 2006)... Became the first player since 1997 (Cynthia Cooper and Eva Nemcova) to finish among the league's top 10 in scoring and all three shooting categories -- 4th in FG accuracy (50.8%), 5th in three-point accuracy (41.9%) and 7th in FT accuracy (87.3%)... Tallied 20+ a club-record 23 times, breaking Katie Smith's previous mark (21 in 2001)... Erupted for a career-high 39 points July 29 at Sacramento, her third 30+ effort of the season and equaling the 9th-best single-game total in WNBA history; the 16 FGM also broke the club record she shared with Smith... Contributed eight points, seven rebounds, two assists and two steals in the 2007 WNBA All-Star Game, played July 15 in Washington, D.C.... Scored her 1000th career point June 16 vs. Los Angeles (doing so in her 46th game), and crossed the 1500-point plateau in the Aug. 19 finale vs. San Antonio... Set a WNBA single-game record for FG accuracy with her 11for-11 effort June 8 at L.A... 2006: Capped off her first season in Minnesota by garnering Rookie of the Year honors and being named to the All-WNBA Second Team... Started all 34 games, tallying 21.9 ppg; she ranked 2nd in the league in scoring, becoming one of just 10 players in WNBA history to average 20+ ppg over a season... Broke Katie Smith's franchise single-season scoring record (739 points, 2001) in the Aug. 13 finale at Los Angeles... Also set club records for FGs made (283) and attempted (620)... Was Minnesota's top scorer 27 times. tallying 20+ points on 20 occasions... Registered six games with 30 or more, making her the third player in WNBA history to accomplish

that feat (Taurasi, Cynthia Cooper)... Scored a season-high 32 points (including a franchise-record 17 in the 3rd quarter) July 30 at New York; she also tallied 32 points vs. San Antonio (July 9), vs. Phoenix (June 18) and vs. Seattle (June 14)... Was the Western Conference's top scorer with 16 points in the 2006 WNBA All-Star Game, held July 12 in New York... Her 28 FGAs June 24 vs. New York are a club single-game high, eclipsing her own mark (26 vs. Seattle, June 14)... Named WNBA Player of the Week on June 5, the first Minnesota player to be honored since Smith.

#### Playoffs

2012: Åveraged 17.9 points and 5.0 rebounds in 35.0 minutes per game while leading the Lynx to a second consecutive WNBA Finals appearance... In Game 2 of the Finals, scored 23 of her 27 points in the second half to help the Lynx finish off a 83-71 win to even the series... 2011: In her first career postseason appearance, led the Lynx to the first WNBA Championship in franchise history, averaging a team-best 22.0 points per game in eight postseason games... Was named 2011 WNBA Finals MVP after averaging 24.7 ppg as the Lynx swept the Atlanta Dream to win the championship... Scored a single-game franchise postseason high 36 points on 11-of-14 shooting in Game 2 of the WNBA Finals gainst the Dream.

#### International

2012: Won gold at the 2012 Summer Olympics in London; she averaged 7.8 ppg (43.1%) and 2.5 rpg in eight contests for Team USA... 2011: Participated in the USA Basketball-Women's National Team May Training Camp in Las Vegas... 2010: Trained with the USA Basketball Women's National Team in preparation for the 2010 FIBA World Championship for Women... Did not make the final roster... 2009: Named to 2009-12 USA Basketball Women's National Team on Aug. 17, 2009... Forced to sit out fall training camp session due to injury... 2008: A member of the gold medal-winning Team USA at the 2008 Summer Olympics in Beijing, China where she averaged 7.9 ppg (.466 percent), 2.3 rpg and 1.4 apg in eight appearances (17.8 mpg)... Appeared in 22 games for USA Basketball during the 2007-08 winter campaign, scoring 11.1 ppg (.559 percent) with 2.8 rpg... 2007: Won a gold medal at the 2007 FIBA Americas Championship last September in Valdivia, Chile, tallying 10.6 ppg (57.1%) and 2.2 rpg in five appearances... 2006: Earned a bronze medal at the 2006 FIBA World Championships in Sao Paulo, Brazil, scoring 4.8 ppg (51.6%) in eight contests... 2005: Member of USA Basketball's gold-medal-winning 2005 World University Games squad (held in Izmir, Turkey)... 2003: A member of the 2003 United States World Championship for Young Women Gold Medal team... Earned MVP of the 2003 FIBA World Championship for Young Women by leading the United States to the Gold Medal by averaging 10.6 ppg, 3.8 rpg and 2.4 spg.

#### Overseas

2012-13: Played with Sparta&K Moscow Region for the second straight season, averaging 14.6 points, 3.9 rebounds and 2.5 assists in 25 Premier League games... Appeared in 15 EuroLeague games with Sparta&K, averaging 13.6 points, 3.5 rebounds and 2.7 assists per game...2011-12: Played for Sparta&K Moscow Region in the Russian League... Appeared in 19 EuroLeague games with Sparta&K, averaging 16.9 points on 48.7 percent shooting... Grabbed 4.6 rebounds and dished out 2.0 assists per game... Led Sparta&K to a 6th place finish in EuroLeague play... Appeared in 26 games during Russian League play... Averaged 13.1 points, 3.8 rebounds and 1.7 assists in 26.1 minutes per game... Led Sparta&K to second place finish in Russian League play... 2010-11: Returned to Galatasaray... In 12 EuroLeague games, averaged 13.8 points and 3.1 rebounds per game... Played in 34 games in the Turkish League, averaging 14.5 points per game while shooting 49.0 percent from the floor... 2009-10: Did not play overseas in order to rehabilitate knee injury suffered during 2009 WNBA season... 2008-09: Appeared in 41 games for Istanbul-based Galatasaray... In 26 games in the Turkish League, averaged 16.2 ppg and 4.1 rpg while shooting 51.0 percent from the floor... Led Galatasaray to the EuroCup Championship, averaging 20.0 ppg and 4.6 rpg in 15 games... Named EuroCup Player of the Year for her efforts... 2007-08: Played for Dynamo Moscow in the Superleague and EuroLeague, posting 16.8 ppg, 5.0 rpg and 2.1 apg in 11 EuroLeague contests while shooting 49.4% from the floor and 15.5 ppg, 3.7 rpg and 1.9 apg while shooting 50.9% in 17 Superleague games... 2006-07: Played for Dynamo Moscow in the Superleague and EuroCup championship on Apr. 11, as well as a second-place finish in the Russian Superleague's regular season.

#### College

Became the first female athlete at LSU to have jersey retired when on Jan. 24, 2010, the program hung her #33 jersey from the rafters of the Maravich Center, joining the likes of Pete Maravich, Bob Pettit, Rudy Macklin and Shaquille O'Neal... Scored in double digits in 132 of 140 career games (the most in NCAA history), including a school-record 97 straight games... Ended her career at LSU as the school's 2nd-leading scorer (5th in the SEC) all time with 2,702 points... **2005-06**: Named the National Player of the Year by the Associated Press... Won the State Farm Wade Trophy, the Naismith Award and the John R. Wooden Award as the nation's top player... Named first-team All-American by the AP, the USBWA and the Wooden Award, and earned Kodak All-America honors for the third straight year... Received the Senior C.L.A.S.S. Award... Named the SEC Player of the Year and earned first-team All-SEC honors by the coaches and the A.P.... Finished the season as the NCAA scoring leader with 22.7 ppg... **2004-05**: Won the State Farm Wade Trophy, the Naismith Award and the John R. Wooden Women's Award as the nation's top player... Named National Player of the Year by the USBWA and the A.P.... Named the 2004-05 Honda Sports Award winner for basketball... Received the Victor Award as the of female collegiate basketball player... Earned WBCA/Kodak All-America for the second straight year, and was a first-team All-America selection by the Wooden Award, the USBWA and the A.P.... Named the SEC Player of the Year by the coaches and the A.P.... Finished the year ranked 2nd in the SEC (10th in the NCAA) in scoring (20.1 ppg), 6th in FG percentage (.539) and 2nd in FT percentage (.869)... **2003-04**: Named Kodak All-American by the WBCA and third-team All-American by the LSBWA, Basketball Times, .... Named the A.P.... Named the National Freshman of the Year by the USBWA, Basketball Times, .... Neumod SUMAL SEC, com and Gallmag.com.... SEC Freshman of the Year by both the coaches and the A.P.... Named the National Freshman of the Year b

#### Personal

Born on Apr. 30, 1984, in Baton Rouge, La.... The daughter of Kim and Seymore Augustus... Ranked 6th among 214 student in the senior class at Capitol H.S. in Baton Rouge, carrying a 3.71 GPA in accelerated classes... Volunteered at the Gus Young Center in Baton Rouge... Received the "Community Service Award" during the 2001 NAACP Freedom Fund Banquet... Enjoys video games, fashion and classic cars, including Chevy Impalas from the 1960s... Named Star Tribune's Sportsperson of the Year for 2011 after leading the Lynx to their first championship in franchise history.

### **REBEKKAH BRUNSON**

**COLLEGE** Georgetown '04

**EXPERIENCE** WNBA - 9 Years

**BIRTHDATE** Dec. 11, 1981

**BIRTHPLACE** Washington, D.C.

HIGH SCHOOL Oxon Hill High School (Oxon Hill, Md.)

DRAFTED 2004 1st Round/10th Overall (Sacramento)

ACQUIRED Via a dispersal draft involving former Sacramento Monarchs players - Dec. 14, 2009



#### **WNBA STATS**

Became one of eight players in league history to average a

NOTABLE

2011 season

WNBA Champion (2011, 2005)
WNBA All-Star (2011, 2007)

 WNBA Player of the Week (2011 – 2, 2007 – 1) • WNBA Player of the Month (June 2011)

WNBA All-Defensive First Team selection (2011)

rebounds (120) and defensive rebounds (205) • One of 14 players to record 2,000+ rebounds in a career Matched WNBA record with six consecutive double-doubles to open the

double-double over a full season in 2010

Franchise leader in double-doubles (29)

WNBA All-Defensive Second Team selection (2010, 2008, 2007)

Single-season franchise record holder for rebounds (310), offensive

		FIE	LD GO	ALS	3-	POINT	FG	FR	EE THI	ROWS	R	EBOU	IDS							
Year G-GS	MIN	FG	FGA	PCT	FG	FGA	PCT	FT	FTA	PCT	OFF	DEF	TOT	AST	STL	TO	BLK	PTS	PPG	
04/SAC 34-1	494	59	140	.421	0	0		33	46	.717	42	80	122	19	23	29	13	151	4.4	
05/SAC 34-16	722	105	246	.427	0	0		55	92	.598	75	112	187	16	28	42	15	265	7.8	
06/SAC 34-14	603	94	204	.461	0	0		44	75	.587	77	114	191	17	21	40	15	232	6.8	
07/SAC 33-29	932	141	298	.473	0	4	.000	96	140	.686	130	165	295	24	44	58	31	378	11.5	
08/SAC 30-30	779	135	270	.500	0	0		57	85	.671	87	126	23	13	36	51	20	327	10.9	
09/SAC 27-17	665	124	255	.486	0	1	.000	83	106	.783	67	123	190	9	40	45	16	331	12.3	
10/MIN 30-30	915	117	273	.429	0	1	.000	106	160	.662	120	190	310	23	36	49	29	340	11.3	
11/MIN 34-34	938	137	268	.511	0	0		74	111	.667	96	205	301	40	28	51	18	348	10.2	
12/MIN 31-31	837	138	273	.505	0	0		76	112	.679	108	169	277	37	37	40	29	352	11.4	
Totals 287-202	6,892	1,050	2,227	.471	0	6	.000	624	927	.673	802	1,284	2,086	198	293	405	186	2,724	9.5	

#### **PLAYOFFS**

			FIE	LD GO	ALS	3-	POINT	FG	FRI	EE THI	ROWS	R	EBOUN	DS						
Year	G-GS	MIN	FG	FGA	PCT	FG	FGA	PCT	FT	FTA	PCT	OFF	DEF	TOT	AST	STL	TO	BLK	PTS	PPG
04/SAC	6-0	80	7	20	.350	0	0		5	7	.714	8	9	17	3	2	3	4	19	3.2
05/SAC	8-8	194	25	56	.446	0	0		5	11	.455	13	31	44	10	5	9	4	55	6.9
06/SAC	9-0	154	18	54	.333	0	1	.000.	18	28	.643	9	23	32	5	3	9	6	54	6.0
07/SAC	3-3	88	19	31	.613	0	0		7	10	.700	4	15	19	1	3	2	5	45	15.0
11/MIN	8-8	245	34	74	.473	0	0		25	32	.781	27	59	86	12	7	13	5	95	11.9
12/MIN	9-9	294	44	90	.489	0	0		19	24	.792	35	52	87	11	7	19	13	107	11.9
<b>Fotals</b>	43-28	1,056	148	325	.455	0	1	.000	79	112	.705	96	189	285	42	27	55	37	375	8.7

#### **CAREER HIGHS**

linutes:	43, June 29, 2007 vs. Chicago
GM:	13, Sept. 1, 2009 vs. Connecticut
GA:	18, Sept. 1, 2009 vs. Connecticut
-FGM:	N/A
-FGA:	1 (6x), MR: June 4, 2010 at Tulsa
TM:	10, Aug. 19, 2007 at Phoenix
TA:	13, Aug. 19, 2007 at Phoenix
ff Rebs:	10, Sept. 7, 2012 vs. Atlanta (2 OT)
ef Rebs:	15, Aug. 28, 2012 vs. San Antonio (01
ebounds:	20, Aug. 28, 2012 vs. San Antonio (01
ssists:	4 (5x), July 1, 2012 at San Antonio
teals:	5, Sept. 10, 2009 vs. San Antonio
locks:	4 (2x), MR: July 11, 2009 vs. Phoenix
oints:	32, Sept. 1, 2009 vs. Connecticut

SCHEDULE / TABLE OF CONTENTS / 2013 ROSTER / PLAYERS / ADMINISTRATION / MEDIA / 2012 SEASON / 2012 PLAYOFFS / HISTORY / RECORDS / PLAYOFFS / PRESEASON / OPPONENTS / WNBA / COMMUNITY

#32

**HEIGHT** 6-2

boost

PALDI

RCAR (1996 801

**WEIGHT** 184 FORWARD

#### **Career Transactions**

Selected by Sacramento in the 1st round (10th overall) of the 2004 WNBA Draft... Re-signed by Sacramento to a four-year contract on Mar. 3, 2008... Acquired by Minnesota in a dispersal draft of former Sacramento players on Dec. 14, 2009... Re-signed by Minnesota to a multi-year contract on Sept. 1, 2011.

#### WNBA Career Capsule

2012: Wrapped up her ninth WNBA season (third in Minnesota) by starting 31 games, missing two (July 10-12) due to a strained left calf... Averaged 11.4 ppg and 8.9 rpg -- good for 4th in the WNBA -- while playing 27.0 mpg; she also ranked 8th in FG accuracy (50.5%), 5th in blocked shots (0.94 bpg) and 28th in steals (1.19 spg)... Led Minnesota in FT attempts with 112, converting at a 67.9% rate... Totaled 13 points and 19 rebounds over her final four outings (averaging 16.8 mpg), on the heels of an eight-game run (Aug. 21-Sept. 11) in which she notched six doubledoubles, averaging 16.4 ppg (53.7%) and 12.4 rpg in 33.6 mpg... Was the Lynx' top scorer four times and leading rebounder on 21 occasions, registering nine point/rebound double-doubles to boost her franchise-best total to 29 and WNBA career tally to 55... Hauled down a career-high 10 offensive rebounds (18 total) Sept. 7 vs. Atlanta, logging a season-high 38:31... Claimed a career-high and franchise-record 20 rebounds Aug. 28 vs. San Antonio, becoming the 15th player in WNBA history to grab 20+ in a game... Also surpassed the 2000-career-rebound plateau in the San Antonio game, becoming the 14th player in league annals to reach that mark... Posted her second straight 20/10 effort (6th career) Aug. 25 in Atlanta, tallying a season-high 21 points with 13 rebounds; she had 20 points and 14 boards Aug. 21 at Seattle... Tied her career best with four assists July 1 at San Antonio, and scored the 2500th point of her career June 17 at Seattle... Totaled 14 points and 13 rebounds in the June 1 victory at Connecticut, and was credited with a season-high three blocks in the May 20 opener vs. Phoenix... 2011: Completed her eighth WNBA season and second with the Lynx, starting all 34 games for the first time in her career... Averaged 10.2 ppg and a team-leading 8.9 ppg (in 27.6 mpg) while shooting a career-high 51.1% from the floor and 66.7% from the FT line... Ranked 3rd in the WNBA in rebounding and 9th in FG accuracy; she broke her own franchise single-season record by pulling down 205 defensive boards... Started the 2011 WNBA All-Star Game on July 23, netting 20 points and nine rebounds... Chosen Western Conference Player of the Week on July 18... Snared a season-high 16 rebounds July 13 vs. Phoenix; she holds the club career record with 20 double-doubles... Named Western Conference Player of the Month for June, the first time a Lynx player has been so honored... The June 24 outing in Seattle halted her run of six straight double-doubles to open the season, tying the WNBA record shared by Lisa Leslie (2003) and Candace Parker (2010)... Had 22 points and 14 rebounds June 9 at Seattle, her fourth career 20/10 effort, and logged a season-high 37:23 vs. Atlanta on June 17... 2010: Completed her first season in Minnesota (seventh in the WNBA) by shattering franchise records in all rebounding categories and being named to the league's All-Defensive Second Team for the third time in four years... Started the season's final 30 games, after being activated from the Suspended List on May 24... Tallied 11.3 ppg (on 42.9% shooting) and a careerhigh 10.3 rpg, becoming one of just eight players in league history to average a double-double over a full season... Ranked 2nd in the league in rebounding and 1st in offensive boards (4.1 rpg)... Led Minnesota in rebounding 23 times (16 double-digit nights) and ranked 6th in the WNBA with a franchise-record 12 point/rebound double-doubles... Scored her 2000th career point Aug. 15 vs. San Antonio, and hauled down the 1500th rebound of her career Aug. 20 at Los Angeles... Grabbed a club-record 18 rebounds Aug. 8 vs. New York, surpassing her previous season high of 17 set July 24 vs. Phoenix... Played for the WNBA Stars in the 2010 "Stars at the Sun" game July 10 in Uncasville, Conn... Finished with a gameand season-high 24 points July 8 vs. San Antonio, her third 20/10 effort; she tallied 23 points with 11 rebounds June 4 at Tulsa, and added 21 points with 13 boards June 22 at New York ... 2009: Started 17 of 27 games played, averaging a career-high 12.3 ppg, good for 27th in the league... Hauled in 7.0 rpg (10th best in the league), including five games of 10+ rebounds... Ranked third in the league in offensive rebounds per game (2.5)... Poured in a career-high 32 points on a career-high 13 field goals vs. Connecticut on Sept. 1, 2009... Scored in double-figure 19 times, including the last 17 contests, in which she averaged 15.3 ppg... 2008: Averaged 10.9 ppg (50.0 FG%, 67.1 FT%), 7.1 rpg, 0.4 apg, 1.2 spg, 0.7 bpg, and 26.0 mpg in 30 games played (30 started)... Scored in double figures in 19 games and tallied five double-doubles... 2007: Averaged a career-high 11.5 ppg (47.3 FG%, 68.6 FT%), 8.9 rpg, 0.7 apg, 1.3 spg, 0.9 bpg, and 28.2 mpg through 33 games played (28 started)... Named as a reserve for the 2007 All-Star Game, but could not participate due to injury... WNBA All-Defensive Second Team honoree... Finished the season ranked first in the WNBA in offensive rebounds (130) and second in rebounds per game... Scored in double figures in 21 games and recorded 10 double-doubles... Led the league in offensive rebounds... Scored a career-high 24 points at Phoenix (8/19)... Grabbed a career-high 19 rebounds at San Antonio (8/9)... Recorded a career-high four blocks at San Antonio (8/15)... 2006: Averaged 6.8 ppg (46.1 FG%, 58.7 FT%), 5.6 rpg, 0.5 apg, 0.6 spg, 0.4 bpg and 17.6 mpg through 34 game played (14 started)... Scored a season-high 18 points at Detroit (7/30)... Recorded two double-doubles and scored in double figures eight times... 2005: Averaged 7.8 ppg (42.7 FG%, 59.8 FT%), 5.5 rpg, 0.5 apg, 0.8 spg, 0.4 bpg and 21.2 mpg through 34 game played (16 started)... Scored a season-high 17 points at Los Angeles (8/16)... Grabbed a seasonhigh 14 rebounds vs. Detroit (7/24)... Recorded four double-doubles and scored in double figures 12 times... 2004: Averaged 4.4 ppg (42.1 FG%, 71.7 FT%), 3.6 rpg, 0.6 apg, 0.7 spg, 0.4 bpg, and 14.5 mpg through 34 games played (one started).

#### Playoffs

2012: Appeared in all nine games as the Lynx returned to the Finals for the second consecutive season, averaging 11.9 points and 9.7 rebounds per game... Scored 22 points and hauled down a game-high 15 rebounds in Game 2 of the Western Conference Semifinals... 2011: Captured her second career WNBA Championship with the Lynx in 2011... Averaged 11.9 points and 10.8 rebounds in 30.6 minutes per contest... Her 10.8

rebounds per game ranked third in the WNBA during the postseason ... Scored a single-game postseason career-high 26 points in game one of the WNBA Finals to lead the Lynx to victory... Grabbed a single-game postseason career-high 16 rebounds in game two of the Western Conference Semifinals against San Antonio... **2007:** Averaged 15 ppg (.613 FG%, --- 3FG%, .700 FT%), 6.3 rpg, 0.3 apg, 1.0 spg, 1.7 bpg and 29.3 mpg through three playoff games (three start-ed)... **2006:** Averaged 6.0 ppg (.333 FG%, .000 3FG%, .643 FT%), 3.6 rpg, 0.6 apg, 0.3 spg, 0.7 bpg and 17.2 mpg in nine playoff games... **2005:** Averaged 6.0 ppg (.333 FG%, .000 3FG%, .643 FT%), 3.6 rpg, 0.6 apg, 0.1 zpg and 17.2 mpg in nine playoff games... **2005:** Averaged 3.2 ppg (.350 FG%, .--- 3FG%, .714 FT%), 2.8 rpg, 0.5 apg, 0.7 bpg and 13.3 mpg in six playoff contests.

**MEDIA GUIDE** 

MINNESOTA LYNX

#### International

2011: Participated in the USA Basketball-Women's National Team May Training Camp in Las Vegas... 2010: Added to the 2010-12 USA Women's National Team pool... 2008: Helped the USA Women's National Team earn the gold medal and qualify for the 2008 Beijing Olympics during the FIBA Americas Tournament in Chile... 2003: Won a silver medal with the USA team at the 2003 USA Pan American Games in Santo Domingo, Dominican Republic.

#### **Overseas**

2012-13: Played her first season with USK Praha in the Czech League... Appeared in 29 ZBL games, averaging 16.3 points, 9.0 rebounds and 1.6 steals per game on 53.8% shooting... Won the ZBL Championship with USK Praha... Appeared in 12 EuroLeague games, averaging 12.2 points, 7.2 rebounds per game... 2011-12: Played with Nadezhda Orenburg in the Russian League... Averaged 15.5 points and 9.2 rebounds per game during EuroLeague play... Appeared in 28 games, averaging 27.9 minutes and averaging 14.9 points and 8.5 rebounds in Russian League play... Recorded 33 points and 10 rebounds in the Russian League finale, leading Nadezhda to a third place finish... 2010-11: Spent the offseason in Spain, playing for power Ros Casares... Averaged 15.5 points and 9.2 rebounds per game in leading Ros Casares to the EuroLeague Final Four... Earned EuroLeague All-Star honors... In 30 games in the Spanish League, averaged 16.7 points and 8.8 rebounds per game while shooting. 528 percent from the floor... 2009-10: Spent her second off-season with Italian side Cras Basket Taranto... Averaged 14.7 points and 7.6 rebounds per game in 30 Italian League contests... Also appeared in 12 EuroLeague games, averaging 15.7 points and 8.3 rebounds per game in 29.6 mpg... Played in the 2010 EuroLeague All-Star Game, scoring a team-high 15 points... 2008-09: Did not compete overseas while recovering from injury ... 2007-08: Played for Cras Basket Taranto in Italy, averaging 20 ppg, 14 rpg, 1 apg, 2.2 spg, 0.5 bpg and 33.4 mpg... 2006-07: Played for Dynamo in Russia during the 2006-2007 off-season and averaged 11.2 ppg (.462 F6%, .167 3FG%, .686 FT%), 10.0 rpg, 1.1 apg, 1.4 spg, 0.5 bpg and 23.8 mpg... Won the 2007 FIBA Women's EuroLup... 2005-06: Played for Dexia Namur in Belgium for a second season during the 2005-06 off-season, averaging 34.7 mpg, 17.6 ppg (47.6 FG%), 11.0 rpg and 2.5 spg and played in the 2006 FIBA All-Star Game... 2004-05: Played for Dexia Namur in Belgium during the 2005-06 off-season, averaging 34.7 mpg, 17.6 ppg (47.6 FG

#### College

Georgetown's all-time leading rebounder (1,093) and single season rebound record holder with 336 (2004)... Ranks second and third in blocked shots for a single season at Georgetown (51 in 2003, 50 in 2004)... Ranks second all-time in career-points (1,762)... **2003-04**: Associated Press All-America honorable mention... BIG EAST Defensive Player of the Year... All-BIG EAST First Team... Candidate for Naismith College Basketball Player of the Year award... Led Georgetown in scoring (19.1 ppg), rebounding (12.0 rpg), and blocks (50)... **2002-03**: All-BIG EAST First Team... Led the BIG EAST in rebounding (10.7 rpg), ranked second in blocks (1.8 bpg) and ranked seventh in points (16.6 ppg)... **2001-02**: All-BIG EAST honorable mention... Led Georgetown in scoring (15.1 ppg) and rebounds (8.5 rpg)... Missed nine games with a stress fracture in her lower right leg... Set two Georgetown records – free throws made and attempted – netting 19-of-20 from the charity stripe vs. GW (12/5/01) and scored a career-high 29 points in that game... **2000-01**: BIG EAST Rookie of the Year... All-BIG EAST honorable mention... Led the conference with 13 double-doubles... Became the first freshman to win the BIG EAST rebounding title (9.2 rpg)... Second on the team in scoring (14.8 ppg) and scored 20-plus points is times.

#### Personal

Nickname is Bekky... Born in Washington, D.C.. Has a twin brother... Launched 32 Foundation in 2005, a non-profit corporation based in Maryland (but serves the Washington, D.C. Metropolitan Area) that provides academic and athletic enrichment programs, awards scholarships, initiates programs to spur amateur play and provides mentoring... Loves to buy and remodel houses... First Team All-Met selection her senior year in high school and a third team selection as a junior... Averaged 20.5 points and 15.2 rebounds per game her senior year at OHHS... Her first job was lifeguard duty (for three years)... Favorite TV show is Court TV... Loves to sleep and watch movies, especially scary ones.

### **AMBER HARRIS**

#### NOTABLE

LYNX

boost

#11

**HEIGHT** 6-5 WEIGHT 210

**FORWARD** 

~

S

 WNBA Champion (2011) Fourth overall pick in 2011 WNBA Draft

### COLLEGE Xavier '11

**EXPERIENCE** WNBA - 2 Years

**BIRTHDATE** Jan. 16, 1988

**BIRTHPLACE** Indianapolis

HIGH SCHOOL North Central High School (Indianapolis)

**DRAFTED** 2011 1st Round/4th Overall (Minnesota)

ACQUIRED 2011 WNBA Draft

#### **WNBA STATS**

			FIE	LD GOA	ALS	3-	POINT FG	FRI	EE THI	ROWS	R	EBOUN	DS						
Year	G-GS	MIN	FG	FGA	PCT	FG	FGA PCT	FT	FTA	PCT	OFF	DEF	TOT	AST	STL	TO	BLK	PTS	PPG
11/MIN	27-0	279	33	83.	.398	0	0	23	31	.742	24	36	60	11	3	13	11	89	3.3
12/MIN	27-0	240	36		.404	7	18.389	15	22	.682	10	40	50	15	9	15	13	94	3.5
Totals	54-0	518	69	172	.401	7	18 .389	38	53	.717	34	76	110	26	12	28	24	183	3.4
		EEG																	
PLA	YO	FFS																	
			FIE	LD GOA			POINT FG			ROWS		EBOUN							
Year	G-GS	MIN	FIE FG	FGA	PCT	FG	FGA PCT	FT	FTA	ROWS PCT	OFF	DEF	DS TOT	AST	STL	то	BLK	PTS	PPG
<b>Year</b> 11/MIN	<b>G-GS</b> 6-0	MIN 31	FIE FG 4	FGA 10.	<b>PCT</b> .400	<b>FG</b> 1	FGA PCT 11.000	<b>FT</b> 0	FTA 0	PCT	<b>0FF</b> 1	DEF 6	<b>TOT</b> 7	1	1	0	0	9	1.5
PLA Year 11/MIN 12/MIN Totals	G-GS	MIN	FIE FG	FGA 10. 9.	PCT	FG	FGA PCT	FT	FTA	PCT	OFF	DEF		<b>AST</b> 1 0					<b>PPG</b> 1.5 1.7 <b>1.6</b>

#### **CAREER HIGHS**

/linutes:	21 (2x), MR: July 12. 2012 vs. Tulsa
GM:	6, Sept. 4, 2011 at New York
GA:	10, June 5, 2011 vs. Los Angeles
-FGM:	1 (7x), MR: Aug. 28, 2012 vs. San Antonio (0T)
-FGA:	2 (4x), MR: Sept. 4, 2012 vs. Los Angeles
TM:	5, June 5, 2011 vs. Los Angeles
TA:	8, June 5, 2011 vs. Los Angeles
Off Rebs:	4, June 5, 2011 vs. Los Angeles
Oef Rebs:	5 (4x), MR: Aug. 25, 2012 at Atlanta
Rebounds:	8 (2x), MR: June 8, 2011 vs Tulsa
ssists:	3, June 27, 2012 vs. Phoenix
iteals:	2, Aug. 19, 2012 vs. Tulsa
Blocks:	3 (2x), MR: June 27, 2012 vs. Phoenix
oints:	12, Sept. 4, 2011 at New York

9

AUGUSTUS BRUNSON HARRIS JARRY McCARVILLE L. MOORE M. MOORE PETERS RODGERS WHALEN WRIGHT ADDITIONAL RIGHTS

#### **Career Transactions**

Selected by the Lynx with the 4th overall pick in the 2011 WNBA Draft.... Signed first professional contract on April 20, 2011.

#### WNBA Career Capsule

**2012:** Finished her third season with the Lynx by appearing in 27 games... Sidelined for the first three contests after suffering a sprained left ankle in the May 10 preseason game at Connecticut, and missed the last four of the season due to illness... Averaged 3.5 ppg and 1.9 rpg in 8.9 mpg while shooting 40.0% from the floor, 38.9% from three-point range and 68.2% from the FT line... Misfired on her final six three-point attempts, after an 11-game stretch that saw her convert seven of nine... Shot 31.6% (6-for-19) over her last six games, on the heels of an 11-game run at 47.2% (25-for-53)... Totaled nine points and six rebounds (in 11:22) in the Aug. 25 victory at Atlanta... Chipped in a season-high 10 points July 5 at Los Angeles, her second double-figure outing of the year (fifth career)... Also contributed 10 points June 27 vs. Phoenix; her assist (three) and block (three) totals in that game are career bests... Hauled in a team- and season-high seven rebounds June 15 at Phoenix... **2011**: Saw action in 27 games during her rookie season with Minnesota, drawing five DNP-CDs and missing the final two contests due to a concussion suffered Sept. 4 at New York... Averaged 3.3 ppg and 2.2 rpg in 10.3 mpg, while shooting 39.8% from the field and 74.2% from the FT line... Collected season highs with 12 points and three blocks at New York on Sept. 4; she tallied 10 points in the 4th quarter, part of her third double-digit scoring night this year... Played 17:22 at Chicago on Aug. 12, her high total since logging 20:59 vs. Tulsa on June 7; she played 15+ minutes eight times, averaging 6.3 ppg and 4.8 rpg in those games... Shot 47.4% (27-for-57) over her final 21 appearances, following a 23.1% (6-for-26) start to the year... Had 11 points and a season-high eight rebounds June 5 vs. Los Angeles.

#### Playoffs

**2012:** Appeared in six of Minnesota's nine playoff games, averaging 1.7 points and 0.7 rebounds per game... Scored nine points on 4-of-6 shooting in Game 1 of the Western Conference Finals vs. Los Angeles... **2011:** Appeared in six postseason contests as the Lynx won the 2011 WNBA Championship... Averaged 1.5 points and 1.2 rebounds per game.

#### Overseas

2012-13: Spent her winter with Samsung Life Bichumi in the WKBL (South Korea)... Averaged 21.9 points, 11.8 rebounds and 1.7 blocks in 36.7 minutes per game... Led Bichumi to a runner-up finish in the WKBL Finals, averaging 27.8 points and 13.6 rebounds per game in eight playoff games... 2011-12: Signed midseason with Elizur Ramla in the Israel D1 League... Finish in second place in Israel D1 League... Averaged 9.8 points and 7.3 rebounds on 47.1 percent shooting in 26.6 minutes per game in three games in the Turkish League with Besiktas, averaging 8.3 points in 19.7 minutes per game

#### College

Named the 2011 Atlantic 10 Player of the Year for the second time in her career in 2010... Four-time All-A-10 First Team honoree... First Musketeer to be honored as a WBCA State Farm All-American in 2009-10... All-time blocked shots leader at Xavier... Only the second player in school history to surpass the 2,000-point, 1,000-rebound mark... Averaged a career-high 18.7 points and 10.2 rebounds per game over her senior year in leading Xavier to the NCAA Tournament... Scored 20 or more points 37 times in her career, including 14 times her senior year... Sat out the 2008-09 season due to an injury.

#### Personal

Born on January 16, 1988 in Indianapolis, Indiana... She is the daughter of Briggette Boyd... Graduated in the spring of 2010 with a bachelor's degree in liberal arts... Currently pursuing a degree in criminal justice.



# MEDIA GUIDE

### **RACHEL JARRY**

#### NOTABLE

Olympic bronze medalist (2012)

COLLEGE Australian Institue of Sport EXPERIENCE WNBA - Rookie; WNBL - 5 Years BIRTHDATE December 6, 1991 BIRTHPLACE Melbourne, Australia

**DRAFTED** 2011 2nd Round/18th Overall (Atlanta) **ACQUIRED** Trade with Atlanta (April 6, 2011)



11

#### **OVERSEAS STATS**

					FIE	LD GO	DALS	3	-POIN	T FG	FR	EE TH	ROWS	R	EBOUN	IDS						
League	Year	Team	G	MIN	FG	FGA	PCT	FG	FGA	PCT	FT	FTA	PCT	OFF	DEF	TOT	AST	STL	TO	BLK	PTS	PPG
WNBL	08-09	AIS	21		83	182	.456	3	17	.176	52	87	.598	33	77	110	21	14	51	5	221	10.5
WNBL	09-10	Bulleen	24		93	214	.435	10	34	.294	56	85	.659	59	82	141	42	8	52	11	252	10.5
WNBL	10-11	Bulleen	20		104	223	.466	11	39	.282	48	64	.750	42	73	115	44	13	61	10	267	13.4
WNBL	11-12	Bulleen	24	802	145	357	.406	18	58	.310	64	96	.667	70	110	180	64	22	65	19	372	15.5
WNBL	12-13	Bulleen	24	769	120	319	.376	6	31	.194	94	132	.712	83	89	172	69	24	73	22	340	14.2
Totals			113	1,571	<b>545</b> 1	,295	.421	48	179	.268	314	464	.677	287	431	718	240	81	302	<b>67</b> <sup>·</sup>	1,452	12.8

HEIGHT 6-1 WEIGHT 176

#12

FORWARD

AUGUSTUS BRUNSON HARRIS JARRY McCARVILLE L. MOORE M. MOORE PETERS RODGERS WHALEN WRIGHT ADDITIONAL RIGHTS

#### **Career Transactions**

Selected by the Atlanta Dream in the second round (18th overall) of the 2011 WNBA Draft... Acquired in a draft-day trade by the Lynx, along with a second-round pick in 2012, in exchange for the rights to the 14th overall pick (Felicia Chester)... Signed by the Lynx on Feb. 11, 2013.

#### International


**2012:** Won a Bronze medal with Australia during the 2012 London Olympic Games... Was the youngest player on the Opal roster... Averaged 4.3 points and 2.8 rebounds in 16.6 minutes per game... **2009:** Represented Australia at the 2009 FIBA U19 World Championship for Women, averaging 12.7 points and grabbing a team-high 6.8 rebounds per game.

#### Overseas

2012-13: Appeared in 24 games in her fourth season with the Bulleen Boomers, averaging 14.2 points, 7.2 rebounds and a career-high 2.9 assists per game... Named the WNBL Fans' Player of the Week for Round 17, scoring 23 points, grabbing 10 rebounds, dishing out four assists and blocking four shots in a 98-70 win over Logan... 2011-12: Averaged a career-best 15.5 points and 7.5 rebounds per game for Bulleen... Named in the WNBL All Star Five... 2010-11: Was a key member of the 2010-11 Bulleen Boomers (teammate with Elizabeth Cambage) en route to winning the WNBL Championship... Averaged 14.1 points, 5.9 rebounds and 2.2 assists per game... Averaged 6.5 points and 4.0 rebounds in two postseason games... 2009-10: Averaged 10.5 points and 5.9 rebounds per game in her first season with Bulleen... 2008-09: Debuted in the WNBL with AlS, appearing in 21 games and averaging 10.5 points, 5.2 rebounds and 1.0 assists per game.

#### Personal

Born in Melbourne, Australia... Has one sister, Alanna... She also has two dogs, Suzie and Bailey and is a self-confessed psycho St. Kilda supporter.



PTS PPG

8.7

50 1.8

136 4.5

20 332 10.4

26 425 13.7

44 393 12.3

### JANEL McCARVILLE

High School Collins Hill High School (Suwanee, Ga.) DRAFTED 2005 1st Round/1st Overall (Charlotte)

STL

25 17 28 20

66 45

TO BLK

79

67

ACQUIRED Trade with New York (March 1, 2013),

#### NOTABLE

WNBA Player of the Week (2008 – 2)
2007 WNBA Most Improved Player First overall pick in 2005 WNBA Draft

**COLLEGE** Minnesota '05

BIRTHDATE Nov. 3, 1982

**EXPERIENCE** WNBA - 6 Years

**BIRTHPLACE** Jefferson City, Mo.

REBOUNDS

FT FTA PCT OFF DEF TOT AST

32 44 76 11 12 22

1 .000 60 72 .833 45 107 152 36 39

44 .636 40 65 105

**CAREER HIGHS** 

Minutes:	46, June 26, 2008 vs. Indiana
FGM:	14, Sept. 2, 2008 at Houston
FGA:	22, June 26, 2008 vs. Indiana
3-FGM:	2, June 4, 2010 at Connecticut
3-FGA:	3 (2x), MR: June 5, 2010 at Indiana
FTM:	9, July 5, 2008 at Phoenix
FTA:	12, July 5, 2008 at Phoenix
Off Rebs:	5 (7x), MR: Aug. 14, 2010 vs. Phoenix
Def Rebs:	10 (2x), MR: July 15, 2010 vs. Washingto
<b>Rebounds:</b>	13 (2x), MR: June 14, 2010 at Connecticu
Assists:	7, June 11, 2008 at Atlanta
Steals:	4 (4x), June 4, 2010 at Connecticut
Blocks:	4 (3x), Aug. 1, 2009 at Atlanta
Points:	33, Sept. 2, 2008 at Houston

MCCARVILLE

#### **PLAYOFFS**

**WNBA STATS** 

G-GS MIN

05/CHA 28-3 311

06/CHA 30-3 423

FIELD GOALS

FG FGA PCT

54 118 .458

50.340

17

07/NYL 32-21 677 136 249 .546 0 08/NYL 31-31 816 168 314 .535 0

**3-POINT FG** 

FG FGA PCT

0 ----

09/NYL 32-32 848 151 301 .502 1 3 .333 90 107 .841 63 112 175 88 41 86

0 0 ---16

0

			FIE	LD GO	ALS	3-	POINT FG	FRI	EE THROWS	R	EBOUN	DS						
Year	G-GS	MIN	FG	FGA	PCT	FG	FGA PCT	FT	FTA PCT	<b>OFF</b>	DEF	TOT	AST	STL	<b>TO</b>	BLK	PTS	PPG
07/NYL	3-3	98	17	41	.415	0	0	8	14 .571	3	14	17	10	8	9	4	42	14.0
08/NYL	6-6	165	35	71	.493	0	2 .000	13	23 .565	6	25	31	8	6	19	9	83	13.8
10/NYL	2-2	63	3	10	.300	0	0	4	41.000	8	10	18	8	3	6	2	10	5.0
Totals	11-11	326	55	122	.451	0	2 .000	25	41 .610	17	49	66	26	17	34	15	135	12.3

FREE THROWS

28

Totals 187-124 4,041 653 1,307 .500 4 23 .174 324 413 .785 298 578 876 300 200 368 140 1,634

10/NYL 34-34 967 127 275 .462 3 11 .273 41 50 .820 66 134 200 74 46 86 23 298 8.8

25 .640

8 .000 89 115 .774 52 116 168

ORWARD/CENTER

HEIGHT 6-2

**WEIGHT** 215

#/

boost

AUGUSTUS BRUNSON HARRIS JARRY MCCARVILLE L. MOORE M. MOORE PETERS RODGERS WHALEN WRIGHT ADDITIONAL RIGHTS

#### **Career Transactions**

Selected by Charlotte Sting as the first overall pick in the 2005 WNBA Draft on April 16, 2005... Selected by the Liberty third overall in the WNBA Dispersal Draft on January 8, 2007... Acquired from New York in a three-team trade on Mar. 1, 2013, along with a 2nd-round pick in the 2014 WNBA Draft from the Tulsa Shock, while sending Candice Wiggins to Tulsa.

#### **WNBA** Career Capsule

**2010:** Started in all 34 games... Scored 10-plus points 15 times and grabbed 10-plus rebounds 3 time... Led the team in points once and in rebounds 14 times... Registered a career high of 5 offensive, 10 defensive rebounds (2X) and 4 steals... **2009:** Started in the 32 games she appeared in, missing two games due to an ankle sprain... Scored 10-plus points 15 times and 20-plus points four times... Grabbed five or more rebounds a team-high 19 times... Led the Liberty in scoring six times and rebounds a team-high 10 times... Ranked No. 8 in the WNBA in field goal percentage and No. 9 in blocks per game... **2008:** Appeared in and started 31 games, missing three games due to injury... Led the team in scoring and rebounding nine times and assists four times... Posted double figures 24 times, recorded one double-double and pulled down five or more rebounds 18 times... Ranked Znd in the WNBA for field goal percentage (.535)... Named Eastern Conference Player of the Week by the WNBA on June 16 and September 8... **2007:** Appeared in 33 games with 23 starts, led the team in scoring 11 times... Named 2007 WNBA Most Improved Player... Ranked No. 1 field-goal shooter in the WNBA with a .546-percentage... Finished in five statistical categories of the League's top 20 leaders, including scoring average, rebounds and free throw percentage... **2006:** Saw action in 30 games in 2006 including three starts, averaging 4.5 ppg and 3.5 rpg in 14.0 minutes... Missed three games with inflammation in her back... In the final five games averaged 9.0 points on .500 (19-38) shooting glong with 5.8 rebounds and 1.8 assists... **Posted three games** in double-figures and grabbed five or more rebounds on eight occasions... **2005:** Saw action in 28 games in 2005, including three starts, averaging 1.8 ppg, 2.7 rpg and 11.1 minutes... Missed five games due to a lower back sprain.

#### Playoffs

2008: Áppeared in all six games, averaging team-high 13.8 ppg and 5.2 rpg ... Netted Playoff career-high 21 points in Eastern Conference Finals Game 3 against Detroit... 2007: New York's second leading scorer with 14.0 ppg and 5.7 rpg in the three-game series versus Detroit.

#### Overseas


2012-13: Played with Canik Belediyesi in the TKBL (Turkey)... Appeared in 14 games, averaging 11.9 points, 8.2 rebounds and 1.6 assists in 33.1 minutes per game... 2011-12: Played her second season with Familia Schio in the Italian league, appearing in 29 A1 league games and 18 EuroLeague games... Averaged 9.0 points, 6.0 rebounds and 1.5 assists in A1 League play... Averaged 8.6 points on 54.0% shooting in EuroLeague play... 2010-11: Spent her first season with Familia Schio in the Italian league, appearing in 29 A1 league games and 18 EuroLeague games... Averaged 9.0 points, 6.0 rebounds and 1.5 assists in A1 League play... Averaged 8.6 points on 54.0% shooting in EuroLeague play... 2010-11: Spent her first season with Familia Schio in the Italian league, averaging 10.2 points and 8.4 rebounds in 29 A1 league games... Appeared in 13 EuroLeague games, averaging 9.8 points and 8.2 rebounds per game... 2009-10: Played with Sparta&K MR in the Russian League, appearing in 13 Russian league games, averaging 8.1 points and 4.2 rebounds per game... 2009-09: Appeared in 33 games for Sparta&K, helping lead the team to the EuroLeague title... Averaged 11.0 points and 6.4 rebounds in 25.8 minutes per game... 2008-09: Appeared in 33 games for CSKA in the Russian League, averaging 8.5 points, 5.3 rebounds and 1.3 assists in 23.9 minutes per game... 2007-08: Played nine EuroLeague games with Good Angels Kosice (Slovakia)... Averaged 16.2 points, 8.1 rebounds and 1.0 assists in 34.1 minutes per game... 2006-07: Appeared in 10 EuroCup games with Good Angels Kosice (Slovakia)... Averaged 16.2 points, 10.6 rebounds and 3.3 assists in 34.6 minutes per game... 2006-07: Appeared in 10 EuroCup games with Good Angels Kosice (Slovakia)... Averaged 16.2 points, 10.6 rebounds and 3.3 assists in 34.6 minutes per game... 2006-07: Appeared in 10 EuroCup games with Good Angels Kosice (Slovakia)... Averaged 16.2 points, 10.6 rebounds and 3.3 assists in 34.6 minutes per game.... 2006-07: Appeared in 10 EuroCup games with Good Angels Kosice (

#### College

Graduated averaging 14.6 ppg and 9.7 rpg, as the school's career field goal percentage shooter (.580) and blocked shots leader (200)... Became the 10th Big Ten player to register more than 1,000 career points (1,835) and 1,000 career rebounds (1,217)... Earned Kodak All-American honors twice... Finalist for the 2005 Wooden Award, Naismith Award and Wade Trophy, named to the 2005 Associated Press All-America Second Team... Was selected as a member of the 2004 Final Four All-Tournament Team after setting an NCAA Tournament record with 75 rebounds... Honored with selections to the All-Big Ten First Team three times... Selected as the 2002 Big Ten Freshman of the Year, the first Gopher to earn the award.

#### Personal

Daughter of Terry and the late Bonnie McCarville... Has an older sister and three older brothers... Nicknames are "J-Mac" and "Nelly"... Majored in history... Grew up on a farm in Steven Points, WI and did not play on a basketball team until eighth grade... Favorite TV shows are The Simpsons and Family Guy... Has a mini pinscher named Loki... Plans to return to the farmlands of Wisconsin when her playing days are over... If she could have a super power, it would be to fly or be invisible.



**MEDIA GUIDE** 

MINNESOTA LYNX

AUGUSTUS BRUNSON HARRIS JARRY MCCARVILLE L. MOORE M. MOORE PETERS RODGERS WHALEN WRIGHT ADDITIONAL RIGHTS

### LINDSEY MOORE



 $\leq$ 

COLLEGE Nebraska '13 EXPERIENCE Rookie BIRTHDATE June 3, 1991 BIRTHPLACE Covington, Wash. DRAFTED 1st Round/12th overall (Minnesota) ACQUIRED 2013 WNBA Draft



#### **COLLEGE STATS**

**#00** 

HEIGHT 5-8 WEIGHT 153

**GUARD** 

	FIELD GOALS	<b>3-POINT FG</b>	FREE THROWS	REBOUNDS		
Year G-GS MIN	FG FGA PCT	FG FGA PCT	FT FTA PCT	OFF DEF TOT	AST STL TO	BLK PTS PPG
2009-10 34-34 952	59 162 .364	24 83 .289	62 89 .697	4 68 72	154 45 87	6 204 6.0
2010-11 31-31 1164	157 363 .433	49 143 .343	74 95 .779	13 104 117	183 31 136	5 437 14.1
2011-12 33-33 1074	163 383 .426	48 154 .312	145 177 .819	19 89 108	167 72 110	6 519 15.7
2012-13 34-34 1170	170 363 .468	52 136 .382	121 150 .807	17 105 122	195 60 91	5 513 15.1
Totals 132-132 4360	549 1271 .432	173 516 .335	402 511 .787	53 366 419	699 208 424	22 1673 12.7

AUGUSTUS BRUNSON HARRIS JARRY McCARVILLE L MOORE M. MOORE PETERS RODGERS WHALEN WRIGHT ADDITIONAL RIGHTS

# MEDIA GUIDE

#### Career Transactions Selected by Minnesota in the 1st round (12th overall) of the 2013 WNBA Draft.

#### College

2012-13: One of the nation's top point guards, Lindsey Moore played more minutes (4,360), started more games (132), and won more games (94) than any other Husker in history... A 2013 Nancy Lieberman Award finalist, Moore also earned AP honorable-mention All-America accolades... she was also a preseason candidate for the Wade, Naismith and Wooden national player-of-the-year awards... As a senior, Moore led Nebraska to its second NCAA Sweet 16 by averaging 15.1 points, 3.6 rebounds, 5.7 assists and 1.8 steals... She tied NU's season record with 195 assists while becoming the Huskers' career assist leader with 699... She finished 11th in scoring (1,673), ninth in steals (207) and fourth in career three-pointers (173) at Nebraska... Moore ranked among the top 15 players in the Big Ten in seven categories in 2012-13, including No. 1 in assist-toturnover ratio (2.14-to-1)... She ranked in the top 10 in field goal, three-point field goal and free throw percentage... Recorded her fifth career double-double with 20 points and 10 assists in NU's second-round win at No. 9 Texas A&M March 25... In the 2013 NCAA Tournament, Moore averaged 14.7 points, 5.3 rebounds and 7.7 assists... Moore, whose five career double-doubles included the only triple-double in school history, finishes her career with 25 20-point games, including a pair of 30-point efforts... 2011-12: As a junior, Moore was a member of the Naismith Midseason 32, before earning a spot on the Big Ten All-Tournament Team... She was also a second-team All-Big Ten choice... She ranked No. 2 in the Big Ten in assists (5.1 app), No. 5 in steals (2.2 spg) and No. 7 in the conference in scoring (15.7 ppg)... 2010-11: Moore earned honorable-mention All-Big 12 honors as a sophomore in 2010-11 after averaging 14.1 points, 3.8 rebounds and a team-leading 5.9 assists per game... She hit 49 three-pointers (.343... She was even better in Big 12 play, averaging 17.0 points, 3.9 rebounds and 5.9 assists... She scored a career-high 33 points against Kansas on Feb. 26, 2011... Moore also produced the first triple-double in school history with 12 points, a career-high 10 rebounds and a career-high-matching 11 assists on Jan. 2, 2011... 2009-10: As a freshman, she helped NU to a 32-2 record, advancing to the school's first NCAA Sweet 16... She earned Big 12 AllFreshman honors while helping the Huskers to the Big 12 regular-season title... She became the first freshman point guard in NCAA history to start every game for a team with an unbeaten regular season... She averaged 6.0 points, 2.1 rebounds and 4.5 assists in 2009-10.

#### Personal

Lindsey is the daughter of Rich and Amy Moore and was born June 3, 1991. She has two older sisters, Chelsea and Erin... Moore majored in communication studies at Nebraska, and during the summer of 2012 she worked as a student-assistant in the Nebraska Media Relations Office... she was a three-time selection to the Big 12 Commissioner's Honor Roll... Favorite color is lime green... Jason Kidd is Lindsey's idol... favorite holiday is Fourth of July... favorite foods are teriyaki and barbeque... favorite Disney movie is "The Little Mermaid"



16

### MAYA MOORE

#### NOTABLE

- WNBA Champion (2011)
- All-WNBA Second Team selection (2012)
- Olympic gold medalist (2012)

LJ

boost

**#23** 

**HEIGHT** 6-0

**WEIGHT** 176

**FORWARD** 

- WNBA All-Star (2011)
- WNBA Player of the Week (2012 2) Matched WNBA record with five three-pointers in a quarter
- (Sept. 17, 2012)
- 2011 WNBA Rookie of the Year
- First overall pick in 2011 WNBA Draft

#### **COLLEGE** Connecticut 'll **EXPERIENCE** WNBA - 2 Years BIRTHDATE June 11, 1989 BIRTHPLACE Jefferson City, Mo. High School Collins Hill High School (Suwanee, Ga.) DRAFTED 2011 1st Round/1st Overall (Minnesota) ACQUIRED 2011 WNBA Draft

#### **WNBA STATS**

Year 11/MIN 12/MIN Totals		MIN 951 1,011 <b>951</b>	FIE FG 164 199 <b>164</b>	ELD GOALS           FGA         PCT           374         .439           428         .465           374         .439	3- FG 58 73 58	POINT FG FGA PCT 157 .369 188 .388 157 .369	FR FT 63 87 63	EE TH FTA 80 99 80	.787 .879	<b>OFF</b> 57 71 <b>57</b>	EBOUN DEF 100 134 100	DS TOT 157 205 157	<b>AST</b> 90 124 <b>90</b>	<b>STL</b> 48 50 <b>48</b>	<b>T0</b> 50 62 <b>50</b>	BLK 16 22 16	<b>PTS</b> 449 558 <b>449</b>	<b>PPG</b> 13.2 16.4 <b>13.2</b>
PLA	YO	FFS	5															
			FIE	LD GOALS	3-	POINT FG	FR	EE TH	ROWS	R	EBOUN	DS						
Year	G-GS	MIN	FG	FGA PCT	FG	FGA PCT	FT	FTA		OFF	DEF	TOT	AST	STL	<b>TO</b>	BLK	PTS	PPG
11/MIN	8-8	223	38	83 .458	14	35.400	20	29	.690	19	28	47	18	8	15	5	110	13.8
12/MIN	9-9	297	51	119 .429	26	60.433	21	23		19	28	47	25	9	15	5	149	16.6
Totals	17-17	520	89	202 .441	40	95 .421	41	52	.788	38	56	94	43	17	30	10	259	15.2

#### **CAREER HIGHS**

Minutes:	42, Sept. 7, 2012 vs. Atlanta (20T)
FGM:	9 (4x), MR: Sept. 17, 2012 vs. Indiana
FGA:	19 (2x), MR: Aug. 28, 2012 vs. San Antonio
3-FGM:	6 (3x), MR: Sept. 17, 2012 vs. Indiana
3-FGA:	11 (2x), MR: Sept. 11, 2012 at Chicago
FTM:	11, July 12, 2012 vs. Tulsa
FTA:	12, July 12, 2012 vs. Tulsa
Off Rebs:	5 (3x), MR: Aug. 28, 2012 vs. San Antonio
Def Rebs:	10, Aug. 28, 2011 at San Antonio
<b>Rebounds:</b>	12 (3x), MR: Sept. 9, 2012 at San Antonio
Assists:	8, Aug. 31, 2012 vs. Tulsa
Steals:	7, Sept. 4, 2012 vs. Los Angeles
Blocks:	2 (8x), MR: Sept. 17, 2012 vs. Indiana
Points:	29, Sept. 17, 2012 vs. Indiana

AUGUSTUS BRUNSON HARRIS JARRY McCARVILLE L. MOORE M. MOORE PETERS RODGERS WHALEN WRIGHT ADDITIONAL RIGHTS

SCHEDULE / TABLE OF CONTENTS / 2013 ROSTER , PLAYERS / ADMINISTRATION / MEDIA / 2012 SEASON / 2012 PLAYOFFS / HISTORY / RECORDS / PLAYOFFS / PRESEASON / OPPONENTS / WNBA / COMMUNITY

17

### Career Transactions

Selected by Minnesota in the 1st round (1st overall) of the 2011 WNBA Draft... Signed on Apr. 14, 2011.

#### **WNBA** Career Capsule

2012: Concluded her second year in the WNBA as the Lynx' only player to start all 34 contests... Increased her averages and percentages in all nine major categories from her 2011 Rookie of the Year campaign, and joined Tamika Catchings as the only players to rank among the league's top 30 in every one... Tallied 16.4 ppg (11th), 6.0 rpg (14th), 3.6 apg (14th) and 1.47 spg (16th) while logging a team-high 29.7 mpg... Boosted that to 19.4 ppg, 7.5 rpg, 4.1 apg and 1.65 spg in 31.6 mpg over the final 17 games... Shot 46.5% from the floor. 38.8% from beyond the arc and 87.9% (4th in the WNBA) from the FT line: her 73 trevs made are the most by any Lynx player since Katie Smith had 78 in 2003... Collected six double-doubles; she was Minnesota's leading scorer 16 times, top rebounder six times and leader in assists on seven occasions... Scored her 1000th career point in the Sept. 23 finale at San Antonio... Tallied a career-high 29 points Sept. 17 vs. Indiana, matching a WNBA record by hitting five treys in the 3rd quarter... The Sept. 14 outing at Indiana was the third time she led the Lynx across the board (pts/reb/ast)... Named Western Conference Player of the Week twice (Aug. 20, Sept. 10)... Scored 19 of her 23 points after intermission Sept. 7 vs. Atlanta, adding a career-best 12 rebounds in a career-high 41:47... Her seven steals Sept. 4 vs. Los Angeles tied the franchise record; she handed out a career-high eight assists Aug. 31 vs. Tulsa... Scored 28 points July 12 vs. Tulsa, including a club-record 19 in the 2nd quarter; her 11-for-12 effort from the FT line marked career highs in both categories... Swiped five steals June 23 vs. Chicago, and poured in 26 points June 9 at Tulsa, the first of nine 20+ outings... 2011: Started all 34 games during her first season in Minnesota, the WNBA's only rookie to accomplish that feat... Collected 13.2 ppg, 4.6 rpg and 2.6 apg while playing 28.0 mpg; she also ranked 12th in the WNBA in steals (1.41 spg)... Shot 43.9% from the field, 36.9% (58-for-157) from three-point range and 78.8% from the FT line; her accuracy climbed to 49.0% (71-for-145) -- 45.5% (30-for-66) from beyond the arc -- over the final 14 games... Was the Lynx' top scorer seven times, with 23 double-figure nights and five 20+ outings... Scored a game-high 19 points Sept. 4 at New York, one of seven times she led... Named the WNBA's Rookie of the Month for both July and August... Registered her first career double-double Aug. 28 at San Antonio, totaling 19 points and a season-high 12 rebounds... Pumped in a season-high 28 points Aug. 9 at Phoenix; she tied Tamika Catchings' WNBA record by shooting 6-for-6 from beyond the arc... Also swiped five steals at Phoenix, a team season best... Played a season-high 34:51 Aug. 2 vs. Phoenix... Started the 2011 WNBA All-Star Game on July 23 in San Antonio, totalino 10 points and three assists... Dealt a season-high six assists July 29 vs. Seattle, and had nine rebounds July 16 vs. Seattle; Minnesota went 11-0 when she grabbed 6+ boards... Netted 26 points July 9 vs. Connecticut; her six three-pointers were one short of Katie Smith's club single-game record (at Seattle, June 14, 2003)... Named the 2011 winner of the Honda-Broderick Cup on June 27, the second straight year she's been honored.

#### Playoffs

2012: Áveraged 16.6 points, 5.2 rebounds and 2.8 assists in nine postseason games... Shot 43.3% from three-point range and 91.3% from the free-throw line... Scored 20+ points four times in the postseason, including a postseason-high 23 against Indiana in Game 2 of the WNBA Finals... 2011: In her first postseason appearance, averaged 13.8 points and 5.9 rebounds per game as the Lynx won the 2011 WNBA Championship... Started all eight contests, reaching double-figures scoring in seven games, including scoring 20+ points once... Drained six-of-eight three pointers in game two of the Western Conference Finals to lead the Lynx to their first ever WNBA Finals appearances.

#### International

2012: Earned a gold medal at the 2012 Summer Olympics in London; she averaged 9.0 ppg (46.4%) and 5.6 rpg in eight games (five starts) for Team USA... 2011: Participated in the USA Basketball Women's National Team May Training Camp in Las Vegas... The lone collegiate player on the 2010 Gold Medal Winning United States FIBA World Championship Team... Extensive history with USA Basketball began in 2006 when she captured the Gold Medal at the FIBA Americas U18 Tournament... Also won Gold at the 2009 World University Games and the 2007 FIBA U19 World Championships.

#### Overseas

**2012-13**: Won the WCBA (China) championship with the Shanxi Flame in their first year of existence... Averaged 38.7 points, 12.6 rebounds, 4.5 assists, 3.6 steals in 28 games... Scored 60 points with 13 rebounds on Nov. 10 against Yunnan... Topped the 50-point mark four times during the winter... Recorded a triple double on Feb. 2 in the WCBA Finals, scoring 43 points, grabbing 12 rebounds and dishing out 11 assists... **2011-12**: Spent her first winter overseas playing with Ros Casares Valencia in the Spainish LFB... Appeared in 10 games with Ros Casares during EuroLeague play, averaging 12.7 points and 6.2 rebounds per game... Shot 44.8 percent in the field, including 91.7 percent from the free-throw line... Won the EuroLeague title, defeating Rivas Ecopolis 2-0 in the finals... Appeared in 20 games with Ros Casares during LFB play... Averaged 13.1 points, 4.2 rebounds and 3.1 assists in 22.5 minutes per game... Shot 50.0 percent from the floor and 45.3 percent from three-point range during LFB play... Went undefeated in Spanish League play, including defeating Perfumerias Avenida Salamanca for the Spanish League title.

#### College

UConn's career scoring leaders with a total of 3,036 points - surpassing Tina Charles' total of 2,346 on Dec. 5, 2010... Trophy case includes three Wade Trophy Awards (given annually to the nation's best player), two Wooden and Naismith Awards and two National Championship trophies... Became just the second player in NCAA history to be named an All-American four times... Captained the UConn women to an astounding 90 consecutive victories - a total that broke the NCAA record for consecutive wins without a loss... Finished career an incredible 150-4, setting the all-time NCAA mark for career wins - male or female... Shot over 50.0 percent from the floor in each of her four seasons with Connecticut and made 311 three-pointers over her career - second most in school history... Scored at least 20 points 76 times and 30 or more points 12 times in her career... Honored as the 2010 CoSIDA Academic All-American of the Year and as the 2010 BIG EAST Scholar-Athlete of the Year... Moore was also honored as a CoSIDA Academic All-American in 2008-09... Became only the second freshman all-time to be honored as an AP First Team pick in 2007-08... Named to the 2009 WBCA Classic All-Tournament Team as a junior... Honored as the Most Outstanding Player of the 2010 NCAA Tournament and selected to the All-NCAA Tournament Team in 2009... Named Most Outstanding Player of the 2010 NCAA Dayton Regional and of the 2009 NCAA Trenton Regional... Broke the UConn single-season scoring record with her total of 754 points as a sophomore - besting Kara Wolters' previous record total (694)... A multi-dimensional player who can play any position on the floor... Named 2007-08, 2008-2009 and 2010-11 BIG EAST Player of the Year... Moore was the first freshman ever to be named BIG EAST Player of the Year in 2007-08... 2009 BIG EAST Tournament Most Outstanding Player... Has 50 doubledoubles... Has registered double-figure points in 149 of 154 career games... Became the fastest player to reach the 2,000-point milestone in UConn history and the first junior to do so with 16 points vs. Syracuse (3/7/10)... Became the fastest player to reach the 1,000-point milestone in UConn history, doing so in her 55th career game with 40 points vs. Syracuse (1/17/09), besting previous record of 63 games held by Svetlana Abrosimova... Set UConn and BIG EAST single-game records with 10 three-point field goals vs. Syracuse (1/17/09)... Owns BIG EAST Freshman scoring record with 678 points besting Tamara James (Miami, Fla.) previous BIG EAST freshman record total of 650... The consensus 2007 National High School Player of the Year... Earned the Naismith following both her junior and senior prep seasons, becoming only the second two-time winner of the award... Named as the 2008 Atlanta Sports Awards High School Athlete of the Year... Graduated from high school with a 4.0 grade point average... Two-time McDonald's All-America selection.

MINNESOJA LYNX

**MEDIA GUIDE** 

#### Personal

Born on June 11, 1989 in Jefferson City, Mo.... The daughter of Mike Dabney, a guard on the Rutgers University men's basketball team that reached the final four 1976, and Kathryn Moore... A Sports Media major at Connecticut... Had her first exposure to basketball at the age of three when mother, Kathryn, mounted a hoop on the back door of their apartment to prevent her from running around the apartment.

### **DEVEREAUX PETERS**

#### NOTABLE

ALDING

 Third overall pick in the 2012 WNBA Draft Led all rookies in field goal percentage (56.0%)

### **EXPERIENCE** WNBA - 1 Year

**COLLEGE** Notre Dame '12

**BIRTHDATE** October 8, 1989

REBOUNDS

FG FGA PCT FG FGA PCT FT FTA PCT OFF DEF TOT AST STL TO BLK PTS PPG

--- 36 51 .706 44 69 113 33

0 0 --- 36 51 .706 44 69 113 33 14 39 23

**BIRTHPLACE** Chicago

High School Fenwick High School (Oak Park, III.) DRAFTED 2012 1st Round/3rd Overall (Minnesota) ACOUIRED 2012 WNBA Draft

14 39

23

#### **CAREER HIGHS**

158 5.3

158 5.3

Minutes:	33, Sept. 21, 2012 at Phoenix
FGM:	6 (2x), MR: Sept. 20, 2012 at Los Angeles
FGA:	10, June 21, 2012 vs. New York
3-FGM:	
3-FGA:	
FTM:	6, June 21, 2012 vs. New York
FTA:	8, June 6, 2012 vs. Seattle
Off Rebs:	5 (3x), MR: Sept. 21, 2012 at Phoenix
Def Rebs:	8 (2x), MR: Sept. 20, 2012 at Los Angeles
<b>Rebounds:</b>	13, Sept. 20, 2012 at Los Angeles
Assists:	6, Sept. 21, 2012 at Phoenix
Steals:	2 (5x), MR: Sept. 20, 2012 at Los Angeles
Blocks:	4, Sept. 21, 2012 at Phoenix
Points:	18, June 21, 2012 vs. New York

#### **PLAYOFFS**

**WNBA STATS** 

G-GS MIN

12/MIN 30-2 424

30-2

424

Year

Δ

**HEIGHT** 6-2

**WEIGHT** 167

**FORWARD** 

Totale

FIELD GOALS

61 109 .560

61 109 .560

3-POINT FG

0

			FIE	LD GO	ALS	3-	POIN	r FG	FRI	EE TH	ROWS	R	EBOUN	DS							Stea
Year	G-GS	MIN	FG	FGA	PCT	FG	FGA	PCT	FT	FTA	PCT	<b>OFF</b>	DEF	TOT	AST	STL	<b>TO</b>	BLK	PTS	PPG	Bloc
12/MIN	9-0	62	5	12	.417	0	1	.000	2	3	.667	5	11	16	3	4	6	5	12	1.3	
Totals	9-0	62	5	12	.417	0	1	.000	2	3	.667	5	11	16	3	4	6	5	12	1.3	Poir

FREE THROWS

AUGUSTUS BRUNSON HARRIS JARRY McCARVILLE L. MOORE M. MOORE PETERS RODGERS WHALEN WRIGHT ADDITIONAL RIGHTS 19

#### **Career Transactions**

Drafted by Minnesota in the 1st round (3rd overall) of the 2012 WNBA Draft... Signed on April 29, 2012.

#### WNBA Career Capsule

**2012:** Finished her rookie WNBA season by appearing in 30 games, missing three (July 7-12) due to a broken left hand suffered July 5 at Los Angeles... Averaged 5.3 ppg and 3.8 rpg while logging 14.1 mpg; she led all rookies in FG accuracy (56.0%) and shot 70.6% from the FT line... Reached double figures in three of the final five contests (seven total), averaging 10.4 ppg (57.4%), 9.0 rpg and 2.00 bpg in 28.6 mpg in those five... Made her first start of the year Sept. 21 at Phoenix, leading the Lynx in rebounds and assists (a season-high six); her four blocks match a team season high... Collected her first double-double (17 points/13 rebounds) on Sept. 20 at Los Angeles; the rebound total equals the most by any Lynx player aside from Rebekkah Brunson since 2008... Dealt 23 assists after the Olympic break (4.1 per 40), and shot 62.5% (25-for-40) from the floor in her final seven contests... Hauled down nine rebounds July 1 at San Antonio, and tallied a season-high 18 points June 21 vs. New York... Committed five TOs June 23 vs. Chicago... Added 14 points and four assists June 6 vs. Seattle.

#### Playoffs

2012: Appeared in all nine games for the Lynx, averaging 1.3 points and 1.8 rebounds in 6.9 minutes per game.

#### International

**2011:** Made USA Basketball debut in summer of 2011 with USA World University Games Team, helping pace the United States to a 6-0 record and the gold medal at World University Games in Shenzhen, China... Had an impressive showing as the leading American scorer off the bench (and fourth overall) with 10.0 points per game... Fourth on the team in rebounding (5.3 rpg.), and ranked among the top 10 in the entire tournament in field goal percentage (fifth at .560, second-best on team) and blocked shots (ninth with team-high 1.0 bpg).

#### Overseas

2012-13: Appeared in seven games for Gesam Gas Lucca in LegA (Italy), averaging 10.9 points and 9.1 rebounds per game... Averaged 2.4 steals and 0.9 blocks per game.

#### College

Only fourth player in last 10 years (2001-02 through 2011-12) to have multiple seasons with 60 blocks, 60 steals and 60 assists, joining Tennessee's Candace Parker (2006-07 and 2007-08), Minnesota's Janel McCarville (2003-04 and 2004-05) and Appalachian State's Anna Freeman (2009-10 and 2011-12)... First Fighting Irish player to register 1,000 points, 500 rebounds, 200 blocks, 200 steals and 200 assists in her career... Appears in the top 10 on five of Notre Dame's career statistical lists — blocked shots (2nd - 227), rebounds (5th - 937), field goal percentage (7th - .550), steals (9th -222) and double-doubles (9th - 23)... Stands 17th in school history with 1,319 career points... 2011-12: Only player in country (and just the second in the past decade) to register 75 blocks, 75 steals and 75 assists in a single season — other to accomplish this was Tennessee's Candace Parker in 2007-08 (Duquesne's Damian Saunders was only men's player to have a 75-75-75 season in last 10 years, doing so in 2009-10)... Her 363 total rebounds are second-most for one season in school history (368 by Katryna Gaither in 1996-97)... Only BIG EAST player to rank among top 10 in conference in the three major defensive categories this season — first in rebounding/42nd in nation (9.3 rpg.) third in blocked shots/40th in nation (2.0 bpg) and 10th in steals (2.0 spg)... Registered four games with 15 points & 15 rebounds and seven 15-rebound games (both tying school records first set in 1977-78)... 2010-11: Ranked third on team in scoring (career-high 11.9 ppg) and tops in rebounding (7.5 rpg), blocks (1.7 bpg; 68 total), field goal percentage (.593; fifth in nation) and double-doubles (career-high 10; most by ND player since 2003-04)... Fourth in steals (1.7 spg.; 66 total)... Only player in the nation with 65 blocks and 65 steals on the season... Joined Connecticut's Maya Moore as the only players to rank in top 15 in BIG EAST in three major defensive categories of rebounds, blocks and steals... 2009-10: Got late start to season while finishing rehabilitation protocol from her second knee surgery... Played in 25 games... Logged 6.7 points per game... Ranked second on team in rebounding (5.6 rpg) and led team in blocks (1.2 bpg)... 2008-09: Appeared in three games (one start), averaging 7.3 points and 4.3 rebounds per game with .688 field goal percentage and six blocks (2.0 per game)... Injured left knee at Boston College, later diagnosed as season-ending torn anterior cruciate ligament (ACL)... Played in less than 30 percent of team's games and thus did not lose a year of athletic eligibility... Underwent successful two-part corrective surgery in February and May 2009... 2007-08: Saw action in 23 games (two starts), averaging 9.0 points and 5.6 rebounds per game with team-leading 1.96 blocks per game, and .522 field goal percentage... Posted 45 blocks, the third-highest total ever by an Irish freshman... Made college debut vs. Miami (Ohio), coming off the bench to register six points, eight rebounds and game-high five blocks in 15 minutes... Scored 11 points and grabbed five rebounds in 13 minutes vs. No. 15 Pittsburgh on Feb. 10 before suffering left knee injury at 13:44 mark of second half; injury later confirmed to be a season-ending torn anterior cruciate ligament (ACL)... Underwent successful corrective surgery in April 2008.

#### Personal


Born Oct. 8, 1989, in Chicago... First name pronounced DEV-er-OH... Daughter of Denise Gladden-Peters and R. Delacey Peters, Jr... Uncle, Tom Seabron, was defensive end/linebacker on Michigan football team (1975-78) and later was chosen by San Francisco 49ers in fifth round of 1979 National Football League draft... Received her bachelor's degree in film, television & theater from Notre Dame's College of Arts and Letters in May 2011.



**MEDIA GUIDE** 

MINNESOTA LYNX





### TA'SHAUNA "SUGAR" RODGERS

HEIGHT 5-11 COLLEGE Georgetown '13 EXPERIENCE Rookie BIRTHDATE Dec. 8, 1989 BIRTHPLACE Suffolk, Va. DRAFTED 2nd Round/14th Overall (Minnesota) ACQUIRED 2013 WNBA Draft



#### **COLLEGE STATS**

	FIELD GOALS	<b>3-POINT FG</b>	FREE THROWS	REBOUNDS		
Year G-GS MIN	FG FGA PCT	FG FGA PCT	FT FTA PCT	OFF DEF TOT	AST STL TO	BLK PTS PPG
2009-10 33-32 1015	199 503 .396	83 249 .333	99 127 .780	40 80 120	62 60 68	7 580 17.6
2010-11 35-35 1130	225 556 .405	96 276 .348	107 129 .829	59 112 171	85 90 112	9 653 18.7
2011-12 31-31 971	189 551 .343	78 266 .293	118 144 .819	59 109 168	54 71 75	13 574 18.5
2012-13 31-30 1165	236 649 .364	89 279 .319	150 198 .758	52 163 215	127 105 145	14 711 22.9
Totals 130-128 4281	849 2259 .376	346 1070 .323	474 598 .793	210 464 674	328 326 400	43 2518 19.4

AUGUSTUS BRUNSON HARRIS JARRY McCARVILLE L. MOORE M. MOORE PETERS RODGERS WHALEN WRIGHT ADDITIONAL RIGHTS

#### **Career Transactions** Selected by Minnesota in the 2nd round (14th overall) of the 2013 WNBA Draft.

#### College

2012-13: A team captain... Unanimous Preseason First Team All-BIG EAST, Wooden Award Top 30, Wade Watch List Nominee... Led Georgetown with 35 points going 9-of-10 at the line and hitting four three's as well as notching four boards and five steals in the win at No. 11/10 Delaware... Named to the Naismith Award Early Season Watch List... Named the BIG EAST Player of the Week twice... Tallied the first triple-double in program history with 33 points, 12 boards and 12 assists as well as six steals in the BIG EAST win at Providence... Named First Team All-BIG EAST for the fourth-consecutive season... Scored 42 points in a BIG EAST Tournament loss against Villanova to notch her career high and set the tournament record for points in a game ... 2011-12: Started and appeared in 31 games for the Hoyas... Led Georgetown in scoring with 18.5 ppg and ranked third in rebounding with 5.4 rpg... Had a team-best 71 steals and was second in assists with 54... Made 78 three-pointers on the year and averaged 31.3 minutes per game... Shot 81.9 percent at the charity stripe... Named Honorable Mention All-American for the third-consecutive year by the AP and WBCA... A team captain... A unanimous First Team All-BIG EAST Honoree... Named WBCA Regional All-American... 2010-11: Invited to the Team USA World University Games Trials... Earned Honorable Mention All-America by State Farm Coaches Association and the Associated Press... Named a team captain... Earned a spot on the Preseason "Wade Watch" List... A First Team All-BIG EAST Preseason unanimous selection... Started in all 35 games and led Georgetown in scoring with 18.7 ppg which also ranked her second in the conference... Had a squad-high free throw percentage with .829 and led Georgetown with 2.7 3-pointers per game... Moved into 14th on the GU all-time scoring list with 1.233 career points, also ranks fourth in 3pointers (179), ninth in three-point percentage (.341), fourth in free throw percentage (.805) and 21st in steals (150)... Became the program record holder for points in a season with 653... Broke her own mark for treys in a season with 96... Earned BIG EAST Player of the Week on November 29, also named ECAC Player of the Week... Named to the Wooden Top 20... Named the BIG EAST Player of the Week after wins against West Virginia and Seton Hall, also earned ECAC Player of the Week... Named First Team All-BIG EAST by a unanimous decision... 2009-10: Named Honorable Mention All-American after an outstanding freshman season... Also earned First Team All-BIG EAST, BIG EAST Rookie of the Year and BIG EAST All-Rookie Team... Led the Hoyas in scoring with 17.6 ppg as well as 3.6 rpq... Holds the program record for threes in a season with 83... Shot 78 percent from the line... Named the BIG EAST Rookie of the Week after averaging 27.0 ppg against Central Michigan and Wofford... Earned second BIG EAST Rookie of the Week award after the win over NC State marking the first player of the season to earn multiple weekly honors... Was the BIG EAST Rookie of the Week after defeating Clemson and Syracuse marking her third for the season... Earned her fourth BIG EAST Rookie of the Week award after the Providence and Louisville weeks.

#### Personal

Full name is Ta'Shauna Rodgers, but goes exclusively by "Sugar"... Born in Suffolk, Virginia on Dec. 8, 1989.



### LINDSAY WHALEN

#### NOTABLE

WNBA Champion (2011)

boost

#13

**HEIGHT** 5-9

**WEIGHT** 161

**GUARD** 

7

- All-WNBA First-Team selection (2011, 2008)
- All-WNBA Second-Team selection (2012)
- Olympic gold medalist (2012)
- WNBA All-Star (2011, 2006, 2004)
- WNBA Player of the Week (2010 1, 2008 2, 2007 1, 2005 1)
- WNBA Peak Performer for assists (2012, 2011, 2008)
- WNBA Player of the Month (August 2011)
  Lynx franchise leader for assists (561)
- Single-season franchise record holder for assists (199)
- Ongle Scason tratemost record noter for assists (199)
   One of six players in WNBA history with 3,000 points, 1,000 rebounds
- and 1,000 assists in a career

### COLLEGE Minnesota '04

**EXPERIENCE** WNBA - 8 Years

BIRTHDATE May 9, 1982

BIRTHPLACE Hutchinson, Minn.

**HIGH SCHOOL** Hutchinson High School (Hutchinson, Minn.)

DRAFTED 20041st Round/4th Oerall (Connecticut)

ACQUIRED Trade with Connecticut (January 12, 2010

#### WNBA STATS

			FIE	LD GO	ALS	3-POINT FG FREE THROWS			R	EBOUN	DS										
Year	G-GS	MIN	FG	FGA	PCT	FG	FGA	PCT	FT	FTA	PCT	OFF	DEF	TOT	AST	STL	TO	BLK	PTS	PPG	
04/CONN	31-30	946	83	183	.454	20	57	.351	89	122	.730	21	69	90	148	39	94	0	275	8.9	
05/CONN	34-34	1047	135	290	.466	16	46	.348	125	156	.801	29	99	128	172	42	89	2	411	12.1	
06/CONN	33-33	861	88	226	.389	8	62	.129	112	124	.903	17	105	122	153	34	79	2	296	9.0	
07/CONN	34-34	1,040	156	333	.468	18	86	.209	124	158	.785	33	129	162	169	73	75	3	454	13.4	
08/CONN	31-31	908	141	306	.461	27	80	.338	126	157	.803	33	141	174	166	45	58	1	435	14.0	
09/CONN	34-34	1,000	141	328	.430	22	83	.265	115	129	.891	40	116	156	156	43	63	5	419	12.3	
10/MIN	33-33	1,110	134	327	.410	15	66	.227	133	148	.899	31	100	131	184	46	76	5	416	12.6	
11/MIN	34-34	956	179	350	.511	17	42	.405	89	122	.730	30	89	119	199	37	75	5	464	13.6	
12/MIN	33-33	891	148	293	.505	13	26	.500	72	99	.727	30	107	137	178	23	68	6	381	11.5	
Totals29	7-296	8,765 1	1,205 2	2,636	.457	156	548	.285	9851	,215	.811	264	<b>955</b> 1	,2191	,525	382	677	29	3,551	12.0	

PLA	YO	FFS	5															
			FIE	ELD GOAL	LS	3-	POINT FG	FR	EE THROWS	R	EBOUN	DS						
Year	G-GS	MIN	FG	FGA I	PCT	FG	FGA PCT	FT	FTA PCT	OFF	DEF	TOT	AST	STL	<b>TO</b>	BLK	PTS	PPG
04/CONN	8-8	255	30	65.4	462	4	11 .364	43	53 .811	5	13	18	41	11	17	3	107	13.4
05/CONN	7-7	220	19	57.3	333	3	15 .200	37	48 .771	6	18	24	23	6	20	1	78	11.1
06/CONN	5-5	154	19	56.3	339	7	21 .333	18	25 .720	3	16	19	11	4	18	1	63	12.6
07/CONN	3-3	110	14	43 .3	326	3	13.231	9	10.900	2	19	21	15	1	11	0	40	13.3
08/CONN	3-3	90	12	30.4	400	1	12.250	13	15 2867	3	11	14	12	4	7	0	40	13.3
11/MIN	8-8	256	38	82.4	463	2	7.286	18	22 .818	8	21	29	30	12	20	4	96	12.0
12/MIN	9-9	278	45	103 .4	437	3	9.333	27	31 .871	10	24	34	38	9	24	0	120	13.3
Totals	43-43	1,363	177	436	25	25	88 .284	165	204 .809	37	122	159	170	47	117	9	544	12.7

**CAREER HIGHS** 

-	
Minutes:	42, Aug. 7, 2010 at Chicago
FGM:	13, July 24, 2007 vs. Detroit
FGA:	19, July 31, 2011 at San Antonio
3-FGM:	4, July 26, 2005 vs. Indiana
3-FGA:	7, June 6, 2009 vs. Washington
FTM:	13, July 13, 2008 at Washington
FTA:	16, July 13, 2008 at Washington
Off Rebs:	6, Sept. 17, 2012 vs. Indiana
Def Rebs:	10, June 17, 2007 vs. Chicago
Rebounds:	12, June 7, 2009 at New York
Assists:	13, June 27, 2004 at Detroit
Steals:	5 (4X), MR: June 16, 2009 at Chicago
Blocks:	2 (2X), MR: Sept. 4, 2011 at New York
Points:	33 (2X), MR: July 13, 2008 at Washing



23

#### **Career Transactions**

Chosen by Connecticut in the 1st round (4th overall) of the 2004 WNBA Draft... Re-signed by Connecticut to a three-year contract on Feb. 19, 2008... Acquired from Connecticut on Jan. 12, 2010, along with a 1st-round pick (2nd overall) in the 2010 WNBA Draft, in exchange for Renee Montgomery and a 1st-round pick (1st overall) in the 2010 WNBA Draft... Re-signed by Minnesota to a three-year contract on Aug. 12, 2010.

#### WNBA Career Capsule

2012: Completed her ninth WNBA season (third with the Lynx) by leading the league in assists for the second straight year (5.4 apg)... Started 33 games, missing the Sept. 20 contest at Los Angeles due to illness; it was her first DNP since June 6, 2010 vs. Indiana... Contributed 11.5 ppg and 4.2 rpg in 27.0 mpg, the league's leading rebounder among point guards... Topped 50% from the floor for the second straight year (50.5%), ranking 9th in the WNBA; she went 13-for-26 from three-point range, but hit a career-low 72.7% from the FT line... Moved past Katie Smith atop the Lynx' all-time assist leader board Aug. 19 vs. Tulsa, and dealt her 1500th career assist Sept. 9 at San Antonio... Led Minnesota with eight rebounds Sept. 17 vs. Indiana (including a career-high six on the offensive end)... Sank the game-winning basket with :01.6 to play Sept. 14 at Indiana, her second buzzer-beater this year (May 30 at Washington) and third for the Lynx... Snagged nine rebounds Sept. 7 vs. Atlanta, her high total in a Lynx uniform; she also logged a season-high 38:20... Totaled 76 ast/22 TOs in 14 games following the Olympic break (3,45-to-1), finishing 2nd in the league overall (2,62-to-1)... Chipped in 19 points Aug. 31 vs. Tulsa, the third time she's led... Led all scorers with 25 points June 23 vs. Chicago, her second 20+ effort... Put in 29 points June 15 at Phoenix, the most by any Lynx player since Seimone Augustus' 36-point effort in 2010... Dished 10 assists June 9 at Tulsa, her lone double-figure performance of the year; Minnesota went 14-0 when she handed out 6+ assists... 2011: Wrapped up her eighth WNBA season and second with the Lynx by starting all 34 games... Averaged 13.6 ppg, 3.5 rpg and a careerbest (and league-leading) 5.9 apg while playing 28.1 mpg... Shot a career-high 51.1% from the floor -- good for 8th in the league, and tops among guards... Her 199 assists for the season broke her own franchise record of 184 set a year ago; she ranked 2nd in the WNBA in assist/TO ratio (2.65-to-1)... Netted the third 20-point/10-assist outing of her career (all with the Lvnx) on Sept. 8 vs. Chicago: it's the first time in WNBA history a player has tallied 20+ points. 10+ assists and zero turnovers in a game... Chosen Western Conference Player of the Month for August, the first such honor of her career... Scored her 3000th career point Aug. 9 at Phoenix, becoming the sixth player in league history with 3000 points, 1000 rebounds and 1000 assists... Sank the game-winning jumper with :01.5 to play July 31 at San Antonio, capping a 23-point effort that saw her register season highs in rebounds (seven) and steals (four)... Netted four points, five rebounds and six assists in the 2011 WNBA All-Star Game, held July 23 in San Antonio... Grabbed her 1000th rebound July 16 vs. Seattle... 2010: Completed her seventh season in the WNBA (first with the Lynx) by starting 33 games, missing the June 6 contest vs. Indiana due to illness... Averaged a thencareer-high and then-franchise-record 5.6 apg (ranking 3rd in the league), breaking the previous mark of 4.4 apg shared by Teresa Edwards (2003) and Noelle Quinn (2007)... Led the Lynx with 21 points and 12 assists Aug. 15 vs. San Antonio, her second career 20+ point/10+ assist effort (both this year) and fourth double-double of the season... Tallied season highs of 27 points and 12 assists Aug. 3 vs. Connecticut, one of six times she was Minnesota's top scorer... Named Western Conference Player of the Week for Aug. 2-8. the fifth such honor of her career... Played for the WNBA Stars in the 2010 "Stars at the Sun" contest July 10 in Uncasville, Conn.... Scored her 2500th career point July 24 vs. Phoenix, and registered the 1000th assist of her career June 10 at Phoenix... Saw her season-opening run of 41 consecutive made FTs ended June 4 at Tulsa; including last year, the streak reached 54 (the 2nd-longest in league history)... 2009: Started all 34 games for the Sun in 2009, averaging 11.6 points, 4.2 rebounds, 4.9 assists and 1.4 steals in 29.4 minutes per game... Connected on .430 percent of her shots and shot .891 percent from the line... Her 4.6 assists per game was good for fifth-best in the league... Hauled in career-best 12 rebounds on June 7th. 2009 vs. New York... 2008: Narrowly edged for league MVP (276.79-242.08) by Los Angeles rookie Candace Parker in closest vote ever after most complete season of her career... Became just the second player in league history to average at least 10 points, five rebounds and five assists for a season, joining Nikki Teasley... Led the WNBA in assists average with 5.4 per game... Set new single-season career highs for made field goals (141), made threes (26) and made free throws (126)... Became the all-time franchise assist leader on July 1st, collecting her 738th assist to pass Shannon Johnson... Reached 800 career assists against Chicago (9/5)... Tied her career-high with 33 points at Washington (7/13)... Had 23 double-figure games, including 12 straight to open the season... Scored her 1,500th career point against New York (5/30)... 2007: Led the league in total assists (169)... Finished tied for the league lead in assist average (5.0) with Becky Hammon despite playing six more games... Averaged a career-best 13.4 points per game... Set new single-season highs for steals (73). rebounds (162), defensive rebounds (129), offensive rebounds (33) and made field goals (156)... Scored a career-high 33 points against Detroit (7/24), the most points ever scored by a Sun player in regulation... Set a franchise mark for made field goals (13) in the same game... Collected her 500th career assist at Minnesota (6/13)... Scored her 1000th career point in the season opener at Washington (5/19)... Registered the fourth double-double of her career with 12 points and 10 rebounds against Chicago (6/17)... Ranked 10th or higher in the WNBA in 12 different statistical categories... 2006: Played limited minutes through the early part of the season after undergoing surgery to repair ligaments in her left ankle on January 10th... Assist average (4.6) was fourth best in the WNBA... Free throw percentage of 90.3 was a career high and the third best in the league... Made first career start in the WNBA All-Star game... Had a careerhigh 105 defensive rebounds... 2005: Followed up a productive rookie season with improvement in almost every statistical category... Led the team with career highs in assists (172), made free throws (125) and free throw attempts (156)... Assist total was the second best single-season total in franchise history... Became the first Sun player since Nykesha Sales (July 2004) to have consecutive 20-point games... Earned the first WNBA Player of the Week Award of her career on June 27th... Underwent surgical procedure during the 2005 off-season (1/10/06) to tighten ligaments in her left ankle... 2004: Voted by fans onto the 2004 WNBA All-Star roster... Started 30 of 31 games she played in, missing three due to a strep throat... Ranked fifth in WNBA, first among rookies, in assist average (4.8)... Ranked sixth in WNBA in assist total (148)... Set a single-game franchise record with 13 assists at Detroit (6/27), while scoring 10 points for her first WNBA double-double... Set franchise records for most assists in two consecutive games (23), three consecutive games (30) and four consecutive games (40).

#### Playoffs

#### International

2012: Helped Team USA win gold at the 2012 Summer Olympics in London; she averaged 8.0 ppg (53.3%) and 2.4 apg in eight outings... 2011: Participated in the USA Basketball Women's National Team May Training Camp in Las Vegas... 2010: Captured the Gold Medal at the 2010 FIBA World Championship for Women... In nine games with Team USA, averaged 5.9 points, 2.1 rebounds and 1.6 assists per game... 2009: Named to the U.S. Women's Fall Training Camp roster but could not participate due to injury... 2003: Member of the 2003 USA World Championship for Young Women team that won the gold in Croatia... 2002: Won gold medal as member of the 2003 USA World Championship for Young Women team.

#### **Overseas**

2012-13: Spent her first season in Turkey with Galatasaray... Appeared in 14 TKBL games, averaging 14.4 points, 5.1 assists and 4.9 rebounds per game while shooting 56.9% from the floor... Played in 10 EuroLeague games with Galatasaray, averaging 13.6 points, 4.4 assists and 5.1 rebounds per game... 2011-12: Won the Czech Cup with USK Praha... Appeared in 23 games in the Czech League, averaging 13.7 points, 4.5 rebounds and 2.4 assists per game on 64.2 percent shooting... Appeared in six EuroLeague games with USK Praha, averaging 8.2 points and 5.8 rebounds in 27.2 minutes per game... 2010-11: Spent her fourth consecutive winter in Prague playing for USK Praha... Averaged 11.2 points, 4.2 rebounds and 3.4 assists in 33 Domestic League games... Played in 13 EuroLeague games, averaging 13.2 points, 5.0 rebounds and 4.6 assists per game... 2009-10: Spent third-straight winter in Prague, returning to play for USK Praha... Averaged 11.1 points, 3.7 rebounds and 2.4 assists per game in 25 Czech League games... Also led USK to EuroLeague playoffs, tallying 15.6 points, 4.8 rebounds and 2.7 assists in 12 apperacnes... 2008-09: Returned to Prague for the 2008-09 off-season... Was a EuroLeague All-Star... 2007-08: Played for USK Blex Praha in Prague, Czech Republic during the 2007-08 offseason... Named to the EuroLeague All-Star team... 2006-07: Spent the 2006-07 off-season playing for UMMC in Ekaterinburg, Russia.

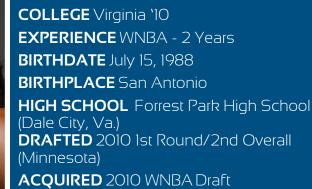
#### College

Galvanized state of Minnesota behind the women's program, which rose to national prominence during her storied career... Average attendance at women's basketball games grew from 1,087 during her freshman season to 9,866 her senior year... Became Minnesota's all-time leading scorer on January 25, 2004 against Michigan State, surpassing 1994 Wade Trophy Winner Carol Ann Shudlick... Finished career with 2,285 points, fifth-best in Big Ten history... Holds Minnesota career records in points, scoring average, games in double figures, free throws made and free throw percentage... Also among top-10 leaders in field goals made, field goal attempts, field goal percentage, three-pointers made, three-pointers attempted, three-point field goal percentage, free throws attempted, assists and steals... Shares Minnesota's single-game record for free throw percentage (14-14 vs. Creighton on 12/4/03)... Only four-time team MVP in school history... Was a two-time Wade Trophy Finalist (2004, 2003)... Two-time Naismith Award Finalist (2004, 2003)... As a senior, was a Kodak All-American First Team, USBWA All-American Second Team and an AP All-American Second Team.... First Golden Gopher to earn All-American honors in three different seasons... Led Minnesota to its first-ever Final Four appearance in 2004... Led Minnesota to the NCAA tournament three straight years... Program had been to the tournament just once before her arrival...Named NCAA Mideast Region MVP for the 2004 NCAA tournament... Was unanimous selection for All-Big Ten first Team in 2004, 2003 and 2002.... Three-time Academic All-Big Ten (2004, 2003, 2002)... Won the 2004 and 2002 Fast Break Club Award... As a junior, was a Kodak All-American First Team, USBWA All-American First Team and an AP All-American Second Team... Was unanimous selection for All-Big Ten first Team in first Team, ISBWA All-American First Team in 2004, 2003, 2002)... Won the 2004 and 2002 Fast Break Club Award... As a junior, was a Kodak All-American First Team, USBWA All-American First Team and a

#### Personal

Full name is Lindsay Marie Whalen... The daughter of Neil and Kathy Whalen...Married former University of Minnesota All-American golfer Ben Greve on October 6, 2008 at St. Anastasia Catholic Church in Hutchinson, Minn... Oldest of five children, with two sisters (Katie and Annie) and two borthers (Thomas and Casey)... First woman to be named Minneapolis Star Tribune Sportsperson of the Year, beating out Twins' Cy Young Award winner Johan Santana and NBA MVP Kevin Garnett for the honor in December of 2004... Also recognized as Sportsperson of the Year by the St. Paul Pioneer Press... Her No. 13 was retired by the University of Minnesota during a ceremony in January 2005 at Williams Arena... Listed Charles Barkley, Jennifer Capriati, Kirby Puckett and Anthony Carter as her childhood sports heroes... Was the first athlete in University of Minnesota history to have her own bobblehead doll... Voted Favorite Female Athlete in City Pages Best of The Twin Cities readeris poll... Majored in sports management...Was a four-time honorable mention all-state selection at Hutchinson High... Led Hutchinson to Minnesota Conference title three straight years (1997–99)... Averaged 22.8 points, 5.8 rebounds and 4.3 assists as a junior... Won a state title and placed 13th nationally with her club team, the Minnesota Jaguars...







#### WNBA STATS

PALDI

			FIE	LD GO	ALS	3-	-POINT FG	FR	EE TH	ROWS	R	EBOUN	IDS						
Year	G-GS	MIN	FG	FGA	PCT	FG	FGA PC1	FT	FTA	PCT	OFF	DEF	TOT	AST	STL	<b>TO</b>	BLK	PTS	PPG
10/MIN	34-24	866	139	376	.370	32	94 .340	68	83	.819	29	68	97	50	34	67	7	378	11.1
11/MIN	29-0	393	53	140	.379	7	27 .259	36	48	.750	6	41	47	31	23	28	5	149	5.1
12/MIN	34-7	660	103	225	.458	16	44 .364	71	96	.700	18	64	82	66	35	65	6	293	8.6
Totals	97-31	1,920	295	741	.398	55	165.333	175	227	.771	53	173	226	147	92	160	18	820	8.5
			_																
<b>PL</b> A	<b>VYU</b>	)	)																

#### FIELD GOALS **3-POINT FG** FREE THROWS REBOUNDS FG FGA PCT FG FGA PCT FT FTA PCT OFF DEF TOT AST STL G-GS MIN TO BLK PTS PPG 1 4.250 1 3.333 3 7 10 11/MIN 8-0 85 9 25 .360 5 6 6 20 2.5 2 12/MIN 9-0 171 17 44 .386 2 7 .286 14 20 .700 6 15 21 10 Totals 17-0 256 26 69 .377 3 11 .273 15 23 .652 9 22 31 15 14 11 2 50 5.6 15 20 70

#### **CAREER HIGHS**

Minutes:	34 (4X), MR: Aug. 13, 2010 at Washington
FGM:	12, June 1, 2010 vs. Phoenix
FGA:	23, June 1, 2010 vs. Phoenix
3-FGM:	6, June 1, 2010 vs. Phoenix
3-FGA:	10, June 1, 2010 vs. Phoenix
FTM:	8, June 10, 2010 at Phoenix
FTA:	8 (2X), MR: Aug. 17, 2010 at Seattle
Off Rebs:	3 (2X), MR: Aug. 22, 2010 at Indiana
Def Rebs:	5, July 22, 2010 vs. San Antonio
Rebounds:	7 (2X), MR: Aug. 22, 2010 at Indiana
Assists:	6, Sept. 11, 2011 at Phoenix
Steals:	4 (2X), MR: Aug. 14, 2011 vs. Tulsa
Blocks:	2, Aug. 3, 2010 vs. Connecticut
Points:	32, June 1, 2010 vs. Phoenix

HEIGHT 5-10 WEIGHT 170

boot

**GUARD/FORWARD** 

**#22** 

AUGUSTUS BRUNSON HARRIS JARRY McCARVILLE L. MOORE M. MOORE PETERS RODGERS WHALEN WRIGHT ADDITIONAL RIGHTS

25

#### Career Transactions

Drafted second overall by Minnesota in the 2010 WNBA Draft... Signed by the Lynx on April 14, 2010.

#### WNBA Career Capsule

2012: Saw action in all 34 games for the Lynx this summer, her third WNBA campaign... Averaged 8.6 ppg and 2.4 rpg in 19.4 mpg, and established career highs in assists (1.9 apg) and steals (1.03 spg)... Shot a career-best 45.8% from the floor (ranking 21st in the league), 36.4% from three-point distance and 74.0% from the FT line... Started seven times, most recently in the Sept. 14 victory at Indiana; she averaged 9.9 ppg (52.9%), 3.7 rpg and 2.9 apg as a starter (28.4 mpg), with the Lynx going 6-1... Netted a team- and season-high 19 points Sept. 20 at Los Angeles, the second time she was Minnesota's top scorer; the 9-for-12 effort from the FT line represents career highs in both categories... The Sept. 9 outing at San Antonio was one of 13 double-digit efforts on the year (first since Aug. 21 at Seattle)... Shot just 3-for-34 from the floor in her last five Target Center stints; on the flipside, she hit 55.1% (43-for-78) over the last 12 on the road... Posted season bests with five assists and three steals July 10 at Tulsa... Saw her run of consecutive made FTs halted at 28 on July 1... Tallied 18 points (logging a career-high 34:34) June 9 at Tulsa, and led the Lynx with five assists May 20 vs. Phoenix... 2011: Concluded her second year in the WNBA by appearing in 29 games off the bench, missing five (July 29-Aug. 7) due to personal reasons... Logged 13.6 mpg, chipping in 5.1 ppg and 1.6 rpg while shooting 37.9% from the field and 75.0% from the FT line... Led Minnesota with a season-high 15 points and a career-high six assists Sept. 11 at Phoenix, one of five double-digit scoring efforts on the year... Played a season-high 26:05 in that contest; the Lynx went 15-2 when she logged 13+ minutes... Averaged 6.8 ppg (40.0%) and 1.00 spg in 17.5 mpg over the final 13 games; she also attempted 32 free throws in that stretch (5.9 per 40 minutes)... Scored 11 of her 13 points in the 4th guarter at Tulsa on Aug. 23... Matched a career best with four steals Aug. 14 vs. Tulsa... Handed out three assists June 30 at Tulsa, and scored 11 points June 5 vs. Los Angeles... 2010: Concluded her first summer in Minnesota by being named to the WNBA's All-Rookie Team... Appeared in all 34 games, starting 24 (the first six and last 18 contests), and averaged 11.1 ppg, 2.9 rpg and 1.00 spg while logging 25.5 mpg... Ranked 2nd among rookie scorers, 3rd in rebounds and 3rd in assists (1.5 apg), while leading all first-year players in both three-point accuracy (34.0%) and FT accuracy (81.9%)... Shot 37.0% from the floor, but increased that to 45.4% (74-for-163) -- along with 13.7 ppg -- over the final 14 contests... Also connected on 19 of 45 (42.2%) from beyond the arc after the All-Star Break, after hitting just 26.5% through mid-July... Led the Lynx in scoring on five occasions, with 19 double-figure nights (including five 20+ efforts)... Three of the 20-point outings were against Phoenix; she tallied 22.5 ppg (on 54.1% shooting) in four games vs. the Mercury... Grabbed a season-high seven rebounds twice (Aug. 17 at Seattle, Aug. 22 at Indiana), and swiped a season-high four steals (while tying her season best with four assists) July 17 vs. Seattle... Her 32-point effort June 1 vs. Phoenix is the 3rd-highest total in WNBA history for a reserve... She joins Seimone Augustus (13 times), Katie Smith (12) and Betty Lennox (once) as the only players in Lynx history to score 30+; her six 3-pointers vs. Phoenix were one short of Smith's franchise record.

#### Playoffs

2012: Åppeared in all nine playoff games for the Lynx, averaging 5.6 points and 2.3 rebounds in 19.0 minutes per game... Scored eight points against Los Angeles in Game 2 of the Western Conference Finals, including knocking down the eventual game-winning three-pointer with 1:14 remaining in the fourth quarter to give Minnesota a 80-79 win... 2011: Appeared off the bench in all eight postseason contests as the Lynx won the 2011 WNBA Championship... Averaged 2.5 points, 1.3 rebounds per game.

#### **Overseas**

2012-13: Played with the Dandenong Rangers in the WNBL (Australia)... Averaged 13.9 points and 6.2 rebounds in 23.0 minutes per game for the Rangers... 2011-12: Appeared in 26 games for Botas in the Turkish League... Averaged 32.7 minutes during TKBL play, averaging 20.3 points, 4.6 rebounds and 2.3 assists... Appeared in 12 EuroCup games, averaging 16.1 points and 4.6 rebounds in 28.6 minutes per contest... 2010-11: Spent her winter in Poland playing for Lotos Gdynia... In 34 games in the Polish League, averaged 15.2 points and 6.0 rebounds per game while shooting .445 percent from the floor... Played in 10 EuroLeague contests, averaging 17.4 points and 4.7 rebounds per game while shooting .483 percent from the floor... Earned a trip to the EuroLeague All-Star Game as part of the 'Rest of the World' team.

#### College

Three-time (2008-2010) Associated Press All-America selection... 2010 ACC Player of the Year... Three-time All-ACC performer... Supplanted Dawn Staley on Jan. 11, 2010 as the school's all-time scoring leader (2,540)... Third on ACCis all-time scoring list... Holds top two single-season scoring marks in Cavalier history (2010 - 734; 2009 - 696)... Increased her scoring average each season over her four-year career, leading the ACC in scoring her senior year with an average of 23.7 points per game, good for seventh nationally... In 2010, joined Dawn Staley as only UVA player with 2,000 points, 700 rebounds, 350 steals and 300 assists... First Cavalier to be named ACC Defensive Player of the Year (2010)... Also named WBCA National Defensive Player of the Year lear senior season... Led ACC in steals per game (3.8) in 2010, which ranked second in the nation... Swiped a career-high and school-record 10 steals on Dec. 29, 2009 vs. Liberty... 2008 ACC All-Defensive Team member... A finalist for the Wade Trophy in 2009, and the Naismith Trophy and the Wooden Award in 2009 and 2010... Averaged (19.1) points per game throughout her career... Led Virginia in scoring in three of her four years (freshman year, finished 2nd - 15.1 ppg)... In 2008 set the school's sophomore single-season scoring record (598 points)... ACC Rookie of the Year ACC All-Freshman Team member in 2007...

#### International

Named to 2010 US Women's Select Team... Participated in 2010 fall training session with US National Team... Captain of the 2007 U19 World Championship Team, compiling a 9-0 record and the gold medal... Member of the 2005 USA Youth Development Festival White Team, earning a silver medal.

#### Personal

Born July 15, 1988, in San Antonio, Texas... Full name is Monica Ashante Wright... Daughter of Garry and Lynette Wright... Has an older brother Gerard... Volunteers at church basketball camps... A Boys & Girls Club camp counselor... Logged more that 100 hours of community service in a school year... A sociology major at Virginia... Attended Forest Park High School in Dale City, Va... Averaged 22.6 points, 9.0 rebounds, 6.8 assists and 4.0 steals per game her senior year... A McDonald's, USA Today, WBCA and Street & Smith's All-American... The Gatorade Virginia Player of the Year and Associated Press Group AAA Player of the Year in 2006... Ranked the No. 2 guard and No. 11 player overall in the nation coming out of high school... Didn't start playing basketball until 9 years old... Wants to go to law school.

SCHEDULE / TABLE OF CONTENTS / 2013 ROSTER / PLAYERS / ADMINISTRATION / MEDIA / 2012 SEASON / 2012 PLAYOFFS / HISTORY / RECORDS / PLAYOFFS / PRESEASON / OPPONENTS / WNBA / COMMUNITY

MINNESOTA LYNX

**MEDIA GUIDE** 

### ADDITIONAL PLAYER RIGHTS



#### Nika Baric (Slovenia)

BIRTHDATE February 9, 1992 BIRTHPLACE Trbovlje, Slovenia DRAFTED 2nd Round/20th Overall (Minnesota) ACQUIRED 2012 WNBA Draft

Career Transactions Drafted by Minnesota in the 1st round (12th overall) of the 2012 WNBA Draft.

HEIGHT 5-7

#### International

**2012-13:** Spent her second season alongside Seimone Augustus with Sparta&K in the Russian League... Averaged 5.3 points, 2.3 assists in 16.1 minutes per game during Premier League games... Averaged 4.8 points and 1.9 assists in 15 Eurole.eague appearances... **2011-12:** Played alongside Lynx guard Seimone Augustus with Sparta&K in the Russian League... Appeared in 20 Eurole.eague games, averaging 3.2 points, 1.2 assists and 1.0 rebounds in 12.3 minutes per contest... Appeared in 26 Russian League games, averaging 4.9 points, 2.3 assists and 1.0 rebounds in 15.5 minutes per game... Shot 42.1 percent from the field... **2010-11:** Played with ZKK Merkur Celje in the Adriatic League... Appeared in 32 games during Slovenian League play, averaging 16.5 points, 4.9 assists and 3.2 rebounds per contest... Shot 47.0 percent from the field, including 81.2 percent from the free throw line.

#### International

**2011:** Appeared in the FIBA U19 World Championship with Slovenia, averaging 13.7 points, 5.0 rebounds and 3.3 assists per game... **2010:** Appeared in the U18 European Championship with Slovenia... Averaged 23.3 points, 5.9 assists and 4.0 rebounds per contest... **2009:** Appeared in the U18 European Championship with Slovenia... Averaged 19.3 points, 5.9 assists and 4.4 rebounds per contest... **2008:** Appeared in the U18 European Championship with Slovenia... Averaged 19.3 points, 5.9 assists and 4.4 rebounds per contest... **2008:** Appeared in the U18 European Championship with Slovenia, averaging 17.9 points, 6.6 assists and 4.1 rebounds per contest... **2007:** Appeared in the U18 European Championship, averaging 11.9 points, 3.5 assists and 4.9 rebounds per contest... Also appeared in the U16 European Championship, averaging 20.6 points, 3.6 rebounds and 2.6 assists per game.

#### Personal

Born on September 2, 1992.

International	State
international	Jiais

Competition	PPG	RPG	APG
2011 FIBA U19 World Championship	13.7	5.0	3.3
2010 U18 European Championship: Division A	23.2	4.0	5.9
2009 U18 European Championship: Division B	19.3	4.4	5.9
2008 U18 European Championship	17.9	4.1	6.6
2007 U18 European Championship	11.9	4.9	3.5
2007 U16 European Championship	20.6	3.6	2.6
2006 U16 European Championship	20.9	2.1	3.4
2005 U16 European Championship	13.0	1.6	1.6



#### Damiris Dantas (Brazil)

HEIGHT 6-4 BIRTHDATE November 17, 1992 BIRTHPLACE Sao Paulo, Brazil DRAFTED 41st Round/12th Overall (Minnesota) ACQUIRED 2012 WNBA Draft

#### Career Transactions Drafted by Minnesota in the 1st round (12th overall) of the 2012 WNBA Draft.

#### Overseas

**2012-13:** Played with Maranhao in the Brazilian league... Appeared in 10 games in the LBF, averaging 12.4 points, 8.7 rebounds per game while shooting 49.5% from the floor... Appeared in 11 games in Paulista play, averaging 11.9 points and 6.9 rebounds per game... **2011-12:** Appeared in 25 games with RC Celta Vigo in the Spanish League... Averaged 13.1 points and 7.0 rebounds in 27.2 minutes per game... Shot 38.7 percent from the floor, as well as 62.5 percent from the free throw line... Led the team in both points and rebounds.

#### nternational

**2011:** Appeared in the 2011 FIBA Americas Championship with Brazil, averaging 10.2 points and 5.8 rebounds per game... Played with Brazil in the 2011 FIBA U19 Championship, earning tournament MVP honors... Led Brazil vith 20.9 points and 12.6 rebounds per contest... Helped lead Brazil to a bronze medal, its first medal at the U19 World Championship.... **2010:** Appeared in the 2010 FIBA World Championship with Brazil... Averaged 5.7 points and 4.2 rebounds per contest off the bench... Played in the 2010 South American Championship, averaging 11.4 points and 5.2 rebounds... Represented Brazil in the 2010 FIBA Americas U18 Championship, averaging 9.0 points and a team-high 10.6 rebounds... **2009:** Averaged 19.7 points and 18.2 rebounds per contest during the 2010 South American U18 Championship.

#### Personal

Born on November 17, 1992.

International	State
incinational	Stats

Competition	PPG	RPG	APG
2011 FIBA Americas Championship	10.2	5.8	1.5
2011 FIBA U19 Championship	20.9	12.6	1.4
2010 FIBA World Championship	5.7	4.2	0.0
2010 South American Championship	11.4	5.2	0.8
2010 FIBA Americas U18 Championship	9.0	10.6	1.0
2009 South American U18 Championship	19.7	18.2	0.3
2009 FIBA U19 World Championship	3.0	1.5	0.0

MINNESOJALYNX

Waltiea Rolle

**MEDIA GUIDE** 

HEIGHT 6-6 COLLEGE Colorado '13 BIRTHDATE Sept. 11, 1990 BIRTHPLACE Nassau, Bahamas DRAFTED 3rd Round/36th Overall (Minnesota) ACQUIRED 2013 WNBA Draft

#### \* Did not attend 2013 Training Camp

#### Career Transactions

Drafted by Minnesota in the 3rd round (36th overall) in the 2013 WNBA Draft.

#### College

2012-13. Ranked second in the ACC in blocks (2.4 bpg) and eighth-leading shot blocked in ACC history (262)... ranked third in the ACC in offensive boards and among Tar Heels was second in scoring, third in rebounding... blocked a shot in 28 of 35 games... scored in double figures 23 times.... voted to the ACC All-Defensive Team by the league's coaches for the second time in her career... ranks 22nd on blocks in NCAA history... averaged just 6.2 points and 3.9 rebounds per game in three seasons prior to 2012-13, increasing her scoring output by 5.9 ppg and her rebounding production by 2.7 rpg... 2011-12: Missed the first 10 games after giving birth to her first child, a girl... 2010-11: Earned All-ACC Defensive Team honors after leading the league in both blocks and blocks per game... blocked at least one shot in 35 of 37 games... 2009-10: As a freshman, had at least one swat in every game.

#### Personal

Born Waltiea Maxcine Rolle on Sept. 11, 1990 in Nassu, Bahamas... daughter of Maxwell and Donna Rolle and stepmother Jane Rolle... WBCA All-America selection as a senior at Westbury Christian School (Houston, Texas)... Second-team Parade Magazine All-America... Second-team ESPNRISE.com All-America... Ranked No. 28 in the nation by ESPN Hoop Gurlz and No. 21 by the All-Star Girls Report... Also rated the No. 9 center by ESPN Hoop Gurlz... First-team TAPPS all-state performer and District 4-5A Player of the Year as a junior.

#### College Stats

					_										
FIELD GOALS				3-	3-POINT FG FREE THROWS										
Year	G	FG	FGA	PCT	FG	FGA	PCT	FT	FTA	PCT	REB	AST	BLK	PTS	PPG
2009-10	30	77	151	.510	0	0		50	81	.617	136	11	72	204	6.8
2010-11	37	89	190	.468	0	0		87	121	.719	169	19	82	265	7.2
2011-12	20	31	66	.470	0	0		11	20	.550	38	5	19	73	3.7
2012-13	35	172	356	.483	1	1	1.000	77	119	.647	231	30	89	422	12.1
Totals	122	369	763	.484	1	1	1.000	225	341	.660	574	65	262	964	7.9





Lynx owner Glen Taylor accepts the 2011 WNBA Chapionship trophy from WNBA President Laurel Richie.

AUGUSTUS BRUNSON HARRIS JARRY MCCARVILLE L. MOORE M. MOORE PETERS RODGERS WHALEN WRIGHT ADDITIONAL RIGHTS SCHEDULE TABLE OF CONTENTS 2013 ROSTER PLAYERS ADMINISTRATION MEDIA 2012 SEASON 2012 PLAYOFFS HISTORY RECORDS PLAYOFFS PRESEASON OPPONENTS WNBA COMMUNITY



# **MEDIA GUIDE**

#### LYNX TEAM DIRECTORY

Owner	Glen Taylor
Cheif Executive Officer	Rob Moor
President	
Executive Vice President and CFO of Minnesota Timberwolves	Roger Griffith

#### LYNX DEDICATED STAFF

Director of Business Operations	
Ticket Sales Manager	
Public Relations Manager	
Marketing Manager	Amy Kuehn
Lynx Community Relations Manager	Amanda Collins
Sr. Account Executive	Erin Henning
Account Executive`	
Account Representatives	Taylor Adrian, Matt Corners, Trevor Lyga, Emma Sandstrom

#### LYNX BASKETBALL OPERATIONS

		Cheryl Reeve
Assistant Coaches		
Basketball Operations and Video Co	ordinator	Paige Jackson

#### LYNX BROADCASTERS

Lynx Radio Broadcaster	
Studio Host and Executive Producer	.John Focke
Lynx Television Play-By-PlayMa	
Lynx Television Analyst	Lea B. Olsen

#### **BUSINESS OPERATIONS**

Manager of Office Services/Executive Assistant to the CEO	.Susan Eitel

#### **COMMUNICATIONS & MARKETING** Sr. Vice President of Communications, Chief Marketing Officer

Sr. Vice President of Communications, Chief Marketing Officer	Ted Johnson
Analytics & Research	
Director of Analytics & Research	Brett Kahnke
Database Marketing Manager	TBD

Database marketing manager	
Business Research Analyst	Kvle Burkhardt
Database Marketing Coordinator	

#### Broadcast

Director of Broadcasting & Technology	Dan Larkin
Production Manager	Erik Nelson
Videographer/Editor	Noah Ferche
Video Producer, Editor/Broadcast Coordinator	Crystal Klein
Motion Graphics Designer/Editor	Tim McDonough
Broadcast Éditor	Joe Kronenberg
Community Balations	

Community Relations	
Manager of Community Relations	
Community Relations Coordinator	Kristin Mehrwerth

#### Creative Services

Creative Services Manager	
Graphics Logistics & Operations Manager	
Graphic Designer	
Top Regional Photographer	David Sherman

#### Information Technology

Information Technology Manager	
Interactive Services Director of Interactive Services Interactive Designer Web Editor/Writer Social Media Coordinator	Sam Flood
Marbeting	

IVIAIREUNG		
Director of Marketing	John O'Co	nnell
	Jon Hai	
Event Coordinator	Josh Effi	inger

#### Public Relations

Director of Public Relations & Community Relations	
Public Relations Senior Coordinator	
Communications Manager	
Statistician	

CORPORATE SALES AND SERVICE Director of Corporate Sales. Corporate Sales Executives	
Sr. Manager of Corporate Services	
Finance Vice President of Finance	
Accounting Accounting Manager	
Box Office Manager of TicketingEric Caulfield Ticketing SpecialistsTony Nguyen, Tyler Swanson	
HUMAN RESOURCES         Director of Human Resources         Human Resources Specialist         Human Resources Assistant/Receptionist         Britney Roach	
TICKET SALES, PREMIUM SEATING & CLIENT DEVELOPMENT Sr. Vice President of Ticket Sales and Premium Seating, and Corporate Sales and Services	
Group Events Sr. Manager of Group Events Sr. Account Executives Account Representatives Group Events Coordinator TBD	
Season Memberships Sr. Ticket Manager	
Premium Seating Director of Premium SeatingBritt Carlson Business Development Supervisor Account ExecutivesDeric Manrique, Stanley JacksonTravis Smith Service RepresentativeElizabeth Schulz	
Fan Experience & Basketball Academy           Vice President, Fan Experience & Community Basketball	
Basketball Academy Manager	
Inside Sales Manager Mike Fuhrman Inside Sales Representative Aaron Rustad Inside Sales Associate Steeles Associate Kayla Vopat, Kelly Johnson, Jim Heinmiller, Wes Lieser	
Game Presentation Director of Live Programming & Entertainment Game Presentation Manager Dance & Production Manager Production Coordinator Nicki Averso	



JNX FIFTEEN

**GLEN TAYLOR** 

On March 23, 1995, Glen Taylor closed the deal that made him majority owner of the Minnesota Timberwolves. He added the title of NBA owner to a list that already included international businessman, state senator, entrepreneur, philanthropist and executive of the year. In October 2002, Taylor became the majority owner of the WNBA's Minnesota Lynx after a change in the league's ownership structure. Taylor had served as the operating owner of the Lynx for the previous four seasons of the team's exsistence, beginning with the 1999 inagural campaign.

owner

Before he even completed his first full season as Timberwolves owner, Taylor set in motion his plan for making a mark on the Minnesota sports scene. Prior to the completion of the sale of the team from Marv Wolfenson and Harvey Ratner, Taylor installed RobMoor, Roger Griffith and Chris Wright to run the business functions of the franchise. In 1999, Taylor brought women's professional basketball back to the Twin Cities by operating the Lynx and added the duties of Lynx Chief Operating Officer to Griffith's responsibilities. In the winter of 2008, Taylor shifted the balance of power within the Lynx by naming Griffith the company's Executive Vice President and appointing longtime Timberwolves and Lynx Vice President of New Business Development Conrad Smith as the new Chief Operating Officer of the Lynx. During the 2009 off-season, Taylor appointed longtime successful WNBA assistant coach Cheryl Reeve as the franchise's seventh head coach.

Glen Taylor is chairman of the multinational Taylor Corporation, based in Mankato, MN. He earned a Bachelor of Science degree from Minnesota State University, Mankato. During this period, he worked part time at Carlson Wedding Service, a print shop specializing in formal invitations. After graduation he continued to work at the company, developing strategies to cut delivery time, improve service and expand offerings. Taylor purchased the company in 1975, assembled a passionate leadership team and dramatically expanded the firmis capabilities, growing it into one of the largest privately held companies in the United States. Today Taylor Corporation, based in North Mankato, includes more than 80 subsidiaries providing business and personal communications products, technologies and marketing services. Other enterprises owned by Glen are in securities, agricultural, and medical fields.

He continued his education at the Harvard Graduate School of Business. In 1997, Mankato State University awarded Taylor their first honorary doctorate. Taylor received the degree of Honorary Doctor of Laws for his distinguished professional career and volunteer service. In October 2001, Taylor was inducted into the Minnesota State University, Mankato Hall of Distinction.

Taylor's business savvy has been recognized by Corporate Report magazine, which honored him as its Executive of the Year (1987), and the Sales and Marketing Executives of Minneapolis/St. Paul, who awarded him with their Sales Executive of the Year Award (1999). He was also inducted into the Minnesota Hall of Fame (2002) by Twin Cities Monthly Magazine.

MINNESOJALYNX

Taylor was elected to the Minnesota Senate in 1980, where he served until 1990. He became assistant Senate minority leader in 1982. From 1984 to 1986, he served as Senate minority leader. While in the Senate, Taylor was instrumental in providing leadership in the areas of higher education, child care and economic development policies.

He has served on the NBA Planning Committee and has been Chairman of the Audit Committee. In October of 2008, Taylor was named chairman of the NBA's Board of Governors.

Through personal involvement, Taylor has remained active in many community, civic and charitable causes. He has also has served on his church's board of deacons and board of trustees and on the Mankato State University Foundation board of directors.

Taylor and his family have provided financial assistance and participated in missions to Africa, Turkey, Egypt and Central America to support the Starkey Hearing Foundation and Common Hope.

Nationally, Taylor has provided expert testimony on business and child care issues to the U.S. Senate and House of Representatives and served as a committee chair on the 1991 Commission on Reform and Efficiency (CORE).

Taylor and his wife, Becky, live in Mankato. Their children and grandchildren enjoy attending many of the Timberwolves and Lynx games.

#### LIMITED PARTNERS

#### William F. Bieber

Chairman of Acrometal Management Corporation, Wayzata, Minn. Bieber resides in his native Wayzata, Minn.

#### Ralph W. Burnet

Chairman Coldwell Banker Burnet, Edina, Minn. Burnet resides in his hometown of Wayzata, Minn.

#### Dennis Frandsen

Owner/CEO of Frandsen Corporation, Forest Lake, Minn. A native of Luck, Wis., Fransden resides in Rush City, Minn.

#### R. Wynn Kearney, Jr.

Kearney is senior surgeon of the Orthopaedic & Fracture Clinic, Mankato, Minn., and resides in his hometown of Mankato.

#### Fred Lutz

Lutz, a retired soft drink bottler, resides in North Mankato.

#### John E. Moore

President of Moore G.P. LLC. A native of Edina, Minn., Moore resides in Minneapolis. Minn. **Thomas E. Moore** Senior Vice President Investments at UBS Financial Services Inc. Moore resides in Edina. Minn.

**MEDIA GUIDE** 

#### Teri E. Popp

Community volunteer and an attorney residing in Orono, Minn.

#### William J. (Bill) Popp

Owner/President of Popp.com, Inc., Golden Valley, Minn. A native of Minneapolis, Popp resides in Orono, Minn.

#### Joyce Sexton

President Sexton Family Foundation. Sexton resides in Incline Village, Nev.

#### William Sexton

Retired President/Owner Old Northwest Company. Sexton resides in Incline Village, Nev.



#### ROB MOOR chief executive officer

Rob Moor became chief executive officer of the Minnesota Timberwolves in 2004 following 10 years as the team's president. While reorganizing the Timberwolves and building a first-class staff, Moor was also involved in securing a WNBA franchise for Minnesota in 1998 and, in 2004, leading the effort to form Midwest Entertainment Group and manage Target Center until the spring of 2007.

Moor's strategic goals for the Timberwolves and Lynx revolve around customer service and a fan-centered attitude. 'If we provide great customer service and great entertainment we will always be successful,' Moor says.

In a career that began at MGM Studios in Culver City, California, Moor was involved in the merger with United Artists and the subsequent sale of the studio to Ted Turner. Moor worked for Turner Entertainment for two years before moving to 20th Century Fox in film distribution. While at Fox, Moor had the opportunity to join the Los Angeles Kings where he transitioned his entertainment career to sports. Moor was the executive vice president of the Los Angeles Kings when he moved to Minnesota to lead the Timberwolves.

In addition to being on the executive committee of Meet Minneapolis, Convention and Visitors Association, Moor is also active in fund-raising efforts for several non-profit organizations. Born in Geneva, Switzerland, Moor was raised in Europe and moved to the United States in 1966.

Moor currently resides in Plymouth, Minn.



## CHRIS WRIGHT

**MEDIA GUIDE** 

This season marks Chris Wright's 23rd year with the Timberwolves and Lynx organizations and ninth as the teams' president. Wright is responsible for the day-to-day operations of the teams.

MINNESOTALYNX

He leads a senior management group that is responsible for setting the strategic direction of the business operations of the franchise. By developing a culture where everyone understands their role and supports each other, Wright and his senior management team are integrating the business and basketball operations to meet the strategic and financial goals of the team.

As president, Wright also articulates the mission of the organization, which is to surround fans with the world-class athleticism and complete entertainment of the NBA and WNBA. Whether coming to the arena, watching a game on television, purchasing a ticket online, or meeting players and staff in the community, Lynx and Timberwolves fans know that they are the sole focus of the organization's efforts. To fulfill this mission, Wright has established company-wide priority around an unwavering work ethic, valuing excellence and being active members of the community.

Wright believes that by developing a culture that emphasizes "one team," "one voice," and "one with our community," the Timberwolves and Lynx will have the ability to achieve great things. He believes in hiring a staff that is genuinely optimistic and passionate about the franchise, a staff that is professional, yet strives for fun with Timberwolves and Lynx fans and clients.

A native of England, Wright came to the United States in 1978. Prior to joining the Timberwolves and Lynx, he spent three years working for the state of Minnesota, first as a consultant working on bids for major national and international events, including the programming of the \$17.4 million National Sports Center in Blaine, Minn. Prior to that, Wright also served as general manager for two Major Indoor Soccer League Teams, the Pittsburgh Spirit (1981-86) and the Minnesota Strikers (1986-87).

Wright, who graduated from Carnegie College of Physical Education in Headingly Leeds, Yorkshire, England, is very involved in and consults with many local charities and youth sports programs. He was elected to and serves on the board of the Minneapolis Downtown Council and the Minneapolis Regional Chamber of Commerce.

He resides in Eden Prairie, Minn., with his wife, Walla, and daughter, Christy. Wright also has two sons Ned and Jeff, and daughter-in-law Amy.



### **ROGER GRIFFITH**

executive vice president

Roger Griffith joined the Timberwolves organization in 1994 as Executive Vice President and CFO. In this role, he is responsible for all accounting, box office, budgeting, finance and personnel operations for the organization.

In 1999, he added the duties of chief operating officer of the WNBA's Minnesota Lynx to his responsibilities, and transitioned to executive vice president of the Lynx prior to the 2009 WNBA season.

Prior to coming to the Timberwolves and Lynx, Griffith gained a variety of experience in public and private industry. He previously worked for Taymark, a Taylor Corporation company, as division manager of the ad specialty direct mail division. He also worked for Northwest Airlines as the director of internal audit and spent time with a public accounting firm.

A native of Shakopee, Minn., Griffith graduated magna cum laude from Augsburg College in 1984 with a degree in business administration with a concentration in accounting. In 1988, he earned his MBA in general management from the University of Minnesota.

Griffith resides in Eagan, Minn., with his wife, Jean, and daughters, Emma and Abby.



MINNESOTALY

CARLEY KNOX director of lynx business operations

**MEDIA GUIDE** 

Carley Knox is entering her fourth season with the Minnesota Lynx and her ninth in the WNBA. In December 2012, she was named the Lynx Director of Business Operations and acts as the primary liaison between the team and WNBA on league-wide business and marketing initiatives. Knox oversees the day to day business operations of the Lynx, including business development, budget management, community relations, scheduling, preseason games, and logistics. Additionally, Knox maintains her role within the development of corporate sales and tickets sales.

Originally hired by the Minnesota Lynx in January 2010 as the Business Development Manager, her focuses included corporate partnerships and ticket sales. She came to Minnesota after spending 5 years with the WNBA's Detroit Shock where she was the Director of Sales and Marketing.

Knox attended Ohio University and earned degrees in both sports administration and women's studies. She was also a member of the Ohio University Women's Soccer Team when they won the Mid-American Conference Championship in 1998. She then went on to coach women's soccer at St. Bonaventure University in Olean, New York.

Upon returning to Ohio she took a position with an LPGA tournament, specifically The Jamie Farr Owens Corning Classic, where she worked with operations, marketing, and sales. In the fall of 2002 she took a graduate assistantship at Bowling Green State University, where she obtained her M.A. in Sports Administration and Women's Studies.

Knox currently resides in Minneapolis, MN.

## **ADMINISTRATION**



### **CHERYL REEVE**

head coach

Cheryl Reeve completed her third season as Lynx head coach in 2012, guiding the team to a 27-7 record en route to winning its second consecutive Western Conference Championship. Since taking over as Lynx head coach, Reeve owns a career 67-35 record, the most coaching wins in franchise history. She was initially named head coach on Dec. 8, 2009, taking over for former head coach Jennifer Gillom. On Dec. 6, 2012, Reeve signed a multi-year contract extension with the club.

Under Reeve's tutelage, the Lynx won a league-best 67 games between 2010 and 2012, including reaching the WNBA Finals in both 2011 and 2012. Minnesota's 54 regular season wins over the past two seasons are the second highest two-season win total in WNBA history (56 - Los Angeles, 2000-01). Her .657 winning percentage ranks second in WNBA history (Michael Cooper, 167-85, .663), one of just four coaches to win at least 60% of their games in league history (Chancellor, Thibault).

Reeve guided the Lynx to the first championship in franchise history in 2011, being named the WNBA Coach of the Year after leading Minnesota to a league-best 27-7 regular season record. The Lynx made a 14-game improvement from 2010, marking the second-largest single-season win increase in WNBA history.

Reeve's coaching resume includes 21 years as both an assistant and a head coach at the collegiate and WNBA levels. In 2009, Reeve served as an assistant coach with the WNBA's Detroit Shock, and was promoted to the team's general manager position just three games into the season. Hired by three-time WNBA champion head coach Bill Laimbeer, Reeve joined the Shock coaching staff in 2006 and helped the franchise reach the WNBA Finals in each of her first three years, winning WNBA titles in 2006 and 2008. During her four years with Detroit, the team held an 87-49 win/loss record and won at least 18 games each season, including 24 in 2007. Reeve also served as the Shock's director of player personnel in 2008.

Reeve got her start in the WNBA with the Charlotte Sting in 2001 when she joined Anne Donovan's staff as an assistant coach. After posting an 8-24 record in 2000, Charlotte turned things around in Reeve's first year, going 18-14 en route to advancing to the WNBA Finals. Reeve spent the 2002 season again in Charlotte before joining Dan Hughes' coaching staff in Cleveland for the 2003 season. Reeve returned to the Sting in 2004 and 2005 before joining Detroit in 2006. In Reeve's nine years as an assistant in the WNBA, she compiled a .543 winning percentage (163-137 W/L), including seven postseason appearances and advancing to the WNBA Finals four times.

Before joining the WNBA coaching ranks, Reeve spent 12 years coaching collegiately, including a five-year stint as head coach at Indiana State from 1995-2000. Reeve guided the Sycamores to the program's first postseason berth in 20 years following the 1998-99 campaign.

Reeve also spent five years as an assistant coach at George Washington. During that time, the Colonials posted five 20-win seasons, captured three Atlantic 10 Conference Championships and appeared in four NCAA Tournaments. Reeve got her start in coaching at her alma matter, La Salle, as an assistant coach for two seasons.

As a player at La Salle, Reeve led the nationally-ranked Explorers to a 25-5 record in 1987-1988. She was named All-Metro Atlantic Conference and was an All-Big 5 selection as a senior. Reeve holds the school record for most games started (110) and ranks fourth on La Salle's career assist leader board (420).

Reeve excelled athletically and academically at La Salle, graduating with a degree in computer science/management information systems. A Rhodes Scholar nominee, Reeve received both a MAAC Scholar-Athlete Post Graduate Award and a NCAA Post-Graduate Scholarship in 1988. She went on to earn her master's degree in business administration from her alma mater while also serving two years as an assistant coach for the Explorers.



#### WNBA COACHING CAREER

SEASON	TEAM	POSITION
2001	Charlotte Sting	Assistant Coach
2002	Charlotte Sting	Assistant Coach
2003	Cleveland Rockers	Assistant Coach
2004	Charlotte Sting	Assistant Coach
2005	Charlotte Sting	Assistant Coach
2006	Detroit Shock	Assistant Coach
2007	Detroit Shock	Assistant Coach
2008	Detroit Shock	Assistant Coach/Director of Player Personnel
2009	Detroit Shock	Assistant Coach/General Manager
2010	Minnesota Lynx	Head Coach
2011	Minnesota Lynx	Head Coach
2012	Minnesota Lynx	Head Coach



## **ADMINISTRATION**



JIM PETERSEN assistant coach

The 2012 season was Jim Petersen's fourth with the Lynx as assistant coach. In 2009, Petersen was hired by then head coach Don Zierden as assistant coach, and remained behind the bench when Jennifer Gillom took over the reigns prior to the start of the season. New head coach Cheryl Reeve retained Petersen on her staff for the 2010 season.

With the Lynx, Petersen is responsible for the team's scouting efforts, talent evaluation, and player development with a focus on the post players.

In addition to his coaching duties with the Lynx, Petersen has spent the past 11 seasons with the Minnesota Timberwolves broadcast staff.

Petersen spent his eight-year NBA career (1984-92) with the Houston Rockets, Sacramento Kings and Golden State Warriors. Petersen finished with career averages of 6.9 ppg and 4.8 rpg in 491 games, 208 starts.

A native of Minneapolis, Petersen won the Minnesota Mr. Basketball award as a high school senior in 1980. Prior to his NBA playing and broadcasting careers, Petersen played four seasons for the University of Minnesota Golden Gophers, winning the Big Ten Championship in 1982.

After leaving the NBA, Petersen worked for the NBA Players Association in their player programs division, facilitating seminars in NBA locker rooms on topics such as AIDS awareness, substance abuse and career/financial planning for life after basketball.

Petersen currently resides in Wayzata along with his wife, Tika, and son, Sanjay.



SHELLEY PATTERSON assistant coach

The 2012 season was Patterson's second year as an Assistant Coach and third with the Minnesota Lynx.

With the Lynx, Patterson provides support in opponent scout preparation and game planning as well as individual player development.

Prior to coming to the Lynx, Patterson, a 22-year coaching veteran in both the professional and collegiate ranks, spent the previous three years on Brian Agler's staff in Seattle. Prior to that, Patterson spent parts of eight years working in different capacities with five WNBA organizations.

Patterson began her career in Houston where she served as Director of Basketball Operations and won a WNBA Championship with the Comets during the 1999 WNBA season. She then spent four years (2000-2003) working as an assistant coach with the Indiana Fever before joining the coaching staff of the Phoenix Mercury in 2004.

In addition to her work in the WNBA, Patterson served as head coach for the National Women's Basketball League's Chicago Blaze in 2005 and worked as an assistant coach with the Philadelphia Rage of the ABL during the 1998-99 season.

Patterson began her coaching career in 1989 as a recruiting coordinator at Indiana State University and has held positions at Ohio University, the University of Arizona, Wake Forest and Dayton.



PAIGE JACKSON basketball operations and video coordinator

The 2013 season is Paige Jackson's first with the Minnesota Lynx.

As the Basketball Operations and Video Coordinator, Jackson is responsible for all of the day-today operations of the basketball operations department, including organizing the team's travel arrangements, scheduling team practices both at home and on the road as well as handling all uniform and equipment related matters with the players.


Originally from Carson City, Mich., Jackson graduated from Central Michigan University with a Sports Management degree. She got her professional start in basektball as a student manager for the Central Michigan University Women's Basketball team.

From there, Jackson accepted an internship as Video Coordinator with the Detroit Shock during their 2008 championship season. The next season, she returned to the Shock as the Team Manager and Video Coordinator. Jackson spent the last two seasons as the Video Coordinator for the Washington Mystics.

AUGUSTUS BRUNSON HARRIS JARRY McCARVILLE L. MOORE M. MOORE PETERS RODGERS WHALEN WRIGHT ADDITIONAL RIGHTS



### MEDICAL STAFF



SHELDON BURNS vice president of team medical services

Dr. Sheldon Burns returns for his 15th season as Medical Director for the Minnesota Lynx, and his fifth as Vice President, Team Medical Services. Burns was elevated to the Vice President title on January 17, 2007. A doctor at Edina Family Physicians, Burns is a Board Certified Specialist in Family Practice, Emergency Medicine and Sports Medicine.

His duties with the Lynx include serving as team physician, coordinating medical care and assisting in other club medical matters. Burns also serves as the vice president of team medical services for the Timberwolves. For his work with numerous NBA teams, Burns was named the National Basketball Trainers Association 2005 NBA Physician of the Year. He has served as team physician for a total of 11 United States Olympic or World Championship teams, most recently for the goldmedal-winning U.S. men's and women's basketball teams at the 2008 Summer Olympics in Beijing. Additionally, he has served as tournament physician for the Minnesota State High School League.

Burns is a Clinical Professor at the University of Minnesota Medical School and is active in teaching sports medicine at the Minneapolis Sports Medicine Center. He was a deputy medical commissioner of the International Olympic Committee and has worked in eight Olympic Games.

A native of Grand Meadow, Minn., and raised in Nisswa, Minn., Burns received his undergraduate degree from Hamline University and earned his medical degree in 1974 from the University of Minnesota Medical School.

Burns and his wife, Linda, reside in Minneapolis and have two children, Alicen and Evan.



CHUCK BARTA head athletic trainer

Chuck Barta returns for his seventh season as Head Athletic Trainer for the Minnesota Lynx. Barta brings more than two decades of experience as an athletic trainer to the Lynx staff, including 18 seasons with the Minnesota Vikings.

After earning his athletic training degree from the University of Wisconsin-LaCrosse in 1988, Barta worked two years as the Institute for Athletic Medicine's athletic trainer in Eden Prairie, Minn. He volunteered as the Minnesota Junior Olympics' athletic trainer and was interim athletic trainer for the University of Minnesota football in the spring of 1989.

Four seasons as a student athletic trainer during Vikings training camps prepared Barta to become the team's fulltime assistant athletic trainer in 1988. In 1996 Barta was honored as the Vikings were named the NFL Athletic Training Staff of the Year. In 2004 Barta was instrumental in developing the Safety Committee for the Vikings and worked to make the organization OSHA compliant. Barta was also a member of the NFL's cardiovascular health subcommittee. In 18 NFL seasons, including seven as the team's Head Athletic Trainer, Barta revolutionized the care and treatment of one of the NFL's most successful franchises.

Barta worked with the Vikings until January 2006 when a coaching change prompted a change in training staffs. Since that time he worked with the USA Gymnastics medical team, as a Triage Coordinator at the Fairview Sports & Orthopedic clinic in Burnsville, Minn and provided athletic training coverage to local high schools through the Institute for Athletic Medicine. Barta also consults for HQ, Inc., makers of the Cortemp core body temperature monitoring system.

A native of Columbia Heights, Minn, Barta is a member of the National Athletic Trainers Association and Minnesota Athletic Trainers Association. He was vice president of the MATA from 1990-92 and served on the MATA Golf Tournament committee from 1993-02. He enjoys traveling, boating and fishing with his family as well as coaching his son and daughter's youth sports teams.

Barta, his wife Chris, son Brandon and daughter Mackenzie reside in Maple Grove.



KEITH UZPEN associtate athletic trainer and head strength and conditioning coach

The 2013 season will be Keith Uzpen's fifth season as Associate Athletic Trainer for the Lynx. It will also be Uzpen's fourth as Head Strength and Conditioning Coach for the team.

Uzpen also works as Clinic Coordinator for Fairview Sports & Orthopedic–Oak Ridge. He works with two Orthopedic Surgeons.

He was a Lead Athletic Trainer for Institute for Athletic Medicine (IAM), Uzpen had been the Head Athletic Trainer at Andover High School through IAM for five years.

Uzpen received his Bachelor of Science degree in Athletic Training from Minnesota State University, Mankato, in 2005. Uzpen was a graduate assistant for Indiana University before transferring to finish his Masters degree at the University of Minnesota, Twin Cities. In 2008 he received a Masters of Education degree in Applied Kinesiology from the University of Minnesota, Twin Cities.

He is a member of the National Athletic Trainers Association, Great Lakes Athletic Training Association and Minnesota Athletic Trainers Association, as well as a part of the Public Relations Committee and Honors and Awards Committee for Minnesota Athletic Trainers Association.

Uzpen grew up in Hamden, Connecticut and Cottage Grove, Minnesota. He now lives in Richfield with his wife and two dogs.

# MINNESOTAL **MEDIA GUIDE**

### TARGET CENTER STAFF

### LYNX FRONT OFFICE **STAFF**



NX FIFTER

**Taylor Adrian** Account Representitive



**Steve Beno** Ticket Sales Manager



Amanda Collins Community Relations Manager



**Matt Corners** Account Representative



**Erin Henning** 



**Carley Knox** Sr. Account Representative Director of Business Operations



**Amy Kuehn** Marketing Manager



**Trevor Lyga** 



Janae Magnuson Account Representative Sr. Account Representative Account Representative



**Emma Sandstrom** 

Jerry Abell - Manager, Production Wendy Almquist - Exec Asst/Office Mgr Nancy Bach - Event Custodial Supervisor **David Balcer - Director, Ticketing** Scott Beine - Manager, Custodial Tom Bolstad - Lead Stagehand/Stage Mgr Mark Christopherson - Electrician **Davonnte Dunkins - Security Officer Courtney Dveris - Director, Marketing** Dave Dvorak - Maintenance Tech I **Emily Emilien - Manager, Guest Services** Jane Espenson - Director, Human Resources Nancy Fortney - Event Manager Sara Grunewald - Asst. Director, Ticketing Barbara Hoffmann - Director, Hospitality Katrina Jaeger - Manager, Marketing Aaron Liepins - Director, Security Lynne Major - Group Marketing Assistant Cheri Martin - Premium & Group Ticket Sales Rep Steve Mattson - VP/General Manager **Bruce Mettner - Security Officer Reginald Monroe - Security Officer** Kevin Moore - Maintenance Tech I Mitch Newhouse - Manager, Media Technology Felipe Patterson - Security Officer **Tracy Pitts - Staff Accountant Dan Rehberg - Security Officer Tom Reller - Director, Operations Dave Schmid - Director. Finance** Lori Schweder - Lead Ticket Seller Jerry Skinaway - Manager, Conversion **Curvell Smith - Conversion Crew Lead** Eric Stegmueller - Lead Custodian (30 hours/week) **Rick Stepanek - Lead Maintenance Tech** Karen Swan - Manager, Group Marketing Sandy Sweetser - Sr. Director, Events and Marketing Megan TeBrake - Manager, Hospitality Joel Tenner - Maintenance Tech I **Daniel Walton - Staff Accountant** Andy Warg - Director, Booking Marcellus Washington - Manager, Security **Duane Weaver - Security Officer Nicole Wirkler - Box Office Supervisor** 



AUGUSTUS BRUNSON HARRIS JARRY McCARVILLE L. MOORE M. MOORE PETERS RODGERS WHALEN WRIGHT ADDITIONAL RIGHTS

# NINESOTALYNX MEDIAGUIDE PROWL

Prowl is a fun-loving character that entertains and energizes the crowd during Lynx games at Target Center. With his zany antics and high-flying dunks, Prowl whips Lynx fans into a frenzy.

Prowl makes countless appearances throughout the year in all corners of Minnesota. Be it a birthday party, a classroom, retail promotions, school fundraiser, corporate events, parades, and even wedding receptions, Prowl is the perfect way to bring life to any event.

If you would like to schedule Prowl, please call the Prowl coordinator at 612.673.8370, or e-mail your questions to prowl@lynxbasketball.com.



AUGUSTUS BRUNSON HARRIS JARRY McCARVILLE L. MOORE M. MOORE PETERS RODGERS WHALEN WRIGHT ADDITIONAL RIGHTS

D005

5'12"

75 lbs.

America

12' (with trampoline)

Forest Cats of North

Two-handed Windmill!

The Lynx movie

Height

Weight

Favor

Fav

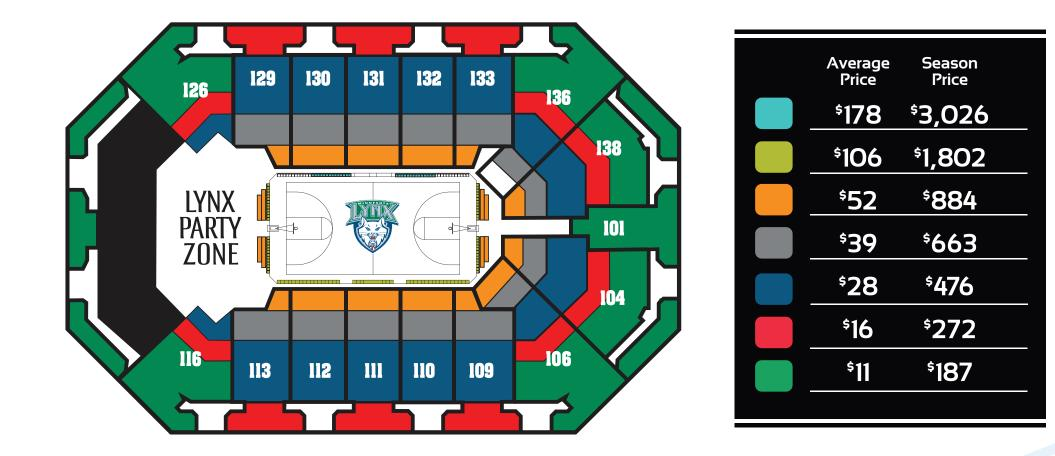
Vertical L

Dunk

# MINNESOTALYNX MEDIA GUIDE

## MAP & PRICING

NX FIFTER



AUGUSTUS BRUNSON HARRIS JARRY McCARVILLE L. MOORE M. MOORE PETERS RODGERS WHALEN WRIGHT ADDITIONAL RIGHTS

# MINNESOTA LYNX MEDIA GUIDE

The 1999 Minnesota Lynx, including rookie guard Katie Smith, pose for the first team portrait in franchise history.

32

AUGUSTUS BRUNSON HARRIS JARRY McCARVILLE L. MOORE M. MOORE PETERS RODGERS WHALEN WRIGHT ADDITIONAL RIGHTS

Conversion of

SCHEDULE / TABLE OF CONTENTS / 2013 ROSTER / PLAYERS / ADMINISTRATION / MEDIA / 2012 SEASON / 2012 PLAYOFFS / HISTORY / RECORDS / PLAYOFFS / PRESEASON / OPPONENTS / WNBA / COMMUNITY

STALTNX FIFTEENA

1999

NBA

MEDIA

LL ...

NOSA

24

(Incomes

35

2013



# MINNESOJALYNX **MEDIA GUIDE**



#### **MIKE CRISTALDI**

#### director of public relations and community relations

The 2012-13 Timberwolves season was Mike Cristaldi's sixth season as the director of public relations and community relations and his 13th with the organization overall. Cristaldi joined the team as the manager of public relations for the WNBA's Minnesota Lynx in 2000 before transitioning to manager of the public relations for the Timberwolves prior to the 2003-04 NBA season. After being promoted to director in 2005, Cristaldi took over leadership of the team's community relations and publications departments in 2006.

In his current role, Cristaldi is responsible for overseeing the day-to-day public relations efforts for the Timberwolves, directing both the team's basketball and non-basketball publicity. He is also responsible for the strategic development of the team's publications and community relations efforts, including the FastBreak Foundation.

Before joining the Wolves and Lynx organization, Cristaldi served as director of public relations and the radio voice for the Continental Basketball Association's Rockford Lightning for the 1998-99 and 1999-2000 campaigns. Additionally, he spent the summer of 1998 working in the public relations and marketing departments for the Pacific Coast League's (Triple-A baseball) Las Vegas Stars.

Cristaldi earned a bachelor's degree in journalism and English from Marquette University. The native of Dedham, Mass., lives in Eden Prairie, Minn., with his wife, Heidi, and their daughters, Bella and Mia,

#### **ALEX KING** public relations manager

Alex King is entering his second season as the Public Relations Manager for the Minnesota Lynx. He joined the Timberwolves and Lynx organization as an intern prior to the 2008-09 NBA season, spending two seasons with the Timberwolves as an intern before becoming the Lvnx PR Assistant during the 2011 championship run. As Public Relations Manager, King is responsible for handling all local and national media requests involving players, coaches and front office personnel.

Prior to joining the Timberwolves and Lynx, King served as a PR intern during the summer of 2008 with the Larry H. Miller Sports & Entertainment group in Salt Lake City, Utah. With the LHMSE, King assisted with the PR efforts of the Utah Jazz' Rocky Mountain Revue, the Salt Lake Bees and the Miller Motorsports Park. King has also previously acted as a game day promotions intern with the Saint Paul Saints.

Originally from Tinton Falls, N.J., King graduated from the University of Minnesota with a bachelor's degree in Sports Management and a minor in Communications. He currently resides in Minneapolis, Minn



### **ASHLEY CARLSON**

#### public relations associate

Ashley Carlson is entering her first season as the Lynx Public Relations Associate. In her current position, Carlson is responsible for assisting in the day-to-day efforts of the public relations department, including facilitating interviews at practices, composing community and marketing press releases and handing additional in-office requests.

Prior to joining the Lynx Organization, served as the Timberwolves Public Relations Associate during the 2012-13 season. With the Wolves, she was responsible for composing game notes, coordinated all interview requests for the Timberwolves Greater Minnesota Radio Circuit and handled other daily public relations tasks. Carlson also previously served three years as an Athletic Communications Student Assistant in the University of Iowa Athletic Department.

Carlson graduated from the University of Iowa with a bachelor's degree in Journalism and Mass Communications and Sports Studies. She currently resides in Woodbury, Minn.



#### **ALAN HORTON**

#### radio play-by-play announcer

The 2013 season is Alan Horton's sixth as the play-by-play announcer for the Minnesota Lynx. Horton will call every Lynx home game this season on the team's radio home. BOB 106

Horton also handles play-by-play duties for the Minnesota Timberwolves. Horton came to the Timberwolves and Lynx organiation after spending the summer of 2007 calling WNBA games for the Seattle Storm, as well as serving as the executive producer for the Seattle SuperSonics radio networks

A native of Massachusetts, Horton spent 10 years in Southern California as a sports broadcaster on both radio and television. In addition to his time with the Storm, his play-by-play experience inclues the San Diego Padres, San Diego State University football, men's and women's basketball and baseball, as well as high school football.

Horton lives in Minneapolis with his wife, Amy, and their children, Andre and Alessandra.

#### **JOHN FOCKE** executive producer and studio host

John Focke joined the Minnesota Lynx Radio Network as producer and studio host before the start of the 2008 season. Beginning in 2012, Focke also acted as play-by-play announcer for Minesota lynx road games. He is also the producer and studio host for all Timberwolves games.

Prior to joining the Lynx, Focke was the voice of Northern Michigan University Hockey as well as the host of the University's football and basketball pregame, half-time and post game shows, in addition to providing color commentary for the games. A native of St. Paul, Focke graduated from Ohio University in 2002 before starting his career as a sports director at KATE Radio in Albert Lea, MN where he called play by play for the local high school and covered the Wolves, Twins, Vikings, Wild and Gophers.

Focke also spent a year with the Minnesota Wild as a part time producer with their Radio Network.

#### **MARNEY GELLNER**

LEA B. OLSEN

television color analyst

#### television play-by-play announcer

For the fourth consecutive season, Marney Gellner will serve as the television play-by-play announcer during Fox Sports North's eight telecasts in 2013.

Gellner joined FOX Sports North in October 2002 as the pregame show host and courtside reporter for the network's Minnesota Timberwolves telecasts. Gellner is also a sideline reporter and pregame/postgame host for Minnesota Twins and Minnesota Wild broadcasts, as well as Golden Gopher men's hockey telecasts.

Gellner was born and raised in North Dakota, and graduated from the University of Mary in Bismarck, ND where she played volleyball and softball

Gellner lives in Carver, Minn. with her husband, Matt and their son, Grady (born in March 2008) and daughter, Finley (born in March



Olsen begins her fifth year as the Lynx television color analyst for Fox Sports North. Olsen previously served as the Wolves sideline reporter on KSTC broadcasts. Olsen also spent seasons working on ESPN's WNBA broadcasts. In addition, Olsen is the television analyst for the Minnesota State Girls High School Basketball Tournament and the host for the Minnesota Boys High School Basketball Tournament

A former basketball player and and tri-captain for the Golden Gophers, Olsen received the Patty Berg Award for Academics as well as the FastBreak Award and Coaches Award for her effort both on and off the court. She graduated with a B.A. in journalism and mass communications from the University of Minnesota in 1990.

A native Minnesotan, Olsen attended Minneapolis South High School and played one year of basketball earning all-city and all-conference honors while leading the team in rebounding. Olsen currently resides in southwest Minneapolis with her husband Elliot and their children. Jada and Will.

AUGUSTUS BRUNSON HARRIS JARRY McCARVILLE L. MOORE M. MOORE PETERS RODGERS WHALEN WRIGHT ADDITIONAL RIGHTS

SCHEDULE / TABLE OF CONTENTS / 2013 ROSTER / PLAYERS / ADMINISTRATION / MEDIA / 2012 SEASON / 2012 PLAYOFFS / HISTORY / RECORDS / PLAYOFFS / PRESEASON / OPPONENTS / WNBA / COMMUNITY

Ś

 $\frown$ 

1

Ň

m



# MEDIA GUIDE

### MEDIA INFORMATION

#### CREDENTIALS

Press seating at Lynx home games at Target Center is available to accredited media at tables located courtside, in the courtlevel auxiliary media section. Single-game credentials must be requested no later than noon the day before the game (Friday at 5:00 p.m. for Sunday and Monday games). Requests should be made via e-mail (king@lynxbasketball.com) or phone (612-673-1632) to Lynx Public Relations Manager Alex King. Fax requests will also be accepted at (612) 673-8407. Credentials are good for admittance to Target Center, the arena floor, the locker rooms, the media work room and the media dining room. Those requesting single-game credentials will be seated on a first-come, first-served basis. Those holding Lynx or WNBA season credentials may enter the building through the Target Center Media Entrance located at the corner of Sixth St. and Second Ave. Single-game credentials may also be picked up at the Media Entrance. **ALL MEDIA WILL BE REQUIRED TO PRESENT A PHOTO IDENTIFICATION PRIOR TO RECEIVING THEIR CREDENTIALS. ALL BAGS ARE SUBJECT TO INSPECTION PRIOR TO RECEIVING A CREDENTIAL**. Media members holding season passes should notify the public relations department if planning to cover a game in order to reserve seating. A media credential cannot be used to sit in spectator seating areas.

#### **DINING ROOM** -

Accredited media is offered a \$10 concession stand voucher, redeemable at any of Target Center's concession stands. Dining room usage will be limited to members of the media with valid Lynx or WNBA media passes. It is impossible to accommodate family members, friends, guests or others. ANY ABUSE OF DINING ROOM PRIVILEGES WILL CAUSE FORFEITURE OF YOUR MEDIA PASS.

#### SERVICES -

Complete statistics, along with pregame media notes, lineup information regarding injuries and other pertinent facts, will be furnished by the Lynx public relations department. Play-by-play sheets, halftime and final box scores and postgame coach/player quotes will be delivered to working media areas. There are sufficient electrical outlets available, and telephones are located at various points along press row and in the media work room. Preference for telephone use will be given to writers and broadcasters filing stories on deadline. The Lynx also provide one fax machine, which is available for complimentary use by working media.

#### PHOTOGRAPHERS

Only those photographers on assignment will be allowed space on the floor, and their media credentials must be worn prominently at all times. Credentials are good for admittance to Target Center, the arena floor, media work room and media dining room. Photographers are only allowed within the designated photographers area at each end of the court, unless permission is granted through the Lynx public relations department to shoot in other areas of the arena. Spaces will be reserved for local dailies and wire service photographers. Other spaces are available on a first-come, first-served basis. Positions may be switched or rotated upon agreement of all parties involved. Professional courtesy should apply in all cases. ALL BAGS ARE SUBJECT TO INSPECTION PRIOR TO RECEIVING A CREDENTIAL.

#### LOCKER ROOM -

Both the Lynx and visitors locker rooms will be opened 90 minutes before game time and will remain open until 30 minutes before the contest begins. For example, locker rooms will be open from 5:30 p.m. - 6:00 p.m. for a 7:00 p.m. game. Both locker rooms will re-open 10 minutes after the game. **CELL PHONE USE INSIDE WNBA LOCKER ROOMS IS PROHIBITED.** 

#### COURTESY -

Your cooperation is requested in maintaining a working atmosphere in the media room, at courtside and in the locker room areas. During postgame interviews, preference for obtaining players and coaches will be given to game broadcast crews conducting live postgame shows, newspapers writing on deadline and television stations conducting live reports.

#### **2013 WNBA KEY DATES** May 5 **Training Camp Begins May 10 Preseason Games Begin May 21** Last Possible Date for Preseason Games **May 23** Final Roster Cut-Down Date (4:00 p.m. EDT) **May 24 Regular Season Begins July 27** Boost Mobile WNBA All-Star 2013 August 15 Trade Deadline (8:00 p.m. EDT) September 15 **Regular Season Ends** September 19 **Playoffs Begin** Eastern and Western Conference Finals September 26 - Oct. 1 **October 6 WNBA Finals Begins** Last Possible WNBA Finals Date **October 16**

AUGUSTUS BRUNSON HARRIS JARRY McCARVILLE L. MOORE M. MOORE PETERS RODGERS WHALEN WRIGHT ADDITIONAL RIGHTS

## **WNBA TEAM PR CONTACTS**

#### **EASTERN CONFERENCE**

#### ATLANTA DREAM

YNX FIFTEEN

PR Contact: Brad Gust Email: brad.gust@atlantadream.net 678-510-7396 (office); 404-915-3383 (cell)

Additional PR Contact: Tonya Alleyne Email: tonya.alleyne@atlantadream.net 678-510-7397 (office); 404-693-5181 (cell)

#### CHICAGO SKY

PR Contact: Stephanie Perleberg Email: sperleberg@chicagosky.net 312-994-5984 (office); 414-418-0840 (cell)

Additional PR Contact: Michelle Henstock Email: mhenstock@chicagosky.net 312-994-5981 (office); 606-776-1122 (cell)

#### CONNECTICUT SUN

PR Contact: Bill Tavares Email: btavares@connecticutsun.com 860-862-4073 (office); 860-961-0240 (cell)

Additional PR Contact: Jen Hildebrand Email: jhildebrand@connecticutsun.com 860-862-4087 (office); 860-961-2245 (cell)

#### INDIANA FEVER

PR Contact: Kevin Messenger Email: kmessenger@pacers.com 317-917-2844 (office); 317-370-3437 (cell)

Additional PR Contact: Tim Edwards Email: tedwards@pacers.com 317-917-2853 (office); 317-253-3446 (home)

#### NEW YORK LIBERTY

PR Contact: Stacey Escudero Email: stacey.escudero@thegarden.com 212-465-5902 (office); 917-572-2534 (cell)

Additional PR Contact: Hasim Phillips Email: hasim.phillips@msg.com 212-465-5962 (office); 732-470-9457

#### WASHINGTON MYSTICS

PR Contact: Ketsia Colimon Email: Kcolimon@monumentalsports.com 202-527-7535 (office); 571-235-6305 (cell)

#### WESTERN CONFERENCE

MINNESOJALYNX

**MEDIA GUIDE** 

#### LOS ANGELES SPARKS

PR Contact: Stacey Mitch Email: smitch@la-sparks.com 213-929-1313 (office); 312-550-9048 (cell)

#### MINNESOTA LYNX

PR Contact: Alex King Email: king@lynxbasketball.com 612-673-1632 (office); 612-597-5405 (cell)

#### PHOENIX MERCURY

PR Contact: Bret Burchard Email: bburchard@phoenixmercury.com 602-514-8305(office); 602-904-3751 (cell)

Additional PR Contact: Rebecca Clark Email: rclark@phoenixmercury.com 602-379-7560 (office); 602-503-2851 (cell)

#### SAN ANTONIO SILVER STARS

PR Contact: Lindsey Campbell Email: Icampbell@attcenter.com 210-444-5738 (office); 210-998-9000 (cell)

#### SEATTLE STORM

PR Contact: Kimberly Veale Email: kveale@stormbasketball.com 206-272-2706 (office); 510-599-9674 (cell)

#### **TULSA SHOCK**

PR Contact: Aimee Cooper Email: acooper@tulsashock.net 918-949-9715 (office); 918-527-0730 (cell)

42

## MINNESOTAI IX. **MEDIA GUIDE**

**MEDIA** 

### 2013 MINNESOTA LYNX TRAVEL PARTY

#### **TRAINING STAFF**

CHUCK BARTA





ANNOUNCER

**PUBLIC** RELATIONS ALEX KING





#15







JOHN FOCKE



<sup>#</sup>40



#13



MONICA WRIGHT



#### McCARVILLE L. MOORE M. MOORE PETERS RODGERS WHALEN WRIGHT ADDITIONAL RIGHTS AUGUSTUS BRUNSON HARRIS JARRY SCHEDULE TABLE OF CONTENTS 2013 ROSTER PLAYERS ADMINISTRATION MEDIA 2012 SEASON 2012 PLAYOFFS HISTORY RECORDS PLAYOFFS PRESEASON OPPONENTS WNBA COMMUNITY



#23

**#00** 

SHELLEY PATTERSON

**PLAYERS** 

**COACHING STAFF** 

JIM PETERSEN

YNX FIFTEE

CHERYL REEVE

HEAD

COACH



# MINNESOTA LYNX MEDIA GUIDE

Maya Moore, Lindsay Whalen, Seimone Augustus and Rebekkah Brunson pose for a picture during 2011 WNBA All-Star Weekend. This was just the fifth time in WNBA history a team has had four or more All-Stars representatives, including the first since the 2006 season.

AUGUSTUS BRUNSON HARRIS JARRY McCARVILLE L. MOORE M. MOORE PETERS RODGERS WHALEN WRIGHT ADDITIONAL RIGHTS

15

# **MEDIA GUIDE**



აა	Semillone Au
32	Rebekkah B
6	Amber Harri
8	Taj McWillia
23	Maya Moore
14	Devereaux F
5	Erin Thorn
13	Lindsay Wha
11	Candice Wig
22	Monica Wrig
Hea	d Coach: Che
Ass	istant Coach
Traiı	ners: Chuck Ba
20	)12 Sta
	32 6 8 23 14 5 13 11 22 Hea Ass Train

No. Player

1

Jessica Adair

NNX FIFTS

33	Seimone Augustus	G	6-0	165	04/30/1984	LSU
32	Rebekkah Brunson	F	6-3	184	12/11/1981	Georgetown
6	Amber Harris	F	6-5	202	01/16/1988	Xavier
8	Taj McWilliams-Franklin	F/C	6-2	195	10/20/1970	St. Edward's
23	Maya Moore	F	6-0	175	06/11/1989	Connecticut
14	Devereaux Peters	F	6-2	170	10/08/1989	Notre Dame
5	Erin Thorn	G	5-10	145	05/19/1981	Brigham Young
13	Lindsay Whalen	G	5-9	160	05/09/1982	Minnesota
11	Candice Wiggins	G	5-11	147	02/14/1987	Stanford
22	Monica Wright	G/F	5-10	171	07/15/1988	Virginia

Wt

197

Birthdate College 12/19/1986

George Washington

eryl Reeve (LaSalle)

hes: Jim Petersen (Minnesota), Shelley Patterson (Washington State) arta (Wisconsin-La Crosse), Keith Uzpen (Minnesota State-Mankato)

Pos Ht

6-4

С

#### 2012 Starting Lineups -

### **SEASONSTATS**

#### 2012 REGULAR SEASON PLAYER STATISTCS -

			F	IELD G	OALS			3	-POIN	T FG		FREE	THRO	ows	RE	BOUNI	)S						
PLAYER	G	GS	MIN	FG	FGA	PCT	FG	FGA	PCT	FT	FTA	PCT	0FF	DEF	тот	AST	PF	DQ	STL	<b>T0</b>	BLK	PTS	AVG
Augustus	29	29	826	192	391	.491	45	103	.437	52	61	.852	16	89	105	72	31	0	27	50	6	481	16.6
Moore	34	34	1011	199	428	.465	73	188	.388	87	99	.879	71	134	205	124	86	2	50	62	22	558	16.4
Whalen	33	33	891	148	293	.505	13	26	.500	72	99	.727	30	107	137	178	69	0	23	68	6	381	11.5
Brunson	31	31	837	138	273	.505	0	0		76	112	.679	108	169	277	37	71	0	37	40	29	352	11.4
Wright	34	7	660	103	225	.458	16	44	.364	71	96	.740	18	64	82	66	69	0	35	65	6	293	8.6
McWilliams-F	33	33	879	122	235	.519	2	5	.400	30	40	.750	55	122	177	84	75	1	34	66	46	276	8.4
Wiggins	34	1	741	71	197	.360	58	146	.397	32	37	.865	11	62	73	67	67	0	24	61	4	232	6.8
Peters	30	2	424	61	109	.560	0	0		36	51	.706	44	69	113	33	74	1	14	39	23	158	5.3
Harris	27	0	240	36	89	.404	7	18	.389	15	22	.682	10	40	50	15	27	0	9	15	13	94	3.5
Adair	19	0	168	13	37	.351	0	0		20	35	.571	11	29	40	6	28	0	3	14	4	46	2.4
Thorn	26	0	195	17	47	.362	12	34	.353	6	6	1.000	5	19	24	24	3	0	4	13	0	52	2.0
Wojta	1	0	4	0	2	.000	0	1	.000	0	0		1	1	2	0	2	0	0	1	0	0	0.0
LYNX	34	-	6875	1100	2326	.473	226	565	.400	497	658	.755	380	905	1285	706	602	4	260	517	159	2923	86.0
OPPONENTS	34	-	6875	947	2327	.407	222	678	.327	474	626	.757	339	713	1052	530	656	4	267	493	105	2590	76.2

		SIN	GLE-(	GAMI	E HIG	HS			AV	ERAG	E PER G	AME			CA	REER I	IIGHS	(C=SE	T,T=TI	ED IN 2	2010)	
PLAYER	MIN	REB	AST	ST	<b>TO</b>	BL	PTS	MIN	REB	AST	STL	<b>T0</b>	BLK	PTS	F	G FG/	F	FTA	REB	AST	PTS	
Augustus	38	9	8	3	4	2	26	28.5	3.6	2.5	0.93	1.7	0.21	16.6	1	5 28	3 14	l 15	9T	10	39	
Moore	42	12	8	7	5	2	29	29.7	6.0	3.6	1.47	1.8	0.65	16.4	9	F 190	; 11(	120	12T	8C	29C	
Whalen	38	9	10	3	6	1	29	27.0	4.2	5.4	0.70	2.1	0.18	11.5	1	3 19	) 1:	3 16	12	13	33	
Brunson	39	20	4	3	4	3	21	27.0	8.9	1.2	1.19	1.3	0.94	11.4	1	3 18	3 10	) 13	20C	4T	32	
Wright	35	5	5	3	5	1	19	19.4	2.4	1.9	1.03	1.9	0.18	8.6	1	2 23	90	120	7	6	32	
McWilliams-F	44	12	6	4	5	4	19	26.6	5.4	2.5	1.03	2.0	1.39	8.4	1	2 23	3 1	14	17	7	31	
Wiggins	35	6	5	2	5	1	25	21.8	2.1	2.0	0.71	1.8	0.12	6.8	1	9 19	) 1:	3 17	8	12	27	
Peters	33	13	6	2	5	4	18	14.1	3.8	1.1	0.47	1.3	0.77	5.3	6	C 100	60	80	13C	6C	18C	
Harris	21	7	3	2	3	3	10	8.9	1.9	0.6	0.33	0.6	0.48	3.5		6 10	) (	5 8	8	3C	12	
Adair	21	6	2	1	3	1	9	8.8	2.1	0.3	0.16	0.7	0.21	2.4		5 9	9 4	60	13	2T	10	
Thorn	29	3	5	2	2	0	17	7.5	0.9	0.9	0.15	0.5	0.00	2.0		3 15	; ;	10	8	9	28	
Wojta	4	2	0	0	1	0	0	4.0	2.0	0.0	0.00	1.0	0.00	0.0	0	20	; 00	00	2C	0C	0C	
LYNX	250	53	29	12	20	9	107	202.2	37.8	20.8	7.65	15.2	4.68	86.0	44	; 95	j 37	45	53C	30	124	
OPPONENTS	250	48	24	13	24	7	99	202.2	30.9	15.6	7.85	14.5	3.09	76.2	4	7 96	i 42	2 55	56	30	127	

SCHEDULE / TABLE OF CONTENTS / 2013 ROSTER / PLAYERS / ADMINISTRATION / MEDIA / 2012 SEASON / 2012 PLAYOFFS / HISTORY / RECORDS / PLAYOFFS / PRESEASON / OPPONENTS / WNBA / COMMUNITY

Yrs

2



# **MEDIA GUIDE**

	2012 GAME-BY-GAME STATISTICS																					
	Field Goals 3-Point FG Fre													Rebour	ids							
	Date	Opponent	W/L	G	MIN	FG	FGA PCT	FG	FGA	PCT	FT	FTA		OFF	DEF	TOT	AST		STL		BLK	PTS
	M20	PH0	W	1	200	44	77.571	4	8	.500	13	18	.722	12	28	40	22	17	12	15	5	105
	M22	@NY	W	1	200	32	64.500	3	11	.273	13	17	.765	9	29	38	15	20	5	15	5	80
	M24	LA	W	1	200	34	64.531	4	11	.364	20	29	.690	13	17	30	15	16	11	19	2	92
	M27	SEA	W	1	200	30	67.448	8	14	.571	16	18	.889	13	27	40	24	14	8	16	7	84
	M30	@WAS	W	1	200	31	55.564	4	11	.364	13	19	.684	12	18	30	18	14	5	18	3	79
	Jn1	@CON	W	1	200	33	66.500	4	11	.364	15	19	.790	12	31	43	15	21	10	20	3	85
	Jn3	SA	W	1	200	35	66.530	4	12	.333	9	16	.563	10	29	39	25	22	4	13	4	83
	Jn6	SEA	W	1	200	29	53.547	6	14	.429	15	25	.600	7	26	33	19	17	7	15	4	79
	Jn9	@TUL	W	1	200	34	60.567	10	18	.556	15	18	.833	7	24	31	23	18	9	16	6	93
	Jn15	@PH0	W	1	200	28	72.389	6	19	.316	16	24	.667	13	28	41	15	18	10	12	9	78
TATS	Jn17	@SEA	L	1	200	24	64.375	3	12	.250	11	16	.688	11	23	34	16	18	10	16	4	62
	Jn21	NY	W	1	200	36	77.468	10	18	.556	20	27	.741	16	33	49	26	15	8	11	3	102
	Jn23	CHI	W	1	200	30	64.469	6	11	.546	13		.765	8	23	31	21	18	12	20	4	79
	Jn27	PHO	W	1	200	35	78.449	6	18	.333	20	26	.769	13	32	45	27	20	6	13	8	96
	Jy1	@SA	L	1	200	31 36	63.492	5	10	.500	17	24	.708	12	22	34	16	23	5	15	2	84
	Jy5	@LA	L	1	200	36 30	86.419	9	26	.346	9	17	.529	16	24	40	24	24	10	14	5	90
	Jy7	CON @TUL	L W	1	200 200	30 41	76.395	7 11	15 16	.467 .688	13 14	17 17	.765	10 5	28	38	21 23	21 16	4 5	8 18	2 4	80 107
	Jy10 Jy12	TUL	W	1	200	41 32	59.695 74.432	7	25	.000	14	22	.818	э 11	23 33	28 44	23 22	25	5	20	4 5	89
	A17	WAS	W	1	200	32 39	76.513	5	15	.200	15	22	.010	12	23	35	22	17	9	15	3	89 98
	A17 A19	TUL	W	1	200	30	60.500	8	15	.533	15	20	.714	7	31	38	29	14	10	19	7	90 83
	A21	@SEA	Ŵ	1	200	35	70.500	11	19	.579	5	8	.625	10	29	39	27	16	7	13	3	86
	A25	@ATL	Ŵ	1	200	31	70.443	3	17	.177	19	23	.826	10	36	46	20	17	10	14	5	84
	A28	SA	Ŵ	1	225	40	92.435	6	20	.300	10	15	.667	19	33	52	22	13	6	12	5	96
	A31	TUL	Ŵ	i	200	34	77.442	7	21	.334	17	20	.850	18	26	44	22	14	6	9	5	92
	S4	LA	Ŵ	1	200	32	76.421	. 9	23	.391	15	16	.938	13	20	33	22	19	11	15	1	88
	S7	ATL	W	1	250	33	77.429	5	16	.313	26	34	.765	17	36	53	18	20	10	19	8	97
	S9	@SA	Ŵ	1	200	33	60.550	7	12	.583	8	9	.889	6	33	39	26	14	4	15	6	81
AME-BY-GAME	S11	@CHI	L	1	200	26	56.464	9	20	.450	9	11	.818	3	21	24	21	15	8	18	7	70
	S14	@IND	W	1	200	27	56.482	2	12	.167	10	12	.833	7	23	30	16	18	4	17	3	66
	S17	IND	W	1	200	30	63.476	9	18	.500	17	20	.850	17	20	37	18	12	8	14	4	86
	S20	@LA	L	1	200	23	66.349	6	27	.222	24	29	.828	12	25	37	16	19	9	17	4	76
	S21	@PH0	W	1	200	33	76.434	10	22	.455	13	17	.765	12	29	41	24	15	8	15	7	89
	S23	@SA	L	1	200	29	66.439	12	28	.429	14	17	.824	7	22	29	18	22	4	11	6	84
_																						

#### 2012 GAME LEADERS -

	TIMES	LEAD	TEAM	D		FIGURE		SEAS	SON HI	GHS
				10+	20+	10+	10+			
	Pts	Reb	Ast	Pts	Pts	Reb	Ast	Pts	Reb	Ast
Jessica Adair	0	0	0	0	0	0	0	9	6	2
Seimone Augustus	13	0	2	27	8	0	0	26	9	8
Rebekkah Brunson	4	21	2	19	2	11	0	21	20	4
Amber Harris	0	1	0	2	0	0	0	10	7	3
Taj McWilliams-Franklin	2	7	5	12	0	3	0	19	12	6
Maya Moore	16	6	7	31	9	6	0	29	12	8
Devereaux Peters	0	3	1	7	0	2	0	18	13	6
Erin Thorn	0	0	1	2	0	0	0	17	3	5
Lindsay Whalen	3	2	20	22	2	0	1	29	9	10
Candice Wiggins	1	1	0	11	1	0	0	25	6	5
Monica Wright	2	1	2	13	0	0	0	19	5	5

#### 2012 BY THE NUMBERS

22-4	when scoring 80+ points	7-6
5-3	when scoring less than 80 points	20-1
13-0	when shooting 50%+	10-7
14-7	when shooting less than 50%	17-0
25-2	when outshooting their foe	2-5
25-4	when outrebounding their foe or tied	2-3
18-5	when committing $< 17$ TOs	9-2
12-2	when attempting 20+ free throws	15-5
24-0	when leading or tied after 3 quarters	3-7
20-3	in games decided by 10+ points	4-1

en allowing 80+ points
en allowing less than 80 points en allowing 40%+
en allowing less than 40% en being outshot
en being outrebounded en committing 17+ turnovers
en attempting $< 20$ free throws

- when trailing after 3 quarters
- in games decided by < 6 points

Date Opp	Score	Home	Road	Total	High Scoring	High Rebounds	High Assists	Opponent Scoring	Atten.
May 20 PHO	W105-83	1-0	0-0	1-0	Augustus-19	Brunson-9	Three Players-5	Houston-24	12,611
May 22 @NY	W 80-62	1-0	1-0	2-0	Augustus-22	McWilliams-Franklin-10	Moore-7	Pondexter-15	5,411
May 24 LA	W 92-84	2-0	1-0	3-0	Augustus-25	McWilliams-Franklin-8	McWilliams-Franklin-4	Parker/Toliver-23	7,923
May 27 SEA	W 84-71	3-0	1-0	4-0	Moore-19	Brunson-7	Whalen-8	Wauters-13	7,832
May 30@WAS	W 79-77	3-0	2-0	5-0	Brunson/Moore-16	Brunson-9	Whalen-7	Ajavon-20	8,131
Jun 1 @CON	W 85-72	3-0	3-0	6-0	Augustus-23	Brunson-13	Whalen-8	Charles-20	7,249
Jun 3 SA	W 83-79	4-0	3-0	7-0	Brunson/Moore-17	Brunson/Whalen-8	Whalen-7	Adams-21	7,942
Jun 6 SEA	W 79-55	5-0	3-0	8-0	McWilliams-Frank-17	Wiggins-6	Whalen-5	Wright-14	8.263
Jun 9 @TUL	W 93-73	5-0	4-0	9-0	Moore-26	Brunson/McWilliams-Fra-6	Whalen-10	Lacy-15	5,113
Jun 15 @PHO	W 78-60	5-0	5-0	10-0	Whalen-29	Harris/Moore-7	Augustus/Wright-3	Bonner-18	7,394
Jun 17 @SEA	L 62-65	5-0	5-1	10-1	Moore-14	Brunson-11	Three Players-4	Bird-21	8,349
Jun 21 NY	W 102-70	6-0	5-1	11-1	Augustus-26	Brunson/Moore-10	Augustus-8	Pondexter-30	9,050
Jun 23 CHI	W 79-67	7-0	5-1	12-1	Whalen-25	Brunson-7	Whalen-8	Fowles-22	9,267
Jun 27 PHO	W 96-80	8-0	5-1	13-1	Augustus/Brunson-16	Brunson-13	Moore/Whalen-6	Bonner-23	9,674
Jul 1 @SA	L 84-93	8-0	5-2	13-2	Wright-18	Brunson-10	Brunson-4	Hammon-23	6,568
Jul 5 @LA	L 90-96	8-0	5-3	13-3	Augustus-18	Brunson/McWilliams-Fra-9	McWilliams-Frank-6	Toliver-29	11,256
Jul 7 CON	L 80-86	8-1	5-3	13-4	Moore-19	Brunson/McWilliams-Fra-8	Whalen-5	Lawson-22	10,882
Jul 10 @TUL	W107-86	8-1	6-3	14-4	Wiggins-25	McWilliams-Frank-8	Whalen-7	Latta-25	6,012
Jul 12 TUL	W 89-74	9-1	6-3	15-4	Moore-28	McWilliams-Frank-12	Whalen-8	G. Johnson-30	15,318
Aug 17 WAS	W 98-69	10-1	6-3	16-4	Augustus-20	Brunson-7	Whalen-9	Three Players-12	10,933
Aug 19 TUL	W 83-59	11-1	6-3	17-4	Moore-22	Moore-10	Moore-6	G. Johnson-17	10,223
Aug 21 @SEA	W 86-73	11-1	7-3	18-4	Augustus-22	Brunson-14	Whalen-9	Little-20	6,169
Aug 25 @ATL	W 84-74	11-1	8-3	19-4	Augustus-23	Brunson-13	Whalen-8	Lyttle/McCoughtry-14	7,224
Aug 28 SA	W 96-84 (OT)	12-1	8-3	20-4	Augustus/McWillia-19	Brunson-20	Whalen-8	Perkins/Young-19	8,532
Aug 31 TUL	W 92-83	13-1	8-3	21-4	Three Players-19	Brunson-11	Moore-8	Williams-21	9,213
Sep 4 LA	W 88-77	14-1	8-3	22-4	Augustus/Moore-23	Moore-9	McWilliams-Franklin-5	Beard-17	8,123
Sep 7 ATL	W 97-93 (20T)	15-1	8-3	23-4	Moore-23	Brunson-18	Whalen-5	McCoughtry-30	9,308
Sep 9 @SA	W 81-62	15-1	9-3	24-4	Moore-18	Brunson/Moore-12	Moore-6	Young-20	6,025
Sep 11 @CHI	L 70-83	15-1	9-4	24-5	Moore-18	Brunson/Wright-5	Moore-7	Prince-26	4,296
Sep 14 @IND	W 66-64	15-1	10-4	25-5	Moore-15	Moore-7	Moore-5	January-16	8,819
Sep 17 IND	W 86-79	16-1	10-4	26-5	Moore-29	Whalen-8	Whalen-6	Catchings-19	9,523
Sep 20 @LA	L 76-92	16-1	10-5	26-6	Wright-19	Peters-13	Thorn-5	Ogwumike/Parker-22	10,217
Sep 21 @PHO	W 89-66	16-1	11-5	27-6	Moore-21	Peters-9	Peters-6	Bonner-17	7,217
Sep 23 @SA	L 84-99	16-1	11-6	27-7	Augustus-18	Peters-10	Whalen-5	Adams-28	8,084

#### 2012 MISCELLANEOUS STATISTICS -

OVERALL EASTERN WESTERN	RE	27-7 10-2 17-5		11 5	<b>AD</b> 1-6 5-1 5-5	<b>0T</b> 2-0 1-0 1-0			TEAM Long: Last:		OVE Los Win Los Win	<b>FRAL</b> s 1 11 s 3 - 09	L /21 (	@ Pŀ	TREAK 10 89- A 84-9	66				18 18 s 1 1 - 09			) 86- Г 80-{				- 5 3 - 09/2		PHO 8 SA 84	
<b>MONTH</b> May June July Aug. Sep.		W/L 5-0 8-1 2-3 6-0 6-3			70+ <70 DEF 70+	26-6 1-1 ENSE 18-6 9-1		.50	<b>OPP</b> 0+ 12 500 14		I	ном	164 9,68	17 4,61 33 A	DANCE Games 7 Tota verage 8 High															
MARGINS WON BY: LOST BY:		<b>1 2</b> 2	<b>3</b> 1	<b>4</b> 2	-	67 1 2	<b>8</b> 1	<b>9</b> 1 1	<b>10 11</b> 1 1	12 2		14	<b>15</b> 1 1	16 1	17	1 <b>8</b> 2	<b>19</b> 1	<b>20</b> 1	<b>21</b> 1	<b>22</b> 1	<b>23</b> 1	<b>24</b> 2	25	26	27	28	<b>29</b> 1	30	<b>)+</b> 1	
B T 3rd Qtr A B T 4th Qtr A	Ahead: Behind: Tied: Ahead Behind Tied Ahead		18-0 8-7 1-0 22-0 5-7 0-0 23-0			10-0 5-1 1-0 11-0 5-1 0-0 13-0			0ME 8-0 3-6 0-0 11-0 0-6 0-0 10-0		45- 50- 55-	<b>OAD</b> 44% 49% 54% 59% 60%			FG% 10-5 4-2 8-0 4-0 1-0		01		ALL 7-1 3-0 5-0 1-0 0-0		H	0ME 3-4 1-2 3-0 3-0 1-0		)						
	Behind Tied		3-7 1-0			2-1 1-0			1-6 0-0																					

46

#### **SEASON JPERLATIVES** SU

#### LYNX INDIVIDUAL HIGHS

NX FIFTER

Points	29	Lindsay Whalen Maya Moore	at Phoenix (6/5/12) vs. Indiana (9/17/12)
Field Goals Made	11	Seimone Augustus Lindsay Whalen	vs. Los Angeles (5/24/12) at Phoenix (6/5/12)
Field Goals Attempted	23	Seimone Augustus	at San Antonio (8/28/12)
Field Goal Pct. (Min. 8 FGM)	1.000 (8-8)	Taj McWilliams-Franklin	vs. Seattle (6/6/12)
3-Pt Field Goals Made	6	(3x) MR: Maya Moore	vs. Indiana (9/17/12)
3-Pt Field Goals Attempted	11	Maya Moore	at Chicago (9/11/12)
Free Throws Made	11	Maya Moore	vs. Tulsa (7/12/12)
Free Throws Attempted	12	(3x) MR: Monica Wright	at Los Angeles (9/20/12)
Free Throw Pct. (Min. 8 FTM)	.917 (11-12)	Maya Moore	vs. Tulsa (7/12/12)
Total Rebounds	20	Rebekkah Brunson	vs. San Antonio (8/28/12) OT
Offensive Rebounds	10	Rebekkah Brunson	vs. Atlanta (9/7/12) 20T
Defensive Rebounds	15	Rebekkah Brunson	vs. San Antonio (8/28/12) OT
Assists	10	Lindsay Whalen	at Tulsa (6/9/12)
Steals	7	Maya Moore	vs. Los Angeles (9/4/12)
Turnovers	6	Lindsay Whalen	at Washington (5/30/12)
Blocked Shots	4	(3x) MR: Devereaux Peters	at Phoenix (9/21/12)
Minutes Played	44:13	Taj McWilliams-Franklin	vs. Atlanta (9/7/12) 20T

#### **OPPONENT INDIVIDUAL HIGHS**

Points	30	(3x) MR: Angel McCoughtry	vs. Atlanta (9/7/12) 20T
Field Goals Made	12	Angel McCoughtry	vs. Atlanta (9/7/12) 20T
Field Goals Attempted	22	Charde Houston	vs. Phoenix (5/20/12)
		Cappie Pondexter	at New York (5/22/12)
Field Goal Pct. (Min. 8 FGM)	.769 (10-13)	Nneka Ogwumike	at Los Angeles (9/20/12)
3-Pt Field Goals Made	7	Becky Hammon	at San Antonio (7/1/12)
3-Pt Field Goals Attempted	13	Becky Hammon	at San Antonio (7/1/12)
Free Throws Made	14	Glory Johnson	vs. Tulsa (7/12/12)
Free Throws Attempted	17	Candace Parker	at Los Angeles (7/5/12)
Free Throw Pct. (Min. 8 FTM)	1.000 (8-8)	Kristi Toliver	vs. Los Angeles (5/24/12)
		DeWanna Bonner	vs. Phoenix (6/27/12)
Total Rebounds	15	Tina Charles	vs. Connecticut (7/7/12)
Offensive Rebounds	7	(3x) MR: Angel McCoughtry	at Atlanta (9/7/12) 20T
Defensive Rebounds	11	Tina Charles	vs. Connecticut (7/7/12)
		Candace Parker	at Los Angeles (9/20/12)
Assists	9	Sue Bird	vs. Seattle (5/27/12)
		Lindsey Harding	at Atlanta (8/25/12)
Steals	7	Matee Ajavon	at Washington (5/30/12)
Turnovers	7	Candace Parker	vs. Los Angeles (5/24/12)
Blocked Shots	4	Tina Charles	at Connecticut (6/1/12)
		Erika de Souza	vs. Atlanta (9/7/12) 20T
Minutes Played	43:37	Lindsey Harding	vs. Atlanta (9/7/12) 20T

LYNX HIGHS			LYNX
Points, Game	107	at Tulsa (7/10/12)	Points, Gar
Points, 1st Half	56	vs. Phoenix (5/20/12)	Points, 1st
Points, 2nd Half	57	vs. New York (6/21/12)	Points, 2nd
Points, 1st Qtr	30	vs. Los Angeles (5/24/12)	Points, 1st
Points, 2nd Qtr	36	vs. Phoenix (5/20/12)	Points, 2nd
Points, 3rd Qtr	35	vs. New York (6/21/12)	Points, 3rd
Points, 4th Qtr	33	at Los Angeles (7/5/12)	Points, 4th
Points, Overtime	17	vs. San Antonio (8/28/12)	Points, Ove
Field Goals Made	44	vs. Phoenix (5/20/12)	Field Goals
Field Goals Att	92	vs. San Antonio (8/28/12) OT	Field Goals
Field Goal Pct	.695	(41-59) at Tulsa (7/10/12)	Field Goal
3-Pt Field Goals Made	12	at San Antonio (9/23/12)	3-Pt Field
3-Pt Field Goals Att	28	at San Antonio (9/23/12)	3-Pt Field
3-Pt Field Goal Pct	.688	(11-16) at Tulsa (7/10/12)	3-Pt Field
Free Throws Made	26	vs. Atlanta (9/7/12) 20T	Free Throw
Free Throws Att	34	vs. Atlanta (9/7/12) 2 OT	Free Throw
Free Throw Pct	.938	(15-16) vs. Los Angeles (9/4/12)	Free Throw
Total Rebounds	53	vs. Atlanta (9/7/12) 20T	Total Rebo
Offensive Rebounds	19	vs. San Antonio (8/28/12) OT	Offensive F
Defensive Rebounds	36	(2x) MR: vs. Atlanta (9/7/12) 20T	Defensive
Assists	29	vs. Washington (8/17/12)	Assists
Steals	12	(2x) MR: vs. Chicago (6/23/12)	Steals
Turnovers	20	(3x) MR: vs. Tulsa (7/12/12)	Turnovers
Blocked Shots Personal Fouls	9 25	at Phoenix (6/15/12) vs. Tulsa (7/12/12)	Blocked Sh Personal F
<b>OPPONENT H</b>			OPPO
Points, Game	99	at San Antonio (9/23/12)	Points, Gar
Points, 1st Half	60	at San Antonio (9/23/12)	Points, 1st
Points, 2nd Half	50	vs. San Antonio (6/3/12)	Points, 2nd
Points, 1st Qtr	35	at San Antonio (7/1/12)	Points, 1st
Points, 2nd Qtr	29	vs. Tulsa (8/31/12)	Points, 2nd
Points, 3rd Qtr	30	at Los Angeles (9/20/12)	Points, 3rd
Points, 4th Qtr	26	vs. San Antonio (6/3/12)	Points, 4th
Points, Overtime Field Goals Made	8 37	vs. Atlanta (9/7/12) 2nd	Points, Ove Field Goals
Field Goals Made	37 93	(2x) MR: at Los Angeles (9/20/12)	
Field Goal Pct	.536	vs. Atlanta (9/7/12) 20T	Field Goals Field Goal
3-Pt Field Goals Made	.550	(37-69) at Los Angeles (9/20/12) vs. Seattle (5/27/12)	3-Pt Field
3-Pt Field Goals Made	34	vs. Seattle (5/27/12)	3-Pt Field
3-Pt Field Goal Pct	.619	(13-21) at San Antonio (9/23/12)	3-Pt Field
Free Throws Made	28	at Los Angeles (7/5/12)	Free Throw
Free Throws Att	34	at Los Angeles (7/5/12)	Free Throw
Free Throw Pct	.957	(22-23) at San Antonio (9/23/12)	Free Throw
Total Rebounds	48	vs. Connecticut (7/7/12)	Total Rebo
Offensive Rebounds	19	at Connecticut (6/1/12)	Offensive F
Defensive Rebounds	36	vs. Connecticut (7/7/12)	Defensive

#### LYNX LOWS -

LOND		
ame	62	at Seattle (6/17/12)
t Half	29	(2x) MR: at Chicago (9/11/12)
id Half	25	at Indiana (9/14/12)
t Qtr	10	at Saettle (6/17/12)
ıd Qtr	7	at Chicago (9/11/12)
d Qtr	11	vs. Chicago (6/23/12)
h Qtr	11	at Washington (5/30/12)
vertime	6	vs. Atlanta (9/7/12) 1st
ls Made	23	at Los Angeles (9/20/12)
ls Att	53	vs. Seattle (6/6/12)
l Pct	.348	(23-66) at Los Angeles (9/20/12)
Goals Made	2	at Indiana (9/14/12)
Goals Att	8	vs. Phoenix (5/20/12)
Goal Pct	.167	(2-12) at Indiana (9/14/12)
ws Made	5	at Seattle (8/21/12)
ws Att	8	at Seattle (8/21/12)
w Pct	.529	(9-17) at Los Angeles (7/5/12)
ounds	24	at Chicago (9/11/12)
Rebounds	3	at Chicago (9/11/12)
Rebounds	17	vs. Los Angeles (5/24/12)
	15	(4x) MR: at Phoenix (6/15/12)
	4	(5x) MR: at San Antonio (9/23/12)
;	8	vs. Connecticut (7/7/12)
Shots	1	vs. Los Angeles (9/4/12)
Fouls	12	vs. Indiana (9/17/12)

**MEDIA GUIDE** 

#### ONENT LOWS

Points, Game	55	vs. Seattle (6/6/12)
Points, 1st Half	24	vs. Seattle (5/27/12)
Points, 2nd Half	20	vs. Tulsa (8/19/12)
Points, 1st Qtr	8	vs. Seattle (6/6/12)
Points, 2nd Qtr	11	(2x) MR: at San Antonio (9/9/12)
Points, 3rd Qtr	11	(2x) MR: vs. Tulsa (8/31/12)
Points, 4th Qtr	7	(2x) MR: vs. Tulsa (8/19/12)
Points, Overtime	5	vs. San Antonio (8/28/12)
Field Goals Made	19	(2x) MR: at Phoenix (6/15/12)
Field Goals Att	57	(2x) MR: at Seattle (6/17/12)
Field Goal Pct	.288	(19-66) at Phoenix (6/15/12)
3-Pt Field Goals Made	1	vs. Tulsa (7/12/12)
3-Pt Field Goals Att	10	at Los Angeles (9/20/12)
3-Pt Field Goal Pct	.071	(1-14) vs. Tulsa (7/12/12)
Free Throws Made	4	vs. New York (6/21/12)
Free Throws Att	7	(2x) MR: vs. Indiana (9/17/12)
Free Throw Pct	.455	(5-11) vs. Tulsa (8/19/12)
Total Rebounds	19	at Tulsa (7/10/12)
Offensive Rebounds	3	at Seattle (8/21/12)
Defensive Rebounds	11	at Tulsa (7/10/12)
Assists	7	at New York (5/22/12)
Steals	3	vs. Connecticut (7/7/12)
Turnovers	8	(3x) MR: at San Antonio (9/23/12)
Blocked Shots	0	(2x) MR: at San Antonio (9/9/12)
Personal Fouls	11	at Seattle (8/21/12)

Assists

Steals

Turnovers

Blocked Shots

Personal Fouls

24

13

24

7

28

(2x) MR: at San Antonio (9/23/12)

at Los Angeles (9/20/12)

vs. Washington (8/17/12)

vs. Atlanta (9/7/12) 20T

vs. Chicago (6/23/12)

# MINNESOTALYNX MEDIA GUIDE **SEASON SUMMARY**

#### MAY (5-0, 5-0)

After winning the 2011 WNBA Championship, the Minnesota Lynx opened the season with nine returning players from their championship squad. The team added free-agent giard Erin Thorn, and selected rookie Devereaux Peters (3rd overall) to fill the final two spots. With a nationally televised game on ABC, Minnesota opened the season with a 105-83 victory over the Phoenix Mercury. Minnesota set a franchise single-game record with 44 field goals in the win, as well as scoring 58 points in the paint. After their big win on opening day, the Lynx continued their success the next week with a 80-62 win over New York, led by a 22-point performance out of Seimone Augustus and a double-double (10 pts, 10 reb) from Taj McWilliams-Franklin. Augustus had another big game back at Target Center two days later, scoring 25 points on 11-of-17 shooting to give Minnesota a 92-84 win over Los Angeles and improve to 3-0. The Lynx posted another win against Seattle the following Sunday, thanks to a team-high 19 points from Maya Moore and double digit performances off the bench from Monica Wright (11) and Devereaux Peters (10). Minnesota closed out the month with a win in Washington against the Mystics. Lindsay Whalen scored 11 points, including a putback with one second remaining to give the Lynx a 79-77 edge over Washington and improve to 5-0.

#### JUNE (8-1, 13-1)

The Lynx continued their hot streak into June, opening the month with an 85-72 win over the Connecticut Sun. Min-nesota outscored Connecticut 27-9 in the final eight minutes to claim the victory. It was the Lynx' first road win at Mohegan Sun Arena since 2004 (7/22/04). Minnesota came back to Target Center to beat the San Antonio Silver Stars and the Seattle Storm. The team went on the road with a victory over the Tulsa Shock in their first meeting of the season, 93-73. Maya Moore scored a game-high 26 points with Lindsay Whalen recorded 10 assists. On June 5 in Phoenix, the Lynx set a WNBA record for most consecutive wins to start a season with a 78-60 win over the Mercury. The record was previously held by Los Angeles, who accomplished the feat twice in 2003 and 2001. Lindsay Whalen finished with 29 points and Monica Wright came off the bench to score add 11 points. Two days later, the Seattle Storm handed the Lynx their first loss of the season, losing in Key Arena 65-62. Sue Bird led the Storm with 21 points and four assists. Minnesota rebounding, finishing June with three more victories. The team's 32-point victory over the New York Liberty on June 21 marked the second-largest winning margin in franchise history, and was Minnesota's eighth double-figure win of the season and the fourth 20+ point win. The Lynx beat Los Angeles 114-71 on May 31, 2006 at Target Center for the largest defeat. Rookie Devereaux Peters registered a season-high 18 points, including 10 in the third quarter. Minnesota became just the second team in WNBA history to start a season 13-1. The 1998 Houston Comets started 20-1 en route to posting the league's all-time best single-season winning percentage (27-3, .900). The Lynx finished the month of June with an 8-1 record, tving the most June wins in franchise history (8-5 in 2000). It also matches the second-highest total in any calendar month (the team went 11-2 last August).

JULY (2-3, 15-4) Coming off a successful start to the season, the Lynx struggled in July, losing their first three games to mark the team's first three-game losing streak since losing five in a row from July 17-29, 2010. Opening the month with a game against the Silver Stars in San Antonio, the Lynx gave up 35 points in the first frame, digging themselves a 13-point hole after one frame. Despite outscoring San Antonio over the next three quarters, Minnesota couldn't make up the difference, allowing seven three-pointers from Becky Hammon (13 from the Silver Stars). Monica Wright scored 18 points off the bench for Minnesota, who shot 49.2% from the floor in the loss. Next up for the Lynx was a trip to Los Angeles, where 57 combined points from Candace Parker and Kristi Toliver led Los Angeles to a 96-90 victory over Minnesota. Seimone Augustus led the Lynx with 18 points, while Amber Harris matched a season-high with points off the bench. Minnesota's slide continued two days later at Target Center against Connecticut, who outscored the Lynx by 13 in the third guarter to take a 86-80 victory. Kara Lawson led the Sun with 22, while Maya Moore scored a team-high 19 points for Minnesota. Coming off three straight losses, the Lynx rebounded in a big way three days later in Tulsa, shooting a WNBA-record 69.5% from the floor en route to a 107-86 rout of the Shock. Candice Wiggins scored 25 points for the Lynx, including 17 in the fourth quarter, setting a then-franchise record for individual scoring in a quarter. Maya Moore added 24 for Minnesota, who improved to 13-4 with the win. Two days later, the Lynx defeated Tulsa again, this time taking a 89-74 win at Target Center. Moore had another big game for Minnesota, scoring a then-season-high 28 points, including a new franchise record 19 points in the second quarter. Following the game, Moore, Seimone Augustus and Lindsay Whalen joined Team USA in the 2012 London Olympics, ultimately helping lead the United States to its fifth consecutive Olympic gold medal

The gold was the first for Moore and Whalen, who were appearing in the first Olympics, and the second for Augustus, who had previously represented the United States during the Beijing Olympics in 2008.

AUGUST (6-0, 21-4) Coming off of a month's break, Minnesota got off to a hot start in August, posting a 29-point win over the Washington Mystics. The trio of Lynx Olympians had a big game for the Lynx, scoring a combined 47 points and dishing out 16 assists. Monica Wright had a big game for Minnesota off the bench, scoring 17 points on an efficient 6-of-7 shooting. Two days later, the Lynx continued their hot play, defeating Tulsa for the third time in the last four games with a 24-point win. Minnesota gave up just 20 points in the second half, the lowest scoring half by a Lynx opponent since the 2005 season. The Lynx were led by Maya Moore's game-high 22 points, while Augustus (14) and Whalen (15) had strong games again. Minnesota stayed hot against Seattle two days later, thanks to strong performances for Augsutus, (22 pts), Moore (20 pts, 8 reb, 7 ast) and Brunson (20 pts, 14 reb). The Lynx continued their streak four days later with a 84-74 win over Atlanta, thanks to performances from Brunson (23 pts, 13 reb) and Augustus (23 pts, 6 reb, 4 ast). Minnesota held the Dream to just 36.0% shooting, including limiting leading scorer Angel McCoughtry to just 4-of-12 shooting off the bench. The Lynx returned home for a four-game homestand beginning three days later with a game against San Antonio. Led by strong performances from the starting five, including a career-high and franchise-record 20 rebounds from Rebekkah Brunson, Minnesota held on for an overtime thriller against the Silver Stars, eventually holding on for a 96-84 win. Lindsay Whalen scored eight points in overtime, as the Lynx went on a 10-0 run to eventually give them the win. To close out August, Minnesota faced off with Tulsa again three days later, notching their fifth win of the year over the Shock with a 92-83 win. 89 of Minnesota's points were scored by starters, led by 19 a piece from Brunson, Moore and Whalen.

#### SEPTEMBER (6-3, 27-7)

The Lynx' winning streak was extended to nine the next week against Los Angeles, thanks to 23-point performances from Augustus and Moore. Augustus became the Lynx all-time leading scorer during the game, surpassing Katie Smith (3,605), while Moore notched a career-high with seven steals, matching a franchise record. Next, Minnesota came back from 25 points down against Atlanta, eventually winning 97-93 in a 20T thriller. The comeback was the largest in franchise history, and matched a WNBA record. Maya Moore led the way with a 23-point, 12- rebound performance, including scoring 19 points after halftime. The win was Minnesota's 10th consecutive, becoming only the second team in WNBA history to record two 10+ game win streaks in the same season. It continued two days later in San Antonio, where Minnesota compiled a 19-point win over the Silver Stars thanks to a team-high 18 points. 12 rebounds and six assists for Moore. Unfortunately, the streak ended in Chicago two days later, turning the ball over 18 times and giving up a 26-point performance from Epiphanny Prince. Moore scored a team-high 18 points for the Lynx, while Brunson (17 pts, 5 reb) had another strong game. The Lynx rebounded in Indiana later the week, where Lindsay Whalen scored 14 points, including a jumper with 1.6 seconds remaining to give Minnesota a 66-64 win over the Fever. The buzzer beater was Whalen's second of the season and third of her Lynx career (seventh in franchise history). Minnesota swept the home-andhome series with a 86-79 win over Indiana the following Monday, thanks to a career-high 29 points for Maya Moore. Moore scored 15 points in the third quarter, including matching a WNBA record with five three-pointers in the frame. To close out the season, the Lynx went on a threegame road trip on the west coast, including splitting a back-to-back against Los Angeles and Phoenix. They dropped the first game to the Sparks, losing 76-92 despite the first career double-double for Devereaux Peters (17 pts, 13 reb) off the bench and a season-high 19 points for Monica Wright. Minnesota rebounded the next night, posting a 23-point victory against Phoenix for the third-largest road victory in franchise history. Moore scored 21 points in just 24 minutes, while Erin Thorn added a season-high 17 points off the bench (including five three-pointers). The Lynx finished off their season two days later in San Antonio, giving up a season-high 60 points in the first half and dropping the game 84-99. The loss dropped Minnesota to a WNBA-best 27-7 for the second consecutive year, matching the franchise record for wins and clinching homecourt advantage throughout the WNBA playoffs. Minnesota finished the year posting WNBA records in both rebounding margin (+6.9) and assists per game (20.8), while falling thousandths of percentage points shy of setting a new WNBA record for field goal percentage (.4729 to .4733).

AUGUSTUS BRUNSON HARRIS JARRY McCARVILLE L. MOORE M. MOORE PETERS RODGERS WHALEN WRIGHT ADDITIONAL RIGHTS



## 2012 PLAYOFFS

In 2011, the Lynx won the first championship in franchise history, sweeping the Atlanta Dream in the Finals to bring the first professional championship to Minnesota since 1991.

MINNESOTA LYNX MEDIA GUIDE

FINALS & wooder come

AUGUSTUS BRUNSON HARRIS JARRY McCARVILLE L. MOORE M. MOORE PETERS RODGERS WHALEN WRIGHT ADDITIONAL RIGHTS

ANNESOTALYNX MEDIA GUIDE

#### PLAYER POSTSEASON STATISTICS

				Field	l Goals		3-	Point F	G	Fr	ee Thro	OWS	R	ebound	ls								
PLAYER	G	GS	MIN	FG	FGA	PCT	FG	FGA	PCT	FT	FTA	PCT	<b>OFF</b>	DEF	TOT	AST	PF	DQ	STL	<b>TO</b>	BLK	PTS	AVG
Augustus	9	9	315	61	143	.427	10	34	.294	29	36	.806	6	39	45	19	5	0	14	14	3	161	17.9
Moore	9	9	303	51	119	.429	26	60	.433	21	23	.913	19	28	47	25	29	0	9	15	5	149	16.6
Whalen	9	9	278	45	103	.437	3	9	.333	27	31	.871	10	24	34	38	18	0	9	24	0	120	13.3
Brunson	9	9	303	44	90	.489	0	0		19	24	.792	35	52	87	11	29	0	7	19	13	107	11.9
McWilliams-Franklin	9	9	243	22	58	.379	0	0		9	13	.692	14	24	38	20	29	1	7	12	13	53	5.9
Wright	9	0	174	17	44	.386	2	7	.286	14	20	.700	6	15	21	10	27	1	14	11	2	50	5.6
Thorn	6	0	18	6	9	.667	3	5	.600	1	1	1.000	1	1	2	1	1	0	0	3	1	16	2.7
Harris	6	0	25	4	9	.444	1	4	.250	1	2	.500	1	3	4	0	1	0	0	2	0	10	1.7
Wiggins	9	0	126	4	25	.160	4	17	.235	2	2	1.000	1	8	9	10	11	0	5	10	0	14	1.6
Peters	9	0	62	5	12	.417	0	1	.000	2	3	.667	5	11	16	3	11	0	4	6	5	12	1.3
Adair	4	0	3	1	1	1.000	0	0		0	0		2	0	2	0	2	0	0	0	0	2	0.5
TEAM	9	-	1850	260	613	.424	49	137	.358	125	155	.806	100	205	305	137	163	2	69	122	42	<b>694</b>	77.1
OPPONENTS	9	-	1850	252	591	.426	57	171	.333	133	171	.778	90	204	294	146	160	1	62	128	36	694	77.1

-- CAREER HIGHS ---- SINGLE-GAME HIGHS --(C=SET, T=TIED THIS SEASON) -- AVERAGE PER GAME --PLAYER FG FGA FT FTAREB AST PTS MIN REB AST ST TO BL MIN **REB AST** ST TO BL PTS PTS 5.0 2.1 1.56 1.6 0.33 17.9 11T 23C 16 8 Augustus 43 3 4 1 27 35.0 13 7T 36 Moore 23 33.7 5.2 2.8 1.00 1.7 0.56 16.6 810C 5T 23C 8C 17C 7 10 1 3.8 4.2 1.00 2.7 0.00 13.3 27 Whalen 22 30.9 9T 20 15 17 10 10 42 0 Brunson 22 33.7 9.7 1.2 0.78 2.1 1.44 11.9 8T 16 3T 26 39 10 15T 7 15 McWilliams-Frank 32 27.0 4.2 2.2 0.78 8 1.3 1.44 5.9 11 18 9 11 16 7 24 Wright 19.3 2.3 1.1 1.56 1.2 0.22 24 9 5.6 4C 10C 5C 6C 4C 2C 9C Thorn 3.0 0.3 0.2 0.00 0.5 0.17 2.7 3T 5 3 8T 8 5 4 3 3 Harris 9 4.2 0.7 0.0 0.00 0.3 0.00 1.7 4C 6C 1C 2C 4C 9C 13 1 Wiggins 14.0 21 3 3 3 1.0 1.1 0.56 1.1 0.00 1.6 5 8 2T 2T 5 3C 14 Peters 15 5 2 6.9 1.8 0.3 0.44 0.7 0.56 1.3 1C 3C 2C 3C 5C 2C 4C 2 3 3 4 0.5 0.0 0.00 0.0 0.00 Adair 2 0 2 0.8 0.5 5 2 0 0 0 7 9 11 1 13 4 33.9 15.2 7.67 13.6 4.67 77.1 40C 82C TEAM 250 44 22 16 18 8 94 205.6 38 46 45 22T 103 **OPPONENTS** 7 87 205.6 32.7 16.2 6.89 14.2 4.00 77.1 35C 78 29C 250 43 21 11 24 3243C 25 95

SCHEDULE / TABLE OF CONTENTS / 2013 ROSTER / PLAYERS / ADMINISTRATION / MEDIA / 2012 SEASON /









AUGUSTUS BRUNSON HARRIS JARRY McCARVILLE L. MOORE M. MOORE PETERS RODGERS WHALEN WRIGHT ADDITIONAL RIGHTS

# 2012 WNBA FINALS

#### THIRD ROUND: Indiana wins series, 3-1

GAME 1 – SUND	AY, OCTO						Attendance – 14,322	Time – 2:02
	1	2	3	4	Final	Hi Scorer	Hi Reb	Hi Assist
Indiana	25	18	13	20	76	Catchings, 20	Larkins, 15	January, 6
Minnesota	20	20	18	12	70	Augustus, 23	Brunson/Moore, 10	Whalen, 4
GAME 2 – WEDN	IESDAY, (	OCTO	BER 17	7 AT T	ARGET C	ENTER	Attendance – 13,478	Time – 2:02
	1	2	3	4	Final	Hi Scorer	Hi Reb	Hi Assist
Indiana	18	15	22	16	71	Cathings, 27	Catchings, 8	Philips, 4
Minnesota	11	20	29	23	83	Augustus, 27	Brunson, 7	Three Players,
GAME 3 – FRIDA	Y, OCTO	BER 1	9 AT E	BANKE	RS LIFE	FIELDHOUSE	Attendance – 18,165	Time – 1:59
	1	2	3	4 1	Final	Hi Scorer	Hi Reb	Hi Assist
Minnesota	16	11	11	21	59	Brunson, 12	Brunson, 9	Wiggins, 3
Indiana	21	24	25	6	76	Zellous, 30	Larkins, 15	Davenport, 4
GAME 4 – SUND	AY, OCTO	)BER 2	21 AT	BANK	ERS LIFE	FIELDHOUSE	Attendance – 15,213	Time – 2:13
	1	2	3	41	Final	Hi Scorer	Hi Reb	Hi Assist
Minnesota	18	24	16	20	78	Whalen, 22	Augustus, 7	Whalen, 8
Indiana	25	22	16	24	87	Catchings, 25	Larkins, 13	Catchings, 8
mulunu	20	~~	10	27	01	outoningo, 20		outorningo, o

#### PLAYER STATISTICS VS. INDIANA: 1-3

																							_
					ield Goa			3-Point			Free Th			Rebound									
PLAYER	G	GS	MIN	FG	FGA	PCT	FG	FGA	PCT	FT	FTA	PCT	0FF	DEF	TOT	AST	PF	DQ	STL	TO	BLK	PTS	AVG
Augustus	4	4	130	25	68	.368	5	17	.294	9	12	.750	3	18	21	5	1	0	5	6	1	64	16.0
Moore	4	4	125	20	51	.392	10	26	.385	11	12	.917	12	7	19	9	16	0	3	10	2	61	15.3
Whalen	4	4	120	21	40	.525	3	6	.500	10	12	.833	5	13	18	16	8	0	3	12	0	55	13.8
Brunson	4	4	131	16	40	.400	0	0		5	7	.714	15	17	32	5	10	0	2	6	8	37	9.3
Thorn	2	0	11	5	7	.714	2	3	.667	1	1	1.000	1	1	2	0	1	0	0	3	1	13	6.5
McWilliams-Franklin	4	4	111	10	26	.385	0	0		4	4	1.000	10	6	16	6	14	1	3	6	7	24	6.0
Wright	4	0	77	6	17	.353	0	2	.000	5	8	.625	1	7	8	3	17	1	6	6	0	17	4.3
Peters	4	0	36	4	9	.444	0	1	.000	2	3	.667	3	9	12	2	7	0	3	4	4	10	2.5
Wiggins	4	0	49	2	9	.222	2	7	.286	0	0		1	4	5	4	5	0	3	5	0	6	1.5
Adair	2	0	2	1	1	1.000	0	0		0	0		2	0	2	0	1	0	0	0	0	2	1.0
Harris	3	0	7	0	2	.000	0	1	.000	1	2	.500	0	0	0	0	0	0	0	1	0	1	0.3
LYNX	4	-	800	110	270	.407	22	63	.349	48	61	.787	53	82	135	50	80	2	28	63	23	290	72.5
FEVER	4	-	800	106	256	.414	26	80	.325	72	78	.923	41	87	128	56	69	0	28	56	20	310	77.5



#### Game One at Target Center - Sunday, Oct. 14

MINESOTALY

#### Indiana 76, Minnesota 70

Tamika Catchings scored 20 points and Erlana Larkins added 16 points and 15 rebounds as Indiana opened the 2012 WNBA Finals with a 76-70 victory over the Lynx on Sunday night at Target Center. Catchings' 3-pointer capped a 14-7 start for the Fever, who went on to lead 25-20 after one quarter and took their biggest lead when Larkins made it 32-22 early in the second. Seimone Augustus helped rally Minnesota to within three by halftime and tallied seven points during an 11-2 burst that put the Lynx in front 54-50 with 4:25 to play in the third period. Trailing by two following a Lindsay Whalen basket early in the fourth, Jessica Davenport's three-point play ignited the game-deciding 14-2 surge that left the Fever on top by 10 with just over three minutes left. Minnesota misfired on 12 consecutive shots during the drought, finally ending when Maya Moore's 3-pointer narrowed the deficit to 72-67 with 1:20 to play. However, Catchings sealed the victory with four free throws as the Lynx suffered their first postseason home loss since 2004. Augustus finished with 23 points for Minnesota while Moore and Rebekkah Brunson both chipped in double-doubles.

**MEDIA GUIDE** 

#### Game Two at Target Center - Wednesday, Oct. 17

#### Minnesota 83, Indiana 71

Seimone Augustus and Maya Moore combined to score 41 of their 50 points in the second half and the Lynx overcame an early 12-point deficit to turn back Indiana, 83-71, on Wednesday night at Target Center. The Fever held Minnesota scoreless for five minutes to build a seven-point lead after one quarter, and the margin swelled to 23-11 on Jeanette Pohlen's 3-pointer early in the second. Monica Wright sparked an 8-0 rally that helped the Lynx pull within two by halftime, but Indiana hiked its lead to 44-38 with a Briann January trey at the 6:37 mark of the third. Augustus scored Minnesota's next eight points and Moore's three-point play with 1:04 left put the Lynx on top to stay, and Augustus punctuated a 15-point quarter with a long-range strike in the closing seconds to make it 60-55. Lindsay Whalen and Augustus fueled an 11-0 fourth-quarter burst that pushed Minnesota's lead to 14, and Moore's 3-pointer with 1:33 remaining gave the Lynx their largest advantage of the night at 81-66. Augustus tallied 27 points and Moore added 23 for Minnesota, while Tamika Catchings topped the Fever with 27 points and eight rebounds, and Shavonte Zellous chipped in 16 points.

#### Game Three at Bankers Life Fieldhouse - Friday, Oct. 19

#### Indiana 76, Minnesota 59

Shavonte Zellous poured in 30 points and Erlana Larkins grabbed 15 rebounds as Indiana moved within one win of its first WNBA championship by steamrolling the Lynx, 76-59, on Friday night at Bankers Life Fieldhouse. Lindsay Whalen's 3-pointer put Minnesota on top 12-8, but the Fever scored the game's next 11 points and went on to lead 21-16 after one quarter. Indiana ripped off another string of 12 unanswered points midway through the second and went ahead 43-22 on a Zellous trey at the 1:46 mark. Maya Moore beat the halftime buzzer to get the Lynx within 18, but after Taj McWilliams-Franklin's layup opened the third-quarter scoring, the Fever held Minnesota without a basket for the next nine minutes. A long-range strike by Erin Phillips with 4:39 remaining capped a 16-0 blitz that doubled Indiana's lead to 61-29, and the margin crested at 37 when Karima Christmas made it 70-33 with 1:58 to play. The Lynx countered with the next 16, limiting Indiana to one field goal in the fourth quarter to whittle the final margin to 17. Tamika Catchings netted 17 points and Phillips had 13 for the Fever, while Rebekkah Brunson's 12 points and nine rebounds led Minnesota.

#### Game Four at Bankers Life Fieldhouse - Sunday, Oct. 21

#### Indiana 87, Minnesota 78

Tamika Catchings tallied 25 points and eight assists to lift Indiana to its first-ever WNBA championship with an 87-78 victory over the Lynx on Oct. 21 at Bankers Life Fieldhouse. The Fever sank seven of their first 10 shots in jumping to a an 18-9 lead. Trailing by seven after one quarter, Minnesota closed to within 35-34 behind eight straight points from Lindsay Whalen, and knotted the score on three separate occasions before baskets by Erin Phillips and Briann January restored a 47-42 advantage for Indiana at halftime. Catchings gave the Fever their largest lead of the night at 56-46 early in the third period, the Lynx held Indiana scoreless for the next five minutes and pulled even on Maya Moore's layup at the 2:40 mark. Catchings ended the drought with a 3-pointer that put the Fever on top to stay, and Minnesota came up empty on five straight possessions midway through the fourth quarter while Indiana's lead grew to 75-67 following a Shavonte Zellous trey with 4:59 remaining. Phillips totaled 18 points and January and Zellous added 15 apiece for the Fever. Whalen led Minnesota with 22 points and eight assists, and Moore chipped in 16 points.

# **VS. LOS ANGELES**

#### SECOND ROUND: Minnesota wins series, 2-0

GAME 1 – THUR	SDAY, OC	TOBE	R 4 A		GET CENTE	R Hi Scorer	Attendance – 8,513 <b>Hi Reb</b>	Time – 1:56 <b>Hi Assist</b>
Los Angeles	15	16	22	24	77	Parker, 25	Parker, 11	Parker, 4
Minnesota	16	32	18	28	94	Moore, 20	Brunson, 10	Augustus, 7
GAME 2 – SUND	AY, OCTO	BER :	7 AT S	TAPLE	S CENTER		Attendance – 15,213	Time – 2:13
	1	2	3	4 F	inal	Hi Scorer	Hi Reb	Hi Assist
Minnesota	25	15	17	23	80	Augustus, 21	Brunson, 10	McWilliams-Franklin/Whalen, 5
Los Angeles	17	22	26	14	79	Parker, 33	Parker, 15	Beard, 7

#### PLAYER STATISTICS VS. LOS ANGELES: 2-0

					Field Goa	ls	3	Point	FG		Free Thro	ows		Rebound	s								
PLAYER	G	GS	MIN	FG	FGA	PCT	FG	FGA	PCT	FT	FTA	PCT	OFF	DEF	TOT	AST	PF	DQ	STL	TO	BLK	PTS	AVG
Moore	2	2	65	14	26	.538	8	15	.533	4	4	1.000	1	8	9	6	4	0	3	3	1	40	20.0
Augustus	2	2	69	15	29	.517	3	10	.300	4	5	.800	1	6	7	10	1	0	3	2	0	37	18.5
Whalen	2	2	60	14	26	.538	0	0		1	1	1.000	3	1	4	8	1	0	3	4	0	29	14.5
Brunson	2	2	59	8	17	.471	0	0		4	4	1.000	10	10	20	4	8	0	1	3	1	20	10.0
Wright	2	0	42	7	17	.412	2	3	.667	1	2	.500	4	1	5	4	3	0	3	1	0	17	8.5
McWilliams-Franklin	2	2	51	7	16	.438	0	0		0	0		2	6	8	6	6	0	2	3	3	14	7.0
Harris	2	0	18	4	7	.571	1	3	.333	0	0		1	3	4	0	1	0	0	1	0	9	4.5
Thorn	2	0	3	1	2	.500	1	2	.500	0	0		0	0	0	0	0	0	0	0	0	3	1.5
Wiggins	2	0	24	1	8	.125	1	6	.167	0	0		0	2	2	3	4	0	2	3	0	3	1.5
Peters	2	0	8	1	2	.500	0	0		0	0		1	0	1	1	4	0	0	1	0	2	1.0
Adair	1	0	1	0	0		0	0		0	0		0	0	0	0	0	0	0	0	0	0	0.0
LYNX	2	-	400	72	150	.480	16	39	.410	14	16	.875	23	37	60	42	32	0	17	22	5	174	87.0
SPARKS	2	-	400	63	133	.474	9	30	.300	21	33	.636	22	42	64	32	25	0	12	31	8	156	78.0



#### Game One at Target Center - Thursday, Oct. 4 Minnesota 94, Los Angeles 77

MINNESOTALY

Maya Moore scored 20 points and Rebekkah Brunson added 14 points and 10 rebounds as the Lynx began the Western Conference Finals with a 94-77 victory over Los Angeles on Thursday night at Target Center. Nine unanswered points put the Sparks on top 15-10 midway through the first quarter, but Minnesota outscored L.A. 36-11 over the next 12 minutes and took a 48-31 lead into halftime when Lindsay Whalen's putback beat the buzzer. Taj McWilliams-Franklin capped a 9-0 spurt to provide the Lynx with their largest lead of the night at 57-33 with 5:57 left in the third period. However, Candace Parker reeled off 12 points in a four-minute stretch to help the Sparks chip the deficit down to 13 entering the fourth. Alana Beard brought Los Angeles to within 71-61 with just over six minutes remaining, but Minnesota scored on its next eight possessions -- including four jumpers by Moore -- to derail the Sparks' comeback bid and extend the Lynx' playoff home winning streak to eight games. Seimone Augustus had 16 points and seven assists for Minnesota, while Parker topped Los Angeles with 25 points, 11 rebounds and four assists, and Beard finished with 16 points.

**MEDIA GUIDE** 

#### Game Two at STAPLES Center - Sunday, Oct. 7

#### Minnesota 80, Los Angeles 79

Seimone Augustus tallied 21 points, Maya Moore added 20 and Monica Wright sank the go-ahead 3-pointer as the Lynx completed a sweep of their Western Conference Finals series with a narrow 80-79 win over Los Angeles on Sunday afternoon at Staples Center. Minnesota went in front by eight after one quarter and took its biggest lead when Moore made it 29-17 early in the second. However, Candace Parker keyed a comeback that closed the Sparks' deficit to 40-39 by halftime. Trailing 50-45 midway through the third period, L.A. ran off 17 unanswered points over the next five minutes and extended its lead to 65-52 on a Parker trey with 46 seconds left in the quarter. Lindsay Whalen and Moore scored to pull the Lynx within eight heading into the fourth, and Rebekkah Brunson's tip-in gave Minnesota a 77-74 lead with 3:49 to play. Parker beat the shot clock buzzer with a 30-foot heave to put the Sparks back on top 79-77, but Wright countered on the next possession and the Lynx held on as Alana Beard misfired as time ran out. Whalen added 17 points for Minnesota, while Parker exploded for 33 points, 15 rebounds, five assists and four blocks for Los Angeles.

AUGUSTUS BRUNSON HARRIS JARRY McCARVILLE L. MOORE M. MOORE PETERS RODGERS WHALEN WRIGHT ADDITIONAL RIGHTS

# 2012 CONFERENCE SEMI-FINALS

#### FIRST ROUND: Minnesota wins series, 2-1

GAME 1 – FRI	DAY, S	SEPTE	MBEF	R 28 /	AT TAR	GET CENT	ER	Attendance – 9,213	Time – 2:10
		1	2	3	4 F	inal	Hi Scorer	Hi Reb	Hi Assist
Seattle		15	12	24	19	70	Stricklen, 13	Stricklen/Thompson, 7	Wright, 7
Minnesota		18	15	27	18	78	Whalen, 20	Brunson, 11	Whalen, 6
GAME 2 – SUI	NDAY,	SEPT	EMBE	R 30	AT KE	YARENA		Attendance – 8,479	Time – 2:45
1	2	3	4	<b>OT</b>	20T F	inal	Hi Scorer	Hi Reb	Hi Assist
Minnesota27	10	22	11	5	4	79	Brunson, 22	Brunson, 15	Whalen, 5
Seattle 18	18	17	17	5	11	86	Bird, 22	Jackson, 14	Bird/Wright, 7
GAME 1 – TUE	SDA	(, OCT	OBER	2 AT	TARGE	ET CENTER	1	Attendance – 8,023	Time – 1:58
		1	2	3	4 F	inal	Hi Scorer	Hi Reb	Hi Assist
Seattle		14	21	17	20	72	Bird, 19	Jackson, 6	Bird, 11
Minnesota		22	14	20	17	73	Augustus, 21	Brunson, 9	McWilliams-Franklin, 4

#### PLAYER STATISTICS VS. SEATTLE: 2-1

				F	ield Go	als	3	-Point F	G		Free Thr	ows		Rebound	s								
PLAYER	G	GS	MIN	FG	FGA	PCT	FG	FGA	PCT	FT	FTA	PCT	OFF	DEF	TOT	AST	PF	DQ	STL	<b>TO</b>	BLK	PTS	AVG
Augustus	3	3	116	21	46	.457	2	7	.286	16	19	.842	2	15	17	4	3	0	6	6	2	60	20.0
Brunson	3	3	114	20	33	.606	0	0		10	13	.769	10	25	35	2	11	0	4	10	4	50	16.7
Moore	3	3	112	17	42	.405	8	19	.421	6	7	.857	6	13	19	10	9	0	3	2	2	48	16.0
Whalen	3	3	98	10	37	.270	0	3	.000	16	18	.889	2	10	12	14	9	0	3	8	0	36	12.0
Wright	3	0	55	4	10	.400	0	2	.000	8	10	.800	1	7	8	3	7	0	5	4	2	16	5.3
McWilliams-Franklin	3	3	81	5	16	.313	0	0		5	9	.556	2	12	14	8	9	0	2	3	3	15	5.0
Wiggins	3	0	53	1	8	.125	1	4	.250	2	2	1.000	0	2	2	3	2	0	0	2	0	5	1.7
Adair	1	0	0	0	0		0	0		0	0		0	0	0	0	1	0	0	0	0	0	0.0
Harris	1	0	0	0	0		0	0		0	0		0	0	0	0	0	0	0	0	0	0	0.0
Peters	3	0	18	0	1	.000	0	0		0	0		1	2	3	0	0	0	1	1	1	0	0.0
Thorn	2	0	3	0	0		0	0		0	0		0	0	0	1	0	0	0	0	0	0	0.0
LYNX	3	-	650	78	193	.404	11	35	.314	63	78	.808	24	86	110	45	51	0	24	37	14	230	76.7
STORM	3	-	650	83	202	.411	22	61	.361	40	60	.667	27	75	102	58	66	1	22	41	8	228	76.0



#### Game One at Target Center - Friday, Sept. 28 Minnesota 78, Seattle 70

MINIESOTALY

Lindsay Whalen totaled 20 points and six assists, and the Lynx fended off a late Seattle rally to notch a 78-70 series-opening win on Friday night at Target Center. Minnesota never trailed, jumping to a 9-1 lead as the Storm missed their first eight shots. After Seattle drew even late in the first quarter, Maya Moore's 3-pointer at the buzzer made it 18-15. Seimone Augustus hiked the lead to 10 in the second before last-minute baskets from Shekinna Stricklen and Lauren Jackson cut the Storm's halftime deficit to 33-27. Minnesota scored the first six after intermission, and its lead peaked at 57-40 following a Candice Wiggins trey with 2:38 left in the third period. However, Katie Smith and Tina Thompson countered with back-to-back 3-pointers to help narrow the margin to 60-51 entering the fourth. Tanisha Wright sparked Seattle's final comeback bid that saw the Lynx' cushion shrink to six on three occasions, but jumpers by Moore and Augustus in the final two minutes kept the Storm at bay. Augustus finished with 19 points for Minnesota while Moore added 16 and Rebekkah Brunson collected 12 points and 11 rebounds. Stricklen's 13 points and seven rebounds topped Seattle.

**MEDIA GUIDE** 

#### Game Two at KeyArena - Sunday, Sept. 30

#### Seattle 86, Minnesota 79

Sue Bird scored 22 points, including a pair of 3-pointers in the second overtime, as Seattle rallied for an 86-79 victory over the Lynx on Sunday night at KeyArena. Trailing 18-15 late in the first quarter, Minnesota reeled off 16 unanswered points and took its biggest lead of the contest when Seimone Augustus' jumper made it 31-18 with 7:09 left in the half. Bird and Tanisha Wright fueled a Seattle comeback that narrowed the gap to 37-36 by halftime, but the Lynx scored the first seven points of the third period to regain control. Trailing by six to begin the fourth, the Storm edged ahead briefly on Camille Little's basket at the 3:10 mark, then after six in a row by Minnesota, Lauren Jackson drilled a 3-pointer with 1.1 seconds left to force OT. Wright duplicated that effort with a late tying trey in the first extra session, and the Lynx misfired on their final possession to leave the score tied at 75-75. Thompson began the second extra session with a long-range strike and Seattle never trailed, sealing it on Bird's 3-pointer with 42.2 seconds left. Wright had 18 points and Jackson grabbed 14 rebounds for the Storm, while Rebekkah Brunson led Minnesota with 22 points and 15 boards.

#### Game Three at Target Center - Tuesday, Oct. 2

#### Minnesota 73, Seattle 72

Seimone Augustus scored 21 points and Rebekkah Brunson added 10 of her 16 points in the fourth quarter as the Lynx held on for a series-clinching 73-72 win over Seattle on Tuesday night at Target Center. After spotting the Storm an 8-2 lead, Minnesota erupted for a 20-4 burst fueled by 10 points from Maya Moore. Seattle held the Lynx to just two baskets during a second quarter that saw the lead change hands six times and ended with Minnesota clinging to a 36-35 halftime edge. The Lynx never trailed after intermission, riding a 12-point third quarter from Augustus to remain in front 56-52 entering the fourth. Katie Smith's 3-pointer brought Seattle to within one before Lauren Jackson tied it at 60-60 with her own long-range strike. A putback from Brunson at the 6:02 mark gave Minnesota the lead for good, but the margin never exceeded five points down the stretch and Sue Bird's trey pulled Seattle to within 73-72 with 35 seconds left. However, following a defensive stop, Jackson's game-winning attempt misfired at the buzzer. Moore finished with 20 points for Minnesota, while Bird paced the Storm with 19 points and 11 assists and Camille Little added 17 points.

AUGUSTUS BRUNSON HARRIS JARRY McCARVILLE L. MOORE M. MOORE PETERS RODGERS WHALEN WRIGHT ADDITIONAL RIGHTS

53

# MINNESOTA LYNX MEDIA GUIDE



HISTORY

(Left) Katie Smith scored 3,605 points during over six seasons in Minnesota, the second-most in franchise history (Right) Svetlana Abrosimova and Teresa Edwards were teammates with the Lynx during the 2003 and 2004 seasons, leading the team to back-to-back playoff appearances

AUGUSTUS BRUNSON HARRIS JARRY McCARVILLE L. MOORE M. MOORE PETERS RODGERS WHALEN WRIGHT ADDITIONAL RIGHTS

# MINIESOTALYNX MEDIA GUIDE

### TEAM ROSTER 2011



No.	Player	Pos	Ht	Wt	Birthdate	College	Yrs
1	Jessica Adair	С	6-4	206	12/19/1986	George Washington	1
33	Seimone Augustus	F/G	6-0	168	04/30/1984	LSU	5
32	Rebekkah Brunson	F	6-3	177	12/11/1981	Georgetown	7
6	Amber Harris	F	6-5	215	01/16/1988	Xavier	R
14	Alexis Hornbuckle	G	5-11	155	10/16/1985	Tennessee	3
24	Charde Houston	F	6-0	186	04/10/1986	Connecticut	3
8	Taj McWilliams-Franklin	F/C	6-2	195	08/20/1970	St. Edward's	13
23	Maya Moore	F	6-0	175	06/11/1989	Connecticut	R
13	Lindsay Whalen	G	5-9	169	05/09/1982	Minnesota	7
11	Candice Wiggins	G	5-11	152	02/14/1987	Stanford	3
22	Monica Wright	G/F	5-10	178	07/15/1988	Virginia	1

#### Head Coach: Cheryl Reeve (LaSalle)

Assistant Coaches: Jim Petersen (Minnesota), Shelley Patterson (Washington State) Trainers: Chuck Barta (Wisconsin-La Crosse), Keith Uzpen (Minnesota State-Mankato)

#### 2011 Starting Lineups

Game #s	Forward	Forward	Center	Guard	Guard	Rec
1-8, 10-34	Moore	Brunson	McWilliams	Whalen	Augustus	26-7
9	Moore	Brunson	Adair	Whalen	Augustus	1-0

20111110150	ulist	105																					
					Field Go	als	3	-Point	FG	Fre	e Thr	ows	R	ebound	ls								
PLAYER	G	GS	MIN	FG	FGA	PCT	FG	FGA	PCT	FT	FTA	PCT	<b>OFF</b>	DEF	TOT	AST	PF	DQ	STL	<b>T0</b>	BLK	PTS	AVG
Augustus	34	34	997	231	458	.504	25	60	.417	64	74	.865	19	101	120	75	41	0	30	45	15	551	16.2
Whalen	34	34	956	179	350	.511	17	42	.405	89	122	.730	30	89	119	199	64	0	37	75	5	464	13.6
Moore	34	34	951	164	374	.439	58	157	.369	63	80	.788	57	100	157	90	92	1	48	50	16	449	13.2
Brunson	34	34	938	137	268	.511	0	0		74	111	.667	96	205	301	40	72	0	28	51	18	348	10.2
McWilliams-Frankl	34	33	966	116	261	.444	2	9	.222	47	61	.770	74	131	205	81	81	1	35	53	24	281	8.3
Wiggins	34	0	582	68	176	.386	49	124	.395	15	24	.625	6	57	63	50	59	0	18	30	7	200	5.9
Wright	29	0	393	53	140	.379	7	27	.259	36	48	.750	6	41	47	31	46	0	23	28	5	149	5.1
Adair	31	1	321	50	103	.485	0	0		32	49	.653	43	47	90	10	51	1	8	27	18	132	4.3
Harris	27	0	278	33	83	.398	0	0		23	31	.742	24	36	60	11	33	0	3	13	11	89	3.3
Houston	27	0	210	31	85	.365	6	23	.261	9	12	.750	10	37	47	14	34	0	9	21	2	77	2.9
Hornbuckle	29	0	208	12	32	.375	5	17	.294	2	4	.500	6	27	33	16	30	0	10	21	3	31	1.1
LYNX	34	-	6800	1074	2330	.461	169	459	.368	454	616	.737	371	871	1242	617	603	3	249	439	124	2771	81.5
OPPONENTS	34	-	6800	896	2169	.413	231	653	.354	480	611	.786	268	757	1025	512	616	1	204	508	121	2503	73.6

		Si	ingle-G	iame	Highs					Avera	ge Per	Game			Career H	ighs (C	=Set,	T=Tie	ed This	s Sea	son)	
PLAYER	MIN	REB	AST	ST	<b>TO</b>	BL	PTS	MIN	REB	AST	STL	<b>TO</b>	BLK	PTS	FG	FGA	FT	FTA	REB	AST	PTS	
Augustus	37	7	6	3	5	2	26	29.3	3.5	2.2	0.88	1.3	0.44	16.2	16	28	14	15	9	10	39	
Whalen	36	7	10	4	5	2	24	28.1	3.5	5.9	1.09	2.2	0.15	13.6	13	19C	13	16	12	13	33	
Moore	35	12	6	5	5	2	28	28.0	4.6	2.6	1.41	1.5	0.47	13.2	9C	18C	6C	8C	12C	6C	28C	
Brunson	37	16	4	3	5	2	22	27.6	8.9	1.2	0.82	1.5	0.53	10.2	13	18	10	13	19	4T	32	
McWilliams-Frankl	37	12	5	5	5	3	18	28.4	6.0	2.4	1.03	1.6	0.71	8.3	12	23	11	14	17	7	31	
Wiggins	26	7	5	2	3	2	18	17.1	1.9	1.5	0.53	0.9	0.21	5.9	9	19	13	17	8	12	27	
Wright	26	3	6	4	4	1	15	13.6	1.6	1.1	0.79	1.0	0.17	5.1	12	23	8	8	7	6C	32	
Adair	22	13	2	2	4	4	10	10.4	2.9	0.3	0.26	0.9	0.58	4.3	5C	9C	4C	5C	13C	2C	10C	
Harris	21	8	2	1	3	3	12	10.3	2.2	0.4	0.11	0.5	0.41	3.3	6C	10C	5C	8C	8C	2C	12C	
Houston	17	5	2	2	2	1	9	7.8	1.7	0.5	0.33	0.8	0.07	2.9	12	23	8	9	13	5	26	
Hornbuckle	20	5	2	2	2	1	7	7.2	1.1	0.6	0.34	0.7	0.10	1.1	6	12	6	10	15	7	14	
LYNX	200	51	24	12	20	10	106	200.0	36.5	18.1	7.32	12.9	3.65	81.5	42T	95	37	45	51C	30	124	
OPPONENTS	200	41	30	11	27	8	112	200.0	30.1	15.1	6.00	14.9	3.56	73.6	47	96	42	55	56	30T	127	

AUGUSTUS BRUNSON HARRIS JARRY McCARVILLE L. MOORE M. MOORE PETERS RODGERS WHALEN WRIGHT ADDITIONAL RIGHTS

2011 Final Statistics -

# TEAM STATISTICS

2011 OFFEN	VSIV						
Date         Opponent         W/           Jn3         CLA         LA         LA           Jn5         LA         W         Jn7         TUL         W           Jn7         TUL         W         Jn7         TUL         W           Jn9         @SEA         W         Jn7         ATL         W           Jn17         ATL         W         Jn17         ATL         W           Jn19         @ATL         W         Jn24         @SEA         W           Jn26         IND         L         Jn30         @TUL         W           Jy9         CON         W         Jy15         @IND         W           Jy15         @IND         W         Jy16         SEA         W           Jy20         @PHO         W         Jy28         SEA         W           Jy21         @SA         W         A         SA         W           A28         SEA         W         A         SA         W           A14         TUL         W         A16         @CON         L           A12         @CHI         W         A20         LA         W         A20	1         200           1 <t< td=""><td>Field Gr           FG         FGA           29         71           32         74           25         67           36         69           21         68           30         74           36         69           30         74           36         72           21         68           30         74           36         72           36         64           31         66           31         66           33         69           33         68           33         76           30         60           31         66           33         76           30         60           31         66           33         66           31         66           31         66           31         68           31         68           31         68           31         68           31         68           31         68           31         68</td><td><math display="block">\begin{array}{cccccccccccccccccccccccccccccccccccc</math></td><td>PCT         FT         FTA         PC1           11         8         10         800           375         16         21         .762           300         22         25         .880           301         22         25         .880           300         22         25         .880           301         22         25         .880           301         12         17.62         .800           301         12         15         .800           301         12         15         .800           302         23         26         .883           300         12         19         .633           301         12         15         .800           300         12         17         .706           301         17         .746         .792           303         5         11         .452           303         5         11         .452           303         5         11         .632           301         14         .22         .636           301         14         .22         .635</td><td><math display="block">\begin{array}{cccccccccccccccccccccccccccccccccccc</math></td><td></td><td>STL         TO         BLK         PTS           6         11         1         74           6         12         4         86           6         12         4         86           6         12         4         86           6         12         4         86           6         12         4         86           6         12         4         86           9         13         1         96           9         13         1         96           9         13         1         96           7         14         4         55           5         12         20         2           10         10         6         105           7         18         4         89           12         11         2         106           12         15         3         85           10         15         4         80           6         14         87           10         15         4         81           6         13         4         81</td></t<>	Field Gr           FG         FGA           29         71           32         74           25         67           36         69           21         68           30         74           36         69           30         74           36         72           21         68           30         74           36         72           36         64           31         66           31         66           33         69           33         68           33         76           30         60           31         66           33         76           30         60           31         66           33         66           31         66           31         66           31         68           31         68           31         68           31         68           31         68           31         68           31         68	$\begin{array}{cccccccccccccccccccccccccccccccccccc$	PCT         FT         FTA         PC1           11         8         10         800           375         16         21         .762           300         22         25         .880           301         22         25         .880           300         22         25         .880           301         22         25         .880           301         12         17.62         .800           301         12         15         .800           301         12         15         .800           302         23         26         .883           300         12         19         .633           301         12         15         .800           300         12         17         .706           301         17         .746         .792           303         5         11         .452           303         5         11         .452           303         5         11         .632           301         14         .22         .636           301         14         .22         .635	$\begin{array}{cccccccccccccccccccccccccccccccccccc$		STL         TO         BLK         PTS           6         11         1         74           6         12         4         86           6         12         4         86           6         12         4         86           6         12         4         86           6         12         4         86           6         12         4         86           9         13         1         96           9         13         1         96           9         13         1         96           7         14         4         55           5         12         20         2           10         10         6         105           7         18         4         89           12         11         2         106           12         15         3         85           10         15         4         80           6         14         87           10         15         4         81           6         13         4         81
ZOTI DEFET           Date         Opponent         W/           Jn5         LA         L           Jn7         TUL         W           Jn7         TUL         W           Jn9         @SEA         W           Jn19         @ATL         W           Jn24         @SEA         W           Jn26         IND         L           Jn30         @TUL         W           Jy15         BIND         L           Jy15         MIND         L           Jy16         SEA         W           Jy26         IA         W           Jy26         LA         W           Jy21         @FHO         L           Jy23         SEATTLE         W           Jy21         @CN         W           A2         PHO         W           A2         PHO         L           A12         @CHI         W           A12         @CHI         W           A14         TUL         W           A16         @CON         L           A18         @WAS         W           A20         ATUL </td <td></td> <td>Field Corr           Field Corr           62           63           62           63           62           63           62           63           62           63           62           63           62           63           64           73           65           66           67           78           30           73           21           51           24           63           24           63           22           56           22           53           24           61           25           61           27           66           27           66           27           66           27           61           27           63           27           64           27           76</td> <td></td> <td></td> <td>Rebounds           OFF DEF TOT           14 27 41           14 27 41         5         23 28           7 28 328         7 28 328         7 28 328           7 28 32         21 36         16         22 38           4 30 34         22 26         5         19 24           5 19 24         28 32         9 17 26         11 21 32           5 19 24         3 25 28         7 23 30         5 34 39           7 23 30 5 34 39         8 19 27         14 26 40         6 26 32           6 11 16 27         5 19 24         20 24         11 16 27           5 19 24         30 24 34         39         31 26 39           11 16 27         31 26 39         31 26 39         31 26 39           11 17 28 36         9 23 22         7 15 22         32 32</td> <td>AST         PF           17         15           16         19           13         24           13         24           12         19           14         20           17         27           10         19           24         16           15         10           19         17           20         11           20         11           20         11           20         11           10         18           10         18           10         18           10         18           20         11           20         11           10         18           20         11           10         18           20         11           10         18           20         12           21         14           16         15           16         17           15         16           20         12           9         15           16         &lt;</td> <td>STL         TO         BLK         PTS           4         14         5         82           3         17         0         69           7         12         5         65           7         11         3         74           8         18         3         85           3         16         4         64           5         17         3         65           5         11         4         78           8         11         27         3         71           8         11         2         7         918         4         70           6         17         2         62         4         70         6         7         25         3         72           9         18         4         70         6         16         2         3         69         6         6         7         8         8         16         6         10         12         3         69         6         16         2         78         8         1         6         76         6         20         6         54         100         &lt;</td>		Field Corr           Field Corr           62           63           62           63           62           63           62           63           62           63           62           63           62           63           64           73           65           66           67           78           30           73           21           51           24           63           24           63           22           56           22           53           24           61           25           61           27           66           27           66           27           66           27           61           27           63           27           64           27           76			Rebounds           OFF DEF TOT           14 27 41           14 27 41         5         23 28           7 28 328         7 28 328         7 28 328           7 28 32         21 36         16         22 38           4 30 34         22 26         5         19 24           5 19 24         28 32         9 17 26         11 21 32           5 19 24         3 25 28         7 23 30         5 34 39           7 23 30 5 34 39         8 19 27         14 26 40         6 26 32           6 11 16 27         5 19 24         20 24         11 16 27           5 19 24         30 24 34         39         31 26 39           11 16 27         31 26 39         31 26 39         31 26 39           11 17 28 36         9 23 22         7 15 22         32 32	AST         PF           17         15           16         19           13         24           13         24           12         19           14         20           17         27           10         19           24         16           15         10           19         17           20         11           20         11           20         11           20         11           10         18           10         18           10         18           10         18           20         11           20         11           10         18           20         11           10         18           20         11           10         18           20         12           21         14           16         15           16         17           15         16           20         12           9         15           16         <	STL         TO         BLK         PTS           4         14         5         82           3         17         0         69           7         12         5         65           7         11         3         74           8         18         3         85           3         16         4         64           5         17         3         65           5         11         4         78           8         11         27         3         71           8         11         2         7         918         4         70           6         17         2         62         4         70         6         7         25         3         72           9         18         4         70         6         16         2         3         69         6         6         7         8         8         16         6         10         12         3         69         6         16         2         78         8         1         6         76         6         20         6         54         100         <

2011 OFFENCIVE CANAE BY CAME STATISTICS

		-By-D		Deed	Total	High Cooring	High Dehounde	High Appinto	Onnonent Coorders	Att
Date	Opp @LA	Score L 74-82	0-0	коаа 0-1	Total 0-1	High Scoring	High Rebounds	High Assists	Opponent Scoring Parker-19	
Jun 3 Jun 5	@LA LA	L 74-82 W 86-69	1-0	0-1		Moore-21	Brunson-12 Brunson-15	Whalen-5 Whalen-7	Toliver-13	13,5 10,1
Jun 5 Jun 7	TUL	W 86-69 W 75-65	2-0	0-1	1-1 2-1	Augustus-17 Brunson-17		Whalen-4		7.
	@SEA	W 81-74	2-0	1-1	2-1 3-1	Brunson-22	Brunson-15 Brunson-14	Whalen-10	Cambage-16 Bird-24	6.
Jun 9 Jun 17	@SEA ATL	W 81-74 W 96-85	2-0	1-1	3-1 4-1	Augustus-25	Brunson-14 Brunson-14	Whalen-8	Bira-24 McCouahtry-27	б, 7.
	@ATL	W 96-65 W 77-64	3-0	2-1	4-1 5-1		McWilliams-Frank-12	Moore/Whalen-5		7,
Jun 19		L 55-65	3-0	2-1		Augustus-19	McWilliams-Frank-12 McWilliams-Frank-8		Harding-14	7.
Jun 24 Jun 26	@SEA IND	L 55-65 L 75-78	3-0	2-2	5-2 5-3	Augustus-17 Moore-21	Brunson-11	Whalen-3 Whalen-4	Little-16	
		L / 5-78 W101-71	3-1			Whalen-21	McWilliams-Frank-9	Whalen-5	Douglas-22 Latta-13	7,
Jun 30	@TUL	W101-71 W 90-67		3-2	6-3					3,
Jul 9	CON PHO	W 90-67 L105-112	4-1 4-2	3-2 3-2	7-3 7-4	Moore-26	Brunson/McWilliams-10		Montgomery-14 Taurasi-27	8,
Jul 13						Augustus-22	Brunson-16	Whalen-6		11,
Jul 15	@IND	W 80-70	4-2	4-2	8-4	Brunson-20	McWilliams-Frank-9	Whalen-7	Catchings-22	7,
Jul 16	SEA @PH0	W 69-62 W106-98	5-2 5-2	4-2 5-2	9-4	Augustus-19	Moore-9	McWilliams-Frank-4	Wright-18 Taurasi-24	7,
Jul 20					10-4	Augustus-25	Augustus/Brunson-6	Whalen-8		12
Jul 26	LA	W 85-72	6-2	5-2	11-4	Augustus-22	McWilliams-Frank-9	Whalen-7	Toliver-28	8,
Jul 29	SEA @SA	W 92-67 W 70-69	7-2 7-2	5-2 6-2	12-4	Augustus/Wiggins-16 Whalen-23	Augustus-5	Moore-6	Cash-18	7,
Jul 31	@SA PH0	W 70-69 W 90-73			13-4	Moore-22	Brunson-13 McWilliams-Frank-10	Whalen-6 Whalen-5	Perkins-18 Taurasi-20	7,
Aug 2			8-2	6-2	14-4					7,
Aug 4	SA	W 62-60 W 84-78	9-2 9-2	6-2	15-4	McWilliams-Frank-1	Brunson-13	Whalen-6	Young-18	8,
Aug 7	@LA			7-2	16-4	Whalen-24	Augustus/Brunson-7	Whalen-8	Milton-Jones-18	13,
Aug 9	@PHO	L 80-85	9-2 9-2	7-3	16-5	Moore-28	Brunson-11	Whalen-6	Taurasi-26	6,
Aug 12	@CHI	W 79-76 W 82-54	9-2	8-3 8-3	17-5	Whalen-16	Brunson-11	Whalen-6	Fowles-28	6,
Aug 14	TUL		10-2	8-3 8-4	18-5	Augustus-16 Whalen-20	Brunson-6 Brunson/Moore-5	Whalen-9	Swoopes-9	8,
Aug 16	@CON	L 79-108			18-6			McWilliams-Frank-3	Montgomery-17	9,
Aug 18	@WAS	W 81-62 W 87-68	10-2 11-2	9-4 9-4	19-6 20-6	Augustus-18	McWilliams-Frank-7 McWilliams-Frank-8	Whalen-7 Whalen-5	Ajavon-15 Parker-18	9, 8,
Aug 20	LA					Augustus-17 McWilliams-Frank-18		McWilliams/Whalen-4	Holt-18	
Aug 23	@TUL	W 78-72	11-2	10-4	21-6		Brunson-10			3
Aug 26	SA @SA	W 85-75 W 72-61	12-2	10-4 11-4	22-6 23-6	Augustus-19	Brunson-8 Brunson-14	Whalen-9 Tied-3	D. Robinson-11	9 7
Aug 28						Augustus-20			Hodges-12	
Aug 30	WAS	W 73-56		11-4	24-6	Whalen-21	Brunson-7	Whalen-5	Langhorne-13	8,
Sep 2	NY @NY	L 62-78 W 86-68	13-3 13-3	11-4 12-4	24-7 25-7	Augustus-17 Moore-19	Brunson-8 3 Tied-6	Augustus-6 Whalen-7	Mitchell-24	8
Sep 4									Pierson-17 Fowles/Thorn-17	8,
Sep 8	CHI	W 78-69	14-3	12-4	26-7	Augustus-22	Moore/Whalen-7	Whalen-10		8,
Sep 11	@PH0	W 96-90	14-3	13-4	27-7	3 Tied-15	Adair-13	Wright-6	Taurasi-19	12

#### 2011 Season Summary -

									1																						
OVERALL EASTERN WESTERN	R	1	<b>ORI</b> 27-1 9-1 18-4	7 3	14 4	<b>HE</b> 1-3 1-2 1-1	1	<b>DAD</b> 3-4 5-1 8-3		т		Long Last	g:	( \ \ L	ING 8 OVER Win 3 Win 9 Loss 2 Win - Loss -	ALL 2 09/1	1@	PHO	96-9	0		1 9 s 1 - 09	9/08 v 9/02				V V L V			@ PH 6 @ C	
MONTH May June July Aug. Sep.			W/ 0-1 6-3 7-1 11-3	0 3 1 2				7 < D 7	FFENS 0+25- 270 2- EFENS 0+12- 27015-	5 2 E 6	.5	<b>s. OF</b> 500+ <.500	13		I	ном	143 8,44	17 ( ,507 7 Av	Game Tota	es el											
MARGINS Won By: Lost By:	<b>1</b> 1	<b>2</b> 1	<b>3</b> 1 1	4	<b>5</b> 1	<b>6</b> 3	<b>7</b> 2 1	<b>8</b> 1 1	<b>9 10</b> 1 3 1		12	<b>13</b> 2	14	15	<b>16</b> 1	<b>17</b> 3	<b>18</b> 1	<b>19</b> 2	20	21	22	<b>23</b> 1	24	<b>25</b> 1	26	27	<b>28</b> 1	<b>29</b> 1	<b>30</b> 1	0+	
B	: Ahead Behind Tied:					-1 -5 -1		0'	<b>/ERAL</b> 10- 4- 0-	1		<b>HON</b> 9- 4- 0-	-0 -3		 45	<b>0AD</b> 44% 49% 54%			<b>FG</b> % 9- 7- 5-	6 1	01		<b>ALL</b> 5-2 4-1 2-0		H	3-4 3-0 3-0	ROAD	)			
B	Ahead Behind Tied					-3 -3 -1			12- 1- 1-	1		10- 2- 1-	-2			59% 60%			6- 0-				2-0 0-0			4-0 0-0					
B	Ahead Behind Tied					-3 -4 -0			14- 0- 0-	1		13· 0· 0·																			

56

# MINNESOTALYNX MEDIA GUIDE

### TEAM ROSTER 2010



No.	Player	Pos	Ht	Wt	Birthdate	College	Yrs
1	Jessica Adair	С	6-4	210	12/19/1986	George Washington	R
21	Nicky Anosike	F/C	6-3	210	02/27/1986	Tennessee	2
33	Seimone Augustus	F/G	6-0	168	04/30/1984	LSU	4
32	Rebekkah Brunson	F	6-3	177	12/11/1981	Georgetown	6
9	Quanitra Hollingsworth	С	6-5	201	11/15/1988	Virginia Commonwealth	R
14	Alexis Hornbuckle	G	5-11	155	10/16/1985	Tennessee	2
24	Charde Houston	F	6-0	186	04/10/1986	Connecticut	2
99	Hamchetou Maiga-Ba	F	6-2	167	04/25/1978	Old Dominion	8
44	Kristen Mann	F	6-1	185	08/10/1983	UC Santa Barbara	5
13	Lindsay Whalen	G	5-9	169	05/09/1982	Minnesota	6
11	Candice Wiggins	G	5-11	152	02/14/1987	Stanford	2
22	Monica Wright	G/F	5-10	178	07/15/1988	Virginia	R

#### Head Coach: Cheryl Reeve (LaSalle)

Assistant Coaches: Jim Petersen (Minnesota), Shelley Patterson (Washington State) Trainers: Chuck Barta (Wisconsin-La Crosse), Keith Uzpen (Minnesota State-Mankato)

#### 2010 Starting Lineups -

Game #s	Forward	Forward	Center	Guard	Guard	<b>Rec</b>
1-6	Augustus	Houston	Anosike	Miller	Wiggins	4-2
7-15, 26-30	Hodges	Houston	Anosike	Miller	Wiggins	6-8
16-24	Hodges	Houston	Anosike	Montgomery	Wiggins	2-7
25	McCants	Montanana	Hollinasworth	Miller	Wiggins	0-1
31-34	Hodges	Houston	Humphrey	Miller	Wiggins	2-2

#### 2010 Final Statistics

<b>PLAYER</b> Augustus	G	GS	MIN	FG	FGA	PCT	EC																
Augustus		05	000				FG	FGA	PCT	FT	FTA	PCT				AST	PF		STL	<b>TO</b>	BLK		
	25	25	832	176	410	.429	36	107	.336	34	51	.667				47	33	0	17	35	7		
Wiggins	8	7	238	30	74	.405		46	.457	29	30	.967				17	21	1	14	19	0	110	
Whalen	33	33	1110	134	327	.410	15	66	.227	133	148	.899				184	85	2	46	76	5		
Houston	34	8	758	153	368	.416		126	.365	50	71	.704				46	70	0	43	68	20		
Brunson	30	30	915	117	273	.429		1	.000	106	160	.663				23	91	0	36	49	29		
Wright	34	24	866	139	376	.370		94	.340	68	83	.819					101	2	34	67	7		
Anosike	31	30	928	83	223	.372		0		119	154	.773				60	91	1	62	66	32		
McCants	17	4	268	33	84	.393		37	.297	18	29	.621				16	37	0	10	14	2		
Adair	1	0	14	1	1		0	0		3	4	.750		-		0	4	0	0	0	0	5	
Hornbuckle (TOT)	28	10	510	44	129	.341	14	49	.286	24	30	.800				57	71	1	41	39	13		
Hornbuckle (MN)	13	0	194	13	46	.283		24	.167	9	12					17	31	1	18	12	3		
Maiga-Ba	34	9	467	43	112	.384	0	1	.000	22	33	.667				31	54	0	13	36	5		
Martinez	15	0	128	6	33	.182		20	.150	12	18	.667				11	22	0	5	12	0		
Hollingsworth	25	0	182	14	37	.378		0		15	25	.600				4	38	0	5	21	1	43	
Mann	5	0	15	1	6	.167	1	4	.250	0	0		. (			0	0	0	0	0	0	3	
Marginean	4	0	12	1	5	.200	0	0		0	0				4	1	2	0	1	1	1	2	
LYNX	34		6925 6875	944 998	2375	.397		526	.321	618		.756			1197	507			304			2675	
OPPONENTS	34		ngle-G		2236	.446	217	638	.340	578	737 eraqe	.784		091	1188	607 Corro			254 (0.5			2791 This S	
PLAYER	MIN	REB	AST	ST	•	L PTS		мі	I REE		•	STL	TO	BLK	PTS	Ualt	FG	FG/	•	,		EB A	
Augustus	42	8	6	2	5	2 36		33.3				.68	1.4		16.9		16	28			15		10 3
Wiggins	34	6	4	3	5	0 22		29.8				.00	2.4		13.8		9	19			17		12 2
Whalen	42	7	12	4	6	1 27		23.0				.75		0.15			13	181			16		13 3
Houston	39	13	4	4	5	3 26		22.3				.26	2.0	0.59			12C	230	-	8		3T	5 26
Brunson	39	18	3	4	4	3 24		30.5				.20		0.97			13	18			13	19	4 3
Wright	34	7	4	4	7	2 32		25.5				.00		0.21			12C	230			80		4C 32
Anosike	38	12	5	7	5	5 17		29.9	9 6.8	31.	9 2	.00	2.0	1.03	9.2		9	17	7 1	2	17	16	8 2
McCants	29	7	3	3	4	1 18		15.8	3 2.4	ŧ 0.	9 0	.59	0.8	0.12	5.6		6T	17	74	C	6T	8	4 18
Adair	14	8	0	0	0	0 5		14.0	8.0	0.	0 0	.00	0.0	0.00	5.0		1C	10	3	С	4C	8C	0C 5
Hornbuckle (TOT)	30	8	6	4	4	3 12		18.2	2 2.6	6 <u>2</u> .	0 1	.46	1.4	0.46	4.5		6	12	2	6	10	15	7 1
Hornbuckle (MN)	21	3	4	4	2	2 9		14.9	9 1.5	5 1.	3 1	.38	0.9	0.23	3.0								
Maiga-Ba	29	6	4	3	5	1 10		13.7	7 2.3	3 0.	9 0	.38	101	0.15	3.2		9	13	3	7	8	10	6 2
Martinez	20	3	2	3	3	0 6		8.5				.33	0.8	0.00	1.8		20	70			6C		20 6
Hollingsworth	16	5	1	1		1 8		7.3					0.80	0.4	1.7		4	9			13		1T
Mann	5	0	0	0		0 3		3.0				.00		0.00	0.6		8	13		4	5	9	8
	5	3	1	1	1	1 2		3.0			-	.00		0.00	0.5		1C	50		-	00	-	0 1C 2
Marginean	Э	3	I	I	•									0.25 3.29				950			00 <b>45</b>		30124
LYNX	250	46	25	14	23	9 124		203.	7 35.2	2 14.							42C			7			

AUGUSTUS BRUNSON HARRIS JARRY McCARVILLE L. MOORE M. MOORE PETERS RODGERS WHALEN WRIGHT ADDITIONAL RIGHTS

# MINNESOTALYNX MEDIAGUIDE **TEAM STATISTICS**

- 20	010 OF	FE	N <sup>s</sup>	SIV	ΈG	AN	1E-0	3Y-	-G/	١M	E S	ΓA'	ris <sup>.</sup>	TIC	:S -							
					F	ield Go	als	3	-Point	FG	Fre	e Th	rows	- I	Rebou	nds						
Date	Opponent	W/	LG	MIN	FG	FGA	PCT	FG	FGA	PCT	FT	FTA	PCT	OFF	DEF	TOT	AST	PF	STL	TO	BLK	PTS
M15	@TUL	W	1	200	30	72	.417	5	16	.313	15	17	.882	8	31	39	12	22	14	21	6	80
M16	WAS	L	1	200	29	70	.414	4	20	.200	14	15	.933	9	17	26	19	30	8	17	3	76
M19	@SEA	L	1	200	27	61	.443	3	10	.300	19	21	.905	11	21	32	12	18	6	12	3	76
M23	TUL	L	1	200	24	74	.324	7	19	.368	27	35	.771	20	25	45	12	23	8	23	9	82
M27	@CON	L	1	200	29	72	.403	7	24	.292	14	20	.700	16	23	39	15	28	8	20	2	79
M29	CHI	L	1	200	18	56	.321	4	14	.286	18	32	.563	16	23	39	11	22	4	19	4	58
Jn1	PHO	W	1	200	33	73	.452	9	19	.474	17	21	.810	11	29	40	19	16	8	16	5	92
Jn4	@TUL	L	1	200	26	68	.382	4	14	.286	23	31	.742	16	16	32	16	21	14	23	2	79
Jn6	IND	L	1	200	12	58	.207	0	4	.000	27	34	.794	11	20	31	9	22	6	22	4	51
Jn1(		L	1	200	29	66	.439	8	21	.381	22	26	.846	8	22	30	17	16	10	13	2	88
Jn1:		L	1	200	30	68	.441	8	20	.400	16	19	.842	10	21	31	19	26	10	15	1	84
Jn18		W	1	200	24	76	.316	9	27	.333	21	24	.875	14	27	41	21	21	13	13	4	78
Jn19		W	1	200	35	69	.507	12	19	.632	10	15	.667	12	15	27	21	21	12	13	1	92
Jn22		W	1	200	27	59	.458	5	11	.455	16	20	.800	7	19	26	16	15	12	14	2	75
Jn20		L	1	200	25	65	.385	3	10	.300	13	21	.619	4	19	23	9	17	9	9	2	66
Jy1	@ATL	L	1	200	20	67	.299	0	12	.000	18	25	.720	9	25	34	8	18	6	20	3	58
Jy8	SA	W	1	200	33	62	.532	4	14	.286	19	31	.613	11	27	38	17	20	10	14	2	89
Jy14		W	1	200	28	73	.384	2	12	.167	25	36	.694	9	29	38	18	18	10	12	2	83
Jy17	SEA	Ļ	1	200	24	69	.348	3	9	.333	20	30	.667	13	18	31	12	16	12	13	5	71
Jy22		Ļ	1	200	28	73	.384	5	13	.385	11	16	.688	16	26	42	17	14	8	14	4	72
Jy24		Ļ	1	250	42	95	.442	10	24	.417	30	43	.698	15	25	40	25	30	7	12	5	124
Jy27		Ļ.	1	200	20	77	.260	5	21	.238	13	17	.765	14	26	40	13	11	8	9	2	58
Jy29	@PH0 SEA	L	-	200 200	35 27	81 60	.432 .450	6	17 10	.353 .300	16 15	28 20	.571	13 7	21 21	34 28	12 15	20 14	9 8	13 14	4	92 72
A1 A3	CON	W	-	200	39	81	.450	3 9	22	.300	24	20	.750 .774	9	26	20 35	24	23	11	12	4	111
A3 A7	@CHI	W	-	225	39	74	.401	9	15	.409	17	20	.850	12	20	33	24 18	23	8	12	3	87
A7 A8	NY	VV	-	220	24	73	.432	4	14	.400	20	20	.800	20	26	46	10	10	9	13	5	72
A0 A10	@SA	Ŵ	- 1	200	25	58	.431	4	8	.200	19	26	.731	20	31	39	10	15	8	15	3	73
A10	LA	I I	÷	200	28	65	.431	5	16	.313	16	21	.762	12	27	39	13	22	3	11	1	77
A12	@WAS	ĩ	÷	200	23	76	.303	2	19	.105	10	13	.769	10	24	34	9	14	10	10	7	58
A15	SA	Ŵ	1	200	31	65	.303	3	9	.333	19	23	.826	9	24	35	22	20	10	13	í	84
A17	@SEA	ĩ	-i	200	20	69	.290	1	12	.083	23	27	.852	13	24	37	- 22	20	11	12	4	64
A20	@LA	Ľ	1	200	37	65	.569	6	17	.353	11	12	.917	6	23	29	20	20	6	14	1	91
A22	@IND	Ŵ	i	225	30	85	.353	3	14	.214	20	23	.870	15	29	44	- 8	34	8	9	ò	83
	son Totals		34	6925		2236		217	638	.340		737	.784	297		1188	607	681	254	564		2791
	son Average	s		203.7	29.4	65.8			18.8		17.0	21.7		8.7	26.2	24.9	17.9	20.0	7.5	16.6	5.2	82.1

NX FIFTE

20	IO DEF	E	19	5IV		AN ield Go			G/-			TA ee Th			S							
Date	Opponent	w/i	G	MIN	FG	FGA	PCT		FGA	PCT	FT	FTA	PCT	OFF	DEF	TOT	AST	PF	STL	то	BLK	PTS
M15	@TUL	W	1	200	25	66	.379	5	14	.357	19	30	.633	11	26	37	16	16	14	22	5	74
M16	WAS	Ĺ	1	200	30	61	.492	6	18	.333	21	29	.724	11	21	32	13	20	3	17	1	87
M19	@SEA	L	1	200	27	62	.435	7	19	.368	18	23	.783	9	19	28	18	17	7	10	6	79
M23	TUL	Ē	1	200	36	86	.419	4	15	.267	18	22	.818	16	24	40	24	27	15	17	12	94
M27	@CON	L	1	200	34	67	.507	9	24	.375	28	32	.875	6	24	30	15	20	13	13	3	105
M29	CHI	L	1	200	26	64	.406	6	21	.286	15	18	.833	9	19	28	18	26	7	10	9	73
Jn1	PHO	W	1	200	28	75	.373	11	21	.524	15	16	.938	11	28	39	14	18	10	15	6	82
Jn4	@TUL	L	1	200	32	64	.500	9	17	.529	19	26	.731	7	24	31	21	24	11	21	8	92
Jn6	IND	L	1	200	29	56	.518	9	16	.563	22	24	.917	3	27	30	12	33	12	16	14	89
Jn10	@PH0	L	1	200	36	69	.522	14	34	.412	13	14	.929	10	25	35	27	19	5	14	6	99
Jn13	@LA	L	1	200	29	56	.518	4	12	.333	26	36	.722	6	23	29	18	13	6	15	4	88
Jn18	TUL	W	1	200	24	56	.429	5	15	.333	14	27	.519	4	32	36	14	24	10	21	10	67
Jn19	@TUL	W	1	200	29	58	.500	4	11	.364	16	24	.667	11	19	30	14	17	5	21	3	78
Jn22	@NY	W	1	200	24	59	.407	5	16	.313	15	18	.833	8	20	28	16	18	11	16	2	68
Jn26	@SA	L	1	200	28	53 67	.528	6	13	.462	18	20	.900	5	32	37 37	17 21	18	5 14	17	5	80 76
Jy1	@ATL	L	1	200 200	30 24	63	.448	4	15 17	.267	12 13	17	.706	5 3	32 16	37 19	14	19 22		21 15	5 4	76 66
Jy8	SA ATL	W	+	200	24	03 77	.381 .403	5	18	.294	13		1.000	13	35	48	14	22	4 8	19	4	81
Jy14 Jv17	SEA	L	+	200	25	59	.403	8	23	.056	15		1.000	6	30	40 37	22	25 26	7	23	7	73
Jy22	SA	Ľ	+	200	25	69	.424	8	23	.364	12	15	.800	12	20	32	13	14	6	13	5	74
Jy22	PHO	i i	÷	250	47	85	.553	4	21	.190	29	33	.879	9	32	41	22	32	9	19	8	127
Jy27	LA	ĩ	÷	200	29	66	.439	7	20	.350	6	9	.667	6	37	43	23	14	6	14	5	71
Jy29	@PH0	ĩ	÷	200	47	79	.595	2	15	.133	14	18	.778	9	34	43	30	20	6	13	3	110
A1	SEA	Ŵ	i	200	28	62	.452	5	18	.278	10	12	.833	9	22	31	23	20	10	18	5	71
A3	CON	Ŵ	-i	225	38	96	.396	5	22	.227	22	26	.846	24	27	51	18	21	2	15	3	103
A7	@CHI	Ŵ	1	225	26	71	.366	10	24	.417	20	24	.833	13	25	38	18	15	4	16	6	82
A8	NY	Ë	1	200	29	60	.483	7	20	.350	- 9	14	.643	6	23	29	16	16	6	16	4	74
A10	@SA	Ŵ	1	200	27	62	.435	4	22	.182	8	15	.533	4	26	30	17	19	4	14	5	66
A12	LA	L	1	200	29	67	.433	6	22	.273	14	20	.700	9	21	30	16	16	7	12	2	78
A13	@WAS	Ē	1	200	22	61	.361	6	16	.375	11	13	.846	9	37	46	11	17	2	23	Ō	61
A15	SA	W	1	200	23	57	.404	9	25	.360	23	27	.852	3	24	27	17	18	9	18	3	78
A17	@SEA	L	1	200	24	61	.393	6	14	.429	14	21	.667	11	32	43	15	25	7	19	2	68
A20	@LA	L	1	200	33	66	.500	10	20	.500	22	24	.917	11	18	29	24	10	6	11	1	98
A22	@IND	W	1	225	22	56	.393	6	18	.333	29	40	.725	8	36	44	16	22	3	20	8	79
	n Totals n Averages	;		6925 203.7	998 29.4	2236 65.8	.446		638 18.8	.340	578 17.0	737 21.7	.784	297 8.7		1188 34.9	607 17.9	681 20.0	254 7.5	564 16.6	178 5.2	2791 82.1

2010	) Day	/-By-D	Day							
Date	Opp	Score	Home	Road	Total	High Scoring	High Rebounds	High Assists	Opponent Scoring	Atten
My 15	@TUL	W 80-74	0-0	1-0	1-0	Houston-21	Anosike-9	Whalen-6	Holt-16	7,806
My 16	WAS	L 76-87	0-1	1-0	1-1	Houston-19	Tied with-4	Whalen-7	Currie-27	9,985
My 19	@SEA	L 76-79	0-1	1-1	1-2	Wright-19	Anosike-10	Maiga-Ba-4	Cash-24	6,687
My 23	TUL	L 82-94	0-2	1-1	1-3	Houston-23	Anosike/Houston-9	Maiga-Ba/Whalen-4	Pierson/Zellous-14	6,822
My 27	@CON	L 79-105	0-2	1-2	1-4	Houston/McCants-16	Anosike/McCants-7	Anosike-5	Montgomery-23	6,401
May 29	CHI	L 58-73	0-3	1-2	1-5	Houston/McCants-12	Brunson-9	Houston-3	Fowles-18	6,129
lun 1	PH0	W 92-82	1-3	1-2	2-5	Wright-32	Brunson-15	Anosike/Whalen-5	Taurasi-21	6,854
Jun 4	@TUL	L 79-92	1-3	1-3	2-6	Brunson-23	Brunson-11	Anosike/Whalen-5	Robinson-20	4,521
Jun 6	IND	L 51-89	1-4	1-3	2-7	Wiggins-11	Brunson-12	Anosike/Wiggins-3	Catchings-27	6,444
Jun 10	@PH0	L 88-99	1-4	1-4	2-8	Wright-21	Brunson-12	Whalen-6	Taurasi-31	5,506
Jun 13	@LA	L 84-88	1-4	1-5	2-9	Houston-21	Brunson-15	Whalen-7	Milton-Jones-22	7,005
Jun 18	TUL	W 78-67	2-4	1-5	3-9	Augustus-27	Anosike-9	Whalen-12	Brown-14	6,953
Jun 19	@TUL	W 92-78	2-4	2-5	4-9	Wiggins-19	Brunson-11	Whalen-6	Robinson-14	5,013
Jun 22	@NY	W 75-68	2-4	3-5	5-9	Brunson-21	Brunson-13	Maiga-Ba/Whalen-4	Pondexter/Powell-16	7,537
Jun 26	@SA	L 66-80	2-4	3-6	5-10	Augustus-14	Brunson-9	Whalen-4	Snow-23	10,184
Jul 1	@ATL	L 58-76	2-4	3-7	5-11	Augustus-17	Brunson-8	Maiga-Ba/Whalen-2	Castro Marques-22	4,020
Jul 8	SA	W 89-66	3-4	3-7	6-11	Brunson-24	Brunson-10	Augustus/Whalen-5	Hodges-15	7,182
Jul 14	ATL	W 83-81	4-4	3-7	7-11	Augustus-22	Brunson-9	Whalen-7	McCoughtry-25	12,311
Jul 17	SEA	L 71-73	4-5	3-7	7-12	Brunson-19	Brunson-9	Whalen-6	Jackson-26	7,216
Jul 22	SA	L 72-74	4-6	3-7	7-13	Augustus-22	Brunson-14	Whalen-8	Holdsclaw-17	6,126
Jul 24	PHOL	124-127 (2	0T)4-7	3-7	7-14	Augustus-36	Brunson-17	Whalen-10	Dupree-32	8,518
Jul 27	LA	L 58-71	4-8	3-7	7-15	Wright/Whalen-12	Brunson-11	Wright-4	Thompson-24	6,215
Jul 29	@PHO	L 92-110	4-8	3-8	7-16	Houston-26	Houston-13	Whalen-4	Taylor-22	7,037
Aug 1	SEA	W 72-71	5-8	3-8	8-16	Augustus-24	Brunson-8	Whalen-7	Bird-16	7,312
Aug 3		111-103 (		3-8	9-16	Whalen-27	Anosike-12	Whalen-12	Montgomery-33	5,954
Aug 7		87-82 (01			10-16	Augustus-27	Anosike/Whalen-7	Whalen-7	Perkins-16	4,992
Aug 8	NY	L 72-74	6-9		10-17	Whalen-18	Brunson-18	Wright/Whalen-3	Powell-21	9,016
Aug 10	@SA	W 73-66	6-9	5-8	11-17	Augustus-20	Brunson-12	Hornbuckle/Whalen-4	Young-19	5,142
Aug 12	LA	L 77-78	6-10	5-8	11-18	Houston-24	Brunson-14	Houston/Wright-3	Milton-Jones-21	7,867
	@WAS	L 58-61	6-10		11-19	Wright/Whalen-13	Brunson-10	Whalen-5	Harding-15	7,752
Aug 15	SA	W 84-78	7-10		12-19	Whalen-21	Brunson/Houston-8	Whalen-12	Hammon-30	8,678
Aug 17	@SEA	L 64-68	7-10		12-20	Whalen-20	Houston-9	Whalen-5	Jackson-24	7,394
Aug 20	@LA	L 91-98	7-10		12-21	Houston-21	Brunson/Houston-7	Whalen-7	Thompson-26	13,154
Aug 22		83-79 (OT			13-21	Augustus-25	Adair-8	Houston-4	Catchings-17	10,015

#### 2010 Season Summary-

RECORD COVERALL EASTERN         HOME 13-21         ROAD 6-11         OT 6-11         TEAM WINING & LOSING STREAKS: OVERALL         HOME HOME         ROAD ROAD         ROAD           WESTERN         5-7         6-13         3 -0         Win 1         Win 1         Win 1         Win 1         Win 1         Win 1         Win 2           WESTERN         8-14         5-6         3-8         0-1         Loss 5         Win 3         Win 2         Loss 5         Uses 4         Loss 5         Uses 4         Loss 6         Uses 7         Uses 4         Loss 6         Uses 7         Uses						_					• •																						
May       1-5 $70+13-14$ $.500+5-9$ $17$ Games         June       4-5 $70<+0.7$ $.500<+7-12$ $129,582$ Total         July       2-6       DEFENSE $7,622$ Average         Aug.       6-5 $70+9.19$ $12,311$ High $< 4.2$ MARGINS       1       2       3       4       5       6       7       8       9       10       11       12       13       14       15       16       17       18       19       20       21       22       23       24       25       26       27       28       29       30         WON BY:       1       1       1       2       1 <th>EASTERN</th> <th>1</th> <th>3-2 5-</th> <th>21 -7</th> <th></th> <th>7-1 2-</th> <th>0 4</th> <th>6</th> <th>5-11 3-3</th> <th>3</th> <th>3-1 3-0</th> <th></th> <th>I</th> <th>Long:</th> <th>0 V V L V</th> <th>VER Vin 1 Vin 3 Oss Vin 0</th> <th>A</th> <th>/22 @ IN</th> <th>D 83</th> <th>-79</th> <th>H W W Lo</th> <th>in 1 in 3 iss 4 in 08</th> <th>/15</th> <th></th> <th></th> <th></th> <th></th> <th></th> <th>Win Win Loss Win</th> <th>1 2 5 08/2</th> <th></th> <th></th> <th></th>	EASTERN	1	3-2 5-	21 -7		7-1 2-	0 4	6	5-11 3-3	3	3-1 3-0		I	Long:	0 V V L V	VER Vin 1 Vin 3 Oss Vin 0	A	/22 @ IN	D 83	-79	H W W Lo	in 1 in 3 iss 4 in 08	/15						Win Win Loss Win	1 2 5 08/2			
WON BY:         1         1         1         1         2         1 <th1< th="">         1         <th1< th="" th<=""><th>May June July Aug.</th><th></th><th>1-5 4-5 2-6</th><th>5</th><th></th><th></th><th></th><th>70+ 70&lt; <b>DEF</b> 70+</th><th>- 1: : 0 :EN: - 9-</th><th>3-14 )-7 <b>SE</b></th><th>4</th><th>.50</th><th>0+ 5</th><th>5-9</th><th>17 12 7,</th><th>Ga 9,58 622</th><th>m 32 A</th><th>nes ? Total werage</th><th>NCE</th><th></th><th></th><th></th><th></th><th></th><th></th><th></th><th></th><th></th><th></th><th></th><th></th><th></th><th></th></th1<></th1<>	May June July Aug.		1-5 4-5 2-6	5				70+ 70< <b>DEF</b> 70+	- 1: : 0 :EN: - 9-	3-14 )-7 <b>SE</b>	4	.50	0+ 5	5-9	17 12 7,	Ga 9,58 622	m 32 A	nes ? Total werage	NCE														
2nd Qtr         Ahead:         7-9         3-5         4-4         -44%         7-20         3-10         4-10           Behind:         5-12         3-5         2-7         45-49%         4-0         3-0         1-0           Tied:         1-0         1-0         0-0         50-54%         2-0         1-0         1-0           3rd Qtr         Ahead         8-10         6-5         2-5         55-59%         0-1         0-0         0-1           Behind         4-11         1-5         3-6         +60%         1-0         0-0         1-0           Tied         1-0         0-0         1-0         4-10         4-10         4-10         4-10         4-10           4th Qtr         Ahead         9-8         5-4         4-4	WON BY:	1	1		1	<b>5</b> 1				9		1			1			16 17			20	21	2	2	<b>23</b> 1	24	4 :	25		27	28	; 2	<b>30</b> 1
Tied 0-0 0-0 0-0	2nd Qtr	Ahead Behini Tied: Ahead Behini Tied Ahead Behini	d: I d			5- 1 8- 4- 1 9 4-	12 -0 10 11 -0 -8 13		C	DVE	3 3 1 6 1 5 2	5 5 0 5 5 0 4 6		4 2 2 3 1 4 2	-4 2-7 2-5 3-6 -0 1-4 2-7		Ę	-44% 45-49% 50-54% 55-59%			7-2 4- 2- 0-	20 -0 -0 -1		OV	3	-10 3-0 1-0 0-0			4	-10 1-0 1-0 0-1	lOA	D	

AUGUSTUS BRUNSON HARRIS JARRY McCARVILLE L. MOORE M. MOORE PETERS RODGERS WHALEN WRIGHT ADDITIONAL RIGHTS

58

SCHEDULE / TABLE OF CONTENTS / 2013 ROSTER / PLAYERS / ADMINISTRATION / MEDIA / 2012 SEASON / 2012 PLAYOFFS / HISTORY / RECORDS / PLAYOFFS / PRESEASON / OPPONENTS / WNBA / COMMUNITY

# MINNESOJALYNX **MEDIA GUIDE**

### TEAM ROSTER 2009



No.	Player	Pos	Ht	Wt	Birthdate	College	Yrs
21	Nicky Anosike	F/C	6-3	208	02/27/1986	Tennessee	1
33	Seimone Augustus	F/G	6-0	168	04/30/1984	LSU	3
5	Roneeka Hodges	G	5-10	169	07/19/1982	Florida State	4
9	Quanitra Hollingsworth	С	6-5	201	11/15/1988	Virginia Commonwealth	R
24	Charde Houston	F	6-0	193	04/10/1986	Connecticut	1
34	Tasha Humphrey	F	6-3	200	12/29/1985	Georgia	1
8	Rashanda McCants	F	6-1	161	11/17/1986	North Carolina	R
2	Kelly Miller	G	5-9	145	09/06/1978	Georgia	8
12	Anna Montanana	F	6-1	200	10/24/1980	George Washington	R
20	Renee Montgomery	G	5-7	139	12/02/1986	Connecticut	R
11	Candice Wiggins	G	5-11	152	02/14/1987	Stanford	1

Head Coach: Jennifer Gillom (Mississippi) Assistant Coaches: Jim Davis (Clemson), Jim Petersen (Minnesota) Trainers: Chuck Barta (Wisconsin-La Crosse), Keith Uzpen (Minnesota State-Mankato)

#### 2009 Starting Lineups

Game #s 1-6	Forward Augustus	Forward Houston	Center Anosike	Guard Miller	Guard Wiggins	<b>Rec</b> 4-2
7-15, 26-30	Hodges	Houston	Anosike	Miller	Wiggins	6-8
16-24	Hodges	Houston	Anosike	Montgomery	Wiggins	2-7
25	McCants	Montanana	Hollingsworth	Miller	Wiggins	0-1
31-34	Hodges	Houston	Humphrey	Miller	Wiggins	2-2

#### 2009 Final Statistics-

				3	-Point	FG	Fre	e Thr	ows	R	ebound	ls											
PLAYER	G	GS	MIN	FG	FGA	PCT	FG	FGA	PCT	FT	FTA	PCT	<b>OFF</b>	DEF	TOT	AST	PF	DQ	STL	<b>T0</b>	BLK	PTS	AVG
Augustus	6	6	178	49	86	.570	9	14	.643	19	21	.905	4	21	25	9	5	0	12	13	3	126	21.0
Anosike	30	29	896	130	265	.491	1	4	.250	135	194	.696	73	149	22	81	88	1	81	61	28	396	13.2
Wiggins	34	34	1017	135	360	.375	42	131	.321	134	150	.893	30	70	100	88	99	0	41	81	7	446	13.1
Houston	34	33	792	175	376	.465	23	69	.33	72	99	.727	44	142	186	59	107	2	43	64	21	445	13.1
Hodges	33	27	902	115	276	.417	68	171	.398	30	33	.909	20	79	99	64	54	0	21	36	15	328	9.9
Montgomery	34	9	764	102	250	.408	42	121	.347	60	72	.833	15	51	66	72	37	0	25	66	9	306	9.0
Humphrey	19	4	340	55	138	.399	19	59	.322	21	26	.808	9	50	59	8	54	0	12	14	6	150	7.9
Hollingsworth	34	1	434	50	120	.417	0	0		64	91	.703	47	63	110	5	65	0	12	34	8	164	4.8
Miller	34	25	675	54	149	.362	22	66	.333	20	22	.909	19	55	74	67	56	0	24	50	2	150	4.4
McCants	34	1	482	56	150	.373	11	38	.289	22	39	.564	30	38	68	26	74	1	15	36	10	145	4.3
Montanana	16	1	169	14	36	.389	5	15	.333	2	2	1.000	15	11	26	19	17	0	9	12	0	35	2.2
Pringle	17	0	159	13	30	.433	0	0		11	15	.733	14	23	37	8	22	0	3	14	14	37	2.2
Thomas	11	0	66	1	21	0.48	0	7	.000	1	2	.500	5	10	15	3	15	0	3	6	5	3	0.3
LYNX	34		6875	949	2257	.420	242	695	.348	591	766	.772	325	762	1087	509	693	4	301	513	128	2731	80.3
OPPONENTS	34		6875	1041	2260	.461	195	510	.382	550	711	.774	317	848	1165	589	694	3	250	543	140	2827	83.1
Single-Game Highs										Av	erage	Per Ga	ame			Care	er Hi	ghs	(C=S	et, T:	=Tied 1	This Se	eason)

			Avera	ige Per	Game			Career H	ighs ((	C=Set,	T=Tie	ed Thi	s Seas	on)							
PLAYER	MIN	REB	AST	ST	<b>TO</b>	BL	PTS	MIN	REB	AST	STL	<b>TO</b>	BLK	PTS	FG	FGA	FT	FTA	REB	AST I	γTS
Augustus	37	9	3	3	6	2	30	29.7	4.2	1.5	2.00	2.2	0.50	21.0	16	28	14	15	9T	10	39
Anosike	39	16	8	7	4	5	24	29.9	7.4	2.7	2.70	2.0	0.93	13.2	9C	17	12C	17C	16C	8C 2	24C
Wiggins	41	7	6	6	6	2	25	29.9	2.9	2.6	1.21	2.4	0.21	13.1	9T	19C	13	17	8	12	27
Houston	38	12	5	5	4	3	26	23.3	5.5	1.7	1.26	1.9	0.62	13.1	10C	21C	8C	9C	13	5C 2	26C
Hodges	38	8	6	2	4	3	25	27.3	3.0	1.9	0.64	1.1	0.45	9.9	9C	15C	6	6T	9	6C 2	25C
Montgomery	41	6	7	4	5	1	24	22.5	1.9	2.1	0.74	1.9	0.26	9.0	9C	16C	9C	11C	6C	7C 2	24C
Humphrey	29	7	3	2	4	2	21	17.9	3.1	0.4	0.63	0.7	0.32	7.9	10	15	6C	6C	10	5	28
Hollingsworth	30	9	1	2	3	2	17	12.8	3.2	0.1	0.35	1.0	0.24	4.8	4C	9C	9C	13C	9C	1C 1	7C
Miller	31	6	8	3	4	1	18	19.9	2.2	2.0	0.71	1.5	0.06	4.4	8	17	8	9	12	9	23
McCants	31	8	4	4	3	3	14	14.2	2.0	0.8	0.44	1.1	0.29	4.3	6C	17C	3C	6C	8C	4C 1	4C
Montanana	24	4	4	2	3	0	12	10.6	1.6	1.2	0.56	0.8	0.00	2.2	4C	8C	2C	2C	4C	4C 1	2C
Pringle	18	6	2	1	2	4	9	9.4	2.2	0.5	0.18	0.8	0.82	2.2	4T	10	10	10	8	2T	14
Thomas	12	5	1	3	1	2	2	6.0	1.4	0.3	0.27	0.5	0.45	0.3	10	18	6	8	13	3	25
LYNX	250	45	25	17	21	7	109	202.2	32.0	15.0	8.85	15.1	3.76	80.3	39	84T	37	45	49	30	14
OPPONENTS	250	51	26	14	28	10	104	202.2	34.3	17.3	7.35	16.0	4.12	83.1	38	83	42	55	56	28	06

AUGUSTUS BRUNSON HARRIS JARRY McCARVILLE L. MOORE M. MOORE PETERS RODGERS WHALEN WRIGHT ADDITIONAL RIGHTS

# MINNESOTALYNX MEDIA GUIDE **TEAM STATISTICS**

2000 Dave Dry Dave

2009 OF	FENSI		BY-GAME 3-Point FG	STATISTI		
Date         Opponent           Jn 6         CHI           Jn7         ©IND           Jn10         LA           Jn110         LA           Jn12         SEA           Jn16         @SAC           Jn17         @PH0           Jn19         @SEA           Jn27         PH0           Jn30         @ATL           Jv2         SAC           Jy17         WAS           Jy115         ATL           Jy12         @SA           Jy13         @DET           A1         PH0           A7         CON           A9         SA           A13         IND           A15         @CH1           A19         @LA           A22         @CON           A23         @WY2           A30         @WAS           S1         @CA           S9         DET           A13         IND           A22         @CON           A30         @WAS           S1         @CA           S9         DET           S11         @LA	$ \begin{array}{cccccc} W & 1 & 200 \\ W & 1 & 200 \\ W & 1 & 200 \\ L & 1 & 200 \\ U & 1 & 200 \\ W & 1 & 200 \\ U & 1 & 1 & 1 \\ U & 1 & 1 \\ U$	$\begin{array}{cccccccccccccccccccccccccccccccccccc$	FG FGA         PCT           5         12         417           7         12         .583           9         15         .600           4         15         .267           6         12         .500           6         19         .316           4         19         .211           10         23         .435           9         24         .375           13         26         .500           5         25         .200           5         25         .200           5         25         .200           5         25         .200           5         25         .200           5         24         .208           8         .20         .600           8         .22         .364           12         .21         .571           6         19         .211           4         13         .308           9         .20         .450           3         .20         .150           12         .33         .364           9         .20	FT         FTA         PCT         OFT           27         33         818         10           17         19         895         5           12         23         522         10           13         24         542         5           13         24         542         5           14         24         .760         14           5         8         .625         9           26         31         .39         12           16         17         .941         11           13         21         .619         7           31         42         .738         9           14         19         .737         100           20         25         .800         12           30         .700         10         13         17           13         17         .765         11           31         17         .765         11           31         17         .765         11           13         14         .929         9           12         15         .800         9           <	$  \begin{array}{ccccccccccccccccccccccccccccccccccc$	$\begin{array}{cccccccccccccccccccccccccccccccccccc$
2009 DE           Date         Opponent           Jn6         CHI           Jn7         @IND           Jn10         LA           Jn11         SEA           Jn16         @SAC           Jn17         @PH0           Jn23         NY           Jn27         PH0           Jn30         @ATL           Jy2         SAC           Jy10         SA           Jy12         @SA           Jy13         @DET           Jy22         BC           Jy13         @DET           A1         MD           A2         @CON           A3         IND           A13         IND           A19         @CLA           A22         @CON           A28         SAC           A30         @WAS           S1         @SA           S2         DET		$\begin{tabular}{ c c c c } \hline Field Goals \\ \hline Field Goals \\ \hline Field Field PcT \\ \hline 29 58 .500 \\ 25 62 .403 \\ 31 74 .419 \\ 35 62 .565 \\ 35 62 .565 \\ 37 81 .457 \\ 26 62 .52 .500 \\ 20 57 .501 \\ 23 67 .341 \\ 23 67 .343 \\ 33 65 .508 \\ 33 76 .433 \\ 35 65 .508 \\ 28 70 .400 \\ 33 65 .508 \\ 28 70 .400 \\ 46 .531 \\ 27 60 .455 \\ 29 68 .426 \\ 27 64 .422 \\ 33 65 .538 \\ 36 6 .6 .474 \\ 32 68 .476 \\ 442 \\ 29 63 .466 \\ 32 68 .476 \\ 32 68 .476 \\ 32 68 .476 \\ 32 68 .476 \\ 32 68 .476 \\ 32 68 .476 \\ 32 68 .476 \\ 32 68 .471 \\ 32 68 .476 \\ 32 68 .471 \\ 32 .471 \\ 32 .471 \\ 33 .471 \\ $	$\begin{array}{c} \textbf{3-Point FG} \\ \textbf{FG} \ \textbf{FGA} \ \textbf{PCT} \\ 8 \ 14 \ .571 \\ 6 \ 22 \ .273 \\ 3 \ 12 \ .250 \\ 8 \ 14 \ .571 \\ 5 \ 15 \ .333 \\ 9 \ 17 \ .529 \\ 8 \ 14 \ .571 \\ 8 \ 20 \ .400 \\ 4 \ .571 \\ 8 \ 20 \ .400 \\ 4 \ 17 \ .235 \\ 5 \ 16 \ .313 \\ 3 \ 7 \ .429 \\ 5 \ 16 \ .313 \\ 3 \ 7 \ .429 \\ 5 \ 16 \ .313 \\ 7 \ .22 \ .318 \\ 7 \ .92 \ .318 \\ 7 \ .92 \ .318 \\ 7 \ .92 \ .333 \\ 2 \ .8 \ .250 \\ 6 \ 18 \ .333 \\ 2 \ .8 \ .250 \\ 13 \ .33 \ .394 \\ 4 \ 16 \ .250 \\ 13 \ .33 \ .394 \\ 8 \ 18 \ .444 \\ 3 \ 11 \ .273 \\ 5 \ 11 \ .455 \\ 6 \ 14 \ .429 \\ 2 \ 11 \ .182 \\ 4 \ 11 \ .364 \\ 6 \ 15 \ .400 \end{array}$	STATISTI           Free Throws           FT FIA PCT OFF           19         24         .792         5           11         17         .647         13           10         16         .625         4           20         25         .800         16           21         25         .800         16           21         25         .800         16           22         .809         9         9           9         14         .643         7           30         38         .789         9           9         14         .643         7           30         38         .714         11           15         19         .789         15           21         .714         16         6         8         .750           13         15         .867         11         16         18         .849         9           9         20         .565         14         17         .824         6           19         20         .505         8         16         21         .762         6           21	Rebounds           5         DEF         TOT         AST         P           5         DE         15         20         16         27           15         25         13         21         3         21         3           26         39         11         22         32         20         5         34         47         17         20           3         35         48         25         23         39         22         31         21         27           223         34         11         14         45         26         41         10         23         34         11         14         45         26         41         10         23         34         11         14         45         16         24         35         48         25         23         35         48         25         23         34         11         14         45         16         24         35         36         25         41         9         23         34         11         14         45         16         24         32         31         21         32         32         36         32	$\begin{array}{cccccccccccccccccccccccccccccccccccc$

200	9 Da	iy-By-	Day	/						
Date	Opp	Score	Home	Road		High Scoring	High Rebounds	High Assists	Opponent Scoring	Atte
Jun 6		W 102-85	1-0	0-0	1-0	Augustus-23	Anosike/Houston-5	Anosike-8	Perkins-24	8,70
Jun 7	@IND	W 96-74	1-0	1-0	2-0	Houston-23	3 Tied-5	Houston-4	Griffith-17	9,23
Jun 10	LA	W 87-76	2-0	1-0	3-0	Augustus-30	Augustus-9	Anosike/Miller-5	Lennox-25	7,44
Jun 12	SEA	L 71-88	2-1	1-0	3-1	Houston-18	Anosike-7	Augustus/Montgomery-3	Jackson-22	6,42
Jun 16	@SAC	W 86-83	2-1	2-0	4-1	Augustus-30	3 Tied-5	Wiggins-6	Powell-19	7,73
Jun 17	@PHO	L 80-104	2-1	2-1	4-2	Anosike/Houston-21	Anosike-10	McCants-4	Taurasi-28	6,52
Jun 19	@SEA	L 62-90	2-1	2-2	4-3	Wiggins-12	Anosike-7	Houston/Wiggins-2	Jackson-26	7,60
Jun 23	NY	W 69-57	3-1	2-2	5-3	Wiggins-25	Hollingsworth-7	Wiggins-5	Christon-25	5,62
Jun 27	PHO	W 109-80	4-1	2-2	6-3	Hodges/Wiggins-22	Anosike-8	Miller-8	Bonner/Pindexter-19	5,91
Jun 30	@ATL	W 91-85	4-1	3-2	7-3	Wiggins-23	Anosike-12	3 Tied-4	Castro Marques-31	7,68
Jul 2	SAC	L 68-74	4-2	3-2	7-4	Hodges-15	Anosike-8	Anosike-7	Powell-21	6,92
Jul 7	WASV	V 96-94 (OT	) 5-2	3-2	8-4	Anosike-24	Houston-8	Anosike/Miller-4	Harding-27	7,17
Jul 10	SA	L 61-77	5-3	3-2	8-5	Wiggins-15	Anosike-12	Hodges/Miller-2	Young-21	7,40
Jul 12	@SA	W 83-76	5-3	4-2	9-5	Houston-26	Anosike/Houston-8	Anosike/Wiggins-4	Hammon-26	6,56
Jul 15	ATL	L 77-91	5-4	4-2	9-6	Anosike-22	Houston-12	Montgomery-7	Holdsclaw-28	11,24
Jul 19	@SEA	L 69-72	5-4	4-3	9-7	3 Tied-12	Anosike-11	McCants-3	Little-18	6,91
Jul 22	@PH0	W 99-86	5-4	5-3	10-7	Anosike-21	Houston-9	Anosike-5	Pondexter-28	7,36
Jul 28	LA	L 70-76	5-5	5-3	10-8	Hodges-14	Anosike-6	Hodges-4	Thompson-30	7,21
Jul 31	@DET	L 83-91	5-5	5-4	10-9	Houston/McCants-14	3 Tied-5	3 Tied-4	Nolan-22	9,31
Aug 1	PHO	L 74-87	5-6	5-4	10-10	Hollingsworth-17	Anosike-10	Anosike-5	Taurasi-20	6,63
Aug 7	CON	W 95-88	6-6	5-4	11-10	Montgomery-24	Anosike-12	Montgomery/Wiggins-3	Gruda-21	8,13
Aug 9	SA	L 87-89	6-7	5-4	11-11	Anosike-24	Hodges/Hollingsworth-8	Wiggins-4	Hammon-22	7,76
Aug 13	IND	L 81-91	6-8	5-4	11-12	Wiggins-23	Anosike-16	Hodges-3	Hoffman-24	7,15
Aug 15	@CHI	L 76-79	6-8	5-5	11-13	Hodges-25	Anosike/Hodges-8	Hodges/Wiggins-6	Thorn-17	3,87
Aug 19	@LA	L 63-78	6-8	5-6	11-14	Montgomery-16	McCants-8	Montgomery-4	Leslie-28	9,18
Aug 23	@NY	L 67-80	6-8	5-8	11-16	Anosike-18	Wiggins-7	Tied with-2	Christon-24	8,48
Aug 28	SAC	W 100-95	7-8	5-8	12-16	Miller-18	Anosike-6	Anosike-5	Maiga-Ba-20	8,78
Aug 30	@WAS	L 75-81	7-8	5-9	12-17	Houston-20	Anosike-6	Wiggins-4	Langhorne-18	12,24
Sep 1	@SAL	82-84 (201	) 7-8	5-10	12-18	Wiggins-19	Anosike-11	Anosike-3	Hammon-29	4,88
Sep 5	SEA	W 76-68	8-8	5-10	13-18	Houston-22	Humphrey-7	Houston-4	Wright-20	8,17
Sep 9	DET	W 75-72	9-8	5-10	14-18	3 Tied-12	McCants-6	Montanana/Wiggins-3	Ford-16	7,42
Sep 11	@LA	L 61-90	9-8	5-11	14-19	Wiggins-15	Houston-8	3 Tied-3	2 Tied-19	13,76
Sep 13	@SAC	L 66-88	9-8	5-12	14-20	Houston-18	Hollingsworth-9	Montgomery-5	Powell-27	10.21

#### 2009 Season Summary

	RECORD	HOME	ROAD	OT	TEAM V	VINNING & LOSING STREAM	(S:	
OVERALL	14-20	9-8	5-12	1-1		OVERALL	HOME	ROAD
EASTERN	7-7	5-2	2-5	1-0		Loss-2	Win 3	Loss 9
WESTERN	7-13	4-4	3-7	0-1	Long:	Win-3	Win-3	Win-2
					-	Loss-6	Loss-4	Loss-9
					Last:	Win 09/09 vs. DET 75-72`	Win 09/09 vs. DET 75-72	Win 07/22 @ PHO 99-86
						Loss 09/13 @ SAC 66-88	Loss: 08/13 vs. IND 81-91	Loss 09/13 @ SAC 66-88

MONTH May June July Aug.		<b>W/L</b> 0-0 7-3 3-6 2-8 70				7	70<	1 1 <b>EN</b>	3-12 -8		.50	<b>OPP</b> )+ 8 )< 5	-9	17 12 7,	7 Ga 28,1 537	ATT Imes 27 To Aver 5 Hig	age	NCE												
MARGINS WON BY: LOST BY:		<b>2</b> 1 2	<b>3</b> 2 2	•	<b>5</b> 1	<b>6</b> 1 3	<b>7</b> 2	<b>8</b> 1 1	9	<b>10</b> 1	<b>11</b> 1	<b>12</b> 1	<b>13</b> 1 2		15	5 <b>16</b> 1	<b>17</b> 1 1	18	19	20	21	<b>22</b> 1 1	23	<b>24</b> 1	25	26	27	<b>28</b> 1	<b>29</b> 1 1	30+
At Start ( 2nd Qtr	Df: Ahead Behin Tied:				11- 1-1 2			(	OVE	6-: 1-: 2-:	3		0	<b>HE</b> 1-5 1-7		- 45-	<b>0AD</b> 44% 49% 54%			FG% 4-10 4-1 5-1	6 2	01	2	<b>ALL</b> 3-6 2-1 4-1		1	<b>DME F</b> -10 2-1 1-1	ROAD		
3rd Qtr	Ahead Behin Tied	d			11- 2-1 1-	-4 15 -1				6-1 2-1 1-1	) 3 )		5 0 0	-4 -7 -1		55-	59% 60%			0-I 1-I	0		(	)-0 )-0			0-0 1-0			
4th Qtr	Ahead Behin Tied				11 3-1 0					6-2 3-0 0-0	5		0-	i-2 10 I-0																

AUGUSTUS BRUNSON HARRIS JARRY McCARVILLE L. MOORE M. MOORE PETERS RODGERS WHALEN WRIGHT ADDITIONAL RIGHTS SCHEDULE / TABLE OF CONTENTS / 2013 ROSTER / PLAYERS / ADMINISTRATION / MEDIA / 2012 SEASON / 2012 PLAYOFFS / HISTORY / RECORDS / PLAYOFFS / PRESEASON / OPPONENTS / WNBA / COMMUNITY

# MINNESOTALYNX MEDIA GUIDE

### TEAM ROSTER 2008



No.	Player	Pos	Ht	Wt	Birthdate	College	Yrs
21	Nicky Anosike	F/C	6-2	210	02/27/1986	Tennessee	R
33	Seimone Augustus	G	6-0	179	04/30/1984	LSU	2
30	Anna DeForge	G	5-10	160	04/14/1976	Nebraska	6
10	Lindsey Harding	G	5-8	139	06/12/1984	Duke	1
55	Vanessa Hayden-Johnson	С	6-4	240	06/05/1982	Florida	3
20	Charde Houston	F	5-11	190	04/10/1986	Connecticut	R
34	Navonda Moore	G	5-9	150	11/04/1984	Alabama	1
3	Nicole Ohlde	F/C	6-5	190	03/13/1982	Kansas State	4
45	Noelle Quinn	G	6-0	172	01/03/1985	UCLA	1
52	Kristen Rasmussen	F	6-4	172	11/01/1978	Michigan State	8
32	LaToya Thomas	F	6-2	175	07/06/1981	Mississippi State	5
11	Candice Wiggins	G	5-11	150	02/14/1987	Stanford	R

#### Head Coach: Don Zierden (Mount Senario)

Assistant Coaches: Jennifer Gillom (Missisppi), Julie Plank (Ohio State), Ed Prohofsky (Minnesota) Trainer: Chuck Barta (Wisconsin-La Crosse) Strength Coach: Tom Conroy

#### 2008 Starting Lineups

Game #s 1-14, 16-23	Forward Augustus	Forward Ohlde	Center Anosike	<b>Guard</b> DeForge	<b>Guard</b> Quinn	<b>Rec</b> 11-11	
15	Quinn	Ohlde	Anosike	DeForge	Wiggins	0-1	
24-32	Augustus	Ohlde	Anosike	DeForge	Harding	4-5	
33-34	Quinn	Ohlde	Anosike	DeForge	Harding	1-1	

#### 2008 Final Statistics

					Field Go	als	3	-Point	FG	Fre	e Thi	rows		Rebou	nds								
PLAYER	G	GS	MIN	FG	FGA	PCT	FG	FGA	PCT	FT	FTA	PCT	OFF	F DE	F TOT	AST	PF	DQ	STL	TO	BLK	PTS	AVG
Augustus	31	31	1042	233	496	.470	20	63	.317	105	118	.890	28	3 9	2 120	83	46	0	32	52	12	591	19.1
Wiggins	30	1	824	137	340	.403	37	121	.306	161	197	.817	39	9 5	8 97	90	113	5	54	57	7	472	15.7
Anosike	34	34	920	99	226	.438	0	1	.000	116	166	.699	78	3 15	3 231	45	125	2	75	42	43	314	9.2
Houston	33	0	581	116	236	.492	0	0		60	81	.741	27	79	5 122	28	70	0	30	55	13	292	8.8
DeForge	34	34	847	106	271	.391	47	129	.364	29	38					59	52	0	27	31	5	288	8.5
Harding	24	11	591	51	139	.367	2	25	.080	50		.694				76	56	2	27	55	4	154	6.4
Ohlde	34	34	559	73	161	.453	0	0		51		.785				45	88	1	10	50	22	197	5.8
Hayden	30	0	304	65	146	.445	0	0		27		.614				12	82	2	14	26	14	157	5.2
Quinn	32	25	533	47	118	.398	10	32		12	18					81	33	0	21	46	2	116	3.6
Moore	16	0	125	15	47	.319	3	9	.333	15	27				8 15	5	18	0	4	3	3	48	3.0
Thomas	13	0	147	19	38	.500	5		.714	4	9					3	16	0		15	0	47	3.6
Rasmussen	31	0	393	27	72	.375	8	23	.348	17	23					27	48	0	12	19	6	79	2.5
Zoll	6	0	30	2	8	.250	1	3	.33	5	6				2 3	3	2	0	1	3	0	10	1.7
Murphy	2	0	5	1	5	.200	0	0		0	0		- 2		0 2	0	2	0	0	0	0	2	1.0
Smith	1	0	0	0	0		0	0		0	0		. (	-	0 0	0	0	0	0	0	0	0	0.0
LYNX	34		6900	991	2302	.430	133	413	.322	652	864				2 1145	557			309 4			2767	81.4
OPPONENTS	34	—	6900	974	220	.439	161	486	.331	612	809	.756	350	) 86	2 1212	587	748	8 3	248 5	579	140	2121	80.0
		S	ingle-G	ame H	ighs					Av	erage	e Per G	lame			Care	er Hi	ghs (	C=Se	et, T=	Tied	This Se	eason)
PLAYER	MIN	REB	AST	ST	TO B	l pts		MI	N REE	B AS	T	STL	<b>TO</b>	BLK	PTS		FG	FGA	F	F	ra ri	B AS	t pts
Augustus	43	9	10	4	5	2 30		33.	6 3.8	B 2.	.7 1	1.03	1.7	0.39	19.1		16	28	14	1 -	15 9	9T 10	C 39
Wiggins	37	8	12	6	4	1 27		27.	5 3.2	2 3.	.0 1	1.80	1.9	0.23	15.7		9C	18C	130	C 17	7C 8	BC 12	C 27C
Anosike	37	15	5	6	3	4 20		27.	1 6.8	B 1.	.3 2	2.21	1.2	1.26	9.2		8C	170	80	C 16	6C 15	5C 5	C 20C
Houston	28	13	4	3	5	2 21		17.	6 3.7	7 0.	.8 (	0.91	1.7	0.39	8.8		9C	16C	50	5 7	7C 13	3C 4	C 21C
DeForge	39	9	5	4	4	1 23		24.	9 3.0	01.	.7 (	0.79	0.9	0.15	8.5		11	25	8	3 -	10 9	ÐΤ	9 31
Harding	45	6	10	5	7	2 20		24.	6 2.3	3 3.	.2 1	1.13	2.3	0.17	6.4		8	17	11(	2 14	1C	7 10	C 20T
Ohlde	24	10	5	2	4	3 14		16.	4 3.3	31.	.3 (	0.29	1.5	0.65	5.8		9	18	13	3 -	15 -	14	8 25
Hayden	22	9	3	3	4	2 14		10.	1 3.5	50.	.4 (	).47	0.9	0.47	5.2		8	18	Ę	5	8 .	11 3	T 18
Quinn	29	6	8	3	5	1 11		16.	7 2.2	2 2.	.5 (	0.66	14	0.06	3.6		4T	8T	6	6	8	7 1	4 11C
Moore	17	4	4	1	1	1 11		7.	8 0.9	90.	.3 (	).25	0.2	0.19	3.0		4C	11C	6	6	8	54	C 11C
Thomas	23	7	1	1	4	0 13		11.	3 1.9	90.	.2 (	0.15	1.4	0.00	3.6		11	21	10	) -	10 .	3	5 26
Rasmussen	28	11	3	2	3	2 10		12.	7 2.7	7 0.	.9 (	0.39	0.6	0.19	2.5		8	12	11	-	12	4	6 19
Zoll	11	1	2	1	2	05		5.	0 0.8	50.	.5 (	0.17	0.5	0.00	1.7		1C	40	20	; 2	2C 1	C 2	C 5C
Murphy	3	1	0	0	0	0 2		2.	5 1.0	0 0.	.0 (	0.00	0.0	0.00	1.0		5	10	Ę	5	5	12	2 14
Smith	0	0	0	0	0	0 0		0.	0 0.0	0 0.	.0 0	0.00	0.0	0.00	0.0		7	14	2	1	4	6	6 18
LYNX	225	43	24	13	21 1	0 98		202.	9 33.7	7 16	4 9	9.09	13.9	3.85	81.4		39	84C	37	7 4	15 4	19 3	0 114
OPPONENTS	225	49	26	16	27 1	2 103		202.	9 35.0	6 17.	3 7	7.29	17.0	4.12	80.0		38T	83	42	2 8	55 5	56 2	8 106

# TEAM STATISTICS

$ \begin{array}{c ccccccccccccccccccccccccccccccccccc$	$\begin{array}{cccccccccccccccccccccccccccccccccccc$
M18         DÈT         W         1         200         32         66         .485         3         11         .273         17         23         .739         6         20         26         20         30         1           M27         @HOU         W         1         225         35         75         .467         5         12         .417         23         29         .793         14         23         37         17         21         11           M29         @CHI         W         1         200         30         64         5         8         .625         10         14         .714         9         30         39         16         24           M31         PHO         W         1         200         29         66         .439         3         9         .333         33         40         .825         13         27         40         24         22           Jn3         @ATL         W         1         200         31         64         .484         3         14         .214         20         24         .833         12         16         285         17         18	$\begin{array}{cccccccccccccccccccccccccccccccccccc$
$ \begin{array}{c ccccccccccccccccccccccccccccccccccc$	$\begin{array}{cccccccccccccccccccccccccccccccccccc$
M29         @CHI         W         1         200         30         63         476         5         8         625         10         14         714         9         30         39         16         24           M31         PHO         W         1         200         29         66         .439         3         93         30         40         .825         13         27         40         24         22           Jn3         @ATL         W         1         200         31         64         .484         3         14         .214         20         24         .833         12         16         .28         17         18           Jn6         @CON         L         1         200         31         75         .413         2         11         .182         13         19         .684         13         22         .35         17         23         1           Jn8         SA         W         1         200         9         61         .475         4         16         .250         28         28         75         8         24         32         34	$\begin{array}{cccccccccccccccccccccccccccccccccccc$
M31         PHO         W         1         200         29         66         .439         3         9         .333         33         40         .825         13         27         40         24         22           Jn3         @ATL         W         1         2000         31         64         .484         3         14         .214         20         24         .833         12         16         .28         .17         18           Jn6         @CON         L         1         200         31         75         .413         2         11         .182         13         19         .684         13         22         35         17         23         1           Jn8         SA         W         1         200         29         61         .475         4         16         .250         28         32         32         24         32         24         32         34	8         15         6         94           8         18         2         85           11         11         3         77           8         11         2         90           8         9         8         66           6         21         6         78
Jn3         @ATL         W         1         200         31         64         .484         3         14         .214         20         24         .833         12         16         28         17         18           Jn6         @CON         L         1         200         31         75         .413         2         11         .182         13         19         .684         13         22         35         17         23         1           Jn8         SA         W         1         200         29         61         .475         4         16         .250         28         28         75         8         24         32         23	8 18 2 85 11 11 3 77 8 11 2 90 8 9 8 66 6 21 6 78
Jn6 @CON L 1 200 31 75 .413 2 11 .182 13 19 .684 13 22 35 17 23 1 Jn8 SA W 1 200 29 61 .475 4 16 .250 28 32 .875 8 24 32 23 24	11 11 3 77 8 11 2 90 8 9 8 66 6 21 6 78
Jn8 SA W 1 200 29 61 .475 4 16 .250 28 32 .875 8 24 32 23 24	$\begin{array}{cccccccccccccccccccccccccccccccccccc$
	8 9 8 66 6 21 6 78
	6 21 6 78
Jn10 CON L 1 200 25 75 .333 3 8 .375 13 20 .650 9 26 35 18 20 Jn12 SAC L 1 200 27 61 .443 4 12 .333 20 27 .741 12 21 33 17 27	
	11 11 3 76
	6 16 2 93
	7 17 4 65
	11 13 3 91
	9 13 4 80
	8 15 3 65
	10 11 4 71
	8 15 4 88
	8 13 4 71
	9 11 4 67
	11 13 3 85
	6 13 4 88
	8 13 1 87
	10 12 2 73
	13 18 5 84
	12 14 1 78
	10 17 4 84 9 12 4 92
	9 12 4 92 9 13 1 58
	9 13 1 58 10 13 1 96
	10 13 1 90
	13 21 6 71
	10 17 4 86
	6 10 5 87
	8 12 6 96
Season Totals 34 6900 974 2220 .439 161 486 .331 612 809 .756 350 862 1212 87 748 24	
	.3 17.0 4.1 80.0

2008 OFFENCIVE CAME BY CAME STATISTICS

Date	Opp	Score H	ome	Road	Total	High Scoring	High Rebounds	High Assists	Opponent Scoring	
May 18	DET	W 84-70	1-0	0-0	1-0	Houston-21	3 Tied - 4	Ohlde-5	K. Smith-17	
May 27	@HOUW	98-92 (OT)	1-0	1-0	2-0	Augustus-25	Augustus-9	2 Tied - 4	Thompson-20	
May 29	@CHI	W 75-69	1-0	2-0	3-0	Augustus-19	Augustus-9	Wiggins-4	Fowles-16	
May 31	PHO	W 94-83	2-0	2-0	4-0	Augustus-22	Houston-13	Wiggins-12	Pondexter-31	
Jun 3	@ATL	W 85-81	2-0	3-0	5-0	Wiggins-22	Anosike-12	2 Tied - 4	Lennox-28	
Jun 6	@CON	L 77-78	2-0	3-1	5-1	Augustus-22	Houston-9	Augustus-6	Jones-25	
Jun 8	SA	W 90-78	3-0	3-1	6-1	Augustus-18	Anosike-8	2 Tied - 5	Wauters-24	
Jun 10	CON	L 66-75	3-1	3-1	6-2	Wiggins-22	Anosike-9	Augustus-10	Jones-20	
Jun 12	SAC	L 78-82	3-2	3-1	6-3	Augustus-21	Anosike-11	Wiggins-5	2 Tied - 18	
Jun 14	@NY	L 76-77	3-2	3-2	6-4	Wiggins-26	Houston-8	Wiggins-3	2 Tied - 13	
Jun 20	@DETL 9	93-98 (OT)	3-2	3-3	6-5	Augustus-26	Ohlde-10	Wiggins-5	Nolan-44	
Jun 21	HOU	L 65-72	3-3	3-3	6-6	Wiggins-24	Anosike-7	Wiggins-4	Thompson-18	
Jun 24	NY	W 91-69	4-3	3-3	7-6	Augustus-21	2 Tied - 6	Augustus-9	Christon-20	
Jun 26	SAC	W 80-76	5-3	3-3	8-6	Augustus-23	Augustus-6	Wiggins-6	Powell-20	
Jun 28	@SA	L 65-73	5-3	3-4	8-7	Anosike-16	Rasmussen-11	Harding-5	Young-20	
Jul 1	CHI	L 71-73	5-4	3-4	8-8	Wiggins-17	Wiggins-6	Quinn-6	Dupree-26	
Jul 3	@LA	W 88-70	5-4	4-4	9-8	Augustus-29	Anosike-10	Quinn-5	Leslie-26	
Jul 5	@SEA	L 71-96	5-4	4-5	9-9	Anosike-15	Anosike-5	Ohlde-5	Jackson-34	
Jul 9	ATL	L 67-73	5-5	4-5	9-10	Augustus-17	Anosike-8	Quinn-8	Lennox-24	
Jul 12	HOU	W 85-71	6-5	4-5	10-10	Augustus-27	Anosike-10	2 Tied - 4	Snow-14	
Jul 17	@HOU	L 88-96	6-5	4-6	10-11	Wiggins-27	Anosike-6	Harding-7	Thompson-25	
Jul 19	@SA	W 87-74	6-5	5-6	11-11	Augustus-30	Ohlde-7	Harding-2	Hammon-24	
Jul 22	SEA	L 73-76	6-6	5-6	11-12	Houston-16	2 Tied - 6	Wiggins-6	Bird-22	
Jul 24	@IND V	V 84-80 (OT)	6-6	6-6	12-12	Augustus-25	Anosike-10	2 players - 3	2 players - 17	
Jul 25	SA	W 78-68	7-6	6-6	13-12	Augustus-20	2 players - 8	Augustus-4	Young-21	
Jul 27	LA L	. 84-92 (OT)	7-7	6-6	13-13	Augustus-29	Thomas-7	Harding-8	2 players - 23	
Aug 30	WAS	W 92-78	8-7	6-6	14-13	Wiggins-22	Hayden-9	Harding-5	Beard-27	
Sep 1	@LA	L 58-82	8-7	6-7	14-14	Augustus-13	Anosike-7	Wiggins-4	Parker-24	
Sep 3	@PH0	L 96-103	8-7	6-8	14-15	Augustus-27	Anosike-15	2 players - 3	Taurasi-32	
Sep 6	@SEA	L 88-96	8-7	6-9	14-16	Augustus-26	Anosike-7	Harding-10	Bird-23	
Sep 7	@SA	L 71-78	8-7	6-10	14-17	Houston-19	Anosike-10	2 players - 4	Powell-22	
Sep 9	IND	W 86-76	9-7	6-10	15-17	Houston-18	2 players - 5	Quinn-6	White-21	
Sep 12	PHO	L 87-96	9-8	6-10	15-18	Harding-20	Houston-9	2 players - 4	Taurasi-31	
Sep 14	@WAS	W 96-70	9-8	7-10	16-18	Houston-18	Anosike-8	Quinn-7	Beard-17	

2008	Season	Summary	/
------	--------	---------	---

OVERALL Eastern Westeri	1	6-2 8- 8-1	8 6	HO	9-1 9-1 4-3 5-1	8 3		<b>AD</b> -10 4-3 3-7		<b>0T</b> 2-2 1-1 1-1			TEA Long Last	J:	OV Wi Wi Lo	/ER/ in-1 in-5 iss-5 in: 0		@ W	as 9	6-70	)		s-1 -3 s- : 09	/09 v 9/12 ·						-1 -3 5-4 09/1			96-70 71-78
MONTH May June July Aug. Sept.		<b>W/L</b> 4-0 4-7 5-6 1-0 2-5				7 7 0 7	0<	16 0 ENS 13	6-13 -5 <b>SE</b> 8-18		.50	<b>0PI</b> 0+ 0<	7-12		17 119 7,0	Gan 9,97 57	ATTE nes 2 Tot Avera Higt	tal ige	NCE														
MARGINS WON BY: LOST BY:		<b>2</b>	<b>3</b> 1	<b>4</b> 3 1	<b>5</b> 1	<b>6</b> 2 1	7 3	<b>8</b> 4	<b>9</b> 2	<b>10</b> 2	<b>11</b> 1	12 1	1	<b>3</b> 1 1	1 <b>4</b> 3	15	16	17	<b>18</b> 1	19	20	21	2	<b>2 2</b> 1	3	<b>24</b> 1	<b>25</b> 1	<b>26</b> 1	27	28	29	) (	30+
At Start ( 2nd Qtr	<b>)f:</b> Ahead Behin				10- 6-1			C	VE	RAL 7- 2-	1			<b>ME</b> 3-4 4-5				DAD			<b>FG</b> % 4-1 8-	6		OVEF	<b>RAL</b> 3- 4-	8		H	<b>DME</b> 1-8 4-1	ROAD	)		
3rd Qtr	Tied: Ahead Behin	ł			0- 12- 3-1	-1 -4				0- 9- 0-	0 3			4-5 0-1 3-1 3-8			50-8 55-8	54%			3- 1- 0-	1 0			4- 2- 0-	0			1-1 1-0 0-0				
4th Qtr	Tied Ahead Behin				1- 14- 2-1					0- 9- 0-	2			1-1 5-0 -10	)																		

2008 DI	F	EN	ISI\												<u> </u>						
Data Orana					ield Go			Point			ee Thi			Rebou		AOT	DE	OTI	70	DUV	DTO
Date Opponen		'L Ģ		FG	FGA	PCT		FGA	PCT				OFF	DEF	TOT	AST	PF 24	STL	TO	BLK	PTS
M18 DET M27 @H0U	W	_ !	200 225	23	56	.411	2	10	.200	22	32	.688	9	24 24	33	19 21	24	5	23	4	70
	W			33	74	.446	7	18	.389	19	23	.826	13		37			8	17	5	92
M29 @CHI	W		200	24	62	.387	3	7	.429	18	29	.621	11	21	32	14	16	7	11	6	69
M31 PHO	W		200	33	79	.418	3	20	.150	14	20	.700	14	22	36	13	26	6	18	8	83
Jn3 @ATL	w		200	33	66	.500	6	14	.429	.9	10	.900	9	19	28	21	18	11	20	4	81
Jn6 @CON	L		200	31	69	.449	1	14	.071	15	24	.625	14	28	42	20	17	3	20	2	78
Jn8 SA	w		200	24	56	.429	6	16	.375	24	28	.857	9	21	30	20	23	7	18	3	78
Jn10 CON	Ļ		200	25	62	.403	6	17	.353	19	21	.905	6	37	43	14	14	5	19	4	75
Jn12 SAC	Ļ		200	25	61	.410	5	12	.417	27	33	.818	14	21	35	14	28	16	17	4	82
Jn14 @NY	Ļ	1	200	29	60	.483	8	16	.500	11	14	.786	.9	24	33	17	13	5	18	2	77
Jn20 @DET	L.	_ !	225	29	71	.408	6	16	.375	34	41	.829	15	29	44	16	34	4	17	6	98
Jn21 HOU	L	_ !	200	24	60	.400	5	14	.357	19	22	.864	7	29	36	11	27	9	21	8	72
Jn24 NY	W	_ !	200	22	59	.373	8	16	.500	17	25	.680	9	21	30	14	23	8	19	0	69
Jn26 SAC	W	_ !	200	26	65	.400	6	14	.429	18	23	.783	13	21	34	15	20	8	16	2	76
Jn28 @SA	L.	_ !	200	30	65	.462	2	9	.222	11	17	.647	5	24	29	23	12	8	10	5	73
Jy1 CHI	L	_ !	200	28	63	.444	3	7	.429	14	23	.609	13	24	37	19	20	5	16	8	73
Jy3 @LA	W	_ !	200 200	25	68	.368	3	20	.150	17	20	.850 .800	15	19 27	34 34	18 26	21 23	4	15	3	70
Jy5 @SEA	L.	_ !		38	66	.576	8	19	.421	12	15		7					4	15	3	96
Jy9 ATL	L	_ !	200	31 27	69 63	.449	2	11	.182	9	18	.500	11	32 27	43 36	11 17	21 23	8	15 17	4	73 71
Jy12 HOU	W		200 200	34	70	.429	3	8	.375	14 24	22	.636 .960	9	25			23 18	6	13	4	96
Jy17 @HOU Jv19 @SA	L		200	34 26	65	.400	4 5	12	.333	24 17	25 21	.960	15 7	25 25	40 32	19 15	21	8 7	17	0 3	90 74
		1	200		61			18 10	.400	16	19		10	20	32 39			7	20	3 5	74
Jy22 SEA Jv24 @IND	L		200	28 31	78	.459 .397	4	17	.400	10	16	.842 .688	14	29	39	13 24	18 27	10	20	5 6	80
	Ŵ		225	23	78 58	.397	2	12	.412	20	27	.000	10	17	35 27	24	20	7	14	0	68
	vv	_ !	200	23	56 73	.397	2 5	14	.107	20	27	.680	10	27	37	25	20	12		4	92
	Ŵ		225		65	.479	э 4	14	.357		25 32	.625	10	28	37	25 11	33		15 18	4	92 78
A30 WAS S1 @LA			200	27 30	64	.415	4 5	20	.267	20 17	32 22	.020	11	20	30 47	23	33 20	5 5	16	12	82
SI @LA S3 @PH0	L		200	30	64 64	.469	5 6	13	.250	27	31	.871	3	30	33	23 18	20 32	5 5	20	7	103
S6 @SEA		1	200	30 30	64 57				.402	33	43	.767	3	21	33 29	10	32 18	5 10			96
SO @SEA S7 @SAC	Ļ		200	30 29	57 64	.526 .453	3	8 14	.375	33 12		1.000	12	26	29 38	18	21	12	12 27	4	96 78
S7 @SAC S9 IND	Ŵ		200	29	67	.453	4	22	.182	16	12	.889	10	20	30 32	21	20	10	21	4	76
S12 PHO	L		200	20 32	78	.410	4 5	17	.102	27	37	.009	12	37	32 49	15	20	7	10	4 5	76 96
S12 PHU S14 @WAS	Ŵ		200	32 26	62	.410	5 6	16	.294	12	21	.730	6	24	49 30	12	24	6	16	0 1	96 70
ST4 @WAS	vv	24	200 6900			.419		486	.375 .331		809	.3/1 .756	350		1212	587	20 748	248	579	140	2721
Season Average			202.9		65.3	.439		14.3	.001	18.0		.130	10.3			17.3	22.0	7.3	17.0	4.1	80.0
JEASUII AVEIDYE			202.3	20.0	00.0		4.7	14.0		10.0	20.0		10.3	20.4	33.0	11.5	22.0	1.5	11.0	4.1	00.0

AUGUSTUS BRUNSON HARRIS JARRY McCARVILLE L. MOORE M. MOORE PETERS RODGERS WHALEN WRIGHT ADDITIONAL RIGHTS



### TEAM ROSTER 2007



No.	Player	Pos	Ht	Wt	Birthdate	College	Yrs
25	Svetlana Abrosimova	F	6-2	169	07/09/80	Connecticut '01	6
33	Seimone Augustus	G	6-0	179	04/30/84	Louisiana State '06	1
5	Megan Duffy	G	5-7	135	07/13/84	Notre Dame '06	1
10	Lindsey Harding	G	5-8	139	06/12/84	Duke '07	R
55	Vanessa Hayden*	С	6-4	240	06/05/82	Florida '04	3
23	Amber Jacobs	G	5-8	152	06/29/82	Boston College '04	3
44	Kristen Mann	F	6-2	185	08/10/83	UC Santa Barbara '05	2
34	Navonda Moore	G	5-8	145	11/04/84	Alabama '07	R
14	Eshaya Murphy	G	5-11	164	04/15/85	Southern California '07	R
3	Nicole Ohlde	F	6-5	195	03/12/82	Kansas State '04	3
45	Noelle Quinn	G	6-0	175	01/03/85	UCLA '07	R
20	Tamika Raymond	F	6-2	195	04/12/80	Connecticut '02	5
1	Kathrin Ress	F	6-4	208	06/26/85	Boston College '07	R
42	Tiffany Stansbury	F	6-3	183	01/16/83	North Carolina State '06	1
* N	lissed entire 2007 season	due to pr	oananev				

Missed entire 2007 season due to pregnancy

#### Head Coach: Don Zierden (Mount Senario)

INX FIFTE

Assistant Coaches: Teresa Edwards (Georgia), Carolyn Jenkins (California-Berkeley), Ed Prohofsky (Minnesota) Trainers: Chuck Barta (Wisconsin-La Crosse), Kristi Meyer (Minnesota) Strength Coach: Tom Conroy

#### 2007 Starting Lineups

Game #s	Forward	Forward	Center	Guard	Guard	Rec
1-2.4-5	Quinn	Mann	Ohlde	Harding	Augustus	0-4
3	Quinn	Raymond	Ohlde	Harding	Augustus	0-1
6, 8, 10-19	Abrosimova	Mann	Ohlde	Harding	Augustus	5-7
7	Abrosimova	Ress	Ohlde	Harding	Augustus	0-1
9	Abrosimova	Raymond	Ohlde	Harding	Augustus	0-1
20	Abrosimova	Stansbury	Ohlde	Harding	Augustus	0-1
21-33	Abrosimova	Stansbury	Ohlde	Quinñ	Augustus	4-9
34	Abrosimova	Mann	Ohlde	Quinn	Augustus	1-0

#### 2007 Final Statistics

					Field Go	als	3	-Point	FG	Fre	e Thr	ows	R	ebound	ls								
PLAYER	G	GS	MIN	FG	FGA	PCT	FG	FGA	PCT	FT	FTA	PCT	OFF	DEF	TOT	AST	PF	DQ	STL	<b>TO</b>	BLK	PTS	AVG
Augustus	34	34	1093	296	583	.508	26	62	.419	151	173	.873	37	99	136	79	58	0	41	83	21	769	22.6
Harding	20	20	602	86	243	.354	8	35	.229	53	78	.679	15	72	87	78	44	0	20	47	6	233	11.7
Ohlde	34	34	922	128	342	.374	0	0	—	136	161	.845	69	139	208	56	127	4	17	82	20	392	11.5
Abrosimova	34	29	843	132	298	.443	45	101	.446	36	43	.837	53	97	150	85	86	0	44	68	4	345	10.1
Mann	34	17	882	96	256	.375	37	106	.349	29	37	.784	39	83	122	43	81	1	31	27	7	258	7.6
Murphy	32	0	436	54	145	.372	18	66	.273	39	46	.848	50	54	104	17	48	0	19	20	8	165	5.2
Stansbury	30	14	437	55	120	.458	0	0	—	20	39	.513	50	80	130	15	78	0	13	29	11	130	4.3
Brown	3	0	29	2	9	.222	1	3	.333	6	8	.750	2	3	5	2	5	0	1	2	1	11	3.7
Jacobs	29	0	328	34	102	.333	17	65	.262	8	13	.615	4	16	20	40	31	0	9	41	0	93	3.2
Ress	28	1	348	31	78	.397	2	4	.500	21	29	.724	39	32	71	16	69	6	8	37	4	85	3.0
Quinn	34	19	670	37	124	.298	7	38	.184	15	24	.625	18	71	89	148	40	0	29	67	13	96	2.8
Raymond	21	2	149	12	20	.600	0	0	—	7	11	.636	16	24	40	6	18	0	2	9	0	31	1.5
Duffy	5	0	48	1	9	.111	1	8	.125	4	4	1.000	2	3	5	7	7	0	1	4	0	7	1.4
Moore	19	0	87	7	26	.269	1	8	.125	6	8	.750	3	12	15	4	21	0	3	7	0	21	1.1
LYNX	34	—	6875	971	2355	.412	163	496	.329	531	674	.788	397	785	1182	596	713	11	238	561	95	2636	77.5
OPPONENTS	34	—	6875	988	2195	.450	162	461	.351	614	785	.782	318	800	1118	565	645	4	279	529	147	2752	80.9
		s	inale-G	ame Hi	ahs					Δv	erane	Per G	ame			Care	er Hi	ahe	(C=S	et T=	-Tied 1	This Se	ason)

		Si	ngle-G	ame	Highs					Avera	ige Per	Game			Career H	ighs (C	C=Set,	T=Tie	ed Thi	s Sea	son)
PLAYER	MIN	REB	AST	ST	<b>TO</b>	BL	PTS	MIN	REB	AST	STL	<b>TO</b>	BLK	PTS	FG	FGA	FT	FTA	REB	AST	PTS
Augustus	38	9	6	3	8	2	39	32.1	4.0	2.3	1.21	2.4	0.62	22.6	16C	28	14	15	9C	6C	39C
Harding	38	7	9	4	6	2	20	30.1	4.3	3.9	1.00	2.4	0.30	11.7	8C	17C	7C	10C	7C	9C	20C
Ohlde	36	13	6	2	6	2	21	27.1	6.1	1.6	0.50	2.4	0.59	11.5	9	18	13C	15C	14	8	25
Abrosimova	36	8	7	7	5	1	25	24.8	4.4	2.5	1.29	2.0	0.12	10.1	10	23	12	18	15	9	27
Mann	40	7	4	3	4	1	19	25.9	3.6	1.3	0.91	0.8	0.21	7.6	8C	13C	4T	5C	9	8	19T
Murphy	25	12	2	3	3	2	14	13.6	3.3	0.5	0.59	0.6	0.25	5.2	5C	10C	5C	5C	12C	2C	14C
Stansbury	29	13	2	2	4	2	13	14.6	4.3	0.5	0.43	1.0	0.37	4.3	6C	10C	4C	8C	13C	2C	13C
Brown	15	5	1	1	1	1	4	9.7	1.7	0.7	0.33	0.7	0.33	3.7	6	10	8	8	6	7	18
Jacobs	29	3	5	2	7	0	14	11.3	0.7	1.4	0.31	1.4	0.00	3.2	7	11	7	9	7	9	24
Ress	29	6	4	2	4	1	10	12.4	2.5	0.6	0.29	1.3	0.14	3.0	4C	9C	3C	3C	6C	4C	10C
Quinn	34	7	14	5	8	3	9	19.7	2.6	4.4	0.85	2.0	0.38	2.8	4C	8C	6C	8C	7C	14C	90
Raymond	20	11	2	2	2	0	6	7.1	1.9	0.3	0.10	0.4	0.00	1.5	9	15	8	11	14	5	22
Duffy	12	2	3	1	2	0	3	9.6	1.0	1.4	0.20	0.8	0.00	1.4	3	8	5	8	3	5	13
Moore	15	5	2	1	1	0	8	4.6	0.8	0.2	0.16	0.4	0.00	1.1	20	60	60	8C	5C	20	8C
LYNX	225	46	30	12	32	7	95	202.2	34.8	17.5	7.00	16.5	2.79	77.5	39	79C	37	45	49	30C	114
OPPONENTS	225	42	26	21	23	11	106	202.2	32.9	16.6	8.21	15.6	4.32	80.9	38C	83	42C	55C	56	281	06C

63

### **MEDIA GUID TEAM STATISTICS**

20	07 OF	FE	IN	ISI\	/E (	GAN	ΛE-	ΒY	- <b>G</b>	AM	IE S	TA	TIS	<b>STIC</b>	cs-							
						Field Go			-Point		Fr	ee Th			Reboui							
Date	Opponent	W/I	LG	MIN	FG		PCT		FGA	PCT		FTA		<b>OFF</b>	DEF	TOT	AST	PF	STL	TO	BLK	PTS
M19	@iND	L	1	200	25	65	.385	0	5	.000	14	20	.700	15	20	35	7	19	4	15	1	64
M20	SAC	L	1	200	19	61	.311	1	9	.111	25	37	.676	6	17	23	13	23	10	10	3	64
M22	@DET	L	1	200	24	59	.407	6	14	.429	21	23	.913	4	22	26	14	29	5	19	1	75
M25	CHI	L	1	200	28	74	.378	4	16	.250	17	20	.850	19	19	38	18	24	7	15	1	77
M29	IND	L	1	200	26	65	.400	8	18	.444	15	23	.652	14	18	32	19	19	4	15	2	75
Jn1	NY	L	1	200	20	73	.274	2	18	.111	18	20	.900	16	29	45	7	23	8	19	4	60
Jn3	@CHI	L	1	200	23	73	.315	0	5	.000	26	36	.722	16	24	40	9	30	2	11	5	72
Jn5	@PHO	W	1	200	35	74	.473	6	14	.429	14	19	.737	19	21	40	12	15	7	18	1	90
Jn8	@LA	L	1	200	34	71	.479	6	14	.429	13	19	.684	13	12	25	22	16	8	12	2	87
Jn9	@SEA	L	1	200	32	71	.451	4	12	.333	8	11	.727	6	21	27	18	17	7	14	0	76
Jn13	CON	W	1	225	30	74	.405	1	13	.077	16	20	.800	8	28	36	24	14	10	17	5	77
Jn16	LA	W	1	200	29	59	.492	8	14	.571	17	21	.810	9	19	28	22	19	8	11	0	83
Jn20	@SA	L	1	200	27	65	.415	5	12	.417	14	18	.778	12	20	32	10	20	8	19	5	73
Jn22	SEA	W	1	200	28	69	.406	6	11	.545	16	18	.889	8	23	31	12	18	8	13	4	78
Jn29	@SA	W	1	200	31	59	.525	3	7	.429	12	17	.706	5	25	30	17	18	6	13	4	77
Jy1	@SAC	L	1	200	29	58	.500	3	10	.300	7	11	.636	5	23	28	16	21	7	21	3	68
Jý3	PHO	L	1	200	26	77	.338	9	29	.310	18	22	.818	18	28	46	18	22	6	23	3	79
Jý6	SAC	L	1	200	32	73	.438	2	10	.200	14	16	.875	14	16	30	21	18	8	19	1	80
Jý8	HOU	L	1	200	25	61	.410	2	13	.154	15	22	.682	6	22	28	12	17	5	14	6	67
Jý10	@WAS	L	1	225	32	77	.416	5	18	.278	14	17	.824	12	29	41	17	30	6	18	3	83
Jy12	@HOU	L	1	200	30	77	.390	5	17	.294	12	15	.800	21	17	38	20	22	9	17	4	77
Jy17	@CON	L	1	200	30	73	.411	9	17	.529	10	16	.625	15	27	42	20	19	3	16	2	79
Jý20	WAS	L	1	225	34	70	.486	7	14	.500	12	15	.800	11	31	42	16	35	7	32	1	87
Jy22	@PH0	L	1	200	35	75	.467	11	22	.500	12	16	.750	13	29	42	21	21	4	19	3	93
Jý25	PHO	L	1	200	30	78	.385	7	25	.280	12	14	.857	13	27	40	25	23	6	18	2	79
Jý27	LA	W	1	200	31	72	.431	3	13	.231	20	22	.909	10	30	40	19	15	12	17	4	85
Jý29	@SAC	W	1	200	29	57	.509	6	12	.500	14	19	.737	7	21	28	20	25	12	24	3	78
Á2	@NY	L	1	200	23	61	.377	4	11	.364	16	18	.889	9	25	34	17	19	10	21	1	66
A4	HOU	L	1	200	25	79	.316	2	16	.125	25	28	.893	20	18	38	11	27	8	13	5	77
A7	SEA	W	1	200	34	72	.472	6	18	.333	21	26	.808	13	30	43	29	13	3	6	2	95
A12	@LA	L	1	200	29	74	.392	3	15	.200	19	23	.826	11	23	34	22	22	9	14	4	80
A14	@SEA	L	1	200	27	73	.370	2	13	.154	11	12	.917	12	18	30	14	26	5	18	0	67
A16	DET	Ŵ	1	200	27	70	.386	13	27	.481	20	26	.769	10	27	37	24	19	4	14	3	87
A19	SA	Ŵ	1	200	32	66	.485	4	14	.286	13	14	.929	7	26	33	30	15	12	16	7	81
Seaso	on Totals		34	6875	971	2355	.412	163	496	.329	531	674	.788	397	785	1182	596	713	238	561	95	2636
Saaco	n Avoragos			202.2	29.6	60.2		1 9	1/6		15.6	10.9		117	22.1	2/ 9	175	21.0	7.0	16.5	2.0	77.5

VNX FIFTEEN

E SOZ

NNIM

$ \begin{array}{c} 1 \\ 1 \\ 1 \\ 2 \\ 3 \\ 4 \\ 4 \\ 4 \\ 4 \\ 4 \\ 4 \\ 4 \\ 4 \\ 4$	NC							
$ \begin{bmatrix} 2 \\ 2 \\ 2 \\ 2 \\ 2 \\ 2 \\ 2 \\ 2 \\ 2 \\ 2$	ITEN		Jy20 Jy22 Jy25 Jy27 Jy29 A2 A4 A7 A12 A14 A16 A19 Seaso	Jn3 Jn5 Jn8 Jn9 Jn13 Jn16 Jn20 Jn22 Jn29 Jy1 Jy3 Jy6 Jy8 Jy10 Jy12	Date M19 M20 M22 M25 M29	20	Jy1 Jy3 Jy8 Jy10 Jy12 Jy27 Jy22 Jy25 Jy27 Jy29 A2 A12 A14 A16 A19 Seaso	Jn29
W       1       0.00       2.0       2.0       1.0       0.0<	rs <b>/</b> 20		WAS @PH0 PH0 LA @SAC @NY HOU SEA @LA @SEA DET SA m Totals	©CHI @PHO @LA @SEA CON LA @SA SEA @SA @SAC PHO SAC HOU @WAS @HOU	Opponen @IND SAC @DET CHI IND	07 DF	©SAC PHO SAC HOU @WAS @CON WAS @CON WAS @PHO LA @SAC @NY HOU SEA @CSA QELA @SEA DET SA <b>n Totals</b>	@SA
1       1       0.0       26       3       0.0       26       7       1.00       26       7       3       0.0       26       7       3       0.0       26       7       3       0.0       26       7       3       8       2       0.0       26       6       7       3       8       2       0.0       25       0       7       3       8       2       0.0 <td< td=""><th>D13 F</th><th>A</th><td>L L W L L W L W S 3</td><td></td><td>t W/L L L L L</td><td>FEI</td><td>L L L L L L L W W L L W W <b>3</b></td><td>W</td></td<>	D13 F	A	L L W L L W L W S 3		t W/L L L L L	FEI	L L L L L L L W W L L W W <b>3</b>	W
$ \begin{array}{c} 33 & 39 & 260 & 3 & 0 & 420 & 12 & 11 & 140 & 52 & 23 & 30 & 17 & 38 & 9 & 13 & 4 & 76 \\ 32 & 77 & 338 & 2 & 10 & 200 & 14 & 16 & 375 & 14 & 16 & 30 & 21 & 16 & 8 & 91 & 180 \\ 32 & 77 & 348 & 2 & 10 & 200 & 14 & 16 & 375 & 14 & 16 & 30 & 21 & 16 & 8 & 91 & 180 \\ 32 & 77 & 348 & 2 & 10 & 200 & 14 & 16 & 375 & 14 & 16 & 30 & 21 & 16 & 8 & 91 & 180 \\ 30 & 77 & 348 & 7 & 14 & 200 & 12 & 16 & 805 & 12 & 24 & 20 & 12 & 17 & 78 \\ 34 & 77 & 340 & 5 & 17 & 234 & 12 & 15 & 800 & 11 & 31 & 42 & 16 & 85 & 7 & 92 & 1 & 97 \\ 35 & 77 & 340 & 5 & 17 & 724 & 12 & 15 & 800 & 11 & 31 & 42 & 16 & 85 & 7 & 92 & 1 & 97 \\ 35 & 77 & 340 & 5 & 17 & 252 & 301 & 12 & 12 & 48 & 71 & 12 & 300 & 40 & 19 & 15 & 12 & 17 & 4 & 85 \\ 35 & 77 & 330 & 5 & 17 & 252 & 300 & 12 & 12 & 42 & 30 & 19 & 11 & 12 & 48 & 61 & 13 & 27 & 74 & 14 & 48 & 77 & 74 & 72 & 29 & 516 & 439 & 416 \\ 35 & 77 & 330 & 6 & 17 & 500 & 12 & 16 & 807 & 11 & 31 & 42 & 16 & 15 & 12 & 17 & 4 & 85 \\ 37 & 76 & 336 & 11 & 132 & 22 & 12 & 18 & 430 & 11 & 12 & 48 & 12 & 22 & 20 & 91 & 14 & 48 & 87 \\ 37 & 71 & 336 & 11 & 126 & 528 & 17 & 72 & 23 & 30 & 15 & 12 & 14 & 87 & 13 & 14 & 127 & 14 & 11 & 14 & 14 & 14 \\ 37 & 71 & 336 & 13 & 12 & 22 & 10 & 11 & 12 & 48 & 42 & 12 & 22 & 40 & 11 & 12 & 48 & 40 & 40 & 41 & 42 \\ 37 & 71 & 336 & 13 & 12 & 22 & 10 & 11 & 12 & 48 & 41 & 12 & 28 & 51 & 65 & 78 & 81 & 48 & 87 & 77 & 44 & 41 & 12 & 14 & 42 & 42 & 42 & 42$	rost	UGU	1         225           1         200           1         200           1         200           1         200           1         200           1         200           1         200           1         200           1         200           1         200           1         200           1         200           1         200           1         200           1         200           4         6875	1         200           1         200           1         200           1         200           1         225           1         200           1         200           1         200           1         200           1         200           1         200           1         200           1         200           1         200           1         200           1         200           1         200           1         200           1         200	<b>G MIN</b> 1 200 1 200 1 200 1 200 1 200 1 200	NSI\	1         200           1         200           1         200           1         200           1         225           1         200           4         6875	1 200
	ER/I	STUS	23 5 36 7 34 6 28 6 23 4 27 6 24 6 27 7 33 6 25 5 27 6 19 6 <b>988 219</b>	$\begin{array}{cccccccccccccccccccccccccccccccccccc$	Field FG FG 31 6 23 6 30 5 30 5 33 6	/F GA	29 5 26 7 32 7 25 6 32 7 30 7 34 7 31 7 31 7 31 7 31 7 29 5 23 6 25 7 34 7 29 5 23 4 7 27 7 27 7 27 7 27 7 27 7 27 7 27 7	31 5
	PLAY	BRU	9 .390 9 .456 5 .523 7 .418 8 .479 4 .422 0 .400 1 .380 6 .500 6 .446 9 .391 5 .292 5 .450	0 .417 5 .467 1 .623 9 .522 9 .405 8 .379 7 .463 8 .466 7 .388 4 .422 1 .507 6 .579 6 .470 3 .356 7 .493	Goals         PCT           3         .492           0         .383           9         .508           6         .536           4         .516	MF-	8         .500           7         .338           3         .438           1         .410           7         .390           3         .411           7         .390           3         .411           0         .486           5         .467           7         .509           1         .316           2         .431           7         .509           1         .377           9         .376           2         .472           4         .392           3         .370           0         .386           6         .485           5         .412	9.525
423       12       17       10       5       23       33       16       12       13       4       16         301       16       22       18       18       18       19       1       10       12       13       4       16       4       16       4       16       4       16       4       16       4       16       4       16       4       16       4       16       4       16       4       16       4       16       4       16       4       4       16       4       4       16       4       16       4       16       4       16       4       16       4       16       4       16       4       16       4       16       4       16       4       16       4       16       4       16       4       16       4       16       4       16       4       4       4       16       4       16       4       16       4       4       16       4       4       4       4       4       4       4       4       4       4       4       4       4       4       4       4       4       4       4	ERS/	INSON	3 17 14 27 10 27 6 12 4 13 2 10 4 13 3 10 6 11 6 11 6 11 6 12 6 12	3 6 23 2 4 6 19 3 11 3 12 4 19 6 20 4 19 6 20 4 19 6 20 4 19 6 21 4 19 7 10 8 19 6 21 7 10 8 19 8 19 8 19 8 19 8 19 8 19 8 19 8 19	<b>3-Poir</b> <b>FG FG/</b> 7 12 7 13 2 (0 5 1 6 14	BY-C	3 10 9 22 2 10 5 11 5 11 5 11 5 11 5 11 5 11 7 12 7 21 7 12 11 22 4 11 2 11 2 11 2 11 2 11 13 21 4 11 13 21 4 11 13 21 4 11 14 49	3
$ \begin{array}{c} 1 & 1 & 1 & 0 & 0 & 3 & 2 & 5 & 30 & 1 & 18 & 6 & 13 & 4 & 16 & 15 & 26 & 826 & 0 & 24 & 26 & 15 & 0 & 16 & 8 & 19 & 1 & 80 & 13 & 14 & 16 & 475 & 14 & 16 & 475 & 14 & 16 & 40 & 21 & 16 & 8 & 19 & 1 & 80 & 13 & 14 & 16 & 475 & 14 & 16 & 40 & 21 & 16 & 8 & 19 & 1 & 80 & 13 & 14 & 16 & 475 & 14 & 16 & 40 & 21 & 16 & 8 & 19 & 1 & 80 & 13 & 16 & 2 & 17 & 5 & 17 & 12 & 17 & 5 & 12 & 17 & 5 & 14 & 16 & 6 & 22 & 28 & 17 & 5 & 17 & 47 & 17 & 17 & 10 & 18 & 8 & 83 & 11 & 17 & 10 & 16 & 18 & 3 & 83 & 11 & 17 & 30 & 22 & 9 & 17 & 4 & 77 & 17 & 27 & 27 & 5 & 15 & 27 & 42 & 12 & 21 & 4 & 13 & 5 & 15 & 27 & 42 & 12 & 17 & 4 & 15 & 18 & 10 & 10 & 0 & 00 & 10 & 10 & 12 & 17 & 28 & 215 & 12 & 0 & 44 & 00 & 12 & 72 & 28 & 515 & 0 & 14 & 0 & 40 & 0 & 13 & 12 & 16 & 17 & 12 & 18 & 0 & 11 & 12 & 0 & 11 & 12 & 0 & 11 & 12 & 0 & 11 & 12 & 0 & 11 & 12 & 0 & 11 & 12 & 0 & 11 & 12 & 0 & 11 & 12 & 0 & 11 & 12 & 0 & 11 & 12 & 0 & 11 & 12 & 0 & 11 & 12 & 0 & 11 & 12 & 0 & 14 & 0 & 24 & 0 & 0 & 0 & 0 & 0 & 0 & 0 & 0 & 0 & $	ADI	N H	7 .176 7 .519 7 .370 2 .500 3 .308 1 .182 6 .333 7 .235 1 .273 6 .250 1 .545 3 .333 1 .351	7 .429 3 .261 4 .500 9 .316 5 .200 2 .250 9 .222 9 .421 9 .211 7 .216 7 .280 3 .500 3 .500 3 .000 5 .200 3 .308	tt FG PCT 2 .583 3 .538 3 .538 3 .333 1 .455 4 .429	AM	300         300         300         310         200         310         200         310         2010         310         2010         310         2010         310         2010         310         2010         310         2010         310         310         2010         310	.429
7.00       3.23       3.01       1.1       1.0       9       1.3       4       7.0         2.83       3.23       2.81       1.2       2.81       1.3       2.6       1.3       4       7.0       1.3       4       7.0       1.4       1.4       1.0       2.82       1.2       2.81       1.1       1.1       1.1       1.1       1.1       1.1       1.1       1.1       1.1       2.2       2.1       1.1       1.1       1.1       2.2       2.1       1.1       1.1       1.1       1.1       1.1       1.1       1.1       1.1       1.1       1.1       2.2       2.1       1.1	MINIS	ARRIS	42 55 20 29 25 26 14 10 23 30 15 18 30 39 16 12 27 32 17 20 11 10 <b>614 78</b>	25 38 9 1 <sup>-</sup> 12 17 12 16 6 7 11 14 16 16 14 20 10 15 20 22 17 25 15 17 14 2 <sup>-</sup> 36 4 <sup>-</sup> 17 2 <sup>-</sup>	Free T FT FT/ 14 14 21 28 23 3° 17 28 17 2°	F ST/	7 11 18 22 14 15 22 14 15 15 22 14 15 12 16 12 16 12 16 12 16 12 16 14 12 12 16 12 16 12 16 12 12 14 12 12 16 12 16 14 12 12 16 14 12 16 18 12 16 16 18 19 22 11 12 12 16 16 18 19 22 10 16 11 12 10 21 10 21 10 16 11 12 10 21 10 21	12 1
5       23       23       11       13       4       7         5       23       23       16       22       6       13       4       7         16       22       26       6       12       23       73       14       6       6       7         17       23       20       22       9       17       4       77       14       10       11       12       13       14       10       10       10       10       10       10       10       10       10       10       10       10       10       10	TRA	\$JA	5 .764 5 .800 8 .893 6 .875 6 .639 8 .833 5 .857 7 .941 4 .833 2 .844 1 .810 6 .688 <b>5 .782</b>	8 .658 1 .818 7 .706 6 .750 7 .857 4 .786 9 .842 0 .700 3 .769 4 .783 3 .739 7 .823 1 .667 1 .878 1 .810	hrows         PCT           4 1.000         8 .750           1 .742         8 .607           1 .810         1		1 .636 2 .818 6 .875 2 .6822 7 .824 5 .800 6 .625 5 .800 6 .750 4 .857 2 .909 9 .737 8 .889 8 .883 6 .808 3 .826 2 .917 6 .769 4 .929 4 .788	7.706
	TION	ARR	6 11 5 6 8 11 8 12 6 10 11 17 <b>318</b>	9 12 12 7 13 12 11 5 11 8 6 9 12 15	<b>Re</b> <b>OFF</b> 9 15 6 6 10	ы	5 18 14 6 12 21 15 11 13 13 10 7 9 20 13 11 12 0 7 <b>397</b>	5
	N	ΥN	20 21 27 24 21 30 19 30 25 29 22 <b>800</b> 1	26 16 18 23 28 22 21 23 21 24 26 17 29 28 20	<b>bound</b> <b>DEF</b> 19 27 26 21 23	<u>s</u> -	23 28 16 22 29 17 27 31 29 27 30 21 25 18 30 23 18 27 26 785 1	
1/1       1/2	ME	McC.	26 32 30 29 32 38 31 36 35 40 39 <b>118</b>	35 28 30 30 41 34 32 28 32 32 32 32 32 32 33 40 35	TOT 28 42 32 27 33		28 46 30 28 41 38 42 42 40 40 28 34 30 37 33 37 33 <b>182</b>	30
13       6       13       4       77         13       6       13       6       13       6       13       6       14       6       4       77       6       3.4       1.6       4.10       Augustus         17       5       14       6       6       6       7.3       7.3       7.3       7.3       7.4       7.7       7.4       7.7       7.4       7.7       7.8       7.7       2.8       5.7       5.1       Augustus         23       6       18       2.7       7.3       7.3       2.8       7.5       7.4       Augustus         23       6       18       2.7       7.3       7.4       7.4       7.4       7.4       7.4       7.4       7.4       7.4       7.4       7.4       4.4       4.00       1.7       7.8       7.2       7.5       7.4       4.4	DIA	ARV	5 25 26 14 13 13 13 13 13 19 12 17 15 <b>565</b>	17 21 19 20 23 11 17 13 16 12 21 18 16 14 20	19 14 19 18 19		16 18 21 12 20 20 16 21 25 19 20 17 11 29 22 14 24 30 5 <b>56</b>	17
6       13       4       7/7       Jun 22       SEA       W78-76       3-4       1-6       4-10       Augustus         5       14       6       67       Jun 29       @SAN       W77-66       3-4       2-6       5-10       Augustus         5       14       6       67       Jul 3       PHO       L79-95       3-5       2-7       5-11       Augustus         9       17       4       77       Jul 3       PHO       L79-95       3-7       2-9       5-16       Augustus         10       10       277       3-1       Augustus       Jul 10       @WASL 83-91(0T)       3-7       2-8       5-15       Augustus         11       24       3       78       Jul 20       @WASL 87-91(0T)       3-8       2-10       5-16       Augustus         12       24       3       78       Jul 27       LA       W85-76       4-9       2-11       5-20       Augustus         12       24       3       74       14       80       Jul 27       LA       W85-76       4-9       2-11       5-20       Augustus         238       561       95       2636       7.0 <td< td=""><th></th><th>/ILLI</th><td>25 16 15 17 15 16 22 18 16 16 22 12 645</td><td>28 19 17 13 15 19 21 22 17 13 23 17 22 19 16</td><td>25 32 22 22 21</td><td></td><td>21 22 18 17 30 22 19 35 21 23 15 25 19 27 13 22 26 19 15 713</td><td>18</td></td<>		/ILLI	25 16 15 17 15 16 22 18 16 16 22 12 645	28 19 17 13 15 19 21 22 17 13 23 17 22 19 16	25 32 22 22 21		21 22 18 17 30 22 19 35 21 23 15 25 19 27 13 22 26 19 15 713	18
13       4       17       3       68       Jun 22       SEA       W 77-66       3.4       2-6       5-10       Augustus         13       180       Jul 1       90 SAN       W 77-66       3.4       2-7       5-11       Augustus         14       6       67       Jul 3       PHO       L79-95       3-5       2-7       5-12       Augustus         15       2       79       Jul 10       @WASL 83-91 (0T)       3-7       2-8       5-15       Augustus         16       2       79       Jul 12       @WASL 83-91 (0T)       3-7       2-8       5-15       Augustus         17       4       85       Jul 22       @WASL 83-91 (0T)       3-7       2-7       5-14       Augustus         18       2       79       Jul 12       @WASL 83-91 (0T)       3-8       2-11       5-19       Augustus         17       4       85       Jul 22       @PHO       L79-10       3-14       9-24       Augustus         16       7       81       Aug 2       @PHO       L93-106       3-8       2-11       5-19       Augustus         16       7       81       Aug 2       @SAC	201	ΕL	21 5 10 10 12 12 9 3 7 7 8 7 7 8 7 279	1 8 4 10 8 7 8 3 7 15 13 11 9 13 8	4 4 10 5 7		7 6 8 5 6 9 3 7 4 6 12 10 8 3 9 5 4 12 238	6
4       77       Jun 22       SEA       W78-76       3-4       1-6       4-10       Augustus         6       67       Jul 3       PHO       L79-95       3-5       2-7       5-11       Augustus         4       77       Jul 8       HOU       L79-95       3-5       2-7       5-12       Augustus         79       Jul 8       HOU       L77-97       3-7       2-7       5-14       Augustus         3       93       Jul 10       @WASL 83-91 (OT)       3-7       2-7       5-16       Augustus         3       93       Jul 12       @HOU       L77-87       3-7       2-9       5-16       Augustus         3       93       Jul 12       @HOU       L77-87       3-7       2-9       5-16       Augustus         3       78       Jul 20       WASL 87-91 (OT)       3-8       2-11       5-18       Augustus         4       85       Jul 20       WASL 87-91 (OT)       3-9       2-10       2-4       Augustus         5       76       Jul 22       @PHO       L79-103       3-9       2-11       2-24       Augustus         6       85       Aug 2       @NT-4	25	M(	20 11 14 17 21 18 20 7 16 20 17 21 <b>529</b>	12 12 17 11 21 13 14 12 14 13 23 11 13 15	13 21 15 16 12		21 23 19 14 18 17 16 32 19 18 17 24 21 13 6 14 13 6 14 14 18 5 <b>61</b>	13
$\frac{76}{76}$ Jun 22       SEA       W 77-66       3-4       1-6       4-10       Augustus $30$ Jul 1       @SAA       L68-76       3-4       2-7       5-11       Augustus $31$ Jul 6       SAC       L80-85       3-6       2-7       5-12       Augustus $31$ Jul 6       SAC       L80-85       3-6       2-7       5-13       Augustus $77$ Jul 8       HOU       L67-79       3-7       2-7       5-14       Augustus $79$ Jul 10       @WASL 83-91 (0T)       3-7       2-8       5-15       Abrosime $79$ Jul 12       @HOU       L77-87       3-7       2-9       5-16       Augustus $79$ Jul 25       PHO       L93-106       3-8       2-11       5-20       Augustus $77$ Jul 25       PHO       L93-106       3-8       2-11       5-20       Augustus $30$ Jul 29       @SAC       W78-76       4-9       2-11       6-20       Augustus $30$ Jul 29       @SAC       W78-76       4-9       2-11       5-20       Augustus	EAS	OOR	5 7 3 3 1 1 5 2 6 <b>147</b> 2	3 5 8 4 3 3 4 5 1 2 6 3 5 8 2	4 3 6 11 5		·3316342132431524037 <b>5</b> <b>95</b>	4
Jun 22       SEA       W 77-66       3-4       1-6       4-10       Augustus         Jul 1       @SAN       W 77-66       3-4       2-6       5-10       Augustus         Jul 1       @SAC       L 68-76       3-6       2-7       5-11       Augustus         Jul 3       PHO       L 79-95       3-5       2-7       5-14       Augustus         Jul 10       @WASL 83-91 (0T)       3-7       2-8       5-15       Abrosimo         Jul 12       @HOU       L 77-87       3-7       2-9       5-16       Augustus         Jul 20       WASL 87-91 (0T)       3-8       2-10       5-17       Augustus         Jul 22       @HOU       L 77-80       4-7       2-14       Augustus         Jul 22       @HOU       L 77-80       4-10       3-12       7-21       Augustus         Jul 29       @SAC       W 76-67       4-9       3-12       7-21       Augustus         Jul 212       @LA       L 80-89       5-10       3-13       8-23       Augustus         Jul 20       @SAC       W 77-76       6-10       3-14       9-24       Abrosimo         Aug 14       @SEA       L 67-81	50N	RE	91 106 103 76 73 71 80 74 89 81 77 55 2752	78 85 90 73 58 80 76 66 76 95 85 79 91 87	83 74 85 82 89		68 79 80 67 83 79 87 93 79 85 78 66 77 95 80 67 87 87 87 87 87 82	77
Jun 22       SEA       W 78-76       3-4       1-6       4-10       Augustus         Jul 1       @SAC       L68-76       3-4       2-6       5-10       Augustus         Jul 3       PHO       L79-95       3-5       2-7       5-12       Augustus         Jul 6       SAC       L80-85       3-6       2-7       5-13       Augustus         Jul 6       SAC       L80-85       3-6       2-7       5-14       Augustus         Jul 10       @WASL 83-91 (0T)       3-7       2-8       5-15       Abrosima         Jul 12       @HOU       L77-87       3-7       2-9       5-16       Augustus         Jul 22       @PHO       L93-106       3-8       2-11       5-10       Augustus         Jul 22       @PHO       L79-103       3-9       2-11       5-20       Augustus         Jul 29       @SAC       W78-73       4-9       3-11       7-20       Augustus         Jul 29       @SAC       W78-76       4-9       2-11       6-20       Augustus         Jul 29       @SAC       L67-81       5-10       3-14       8-24       Augustus         Aug 12       @LA       L8	20	M. MO						
SEA       W78-76       3-4       1-6       4-10       Augustus         @SAA       W77-66       3-4       2-6       5-10       Augustus         @SAC       L68-76       3-4       2-7       5-11       Augustus         PH0       L79-95       3-5       2-7       5-12       Augustus         @WASL 83-91 (0T)       3-7       2-8       5-15       Abrosimo         @WOSL 83-91 (0T)       3-7       2-9       5-16       Augustus         @WASL 87-91 (0T)       3-7       2-9       5-16       Augustus         @CON       L79-84       3-7       2-10       5-17       Augustus         @PH0       L93-106       3-8       2-11       5-10       Augustus         @PH0       L93-106       3-8       2-11       5-20       Augustus         @ABC       W78-73       4-9       3-11       7-20       Augustus         SA       W85-76       4-9       3-11       7-20       Augustus         SA       W0       L77-80       4-10       3-12       7-22       Augustus         SEA       W95-74       5-10       3-13       8-23       Augustus       5-10       3-13	012 PL	ORE	At Sta 2nd Qt 3rd Qt	MONT May June July Aug.	OVERA		Jun 29 Jul 1 Jul 3 Jul 6 Jul 8 Jul 10 Jul 12 Jul 12 Jul 20 Jul 22 Jul 25 Jul 27 Jul 29 Aug 2 Aug 4 Aug 7 Aug 12	
W 78-76       3-4       1-6       4-10       Augustus         W 77-66       3-4       2-6       5-10       Augustus         L 68-76       3-4       2-7       5-11       Augustus         L 79-95       3-5       2-7       5-11       Augustus         L 80-86       3-6       2-7       5-11       Augustus         L 67-79       3-7       2-7       5-13       Augustus         B3-91 (0T)       3-7       2-9       5-16       Augustus         L 77-87       3-7       2-9       5-17       Augustus         L 79-103       3-8       2-11       5-10       Augustus         L 79-103       3-8       2-11       5-20       Augustus         L 93-106       3-8       2-11       5-20       Augustus         L 79-103       3-9       2-11       5-20       Augustus         L 66-71       4-9       3-12       7-21       Augustus         L 66-71       4-9       3-12       7-22       Augustus         L 67-81       5-10       3-14       8-24       Augustus         L 67-81       5-10       3-14       8-24       Augustus         L 67-81	AYOF	PETER	rt Of: T Ahead: Behind: Tied: T Ahead Behind Tied T Ahead Behind Behind	ERN 8- H W 0- 5- 2- 3- NS 1	<b>RECO</b>		©SAN ©SAC PHO SAC HOU ©WASL ©HOU ©CON WASL ©PHO PHO CAC ©SAC ©NY HOU SEA ©CAS ©	WOAN CEA
6       3-4       1-6       4-10       Augustus         6       3-4       2-6       5-10       Augustus         5       3-6       2-7       5-11       Augustus         5       3-6       2-7       5-13       Augustus         5       3-6       2-7       5-14       Augustus         7       3-7       2-8       5-15       Abrosimo         7       3-7       2-9       5-16       Augustus         7       3-7       2-10       5-17       Augustus         6       3-8       2-11       5-19       Augustus         6       3-8       2-11       5-20       Augustus         6       4-9       2-11       6-20       Augustus         6       4-9       3-12       7-21       Augustus         9       5-10       3-12       7-22       Augustus         9       5-10       3-13       8-23       Augustus         1       5-10       3-14       8-24       Abrosimo         5       7-10       3-14       1-2       2-4       Abrosimo         5       6       7       8       10       1	FS	S R	2 1	-14 -5 -5 -10 -4 <b>2 3 4</b>	<b>RD H</b> -24		W 77-6 L 68-7 L 79-9 L 80-8 L 67-7 83-91 (0 L 77-8 87-91 (0 L 93-10 U 93-10 U 93-10 U 93-10 U 93-10 U 79-10 W 85-7 W 78-7 L 66-7 L 77-8 W 95-7 U 80-8 L 67-8	
1-6       4-10       Augustus         2-6       5-10       Augustus         2-7       5-11       Augustus         2-7       5-12       Augustus         2-7       5-13       Augustus         2-7       5-14       Augustus         2-8       5-15       Abrosimo         2-9       5-16       Augustus         2-10       5-17       Augustus         2-11       5-20       Augustus         2-11       5-20       Augustus         2-11       5-20       Augustus         3-12       7-22       Augustus         3-12       7-22       Augustus         3-12       7-22       Augustus         3-12       7-22       Augustus         3-12       8-23       Augustus         3-14       9-24       Abrosimo         3-14       9-24       Abrosimo         3-14       9-24       Abrosimo         3-14       9-24       Abrosimo         3-14       10-2       1-2         3-8       Long:       Last:         ENSE       7-24       3-0         8       9       10	HIST	ODGE	6-3 4-18 0-3 8-2 2-22 0-0 9-2 0-22	5-6 3 <b>OFFE</b> 70+ 70+ 70+ 70+ 70+ 70+ 70+ 70+	<b>OME RO</b> A 7-10 3-			
4-10 Augustus 5-10 Augustus 5-11 Augustus 5-12 Augustus 5-13 Augustus 5-13 Augustus 5-14 Augustus 5-15 Abrosimo 5-16 Augustus 5-17 Augustus 5-20 Augustus 5-20 Augustus 5-20 Augustus 5-20 Augustus 7-21 Augustus 8-22 Augustus 8-22 Augustus 8-23 Augustus 8-24 Augustus 9-24 Abrosimo 10-24 Mann-19 V 07 TEAM -2 -2 Long: Last: vs. OPP .500+ 8-10 .500< 2-13 10 11 12 13 1 1 ALL HOM 4 1 1 ALL HOM 4-2 -3-8 1-1 0-0 0-1 0-0 0-1 0-0 0-0 0-1 0-0 0-0	ORY	RS	OVER	3-8 10-17 0-7 <b>3NSE</b> 7-24 3-0 <b>8 9 1</b>	<b>AD 0</b> 14 1-		2-6 2-7 2-7 2-7 2-8 2-9 2-10 2-10 2-10 2-11 2-11 2-11 3-11 3-12 3-12 3-12 3-13 3-14	
Augustus Augustus Augustus Augustus Augustus Abrosimo Augustus Aug	RE	WHA	ALL 4-2 3-8 0-0 5-1 2-9 0-0 6-2 0-8	vs. ( .500 .500	<b>)T</b> -2		$\begin{array}{c} 5\text{-10} \\ 5\text{-11} \\ 5\text{-12} \\ 5\text{-13} \\ 5\text{-14} \\ 5\text{-15} \\ 5\text{-16} \\ 5\text{-17} \\ 5\text{-16} \\ 5\text{-17} \\ 5\text{-18} \\ 5\text{-19} \\ 5\text{-20} \\ 6\text{-20} \\ 7\text{-20} \\ 7\text{-22} \\ 8\text{-22} \\ 8\text{-22} \\ 8\text{-23} \\ 8\text{-24} \end{array}$	
	COR	ALEN	<b>HOM</b> 2- 1-1 0-	Last: <b>OPP</b> + 8-10 < 2-13	TEAM	Abrosimo Mann-19	Augustus Augustus Augustus Augustus Augustus Augustus Abrosimo Augustus Augustus Augustus Augustus Augustus Augustus Augustus Augustus Augustus Augustus Augustus Augustus Augustus Augustus Augustus Augustus Augustus	


200	)7 Da	ay-By-l	Dav							
Date	Opp	Score			Total	High Scoring	High Rebounds	High Assists	Opponent Scoring	Atten.
May 19	@IND	L 64-83	0-0	0-1	0-1	Augustus-16	Ohlde-9	Ohlde-2	White-17	9,210
May 20	SAC	L 64-74	0-1	0-1	0-2	Augustus-28	Mann-5	Mann-3	Lawson-19	9,831
May 22	@DET	L 75-85	0-1	0-2	0-3	Augustus-19	Harding-7	Harding-6	Nolan-21	7,421
May 25	CHI	L 77-82	0-2	0-2	0-4	Augustus-31	Stansbury-13	Harding-9	Dupree-25	4,891
May 29	IND	L 75-89	0-3	0-2	0-5	Augustus-23	Abrosimova-6	Harding-6	Catchings-21	6,238
Jun 1	NY	L 60-70	0-4	0-2	0-6	Augustus-18	Murphy-12	3 Tied-2	Kraayeveld-21	6,563
Jun 3	@CHI	L 72-78	0-4	0-3	0-7	Augustus-23	Stansbury-11	Harding-5	Dupree-20	3,477
Jun 5	@PHO	W 90-85	0-4	1-3	1-7	Augustus-22	Ohlde-13	3 Tied-3	Ta. Smith-24	6,378
Jun 8	@LA	L 87-90	0-4	1-4	1-8	Augustus-28	Abrosimova-6	3 Tied-3	McWilliams-Frank-2	8,962
Jun 9	@SEA	L 76-90	0-4	1-5	1-9	Abrosimova-15	Augustus-6	4 Tied with-3	Jackson-30	8,105
Jun 13	CONV	N 77-73 (OT)	1-4	1-5	2-9	Augustus-28	Ohlde-8	Abrosimova-6	Jones-22	9,382
Jun 16	LA	W 83-58	2-4	1-5	3-9	Mann-16	3 Tied-5	Abrosimova-6	L. Thomas-13	5,801
Jun 20	@SAN	L 73-80	2-4	1-6	3-10	Augustus-27	Mann/Ohlde-7	Harding-4	Young-24	4,070
Jun 22	SEA	W 78-76	3-4	1-6	4-10	Augustus-23	3 Tied-7	Harding-5	Bird-25	6,482
Jun 29	@SAN	W 77-66	3-4	2-6	5-10	Augustus-29	Augustus-9	Quinn/Ohlde-4	Young-17	7,627
Jul 1	@SAC	L 68-76	3-4	2-7	5-11	Augustus-22	Ohlde-9	Jacobs-5	Brunson-17	7,563
Jul 3	PHO	L 79-95	3-5	2-7	5-12	Augustus-16	Augustus-8	Abrosimova-6	Taylor-26	7,949
Jul 6	SAC	L 80-85	3-6	2-7	5-13	Augustus-23	Ohlde-8	Jacobs-5	Powell-21	5,061
Jul 8	HOU	L 67-79	3-7	2-7	5-14	Augustus-22	Ohlde-8	Harding-4	Thompson-23	5,741
Jul 10		. 83-91 (OT)	3-7	2-8	5-15	Abrosimova-20	Augustus/Abrosimova-7	Harding-5	Sanford-25	6,147
Jul 12	@HOU	L 77-87	3-7	2-9	5-16	Augustus-24	3 Tied-6	Quinn-9	Snow-24	13,218
Jul 17	@CON	L 79-84	3-7	2-10	5-17	Augustus-24	Ohlde/Stansbury-7	Quinn-7	Douglas-22	8,253
Jul 20		. 87-91 (OT)	3-8	2-10	5-18	Augustus-33	Stansbury-9	Augustus-6	Currie-18	5,771
Jul 22	@PH0	L 93-106	3-8	2-11	5-19	Augustus-23	Abrosimova/Ohlde-8	Quinn-9	Taylor-28	6,602
Jul 25	PHO	L 79-103	3-9	2-11	5-20	Augustus/Stansbury-13	Ohlde-11	Quinn/Ohlde-6	Taylor-30	13,004
Jul 27	LA	W 85-76	4-9	2-11	6-20	Augustus/Abrosimova-23	Ohlde-12	Quinn-9	Mabika-14	6,624
Jul 29	@SAC	W 78-73	4-9	3-11	7-20	Augustus-39	Murphy/Stansbury-6	Quinn-8	Powell-29	7,477
Aug 2	@NY	L 66-71	4-9	3-12	7-21	Augustus-17	Quinn-6	Quinn-8	Kraayeveld-16	9,233
Aug 4	HOU	L 77-80	4-10	3-12	7-22	Augustus-24	Ress/Stansbury-6	Quinn-4	Thompson-26	7,462
Aug 7	SEA	W 95-74	5-10	3-12	8-22	Augustus-21	Ohlde/Stansbury-7	Quinn-8	Lennox-16	5,018
Aug 12	@LA	L 80-89	5-10	3-13	8-23	Augustus-28	Abrosimova-8	Quinn-9	L. Thomas-23	9,938
Aug 14	@SEA	L 67-81	5-10	3-14	8-24	Augustus-28	Ohlde-8	Quinn-7	Jackson-18	8,144
Aug 16	DET	W 87-77	6-10	3-14	9-24	Abrosimova-25	Ohlde-9	Quinn-8	Latta-15	5,318
Aug 19	SAN	W 81-55	7-10	3-14	10-24	Mann-19	Raymond-11	Quinn-14	Crossley-20	7,377

OVERALL EASTERN WESTERN	RECORD 10-24 2-10 8-14	7-1 2-	0 3 -4	<b>)AD</b> -14 0-6 3-8	<b>0T</b> 1-2 1-2		L	Long: Last:	V V L V	<b>NING</b> <b>VER</b> Vin-2 Vin-2 .oss-1 Vin: 0 .oss: 0	0 8/19	vs S	AN 8	1-55	;	\ \ L		3				-				2 SA( @ SE	
<b>MONTH</b> May June July Aug.	<b>W/L</b> 0-5 5-5 2-10 3-4		70+ 70< <b>DEF</b> 70+	ENSE 10-7 0-7 ENSE 7-24 3-0	17	<b>vs.</b> .500 .500	+ 8	-10	17 11 6,	<b>DME /</b> 7 Gan 18,513 971 / 3,004	nes 3 To Avera	tal age	NCE														
MARGINS Won By: Lost by:	1	<b>3 4 5</b> 1 2 2 1 4	<b>67</b> 11	89 1 21	10 10 1 1 4	<b>11</b> 1	<b>12</b> 1	<b>13</b> 1	14 3	15	<b>16</b> 1	17	18	<b>19</b> 1	20	<b>21</b> 1	22	23	<b>24</b> 1	<b>25</b> 1	<b>26</b> 1	27	28	29	30+		
3rd Qtr A 4th Qtr A	: Behind: Tied: Sehind Behind Tied Sehind Behind	4- 0 8 2- 0 9	6-3 18 )-3 3-2 22 )-0 )-2 22	OV	ERALI 4-2 3-8 0-0 5-1 2-9 0-0 6-2 0-8	2 3 ) 1 9 ) 2		1- 0 3 0- 0	-1 -3 -1 13 -0 -0		45-4 50-4 55-4	<b>0AD</b> 44% 49% 54% 59% 60%			FG% 4-19 4-4 2-1 0-0 0-0	) 1   )	01	3 0 0	LL 3-1 9-0 9-0		0	ME F -10 1-3 2-1 0-0 0-0	ROAD				
	ïed		-0		1-0				-0																		

SCHEDULE TABLE OF CONTENTS 2013 ROSTER PLAYERS ADMINISTRATION HISTORY RECORDS PLAYOFFS PRESEASON OPPONENTS WNBA COMMUNITY 2012 SEASON 2012 PLAYOFES

# MINNESOTALYNX **MEDIA GUIDE**

### TEAM ROSTER 2006



No.	Player	Pos	Ht	Wt	Birthdate	College	Yrs
25	Svetlana Abrosimova	F	6-2	169	07/09/80	Connecticut '01	5
33	Seimone Augustus	G	6-0	179	04/30/84	Louisiana State '06	R
5	Megan Duffy	G	5-7	135	07/13/84	Notre Dame '06	R
55	Vanessa Hayden	С	6-4	235	06/05/82	Florida '04	2
23	Amber Jacobs	G	5-8	150	06/29/82	Boston College '04	2
13	Chandi Jones	G	5-11	154	03/25/82	Houston '04	2
1	Tynesha Lewis	G	5-10	150	05/08/79	North Carolina State '01	5
44	Kristen Mann	F	6-2	180	08/10/83	UC Santa Barbara '05	1
3	Nicole Ohlde	F	6-5	185	03/13/82	Kansas State '04	2
10	Shona Thorburn	G	5-10	149	08/07/82	Utah '06	R
34	Adrian Williams	F	6-4	172	02/15/77	Southern California '99	5
20	Tamika Williams	F	6-2	200	04/12/80	Connecticut '02	4

Head Coach: Carolyn Jenkins (California-Berkeley) Assistant Coach: Jim Lewis (West Virginia)

#### 2006 Starting Lineups

Game #s	Forward	Forward	Center	Guard	Guard	Rec
1-2, 15	Mann	Ohlde T. Williams	Hayden	Jacobs	Augustus	0-3 10-19
3-13, 16-33 14	Mann Abrosimova	T. Williams	Ohlde Ohlde	Jacobs Jacobs	Augustus Augustus	0-1
34	Abrosimova	Mann	Ohlde	Jacobs	Augustus	0-1

#### 2006 Final Statistics

					Field Go	als	3	-Point	FG	Fre	e Thr	ows	F	Reboun	ds									
PLAYER	G	GS	MIN	FG	FGA	PCT	FG	FGA	PCT	FT	FTA	PCT	0FF	DEF	TOT	AST	PF	DQ	STL	<b>TO</b>	BLK	PTS	AVG	
Augustus	34	34	1124	283	620	.456	30	85	.353	148	165	.897	15	113	128	50	58	0	21	71	18	744	21.9	
Ohlde	34	34	870	120	265	.453	0	1	.000	87	131	.664	61	129	190	54	99	0	20	74	25	327	9.6	
Jacobs	34	34	861	96	214	.449	40	102	.392	47	57	.825	17	73	90	115	71	0	26	90	2	279	8.2	
Abrosimova	34	2	724	99	241	.411	24	65	.369	41	62	.661	44	62	106	54	66	0	34	61	1	263	7.7	
Mann	33	33	894	92	238	.387	36	96	.375	25	34	.735	23	90	113	94	71	0	19	50	7	245	7.4	
Hayden	33	3	424	68	169	.402	0	0	.000	41	66	.621	41	74	115	19	118	2	6	44	44	177	5.4	
A. Williams	32	0	488	60	134	.448	0	1	.000	37	69	.536	40	109	149	8	60	1	25	19	8	157	4.9	
T. Williams	31	30	672	65	147	.442	1	9	.111	16	36	.444	73	101	174	21	44	0	16	37	1	147	4.7	
Duffy	31	0	387	33	92	.359	12	37	.324	27	39	.692	10	19	29	36	37	0	9	24	0	105	3.4	
Jones	6	0	38	5	9	.556	3	4	.750	4	4	.000	2	3	5	3	3	0	1	2	0	17	2.8	
Lewis	19	0	202	19	55	.345	1	11	.091	7	10	.700	10	17	27	18	16	0	12	16	5	46	2.4	
Thorburn	22	0	141	5	27	.185	1	8	.125	5	8	.625	4	14	18	19	11	0	4	14	2	16	0.8	
LYNX	34		6825	945	2211	.427	148	419	.353	485	681	.712	340	804	1144	491	654	3	193	530	113	2523	74.2	
OPPONENTS	34		6825	1004	2314	.434	179	542	.330	548	719	.762	372	832	1204	625	633	4	308	438	124	2735	80.4	
		S	ingle-G	ame H	ighs					Av	erage	Per G	ame			Care	er Hi	ghs	(C=S	et, T=	=Tied 1	This Se	eason)	
PLAYER	MIN	REB	AST	ST	TO B	L PTS		MI	N REE	B AS	а з	STL	<b>TO</b>	BLK I	PTS		FG	FG/	A F	TF	TA RE	B AS	T PTS	
Augustus	39	8	5	2	6	3 32		33.	1 3.8	B 1.	.5	0.6	2.1	0.5 2	1.9		13C	280	C 14	C 1	5C 8	3C 5	C 32C	
	40		•	•	~ .	- 05		05			~	~ ~	~ ~	07	<u> </u>		~~	10		~			0 050	

Augustus	39	8	5	2	6	3	32	33.1	3.8	1.5	0.6	2.1	0.5	21.9	13C	28C	14C	15C	8C	5C	32C
Ohlde	43	14	8	3	6	5	25	25.6	5.6	1.6	0.6	2.2	0.7	9.6	9C	18T	10	14	14C	8C	25C
Jacobs	35	7	9	4	6	1	24	25.3	2.6	3.4	0.8	2.6	0.1	8.2	7C	11C	7C	9C	7C	9C	24C
Abrosimova	32	9	5	3	5	1	21	21.3	3.1	1.6	1.0	1.8	0.0	7.7	10	23	12	18	15	9	27
Mann	41	9	8	3	7	1	19	27.1	3.4	2.8	0.6	1.5	0.2	7.4	7C	12C	4C	4T	9T	8C	19C
Hayden	28	9	3	2	4	4	18	12.8	3.5	0.6	0.2	1.3	1.3	5.4	8T	18	5T	8C	11	3C	18T
A. Williams	28	13	2	4	2	1	13	15.3	4.7	0.3	0.8	0.6	0.3	4.9	9	18	8	9C	16	4	20
T. Williams	31	13	2	2	6	1	12	21.7	5.6	0.7	0.5	1.2	0.0	4.7	9	15	8	11	14	5	22
Duffy	29	3	5	1	3	0	13	12.5	0.9	1.2	0.3	0.8	0.0	3.4	3C	8C	5C	8C	3C	5C	13C
Jones	9	2	1	1	1	0	6	6.3	0.8	0.5	0.2	0.3	0.0	2.8	7	17	5	8	7	6	17
Lewis	25	4	5	3	4	3	10	10.6	1.4	0.9	0.6	0.8	0.3	2.4	6	13	5	6	8	5C	19
Thorburn	20	4	7	1	2	1	3	6.4	0.9	0.9	0.2	0.7	0.1	0.8	1C	4C	3C	4C	4C	7C	3C
LYNX	225	49	29	11	24	9	114	200.7	33.6	14.4	5.7	15.6	3.3	74.2	39C	78C	37	45	<b>49C</b>	2901	14C
OPPONENTS	225	56	28	16	17	7	99	200.7	35.4	18.4	9.1	12.9	3.6	80.4	37C	83T	31	37	56C	28C	100

AUGUSTUS BRUNSON HARRIS JARRY McCARVILLE L. MOORE M. MOORE PETERS RODGERS WHALEN WRIGHT ADDITIONAL RIGHTS

65

### **TEAM STATISTICS**

20	06 OF	FE	ΞN	ISI\	/E (	SAN	ΛE-	ΒY	'-G	AM	IE S	TA	TIS	STIC	cs.							
					F	ield Go	als	3.	-Point	FG	Fre	e Thi	ows	1	Rebou	nds						
Date	Opponent	W/I	LG	MIN	FG	FGA	PCT	FG	FGA	PCT	FT	FTA	PCT	OFF	DEF	TOT	AST	PF	STL	TO	BLK	PTS
M23	CON	L	1	200	27	74	.365	3	13	.231	12	15	.800	15	26	41	15	21	4	12	4	69
M24	@DET	L	1	200	26	65	.400	5	13	.385	12	17	.706	10	17	27	9	21	7	14	5	69
M27	@WAS	L	1	200	24	53	.453	8	14	.571	19	33	.576	9	20	29	16	18	8	25	4	75
M31	LA	W	1	200	39	70	.557	15	22	.682	21	29	.724	14	27	41	29	27	7	10	2	114
Jn2	IND	W	1	200	33	62	.532	7	12	.583	19	26	.731	8	17	25	28	15	7	13	3	92
Jn4	@HOU	L	1	200	24	64	.375	2	11	.182	12	13	.923	6	22	28	10	22	5	19	1	62
Jn9	@SA	W	1	200	30	69	.435	5	9	.556	21	28	.750	18	31	49	11	17	5	16	3	86
Jn11	HOU	W	1	200	36	73	.493	1	9	.111	2	3	.667	8	28	36	22	13	8	12	2	75
Jn14	SEA	L	1	200	27	61	.443	5	13	.385	7	12	.583	6	20	26	15	21	11	19	2	66
Jn16	@SA	L	1	200	21	72	.292	1	9	.111	17	25	.680	13	26	39	7	21	8	11	5	60
Jn18	PHO	W	1	200	36	71	.507	3	9	.333	19	28	.679	14	29	43	18	21	6	18	2	94
Jn22	@CON	L	1	200	28	78	.359	2	10	.200	4	5	.800	9	22	31	16	17	4	6	2	62
Jn24	NY	L	1	200	29	71	.408	10	21	.476	15	21	.714	11	21	32	12	18	2	8	3	83
Jn28	@PH0	L	1	200	32	71	.451	2	16	.125	12	17	.706	11	21	32	15	20	6	16	0	78
Jn29	@SAC	L	1	200	30	68	.441	7	15	.467	11	15	.733	14	18	32	13	27	5	20	6	78
Jy1	@SEA	L	1	200	25	65	.385	5	11	.455	20	27	.741	7	18	25	14	21	6	12	2	75
Jy5	WAS	W	1	200	28	61	.459	5	13	.385	23	31	.742	8	27	35	15	13	7	14	2	84
Jy7	DET	L	1	200	28	63	.444	3	11	.273	21	33	.636	11	16	27	13	21	8	15	4	80
Jy9	SA	W	1	200	30	66	.455	4	10	.400	21	25	.840	9	19	28	13	16	8	7	2	85
Jy16	LA	L	1	200	29	59	.492	3	11	.273	17	26	.654	9	21	30	17	18	4	18	6	78
Jy19	CHI	W	1	200	34	67	.507	7	13	.538	15	23	.652	10	29	39	18	16	4	19	5	90
Jy20	@HOU	L	1	200	21	56	.375	3	10	.300	10	16	.625	6	19	25	15	21	7	17	2	55
Jy22	SAC	L	1	200	23	51	.451	0	7	.000	13	15	.867	8	18	26	11	24	5	24	3	59
Jy25	@CHA	W	1	200	29	66	.439	3	8	.375	9	12	.750	11	31	42	13	22	5	19	9	70
Jy27	CHA	L	1	200	26	58	.448	3	8	.375	13	17	.765	4	27	31	14	22	4	24	8	68
Jy28	@CHI	L	1	200	25	59	.424	3	9	.333	12	16	.750	11	20	31	11	25	4	16	2	65
Jy30	@NY	L	1	200	21	63	.333	5	19	.263	22	25	.880	10	24	34	4	21	5	16	3	69
A1	SEA	L	1	200	31	64	.484	4	12	.333	9	14	.643	8	20	28	17	15	9	11	2	75
A3	@IND	L	1	200	24	55	.436	2	8	.250	9	15	.600	7	30	37	15	23	6	24	4	59
A4	HOU	L	1	225	25	71	.352	5	12	.417	18	26	.692	14	30	44	16	16	2	15	6	73
A6	SA	W	1	200	34	69	.493	7	17	.412	7	13	.538	9	37	46	19	17	4	16	1	82
A8	@PH0	L	1	200	24	76	.316	6	22	.273	14	25	.560	20	23	43	7	17	2	15	1	68
A10	@SAC	L	1	200	22	59	.373	2	13	.154	20	22	.909	5	26	31	11	15	6	14	3	66
A13	@LA	L	1	200	24	61	.393	2	9	.222	9	13	.692	7	24	31	12	12	4	15	4	59
	on Totals			6825	945		.427		419	.353		681	.712	340		1144	491	654	193	530		2523
Seaso	on Averages	;	2	200.7	27.8	65.0		4.4	12.3		14.3	20.0		10.0	23.6	33.6	14.4	19.2	5.7	15.6	3.3	74.2

YNX FIFTEE

200	6 Da	ay-By-	Day					
Date	Opp	Score	Home	Road	Total	High Scoring	High Rebounds	High Assists
May 23	CON	L 69- 81	0-1	0-0	0-1	Augustus-21	Hayden-7	Jacobs-9
May 24	@DET	L 69- 78	0-1	0-1	0-2	Augustus-15	Hayden/A. Williams-5	Abrosimova-3
May 27	@WAS	L 75- 90	0-1	0-2	0-3	Augustus-23	A. Williams-7	Jacobs-5
May 31	LA	W 114-71	1-1	0-2	1-3	Augustus-26	T. Williams-10	Thorburn-7
Jun 2	IND	W 92- 87	2-1	0-2	2-3	Augustus-31	Ohlde-14	Ohlde-8
Jun 4	@HOU	L 62- 85	2-1	0-3	2-4	Augustus-20	Ohlde-6	Jacobs-3
Jun 9	@SAN	W 86-79	2-1	1-3	3-4	Augustus-27	Ohlde-12	Jacobs-4
Jun 11	HOU	W 75- 62	3-1	1-3	4-4	Augustus-19	Ohlde-8	Mann-8
Jun 14	SEA	L 66- 74	3-2	1-3	4-5	Augustus-32	T. Williams-6	Jacobs-6
Jun 16	@SAN	L 60- 90	3-2	1-4	4-6	3 Tied-10	A. Williams-7	Mann-2
Jun 18	PHO	W 94- 82	4-2	1-4	5-6	Augustus-32	T. Williams-12	Jacobs-6
Jun 22	@CON	L 62- 79	4-2	1-5	5-7	Ohlde-16	Ohlde-7	Jacobs-6
Jun 24	NY	L 83- 93	4-3	1-5	5-8	Augustus-29	A. Williams-13	Augustus/Ohlde-3
Jun 28	@PH0	L 78- 81	4-3	1-6	5-9	Augustus-24	Augustus/Hayden-8	Jacobs-4
Jun 29	@SAC	L 78- 87	4-3	1-7	5-10	Abrosimova/Mann-16	A. Williams-13	Abrosimova-4
Jul 1	@SEA	L 75- 92	4-3	1-8	5-11	Augustus-24	T. Williams-6	Jacobs-7
Jul 5	WAS	W 84- 74	5-3	1-8	6-11	Augustus-25	Ohlde-10	Jacobs-6
Jul 7	DET	L 80- 92	5-4	1-8	6-12	Augustus-26	T. Williams-7	Jacobs-3
Jul 9	SAN	W 85- 80	6-4	1-8	7-12	Augustus-32	T. Williams-6	Jacobs-4
Jul 16	LA	L 78- 90	6-5	1-8	7-13	Augustus-25	Ohlde-8	Ohlde-5
Jul 19	CHI	W 90- 82	7-5	1-8	8-13	Jacobs-24	Abrosimova/Hayden-6	Abrosimova-5
Jul 20	@HOU	L 55- 78	7-5	1-9	8-14	Augustus-15	Augustus-6	Jacobs-4
Jul 22	SAC	L 59- 86	7-6	1-9	8-15	Augustus-20	T. Williams-5	Lewis-5
Jul 25	@CHA	W 70- 62	7-6	2-9	9-15	Augustus-21	A. Williams-8	Mann-4
Jul 27	CHA	L 68- 81	7-7	2-9	9-16	Augustus-19	Hayden-9	Mann-5
Jul 28	@CHI	L 65- 79	7-7	2-10	9-17	Hayden-18	Hayden-8	Hayden-3
Jul 30	@NY	L 69- 78	7-7	2-11	9-18	Augustus-32	Mann/Ohlde-6	Mann-2
Aug 1	SEA	L 75- 77	7-8	2-11	9-19	Mann-19	Ohlde-6	Jacobs-7
Aug 3	@IND	L 59- 69	7-8	2-12	9-20	Augustus-16	T. Williams-10	Jacobs-4
Aug 4		_ 73- 77(0T)		2-12	9-21	Ohlde-25	T. Williams-13	Mann/Jacobs-4
Aug 6	SAN	W 82-68	8-9		10-21	Augustus-26	A. Williams/Ohlde-10	Mann-7
Aug 8	@PH0	L 68- 99	8-9		10-22	Augustus-19	A. Williams/Ohlde-8	Mann-4
Aug 10	@SAC	L 66- 74	8-9		10-23	Augustus-31	Ohlde/T. Williams-6	Abrosimova-3
Aug 13	@LA	L 59- 78	8-9	2-15	10-24	Augustus-11	Abrosimova-9	Abrosimova-3

**IFSOTA** 

**MEDIA GUIDE** 

**Opponent Scoring** 

Douglas-28 Ford-17

Whitmore-26

Beard-25 T. Moore-18

Snow-24

Thomas-17

Lennox-15 S. Johnson-21

Taurasi-23

Farris-20

Pondexter-19

Buescher-25

Jackson-25

Teasley-20

S. Johnson-20

Buescher/Powell-12 5,323 Sutton-Brown-22 4,592

Cash-19

Leslie-29

Dupree-14 Swoopes-24

Smith-21

Dales-20 Christon/Farris-20

Bird-21

Whitmore-18

Swoopes-22

Young-23

Taylor-24

Griffith-18

Leslie-24

Whalen/Dydek-16

Thompson-19

Atten. 9,471

10,814

6,598

5,765

6,362

7,526 5,998

5,525

5,273

6,164 5,596

6.573

6,937

11,661

7,395

7,240

5.108

5,477

5,718

5,333 14,793

7,171

4,592 7,318

2,967

9,014 4,704

6,002

5,681

5,138

8,240

8,166

8,653

#### 2006 Season Summary

OVERALL Eastern Western	<b>COF</b> 10-1 4- 6-	24 10	Η	3	<b>NE</b> -9 -4 -5	2	<b>DAD</b> 1-15 1-6 1-9	(	<b>0T</b> )-1 )-0 )-1		L	EAN	C L V L V	OVER .0SS-3 Vin-2 .0SS-0 Vin: 0	3	vs. S	SAN 8	2-68			-1 -3 s-4 : 08/	/06 vs 8/04 v					Lo W Lo W		-6 1 -6 07/2		HA 70 LA 59-	
<b>MONTH</b> May June July Aug.	W/ 1-0 4-1 1-1	6 3 7				70+ 70< <b>DEF</b> 70+	ENS 10 0 ENS 7- 3-	-9 -15 <b>E</b> 23		.500	<b>OPP</b> )+ 6 )< 4	-16	17 10 6,	7 Gai )9,52 442	ATTE nes 2 Tot Avera High	al ge	NCE															
MARGINS Won By: Lost by:	1 2	2 3		<b>5</b> 2	-	<b>7</b> 1	<b>8</b> 2 2	<b>9</b> 3	<b>10</b> 1 2	11	<b>12</b> 1 3	<b>13</b> 1 1	<b>14</b> 1 1	<b>15</b> 1	16	17 2	18	<b>19</b> 1	20	21	22	<b>23</b>	24	2	25	26	<b>27</b> 1	2	8 29	<b>30+</b> 1 2		
	nd:			3-	7-4 -19 D-1		C	VEI	5-4 3-4 0-1	ļ		0-	-0		-4 45-4 50-5 55-5	54%			FG% 2-19 4-5 3-0 1-0 0-0	) 5 )	0	4	111 1-6 1-3 3-0 1-0 )-0			2	0 <b>ME F</b> 0-2 0-0 0-0 0-0 0-0		AD			

M23 CON L 1 200 26 64 .406 7 19 .368 22 25 .880 10 28 38 17 1 M24 @DET L 1 200 30 62 .484 2 6 .333 16 25 .640 11 24 35 18 2	5 6	9 2 81 15 3 78
M24 @DEL L 1 200 30 62 484 2 6 333 16 25 640 11 24 35 18 2		
M27 @WAS L 1 200 35 75 .467 7 15 .467 13 16 .813 15 19 34 23 2		16 4 90
M31 LA W 1 200 24 59 .407 5 21 .238 18 29 .621 6 18 24 17 2		13 2 71
Jn2 IND W 1 200 35 69 .507 7 17 .412 10 13 .769 13 18 31 20 2		17 1 87
Jn4 @HOU L 1 200 31 66 .470 5 13 .385 18 25 .720 10 29 39 20 1		11 1 85
Jn9 @SA W 1 200 32 78 .410 6 18 .333 9 13 .692 10 16 26 19 2		10 4 79
	9 5	15 7 62
Jn14 SEA L 1 200 28 66 .424 4 18 .222 14 21 .667 12 24 36 15 1		19 6 74
Jn16 @SA L 1 200 32 77 .416 6 22 .273 20 23 .870 16 40 56 16 1		14 1 90
Jn18 PHO W 1 200 25 68 .368 6 25 .240 26 29 .897 6 22 28 10 2		11 7 82
Jn22 @CON L 1 200 31 71 .437 4 15 .267 13 17 .765 15 35 50 18 1 Jn24 NY L 1 200 35 68 .515 7 13 .538 16 19 .842 8 28 36 23 2		11 5 79 13 3 93
Jn24 NY L 1 200 35 68 .515 7 13 .538 16 19 .842 8 28 36 23 2 Jn28 @PH0 L 1 200 29 69 .420 8 22 .364 15 20 .750 15 21 36 16 2		15 1 81
JI28 @PH0 L I 200 29 69 .420 8 22 .364 15 20 .750 15 21 36 16 2 Jn29 @SAC L 1 200 28 66 .424 4 11 .364 27 36 .750 17 19 36 16 2		11 5 87
		16 5 92
Jy1 @SEA L 1 200 34 62 .548 3 11 .273 21 21 1.000 4 28 32 20 2 Jy5 WAS W 1 200 30 72 .417 8 22 .364 6 7 .857 11 21 32 21 2		16 2 74
Jy7 DET L 1 200 32 63 .508 6 9 .667 22 26 .846 6 26 32 19 2		16 4 92
Jy9 SA W 1 200 30 63 .476 10 24 .417 10 12 .833 6 25 31 22 1		14 0 80
Jy16 LA L 1 200 33 67 .493 0 5 .000 24 32 .750 14 18 32 19 2		8 7 90
Jy19 CHI W 1 200 32 72 .444 5 17 .294 13 19 .684 10 22 32 19 2		13 1 82
Jy20 @HOU L 1 200 29 58 .500 3 10 .300 17 20 .850 9 27 36 17 1		18 1 78
Jy22 SAC L 1 200 33 63 .524 4 15 .267 16 27 .593 12 17 29 23 2		11 0 86
Jv25 @CHA W 1 200 19 69 .275 7 22 .318 17 27 .630 13 21 34 13 1		11 3 62
Jv27 CHA L 1 200 30 82 .366 4 18 .222 17 22 .773 15 23 38 18 1		12 5 81
Jy28 @CHI L 1 200 26 60 .433 8 18 .444 19 28 .679 10 23 33 16 1		10 5 79
Jy30 @NY L 1 200 27 61 .443 4 14 .286 20 25 .800 8 27 35 17 1		17 7 78
A1 SEA L 1 200 26 56 464 9 16 563 16 161,000 9 20 29 20 1		14 2 77
A3 @IND L 1 200 25 70 .357 3 15 .200 16 24 .667 11 23 34 16 1		12 7 69
A4 HOU L 1 225 31 83 .373 5 17 .294 10 16 .625 16 30 46 17 2		9 4 77
A6 SA W 1 200 22 71 .310 2 13 .154 22 28 .786 10 27 37 12 1	4 6	8 3 68
A8 @PH0 L 1 200 37 76 .487 9 28 .321 16 18 .889 10 36 46 28 1	7 11	8 5 99
A10 @SAC L 1 200 28 69 .406 4 8 .500 14 20 .700 13 29 42 19 1	59	13 4 74
A13 @LA L 1 200 34 75 .453 4 12 .333 6 9 .667 14 26 40 26 1	4 8	12 7 78
Season Totals 34 6825 1004 2314 .434 179 542 .330 548 719 .762 372 832 1204 625 63		438 124 2735
Season Averages 200.7 29.5 68.1 5.3 15.9 16.1 21.1 10.9 24.5 35.4 18.4 18.	6 9.1	12.9 3.6 80.4

2006 DEFENSIVE GAME-BY-GAME STATISTICS

Field Goals

3-Point FG


Free Throws

Rebounds

AUGUSTUS BRUNSON HARRIS JARRY McCARVILLE L. MOORE M. MOORE PETERS RODGERS WHALEN WRIGHT ADDITIONAL RIGHTS

# MINNESOTALYNX MEDIA GUIDE

### TEAM ROSTER 2005



No.	Player	Pos	Ht	Wt	Birthdate	College	Yrs
25	Svetlana Abrosimova	F	6-2	169	07/09/80	Connecticut '01	4
21	Jacqueline Batteast	F	6-0	169	03/26/83	Notre Dame '05	R
8	Kristi Harrower	G	5-4	139	03/04/75	Australia	6
55	Vanessa Hayden	С	6-4	235	06/05/82	Florida '04	1
23	Amber Jacobs	G	5-8	150	06/29/82	Boston College '04	1
13	Chandi Jones	G	5-11	154	03/25/82	Houston '04	1
24	Amanda Lassiter	F	6-1	160	06/09/79	Missouri '01	5
1	Tynesha Lewis	G	5-10	150	05/08/79	North Carolina State '01	4
5	Stacey Lovelace	F	6-4	170	12/05/74	Purdue '96	4
44	Kristen Mann	F	6-2	180	08/10/83	UC Santa Barbara '05	R
3	Nicole Ohlde	F	6-5	185	03/13/82	Kansas State '04	1
9	Stacey Thomas	F	5-10	153	08/29/78	Michigan '00	6
20	Tamika Williams	F	6-2	200	04/12/80	Connecticut '02	3

Head Coach: Suzie McConnell Serio (Penn State) Assistant Coaches: Nancy Darsch (Springfield College), Carolyn Jenkins (California-Berkeley)

#### 2005 Starting Lineups -

Game #s	Forward	Forward	Center	Guard	Guard	Rec
1-4, 8, 10	Abrosimova	Williams	Ohlde	Harrower	Smith	2-4
5-7, 9, 11-18, 21-23	Abrosimova	Ohlde	Hayden	Harrower	Smith	8-7
19	Lovelace	Ohlde	Hayden	Harrower	Smith	0-1
20	Lassiter	Ohlde	Hayden	Harrower	Smith	1-0
24-25	Abrosimova	Ohlde	Hayden	Harrower	Lassiter	0-2
26-31	Abrosimova	Ohlde	Havden	Harrower	Jones	3-3
32-33	Abrosimova	Williams	Ohlde	Harrower	Jones	0-2
34	Lovelace	Williams	Ohlde	Harrower	Jones	0-1

#### 2005 Final Statistics -

PLAVER         6         68         NIM         69         201         20         201         20         201         20         201         201         201         201         201         201         201         201         201         201         201         201         10         10         20         20         200         10         12         201         10         10         20         20         200         10         10         20         20         200         10         10         20         20         20         10         10         20         20         20         10         10         10         10         20         20         30         20         20         30         20         20         30         20         20         30         20         20         30         20         20         30         20         20         30         20						Field Go	als	3	-Point	FG	Fre	e Thr	ows	F	Rebou	nds								
Ohlde       34       34       133       77       19       27       39       30       2       00       1       1       2       0     <	PLAYER	G	GS	MIN	FG	FGA	PCT	FG	FGA	PCT	FT	FTA	PCT	OFF	DE	F TOT	AST	PF	DQ	STL	<b>TO</b>	BLK	PTS	AVG
Abrosimova       31       37       109       276       39       37       726       29       78       107       60       86       0       8       80       6       30.49       11         Jones       10       9       281       93       83       90       10       0       00       00       00       00       00       10       15       16       18       18       16       18       1	Smith	23	23	766	100	261	.383	35	104	.337	71	90	.789	12	43	3 55	61	46	0	25	54	2	306	13.3
Jones       10       9       28       29       83       30       10       23       33       0       0       0       23       33       0       0       0       23       33       0       0       0       13       17       3       81       81         Lovelace       34       25       594       70       17       405       256       60       61       53       57       17       30       57       17       30       50       70       14       15       15       35       66       61       53       77       17       40       50       50       70       14       40       15       16       40       15       16       40       15       16       40       15       16       40       15       16       40       15       16       40       16       40       17       17       18       17       17       18       17       17       18       17       17       18       18       10       10       10       10       10       10       10       10       10       10       10       10       10       10       10       10       <	Ohlde	34	34	1038	133	292	.455	0	2	.000	116	142	.817	63	13	194	78	92	0	21	84	22	382	11.2
Hayden         31         25         595         103         283         4.33         0         0.00         40         72         58         48         15         163         21         10         0         15         63         68         24         70         71.3         70         24         70         11         20         61           Lovelace         34         9         758         8         10         1.56         51         22         68         3.07         20         75.8         76         95         17         80         30         14         2         4         12         3.77         1         10         10         10         10         20         72         3.70         1         10         30         3         1         1         10 </td <td>Abrosimova</td> <td>31</td> <td>31</td> <td>777</td> <td>109</td> <td>276</td> <td>.395</td> <td>33</td> <td>82</td> <td>.402</td> <td>53</td> <td>73</td> <td>.726</td> <td>29</td> <td>78</td> <td>3 107</td> <td>60</td> <td>86</td> <td>0</td> <td>48</td> <td>80</td> <td>6</td> <td>304</td> <td>9.8</td>	Abrosimova	31	31	777	109	276	.395	33	82	.402	53	73	.726	29	78	3 107	60	86	0	48	80	6	304	9.8
Lovelace         34         2         594         70         173         405         26         63         413         43         54         76         72         10         31         57         0         24         37         11         209         61.1           Williams         34         4         52         55         1         0         20         63         00         21         26         32         26         32         76         11         71         8         63         4         12         18         3         38         38         38         115         351         20         72         33         7         1         1.0         1	Jones	10	9	281	29	83	.349	11	32	.344	12	19	.632	10	23	3 33	30	26	0	13	17	3	81	8.1
Williams       34       9       758       86       758       85       150       55       0       3       0.00       25       46       54       76       95       71       39       52       0       30       1       2       163         Harrower       34       44       40       104       35       22       68       37       21       29       72       30       75       16       68       34       0       44       4       164       37       21       27       23       7       11       66       10       32       55       11       10       1       10       30       40       10       20       00       0      0       0	Hayden	31	25	595	103	238	.433	0	0	.000	40	72	.556	48	11	5 163	23	110	0	15	63	68	246	7.9
Harrower       34       34       83       53       151       351       22       68       324       28       68       774       81       71       82       96       37       0       38       54       1       156       4.6         Jacobs       33       388       388       388       315       .330       24       72       .33       7       11       66       68       10       16       68       10       16       18       30       88       4       12       37       11       66       16       16       68       11       16       68       10       16       7       7       0       3       1       <	Lovelace	34	2	594	70	173	.405	26	63	.413	43	54	.796	35	72	2 107	31	57	0	24	37	11	209	6.1
Jacobs       30       90       478       40       104       385       20       53       377       21       29       72       33       7       1       63       64       23       5       0       14       25       0       14       25       0       14       25       1       30       44       10       35       30       16       30       10       15       30       16       13       16       68       11       68       34       10       1       1       25       1       1       25       1       1       2       1       1       2       1       1       2       1       1       1       2       1       1       1       2       1       1       1       2       1       1       1       2       1 <th1< th="">       1       1</th1<>	Williams	34	9	758	86	156	.551	0	3	.000	25	46	.543	76	9	5 171	39	52	0	30	41	2	197	5.8
Lassiter       31       3       88       38       115       .30       24       72       .33       7       11       6.36       10       26       5       0       14       29       4       107       3.3         Mann       24       0       185       30       60       .00       9       .000       1       66       81       24       35       11       16       0       8       7       1       3.33       7       9       .78       0       15       1       1       1       1       1       1       0<	Harrower	34	34	832	53	151	.351	22	68	.324	28	36	.778	11	7	82	96	37	0	38	54	1	156	4.6
Mann       24       0       85       30       60       50       0       9       000       1       16       68       1       24       35       11       16       0       8       7       9       7       9       77       9       77       0       5	Jacobs	33	0	478	40	104	.385	20	53	.377	21	29	.724	4	1	5 19	68	34	0	19	46	4	121	3.7
Lewis       11       0       90       10       27       370       1       3       333       7       9       7.7       0       1       1       2       2       0       0       1     <	Lassiter	31	3	388	38	115	.330	24	72	.333	7	11	.636	i 10	30	5 46	23	55	0	14	29	4	107	3.5
King Borchardt       3       9       1       3       9       1 <th1< th="">       1       1       <th1< th=""> <t< td=""><td>Mann</td><td>24</td><td>0</td><td>185</td><td>30</td><td>60</td><td>.500</td><td>0</td><td>9</td><td>.000</td><td>11</td><td>16</td><td>.688</td><td>11</td><td>24</td><td>4 35</td><td>11</td><td>16</td><td>0</td><td>8</td><td>7</td><td>1</td><td>71</td><td>3.0</td></t<></th1<></th1<>	Mann	24	0	185	30	60	.500	0	9	.000	11	16	.688	11	24	4 35	11	16	0	8	7	1	71	3.0
Tommas       1       0       3       0       2       .00       0<	Lewis	11	0	90	10	27	.370	1	3	.333	7	9	.77	80	ļ	5 5	7	7	0	3	11	1	28	2.5
Batteast       8       0       46       0       6       00       0	King Borchardt	3	0	17	0	1	.000	0	0	.000	3	4	.75	0 0		1	1	2	0	0	0	1	3	1.0
Matrinez102000 </td <td>Thomas</td> <td>1</td> <td>0</td> <td>3</td> <td>0</td> <td>2</td> <td>.000</td> <td>0</td> <td>0</td> <td>.000</td> <td>0</td> <td>0</td> <td>.00</td> <td>0 1</td> <td></td> <td>1 2</td> <td>0</td> <td>0</td> <td>0</td> <td>0</td> <td>0</td> <td>0</td> <td>0</td> <td>0.0</td>	Thomas	1	0	3	0	2	.000	0	0	.000	0	0	.00	0 1		1 2	0	0	0	0	0	0	0	0.0
LYNX       34       6850       767       1900       404       177       542       32       724       1056       526       600       3       257       63       139       2165       63.7         OPPONENTS       34       6850       767       1900       404       197       542       327       454       640       709       323       724       1056       526       60       3       257       63       139       2165       63.7         PLAYER       MIN       REB       AST       57       70       BL       TS       MIN       REB       AST       51.7       7.3       0.6       2.5       0.6       11.2       86.7       10       1.4       2.3       1.1       2.3       0.1       13.3       13       2.3       1.0       8.4       60       1.0       2.3       1.0       1.1       2.3       0.1       13.3       13       2.3       1.0       8.4       60       1.0       2.3       1.0       2.3       1.1       2.3       1.1       2.3       1.1       2.3       1.1       2.3       1.1       2.3       1.1       2.3       1.1       2.3       1.1       2.3     <	Batteast	8	0	46	0	6	.000	0	0	.000	0	0	.00	0 0	į	5 5	3	4	0	0	3	1	0	0.0
OPPONENTS       34       188       884       917       4.0       92       3.0       7       9.0       8.7       7.0       8.1       7.0 <th< td=""><td></td><td>1</td><td>0</td><td>2</td><td>0</td><td>1</td><td>.000</td><td>0</td><td>1</td><td>.000</td><td>0</td><td>0</td><td>.00</td><td>0 0</td><td>(</td><td>) 0</td><td>0</td><td>0</td><td>0</td><td>0</td><td>0</td><td>0</td><td>0</td><td>0.0</td></th<>		1	0	2	0	1	.000	0	1	.000	0	0	.00	0 0	(	) 0	0	0	0	0	0	0	0	0.0
PLAYERMINREPASTSTTOBLPLSMINREPASTSTMOBLPLSMINREPASTSTMIRDBLSTMIRDBLSTMIRDBLSTMIRDBLPSBLPSFGF	LYNX	34		6850	767	1900	.404	177	542	.327	454	640	.709	332	724	1056	526	660	3	257	613	139	2165	63.7
PLAYER         MIN         REB         AST         ST         TO         BL         PTS         MIN         REB         AST         ST         TO         BL         PTS         MIN         REB         AST         ST         TO         BL         PTS           Smith         44         5         6         5         4         1         27         33.3         2.4         2.7         1.1         2.3         0.1         13.3         13         2.3         18         19         10         8         46           Ohlde         40         11         5         2         6         4         20         30.5         5.7         2.3         0.6         2.5         0.6         11.2         8C         18         10         14C         11T         5         2           Abrosimova         37         9         6         4         6         172         2.53         0.7         0.5         2.0         2.2         7.9         8         18         5         7         11C         2         18           Lovelace         30         9         6         3         3         1         17         7.5         3.1 </th <th>OPPONENTS</th> <th>34</th> <th></th> <th>6850</th> <th>804</th> <th>1972</th> <th>.408</th> <th>92</th> <th>330</th> <th>.279</th> <th>490</th> <th>669</th> <th>.732</th> <th>323</th> <th>71:</th> <th>3 1036</th> <th>508</th> <th>676</th> <th>10</th> <th>333</th> <th>502</th> <th>133</th> <th>2190</th> <th>64.4</th>	OPPONENTS	34		6850	804	1972	.408	92	330	.279	490	669	.732	323	71:	3 1036	508	676	10	333	502	133	2190	64.4
Smith       44       5       6       5       4       1       27       33.3       2.4       2.7       1.1       2.3       0.1       13.3       13       23       18       19       10       8       4         Ohlde       40       11       5       2       6       4       20       30.5       5.7       2.3       0.6       2.5       0.6       1.2       8C       18       10       14C       11T       5       7       1         Abrosimova       37       9       6       4       6       1       22       2.51       3.5       1.9       1.5       2.6       0.2       9.8       10       2.3       12       18       15       9       27         Jones       36       7       6       3       3       1       17       28.1       3.3       3.0       1.3       1.7       0.3       8.1       10       10       6       17         Hayden       31       14       4       4       1       12       22.3       5.0       1.1       0.3       6.1       6       14       7       8       10       6       7       11			S	ingle-G	ame H	lighs					Av	erage	Per G	ame			Care	er Hi	ghs (	(C=S	et, T=	=Tied	This S	eason)
Ohlde       40       11       5       2       6       4       20       30.5       5.7       2.3       0.6       2.5       0.6       1.2       8C       18       10C       14C       11T       5T       21         Abrosimova       37       9       6       4       6       1       22       25.1       3.5       1.9       1.5       2.6       0.2       9.8       10       23       12       18       15       9       27         Jones       36       7       6       3       3       1       17       28.1       3.3       3.0       1.3       1.7       0.3       8.1       7C       17C       5C       8C       7C       6       17         Hayden       31       11       2       3       6       6       17       19.2       5.3       0.7       0.5       2.0       2.2       7.9       8       18       5       7       11C       2       18         Lovelace       30       9       6       3       3       1       12       22.3       5.0       1.1       0.9       1.2       0.1       5.8       9       15       6	PLAYER	MIN	REB	AST	ST	TO B	L PTS		MIM	N REE	B AS	T :	STL	<b>TO</b>	BLK	PTS		FG	FGA	F	ΤF	TA R	EB AS	ST PTS
Abrosimova       37       9       6       4       6       1       22       25.1       3.5       1.9       1.5       2.6       0.2       9.8       10       23       12       18       15       9       27         Jones       36       7       6       3       3       1       17       28.1       3.3       0.0       1.3       1.7       0.3       8.1       7C       17       5C       8C       7C       6       7       6       7       6       7       17       7 <td< td=""><td>Smith</td><td>44</td><td>5</td><td>6</td><td>5</td><td>4</td><td>1 27</td><td></td><td>33.3</td><td>3 2.4</td><td>4 2.</td><td>.7</td><td>1.1</td><td>2.3</td><td>0.1</td><td>13.3</td><td></td><td>13</td><td>23</td><td>3 1</td><td>8</td><td>19</td><td>10</td><td>8 46</td></td<>	Smith	44	5	6	5	4	1 27		33.3	3 2.4	4 2.	.7	1.1	2.3	0.1	13.3		13	23	3 1	8	19	10	8 46
Jones       36       7       6       3       3       1       17       28.1       3.3       3.0       1.3       1.7       0.3       8.1       7C       17C       5C       8C       7C       17C       2C       8C       7C       17C       5C       8C       7C       17C       17C     <	Ohlde	40	11	5	2	6	4 20		30.5	5 5.7	7 2.	.3	0.6	2.5	0.6	11.2		8C	18	3 10	C 14	4C 1	1T 5	5T 21
Hayden       31       11       2       3       6       6       17       19.2       5.3       0.7       0.5       2.0       2.2       7.9       8       18       5       7       11C       2       18         Lovelace       30       9       6       3       3       1       17       17.5       3.1       0.9       0.7       1.1       0.3       6.1       6       14       7       8       10       6       17         Williams       34       14       4       4       1       12       22.3       5.0       1.1       0.9       1.2       0.1       5.8       9       15       6       8       14C       5       22         Harrower       37       7       6       5       5       1       15       24.5       2.4       2.8       1.1       1.6       0.0       4.6       5       11C       12       12       7C       9       20         Jacobs       29       7       2       2       6       1       11       12.5       1.5       0.7       0.5       0.9       0.1       3.5       7       13       4       8       1	Abrosimova	37	9	6	4	6	1 22		25.	1 3.5	51.	.9	1.5	2.6	0.2	9.8		10	23	8 1	2	18	15	9 27
Lovelace30963311717.53.10.90.71.10.36.16147810617Williams341444411222.35.01.10.91.20.15.89156814522Harrower37765511524.52.42.81.11.60.04.651112127C920Jacobs29154411014.50.62.10.61.40.13.74C96C6C45T11Lassiter29722611112.51.50.70.50.90.13.57134813716Mann2093311117.71.50.50.30.03.05C10C2C4C9C3C11Lewis222218820.50.60.31.00.12.561356T8419King Borchardt141100125.70.30.30.00.00.0002C2C2C2C2C2C2C2	Jones	36	7	6	3	3	1 17		28.	1 3.3	3 3.	.0	1.3	1.7	0.3	8.1		7C	170	; 5	C 8	BC	7C	6 17C
Williams       34       14       4       4       4       1       12       22.3       5.0       1.1       0.9       1.2       0.1       5.8       9       15       6       8       14C       5       22         Harrower       37       7       6       5       5       1       15       24.5       2.4       2.8       1.1       1.6       0.0       4.6       5       11C       12       12       7C       9       20         Jacobs       29       1       5       4       4       1       10       14.5       0.6       2.1       0.6       1.4       0.1       3.7       4C       9       6C       6C       4       5T       11         Lassiter       29       7       2       2       6       1       11       12.5       1.5       0.7       0.5       0.9       0.1       3.5       7       13       4       8       13       7       16         Mann       20       9       33       3       1       1       17.7       1.5       0.5       0.3       1.0       1.2       20       16       13       5       6T       8<	Hayden	31	11	2	3	6	6 17		19.2	2 5.3	3 0.	.7	0.5	2.0	2.2	7.9		8	18	3	5	71	1C	2 18
Harrower37765511524.52.42.81.11.60.04.6511C12127C920Jacobs29154411014.50.62.10.61.40.13.74C96C6C45T11Lassiter29722611112.51.50.70.50.90.13.57134813716Mann2093311117.71.50.50.30.03.05C10C2C4C9C3C11CLewis222212188.20.50.60.31.00.12.561356T8419King Borchardt141100125.70.30.30.00.00.061356T8419King Borchardt141100125.70.30.30.00.00.0613788914Batteast133203105.86.60.40.00.00.00.00.00.00.00.00.00.00.00.0	Lovelace	30	9	6	3	3	1 17		17.5	5 3.1	1 0.	.9	0.7	1.1	0.3	6.1		6	14	Ļ	7	8	10	6 17
Harrower       37       7       6       5       5       1       15       24.5       2.4       2.8       1.1       1.6       0.0       4.6       5       11C       12       12       7C       9       20         Jacobs       29       1       5       4       4       1       10       14.5       0.6       2.1       0.6       1.4       0.1       3.7       4C       9       6C       6C       4       5T       11         Lassiter       29       7       2       2       6       1       11       12.5       1.5       0.7       0.5       0.9       0.1       3.5       7       13       4       8       13       7       16         Mann       20       9       3       3       1       1       17       7.5       0.5       0.3       0.0       3.0       5C       10C       2C       4C       9C       3C       11C       12       12       12       12       12       12       12       11       11       12.5       15       0.0       0.0       3.0       3.0       3.0       3.0       3.0       3.0       3.0       3.0 <t< td=""><td>Williams</td><td>34</td><td>14</td><td>4</td><td>4</td><td>4</td><td>1 12</td><td></td><td>22.3</td><td>3 5.0</td><td>) 1.</td><td>.1</td><td>0.9</td><td>1.2</td><td>0.1</td><td>5.8</td><td></td><td>9</td><td>15</td><td>5</td><td>6</td><td>8 1</td><td>4C</td><td>5 22</td></t<>	Williams	34	14	4	4	4	1 12		22.3	3 5.0	) 1.	.1	0.9	1.2	0.1	5.8		9	15	5	6	8 1	4C	5 22
Jacobs29154411014.50.62.10.61.40.13.74C96C6C45T11Lassiter29722611112.51.50.70.50.90.13.57134813716Mann2093311117.71.50.50.30.30.03.05C10C2C4C9C3C1CLewis2222131171.50.50.60.31.00.12.561356T8419King Borchardt141100125.70.30.30.00.00.02C2C2C2C1C2C7CThomas3200003.02.00.					5																			
Lassiter       29       7       2       2       6       1       11       12.5       1.5       0.7       0.5       0.9       0.1       3.5       7       13       4       8       13       7       16         Mann       20       9       3       3       1       1       11       7.7       1.5       0.5       0.3       0.0       3.0       5C       10C       2C       4C       9C       3C       1C         Lewis       22       2       2       1       2       1       8       8.2       0.5       0.6       0.3       1.0       0.1       2.5       6       13       5       6T       8       4       19         King Borchardt       14       1       1       0       0       1       2       5.7       0.3       0.3       0.0       0.3       1.0       2C																								
Mann       20       9       3       3       1       1       1       7.7       1.5       0.3       0.3       0.0       3.0       5C       10C       2C       4C       9C       3C       1C         Lewis       22       2       2       2       1       2       1       82       0.5       0.6       0.3       1.0       0.1       2.5       6       13       5       6T       8       4       19         King Borchardt       14       1       1       0       0       1       2       5.7       0.3       0.3       0.0       0.3       1.0       2C       2					-																			
Lewis       22       2       2       1       2       1       8       8.2       0.5       0.6       0.3       1.0       0.1       2.5       6       13       5       6T       8       4       19         King Borchardt       14       1       1       0       0       1       2       5.7       0.3       0.0       0.0       1.3       1.0       2C       2C </td <td></td>																								
King Borchardt       1       1       0       0       1       2       5.7       0.3       0.3       0.0       0.0       1.0       2C       2C <th2c< th="">       2C       2C<td></td><td></td><td></td><td></td><td></td><td></td><td></td><td></td><td></td><td></td><td></td><td></td><td></td><td></td><td></td><td></td><td></td><td></td><td></td><td></td><td></td><td></td><td></td><td></td></th2c<>																								
Thomas       3       2       0       0       0       0       3.0       2.0       0.0																								
Batteast       13       3       2       0       3       1       0       5.8       0.6       0.4       0.0       0.4       0.1       0.0       0       2C       0       0       3C       2C       0         Martinez       2       0       0       0       0       0       2.0       0.0	•																							
Martinez       2       0       0       0       0       2.0       0.0 <td></td>																								
LYNX 225 37 22 12 22 9 86 201.5 30.1 15.6 7.6 15.8 3.7 65.0 32 77 37 45 47 25 95																								
																						0		
OPPONENTS         225         39         23         15         19         9         83         201.5         31.0         15.8         8.1         14.3         4.2         67.3         35         83         31         37         47         27         100	LYNX	225	37	22	12	22	9 86		201.	5 30.1	1 15.	.6	7.6	15.8	3.7	65.0		32	77	3	7 4	45	47 2	25 95
	OPPONENTS	225	39	23	15	19	9 83		201.	5 31.0	) 15.	.8	8.1	14.3	4.2	67.3		35	83	3	1 ;	37	47 2	27 100

AUGUSTUS BRUNSON HARRIS JARRY McCARVILLE L. MOORE M. MOORE PETERS RODGERS WHALEN WRIGHT ADDITIONAL RIGHTS

# INNESOTA LYNX **MEDIA GUIDE TEAM STATISTICS**

#### 2005 OFFENSIVE GAME-BY-GAME STATISTICS-Field Goals 3-Point FG Free Throws Rebour 2005 Day-By-Day Rebounds

Dete	0	144.0				FO A	DOT	0	FOA	DOT		CTA	PCT	000	DEF	TOT	AOT	DE	OTI	TO	DUK	PTS	
Date	Opponent	WV/	LĢ	MIN	FG	FGA	PCT		FGA	PCT	FT	FTA				TOT	AST	PF	STL	TO	BLK		
M22	@HOU	L	- 1	200	23	61	.377	4	14	.286	15	22	.682	13	18	31	13	18	4	15	1	65	
M25	LA	W	- 1	200	22	55	.400	8	21	.381	16	20	.800	8	24	32	17	16	7	22	4	68	
M29	SAC	L	1	200	22	58	.379	7	16	.438	15		1.000	11	22	33	15	14	8	14	3	66	
Jn3	@WAS	L	- 1	200	26	57	.456	5	17	.294	14	22	.636	5	23	28	14	19	4	14	3	71	
Jn4	CHA	W	1	200	27	50	.540	5	11	.455	14	20	.700	9	16	25	15	20	6	17	9	73	
Jn7	@HOU	W	1	200	20	53	.377	3	11	.273	19	24	.792	7	28	35	11	14	9	16	6	62	
Jn11	WAS	W	1	200	27	53	.509	10	17	.588	14	17	.824	7	24	31	22	19	9	13	3	78	
Jn15	@SEA	W	1	225	25	68	.368	5	20	.250	31	35	.886	12	22	34	16	22	10	16	3	86	
Jn17	@SAC	L	1	200	18	52	.346	3	15	.200	11	15	.733	2	24	26	13	23	6	20	3	50	
Jn18	@LA	L	1	200	18	57	.316	3	11	.273	17	24	.708	13	20	33	11	21	8	16	4	56	
Jn22	PHO	W	1	200	25	52	.481	3	8	.375	22	29	.759	7	30	37	18	19	11	18	5	75	
Jn24	@IND	L	1	200	18	53	.340	9	18	.500	10	12	.833	8	26	34	13	14	6	17	6	55	
Jn26	SEA	W	1	200	21	59	.356	9	21	.429	22	30	.733	14	21	35	18	21	8	14	7	73	
Jn28	SA	Ŵ	1	200	27	63	.429	1	13	.077		9	.889	11	22	33	21	9	11	15	4	63	
Jn30	@CON	Ĺ	1	200	22	62	.355	4	15	.267	8	10	.800	11	17	28	15	16	9	14	1	56	
Jy7	@CHA	Ē	1	200	25	52	.481	3	11	.273	5	6	.833	9	17	26	12	17	2	20	6	58	
Jy13	DET	Ŵ	1	200	28	60	.467	10	15	.667	5	13	.385	6	21	27	22	11	11	17	4	71	
Jy15	@NY	Ŵ	1	200	27	51	.529	5	13	.385	5	9	.556	10	23	33	19	19	6	17	5	64	
Jy17	CON	Ĺ	1	200	17	58	.293	5	14	.357	14	19	.737	12	20	32	12	10	6	15	3	53	
Jy19	IND	Ŵ	1	200	25	54	.463	6	13	.462	10	13	.769	3	29	32	21	17	6	12	3	66	
Jy24	NY	Ĺ	1	200	19	54	.352	ō	13	.000	9	11	.818	8	18	26	15	18	11	12	3	47	
Jy26	@SA	Ē	1	200	27	65	.415	4	15	.267	13	15	.867	12	22	34	16	20	3	11	3	71	
Jy29	PHO	Ē	1	200	25	48	.521	7	11	.636	8	17	.471	5	24	29	18	16	7	20	4	65	
Jy31	@SAC	L	1	200	19	52	.365	4	14	.286	12	21	.571	13	14	27	11	20	11	21	4	54	
A3	@PH0	L	1	200	25	63	.397	7	20	.350	7	15	.467	13	17	30	10	23	7	15	6	64	
A7	LA	W	1	200	27	59	.458	7	14	.500	15	22	.682	14	22	36	22	21	10	20	1	76	
A9	SA	W	1	200	26	63	.413	7	14	.500	17	25	.680	18	13	31	17	21	12	16	8	76	
A11	@DET	L	1	225	23	54	.426	7	16	.438	13	20	.650	4	23	27	13	30	7	23	4	66	
A12	SEA	L	1	200	26	71	.366	5	16	.313	9	11	.818	14	16	30	15	17	6	11	1	66	
A16	HOU	W	1	200	28	61	.459	4	14	.286	13	19	.684	7	23	30	21	20	6	11	2	73	
A18	@SEA	L	1	200	24	68	.353	2	14	.143	10	15	.667	9	19	28	11	18	9	9	1	60	
A21	@PHO	L	1	200	26	59	.441	4	14	.286	13	19	.684	8	19	27	14	17	5	10	5	69	
A23	@LA	L	1	200	23	47	.489	4	13	.308	13	15	.867	4	14	18	15	20	8	15	0	63	
A27	SAC	L	1	200	20	54	.370	2	10	.200	10	12	.833	3	24	27	15	24	9	20	2	52	
Seaso	on Totals		34	6850	801	1946	.412	172	492	.350	437	601	.727	310	715	1025	531	624	258	536	127	2211	
Seaso	on Averages	5	1	201.5	23.6	57.2		5.1	14.5		12.9	17.7		9.1	21.0	30.1	15.6	18.4	7.6	15.8	3.7	65.0	

NX FIFTE

20	<b>05 DE</b>	FE	N	SI\																		
						ield Go			Point			ee Thi			leboui							
Date	Opponent	W/I	LG	MIN	FG	FGA	PCT		FGA	PCT	FT	FTA	PCT	OFF	DEF	TOT	AST	PF	STL	TO	BLK	PTS
M22	@HOU	L	1	200	29	64	.453	5	6	.833	16	20	.800	15	20	35	13	21	11	9	3	79
M25	LA	W	1	200	26	71	.366	4	11	.364	9	11	.818	12	22	34	16	22	8	16	6	65
M29	SAC	L	1	200	26	61	.426	3	11	.273	12	16	.750	10	21	31	19	19	6	14	0	67
Jn3	@WAS	L	1	200	28	58	.483	6	12	.500	12	22	.545	6	23	29	15	25	7	12	2	74
Jn4	CHA	W	1	200	25	63	.397	3	10	.300	14	20	.700	12	14	26	18	23	8	17	2	67
Jn7	@HOU	W	1	200	22	62	.355	1	7	.143	13	19	.684	10	18	28	9	20	9	13	4	58
Jn11	WAS	W	1	200	21	54	.389	7	19	.368	11	15	.733	7	15	22	13	19	9	13	3	60
Jn15	@SEA	W	1	225	34	70	.486	3	8	.375	10	12	.833	11	21	32	17	27	7	18	8	81
Jn17	Jn17 @SAC L 1 200 25 59 .424 3 10 .300 14 22 .636 11 26 37 18 20 12 17 3 67 Jn18 @LA L 1 200 26 53 .491 4 5 .800 13 22 .591 6 25 31 18 25 7 15 9 69 Jn22 PH0 W 1 200 19 72 .264 6 23 .261 15 18 .833 15 21 36 15 27 7 16 2 59																					
Jn18	@LA	L	1	200	26	53	.491	4	5	.800	13	22	.591	6	25	31	18	25	7	15	9	69
		W	1					6			15	18		15			15		7	16	2	
Jn24	@IND	L	1	200	23	66	.348	5	17	.294	6	9	.667	10	22	32	16	16	11	9	5	57
Jn26	SEA	W	1	200	24	62	.387	2	10	.200	20	21	.952	10	22	32	16	28	7	15	5	70
Jn28	SA	W	1	200	20	52	.385	4	14	.286	9	11	.818	6	20	26	13	15	5	17	2	53
Jn30	@CON	L	1	200	28	56	.500	6	12	.500	9	10	.900	7	25	32	21	14	6	16	4	71
Jy7	@CHA	L	1	200	23	52	.442	5	12	.417	15	20	.750	9	15	24	15	15	14	13	5	66
Jy13	DET	W	1	200	26	68	.382	3	13	.231	6	10	.600	14	23	37	16	19	9	19	4	61
Jy15	@NY	W	1	200	22	51	.431	5	17	.294	11	16	.688	5	15	20	12	17	13	8	1	60
Jy17	CON	L	1	200	32	64	.500	3	9	.333	5	5	1.000	9	27	36	21	22	8	13	7	72
Jy19	IND	W	1	200	18	52	.346	2	9	.222	7	10	.700	6	23	29	11	18	4	18	4	45
Jy24	NY	L	1	200	20	47	.426	5	12	.417	14	18	.778	9	21	30	15	12	2	16	4	59
Jy26	@SA	L	1	200	30	61	.492	5	8	.625	13	20	.650	8	22	30	15	19	9	8	4	78
Jy29	PHO	L	1	200	26	64	.406	4	11	.364	13	15	.867	12	17	29	14	13	12	11	1	69
Jy31	@SAC	L	1	200	27	52	.519	2	6	.333	11	13	.846	8	21	29	16	17	15	19	6	67
A3	@PH0	L	1	200	25	55	.455	2	6	.333	18	28	.643	13	21	34	16	17	6	14	7	70
A7	LA	W	1	200	28	67	.418	5	17	.294	11	17	.647	12	19	31	15	21	12	14	4	72
A9	SA	W	1	200	24	52	.462	4	7	.571	20	24	.833	9	15	24	15	23	8	18	5	72
A11	@DET	L	1	225	26	72	.361	2	8	.250	18	24	.750	19	18	37	12	24	6	13	6	72
A12	SEA	L	1	200	27	55	.491	3	11	.273	15	18	.833	9	25	34	19	17	5	14	7	72
A16	HOU	W	1	200	24	50	.480	0	6	.000	14	20	.700	3	20	23	17	23	7	12	2	62
A18	@SEA	L	1	200	27	57	.474	6	14	.429	16	22	.727	8	30	38	18	18	5	17	7	76
A21	@PH0	L	1	200	31	62	.500	6	18	.333	15	19	.789	10	24	34	23	15	4	9	5	83
A23	@LA	L	1	200	26	56	.464	5	11	.455	17	20	.850	16	18	34	17	14	6	17	3	74
A27	SAC	L	1	200	24	59	.407	0	6	.000	13	25	.520	17	22	39	13	20	10	17	4	61
	on Totals			6850		2019	.427	129	376	.343	435	592	.735	344		1055	537	665	275	487		2288
Seas	on Averages		2	201.5	25.4	59.4		3.8	11.1		12.8	17.4		10.1	20.9	31.0	15.8	19.6	8.1	14.3	4.2	67.3

SCHEDULE / TABLE OF CONTENTS / 2013 ROSTER / PLAYERS / ADMINISTRATION / MEDIA / 2012 SEASON / 2012 PLAYOFFS /

			uay							
Date	Opp	Score			Total	High Scoring	High Rebounds	High Assists	Opponent Scoring	Atten.
May 22	@HOU	L 65-79	0-0	0-1	0-1	Ohlde-18	Ohlde/Williams-8	Harrower-4	Swoopes-27	8,250
May 25	LA	W 68-65	1-0	0-1	1-1	Smith-24	Ohlde-7	Ohlde-5	Holdsclaw-14	5,665
May 29	SAC	L 66-67	1-1	0-1	1-2	Smith-23	Hayden-8	Jacobs-4	Griffith-18	4,190
Jun 3	@WAS	L 71-74	1-1	0-2	1-3	Smith-20	Ohlde-8	Jacobs/Lovelace-3	Melvin-17	9,620
Jun 4	CHA	W 73-67	2-1	0-2	2-3	Smith-17	Hayden/Ohlde-6	Smith-6		10,974
Jun 7	@HOU	W 62-58	2-1	1-2	3-3	Smith-21	Ohlde-11	Abrosimova-6	Snow-15	4,253
Jun 11	WAS	W 78-60	3-1	1-2	4-3	Smith-27	Ohlde-8	Harrower-6	Beard-19	4,263
Jun 15	@SEAW	86-81 (OT)	3-1	2-2	5-3	Smith-21	Ohlde-10	Harrower-5	Jackson-26	7,789
Jun 17	@SAC	L 50-67	3-1	2-3	5-4	Abrosimova-13	Abrosimova-9	Abrosimova/Harrower-3	Powell-18	7,780
Jun 18	@LA	L 56-69	3-1	2-4	5-5	Ohlde-10	Williams-7	Williams-3	Holdsclaw/Leslie-17	7,815
Jun 22	PHO	W 75-59	4-1	2-4	6-5	Ohlde-14	Hayden/Lassiter-7	Smith-5	Taurasi-14	4,817
Jun 24	@IND	L 55-57	4-1	2-5	6-6	Smith-17	Ohlde-8	Jacobs/Ohlde-4	Miller/Schumacher-10	8,475
Jun 26	SEA	W 73-70	5-1	2-5	7-6	Smith-22	Harrower-7	Jacobs-4	Batkovic-12	5,352
Jun 28	SAN	W 63-53	6-1	2-5	8-6	Hayden-17	Abrosimova/Ohlde-7	Harrower-6	Feenstra-16	4,808
Jun 30	@CON	L 56-71	6-1	2-6	8-7	Smith-11	Ohlde-7	Ohlde-4	Sales-18	6,869
Jul 7	@CHA	L 58-66	6-1	2-7	8-8	Hayden-13	Hayden-10	Harrower-4	Feaster-19	4,071
Jul 13	DET	W 71-61	7-1	2-7	9-8	Abrosimova-22	Ohlde-8	Smith-4	Nolan-13	12,891
Jul 15	@NY	W 64-60	7-1	3-7	10-8	Hayden-14	Hayden-9	Abrosimova-5	Robinson-13	10,682
Jul 17	CON	L 53-72	7-2	3-7	10-9	Lassiter/Smith-11	Havden/Ohlde-9	Smith-3	Dvdek-17	9,011
Jul 19	IND	W 66-45	8-2	3-7	11-9	Ohlde-15	Havden/Williams-7	Lovelace-6	Catchings-12	6,219
Jul 24	NY	L 47-59	8-3	3-7	11-10	Ohlde-17	Four Tied-4	Harrower-6	Hammon-13	5,703
Jul 26	@SAN	L 71-78	8-3	3-8	11-11	Ohlde/Williams-12	Havden-11	Harrower-6	Feenstra-16	6.823
Jul 29	PHO	L 65-69	8-4	3-8	11-12	Abrosimova-20	Ohlde-11	Harrower-5	Taylor-20	5,723
Jul 31	@SAC	L 54-67	8-4	3-9	11-13	Ohlde-10	Ohlde-9	Jacobs-3	Brunson-14	5,708
Aug 3	@PHO	L 64-70	8-4	3-10	11-14	Abrosimova-19	Jones/Ohlde-6	Jacobs-3	Stepanova-18	5,865
Aug 7	LA	W 76-72	9-4		12-14	Harrower-15	Abrosimova-9	Abrosimova/Ohlde-4	Leslie-20	8,828
Aug 9	SAN	W 76-72	10-4		13-14	Lovelace-17	Hayden-11	Jacobs-5	Ferdinand/Ngoyisa-17	6,009
Aug 11		66-72 (OT)			13-15	Abrosimova-18	Williams-7	Harrower-4	Smith-13	8.845
Aug 12	SEA	L 66-72			13-16	Jones-16	Hayden-11	Jones-6	Bird-20	6,352
Aug 16	HOU	W 73-62	11-5		14-16	Jones-17	3 Tied-6	Jones-6	Swoopes-21	5,920
Aug 18	@SEA	L 60-76	11-5		14-17	Ohlde-17	Williams-14	Harrower-3	Jackson-18	9.245
Aug 21	@PHO	L 69-83	11-5		14-18	Abrosimova/Ohlde-14		Jacobs-5	Taurasi-17	6,310
Aug 23	@LA	L 63-74			14-19	Ohlde-16	Williams-5	Jones-4	Holdsclaw-20	8,454
Aug 27	SAC	L 52+61	11-6		14-20	Ohlde-18	Lassiter-7	3 Tied-3	Griffith-17	6,722
1 ug 21	GAU	2 02 701	110	0.14	14 20			0 1100 0	unnur 17	0,722

2	0	05	Season Su	Immarv
---	---	----	-----------	--------

OVERALL Eastern Western		<b>DRE</b> 1-2( 5-7	) 7	1	0 <b>ME</b> 1-6 4-2 7-4		<b>ROA</b> 3-1 1- 2-	4 •5	<b>0T</b> 1-1 0-1 1-0		L	EAM ong: ast:	0 Li W Li W	VER/ 0SS-4 /in-4 0SS-5 /in: 0	1	vs. H	007	3-62	2	HOM Loss Win- Loss Win: Loss	-1 5 -0 08/2					Wir Los	is-7 1-0 is-7	3/23	@ LA	74-63
<b>MONTH</b> May June July Aug.		<b>V/L</b> 1-7 1-6 7-5 -2				70	+ 9	<b>VSE</b> 9-2 5-18		.500	<b>OPP</b> )+ 9· )< 5·		17 11 6,6	Gar 3,44 373	ATTE nes 7 Tota Avera High	al ige	NCE													
MARGINS Won By: Lost By:	<b>1</b> 1	<b>2</b> 1	<b>3</b> 2 1	<b>4</b> 4 1	1	6 1 3	<b>78</b>	<b>9</b>	<b>10</b> 2	<b>11</b> 1 1	<b>12</b> 1	<b>13</b> 2	<b>14</b> 2	<b>15</b> 1	<b>16</b> 1 1	<b>17</b> 1	<b>18</b> 1	<b>19</b> 1	20	<b>21</b> 1	22	23	24	25	26	27	28	29	30+	
E	: Ahead: Behind Tied:				10-: 3-1: 1-(	5		45 50 55	-44% -49% -54% -59% +60%	) ) )		3 0		(		ALL 4-5 5-0 2-1 0-0 0-0		ł	HOM 2-1 0-3 1-0 0-0	1 3 0 0		RO.	AD							

HISTORY RECORDS PLAYOFFS PRESEASON OPPONENTS WNBA COMMUNITY

AUGUSTUS BRUNSON HARRIS JARRY McCARVILLE L. MOORE M. MOORE PETERS RODGERS WHALEN WRIGHT ADDITIONAL RIGHTS

## MINIESOJALY **MEDIA GUIDE**

### TEAM ROSTER 2004



No.	Player	Pos	Ht	Wt	Birthdate	College	Yrs
25	Svetlana Abrosimova	F	6-2	169	07/09/80	Connecticut '01	3
1	Tasha Butts	G	5-11	160	03/10/82	Tennessee '04	R
12	Helen Darling	G	5-6	164	08/29/78	Penn State '00	3
4	Teresa Edwards	G	5-11	155	07/19/64	Georgia '86	1
55	Vanessa Hayden	С	6-4	224	06/05/82	Florida '04	R
23	Amber Jacobs	G	5-8	147	06/29/82	Boston College '04	R
24	Amanda Lassiter	F	6-1	153	06/09/79	Missouri '01	3
5	Stacey Lovelace-Tolbert	F	6-4	170	12/05/74	Purdue '96	2
3	Nicole Ohlde	F	6-5	175	03/13/82	Kansas State '04	R
45	Gwen Slaughter	F	6-2	181	07/01/80	Tulane '03	R
30	Katie Smith	G	5-11	175	06/04/74	Ohio State '96	5
31	Michele Van Gorp	С	6-6	187	05/10/77	Duke '99	5
20	Tamika Williams	F	6-2	192	04/12/80	Connecticut '02	2

Head Coach: Suzie McConnell Serio (Penn State)

Assistant Coaches: Nancy Darsch (Springfield College), Carolyn Jenkins (California-Berkeley)

#### 2004 Starting Lineups

Game #s	Forward	Forward	Center	Guard	Guard	Rec
1-12	Lassiter	Williams	Ohlde	Edwards	Smith	5-7
13-23	Smith	Williams	Ohlde	Darling	Edwards	8-3
24-30, 32-34	Abrosimova	Williams	Ohlde	Darling	Edwards	5-5
31	Abrosimova	Ohlde	Hayden	Darling	Edwards	0-1

#### 2004 Final Statistics

					Field Go	als	3	-Point	FG	Fre	e Thr	ows	R	ebound	ls								
PLAYER	G	GS	MIN	FG	FGA	PCT	FG	FGA	PCT	FT	FTA	PCT	<b>OFF</b>	DEF	TOT	AST	PF	DQ	STL	<b>T0</b>	BLK	PTS	AVG
Smith	23	23	800	137	318	.431	60	139	.432	98	109	.899	17	67	84	52	63	1	23	51	6	432	18.8
Ohlde	34	34	1018	136	308	.442	0	2	.000	125	177	.706	83	111	194	60	103	1	16	74	45	397	11.7
Williams	34	33	978	102	189	.540	1	4	.250	49	87	.563	82	123	205	38	65	0	39	66	5	254	7.5
Abrosimova	22	11	462	49	139	.353	20	53	.377	28	46	.609	17	57	74	45	42	0	30	43	2	146	6.6
Edwards	34	34	697	74	200	.370	25	85	.294	21	30	.700	29	61	90	79	37	0	47	93	8	194	5.7
Hayden	29	1	350	66	159	.415	0	0		21	38	.553	23	61	84	7	65	0	7	34	29	153	5.3
Darling	33	22	707	43	130	.331	12	55	.218	42	63	.667	11	56	67	115	83	0	30	74	4	140	4.2
Lassiter	33	12	563	47	135	.348	27	89	.303	6	9	.667	15	65	80	37	74	0	21	40	22	127	3.8
Lovelace-Tolbert	34	0	388	49	122	.402	3	17	.176	20	24	.833	25	41	66	20	47	0	18	45	9	121	3.6
Jacobs	32	0	391	31	100	.310	19	60	.317	20	22	.909	3	33	36	47	36	0	13	45	0	101	3.2
Van Gorp	8	0	66	9	19	.474	0	1	.000	4	8	.500	6	7	13	1	8	0	0	7	1	22	2.8
Butts	30	0	423	24	80	.300	10	37	.270	18	25	.720	21	41	62	25	37	1	13	23	7	76	2.5
Slaughter	3	0	7	0	1	.000	0	0		2	2	1.000	0	1	1	0	0	0	0	0	1	2	0.7
LYNX	34		6850	767	1900	.404	177	542	.327	454	640	.709	332	724	1056	<b>526</b>	660	3	257	613	139	2165	63.7
OPPONENTS	34		6850	804	1972	.408	92	330	.279	<b>490</b>	669	.732	323	713	1036	508	676	10	333	502	133	2190	64.4
		S	ingle-G	ame Hi	ghs					Av	erage	Per Ga	ame			Care	er Hi	ghs	(C=S	et, T:	=Tied 1	This Se	eason)

		SI	ngle-G	iame	Highs					Avera	ige Per	Game			Career H	igns (C	=Set,	1=110	ed ini	s Sea	son)	
PLAYER	MIN	REB	AST	ST	<b>TO</b>	BL	PTS	MIN	REB	AST	STL	<b>TO</b>	BLK	PTS	FG	FGA	FT	FTA	REB	AST	PTS	
Smith	44	7	6	3	5	3	34	34.8	3.7	2.3	1.00	2.2	0.26	18.8	13	23	18	19	10	8	46	
Ohlde	39	11	5	2	5	5	21	29.9	5.7	1.8	0.47	2.2	1.32	11.7	7C	18C	9C	14C	11C	5	21C	
Williams	37	11	4	4	5	1	22	28.8	6.0	1.1	1.15	1.9	0.15	7.5	9	15	8C	11C	12	5	22C	
Abrosimova	34	9	6	4	5	1	21	21.0	3.4	2.0	1.36	2.0	0.09	6.6	10	23	12	18	15	9	27	
Edwards	34	6	7	4	9	1	18	20.5	2.6	2.3	1.38	2.7	0.24	5.7	6T	13C	5	6	8	8	18C	
Hayden	24	9	2	3	4	4	18	12.1	2.9	0.2	0.24	1.2	1.00	5.3	8C	18C	5C	7C	9C	2	18C	
Darling	38	5	10	5	7	1	14	21.4	2.0	3.5	0.91	2.2	0.12	4.2	6T	12	8	8T	6	10	18	
Lassiter	31	6	5	3	4	2	15	17.1	2.4	1.1	0.64	1.2	0.67	3.8	7T	13	4	8	13	7	16	
Lovelace-Tolbert	25	10	3	4	6	1	12	11.4	1.9	0.6	0.53	1.3	0.26	3.6	6	14	5	7	10C	4	14	
Jacobs	30	4	5	3	4	0	11	12.2	1.1	1.5	0.41	1.4	0.00	3.2	3C	9C	3C	4C	4C	5	11C	
Van Gorp	19	3	1	0	2	1	13	8.3	1.6	0.1	0.00	0.9	0.13	2.8	8	13	5	6	10	4	18	
Butts	30	6	4	2	3	1	13	14.1	2.1	0.8	0.43	0.8	0.23	2.5	4C	7C	4C	4C	6C	4	13C	
Slaughter	4	1	0	0	0	1	2	2.3	0.3	0.0	0.00	0.0	0.33	0.7	0C	1C	2C	2C	10	0	2C	
LYNX	225	42	21	15	26	9	85	201.5	31.1	15.5	7.56	18.0	4.09	63.7	32T	77	37	45	47	25	95	
OPPONENTS	225	40	22	16	23	11	88	201.5	30.5	14.9	9.79	14.8	3.91	64.4	35	83	31	37	47	27	100	

# MINNESOTALYNX MEDIA GUIDE

## **TEAM STATISTICS**

20	04 OF	FE	IN	SI\	/E (	GAN	ΛE-	ΒY	-G	AM	E S	TA	TIS	TIC	CS-							
					F	ield Go	als	3	-Point	t FG	Fr	ee Th	rows	1	Rebou	nds						
Date	Opponent	W/I	LG	MIN	FG	FGA	PCT	FG	FGA	PCT	FT	FTA	PCT	OFF	DEF	TOT	AST	PF	STL	TO	BLK	PTS
M20	@SEA	L	1	200	32	65	.492	10	25	.400	11	15	.733	15	20	35	19	28	12	23	3	85
M22	@SAC	W	1	200	29	63	.460	4	20	.200	7	10	.700	10	22	32	20	17	7	11	2	69
M26	@SA	L	1	200	18	56	.321	0	15	.000	8	13	.615	14	15	29	11	22	9	17	0	44
M28	WAS	W	1	200	22	51	.431	8	14	.571	21	22	.955	7	28	35	18	16	8	23	8	73
M30	NY	L	1	200	23	66	.348	9	28	.321	9	10	.900	10	20	30	18	16	8	14	7	64
Jn3	SA	W	1	200	20	48	.417	4	12	.333	11	19	.579	12	27	39	14	23	9	23	7	55
Jn5	PHO	W	1	200	24	48	.500	5	12	.417	23	26	.885	8	21	29	16	16	3	16	3	76
Jn11	@LA	L	1	200	18	58	.310	5	23	.217	14	21	.667	9	22	31	12	19	9	15	6	55
Jn17	SAC	L	1	200	15	46	.326	5	16	.313	15	21	.714	9	15	24	11	20	8	25	5	50
Jn19	HOU	W	1	200	22	47	.468	4	12	.333	18	22	.818	7	28	35	13	15	2	17	5	66
Jn22	@PHO	L	1	200	17	44	.386	0	5	.000	12	18	.667	8	20	28	7	20	5	22	2	46
Jn24	@SA	L	1	200	22	62	.355	7	17	.412	6	10	.600	12	16	28	15	21	8	16	1	57
Jn27	LA	L	1	200	20	51	.392	5	16	.313	22	32	.688	11	12	23	16	26	9	18	4	67
Jn30	HOU	W	1	225	21	62	.339	5	19	.263	11	19	.579	11	30	41	9	16	9	19	3	58
Jy3	DET	W	1	200	27	60	.450	7	15	.467	17	23	.739	10	19	29	21	15	6	15	6	78
Jy8	@IND	L	1	200	23	52	.442	5	14	.357	5	7	.714	8	18	26	16	16	6	13	4	56
Jy9	PHO	W	1	200	21	55	.382	7	16	.438	12	15	.800	6	24	30	15	18	5	13	3	61
Jy11	SAC	W	1	225	25	60	.417	10	25	.400	23	31	.742	13	22	35	20	21	2	18	3	83
Jy14	CON	W	1	200	23	53	.434	3	16	.188	17	22	.773	10	23	33	19	20	7	17	4	66
Jy15	@NY	W	1	200	24	56	.429	5	15	.333	16	21	.762	12	24	36	13	17	6	15	4	69
Jy18	@PH0	W	1	200	21	54	.389	5	14	.357	16	24	.667	8	18	26	13	21	9	16	2	63
Jy22	@CON	W	1	200	25	64	.391	9	18	.500	9	16	.563	14	28	42	14	16	3	12	8	68
Jy23	@WAS	L	1	200	18	52	.346	2	13	.154	23	25	.920	8	27	35	12	25	5	21	5	61
Jy28	SA	W	1	200	24	50	.480	3	13	.231	15	27	.556	10	19	29	18	12	15	18	3	66
Jy30	SEA	L	1	200	17	58	.293	4	16	.250	17	22	.773	9	23	32	15	15	7	18	5	55
A1	@DET	W	1	200	23	53	.434	5	14	.357	8	12	.667	4	26	30	16	27	8	25	1	59
S1	@HOU	W	1	200	26	54	.481	7	16	.438	13	17	.765	5	21	26	16	26	10	17	2	72
S3	IND	L	1	200	23	66	.348	4	16	.250	11	17	.647	11	23	34	15	22	10	16		61
S8	CHA	L	1	200	24	62	.387	3	16	.188	17	26	.654	11	15	26	18	23	8	13	4	68
S10	SEA	W	1	200	24	52	.462	6	16	.375	10	18	.556	8	19	27	16	15	11	26	9	64
S11	@CHA	L	1	200	20	51	.392	4	14	.286	6	12	.500	13	17	30	15	23	10	25	4	50
S14	@HOU	L	1	200	26	62	.419	3	14	.214	4	9	.444	13	16	29	20	15	9	18	3	59
S17	@LA	W	1	200	27	65	.415	8	15	.533	16	20	.800	6	30	36	21	17	4	15	2	78
S19	@SAC	L	1	200	23	54	.426	6	12	.500	11	18	.611	10	16	26	14	21	10	23	5	63
	on Totals			6850		1900	.404		542	.327	454	640	.709	332		1056	526	660	257	613	139	2165
Seaso	on Averages	;		201.5	22.6	55.9		5.2	15.9		13.4	18.8		9.8	21.3	31.1	15.5	19.4	7.6	18.0	4.1	63.7

20	04 DE	FE	N	SI\												<u> </u>						
						ield Go			Point			ee Thr			Reboui							
Date	Opponent	W/I	LG	MIN	FG	FGA	PCT		FGA	PCT	FT	FTA	PCT	OFF	DEF	TOT	AST	PF	STL	TO	BLK	PTS
M20	@SEA	L	1	200	28	59	.475	8	14	.571	24	35	.686	11	17	28	16	19	15	20	2	88
M22	@SAC	W	1	200	26	63	.413	1	10	.100	8	11	.727	12	18	30	7	18	7	12	5	61
M26	@SA	L	1	200	22	51	.431	2	4	.500	10	18	.556	12	23	35	11	17	12	17	11	56
M28	WAS	W	1	200	27	74	.365	3	18	.167	5	7	.714	12	19	31	13	21	11	13	5	62
M30	NY	L	1	200	27	59	.458	4	10	.400	10	13	.769	6	28	34	21	13	7	16	4	68
Jn3	SA	W	1	200	15	58	.259	1	5	.200	16	22	.727	11	20	31	10	20	14	16	2	47
Jn5	PHO	W	1	200	26	55	.473	1	10	.100	15	20	.750	7	12	19	18	25	10	10	0	68
Jn11	@LA	L	1	200	28	68	.412	6	10	.600	7	13	.538	10	30	40	21	20	7	15	4	69
Jn17	SAC	L	1	200	22	66	.333	2	13	.154	14	18	.778	13	19	32	13	19	16	16	2	60
Jn19	HOU	W	1	200	23	62	.371	2	7	.286	10	16	.625	8	17	25	14	19	10	7	2	58
Jn22	@PH0	L	1	200	26	58	.448	4	17	.235	13	20	.650	12	18	30	14	20	16	11	6	69
Jn24	@SA	L	1	200	24	48	.500	3	5	.600	19	25	.760	9	24	33	14	16	12	13	8	70
Jn27	LA	L	1	200	29	57	.509	2	6	.333	23	29	.793	11	21	32	21	27	11	17	4	83
Jn30	HOU	W	1	225	20	62	.323	3	12	.250	7	13	.538	7	28	35	15	20	8	16	7	50
Jy3	DET	W	1	200	26	60	.433	4	7	.571	14	16	.875	9	18	27	20	22	9	13	3	70
Jy8	@IND	L	1	200	18	50	.360	1	10	.100	21	22	.955	11	18	29	15	13	9	10	5	58
Jy9	PHO	W	1	200	21	56	.375	6	13	.462	11	18	.611	6	24	30	17	22	5	13	4	59
Jy11	SAC	W	1	225	27	58	.466	1	8	.125	18	24	.750	8	16	24	19	29	9	10	2	73
Jy14	CON	W	1	200	23	66	.348	2	10	.200	15	21	.714	17	18	35	12	20	10	16	3	63
Jy15	@NY	W	1	200	23	58	.397	4	15	.267	16	19	.842	9	20	29	14	18	8	14	7	66
Jy18	@PH0	W	1	200	19	47	.404	3	15	.200	19	22	.864	7	19	26	7	21	6	17	6	60
Jy22	@CON	W	1	200	21	66	.318	2	13	.154	8	12	.667	14	20	34	11	14	4	8	4	5
Jy23	@WAS	L	1	200	21	60	.350	0	2	.000	23	35	.657	14	20	34	8	22	9	13	3	65
Jy28	SA	W	1	200	23	52	.442	2	6	.333	5	6	.833	4	19	23	13	26	7	20	1	53
Jy30	SEA	L	1	200	27	61	.443	4	11	.364	12	14	.857	6	30	36	18	23	11	15	5	70
A1	@DET	W	1	200	22	59	.373	0	4	.000	14	26	.538	11	21	32	16	21	8	17	2	58
S1	@HOU	W	1	200	19	51	.373	0	5	.000	26	31	.839	8	25	33	12	19	7	15	1	64
S3	IND	L	1	200	22	51	.431	3	7	.429	22	28	.786	9	30	39	18	18	9	23	6	69
S8	CHA	L	1	200	25	46	.543	4	14	.286	18	28	.643	3	24	27	18	24	6	17	3	72
S10	SEA	W	1	200	24	61	.393	2	12	.167	11	12	.917	10	18	28	17	25	16	21	4	61
S11	@CHA	L	1	200	22	47	.468	5	11	.455	11	20	.550	6	16	22	15	17	13	17	4	60
S14	@HOU	L	1	200	27	60	.450	4	10	.400	12	16	.750	11	20	31	12	10	9	14	4	70
S17	@LA	W	1	200	26	69	.377	2	10	.200	12	14	.857	9	24	33	22	20	10	12	2	66
S19	@SAC	L	1	200	25	54	.463	1	6	.167	21	25	.840	10	19	29	16	18	12	18	2	72
	n Totals			6850		1972	.408	92	330	.279	490	669	.732	323		1036	508	676	333	502		2190
Seaso	n Averages	;	2	201.5	23.6	58.0		2.7	9.7		14.4	19.7		9.5	21.0	30.5	14.9	19.9	9.8	14.8	3.9	64.4

			,							
Date	Opp	Score			Total	High Scoring	High Rebounds	High Assists	Opponent Scoring	Atten.
May 20	@SEA	L 85-88	0-0	0-1	0-1	Edwards/Smith-17	Ohlde-10	Edwards-7	Jackson-31	6,624
May 22	@SAC	W 69-61	0-0	1-1	1-1	Smith-22	Williams-10	Edwards-7	Walker-19	17,317
May 26	@SA	L 44-56	0-0	1-2	1-2	Ohlde-14	Ohlde-9	Edwards-5	Ferdinand-17	6,517
May 28	WAS	W 73-62	1-0	1-2	2-2	Smith-28	Williams-9	Edwards-5	Holdsclaw-16	6,361
May 30	NY	L 64-68	1-1	1-2	2-3	Smith-20	Williams-9	Lassiter-5	Baranova-16	6,009
Jun 3	SAN	W 55-47	2-1	1-2	3-3	Smith-15	Ohlde-9	Smith-4	Thomas-12	6,011
Jun 5	PHO	W 76-68	3-1	1-2	4-3	Williams-22	Williams-10	Edwards-6	Pierson-15	6,321
Jun 11	@LA	L 55-69	3-1	1-3	4-4	Smith-18	Ohlde-10	Ohlde-4	Leslie-19	9,298
Jun 17	SAC	L 50-60	3-2	1-3	4-5	Smith-16	Smith-5	Edwards-3	Griffith-13	4,122
Jun 19	HOU	W 66-58	4-2	1-3	5-5	Smith-22	Williams-11	Smith/Ohlde-5	Swoopes-18	5,879
Jun 22	@PH0	L 46-69	4-2	1-4	5-6	Hayden-10	Ohlde-7	3 Tied-2	Taurasi-18	6,292
Jun 24	@SAN	L 57-70	4-2	1-5	5-7	Smith-18	Williams-11	Darling-6	3 Tied-13	8,248
Jun 27	LA	L 67-83	4-3	1-5	5-8	Ohlde-19	Ohlde-7	Butts-4	Mabika-20	7,123
Jun 30	HOUW	58-50 (OT)	5-3	1-5	6-8	Smith-23	Williams-9	Edwards-3	Berthieu-11	4,722
Jul 3	DET	W 78-70	6-3	1-5	7-8	Smith-27	Darling/Ohlde-5	Darling-9	M.Jones-16	4,786
Jul 8	@IND	L 56-58	6-3	1-6	7-9	Smith-18	Williams-8	Darling-8	Catchings-17	6,112
Jul 9	PHO	W 61-59	7-3	1-6	8-9	Smith-10	Williams/Lovelace-Tolbert-6	Darling/Jacobs-4	DeForge-25	6,030
Jul 11	SACW	83-73 (OT)	8-3	1-6	9-9	Smith-34	Hayden-7	3 Tied-4	Smith-19	6,324
Jul 14	CON	W 66-63	9-3	1-6	10-9	Ohlde-21	Ohlde-11	Darling-5	Whalen-18	16,227
Jul 15	@NY	W 69-66	9-3	2-6	11-9	Smith-12	Hayden/Williams-7	Darling/Edwards-3	Robinson-17	12,799
Jul 18	@PH0	W 63-60	9-3	3-6	12-9	Smith-33	Williams-8	3 Tied-2	P.Taylor-20	6,567
Jul 22	@CON	W 68-52	9-3	4-6	13-9	Smith-27	Williams-10	Jacobs/Ohlde-3	Palmer-10	7,118
Jul 23	@WAS	L 61-65	9-3	4-7	13-10	Smith-19	Ohlde-6	Darling-4	Beard-23	12,648
Jul 28	SAN	W 66-53	10-3	4-7	14-10	Williams-13	Abrosimova-6	Darling-4	Goodson/Randall-10	8,111
Jul 30	SEA	L 55-70	10-4	4-7	14-11	Hayden-12	Abrosimova-9	3 Tied-3	Lennox-23	8,788
Aug 1	@DET	W 59-58	10-4	5-7	15-11	Abrosimova-12	Williams-9	Darling-8	Cash-16	10,568
Sep 1	@HOU	W 72-64	10-4	6-7	16-11	Ohlde-16	Lassiter/Ohlde-5	Darling-8	Swoopes-22	7,160
Sep 3	IND	L 61-69	10-5	6-7	16-12	Ohlde-13	Williams-10	Abrosimova-4	Schumacher-13	13,560
Sep 8	CHA	L 68-72	10-6	6-7	16-13	Ohlde-19	Ohlde-8	Jacobs-5	3 Tied-17	4,332
Sep 10	SEA	W 64-61	11-6	6-7	17-13	Edwards-18	Williams-8	Darling-10	Bird-15	11,402
Sep 11	@CHA	L 50-60	11-6	6-8	17-14	Havden-18	Lovelace-Tolbert-1	Lassiter-5	Smith-Taylor-13	8.043
Sep 14	@HOU	L 59-70	11-6	6-9	17-15	Ohlde-15	Ohlde-8	Abrosimova-6	Thompson-27	6,894
Sep 17	@LA	W 78-66	11-6	7-9	18-15	Ohlde-19	Hayden-9	3 Tied-4	Whitmore-18	9,642
Sep 19	@SAC	L 63-72	11-6	7-10	18-16	Abrosimova-21	Ohlde-7	Darling-7	Griffith-18	9,875
								5		- , - , - ,

#### 2004 Season Summary -

2004 Day-By-Day


OVERALL Eastern Western	-	8-1 6- 2-1	6		<b>OMI</b> 11-6 3-3 8-3	6	3	AD 10 3-3 1-7	2	<b>0T</b> 2-0 2-0		I	Long	J:	0 Lo W Lo W	<b>VER</b> 0ss- /in-6 0ss-3 /in: 0	ALL 1 3 9/1	1051 7 @ 1 9 @	A 78	-66	5	H V L		1 6						Li M Li M		-1 3 -5 09/17		D LA 78-1 @ SAC 6	
<b>MONTH</b> May June July Aug.		<b>W/I</b> 2-3 4-5 8-3 1-0					<b>DFFE</b> 70+ 70< <b>DEFE</b> 70+ 70<	6- 1 <b>NS</b> 2-	1 2-1 3 <b>E</b> 7	5	.500	<b>OPP</b> )+ 1 )< 7	1-8		17 12 7,4	Gar 6,10	nes 8 T Ave	otal rage	NCE																
MARGINS Won By: Lost by:	<b>1</b> 1	<b>2</b> 1 1	<b>3</b> 4 1	<b>4</b> 3	5	6	7	<b>8</b> 7 1	<b>9</b> 1	<b>10</b> 1 2	<b>11</b> 1 1	<b>12</b> 1 1	13 1 1	<b>3 1</b>	1 <b>4</b>	<b>15</b> 1	16 1 1	i 17	18	1	9 2	20	21	22	2	<b>3 2</b> 1	24	25	26	2	7 :	28 2	9	30+	
					9- 8-1 1-	4		0	VE	<b>FALI</b> 5-0 5-0 1-0	) 5			<b>ME</b> 4-2 3-8 0-0			45 50 55	<b>ROAD</b> -44% -49% -54% -59% -60%			12	<b>G%</b> 5-15 5-1 1-0 0-0 0-0		01	VER	7-6 3-0 1-0 0-0	5 ) ) )			5-9 2-	1 0 0	AD			

AUGUSTUS BRUNSON HARRIS JARRY MCCARVILLE L. MOORE M. MOORE PETERS RODGERS WHALEN WRIGHT ADDITIONAL RIGHTS

70

# MINNESOTALYNX MEDIA GUIDE

### TEAM ROSTER 2003



No.	Player	Pos	Ht	Wt	Birthdate	College	Yrs
25	Svetlana Abrosimova	F	6-2	169	07/09/80	Connecticut '01	2
40	Jordan Adams	С	6-3	180	05/24/81	New Mexico '03	R
33	Janell Burse	С	6-5	199	05/19/79	Tulane '01	2
4	Teresa Edwards	G	5-11	155	07/19/64	Georgia '86	R
32	Shaunzinski Gortman	G	6-1	156	12/07/79	South Carolina '02	1
8	Kristi Harrower	G	5-4	139	03/04/75	Australia	4
55	Sheri Sam	F	6-0	160	05/05/74	Vanderbilt '96	4
23	Georgia Schweitzer	G	6-0	160	01/31/79	Duke '01	2
30	Katie Smith	G	5-11	167	06/04/74	Ohio State '96	4
31	Michele Van Gorp	С	6-6	178	05/10/77	Duke '99	4
20	Tamika Williams	F	6-2	205	04/12/80	Connecticut '02	1

#### Head Coach: Suzie McConnell Serio (Penn State)

Assistant Coaches: Nancy Darsch (Springfield College), Carolyn Jenkins (California-Berkeley)

#### 2003 Starting Lineups

Game #s	Forward	Forward	Center	Guard	Guard	Rec
1-19	Sam	Abrosimova	Williams	Edwards	Smith	10-9
20	Sam	Williams	Van Gorp	Edwards	Smith	1-0
21-28	Sam	Williams	Burse	Edwards	Smith	4-4
29-34	Abrosimova	Williams	Burse	Edwards	Smith	3-3

#### 2003 Final Statistics

					Field Go		3-Point FG				Free Throws			Rebour										
PLAYER	G	GS	MIN	FG	FGA	PCT	FG	FGA	PCT	FT	FTA	PCT	OFF			AST			STL	TO	BLK			-
Smith	34	34	1185	208	455	.457	78	200	.390	126	143	.881	40				112	2	25	67	6			
Sam	34	28	953	138	360	.383	24	73	.329	74	105	.705	46			88	70	0	38	48	6			
Abrosimova	30	25	792	112	285	.393	25		.305	69	98		44	•••		82	79	0	44	90	11	318		
Williams	34	34	1121	129	193	.668	0	_	.000	45	93		92			44	78	0	34	58	10			
Burse	29	14	438	76	155	.490	0	2	.000	54		.771	40			19	81	2	13	42	28			
Van Gorp	31	1	528	70	162	.432	0	1	.000	35		.673	32			17	87	2	10	56	20		5.6	
Edwards	34	34	854	63	168	.375	24	80	.300	31		.775	24		105	148	60	0	41	92	11	181	5.3	
Adams	10	0	96	13	33	.394	5		.417	2	_	1.000	10			4	10	0	2	10	3			
Harrower	31	0	499	32	87	.368	16	43	.372	8		.615	9			72	15	0	18	39	3			
Gortman	25	0	200	21	49	.429	5	20	.250	3		.750	9			14	25	0	11	20	1	50		
Schweitzer	16	0	118	6	17	.353	3	9	.333	0	0		7		18	7	6	0	3	8	1	15		
LYNX	34		6850	875	1978	.442	180	524	.344	450	624		361		1079	580		-	242 !		101			
OPPONENTS	34		6850	878	2067	.425	141	446	.316	473	633	.747	337	652	989	528	666	10	271	471	126	2380	69.7	,
							ne Highs																	
			•		•						•	Per G	ame			Care			•			This S		·
PLAYER	MIN	S REB	ingle-G AST	ame H ST	•	l pts		MI	N REI		•	Per G STL	ame TO	BLK	PTS	Care		ghs ( FGA	•			This S REB AS		·
<b>PLAYER</b> Smith	<b>MIN</b> 41		•		TO B	L PTS 2 34		<b>MI</b> 34.9		B AS	т		<b>TO</b>	<b>BLK</b> 0.18		Care			F	ΓF	ta r			S
		REB	AST	ST	<b>то в</b> 6				9 4.	<b>B AS</b> 1 2.	5 0	STL	<b>TO</b> 2.0		18.2	Care	FG	FGA	F	T F #	<b>ta r</b> 19	<b>REB AS</b> 10	ST PTS	<b>S</b> 6
Smith	41	<b>REB</b> 8	AST 6	<b>ST</b> 3	то в 6 4	2 34		34.9	9 4. <sup>-</sup> 0 4.:	<b>B AS</b> 1 2. 2 2.	5 0 6 1	<b>STL</b> .74	<b>T0</b> 2.0 1.4	0.18	18.2 11.0	Care	<b>FG</b> 13	FGA 23	F 3 ; 5 7	<b>T F</b> #	<b>TA R</b> 19 10	<b>EB AS</b> 10 10 8	<b>ST PTS</b> 8 46	5 6 7
Smith Sam	41 38	<b>REB</b> 8 9	<b>AST</b> 6 8	<b>ST</b> 3 3	<b>TO B</b> 6 4 7	2 34 2 20		34.9 28.0	9 4.° 0 4.1 4 4.°	<b>B AS</b> 1 2. 2 2. 7 2.	5 0 .5 1 .7 1	<b>STL</b> .74 .12	<b>T0</b> 2.0 1.4 3.0	0.18 <sup>-</sup> 0.18 <sup>-</sup>	18.2 11.0	Care	<b>FG</b> 13 12	FGA 23 26	F 3 : 5 7 3 10	<b>T F</b> #	<b>TA R</b> 19 10 18	<b>EB AS</b> 10 10 8 15 9	<b>ST PTS</b> 8 46 3C 27	5 6 7 7
Smith Sam Abrosimova	41 38 36	<b>REB</b> 8 9 10	<b>AST</b> 6 8 9	<b>ST</b> 3 3 4	<b>TO B</b> 6 4 7 6	2 34 2 20 2 23		34.9 28.0 26.4	9 4. <sup>°</sup> 0 4. <sup>°</sup> 4 4. <sup>°</sup> 0 6. <sup>°</sup>	B         AS           1         2.           2         2.           7         2.           1         1.	5 0 .5 0 .6 1 .7 1 .3 1	<b>STL</b> .74 .12 .47	<b>T0</b> 2.0 1.4 3.0 1.7	0.18 <sup>-</sup> 0.18 <sup>-</sup> 0.37 <sup>-</sup>	18.2 11.0 10.6	Care	FG 13 12 10	FGA 23 26 23	F 3 ; 5 7 3 10 5 0	<b>T F</b> # T <sup>-</sup> 0	<b>TA R</b> 19 10 18 8T 1	EB         AS           10         10           10         8           15         9           12T         5	<b>ST PTS</b> 8 46 8C 27 9C 27	9 6 7 7 9
Smith Sam Abrosimova Williams	41 38 36 38	<b>REB</b> 8 9 10 12	AST 6 8 9 5	<b>ST</b> 3 4 3	<b>TO B</b> 6 4 7 6 5	2 34 2 20 2 23 2 16		34.9 28.0 26.4 33.0	9 4. <sup>2</sup> 0 4.2 4 4. <sup>2</sup> 0 6. <sup>2</sup> 1 3. <sup>2</sup>	B         AS           1         2.           2         2.           7         2.           1         1.           7         0.	5 0 5 0 6 1 7 1 3 1 7 0	STL .74 .12 .47 .00	<b>TO</b> 2.0 1.4 3.0 1.7 1.4	0.18 0.18 0.37 0.29	18.2 11.0 10.6 8.9	Care	FG 13 12 10 9	FGA 23 26 23 15	F 3 1 3 1 5 0 6	<b>T F</b> # T 0 6	<b>TA R</b> 19 10 18 8T 1 7 1	EB         AS           10         10           10         8           15         9           12T         5	<b>ST PTS</b> 8 46 8C 27 9C 27 5C 19	, 6 7 7 9
Smith Sam Abrosimova Williams Burse	41 38 36 38 34	REB 8 9 10 12 12	AST 6 8 9 5 4	<b>ST</b> 3 4 3	<b>TO B</b> 6 4 7 6 5 6	2 34 2 20 2 23 2 16 5 21		34.9 28.0 26.4 33.0 15.7	9       4.1         0       4.1         4       4.1         0       6.1         1       3.1         0       3.1	B         AS           1         2.           2         2.           7         2.           1         1.           7         0.           5         0.	5 0 5 1 7 1 3 1 7 0 5 0	STL .74 .12 .47 .00 .45	<b>T0</b> 2.0 1.4 3.0 1.7 1.4 1.8	0.18 0.18 0.37 0.29 0.97	18.2 11.0 10.6 8.9 7.1	Care	FG 13 12 10 9 9C	FGA 23 26 23 15 170	F 7 7 7 7 7 7 7 7 7 7 7 7 7	<b>T F</b> # T 0 6 T T	<b>TA R</b> 19 10 18 8T 1 7 1 6T 1	REB         AS           10         10           10         10           15         9           12T         5           12C         4           10C         10	ST         PTS           8         46           3C         27           9C         27           5C         19           4C         210	, 6 7 7 9 0 8
Smith Sam Abrosimova Williams Burse Van Gorp	41 38 36 38 34 31	<b>REB</b> 8 9 10 12 12 12	AST 6 8 9 5 4 3	<b>ST</b> 3 4 3 4 1	<b>TO B</b> 6 4 7 6 5 6 6	2 34 2 20 2 23 2 16 5 21 2 17		34.9 28.0 26.4 33.0 15.1 17.0	9       4.1         0       4.1         4       4.1         0       6.1         1       3.1         0       3.1         1       3.1	B         AS           1         2.           2         2.           7         2.           1         1.           7         0.           5         0.           1         4.	5 0 6 1 7 1 3 1 7 0 5 0 4 1	STL .74 .12 .47 .00 .45 .32	<b>T0</b> 2.0 1.4 3.0 1.7 1.4 1.8 2.7	0.18 0.18 0.37 0.29 0.97 0.65	18.2 11.0 10.6 8.9 7.1 5.6	Care	FG 13 12 10 9 9C 8	FGA 23 26 23 15 170 130	F 7 7 7 7 7 10 7 10 7 10 5 10 10 10 10 10 10 10 10 10 10	<b>T F</b> # 7 0 7 6 8 T T 0 C 0	<b>TA R</b> 19 10 18 8T 1 6T 1 6C	REB       AS         10       8         10       8         15       9         12T       5         12C       4         10C       8         8C       8	8         46           8         27           8C         27           9C         27           5C         19           4C         210           4         18	5 6 7 7 9 0 0 8 0
Smith Sam Abrosimova Williams Burse Van Gorp Edwards	41 38 36 38 34 31 32	REB 8 9 10 12 12 10 8	AST 6 8 9 5 4 3 8	<b>ST</b> 3 4 3 4 1 6	<b>TO B</b> 6 4 7 6 5 6 6 6	2 34 2 20 2 23 2 16 5 21 2 17 2 15		34.9 28.0 26.4 33.0 15.1 17.0 25.1	9 4. 0 4. 4 4. 0 6. 1 3. 1 3. 1 3. 6 2.	B         AS           1         2.           2         2.           7         2.           1         1.           7         0.           5         0.           1         4.           3         0.	5 0 6 1 7 1 3 1 7 0 5 0 4 1 4 0	STL .74 .12 .47 .00 .45 .32 .21	<b>TO</b> 2.0 1.4 3.0 1.7 1.4 1.8 2.7 1.0	0.18 0.18 0.37 0.29 0.97 0.65 0.32	<ul> <li>18.2</li> <li>11.0</li> <li>10.6</li> <li>8.9</li> <li>7.1</li> <li>5.6</li> <li>5.3</li> </ul>	Care	FG 13 12 10 9 9C 8 6C	FGA 23 26 23 15 170 130 100	F 7 7 7 1 1 5 1 1 1 1 1 1 1 1 1 1 1 1 1	T F H T C C C C C	<b>TA R</b> 19 10 18 8T 1 6T 1 6C	REB       AS         10       8         10       8         15       9         12T       5         12C       4         10C       8         8C       8	ST         PTS           8         46           3C         27           9C         27           5C         19           4C         210           4         18           3C         150	5 6 7 7 9 0 8 0 0 0
Smith Sam Abrosimova Williams Burse Van Gorp Edwards Adams	41 38 36 38 34 31 32 30	REB 8 9 10 12 12 10 8 10	AST 6 8 9 5 4 3 8 2	<b>ST</b> 3 4 3 4 1 6	<b>TO B</b> 6 4 7 6 5 6 6 6 4	2 34 2 20 2 23 2 16 5 21 2 17 2 15 1 13		34.9 28.0 26.4 33.0 15.7 17.0 25.7 9.0	9       4.1         0       4.4         4       4.1         0       6.1         1       3.1         0       3.4         1       3.1         1       3.1         1       3.1         1       3.1         1       3.1         1       3.1         1       3.1         1       1.1	B         AS           1         2.           2         2.           7         2.           1         1.           7         0.           5         0.           1         4.           3         0.           3         2.	T     S       5     0       6     1       7     1       3     1       7     0       5     0       4     0       3     0	STL .74 .12 .47 .00 .45 .32 .21 .20	<b>TO</b> 2.0 1.4 3.0 1.7 1.4 1.8 2.7 1.0 1.3	0.18 0.18 0.37 0.29 0.97 0.65 0.32 0.30	<ul> <li>18.2</li> <li>11.0</li> <li>10.6</li> <li>8.9</li> <li>7.1</li> <li>5.6</li> <li>5.3</li> <li>3.3</li> </ul>	Care	FG 13 12 10 9 9C 8 6C 4C	FGA 23 26 23 15 170 130 100	F 7 7 7 7 7 7 7 7 7 7 7 7 7	<b>T</b> <b>F</b> <b>F</b> <b>F</b> <b>F</b> <b>F</b> <b>F</b> <b>F</b> <b>F</b>	TA     R       19     10       18     1       8T     1       7     1       6T     1       6C     2C       2C     1	REB       AS         10       10         10       8         15       9         12T       5         12C       4         10C       8         8C       8         10C       2         6       6	ST         PTS           8         46           8C         27           9C         27           5C         19           4C         210           4         18           8C         150           2C         130	5 6 7 7 9 0 8 0 0
Smith Sam Abrosimova Williams Burse Van Gorp Edwards Adams Harrower	41 38 36 38 34 31 32 30 26	REB 8 9 10 12 12 10 8 10 4	AST 6 8 9 5 4 3 8 2 7	<b>ST</b> 3 4 3 4 1 6 1 2	<b>TO B</b> 6 4 7 6 5 6 6 6 4 3	2       34         2       20         2       23         2       16         5       21         2       17         2       15         1       13         1       10		34.9 28.0 26.4 33.0 15.7 17.0 25.7 9.0 16.7	9       4.1         0       4.1         1       3.1         1       3.1         1       3.1         1       3.1         1       3.1         1       3.1         1       3.1         1       3.1         1       3.1         1       3.1         1       3.1         1       1.3         0       1.3	B         AS           1         2.           2         2.           7         2.           1         1.           7         0.           5         0.           1         4.           3         0.           3         0.	T     S       .5     0       .6     1       .7     1       .3     1       .7     0       .5     0       .4     1       .3     0       .6     0	STL .74 .12 .47 .00 .45 .32 .21 .20 .58	<b>T0</b> 2.0 1.4 3.0 1.7 1.4 1.8 2.7 1.0 1.3 0.8	0.18 0.18 0.37 0.29 0.97 0.65 0.32 0.30 0.10	<ul> <li>18.2</li> <li>11.0</li> <li>10.6</li> <li>8.9</li> <li>7.1</li> <li>5.6</li> <li>5.3</li> <li>3.3</li> <li>2.8</li> </ul>	Care	FG 13 12 10 9 9C 8 6C 4C 5	FGA 23 26 23 15 170 130 100 100 9	F 7 7 7 10 7 7 7 7 7 7 7 7 7 7 7 7 7	<b>T</b> <b>F</b> <b>F</b> <b>F</b> <b>F</b> <b>F</b> <b>F</b> <b>F</b> <b>F</b>	TA     R       19     10       18     1       8T     1       6T     1       6C     2C       12	REB       AS         10       10         10       8         15       9         12T       5         12C       4         10C       8         8C       8         10C       2         6       6	ST         PTS           8         46           3C         27           9C         27           5C         19           4C         210           4         18           3C         150           2C         130           9         20	5 6 7 7 9 0 8 0 4

201.5 29.1 15.5 7.97 13.9 3.71 69.7

AUGUSTUS BRUNSON HARRIS JARRY McCARVILLE L. MOORE M. MOORE PETERS RODGERS WHALEN WRIGHT ADDITIONAL RIGHTS

35 83 31 37 47 27C 100

SCHEDULE / TABLE OF CONTENTS / 2013 ROSTER / PLAYERS / ADMINISTRATION / MEDIA / 2012 SEASON / 2012 PLAYOFFS / HISTORY / RECORDS / PLAYOFFS / PRESEASON / OPPONENTS / WNBA / COMMUNITY

**OPPONENTS** 

225

27 18 21 10 88

# MINNESOTALYNX MEDIA GUIDE

## **TEAM STATISTICS**

2003 OFFENSIVE GAME-BY-GAME STATISTICS Field Goals 3-Point FG Free Throws Rebounds																						
Date	Opponent	W/L	LG	MIN	FG	FGA	PCT	FG	FGA	PCT	FT	FTA	PCT	OFF	DEF	TOT	AST	PF	STL	TO	BLK	PTS
M24	SAC	W	1	200	26	51	.510	6	13	.462	14	22	.636	6	26	32	18	15	8	21	5	72
M28	LA	L	1	200	28	64	.438	10	29	.345	14	17	.824	8	18	26	23	18	8	14	1	80
M30	@SA	W	1	200	28	72	.389	4	15	.267	15	21	.714	14	21	35	18	13	11	9	1	75
Jn1	HOU	W	1	225	24	62	.387	6	20	.300	14	18	.778	13	18	31	17	21	12	17	4	68
Jn6	NY	L	1	200	24	60	.400	4	24	.167	8	14	.571	13	12	25	18	13	5	13	0	60
Jn10	@LA	L	1	200	30	56	.536	4	10	.400	11	19	.579	7	18	25	23	15	7	12	5	75
Jn12	@SAC	L	1	200	20	55	.364	2	10	.200	13	21	.619	12	17	29	10	21	3	20	1	55
Jn14	@SEA	W	1	200	30	63	.476	9	17	.529	8	14	.571	13	20	33	14	11	3	8	2	77
Jn17	HOU	L	1	200	26	58	.448	4	18	.222	12	19	.632	12	13	25	18	18	7	9	5	68
Jn20	@CHA	L	1	200	28	63	.444	5	16	.313	11	17	.647	14	13	27	16	23	12	15	0	72
Jn21	IND	W	1	200	21	61	.344	3	14	.214	21	28	.750	15	22	37	14	17	9	15	3	66
Jn27	PHO	W	1	200	26	51	.510	8	16	.500	7	9	.778	8	23	31	20	15	11	27	4	67
Jn29	@WAS	W	1	200	23	50	.460	5	15	.333	8	12	.667	7	27	34	12	16	7	20	8	59
Jy1	@HOU	L	1	200	24	45	.533	4	14	.286	17	21	.810	4	21	25	13	16	2	14	0	69
Jý5	CLE	L	1	200	24	48	.500	5	11	.455	18	21	.857	5	19	24	21	25	3	19	2	71
Jy8	SAC	W	1	200	28	64	.438	8	16	.500	13	16	.813	12	23	35	21	16	14	12	4	77
Jy10	CON	W	1	200	32	59	.542	6	15	.400	13	22	.591	9	24	33	23	18	7	13	0	83
Jy16	SA	W	1	200	30	63	.476	9	16	.563	16	23	.696	11	29	40	21	18	6	16	5	85
Jy17	@CLE	L	1	200	23	56	.411	3	11	.273	12	13	.923	11	19	30	14	28	5	22	5	61
Jy20	SEA	W	1	200	23	42	.548	5	11	.455	18	26	.692	5	22	27	15	19	8	18	3	69
Jy23	@CON	L	1	200	25	71	.352	9	28	.321	11	13	.846	19	22	41	13	17	7	16	2	70
Jy25	SA	W	1	200	32	68	.471	6	15	.400	11	13	.846	16	19	35	21	13	13	13	2	81
Jy26	@IND	W	1	200	25	52	.481	7	15	.467	13	15	.867	6	29	35	16	23	2	19	8	70
Jy29	@HOU	L	1	200	23	58	.397	6	16	.375	6	8	.750	9	24	33	14	20	7	20	2	58
A2	SEA	W	1	200	29	62	.468	5	17	.294	10	16	.625	14	22	36	23	16	6	17	6	73
A4	PHO	W	1	200	19	41	.463	3	10	.300	20		1.000	8	25	33	15	16	7	22	2	61
A6	@PH0	L	1	200	19	53	.358	5	15	.333	6	9	.667	6	24	30	16	20	4	20	4	49
A8	@SEA	L	1	200	26	62	.419	1	9	.111	12	18	.667	15	21	36	3	17	6	15	0	65
A9	@SAC	w	1	200	22	44	.500	3	12	.250	30	45	.667	6	23	29	15	30	7	17	3	77
A14	LA	L	1	200	28	57	.491	11	21	.524	16	21	.762	7	21	28	21	21	5	21	1	83
A16	@SA	W	1	200	27	66	.409	4	12	.333	15	21	.714	16	23	39	19	21	5	14	2	73
A20	@PH0	W	1	200	26	55	.473	3	.9	.333	14	16	.875	14	21	35	16	17	6	17	5	69
A21	@LA	L	1	200	26	69	.377	3	15	.200	10	14	.714	11	15	26	20	21	8	13	0	65
A23	DET	L		225	30	77	.390	4	19	.211	13	22	.591	15	24	39	19	26	11 242	20	6	77
	n Totals			6850		1978	.442	180	524	.344		624	.721	361		1079	580	634		558	101	2380
Seaso	on Averages	5	- 2	201.5	25.7	58.2		5.3	15.4		13.2	18.4		10.6	21.1	31.7	17.1	18.6	7.1	16.4	3.0	70.0

2003 DEFENSIVE GAME-BY-GAME STATISTICS																						
Dete	0		~			ield Go FGA			-Point FGA						lebour DEF		AST	PF	STL	70	BLK	PTS
Date M24	Opponent SAC	W	G	MIN 200	FG 32	FGA 71	PCT .451	<b>FG</b> 5	14	PCT .357	<b>FT</b> 2	FTA 7	PCT .286	11	17	<b>TOT</b> 28	27	20	11	<b>TO</b> 12	BLK 2	71
M28	LA	VV	1	200	32 29	62	.451	5 5	14	.333	20		.200	10	22	20 32	16	20	4	16	2	83
M30	@SA	Ŵ	1	200	29	64	.400	2	7	.333	11	18	.611	14	24	38	13	22	4 5	16	4	65
Jn1	HOU	Ŵ	1	200	20	04 58	.406	4	12	.200	18	19	.947	14	24	30	11	22	с 8	20	4	64
Jn6	NY	VV	1	225	29	53	.302	4	12	.333	4	19	.800	9	22	30	23	18	5	18	3	64 70
Jn10	@LA	L.	÷	200	31	62	.500	0 4	10	.421	10	14	.714	9	18	27	23	21	6	13	4	70
Jn12	@SAC	Ľ	÷	200	25	59	.424	5	16	.400	13	19	.684	9	19	28	16	20	9	13	6	68
Jn12	@SEA	Ŵ	i	200	30	62	.424	5	13	.385	7	9	.778	9	17	26	16	18	3	7	4	72
Jn17	HOU	I I	i	200	26	49	.531	5	7	.714	20	23	.870	8	20	28	20	21	6	16	4	77
Jn20	@CHA	ĩ.	÷.	200	25	44	.568	5	10	.500	21	29	.724	8	15	23	14	17	9	21	1	76
Jn21	IND	Ŵ	i	200	23	61	.377	3	13	.231	- 9	16	.563	12	22	34	11	23	9	16	5	58
Jn27	PHO	ŵ	i.	200	23	61	.377	5	17	.294	8	11	.727	7	11	18	12	17	18	16	4	59
Jn29	@WAS	Ŵ	i.	200	21	62	.339	3	16	.188	5	7	.714	10	18	28	12	16	6	14	2	50
Jy1	@HOU	Ë	i	200	29	67	.433	3	13	.231	10	12	.833	11	16	27	13	17	4	6	4	71
Jy5	CLE	Ē	1	200	28	55	.509	5	12	.417	18	27	.667	9	16	25	19	24	11	12	3	79
Jy8	SAC	W	1	200	22	56	.393	3	14	.214	12	19	.632	10	21	31	13	17	8	18	2	59
Jy10	CON	W	1	200	27	68	.397	9	20	.450	12	16	.750	12	19	31	19	19	9	14	1	75
Jý16	SA	W	1	200	29	67	.433	2	7	.286	18	22	.818	7	19	26	19	16	5	10	7	78
Jy17	@CLE	L	1	200	20	60	.333	5	16	.313	25	32	.781	15	17	32	12	18	9	15	4	70
Jy20	SEA	W	1	200	20	56	.357	3		.231	15	17	.882	8	15	23	15	24	6	15	2	58
Jy23	@CON	L	1	200	29	61	.475	4	12	.333	22	26	.846	8	25	33	14	16	11	9	3	84
Jy25	SA	W	1	200	23	60	.383	2	10	.200	6	8	.750	10	17	27	15	14	5	18	4	54
Jy26	@IND	W	1	200	21	66	.318	3		.136	20	27	.741	12	18	30	13	21	11	12	3	65
Jy29	@HOU	L	1	200	26	62	.419	6	15	.400	15	19	.789	6	27	33	17	10	8	11	3	73
A2	SEA	W	1	200	24	70	.343	4	14	.286	19	21	.905	17	19	36	8	20	8	12	2	71
A4	PHO	W	1	200	22	60	.367	3	11	.273	.9	14	.643	12	10	22	13	22	11	11	3	56
A6	@PHO	Ļ	1	200	19	55	.345	1	1	.143	17	24	.708	6	20	26	9	15	11	11	3	56
A8	@SEA	L	1	200	29	62	.468	1	10	.100	9	15	.600	9	18	27	13	18	7	10	10	68
A9	@SAC	W	1	200	25	60	.417	5	17	.294	18	32	.563	8	20	28	17 22	31 22	6	13	2	73 87
A14 A16	LA @SA	Ŵ	1	200 200	32 23	69 57	.464 .404	5	17 8	.294	18 17	23 21	.783 .810	11 7	20 18	31 25	22	22	14 6	13 15	5	87 64
A10 A20	@SA @PH0	Ŵ	+	200	23	57 60	.404	5	7	.125	9	14	.643	11	13	25 24	14	18	6	12	2	66
A20 A21	@LA	L	i	200	31	58	.433	8	18	.444	18	21	.857	10	25	35	23	20	5	16	6	88
A21	DET	i i	÷	200	32	70	.334	0 4	14	.286	18	26	.692	13	33	46	19	20	11	20	6	86
	on Totals	Ľ.,	34	6850		2067	.437		446	.200			.032	337	652	989	528	666	271	471		2370
	on Averages			01.5	25.8	60.8	.420		13.1	.010	13.9			9.9	19.2	29.1	15.5	19.6	8.0	13.9	3.7	69.7
00030			-		20.0	50.0					10.0			0.0	10.2	-0.1	.0.0	10.0	0.0	10.0	0.7	0011

Date	Opp `	Score	Home	Road	Total	High Scoring	High Rebounds	High Assists	Opponent Scoring	
May 24	SAC	W 72-71	1-0	0-0	1-0	Abrosimova-23	Williams-8	Smith-6	Smith-24	
May 28	LA	L 80-83	1-1	0-0	1-1	Smith-19	Williams-8	Harrower-6	Leslie-28	
May 30	@San	W 75-65	1-1	1-0	2-1	Smith-21	3 Tied-7	Abrosimova-9	Dydek-20	
Jun 1	HOUW	68-64 (OT)	2-1	1-0	3-1	Sam-14	Abrosimova-7	Harrower-4	Cooper-22	
Jun 6	NY	L 60-70	2-2	1-0	3-2	Smith-12	Smith-6	Harrower-4	Hammon-33	
Jun 10	@LA	L 75-76	2-2	1-1	3-3	Abrosimova-20	Sam-6	Edwards-6	Leslie-19	
Jun 12	@Sac	L 55-68	2-2	1-2	3-4	Williams-15	Abrosimova-10	Abrosimova-3	Smith-17	
Jun 14	@Sea	W 77-72	2-2	2-2	4-4	Smith-32	Williams-9	Edwards/Sam-4	Jackson-18	
Jun 17	HOU	L 68-77	2-3	2-2	4-5	Smith-27	Williams-6	Edwards-6	Thompson-30	
Jun 20	@Cha	L 72-76	2-3	2-3	4-6	Williams-16	Gortman-5	Edwards-6	Feaster-17	
Jun 21	IND	W 66-58	3-3	2-3	5-6	Smith-19	Sam-9	Edwards-5	Brown-20	
Jun 27	PH0	W 67-59	4-3	2-3	6-6	Smith-18	Smith-7	Edwards-6	Jackson-18	
Jun 29	@Was	W 59-50	4-3	3-3	7-6	Smith-19	Van Gorp-6	Edwards-4	Sanford-10	
Jul 1	@Hou	L 69-71	4-3	3-4	7-7	Abrosimova-21	Smith-6	3 Tied-3	Swoopes-19	
Jul 5	CLE	L 71-79	4-4	3-4	7-8	Smith-21	3 Tied-4	Harrower-7	Jackson-30	
Jul 8	SAC	W 77-59	5-4	3-4	8-8	Smith-26	Abrosimova-8	Edwards-6	Griffith-17	
Jul 10	CON	W 83-75	6-4	3-4	9-8	Smith-34	Williams-12	Edwards-8	Wyckoff/Palmer-17	
Jul 16	SAN	W 85-78	7-4	3-4	10-8	Smith-27	Williams-12	Edwards-7	3 Tied-18	
Jul 17	@Cle	L 61-70	7-4	3-5	10-9	Smith-22	Van Gorp-10	Edwards-5	Taylor-16	
Jul 20	SEA	W 69-58	8-4	3-5	11-9	Smith-19	Smith-6	Sam-8	Jackson-30	
Jul 23	@Con	L 70-84	8-4	3-6	11-10	Smith-20	Adams-10	Edwards/Sam-3	S. Johnson-20	
Jul 25	SAN	W 81-54	9-4		12-10	Smith-23	Williams-7	Edwards/Harrower-5	Ferdinand-19	
Jul 26	@Ind	W 70-65	9-4		13-10	Smith-21	Burse-9	Edwards-8	Catchings-20	
Jul 29	@Hou	L 58-73	9-4		13-11	Sam-16	Burse-9	Edwards-5	Arcain-20	
Aug 2	SEA	W 73-71	10-4		14-11	Burse-20	Burse-12	Edwards-8	Bird-17	
Aug 4	PH0	W 61-56	11-4		15-11	Sam-18	Sam-7	3 Tied-3	Jackson/Harrison-14	ŀ.
Aug 6	@Pho	L 49-56	11-4		15-12	Williams-12	Burse-9	Edwards-4	DeForge-15	
Aug 8	@Sea	L 65-68	11-4		15-13	Smith-20	Williams-12	3 Tied-1	Jackson-16	
Aug 9	@Sac	W 77-73	11-4		16-13	Smith-27	Abrosimova/Edwards-6	Edwards-7	Walker-18	
Aug 14	LA	L 83-87	11-5		16-14	Abrosimova-15	Burse-7	Smith-6	Milton-21	
Aug 16	@San	W 73-64	11-5		17-14	Smith-17	Abrosimova-10	Edwards-7	Goodson-20	
Aug 20	@Pho	W 69-66	11-5		18-14	Burse/Smith-16	Williams-7	Edwards/Smith-4	DeForge-18	
Aug 21	@Los	L 65-88	11-5		18-15	Abrosimova-15	Abrosimova-5	Harrower-6	Teasley-17	
Aug 23	DETL 7	77-86 (OT)	11-6	7-10	18-16	Smith-19	Williams-8	Williams-5	Holland-Corn-19	

#### 2003 Season Summary

OVERALL EASTERN WESTERN MONTH		COF 18-1 14-1	16 -6 10		0M 11- 2- 9-	6 3 3		10 -3 -7	(	<b>0T</b> 1-1 0-1 1-0	100	L	.ong: .ast:		OVER Loss- Win-3 Loss- Win: ( Loss:	ALI 2 3 08/2 08/	20 @ 1 /23 vs	PHO 6 . Det	69-66 77-8	6	  \ 	HOME Loss-1 Vin-7 Loss-1 Vin: C Loss:	2 2 )8/0							-1 -3 -3 08/	/20 @ 3/21 (		
MONTH May June July Aug.		2-1 5-5 6-5 5-5	5				0FFE 70+ 70< DEFE 70+	11 7- NS	-7 -9 <b>5E</b>		.500		0-11	1 1 7	7 Ga 20,25	me 53 Ave	s Total erage	ANGE															
MARGINS WON BY:		12	2 <b>3</b> 1	<b>4</b> 2	<b>5</b> 3		70< 7 1	12 8 3	9 2	<b>10</b> 1	<b>11</b> 1	12	13				6 17	7 <b>18</b>	19	20	21	22	23	32	42	5	26	<b>27</b> 1	28	29	304		
	Ahea Behii	nd:	2	2	11 6-	-5 10 -1	1	1 0	3 VEI	1 RALI 7-2 4-4	2		1 HOM 4- 2- 1-	3	1	45	<b>ROAD</b> -44% 5-49%	1		<b>FG</b> 5-1 8- 5-	2	0	VER	ALL 3-4 4-1			1	<b>MEF</b> 2-8 4-0 1-2	ROAD				
I	Fied:				I	-1				0-0	J		+60				0-54% 5-59% 0-0			5- 0- 0-	0			4-1 0-0 0-0				1-2 0-0					

AUGUSTUS BRUNSON HARRIS JARRY McCARVILLE L. MOORE M. MOORE PETERS RODGERS WHALEN WRIGHT ADDITIONAL RIGHTS SCHEDULE / TABLE OF CONTENTS / 2013 ROSTER / PLAYERS / ADMINISTRATION / MEDIA / 2012 SEASON / 2012 PLAYOFFS / HISTORY / RECORDS / PLAYOFFS / PRESEASON / OPPONENTS / WNBA / COMMUNITY

72

## MINNESOTA LYNX **MEDIA GUIDE**

## TEAM ROSTER 2002



No.	Player	Pos	Ht	Wt	Birthdate	College	Yrs
25	Svetlana Abrosimova	F	6-2	169	07/09/80	Connecticut '01	1
33	Janell Burse	С	6-5	199	05/19/79	Tulane '01	1
32	Shaunzinski Gortman	G	6-1	156	12/07/79	South Carolina '02	1
8	Kristi Harrower	G	5-4	139	03/04/75	Australia	3
10	Lindsey Meder	G	5-8	135	09/16/79	lowa '02	R
21	Tamara Moore	G	5-11	167	04/11/80	Wisconsin '02	R
34	Lynn Pride	F	6-2	180	10/16/78	Kansas '00	2
23	Georgia Schweitzer	G	6-0	160	01/31/79	Duke '01	1
30	Katie Smith	G	5-11	167	06/04/74	Ohio State '96	3
3	Shanele Stires	F	5-11	208	05/21/72	Kansas St. '95	2
31	Michele Van Gorp	С	6-6	178	05/10/77	Duke '99	3
20	Tamika Williams	F	6-2	205	04/12/80	Connecticut '02	R

Head Coach: Heidi VanDerveer (College of Charleston) Assistant Coaches: Kelly Kramer (Okla. Baptist)

#### 2002 Starting Lineups

Game #s	Forward	Forward	Center	Guard	Guard	Rec
1	Abrosimova	Williams	Van Gorp	Lennox	Gortman	0-1
2-4	Abrosimova	Williams	Whiting-Ray	Schweitzer	Smith	2-1
5-9	Abrosimova	Pride	Williams	Schweitzer	Smith	2-3
10-11	Abrosimova	Pride	Williams	Harrower	Smith	0-2
12	Gortman	Pride	Williams	Harrower	Smith	0-1
13-14	Abrosimova	Williams	Burse	Moore	Smith	2-0
15, 17-21	Abrosimova	Pride	Williams	Moore	Smith	0-6
16	Abrosimova	Pride	Van Gorp	Moore	Smith	0-1
22-27, 29	Abrosimova	Williams	Van Gorp	Moore	Smith	3-4
28	Schweitzer	Williams	Van Gorp	Moore	Smith	1-0
30-32	Smith	Williams	Van Gorp	Harrower	Moore	0-3

#### 2002 Final Statistics

					Field Go	als	3	-Point	FG	Fre	e Thr	ows	R	ebound	ls								
PLAYER	G	GS	MIN	FG	FGA	PCT	FG	FGA	PCT	FT	FTA	PCT	OFF	DEF	TOT	AST	PF	DQ	STL	<b>TO</b>	BLK	PTS	AVG
Smith	31	31	1138	162	401	.404	62	188	.330	126	153	.824	24	68	92	79	87	2	32	70	7	512	16.5
Abrosimova	27	27	805	119	316	.377	20	60	.333	56	116	.483	45	101	146	60	73	0	42	92	10	314	11.6
Williams	31	31	1023	124	221	.561	3	11	.273	63	108	.583	96	133	229	51	57	0	44	74	13	314	10.1
Moore (TOT)	31	23	736	71	197	.360	28	77	.364	54	63	.857	23	60	83	88	81	0	30	85	9	224	7.2
Moore (MIN)	26	20	653	63	172	.366	26	68	.382	44	53	.830	20	56	76	78	65	0	23	74	9	196	7.5
Van Gorp	22	13	352	41	90	.456	2	7	.286	16	22	.727	29	35	64	14	53	2	6	20	11	100	4.5
Schweitzer	30	9	509	42	87	.483	14	33	.424	26	30	.867	7	44	51	37	47	1	15	27	5	124	4.1
Pride	31	15	589	57	148	.385	1	10	.100	8	17	.471	25	78	103	43	73	1	25	47	25	123	4.0
Harrower	27	6	481	37	95	.389	18	54	.333	4	10	.400	9	37	46	54	24	0	12	28	0	96	3.6
Gortman	29	2	369	35	97	.361	14	43	.326	7	9	.778	16	45	61	21	42	0	13	25	6	91	3.1
Burse	31	2	344	31	83	.373	0	1	.000	21	36	.583	29	31	60	7	60	0	7	18	13	83	2.7
Stires	9	0	22	2	4	.500	1	2	.500	1	2	.500	4	2	6	1	3	0	0	2	1	6	0.7
LYNX	32		6475	727	1775	.410	166	500	.332	383	578	.663	309	650	959	466	617	7	226	529	102	2003	62.6
OPPONENTS	32		6475	747	1807	.413	141	389	.362	469	613	.765	302	612	914	495	618	4	273	465	117	2104	65.8
		S	ingle-G	ame Hi	ighs					Av	erage	Per Ga	ame			Care	er Hi	ghs	(C=S	et, T=	=Tied <sup>·</sup>	This Se	eason)
											_												

				AVEId	iye rei	uame			Udieei n	iyiis (u	=3ei,	1=116	u mi	s Jea	5011)							
PLAYER	MIN	REB	AST	ST	<b>TO</b>	BL	PTS	MIN	REB	AST	STL	<b>TO</b>	BLK	PTS	FG	FGA	FT	FTA	REB	AST	PTS	
Smith	44	7	6	3	5	1	28	36.7	3.0	2.5	1.03	2.3	0.23	16.5	13	23	18	19	10	8	46	
Abrosimova	42	13	5	5	8	2	26	29.8	5.4	2.2	1.56	3.4	0.37	11.6	10C	23	12	18C	15	5C	27	
Williams	41	12	4	6	6	2	19	33.0	7.4	1.6	1.42	2.4	0.42	10.1	9C	15C	6C	8C	12C	4C	19C	
Moore (TOT)	41	7	7	3	8	2	22	23.7	2.7	2.8	0.97	2.7	0.29	7.2	7C	13C	8C	8C	7C	7C	220	
Moore (MIN)	41	7	7	3	8	2	19	25.1	2.9	3.0	0.88	2.8	0.35	7.5								
Van Gorp	27	8	3	1	3	2	18	16.0	2.9	0.6	0.27	0.9	0.50	4.5	8C	11C	5	6	8C	4	18C	
Schweitzer	38	6	5	4	3	3	17	17.0	1.7	1.2	0.50	0.9	0.17	4.1	7C	14	4C	4T	8	6	17C	
Pride	31	8	5	2	4	3	9	19.0	3.3	1.4	0.81	1.5	0.81	4.0	6	11T	6	8	8T	5C	13	
Harrower	34	5	6	3	3	0	9	17.8	1.7	2.0	0.44	1.0	0.00	3.6	5	9C	12	12	6	9	20	
Gortman	30	6	2	3	5	2	14	12.7	2.1	0.7	0.45	0.9	0.21	3.1	5C	11C	20	3C	6C	2C	14C	
Burse	24	6	2	2	3	3	10	11.1	1.9	0.2	0.23	0.6	0.42	2.7	4C	8C	6	7	6T	2T	12	
Stires	7	3	1	0	1	1	5	2.4	0.7	0.1	0.00	0.2	0.11	0.7	4	11	2	2T	7	3	9	
LYNX	225	41	21	14	25	9	85	202.3	30.0	14.6	7.06	16.5	3.19	62.6	32	76C	37	43	47	25	95	
OPPONENTS	225	40	22	16	28	9	87	202.3	28.6	15.5	8.53	14.5	3.66	65.8	35	83	280	36C	47	24	100	

AUGUSTUS BRUNSON HARRIS JARRY McCARVILLE L. MOORE M. MOORE PETERS RODGERS WHALEN WRIGHT ADDITIONAL RIGHTS

## **MEDIA GUID TEAM STATISTICS**

#### Field Goals 3-Point FG Free Throws Rebunds VI. G MIN FG FGA PCI FG FGA PCI FG FGA PCI FG FGA FG FGA FT FIA PCI OFF DEF TO A PT V 1 200 23 557 404 5 11 455 12 22 545 5 22 27 15 21 1 200 25 59 424 6 23 261 16 31 516 8 22 30 17 19 V 1 200 26 61 426 21 2.167 6 15 400 16 84 40 18 17 1 200 21 56 375 51 4.333 10 15 667 7 23 30 1 **2002 OFFENSIVE GAME-BY-GAME STATISTICS** Date Oppon M25 UTA M28 @MIA Jn1 @SAC Jn4 @SAC Jn13 POR Jn15 @HOU In18 @POP **STL** 12 4 7 Ŵ 10 Ŵ ŵ 6 14 Jn18 @PDR Jn21 @LA Jn23 @PHO Jn24 @PHO Jn29 ORL Jy1 DET Jy3 WAS Jy10 POR Jy11 DET Jy12 @DET Jy13 @CHA Jy17 CLE Jy18 @SAC Jy19 MIA Jy28 @SAC Jy29 @PHO Jy31 @SEA A2 PHO A4 SEA A6 @NY A9 CHA 9 6 10 4 8 12 7 WW 5 5 10 5 8 Ŵ 6 5 @PHU @SEA PHO SEA @NY CHA LA @HOU W W W 9 3 3 7 226 7.1 A13 Season Totals Season Averages

NNX FIFTEEN

Date	Opp	Score	Home	Road	Total	High Scoring	High Rebounds	High Assists	Opponent Scoring	Atten
May 25	UTAL 7	75-79 (OT)	0-1	0-0	0-1	Abrosimova-26	Williams-11	Abros./Williams-4	Goodson-20	11,481
May 28	@MIA	W 66-63	0-1	1-0	1-1	Abrosimova-21	Williams-7	Lennox-5	Moore-22	9,130
Jun 1	@SAC	W 63-61	0-1	2-0	2-1	Smith-23	Williams-7	Schweitzer-4	Smith-18	17,317
Jun 4	@SEAL 6	68-78 (OT)	0-1	2-1	2-2	Abrosimova-16	Abros./Williams-6	Abros./Schweitzer-4	Bird-27	4,318
Jun 8	LA	L 72-76	0-2	2-1	2-3	Abrosimova-23	Abros./Williams-6	Schweitzer-4	Mabika-21	6,448
Jun 11	SAC	W 72-63	1-2	2-1	3-3	Smith-22	Pride/Williams-7	Smith-5	Holland-Corn-17	5,373
Jun 13	POR	W 60-46	2-2	2-1	4-3	Smith-17	Abrosimova-13	Williams-4	Walker-10	11,217
un 15	@HOU	L 50-51	2-2	2-2	4-4	Abros./Williams-17	Pride/Williams-7	Pride-3	Gibson-13	8,774
lun 18	@POR	L 51-59	2-2	2-3	4-5	Smith-13	Abros./Williams-7	Smith-3	Jackson-14	6,556
lun 21	@LA	L 64-73	2-2	2-4	4-6	Smith-27	Williams-9	Harrower-6	Leslie-23	9,112
Jun 23	@PH0	L 61-70	2-2	2-5	4-7	Williams-19	Williams-12	Moore/Harrower-3	Harrison-14	7,623
Jun 25	HOU	L 55-73	2-3	2-5	4-8	Moore-16	Williams-8	Moore-5	Thompson/Swoopes-	-186,111
Jun 29	ORL	W 67-59	3-3	2-5	5-8	Smith-25	Abrosimova-10	Abrosimova-5	Douglas-16	5,565
Jul 1	DETW	85-80 (OT)	4-3	2-5	6-8	Smith-28	Williams-11	Moore-7	Cash-16	5,482
Jul 3	WAS	L 63-64	4-4	2-5	6-9	Smith-18	Moore-7	3 Tied-3	C.Miller-22	5,197
Jul 5	@UTA	L 56-87	4-4	2-6	6-10	Gortman-14	Pride-8	Moore-4	Williams/Ferdinand-1	14 7,165
Jul 10	POR	L 72-75	4-5	2-6	6-11	Smith-21	Abros./Williams-9	Pride-3	Walker-21	12,108
Jul 12	@DET	L 69-72	4-5	2-7	6-12	Smith-27	Williams-7	Abros./Harrower-4	Cash-18	8,437
lul 13	@CHA	L 60-63	4-5	2-8	6-13	Abrosimova-17	Pride-7	Pride-5	Sutton-Brown-13	5,619
Jul 17	CLE	L 48-58	4-6	2-8	6-14	Moore-14	Williams-8	Moore-6	Wauters-14	5,087
Jul 19	MIA	L 58-61	4-7	2-8	6-15	Smith-12	VanGorp-6	Moore-6	Brondello/Sam-11	5,370
lul 24	UTA	W 70-62	5-7	2-8	7-15	Smith-20	Abrosimova-12	Moore-6	Azzi/Ferdinand-13	7,326
Jul 26	@IND	L 63-73	5-7	2-9	7-16	Moore-19	Abrosimova-11	Pride-4	Catchings-23	8,973
Jul 28	@SAC	L 56-66	5-7	2-10	7-17	Smith-19	Moore-7	Moore-3	Griffith/Smith-21	6,778
Jul 29	@PH0	L 45-57	5-7	2-11	7-18	Abrosimova-13	VanGorp-8	Smith-4	Saunders/Williams-1	2 9,177
Jul 31	@SEA	L 63-75	5-7	2-12	7-19	Smith-13	3 Tied-6	Moore-4	Bird-22	9,686
Aug 2	PHO	W 75-51	6-7	2-12	8-19	Smith-22	Abrosimova-6	Schweitzer/Smith-5	Gillom-12	12,544
Aug 4	SEA	W 73-60	7-7	2-12	9-19	Schweitzer/Smith-17	Williams-9	Moore/Smith-5	Jackson-19	6,777
Aug 6	@NY	W 52-49	7-7	3-12	10-19	Williams-13	Williams-7	Harrower-3	Phillips-17	14,062
Aug 9	CHA	L 62-68	7-8	3-12	10-20	Smith-24	Williams-8	Harrower-5	Miller-15	7,202
Aug 11	LA	L 58-69	7-9	3-12	10-21	Schweitzer/Smith-13	Williams-6	Smith-6	Mabika-16	11,822
Aug 13	@HOU	L 51-63	7-9	3-13	10-22	Moore-11	Williams-8	Smith-4	Williams-15	11,618

#### 2002 Season Summary

OVERALL EASTERN WESTERN		0-3	22 -7	1	M 2- 5-	9 4	;	<b>0AI</b> 3-1 2- 1-1	3 3	1	<b>DT</b> -2 -0 -2			Lo	EAM ong: ast:	W	OV Los Win Los Win	ER. SS-3 n-3 SS-1 n: 0	ALL 3 7 8/0	6@	? N1	( 52-			8:	Los Wir Los Wir	ME is-2 i-3 is-4 i: 08 is: 0	8/04							ROA Loss Win Loss Win Loss	s-1 -2 s-1 : 08	2 3/06			49 1-63
<b>MONTH</b> May June July Aug.		W/ 1- 2 3-:	1 7 •11			-	70- 70< <b>DEI</b> 70-	FEN < 5 FEN + 1 < 9	-3 -1 ISE -1	9 1		<b>vs.</b> .50 .50	0+	4-			16 125 7,81	Gar ,11 10 /	ATT nes 0 Te Aver Hig	otal age		ICE																		
MARGINS Won By: Lost By:	1	1	2		<b>5</b> 1 2	6	<b>7</b> 1	<b>8</b> 2 1			<b>10</b> 4	<b>11</b> 1		<b>2</b> 3	<b>13</b> 1	1	<b>4</b> 1	15	16	; 1	7	<b>18</b> 1	19	1 2	20	21	22	2	3	<b>24</b> 1	25	1 2	26	2	7 2	28	29	30	+ 1	
					4-'	-6 15 -1			ov	ER	<b>ALI</b> 5-2 2-7 0-0	2			2	<b>1E</b> -4 -8 -1			45 50 55	-54	% % % %			5	<b>G%</b> 3-4 1-1 1-0 0-0		0	VE	RAI 3 1 0 0	-7 -1 -1			2	DME 2-10 0-3 0-0 1-0 0-0	3 0 0	AD				

20	02 DE	FE	N	SI\		GAN ield Go			-G			STA ee Th			CS Rebour							
Date	Opponent	w/i	G	MIN	FG	FGA	PCT		FGA	PCT	FT		PCT	OFF	DEF	TOT	AST	PF	STL	то	BLK	PTS
M25	UTA	1	1	225	25	52	.481	4	8	.500	25	35	.714	9	25	34	16	27	8	28	5	79
M28	@MIA	Ŵ	1	200	22	59	.373	3	18	.167	16	26	.615	13	-8	21	15	28	13	10	2	63
Jn1	@SAC	Ŵ	1	200	23	58	.397	1	5	.200	14	19	.737	8	24	32	17	20	4	16	9	61
Jn4	@SEA	Ĺ	1	225	26	62	.419	3	12	.250	23	25	.920	10	22	32	17	20	10	15	1	78
Jn8	LA	Ē	1	200	27	60	.450	5	16	.313	17	24	.708	9	24	33	17	26	5	13	2	76
Jn11	SAC	W	1	200	19	59	.322	5	11	.455	20	24	.833	12	21	33	15	26	9	17	2	63
Jn13	POR	W	1	200	16	57	.281	4	19	.211	10	15	.667	9	20	29	10	18	7	11	5	46
Jn15	@HOU	L	1	200	19	51	.373	5	14	.357	8	12	.667	10	22	32	16	7	8	17	4	51
Jn18	@POR	L	1	200	22	60	.367	6	13	.462	9	15	.600	13	23	36	15	19	7	18	3	59
Jn21	@LA	L	1	200	24	63	.381	4	15	.267	21	27	.778	10	21	31	14	18	10	12	2	73
Jn23	@PH0	L	1	200	25	50	.500	2	4	.500	18	22	.818	4	19	23	13	21	10	18	4	70
Jn25	HOU	L	1	200	24	54	.444	7	12	.583	18	23	.783	12	14	26	18	18	10	7	4	73
Jn29	ORL	W	1	200	22	58	.379	6	17	.353	9	11	.818	12	17	29	13	20	6	18	5	59
Jy1	DET	W	1	225	30	57	.526	2	6	.333	18	20	.900	13	25	38	22	26	6	27	2	80
Jy3	WAS	L	1	200	24	55	.436	7	17	.412	9	11	.818	11	20	31	19	19	8	16	5	64
Jy5	@UTA	L	1	200	28	55	.509	3	8	.375	28	36	.778	7	25	32	18	24	4	13	6	87
Jy10	POR	Ļ	1	200	27	64	.422	4	12	.333	17	20	.850	8	17	25	17	29	12	11	1	75
Jy12	@DET	Ļ	1	200	24	56	.429	4	10	.400	20	22	.909	7	15	22	17	14	13	15	4	72
Jy13	@CHA	Ļ.	1	200	21	50	.420	8	20	.400	13	18	.722	7	16	23	14	18	12	14	0	63
Jy17	CLE	Ļ	1	200	22	59	.373	2	8	.250	12	16	.750	13	27	40	11	10	11	13	4	58
Jy19	MIA	L	1	200	25	56	.446	5	12	.417	6	8	.750	7	20	27	17	16	7	13	2	61
Jy24	UTA @IND	W	1	200 200	23	67	.343	3	11 15	.273	13 17	19 24	.684	13	13	26 17	13 17	19 16	7 16	11 12	4	62
Jy26	@IND @SAC	L.	1	200	25 23	53 53	.472 .434	6 5	12	.400	15	24	.708	4	13 23	34	12	10	5	13	5 5	73 66
Jy28 Jy29	@SAC @PH0	Ļ	1	200	23	58	.434	2	12	.286	13	20	.750	11	23	34 28	12	13	5 11	15	5 5	57
	@SEA	-	1	200	25	60	.302	7	21	.200	18	24	.750	11	23	20 34	15	21	8	17	7	75
Jy31 A2	PHO	Ŵ	1	200	25	59	.417	2	21	.333	7	24	.750	10	12	34 22	15	16	7	17	2	75 51
AZ A4	SEA	W	1	200	21	59 54	.300	4	15	.222	12	14	.857	6	16	22	15	21	9	15	2	60
A4 A6	@NY	Ŵ	1	200	19	52	.365	2	9	.207	9	13	.692	9	17	26	13	20	9	16	1	49
AO A9	CHA	i.	÷	200	23	48	.479	8	12	.667	14	18	.778	8	16	24	15	25	6	14	3	68
A3 A11	LA	ī	-i	200	27	56	.482	7	12	.583	8	8	1.000	9	18	27	16	16	5	10	3	69
A13	@HOU	ĩ	i	200	23	52	.442	5	12	.556	12	19	.632	6	19	25	16	15	10	12	2	63
	n Totals	-	32	6475		1807	.413		389	.362	469	613	.765	302	612	914	495	618	273	465		2104
	n Averages	;		202.3	23.3	56.5			12.2		14.7			9.4	19.1	28.6	15.5	19.3	8.5	14.5	3.7	65.8

AUGUSTUS BRUNSON HARRIS JARRY MCCARVILLE L. MOORE M. MOORE PETERS RODGERS WHALEN WRIGHT ADDITIONAL RIGHTS

SCHEDULE TABLE OF CONTENTS 2013 ROSTER PLAYERS ADMINISTRATION MEDIA 2012 SEASON 2012 PLAYOFFS HISTORY RECORDS PLAYOFFS PRESEASON OPPONENTS / WNBA .

## MINNESOTALYNX MEDIA GUIDE

## TEAM ROSTER 2001



No.	Player	Pos	Ht	Wt	Birthdate	College	Yrs
25	Svetlana Abrosimova	F	6-2	169	07/09/80	Connecticut '01	R
11	Erin Buescher	G	6-2	181	06/05/79	The Master's College '	01 R
33	Janell Burse	С	6-5	199	05/17/79	Tulane '01	R
8	Kristi Harrower	G	5-4	139	03/04/75	Australia	2
22	Betty Lennox	G	5-8	145	12/04/76	Louisiana Tech '00	1
13	Maylana Martin	F	6-2	174	04/17/78	UCLA '00	1
7	Kate Paye	G	5-8	150	03/06/74	Stanford '95	1
34	Lynn Pride	F	6-2	180	10/16/78	Kansas '00	1
23	Georgia Schweitzer	G	6-0	160	01/31/79	Duke '01	R
30	Katie Smith	G	5-11	175	06/04/74	Ohio State '96	2
3	Shanele Stires	F	5-11	208	05/21/72	Kansas St. '95	1
31	Michele Van Gorp	С	6-6	187	05/10/77	Duke '99	2
52	Val Whiting-Raymond	F	6-2	190	02/09/72	Stanford '93	1

#### Head Coach: Brian Agler (Wittenberg)

Assistant Coaches: Kelly Kramer (Okla. Baptist), Heidi VanDerveer (College of Charleston)

#### 2001 Starting Lineups -

Game #s	Forward	Forward	Center	Guard	Guard	Rec
1	Smith	Buescher	Whiting	Paye	Lennox	1-0
2	Smith	Whiting	Martin	Harrower	Lennox	0-1
3-4	Smith	Whiting	Martin	Paye	Lennox	0-2
5-6	Stires	Pride	Whiting	Smith	Lennox	1-1
7-8	Stires	Pride	Whiting	Smith	Buescher	1-1
9-11	Abrosimova	Buescher	Whiting	Paye	Smith	2-1
12, 15	Abrosimova	Buescher	Martin	Pave	Smith	0-2
13, 16	Abrosimova	Pride	Martin	Smith	Buescher	1-1
14	Stires	Buescher	Whiting	Paye	Smith	0-1
17-20, 22	Abrosimova	Buescher	Martin	Schweitzer	Smith	1-4
21	Abrosimova	Buescher	Pride	Schweitzer	Smith	0-1
23-24	Abrosimova	Buescher	Whiting	Schweitzer	Smith	0-2
25	Abrosimova	Whiting	Van Gorp	Paye	Smith	1-0
26-30, 32	Abrosimova	Pride	Van Gorp	Paye	Smith	3-3
31	Abrosimova	Pride	Van Gorp	Smíth	Lennox	1-0

#### 2001 Final Statistics

					Field Go	als	3	-Point	FG	Fre	e Thr	ows	R	ebound	ls								
PLAYER	G	GS	MIN	FG	FGA	PCT	FG	FGA	PCT	FT	FTA	PCT	OFF	DEF	TOT	AST	PF	DQ	STL	<b>TO</b>	BLK	PTS	AVG
Smith	32	32	1234	204	519	.393	85	240	.354	246	275	.895	40	82	122	70	94	0	23	87	5	739	23.1
Abrosimova	26	23	846	114	293	.389	19	76	.250	96	132	.727	43	131	174	53	70	2	42	85	9	343	13.2
Lennox	11	7	241	41	110	.373	20	52	.385	19	20	.950	13	41	54	16	29	0	10	25	4	121	11.0
Buescher	32	19	725	64	184	.348	8	29	.276	47	76	.618	42	76	118	62	101	2	27	65	29	183	5.7
Pride	32	14	713	68	174	.391	1	4	.250	33	55	.600	47	99	146	28	77	2	28	46	20	170	5.3
Harrower	4	1	72	7	15	.467	3	6	.500	4	4	1.000	1	3	4	11	4	0	3	3	0	21	5.3
Schweitzer	24	8	423	33	103	.320	8	43	.186	13	17	.765	15	35	50	34	34	1	11	17	6	87	3.6
Whiting-Raymond	26	15	462	24	90	.267	0	1	.000	40	54	.741	25	58	83	16	62	0	15	34	14	88	3.4
Martin	31	12	494	35	103	.340	6	18	.333	19	31	.613	27	59	86	19	87	2	17	37	15	95	3.1
Paye	32	16	652	30	78	.385	20	56	.357	11	16	.688	7	54	61	97	55	0	21	46	0	91	2.8
Stires	18	5	201	20	53	.377	6	25	.240	5	7	.714	10	17	27	14	26	0	8	19	4	51	2.8
Burse	20	0	169	16	48	.333	0	1	.000	15	20	.750	23	19	42	5	20	0	2	20	15	47	2.4
Van Gorp	22	8	243	15	40	.375	0	1	.000	11	20	.550	15	19	34	12	36	0	3	18	6	41	1.9
LYNX	32		6475	671	1810	.371	176	552	.319	559	727	.769	308	693	1001	437	695	9	210	507	127	2077	64.9
OPPONENTS	32		6475	752	1927	.390	153	472	.324	499	624	.800	328	688	1016	511	719	7	259	470	126	2156	67.4
										A		D 0				0			<i>(</i> <b>0 0</b>		<b>T</b> <sup>2</sup> - 4 <sup>2</sup>	TI.:- 0.	

		Si	ngle-G	ame	Highs					Avera	ge Per	Game			Career H	ighs ((	C=Set,	T=Tie	d Thi	s Sea	son)
PLAYER	MIN	REB	AST	ST	<b>TO</b>	BL	PTS	MIN	REB	AST	STL	Т0	BLK	PTS	FG	FGA	FT	FTA	REB	AST	PTS
Smith	45	10	8	2	7	1	46	38.6	3.8	2.2	0.72	2.7	0.16	23.1	13C	23C	18C	19C	10C	8C	46C
Abrosimova	41	15	4	3	9	2	27	32.5	6.7	2.0	1.62	3.3	0.35	13.2	9C	23C	12C	16C	15C	4C	27C
Lennox	36	11	3	3	7	2	18	21.9	4.9	1.5	0.91	2.3	0.36	11.0	11	22	7T	10	12	8	31
Buescher	37	9	4	3	6	3	16	22.7	3.7	1.9	0.84	2.0	0.91	5.7	6C	12C	5C	7C	9C	4C	16C
Pride	35	8	4	6	3	4	13	22.3	4.6	0.9	0.88	1.4	0.63	5.3	6C	11C	6	8	8C	4T	13C
Harrower	29	2	4	2	2	0	13	18.0	1.0	2.8	0.75	0.8	0.00	5.3	5	7T	12	12	6	9	20
Schweitzer	38	8	6	3	4	2	14	17.6	2.1	1.4	0.46	0.7	0.25	3.6	6C	14C	2C	4C	8C	6C	14C
Whiting-Raymond	29	9	3	2	3	2	13	17.8	3.2	0.6	0.58	1.3	0.54	3.4	6	17	6	10	16	5	13C
Martin	32	9	2	2	3	3	14	15.9	2.8	0.6	0.55	1.2	0.48	3.1	6	12	6C	7C	9C	4	14T
Paye	39	6	8	3	4	0	11	20.4	1.9	3.0	0.66	1.4	0.00	2.8	4C	8C	4C	4C	6C	8C	11C
Stires	35	7	3	2	5	3	9	11.2	1.5	0.8	0.44	1.1	0.22	2.8	4T	11C	2T	2T	7C	3C	9T
Burse	21	6	2	1	3	4	12	8.4	2.1	0.3	0.10	1.0	0.75	2.4	3C	7C	6C	7C	6C	2C	12C
Van Gorp	29	5	4	1	4	2	8	11.0	1.5	0.5	0.14	0.8	0.27	1.9	7	10	5	6	6	4C	16
LYNX	225	47	20	12	23	8	95	202.3	31.3	13.7	6.56	15.8	3.97	64.9	32	71T	37C	43C	47C	25	95C
OPPONENTS	225	47	24	14	25	9	100	202.3	31.8	16.0	8.09	14.7	3.94	67.4	35C	83C	25C	31C	47C	24C	100C

# MINNESOTA LYNX **MEDIA GUIDE**

## **TEAM STATISTICS**

- 20	001 O F I	FE	N	SIV	ΈΟ	iAN	IE-D	3Y.	۰G/	۱M	E S'	ΓA	TIS'	TIC	s.							
					F	ield Go	als	3	-Point	FG	Fre	e Th			Rebou	nds						
Date		W/	LG	MIN	FG		PCT		FGA	PCT		FTA			DEF	TOT	AST	PF	STL	TO	BLK	PTS
M31	@POR	W	1	200	26	60	.433	10	18	.556	20	23	.870	10	19	29	11	28	6	11	4	82
Jn2	PHO	L	1	200	23	58	.397	8	17	.471	26	31	.839	11	21	32	17	25	6	18	1	80
Jn9	LA	L	1	200	24	64	.375	6	21	.286	6	8	.750	6	23	29	17	18	6	9	4	60
Jn12		L	1	200	22	60	.367	1	15	.067	15	22	.682	7	25	32	14	28	5	14	3	60
Jn16		L	1	200	20	49	.408	8	22	.364	17	27	.630	10	21	31	11	26	4	18	6	65
Jn17	@DET	W	1	200	26	55	.473	9	18	.500	10	13	.769	11	21	32	7	24	6	15	3	71
Jn22		W	1	200	23	55	.418	5	14	.357	12	16	.750	8	23	31	15	14	5	16	5	63
Jn23		L	1	200	25	71	.352	8	26	.308	22	29	.759	19	16	35	13	23	12	11	3	80
Jn25		W	1	200	18	52	.346	6	15	.400	13	16	.813	12	26	38	13	19	8	22	6	55
Jn28		W	1	200	22	46	.478	5	12	.417	19	25	.760	10	16	26	16	16	6	10	3	68
Jn30		Ļ	1	200	17	61	.279	5	26	.192	13	14	.929	9	22	31	12	22	9	14	4	52
Jy1	@CLE	Ļ	1	200	15	47	.319	5	18	.278	12	16	.750	8	19	27	13	19	5	13	2	47
Jy3	SAC	Ļ	1	200	19	59	.322	1	16	.063	13	21	.619	13	15	28	11	16	4	16	3	52
Jy6	NY	Ļ.	1	200	14	41	.341	3	14	.214	26	34	.765	3	22	25	11	20	4	17	3	57
Jy8	@LA	L	1	225	23	60	.383	12	22	.545	37	43	.860	5	24	29	13	31	4	15	8	95
Jy10	POR	W	1	200	23	60	.383	10	25	.400	17	23	.739	11	21	32	20	21	/	15	2	73
Jy13	@NY	Ļ.	_ !	200	23	54	.426	5	17	.294	13	19	.684	10	21	31	14	16	8	20	3	64
Jy14	PHO	L	_ !	200	22	54	.407	3	17	.176	20	24	.833	10	15	25	12	26	8	22	2	67
Jy18	SEA @ORL	W	1	200 200	26 16	52 63	.500 .254	6 1	8 13	.750	10 16	16 22	.625	5 16	22 18	27 34	19	18 22	8	15 20	0	68 49
Jy21	HOU	L.	-	200	11	55	.200	1	15	.077	23	30	.767	11	20	34	9 11	19	8	20	5	49 46
Jy23	WAS	L.	- 1	200	19	55	.200	4	13	.067	23 18	30 22	.707	10	20	32	8	21	5	14	э 3	40 60
Jy27	QUTA	Ĺ	- 1	200	19	58	.345	4	20	.308	27	34	.010	10	31	32 41	7	34	5 6	14	3 5	60
Jy28 Jy30	@UTA @LA	L I	-	225	24	58 62	.259	3 4	20	.150	17	34 22	.794	11	24	35	20	34 16	6	13	5 5	69
A1	@PH0	Ŵ	+	200	24	45	.307	9	13	.692	17	21	.810	4	24	25	14	21	5	21	4	68
A1 A3	CHA	VV I	1	200	22	45	.407	3	15	.092	17	22	.010	10	11	20	15	21	6	8	6	64
A5 A5	SAC	Ŵ	- 1	225	24	63	.381	5	11	.455	26	31	.839	14	33	47	17	21	9	22	7	79
AJ A7	@SAC	L	- 1	200	18	67	.269	6	24	.455	17	23	.739	13	22	35	11	25	4	23	4	59
A8	@POR	Ŵ	- 1	200	23	52	.442	5	19	.263	19	24	.792	9	28	37	18	22	6	20	7	70
A0 A10	@SEA	Ŵ	1	200	22	57	.386	4	16	.203	17	21	.810	9	30	39	18	17	7	13	5	65
A10	UTA	ŵ	i	200	23	61	.300	9	17	.529	14	22	.636	7	21	28	19	27	11	18	5	69
A13	@HOU	ï	- i	200	22	57	.386	6	14	.429	10	13	.769	6	20	26	11	19	6	17	5	60
	on Totals	-	32	6475		1810	.371	176	552	.319	559	727	.769	308	693		437	695	210	507	127	2077
	on Averages	s		202.3	21.0	56.6			17.3		17.5			9.6		31.3	13.7	21.7	6.6	15.8	4.0	64.

Date		Score		Road	Total	High Scoring	High Rebounds	High Assists	Opponent Scoring	Atten.
May 31		W 82-65	0-0	1-0	1-0	Smith-31	Pride-7	Harrower-3	Stiles-17	10.315
Jun 2	PHO	L 80-89	0-1	1-0	1-1	Smith-22	Lennox-8	Pave-8	Pettis-2	10.040
Jun 9	LA	L 60-62	0-2	1-0	1-2	Smith-24	Lennox-11	Paye/Smith-4	Leslie-17	10,236
Jun 12	IND	L 60-65	0-3	1-0	1-3	Whiting/Smith-13	Whiting-Raymond-9	Harrower-4	R. Williams-15	6.351
Jun 16	@IND	L 65-67	0-3	1-1	1-4	Smith-22	Lennox-8	Paye-4	Malcolm-25	8,067
Jun 17	@DET	W 71-63	0-3	2-1	2-4	Smith-40	Lennox-10	Pave-4	Boyd-14	5,076
Jun 22	MIA	W 63-57	1-3	2-1	3-4	Smith-26	Buescher-9	Pave-6	Brondello-13	6,428
Jun 23	@UTA	L 80-87	1-3	2-2	3-5	Smith-27	Abrosimova-8	Paye-4	Starbird-21	5,938
Jun 25	@WAS	W 55-51	1-3	3-2	4-5	Smith-22	Abrosimova-10	Paye/Stires-3	Holdsclaw-23	13,823
Jun 28	SEA	W 68-59	2-3	3-2	5-5	Smith-26	Abrosimova-9	Paye-8	Vodichkova-14	7,505
Jun 30	HOU	L 52-59	2-4	3-2	5-6	Smith-18	Abros./Paye-5	Paye-5	Thompson-17	8,756
Jul 1	@CLE	L 47-52	2-4	3-3	5-7	Smith-17	Buescher/Paye-6	Buescher-4	Jones-13	7,045
Jul 3	SAC	L 52-91	2-5	3-3	5-8	Smith-18	Martin/Pride-5	Buescher-4	Holland-Corn-25	5,168
Jul 6	NY	L 57-70	2-6	3-3	5-9	Smith-27	Martin-7	Paye-4	Phillips-20	7,031
Jul 8	@LAL 9	95-100 (OT)	2-6	3-4	5-10	Smith-46	3 Tied-5	Smith-4	Leslie-32	7,658
Jul 10	POR	W 73-52	3-6	3-4	6-10	Smith-28	Abros./Buescher-7	3 Tied-4	Crawley-15	5,387
Jul 13	@NY	L 64-67	3-6	3-5	6-11	Smith-23	Martin-9	Schweitzer-4	Weatherspoon-14	15,770
Jul 14	PHO	L 67-80	3-7	3-5	6-12	Smith-27	Abrosimova-6	Paye-5	Stepanova-19	6,373
lul 18	SEA	W 68-58	4-7	3-5	7-12	Abrosimova-21	4 Tied-5	Smith-8	Jackson-21	5,627
Jul 21	@ORL	L 49-71	4-7	3-6	7-13	Abrosimova-27	Pride-7	3 Tied-2	Sales-15	7,574
Jul 23	HOU	L 46-51	4-8	3-6	7-14	Abrosimova-20	Abrosimova-11	Abros./Buescher-4	Thompson-24	7,352
lul 27	WAS	L 60-62	4-9	3-6	7-15	Smith-22	Buescher/Pride-8	Buescher-3	Holdsclaw-22	8,979
Jul 28	@UTAL 6	60-68 (OT)	4-9	3-7	7-16	Smith-30	Abros./Buescher-9	Abros./Smith-2	Ferdinand-17	7,808
Jul 30	@LA	L 69-78	4-9	3-8	7-17	Abrosimova-27	Abrosimova-10	3 Tied-4	Leslie-28	8,637
Aug 1		W 68-63	4-9	4-8	8-17	Smith-36	Pride-7	Abros./Paye-4	Gillom/Stepan15	8,927
Aug 3	CHA	L 64-72	4-10	4-8	8-18	Smith-21	Burse-5	Abrosimova-4	Staley/Stinson-16	7,494
Aug 5	SACW	79-76 (OT)	5-10	4-8	9-18	Abrosimova-21	Abrosimova-15	Schweitzer-6	Penicheiro-17	7,391
Aug 7	@SAC	L 59-76	5-10	4-9	9-19	Abrosimova-16	Abros./Pride-7	Abrosimova-3	Griffith-27	9,094
Aug 8	@POR	W 70-58	5-10	5-9	10-19	Smith-27	Abros./Smith-10	Paye-4	Stiles-14	8,315
Aug 10	@SEA	W 65-51	5-10		11-19	Smith-22	Abrosimova-13	Abros./Pride-4	Jackson-13	7,823
Aug 12	UTA	W 69-62	6-10		12-19	Lennox-18	Abrosimova-12	Smith-5	Williams-18	10,489
Aug 13	@HOU	L 60-74	6-10	6-10	12-20	Smith-29	Schweitzer-6	Abrosimova-3	Arcain-17	10,516

#### 2001 Season Summary \_

OVERALL EASTERN	RE	12-			6	-10 1-4	)	6	<b>DAI</b> -11 2-4	)	<b>OT</b> 1-2 0-0			TE	AM	C	ININ VER	ALL	.0SIN	IG S'	rre/	KS:		HOM Win-								OAD				
WESTERN		9-				5-6			4-1		1-2			Lo	ng:	V	Vin-3						١	Nin-	2						W	/in-2 0ss-6				
														La	st:	V	Vin: C	8/12	2 vs. l 3 @ l				١	Win:	08/			TA 69 HA 6			W	in: 0	8/10		SEA 6 HOU	
MONTH May June July Aug.		W/ 1-1 4-1 2- 5-3	0 6 11				7 7 6 7	<b>DEF</b> 70+	5 EN			.5	5. OP 00+ 00<	6-'		16 12 7,	6 Ga 20,60 538		age	NCE																
MARGINS WON BY: LOST BY:			2	1	1	5 1 4	<b>6</b> 1	7 1 2	<b>8</b> 1 2	1	<b>10</b> 1	1	1 1	<b>2</b> 1	13 2	<b>14</b> 1	15	16	<b>17</b> 1	18	19	20	2	2 <b>1</b> 1	22 1	23	24	25	i 2	:6	27	28	29	30	l <b>∔</b> 1	
At Start Of 2nd Half	Ahea	d:				10-		-		-	<b>RAL</b> 5-	1		ł	+ <b>ON</b> 5	-2		-	0AD 44%			<b>FG</b> % 8-2	0		0		-10		I	4-	-10		D			
	Behir Tied:				(	0-1 2-					0- 1-					-6 -0		50-	49% 54% 59%			3- 1- 0-	0				1-0 1-0 0-0			(	2-0 0-0 0-0					

20	O1 DEF	E	N	5IV		AN ield Go			G/			TA ee Thi			S							
Date	Opponent	w/i	G	MIN	FG	FGA	PCT		FGA	PCT	FT			OFF	DEF	TOT	AST	PF	STL	то	BLK	PTS
M31	@POR	W	1	200	20	60	.333	2	17	.118	23	30	.767	9	14	23	13	21	5	11	2	65
Jn2	PHO	Ë	1	200	31	63	.492	7	16	.438	20	21	.952	6	20	26	22	25	9	12	5	89
Jn9	LA	Ē	1	200	22	55	.400	8	20	.400	10	11	.909	5	28	33	16	18	3	14	4	62
Jn12	IND	Ē	1	200	20	58	.345	2	16	.125	23	30	.767	12	24	36	13	24	4	14	4	65
Jn16	@IND	L	1	200	22	58	.379	5	20	.250	18	24	.750	12	18	30	11	25	9	13	6	67
Jn17	@DET	W	1	200	23	64	.359	5	16	.313	12	16	.750	12	17	29	12	16	6	10	0	63
Jn22	MIA	W	1	200	24	66	.364	6	17	.353	3	4	.750	11	18	29	16	18	9	10	9	57
Jn23	@UTA	L	1	200	30	55	.545	4	9	.444	23	26	.885	7	22	29	21	24	5	17	6	87
Jn25	@WAS	W	1	200	16	61	.262	4	14	.286	15	20	.750	14	18	32	11	19	10	15	4	51
Jn28	SEA	W	1	200	23	55	.418	4	10	.400	9	10	.900	10	14	24	15	21	4	13	3	59
Jn30	HOU	L	1	200	20	51	.392	2	9	.222	17	22	.773	10	25	35	15	21	8	18	3	59
Jy1	@CLE	Ļ	1	200	21	54	.389	3	6	.500	7	8	.875	8	18	26	16	20	6	14	3	52
Jy3	SAC	Ļ	1	200	33	68	.485	14	21	.667	11	14	.786	13	26	39	20	20 27	9	14	5	91 70
Jy6 Jy8	NY @LA	L.	-	200 225	23 35	56 82	.411 .427	8	16 18	.500	16 23	18 28	.889 .821	2 15	20 22	22 37	19 24	31	10 9	10 15	2 3	100
Jya Jy10	POR	Ŵ	-	220	18	53	.427	3	15	.200	13	16	.813	9	21	30	13	26	9	20	5	52
Jy13	@NY	I I	÷	200	25	52	.481	5	11	.455	12	14	.857	2	17	19	19	17	12	14	3	67
Jy14	PHO	ĩ	÷	200	29	53	.547	2	6	.333	20	25	.800	7	19	26	18	21	12	21	2	80
Jy18	SEA	Ŵ	i	200	20	56	.357	2	15	.133	16	23	.696	11	21	32	17	22	9	13	4	58
Jy21	@OBL	Ë	1	200	23	53	.434	5	18	.278	20	24	.833		29	38	18	24	8	22	8	71
Jy23	HOU	L	1	200	18	60	.300	4	13	.308	11	19	.579	19	28	47	16	20	6	16	4	51
Jý27	WAS	L	1	200	26	71	.366	4	24	.167	6	12	.500	20	19	39	18	23	5	14	2	62
Jy28	@UTA	L	1	225	21	62	.339	2	8	.250	24	28	.857	8	28	36	10	30	6	17	1	68
Jy30	@LA	L	1	200	30	69	.435	5	17	.294	13	16	.813	14	21	35	17	23	9	10	5	78
A1	@PH0	W	1	200	22	61	.361	4	10	.400	15	17	.882	9	17	26	18	23	14	13	3	63
A3	CHA	L	1	200	21	53	.396	9	21	.429	21	24	.875	10	21	31	14	23	4	12	4	72
A5	SAC	W	1	225	31	83 eld Go	.373	7	19 Point	.368	7	9 e Thu	.778	13	21 boun	34	23	26	11	16	4	76
Date	Opponent	w//i	G	MIN	FG	FGA	PCT		FOIIIL	PCT		FTA	PCT		DEF	TOT	AST	PF	STL	то	BLK	PTS
A7	@SAC	L	- u	200	26	59	.441	1	8	.125	23	31	.742	15	24	39	19	28	10	20	5	76
A8	@POR	Ŵ	i	200	20	62	.323	4	19	.211	14	18	.778	10	22	32	13	23	12	14	4	58
A10	@SEA	ŵ	1	200	18	62	.290	5	14	.357	10	15	.667	9	21	30	11	16	9	10	5	51
A12	UTA	Ŵ	1	200	18	50	.360	ĭ		.111	25	30	.833	6	29	35	10	28	8	25	4	62
A13	@HOU	Ĺ	1	200	23	62	.371	9	20	.450	19	21	.905	11	26	37	13	16	12	13	4	74
Seaso	on Totals			6475	752	1927	.390		472	.324	499	624	.800	328		1016	511	719	259	470	126	2156
Seaso	on Averages		2	202.3	23.5	60.2		4.8	14.8		15.6	19.5		10.3	21.5	31.8	16.0	22.5	8.1	14.7	3.9	67.4

SCHEDULE / TABLE OF CONTENTS / 2013 ROSTER / PLAYERS / ADMINISTRATION / MEDIA / 2012 SEASON / 2012 PLAYOFFS /

AUGUSTUS BRUNSON HARRIS JARRY McCARVILLE L. MOORE M. MOORE PETERS RODGERS WHALEN WRIGHT ADDITIONAL RIGHTS

HISTORY RECORDS PLAYOFFS PRESEASON OPPONENTS WNBA COMMUNITY

## MINIESOJALY NX. **MEDIA GUIDE**

### TEAM ROSTER 2000



Player	Pos	Ht	Wt	Birthdate	College	Yrs
Angela Aycock	F	6-2	161	02/28/73	Kansas '95	2
Marla Brumfield	G	5-8	133	06/06/78	Rice '00	R
Grace Daley	G	5-6	147	06/26/78	Tulane '00	R
Keitha Dickerson	F	5-11	165	04/20/78	Texas Tech '00	R
Kristin Folkl	F	6-2	195	12/19/75	Stanford '98	1
Betty Lennox	G	5-8	145	12/04/76	Louisiana Tech '00	R
Andrea Lloyd Curry	С	6-2	175	09/02/65	Texas '87	1
Maylana Martin	F	6-2	174	04/17/78	UCLA '00	R
Kate Paye	G	5-8	150	03/06/74	Stanford '95	R
Angie Potthoff	F	6-2	197	06/12/74	Penn State '97	1
Katie Smith	G	5-11	175	06/04/74	Ohio State '96	1
Shanele Stires	F	5-11	208	05/21/72	Kansas St. '95	R
Sonja Tate	G	5-8	150	09/07/71	Arkansas State '93	1
	Angela Aycock Marla Brumfield Grace Daley Keitha Dickerson Kristin Folkl Betty Lennox Andrea Lloyd Curry Maylana Martin Kate Paye Angie Potthoff Katie Smith Shanele Stires	Angela AycockFMarla BrumfieldGGrace DaleyGKeitha DickersonFKristin FolklFBetty LennoxGAndrea Lloyd CurryCMaylana MartinFKate PayeGAngie PotthoffFKatie SmithGShanele StiresF	Angela AycockF6-2Marla BrumfieldG5-8Grace DaleyG5-6Keitha DickersonF5-11Kristin FolklF6-2Betty LennoxG5-8Andrea Lloyd CurryC6-2Maylana MartinF6-2Kate PayeG5-8Angie PotthoffF6-2Katie SmithG5-11Shanele StiresF5-11	Angela Aycock         F         6-2         161           Marla Brumfield         G         5-8         133           Grace Daley         G         5-6         147           Keitha Dickerson         F         5-11         165           Kristin Folkl         F         6-2         195           Betty Lennox         G         5-8         145           Andrea Lloyd Curry         C         6-2         175           Maylana Martin         F         6-2         174           Kate Paye         G         5-8         150           Angie Potthoff         F         6-2         197           Katie Smith         G         5-11         175           Shanele Stires         F         5-11         208	Angela Aycock         F         6-2         161         02/28/73           Marla Brumfield         G         5-8         133         06/06/78           Grace Daley         G         5-6         147         06/26/78           Keitha Dickerson         F         5-11         165         04/20/78           Kristin Folkl         F         6-2         195         12/19/75           Betty Lennox         G         5-8         145         12/04/76           Andrea Lloyd Curry         C         6-2         175         09/02/65           Maylana Martin         F         6-2         197         04/17/78           Kate Paye         G         5-8         150         03/06/74           Angie Potthoff         F         6-2         197         06/12/74           Katie Smith         G         5-11         175         06/04/74           Shanele Stires         F         5-11         208         05/21/72	Angela Aycock         F         6-2         161         02/28/73         Kansas '95           Marla Brumfield         G         5-8         133         06/06/78         Rice '00           Grace Daley         G         5-6         147         06/26/78         Tulane '00           Keitha Dickerson         F         5-11         165         04/20/78         Texas Tech '00           Kristin Folkl         F         6-2         195         12/19/75         Stanford '98           Betty Lennox         G         5-8         145         12/04/76         Louisiana Tech '00           Andrea Lloyd Curry         C         6-2         175         09/02/65         Texas '87           Maylana Martin         F         6-2         174         04/17/78         UCLA '00           Kate Paye         G         5-8         150         03/06/74         Stanford '95           Angie Potthoff         F         6-2         197         06/12/74         Penn State '97           Katie Smith         G         5-11         175         06/04/74         0hio State '96           Shanele Stires         F         5-11         208         05/21/72         Kansas St. '95

#### Head Coach: Brian Agler (Wittenberg)

Assistant Coaches: Kelly Kramer (Okla. Baptist), Heidi VanDerveer (College of Charleston)

#### 2000 Starting Lineups -

Game #s	Forward	Forward	Center	Guard	Guard	Rec
1, 3-13, 17-18, 20	Smith	Dickerson	Folkl	Brumfield	Lennox	8-7
2	Smith	Lloyd Curry	Folkl	Brumfield	Lennox	0-1
14	Smith	Lloyd Curry	Folkl	Daley	Lennox	1-0
15	Smith	Martin	Folkl	Daley	Lennox	1-0
16	Smith	Dickerson	Folkl	Daley	Lennox	0-1
19	Smith	Dickerson	Folkl	Brumfield	Daley	0-1
21-32	Smith	Dickerson	Martin	Paye	Lennox	5-7

#### 2000 Final Statistics

					Field Go	als	3	-Point	FG	Fre	e Thr	ows	R	ebound	ls								
PLAYER	G	GS	MIN	FG	FGA	PCT	FG	FGA	PCT	FT	FTA	PCT	OFF	DEF	TOT	AST	PF	DQ	STL	<b>T0</b>	BLK	PTS	AVG
Smith	32	32	1193	203	482	.421	88	232	.379	152	175	.869	28	65	93	90	71	0	44	76	7	646	20.2
Lennox	32	31	984	201	471	.427	55	139	.396	84	105	.800	53	125	178	82	112	2 4	53	97	9	541	16.9
Folkl	32	20	845	86	191	.450	4	19	.211	66	94	.702	38	116	154	67	80	1	23	50	22	242	7.6
Daley	30	4	577	57	147	.388	17	56	.304	42	65	.646	32	40	72	57	49	0	12	50	0	173	5.8
Lloyd Curry	14	2	333	26	68	.382	11	32	.344	12	17	.706	14	29	43	22	32	0	12	24	2	75	5.4
Dickerson	32	29	791	54	142	.380	0	2	.000	34	45	.756	31	110	141	59	107	4	37	70	2	142	4.4
Martin	30	13	456	54	118	.458	5	19	.263	19	32	.594	25	42	67	21	81	1	17	29	13	132	4.4
Brumfield	32	17	613	47	101	.465	1	9	.111	29	42	.690	22	38	60	42	70	1	22	40	2	124	3.9
Tate	8	0	94	10	22	.455	6	11	.545	1	2	.500	6	7	13	5	13	0	3	7	0	27	3.4
Paye	28	12	408	19	58	.328	12	41	.293	6	9	.667	3	27	30	38	49	0	8	28	6	56	2.0
Stires	21	0	117	13	29	.448	5	10	.500	4	6	.667	6	8	14	7	22	0	6	14	0	35	1.7
Aycock (TOT)	4	0	13	0	3	.000	0	2	.000	0	0		1	4	5	4	3	0	0	0	0	0	0.0
Aycock (MIN)	3	0	6	0	0		0	0		0	0		0	3	3	4	1	0	0	0	0	0	0.0
Potthoff	3	0	8	0	2	.000	0	1	.000	0	0		0	2	2	1	3	0	0	0	0	0	0.0
LYNX	32		6425	770	1831	.421	204	571	.357	449	592	.758	258	612	870	495	690	11	237	497	63	2193	68.5
OPPONENTS	32		6425	755	1758	.429	164	481	.341	514	702	.732	300	677	977	472	707	8	275	547	130	2188	68.4
												D 0				0			<i>.</i>	-	The state	n.:. o.	

		Si	ngle-G	ame	Highs					Avera	ige Per	Game			Career H	lighs (l	C=Set,	T=Tie	ed Thi	s Sea	son)
PLAYER	MIN	REB	AST	ST	<b>TO</b>	BL	PTS	MIN	REB	AST	STL	<b>TO</b>	BLK	PTS	FG	FGA	FT	FTA	REB	AST	PTS
Smith	44	7	6	4	6	2	34	37.3	2.9	2.8	1.38	2.4	0.22	20.2	10T	21C	14C	16C	7C	6C	34C
Lennox	43	12	8	5	11	2	31	30.8	5.6	2.6	1.66	3.0	0.28	16.9	110	220	7C	10C	12C	8C	31C
Folkl	36	12	6	2	4	4	20	26.4	4.8	2.1	0.72	1.6	0.69	7.6	70	12T	10C	10C	12C	6C	20C
Daley	37	8	7	3	6	0	17	19.2	2.4	1.9	0.40	1.7	0.00	5.8	60	10T	9	14	8C	7C	17T
Lloyd Curry	35	6	4	3	4	1	11	23.8	3.1	1.6	0.86	1.7	0.14	5.4	40	8C	4C	4C	6C	4C	11C
Dickerson	35	8	5	3	9	1	15	24.7	4.4	1.8	1.16	2.2	0.06	4.4	70	12C	5C	8	8C	5C	15C
Martin	36	7	4	4	4	3	14	15.2	2.2	0.7	0.57	1.0	0.43	4.4	60	12C	6	8	7C	4C	14C
Brumfield	36	4	4	2	5	1	14	19.2	1.9	1.3	0.69	1.3	0.06	3.9	60	7C	4T	6	4C	4C	14C
Tate	26	5	2	1	2	0	13	11.8	1.6	0.6	0.38	0.9	0.00	3.4	50	7C	1T	2T	5C	4	13C
Paye	33	5	5	2	3	4	9	14.6	1.1	1.4	0.29	1.0	0.21	2.0	30	5C	2C	3C	5C	5C	9C
Stires	16	3	2	2	2	0	9	5.6	0.7	0.3	0.29	0.7	0.00	1.7	40	6C	2C	2C	3C	2C	90
Aycock (TOT)	7	3	2	0	0	0	0	3.3	1.3	1.0	0.00	0.0	0.00	0.0	0T	3T	4	4	3C	20	4
Aycock (MIN)	3	3	2	0	0	0	0	2.0	1.0	1.3	0.00	0.0	0.00	0.0							
Potthoff	3	1	1	0	0	0	0	2.7	0.7	0.3	0.00	0.0	0.00	0.0	5	10	3	6	8	5	13
LYNX	225	37	25	14	26	5	88	200.8	27.2	15.5	7.41	15.5	1.97	68.5	320	70C	29C	41	37C	25C	95
OPPONENTS	225	43	22	19	28	9	85	200.8	30.5	14.8	8.59	17.1	4.06	68.4	320	64C	31C	37C	47	22C	85C

## **TEAM STATISTICS**

20	00 OF	FI	ΞN	<b>ISI</b>	VE (	GAI	ME-	BY	'-G	AN	1E S	5T/	TIS	<b>STI</b>	CS-							
					F	ield Go	als	3	Point	FG	Fr	ee Th	rows	1	Rebou	nds						
Date	Opponent	W/	LG	MIN	FG	FGA	PCT	FG	FGA	PCT	FT	FTA	PCT	OFF	DEF	TOT	AST	PF	STL	TO	BLK	PTS
M31	CLĖ	W	1	200	22	44	.500	6	11	.545	23	33	.697	8	17	25	15	21	11	12	0	73
Jn1	@UTA	L	1	200	24	57	.421	6	20	.300	20	26	.769	7	15	22	12	30	6	14	2	74
Jn3	LA	L	1	200	23	56	.411	7	18	.389	22	27	.815	8	23	31	11	18	5	16	0	75
Jn5	DET	W	1	200	30	62	.484	6	12	.500	22	25	.880	12	24	36	18	21	8	22	5	88
Jn8	@ORL	W	1	200	25	58	.431	8	24	.333	13	16	.813	9	20	29	14	22	6	12	3	71
Jn10	@MIA	W	1	200	19	52	.365	6	15	.400	22	29	.759	6	20	26	8	23	7	14	2	66
Jn15	OBL	Ŵ	1	200	22	63	.349	6	18	.333	22	23	.957	13	17	30	6	18	14	13	ō	72
Jn17	@PHO	Ŵ	1	200	25	63	.397	9	26	.346	10	12	.833	13	20	33	18	19	6	15	1	69
Jn18	@HOU	Ĺ	1	200	24	65	.369	9	24	.375	9	12	.750	9	17	26	14	20	5	10	2	66
Jn20	PHO	Ē	1	200	22	57	.386	6	21	.286	5	6	.833	8	15	23	17	15	7	18	ō	55
Jn22	UTA	W	1	200	31	68	.456	8	19	.421	16	19	.842	12	25	37	21	27	11	15	1	86
Jn24	@CLE	W	1	225	19	54	.352	8	22	.364	14	18	.778	8	20	28	13	25	12	21	2	60
Jn28	@SAC	Ĺ	1	200	30	70	.429	4	22	.182	10	15	.667	11	15	26	14	19	7	10	5	74
Jn30	@SEA	W	1	200	23	47	.489	8	20	.400	11	13	.846	5	18	23	17	22	7	18	4	65
Jy2	POR	W	1	200	24	55	.436	6	16	.375	27	36	.750	9	14	23	16	26	13	15	2	81
Jy5	SEA	L	1	200	22	56	.393	3	9	.333	13	20	.650	6	17	23	16	22	7	16	3	60
Jy7	NY	L	1	200	27	62	.435	6	20	.300	10	15	.667	10	24	34	19	20	5	16	1	70
Jý9	HOU	L	1	200	21	55	.382	7	19	.368	11	17	.647	9	18	27	16	14	7	15	0	60
Jý11	@PH0	L	1	200	19	56	.339	4	18	.222	12	17	.706	5	19	24	11	28	5	15	1	54
Jy14	@POR	L	1	200	23	52	.442	7	15	.467	1	5	.200	3	21	24	18	21	4	16	3	54
Jy15	@LA	L	1	200	22	60	.367	6	19	.316	7	10	.700	7	19	26	13	21	5	15	5	57
Jy20	@SAC	L	1	200	23	58	.397	4	15	.267	6	11	.545	5	21	26	17	16	7	17	2	56
Jy21	@SEA	L	1	200	22	51	.431	7	17	.412	10	11	.909	4	24	28	18	28	6	23	1	61
Jy23	POR	W	1	200	23	50	.460	5	15	.333	29	36	.806	8	18	26	11	19	7	21	3	80
Jy28	MIA	W	1	200	23	52	.442	8	11	.727	14	19	.737	6	24	30	19	18	8	14	3	68
Jy29	@WAS	W	1	200	28	58	.483	10	18	.556	21	30	.700	10	18	28	19	26	5	13	2	87
Jy31	LA	L	1	200	25	65	.385	4	13	.308	12	20	.600	10	21	31	16	23	10	18	2	66
A2	UTA	L	1	200	22	53	.415	6	17	.353	12	18	.667	4	18	22	11	25	9	13	1	62
A4	SAC	L	1	200	26	56	.464	5	17	.294	6	8	.750	7	16	23	17	21	7	14	2	63
A6	IND	W	1	200	32	64	.500	6	19	.316	10	12	.833	10	19	29	25	19	5	11	3	80
A8	@CHA	W	1	200	26	54	.481	6	19	.316	18	22	.818	5	20	25	21	19	3	9	1	76
A9	@HOU	L	1	200	23	58	.397	7	22	.318	11		1.000	11	15	26	14	24	12	26	1	64
	on Totals			6425		1831	.421		571	.357	449	592	.758	258	612	870	495	690	237	497	63	2193
Seaso	on Averages	5	- 1	200.8	24.1	57.2		6.4	17.8		14.0	18.5		8.1	19.1	27.2	15.5	21.6	7.4	15.5	2.0	68.5

Date	Opp	Score	Home	Road	Total	High Scoring	High Rebounds	High Assists	Opponent Scoring	Atter
May 31	CLE	W 73-62	1-0	0-0	1-0	Smith-32	Smith-7	3 Tied-3	Nemcova-20	6,948
Jun 1	@UTA	L 74-83	1-0	0-1	1-1	Folkl-20	FolkI-8	Dickerson-3	Williams-18	6,488
Jun 3	LA	L 75-82	1-1	0-1	1-2	Smith-33	Lennox-10	Dickerson/Smith-3	Leslie-21	9,381
Jun 5	DET	W 88-68	2-1	0-1	2-2	Folkl-19	FolkI-12	FolkI-5	Palmer-15	5,816
Jun 8	@ORL	W 71-57	2-1	1-1	3-2	Lennox-24	Lennox-7	Lloyd Curry/Smith-3	McWilliams-18	5,731
Jun 10	@MIA	W 66-55	2-1	2-1	4-2	Smith-28	Dickerson/Lennox-8	Dickerson/Smith-3	Sam-15	7,515
Jun 15	ORL	W 72-66	3-1	2-1	5-2	Lennox-25	Lennox-6	Lloyd Curry-2	Sales-23	7,189
Jun 17	@PHO	W 69-62	3-1	3-1	6-2	Smith-26	FolkI-8	Daley-4	Reed-22	10,498
Jun 18	@HOU	L 66-78	3-1	3-2	6-3	Smith-18	Lennox-5	Brumfield/Lennox-4	Cooper-25	11,315
Jun 20	PHO	L 55-74	3-2	3-2	6-4	Lennox-14	Folkl-6	Folkl-4	Pettis-22	6,461
Jun 22	UTA	W 86-64	4-2	3-2	7-4	Smith-21	Dickerson/Martin-7	Paye-5	Goodson-13	7,128
Jun 24	@CLEW	60-57 (OT)	4-2	4-2	8-4	Lennox-28	Lloyd Curry-6	Smith-4	Nemcova-15	6,655
Jun 28	@SAC	L 74-82	4-2	4-3	8-5	Smith-22	FolkI-6	Smith-4	Holland-Corn-17	6,479
Jun 30	@SEA	W 65-53	4-2	5-3	9-5	Smith-19	Daley-8	Folkl/Lloyd Curry-4	Vodichkova-15	9,131
Jul 2	POR	W 81-75	5-2	5-3	10-5	Smith-32	FolkI-7	Lennox-6	Witherspoon-31	6,661
Jul 5	SEA	L 60-67	5-3	5-3	10-6	Dickerson/Folkl-15	Dickerson-7	Folkl-4	Threatt-24	6,264
Jul 7	NY	L 70-76	5-4	5-3	10-7	Lennox-20	Lennox-12	Dickerson/Smith-5	Phillips-26	7,467
Jul 9	HOU	L 60-70	5-5	5-3	10-8	Smith-18	FolkI-9	Folkl-6	Swoopes-19	8,440
Jul 11	@PH0	L 54-64	5-5	5-4	10-9	Smith-24	3 Tied-5	Daley-6	Harrison-22	9,674
Jul 14	@POR	L 54-65	5-5	5-5	10-10	Lennox-15	Lennox-12	Paye-4	Crawley-14	8,155
Jul 15	@LA	L 57-58	5-5	5-6	10-11	Lennox-21	3 Tied-5	Folkl/Smith-3	Leslie-24	6,071
Jul 20	@SAC	L 56-73	5-5	5-7	10-12	Smith-23	Lennox-9	Lennox-7	Bolton-Holifield-23	6,675
Jul 21	@SEA	L 61-67	5-5	5-8	10-13	Smith-20	FolkI-12	Smith-5	Campbell-17	9,246
Jul 23	POR	W 80-63	6-5	5-8	11-13	Lennox-26	Lennox-6	Smith-6	Thomas-14	6,379
Jul 28	MIA	W 68-44	7-5	5-8	12-13	Smith-25	Folkl-8	Daley/Lennox-4	Sam-8	8,622
Jul 29	@WAS	W 87-85	7-5	6-8	13-13	Lennox-31	Dickerson/Lennox-6	Daley-7	McCray-24	14,416
Jul 31	LA	L 66-73	7-6	6-8	13-14	Lennox-20	Folkl-8	Dickerson-5	Milton-18	7,313
Aug 2	UTA	L 62-72	7-7	6-8	13-15	Lennox-21	Dickerson/Martin-5	Lennox-3	Azzi-20	7,015
Aug 4	SAC	L 63-74	7-8	6-8	13-16	Smith-24	Dickerson-5	Dickerson/Martin-4	Griffith-24	6,910
Aug 6	IND	W 80-75	8-8	6-8	14-16	Lennox-27	Dickerson/Folkl-8	Lennox-8	R. Williams/Wolters-1	16 8,644
Aug 8	@CHA	W 76-67	8-8	7-8	15-16	Lennox-27	Dickerson/Lennox-6	Folkl-6	Stinson-15	8,068
Aug 9	@HOU	L 64-77	8-8	7-9	15-17	Smith-22	Lennox-8	Lennox-4	Thompson-25	12,423

MINNESOTA LYNX

**MEDIA GUIDE** 

200	n Eascar	Cummon
200	U Seasui	Summary –

OVERALL	REC 1	<b>ORI</b> 5-1		H	<b>DME</b> 8-8		R0/7	<b>AD</b> '-9		<b>0T</b> 1-0		l	.ong: .ast:	:	VINNI OVE Loss Win Loss Win: Loss	RAL -1 -5 -8 -08/	L /08 (	@ CI	na 76	6-67		:	V V L V	<b>IOMI</b> Vin-1 Vin-2 .oss- Vin: ( .oss:	: 3 )8/0						Wir	ss-1 1-3 ss-5 1: 08	3/08		a 76-67 ou 64-77
MONTH		W/L				0	FFE	NS	E		vs.	OPP			ном	e at	TEN	IDAI	NCE																
June		8-5				7	0+	10	-4		.50	0+ 6	-12		16 G	ame	es																		
July		4-9				7	0<	5-	-13		.50	D< 8	-5		116,6	638	Tota	al																	
Aug.		2-3				D	EFE	NS	SE .						7,290																				
. 5						7	0+	7-	24						9,38																				
						7	0<	3-	0						-,		5																		
MARGINS	1	2	3	4	5	6	7	8	9	10	11	12	13	1	41	5	16	17	18	19	2	0	21	22	23	24	25	j 2	6	27	28	29	30	+	
WON BY:		1	1			2	1		1		2	1			1			1				1		1		1									
LOST BY:	1					2	3	1	1	3	2	1	1					1		1															
At Start 0	f:							0	VE	RAL	L		ноі	ME			RO	AD			F	3%		0	VER/	ALL		I	HON	MER	IOAD	)			
2nd Qtr	Ahead	:			0-0	0				0-0	D		0	0-0			-4	4%			7.	16				3-7			4	1-9					
	Behin	d:			0-0	0				0-0	D		0	0-0		4	5-4	9%			6	6-1				3-1			3	3-0					
	Tied:			1	5-17	7				8-8	В		7	7-9		5	0-5	4%			2	2-0				2-0			0	)-0					
3rd Qtr	Ahead				11-3	3				7-3	2		4	4-1		5	5-5	9%			(	)-0				0-0			0	)-0					
	Behin	d			3-14	4				0-0	6		3	3-8			+6	0%			(	)-0				0-0			0	)-0					
	Tied				1-0	0				1-1	D		C	0-0																					
4th Qtr	Ahead				11-3					7-1				4-1																					
	Behin				3-14					0-0	8			3-8																					
	Delilli				3-14	4																													

M31         CLÉ           Jn1         CU           Jn3         LA           Jn5         DET           Jn6         001           Jn10         CRL           Jn11         ORL           Jn12         ORL           Jn13         LA           Jn14         ORL           Jn17         OPI           Jn20         PHO           Jn22         UTA           Jn24         GCI           Jn28         SSL           Jn30         OSL           Jn20         PHO           Jn24         GCI           Jn20         PHO           Jn24         GCI           Jn20         PHO           Jn28         SSL           Jn30         GSL           Jy14         OPU           Jy28         ML           Jy29         OWL           Jy28         ML           Jy29         GWL           Jy21         GSL           Jy22         OWL           Jy24         DE           Jy25         GWL           Jy24         CUL   <	DUTA A	W/L W	G			ield Go:					Ene	e Thr			ebour							
M31         CLÉ           Jn1         CU           Jn3         LA           Jn5         DET           Jn6         001           Jn10         CRL           Jn11         ORL           Jn12         ORL           Jn13         LA           Jn14         ORL           Jn17         OPI           Jn20         PHO           Jn22         UTA           Jn24         GCI           Jn28         SSL           Jn30         OSL           Jn20         PHO           Jn24         GCI           Jn20         PHO           Jn24         GCI           Jn20         PHO           Jn28         SSL           Jn30         GSL           Jy14         OPU           Jy28         ML           Jy29         OWL           Jy28         ML           Jy29         GWL           Jy21         GSL           Jy22         OWL           Jy24         DE           Jy25         GWL           Jy24         CUL   <	LÉ ØUTA A			MIN	FG	FGA			Point FGA			FTA	PCT		DEF	TOT	AST	PF	STL	то	BLK	PTS
Jn3         LA           Jn5         DET           Jn48         ©010           Jn10         @M           Jn117         @PI           Jn120         PI00           Jn121         @PI           Jn120         PI00           Jn214         @CI           Jn24         @CI           Jn24         @CI           Jy2         POR           Jy14         @PI           Jy21         @SI           Jy214         @PI           Jy22         @CI           Jy24         @CI           Jy214         @PI           Jy22         @EI           Jy23         POR           Jy24         @CI           Jy21         @CI           Jy22         @W           Jy23         MIA           Jy24         @CI           Jy28         @A           Jy21         @CI           Jy23         @A           Jy24         @CI	A		1	200	24	54	.444	6	19	.316	8	12	.667	7	12	19	14	27	8	16	0	62
jn3         LA           jn5         DET           jn8         001           jn10         @ML           jn11         @HL           jn12         @HL           jn13         @HL           jn14         @PH           jn12         #ML           jn12         WIA           jn24         @CL           jn424         @CL           jy2         PGR           jy4         @PH           jy14         @PH           jy21         @SL           jy22         PGR           jy23         MLA           jy24         @CL           jy25         @CL           jy26         @SL           jy27         @SL           jy28         ML           jy29         @WL           jy28         ML           jy29         @WL           jy21         LA           jy29         WL		Ĺ	1	200	24	52	.462	4	12	.333	31	37	.838	9	23	32	12	29	7	18	9	83
Jn5         DET           Jn8         ©OI           Jn10         @M           Jn110         ORL           Jn110         ORL           Jn110         ORL           Jn110         ORL           Jn117         @PH0           Jn120         PH0           Jn21         UTA           Jn24         @CI           Jn30         @SI           Jn312         UTA           Jn24         @CI           Jn30         @SI           Jn30         @SI           Jn31         @PH0           Jn42         @CI           Jn42         @CI           Jn42         @CI           Jn42         @CI           Jn42         @CI           Jy31         @CI           Jy41         @PIP           Jy28         @IA           Jy29         @CU           Jy29         @U           Jy29         @U           Jy29         @U           Jy29         @U           Jy29         @U	FT	Ē	1	200	29	60	.483	7	15	.467	17	23	.739	9	21	30	18	29	8	13	5	82
jn8         @01           jn10         @M           jn110         @RL           jn117         @RL           jn117         @RL           jn118         @HL           jn120         PHO           jn121         @CL           jn122         UTA           jn124         @CL           jn124         @CL           jn24         @SL           jn25         SEA           jy2         PGR           jy17         NY           jy14         @PHO           jy21         @SL           jy21         @SL           jy21         @SL           jy21         @SL           jy22         @RL           jy24         @RL           jy21         @SL           jy21         @SL           jy28         ML           jy29         @WL           jy31         LA           jy31         LA		Ŵ	1	200	22	60	.367	6	15	.400	18	23	.783	8	16	24	14	27	10	20	3	68
Jn10         @M           Jn15         ORL           Jn17         @PH0           Jn18         @HH1           Jn20         PH0           Jn21         @TA           Jn22         UTA           Jn24         @CC           Jn30         @SI           Jn30         @SI           Jy5         SEA           Jy7         NY           Jy14         @PC           Jy21         @PH0           Jy11         @PH           Jy20         @SI           Jy20         @SI           Jy20         @SI           Jy20         @SI           Jy28         MA           Jy29         @W           Jy28         MA           Jy29         MA	ORL	Ŵ	1	200	19	59	.322	4	18	.222	15	22	.682	15	15	30	10	19	8	15	ĩ	57
JINT5 OFL JINT7 @PH JINT8 @PH JINT8 PHO JINT24 @CI JINT24 @CI JINT24 @CI JINT30 @SIS JIV2 POR JIV37 NY JIV37 NY JIV37 NY JIV37 NY JIV31 @PH JIV31 @PI JIV31 @PI JIV32 @CI JIV32 @CI JIV32 @CI JIV31 LA A2 UTA A2 UTA A2 UTA A2	MIA	Ŵ	1	200	19	53	.358	4	13	.308	13	22	.591	8	24	32	7	34	9	20	Ó	55
In18         @Hi           Jn12         UTA           Jn22         UTA           Jn24         @CI           Jn24         @CI           Jn24         @CI           Jn30         @SI           Jy2         ORS           Jy2         SEA           Jy30         @SI           Jy15         SEA           Jy15         @LA           Jy20         @SJ           Jy21         @SI           Jy22         @SI           Jy23         POR           Jy28         MIA           Jy29         @WU           Jy21         LA           Jy23         LA           Jy24         MA	RL	Ŵ	1	200	25	54	.463	7	16	.438	9	11	.818	11	26	37	11	24	5	24	4	66
In20         PHO           Jn22         UTA           Jn24         @CL           Jn28         @SJ           Jn30         @SI           Jy2         POR           Jy3         PGR           Jy4         POP           Jy5         SEA           Jy7         NY           Jy9         HOL           Jy11         @PH           Jy20         @SJ           Jy21         @SI           Jy20         @SJ           Jy21         @SI           Jy22         WJ           Jy23         POR           Jy24         @SI           Jy25         @A           Jy20         @SJ           Jy23         POR           Jy28         ML           Jy29         @W           Jy31         LA           A2         UTA	0PH0	W	1	200	22	57	.386	4	19	.211	14	16	.875	9	19	28	13	20	11	13	4	62
Jn22 UTA Jn24 @CI Jn28 @SJ Jn28 @SJ Jy2 POR Jy5 SEA Jy7 NY Jy9 HOU Jy11 @PI Jy14 @PI Jy14 @PI Jy12 @SI Jy21 @SI Jy22 POR MIA Jy29 @W Jy23 POR MIA Jy29 @W Jy31 LA A2 UTA	PHOU	Ĺ	1	200	28	57	.491	7	14	.500	15	16	.938	7	29	36	17	19	6	15	5	78
JIN24 @CI JIN28 @SK JIN30 @SI JIJ2 PORR JIJ2 SEA JIJ7 NY JIJ1 @PH JIJ11 @PH JIJ11 @PH JIJ11 @PH JIJ11 @PH JIJ21 @SIS JIJ22 @SK JIJ22 @W JIJ21 @SI JIJ22 @W JIJ21 @SK JIJ22 @W JIJ21 @A ZA CHARA A ZA C	HO	L	1	200	28	52	.538	7	15	.467	11	14	.786	6	22	28	19	9	10	15	5	74
In28         ©SJ           Jn30         @SI           Jy2         POR           Jy5         SEA           Jy7         NY           Jy1         @PH           Jy11         @PH           Jy12         @EA           Jy14         @PH           Jy120         @SJ           Jy21         @SI           Jy23         POR           Jy23         POR           Jy23         @W           Jy24         @W           Jy23         LA           A2         UTA	TA	W	1	200	21	54	.389	1	10	.100	21	31	.677	9	21	30	13	26	7	23	5	64
Jn30         @SI           Jy2         POR           Jy5         SEA           Jy7         NY           Jy9         HOU           Jy11         @PI           Jy14         @PI           Jy15         @LI           Jy20         @SI           Jy21         @SI           Jy23         POR           Jy28         MIA           Jy29         @WI           Jy29         @WIA           Jy29         WIA           Jy21         WIA           Jy23         LA           A2         UTA	<b>CLE</b>	W	1	225	19	51	.373	5	14	.357	14	15	.933	6	21	27	12	25	6	23	3	57
Iy2         POR           Iy5         SEA           Iy7         NY           Iy9         HOU           Iy11         @PH           Iy14         @PC           Iy15         @L/           Iy20         @S/           Iy21         @SI           Iy23         POR           Iy28         MIA           Iy29         @WA           Iy21         LA           Iy24         UTA	<b>SAC</b>	L	1	200	32	64	.500	7	17	.412	11	17	.647	12	22	34	22	17	6	17	6	82
ý5 SEA ly7 NY ly9 HOU ly11 @Pf ly14 @P( ly15 @L/ ly20 @S/ ly21 @SI ly23 POR ly23 POR ly28 MIA ly29 @W	<b>SEA</b>	W	1	200	15	44	.341	4	12	.333	19	28	.679	13	12	25	8	23	7	19	3	53
ý7 NY Jy9 Hou Jy11 @pł Jy14 @p( Jy15 @lj Jy25 @ly Jy21 @si Jy28 MIA Jy29 @W Jy29 @W Jy21 LA A2 UTA	OR	W	1	200	24	50	.480	6	16	.375	21	27	.778	10	20	30	16	35	7	28	1	75
Jy9         HOU           Jy11         @PI           Jy14         @PC           Jy15         @LJ           Jy20         @SJ           Jy21         @SI           Jy23         POR           Jy28         MIA           Jy29         @W           Jy21         LA           A2         UTA	EA	L	1	200	24	54	.444	2	10	.200	17	26	.654	8	25	33	14	24	8	19	6	67
Úy11 @PH Úy14 @P( Úy15 @L/ Úy20 @S/ Úy21 @SE Úy23 POR Úy28 MIA Úy29 @W Úy31 LA A2 UTA	Y	L	1	200	26	59	.441	6	13	.462	18	22	.818	8	22	30	19	18	11	12	3	76
Jy14 @P( Jy15 @L/ Jy20 @S/ Jy21 @SI Jy23 POR Jy28 MIA Jy29 @W Jy31 LA A2 UTA	00	L	1	200	25	50	.500	5	16	.313	15	15 '	1.000	5	23	28	13	19	7	16	4	70
Jy15 @L/ Jy20 @S/ Jy21 @SI Jy23 POR Jy28 MIA Jy29 @W Jy31 LA A2 UTA	0PH0	L	1	200	19	46	.413	2	10	.200	24	31	.774	7	21	28	12	25	11	18	5	64
jý20 @S/ Jy21 @SI Jy23 POR Jy28 MIA Jy29 @W Jy29 @W Jy31 LA A2 UTA	POR	L	1	200	25	57	.439	6	18	.333	9	18	.500	8	21	29	17	14	6	11	3	65
Jý21 @Sł Jý23 Por Jý28 Mia Jý29 @W Jý31 La 42 Uta	2LA	L	1	200	20	59	.339	2	11	.182	16	16	1.000	14	21	35	15	22	8	17	9	58
Jy23 POR Jy28 MIA Jy29 @W Jy31 LA A2 UTA	<b>PSAC</b>	L	1	200	25	63	.397	7	21	.333	16		.727	15	28	43	19	15	12	15	9	73
Jý28 MIA Jy29 @W Jy31 LA A2 UTA	ØSEA	L	1	200	22	43	.512	9	13	.692	14	34	.412	5	20	25	16	14	15	15	2	67
jý29 @₩ jy31 la 42 uta		W	1	200	23	57	.404	5	20	.250	12	15	.800	9	18	27	14	30	15	23	2	63
Jý31 LA 42 ∪ta		W	1	200	18	56	.321	2	11	.182	6	13	.462	8	20	28	9	19	10	15	5	44
42 UTA	@WAS	W	1	200	29	56	.518	4	12	.333	23	35	.657	10	22	32	17	25	6	13	7	85
		L	1	200	21	55	.382	6	17	.353	25	31	.806	5	30	35	17	23	9	18	5	73
		L	1	200	22	54	.407	9	14	.643	19	23	.826	11	24	35	16	23	6	19	3	72
A4 SAC		L	1	200	28	60	.467	5	18	.278	13	21	.619	16	20	36	21	12	10	12	5	74
A6 IND		W	1	200	30	63	.476	9	22	.409	6	13	.462	11	19	30	16	22	4	11	3	75
	<b>PCHA</b>	W	1	200	22	52	.423	5	15	.333	18	22	.818	9	21	30	15	25	3	15	3	67
		L	1	200	25	53	.472	1	15	.067	26	31	.839	12	19	31	16	14	19	20	2	77
Season Tot Season Av	PHOU			6425 200.8	755 23.6	1758 54.9	.429	164	481 15.0	.341	514 16.1	702	.732	300 9.4	677 21.2	977 30.5	472 14.8	707 22.1	275 8.6	548 17.1	130 4.1	2188 68.4

AUGUSTUS BRUNSON HARRIS JARRY McCARVILLE L. MOORE M. MOORE PETERS RODGERS WHALEN WRIGHT ADDITIONAL RIGHTS

## MINIESOTALYNX MEDIAGUIDE

## TEAM ROSTER 1999



No.	Player	Pos	Ht	Wt	Birthdate	College	Yrs
32	Adia Barnes	F	5-11	163	02/03/77	Arizona '98	1
13	Tonya Edwards	G	5-10	159	03/13/68	Tennessee '90	R
9	Trisha Fallon	F	6-3	165	07/23/72	Australia	R
24	Kristin Folkl	F	6-2	195	12/19/75	Stanford '98	R
35	Annie LaFleur	G	5-7	141	11/03/69	Australia	R
5	Andrea Lloyd Curry	F	6-2	175	09/02/65	Texas '87	R
44	Angie Potthoff	F	6-2	197	06/12/74	Penn State '97	R
3	Brandy Reed	F	6-1	160	02/17/77	Southern Mississippi '98	1
21	Charmin Smith	G	5-10	145	05/02/75	Stanford '97	R
14	Katie Smith	G	5-11	175	06/04/74	Ohio State '96	R
19	Sonja Tate	G	5-8	150	09/07/71	Arkansas State '93	R

#### Head Coach: Brian Agler (Wittenberg)

Assistant Coaches: Kelly Kramer (Okla. Baptist), Heidi VanDerveer (College of Charleston)

#### 1999 Starting Lineups

Game #s	Forward	Forward	Center	Guard	Guard	Rec
1-3	Reed	Potthoff	Lloyd-Curry	Tate	Edwards	2-1
4, 19, 27-31	K.Smith	Potthoff	Lloyd-Curry	Tate	Edwards	3-4
5-11	K.Smith		Lloyd-Curry	Tate	Edwards	4-3
12-18, 20-26	Reed	Potthoff	Lloyd-Curry	K.Smith	Edwards	5-9
32	K.Smith	Potthoff	Folki	Tate	Edwards	1-0

#### **1999 Final Statistics**

PTS         AVG           402         16.1           475         14.8           350         11.7           214         6.7
475 14.8 350 11.7
350 11.7
214 6.7
157 4.9
143 4.5
127 4.0
77 3.0
59 2.4
21 1.1
10 0.8
035 63.6
111 66.0
is Season)
AST PTS
6C 28C
8C 25C
5C 27C
11C 17C
3C 21C
7C 19C
5C 13C
4C 13C
7C 9C
3C 24C
1C 4C
1 1 20 21 hi

202.3 28.3 16.4 6.38 13.7 2.44 63.6

202.3 32.1 15.8 6.06 15.4 2.88 66.0

AUGUSTUS BRUNSON HARRIS JARRY McCARVILLE L. MOORE M. MOORE PETERS RODGERS WHALEN WRIGHT ADDITIONAL RIGHTS

41 23 15

44

24

26 16 26

6 86

6 86

250

250

32C 71C 28C 34C 41C 23C 86C

32C 67C 22C 28C 44C 26C 86C

SCHEDULE TABLE OF CONTENTS 2013 ROSTER PLAYERS ADMINISTRATION MEDIA 2012 SEASON 2012 PLAYOFFS HISTORY RECORDS PLAYOFFS PRESEASON OPPONENTS WNBA COMMUNITY

LYNX

**OPPONENTS** 

# TEAM STATISTICS

#### Alt Alt</th **1999 OFFENSIVE GAME-BY-GAME STATISTICS** Field Goals STL **Oppo** Det Uta W/L W W Date /L G MIN 1 200< TO BLK PTS Jn12 Jn14 11 16 9 14 18 10 13 12 18 8 14 13 17 10 19 18 6 9 9 Jn19 HOU Jn22 @SAC 6 @SAC @LA @UTA SAC LA PHO @HOU @ORL @NY Ŵ 6 W 8 Ŵ 10 6 @CLE NY SAC @CHA WAS HOU @SAC @PHO L W W W 8 6 6 0 11 14 24 7 18 14 13 12 15 15 15 15 **437** W 5 5 CHA PHO @DET Ŵ 6 LA @UTA 5 @PHO UTA @HOU W 6 L 3 @HOU CLE @LA ORL @WAS 15 8 A18 A20 A21 8 7 204 6.4 W Season Totals 202.3 23.4 60.2 13.7 2.4 63.6 Season Averages

VNX FIFTEEN

Soz

NNIN

1999	Day	-By-D	av							
Date	Opp	Score H	lome	Road	Total	High Scoring	High Rebounds	High Assists	Opponent Scoring	Atten.
Jun 12	DET	W 68-51	1-0	0-0	1-0	Edwards-20	FolkI-6	Tate-7	Brondello-15	12,122
Jun 14	UTA	W 78-54	2-0	0-0	2-0	Reed-16	Folkl/Reed-7	Lloyd Curry-6	Williams-18	8,457
Jun 19	HOU	L 55-69	2-1	0-0	2-1	Edwards-19	Lloyd Curry-8	Lloyd Curry-4	Cooper-22	11,056
Jun 22	@SAC	L 62-79	2-1	0-1	2-2	Lloyd Curry-17	Tate-8	Tate-4	Holland-Corn-15	5,038
Jun 24	@LA	W 86-73	2-1	1-1	3-2	Reed-28	Tate-6	Tate-5	Leslie-21	8,376
Jun 26	@UTA	W 72-62	2-1	2-1	4-2	Edwards-23	Tate-5	Reed-4	Dydek-19	5,705
Jun 29	SAC	L 72-86	2-2	2-1	4-3	K. Smith-21	Tate-6	Tate-5	Griffith-30	8,484
Jul 1	LAL	77-81 (2 OT)	2-3	2-1	4-4	Reed-23	Folkl/Tate-8	Lloyd Curry-6	Grubin-20	8,536
Jul 3	PHO	W 56-47	3-3	2-1	5-4	Reed-14	Reed-8	Tate-4	Gillom-18	9,560
Jul 6	@HOU	L 54-80	3-3	2-2	5-5	Barnes-9	K. Smith-6	Tate-4	Cooper-21	9,808
Jul 7	@ORL	W 71-66	3-3	3-2	6-5	Edwards-22	Reed-7	Edwards-5	Sam-15	7,229
Jul 11	@NY	W 58-56	3-3	4-2	7-5	Reed-19	Reed-7	Reed-5	Robinson-13	12,975
Jul 12	@CLE	L 55-67	3-3	4-3	7-6	K. Smith-17	Reed-8	Tate/K. Smith-5	Jones-21	7,386
Jul 17	NY	W 60-58	4-3	4-3	8-6	Reed-20	Reed-8	Edwards/Reed-4	Johnson-17	10,290
Jul 19	SAC	W 76-69	5-3	4-3	9-6	Reed-22	Lloyd Curry-8	Reed-6	Griffith-22	9,233
Jul 21	@CHA	W 76-67	5-3	5-3	10-6	Reed-26	Reed/K. Smith-6	Lloyd Curry-11	Mapp-22	4,665
Jul 23	WAS	L 55-60	5-4	5-3	10-7	Reed-28	Reed/Tate-7	K. Smith-5	McCray-19	10,098
Jul 25	HOU	L 57-62	5-5	5-3	10-8	Edwards-25	Potthoff/Reed-4	Lloyd Curry-5	Cooper-20	11,399
Jul 27	@SAC	W 61-59	5-5	6-3	11-8	Edwards-17	Lloyd Curry-8	Edwards-8	Penicheiro-27	5,262
Jul 29	@PH0	L 46-79	5-5	6-4	11-9	Reed-12	Reed-9	Lloyd Curry-3	Gillom-22	12,120
Jul 31	CHA	L 52-56	5-6		11-10	Reed-21	Reed-13	Edwards-5	Stinson-17	12,690
Aug 2	PHO	W 73-56	6-6		12-10	Reed-17	Lloyd Curry-9	Tate-5	Askamp-12	9,374
Aug 4	@DET	L 56-59	6-6		12-11	Reed-19	Lloyd Curry-9	Tate-5	Brondello-21	8,253
Aug 6	LA	L 59-77	6-7		12-12	Edwards/K.Smith-13	Edwards-8	Potthoff/Reed-4	Leslie-29	11,097
Aug 7	@UTA	L 70-80	6-7		12-13	Reed-24	Lloyd Curry-6	Edwards-5	Dydek-19	7,583
Aug 9	@PH0	L 55-64	6-7		12-14	Edwards-18	Reed-6	Edwards-4	Gillom-15	11,964
Aug 11	UTA	W 83-73	7-7		13-14	K. Smith-27	Edwards-7	Lloyd Curry-6	Hlede-20	10,104
Aug 14	@HOU	L 53-71	7-7		13-15	Tate-15	FolkI-9	LaFleur/Tate-3	Cooper-17	13,859
Aug 16	CLE	W 57-50	8-7		14-15	K. Smith-15	Folkl-6	LaFleur/K.Smith-3	Nemcova-17	11,230
Aug 18	@LA	L 54-72	8-7		14-16	Folkl-15	Barnes/LaFleur-5	Tate-5	Feaster-16	8,943
Aug 20	ORL	L 80-83 (0T)			14-17	Folkl-21	Folkl-9	LaFleur-7	S. Johnson-20	14,171
Aug 21	@WAS	W 48-45	8-8	7-9	15-17	Edwards/K. Smith-17	FolkI-7	Edwards-4	McCray-19	19,839

#### 1999 Season Summary -

OVERALL	RI	<b>ECO</b> 15			H	<b>0M</b> 8-		R	<b>0AE</b> 7-9		<b>0T</b> 0-2			TEAN Long: Last:	( \ \ L	DVEF Vin- Vin- 0ss-	1 3 •4	& LOS L					V V L	<b>OME</b> /in-1 /in-3 oss-3 /in: 0	3	6 vs	./ (	Cle 5	7-5	0	L V L	ROAI .oss Vin-2 .oss Vin:	-1 2 -6	21 (	@ W	ash 4	48-
															L	OSS:	08	/20 v	s. Oi	180	-83		L	oss: I	08/	20 v	s. (	orl 80	0-8	3	L	.088	08	/18	@ L	A 54	-7
MONTH									-110	-				000																							
MONTH'			V/L 4-3						ENS				<b>vs.</b> 0+ 8					TTEN	JAN	UE																	
June									8							6 Ga																					
July			7-7							7-13		.50	0< 6	0-7				Total																			
Aug.			4-7						FEN									verag	je																		
										-10					14	4,17	1 1	lign																			
								10<	\$ 1	3-7																											
MARGINS		1	2	3	4	5	6	7	8	9	10	11	12	13	14	15	1	16 1	7	18	19	20	21	22	2	3	24	25	2	6 27	7	28	29	30	)+		
WON BY:			3	1		1		2		2	2			1					2								1										
LOST BY:				2	2	2				1	1		1		2				1	3										1					1		
At Start O									(	OVE	RALI			HOI				ROA				FG%		0	VE	RAL			ŀ	IOME		OAD					
2nd Qtr							)-0				0-0				-0			-44				9-16				4-				5-9							
	Beh						)-0				-0-0				-0			5-49				4-				3-				1-0							
	Tied	i:			1		17				8-8	3		7	-9		5	0-54	6			2-0				1-1				1-0							
	Ahe						)-5				6-4				-1		5	5-59				0-0				0-0				0-0							
	Beh	ind					11				1-:				-8			+600	6			0-0	0			0-1	)			0-0							
	Tied	i				2	2-1				1-1	1		1	-0																						
4th Qtr	Ahe	ad				10	)-5				6-4	4		4	-1																						
	Beh	ind				3-	11				1-:				-8																						
	Tied	t t				2	2-1				1-1	1		1	-0																						

199	9 DEF	Eľ	75	5IVI	E G	AM	E-B	Y-1	GΑ	ME	ST	ΈΑΤ	'IS1		S							
					F	ield Goa	als	3-	Point	FG	Fre	ee Thi	rows	F	Rebour	ıds						
Date	Opponent	W/I	L G	MIN	FG	FGA	PCT	FG	FGA	PCT	FT	FTA	PCT	OFF	DEF	TOT	AST	PF	STL	TO	BLK	PTS
Jn12	DET	W	1	200	20	63	.317	4	16	.250	7	12	.583	11	22	33	14	18	8	16	2	51
Jn14	UTA	W	1	200	18	57	.316	2	15	.133	16	19	.842	9	23	32	9	28	5	18	5	54
Jn19	HOU	L	1	200	22	56	.393	4	16	.250	21	26	.808.	11	22	33	14	18	10	12	3	69
Jn22	@SAC	L	1	200	31	64	.484	5	16	.313	12	18	.667	9	27	36	19	20	5	17	4	79
Jn24	@LA	W	1	200	25	62	.403	5	18	.278	18	22	.818	11	17	28	14	30	3	15	1	73
Jn26	@UTA	W	1	200	21	48	.438	3	11	.273	17	23	.739	6	27	33	17	21	5	19	5	62
Jn29	SAC	L	1	200	30	59	.508	10	21	.476	16	23	.696	9	31	40	21	14	6	16	3	86
Jy1	LA	L	1	250	27	67	.403	6	22	.273	21	28	.750	7	27	34	17	27	6	14	2	81
Jy3	PHO	W	1	200	17	62	.274	2	19	.105	11	17	.647	20	23	43	9	18	6	11	6	47
Jy6	@HOU	L	1	200	31	58	.534	5	15	.333	13	19	.684	11	25	36	20	15	6	16	3	80
Jy7	@ORL	W	1	200	21	45	.467	6	15	.400	18	23	.783	9	21	30	16	22	6	23	4	66
Jy11	@NY	W	1	200	21	51	.412	5	20	.250	9		1.000	7	15	22	16	15	8	16	2	56
Jy12	@CLE	L	1	200	23	52	.442	3	10	.300	18	24	.750	5	28	33	14	18	6	13	3	67
Jy17	NY	W	1	200	23	66	.348	5	16	.313	7	11	.636	10	18	28	15	15	7	11	4	58
Jy19	SAC	W	1	200	22	50	.440	6	16	.375	19	28	.679	11	16	27	16	22	10	21	2	69
Jy21	@CHA	W	1	200	22	52	.423	1	8	.125	22	26	.846	7	22	29	15	18	2	12	3	67
Jy23	WAS	Ļ	1	200	22	48	.458	1	8	.125	15	24	.625	7	25	32	15	18	3	13	2	60
Jy25	HOU	L	1	200	21	45	.467	3	8	.375	17	21	.810	6	25	31	15	15	6	19	3	62
Jy27	@SAC @PH0	W	1	200	20	46	.435	4	15	.267	15	22	.682	7	18	25 33	10 25	17	5 16	14	3	59
Jy29		Ļ	-	200 200	31	60 54	.517	4	13		13	18 17		10	23		25 18	10 17	16	13	2	79
Jy31	CHA PHO	Ŵ	-	200	21 20	54 59	.389 .339	2	12 17	.167 .294	12 11	15	.706 .733	7	32 18	39 25	16	25	3 6	13 15	1	56 56
A2 A4	@DET	vv	-	200	20	59 55	.339	э 4	9	.294	15	21	.733	8	17	25 25	7	25 14	7	11	1	59
A4 A6	LA	L.	-	200	30	61	.304	6	20	.300	11	14	.714	10	29	39	23	19	6	15	1	77
AO A7	@UTA	L.	-	200	30	63	.492	3	11	.300	13	17	.765	11	29	39	23	22	5	16	1	80
A9	@PH0	i.	-	200	19	44	.432	4	11	.364	22	26	.846	10	20	34	14	16	2	13	2	64
A9 A11	UTA	Ŵ	-	200	23	51	.452	5	14	.304	22	20	.040	10	16	26	16	29	4	13	4	73
A14	@HOU	i	- 1	200	25	49	.431	4	15	.267	17	20	.850	7	21	28	16	23	6	16	3	71
A14	CLE	Ŵ	- 1	200	18	43	.429	4	7	.571	10	14	.714	9	20	29	14	18	4	26	5	50
A18	@LA	i.	1	200	26	62	.429	5	13	.385	15	24	.625	17	27	44	13	16	9	14	3	72
A20	ORL	ĩ	i	225	31	62	.500	9	15	.600	12	16	.750	7	24	31	26	17	7	16	5	83
A21	@WAS	Ŵ	1	200	16	50	.320	2	16	.125	11	16	.688	10	21	31	11	19	6	15	3	45
	n Totals		32	6475		1763	.425		458	.299	476	641	.743	296		1028	507	614	194	492	92	2111
	n Averages			202.3	23.4	55.1			14.3	00	14.9		40	9.3	22.9		15.8	19.2	6.1	15.4	2.9	66.0

AUGUSTUS BRUNSON HARRIS JARRY MCCARVILLE L. MOORE M. MOORE PETERS RODGERS WHALEN WRIGHT ADDITIONAL RIGHTS

SCHEDULE TABLE OF CONTENTS 2013 ROSTER PLAYERS ADMINISTRATION MEDIA 2012 SEASON 2012 PLAYOFFS HISTORY RECORDS PLAYOFFS PRESEASON OPPONENTS WNBA

## ALL-TIME RECORD VS. **EASTERN CONFERENCE**

Atlanta	Dre	am	
Date	W/L	Score	Site
06/03/08	W	85-81	Philips Arena
07/09/08	L	67-73	Target Center
06/30/09	W	91-85	Philips Arena
07/15/09	L	77-91	Target Center
07/01/10	L	58-76	Philips Arena
07/14/10	W	83-81	Target Center
06/17/11	W	96-85	Target Center
06/19/11	W	77-64	Philips Arena
08/25/12	W	84-74	Philips Arena
09/07/12	W	97-93 (2 OT)	Target Center
All-Time Sei	ries: 7-	-3	
2008: 1-1; 2	<b>009:</b> 1-	-1; <b>2010:</b> 1-1;	<b>2011:</b> 2-0;
<b>2012:</b> 2-0			

NX FIFTER

Date	W/L	Score	Site
07/19/06	W	90-82	Target Center
07/28/06	L	65-79	UIC Pavilion
05/25/07	L	77-82	Target Center
06/03/07	L	72-78	UIC Pavilion
05/29/08	W	75-69	UIC Pavilion
07/01/08	L	71-73	Target Center
06/06/09	W	102-85	Target Center
08/15/09	L	76-79	UIC Pavilion
05/29/10	L	58-73	Target Center
08/07/10	W	87-82 (OT)	Allstate Arena
08/12/11	W	79-76	Allstate Arena
09/08/11	W	78-69	Target Center
06/23/12	W	79-67	Target Center
09/11/12	L	70-83	Allstate Arena
All-Time S	eries: 7	-7	
2006: 1-1;	2007: 0	)-2; 2008: 1-1	; <b>2009:</b> 1-1;

<b>(</b>	2 as Or	lando Miracle	
Date	W/L	Score	Site
07/07/99	W	71-66	TD Waterhouse Centre
08/20/99	L	80-83 (OT)	Target Center
06/08/00	W	71-57	TD Waterhouse Centre
06/15/00	W	72-66	Target Center
07/21/01	L	49-71	TD Waterhouse Centre
06/29/02	W	67-59	Target Center
07/10/03	W	83-75	Target Center
07/23/03	L	70-84	Mohegan Sun Arena
07/14/04	W	66-63	Target Center
07/22/04	W	68-52	Mohegan Sun Arena
06/30/05	L	56-71	Mohegan Sun Arena
07/17/05	L	53-72	Target Center
05/23/06	L	69-81	Target Center
06/22/06	L	62-79	Mohegan Sun Arena
06/13/07	W	77-73 (OT)	Target Center
07/17/07	L	79-84	Mohegan Sun Arena
06/06/08	L	77-78	Mohegan Sun Arena
06/10/08	L	66-75	Target Center
08/07/09	W	95-88	Target Center
08/22/09	L	94-98	Mohegan Sun Arena
05/27/10	L	79-105	Mohegan Sun Arena
08/03/10	W		) Target Center
07/09/11	W	90-67	Target Center
08/16/11	L	79-108	Mohegan Sun Arena
06/01/12	W	85-72	Mohegan Sun Arena
07/07/12	L	80-86	Target Center
All-Time S			
			; <b>2002:</b> 1-0; <b>2003:</b> 1-1;
			; <b>2007:</b> 1-1; <b>2008:</b> 0-2;
<b>2009:</b> 1-1;	<b>2010:</b> 1	-1; <b>2011:</b> 1-1	; <b>2012:</b> 1-1

la dia a			
Indiana			
Date	W/L	Score	Site
08/06/00	W	80-75	Target Center
06/12/01	L	60-65	Target Center
06/16/01	L	65-67	Conseco Fieldhouse
07/26/02	L	63-73	Conseco Fieldhouse
06/21/03	W	66-58	Target Center
07/26/03	W	70-65	Conseco Fieldhouse
07/08/04	L	56-58	Conseco Fieldhouse
09/03/04	L	61-69	Target Center
06/24/05	L	55-57	Conseco Fieldhouse
07/19/05	W	66-45	Target Center
06/02/06	W	92-87	Target Center
08/03/06	L	59-69	Conseco Fieldhouse
05/19/07	L	64-83	Conseco Fieldhouse
05/29/07	L	75-89	Target Center
07/24/08	W	84-80 (0	T) Conseco Fieldhouse
09/09.08	W	86-76	Target Center
06/07/09	W	96-74	Conseco Fieldhouse
08/13/09	L	81-91	Target Center
06/06/10	L	51-89	Target Center
08/22/10	W	83-79 (0	T) Conseco Fieldhouse
06/26/11	L	75-78	Target Center
07/15/11	W	80-70	Conesco Fieldhouse
09/14/12	W	66-64	Bankers Life Fieldhouse
09/17/12	W	86-79	Target Center
All-Time Se	eries: 1	2-12	
2000: 1-0; 2	2001: C	-2; <b>2002:</b>	0-1; <b>2003:</b> 2-0, <b>2004:</b> 0-2;
2005: 1-1; 2	2006: 1	-1; 2007:	0-2; 2008: 2-0; 2009: 1-1;
2010: 1-1; 2	2011: 1	-1; 2012:	2-0

New Yo	ork l	_iberty		Washii	ngto	n Mys	stics
Date	W/L	Score	Site	Date	W/L	Score	Site
07/11/99	W	58-56	Madison Square Garden	07/23/99	L	55-60	Target Center
07/17/99	W	60-58	Target Center	08/21/99	W	48-45	MCI Center
07/07/00	L	70-76	Target Center	07/29/00	W	87-85	MCI Center
07/06/01	L	57-70	Target Center	06/25/01	W	55-51	MCI Center
07/13/01	L	64-67	Madison Square Garden	07/27/01	L	60-62	Target Center
08/06/02	W	52-49	Madison Square Garden	07/03/02	L	63-64	Target Center
06/06/03	L	60-70	Target Center	06/29/03	W	59-50	MCI Center
05/30/04	L	64-68	Target Center	05/28/04	W	73-62	Target Center
07/15/04	W	69-66	Madison Square Garden	07/23/04	L	61-65	MCI Center
07/15/05	W	64-60	Madison Square Garden	06/03/05	L	71-74	MCI Center
07/24/05	L	47-59	Target Center	06/11/05	W	78-60	Target Center
06/24/06	L	83-93	Target Center	05/27/06	L	75-90	Verizon Center
07/30/06	L	69-78	Madison Square Garden	07/05/06	W	84-74	Target Center
06/01/07	L	60-70	Target Center	07/10/07	L	83-91 (0	T) Verizon Center
08/02/07	L	66-71	Madison Square Garden	07/20/07	L	87-91 (0	T) Target Center
06/14/08	L	76-77	Madison Square Garden	08/30/08	W	92-78	Targbet Center
06/24/08	W	91-69	Target Center	09/14/08	W	96-70	Verizon Center
06/23/09	W	69-57	Target Center	07/07/09	W	96-94 (0	T) Target Center
08/23/09	L	67-80	Madison Square Garden	08/30/09	L	75-81	Verizon Center
06/22/10	W	75-68	Madison Square Garden	05/16/10	L	76-87	Target Center
08/08/10	L	72-74	Target Center	08/13/10	L	58-61	Verizon Center
09/02/11	L	62-78	Target Center	08/18/11	W	81-62	Verizon Center
09/04/11	W	86-68	Prudential Center	08/30/11	W	73-56	Target Center
05/22/12	W	80-62	Prudential Center	05/30/12	W	79-77	Verizon Center
06/21/12	W	102-70	Target Center	08/17/12	W	98-69	Target Center
All-Time Se	eries: 1	1-14		All-Time Se	eries: 1	4-11	
			)-2; <b>2002:</b> 1-0; <b>2003:</b> 0-1;	1999: 1-1; 2	2000: 1	-0; <b>2001:</b>	1-1; <b>2002:</b> 0-1;
			)-2; <b>2007:</b> 0-2; <b>2008:</b> 1-1;				1-1; <b>2006:</b> 1-1;
2009: 1-1; 2	<b>2010:</b> 1	-1; <b>2011:</b>	I-1; <b>2012:</b> 2-0	<b>2007:</b> 0-2; 2	2008: 2	2-0; <b>2009:</b>	1-1; <b>2010:</b> 0-2;
				<b>2011:</b> 2-0; 2	<b>2012:</b> 2	2-0	

MINIESOTALYNX MEDIA GUIDE

AUGUSTUS BRUNSON HARRIS JARRY McCARVILLE L. MOORE M. MOORE PETERS RODGERS WHALEN WRIGHT ADDITIONAL RIGHTS

## ALL-TIME RECORD VS. **WESTERN CONFERENCE**

	nge	les Spar	RS Site
Date	W/L W	Score 86-73	Great Western Forum
06/24/99			
07/01/99	L	77-81 (20T)	Target Center
08/06/99	L	59-77 54-72	Target Center Great Western Forum
08/18/99	L	75-82	Target Center
06/03/00 07/15/00	Ĺ	57-58	Great Western Forum
07/31/00	ĩ.	66-73	Target Center
06/09/01	ĩ	60-62	Target Center
07/08/01	ĩ	95-100 (OT)	STAPLES Center
07/30/01	ĩ	69-78	STAPLES Center
06/08/02	Ē	72-76	Target Center
06/21/02	Ē	64-73	STAPLES Center
08/11/02	L	58-69	Target Center
05/28/03	L	80-83	Target Center
06/10/03	L	75-76	STAPLES Center
08/14/03	L	83-87	Target Center
08/21/03	L	65-88	STAPLES Center
06/11/04	L	55-69	STAPLES Center
06/27/04	L	67-83	Target Center
09/17/04	W	78-66	STAPLES Center
05/25/05	W	68-65	Target Center
06/18/05	L	56-69	STAPLES Center
08/07/05	W	76-72	Target Center
08/23/05	L	63-74	STAPLES Center
05/31/06	W	114-71	Target Center
07/16/06	L	78-90	Target Center
08/13/06	L-	59-78	STAPLES Center
06/08/07	L	87-90	STAPLES Center
06/16/07	W	83-58	Target Center
07/27/07 08/12/07	L	85-76 80-89	Target Center STAPLES Center
07/03/08	Ŵ	88-70	STAPLES Center
07/27/08	Ľ	84-92 (OT)	Target Center
09/01/08	ĩ.	88-96	STAPLES Center
06/10/09	Ŵ	87-76	Target Center
07/28/09	ï	70-76	Target Center
08/19/09	ĩ	63-78	STAPLES Center
09/11/09	ĩ	61-90	STAPLES Center
06/13/10	Ĺ	84-88	STAPLES Center
07/27/10	L	58-71	Target Center
08/12/10	L	77-78	Target Center
08/20/10	L	97-98	STAPLES Center
06/03/11	L	74-82	STAPLES Center
06/05/11	W	86-69	Target Center
07/26/11	W	85-72	Target Center
08/07/11	W	84-78	STAPLES Center
08/20/11	W	87-68	Target Center
05/24/12	W	92-84	Target Center
07/05/12	L	90-96	STAPLES Center
09/04/12	W	88-77	Target Center
09/20/12		72-92	STAPLES Center
All-Time Ser			003. 0 2. 3003. 0 4.
2004· 1.2·	2000:0: 2005:0:	.3, 2001: 0-3; 2 .2. 2006: 1.2. 2	<b>002:</b> 0-3; <b>2003:</b> 0-4; <b>007:</b> 2-2; <b>2008:</b> 1-2;
		4; <b>2011:</b> 4-1; <b>2</b>	
_0001 1 0, 1		.,	

Phoer	nix M	lercury	
Date	W/L	Score	Site
07/03/99	W	56-47	Target Center
07/29/99	ï	46-79	America West Arena
08/02/99	Ŵ	73-56	Target Center
08/09/99	Ľ	55-64	America West Arena
06/17/00	Ŵ	69-62	America West Arena
06/20/00	L	55-74	Target Center
07/11/00	Ļ	54-64	America West Arena
06/02/01	L	80-89	Target Center
07/14/01	L	67-80	Target Center
08/01/01	W	68-63	America West Arena
06/23/02	L	61-70	America West Arena
07/29/02	L	45-57	America West Arena
08/02/02	W	75-51	Target Center
06/27/03	W	67-59	Target Center
08/04/03	W	61-56	Target Center
08/06/03	L	49-56	America West Arena
08/20/03	W	69-66	America West Arena
06/05/04	W	76-68	Target Center
06/22/04	L	46-69	America West Arena
07/09/04	W	61-59	Target Center
07/18/04	W	63-60	America West Arena
06/22/05	W	75-59	Target Center
07/29/05	L	65-69	Target Center
08/03/05	L	64-70	America West Arena
08/21/05	L	69-83	America West Arena
06/18/06	Ŵ	94-82	Target Center
06/28/06	Ĺ	78-81	US Airways Center
08/08/06	Ē	68-99	US Airways Center
06/05/07	Ŵ	90-85	US Airways Center
07/03/07	ï	79-95	Target Center
07/22/07	ĩ	93-106	US Airways Center
07/25/07	Ĺ	79-103	Target Center
05/31/08	Ŵ	94-83	Target Center
09/03/08	Ľ	96-103	US Airways Center
09/12/08	Ĺ	87-96	Target Center
06/17/09	Ĺ	80-104	US Airways Center
	Ŵ		
06/27/09	W	109-80	Target Center
07/22/09		99-86	US Airways Center
08/01/09	L	74-87	Target Center
06/01/10	W	92-82	Target Center
06/10/10	L	88-99	US Airways Center
07/24/10	L	124-127 (20T)	
07/29/10	L	92-110	US Airways Center
07/13/11	L	105-112	Target Center
07/20/11	W	106-98	US Airways Center
08/02/11	W	90-73	Target Center
08/09/11	L	80-85	US Airways Center
09/11/11	W	96-90	US Airways Center
05/20/12	W	105-83	Target Center
06/15/12	W	78-60	US Airways Center
07/27/12	W	96-80	Target Center
09/21/12	W	89-66	US Airways Center
All-Time Ser			
1999: 2-2; 2	2000: 1-	2; 2001: 1-2; 20	<b>02:</b> 1-2; <b>2003:</b> 3-1;
2004: 3-1; 2	2005: 1-	3; 2006: 1-2; 20	07: 1-3; 2008: 1-2;
2009: 2-2; 2	2 <b>010:</b> 1-	3; <b>2011:</b> 3-2; <b>20</b>	<b>12:</b> 4-0

San A	nto	nio Silve	r Stars
(1999-2002			
Date	W/L	Score	Site
06/14/99	W	78-54	Target Center
06/26/99	W	72-62	Delta Center
08/07/99	L	70-80	Delta Center
08/11/99	W	83-73	Target Center
06/01/00	L	74-83	Delta Center
06/22/00	W	86-64	Target Center
08/02/00	L	62-72	Target Center
06/23/01	L	80-87	Delta Center
07/28/01 08/12/01	W	60-68 (0T) 69-62	Delta Center Target Center
05/25/02	Ľ	75-79 (OT)	Target Center
07/05/02	Ĺ	56-87	Delta Center
07/24/02	Ŵ	70-62	Target Center
05/30/03	ŵ	75-65	SBC Center
07/16/03	Ŵ	85-78	Target Center
07/25/03	W	81-54	Target Center
08/16/03	W	73-64	SBC Center
05/26/04	L	44-56	SBC Center
06/03/04	W	55-47	Target Center
06/24/04	L	57-70	SBC Center
07/28/04	W	66-53	Target Center
06/28/05	W	63-53	Target Center
07/26/05	L	71-78	SBC Center
08/09/05	W	76-72	Target Center
06/09/06	W	86-79	AT&T Center
06/16/06	W	60-90 85-80	AT&T Center
07/09/06 08/06/06	W	82-68	Target Center Target Center
06/20/07	L	73-80	AT&T Center
06/29/07	Ŵ	77-66	AT&T Center
08/19/07	Ŵ	81-55	Target Center
06/08/08	Ŵ	90-78	Target Center
06/28/08	Ĺ	65-73	AT&T Center
07/19/08	W	87-74	AT&T Center
07/25/08	W	78-68	Target Center
07/10/09	L	61-77	Target Center
07/12/09	W	83-76	AT&T Center
08/09/09	L	89-87	Target Center
09/01/09	L	82-84 (20T)	AT&T Center
06/26/10	L	66-80	AT&T Center
07/08/10	W	89-66	Target Center
07/22/10	L W	72-74	Target Center
08/10/10	W	73-66 84-78	AT&T Center
08/15/10 07/31/11	Ŵ	70-69	Target Center AT&T Center
08/04/11	Ŵ	62-60	Target Center
08/26/11	Ŵ	85-75	Target Center
08/28/11	Ŵ	72-61	AT&T Center
06/03/12	Ŵ	83-79	Target Center
07/01/12	Ĺ	84-93	AT&T Center
08/28/12	Ŵ	96-84	Target Center
09/09/12	W	81-62	AT&T Center
09/23/12	L	84-99	AT&T Center
All-Time Ser			
1999: 3-1; 2	2000: 1	2; 2001: 1-2; 20	02: 1-2; 2003: 4-0;
			07: 2-1; 2008: 3-1;
2009: 2-2; 2	<b>OTO:</b> 3.	-2; <b>2011:</b> 4-0; <b>20</b>	112: 3-2

Seattl	e St	orm	
Date	W/L	Score	Site
06/30/00	W	65-53	KeyArena
07/05/00	ü	60-67	Target Center
07/21/00	ĩ	61-67	KeyArena
06/28/01	Ŵ	68-59	Target Center
07/18/01	Ŵ	68-58	Target Center
08/10/01	Ŵ	65-51	KeyArena
06/04/02	Ľ	68-78 (OT)	KeyArena
07/31/02	Ĺ	63-75	KeyArena
08/04/02	Ŵ	73-60	Target Center
06/14/03	Ŵ	77-72	KeyArena
07/20/03	Ŵ	69-58	Target Center
08/02/03	Ŵ	73-71	Target Center
08/08/03	ï	65-68	KeyArena
05/20/04	Ĺ	85-88	KeyArena
07/30/04	Ĺ	55-70	Target Center
09/10/04	Ŵ	64-61	Target Center
06/15/05	Ŵ	86-81 (OT)	KeyArena
06/26/05	Ŵ	73-70	Target Center
08/12/05	ï	66-72	Target Center
08/18/05	ĩ	60-76	KeyArena
06/14/06	Ĺ	66-74	Target Center
07/01/06	ĩ	75-92	KeyArena
08/01/06	ĩ	75-77	Target Center
06/09/07	Ĺ	90-76	KeyArena
06/22/07	Ŵ	78-76	Target Center
08/07/07	Ŵ	95-74	Target Center
08/14/07	Ĺ	81-67	KeyArena
07/05/08	L	71-96	KeyArena
07/22/08	L	73-76	Target Center
09/06/08	L	88-96	KeyArena
06/12/09	L	71-88	Target Center
06/19/09	L	62-90	KeyArena
07/19/09	L	69-72	KeyArena
09/05/09	W	76-68	Target Center
05/19/10	L	76-79	KeyArena
07/17/10	L	71-73	Target Center
08/01/10	W	72-71	Target Center
08/17/10	L	64-68	KeyArena
06/09/11	W	81-74	KeyArena
06/24/11	L	55-65	KeyArena
07/16/11	W	69-62	Target Center
07/29/11	W	92-67	Target Center
05/27/12	W	84-71	Target Center
06/06/12	W	79-55	Target Center
06/17/12	L	62-65	KeyArena
08/21/12	W	86-73	Target Center
All-Time Ser	ies: 21	-25	0000. 0 1. 0004. 4 O
			<b>2003:</b> 3-1; <b>2004:</b> 1-2; <b>2008:</b> 0-3; <b>2009:</b> 1-3;
		-3; <b>2007:</b> 2-2; 4 -1; <b>2012:</b> 3-1	2000. 0-3, 2003: 1-3;
2010. 1-3, 2		-1, 2012. 3-1	

MINIESOTALYNX MEDIA GUIDE

<b>Tulsa</b> 9	Sho	ck	
(1999-2009		roit Shock)	
Date	W/L	Score	Site
06/12/99	W	68-51	Target Center
08/04/99	L	56-59	The Palace of Auburn Hill
06/05/00	W	88-68	Target Center
06/17/01	W	71-63	The Palace of Auburn Hill
07/01/02	W	85-80 (OT)	Target Center
07/12/02	L	69-72	The Palace of Auburn Hill
08/23/03	L	77-86 (OT)	Target Center
07/03/04	W	78-70	Target Center
08/01/04	W	59-58	The Palace of Auburn Hill
07/13/05	W	71-61	Target Center
08/11/05	L	66-72 (OT)	The Palace of Auburn Hill
05/24/06	L	69-78	The Palace of Auburn Hill
07/07/06	L	80-92	Target Center
05/22/07	L	75-85	The Palace of Auburn Hil
08/16/07	W	87-77	Target Center
05/18/08	W	84-70	Target Center
06/20/08	L	93-98 (OT)	The Palace of Auburn Hil
07/31/09	L	83-91	The Palace of Auburn Hil
09/09/09	W	75-72	Target Center
05/15/10	W	80-74	BOK Center
05/23/10	L	82-94	Target Center
06/04/10	L	79-92	BOK Center
06/18/10	W	78-67	Target Center
06/19/10	W	92-78	BOK Center
06/07/11	W	75-65	Target Center
06/30/11	W	101-71	BOK Center
08/14/11	W	82-54	Target Center
08/23/11	W	78-72	BOK Center
06/09/12	W	93-73	BOK Center
07/10/12	W	107-86	BOK Center
07/12/12	W	89-74	Target Center
08/19/12	W	83-59	Target Center
08/31/12	W	92-83	Target Center
All-Time Ser	<b>ies:</b> 18-	-11	
1999: 1-1; 2	2000: 1	-0; <b>2001:</b> 1-0; <b>2</b>	2002: 1-1; 2003: 0-1;
			2007: 1-1; 2008: 1-1;
2009: 1-1: 2	<b>2010:</b> 3	-2: 2011: 4-0: 2	<b>012:</b> 5-0

# -MINIESOIALYNX MEDIAGUIDE

## FORMER PLAYER STATISTICS

#### STATISTICS INCLUDE THOSE IN A LYNX JERSEY ONLY

Svetlana	Jordan Nicky	Annela	Adia	Jacqueline	Kiesha	Marla	Erin	Janell	Tasha		Helen	Keitha	Meran	Teresa
Abrosimova	Adams Anosike	Angela Aycock	Barnes	Jacqueline Batteast	Brown	Marla Brumfield	Buescher	Burse	Butts	Grace Daley	Darling	Dickerson	Megan Duffy	Edwards
Acquired: 2001 WNE Departed: Contract e	IA College: Connecticul BA Draft (1st Round/7th overall). xpired on February 21, 2008.	t '01 <b>No:</b> 25	<b>Pos:</b> F <b>Ht:</b> 6-2	Birthdate: July 9, 1			BUESCHER, ERIN Acquired: 2001 WNE Departed: Traded to	<b>College:</b> The Mast A Draft (2nd Round/ Charlotte with Mayla	er's College '02 <b>No:</b> 23rd overall). na Martin on April 1	11 <b>Pos:</b> F <b>Ht:</b> 0 9 2002 for Shaunz	6-2 <b>Birthdate:</b> June Strinski Gortman	5, 1979		
YEAR         G-GS         MIN           2001         26-23         846           2002         27-27         805           2003         30-25         792           2004         22-11         462           2005         31-31         777           2006         34-22         784           7007         34-29         843           Totals         204-148         5244	FG         FGA         PCT         FT         FTA         PC           114         293         389         96         132         .72           119         316         377         56         116         48           112         285         .393         69         98         .70           49         139         .353         28         46         .60           109         276         .395         53         .73         .72           99         241         .411         46         .66         .83         .83         .72           734         1844         .397         .375         .70         .95         .84         .83         .83         .83         .83         .83         .83         .83         .83         .83         .83         .84         .84         .97         .79         .66         .9-76         .250;         .2002;         20-60         .333;         203;         253         .26         .9-76         .250;         .2002;         .20-60         .333;         203;         250         .26         .250;         .20         .27         .26         .27         .27         .27         .	T         OR         DR         TOT         AST         PF           7         43         131         174         53         70           3         45         101         146         60         73           4         49         97         141         82         79           0         17         57         74         45         72	STL         TO         BLK         PTS           42         85         9         343           42         92         10         314           44         90         11         318           20         42         2         14	AVG 13.2 11.6 10.6			YEAR G-GS MIN 2001 32-19 725 Three-point FG: 8-29 (.3	<b>FG FGA PCT</b> 64 184 .348 276)	<b>FT FTA PCT</b> 47 76 .618	<b>OR DR TOT AST</b> 42 76 118 62 1	<b>PF STL TO BLK</b> 01 27 65 29			
2004 22-11 462 2005 31-31 777 2006 34-2 720 2007 34-29 843	109 276 .395 53 73 .72 99 241 .411 41 62 .66 132 .298 .443 .36 .43 .83	6 29 78 107 60 86 1 44 62 106 54 66 7 53 97 150 85 86	$\begin{array}{cccccccccccccccccccccccccccccccccccc$	9.8 7.7 10.1			BURSE, JANELL Acquired: 2001 WNE Departed: Traded to	<b>College:</b> Tulane '01 A Draft (2nd Round/ Seattle with Sheri Sa	28th overall). am on April 15, 2004	No: 33 Pos: C 4 for Amanda Lassite	Ht: 6-5 Birthdate er and a 2004 WNBA	e: May 19, 1979 first-round draft pick	: (sixth overall).	
			284 519 43 2033 7); <b>2005:</b> 33-82 (.402); <b>20</b>	06: 24-65 (.369); 2007: 4	45-101 (.446);		<b>YEAR G-GS MIN</b> 2001 20-0 169 2002 31-2 344	<b>FG FGA PCT</b> 16 48 .333 31 83 .373	<b>FT FTA PCT</b> 15 20 .750 21 36 .583	<b>OR DR TOT AST</b> 23 19 42 5 29 31 60 7 40 68 108 19 92 118 210 31 1	PF         STL         TO         BLK           20         2         20         15           60         7         18         13           81         13         42         28           61         22         80         56	PTS AVG 47 2.4 83 2.7		
ADAMS, JORDAN Acquired: 2003 WNE Departed: Waived or	<b>College:</b> New Mexico BA Draft (2nd Round/18th overall). May 12, 2004.	o '03 <b>No:</b> 40	Pos: C Ht: 6-3	Birthdate: May 24,	1981		YEAR         G-GS         MIN           2001         20-0         169           2002         31-2         344           2003         29-14         438           Totals         80-16         951           Three-point FG:         2001         10	76 155 .490 123 286 .430 0-1 (.000); <b>2002:</b> 0-1 (.0	54 70 .771 90 126 .714 00); <b>2003:</b> 0-2 (.000);	40 68 108 19 92 118 210 31 1 Totals: 0-4 (.000)	81 13 42 28 61 22 80 56	206 7.1 336 4.2		
<b>YEAR G-GS MIN</b> 2003 10-0 96 <b>Three-point FG:</b> 5-12 (.4	<b>FG FGA PCT FT FTA PC</b> 13 33 .394 2 2 1.000		<b>STL TO BLK PTS</b> 2 10 3 33	AVG 3.3			BUTTS, TASHA C Acquired: 2004 WNE Departed: Waived or	ollege: Tennessee '04 3A Draft (2nd Round/		`` <b>Pos:</b> G Ht: 5-10	Birthdate: March 10, 19	82	—	
	<b>College:</b> Tennessee A Draft (2nd Round/16th overall). Washington on April 9, 2011 in excha	'08 <b>No:</b> 21 ange for Mystics' 2012 firs	Pos: F/C Ht: 6-3 st-round pick.	Birthdate: Feb. 27,	1986		YEAR G-GS MIN 2004 30-0 423 Three-point FG: 10-37	<b>FG FGA PCT</b> 24 80 .300 .270)	<b>FT FTA PCT</b> 18 25 .720		<b>PF STL TO BLK</b> 37 13 23 7		_	
YEAR G-GS MIN 2008 34-34 920 2009 30-29 896	FG         FGA         PCT         FT         FTA         PC           99         226         .438         116         166         .699           130         265         .491         135         194         .609           83         223         .372         119         154         .77           312         .714         .437         370         .514         .72	OR         DR         TOT         AST         PF           9         78         153         231         45         125           6         73         149         222         81         88           3         82         130         212         60         93           0         233         432         665         186         306	STL         TO         BLK         PTS           75         42         43         314           81         61         28         396           62         66         32         285           218         169         103         995	<b>AVG</b> 9.2 13.2			DALEY, GRACE C Acquired: 2000 WNE Departed: Traded to	ollege: Tulane '00 3A Draft (1st Round/5 New York on Sept. 13	<b>No:</b> 4 5th overall). 8, 2000 for a 2001 V	Pos: G Ht: 5-6 WNBA first-round dra	Birthdate: June 26, 197 aft pick (12th overall	8 ).		
2010 31-30 928 Totals 95-93 2744 <b>Three-point FG: 2008</b> : 0	)-1 (.000); <b>2009:</b> 1-4 0-0 (.250)		62 66 32 285 218 169 103 995	9.2 10.5			YEAR G-GS MIN 2000 30-4 577 Three-point FG: 17-56	FG FGA PCT 57 147 .388	<b>FT FTA PCT</b> 42 65 .646	<b>OR DR TOT AST</b> 32 40 72 57	<b>PF STL TO BLK</b> 49 12 50 0	PTS AVG		
AYCOCK, ANGELA Acquiréd: Signed as Departed: Waived or	<b>College:</b> Kansas '95 a free agent on July 5, 2000. April 25, 2001.	No: 12	Pos: F Ht: 6-3	Birthdate: Feb. 28,	1973		DARLING, HELEN Acquired: 2004 WNE Departed: Traded to (		te '00 N	o: 12 <b>Pos:</b> G <b>Ht</b> : S	5-6 <b>Birthdate:</b> Aug. 2	29, 1978 for a cocord round 20	05 piels (17th overall	
YEAR G-GS MIN 2000 3-0 6 Three-point FG: 0-0 (.00	)0)						YEAR         G-GS         MIN           2004         33-22         707           Three-point FG: 12-55         12-55	FG FGA PCT 43 130 .331	<b>FT FTA PCT</b> 42 63 .667	<b>OR DR TOT AST</b> 11 56 67 115	PF         STL         TO         BLK           83         30         74         4	PTS AVG 140 4.2	OS PICK (17 th Overall	
<b>BARNES, ADIA</b> Acquiréd: 1999 WNE Departed: Traded to	<b>College:</b> Arizona '98 A Expansion Draft from Sacramento Phoenix on Oct. 27, 1999, with Tonya	No: 32 (4th Round/17th overall). a Edwards and Trisha Fallo	Pos: F Ht: 5-11	Birthdate: Feb. 3, 1 , Angela Aycock & Kri	977 sti Harrower.		DICKERSON, KEITHA C Acquired: 2000 WNE Departed: Waived or		No: 40 P 24th overall).	os: F Ht: 5-11 Birt	hdate: April 20, 1978		_	
<b>YEAR G-GS MIN</b> 1999 19-0 91 <b>Three-point FG:</b> 1-3 (.33	33)		<b>STL TO BLK PTS</b> 6 5 8 0 21	<b>AVG</b> 1.1			YEAR G-GS MIN 2000 32-29 791 Three-point FG: 0-2 (.00	<b>FG FGA PCT</b> 54 142 .380		<b>OR DR TOT AST</b> 31 110 141 59 1	<b>PF STL TO BLK</b> 07 37 70 2	<b>PTS AVG</b> 142 4.4		
BATTEAST, JACQUELIN Acquired: 2005 WNE Departed: Traded to pick.	<b>College:</b> Notre Dame A Draft (2nd Round/17th overall). Detroit along with a 2007 WNBA thir	e '05 <b>No:</b> 21 'd-round pick on April 5, 24	Pos: F Ht: 6-0 006 for Ambrosia Ande	Birthdate: March 2 erson and a 2007 WN	,		DUFFY, MEGAN Acquired: 2006 WNE Departed: Contract e	,	<b>No:</b> 5 31st overall). 007.	Pos: G Ht: 5-7	Birthdate: July 13, 1984	ļ	_	
<b>YEAR G-GS MIN</b> 2005 8-0 46 <b>Three-point FG:</b> 0-0 (.00	00)	0 5 5 3 4	<b>STL TO BLK PTS</b> 0 3 1 0	<b>AVG</b> 0.0			YEAR         G-GS         MIN           2006         31-0         389           2007         5-0         48           Totals         36-0         437	<b>FG FGA PCT</b> 33 92 .359 1 9 .111 34 101 .337	FT         FTA         PCT           27         39         .692           4         4         1.000           31         43         .721	12 22 34 43		PTS AVG 105 3.4 7 1.4 112 3.1		
BROWN, KIESHA Acquired: Signed as Departed: Waived or	<b>College:</b> Georgia '01 a free agent on May 2, 2007. May 25, 2007.	No: 8	Pos: G Ht: 5-10	Birthdate: Jan. 13,	1979		Three-point FG: 2006: 1 EDWARDS, TERESA Acquired: 2003 WNE	2-37 (.324); 2007: 1-8	(.125); <b>Iotais:</b> 13-45 (	.289)	Birthdate: July 19, 1964		_	
<b>YEAR G-GS MIN</b> 2007 3-0 29 <b>Three-point FG:</b> 1-3 (.33	<b>FG FGA PCT FT FTA PC</b> 2 9 .222 6 8 .750	<b>T OR DR TOT AST PF</b> 0 2 3 5 2 5	<b>STL TO BLK PTS</b> 1 2 1 11	<b>AVG</b> 3.7						<b>OR DR TOT AST</b> 24 81 105 148 29 61 90 79 53 142 195 227	<b>PF STL TO BLK</b> 60 41 92 11	PTS AVG		
	<b>College:</b> Rice '00 A Draft (2nd Round/22nd overall). Miami on April 20, 2001 for Georgia	No: 25 Schweitzer.	<b>Pos:</b> G Ht: 5-9	Birthdate: June 6,	1978		YEAR         G-GS         MIN           2003         34-34         854           2004         34-34         697           Totals         68-68         1551           Three-point FG: 2003: 2         2003	74 200 .370 137 368 .372 24-80 (.300); <b>2004:</b> 25-8	21 30 .700 52 70 .743 35 (.294); <b>Totals:</b> 49-1	29 61 90 79 53 142 195 227 65 (.297)	60 41 92 11 37 47 93 8 97 88 185 19	181 5.3 194 5.7 375 5.5		
YEAR G-GS MIN 2000 32-17 613 Three-point FG: 1-9 (.1	<b>FG FGA PCT FT FTA PC</b> 47 101 .465 29 42 .69		<b>STL TO BLK PTS</b> 22 40 2 124	<b>AVG</b> 3.9										

AUGUSTUS BRUNSON HARRIS JARRY McCARVILLE L. MOORE M. MOORE PETERS RODGERS WHALEN WRIGHT ADDITIONAL RIGHTS

NNX FIFTEENA DESON		MINNESOTA LYNX
1999 20/3	FORMER PLAYE	<b>ERSTATISTICS</b>
Tonya Edwards Ashley Tisha Fallon Kristin Folkl Emily Fox Vanessa Gidden	Shaunzinski Cortman	y y Kristi Harrower Kristi Harrower Hargen-Johnson King Boneka Roneeka Roneeka Roneeka Hodges Koneka Charde Houston Housto
EDWARDS, TONYA Acquired: 1999 WNBA Draft (1st Round/7th overall). Departed: Traded to Phoenix on Oct. 27, 1999, with Adia Barnes and Trisha Fallon for Mar YEAR G-GS MIN FG FGA PCT FT FTA PCT OR DR TOT AST PF STL 1999 32-32 1031 165 462 .357 79 98 .806 15 97 112 84 104 27 Three-point FG: 66-192 (344)	e: March 13, 1968 lies Askamp, Angela Aycock & Kristi Harrower.	HODGES, RONEEKACollege: Florida State '05No: 5Pos: 6Ht: 5-10Birthdate: June 19, 1982Acquired:Dispersal Draft involving former Houston Comets players on Dec. 8, 2008,Departed:Signed and traded to San Antonio on Feb. 19 in exchange for future considerations.YEARG-GSMIN200933-27902115276.4173033.9092079904542136153289.9Three-point FG: 68-171 (.398)
Acquired: Signed as a free-agefit on April 22, 2010. Departed: Waived on May 12, 2010. FALLON, TRISHA Acquired: 1999 WNBA Draft (2nd Round/19th overall). Departed: Traded to Phoenix on Oct. 27, 1999, with Adia Barnes and Tonya Edwards for M YEAR G-GS MIN FG FGA PCT FT FTA PCT OR DR TOT AST PF STL 1999 26-0 281 24 80 300 23 31 742 9 13 22 22 30 11		HOUSTON, CHARDE       College: Connectiout, '08       No: 24       Pos: F       Ht 6-0 Birthdate: April 10, 1986         Acquired: 2008       2008       Aradie '16 Round/30th overall)       Departed: Signed and traded to Phoenix along with Minnesota's second-round pick (24th overall) on Feb. 28, 2012 in exchange for Phoenix's 2012 second-round pick (18th overall).         YEAR       G-GS       MIN       FG       FGA       PCT       FT       PCT       OR       DR TOT AST       PF       STL       TO       BLK       PTS       AVG         2008       33-0       581       116       236       492       60       81       .741       27       95       122       28       70       30       55       13       292       8.8         2009       34-33       792       175       376       .465       72       99       .727       44       142       186       59       107       43       64       21       445       13.1         2010       34-8       758       153       366       416       50       71       .704       32       106       138       46       20       41.45       13.1         2011       27-0       10       31       85       .365       9
Three-point FG: 6-17 (.353)         College: Stanford '98         No: 24         Pos: F         Ht: 6-2         Birthdat           FOLKL, KRISTIN         College: Stanford '98         No: 24         Pos: F         Ht: 6-2         Birthdat           Acquired: Allocated by the WNBA on Sept. 15. 1998.         Departed: Traded to Portland on Feb. 20, 2001, with a 2001 WNBA first-round draft pick (           YEAR         G-GS         MIN         FG         FGA         PCT         FT         PCT         OR NOT AST         PF         STL         199         32-1         518         67         140         479         21         39         538         41         75         116         23         68         14           2000         32-20         845         86         143         333         462         654         79         19         270         90         148         37           Three-point FC: 1999: 2-14 (.143); 2000: 4-19 (.211); Totals: 6-33 (.182)         64         79         19         270         90         148         37	e: Dec. 19, 1975 12th overall) for Lynn Pride and Michele Van Gorp. <b>TO BLK PTS AVG</b> 23 12 157 4.9 50 22 242 7.6 73 34 399 6.2	Infree-point FG: 2008: 0-0 (100); 2008: 23-69 (33); 2017: 64-126 (356); 2011: 6-23 (251); Totals: 75-218 (344)         HORNBUCKLE, ALEXIS       College: Tennessee '08 No: 14       Pos: G Ht: 5-10 Birthdate: October 16, 1985         Acquired: Acquired in a trade from Tulsa Shock on July 26, 2010 in exchange for Phoenix's 2013 second-round pick.         VEAR G-GS MIN FG FGA PCT FT FTA PCT OR DR TOT AST PF STL TO BLK PTS AVG         2010       13-0       194       13       46.283       9 12       750       8 12       20 17       31       18       12       3 39       3.0         2011       29-0       208       12       23.75       2       4.500       6 27       33       61       01       21       3       1.1         Totals       42-0       402       25       78       321       11       16       688       14       39       53       36       70       1.7         Three-point F6: 2010: 4-24 (167);       2011: 5-17 (294); Totals: 9-44 (120)       128       33       6       70       1.7
FOX, EMILY College: Minnesota '09 No: 3 'Pos: G Ht: 5-9 Birthdat Acquired: 2009 WNBA Draft (3rd Round/30th Overall). Departed: Waived on June 5, 2009.	e: April 23, 1987 irthdate: July 1, 1985 e: Dec. 7, 1979	HUMPHREY, TASHA Acquired: Signed as a free agent on July 17, 2009Pos: FHt 6-3Birthdate: Dec. 29, 1985Acquired: Departed: Had qualifying offer withdrawn on Feb. 16, 2010, thus making her an unrestricted free agent.YEAR 2009G-GSMIN FGFGA PCT FT FTA PCTFT APCT PCT OR OR DR TOT AST FS TL FS TL FS TL TO FS TL TO FS TL TO FS TL TO FS TL TO FS TL FS TL TO SoleBLK PTS AVG FS AVG FS TL FS TL FS TL FS TL FS TL FS TL TO FS TL TO FS TL FS
HAIRSTON, KAMESHA       College: Temple '07       No: 31       Pos: G/F       Ht: 5-10       Birthdate: Aug.         Acquired:       Signed as a free agent on May 11, 2009.       Departed: Waived on May 30, 2009.       No: 10       Pos: G //F       Ht: 5-8       Birthdate: Aug.         HARDING, LINDSEY       College: Duke '07       No: 10       Pos: G       Ht: 5-8       Birthdate         Acquired:       Trade with Phoenix on April 4, 2007       No: 10       Pos: G       Ht: 5-8       Birthdate         Acquired:       Traded to Washington for two 2009 WNBA Draft picks on Jan. 31, 2009.       Departed:       Traded to Washington for two 2009 WNBA Draft picks on Jan. 31, 2009.	18, 1985 e: June 12, 1984	YEAR         G-GS         MIN         FG         FGA         PCT         FT         FTA         PCT         OR         DO AST         PF         STL         TO         BLK         PTS         AVG           2004         32-0         391         31         100         .310         20         22         .909         3         33         36         47         36         13         45         0         101         3.2           2005         33-0         478         40         104         .385         21         29         .724         4         15         19         68         34         19         46         4         12         .37           2006         34-34         860         96         214         .449         47         57         .825         17         73         90         115         71         26         90         2         279         8.2           2007         328         34         102         .333         8         13         .615         4         16         20         41         0         33         2           10tals         128-34         2057         201         520<
Acquired: Trade with Phoenix on Uct. 27, 1999. Departed: Rights renounced on May 6, 2009.	e: March 4, 1975	JONES, CHANDI       College: Houston '04       No: 13       Pos: 6       Ht: 5-9       Birthdate: March 25, 1982         Acquired:       From Detroit along with Stacey Thomas and a 2006 WNBA first-round pick (7th overall) on July 30, 2004 for Katie Smith and a 2006 WNBA second-round Dick (17th overall).       Departed: Waived on May 18, 2007.         VEAR       G-GS       MIN       F6       FGA       PCT       FT       PCT       OR       DR TOT AST       PF       STL       TO BLK       PTS       AVG         2005       10-9       281       29       83       349       12       19       632       10       23       33       30       20       17       3       81       8.1         2006       6-0       38       5       9       .556       4       4       1.000       2       3       3       1       2       0       17       3       81       8.1         2006       6-0       38       5       9       .556       4       4       1.000       2       3       3       1       2       0       17       2.8         1016       16-9       319       34       92       .370       16       19-63(.302)       20       20       3
YEAR         G-GS         MIN         FG         FGA         PCT         FT         FTA         PCT         OR         TOT         AST         PF         STL           2001         4-1         72         7         15         .467         4         4         1.000         1         3         4         11         4         3         2002         27-6         481         37         95         .389         4         10         .400         9         37         46         54         24         12           2003         31-0         499         16         43         .368         8         13         .615         9         30         9         72         15         .18           2005         34-34         82         53         .151         .28         36         .776         .11         .1         206         37         .38           Totas         158-44         .290.5         .2002         .2002         .124         164         .756         .41         .214         .255         .381         .150         .111           Three-point FG: 2001: 3-6 (.500);         2002: 18-54 (.333);         2003: 16-43 (.372);         2005: 2-268	3         0         21         5.3           28         0         96         3.6           39         3         88         2.8           54         1         156         4.6           200         11         574         3.6	KING BORCHARDT, SUSANCollege: Stanford '05No: 2Pos: GH: 5-7Birthdate: July 27, 1981Acquired: Signed as a free agent on April 25, 2004.Departed: Waived on July 7, 2005.YEARG-GSMINFGFGAPCTFTFTAPCTORDRTOTACG20053-01701<.000
Departed:         Traded to Los Angèles in exchange for Christi Thomas on Jan. 31, 2009           YEAR         G-GS         MIN         FG         FGA         PCT         FT         FTA         PCT         OR         DR TOT AST         PF         STL           2004         29-1         350         66         159         .415         21         38         .553         23         61         84         7         65         7           2005         31-25         595         103         238         .433         40         72         .556         48         115         163         23         110         15           2006         33-3         424         68         169         .402         44         66         621         41         15         19         118         6         2008         30-0         304         65         164         445         27         44         614         42         63         105         12         82         14           Totals         123-39         1673         302         712         .424         129         220         .586         154         313         467         61         375         42     <	TO         BLK         PTS         AVG           34         29         153         5.3           63         68         246         7.9           44         41         177         5.4           26         14         157         5.2           167         155         733         6.0           0)	LaFLEUR, ANNIECollege: IVANo: 35Pos: 6Ht: 5-7Birthdate: Nov. 3, 1969Acquired: Allocated by the WNBA on May 26, 1999. Departed: Traded to Washington on April 17, 2001; for a 2001 WNBA second-round draft pick (28th overall).YEARG-GSMINFGFGAPCTFTPCTORDRTOT ASTPFSTLTOBLKPTSAVG199925-03332366.34828.25014243836198200592.4Three-point FG: 11-24 (.458)

<

AUGUSTUS BRUNSON HARRIS JARRY McCARVILLE L. MOORE M. MOORE PETERS RODGERS WHALEN WRIGHT ADDITIONAL RIGHTS

84

CANX FIFTEEN, THE SE						SO		YNX
1999 2013				TAT		N <sup>20</sup>	IEDIA	GUID
		FORMER			191109			
Amanda Lassiter Ler	tty nox Tynesha Lewis Lewis Lioyd Curry Lovelace	Hamchetou Maiga-Ba	iabriela arginean Maylana	Nuria Martinez	Rashanda McCants Brittany McCoy	Taj McWilliams-Franklin Kelly	Aisha Mohammed	Renee Montgomery Navonda
Sam. Departed: Si YEAR G-G 2004 33-1 2005 31- Totals 64-1 Three-point FC	<b>2004.</b> 27-69 (.303), <b>2003.</b> 24-72 (.333), <b>10(a)s.</b> 31-101 (.317)	<b>LST PF STL TO BLK PTS AVG</b> 37 74 21 40 22 127 3.8 23 55 14 29 4 107 3.5 60 129 35 69 26 234 3.7		M D 21 21 Tr Tr	IARTIN, MAYLANA         College: UCIA '00           Lcquired:         2000 WNBA Draft (1st)           leparted:         Traded to Charlotte wit           VEAR         -6.65           VID         76.65           000         30-13           30-13         456           001         31-12           30-13         456           450         35           30-13         456           41         43           30-13         456           45         103           30-13         456           41         43           43         103           901         35-12           494         35           41         45           42         43           41         47           42         59.0           43         103           44         510           45         510           45         500           45         54           46         52000: 5-19 (263); 200           101         102           102         103           103         103 <th>No: 13 Pos: F Ht: Round/10th overall) th Erin Buescher on April 19, 2002 N PCT F FA PCT OR D 3. 458 19 32 .594 25 4 3. 340 19 31 .613 27 5 1. 403 38 63 .603 52 10 01: 6-18 (.333); Totals: 11-37 (.297) Spain No: 11 Pos: G rigom Sactamento on May 19, 200</th> <th>6-2         Birthdate: April 17, 1978           for Shaunzinski Gortman.         R           R         TOT AST         PF         STL         TO         BLK         PTS           2         67         21         81         17         29         13         132           9         66         19         87         17         37         15         95           11         153         40         168         34         66         28         227           Ht: 5-9         Birthdate: Feb. 29, 1984         4         (2004); signed on April 19, 2010.         19, 2010.</th> <th><b>AVG</b> 4.4 3.1 3.7</th>	No: 13 Pos: F Ht: Round/10th overall) th Erin Buescher on April 19, 2002 N PCT F FA PCT OR D 3. 458 19 32 .594 25 4 3. 340 19 31 .613 27 5 1. 403 38 63 .603 52 10 01: 6-18 (.333); Totals: 11-37 (.297) Spain No: 11 Pos: G rigom Sactamento on May 19, 200	6-2         Birthdate: April 17, 1978           for Shaunzinski Gortman.         R           R         TOT AST         PF         STL         TO         BLK         PTS           2         67         21         81         17         29         13         132           9         66         19         87         17         37         15         95           11         153         40         168         34         66         28         227           Ht: 5-9         Birthdate: Feb. 29, 1984         4         (2004); signed on April 19, 2010.         19, 2010.	<b>AVG</b> 4.4 3.1 3.7
LENNOX, BETT Acquired: 22 Departed: Tr Miami for a 2 second-round	( College: Louisiana Tech '00 No: 22 Pos: G OO WVIAS A Draft (15t Round/Ghn yeerall). Uded to Mirami on June 11, 2002 for Tamara Moore. (Minnesc U03 WNBA draft pick to complete the trade on July 13, 2002.)		: to	<b>Y</b> 22 To <b>T</b>	EAR         G-GS         MIN         FG         FGA           005         1-0         2         0         0           010         15-0         128         6         33           otals         16-0         130         6         34           hree-point FG:         2005:         N/A;         2010:         3-20	A         PCT         FT         FTA         PCT         OR         D           0         .000         0         0         0.000         0           3         .182         .12         18         .667         0         1           4         .176         .12         18         .667         0         1           0         (.150);         Totals:         3-21         (.143)	R TOT AST         PF         STL         TO         BLK         PTS           0         1         11         11         22         5         12         0         27         1         11         11         22         5         12         0         27         1         1         1         22         5         12         0         27         1         1         1         2         1         1         1         1         1         1         1         1 <td< td=""><td><b>AVG</b> 0.0 7.1.8 1.7</td></td<>	<b>AVG</b> 0.0 7.1.8 1.7
2000 32-33 2001 11- 2002 5- Totals 48-34 Three-point FC LEWIS, TYNES Acquired: SR	MIN         FG         FGA         PCT         FT         FTA         PCT         OR         DR TOT           984         201         471         .427         84         105         .800         53         125         178           241         41         110         .373         19         20         .950         13         41         54           138         10         48         .208         6         10         .600         2         14         16           1363         252         .629         .401         109         135         .807         68         180         248           2000: 55-139         .396); 2001: 20-52         .385); 2002: 5-23         .217); Totats:         .14           16         College: North Carolina State '01         No: 5         Pos: G         Ined as a free agent July 11, 2005.         Yes: G           1red on January 12, 2007.         2007.         2007.         2007.         Yes         Yes			M A D 22 21	ICCANIS, HASHANUA College: North C           ucquired: 2009 WNBA Draft (2nd           ucquired: Traded to the Tulsa Shn           EAR         G-GS           MIN         FG           FGA         482           010         17-4           913         51-5           914s         51-5           914s         91-5	No: 8         Pos: F//           Round/15th Overall)         ock on July 26, 2010 in exchange           A         PCT         FT A         PCT         OR         D	G Ht: 6-1 Birthdate: Nov. 17, 1986 for Alexis Hornbuckle. R TOT AST PF STL TO BLK PTS 18 68 26 74 15 36 10 145 10 41 16 37 10 14 2 9 18 109 42 111 25 50 12 240	<b>AVG</b> 4.3 5.6 4.7
YEAR G-G 2005 11- 2006 19- Totals 30- Three-point Ff	MIN         FG         FGA         PCT         FT         FTA         PCT         OR         DR TOT           90         10         27         .570         7         9         .778         0         5         5           202         19         55         .345         7         10         .700         10         17         27           2025         23         3233         .344         14         29         .483         10         22         32           2005         1-3         .333         2006: 1-1         .11         .091         Totals         2-14         .143			M A D	ICCOY, BRITTANY College: I Couired: Signed as a free-agent Reparted: Waived on May 22, 20	Minnesota <b>No:</b> 12 <b>Pos</b> t on April 22, 2010 10	<b>R TOT AST PF STL TO BLK PTS</b> 0 0 0 0 0 0 0 0 0 1 11 11 22 5 12 0 27 1 11 11 22 5 12 0 27	<b>AVG</b>
YEAR G-G 1999 32-3 2000 14- Totals 46-3	99 WNBA Draft (3rd Round/31st overall). ived on May 27, 2001.	NST         PF         STL         TO         BLK         PTS         AVG           91         92         30         62         12         214         6.7           22         32         12         24         2         75         5.4           13         124         42         86         14         289         6.3		M A D	EAR         G-GS         MIN         FG         FGA           005         1-0         2         0         0           010         15-0         128         6         33           otals         16-0         130         6         34           hree-point F6: 2005: N/A; 2010: 3-20         1001: 3-20         Courted:         Courted: Signed as a free-agent           leparted:         Waived on May 22; 20         20         100         20         100	College: St. Edwards No: 8 t on Feb. 11, 2001. 10	<b>Pos:</b> F/C <b>Ht:</b> 6-2 <b>Birthdate:</b> Oct. 20, 19	370
	Instruction         Source         So	Birthdate: Dec. 5, 1974 IST PF STL TO BLK PTS AVG 20 47 18 45 9 121 3.6 31 57 24 37 11 209 6.1			EAR         G-GS         MIN         FG         FGA           011         34-33         994         140         274           012         33-33         879         122         235           otals         67-76         1873         262         509           hree-point         FG: 2011: 2-9 (.222); 2013         201         201         201           IILLER, KELLY         College: Georgia         Courred: Acquired from Phoenix         Constrained from Phoenix	NCT         FT         FTA         PCT         OR         D           4.44         47         61         .770         74         13           5.15         30         40         .750         55         12           9.515         77         101         .762         129         25           2: 2-5 (.400); Totals: 4-14 (.286)               '01         No: 2         Pos: 6               '101         No: 2         Pos: 6               '11         No: 2         Pos: 6	R TOT AST         PF         STL         TO         BLK         PTS           11         184         69         81         35         53         24         281           12         177         84         75         34         66         46         281           13         361         153         156         69         119         70         557           Ht:         5-9         Birthdate:         Sept. 6, 1978         n         Jan.         30, 2009.	<b>AVG</b> 8.3 8.4 8.3
MAIGA-BA, HA Acquired: Su Departed: W	WCHETOU         College: Old Dominion         No: 99         Pos: F         Ht: 6-2           Inced as a free-agent on Feb. 17, 2010.         ived on May 12, 2011.         Ived on May 12,	Birthdate: April 25, 1978		Y 21 TI		PCT         FT         FTA         PCT         OR         D           0.362         20         22         .909         19         5	R TOT AST 5 74         PF 5 6         STL 24         TO BLK 50         PTS 2           Pos: FHt: 6-3         Birthdate: Oct. 21, 1985	<b>AVG</b> 4.4
Three-point F MANN, KRISTE Acquired: 22 Departed: Fr	: 0-1 (.000) <b>College:</b> UC-Santa Barbara '05 <b>No:</b> 44 <b>Pos:</b> F <b>Ht:</b> 6-1 OS WNBA Draft (1st Round/11th overall); signed as a free-ag- e-agency (2010).	31 54 13 .36 5 108 3.2 31 54 13 .36 5 108 3.2 Birthdate: Aug. 10, 1983 nt on Aug. 3, 2010		M A D Y	IONTANANA, ANNA College: Geo Cquired: Signed as a free agent Ieparted: Free-agency (2009).	orge Washington '05 <b>No:</b> 12 <b>Pos:</b> F : on July 26, 2009.	Ht: 6-1 Birthdate: Oct. 24, 1980 R TOT AST PF STL TO BLK PTS 1 26 19 17 9 12 0 35	; AVG
YEAR G-G 2005 24- 2006 33-3 2007 34-1 2010 5- Totals 96-4 Three-point F	MIN         FG         FGA         PCT         FT         FTA         PCT         OR         DR TOT           185         30         60         .500         11         16         .688         11         24         35           893         92         238         .387         25         .34         .735         23         91         13           882         96         256         .375         29         37         .784         39         83         122           15         1         6         .166         0         .000         0         0         0         10         175         219         .560         .391         65         87         .747         .731         197         270           2005: 0-9 (000): 2006: 369-66 (.375): 2007: 37-106 (.349): Totals: 7.50         .506 (.371): 2007: 37-106 (.349): Totals: 7.50         .506         .391         .56         .77         .747         .731         .97         .708	IST         PF         STL         TO         BLK         PTS         AVG           11         16         8         7         1         7         3.0           94         71         19         50         7         245         7.4           43         81         31         27         7         258         7.6           0         0         0         0         3         0.6           148         168         58         84         15         577         6.0           -211(346)         -211(346)         -         -         -         -         -		TI A D V	hree-point FG: 5-15 (.333) IONTGOMERY, RENEE College; Com cquired: 2009 WNBA Draft (1st leparted: Traded to Connectciut, Vhalen and 2nd overall choice in	necticut '09 <b>No:</b> 20 <b>Pos:</b> G round/4th overall). along with 1st overall pick in 201 2010 WNBA Draft.	Ht: 6-7 Birthdate: Dec. 2, 1986 O WNBA Draft on Feb. 12, 2010 in exc	shange for Lindsay
MARGINEAN, C Acquired: 20 departed: Wa YEAR G-G 2010 4- Totals 4- Three-point FO	ABRIELA         College: Drexel         No: 44         Pos: F         Ht: 6-1           10 WINBA Draft (3rd Round/26th Overall).         ved on May 24, 2010.         .	Birthdate:         Feb. 12, 1987           IST         PF         STL         TO         BLK         PTS         AVG           1         2         1         1         2         0.5         1         2         0.5         1         2         0.5         1         1         1         2         0.5         1         2         1         1         2         0.5         1         2         1         1         2         0.5         1         2         1         1         2         0.5         1         2         1         1         2         0.5         1         2         1         1         2         0.5         1         2         1         1         2         0.5         1         2         1         1         2         0.5         1         2         1         1         2         0.5         1		Y 21 Ti	EAR G-GS MIN FG FGA 009 34-9 764 102 250 hree-point FG: 42-121 (.347)	A PCT FT FTA PCT OR D .408 60 72 .833 15 5	R TOT AST PF STL TO BLK PTS 11 66 72 37 25 66 9 306	3 <b>AVG</b> 9 9.0

AUGUSTUS BRUNSON HARRIS JARRY McCARVILLE L. MOORE M. MOORE PETERS RODGERS WHALEN WRIGHT ADDITIONAL RIGHTS

85

AR AR FIFTEEN, THE SERVICE AND A SERVICE AND									F		Τ		Y	NX
1999 2013										2013	ЛFГ	λ	Gl	JIDE
LARA				FORM	ER PL/	YER S	TAT	ISTIC	;s					
Tarmara	Eshaya Murohy Ohide		Angie	Lynn	Latova	Noelle	Kristen	Tamika	Brandy	Sheri	Georgia	Gwen	Charmin	Crystal Smith
Moore	Eshaya Nicole Murphy Ohlde , NAVONDA College: Alabam ed: Signed as an undrafted free ted: Walved on April 22, 2009.		Angie Potthoff os: G Ht: 5-10 Birth	Lynn Pride Idate: Nov. 4, 1984	Latoya Pringle	Noelle Quinn	Rasmussen	Raymond	Reed Illege: UCLA. '07 No: os Angeles in a three	Sam 45 <b>Pos:</b> G	Schweitzer	Slaughter an. 3, 1985	Smith	
YEAR 2007 2008 Totals Three-p	G-GS MIN FG FGA PC 19-0 87 7 26 .269 16-0 125 15 47 .316 35-0 212 22 73 .301 point FG: 2007; 1-8 (.125); 2008; 3-9	FT         FTA         PCT         OR           9         6         8         .750         3           9         15         27         .556         7           121         35         .600         10           (.333):         Totals:         4-17         (.235)		TL         TO         BLK         PTS           3         7         0         21           4         3         3         48           7         10         3         69					FG FGA PCT   47 124 298 - 47 118 398 - 84 242 .347 2 -38 (.184), <b>2008:</b> 10-32 (.			<b>STL TO BLK P1</b> 29 67 13 9 21 46 2 11 50 113 15 21	<b>FS AVG</b> 96 2.8 16 3.6	asciaon
MOORE Acquir 2003 W second Depart	, TAMARA ed: From Miami on June 11, 200 WBA I-round draft pick to complete th ted: Traded to Detroit on May 19	sin'02 No: 21 <b>Pos:</b> G D2, for Betty Lennox. (Minr e trade on July 13, 2002.) . 2003 for a 2004 WNBA th	Ht: 5-11 Birthdate: / nesota sent a 2003 W ird-round draft pick (	April 11, 1980 INBA first-round draf 39th overall.)	't pick to Miami for a		R A D	ASMUSSEN, KRISTENC cquired: Via Trade w eparted: Waived on	<b>ollege:</b> Michigan State. '00 vith Connecticut on Ma Jan. 9, 2009.	<b>No:</b> 52 arch 14, 2008 in e>	Pos: F Ht: 6-4 change for Tamika R			
YEAR 2002 Three-p	G-GS MIN FG FGA PC 26-20 653 63 172 .366 point FG: 26-68 (.382)	<b>FT FTA PCT OR</b> 5 44 53 .830 20	<b>DR TOT AST PF S</b> 56 76 78 65	<b>TL TO BLK PTS</b> 23 74 9 196	<b>AVG</b> 7.5			EAR G-GS MIN 008 31-0 393 hree-point FG: 8-23 (.34 AYMOND TAMIKA Col	48)			<b>STL TO BLK P1</b> 12 19 6 7	<b>TS AVG</b> 79 2.5	
	Y, ESHAYA College: USC '07 ed: 2007 WNBA Draft (2nd Rour ted: Traded to Detroit on June 21						A D Y	cquired: 2002 WNB/ eparted: Traded to C EAR G-GS MIN	Illege: Connecticut '02 No: : A Draft (1st Round/6th Connecticut on March FG FGA PCT I	1 overall). 14, 2008 for Kriste FT FTA PCT	n Rasmussen. OR DR TOT AST PF	*	rs avg	
YEAR 2007 2008 Totals Three-p OHLDE, Actual	G-GS         MIN         FG         FGA         PCI           32-0         436         54         145         377           34-0         441         55         106         56         360           noint FG:         2007:         18-66         (273);         2008: 0         0           NICOLE         College:         Kansas State '04'         VE         154'         154'         154'         154'         154'         154'         154'         154'         154'         154'         154'         154'         155'         156'         154'         155'         154'         155'         156'         155'         156'         155'         156'         155'         156'         155'         156'         155'         156'         156'         156'         156'         156'         156'         156'         156'         156'         156'         156'         156'         156'         156'         156'         156'         186'         156'         156'         156'         156'         156'         156'         156'         156'         156'         156'         156'         156'         156'         156'         156'         156'         156'         15	-0 (.000); <b>10tais:</b> 15-66 (.273)	DR         TOT         AST         PF         S           54         104         17         48         0         2         2         2         2         2         2         104         17         54         106         17         50         50         54         106         17         50         50         54         106         17         50         54         106         16         17         50         54         106         16         17         50         54         106         17         50         54         106         16         17         50         54         106         16		AVG 5.2 1.0 4.9		22 21 21 21 21 21 21 21 21	002         31-31         1023           003         34-34         1121           004         34-33         978           005         34-9         758           006         31-30         671           007         21-2         149           0tals         185-139         4701	FG         FGA         PCT         I           124         221         .561         0           129         193         .668         4           102         189         .540         4           86         156         .551         2           65         147         .442         12         20         .600           518         926         .559         20         .11         (.273);         2003:         0-2         .000	63 108 .583 45 93 .484 49 87 .563 25 46 .543 16 36 .444 7 11 .636 05 381 .538 4 00 .2004 1 4/250	96 133 229 51 57 92 117 209 44 78 82 123 205 38 65 76 95 171 39 52 73 101 174 21 44 16 24 40 6 18 35 5931028 199 314	$\begin{array}{cccccccccccccccccccccccccccccccccccc$	14 10.1 13 8.9 54 7.5 17 5.8 17 4.7 11 1.5 16 6.7 100): <b>Extens</b> 5 20 (172)	A
Depart YEAR 2004 2005	Gene         Figure         Figure <td>7,2009 in exchange for Ke <b>FT FTA PCT OR</b> 2,125,177,706,83 5,116,142,.817,63</td> <td>Ily Miller and LaToya <b>DR TOT AST PF S</b> 111 194 60 103 131 194 78 92</td> <td>Pringle. <b>TL TO BLK PTS</b> 16 74 45 397 21 84 22 382</td> <td>AVG 11.7 11.2</td> <td></td> <td>R</td> <td><b>EED, BRANDY</b> cquired: 1999 Expan eparted: Traded to P</td> <td><b>College:</b> Southern Miss. nsion Draft from Phoe hoenix on Feb. 18, 20</td> <td><sup>'98</sup> <b>No:</b> 3 nix (1st Round/1st 000 for a 2000 WNI</td> <td><b>Pos:</b> F <b>Ht:</b> 6-1 overall). 3A first-round draft pi</td> <td>Birthdate: Feb. 17, ick (fifth overall).</td> <td>1977</td> <td>)</td>	7,2009 in exchange for Ke <b>FT FTA PCT OR</b> 2,125,177,706,83 5,116,142,.817,63	Ily Miller and LaToya <b>DR TOT AST PF S</b> 111 194 60 103 131 194 78 92	Pringle. <b>TL TO BLK PTS</b> 16 74 45 397 21 84 22 382	AVG 11.7 11.2		R	<b>EED, BRANDY</b> cquired: 1999 Expan eparted: Traded to P	<b>College:</b> Southern Miss. nsion Draft from Phoe hoenix on Feb. 18, 20	<sup>'98</sup> <b>No:</b> 3 nix (1st Round/1st 000 for a 2000 WNI	<b>Pos:</b> F <b>Ht:</b> 6-1 overall). 3A first-round draft pi	Birthdate: Feb. 17, ick (fifth overall).	1977	)
2006 2007 2008 Totals 1 Three-p	G-GS         MIN         FG         FGA         PCI           34-34         1018         136         308         44.           34-34         1018         132         292         452           34-34         1038         132         292         452           34-34         872         120         265         452           34-34         872         120         265         452           34-34         922         128         342         372           34-34         922         128         346         317           70-170         4040         590         1368         431           voint FG:         2004:         0-2 (.000);         2005:         0-2	3 87 131 .664 61 4 136 161 .845 69 3 51 65 .785 44 515 676 .762 320 (.000); <b>2006:</b> 0-1 (.000); <b>2007</b>	129 190 54 99 139 208 56 127 68 112 45 197 578 898 293 509 : 0-0 (.000); <b>2008:</b> 0-0 (.	20 74 25 327 17 82 20 392 10 50 22 197 84 364 134 1695 000); <b>Totals:</b> 0-5 (.000)	9.6 11.5 5.8 10.0			EAR G-GS MIN 999 25-24 757 hree-point FG: 13-38 (.: AM, SHERI Co	342)		DR         DR         TOT         AST         PF           55         96         151         64         57           Ht:         6-0         Birthdate:         M			
PAYE, K Acquir Depart	ATE College: Stanford '95 red: Allocated by the WNBA on N ted: Waived on May 12, 2002.	No: 14 ('00),7 ('01) Pos: G H lay 3, 2000.	t: 5-8 Birthdate: March	6, 1974					Ilege: Vanderbilt '96 No: A Dispersal Draft (2nd Seattle with Janell Bur FG FGA PCT I					k (sixth
<b>YEAR</b> 2000 2001 Totais <b>Three-p</b>	G-GS         MIN         FG         FGA         PCI           28-12         408         19         58         .324           32-16         652         30         78         .386           60-28         1060         49         136         .366           boint FG:         2000:         12-41         (.293);         2001:         2	FT         FTA         PCT         OR           3         6         9         .667         3           5         11         16         .688         7           0         17         25         .680         10           0-56 (.357);         Totals:         32-97 (.33)	DR TOT AST PF S 27 30 38 49 54 61 97 55 81 91 135 104 0)	TL         TO         BLK         PTS           8         28         6         56           21         46         0         91           29         74         6         147	AVG 2.0 2.8 2.5			EAR G-GS MIN 003 34-28 953 hree-point FG: 24-73 (.: CHWEITZER, GEORGIA cquired: Erom Miam	FG FGA PCT   138 360 .383 7 329) College: Duke '01 ni on April 20, 2001 fo m the WNBA 'on April 2		OR DR TOT AST PF 46 96 142 88 70 Pos: G Ht: 6-0	<b>STL TO BLK P1</b> 38 48 6 37 <b>Birthdate:</b> Jan. 31,		
POTTHO Acquir Depart	<b>PFF, ANGIE</b> red: 2000 WNBA Draft (4th Roun ted: Waived on May 7, 2001.	State '97 <b>No:</b> 44 <b>P</b> d/49th overall).	os: F Ht: 6-2 Birth	idate: June 12, 1974				EAR         G-GS         MIN           001         24-8         423           002         30-9         509           003         16-0         118           ptals         70-17         1050	m the WNBA on April 2 FG FGA PCT   33 103 .320 42 87 .483 2 6 17 .353 81 207 .391 2 (186 .2003 .14 22)	23, 2004. FT FTA PCT 13 17 .765 26 30 867	<b>OR DR TOT AST PF</b> 15 35 50 34 34 7 44 51 37 47 7 11 18 7 6 29 90 119 78 87 <b>Vert</b> er 95 86 (200)	<b>STL TO BLK P1</b> 11 17 6 8 15 27 5 12 3 8 1 1	<b>IS AVG</b> 37 3.6	
<b>YEAR</b> 1999 2000 Totals	G-GS         MIN         FG         FGA         PCI           32-25         710         53         140         .37           3-0         8         0         2.00           35-25         718         5.3         142         .37           noint FG:         1999:         3-18         (.167);         2000:         0-	FT         FTA         PCT         OR           9         18         33         .545         26           0         0          0           3         18         33         .545         26           0         0          0           3         18         .33         .545         26           0         0          0           18         .33         .545         26           0         10         150         10	DR         TOT         AST         PF         S           59         85         37         84         3           2         2         1         3         3           61         87         38         87         3	TO         BLK         PTS           24         35         5         127           0         0         0         0           24         35         5         127	AVG 4.0 0.0 3.6		TC	Inee-point Fu. 2001: 6-	-43 (.160), <b>2002.</b> 14-33 (.	.424), <b>2003.</b> 3-9 (.333	7 11 18 7 6 29 90 119 78 87 ); Totals: 25-85 (.294) Pos: F Ht: 6-3		15 0.9 26 3.2	_
PRIDE, I Acquir	LYNN College: Kansas '00 red: From Portland with Michele iverall). red: Waived on July 6, 2003.				ound draft pick		Å D Y	cquired: Signed as a eparted: Contract ex EAR G-GS MIN	Illege: Tulane '03 a free agent on April 2 xpired on Jan. 14, 200 FG FGA PCT I 0 1 .000 0)	6, 2004. 5. FT FTA PCT		•	IS AVG	
	GeGS         Min         FG         FGA         PCI           32-14         713         68         174         39           31-15         589         57         148         38           13-0         66         7         44         50           76-29         1388         132-0         36         39           76-29         1388         132-0         366         39	<b>FT FTA PCT OR</b> 33 55 .600 47 8 17 .471 25	<b>DR TOT AST PF S</b> 99 146 28 77 78 103 43 73 9 17 1 11 186 266 72 161	TL         TO         BLK         PTS           28         46         20         170           25         47         25         123           3         8         1         17           54         40         40         10	AVG 5.3 4.0			h <b>ree-point FG:</b> 0-0 (.000 MITH, CHARMIN Cquired: Allocated b	0 1 .000 0) <b>College:</b> Stanford '97 by the WNBA on May 1 y Seattle in the 2000 V	2 2 1.000 4,1999. No: 21	0 1 1 0 0 <b>Pos:</b> G <b>Ht:</b> 5-1	0 0 1 0 <b>Birthdate:</b> May 2, 1		
Tiree-p	JUIIIL FG: 2001: 1-4 (.200); 2002: 1-1	0 (.100); <b>2003:</b> 0-0 (.000); <b>101</b>	<b>IS:</b> 2-14 (.143)		4.1		U Y 19 Ti	<b>EAR G-GS MIN</b> 999 13-0 56 hree-point FG: 0-4 (.000	y Seattle in the 2000 ( <b>FG FGA PCT I</b> 1 9 .111 0)	FT FTA PCT 8 10 .800	OR DR TOT AST PF 2 7 9 2 10	<b>STL TO BLK PT</b> 1 5 0 1	<b>TS AVG</b> 10 0.8	
	E, LATOYA         College: North           red:         Traded to Minnesota from Pl           ted:         Waived on July 26, 2009.           G-GS         MIN           17-0         159           13         30           143         143		ler on Jan. 30, 2009 i <b>DR TOT AST PF S</b> 23 37 8 22 23 37 8 22				S A D	MITH, CRYSTAL cquired: Claimed off eparted: Waived on	<b>College:</b> lowa '06 f waivers from Housto May 18, 2009	n on May 2, 2008	Pos: G Ht: 5-6	Birthdate: Mar. 12,	1984	
2009 Totals Three-p	G-GS MIN FG FGA PC 17-0 159 13 30 .433 17-0 159 13 30 .433 17-0 159 13 30 .433 point FG: 0-0 (.000)	3 11 15 .733 14 11 15 .733 14	23 37 8 22	3 14 14 37 3 14 14 37	2.2		Y 20 T	EAR G-GS MIN 008 1-0 0 hree-point FG: 0-0 (.000	FG FGA PCT 1 0 0 N/A	FT FTA PCT 0 0 N/A	DR DR TOT AST PF	STL TO BLK PT	<b>TS AVG</b> 0 0.0	

<

AUGUSTUS BRUNSON HARRIS JARRY McCARVILLE L. MOORE M. MOORE PETERS RODGERS WHALEN WRIGHT ADDITIONAL RIGHTS

AR UNX FIFTEEN, AR OS						S				NX
1999 2013		FORMER	PLAYER	STATI	STICS			DI/	A GL	JIDE
Katie Smith Tiffany Stansbury	Shanele Stires Sitres	Christi LaToya	Stacey	Shona	Erin	Michele Van Gorp	Candice	Val Raymond-Whiting	Adrian Williams	Sharnee Zoli
SMITH, KATE       College: Other Acquired: Allocated by WNBA Departed: Traded to Ukrot a Thomas and a 2006 WNBA 2007         YEAR       G-GS       MIN       F6         1999       32-32       1133       1052         2001       32-32       1234       201         2002       31-31       1138       162         2003       34-34       1185       208         2004       23-23       100       137         2005       23-32       100       137         2004       23-23       100       137         2005       23-23       100       137         2004       23-23       100       137         2005       23-23       100       137         2005       23-23       100       137         2004       23-23       100       137         2005       104.137       55       55         Three-point F6: 0-0 (.00)       STIRES, SHANELE       Colling         Stats       48-5       200       48-5       200         2001       18-5       201       20       202       20         2001       18-5       201       20       20       20	State '96       No: 14 ('99), 30 ('00-'05) Pos: 6       Ht: 5-11       Birth         Ong with 3 2006       WNBA second-round pick (17t)         FGA PCT       FT       FTA       PCT       OR       DR TOT AS         292, 387       72       94       .766       42       46       86       64         482, 421       152       175       .869       28       593       97         411       404       126       153       .824       24       68       92         411       126       153       .824       24       68       92       77         412       421       13       81       40       98       138       84         411       416       153       .824       24       68       92       77         425       .457       126       133       .824       24       68       92       77         421       48       1039       .857       .784       55       61       127       278       43       61       1039       .57       371         127       278       41       60       .67       68       130       15       371       16 <td>PF         STL         TO         BLK         PTS         AVG           0         106         19         55         10         350         11.7           0         71         44         76         7         746         20.1           0         94         23         87         5         739         23.1           947         23         87         5         76         620.18.2           947         23         51         6         620         18.2           947         23         51         6         620         13.3           4         42         306         13.3         2         465         76           52-188         (330)         2003: 78-200         (390)         2004: 60-13           Birthdate: Jan. 16, 1983         11         130         4.3           F         F         STL         TO         BLK         PTS         AVG           52-188         (330)         2003: 78-200         .30         2         1         6         0.7           5         78         11         35         5         92         1.9           14         35&lt;</td> <td>9 (.432); 2005:</td> <td>HORE Depar YEAR 2006 Three- Three- Thore Depar YEAR 2012 Three- VACQU 2012 2012 2012 2012 2012 2012 2012 201</td> <td>point F6: 1-8 (.125)           LFIN         College: by ired: Signed as a free as 26-0           26-0         195           -point F6: 2012: 12-34 (.35)           ORP MICHELE         College: by ired: From Portland alon           ired:         Contract expired or 22-8           22-8         243           15         22-13           22-13         352           32-18         232           16         26-20           10         1-528           70         3-2           3-1         528           20-18         135           3-1         528           90int F6: 2001: 0-1 (.000);           NS, CANDICE         College: Sia           pick on MARCH 1, 2013;         3-15</td> <td>h '06 No: 10 (151 Round/7th overall), , 2007. FGA PCT FT FTA 27 . 185 5 8 (U '03 NG: 5 901 On Feb. 13, 2012. , 2013. FGA PCT FT FTA 47 . 362 6 6 3) FGA PCT FT FTA 40 . 375 11 20 90 . 456 16 22 192 . 473 4 66 102 2002: 2-7 (286); 2003: 0- mford '08 111 . 434 66 102 2002: 2-7 (286); 2003: 0- mford '08 1151 ROUN/3rd Overall), part of three-team trade FGA PCT FT FTA 340 .403 161 197 360 .375 134 150 74 .405 29 30 74 .405 15 24 197 .300 32 .37 1147 .386 37 .438 103 .272 .45 66 2002: 0-0(); Totals: 0-1 ege: Suthern Californ; 37 H3 .308 5 12 103 .272 .45 66 2002: 0-0(); Totals: 0-1 ege: Suthern Californ; 36 103 .272 .45 69 134 .448 37 69 134</td> <td>PCT         OR         DR         TOT         AS           1.000         5         19         24         2           b. 20, 2001, for Kristin         Pos: C.         Ht.6-6         b.         20, 2001, for Kristin           PCT         OR         DR         TOT         AS           550         15         19         34         1           727         29         35         64         1           500         6         7         13         64         1           500         6         7         13         64         1         0000;         2004: 0-1 (.000);           No: 11         Pos: 6         Ht.3         2         36         97         5         897         5           893         30         70         100         E         16         2         5         36         5         16         2         2         5         365         11         62         15         2         5         365         13         2         2         3         10         12         46         457         2011: 4         4         10         10         14         10         13         <t< td=""><td>Birthdate: Aug. 7, 1982           ST         PF         ST         T         O         Birthdate: May 19, 1981           ST         PF         ST         PF         ST         T         O         Birthdate: May 10, 1977           Folkid and a 2001 WNBA           ST         PF         STL         TO         BLK           ST           <td< td=""><td>2       PTS       AVG         16       0.7         4       16         175       2.0         A first-round draft pick (12         4       1.9         100       4.5         175       5.6         122       2.8         3 338       4.1         14, 1987       e and Tulsa's 2014 secon         47       175         7       472         101       1.8         200       5.9         1460       10.4         101       3.8         202       6.8         1460       10.4         201       5.9         1460       10.4         201       3.2         101       3.2         101       3.2         101       3.2         101       3.2         1077       <b>PTS AVG</b>         157       4.9         157       4.9         157       4.9         157       4.9         986       0</td><td>id-</td></td<></td></t<></td>	PF         STL         TO         BLK         PTS         AVG           0         106         19         55         10         350         11.7           0         71         44         76         7         746         20.1           0         94         23         87         5         739         23.1           947         23         87         5         76         620.18.2           947         23         51         6         620         18.2           947         23         51         6         620         13.3           4         42         306         13.3         2         465         76           52-188         (330)         2003: 78-200         (390)         2004: 60-13           Birthdate: Jan. 16, 1983         11         130         4.3           F         F         STL         TO         BLK         PTS         AVG           52-188         (330)         2003: 78-200         .30         2         1         6         0.7           5         78         11         35         5         92         1.9           14         35<	9 (.432); 2005:	HORE Depar YEAR 2006 Three- Three- Thore Depar YEAR 2012 Three- VACQU 2012 2012 2012 2012 2012 2012 2012 201	point F6: 1-8 (.125)           LFIN         College: by ired: Signed as a free as 26-0           26-0         195           -point F6: 2012: 12-34 (.35)           ORP MICHELE         College: by ired: From Portland alon           ired:         Contract expired or 22-8           22-8         243           15         22-13           22-13         352           32-18         232           16         26-20           10         1-528           70         3-2           3-1         528           20-18         135           3-1         528           90int F6: 2001: 0-1 (.000);           NS, CANDICE         College: Sia           pick on MARCH 1, 2013;         3-15	h '06 No: 10 (151 Round/7th overall), , 2007. FGA PCT FT FTA 27 . 185 5 8 (U '03 NG: 5 901 On Feb. 13, 2012. , 2013. FGA PCT FT FTA 47 . 362 6 6 3) FGA PCT FT FTA 40 . 375 11 20 90 . 456 16 22 192 . 473 4 66 102 2002: 2-7 (286); 2003: 0- mford '08 111 . 434 66 102 2002: 2-7 (286); 2003: 0- mford '08 1151 ROUN/3rd Overall), part of three-team trade FGA PCT FT FTA 340 .403 161 197 360 .375 134 150 74 .405 29 30 74 .405 15 24 197 .300 32 .37 1147 .386 37 .438 103 .272 .45 66 2002: 0-0(); Totals: 0-1 ege: Suthern Californ; 37 H3 .308 5 12 103 .272 .45 66 2002: 0-0(); Totals: 0-1 ege: Suthern Californ; 36 103 .272 .45 69 134 .448 37 69 134	PCT         OR         DR         TOT         AS           1.000         5         19         24         2           b. 20, 2001, for Kristin         Pos: C.         Ht.6-6         b.         20, 2001, for Kristin           PCT         OR         DR         TOT         AS           550         15         19         34         1           727         29         35         64         1           500         6         7         13         64         1           500         6         7         13         64         1         0000;         2004: 0-1 (.000);           No: 11         Pos: 6         Ht.3         2         36         97         5         897         5           893         30         70         100         E         16         2         5         36         5         16         2         2         5         365         11         62         15         2         5         365         13         2         2         3         10         12         46         457         2011: 4         4         10         10         14         10         13 <t< td=""><td>Birthdate: Aug. 7, 1982           ST         PF         ST         T         O         Birthdate: May 19, 1981           ST         PF         ST         PF         ST         T         O         Birthdate: May 10, 1977           Folkid and a 2001 WNBA           ST         PF         STL         TO         BLK           ST           <td< td=""><td>2       PTS       AVG         16       0.7         4       16         175       2.0         A first-round draft pick (12         4       1.9         100       4.5         175       5.6         122       2.8         3 338       4.1         14, 1987       e and Tulsa's 2014 secon         47       175         7       472         101       1.8         200       5.9         1460       10.4         101       3.8         202       6.8         1460       10.4         201       5.9         1460       10.4         201       3.2         101       3.2         101       3.2         101       3.2         101       3.2         1077       <b>PTS AVG</b>         157       4.9         157       4.9         157       4.9         157       4.9         986       0</td><td>id-</td></td<></td></t<>	Birthdate: Aug. 7, 1982           ST         PF         ST         T         O         Birthdate: May 19, 1981           ST         PF         ST         PF         ST         T         O         Birthdate: May 10, 1977           Folkid and a 2001 WNBA           ST         PF         STL         TO         BLK           ST <td< td=""><td>2       PTS       AVG         16       0.7         4       16         175       2.0         A first-round draft pick (12         4       1.9         100       4.5         175       5.6         122       2.8         3 338       4.1         14, 1987       e and Tulsa's 2014 secon         47       175         7       472         101       1.8         200       5.9         1460       10.4         101       3.8         202       6.8         1460       10.4         201       5.9         1460       10.4         201       3.2         101       3.2         101       3.2         101       3.2         101       3.2         1077       <b>PTS AVG</b>         157       4.9         157       4.9         157       4.9         157       4.9         986       0</td><td>id-</td></td<>	2       PTS       AVG         16       0.7         4       16         175       2.0         A first-round draft pick (12         4       1.9         100       4.5         175       5.6         122       2.8         3 338       4.1         14, 1987       e and Tulsa's 2014 secon         47       175         7       472         101       1.8         200       5.9         1460       10.4         101       3.8         202       6.8         1460       10.4         201       5.9         1460       10.4         201       3.2         101       3.2         101       3.2         101       3.2         101       3.2         1077 <b>PTS AVG</b> 157       4.9         157       4.9         157       4.9         157       4.9         986       0	id-

AUGUSTUS BRUNSON HARRIS JARRY McCARVILLE L. MOORE M. MOORE PETERS RODGERS WHALEN WRIGHT ADDITIONAL RIGHTS

87

# **MINNESOTALYNX** MEDIAGUIDE

1999 WNBA DRAFT	Pos.	Ht.	Draft Selection	Collogo/Toom
Player Tonya Edwards		<b>п.</b> 5-10	1st Round 7th Overall	College/Team Columbus Quest (ABL)
Trisha Fallon	G F C	6-3	2nd Round 19th Overall	Australia (WNBL)
Andrea Lloyd Curry		6-2	3rd Round 31st Overall	Columbus Quest (ABL)
Sonja Tate	Ģ	5-8	4th Round 43rd Overall	Columbus Quest (ABL)
Angle Potthoff	F	6-2	4th Round 49th Overall	Columbus Quest (ABL)
2000 WNBA DRAFT				
Player	Pos.	Ht.	Draft Selection	College/Team
Grace Daley*	G	5-6	1st Round 5th Overall	Tulane
Betty Lennox Maylana Martin**	G F	5-8 6-3	1st Round 6th Overall 1st Round 10th Overall	Louisiana Tech UCLA
Marla Brumfield	G	5-9	2nd Round 22nd Overall	Rice
Keitha Dickerson**	F	5-10	2nd Round 24th Overall	Texas Tech
Phylesha Whaley	F	5-10	3rd Round 38th Overall	Oklahoma
Jana Lichnerova	Č	6-3	4th Round 54th Overall	St. Joseph's
Shanele Stires**	F	5-11	4th Round 56th Overall	Columbus Quest (ABL)
* – from Phoenix for Brandy	reeu		ami for Marlies Askamp	
2001 WNBA DRAFT	Der		Des (1.0 stort) set	0.11
<b>Player</b> Svetlana Abrosimova	Pos. F	<b>Ht.</b> 6-2	Draft Selection 1st Round 7th Overall	College/Team Connecticut
Erin Buescher	F	6-2	1st Round 7th Overall 2nd Round 23rd Overall	The Master's College
Janell Burse*	Ċ	6-2 6-5	2nd Round 28th Overall	Tulane
Tombi Bell	Ğ	5-5	3rd Round 39th Overall	Florida
Megan Taylor	G	5-10	4th Round 55th Overall	Iowa State
* – from Washington for Anni	e Burgess (form	erly LaFleur)		
2002 WNBA DRAFT				
Player	Pos.	Ht.	Draft Selection	College/Team
Tamika Williams	F	6-2	1st Round 6th Overall	Connecticut
Lindsey Meder	G	5-8	3rd Round 38th Overall	lowa
Sharron Francis	G	5-8	4th Round 54th Overall	Old Dominion
2003 WNBA DRAFT				
Player	Pos.	Ht.	Draft Selection	College/Team
Taugaa Falunanda				
Teresa Edwards	G	5-11	2nd Round 14th Overall	Georgia New Mexico
Terésa Edwards Jordan Adams Carla Bennett	G C C	5-11 6-3 6-3	2nd Round 14th Overall 2nd Round 18th Overall 3rd Round 29th Overall	New Mexico Drake
Jordan Adams Carla Bennett	С	6-3	2nd Round 18th Overall	New Mexico
Jordan Adams Carla Bennett 2004 WNBA DRAFT	C C	6-3 6-3	2nd Round 18th Overall 3rd Round 29th Overall	New Mexico Drake
Jordan Adams Carla Bennett 2004 WNBA DRAFT <b>Player</b>	C C Pos.	6-3 6-3 <b>Ht.</b>	2nd Round 18th Overall 3rd Round 29th Overall Draft Selection	New Mexico Drake College/Team
Jordan Adams Carla Bennett 2004 WNBA DRAFT <b>Player</b> Nicole Ohlde*	C C Pos. F	6-3 6-3 <b>Ht.</b> 6-5	2nd Round 18th Overall 3rd Round 29th Overall Draft Selection 1st Round 6th Overall	New Mexico Drake College/Team Kansas State
Jordan Adams Carla Bennett 2004 WNBA DRAFT <b>Player</b>	C C Pos. F C F	6-3 6-3 <b>Ht.</b> 6-5 6-4 5-11	2nd Round 18th Overall 3rd Round 29th Overall Draft Selection 1st Round 6th Overall 1st Round 7th Overall 2nd Round 20th Overall	New Mexico Drake College/Team Kansas State Florida Tennessee
Jordan Adams Carla Bennett 2004 WNBA DRAFT Player Nicole Ohlde* Vanessa Hayden Tasha Butts Amber Jacobs	C C Pos. F C F G	6-3 6-3 <b>Ht.</b> 6-5 6-4 5-11 5-8	2nd Round 18th Overall 3rd Round 29th Overall Draft Selection 1st Round 6th Overall 1st Round 7th Overall 2nd Round 20th Overall 3rd Round 33rd Overall	New Mexico Drake College/Team Kansas State Florida Tennessee Boston College
Jordan Adams Carla Bennett 2004 WNBA DRAFT Player Nicole Ohlde* Vanessa Hayden Tasha Butts Amber Jacobs Kate Bulger**	C C F C F G G	6-3 6-3 <b>Ht.</b> 6-5 6-4 5-11 5-8 5-11	2nd Round 18th Overall 3rd Round 29th Overall Draft Selection 1st Round 6th Overall 1st Round 7th Overall 2nd Round 20th Overall 3rd Round 33th Overall 3rd Round 38th Overall	New Mexico Drake College/Team Kansas State Florida Tennessee
Jordan Adams Carla Bennett 2004 WNBA DRAFT Player Nicole Ohlde* Vanessa Hayden Tasha Butts Amber Jacobs	C C F C F G G	6-3 6-3 <b>Ht.</b> 6-5 6-4 5-11 5-8	2nd Round 18th Overall 3rd Round 29th Overall Draft Selection 1st Round 6th Overall 1st Round 7th Overall 2nd Round 20th Overall 3rd Round 33th Overall 3rd Round 38th Overall	New Mexico Drake College/Team Kansas State Florida Tennessee Boston College
Jordan Adams Carla Bennett 2004 WNBA DRAFT Player Nicole Ohlde* Vanessa Hayden Tasha Butts Amber Jacobs Kate Bulger** * – from Seattle for Sheri Sau 2005 WNBA DRAFT	C C Pos. F C F G G m ** – from De	6-3 6-3 <b>Ht.</b> 6-5 6-4 5-11 5-8 5-11 5-8 5-11 etroit for Tamara	2nd Round 18th Overall 3rd Round 29th Overall Draft Selection 1st Round 6th Overall 1st Round 7th Overall 2nd Round 20th Overall 3rd Round 33rd Overall 3rd Round 38th Overall Moore	New Mexico Drake College/Team Kansas State Florida Tennessee Boston College West Virginia
Jordan Adams Carla Bennett 2004 WNBA DRAFT Player Nicole Ohlde* Vanessa Hayden Tasha Butts Amber Jacobs Kate Bulger** * - from Seattle for Sheri Sai 2005 WNBA DRAFT Player	C C F C F G G m ** - from De Pos.	6-3 6-3 <b>Ht.</b> 6-5 6-4 5-11 5-8 5-11 etroit for Tamara . <b>Ht.</b>	2nd Round 18th Overall 3rd Round 29th Overall Draft Selection 1st Round 6th Overall 1st Round 7th Overall 2nd Round 20th Overall 3rd Round 33rd Overall 3rd Round 38th Overall Moore Draft Selection	New Mexico Drake College/Team Kansas State Florida Tennessee Boston College West Virginia
Jordan Adams Carla Bennett 2004 WNBA DRAFT Player Nicole Ohlde* Vanessa Hayden Tasha Butts Amber Jacobs Kate Bulger** *- from Seattle for Sheri Sai 2005 WNBA DRAFT Player Kristen Mann	C C F C F G G m ** - from De Pos. F	6-3 6-3 <b>Ht.</b> 6-5 6-4 5-11 5-8 5-11 etroit for Tamara . <b>Ht.</b> 6-2	2nd Round 18th Overall 3rd Round 29th Overall Ist Round 6th Overall 1st Round 7th Overall 2nd Round 20th Overall 3rd Round 33rd Overall 3rd Round 38th Overall Moore Draft Selection 1st Round 11th Overall	New Mexico Drake College/Team Kansas State Florida Tennessee Boston College West Virginia College/Team UC Santa Barbara
Jordan Adams Carla Bennett 2004 WNBA DRAFT Player Nicole Ohlde* Vanessa Hayden Tasha Butts Amber Jacobs Kate Bulger** * – from Seattle for Sheri Sai 2005 WNBA DRAFT Player Kristen Mann Jacqueline Batteast*	C Pos. F C F G G G m ** - from De Pos. F F	6-3 6-3 <b>Ht.</b> 6-5 6-4 5-11 5-8 5-11 etroit for Tamara . <b>Ht.</b>	2nd Round 18th Overall 3rd Round 29th Overall Draft Selection 1st Round 6th Overall 1st Round 7th Overall 2nd Round 33rd Overall 3rd Round 38th Overall Moore Draft Selection 1st Round 17th Overall	New Mexico Drake College/Team Kansas State Florida Tennessee Boston College West Virginia College/Team UC Santa Barbara Notre Dame
Jordan Adams Carla Bennett 2004 WNBA DRAFT Player Nicole Ohlde* Vanessa Hayden Tasha Butts Amber Jacobs Kate Bulger** * - from Seattle for Sheri Sai 2005 WNBA DRAFT Player Kristen Mann	C C F G G m ** – from De F F G G	6-3 6-3 <b>Ht.</b> 6-5 6-4 5-11 5-8 5-11 <i>s</i> -11 <i>s</i> -12 <i>s</i> -2 <i>s</i> -2 <i>s</i> -2 <i>s</i> -2	2nd Round 18th Overall 3rd Round 29th Overall Ist Round 6th Overall 1st Round 7th Overall 2nd Round 20th Overall 3rd Round 33rd Overall 3rd Round 38th Overall Moore Draft Selection 1st Round 11th Overall	New Mexico Drake College/Team Kansas State Florida Tennessee Boston College West Virginia College/Team UC Santa Barbara
Jordan Adams Carla Bennett 2004 WNBA DRAFT Player Nicole Ohlde* Vanessa Hayden Tasha Butts Amber Jacobs Kate Bulger** * – <i>from Seattle for Sheri Sau</i> 2005 WNBA DRAFT Player Kristen Mann Jacqueline Batteast* Monique Bivins * – <i>from Charlotte for Helen I</i>	C C F G G m ** – from De F F G G	6-3 6-3 <b>Ht.</b> 6-5 6-4 5-11 5-8 5-11 <i>s</i> -11 <i>s</i> -12 <i>s</i> -2 <i>s</i> -2 <i>s</i> -2 <i>s</i> -2	2nd Round 18th Overall 3rd Round 29th Overall Draft Selection 1st Round 6th Overall 1st Round 7th Overall 2nd Round 33rd Overall 3rd Round 38th Overall Moore Draft Selection 1st Round 17th Overall	New Mexico Drake College/Team Kansas State Florida Tennessee Boston College West Virginia College/Team UC Santa Barbara Notre Dame
Jordan Adams Carla Bennett 2004 WNBA DRAFT Player Nicole Ohlde* Vanessa Hayden Tasha Butts Amber Jacobs Kate Bulger** * – from Seattle for Sheri Sar 2005 WNBA DRAFT Player Kristen Mann Jacqueline Batteast* Monique Bivins * – from Charlotte for Helen II 2006 WNBA DRAFT Player	C C F F C F G G F F S C F F F G G Darling Pos.	6-3 6-3 <b>Ht.</b> 6-5 6-4 5-11 5-8 5-11 etroit for Tamara . <b>Ht.</b> 6-2 6-2 5-9 <b>Ht.</b>	2nd Round 18th Overall 3rd Round 29th Overall 1st Round 6th Overall 1st Round 7th Overall 2nd Round 20th Overall 3rd Round 33rd Overall 3rd Round 38th Overall Moore Draft Selection 1st Round 11th Overall 2nd Round 37th Overall 3rd Round 37th Overall Draft Selection	New Mexico Drake College/Team Kansas State Florida Tennessee Boston College West Virginia College/Team UC Santa Barbara Notre Dame Alabama
Jordan Adams Carla Bennett 2004 WNBA DRAFT Player Nicole Ohlde* Vanessa Hayden Tasha Butts Amber Jacobs Kate Bulger** * – from Seattle for Sheri Sau 2005 WNBA DRAFT Player Kristen Mann Jacqueline Batteast* Monique Bivins * – from Charlotte for Helen I 2006 WNBA DRAFT Player Seimone Augustus	C C F F G G m ** - from Da Pos. F G Darling Pos. G	6-3 6-3 Ht. 6-5 6-4 5-11 5-8 5-11 5-8 5-11 troit for Tamara 1 Ht. 6-2 6-2 5-9 Ht. 6-1	2nd Round 18th Overall 3rd Round 29th Overall Draft Selection 1st Round 6th Overall 1st Round 7th Overall 2nd Round 20th Overall 3rd Round 33th Overall 3rd Round 38th Overall Moore Draft Selection 1st Round 1st Overall Draft Selection 1st Round 1st Overall	New Mexico Drake College/Team Kansas State Florida Tennessee Boston College West Virginia College/Team UC Santa Barbara Notre Dame Alabama College/Team Louisiana State
Jordan Adams Carla Bennett 2004 WNBA DRAFT Player Nicole Ohlde* Vanessa Hayden Tasha Butts Amber Jacobs Kate Bulger** * – from Seattle for Sheri Sau 2005 WNBA DRAFT Player Kristen Mann Jacqueline Batteast* Monique Bivins * – from Charlotte for Helen I 2006 WNBA DRAFT Player Seimone Augustus Shona Thorburn*	C C F F G G m ** – from De Pos. F F G Darling Pos. G G	6-3 6-3 Ht. 6-5 6-4 5-11 5-8 5-11 stroit for Tamara . Ht. 6-2 6-2 5-9 Ht. 6-1 5-10	2nd Round 18th Overall 3rd Round 29th Overall Ist Round 6th Overall 1st Round 7th Overall 2nd Round 20th Overall 3rd Round 33rd Overall 3rd Round 38th Overall Moore Draft Selection 1st Round 11th Overall 2nd Round 37th Overall 3rd Round 37th Overall 1st Round 1st Overall 1st Round 7th Overall	New Mexico Drake College/Team Kansas State Florida Tennessee Boston College West Virginia College/Team UC Santa Barbara Notre Dame Alabama College/Team Louisiana State Utah
Jordan Adams Carla Bennett 2004 WNBA DRAFT Player Nicole Ohlde* Vanessa Hayden Tasha Butts Amber Jacobs Kate Bulger** * - from Seattle for Sheri Sai 2005 WNBA DRAFT Player Kristen Mann Jacqueline Batteast* Monique Bivins * - from Charlotte for Helen I 2006 WNBA DRAFT Player Seimone Augustus Shona ThorDum* Megan Duffy	C C F F G G m ** - from De Pos. F G G G G G G G	6-3 6-3 Ht. 6-5 6-4 5-11 5-8 5-11 5-8 5-11 troit for Tamara 1 Ht. 6-2 6-2 5-9 Ht. 6-1	2nd Round 18th Overall 3rd Round 29th Overall Draft Selection 1st Round 6th Overall 1st Round 7th Overall 2nd Round 20th Overall 3rd Round 33th Overall 3rd Round 38th Overall Moore Draft Selection 1st Round 1st Overall Draft Selection 1st Round 1st Overall	New Mexico Drake College/Team Kansas State Florida Tennessee Boston College West Virginia College/Team UC Santa Barbara Notre Dame Alabama College/Team Louisiana State
Jordan Adams Carla Bennett 2004 WNBA DRAFT Player Nicole Ohlde* Vanessa Hayden Tasha Butts Amber Jacobs Kate Bulger** * – from Seattle for Sheri Sai 2005 WNBA DRAFT Player Kristen Mann Jacqueline Batteast* Monique Bivins * – from Charlotte for Helen I 2006 WNBA DRAFT Player Seimone Augustus Shona Thorburn* Megan Duffy * – from Detroit for Katie Sm	C C F F G G m ** - from De Pos. F G G G G G G G	6-3 6-3 Ht. 6-5 6-4 5-11 5-8 5-11 stroit for Tamara . Ht. 6-2 6-2 5-9 Ht. 6-1 5-10	2nd Round 18th Overall 3rd Round 29th Overall Ist Round 6th Overall 1st Round 7th Overall 2nd Round 20th Overall 3rd Round 33rd Overall 3rd Round 38th Overall Moore Draft Selection 1st Round 11th Overall 2nd Round 37th Overall 3rd Round 37th Overall 1st Round 1st Overall 1st Round 7th Overall	New Mexico Drake College/Team Kansas State Florida Tennessee Boston College West Virginia College/Team UC Santa Barbara Notre Dame Alabama College/Team Louisiana State Utah
Jordan Adams Carla Bennett 2004 WNBA DRAFT Player Nicole Ohlde* Vanessa Hayden Tasha Butts Amber Jacobs Kate Bulger** * – from Seattle for Sheri Sau 2005 WNBA DRAFT Player Kristen Mann Jacqueline Batteast* Monique Bivins * – from Charlotte for Helen I 2006 WNBA DRAFT Player Seimone Augustus Shona Thorburn* Megan Duffy * – from Detroit for Katie Sm 2007 WNBA DRAFT	C C F F G G G m ** - from Da Pos. F G Garling Pos. G G G	6-3 6-3 Ht. 6-5 6-4 5-11 5-8 5-11 etroit for Tamara . Ht. 6-2 6-2 5-9 Ht. 6-1 5-10 5-7	2nd Round 18th Overall 3rd Round 29th Overall Draft Selection 1st Round 6th Overall 1st Round 7th Overall 3rd Round 20th Overall 3rd Round 33rd Overall Moore Draft Selection 1st Round 17th Overall 2nd Round 37th Overall 3rd Round 37th Overall 3rd Round 1st Overall 1st Round 1st Overall 3rd Round 31st Overall 3rd Round 31st Overall	New Mexico Drake College/Team Kansas State Florida Tennessee Boston College West Virginia College/Team UC Santa Barbara Notre Dame Louisiana State Utah Notre Dame
Jordan Adams Carla Bennett 2004 WNBA DRAFT Player Nicole Ohlde* Vanessa Hayden Tasha Butts Amber Jacobs Kate Bulger** * - from Seattle for Sheri Sai 2005 WNBA DRAFT Player Kristen Mann Jacqueline Batteast* Monique Bivins * - from Charlotte for Helen I 2006 WNBA DRAFT Player Seimone Augustus Shona Thorburn* Megan Duffy * - from Detroit for Katie Sm 2007 WNBA DRAFT Player	C C F F G G M ** - from De Pos. F G Darling Pos. G G G G G S	6-3 6-3 Ht. 6-5 6-4 5-11 5-8 5-11 ttroit for Tamara . Ht. 6-2 6-2 6-2 5-9 Ht. 6-1 5-10 5-7 Ht.	2nd Round 18th Overall 3rd Round 29th Overall 1st Round 6th Overall 1st Round 7th Overall 2nd Round 20th Overall 3rd Round 33rd Overall 3rd Round 38th Overall Moore Draft Selection 1st Round 11th Overall 2nd Round 37th Overall 3rd Round 37th Overall 1st Round 1st Overall 1st Round 7th Overall 3rd Round 31st Overall	New Mexico Drake College/Team Kansas State Florida Tennessee Boston College West Virginia College/Team UC Santa Barbara Notre Dame Alabarna College/Team Louisiana State Utah Notre Dame College/Team
Jordan Adams Carla Bennett 2004 WNBA DRAFT Player Nicole Ohlde* Vanessa Hayden Tasha Butts Amber Jacobs Kate Bulger** * – from Seattle for Sheri Sai 2005 WNBA DRAFT Player Kristen Mann Jacqueline Batteast* Monique Bivins * – from Charlotte for Helen II 2006 WNBA DRAFT Player Seimone Augustus Shona Thorburn* Megan Duffy * – from Detroit for Katie Sm 2007 WNBA DRAFT Player Noelle Quinn	C C F F G G M ** - from De Pos. F G Darling Pos. G G G G G S	6-3 6-3 Ht. 6-5 6-4 5-11 5-8 5-11 etroit for Tamara . Ht. 6-2 6-2 5-9 Ht. 6-1 5-10 5-7	2nd Round 18th Overall 3rd Round 29th Overall Draft Selection 1st Round 6th Overall 1st Round 7th Overall 3rd Round 20th Overall 3rd Round 33rd Overall Moore Draft Selection 1st Round 17th Overall 2nd Round 37th Overall 3rd Round 37th Overall 3rd Round 1st Overall 1st Round 1st Overall 3rd Round 31st Overall 3rd Round 31st Overall	New Mexico Drake College/Team Kansas State Florida Tennessee Boston College West Virginia College/Team UC Santa Barbara Notre Dame Louisiana State Utah Notre Dame
Jordan Adams Carla Bennett 2004 WNBA DRAFT Player Nicole Ohlde* Vanessa Hayden Tasha Butts Amber Jacobs Kate Bulger** * - from Seattle for Sheri Sau 2005 WNBA DRAFT Player Kristen Mann Jacqueline Batteast* Monique Bivins * - from Charlotte for Helen I 2006 WNBA DRAFT Player Seimone Augustus Shona Thorburn* Megan Duffy * - from Detroit for Katie Sm 2007 WNBA DRAFT Player Noelle Quinn Eshaya Murphy Brooke Smith*	C C C F F G G m ** - from De F F G Darling Pos. G G G G G C	6-3 6-3 Ht. 6-5 6-4 5-11 5-8 5-11 troit for Tamara . 6-2 6-2 6-2 6-2 5-9 Ht. 6-1 5-10 5-7 Ht. 6-1 5-10 5-7	2nd Round 18th Overall 3rd Round 29th Overall 29th Overall 1st Round 6th Overall 1st Round 7th Overall 2nd Round 33rd Overall 3rd Round 38th Overall 3rd Round 38th Overall Moore Draft Selection 1st Round 11th Overall 2nd Round 37th Overall 3rd Round 37th Overall 1st Round 1st Overall 1st Round 1st Overall 1st Round 1st Overall 3rd Round 31st Overall 3rd Round 1st Overall 2nd Round 1st Overall 3rd Round 1st Overall 2nd Round 1st Overall 2nd Round 2st Overall 2nd Round 2st Overall 2nd Round 2st Overall	New Mexico Drake College/Team Kansas State Florida Tennessee Boston College West Virginia College/Team UC Santa Barbara Notre Dame Alabama College/Team Louisiana State Utah Notre Dame College/Team UCLA Southern California Stanford
Jordan Adams Carla Bennett 2004 WNBA DRAFT Player Nicole Ohlde* Vanessa Hayden Tasha Butts Amber Jacobs Kate Bulger** * - from Seattle for Sheri Sau 2005 WNBA DRAFT Player Kristen Mann Jacqueline Batteast* Monique Bivins * - from Charlotte for Helen I 2006 WNBA DRAFT Player Seimone Augustus Shona Thorburn* Megan Duffy * - from Detroit for Katie Sm 2007 WNBA DRAFT Player Noelle Quinn Eshaya Murphy	C C F F G G G m ** - from De Pos. F G G G G G G F F F S. G G G G F F	6-3 6-3 Ht. 6-5 6-4 5-11 5-8 5-11 6-2 6-2 6-2 6-2 6-2 6-2 6-2 6-2 6-2 6-2	2nd Round 18th Overall 3rd Round 29th Overall 29th Overall 1st Round 6th Overall 1st Round 7th Overall 3rd Round 20th Overall 3rd Round 33rd Overall 3rd Round 38th Overall Moore Draft Selection 1st Round 17th Overall 3rd Round 37th Overall 1st Round 1st Overall 1st Round 1st Overall 3rd Round 31st Overall 3rd Round 31st Overall 3rd Round 1st Overall	New Mexico Drake College/Team Kansas State Florida Tennessee Boston College West Virginia College/Team LOUS anta Barbara Notre Dame Alabama College/Team Louisiana State Utah Notre Dame College/Team UCLA Southern California

2008 WNBA DRAFT Player	Pos.	Ht. 1	Draft Selec	tion	College/Team
Candice Wiggins	G	<b>Ht.</b> 1 5-11 ⁄2	1st Round	3rd Overall	Stanford
Nicky Anosike	C F	6-4	2nd Round	16th Overall	Tennessee
Charde Houston	F	6-1	3rd Round	30th Overall	Connecticut
2009 WNBA DRAFT		Ht.	Droft Color	tion	College/Teom
Player Renee Montgomery	<b>Pos.</b> G	п. 5-7	Draft Selec 1st Round	4th Overall	College/Team Connecticut
Quanitra Hollingsworth*	C	6-5	1st Round	9th Overall	Virginia Commonwealth
Rashanda McCants*	F	6-1	2nd Round	15th Overall	North Carolina
Emily Fox	Ġ	5-9	3rd Round	30th Overall	Minnesota
* - from Washington for Lind					
2010 WNBA DRAFT					
Player	Pos.	Ht.	Draft Selec		College/Team
Monica Wright	Ģ	5-11	1st Round	2nd Overall	Virginia
Kelsey Griffin*	F	6-2	1st Round	3rd Overall	Nebraska
Gabriela Marginean * - traded to Connecticut in (	F exchange for its	6-1 2011 first and se	3rd Round econd round picks	26th Overall	Drexel
2011 WNBA DRAFT					
Player	Pos.	Ht.	Draft Selec		College/Team
Maya Moore	F	6-0	1st Round	1st Overall	Virginia
Amber Harris	F F	6-5 6-4	1st Round	4th Overall 13th Overall	Nebraska
Jessica Breland* Felicia Chester**	F	6-3	2nd Round 2nd Round	14th Overall	
Kachine Alexander	G	5-11	3rd Round	26th Overall	
* - traded to New York in exc					
** - traded to Atlanta in exch	ange for No. 18	overall pick (Rac	chel Jarry) and 20	2 second-round pick	
2012 WNBA DRAFT					
Player	Pos.	Ht.	Draft Selec		College/Team
Devereaux Peters	F	6-2	1st Round	3rd Overall	Notre Dame
Damiris Dantas	C G/F	6-4	1st Round	12th Overall	Brazil Wissensin Creen Bey
Julie Wojta Kayla Standish	G/F	6-0	2nd Round 2nd Round	18th Overall 19th Overall	Wisconsin-Green Bay Gonzaga
Nika Baric	F G	6-2 5-7	2nd Round	20th Overall	Slovenia
Jacki Gemelos	G	6-0	3rd Round	31st Overall	USC
2013 WNBA DRAFT					
Player	Pos.	Ht.	Draft Selec		College/Team
Lindsey Moore	G	5-9	1st Round	12th Overall	Nebraska
Ta'Shauna Rodgers	G	5-11	2nd Round	14th Overall	Georgetown
Janeesa Jeffery	G	5-10	2nd Round	24th Overall	Colorado
Walteia Rolle	С	6-6	3rd Round	31st Overall	USC
Minnesota Lyı	nx Firsts				
FIRST REGULAR-SEASO	ON GAME		D GOAL ATTEN		Г
June 12, 1999 Detroit at Minnesota		Brandy Ree	d	Sonja Tate	
Double at Mininesola		FIRST FREE	F THROW	FIRST DOUBL	F-DOURI F
FIRST FINAL SCORE		Tonya Edwa		Andrea Lloyd	
		TOTIYA EUWa	ai u 5		
Minnesota 68, Detroit 51				July 21 at Cha	anone
			SONAL FOUL	FIRST WIN	
FIRST ATTENDANCE		Angie Potth	011		atroit
12,122				June 12 vs. D	enon
		FIRST REB		68-51	
FIRST STARTING LINE-		Brandy Ree	d		
F-Brandy Reed, F-Angie	Potthoff			FIRST ROAD	WIN
C-Andrea Lloyd Curry		FIRST STE	AL	June 24 at Lo	s Angeles
G-Sonja Tate, G-Tonya E	dwards	Sonja Tate		86-73	
FIRST SUBSTITUTION		FIRST TUR	NOVER	FIRST LOSS	
	nia Dotthoff				ouston
Kristin Folkl replaced An	yie Polition	Angie Potth	011	June 19 vs. H 55-69	UUSIUII
FIRST POINT/FIELD GO	Δ			00-09	

AUGUSTUS BRUNSON HARRIS JARRY McCARVILLE L. MOORE M. MOORE PETERS RODGERS WHALEN WRIGHT ADDITIONAL RIGHTS

SCHEDULE / TABLE OF CONTENTS / 2013 ROSTER / PLAYERS / ADMINISTRATION / MEDIA / 2012 SEASON / 2012 PLAYOFFS / HISTORY / RECORDS / PLAYOFFS / PRESEASON / OPPONENTS / WNBA / COMMUNITY

Tonya Edwards (layup)

## **LYNX DRAFT HISTORY**

#### All-Time College Roster

#### Includes Lynx players who have appeared on a regular-season roster through 2012

Alabama-1 (Navonda Moore), Arizona-1 (Adia Barnes), Arkansas State-1 (Sonia Tate), Boston College-2 (Amber Jacobs, Kathrin Ress), BYU-1 (Erin Thorn), Connecticut-5 (Svetlana Abrosimova, Charde Houston, Renee Montgomery, Maya Moore, Tamika Raymond), Drexel-1 (Gabriela Marginean), Duke-3 (Lindsey Harding, Georgia Schweitzer, Michele Van Gorp), Florida-1 (Vanessa Hayden-Johnson), Florida State-1 (Roneeka Hodges), Georgia-5 (Kiesha Brown, Teresa Edwards, Tasha Humphrey, Kelly Miller, Christi Thomas), Georgetown-1 (Rebekkah Brunson), George Washington-2 (Jesica Adair, Anna Montanana) Houston-1 (Chandi Jones), Kansas-2 (Angela Aycock, Lynn Pride), Kansas State-2 (Shanele Stires, Nicole Ohlde), Iowa-2 (Lindsey Meder, Crystal Smith), Louisiana State-1 (Seimone Augustus), Louisiana Tech-1 (Betty Lennox), The Master's College-1 (Erin Buescher), Michigan-1 (Stacey Thomas) Michigan State -1 (Kristen Rasmussen), Minnesota-1 (Lindsay Whalen), Mississippi State-1 (LaTova Thomas), Missouri-1 (Amanda Lassiter), New Mexico-1 (Jordan Adams), Notre Dame-2 (Jacqueline Batteast, Megan Duffy), North Carolina-2 (Rashanda McCants, LaToya Pringle), North Carolina State-2 (Tynesha Lewis, Tiffany Stansbury), Ohio State-1 (Katie Smith), Old Dominion-1 (Hamchetou Maiga-Ba, Penn State-2 (Angie Potthoff, Helen Darling), Purdue-1 (Stacey Lovelace-Tolbert), Rice-1 (Marla Brumfield), South Carolina-1 (Shaunzinski Gortman), Southern California-2 (Shay Murphy, Adrian Williams), Southern Mississippi-1 (Brandy Reed), St. Edward's-1 (Taj McWilliams-Franklin), Stanford-6 (Kristin Folkl, Kate Paye, Charmin Smith, Val Whiting-Raymond, Susan King Borchardt, Candice Wiggins), Tennessee-4 (Nicky Anosike, Tasha Butts, Tonya Edwards, Alexis Hornbuckle), Texas-1 (Andrea Lloyd Curry), Texas Tech-1 (Keitha Dickerson), Tulane-3 (Janell Burse, Grace Daley, Gwen Slaughter), UCLA-2 (Maylana Martin, Noelle Quinn), UC Santa Barbara-1 (Kristen Mann), Utah-1 (Shona Thorburn), Vanderbilt-1 (Sheri Sam), Virginia-2 (Monica Wright, Sharnee Zoll), Virginia Commonwealth-1 (Quanitra Hollingsworth), Wisconsin-1 (Tamara Moore), Xavier-1 (Amber Harris), Australia-3 (Trisha Fallon, Annie LaFleur, Kristi Harrower), Spain-1 (Nuria Martinez)

#### All-Time Numbers

#### Includes Lynx players who have appeared on a regular-season roster through 2012

- 1 Tasha Butts/Tynesha Lewis/Kathrin Ress/Jessica Adair
- 2 Susan King Borchardt/Kelly Miller
- 3 Brandy Reed/Shanele Stires/Nicole Ohlde
- 4 Grace Daley/Teresa Edwards/Christi Thomas
- 5 Andrea Lloyd Curry/Stacey Lovelace-Tolbert/Megan Duffy/Sharnee Zoll/ Roneeka Hodges/Erin Thorn
- 6 Amber Harris (also 11)
- 7 Kate Paye (also 14)
- 8 Kristi Harrower/Kiesha Brown/Rashanda McCants/Taj McWilliams-Franklin
- 9 Trisha Fallon/Stacey Thomas/Quanitra Hollingsworth
- 10 Sonja Tate (also 19)/Lindsey Meder/Shona Thorburn/Lindsey Harding
- 11 Erin Buescher/Nuria Martinez/Candice Wiggins/Amber Harris
- 12 Angela Aycock/Helen Darling/Anna Montanana
- 13 Tonya Edwards/Maylana Martin/Chandi Jones/Lindsay Whalen
- 14 Katie Smith (also 30)/Kate Paye (also 7)/Shay Murphy/Alexis Hornbuckle/ Devereaux Peters
- 15 Crystal Smith
- 19 Sonja Tate (also 10)
- 20 Tamika Raymond/Charde Houston (also 24)/Renee Montgomery/ Nuria Martinez (also 11)
- 21 Charmin Smith/Tamara Moore/Jacqueline Batteast/Nicky Anosike
- 22 Betty Lennox/Monica Wright
- 23 Georgia Schweitzer/Amber Jacobs/Maya Moore
- 24 Kristin Folkl/Amanda Lassiter/Charde Houston
- 25 Marla Brumfield/Svetlana Abrosimova
- 30 Katie Smith (also 14)/Anna DeForge
- 31 Michele Van Gorp

32 Adia Barnes/Shaunzinski Gortma/ LaToya Thomas/Rebekkah Brunson

**MEDIA GUIDE** 

- 33 Janell Burse/Seimone Augustus
- 34 Lynn Pride/Adrian Williams/Navonda Moore/Tasha Humphrey
- 35 Annie LaFleur

MINNESOTALYNX

- 40 Keitha Dickerson/Jordan Adams
- 42 Tiffany Stansbury
- 44 Angie Potthoff/Kristen Mann/Gabriela Marginean
- 45 Gwen Slaughter/Noelle Quinn
- 52 Val Whiting-Raymond/Kristen Rasmussen
- 55 Sheri Sam/Vanessa Hayden
- 99 Hamchetou Maiga-Ba

## **ALL-TIME TRANSACTIONS**

#### 1998

NNX FIFTEEN.

- SEPT. 15 The WNBA allocated the first player to the Minnesota entry: Stanford forward Kristin Folkl.
- NOV. 17 Hired Brian Agler as head coach and general manager
- DFC. 3 Hired Kelly Kramer and Heidi VanDerveer as assistant coaches.
- 1999
- APR. 6 Selected four players in the 1999 WNBA Expansion Draft: Forward **Brandy Reed** (Phoenix Mercury), guard **Kim** Williams (Utah Starzz), forward Octavia Blue (Los Angeles Sparks) and forward Adia Barnes (Sacramento Monarchs)
- MAY 3 The WNBA allocated forward Katie Smith to Minnesota.
- Selected five players in the 1999 WNBA Draft: Columbus MAY 4 Quest guard Tonva Edwards (first round, seventh overall). WNBL forward Trisha Fallon (second round, 19th overall), Columbus Quest forward Andrea Lloyd Curry (third round, 31st overall), Columbus Quest guard Sonja Tate (fourth\_round\_43rd overall) and Columbus Quest forward Angie Potthoff (fourth round, 49th overall).
- MAY 14 The WNBA allocated guard Jamie Redd, forward Carol Ann Shudlick, forward Charmin Smith, guard Itoro Umoh and forward DeMva Walker to Minnesota.
- MAY 17 Waived guard Jamie Redd and forward Carol Ann Shudlick
- MAY 19 Waived quard Itoro Umoh and forward DeMva Walker.
- MAY 21 Waived forward Octavia Blue.
- MAY 26 The WNBA allocated guard Annie LaFleur to Minnesota.
- JUNE 1 The WNBA allocated guard Shellev Sandie to Minnesota
- JUNE 8 Waived quard Kim Williams.
- JUNE 9 Waived guard Shelley Sandie.
- OCT. 27 Traded forward Adia Barnes, guard Tonya Edwards and forward Trisha Fallon to the Phoenix Mercury for center Marlies Askamp, forward Angela Aycock and guard Kristi
- DEC. 15 Seattle selected two Lynx players in the 2000 WNBA Expansion Draft forward Angela Avcock (third round 10th overall) and forward Charmin Smith (sixth round, 23rd overall).
- 2000
- FEB. 18 Traded forward Brandy Reed to the Phoenix Mercury for a first-round draft pick (fifth overall) in the 2000 WNBA
- APR. 14 Traded center Marlies Askamp to the Miami Sol for a firstround pick (10th overall), a second-round pick (24th overall) and a fourth-round pick (56th overall) in the 2000 WNBA Draft.
- APR. 25 Selected eight players in the 2000 WNBA Draft: Tulane guard Grace Daley (first round, fifth overall), Louisiana Tech guard Betty Lennox (first round, sixth overall), UCLA forward Maylana Martin (first round, 10th overall), Rice guard Marla Brumfield (second round, 22nd overall), Texas Tech forward Keitha Dickerson (second round) 24th overall), Oklahoma forward Phylesha Whaley (third round, 38th overall), St. Joseph's center Jana Lichnerova (fourth round, 54th overall) and Columbus Quest forward Shanele Stires (fourth round, 56th overall)

- The WNBA allocated center Marta DeSouza Sobral, for-AUG. 4 ward Dale Hodges, forward Elena Paparazzo, guard Kate Pave and guard Kim Smallwood to Minnesota.
- MAY 8 Waived forward Dale Hodges and center Jana Lich-

MAY 3

2001

- Waived center Marta DeSouza Sobral, forward Elena **MAY 11** Paparazzo, guard Kim Smallwood and forward Phylesha Whalev
- **MAY 28** Placed forward Angie Potthoff (plantar fasciitis, right foot) on the Injured List. JULY 1
- Placed forward Andrea Lloyd Curry (torn ACL, left knee) on the Injured List; activated forward Angie Potthoff from the Injured List.
- Placed guard Sonja Tate (osteoarthritis, right knee) on JULY 5 the Injured List; signed forward Angela Aycock to a seven-day contract
- JULY 19 Signed forward Angela Aycock for the remainder of the
- SEPT. 18 Traded guard Grace Daley to the New York Liberty for a first-round pick (12th overall) in the 2001 WNBA Draft.
- FEB. 20 Traded forward Kristin Folkl and a first-round draft pick (12th overall) in the 2001 WNBA Draft to the Portland Fire for forward Lynn Pride and center Michele Van Gorp.
- APR, 17 Traded guard Annie Burgess (formerly LaFleur) to the Washington Mystics for a second-round draft pick (28th overall) in the 2001 WNBA Draft.
- Selected five players in the 2001 WNBA Draft: Connecticut APR. 20 forward Svetlana Abrosimova (first round, seventh overall), The Master's College guard Erin Buescher (second round 23rd overall), Tulane center Janell Burse (second round, 28th overall), Florida guard Tombi Bell (third round, 39th overall) and Iowa State guard Megan Taylor (fourth round, 55th over-all); traded guard Marla Brumfield to the Miami Sol for the draft rights to guard Georgia Schweitzer (second round, 21st overall); acquired forward Val Whiting-Raymond from the Detroit Shock for a second-round pick (22nd overall) in the 2002 WNBA Draft
- APR. 25 Waived forward Angela Aycock.
- APR. 30 The WNBA allocated forward Jo Hill to Minnesota.
- MAY 7 Waived guard Tombi Bell and forward Angie Potthoff.
- **MAY 18** Placed guard Sonja Tate on the Suspended List.
- MAY 24 Waived forward Keitha Dickerson
- Waived guard Megan Taylor. MAY 25
- Waived forward Andrea Lloyd Curry and guard Sonja MAY 27 Tate; placed forward Jo Hill on the Suspended List; placed forward Svetlana Abrosimova (tarsal dislocation of the second metatarsal, left foot) and Shanele Stires (lower back strain) on the Injured List.
- JUNE 13 Placed guard Kristi Harrower (torn ACL and sprained MCL, left knee) on the Injured List; activated forward Shanele Stires from the Injured List; waived forward Jo Hill
- JUNE 21 Placed guard Betty Lennox (strained left hip capsule) on the Injured List; activated forward Svetlana Abrosimova from the Injured List.

- Placed forward Val Whiting-Raymond (sprained right ankle) on the Injured List; activated guard Betty Lennox from the Injured List
- AUG. 12 Placed forward Shanele Stires (plantar fasciitis, right foot) on the Injured List; activated forward Val Whiting-Raymond
- APR. 19 Selected three players in the 2002 WNBA Draft: Connecticut forward Tamika Williams (first round, six overall), lowa guard Lindsey Meder (third round, 38th overall) and Old Dominion guard Shárron Francis (fourth round, 54th overall): traded forward Erin Buescher and forward Maylana Martin to the Charlotte Sting for the draft rights to guard Shaunzinski Gortman (first round, ninth overall)
- APR. 25 The WNBA allocated the following players to Minnesota: forward ShaRae Mansfield; forward Lauri McIntosh, center Chana Perry and guard Sonja Tate.
- MAY 7 Waived quard Shárron Francis, forward ShaRae Mansfield and forward Lauri McIntosh.
- MAY 11 The WNBA allocated forward Angelina Wolvert to Minnesota
- MAY 12 Waived guard Kate Paye.

2002

- Waived forward Angelina Wolvert; placed guard Kristi Har-MAY 24 rower (left knee surgery) and guard Lindsey Meder (torn ACL right knee) on the Injured List: placed center Chana Perry on the Priority Assignment List; placed guard Sonja Tate on the Suspended List
- Placed center Michele Van Gorp (tendinitis, left ankle) on the Injured List; activated guard Kristi Harrower from JUNE 4 the Injured List.
- JUNE 11 Acquired guard Tamara Moore from the Miami Sol in exchange for guard Betty Lennox.
- JUNE 13 Acquired the Miami Sol's second-round selection in the 2003 WNBA Draft in exchange for a 2003 first-round draft pick, completing the Tamara Moore-Betty Lennox trade from June 11.
- JUNE 21 Placed forward Val Whiting-Raymond (lower back spasms) on the Injured List; activated center Michele Van Gorp from the Injured List.
- JUNE 25 Waived forward Val Whiting-Raymond.

2003

- JULY 16 Relieved Brian Agler of his duties as head coach, while retaining him as general manager; promoted assistant coach Heidi VanDerveer to head coach for the remainder of the 2002 WNBA season.
- JAN. 21 Named Suzie McConnell Serio head coach
- FFB. 21 Named Nancy Darsch assistant coach
- Selected forward Sheri Sam (Miami Sol) in the 2003 APR. 24 WNBA Dispersal Draft.
- APR. 25 Selected three players in the 2003 WNBA Draft: Georgia guard Teresa Edwards (second round, 14th overall) New Mexico center Jordan Adams (second round, 18th overall) and Drake center Carla Bennett (third round 29th overall); hired Carolyn Jenkins as an assistant coach
- APR. 30 Re-signed forward Lynn Pride; signed 2003 WNBA Draft nicks: center .lordan Adams and center Carla Bennett

AUGUSTUS BRUNSON HARRIS JARRY McCARVILLE L. MOORE M. MOORE PETERS RODGERS WHALEN WRIGHT ADDITIONAL RIGHTS SCHEDULE TABLE OF CONTENTS 2013 ROSTER PLAYERS ADMINISTRATION MEDIA 2012 SEASON 2012 PLAYOFFS HISTORY RECORDS PLAYOFFS PRESEASON OPPONENTS WNBA COMMUNITY

signed free agent Sonia Chase; forward Shanele Stires announced her retirement from the WNBA.

- Re-signed guard Katie Smith and guard Georgia Schweitzer; MAY 1 signed guard Teresa Edwards, a 2003 WNBA Draft pick; signed free agent forwards LaTonya Sims and forward Gwen Slaughter
- MAY 2 Signed free agent center Carolyn Moos.
- MAY 4 Re-signed forward Svetlana Abrosimova
- MAY 5 Signed forward Sheri Sam.

MINNESOTA LYNX

- MAY 7 Waived center Chana Perry (Suspended List), forward LaTonya Sims and guard Sonja Tate (Suspended List).
- **MAY 11** Re-signed center Janell Burse; waived center Carla ennett and guard Lindsey Meder.
- Re-signed center Michele Van Gorp; waived center Car-MAY 15 olvn Moos.
- MAY 16 Re-signed guard Kristi Harrower
- **MAY 19** Acquired a third round draft choice in the 2004 WNBA Draft from the Detroit Shock in exchange for guard Tamara Moore
- **MAY 20** Waived guard Sonia Chase and forward Gwen Slaugher
- **MAY 21** Placed guard Georgia Schweitzer (meniscal contusion, right knee) on the Injured List. JUNE 1 Placed forward Jordan Adams (strained lower back) on
- the Injured List; activated guard Georgia Schweitzer JULY 6
- Waived forward Lynn Pride; activated forward Jordan Adams
- 2004
- JAN. 6 Selected guard Helen Darling (Cleveland Rockers) in the 2004 WNBA Dispersal Draft.
- APR. 15 Traded center Janell Burse and forward Sheri Sam to the Seattle Storm for forward Amanda Lassiter and a first-round draft pick (sixth overall) in the 2004 WNBA Draft
- APR. 16 Re-signed forward Tamika Williams.
- APR. 17 Selected five players in the 2004 WNBA Draft: Kansas State forward Nicole Ohlde (first round, sixth overall), Florida center Vanessa Havden (first round, seventh overall), Tennessee guard Tasha Butts (second round, 20th overall), Boston College guard Amber Jacobs (third round, 33rd overall) and West Virginia guard Kate Bulger (third round, 38th overall).
- Signed 2004 WNBA Draft picks forward Nicole Ohlde, APR. 23 center Vanessa Hayden, guard Tasha Butts, guard Amber Jacobs and guard Kate Bulger; signed freeagent guard Chanel Wright-Green; guard Georgia Schweitzer announced her retirement from the WNBA
- APR. 24 Re-signed center Michele Van Gorp.
- APR. 27 Re-signed guard Katie Smith; signed guard Helen Darling; signed free agent forward Gwen Slaughter.
- MAY 6 Waived guard Chanel Wright-Green.
- Signed free-agent forward Stacey Lovelace-Tolbert. ΜΔΥ 7
- MAY 12 Waived forward Jordan Adams
- MAY 17 Waived guard Kate Bulger

- MAY 18 Waived guard Shaunzinski Gortman
- MAY 19 Claimed quard Nuria Martinez off waivers from Sacramento and placed her on the Injured List (strained hamstring); placed center Vanessa Hayden (fractured right ankle) on the Injured List; placed forward Svetlana Abrosimova on the Suspended List .

**MEDIA GUIDE** 

- MAY 28 Placed forward Gwen Slaughter on the Injured List; acivated center Vanessa Havden
- Waived forward Gwen Slaughter; placed center Michele Van .IIINE 7 Gorp (stress reaction, left foot) on the Injured List; activated forward Svetlana Abrosimova from the Suspended List.
- JULY 16 Transferred guard Nuria Martinez from the Injured List to the Suspended List.
- JULY 28 Placed guard Katie Smith (contusion to the lateral compartment of her right knee) on the Injured List; activated center Michele Van Gorp.
- Placed center Michele Van Gorp (stress fracture, left AUG. 31 foot) on the Injured List.

Signed free-agent guards Susan King Borchardt and Tamia

Selected three players in the 2005 WNBA Draft: Califor-

nia-Santa Barbara forward Kristen Mann (first round,

11th overall). Notre Dame forward Jacqueline Batteast

(second round, 17th overall) and Georgia guard Monique

Placed guards Susan King Borchardt (plantar fasciitis, left

foot) and Nuria Martinez (torn plantar fascia, left foot) on the

knee) on the Injured List; activated guard Susan King Bor-

left foot) on the Injured List; activated forward Jacque-

Waived guard Susan King Borchardt; placed forward

Kristen Mann (anterior tibialis tendinitis, left foot) on the

JUNE 11 Placed forward Jacqueline Batteast (hyperextended left

JUNE 22 Placed guard Susan King Borchardt (plantar fasciitis,

Injured List; activated guard Nuria Martinez.

Placed guard Nuria Martinez on the Suspended List.

Signed free-agent guard Tynesha Lewis to a seven-day

90

- AUG. 31 Signed free-agent forward Gwen Slaughter.
- MAR. 16 Signed free-agent center Petra Ujhelyi.

2005

APR 5

APR.6

**MAY 20** 

JULY 7

JULY 8

JULY 11

- Signed free-agent guard April McDivitt APR. 1
- Re-signed forward Svetlana Abrosimova APR.4

Bivins (third round, 37th overall)

MAY 12 Re-signed forward Stacey Lovelace; waived guard

APR. 11 Re-signed guard Kristi Harrower.

APR. 28 Waived guard Monique Bivins.

Tamia Williams.

MAY 13 Waived guard April McDivitt.

MAY 15 Waived center Petra Uihelvi

MAY 19 Waived guard Tasha Butts.

Iniured List.

chardt

line Batteast.

contract.

## **ALL-TIME TRANSACTIONS**

Waived forwards Alvine Mendeng and Tiffany Stansbury

Waived quard Crystal Smith: claimed quard Sharnee

Acquired forward LaToya Thomas from Detroit in ex-

Vogel and guard Caroline Williams.

Waived forward Tamara Bowie

Zoll off waivers from Los Angeles

change for guard Eshava Murphy.

MAY 12 Waived guard Brittney Vaughn

- Placed forward Jacqueline Batteast (hyperextended left knee) on the Injured List; activated forward Kristen Mann
- JULY 24 Signed guard Tynesha Lewis for the rest of the season.
- JULY 30 Traded guard Katie Smith and a 2006 second-round pick to the Detroit Shock for guards Chandi Jones and Stacey Thomas and a 2006 first-round pick.
- JULY 31 Placed guards Tynesha Lewis (plantar fasciitis, left foot) and Stacey Thomas (strained right hip flexor) on the Injured List: activated forward .lacqueline Batteast.
- Placed forward Jacqueline Batteast (hyperextended left AUG. 10 knee) on the Injured List; activated guard Tynesha Lewis

#### 2006

VNX FIFTEEN

- Signed free-agent forward Adrian Williams. FEB.1
- MAR. 2 Re-signed free-agent guard Tynesha Lewis matching an offer sheet tendered by Sacramento.
- Re-signed free-agent forward Tamika Williams. MAR. 7
- APR.5 Selected the following players in the 2006 WNBA Draft: Louisiana State guard Seimone Augustus (1st round, 1st overall), Utah guard Shona Thorburn (1st round, 7th overall) and Notre Dame guard Megan Duffy (3rd round, 31st overall).
- Acquired forward Ambrosia Anderson (2nd round, 17th APR.5 overall) and a 2nd-round selection in the 2007 WNBA Draft from Detroit in exchange for forward Jacqueline Batteast and a 2007 3rd-round choice. APR. 7 Signed guard Shona Thorburn.
- APR. 14 Signed forward Ambrosia Anderson. Signed free-agent forward Brittany Davis. APR. 17
- APR. 19 Signed guard Seimone Augustus
- APR. 21 Named Susan Yow assistant coach.
- APR. 23 Signed guard Megan Duffy.
- MAY 9 Waived forward Ambrosia Anderson.
- MAY 18 Waived forward Brittany Davis and guard Jess Strom.
- JULY 23 Announced the resignations of head coach Suzie McConnell Serio and assistant coach Susan Yow. Named Carolyn Jenkins interim head coach for the remainder of the season
- JULY 25 Named Jim Lewis assistant coach
- DFC. 23 Named Don Zierden head coach. Named Teresa Edwards, Carolyn Jenkins and Ed Prohofsky as assistant coaches.

#### 2007

- JAN. 8 Select forward/center Tangela Smith in the dispersal draft from the Charlotte Sting
- JAN. 12 Guard Tynesha Lewis announces her retirement.
- FFB, 14 Acquired a second round pick (23rd overall) in the 2007 WNBA Draft in exchange for Forward Adrian Williams.
- FEB. 21 Re-signed forward Svetlana Abrosimova to a one-year con-
- MAR. 28 Signed free-agent center Katryna Gaither.
- APR. 4 Acquired Lindsey Harding, the first pick in the 2007

- WNBA Draft, in exchange for forward/center Tangela
- MAY 8 Waived center Chine Kerr Selected four players in the 2007 WNBA Draft: UCLA guard

MAY 13

MAY 15

MAY 18

ILINE 22

2009

**JAN. 30** 

- Noelle Quinn (first round, fourth overall), USC guard Eshaya Murphy (second round, 15th overall), Stanford center Brooke Smith (second round, 23rd overall) and Boston College forward Kathrin Ress (second round, 24th overall).
- APR. 19 Signed free agent guard Navonda Moore to a contract.
- APR. 23 Signed guard Lindsev Harding.

Waived guard Chandi Jones.

Tiffany Stansbury

Smith

APR. 4

MAY 2

MAY 18

**MAY 25** 

AUG. 6

AUG.7

2008

JAN. 2

FFB. 6

FFB.7

FEB. 19

FEB. 21

MAR. 3

MAR. 28

APR.9

APR, 16

APR. 18

APR. 20

APR. 29

MAY 2

son

Vaughn

SCHEDULE / TABLE OF CONTENTS / 2013 ROSTER / PLAYERS / ADMINISTRATION / MEDIA / 2012 SEASON / 2012 PLAYOFFS

Draft

- APR. 26 Waived guard Megan Duffy and forward Brooke Smith. Signed free-agent guard Kiesha Brown.
- MAY 14 Waived forward Katryna Gaither and quard Shona Thor-

Waived guard Kiesha Brown; signed free-agent forward

Atlanta selected Kristen Mann in the 2008 Expansion

Placed forward Kathrin Ress on the Suspended List

Signed free-agent guard Megan Duffy

Named Julie Plank assistant coach

Named Jennifer Gillom assistant coach

Signed free-agent guard Anna DeForge.

MAR. 14 Acquired Kristen Rasmussen from Connecticut Sun in

MAR. 24 Signed free-agent guards Megan Vogel and Monique Mar-

exchange for forward Tamika Raymond.

Re-signed guard Navonda Moore

Re-signed center Nicole Ohlde.

MAR. 7 Signed free-agent guard Caroline Williams.

MAR. 14 Signed free-agent guard Ashlev Awkward.

MAB. 26 Signed free-agent forward Tamara Bowie

Re-signed guard Navonda Moore.

Signed free-agent forward Chloe Kerr.

Charde Houston (3rd round, 30th overall).

Re-signed free-agent center Vanessa Hayden-John-

Signed free-agent forward Alvine Mendeng, free-agent

center Marita Payne and free-agent guard Brittney

Crystal Smith off waivers from Houston; waived guard

Ashlev Awkward, center Marita Pavne, guard Megan

NOV. 18 Named .lim Petersen assistant coach

JUNE 26 Waived guard Sharnee Zoll.

DFC. 8 Selected guard Roneeka Hodges (4th overall) in the WNBA Dispersal Draft

MAY 16 Placed forward Kathrin Ress on the Suspended List.

- JAN. 9 Waived forward Kristen Rasmussen
- Aquired Guard Kelly Miller and Forward LaToya Pringle from the Phoenix Mercury in exchange for Forward Nicole Ohlde; Traded Center Vanessa Hayden-John son to the Los Angeles Sparks in exhange for Forward/Center Christi Thomas; Acquired the number nine and 15 overall picks in the 2009 WNBA Draft from the Washington Mystics in exchange for Guard Lindsay Harding, the 20th overall pick in the 2009 WNBA Draft and a second-round pick in the 2010 WNBA Draft.
- Drafted the following players in the 2009 WNBA Draft: APR. 9 Guard Renee Montgomery (1st round, 4th overall), center Quanitra Hollingsworth (1st round, 9th overall), forward Rashanda McCants (2nd round, 15th overall) and guard Emily Fox (3rd round, 30th overall).
- APR. 22 Waived guard Navonda Moore.
- MAY 5 In a three-way deal traded Noelle Quinn to Los Angeles in exchange for New York's 2010 first round pick and Raffaella Masciadri from the Sparks
- MAY 6 Renounced the rights to Kristi Harrower
- MAY 7 Signed restricted free-agent Roneeka Hodges.
- MAY 11 Signed Kamesha Hairston and Aisha Mohammed.
- MAY 30 Waived Kamesha Hairston and Aisha Mohammed
- Selected the following players in the 2008 WNBA Draft: JUNF 1 Signed Tve'sha Fluker Guard Candice Wiggins (1st round, 3rd overall), center Nicky Anosike (2nd round, 16th overall) and forward
  - JUNE 3 Announced that Don Zierden has stepped down as head coach and Ed Prohofsky as assistant coach: Named Jen Gillom new head coach
  - JUNE 4 Hired Jim Davis as assistant coach.
  - JUNE 6 Waived Anna DeForge, Tye'sha Fluker and Emily Fox.
  - JULY 17 Signed Tasha Humphrey; Waived Christi Thomas.
  - JULY 26 Signed Anna Montanana: Waived LaTova Pringle.
- Waived guard Monique Martin. DEC. 8 Named Cheryl Reeve head coach. Re-signed forward Tiffany Stansbury: claimed guard
  - DEC. 14 Selected Rebekkah Brunson in the Dispersal Draft involving former Sacramento Monarhcs players.

AUGUSTUS BRUNSON HARRIS JARRY McCARVILLE L. MOORE M. MOORE PETERS RODGERS WHALEN WRIGHT ADDITIONAL RIGHTS

#### JAN. 12 Acquired Lindsay Whalen and the No. 2 overall selection

2010

in the 2010 WNBA Draft from Connecticut in exchange for Renee Montgomery and the first overall choice in the 2010 WNBA Draft

MINNESOTALYNX

- FFB.9 Re-signed Seimone Augustus to a four-year contract
- FEB. 16 Withdrew qualifying offer to Tasha Humphrey
- FEB. 17 Signed free-agent forward Hamchetou Maiga-Ba.
- FEB. 19 Traded Roneeka Hodges to San Antonio in exchange for the right to swap second round picks in the 2011 WNBA
- Drafted the following players in the 2010 WNBA Draft: APR. 8 Guard Monica Wright (1st Round, 2nd Overall) and forward Gabriela Marginean (3rd Round, 26th Overall); Drafted Nebraska's Kelsey Griffin (3rd Overall), then traded her to Connecticut in exchange for 2011 First and Second Bound picks
- Signed guard Monica Wright and forward Gabriela APR. 14 Marginean.
- Signed guard Nuria Martinez. APR, 19
- APR. 21 Named Shelley Patterson Manager of Advanced Scouting and Player Development.
- APR. 22 Signed free-agent cetner Jessica Adair, free-agent forwards Ashley Ellis-Milan and Vanessa Gidden and free-agent guard Brittany McCoy.
- MAY 14 Placed Rehekkah Brunson on Suspended List
- MAY 24 Reinstrated Rebekkah Brunson from the Suspended List; Waived forard Gabriela Marginean
- Acquired guard/forward Alexis Hornbuckle from the JULY 26 Tulsa Shock in exchange for Rashanda McCants
- AUG. 3 Signed forward Kristen Mann: Waived guard Nuria Man tinez
- AUG. 12 Signed guard Lindsay Whalen to a multi-year contract extension
- AUG. 18 Placed center Nicky Anosike on the Suspended List: Re-signed center Jessica Adair

#### 2011

FFR. 1

Re-signed center Jessica Adair FEB. 18 Signed free-agent forward/center Taj McWilliams-

Franklin

- APR. 9 Acquired Washington's 2012 first-round pick in exchange for center Nicky Anosike
- Added five players in the 2011 WNBA Draft; Selected APR. 11 Maya Moore (1st overall), Amber Harris (4th overall) and Kachine Alexander (26th overall); traded the 13th overall selection (Jessica Breland) to New York in exchange for the 22nd overall pick (Angel Robinson) and New York's 2012 second-round pick: traded the 14th overall selection (Felicia Chester) to Atlanta in exchange for Rachel Jarry (18th overall pick) and Atlanta's 2012 second-round selection
- APR. 14 Signed forward Maya Moore
- APR. 15 Signed guard Angel Robinson
- APR. 20 Signed forward Amber Harris

- APR. 27 Signed guard Kachine Alexander
- MAY 12 Waived forward Hamchetou Maiga-Ba
- **MAY 27** Acquired the right to swap 3rd-round choices in the 2012 WNBA Draft From New York in exchange for center Quanitra Hollingsworth

**MEDIA GUIDE** 

- Waived Kachine Alexander and Angel Robinson. **MAY 27**
- SFPT. 1 Signed Rebekkah Brunson to a multi-year contract extension

#### JAN. 23 Re-signed center Taj McWilliams-Franklin.

JAN. 26 Re-signed center Jessica Adair

2012

- FFR. 2 Acquired Phoenix's 2013 second-round pick in exchange for guard Alexis Hornbuckle.
- FEB. 10 Re-signed guard Candice Wiggins
- FEB. 13 Signed free agent guard Erin Thorn.
- FFB. 28 Acquired Phoenix's 2012 second-round pick (18th overall) in exchange for forward Charde Houston and Minnesota's second-round pick (24th overall).
- APR. 16 Selected six players in the 2012 WNBA Draft, including: Devereaux Peters (3rd overall), Damiris Dantas (12th overall), Julie Wojta (18th overall), Kayla Standish (19th overall). Nika Baric (20th overall) and Jacki Gemelos (31st overall)
- APR. 21 Signed free agent Jasmine Lee
- APR. 23 Signed Julie Woita
- APR. 25 Signed free agent Porsche Poole
- APR. 27 Signed free agent Tavelyn James and Brittany Ray-
- APR. 29 Signed free agent Queralt Casas. Additionally, signed draft picks Devereaux Peters and Kavla Standish.
- MAY 3 Waived Porsche Poole.

.IIIIY 9

DFC.5

2013

MAR. 1

HISTORY RECORDS PLAYOFFS PRESEASON OPPONENTS WNBA COMMUNITY

MAY 6 Waived Tavelyn James, Jasmine Lee and Kayla Stan-

MAY 16 Waived guard Queralt Casas and forward Julie Woita.

Signed forward Julie Woita to a seven-day contract.

Re-signed head coach Cheryl Reeve to a multi-year con-

In three-team trade, traded Candice Wiggins to Tulsa in

exchange for forward/center Janel McCarville from New

91

York and Tulsa's 2014 second-round pick.

MAY 11 Waived guard Brittany Rayburn.

AUG. 17 Waived forward Julie Wojta

tract extension.

JAN. 11 Waived guard Erin Thorn.

FEB. 1 Re-signed center Jessica Adair.

FEB. 11 Signed guard/forward Rachel Jarry



#### APR. 1 Signed guard Jacki Gemelos.

NX FIFTE

- APR. 15 Selected four players in the 2013 WNBA Draft, including: Lindsey Moore (12th overall), Ta'Shauna Rodgers (14th overall), Janeesa Jeffery (24th overall) and Waltiea Rolle (36th overall).
- APR. 18 Signed free agent center Shawnice Wilson.
- APR. 24 Signed draft picks Ta'Shauna Rodgers (14th overall) and Janeesa Jeffery (24th overall).
- APR. 25 Signed first-round draft pck Lindsey Moore (12th overall).

AUGUSTUS BRUNSON HARRIS JARRY McCARVILLE L. MOORE M. MOORE PETERS RODGERS WHALEN WRIGHT ADDITIONAL RIGHTS

#### The WNBA announced that the league's Operating Com-APR. 22 mittee voted to add two expansion teams-to be operated by the Minnesota Timberwolves and Orlando Magic-for the 1999 season. The teams were granted upon the condition that they each secure pledges for at least 5,000 season tickets prior to Sept. 1.

- JUNE 22 The Minnesota WNBA entry announced it would donate \$1 from every paid ticket from the 1999 season to breast cancer research in Minnesota
- The Minnesota WNBA entry announced it surpassed 6,000 SEPT.1 season ticket deposits.
- SEPT. 15 The WNBA allocated the first player to the WNBA Minnesota entry: Stanford forward Kristin Folkl
- NOV. 17 Hired Brian Agler as head coach and general manager.
- DFC. 3 Hired Kelly Kramer and Heidi VanDerveer as assistant coaches
- DEC. 5 Minnesota Lynx name is unveiled along with the team's logo at the Burnsville (Minn.) Mall. The logo is a sharp-eyed Lynx growling over the WNBA multi-colored basketball. The Lynx logo shares the same blue, silver and green team colors as the Minnesota Timberwolves
- 1999

1998

VNX FIFTEEN

NNIN

- APR. 2 The Minnesota Lynx Blue Ribbon Committee, the Lynx' goodwill ambassadors, announced that the Allina Foundation and the Minnesota Department of Health's Breast and Cervical Cancer Control program would be the recipients of the team's fundraising efforts for breast cancer research.
- APR. 6 Selected four players in the 1999 WNBA Expansion Draft: forward Brandy Reed (Phoenix Mercury), guard Kim Williams (Utah Starzz), forward Octavia Blue (Los Angeles Sparks) and forward Adia Barnes (Sacramento Mon-
- Minnesota Lynx players Kristin Folkl and Kim Williams, along with Lynx broadcast members Lea B. Olsen and Michele Tafoya, unveil the team's home and away jerseys at the Minnesota Timberwolves game against the Detroit Pis-
- MAY 1 Single-game and exhibition game tickets go on sale. The Lynx announced broadcast teams and television schedules. Locally, Midwest Sports Channel will broadcast six games, while ESPN and Lifetime will each nationally broadcast one game. The MSC broadcast team is comprised of Lea B. Olsen and Michele Tafoya. KFAN-AM 1130 will be the radio home for all Lynx games, with Sean Grande serving as the team's broadcaster
- MAY 3 The WNBA allocated forward Katie Smith to Minnesota.
- Selected five players in the 1999 WNBA Draft: Columbus Quest MAY 4 guard Tonya Edwards (first round, seventh overall), WNBL forward Trisha Fallon (second round, 19th overall), Columbus Quest forward Andrea Lloyd Curry (third round, 31st overall), Columbus Quest guard Sonja Tate (fourth round. 43rd overall) and Columbus Quest forward Angie Potthoff (fourth round,
- MAY 10-11 Open team tryouts are held at Concordia University with more than 180 participants.
- **MAY 14** Training camp opens at the 98th Street Northwest Athletic Club.
- JUNE 4 The Lynx host the team's first WNBA contest as they play the Orlando Miracle in a preseason game at the Midwest Wireless

- Allina Hospitals & Clinics and the Minnesota Lynx hold the first "Great Baskethall Dribble " The event is a walk/dribble fundraiser through downtown Minneapolis with proceeds benefiting breast cancer research in Min-
- JUNE 12 The Lynx opened the 1999 WNBA regular season with a 68-51 victory over the Detroit Shock at Target Center. Guard Tonya Edwards scored the franchise's first points as 12,122 fans attended the first regular-season Lynx dame

Civic Center in Mankato, Minn, Orlando wins 80-76.

JUNE 5

JULY 14

2000

nesota

- JUNE 14 The Lynx defeat the Utah Starzz 78-54 at Target Center. With the victory, the Lynx become the first WNBA expansion team in history to start its inaugural season 2-0.
- JULY 8 Guard Tonva Edwards is named to the Western Conference team for the inaugural 1999 WNBA All-Star Game at New York's Madison Square Garden on July 14.
  - Guard Tonva Edwards scores seven points in 15 minutes at the inaugural 1999 WNBA All-Star Game at New York's Madison Square Garden

2001

AUG. 1

SEPT. 29 The Lvnx raised \$163.993 in 1999 for Minnesota breast cancer research foundations

OCT. 27 Minnesota's six-player trade with Phoenix is the biggest in WNBA history. The Lynx trade guard Tonya Edwards and forwards Adia Barnes and Trisha Fallon to the Mercury in exchange for center Marlies Askamp, forward Angela Aycock and guard Kristi Harrower

- DFC. 15 Seattle selected two Lvnx players in the 2000 WNBA Expansion Draft; forward Angela Avcock (third round, 10th overall) and forward Charmin Smith (sixth round, 23rd overall).
- APR. 25 Selected eight players in the 2000 WNBA Draft: Tulane quard Grace Daley (first round, fifth overall), Louisiana Tech guard Betty Lennox (first round, sixth overall). UCLA forward Maylana Martin (first round, 10th overall), Rice guard Marla Brumfield (second round, 22nd overall) Texas Tech forward Keitha Dickerson (second round 24th overall) Oklahoma forward Phylesha Whaley (third round, 38th overall). St. Joseph's center Jana Lichnerova (fourth round, 54th overall) and Columbus Quest forward Shanele Stires (fourth round, 56th overall).
- MAY 6 The Lynx host the Second Annual Allina Hospitals & Clinics/Minnesota Lynx "Great Basketball Dribble" in support of Sears WNBA Breast Health Awareness in downtown Minneanolis
- JUNE 19 Forward Katie Smith is named the WNBA Player of the Week for games played June 12-18. She led the Lynx to a 2-1 record and averaged 22.7 ppg and 3.7 rpg in 38.0 mpg. Smith becomes the first player in team history to garner WNBA Player of the Week honors
- JULY 12 Guard Betty Lennox and forward Katie Smith are named to the Western Conference team for the 2000 WNBA All-Star Game on July 17 at America West Arena in Phoenix. Lennox is the only rookie chosen to play in the game.
- Forward Katie Smith started (due to an injury to Cynthia JULY 17 Cooper) and played 18 minutes in the 2000 WNBA All-Star Game at America West Arena in Phoenix. Smith (two assists, two steals) became the first player in team history to start an All-Star Game. Guard Betty Lennox, the game's only rookie, scored three points and grabbed five rebounds in 13 minutes off the bench.

- JULY 29 Forward Katie Smith sank a three-pointer with 7:21 left in the first half at Washington, setting a WNBA single-season record for three-point field goals. She eclipsed New York forward Crystal Robinson's previous record of 76 three-pointers set in 1999 Smith finished the season with 88 three-point field goals. Head coach Brian Agler earned his 100th professional victory with the 87-85 win. Agler became the first coach to record 100 regular-season wins in U.S. women's professional basketball history. He posted a 72-18 record in twoplus seasons with the ABL's Columbus Quest (1996-97 1998-99).
- Guard Betty Lennox is named the 2000 WNBA Rookie AUG. 11 of the Year after receiving 59 of a possible 62 votes from a panel of sports writers and broadcasters. Lennox led all rookies with 16.9 ppg and topped the Lynx with 5.6
- AUG. 23 Guard Betty Lennox and forward Katie Smith are selected to the 2000 All-WNBA Second Team. Smith led Minnesota with 20.2 ppg, becoming only the fourth WNBA player to average 20-plus points in a season, and Lennox averaged 16.9 ppg.
- APR. 20 Selected five players in the 2001 WNBA Draft: Connecticut forward Svetlana Abrosimova (first round, seventh overall), The Master's College guard Erin Buescher (second round, 23rd overall) Tulane center Janell Burse (second round 28th overall), Florida guard **Tombi Bell** (third round, 39th overall) and Iowa State guard Megan Taylor (fourth round, 55th over-
- Allina Hospitals & Clinics and the Minnesota Lynx teamed MAY 5 up for the Third Annual "Great Basketball Dribble" to raise money for breast cancer research in the state of Minnesota. The Lynx garnered the highest enrollment in three years for the event with over 2,000 registrations.
- MAY 31 Minnesota defeated Portland 82-65 at the Rose Garden for the team's third consecutive opening night victory. Forward Katie Smith scored 31 points and became the 26th WNBA player to score 1.000 career points.
- JUNE 2 The Phoenix Mercury handed the Lynx their first loss in a home opener 89-80
- JUNF 4 Forward Katie Smith is named WNBA Player of the Week for the week of May 28 - June 3. She averaged a league-best 26.5 ppg, while shooting 82.0% (9-for-11) from three-point range
- JUNE 17 Forward Katie Smith joins Cynthia Cooper as the only players in WNBA history to reach the 40-point plateau in a game. She tallies 40 points at Detroit in a 71-63 Lynx victory Smith's 40 points represent 56.3% of the Lynx offense, the highest single-game ratio in league history.
- .IIII Y 8 Forward Katie Smith sets a WNBA single-game scoring record with a 46-point outburst at Los Angeles. Smith broke Cynthia Cooper's previous single-game record of 44 points. Smith finished the game 18-for-19 from the free throw line, second-best in league history. The Lynx lost to the Sparks 100-95 in overtime. The contest is the highest scoring game of the 2001 WNBA season and the third-highest combined total in league history.
- JULY 11 Forward Katie Smith is named to the Western Conference team for the 2001 WNBA All-Star Game on July 16 in Orlando, her second consecutive all-star selection.
  - Forward Katie Smith scored the 3,000th point of her professional career (ABL/WNBA) in a 68-63 victory at Phoenix Smith joined Utah forward Natalie Williams as only the second player in U.S. women's professional basketball history to eclipse 3,000 points. Smith scored 1,433 points as a member of the ABL's Columbus Quest.

AUG. 5 Forward Svetlana Abrosimova broke the Lynx franchise single-game rebound record with 15 rebounds versus Sacramento. Abrosimova topped Brandy Reed's previous team high of 13

MINNESOTA LYNX

- AUG. 8 Forwards Svetlana Abrosimova (12 points, 10 rebounds) and Katie Smith (27 points, 10 rebounds) each record a double-double at Portland. It marked the first time in team history that two players achieved a double-double in the same dame.
- Forward Katie Smith scored 22 points at Seattle to break AUG. 11 the WNBA single-season scoring record. Her 697 points eclipsed Cynthia Cooper's previous record of 686 points set in 1999
- AUG. 13 Forward Katie Smith scored 29 points at Houston and ended the year with a league-best 23.1 ppg. Smith set seven single-season league records: most points (739), highest scoring average (23.1 ppg), free throws made (246), free throws attempted (275), three-point field goals attempted (240), minutes played (1,234) and minutes per game (38.6 mpg)
- AUG. 30 Forward Katie Smith is selected to the 2001 All-WNBA First Team Smith received 280 points (second only to league MVP Lisa Leslie) by the media voting panel.
- NOV. 13 The Lynx are one of eight teams to participate in the inaugural WNBA Draft Lottery to determine the top three picks in the 2002 WNBA Draft. The Lynx retain the sixth overall selection in the draft. The team had 24 chances out of 1,000 (2.4%) to receive the first pick.

#### 2002

- Selected three players in the 2002 WNBA Draft: Connecticut **APR**, 19 forward Tamika Williams (first round, sixth overall), Iowa guard Lindsey Meder (third round, 38th overall) and Old Dominion guard Sharron Francis (fourth round, 54th overall).
- MAY 28 Minnesota tied a WNBA single-game record for fewest field goal attempts with 36 at Miami.
- .IUNF 4 Guard Katie Smith sank three three-point field goals at Seattle and passed Cynthia Cooper (232) into first place on the WNBA's career leaderboard for three-pointers
- Forward Svetlana Abrosimova scored 10 points at Los An .IUNF 21 geles, becoming the third Lynx player to eclipse 500 career
- Guard Katie Smith was named to USA Basketball's roster for IUNF 27 the 14th FIBA World Championships (Sept. 14-25) in Nanjing, China
- JUNE 29 Forward Tamika Williams set a franchise single-game record with 10 offensive rebounds at Phoenix. She also equaled a WNBA mark by grabbing eight offensive boards in a half (second)
- JULY 10 Guard Katie Smith scored 21 points against Portland, becoming the ninth player in WNBA history to crack the 2.000point plateau. Forward Tamika Williams broke the club single-season mark of 55 offensive boards (Brandy Reed 1999) with an offensive rebound vs. Portland. Guard Katie Smith was named to the Western Conference team for the 2002 WNBA All-Star Game on July 15 at the MCI Center in Washington, D.C.
- JULY 12 Guard Katie Smith scored 27 points at Detroit and surpassed Utah's Natalie Williams (3 461) atop the list of leading scorers in U.S. women's professional basketball history (ABL/WNBA).

JULY 13 Forward Lvnn Pride blocked two shots at Charlotte and surpassed Kristin Folkl as the franchise's all-time blocked shots leader (35)

**MEDIA GUIDE** 

- JULY 15 Guard Katie Smith scored four points in 11 minutes at the 2002 WNBA All-Star Game at the MCI Center in Washington, D.C., Smith's third consecutive All-Star Game appearance.
- **JULY 16** Relieved Brian Agler of his head coaching duties while retaining him as general manager. Promoted Heidi Van-**Derveer** to head coach for the remainder of the 2002 WNBA season.
- JULY 29 Forward Tamika Williams grabbed seven rebounds at Phoenix, surpassing Betty Lennox' single-season mark of 178 (2000)
- JULY 31 With a loss at Seattle (75-63), the Lvnx dropped a clubrecord 12 consecutive games away from Target Center. the fourth-longest road losing streak in league history.
- AUG. 2 Guard Katie Smith set a franchise single-game field goal percentage record with her 9-for-10 effort (90.0%) vs. Phoenix. Minnesota's 75-51 win (24 points) against Phoenix equaled the largest margin of victory in club history. The Lynx shot 65.5% (19-for-29) in the second half. setting the team record for the best-shooting half.
- AUG. 11 Guard Katie Smith played 35 minutes vs. Los Angeles and eclipsed the 4,500-minute mark in her WNBA career. The Fourth Annual Minnesota Lvnx "Great Basketball Dribble" presented by Park Nicollet, Jane Brattain Breast Center was held prior to the Lynx' game against Los Angeles. The 2002 GBD raised \$15,000 for breast cancer research in the state of Minnesota
- AUG. 13 Forward Tamika Williams grabbed six defensive rebounds in Houston, surpassing Svetlana Abrosimova's single-season club record of 131 set in 2001.
- AUG. 31 Guard Katie Smith is selected to the 2002 All-WNBA Second Team, her third consecutive all-league honor.
- SEPT. 25 Guard Katie Smith helped the United States finish with a 9-0 record and win the gold medal at the 14th FIBA Women's World Championships in Naniing, China, Guard Kristi Harrower won a bronze medal as a member of the Australian team at the World Championship.

#### 2003

- JAN. 21 Hired Suzie McConnell Serio as head coach.
- FEB. 21 Named Nancy Darsch assistant coach.
- 4PR. 24 Selected forward Sheri Sam (Miami Sol) in the 2003 WNBA Dispersal Draft.
- APR. 25 Selected three players in the 2003 WNBA Draft: Georgia guard Teresa Edwards (second round, 14th overall) New Mexico center Jordan Adams (second round, 18th overall) and Drake center Carla Bennett (third round, 29th overall); hired Carolyn Jenkins as an assistant coach
- JUNF 1 Minnesota posted its first-ever win over Houston with a 68-64 overtime triumph, ending a 13-game drought.
- .IUNE 10 Guard Katie Smith connected on a three-pointer with 3:43 to play in the first half at Los Angeles was the 300th of her WNBA career, making her the first player in league history to reach that milestone.
- .IUNE 14 Guard Katie Smith matched league records for three-pointers made in a game (seven) and a half (five, first half) at Seattle

JUNE 27 Guard Katie Smith recorded the 500th three-pointer of her U.S. professional career (ABL/WNBA) vs. Phoenix.

NNX FIFTEEN

NNIN

- JULY 1 Guard Katie Smith scored the 2,500th point of her WNBA career (in her 139th game) at Houston, the seventh player in league history to reach that plateau; only Cynthia Cooper (117 games) achieved 2,500 points faster.
- JULY 2 Guard Katie Smith was named to the Western Conference team for the 2003 WNBA All-Star Game on July 12 at Madison Square Garden in New York, her fourth consecutive selection.
- JULY 12 Guard Katie Smith played in her fourth straight WNBA All-Star Game in New York City, scoring two points in 15 minutes.
- JULY 16 Guard Katie Smith moved past Cynthia Cooper (2,601 points) into fifth place on the WNBA's all-time scoring chart vs. San Antonio.
- JULY 20 The Fifth Annual Minnesota Lynx "Great Basketball Dribble" was held following the Lynx' game against Seattle Storm. The 2003 GBD raised \$15,000 for breast cancer research in the state of Minnesota. In five years, the Lynx have helped raise over \$550,000 for breast cancer research.
- JULY 25 The Lynx set a franchise record for largest winning margin with an 81-54 triumph over San Antonio at Target Center.
- JULY 26 Guard Katie Smith became the first player in league history to reach the 350 career trey mark at Indiana.
- AUG. 2 Guard Katie Smith hit a game-winning basket with no time remaining vs. Seattle, marking just the third time in franchise history that the Lynx have won a game in the final five seconds – and the first at Target Center.
- AUG. 4 Guard Katie Smith went 0-for-2 from three-point range vs. Phoenix, snapping her WNBA-record string of 32 consecutive games with a made trey (dating to July 29, 2002 at Phoenix).
- AUG. 4 With a win over Phoenix, Minnesota recorded their club-record seventh straight victory at Target Center. The 11 home wins overall is the best single-season total in franchise history; Minnesota compiled 8-8 records in both 1999 and 2000.
- AUG. 4 The Lynx made all 20 of their free-throw attempts (including 18-for-18 in the second half) vs. Phoenix, equaling the fourthhighest single-game total without a miss in WNBA history.
- AUG. 9 Minnesota established a franchise record by winning its 16th game of the season at Sacramento (77-73).
- AUG. 14 Forward Sheri Sam became the 25th player in league history to score 2,000 points in her WNBA career (vs. Los Angeles).
- AUG. 20 With a 69-66 win at Phoenix, Minnesota clinched its firstever playoff berth. The Lynx also recorded their 18th victory of the season, the most wins in club history.
- AUG. 23 Forward Tamika Williams finished the regular season shooting 66.8%, a WNBA single-season record for FG percentage.
- AUG. 28 Minnesota won its first-ever WNBA Playoff game with a 74-72 win against the LA. Sparks at Target Center. Tamika Williams' steal and layury with 74 seconds remaining capped a monumental rally for the Lynx. The Lynx set a WNBA Playoff record for largest comeback after trailing by as many as 21 points.
- SEPT. 1 Minnesota falls to Los Angeles 74-64 at STAPLES Center and drops its best-of-three first-round playoff series to the Sparks (1-2).

APR. 17 Selected five players in the 2004 WNBA Draft: Kansas State forward Nicole Ohlde (first round, sixth overall), Florida center Vanessa Hayden (first round, seventh overall), Tennessee guard Tasha Butts (second round, 20th overall), Boston College guard Amber Jacobs (third round, 33rd overall) and West Virginia guard Kate Bulger (third round, and West Virginia guard Kate Bulger (third round,

38th overall)

2001

2005

JULY 9

- JUNE 5 Forward Tamika Williams shot a perfect 7-for-7 from the field in a 76-68 victory over the Phoenix Mercury, setting a franchise single-game record for most field goals without a miss (one shy of the WNBA mark).
- JUNE 11 Guard Katie Smith became the fastest player to reach 3,000 career points (167 games) with 14:13 left in the first half of a 69-55 loss at Los Angeles.
- JULY 3 Guard Katie Smith, the WNBA's career leader in three-pointers made and attempted, drilled her 400th three-pointer with 15:33 left in the second half of a 78-70 win over Detroit.
- JULY 9 Set a franchise record with the biggest regular-season comeback (down 20 with 6:30 remaining) in team history against Phoenix, winning the game 61-59 at Target Center.
- JULY 14 Defeated the Connecticut Sun 66-63 in front of a franchise-record crowd of 16,227 at Target Center.
- JULY 15 Center Nicole Ohlde blocked three shots against New York to bring her season total to 30 on the season and breaking the franchise single-season record set by Erin Buescher in
- JULY 22 Defeated the Connecticut Sun 68-52 at the Mohegan Sun Arena, setting a club record with their sixth consecutive win.
- SEPT. 7 Defeated Los Angeles at STAPLES Center 78-66 to clinch a second consecutive WNBA playoffs berth and tie a team record with 18 regular season victories. The win also tied a franchise record for single-season road victories.
- SEPT. 10 Defeated the Seattle Storm 64-61 in the regular-season home finale at Target Center, finishing the season with an 11-6 home record, tying the team record for most home wins in a season.
- **SEPT. 19** Lost to Sacramento in the regular season finale 72-63, but secured the No. 3 seed in the Western Conference Playoffs due to holding the tie-breaker advantage over the Monarchs.
- APR. 16 Selected three players in the 2005 WNBA Draft: UC-Santa Barbara forward Kristen Mann (first round, 11th overall), Notre Dame forward Jacqueline Batteast (second round, 17th overall) and Alabama guard Monique Bivins (third round, 37th overall).
- MAY 29 Lost to Sacramento in what was the 100th regular-season home game in franchise history.
- JUNE 3 Lost to Washington in what was the 100th regular-season road game in franchise history. In the game, the Lynx tied a franchise record as five players reached double-figures in scoring (Katie Smith-20, Stacey Lovelace-13, Svetlana Abrosimova-11, Nicole Ohlde-11, Vanessa Hayden-10).
- JUNE 4 Center Vanessa Hayden blocked six shots in a win over Charlotte, a franchise record.
  - Guard **Katie Smith** played in her fifth straight WNBA All-Star Game in Uncasville, Conn., scoring 16 points on 4-of-9 shooting.

- JULY 13 Guard Katie Smith scored the 5,000-point of her career, becoming the first player in the history of United States women's professional basketball to reach the plateau.
- JULY 17 Center Vanessa Hayden broke Nicole Ohlde's franchise single-season block record with her 46th block of the season. Hayden finished the season with 68.
- AUG. 7 Defeated Los Angeles 76-72 for the 100th regular-season win in franchise history.
- AUG. 9 Head Coach Suzie McConnell Serio won career game 49, moving past Brian Agler for the most coaching victories in franchise history.
- AUG. 16 Head Coach Suzie McConnell Serio became the 11th coach in league history to reach the 50-career win plateau as the Lynx defeated Houston.

#### 2006 -

- MAY 19 The Lynx opened the 2006 season with a 69-81 home loss to Connecticut. Seimone Augustus scored a teamhigh 21 points in her regular season debut and center Vanessa Hayden recorded her 100th career block.
- MAY 31 Minnesota scored a league-record 114 points in its first win of the 2006 WNBA campaign, defeating the Los Angeles Sparks by 43 points at Target Center. The final point spread tes the second-largest margin of victory in league history. They also set the WNBA record for points in a quarter with a 33-point explosion in the third and tied the league record for three-pointers made with 15. Seimone Augustus led a team-record sk Jynz players in double-figures with 26 points.
- JUNE 5 Guard Seimone Augustus was named WNBA Player of the Week for games played May 29-June 4. She averaged 25.7 ppg. for the week in leading the Lynx to a 2-1 record.
- June 11 The Lynx defeated Houston 75-62 for their third consecutive home win of the season. Their 13-point margin of victory was Minnesota's biggest win vs. the Comets. Forward Adrian Williams scored her 1500th career point.
- JUNE 14 Guard Seimone Augustus scored a career-high 32 points as the Lynx beat the Phoenix Mercury 94-82 at Target Center. The 94-point output is the second highest in team history.
- JUNE 28 Guard Svetlana Abrosimova played in the 150th game of her career in a 78-81 loss at Phoenix.
- JULY 8 Guard Seimone Augustus was named to the Western Conference team for the 2006 All-Star Game at Madison Square Garden
- JULY 9 In their last game before the All-Star Break, the Lynx rallied to beat the San Antonio Silver Stars 85-80 at home. The second-largest regular-season comeback in team history. Forward Tamika Williams reached 150 games for her career.
- JULY 12 Guard Seimone Augustus scored a team-high 16 points (7-11 FG) for the Western Conference in the 2006 WNBA All-Star Game at Madison Square Garden. Augustus is the fourth Lynx player to appear in the contest. The East won 98-82.
- JULY 16 Forward Nicole Ohlde grabbed her 500th career rebound in a 78-90 home loss to the Los Angeles Sparks.
- JULY 19 Guard Amber Jacobs scored a career-high 24 points on perfect shooting from the field (7-7) and the free-throw line (7-7) to lead the Lynx over the Chicago Sky 90-82. The Lynx annual Kid's Day game was the second-highest attendance in franchise history (14,793).
- JULY 22 Guard Seimone Augustus scored her 500th point in a loss to Sacramento. She became the second-fastest player

in WNBA history to reach the mark (23 games). Cynthia Cooper took 22 games in 2001.

JULY 25 Forward Nicole Ohlde scored her 1000th career point and center Vanessa Hayden tallied her 500th career point in a 70-62 win at Charlotte. The win was also Carolyn Jenkins' first as a head coach.

MINNESOTA LYNX

- AUG. 8 Forward Nicole Ohlde reached 100 games for her career in a 99-68 loss at Phoenix.
- AUG. 10 Guard Seimone Augustus scored 31 points in a 74-66 loss at Sacramento. It was the sixth time Augustus tallied 30+ points on the season, breaking Katie Smith's club record of five in 2001.
- AUG. 13 In the final regular season game, guard Seimone Augustus scored 11 points, bringing her season total to 744 and setting a new club record for points in a season. The previous high mark was set by Katie Smith who scored 739 points in 2001.
- AUG. 20 Seimone Augustus named 2006 WNBA Rookie of the Year with 34 of a possible 56 votes from a national panel of sportswriters and broadcasters to win the award and become the second Lynx player to garner the honor.
- DEC. 13 Hired Don Zierden as fifth head coach in Lynx history. Ed Prohofsky and Teresa Edwards hired as assistant coaches.
- 2007
- JAN. 8 Selected forward Tangela Smith (Charlotte Sting) in the 2007 WNBA Dispersal Draft.
- JAN. 12 Guard Tynesha Lewis retires.
- MAR. 6 Guard Seimone Augustus selected as a member of the 2007-08 USA Women's Senior National Team.
- APR. 5 Selected four players in the 2007 WNBA Draft: UCLA guard Noelle Quinn (1st round, 4th overall), USC guard Eshaya Murphy (2nd round, 15th overall), Stanford center Brooke Smith, (2nd round, 23rd overall) and Boston College forward Kathrin Ress (2nd round, 24th overall).
- APR. 5 Acquired Duke guard Lindsey Harding, the first-overall selection in the 2007 WNBA Draft, from the Phoenix Mercury in exchange for forward Tangela Smith.
- JUNE 3 The Lynx suffer a 78-72 loss at the Chicago Sky. It was Minnesota's 10th consecutive loss, a franchise-record losing streak that dates back to Aug. 8, 2006.
- JUNE 8 Guard Seimone Augustus set a WNBA record for fieldgoal accuracy when she made all 11 of her shots for 28 points in a 90-87 loss at the Los Angeles Sparks.
- JUNE 9 Minnesota falls, 90-76, at the Seattle Storm to fall to 1-9, which is the worst start to a season in franchise history.
- JUNE 16 Seimone Augustus becomes the second-fastest player in WNBA history to record 1,000 career points in an 83-58 win over Los Angeles. The feat was accomplished in 46 games, one more than Cynthia Cooper.
- JULY 9 Guard Seimone Augustus was named to the Western Conference team for the 2007 WNBA All-Star Game at Verizon Center in Washington, D.C.
- JULY 25 Lynx drop a 103-79 loss to the Phoenix Mercury at Target Center to match a franchise record 10th straight loss.
- AUG. 16 The Lynx made a season-high 13 three-pointers against the Detroit Shock, including a WNBA-record-setting 7-for-7 effort in the first quarter.

AUG. 19 Noelle Quinn handed out a franchise-record 14 assists as the Lynx closed out 2007 with an 81-55 victory over the San Antonio Silver Stars. With her 14 assists, Quinn also tied the franchise record for assists in a season (148), which was held by Teresa Edwards (2003). With her 14 points, Seimone Augustus closed out the season with a Lynx-record 769 points, which was also the second-highest mark in league history (Diana Taurasi, 860, 2006).

**MEDIA GUIDE** 

#### 2008 ------

- JAN. 2 Hired Julie Plank as assistant coach.
- FEB. 7 Hired Jennifer Gillom as assistant coach
- FEB. 19 Signed free-agent guard Anna DeForge.
- APR. 9 Selected guard Candice Wiggins (1st round, 3rd overall), center Nicky Anosike (2nd round, 16th overall) and forward Charde Houston (3rd round, 30th overall) in the 2008 WNBA Draft.
- MAY 18 The Lynx kicked off their 10th Anniversary Season in winning fashion, defeating the defending Eastern Conference champion Detroit Shock, 84-70.
- MAY 27 Minnesota exploded for 98 points in a win over Houston, the second-highest scoring output in franchise history. The win was just the third win in Houston in franchise history.
- MAY 29 The Lynx defeated the Chicago Sky 75- 69 to move to 3-0 on the season, the best in franchise history.
- MAY 31 USA Basketball named Seimone Augustus to Team USA that competed in the 2008 Summer Olympics in Beijing, China; The Lynx improved to 4-0 with a 94-83 win over the defending WNBA champion Phoenix.
- JUNE 3 Improved to 5-0 in defeating the expansion Atlanta Dream 85-81.
- JUNE 24 Anna DeForge became the 14th player in WNBA history to register 300 career three-pointers.
- JUNE 28 Seimone Augustus sat out the first game of her threeyear WNBA career vs. San Antonio due to a sprained toe on her right foot.
- JULY 9 Candice Wiggins was named the WNBA's Rookie of the Month for June.
- JULY 13 Assistant coach Jennifer Gillom joined the Women's Basketball Hall of Fame.
- JULY 17 Candice Wiggins tallied a season-high 27 points in a 96-88 loss at Houston. The 27 points also set a Lynx franchise record for individual single-game points off the bench.
- JULY 24 Minnesota recorded its sixth road victory of the season, defeating the Indiana Fever 84-80. The six road victories mark the highest total since the 2004 season (seven); Nicky Anosike tallied five steals on the night, upping her season total to 57, breaking the previous franchise single-season record set by Betty Lennox in 2000.
- JULY 27 Olympian Seimone Augustus eclipsed the 2,000-point barrier in the third quarter of a 92-84 overtime loss to

94

Los Angeles on a 15-foot jumper. Augustus needed only 90 games to reach the 2,000-point mark, becoming second fastest in WNBA history (Cynthia Cooper, 90 games) to do so.

- AUG. 23 Seimone Augustus captures the Gold Medal as Team USA defeats Australia 92-65 in the Gold Medal game at the 2008 Summer Olympics in Beijing, China. Augustus came off the bench in all eight games of the Olympics, where she totaled 63 points (7.9 ppg), 18 rebounds (2.3 rpg), 11 assists (1.4 apg), and four steals (0.5 spg) in 142 minutes of action (17.8 mpg) for the USA. She shot 27 for 88 from the floor (46.6 percent) and 9 for 11 from the free-throw line (81.8 percent).
- SEPT. 3 Nicky Anosike tallies a franchise record- tying 15 rebounds in a 103- 96 loss in Phoenix.
- SEPT. 12 Minnesota ended its most successful season in four years with a 96-70 defeat of the Washington Mystics. The 16-18 finish represents a six-win improvement over last season's squad.
- NOV. 18 Named Jim Petersen Assistant Coach.

#### 2009

NNX FIFTEEN

NNIN

- JAN. 30 Aquired Guard Kelly Miller and Forward LaToya Pringle from the Phoenix Mercury in exchange for Forward Nicole Ohlde; Traded Center Vanessa Hayden-Johnson to the Los Angeles Sparks in exhange for Forward/Center Christi Thomas; Acquired the number nine and 15 overall picks in the 2009 WNBA Draft from the Washington Mystics in exchange for Guard Lindsey Harding, the 20th overall pick in the 2009 WNBA Draft and a second-round pick in the 2010 WNBA Draft.
- APR. 9 Drafted the following players in the 2009 WNBA Draft: guard Renee Montgomery (1st round, 4th overall), center Quanitra Hollingsworth (1st round, 9th overall), forward Rashanda McCants (2nd round, 15th overall) and guard Emily Fox (3rd round, 30th overall).
- MAY 5 In a three-way deal, traded Noelle Quinn to Los Angeles in exchange for New York's 2010 first-round pick and Raffaella Masciadri from the Sparks.
- JUNE 3 Announced that Don Zierden has stepped down as head coach and Ed Prohofsky as assistant coach; Named Jen Gillom new head coach.
- JUNE 6 In Jennifer Gillom's head coaching debut, the Lynx defeated the Chicago Sky, 102-85 in the team's Home Opener. At the time, the 102 points were the second most in team history.
- JUNE 7 The Lynx hit on a team-record 63 percent of their shots en route to a 96-74 win a over the Indiana Fever at Conseco Fieldhouse. **Charde Houston** scored a career-high 23 points and the Lynx nearly broke a WNBA record with 60 first-half points.
- JUNE 10 Minnesota improved to 3-0 for the second consecutive year by defeating the Los Angeles Sparks at Target Cent er, 87-76. Seimone Augustus taillied 30 points and a career-high-tying 9 rebounds, while Nicky Anosike nearly posted a rare 5X5 game, recording 16 points, 6 rebounds, 5 assists, 5 blocks and 4 steals.
- JUNE 13 Head coach Jennifer Gillom inducted into the Women's Basketball Hall of Fame.
- JUNE 15 Seimone Augustus named WNBA Player of the Week.

JUNE 19 Announced that Seimone Augustus will undergoe season-ending surgery to repair a torn acl in her left knee.

Announced that Seimone Augustus underwent succes-

- JUNE 29 Candice Wiggins named WNBA Player of the Week.
- ful surgery to repair a torn acl in her left knee. JULY 20 The WNBA announced that Lynx second-year forwards Nicky Anosike and Charde Houston have been named to the Western Conference All-Star Team.
- JULY 25 In the ninth WNBA All-Star Game, held at Mohegan Sun Arena iin Uncasville, Conn., Lynx players Nicky Anosike and Charde Houston tallied 2 points, 5 rebounds, 3 steals and 16 points, 6 rebounds and 3 steals respectively.
- DEC. 8 Named Cheryl Reeve head coach.

JULY 7

2010

- DEC.14 Selected Rebekkah Brunson in the Dispersal Draft involving former Sacramento Monarhcs players.
- JAN. 12 Acquired Lindsay Whalen and the No. 2 overall selection in the 2010 WNBA Draft from Connecticut in exchange for Renee Montgomery and the first overall choice in

the 2010 WNBA Draft

- FEB. 9 Re-signed Seimone Augustus to a four-year contract
  - 17 Signed free-agent forward Hamchetou Maiga-Ba.
- MAR. 3 Lynx guards Lindsay Whalen and Candice Wiggins added to 2010-12 USA Basketball Women's National Team Roster.
- APR. 8 Drafted the following players in the 2010 WNBA Draft: guard Monica Wright (1st Round, 2nd Overall) and forward Gabriela Marginean (3rd Round, 26th Overall); Drafted Nebraska's Kelsey Griffin (3rd Overall), then traded her to Connecticut in exchange for 2011 first- and second-round picks.
- APR. 25 Announced that Seimone Augustus would be out indefinitely after unergoing surgery to remove benign fibroids; Announced Candice Wiggins would be out approximately four weeks because of a small meniscus tear in her right knee.
- APR. 28 Formally introduced Lindsay Whalen to the media via a press conference held at Target Center.
- MAY 14 Announced Opening Night roster; Placed Rebekkah Brunson on Suspended List MAY 15 Defeated Tulsa, 80-74, in the team's opening game.
- Charde Houston scored 21 points and had seven rebounds in the win MAY 16 In front of 9,985 fans (the largest opening-night crowd at
- Target Center since May 24, 2003), the Lynx lost their 2010 home opener to the Washington Mystics, 76-87. Rashanda McCants scored a career-high 18 points in the loss.
- JUNE 1 Monica Wright erupted for 32 points off the bench as the Lynx halted their five-game losing streak with a 92-82 victory over Phoenix. **Rebekkah Brunson** added 16 points and 15 rebounds as Minnesota improved to 2-5.
- JUNE 4 Lindsay Whalen's consecutive made free throw streak came to an end at 54 as the Lynx fell in Tulsa, 79-92. The 54 made free throws is the 2nd-longest such streak in WNBA history.
- JUNE 10 Seimone Augustus made her season debut for the Lynx,

- scoring 13 points as the Lynx fell to Phoenix, 88-99. It was Augustus' first contest in just under a year after tearing her acl and undergoing surgery to remove fibroids.
- JUNE 10 Lindsay Whalen dished out six assists at Phoenix, including the 1000th of her WNBA career with 3:17 to play in the 2nd quarter in Minnesota's 88-99 loss to the Mercury. She became the eighth player (3rd-youngest) in league history to register 1000+ assists.
- JUNE 18 Minnesota started a three-game winning streak by defeating the Tulsa Shock, 78-67 at Target Center. Seimone Augustus tailed 27 points in ther first game back at Target Center in over a year. Lindsay Whalen dished out a season-high 12 assists. Candice Wiggins tallied her 1,000th career point.
- JUNE 19 Candice Wiggins saw her club-record free throw steak end at 44. She also hit on a career-high five three-pointers as Minnesota completed the back-to-back sweep of Tulsa with a 92-78 win at BOK Center.
- JUNE 21 In just her second week back from injury, Seimone Augustus was named Western Conference Player of the Week, averaging 21.5 points per game over the week
- JUNE 22 Guard Candice Wiggins tears achilles tendon in left leg in Minnesota's 75-68 win at New York. The injury occurred with just eight seconds remaining in the game.
- JUNE 25 Candice Wiggins undergoes successful surgery to repair a torn achilles in left leg
- JULY 6 Lynx forward Rebekkah Brunson named to the All-Star Game as a WNBA Reserve
- JULY 9 Lynx guard Lindsay Whalen named as replacement for injured San Antonio guard Becky Hammon on WNBA Stars team
- JULY 24 The Lynx and Phoenix broke or equaled several team and league records in a PHO 127-124 double-overtime win, on July 24. The 251 points the two teams combined to score is the top single-game points total in WNBA history. Other Lynx team records set that night included: Points, game (124); Points, 1st quarter (34); Field Goals made (42); Field Goals attempted (95); Players scoring 10+ points (6).
- AUG. 1 Seimone Augustus became the second-faster player in WNBA history to 2,500 career points as the Lynx defeated Seattle, 72-71, at Target Center to snap the Storm's 13game winning streak.
- AUG.3 Lindsay Whalen's 27-point. 12-assist performance lifted the Lynx over Connecticut, 111-103 in OT. Whalen's effort marked the first 20+-point, 10+-assist effort in team history and the first of her career. Five Lynx player scored 15+ points.
- AUG. 9 The WNBA named Lindsay Whalen its Western Conference Player of the Week for games played through Aug. 8.
- AUG.12 Los Angeles' Tina Thompson's buzzer-beater lifted the Sparks over the Lynx, 78-77 at Target Center. Earlier in the day the Lynx announced the team has signed Lindsay Whalen to a multi-year contract extension.
- AUG. 23 Lynx forward Rebekkah Brunson finished the season with averages of 11.3 points and a career-high 10.3 rpg, becoming one of just eight players in league history to average a double-double over a full season; Lindsay Whalen finished the season with a career-high 184 assists, besting the previous single-season franchise record of 148 (Noelle Quinn and Teresa Edwards).
- for the Lynx, AUG. 29 Rebekkah Brunson named to the WNBA All-Defensive

#### Second Team.

MINNESOTA LYNX

- AUG. 31 Monica Wright named to the WNBA All-Rookie Team.
- SEPT. 21 Lindsay Whalen named to the 2010 USA Basketball Women's World Championship Team.
- OCT. 3 Lindsay Whalen and Team USA defeats the Czech Republic, 89-69 to win the 2010 Fiba World Championship for Women Gold Medal; in nine Tournament games, Whalen averages 5.9 points, 2.1 rebounds and 1.6 assists per game.
- NOV. 2 Minnesota wins the 2011 WNBA Draft Lottery; In addition to selecting first, the Lynx also receive the fourth overall selection in the 2011 WNBA Draft.

#### 2011

- FEB.18 Lynx sign six-time WNBA All-Star Taj McWilliams-Franklin.
- APR.9 Lynx acquire Washington's 2012 first-round pick in exchange for center Nicky Anosike.
- APR. 11 Added five players in the 2011 WNBA Draft: Selected Maya Moore (1st overall), Amber Harris (4th overall) and Kachine Alexander (26th overall), traded the 13th overall selection (Jessica Breland) to New York in exchange for the 22nd overall pick (Angel Robinson) and New York's 2012 second-round pick; traded the 14th overall selection (Felicia Chester) to Atlanta in exchange for Rachel Jarry (18th overall pick) and Atlanta's 2012 second-round selection.
- APR. 14 Signed Maya Moore.
- APR. 20 Signed Amber Harris.
- JUNE 13 Forward Rebekkah Brunson named the Western Conference Player of the Week. Brunson averaged 14.8 points and 14.0 rebounds en route to four consecutive double-doubles as the Lynx went 3-1.
- JUNE 19 Rebekkah Brunson posted her sixth consecutive double-double, matching the WNBA record for consecutive double-doubles to start a season set by Lisa Leslie (2003) and Candace Parker (2010). The performance also broke Nicky Anosike's franchise record of 18 double-doubles.
- JULY 6 Forward Rebekkah Brunson named the Western Conference Player of the Month for June, marking the first time in franchise history a Lynx player has earned the honor.
- JULY 13 Center Taj McWilliams-Franklin surpassed the 12,000minute mark for her career, becoming just the fifth player in WNBA history to reach that milestone (Tina Thompson, Katle Smith, Vickie Johnson, Tangela Smith).
- JULY 18 Lynx forward **Rebekkah Brunson** named the Western Conference Player of the Week for games played from July 11-17, her second such honor of the season.
- JULY 23 Lynx players Seimone Augustus, Rebekkah Brunson, Maya Moore and Lindsay Whalen represented the Lynx in the 2011 WNBA All-Star game, marking the fifth time in league history a team has had four or more representatives in an All-Star game.
- JULY 25 For the second consecutive week, a Lynx player was named the Western Conference Player of the Week, this time with **Seimone Augustus** earning the honors.

AUG. 2 Lynx guard Seimone Augustus named the Western Conference Player of the Month, averaging 19.0 points on 54.9% shooting as the Lynx went 7-1. Lynx forward Maya Moore was also named the WNBA's Rookie of the Month

**MEDIA GUIDE** 

- AUG. 7 With a 84-78 victory over the Sparks, Minnesota won its ninth consecutive game, setting a new franchise record for consecutive wins in a season. The win also marked its fifth consecutive road win, also a new franchise record.
- AUG. 9 Lynx guards Seimone Augustus and Lindsay Whalen each surpassed the 3,000-point mark for their careers during a game in Phoenix, becoming the first pair of teammates in WNBA history to surpass the mark during the same game. The game was Augustus' 151 st of her career, matching Diana Taurasi for the fastest pace in WNBA history to reach the 3,000 point mark. With the milestone, Whalen became just the sixth player in WNBA history to record 3,000 points, 1,000 rebounds and 1,000 assists in a career.
- AUG. 9 Rookie Maya Moore went a perfect 6-for-6 from threepoint range, matching a WNBA record for most threepointers made in a game without a miss.
- AUG. 20 With a win over Los Angeles, Minnesota clinched its third playoff berth in franchise history. The game was its 26th of the season, the earliest the Lynx have ever clinched a playoff berth.
- AUG. 23 Center Taj McWilliams-Franklin appeared in her 400th career game, becoming just the sixth player in WNBA history to reach the milestone (Vickie Johnson, Ticha Penicheiro, Katie Smith, Tangela Smith, Tina Thompson).
- AUG. 29 Guard Seimone Augustus was named the Western Conference Player of the Week for games played from August 22-28, her third such honor of the season.
- SEPT. 1 Guard Lindsay Whalen was named the Western Conference Player of the Month for August, the third difference Lynx player to earn the honor this season. Rookie Maya Moore was named the WNBA's Rookie of the Month for the second consecutive month.
- SEPT. 1 Signed forward Rebekkah Brunson to a multi-year contract extension.
- SEPT. 8 With a 20 point, 10 assist performance, guard Lindsay Whalen became the first player in WNBA history to record zero turnovers while totaling at least 20 points and 10 assists. Her game was the second 10/10 effort of her career and the second in franchise history.
- SEPT. 8 Minnesota won their 14th game at home, setting a franchise record for home wins in a season.
- SEPT. 11 With a regular-season ending victory over the Mercury, Minnesota became just the sixth team in league history to win at least 27 games in a season. The win also marked the team's 13th road win of the season, a new franchise record.
- SEPT. 13 Lindsay Whalen named the 2011 WNBA Peak Performer for assists. Whalen led the WNBA with in both assists (199) and assists per game (5.9) during the 2011 regular season.
- SEPT. 16 Coach Cheryl Reeve named the 2011 WNBA Coach of the Year, becoming the second coach in franchise history to receive the honor (Suzie McConnell Serio, 2004).

95

- SEPT. 16 Rookie Maya Moore named the 2011 WNBA Rookie of the Year, becoming the third Rookie of the Year in franchise history (Betty Lennox, 2004; Seimone Augustus, 2006). Moore Ied all rookies in points (13.2) while ranking second in rebounds (4.6) and third in assists (2.6).
- SEPT. 20 The Lynx won their first playoff series in franchise history, defeating the San Antonio Silver Stars 2-1 in the Western Conference Semi-Finals.
- SEPT. 25 Minnesota reached their first ever WNBA Finals, sweeping the Phoenix Mercury in the Western Conference Finals 2-0.
- SEPT. 29 Forward Rebekkah Brunson named to the 2011 WNBA All-Defensive First Team.
- OCT. 5 Guard Seimone Augustus scored a single-game franchise postseason high 36 points on 11-of-14 shooting to lead the Lynx to a 101-95 victory.
- OCT. 7 Won the first WNBA Title in franchise history, sweeping the Atlanta Dream 3-0. Guard Seimone Augustus was named the 2011 WNBA Finals Most Valuable Player, averaging 24.7 points per game in her first finals appearance.
- OCT. 11 15,000 fans came out to congratulate the Lynx during their Championship Parade on Nicollet Avenue. 4,500 fans followed the Lynx into Target Center afterward for a Championship Celebration.

#### 2012

YNX FIFTEE

- JAN. 23 Re-signed center Taj McWilliams-Franklin
- JAN. 26 Re-signed center Jessica Adair.
- FEB. 2 Acquired Phoenix's 2013 second-round draft pick in exchange for guard Alexis Hornbuckle.
- FEB. 8 Re-signed guard Candice Wiggins
- FEB. 13 Signed free agent guard Erin Thorn.
- FEB. 28 Acquired Phoenix's 2012 second-round pick (18th overall) in exchange for forward Charde Houston and Minnesota's second-round pick (24th overall).
- APR. 16 Selected six players in the 2012 WNBA Draft, including: Devereaux Peters (3rd overall), Damiris Dantas (12th overall), Julie Wojta (18th overall), Kayla Standish (19th overall), Nika Baric (20th overall) and Jacki Gemelos (31st overall).
- MAY 20 A sellout crowd of 12,611 fans attended the season opener against Phoenix to see the team receive their 2012 WNBA Championship rings prior to the game. The crowd was the largest for a home opener in franchise history.
- MAY 20 Minnesota defeated the Mercury 105-83, setting a new franchise single-game record with 44 field goals and 58 points in the paint, while the team's 105 points matched the WNBA record for most points in an opener (Sacramento, 2006).
- MAY 30 Lindsay Whalen scored 11 points, including the game winning basket with :01.0 remaining to give Minnesota a 79-77 victory over Washington, the sixth buzzer beater in franchise history.
- JUNE 1 The Lynx defeated the Sun 85-72 in Connecticut, its first win at Mohegan Sun Arena since July 22, 2004.
- JUNE 6 Minnesota recorded its 200th regular-season victory with a 79-55 win over the Seattle Storm.

- JUNE 6 Taj McWilliams-Franklin went 8-for-8 from the floor against Seattle, matching the second-best "perfect night" in franchise history.
- JUNE 9
   Minnesota shot 56.7% from the floor, its WNBA-record fifth consecutive 50%+ shooting performance of the season.

   JUNE 15
   The Lynx defeated the Mercury 78-60 in Phoenix, its franchise record 10th consecutive road win, dating from Aug.
- 2011 to June 15, 2012. The streak was the third longest road winning streak in WNBA history.
   JUNE 15 Minnesota's win over Phoenix was also its tenth consecutive to start the season, becoming the first team in
- WNBA history to open a season 10-0. JUNE 15 The win also was Minnesota's 13th consecutive, dating back to Sept. 4, 2011. The streak matched the third longest winning streak in WNBA history.
- JUNE 21 The 32-point victory over the New York Liberty (102-70) represents the second largest margin of victory in franchise history. Previously, the Lynx beat Los Angeles 114-71 on May 31, 2006 at Target Center.
- JUNE 27 With a 96-80 win over Phoenix, Minnesota became only the second team in WNBA history to begin a season 13-
- JUNE 27 Seimone Augustus made her eighth consecutive threepoint during the game against Phoenix, tying the club record set by Svetlana Abrosimova in 2005.
- JULY 9 Signed forward Julie Wojta to a seven-day contract.
- JULY 10 Minnesota shot 69.5% from the floor against Tulsa, setting a new WNBA record for single-game field goal percentage. The game also marked the highest two-team field goal percentage in WNBA history, with Minnesota and Tulsa combining to shot 68.5%.
- JULY 12 A sellout crowd of 15,318 fans showed up for Minnesota's annual camp day game, the second largest crowd in franchise history.
- JULY 12 Maya Moore scored 28 points against the Tulsa, including setting a new franchise record for points in a quarter with 19 in the second frame. Moore finished the game 11-of-12 from the free throw line, establishing career highs in both free throws made and attempted.
- AUG. 11 Lynx Olympians Seimone Augustus, Maya Moore and Lindsay Whalen help lead Team USA to its fifth consecutive Olympic gold medal.
- AUG. 17 Waived guard/forward Julie Wojta.
- AUG. 19 Lindsay Whalen dished out four assists, surpassing Katie Smith to become the all-time franchise leader in assists.
- AUG. 19 Minnesota held Tulsa to just 20 second half points, the lowest total for an opponent in any half against the Lynx since 2005. The win over Tulsa clinched Minnesota's second consecutive playoff spot.
- AUG. 20 Maya Moore was named Western Conference Player of the Week for games played Aug. 16 through Aug. 19, the first such honor of her career.
- AUG. 21 Minnesota recorded 27 assists against the Seattle Storm, setting a new WNBA record for most consecutive games with 20+ assists (Phoenix put together six in a row on three occasions). The streak began for the Lynx on July 5 at Los Angeles.
- AUG. 23 The WNBA announced that Maya Moore remained the league's most popular selling jersey for the second con-

- secutive year, while Minnesota remained the league's top selling merchandise.
- AUG. 28 Minnesota became the first team in the league to reach the 20-win plateau.
- AUG. 28 Minnesota grabbed a cub-record 52 boards against San Antonio, finishing with a +21 rebounding advantage, the third 20+ margin in franchise history. In the game, Taj McWilliams-Franklin surpassed Volanda Griffith to become the WNBA all-time leader in offensive rebounds. Rebekkah Brunson also grabbed a franchise record and career-high with 20 rebounds, becoming the 15th player in WDBA history to grab 20+ boards in a game.
- AUG. 31 Seimone Augustus matched a career-high with nine rebounds in a win over Tulsa.
- SEPT. 4 Augustus drained a career-high six three-pointers leading to 23 points in a win over Los Angeles, surpassing Katie Smith (3,605) as the leading scorer in franchise history.
- SEPT. 4 Maya Moore swiped a career-high seven steals, matching a franchise record for steals in a game.
- SEPT. 7 Minnesota came back from 25 points down against Atlanta, setting a new franchise record and matching the WNBA record for largest comeback in league history (Detroit 2005)
- SEPT. 7 Maya Moore grabbed a career-high 12 rebounds, posting her sixth double-double of the season.
- SEPT. 7 Rebekkah Brunson grabbed a career-high 10 offensive rebounds against Atlanta.
- SEPT. 9 Lindsay Whalen handed out the 1,500th assist of her career, the fourth player in WNBA history to reach the plateau.
- SEPT. 10 Maya Moore was named the Western Conference Player of the Week, her second such honor of the season. During the week, Moore averaged 21.3 points, 11.0 rebounds, 4.0 steals and 3.3 steals per game.
- SEPT. 14 Lindsay Whalen hit a fade-away jumper with 1.6 seconds remaining to give Minnesota a 66-64 win over Indiana, marking her second buzzer beater of the season and seventh in franchise history.
- SEPT. 14 Taj McWilliams-Franklin grabbed five rebounds, including the 3000th of her career, in Minnesota's win over Indiana.
- SEPT. 17 Maya Moore scored a career-high 29 points in a win against Indiana, including matching a WNBA-record with three-pointers in a quarter by draining five treys in the third frame.
- SEPT. 20 Taj McWilliams-Franklin surpassed the 5000-point plateau for her career to become just the second player in league history to record 5000 points and 3000 rebounds in a career.
- SEPT. 23 Maya Moore scored 11 points, surpassing the 1000point plateau in her career.
- SEPT. 23 Despite losing to San Antonio, Minnesota finished the regular season matching a franchise record with 27 wins. The Lynx finished the season setting new WNBA records in rebounding margin (+6.9) and assists per game (20.8).
- SEPT. 23 Minnesota finished the regular season shooting .4729 percent from the floor, the second highest field goal percentage in WNBA history (.4733 by Phoenix in 2010).
- SEPT. 24 Lindsay Whalen was named the WNBA Peak Performer

for assists, the second consecutive year she has earned the honor. Whalen finished the year averaging a leaguebest 5.39 assists per game

MINNESOTA LY

**MEDIA GUIDE** 

- OCT. 2 Behind a game-high 21 points from Seimone Augustus, the Lynx finish off a 2-1 series win over the Seattle Storm to advance to the Western Conference Finals for the second consecutive season.
- OCT. 7 Augustus leads the Lynx with 21 points in Game 2 of the Western Conference Finals to help Minnesota sweep the Sparks.
- OCT. 17 Trailing by seven after one, Minnesota outscores the Fever by 19 over the next three quarters to even the WNBA Finals at 1-1. Augustus scored a team-high 27, while Maya Moore added 23.
- OCT. 21 Despite 22 points from Lindsay Whalen, Indiana defeats Minnesota 87-78 to close out the WNBA Finals, 3-1.
- DEC. 5 Re-signed head coach Cheryl Reeve to a multi-year contract extension.

#### 2013

- MAR.1 In three-team trade, traded Candice Wiggins to Tulsa in exchange for forward/center Janel McCarville from New York and Tulsa's 2014 second-round pick.
- APR. 15 Selected four players in the 2013 WNBA Draft, including: Lindsey Moore (12th overall), Ta'Shauna Rodgers (14th overall), Janeesa Jeffery (24th overall) and Waltiea Rolle (36th overall).

AUGUSTUS BRUNSON HARRIS JARRY McCARVILLE L. MOORE M. <u>MOORE PETERS RODGERS WHALEN WRIGHT ADDITIONAL RIGHTS</u>

## MINNESOTA LYNX MEDIA GUIDE



A record 16,227 fans showed up to watch Lindsay Whalen's return to Minnesota as a member of the Connecticut Sun on July 14, 2004. The game was Whalen's first game back in Minnesota since leading the Minnesota Golden Gophers to the Final Four.

AUGUSTUS BRUNSON HARRIS JARRY McCARVILLE L. MOORE M. MOORE PETERS RODGERS WHALEN WRIGHT ADDITIONAL RIGHTS



# FSOTA **MEDIA GUIDE**

## INDIVIDUAL RECORDS

2007

2007

@ Los Angeles, 7/8/01 (0T)

vs. Tulsa (2nd), 7/12/12

vs. Connecticut, 8/3/10

@ Sacramento, 7/29/07

vs. Seattle (2nd), 6/14/06;

vs. San Antonio, 8/28/12

6/6/09 to 6/7/09

vs. New York, 6/24/06

@ Phoenix (2nd), 7/29/99;

@ New York (2nd), 7/30/06

@ Houston (3rd), 7/12/07

vs. Utah, 5/25/02; vs. Detroit, 8/23/03

2006

@ Sacramento (2nd), 7/29/07 vs. Seattle (3rd), 8/7/07

vs. Los Angeles (2nd), 6/3/00

#### **MOST POINTS**

Season:	769	Seimone Augustus
Game:	46	Katie Smith
Half:	29	Katie Smith
Quarter:	19	Maya Moore
Overtime:	10	Lindsay Whalen

#### MOST FIELD GOALS MADE

Season:	296	Seimone Augustus
Game:	16	Seimone Augustus
Half:	9	Seimone Augustus
		Seimone Augustus
Quarter:	7	Svetlana Abrosimova
Overtime:	3	Most recently: Lindsay Whalen

#### MOST CONSECUTIVE FIELD GOALS MADE

#### 13 Charde Houston

#### **MOST FIELD GOALS ATTEMPTED**

Season:	620	Seimone Augustus
Game:	28	Seimone Augustus
Half:	17	Brandy Reed
		Seimone Augustus
Quarter:	10	Most recently: Seimone Augustus
Overtime:	6	Betty Lennox
		Svetlana Abrosimova

#### **HIGHEST FIELD-GOAL PERCENTAGE**

Season:	.668	(129-193) Tamika Williams	2003
Game:	1.000	(11-11) Seimone Augustus	@ Los Angeles, 6/8/07
Half:	1.000	(8-8) Most recently: Lindsay Whalen	vs. Washington (1st), 8/30/11
Quarter:	1.000	(6-6) Lindsay Whalen	@ Connecticut (2nd), 8/16/11;
		(6-6) Maya Moore	vs. San Antonio (2nd), 6/3/12

#### MOST THREE-POINT FIELD GOALS MADE

Season:	88	Katie Smith	2000
Game:	7	Katie Smith	@ Seattle, 6/14/03
Half:	5	Most recently: Maya Moore	vs. Indiana (2nd), 9/17/12
Quarter:	5	Maya Moore	vs. Indiana (3rd), 9/17/12
Overtime:	2	Lindsay Whalen	vs. San Antonio, 8/28/12

#### MOST CONSECUTIVE THREE-POINT FIELD GOALS MADE

8	Svetlana Abrosimova	6/30/05 to 7/15/05;
	Seimone Augustus	6/17/12 to 6/27/12

#### MOST CONSECUTIVE GAMES WITH A THREE-POINT FIELD GOAL

32 Katie Smith 7/31/02 to 8/2/03	32	Katie Smith	7/31/02 to 8/2/03
----------------------------------	----	-------------	-------------------

#### MOST THREE-POINT FIELD GOALS ATTEMPTED

Season:	240	Katie Smith
Game:	13	Katie Smith
		Anna DeForge
Half:	9	Most recently: Candice Wiggins
Quarter:	9	Amber Jacobs

#### HIGHEST THREE-POINT FIELD-GOAL PERCENTAGE

Season:	.446	(45-101) Svetlana Abrosimova
Game:	1.000	(6-6) Maya Moore

#### MOST FREE THROWS MADE

Season:	246	Katie Smith	
Game:	18	Katie Smith	
Half:	12	Katie Smith	
		Seimone Augustus	
Quarter:	9	Most recently: Lindsay Whalen	
Overtime:	6	Lindsay Whalen	

#### MOST CONSECUTIVE FREE THROWS MADE

44 Candice Wiggins

#### MOST FREE THROWS ATTEMPTED

Season:	275	Katie Smith
Game:	19	Katie Smith
Half:	14	Katie Smith
Quarter:	10	Most recently: Lindsay Whalen
Overtime:	6	Rebekkah Brunson
		Lindsay Whalen

#### **HIGHEST FREE-THROW PERCENTAGE**

Season:	.899	(98-109) Katie Smith
Game:	1.000	(13-13) Seimone Augustus

2001 vs. Los Angeles, 6/3/00: @ Phoenix, 9/3/08 @ Los Angeles (1st), 8/19/09 vs. Phoenix (4th), 7/3/07

2007 @ Phoenix, 8/9/11

2001 @ Los Angeles, 7/8/01 (0T) @ Miami (2nd), 6/10/00: @ Sacramento (2nd), 8/10/06 vs. San Antonio (4th), 8/15/10 vs. Connecticut, 8/3/10

9/9/09 to 6/22/10

2	001
0	Los Angeles, 7/8/01 (0T)
0	Miami (2nd), 6/10/00
v	s. San Antonio (4th), 8/15/10
v	s. Phoenix (2nd), 7/24/10
v	s. Connecticut, 8/3/10

2004

@ Sacramento, 8/10/06

AUGUSTUS BRUNSON HARRIS JARRY MCCARVILLE L. MOORE M. MOORE PETERS RODGERS WHALEN WRIGHT ADDITIONAL RIGHTS

98

# **MEDIA GUIDE**

2007

1999;

2007

2000

@ Los Angeles (2nd), 7/5/12

vs. Phoenix (4th), 6/27/09

@ Los Angeles, 7/8/01;

@ Seattle, 6/4/02

@ Houston, 8/9/00

@ Houston (1st), 8/9/00

vs. Washington, 7/20/07

@ Connecticut (4th), 5/27/10

## INDIVIDUAL RECORDS

2010

2010

vs. San Antonio. 8/28/12 (OT)

@ San Antonio (2nd), 9/23/12

vs. New York (2nd), 6/24/06

vs. Phoenix (2nd), 7/24/10

vs. New York, 8/8/10

@ Phoenix, 6/23/02;

vs. Atlanta, 9/7/12 (20T) @ Phoenix (2nd), 6/23/02

vs. Atlanta (3rd), 9/7/12

vs. Phoenix (2nd), 7/24/10

vs. Houston. 8/4/06:

#### MOST REBOUNDS

NX FIFTER

Season:	310	Rebekkah Brunson
Game:	20	Rebekkah Brunson
	18	Rebekkah Brunson
Half:	10	Most recently: Devereaux Peters
Quarter:	9	Adrian Williams
Overtime:	5	Rebekkah Brunson

#### MOST OFFENSIVE REBOUNDS

Season:	120	Rebekkah Brunson
Game:	10	Tamika Williams
		Rebekkah Brunson
Half:	8	Tamika Williams
Quarter:	6	Rebekkah Brunson
Overtime:	3	Tamika Williams
		Rebekkah Brunson

#### MOST DEFENSIVE REBOUNDS

Season:	205	Rebekkah Brunson	2011
Game:	15	Rebekkah Brunson	vs. San Antonio, 8/28/12 (0T)
	13	Nicky Anosike	vs. Indiana, 8/13/09
Half:	8	Most recently: Rebekkah Brunson	vs. San Antonio (2nd), 8/28/12
Quarter:	6	Most recently: Rebekkah Brunson	vs. Phoenix (3rd), 7/13/11
Overtime:	3	Most recently: Rebekkah Brunson	vs. Atlanta (1st), 9/7/12
MOST ASSISTS			

Season:	199	Lindsay Whalen	2011
Game:	14	Noelle Quinn	vs. San Antonio, 8/19/07
Half:	9	Noelle Quinn	vs. San Antonio (2nd), 8/19/07;
		Lindsay Whalen	vs. Connecticut (1st), 8/3/10
Quarter:	8	Lindsay Whalen	vs. Connecticut (2nd), 8/3/10
Overtime:	3	Lindsay Whalen	vs. Atlanta (2nd), 9/7/12

#### **MOST BLOCKED SHOTS**

Season:	68	Vanessa Hayden	2005
Game:	6	Vanessa Hayden	vs. Charlotte, 6/4/05
Half:	4	Most recently: Nicky Anosike	vs. Tulsa (2nd), 5/23/10
Quarter:	3	Most recently: Devereaux Peters	@ Phoenix (2nd), 9/21/12
Overtime:	1	Most recently: Taj McWilliams-Franklin	vs. Atlanta (2nd), 9/7/12
MOST STEALS			
Cassan	01	Niela, Aneciko	2000

Season:	81	Nicky Anosike	2009
Game:	7	Most recently: Maya Moore	vs. Los Angeles, 9/4/12
Half:	5	Most recently: Maya Moore	vs. Los Angeles (1st), 9/4/12
Quarter:	4	Nicky Anosike	vs. New York (3rd), 6/24/08
Overtime:	2	Most recently: Rebekkah Brunson	vs. Atlanta (1st), 9/7/12

#### **MOST PERSONAL FOULS**

Season:	127	Nicole Ohlde		
Game:	6	Several times		
Half:	6	Most recently: Maya Moore		
Quarter:	5	Most recently: Christi Thomas		
Overtime:	3	Katie Smith		
		Georgia Schweitzer		
MOST DISQUALIFICATIONS (6 FOULS)				

#### Tonya Edwards Season: 6

Kathrin Ress

MOST TURNOVERS		
Season:	97	Betty Lennox
Game:	11	Betty Lennox
Half:	8	Betty Lennox
Quarter:	5	Charde Houston
Overtime:	3	Amber Jacobs

#### **MOST GAMES PLAYED** Season:

34	Edwards, Sam, Smith, Williams	2003;	
	Edwards, Lovelace, Ohlde, Williams	2004;	
	Harrower, Lovelace, Ohlde, Williams	2005;	
	Abrosimova, Augustus, Jacobs, Ohlde	2006;	
	Abrosimova, Augustus, Mann, Ohlde, Qu	uinn 2007	;
	Anosike, DeForge, Ohlde	2008;	
	Hollingsworth, Houston, McCants, Miller, Montgomery	y, Wiggins 2009;	;
	Houston, Maïga-Ba, Wright	2010;	
	Augustus, Brunson, McWilliams-Franklin, Moore, Whale	n, Wiggins 2011;	;
	Moore, Wiggins, Wright	2012	

#### **MOST GAMES STARTED**

Season:	34	Edwards, Smith, Williams Edwards, Ohlde Harrower, Ohlde	2003; 2004; 2005:
		Augustus, Jacobs, Ohlde	2006;
		Augustus, Ohlde	2007;
		Anosike, DeForge, Ohlde	2008;
		Wiggins	2009;
		Augustus, Brunson, Moore, Whalen	2011;
		Moore	2012
MOST MINUTES F	PLAYED		
Season:	1234	Katie Smith	2001
Game (Reg.):	40	Most recently:	Nicole Ohlde@ Houston, 6/7/05Katie Smith@ Houston, 6/7/05
Game (OT):	49	Sonja Tate	vs. Los Angeles, 7/1/99 (20T)

SCHEDULE TABLE OF CONTENTS 2013 ROSTER PLAYERS ADMINISTRATION MEDIA 2012 SEASON 2012 PLAYOFFS. RECORDS PLAYOFFS PRESEASON OPPONENTS WNBA COMMUNITY **HISTORY** 



# MEDIA GUIDE

## **TEAM HIGHS**

#### MOST POINTS

Game:	124	vs. Phoenix	7/24/10 (20T)
	114	vs. Los Angeles	5/31/06
1st Half:	64	vs. Sacramento	8/28/09
2nd Half:	70	@ Phoenix	9/3/08
1st Quarter:	34	@ Indiana	6/7/09;
		vs. Phoenix	7/24/10
2nd Quarter:	36	vs. Connecticut	8/3/10;
		vs. Phoenix	5/20/12
3rd Quarter:	37	vs. Seattle	8/7/07
4th Quarter:	37	@ Phoenix	9/3/08
Overtime:	17	vs. San Antonio	8/28/12

#### MOST FIELD GOALS MADE

Game:	44	vs. Phoenix	5/20/12
Half:	23	MR: vs. Phoenix (2nd)	7/13/11
Quarter:	14	MR: vs. Connecticut (2nd)	8/3/10
Overtime:	7	vs. San Antonio	8/28/12

#### MOST FIELD GOALS ATTEMPTED

Game:	95	vs. Phoenix	7/24/10 (20T)
	86	vs. Phoenix	7/13/11;
		@ Los Angeles	7/5/12
Half:	48	vs. Phoenix (1st)	6/27/09
Quarter:	26	vs. Phoenix (2nd)	5/20/12;
		@ Los Angeles (4th)	7/5/12
Overtime:	11	MR: vs. Phoenix (2nd)	7/24/10

#### HIGHEST FIELD-GOAL PERCENTAGE

Game:	.695	(41-59) @ Tulsa	7/10/12
Half:	.800	(12-15) vs. Phoenix (2nd)	8/4/03
Quarter:	.929	(13-14) @ Indiana (1st)	6/7/09
Overtime:	.778	(7-9) vs. San Antonio	8/28/12

#### MOST THREE-POINT FIELD GOALS MADE

Game:	16	vs. Sacramento	8/28/09
Half:	10	vs. Los Angeles (2nd)	5/31/06
Quarter:	7	vs. Los Angeles (3rd)	5/31/06
		vs. Detroit (1st)	8/16/07
Overtime:	2	MR: vs. San Antonio	8/28/12

#### MOST THREE-POINT FIELD GOALS ATTEMPTED

Game:	33	@ Chicago	8/15/09
Half:	20	MR: @ Chicago (2nd)	8/15/09
Quarter:	13	@ Sacramento (4th)	9/13/09
Overtime:	5	@ Utah	7/28/01

HIGHEST	THREE-PO	DINT FIELD-GOAL PE	RCENTAGE
Game:	.750	(6-8) vs. Seattle	7/18/01
Half:	1.000	(5-5) vs. Detroit (2nd)	6/5/00;
		(5-5) @ Seattle (2nd)	7/1/06
Quarter:	1.000	(7-7) vs. Detroit (1st)	8/16/07
Overtime:	1.000	(2-2) MR: @ Chicago	8/7/10

#### MOST FREE THROWS MADE

37	@ Los Angeles	7/8/01 (OT)
33	vs. Phoenix	5/31/08
27	vs. Phoenix (2nd)	8/1/09
16	@ Indiana (4th)	7/24/08;
	vs. Phoenix (3rd)	8/1/09
10	vs. Phoenix (2nd)	7/24/10;
	vs. Connecticut	8/3/10
	33 27 16	<ul> <li>33 vs. Phoenix</li> <li>27 vs. Phoenix (2nd)</li> <li>16 @ Indiana (4th)</li> <li>vs. Phoenix (3rd)</li> <li>10 vs. Phoenix (2nd)</li> </ul>

#### MOST FREE THROWS ATTEMPTED

45	@ Sacramento	8/9/03
34	vs. Phoenix (2nd)	8/1/09
20	vs. Phoenix (3rd)	8/1/09
14	vs. Washington	7/7/09
	34 20	<ul><li>34 vs. Phoenix (2nd)</li><li>20 vs. Phoenix (3rd)</li></ul>

#### HIGHEST FREE-THROW PERCENTAGE

Game: 1.000	(20-20) vs. Phoenix	8/4/03
-------------	---------------------	--------

#### MOST REBOUNDS

Game:	53	vs. Atlanta	9/7/12 (20T)
	51	@ Atlanta	6/19/11
Half:	31	vs. Phoenix (1st)	9/12/08
Quarter:	18	vs. Phoenix (1st)	6/18/06;
		vs. Phoenix (1st)	9/12/08
Overtime:	8	vs. Houston	6/30/04;
		vs. Houston	8/4/06

#### MOST OFFENSIVE REBOUNDS

22	vs. Utah	5/25/02 (OT)
21	@ Houston	7/12/07
14	@ Houston (2nd)	7/12/07;
	vs. Los Angeles (2nd)	8/20/11
9	@ Indiana (3rd)	5/19/07
6	vs. Houston	8/4/06
	21 14 9	<ul> <li>21 @ Houston</li> <li>14 @ Houston (2nd)</li> <li>vs. Los Angeles (2nd)</li> <li>9 @ Indiana (3rd)</li> </ul>

#### **MOST DEFENSIVE REBOUNDS**

Game:	38	@ San Antonio	8/28/11
Half:	22	vs. Phoenix (1st)	9/12/08
Quarter:	14	@ Atlanta (4th)	8/25/12
Overtime:	7	vs. Houston	6/30/04

#### MOST ASSISTS

Game:	30	vs. San Antonio	8/19/07
Half:	20	vs. San Antonio (2nd)	8/19/07
Quarter:	12	vs. Connecticut (2nd)	8/3/10
Overtime:	4	MR: vs. Atlanta (2nd)	9/7/12

#### MOST BLOCKED SHOTS

Game:	10	@ Houston	5/27/08 (OT);
		@ New York	9/4/11
Half:	7	@ Connecticut (1st)	7/22/04;
		vs. Tulsa (2nd)	5/23/10
Quarter:	5	MR: @ New York (3rd)	9/4/11
Overtime:	2	@ Houston	5/27/08;
		vs. Los Angeles	7/27/08

#### **MOST STEALS**

Game:	17	@ Atlanta	6/30/09
Half:	13	vs. San Antonio (1st)	7/28/04
Quarter:	7	MR: vs. Los Angeles (1st)	7/26/11
Overtime:	3	vs. Atlanta (2nd)	9/7/12

#### **MOST PERSONAL FOULS**

Game:	36	@ Detroit	6/20/08 (OT)
	33	@ Utah	7/5/02
Half:	22	vs. Washington (2nd)	7/20/07
Quarter:	13	@ Phoenix (4th)	8/9/11
Overtime:	8	@ Los Angeles	7/8/01;
		@ Detroit	6/20/08

#### MOST DISQUALIFICATIONS (6 FOULS)

Game:	3	vs. Washington	7/20/07 (OT);
		@ Detroit	6/20/08 (OT)
	2	@ Charlotte	7/21/99;
		@ Seattle	7/21/00;
		@ Utah	7/28/01 (OT);
		@ San Antonio	8/16/03;
		@ Detroit	8/11/05 (OT)

#### MOST TURNOVERS 7/20/07 (OT) Game 32 vs. Washington 6/27/03 27 vs. Phoenix 7/20/07 Half: vs. Washington (2nd) 20 Quarter: 13 vs. Washington (4th) 7/20/07 7/20/07; Overtime: vs. Washington 4

vs. Los Angeles

7/27/08

AUGUSTUS BRUNSON HARRIS JARRY McCARVILLE L. MOORE M. MOORE PETERS RODGERS WHALEN WRIGHT ADDITIONAL RIGHTS



## JESOTA LY NX MEDIA GUIDE

## **TEAM LOWS**

FEWEST POINTS			
Game:	44	@ San Antonio	5/26/04
1st Half:	11	vs. Houston	6/30/01
2nd Half:	18	@ Washington	8/13/10
1st Quarter:	6	vs. Houston	6/21/08
2nd Quarter:	7	Most recently: @ Chicago	9/11/12
3rd Quarter:	6	vs. Chicago	7/1/08
4th Quarter:	6	@ Washington	8/13/10
Overtime:	0	vs. Los Angeles	7/27/08
FEWEST FIELD (	GOALS MAD	)F	
Game:	11	vs. Houston	7/23/01
Half:	2	vs. Houston (1st)	6/30/01
Quarter:	1	vs. Houston (1st)	6/21/08;
duitor.		vs. Indiana (4th)	6/6/10
Overtime:	0	vs. Los Angeles	7/27/08
	-		
FEWEST FIELD (	GOALS ATT	EMPTED	
Game:	36	@ Miami	5/28/02
Half:	15	vs. Portland (1st)	7/10/02;
		vs. Phoenix (2nd)	8/4/03
Quarter:	8	@ Seattle (3rd)	6/19/09
Overtime:	4	@ Detroit	8/11/05
LOWEST FIELD-	GOAL PERC	ENTAGE	
Game:	.200	(11-55) vs. Houston	7/23/01
Half:	.069	(2-29) vs. Houston (1st)	6/30/01
Quarter:	.067	(1-15) vs. Houston (1st)	6/21/08
Overtime:	.000	(0-6) vs. Los Angeles	7/27/08
		. ,	
		LD GOALS MADE	
Game:	0	Most recently: @ Atlanta	7/1/10
Half:	0	Most recently: @ Seattle (1st)	6/17/12
FEWEST THREE	POINT FIEI	LD GOALS ATTEMPTED	
Game:	4	Most recently: vs. Indiana	6/6/10
Half:	1	Most recently: @ Washington (2nd)	8/18/11
Quarter:	0	Most recently: @ San Antonio (3rd)	9/9/12
		LD-GOAL PERCENTAGE	= 100 10 1
Game:	.000	(0-15) @ San Antonio	5/26/04
FEWEST FREE T	HROWS MA	ADE	
Game:	1	@ Portland	7/14/00
Half:	0	Most recently: @ Seattle (2nd)	8/21/12
FEWEST FREE T	HRUWS AT	IEMPIED	0/11/00

Game:

Half:

3

0

vs. Houston

Most recently: vs. Houston (1st)

Game:	.200	(1-5) @ Portland	7/14/00
FEWEST REBO			0/00/05
Game:	18	@ Los Angeles	8/23/05
Half:	6	vs. Charlotte (1st)	8/3/01;
		vs. Seattle (2nd)	6/14/06
Quarter:	1	@ Los Angeles (2nd)	6/8/07
Overtime:	0	@ Detroit	8/11/05
FEWEST OFFE	NSIVE REBO	UNDS	
Game:	2	vs. Los Angeles	8/6/99;
		@ Sacramento	6/17/05
Half:	0	Most recently: @ Indiana (1st)	6/7/09
Quarter:	0	Most recently: @ San Antonio (1st)	9/23/12
Overtime:	0	Most recently: @ Indiana	8/22/10
over unie.	0	Most recently. S Indiana	0/22/10
FEWEST DEFE			
Game:	11	vs. Charlotte	8/3/01
Half:	3	Most recently: vs. Charlotte (2nd)	6/4/05
Quarter:	1	Most recently: vs. Los Angeles (3rd)	7/26/11
Overtime:	0	@ Detroit	8/11/05
FEWEST ASSI	STS		
Game:	3	@ Seattle	8/8/03
Half <sup>.</sup>	0	@ New York (2nd)	7/30/06
Quarter:	0	Most recently: @ Washington (4th)	5/30/12
Quarter. Overtime:	0	, o ( )	7/24/10
Overtime:	0	Most recently: vs. Phoenix (2nd)	//24/10
FEWEST BLOC	KED SHOTS		
Game:	0	Most recently: vs. Washington	8/30/11
FEWEST STEA	LS		
Game:	0	@ Charlotte	7/21/99
FEWEST PERS		e	
Game:	UNAL FUUL	vs. Los Angeles	8/11/02;
duille.	J	vs. San Antonio	6/28/05
lalf	•		
Half:	2	@ Los Angeles (1st)	8/19/09
Quarter:	0	Most recently: vs. Los Angeles (1st)	
Overtime:	0	vs. Houston	6/1/03;
		vs. Sacramento	7/11/04
FEWEST TURN	OVERS		
Game:	6	Most recently: vs. Seattle	8/7/07
Half:	1	Most recently: vs. Los Angeles (1st)	
Quarter:	0	Most recently: vs. San Antonio (3rd)	
Quarter: Overtime:	0	Most recently: @ Indiana	8/22/10
over unne:	U	wost recently: @ inutaria	0/22/10

AUGUSTUS BRUNSON HARRIS JARRY McCARVILLE L. MOORE M. MOORE PETERS RODGERS WHALEN WRIGHT ADDITIONAL RIGHTS

SCHEDULE TABLE OF CONTENTS 2013 ROSTER PLAYERS ADMINISTRATION MEDIA 2012 SEASON 2012 PLAYOFFS HISTORY RECORDS PLAYOFFS PRESEASON OPPONENTS WNBA COMMUNITY

6/11/06

6/11/06

## OPPONENT INDIVIDUAL RECORDS

MOST POINTS				MOST REBOUNDS
Season:	116	Diana Taurasi, Phoenix (5 games)	2011	Season:
Game:	44	Deanna Nolan	@ Detroit, 6/20/08 (0T)	Game:
	34	Lauren Jackson	@ Seattle, 7/5/08	
Half:	25	Sophia Witherspoon	vs. Portland (2nd), 7/2/00	
Quarter:	20	Deanna Nolan	@ Detroit (4th), 6/20/08	MOST OFFENSIV
Overtime:	11	Diana Taurasi	vs. Phoenix (2nd), 7/24/10	Season: Game:
MOST FIELD GOA	LS MADE			
Season:	35	Becky Hammon, San Antonio (4 games)	2009	MOST DEFENSIV
Game:	15	Deanna Nolan	@ Detroit, 6/20/08 (OT);	Season:
		Lauren Jackson	@ Seattle, 7/5/08	Game:
MOST FIELD GOA	LS ATTEM	IPTED		
Season:	77	Diana Taurasi, Phoenix (5 games)	2011	MOST ASSISTS
Game:	29	Renee Montgomery	vs. Connecticut, 8/3/10 (OT)	Season:
	27	Cappie Pondexter	vs. Phoenix, 5/31/08	Game:
HIGHEST FIELD-G		ENTAGE		MOST BLOCKED
Season:	.875	(14-16) Janell Burse, Seattle (4 games)	2009	Season:
Game:	.909	(10-11) Ebony Hoffman	vs. Los Angeles, 7/26/11	
				Game:
MOST THREE-POI	NT FIELD	GOALS MADE		
Season:	14	Nicole Powell, Sacramento (4 games)	2009	MOST STEALS
Game:	7	Diana Taurasi	@ Phoenix, 6/17/09;	Season:
		Becky Hammon	@ San Antonio, 7/1/12	Game:
MOST THREE-POI	NT FIELD	GOALS ATTEMPTED		MOST PERSONAL
Season:	42	Becky Hammon, San Antonio (5 games)	2010	Season:
Game:	15	Shanna Crossley	vs. San Antonio, 8/19/07	
				MOST DISQUALIE
		LD-GOAL PERCENTAGE	1000	Season:
Season: Game:	1.000 1.000	(6-6) Andrea Congreaves, Orlando (2 games)	1999	
Game:	1.000	(6-6) Kristi Toliver	@ Los Angeles, 7/5/12	
MOST FREE THRO	WS MADI	E		
Season:	37	Diana Taurasi, Phoenix (5 games)	2011	MOST TURNOVER
Game:	14	Most recently: Glory Johnson	vs. Tulsa, 7/12/12	Season: Game:
MOST FREE THRO	WS ATTE	MPTED		
Season:	42	Diana Taurasi, Phoenix (5 games)	2011	
Game:	17	Yolanda Griffith	@ Sacramento, 8/7/01;	MOST MINUTES
		Candace Parker	@ Los Angeles, 7/5/12	Season:
		CENTACE		Game (Reg.):
HIGHEST FREE-TH Season:	1.000		2011	Game (OT):
Game:	1.000	(23-23) Swin Cash, Seattle (4 games) (14-14) Lisa Leslie	@ Los Angeles, 7/15/00;	
uanit.	1.000	(14-14) Diana Taurasi	vs. Phoenix, 7/24/10 (20T)	
		(17-17) Dialia laulasi	vo. 1 100111A, 7/24/10 (201)	

JNX FIFTEEN

#### DS

1:	46	Michelle Snow, Houston (4 games)
	23	Michelle Snow
	20	Érika de Souza

**SUTA** 

#### **VE REBOUNDS**

:	18	Chante Black, Tulsa (5 games)
	9	Most recently: Tina Charles

#### **VE REBOUNDS**

32	Michelle Snow, Houston (4 games)
15	Lisa Leslie
	Michelle Snow

#### Ticha Penicheiro, Sacramento (4 games) 37

14 Most recently: Sue Bird

#### D SHOTS

15	Margo Dydek, San Antonio (4 games)
	Chante Black, Tulsa (5 games)
9	Margo Dydek

#### Tulsa (5 games)

15 Yolanda Griffith, Sacramento (4 games)

#### 9 Tamika Catchings

AL FOULS

20 Yolanda Griffith, Sacramento (4 games)

#### IFICATIONS (6 FOULS)

9

175

40:00

2 Kamila Vodichkova, Seattle (4 games) Lisa Leslie, Los Angeles (4 games) Kamila Vodichkova, Seattle (3 games) Camille Little, Seattle (4 games)

#### ERS

29

Becky Hammon, San Antonio (5 games) DeLisha Milton-Jones Becky Hammon

#### 2010 vs. Los Angeles, 6/10/09; @ San Antonio, 6/26/10

@ Los Angeles, 8/20/10

@ Detroit, 6/20/08 (0T)

#### PLAYED

44:52

Becky Hammon, San Antonio (5 games) Most recently: DeLisha Milton-Jones Deanna Nolan

2006 vs. Houston, 8/4/06 (0T) vs. Atlanta, 7/14/10

**MEDIA GUIDE** 

2010 vs. Connecticut, 8/3/10 (OT)

2004 @ Los Angeles, 6/11/04; vs. Houston, 6/30/04 (0T)

1999 @ Seattle, 7/1/06

2003; 2010 @ San Antonio, 5/26/04

2004 @ Indiana. 7/26/02

2003

2003;

2004:

2004;

2010

2010

AUGUSTUS BRUNSON HARRIS JARRY MCCARVILLE L. MOORE M. MOORE PETERS RODGERS WHALEN WRIGHT ADDITIONAL RIGHTS



# **MEDIA GUIDE**

Miami @ Minnesota

Detroit @ Minnesota

7/28/00

6/12/99

6/15/02

7/1/03;

8/7/09

#### **MOST POINTS**

**TEAM HIGHS** 

ш

NOJOO

MUST PUINTS			
Game:	127	Phoenix @ Minnesota	7/24/10 (20T)
	112	Phoenix @ Minnesota	7/13/11
1st Half:	69	@ Phoenix	7/29/10
2nd Half:	64 35	Phoenix @ Minnesota	7/13/11
1st Quarter: 2nd Quarter:	35 34	Most recently: @ San Antonio @ Phoenix	7/1/12 7/29/10
3rd Quarter:	34 34	@ Phoenix	7/29/10
4th Quarter:	34 39	Phoenix @ Minnesota	7/13/11
Overtime:	19	@ Los Angeles	7/8/01
		COS Aligeico	170/01
MOST FIELD GOAI			7/04/40 (007)
Game:	47	Phoenix @ Minnesota @ Phoenix	7/24/10 (20T); 7/29/10
	_		7729/10
MOST FIELD GOAI			
Game:	96	Connecticut @ Minnesota	8/3/10 (OT)
	86	Tulsa @ Minnesota	5/23/10
HIGHEST FIELD-G			
Game:	.623	(38-61) @ Los Angeles	6/8/07
MOST THREE-POI	NT FIELD	GOALS MADE	
Game:	15	@ Phoenix	9/11/11
MOST THREE-POI		GOALS ATTEMPTED	
Game:	34	@ Phoenix	6/10/10;
damo.	01	Seattle @ Minnesota	5/27/12
		LD-GOAL PERCENTAGE	0/21/12
Game:	1.000	(3-3) Houston @ Minnesota	7/8/07
			//0/07
MOST FREE THRO		-	
Game:	42	Washington @ Minnesota	7/20/07 (OT)
	33	@ Seattle	9/6/08
MOST FREE THRO			9/0/08
MOST FREE THRO Game:	WS ATTE	MPTED Washington @ Minnesota	7/20/07 (OT)
	WS ATTE	MPTED	
	WS ATTE 55 43	MPTED Washington @ Minnesota @ Seattle	7/20/07 (OT)
Game:	WS ATTE 55 43	MPTED Washington @ Minnesota @ Seattle	7/20/07 (OT)
Game: HIGHEST FREE-TH Game:	<b>WS ATTE</b> 55 43 <b>IROW PEF</b> 1.000	MPTED Washington @ Minnesota @ Seattle RCENTAGE	7/20/07 (OT) 9/6/08
Game: HIGHEST FREE-TH Game: MOST REBOUNDS	<b>WS ATTE</b> 55 43 <b>IROW PEF</b> 1.000	MPTED Washington @ Minnesota @ Seattle CENTAGE (21-21) @ Seattle	7/20/07 (OT) 9/6/08 7/1/06
Game: HIGHEST FREE-TH Game: MOST REBOUNDS Game:	<b>WS ATTE</b> 55 43 <b>IROW PEF</b> 1.000 56	MPTED Washington @ Minnesota @ Seattle CENTAGE (21-21) @ Seattle @ San Antonio	7/20/07 (OT) 9/6/08
Game: HIGHEST FREE-TH Game: MOST REBOUNDS Game: MOST OFFENSIVE	<b>WS ATTE</b> 55 43 <b>IROW PEF</b> 1.000 56 <b>REBOUN</b>	MPTED Washington @ Minnesota @ Seattle CEENTAGE (21-21) @ Seattle @ San Antonio DS	7/20/07 (0T) 9/6/08 7/1/06 6/16/06
Game: HIGHEST FREE-TH Game: MOST REBOUNDS Game:	<b>WS ATTE</b> 55 43 <b>IROW PEF</b> 1.000 56 <b>REBOUNI</b> 24	MPTED Washington @ Minnesota @ Seattle RCENTAGE (21-21) @ Seattle @ San Antonio DS Connecticut @ Minnesota	7/20/07 (0T) 9/6/08 7/1/06 6/16/06 8/3/10 (0T)
Game: HIGHEST FREE-TH Game: MOST REBOUNDS Game: MOST OFFENSIVE Game:	<b>WS ATTE</b> 55 43 <b>IROW PEF</b> 1.000 56 <b>REBOUN</b> 24 20	MPTED Washington @ Minnesota @ Seattle CEENTAGE (21-21) @ Seattle @ San Antonio DS Connecticut @ Minnesota Most recently: Washington @ Minnesota	7/20/07 (0T) 9/6/08 7/1/06 6/16/06
Game: HIGHEST FREE-TH Game: MOST REBOUNDS Game: MOST OFFENSIVE Game: MOST DEFENSIVE	<b>WS ATTE</b> 55 43 <b>IROW PEF</b> 1.000 56 <b>REBOUNI</b> 24 20 <b>REBOUNI</b>	MPTED Washington @ Minnesota @ Seattle RCENTAGE (21-21) @ Seattle @ San Antonio DS Connecticut @ Minnesota Most recently: Washington @ Minnesota DS	7/20/07 (0T) 9/6/08 7/1/06 6/16/06 8/3/10 (0T) 7/27/01
Game: HIGHEST FREE-TH Game: MOST REBOUNDS Game: MOST OFFENSIVE Game:	<b>WS ATTE</b> 55 43 <b>IROW PEF</b> 1.000 56 <b>REBOUN</b> 24 20	MPTED Washington @ Minnesota @ Seattle CEENTAGE (21-21) @ Seattle @ San Antonio DS Connecticut @ Minnesota Most recently: Washington @ Minnesota	7/20/07 (0T) 9/6/08 7/1/06 6/16/06 8/3/10 (0T)
Game: HIGHEST FREE-TH Game: MOST REBOUNDS Game: MOST OFFENSIVE Game: MOST DEFENSIVE	<b>WS ATTE</b> 55 43 <b>IROW PEF</b> 1.000 56 <b>REBOUNI</b> 24 20 <b>REBOUNI</b>	MPTED Washington @ Minnesota @ Seattle RCENTAGE (21-21) @ Seattle @ San Antonio DS Connecticut @ Minnesota Most recently: Washington @ Minnesota DS	7/20/07 (0T) 9/6/08 7/1/06 6/16/06 8/3/10 (0T) 7/27/01
Game: HIGHEST FREE-TH Game: MOST REBOUNDS Game: MOST OFFENSIVE Game: MOST DEFENSIVE Game:	<b>WS ATTE</b> 55 43 <b>IROW PEF</b> 1.000 56 <b>REBOUNI</b> 24 20 <b>REBOUNI</b>	MPTED Washington @ Minnesota @ Seattle RCENTAGE (21-21) @ Seattle @ San Antonio DS Connecticut @ Minnesota Most recently: Washington @ Minnesota DS @ San Antonio @ Phoenix	7/20/07 (0T) 9/6/08 7/1/06 6/16/06 8/3/10 (0T) 7/27/01 6/16/06 7/29/10;
Game: HIGHEST FREE-TH Game: MOST REBOUNDS Game: MOST OFFENSIVE Game: MOST DEFENSIVE Game: MOST ASSISTS	<b>WS ATTE</b> 55 43 <b>IROW PEF</b> 1.000 56 <b>REBOUNI</b> 24 20 <b>REBOUNI</b> 40	MPTED Washington @ Minnesota @ Seattle CEENTAGE (21-21) @ Seattle @ San Antonio OS Connecticut @ Minnesota Most recently: Washington @ Minnesota OS @ San Antonio	7/20/07 (0T) 9/6/08 7/1/06 6/16/06 8/3/10 (0T) 7/27/01 6/16/06
Game: HIGHEST FREE-TH Game: MOST REBOUNDS Game: MOST OFFENSIVE Game: MOST DEFENSIVE Game: MOST ASSISTS	<b>WS ATTE</b> 55 43 <b>IROW PEF</b> 1.000 56 <b>REBOUNI</b> 24 20 <b>REBOUNI</b> 40 30	MPTED Washington @ Minnesota @ Seattle RCENTAGE (21-21) @ Seattle @ San Antonio DS Connecticut @ Minnesota Most recently: Washington @ Minnesota DS @ San Antonio @ Phoenix	7/20/07 (0T) 9/6/08 7/1/06 6/16/06 8/3/10 (0T) 7/27/01 6/16/06 7/29/10;
Game: HIGHEST FREE-TH Game: MOST REBOUNDS Game: MOST OFFENSIVE Game: MOST DEFENSIVE Game: Game:	<b>WS ATTE</b> 55 43 <b>IROW PEF</b> 1.000 56 <b>REBOUNI</b> 24 20 <b>REBOUNI</b> 40 30	MPTED Washington @ Minnesota @ Seattle RCENTAGE (21-21) @ Seattle @ San Antonio DS Connecticut @ Minnesota Most recently: Washington @ Minnesota DS @ San Antonio @ Phoenix	7/20/07 (0T) 9/6/08 7/1/06 6/16/06 8/3/10 (0T) 7/27/01 6/16/06 7/29/10;
Game: HIGHEST FREE-TH Game: MOST REBOUNDS Game: MOST OFFENSIVE Game: MOST DEFENSIVE Game: MOST ASSISTS Game: MOST BLOCKED S Game:	<b>X ATTE</b> 55 43 <b>IROW PEF</b> 1.000 56 <b>REBOUNI</b> 24 20 <b>REBOUNI</b> 40 30 <b>SHOTS</b>	MPTED Washington @ Minnesota @ Seattle CENTAGE (21-21) @ Seattle @ San Antonio DS Connecticut @ Minnesota Most recently: Washington @ Minnesota DS @ San Antonio @ Phoenix Phoenix @ Minnesota	7/20/07 (0T) 9/6/08 7/1/06 6/16/06 8/3/10 (0T) 7/27/01 6/16/06 7/29/10; 7/13/11
Game: HIGHEST FREE-TH Game: MOST REBOUNDS Game: MOST OFFENSIVE Game: MOST ASSISTS Game: MOST BLOCKED S Game: MOST BLOCKED S Game: MOST STEALS	<b>WS ATTE</b> 55 43 <b>IROW PEF</b> 1.000 56 <b>REBOUNI</b> 24 20 <b>REBOUNI</b> 40 30 <b>SHOTS</b> 14	MPTED Washington @ Minnesota @ Seattle CENTAGE (21-21) @ Seattle @ San Antonio DS Connecticut @ Minnesota Most recently: Washington @ Minnesota DS @ San Antonio @ Phoenix Phoenix @ Minnesota Indiana @ Minnesota	7/20/07 (0T) 9/6/08 7/1/06 6/16/06 8/3/10 (0T) 7/27/01 6/16/06 7/29/10; 7/13/11 6/6/10
Game: HIGHEST FREE-TH Game: MOST REBOUNDS Game: MOST OFFENSIVE Game: MOST DEFENSIVE Game: MOST ASSISTS Game: MOST BLOCKED S Game:	<b>X ATTE</b> 55 43 <b>IROW PEF</b> 1.000 56 <b>REBOUNI</b> 24 20 <b>REBOUNI</b> 40 30 <b>SHOTS</b>	MPTED Washington @ Minnesota @ Seattle CENTAGE (21-21) @ Seattle @ San Antonio DS Connecticut @ Minnesota Most recently: Washington @ Minnesota DS @ San Antonio @ Phoenix Phoenix @ Minnesota	7/20/07 (0T) 9/6/08 7/1/06 6/16/06 8/3/10 (0T) 7/27/01 6/16/06 7/29/10; 7/13/11
Game: HIGHEST FREE-TH Game: MOST REBOUNDS Game: MOST OFFENSIVE Game: MOST ASSISTS Game: MOST BLOCKED S Game: MOST STEALS Game:	<b>X ATTE</b> 55 43 <b>IROW PEF</b> 1.000 56 <b>REBOUNI</b> 24 20 <b>REBOUNI</b> 40 30 <b>SHOTS</b> 14 21 19	MPTED Washington @ Minnesota @ Seattle CENTAGE (21-21) @ Seattle @ San Antonio DS Connecticut @ Minnesota Most recently: Washington @ Minnesota DS @ San Antonio @ Phoenix Phoenix @ Minnesota Indiana @ Minnesota Washington @ Minnesota	7/20/07 (0T) 9/6/08 7/1/06 6/16/06 8/3/10 (0T) 7/27/01 6/16/06 7/29/10; 7/13/11 6/6/10 7/20/07 (0T)
Game: HIGHEST FREE-TH Game: MOST REBOUNDS Game: MOST OFFENSIVE Game: MOST ASSISTS Game: MOST BLOCKED S Game: MOST STEALS Game: MOST STEALS Game:	<b>WS ATTE</b> 55 43 <b>IROW PEF</b> 1.000 56 <b>REBOUNI</b> 24 20 <b>REBOUNI</b> 40 30 <b>REBOUNI</b> 40 30 <b>SHOTS</b> 14 21 19 <b>FOULS</b>	MPTED Washington @ Minnesota @ Seattle CENTAGE (21-21) @ Seattle @ San Antonio DS Connecticut @ Minnesota Most recently: Washington @ Minnesota DS @ San Antonio @ Phoenix Phoenix @ Minnesota Indiana @ Minnesota Washington @ Minnesota @ Houston	7/20/07 (0T) 9/6/08 7/1/06 6/16/06 8/3/10 (0T) 7/27/01 6/16/06 7/29/10; 7/13/11 6/6/10 7/20/07 (0T) 8/9/00
Game: HIGHEST FREE-TH Game: MOST REBOUNDS Game: MOST OFFENSIVE Game: MOST ASSISTS Game: MOST BLOCKED S Game: MOST STEALS Game:	<b>X ATTE</b> 55 43 <b>IROW PEF</b> 1.000 56 <b>REBOUNI</b> 24 20 <b>REBOUNI</b> 40 30 <b>SHOTS</b> 14 21 19	MPTED Washington @ Minnesota @ Seattle CENTAGE (21-21) @ Seattle @ San Antonio DS Connecticut @ Minnesota Most recently: Washington @ Minnesota DS @ San Antonio @ Phoenix Phoenix @ Minnesota Indiana @ Minnesota Washington @ Minnesota @ Houston Washington @ Minnesota	7/20/07 (0T) 9/6/08 7/1/06 6/16/06 8/3/10 (0T) 7/27/01 6/16/06 7/29/10; 7/13/11 6/6/10 7/20/07 (0T) 8/9/00 7/7/09 (0T);
Game: HIGHEST FREE-TH Game: MOST REBOUNDS Game: MOST OFFENSIVE Game: MOST DEFENSIVE Game: MOST BLOCKED S Game: MOST STEALS Game: MOST STEALS Game: MOST PERSONAL Game:	<b>REBOUNI</b> 26 <b>REBOUNI</b> 24 20 <b>REBOUNI</b> 40 30 <b>REBOUNI</b> 40 30 <b>REBOUNI</b> 40 30 <b>REBOUNI</b> 40 30 <b>FOULS</b> 36	MPTED Washington @ Minnesota @ Seattle CENTAGE (21-21) @ Seattle @ San Antonio DS Connecticut @ Minnesota Most recently: Washington @ Minnesota DS @ San Antonio @ Phoenix Phoenix @ Minnesota Indiana @ Minnesota Washington @ Minnesota @ Houston	7/20/07 (0T) 9/6/08 7/1/06 6/16/06 8/3/10 (0T) 7/27/01 6/16/06 7/29/10; 7/13/11 6/6/10 7/20/07 (0T) 8/9/00
Game: HIGHEST FREE-TH Game: MOST REBOUNDS Game: MOST OFFENSIVE Game: MOST DEFENSIVE Game: MOST BLOCKED S Game: MOST STEALS Game: MOST STEALS Game: MOST PERSONAL Game:	<b>REBOUNI</b> 24 30 <b>REBOUNI</b> 24 20 <b>REBOUNI</b> 40 30 <b>SHOTS</b> 14 21 19 <b>FOULS</b> 36 <b>S</b>	MPTED Washington @ Minnesota @ Seattle CENTAGE (21-21) @ Seattle @ San Antonio DS Connecticut @ Minnesota Most recently: Washington @ Minnesota DS @ San Antonio @ Phoenix Phoenix @ Minnesota Indiana @ Minnesota Washington @ Minnesota @ Houston Washington @ Minnesota Phoenix @ Minnesota	7/20/07 (0T) 9/6/08 7/1/06 6/16/06 8/3/10 (0T) 7/27/01 6/16/06 7/29/10; 7/13/11 6/6/10 7/20/07 (0T) 8/9/00 7/7/09 (0T); 8/1/09
Game: HIGHEST FREE-TH Game: MOST REBOUNDS Game: MOST OFFENSIVE Game: MOST DEFENSIVE Game: MOST BLOCKED S Game: MOST STEALS Game: MOST STEALS Game: MOST PERSONAL Game:	<b>REBOUNI</b> 26 <b>REBOUNI</b> 24 20 <b>REBOUNI</b> 40 30 <b>REBOUNI</b> 40 30 <b>REBOUNI</b> 40 30 <b>REBOUNI</b> 40 30 <b>FOULS</b> 36	MPTED Washington @ Minnesota @ Seattle CENTAGE (21-21) @ Seattle @ San Antonio DS Connecticut @ Minnesota Most recently: Washington @ Minnesota DS @ San Antonio @ Phoenix Phoenix @ Minnesota Indiana @ Minnesota Washington @ Minnesota @ Houston Washington @ Minnesota	7/20/07 (0T) 9/6/08 7/1/06 6/16/06 8/3/10 (0T) 7/27/01 6/16/06 7/29/10; 7/13/11 6/6/10 7/20/07 (0T) 8/9/00 7/7/09 (0T);

	2nd Half: 1st Quarter: 2nd Quarter: 3rd Quarter: 4th Quarter: Overtime:
	<b>FEWEST FIELD G</b> Game:
	FEWEST FIELD G Game:
S	LOWEST FIELD-C Game:
2	FEWEST THREE- Game:
	FEWEST THREE- Game:
Σ	LOWEST THREE- Game:
A	FEWEST FREE TH Game:
F	FEWEST FREE TH Game:
L	LOWEST FREE-T
	FEWEST REBOUN Game:
NO NO	FEWEST OFFENS Game:
220	FEWEST DEFENS Game:
	FEWERT ACCIET

**FEWEST POINTS** 

Game: 1st Half: 44

16

IST Hair:	16	Detroit @ Minnesota	6/12/99
2nd Half:	16	Portland @ Minnesota	6/13/02
1st Quarter:	5	Seattle @ Minnesota	9/5/09
2nd Quarter:	6	@ Atlanta	6/3/08
3rd Quarter:	5	@ New York	9/4/11
4th Quarter:	7	Most recently: Tulsa @ Minnesota	8/19/12
Overtime:	0	Houston @ Minnesota	6/30/04
FEWEST FIELD G		E	
Game:	15	@ Seattle	6/20/00
Gallie:	10	© Seatue San Antonio @ Minnesota	6/30/00; 6/3/04
		San Antonio @ Minnesota	6/3/04
FEWEST FIELD G	OALS ATT	EMPTED	
Game:	42	Cleveland @ Minnesota	8/16/99
LOWEST FIELD-0			
Game:	.259	(15-58) San Antonio @ Minnesota	6/3/04
FEWEST THREE-			
			aaata 7/16/06
Game:	0	Most recently: Los Angeles @ Minr	iesola 7/10/00
FEWEST THREE-	POINT FIEL	D GOALS ATTEMPTED	
Game:	2	@ Washington	7/23/04
		LD-GOAL PERCENTAGE	
Game:	.000	(0-6) Houston @ Minnesota	8/16/05;
		(0-6) Sacramento @ Minnesota	8/27/05
FEWEST FREE TH		DE	
Game:	2	Sacramento @ Minnesota	5/24/03
Gallie.	2	Sacramento @ Minnesota	3/24/03
FEWEST FREE TH	<b>IROWS AT</b>	TEMPTED	
Game:	4	Miami @ Minnesota	6/22/01
LOWEST FREE-T			F /0 4 /00
Game:	.286	(2-7) Sacramento @ Minnesota	5/24/03
FEWEST REBOUN	INS		
Game:	17	@ Indiana	7/26/02
dame.		e indiana	1120/02
FEWEST OFFENS	IVE REBOL	JNDS	
Game:	2	New York @ Minnesota	7/6/01;
		@ New York	7/13/01
		INDO	
FEWEST DEFENS			F (00 (00
Game:	8	@ Miami	5/28/02
FEWEST ASSIST	s		
Game:	5	Washington @ Minnesota	7/20/07 (OT)
			., 20, 01 (01)
FEWEST BLOCKE	D SHOTS		
Game:	0	Most recently: @ San Antonio	9/9/12
FEWEST STEALS		© Ohisson	0/0/07
Game:	1	@ Chicago	6/3/07;
		@ Tulsa	8/23/11
FEWEST PERSON			

FEWEST PERSONAL FOULS @ Houston Game: 7 FEWEST TURNOVERS Game: 6 @ Houston Connecticut @ Minnesota

AUGUSTUS BRUNSON HARRIS JARRY McCARVILLE L. MOORE M. MOORE PETERS RODGERS WHALEN WRIGHT ADDITIONAL RIGHTS

## TWO-TEAM RECORDS

		_	
MOST POINTS			
Game:	251	Phoenix (127) @ Minnesota (124)	7/24/10 (20T)
	217	Phoenix (112) @ Minnesota (105)	7/13/11
Half:	133	Minnesota (70) @ Phoenix (63), 2nd	9/3/08
Quarter:	70	Minnesota (36) @ Atlanta (34), 4th	6/3/08
Overtime:	33	Minnesota (14) @ Los Angeles (19)	7/8/01
MOST FIELD GOAI			
Game:	89	Phoenix (47) @ Minnesota (42)	7/24/10 (20T)
	82	Minnesota (35) @ Phoenix (47)	7/29/10
MOST FIELD GOAI			
Game:	180	Phoenix (95) @ Minnesota (85)	7/24/10 (20T)
udine.	161	Phoenix (95) @ Minnesota (85) Phoenix (78) @ Minnesota (81)	9/12/08
	101	Phoenix (78) @ Minnesola (81)	9/12/08
HIGHEST FIELD-G	OAL PER	CENTAGE	
Game: .585 (7)		Minnesota (41-59, .695) @ Tulsa (31-64, .484	) 7/10/12
	,		,
MOST THREE-POI	NT FIELD	GOALS MADE	
Game:	25	Minnesota (11) @ Phoenix (14)	7/22/07;
		Minnesota (12) @ San Antonio (13)	9/23/12
		GOALS ATTEMPTED	
Game:	55	Minnesota (21) @ Phoenix (34)	6/10/10
MOST FREE THRO		F	
Game:	63	Minnesota (29) @ Detroit (34)	6/20/08 (OT)
uame.	56	Most recently: Phoenix (30) @ Minnesota (26)	
	50	Most recently. Phoenix (50) @ Mininesota (20)	0/21/09
MOST FREE THRO	WS ATTE	MPTED	
Game:	83	Minnesota (42) @ Detroit (41)	6/20/08 (OT)
	77	Minnesota (45) @ Sacramento (32)	8/9/03
HIGHEST FREE-TH			
Game: .944 (	17-18)	Los Angeles (8-8, 1.000) @ Minnesota (9-10,	.900) 8/11/02
MOST REBOUNDS			
Game	98	Atlanta (45) @ Minnesota (53)	0/7/10 (20T)
udine.	98 95	Minnesota (39) @ San Antonio (56)	9/7/12 (20T) 6/16/06
	90	Minnesola (39) @ San Antonio (30)	0/10/00
MOST OFFENSIVE	REBOUN	DS	
Game:	36	Most recently: Atlanta (19) @ Minnesota (17)	9/7/12 (20T)
MOST DEFENSIVE	REBOUN	DS	
Game:	69	Phoenix (37) @ Minnesota (32)	9/12/08
MOST ASSISTS	50		7/10/11
Game:	53	Phoenix (30) @ Minnesota (23)	7/13/11
MOST BLOCKED S	гли		
Game:	21	Tulsa (12) @ Minnesota (9)	5/23/10
dame.	21		0/20/10
MOST STEALS			
Game:	31	Minnesota (12) @ Houston (19)	8/9/00
		· · · · ·	
MOST PERSONAL			
Game:	70	Minnesota (36) @ Detroit (34)	6/20/08 (OT)
	62	Washington (33) @ Minnesota (29)	8/30/08
MOST TURNOVER	c		
Game:	52	Washington (20) @ Minnesota (32)	7/20/07 (OT)
uallit.	52 48	Most recently: Phoenix (28) @ Minnesota (20)	7/20/07 (01) 8/1/09
	-+0	moor recently. I noenix (20) @ Willinesold (20)	0/1/09

FEWEST	POINTS			
Game:		93	Minnesota (48) @ Washington (45)	8/21/99
Half:		33	Houston (22) @ Minnesota (11), 1st	6/30/01
Quarter:		15	San Antonio (8) @ Minnesota (7), 2nd	8/4/11
Overtime:		8		
overtime.		0	Houston (0) @ Minnesota (8)	6/30/04;
			Los Angeles (8) @ Minnesota (0)	7/27/08
FFWFST	FIELD GOAL			
Game:	TILLD UOAL	29	Houston (18) @ Minnesota (11)	7/23/01
dame.		29	Tiouston (10) @ Mininesota (11)	1/23/01
FFWFST	FIELD GOAL	S ATTER	<b>NPTED</b>	
Game:	TILLD GOAL	91	Minnesota (47) @ Seattle (44)	6/30/00
uame.		51	Williesota (47) @ Scattle (44)	0/30/00
I OWEST	FIELD-GOAI	PERCE	NTAGE	
Game:	.252 (29-1		Houston (18-60, .300) @ Minnesota (11-55, .200)	7/23/01
dume.	.202 (20 1	10)		1120/01
FFWEST	THREE-POIN	IT FIFI D	GOALS MADE	
Game:		2	Most recently: Sacramento (0) @ Minnesota (2)	8/27/05
uame.		2		0/21/03
FFWEST	THREE-POIN	IT FIFI D	GOALS ATTEMPTED	
Game:		11	Chicago (7) @ Minnesota (4)	7/1/08
uame.			Unicago (7) @ Minnesota (4)	1/1/00
FFWEST	FREE THRO	WS MAD	IF	
Game:		10	Minnesota (1) @ Portland (9)	7/14/00
uame.		10		//14/00
FFWEST	FREE THRO	WS ATT	MPTED	
Game:		14	Houston (11) @ Minnesota (3)	6/11/06
uame.		14	nousion (11) @ Minnesota (5)	0/11/00
I OWEST	FREE-THRO	W PERC	ENTAGE	
Game:	.435 (10-		Minnesota (1-5, .200) @ Portland (9-18, .500)	7/14/00
dume.	.400 (10	20)	Minicola (1 0, .200) @ Fortiana (5 10, .000)	1/14/00
FFWFST	REBOUNDS			
Game:		43	Minnesota (21) @ New York (22)	7/11/99
aamor				.,
FEWEST	<b>OFFENSIVE</b>	REBOUN	IDS	
Game:		5	New York (2) @ Minnesota (3)	7/6/01
aamor		0		.,,,,,,,,
FEWEST	DEFENSIVE	REBOUN	IDS	
Game:		27	Minnesota (19) @ Miami (8)	5/28/02
FEWEST	ASSISTS			
Game:		15	Minnesota (8) @ Miami (7)	6/10/00
aamor				0,10,00
FEWEST	<b>BLOCKED S</b>	HOTS		
Game:		0	Cleveland (0) @ Minnesota (0)	5/31/00;
aamor		0	Washington (0) @ Minnesota (0)	8/30/11
				0/00/11
FEWEST	STEALS			
Game:		2	Minnesota (0) @ Charlotte (2)	7/21/99
samo.		-		
FEWEST	PERSONAL	FOULS		
Game:		21	Connecticut (10) @ Minnesota (11)	7/9/11
FEWEST	TURNOVERS	3		
Game:		13	Seattle (7) @ Minnesota (6)	8/7/07

FSOTA

**MEDIA GUIDE** 

AUGUSTUS BRUNSON HARRIS JARRY McCARVILLE L. MOORE M. MOORE PETERS RODGERS WHALEN WRIGHT ADDITIONAL RIGHTS

104

## TARGET CENTER RECORDS

#### INDIVIDUAL RECORDS

#### **MOST POINTS**

NX FIFTE

WUST FUINTS			
Game:	36	Seimone Augustus, Minnesota vs. Phoenix	7/24/10 (20T)
	34	Most recently: Katie Smith, Minnesota vs. Connecticut	7/10/03
Half:	29	Katie Smith, Minnesota vs. Los Angeles (2nd)	6/3/00
Quarter:	19	Maya Moore, Minnesota vs. Tulsa (2nd)	7/12/12
Overtime:	11	Diana Taurasi, Phoenix	7/24/10
MOST FIELD G	OALS M	ADE	
Game:	14	Seimone Augustus, Minnesota vs. Phoenix	7/24/10 (20T)
	13	Most recently: Cappie Pondexter, Phoenix	5/31/08
MOST FIELD G		TEMPTED	
Game:	29		0/0/10 (OT)
Game:	29 28	Renee Montgomery, Connecticut Seimone Augustus, Minnesota vs. New York	8/3/10 (0T) 6/24/06
	20	Semilone Augustus, Minnesola VS. New Tork	0/24/00
HIGHEST FIELD	D-GOAL	PERCENTAGE	
Game: 1.	000	(8-8) Svetlana Abrosimova, Minnesota vs. Detroit	7/13/05;
		(8-8) Taj McWilliams-Franklin, Minnesota vs. Seattle	6/6/12
MOST THREE		IELD GOALS MADE	
Game:	6	Most recently: Maya Moore, Minnesota vs. Indiana	9/17/12
			5/17/12
MOST THREE-	POINT F	IELD GOALS ATTEMPTED	
Game:	15	Shanna Crossley, San Antonio	8/19/07
MOST FREE TH	IBUMG I	MADE	
Game:	14	Most recently: Glory Johnson, Tulsa	7/12/12
			1/12/12
MOST FREE TH	IROWS /	ATTEMPTED	
Game:	18	Svetlana Abrosimova, Minnesota vs. Utah	5/25/02 (OT)
	17	Candice Wiggins, Minnesota vs. Houston	6/21/08
HIGHEST FREE	-THROW	/ PERCENTAGE	
	000	(14-14) Diana Taurasi, Phoenix	7/24/10 (20T)
	000	(13-13) Tina Thompson, Houston	6/17/03
		(10 10) find frompoori, frodotori	0,11,00
MOST REBOUN			
Game:	23	Michelle Snow, Houston	8/4/06 (OT)
	20	Érika de Souza, Atlanta	7/14/10
MOST OFFENS	IVE REB	OUNDS	
Game:	10	Rebekkah Brunson, Minnesota vs. Atlanta	9/7/12 (20T)
	8	Most recently: Rebekkah Brunson, Minnesota vs. New York	
		· · ·	
MOST DEFENS			0/00/04 (07)
Game:	15	Michelle Snow, Houston	6/30/04 (OT);
	14	Rebekkah Brunson, Minnesota vs. San Antonio	8/28/12 (OT) 7/14/10
	14	Most recently: Érika de Souza, Atlanta	7/14/10
MOST ASSISTS	S		
Game:	14	Noelle Quinn, Minnesota vs. San Antonio	8/19/07
MOST BLOCKE		e	
Game:	7	Margo Dydek, San Antonio	7/16/03
	1	Margo Dyuek, San Antonio	7/10/03
MOST STEALS			
Game:	7	Most recently: Maya Moore, Minnesota vs. Los Angeles	9/4/12
MOST TURNOV	FRS		
Game:	9	Betty Lennox, Minnesota vs. Utah	5/25/02 (OT);
dunit.	3	DeLisha Milton-Jones, Los Angeles	6/10/09
		•	5, 10,05
MOST MINUTE	S PLAYE	ED	
Game (Reg.):	40	Most recently: Shannon Johnson, Seattle	9/5/09
Game (OT):	49	Sonja Tate, Minnesota vs. Los Angeles	7/1/99 (20T)

ΓE/	AM	HI	GH	IS

MOST POINTS	5		
Game: Half:	127 114 64	Phoenix Minnesota vs. Los Angeles Minnesota vs. Sacramento (1st)	7/24/10 (20T) 5/31/06 8/28/09;
Quarter: Overtime:	39 17	Phoenix (2nd) Phoenix (4th) Phoenix (2nd) Minnesota vs. San Antonio	7/13/11 7/13/11 7/24/10; 8/28/12
MOST FIELD	GOALSIN		0/20/12
Game:	47 44	Phoenix Minnesota vs. Phoenix	7/24/10 (20T) 5/20/12
MOST FIELD Game:	<b>GOALS A</b> 96 86	ITTEMPTED Connecticut Most recently: Minnesota vs. Phoenix	8/3/10 (OT) 7/13/11
HIGHEST FIEL Game:	<b>.D-GOAL</b> .571	PERCENTAGE (44-77) Minnesota vs. Phoenix	5/20/12
MOST THREE Game:	- <b>POINT I</b> 16	FIELD GOALS MADE Minnesota vs. Sacramento	8/28/09
MOST THREE Game:	- <b>POINT I</b> 34	FIELD GOALS ATTEMPTED Seattle	5/27/12
MOST FREE T	HROWS	MADE	
Game:	42 33	Washington Minnesota vs. Phoenix	7/20/07 (OT) 5/31/08
MOST FREE T Game:	<b>THROWS</b> 55 40	ATTEMPTED Washington Minnesota vs. Phoenix Minnesota vs. Phoenix	7/20/07 (0T) 5/31/08; 8/1/09
	<b>E-THRO</b> .000	N PERCENTAGE (20-20) Los Angeles (20-20) Minnesota vs. Phoenix	5/28/03; 8/4/03
MOST REBOU			
Game:	53 49	Minnesota vs. Atlanta Most recently: Minnesota vs. New York	9/7/12 (20T) 6/21/12
MOST OFFEN Game:	24 20	BOUNDS Connecticut Most recently: Minnesota vs. Los Angeles	8/3/10 (OT) 8/20/11
MOST DEFEN			
Game:	37	Most recently: Los Angeles	7/27/10
MOST ASSIST Game:	30	Minnesota vs. San Antonio Phoenix	8/19/07; 7/13/11
MOST BLOCK			
Game:	14	Indiana	6/6/10
MOST STEALS Game:	<b>S</b> 21	Washington	7/20/07 (OT)
υαΠις.	18	Phoenix	6/27/03
MOST PERSO			
Game:	36	Washington Phoenix	7/7/09 (0T); 8/1/09

INNESOTA LYNX

**MEDIA GUIDE** 

AUGUSTUS BRUNSON HARRIS JARRY McCARVILLE L. MOORE M. MOORE PETERS RODGERS WHALEN WRIGHT ADDITIONAL RIGHTS

105

**ERECORDS** 

ш

5 AR

NX FIFTE

MOST TURNO	VERS		
Game:	32	Minnesota vs. Washington	7/20/07 (OT)
	28	Most recently: Phoenix	8/1/09
<b>TEAM LO</b>	WS -		
FEWEST POIN	τs		
Game:	44	Miami	7/28/00
Half:	11	Minnesota vs. Houston (1st)	6/30/01
Quarter:	5	Seattle (1st)	9/5/09
Overtime:	0	Houston	6/30/04;
		Minnesota vs. Los Angeles	7/27/08
FEWEST FIELD	D GOALS	MADE	
Game:	11	Minnesota vs. Houston	7/23/01
FEWEST FIELD	) GOALS	ATTEMPTED	
Game:	40	Minnesota vs. Portland	7/10/02
LOWEST FIELI		PERCENTAGE	
	.200	(11-55) Minnesota vs. Houston	7/23/01
		(,	
Game:	C	FIELD GOALS MADE Most recently: Minnesota vs. Indiana	6/6/10
	-	-	0/0/10
		FIELD GOALS ATTEMPTED	- 14 14 -
Game:	3	Houston	7/8/07
LOWEST THRE	E-POIN	FIELD-GOAL PERCENTAGE	
Game:	.000	(0-13) Minnesota vs. New York	7/24/05
FEWEST FREE	THROW	S MADE	
Game:	2	Sacramento	5/24/03;
		Minnesota vs. Houston	6/11/06
FEWEST FREE	THROW	S ATTEMPTED	
Game:	3	Minnesota vs. Houston	6/11/06
		/ PERCENTAGE	
	.286	(2-7) Sacramento	5/24/03
		(2 /) duoramonto	0,2 1,00
FEWEST REBO Game:	18	Phoenix	6/27/03
			0/21/03
FEWEST OFFE			2/2/22
Game:	2	Minnesota vs. Los Angeles New York	8/6/99; 7/6/01
			//0/01
FEWEST DEFE			211/22
Game:	10	Phoenix	8/4/03
FEWEST ASSI			
Game:	5	Washington	7/20/07 (OT)
FEWEST BLOO	KED SH	OTS	
Game:	0	Most recently: Seattle	6/6/12
FEWEST STEA	IS		
Game:	2	Most recently: Connecticut	8/3/10 (OT)
FEWEST PERS		2	
Game:	9 9	Most recently: Houston	6/11/06
	-	most recently. nouston	0/11/00
FEWEST TURN		Minnessle up Contil	0 17 10 7
Game:	6	Minnesota vs. Seattle Connecticut	8/7/07; 8/7/09
		oomootiout	0///05

Longest game (regulation):	2:14	@ Phoenix, 9/3/08
Longest game (overtime):	2:43	vs. Washington, 7/7/09 (0T)
Shortest game:	1:39	vs. Sacramento, 8/4/00;
		vs. Houston, 6/11/06
Most points scored by Minnesota in a loss:	124	vs. Phoenix (127), 7/24/10 (20T)
Fewest points scored by Minnesota in a victory:	48	@ Washington (45), 8/21/99
Most consecutive points scored, team:	22	@ Seattle, 1st guarter, 6/9/11
Most consecutive points scored to open game, team:	22	@ Seattle, 6/9/11
Most consecutive points allowed, team:	21	@ Charlotte, 1st half, 9/11/04
Most consecutive points allowed to open game, team:	21	@ Charlotte, 9/11/04
Most players scoring in double figures:	6	Most recently: vs. Atlanta, 9/7/12 (20T)
(Moore 23, Brunson 15, McWilliams-Franklin 15, Augustus 14, 1		
Most players scoring 20 or more points:	3	Most recently: @ Seattle, 8/21/12
(Augustus 22, Brunson 20, Moore 20)	5	
Most points off the bench:	57	@ Houston, 7/17/08
(Wiggins 27, Hayden-Johnson 14, Rasmussen 10, Houston 4, H		
	8:21	,
Quickest disqualification on personal fouls:		Vanessa Hayden, vs. Los Angeles, 5/31/06
Earliest disqualification on personal fouls: 9:36, 4th		Nicky Anosike, @ San Antonio, 7/19/08
Most technical fouls, team:	3	@ Phoenix, 7/22/09
Candice Wiggins, Jennifer Gillom, Delay of Game. (Referees: Cla		
Most technical fouls, both teams:	5	@ Los Angeles, 7/15/00
MIN: Keitha Dickerson; LA: DeLisha Milton 2, Lisa Leslie, Micha	iel Coope	r. (Referees: Sally Bell, Jeneane Pence, Roy Guid
SEASON - INDIVIDUAL		
	00	Colorado Augustus 0007
Most games with 20 or more points:	23	Seimone Augustus, 2007
Most games with 10 or more points:	34	Seimone Augustus, 2007
Most games with 10 or more rebounds:	16	Rebekkah Brunson, 2010
Most games with 10 or more assists:	4	Lindsay Whalen, 2010
Most consecutive games with 20 or more points:	6	Katie Smith (6/16/01 thru 6/28/01);
		Katie Smith (7/1/03 thru 7/17/03)
Most consecutive games with 10 or more points:	88	Seimone Augustus (6/18/06 thru 9/7/08)
Most times led or shared scoring lead:	29	Seimone Augustus, 2007
Most times led or shared rebounding lead:	23	Rebekkah Brunson, 2010
Most times led or shared assist lead:	29	Lindsay Whalen, 2011
05400N 754M		
SEASON - TEAM		0010
Most 80-point games:	26	2012
Most consecutive 80-point games:	15	6/27/12 thru 9/9/12
Most games under 60 points:	16	1999
Most consecutive games under 60 points:	4	7/11/00 thru 7/20/00; 6/30/01 thru 7/6/01
Most 80-point games allowed:	22	2009
Most consecutive 80-point games allowed:	6	7/10/07 thru 7/25/07
Most games holding the opponent under 60 points:	11	1999
Most consecutive games holding the opponent under 60:	4	6/25/01 thru 7/1/01
Most games to shoot .500+:	13	2012
	5	5/30/12 thru 6/9/12
Most consecutive games to shoot .500+:		
Most consecutive games to shoot .500+: Most games to shoot under .400:	22	2001
-		
Most games to shoot under .400:	22	
Most games to shoot under .400: Most consecutive games to shoot under .400:	22 6	6/30/01 thru 7/10/01

Most consecutive games for the opponent to shoot under .400: 5 6/11/02 thru 6/21/02; 6/1/12 thru 6/15/12

**MEDIA GUIDE** 



# MINIESOTALYNX **MEDIA GUIDE**

## MISCELLANEOUS RECORDS

#### LYNX HONOR ROLL

#### WNBA CHAMPIONS

#### WNBA FINALS MOST VALUABLE PLAY-

FR 2011 Seimone Augustus

**COACH OF THE YEAR** Chervl Reeve 2011 2004 Suzie McConnell Serio

#### **ROOKIE OF THE YEAR**

- 2011 Mava Moore 2006 Seimone Augustus
- 2000 Betty Lennox

#### KIM PERROT SPORTSMANSHIP AWARD

2004 Teresa Edwards

#### SIXTH WOMAN OF THE YEAR

2008 Candice Wiggins

#### ALL-WNBA TEAM

- 2012 Seimone Augustus (1st) Mava Moore (2nd) Lindsay Whalen (2nd)
- Lindsav Whalen (1st) 2011 Seimone Augustus (2nd)
- Seimone Augustus (2nd) 2007
- 2006 Seimone Augustus (2nd)
- 2003 Katie Smith (1st)
- 2002 Katie Smith (2nd)
- 2001 Katie Smith (1st)
- 2000 Betty Lennox (2nd) Katie Smith (2nd)

#### ALL-DEFENSIVE TEAM

- 2011 Rebekkah Brunson (1st)
- Rebekkah Brunson (2nd) 2010
- 2009 Nicky Anosike (1st)

#### **ALL-ROOKIE TEAM**

- 2011 Maya Moore 2010 Monica Wright
- Renee Montgomery 2009
- 2008 Nicky Anosike Candice Wiggins

ALL-ST/	AR GAME
2011	Seimone Augustus

2011	oonnon agaotao
	Rebekkah Brunson*
	Maya Moore*
	Lindsay Whalen
2010	Rebekkah Brunson
	Lindsay Whalen
2009	Nicky Anosike
	Charde Houston
2007	Seimone Augustus
2006	Seimone Augustus
2005	Katie Smith
2003	Katie Smith
2002	Katie Smith
2001	Katie Smith
2000	Betty Lennox
	Katie Smith*

#### 1999 Tonya Edwards (\*denotes starter)

#### PLAYER OF THE MONTH

2011

Lindsay Whalen (August) Seimone Augustus (July) Rebekkah Brunson (June)

#### **ROOKIE OF THE MONTH**

Maya Moore (August) 2011 Maya Moore (July) Candice Wiggins (June) 2008

#### PLAYER OF THE WEEK

- 2012 Maya Moore (Sept. 10) Maya Moore (Aug. 20) Seimone Augustus (Aug. 29) 2011 Seimone Augustus (Aug. 8) Seimone Augustus (July 25) Rebekkah Brunson (July 18) Rebekkah Brunson (June 13) Lindsay Whalen (Aug. 9) 2010 Seimone Augustus (June 21)
- Candice Wiggins (June 29) 2009 Seimone Augustus (June 15) 2008 Seimone Augustus (June 2)
- 2006 Seimone Augustus (June 5) 2001 Katie Smith (June 3)
- Katie Smith (June 16) 2000

#### LYNX AMONG LEAGUE LEADERS

1999					
T222					
Brandy Reed	7th scoring (16.1)				
,	0 ( )				
Katie Smith	9th 3FG pct. (.382)				
Tonya Edwards	11th scoring (14.8)				

#### 2000

Katie Smith 1st minutes (37.3), 2nd scoring (20.2), 9th FT pct. (.869) 5th 3FG pct. (.396), 10th scoring (16.9) Betty Lennox

#### 2001 ·

Katie Smith 1st scoring (23.1), 1st minutes (38.6), 6th FT pct. (.895) Svetlana Abrosimova 15th scoring (13.2)

#### 2002 -

Katie Smith 1st minutes (36.7), 8th scoring (16.5) Tamika Williams 2nd FG pct. (.561), 7th rebounding (7.4) Tamara Moore 5th FT pct. (.857)

#### 2003

Tamika Williams 1st FG pct. (.668) Katie Smith 5th scoring (18.2), 6th minutes (34.9), 7th FT pct. (.881) Teresa Edwards 7th assists (4.4)

#### 2004

Katie Smith 1st FT pct. (.899), 3rd minutes (34.8), 5th 3FG pct. (.432) Tamika Williams 1st FG pct. (.540) Nicole Ohlde 7th blocks (1.32)

#### 2005

2nd blocks (2.19) Vanessa Hayden 7th 3FG pct. (.420) Chandi Jones Stacey Lovelace 10th 3FG pct. (.413)

#### 2006

Seimone Augustus 2nd scoring (21.9), 5th FT pct. (.897), 6th minutes (33.1) Vanessa Hayden 6th blocks (1.33) Amber Jacobs 8th 3FG pct. (.392)

#### 2007 -

2nd 3FG pct. (.446) Svetlana Abrosimova 2nd scoring (22.6), 4th FG pct. (.508), 5th 3FG pct. (.419), Seimone Augustus 7th FT pct. (.873) Noelle Quinn 7th assists (4.4)

#### 2008 Nicky Anosike Seimone Augustus

2nd steals (2.21), 9th rebounding (6.8), 10th blocks (1.26) 3rd scoring (19.1), 6th minutes (33.6), 7th FT pct. (.890) Candice Wiggins 7th steals (1.80), 15th scoring (15.7) Charde Houston 9th FG pct. (.492)

#### 2009

Nicky Anosike 2nd steals (2.70), 7th rebounding (7.4), 10th FG pct. (.491) Candice Wiggins 8th FT pct. (.893) Roneeka Hodges 9th 3FG pct. (.398)

#### 2010

Nicky Anosike 2nd steals (2.00), 9th blocks (1.03), 10th rebounding (6.8) Rebekkah Brunson 2nd rebounding (10.3), 10th blocks (0.97) Lindsay Whalen 3rd assists (5.6), 3rd minutes (33.6), 5th FT pct. (.899) Seimone Augustus 5th minutes (33.3), 8th scoring (16.9)

#### 2011

Lindsay Whalen 1st assists (5.9), 8th FG pct. (.511) Rebekkah Brunson 3rd rebounding (8.9), 9th FG pct. (.511) Seimone Augustus 8th scoring (16.2), 9th 3FG pct. (.417), 10th FT pct. (.865)

#### 2012

Lindsay Whalen Taj McWilliams-Franklin Seimone Augustus Rebekkah Brunson Maya Moore

#### 1st assists (5.4), 9th FG pct. (.505) 3rd blocks (1.39), 6th FG pct. (.519) 4th 3FG pct. (.437), 9th scoring (16.6) 4th rebounding (8.9), 5th blocks (0.94), 8th FG pct. (.505) 4th FT pct. (.879), 11th scoring (16.4)

AUGUSTUS BRUNSON HARRIS JARRY McCARVILLE L. MOORE M. MOORE PETERS RODGERS WHALEN WRIGHT ADDITIONAL RIGHTS

### **MISCELLANEOUSRECORDS**

LYN	X YEAR-BY-YEA	R FINISH	I ———				
Year	Head Coach	Record	West	GB	Home	Road	Attnd.
1999	Brian Agler	15-17	4th (6)	11	8-8	7-9	10,494
2000	Brian Agler	15-17	6th (8)	13	8-8	7-9	7,290
2001	Brian Agler	12-20	6th (8)	16	6-10	6-10	7,538
2002	Agler/VanDerveer	10-22	8th (8)	15	7-9	3-13	7,819
2003	Suzie McConnell Serio	18-16	4th (7)	6	11-6	7-10	7,074
2004	Suzie McConnell Serio	18-16	3rd (7)	7	11-6	7-10	7,418
2005	Suzie McConnell Serio	14-20	6th (7)	11	11-6	3-14	6,673
2006	McConnell Serio/Jenkins	10-24	7th (7)	15	8-9	2-15	6,442
2007	Don Zierden	10-24	6th (7)	13	7-10	3-14	6,971
2008	Don Zierden	16-18	6th (7)	8	9-8	7-10	7,057
2009	Jennifer Gillom	14-20	5th (6)	9	9-8	5-12	7,537
2010	Cheryl Reeve	13-21	5th (6)	15	7-10	6-11	7,622
2011	Cheryl Reeve	27-7	1st (6)	_	14-3	13-4	8,447
2012	Cheryl Reeve	27-7	1st (6)	_	16-1	11-6	9,683
Totals		219-249			132-102	87-147	

#### ALL-TIME LYNX RECORD BY MONTH

Year	May	June	July	August	September	Overall
1999		4-3	7-7	4-7		15-17
2000	1-0	8-5	4-9	2-3		15-17
2001	1-0	4-6	2-11	5-3		12-20
2002	1-1	4-7	2-11	3-3		10-22
2003	2-1	5-5	6-5	5-5		18-16
2004	2-3	4-5	8-3	1-0	3-5	18-16
2005	1-2	7-5	3-6	3-7		14-20
2006	1-3	4-7	4-8	1-6		10-24
2007	0-5	5-5	2-10	3-4		10-24
2008	4-0	4-7	5-6	1-0	2-5	16-18
2009		7-3	3-6	2-8	2-3	14-20
2010	1-5	4-5	2-6	6-5		13-21
2011		6-3	7-1	11-2	3-1	27-7
2012	5-0	8-1	2-3	6-0	6-3	27-7
Totals	19-20	74-67	57-92	53-53	16-17	219-249

#### ALL-TIME LYNX RECORD BY CONFERENCE

	Wes	tern Confere	Eastern Conference			
Year	Home	Road	Total	Home	Road	Total
1999	5-5	3-7	8-12	3-3	4-2	7-5
2000	3-7	2-9	5-16	5-1	5-0	10-1
2001	5-6	4-6	9-12	1-4	2-4	3-8
2002	5-5	1-10	6-15	2-4	2-3	4-7
2003	9-3	5-7	14-10	2-3	2-3	4-6
2004	8-3	4-7	12-10	3-3	3-3	6-6
2005	7-4	2-9	9-13	4-2	1-5	5-7
2006	5-5	1-9	6-14	3-4	1-6	4-10
2007	5-6	3-8	8-14	2-4	0-6	2-10
2008	5-5	3-7	8-12	4-3	4-3	8-6
2009	4-6	3-7	7-13	5-2	2-5	7-7
2010	5-6	3-8	8-14	2-4	3-3	5-7
2011	10-1	8-3	18-4	4-2	5-1	9-3
2012	11-0	6-5	17-5	5-1	5-1	10-2
Totals	87-62	48-102	135-164	45-40	39-45	84-85

#### CIMITUL ADCECT MAADCINIC

INNESO AL

		GEST MARG	INS ——	
BIGGEST			_	
Margin	Opponent	Score	Date	Site
43	Los Angeles	114-71	5/31/06	Target Center
32	New York	102-70	6/21/12	Target Center
30	Tulsa	101-71	6/30/11	BOK Center
29	Phoenix	109-80	6/27/09	Target Center
29	Washington	98-69	8/17/12	Target Center
BIGGEST	ROAD WINS			
Margin	Opponent	Score	Date	Site
30	Tulsa	101-71	6/30/11	BOK Center
26	Washington	96-70	9/14/08	Verizon Center
23	Phoenix	89-66	9/21/12	US Airways Center
22	Indiana	96-74	6/7/09	Conseco Fieldhous
21	Tulsa	107-86	7/10/12	BOK Center
BIGGEST	LOSSES			
Margin	Opponent	Score	Date	Site
39	Sacramento	52-91	7/3/01	Target Center
38	Indiana	51-89	6/6/10	Target Center
33	Phoenix	46-79	7/29/99	America West Aren
31	Utah	56-87	7/5/02	Delta Center
31	Phoenix	68-99	8/8/06	US Airways Center
BIGGEST	HOME LOSSES			
Margin	Opponent	Score	Date	Site
39	Sacramento	52-91	7/3/01	Target Center
38	Indiana	51-89	6/6/10	Target Center
27	Sacramento	59-86	7/22/06	Target Center
24	Phoenix	79-103	7/25/07	Target Center
19	Phoenix	55-74	6/20/00	Target Center
19	Connecticut	53-72	7/17/05	Target Center

#### TOP SCORING GAMES OFF THE BENCH

Lynx			
Pts	Player	Opponent	Date
32	Monica Wright	Phoenix	6/1/10
27	Candice Wiggins	@ Houston	7/17/08
26	Candice Wiggins	@ New York	6/14/08
26	Charde Houston	@ Phoenix	7/29/10
25	Candice Wiggins	@ Tulsa	7/10/12
24	Candice Wiggins	Houston	6/21/08
24	Candice Wiggins	@ San Antonio	7/19/08
24	Charde Houston	Los Angeles	8/12/10

Uppor	ients		
Pts	Player	Team	Date
33	Renee Montgomery	Connecticut	8/3/10 (OT)
30	Angel McCoughtry	Atlanta	9/7/12 (20T)
26	Bridget Pettis	Phoenix	6/2/01
25	Tina Thompson	@ Houston	7/17/08
24	Penny Taylor	@ Phoenix	8/8/06
24	DeWanna Bonner	Phoenix	7/13/11

AUGUSTUS BRUNSON HARRIS JARRY McCARVILLE L. MOORE M. MOORE PETERS RODGERS WHALEN WRIGHT ADDITIONAL RIGHTS

MEDIA GUIDE

### MISCELLANEOUS RECORDS

#### ALL-TIME RECORD STREAKS

#### LONGEST WINNING STREAKS

LUN	GEST WINNING STREAKS	LUNGEST LUSING STREAKS
13	9/4/11–6/15/12	10 8/8/06-6/3/07
11	7/10/12–9/9/12	10 7/1/07–7/25/07
9	7/15/11–8/7/11	8 7/5/00-7/21/00
7	8/16/07-6/3/08	7 7/3/02–7/19/02
6	7/9/04-7/22/04	7 8/18/05-5/27/06
6	8/18/11-8/30/11	
LON	GEST HOME WINNING STREAKS	LONGEST HOME LOSING STREAKS
9	7/16/11–8/30/11	5 7/3/07–7/25/07
9	9/8/11–6/27/12	4 7/3/02–7/19/02
8	7/12/12–9/17/12 (current)	4 7/22/06-8/4/06
7	7/8/03-8/4/03	4 5/20/07-6/1/07
6	MR: 8/7/07-6/8/08	4 7/10/09–8/1/09
LON	GEST ROAD WINNING STREAKS	LONGEST ROAD LOSING STREAKS
10	8/18/11–6/15/12	12 6/4/02–7/31/02
5	6/30/11-8/7/11	10 7/26/05–6/4/06
4	7/10/12–9/9/12	9 7/28/06-6/3/07
3	MR: 9/14/08-6/16/09	9 7/31/09-9/13/09

LONCERT LORING STREAKS

#### 

ALL-					
Lead	Score	e/Time	vs./@ Opponent	Final Score	Date
25	25-50	1:30, 2nd Quarter	vs. Atlanta	97-93 (20T)	9/7/12
20	35-55	6:42, 2nd Half	vs. Phoenix	61-59	7/9/04
17	41-58	3:58, 3rd Quarter	vs. San Antonio	85-80	7/9/06
16	16-32	4:43, 1st Half	@ Orlando	71-66	7/7/99
16	33-49	10:00, 3rd Quarter	@ Chicago	87-82 (OT)	8/7/10
16	30-46	0:41. 2nd Quarter	@ Indiana	83-79 (OT)	8/22/10

#### LEADS THAT GOT AWAY -

Lead	Score	/Time	vs./@ Opponent	Final Score	Date	
19	40-21	2:27, 1st Half	vs. Los Angeles	77-81 (20T)	7/1/99	
17	66-49	8:28, 4th Quarter	vs. Washington	87-91 (OT)	7/20/07	
17	28-11	1:29, 1st Quarter	@ New York	67-80	8/23/09	
17	45-28	5:45, 2nd Quarter	vs. Phoenix	124-127 (20T)	7/24/10	
17	27-10	8.48 2nd Quarter	vs. Los Angeles	77-78	8/12/10	

#### YEARLY STATISTICAL RANKINGS -

	P	ts ——	FG	i% —							
Year	Off	Def	Off	Def	FT%	3Pt%	Reb	Ast	Stl	TO	Blk
1999	11	3	12	9	8	5	12	4	11	1	12
2000	9	9	13	8	5	2	15	9	14	8	16
2001	9	9	16	2	4	11	9	13	15	14	6
2002	16	5	12	6	16	7	6	12	13	15	10
2003	5	9	2	11	11	5	2	2	8	13	12
2004	12	2	12	2	12	10	6	7	9	13	3
2005	10	7	10	6	8	3	8	4	6	12	6
2006	8	13	7	12	11	4	9	13	14	6	8
2007	5	12	9	13	5	12	5	4	12	6	13
2008	2	12	2	11	5	11	10	6	3	1	8
2009	3	12	10	13	8	6	9	12	4	4	6
2010	6	9	12	9	9	11	4	11	3	1	9
2011	3	2	2	1	10	4	1	3	9	2	6
2012	1	5	1	2	7	1	2	1	9	5	2

LYNX	ATTENDANC	E			
	Total Home	Avg. Home	WNBA	Avg. Road	Avg. WNBA
Year	Attendance	Attendance	Rank	Attendance	Attendance
1999	167,901	10,494	5th (12)	9,313	10,207
2000	116,638	7,290	12th (16)	8,659	9,040
2001	120,607	7,538	11th (16)	8,899	9,075
2002	125,110	7,819	11th (16)	9,022	9,228
2003	120,253	7,074	12th (14)	8,532	8,826
2004	126,108	7,418	11th (13)	8,925	8,593
2005	113,447	6,673	12th (13)	7,462	8,171
2006	109,522	6,442	12th (14)	7,340	7,443
2007	118,513	6,971	12th (13)	7,754	7,742
2008	119,972	7,057	12th (14)	7,584	7,943
2009	128,127	7,537	9th (13)	8,199	8,024
2010	129,582	7,622	8th (12)	7,069	7,822
2011	143,607	8,447	5th (12)	8,464	7,888
2012	164,617	9,683	2nd (12)	7,267	7,457
Totals	1,804,004	7,709	_	8,171	8,403

**MEDIA GUIDE** 

I FSIDIA

#### LYNX ALL-TIME LARGEST CROWDS -

Home			Road		
16,227	vs. Connecticut	July 14, 2004	19,839	at Washington	Aug. 21, 1999
15,318	vs. Tulsa	July 12, 2012	18,165	at Indiana*	Oct. 19, 2012
15,258	vs. Atlanta*	Oct. 2, 2011	17,317	at Sacramento	June 1, 2002
15,124	vs. Atlanta*	Oct. 5, 2011	17,317	at Sacramento	May 22, 2004
14,793	vs. Chicago	July 19, 2006	15,770	at New York	July 13, 2001
*Playoff game	9				

#### ALL-TIME HOME OPENER RESULTS (8-5)

Date	Score	Site	Attendance
6/12/99	Minnesota 68, Detroit 51	Target Center	12,122
5/31/00	Minnesota 73, Cleveland 62	Target Center	6,948
6/2/01	Phoenix 89, Minnesota 80	Target Center	10,040
5/25/02	Utah 79, Minnesota 75 (OT)	Target Center	11,481
5/24/03	Minnesota 72, Sacramento 71	Target Center	10,967
5/28/04	Minnesota 73, Washington 62	Target Center	6,361
5/25/05	Minnesota 68, Los Angeles 65	Target Center	5,665
5/23/06	Connecticut 81, Minnesota 69	Target Center	9,471
5/20/07	Sacramento 74, Minnesota 64	Target Center	9,831
5/18/08	Minnesota 84, Detroit 70	Target Center	9,972
6/6/09	Minnesota 102, Chicago 85	Target Center	8,708
5/16/10	Washington 87, Minnesota 76	Target Center	9,985
6/5/11	Minnesota 86, Los Angeles 69	Target Center	10,123
5/20/12	Minnesota 105, Phoenix 83	Target Center	12.611

#### **ALL-TIME OPENING GAME RESULTS (7-6)**

Date	Score	Site	Attendance	
6/12/99	Minnesota 68, Detroit 51	Target Center	12,122	
5/31/00	Minnesota 73, Cleveland 62	Target Center	6,948	
5/31/01	Minnesota 82, Portland 65	Rose Garden	10,315	
5/25/02	Utah 79, Minnesota 75 (OT)	Target Center	11,481	
5/24/03	Minnesota 72, Sacramento 71	Target Center	10,967	
5/20/04	Seattle 88, Minnesota 85	KeyArena	6,624	
5/22/05	Houston 79, Minnesota 65	Toyota Center	8,250	
5/23/06	Connecticut 81, Minnesota 69	Target Center	9,471	
5/19/07	Indiana 83, Minnesota 64	Conseco Fieldhouse	9,210	
5/18/08	Minnesota 84, Detroit 70	Target Center	9,972	
6/6/09	Minnesota 102, Chicago 85	Target Center	8,708	
5/15/10	Minnesota 80, Tulsa 74	BOK Center	7,806	
6/3/11	Los Angeles 82, Minnesota 74	Staples Center	13,589	
5/20/12	Minnesota 105, Phoenix 83	Target Center	12,611	

#### LYNX ALL-TIME OVERTIME RECORD

NNX FIFTER

RECORDS

S

 $\overline{\bigcirc}$ 

ш 7 

ш

MIS(

		Home	Road	Total
Year	Games	W-L	W-L	W-L
1999	2	0-2	0-0	0-2
2000	1	0-0	1-0	1-0
2001	3	1-0	0-2	1-2
2002	3	1-1	0-1	1-2
2003	2	1-1	0-0	1-1
2004	2	2-0	0-0	2-0
2005	2	0-0	1-1	1-1
2006	1	0-1	0-0	0-1
2007	3	1-1	0-1	1-2
2008	4	0-1	2-1	2-2
2009	2	1-0	0-1	1-1
2010	4	1-1	2-0	3-1
2011	0	0-0	0-0	0-0
2012	2	2-0	0-0	2-0
Totals	31	10-8	6-7	16-15

#### **OVERTIME SUMMARY**

Team	Date	Site	W/L	Min-Opp
Atlanta	9/7/12	Target Center	W	97-93 (20T)
Chicago	8/7/10	Allstate Arena	W	87-82
Cleveland	6/24/00	Gund Arena	W	60-57
Connecticut	6/13/07	Target Center	W	77-73
	8/3/10	Target Center	W	111-103
Detroit	7/1/02	Target Center	W	85-80
	8/23/03	Target Center	L	77-86
	8/11/05	The Palace	L	66-72
	6/20/08	The Palace	L	93-98
Houston	6/1/03	Target Center	W	68-64
	6/30/04	Target Center	W	58-50
	8/4/06	Target Center	L	73-77
	5/27/08	Reliant Arena	W	98-92
Indiana	7/24/08	Conseco Fieldhouse	W	84-80
	8/22/10	Conseco Fieldhouse	W	83-79
Los Angeles	7/1/99	Target Center	L	77-81 (20T)
	7/8/01	Staples Center	L	95-100
	7/27/08	Target Center	L	84-92
Orlando	8/20/99	Target Center	L	80-83
Phoenix	7/24/10	Target Center	L	124-127 (20T)
Sacramento	8/5/01	Target Center	W	79-76
	7/11/04	Target Center	W	83-73
San Antonio	9/1/09	AT&T Center	L	82-84 (20T)
	8/28/12	Target Center	W	96-84
Seattle	6/4/02	KeyArena	L	68-78
	6/15/05	KeyArena	W	86-81
Utah	7/28/01	Delta Center	L	60-68
	5/25/02	Target Center	L	75-79
Washington	7/10/07	Verizon Center	L	83-91
	7/20/07	Target Center	L	87-91
	7/7/09	Target Center	W	96-94

# AR <u>YEAR-BY-YE</u>

#### **TOTAL POINTS** ..558 2012 Maya Moore.. 2011 Seimone Augustus. ..551 Seimone Augustus.. 2010 ..422 2009 Candice Wiggins... 2008 Seimone Augustus. ..591 2007 Seimone Augustus .769 2006 Seimone Augustus .744 2005 Nicole Ohlde. ..382 2004 Katie Smith ..432 2003 Katie Smith ..620 2002 Katie Smith ..512 2001 Katie Smith ..739 2000 Katie Smith ..646 Tonya Edwards

#### SCORING AVERAGE

1999

2012	Seimone Augustus	16.6
2011	Seimone Augustus	16.2
2010	Seimone Augustus	16.9
2009	Nicky Anosike	13.2
2008	Seimone Augustus	19.1
2007	Seimone Augustus	22.6
2006	Seimone Augustus	21.9
2005	Nicole Ohlde	11.2
2004	Nicole Ohlde	11.7
2003	Katie Smith	18.2
2002	Katie Smith	16.5
2001	Katie Smith	23.1
2000	Katie Smith	20.2
1999	Brandy Reed	16.1

#### FIELD GOALS MADE

2012	Maya Moore	199
2011	Seimone Augustus	231
2010	Seimone Augustus	176
2009	Charde Houston	175
2008	Seimone Augustus	233
2007	Seimone Augustus	
2006	Seimone Augustus	
2005	Nicole Ohlde	133
2004	Katie Smith	137
2003	Katie Smith	208
2002	Katie Smith	162
2001	Katie Smith	204
2000	Katie Smith	203
1999	Brandy Reed	168

#### FIELD GOALS ATTEMPTED

TILLD UU			
2012	Maya Moore	428	
2011	Seimone Augustus	458	
2010	Seimone Augustus	410	
2009	Charde Houston	376	
2008	Seimone Augustus	496	
2007	Seimone Augustus	583	
2006	Seimone Augustus	620	
2005	Nicole Ohlde		
2004	Katie Smith	318	
2003	Katie Smith	455	
2002	Katie Smith	401	
2001	Katie Smith	519	
2000	Katie Smith	482	
1999	Tonya Edwards	462	

#### FIELD-GOAL PERCENTAGE

2012	Taj McWilliams-Franklin(122-235) .519
2011	Lindsay Whalen(179-350) .511
2010	Seimone Augustus
2009	Nicky Anosike(130-265) .491
2008	Charde Houston
2007	Seimone Augustus
2006	Seimone Augustus
2005	Nicole Ohlde
2004	Tamika Williams(102-189) .540
2003	Tamika Williams(129-193) .668
2002	Tamika Williams(124-221) .561
2001	Katie Smith
2000	Kristin Folkl
1999	Brandy Reed(168-366) .459

**MEDIA GUIDE** 

#### FREE THROWS MADE

..475

	NUWƏ IVIADE	
2012	Maya Moore	87
2011	Lindsay Whalen	89
2010	Lindsay Whalen	133
2009	Nicky Anosike	
2008	Candice Wiggins	161
2007	Seimone Augustus	151
2006	Seimone Augustus	
2005	Nicole Ohlde	116
2004	Nicole Ohlde	125
2003	Katie Smith	
2002	Katie Smith	126
2001	Katie Smith	246
2000	Katie Smith	152
1999	Tonva Edwards	79

#### FREE THROWS ATTEMPTED

2012	Rebekkah Brunson	112
2011	Lindsay Whalen	122
2010	Rebekkah Brunson	
2009	Nicky Anosike	
2008	Candice Wiggins	197
2007	Seimone Augustus	173
2006	Seimone Augustus	
2005	Nicole Ohlde	142
2004	Nicole Ohlde	
2003	Katie Smith	143
2002	Katie Smith	153
2001	Katie Smith	275
2000	Katie Smith	175
1999	Tonya Edwards	

#### FREE-THROW PERCENTAGE

2012	Maya Moore	
2011	Seimone Augustus	
2010	Lindsay Whalen	(133-148) .899
2009	Candice Wiggins	(134-150) .893
2008	Seimone Augustus	(105-118) .890
2007	Seimone Augustus	(151-173) .873
2006	Seimone Augustus	(148-165) .897
2005	Nicole Ohlde	(116-142) .817
2004	Katie Smith	
2003	Katie Smith	(126-143) .881
2002	Tamara Moore	(44-53) .830
2001	Katie Smith	(246-275) .895
2000	Katie Smith	(152-175) .869
1999	Tonya Edwards	



# **MEDIA GUIDE** YEAR-BY-YEAR LEADERS

#### THREE-POINT FG MADE

2012	Maya Moore	73
2011	Maya Moore	58
2010	Charde Houston	46
2009	Roneeka Hodges	68
2008	Anna DeForge	47
2007	Svetlana Abrosimova	45
2006	Amber Jacobs	40
2005	Katie Smith	35
2004	Katie Smith	60
2003	Katie Smith	78
2002	Katie Smith	62
2001	Katie Smith	85
2000	Katie Smith	88
1999	Tonya Edwards	66

#### THREE-POINT FG ATTEMPTED

2012	Maya Moore	188
2011	Maya Moore	157
2010	Charde Houston	126
2009	Roneeka Hodges	171
2008	Anna DeForge	129
2007	Kristen Mann	106
2006	Amber Jacobs	102
2005	Katie Smith	104
2004	Katie Smith	139
2003	Katie Smith	200
2002	Katie Smith	188
2001	Katie Smith	240
2000	Katie Smith	232
1999	Tonya Edwards	192

#### THREE-POINT FG PERCENTAGE

2012	Seimone Augustus	(45-103)	.437
2011	Seimone Augustus	(25-60)	.417
2010	Charde Houston	(46-126)	.365
2009	Roneeka Hodges	(68-171)	.398
2008	Anna DeForge	(47-129)	.364
2007	Svetlana Abrosimova	(45-101)	.446
2006	Amber Jacobs	(40-102)	.392
2005	Stacey Lovelace	(26-63)	.413
2004	Katie Smith	(60-139)	.432
2003	Katie Smith	(78-200)	.390
2002	Tamara Moore	(26-68)	.382
2001	Betty Lennox	(20-52)	.385
2000	Betty Lennox	(55-139)	.396
1999	Katie Smith	(52-136)	.382

#### **OFFENSIVE REBOUNDS**

2012	Rebekkah Brunson	108
2011	Rebekkah Brunson	96
2010	Rebekkah Brunson	120
2009	Nicky Anosike	73
2008	Nicky Anosike	78
2007	Nicole Ohlde	69
2006	Tamika Williams	73
2005	Tamika Williams	76
2004	Nicole Ohlde	83
2003	Tamika Williams	92
2002	Tamika Williams	96
2001	Lynn Pride	47
2000	Betty Lennox	53
1999	Brandy Reed	55

#### **DEFENSIVE REBOUNDS**

2012	Rebekkah Brunson	169
2011	Rebekkah Brunson	205
2010	Rebekkah Brunson	190
2009	Nicky Anosike	149
2008	Nicky Anosike	153
2007	Nicole Ohlde	
2006	Nicole Ohlde	129
2005	Nicole Ohlde	131
2004	Tamika Williams	123
2003	Tamika Williams	117
2002	Tamika Williams	133
2001	Svetlana Abrosimova	131
2000	Betty Lennox	125
1999	Andrea Lloyd Curry	100

#### TOTAL REBOUNDS

2012	Rebekkah Brunson	277
2011	Rebekkah Brunson	301
2010	Rebekkah Brunson	310
2009	Nicky Anosike	222
2008	Nicky Anosike	
2007	Nicole Ohlde	208
2006	Nicole Ohlde	190
2005	Nicole Ohlde	194
2004	Tamika Williams	205
2003	Tamika Williams	209
2002	Tamika Williams	229
2001	Svetlana Abrosimova	174
2000	Betty Lennox	178
1999	Brandy Reed	

#### ASSISTS

2012	Lindsay Whalen	178
2011	Lindsay Whalen	199
2010	Lindsay Whalen	184
2009	Candice Wiggins	88
2008	Candice Wiggins	90
2007	Noelle Quinn	148
2006	Amber Jacobs	115
2005	Kristi Harrower	96
2004	Helen Darling	115
2003	Teresa Edwards	148
2002	Katie Smith	79
2001	Kate Paye	97
2000	Katie Smith	90
1999	Sonja Tate	100

#### STEALS

2012	Maya Moore	50
2011	Maya Moore	48
2010	Nicky Anosike	62
2009	Nicky Anosike	81
2008	Nicky Anosike	75
2007	Svetlana Abrosimova	44
2006	Svetlana Abrosimova	34
2005	Svetlana Abrosimova	48
2004	Teresa Edwards	47
2003	Svetlana Abrosimova	44
2002	Tamika Williams	44
2001	Svetlana Abrosimova	42
2000	Betty Lennox	53
1999	Sonja Tate	36

#### **BLOCKED SHOTS**

DLU	JOKED	31013	
201	2	Taj McWilliams-Franklin	46
201	1	Taj McWilliams-Franklin	24
201	0	Nicky Anosike	32
200	19	Nicky Anosike	28
200	8	Nicky Anosike	43
200	17	Seimone Augustus	21
200	16	Vanessa Hayden	44
200	)5	Vanessa Hayden	68
200	)4	Nicole Ohlde	45
200	13	Janell Burse	28
200	2	Lynn Pride	25
200	)1	Erin Buescher	29
200	0	Kristin Folkl	22
199	19	Brandy Reed	17

#### PERSONAL FOULS 2012 Maya Moore

2012	waya woore	
2011	Maya Moore	92
2010	Monica Wright	
2009	Charde Houston	107
2008	Nicky Anosike	125
2007	Nicole Ohlde	127
2006	Vanessa Hayden	118
2005	Vanessa Hayden	110
2004	Nicole Ohlde	103
2003	Katie Smith	112
2002	Katie Smith	87
2001	Erin Buescher	101
2000	Betty Lennox	112
1999	Katie Smith	106

#### DISQUALIFICATIONS

2012	Maya Moore	2
2011	Adair, McWilliams-Franklin, Moore	1
2010	Lindsay Whalen, Monica Wright	2
2009	Charde Houston	2
2008	Candice Wiggins	5
2007	Kathrin Ress	6
2006	Vanessa Hayden	
2005	Vanessa Hayden	2
2004	Butts, Ohlde, Smith	1
2003	Burse, Smith, Van Gorp	2
2002	Katie Smith, Michele Van Gorp	2
2001	Abrosimova, Buescher, Martin, Pride	2
2000	Keitha Dickerson, Betty Lennox	
1999	Tonya Edwards	6
	-	

#### TU

TURNOV	ERS	
2012	Lindsay Whalen	68
2011	Lindsay Whalen	75
2010	Lindsay Whalen	76
2009	Candice Wiggins	81
2008	Candice Wiggins	57
2007	Seimone Augustus	83
2006	Amber Jacobs	
2005	Nicole Ohlde	84
2004	Teresa Edwards	93
2003	Teresa Edwards	92
2002	Svetlana Abrosimova	
2001	Katie Smith	
2000	Betty Lennox	
1999	Tonya Edwards	

#### GAMES PLAYED 2012

Moore, Wiggins, Wright34
Augustus, Brunson, McWilliams-Franklin, Moore, Whalen,
34
Houston, Maïga-Ba, Wright34
Hollingsworth, Houston, McCants, Miller, Montgomery,
34
Anosike, DeForge, Ohlde
Abrosimova, Augustus, Mann, Ohlde, Quinn34
Abrosimova, Augustus, Jacobs, Ohlde34
Harrower, Lovelace, Ohlde, Williams
Edwards, Lovelace, Ohlde, Williams34
Edwards, Sam, Smith, Williams34
Burse, Pride, Smith, Williams31
Buescher, Paye, Pride, Smith
Brumfield, Dickerson, Folkl, Lennox, Smith 32
Edwards, Folkl, Lloyd Curry, Potthoff, Tate .32

#### **GAMES STARTED**

96

2012	Maya Moore	34
2011	Augustus, Brunson, Moore, Whalen	34
2010	Lindsay Whalen	33
2009	Candice Wiggins	34
2008	Anosike, DeForge, Ohlde	34
2007	Seimone Augustus, Nicole Ohlde	34
2006	Augustus, Jacobs, Ohlde	34
2005	Kristi Harrower, Nicole Ohlde	34
2004	Teresa Edwards, Nicole Ohlde	34
2003	Edwards, Smith, Williams	34
2002	Katie Smith, Tamika Williams	31
2001	Katie Smith	32
2000	Katie Smith	32
1999	Tonya Edwards	32

#### MINUTES PLAYED

2012	Maya Moore	1,011
2011	Seimone Augustus	
2010	Lindsay Whalen	1,110
2009	Candice Wiggins	1,017
2008	Seimone Augustus	1,042
2007	Seimone Augustus	1,093
2006	Seimone Augustus	1,124
2005	Nicole Ohlde	1,038
2004	Nicole Ohlde	1,018
2003	Katie Smith	1,185
2002	Katie Smith	1,138
2001	Katie Smith	1,234
2000	Katie Smith	1,193
1999	Tonya Edwards	1,031

111



# INDIVIDUAL SEASON HIGHS

2010

2012

2011

2009

2002

2011

2010

2012

2003

2007

2009

2008

#### TOTAL POINTS

Seimone Augustus	769	2007
Seimone Augustus	744	2006
Katie Smith	739	2001
Katie Smith	646	2000
Katie Smith	620	2003

#### SCORING AVERAGE

Katie Smith	23.1	2001
Seimone Augustus	22.6	2007
Seimone Augustus	21.9	2006
Katie Smith	20.2	2000
Seimone Augustus	19.1	2008

#### FIELD GOALS MADE

Seimone Augustus	296	2007
Seimone Augustus	283	2006
Seimone Augustus	233	2008
Seimone Augustus	231	2011
Katie Smith	208	2003

#### FIELD GOALS ATTEMPTED

Seimone Augustus6	20	2006
Seimone Augustus5	83	2007
Katie Smith5	19	2001
Seimone Augustus4	96	2008
Katie Smith4	82	2000

#### FIELD-GOAL PERCENTAGE

Tamika Williams	.668	2003
Tamika Williams	.561	2002
Tamika Williams	.540	2004
Lindsay Whalen	.511	2011
Rebekkah Brunson	.511	2011

#### FREE THROWS MADE

Katie Smith	246	2001
Candice Wiggins	161	2008
Katie Smith	152	2000
Seimone Augustus	151	2007
Seimone Augustus	148	2006

#### FREE THROWS ATTEMPTED

Katie Smith	275
Candice Wiggins	197
Nicky Anosike	194
Nicole Ohlde	177
Katie Smith	175

#### FREE-THROW PERCENTAGE

Katie Smith	.899	2004
Lindsay Whalen	.899	2010
Seimone Augustus	.897	2006
Katie Smith	.895	2001
Candice Wiggins	.893	2009

#### THREE-POINT FG MADE

Katie Smith88	3	2000
Katie Smith8	ō	2001
Katie Smith78	3	2003
Maya Moore73	3	2012
Roneeka Hodges68	3 3	2009

#### **THREE-POINT FG ATTEMPTED**

Katie Smith	240	2001
Katie Smith	232	2000
Katie Smith	200	2003
Tonya Edwards	192	1999
Katie Smith		2002
Maya Moore		2012

#### THREE-POINT FG PERCENTAGE

Svetlana Abrosimova	446	2007
Seimone Augustus	437	2012
Katie Smith	432	2004
Seimone Augustus	419	2007
Seimone Augustus	417	2011

#### OFFENSIVE REBOUNDS

Rebekkah Brunson120	2010
Rebekkah Brunson108	2012
Tamika Williams96	2002
Rebekkah Brunson96	2011
Tamika Williams92	2003

#### DEFENSIVE REBOUNDS

Rebekkah Brunson205	2011
Rebekkah Brunson190	2010
Rebekkah Brunson169	2012
Nicky Anosike153	2008
Nicky Anosike149	2009

#### TOTAL REBOUNDS

2001

Rebekkah Brunson	310	2010
Rebekkah Brunson		2011
Rebekkah Brunson	277	2012
Nicky Anosike	231	2008
Tamika Williams	229	2002

#### REBOUNDING AVERAGE

Rebekkah Brunson	10.3
Rebekkah Brunson	8.9
Rebekkah Brunson	8.9
Nicky Anosike	7.4
Tamika Williams	7.4

#### ASSISTS

Lindsay Whalen	199	
Lindsay Whalen	184	
Lindsay Whalen	178	
Teresa Edwards	148	
Noelle Quinn	148	

#### STEALS

Nicky Anosike	81
Nicky Anosike	75
Nicky Anosike	62
Candice Wiggins	54
Betty Lennox	53

#### **BLOCKED SHOTS**

Vanessa Hayden	68	2005
Taj McWilliams-Franklin	46	2012
Nicole Ohlde	45	2004
Vanessa Hayden	44	2006
Nicky Anosike	43	2008

#### PERSONAL FOULS

Nicole Ohlde	127	2007
Nicky Anosike	125	2008
Vanessa Hayden	118	2006
Candice Wiggins	113	2008
Betty Lennox	112	2000
Katie Smith	112	2003

#### DISQUALIFICATIONS

Tonya Edwards6	1999
Kathrin Ress6	2007
Candice Wiggins5	2008
Keitha Dickerson4	2000
Betty Lennox4	2000
Nicole Ohlde4	2007

#### TURNOVERS

Betty Lennox	97	2000
Teresa Edwards	93	2004
Svetlana Abrosimova	92	2002
Teresa Edwards	92	2003
Svetlana Abrosimova	90	2003
Amber Jacobs	90	2006

#### MINUTES PLAYED

2010	Katie Smith1,234	2001
2008	Katie Smith1,193	2000
2000	Katie Smith1,185	2003
	Katie Smith1,138	2002
	Seimone Augustus1,124	2006



# **MEDIA GUIDE**

### **CAREER LEADERS**

#### TOTAL POINTS

Seimone Augustus	3,684
Katie Smith	3,605
Svetlana Abrosimova	2,033
Nicole Ohlde	1,695
Candice Wiggins	1,460

#### SCORING AVERAGE (Min. 50 Games)

Seimone Augustus	19.1
Katie Smith	17.6
Maya Moore	14.8
Betty Lennox	14.4
Lindsay Whalen	12.6

#### FIELD GOALS MADE

Seimone Augustus	1,460
Katie Smith	1,127
Svetlana Abrosimova	734
Nicole Ohlde	
Tamika Raymond	518

#### FIELD GOALS ATTEMPTED

Seimone Augustus	3,044
Katie Smith	2,728
Svetlana Abrosimova	1,848
Nicole Ohlde	1,368
Candice Wiggins	1,147

#### FIELD-GOAL PERCENTAGE (Min. 250 FGA)

Tamika Raymond	.559
Rebekkah Brunson	.482
Taj McWilliams-Franklin	.480
Seimone Augustus	.480
Lindsay Whalen	.475

#### FREE THROWS MADE

Katie Smith	891
Seimone Augustus	573
Nicole Ohlde	515
Svetlana Abrosimova	379
Candice Wiggins	371

#### FREE THROWS ATTEMPTED

Katie Smith	1,039
Nicole Ohlde	676
Seimone Augustus	
Svetlana Abrosimova	
Nicky Anosike	514

#### FREE-THROW PERCENTAGE (Min. 100 FTA)

Seimone Augustus	.864
Katie Smith	.858
Candice Wiggins	.847
Maya Moore	.838
Betty Lennox	.807

#### THREE-POINT FG MADE

Katie Smith	460
Candice Wiggins	207
Seimone Augustus	
Svetlana Abrosimova	
Maya Moore	

#### THREE-POINT FG ATTEMPTED

Katie Smith		1,239
Candice Wiggir	าร	
Svetlana Abros	imova	519
Seimone Augus	stus	
Maya Moore		345

#### THREE-POINT FG PERCENTAGE (Min. 100 3FGA)

Roneeka Hodges	.398
Seimone Augustus	.387
Maya Moore	.380
Betty Lennox	.374
Katie Smith	.371

#### **OFFENSIVE REBOUNDS**

Tamika Raymond	435
Rebekkah Brunson	
Nicole Ohlde	320
Svetlana Abrosimova	275
Nicky Anosike	233

#### **DEFENSIVE REBOUNDS**

Svetlana Abrosimova	623
Tamika Raymond	593
Seimone Augustus	587
Nicole Ohlde	578
Rebekkah Brunson	564

#### TOTAL REBOUNDS

Tamika Raymond	1,028
Svetlana Abrosimova	898
Nicole Ohlde	898
Rebekkah Brunson	888
Seimone Augustus	715
	Tamika Raymond Svetlana Abrosimova Nicole Ohlde Rebekkah Brunson Seimone Augustus

#### REBOUNDING AVERAGE (Min. 50 Games)

Rebekkah Brunson	9.3
Nicky Anosike	7.0
Taj McWilliams-Franklin	5.7
Tamika Raymond	5.6
Maya Moore	5.3
•	

#### ASSISTS

Lindsay Whalen	.561
Katie Smith	.496
Svetlana Abrosimova	.439
Seimone Augustus	.415
Candice Wiggins	.312

#### ASSIST AVERAGE (Min. 50 Games)

Lindsay Whalen	5.6
Lindsey Harding	.3.5
Noelle Quinn	.3.5
Teresa Edwards	.3.3
Maya Moore	.3.1

#### STEALS

Svetlana Abrosimova	
Nicky Anosike	218
Katie Smith	191
Seimone Augustus	
Tamika Raymond	165

#### **BLOCKED SHOTS**

Vanessa Hayden	155
Nicole Ohlde	134
Nicky Anosike	103
Seimone Augustus	82
Rebekkah Brunson	76

#### PERSONAL FOULS

Katie Smith	579
Nicole Ohlde	509
Svetlana Abrosimova	502
Vanessa Hayden	375
Candice Wiggins	359

#### DISQUALIFICATIONS

Katie Smith	8
Nicole Ohlde	7
Tonya Edwards	6
Vanessa Hayden	6
Kathrin Ress	6
Candice Wiggins	6

#### TURNOVERS

Svetlana Abrosimova	519
Katie Smith	
Nicole Ohlde	
Seimone Augustus	
Tamika Raymond	

#### **GAMES PLAYED**

Katie Smith	205
Svetlana Abrosimova	204
Seimone Augustus	193
Tamika Raymond	185
Nicole Ohlde	170

#### **GAMES STARTED**

Katie Smith	204
Seimone Augustus	193
Nicole Ohlde	170
Svetlana Abrosimova	148
Tamika Raymond	139

#### MINUTES PLAYED

Katie Smith	7,287
Seimone Augustus	6,092
Svetlana Abrosimova	5,249
Tamika Raymond	4,701
Nicole Ohlde	4,407
	,

AUGUSTUS BRUNSON HARRIS JARRY McCARVILLE L. MOORE M. MOORE PETERS RODGERS WHALEN WRIGHT ADDITIONAL RIGHTS



# ESOTA **MEDIA GUIDE**

#### 32-OR-MORE POINTS

	46	Katie Smith, @ Los Angeles	7/8/01 (OT)
	40	Katie Smith, @ Detroit	6/17/01
	39	Seimone Augustus, @ Sacramento	7/29/07
	36	Katie Smith, @ Phoenix	
	36	Seimone Augustus, vs. Phoenix	7/24/10 (20T)
	34	Katie Smith, vs. Cleveland	
	34	Katie Smith, vs. Connecticut	7/10/03
	34	Katie Smith, vs. Sacramento	7/11/04 (OT)
A	34	Katie Smith, @ Phoenix	7/18/04
	33	Katie Smith, vs. Los Angeles	6/3/00
	33	Seimone Augustus, vs. Washington	7/20/07 (OT)
	32	Katie Smith, vs. Portland	7/2/00
	32	Katie Smith, @ Seattle	6/14/03
	32	Seimone Augustus, vs. Seattle	6/14/06
	32	Seimone Augustus, vs. Phoenix	6/18/06
	32	Seimone Augustus, vs. San Antonio	7/9/06
	32	Seimone Augustus, @ New York	7/30/06
	32	Monica Wright, vs. Phoenix	6/1/10

#### 14-OR-MORE REBOUNDS

14-0		
20	Rebekkah Brunson, vs. San Antonio	8/28/12 (OT)
18	Rebekkah Brunson, vs. New York	
18	Rebekkah Brunson, vs. Atlanta	9/7/12 (20T)
17	Rebekkah Brunson, vs. Phoenix	7/24/10 (20T)
16	Nicky Anosike, vs. Indiana	
16	Rebekkah Brunson, vs. Phoenix	7/13/11
15	Svetlana Abrosimova, vs. Sacramento	8/5/01 (OT)
15	Nicky Anosike, @ Phoenix	
15	Rebekkah Brunson, vs. Phoenix	6/1/10
15	Rebekkah Brunson, @ Los Angeles	6/13/10
15	Rebekkah Brunson, vs. Los Angeles	6/5/11
15	Rebekkah Brunson, vs. Tulsa	6/7/11
14	Tamika Williams, @ Seattle	8/18/05
14	Nicole Ohlde, vs. Indiana	6/2/06
14	Rebekkah Brunson, vs. San Antonio	7/22/10
14	Rebekkah Brunson, vs. Los Angeles	
14	Rebekkah Brunson, @ Seattle	6/9/11
14	Rebekkah Brunson, vs. Atlanta	6/17/11
14	Rebekkah Brunson, @ San Antonio	8/28/11
14	Rebekkah Brunson, @ Seattle	8/21/12

#### 10-OP-MORE ASSISTS

10-0		
14	Noelle Quinn, vs. San Antonio	8/19/07
12	Candice Wiggins, vs. Phoenix	5/31/08
12	Lindsay Whalen, vs. San Antonio	
12	Lindsay Whalen, vs. Connecticut	8/3/10 (OT)
12	Lindsay Whalen, vs. Tulsa	6/18/10
11	Andrea Lloyd Curry, @ Charlotte	7/21/99
10	Helen Darling, vs. Seattle	
10	Seimone Augustus, vs. Connecticut	6/10/08
10	Lindsey Harding, @ Seattle	
10	Lindsay Whalen, vs. Phoenix	7/24/10 (20T)
10	Lindsay Whalen, @ Seattle	6/9/11
10	Lindsay Whalen, vs. Chicago	
10	Lindsay Whalen, @ Tulsa	6/9/12



**Tina Charles** 

**OPPONENT** 

**B** 

S

LL


>

1

#### **31-OR-MORE POINTS**

44	Deanna Nolan, @ Detroit	6/20/08 (OT)
34	Lauren Jackson, @ Seattle	7/5/08
33	Becky Hammon, vs. New York	6/6/03
33	Renee Montgomery, vs. Connecticut	
32	Lisa Leslie, @ Los Angeles	
32	Diana Taurasi, @ Phoenix	
32	Candice Dupree, vs. Phoenix	7/24/10 (20T)
31	Sophia Witherspoon, vs. Portland	7/2/00
31	Lauren Jackson, @ Seattle	
31	Cappie Pondexter, vs. Phoenix	
31	Diana Taurasi, vs. Phoenix	
31	Iziane Castro Marques, @ Atlanta	6/30/09
31	Diana Taurasi, @ Phoenix	6/10/10
31	Diana Taurasi, vs. Phoenix	

#### 16-OR-MORE REBOUNDS



#### 10-OR-MORE ASSISTS



**Rebekkah Brunson** 

B

S

Ŭ.

Ր

**Katie Smith** 



AUGUSTUS BRUNSON HARRIS JARRY McCARVILLE L. MOORE M. MOORE PETERS RODGERS WHALEN WRIGHT ADDITIONAL RIGHTS

# MINNESOTA LYNX MEDIA GUIDE



Trailing by as many as 21 points, Minnesota stormed back to win its first-ever WNBA playoff game 74-72 over the Los Angeles Sparks. Tamika Williams' (pictured) steal and layup with 7.4 seconds remaining capped off the comeback for Minnesota.

AUGUSTUS BRUNSON HARRIS JARRY McCARVILLE L. MOORE M. MOORE PETERS RODGERS WHALEN WRIGHT ADDITIONAL RIGHTS

### **INDIVIDUAL PLAYOFF RECORDS**

		upowe	MADE		(
Indiana, 2012	MOST FREE T	11 11		va Indiana 2012	
Atlanta, 2011	4-Game Series:	17	Maya Moore	vs. Indiana, 2012	
Los Angeles, 2012	3-Game Series: 2-Game Series:	11	Seimone Augustus	vs. Atlanta, 2011	
Atlanta, 10/5/11	Game:	13	Taj McWilliams-Franklin Seimone Augustus	vs. Phoenix, 2011 vs. Atlanta, 10/5/11	
Indiana (2nd),	Game.	15	Selinone Augustus	vs. Allania, 10/5/11	4
Atlanta (4th), 10/5/11;	MOST FREE T	HROWS	ATTEMPTED		(
Indiana (3rd), 10/17/12	4-Game Series:	12	S.Augustus/M.Moore/L.Whalen	vs. Indiana, 2012	
	3-Game Series:	24	Tamika Williams	vs. Los Angeles, 2003	
	2-Game Series:	12	Taj McWilliams-Franklin	vs. Phoenix, 2011	4
Indiana, 2012	Game:	16	Seimone Augustus	vs. Atlanta, 10/5/11	3
San Antonio, 2011					2
Los Angeles, 2012	HIGHEST FREE	E-THRO	W PERCENTAGE		(
Atlanta, 10/5/11;	4-Game Series:	.917	(11-12) Maya Moore	vs. Indiana, 2012	
Indiana, 10/17/12	3-Game Series:1	.000	(8-8) Svetlana Abrosimova	vs. Los Angeles, 2003	I
	2-Game Series:	1.000	(4-4) Tamika Williams	vs. Seattle, 2004	4
			(4-4) Rebekkah Brunson/Maya Me	oore vs. Los Angeles,	3
Indiana, 2012	2012				2
San Antonio, 2011	Game: 1.	.000	(6-6) Most recently: Maya Moore	vs. Indiana, 10/17/12	(
Phoenix, 2011					
Indiana, 10/17/12	MOST REBOU	NDS			
	4-Game Series:	32	Rebekkah Brunson	vs. Indiana, 2012	
	3-Game Series:	39	Rebekkah Brunson	vs. San Antonio, 2011	
Indiana, 2012	2-Game Series:	22	Rebekkah Brunson	vs. Phoenix, 2011	4
Los Angeles, 2003	Game:	16	Rebekkah Brunson	@ San Antonio, 9/18/11	3
Seattle, 2004					1
Atlanta, 10/5/11	MOST OFFENS	SIVE RE	BOUNDS		(
	4-Game Series:	15	Rebekkah Brunson	vs. Indiana, 2012	
	3-Game Series:	14	Rebekkah Brunson	vs. San Antonio, 2011	
Indiana, 2012	2-Game Series:	10	Rebekkah Brunson	vs. Los Angeles, 2012	
Seattle, 2012	Game:	8	Rebekkah Brunson	@ San Antonio, 9/18/11	4
Phoenix, 2011;					3
Los Angeles, 2012	MOST DEFENS				2
Phoenix, 9/25/11	4-Game Series:	18	Rebekkah Brunson	vs. Indiana, 2012	(
	3-Game Series:	25	Rebekkah Brunson	vs. San Antonio, 2011;	
			Rebekkah Brunson	vs. Seattle, 2012	
Indiana, 2012	2-Game Series:	16	Rebekkah Brunson	vs. Phoenix, 2011	
Seattle, 2012	Game:	11	Rebekkah Brunson	vs. San Antonio, 9/16/11;	
Los Angeles, 2012			Rebekkah Brunson	vs. Seattle, 9/28/12	
Indiana, 10/14/12					
,	MOST ASSIST	S			
	4-Game Series:	16	Lindsay Whalen	vs. Indiana, 2012	
Indiana, 2012	3-Game Series:	19	Teresa Edwards	vs. Los Angeles, 2003	
Atlanta, 2011	2-Game Series:	11	Taj McWilliams-Franklin	vs. Phoenix, 2011	
Phoenix, 2011					
San Antonio, 9/20/11;					

#### Game: 9 Teresa Edwards vs. Los Angeles, 8/28/03 MOST BLOCKED SHOTS 4-Game Series: 8 Rebekkah Brunson vs. Indiana. 2012 3-Game Series: Taj McWilliams-Franklin vs. Atlanta, 2011 5 2-Game Series: 3 Amanda Lassiter vs. Seattle. 2004: Tai McWilliams-Franklin vs. Los Angeles, 2012 Game: 4 Rebekkah Brunson vs. Indiana, 10/17/12 MOST STEALS 4-Game Series: 6 vs. Indiana, 2012 Monica Wright 3-Game Series: Lindsay Whalen vs. San Antonio, 2011 8 2-Game Series: on 8 occasions 3 Game: Most recently: Monica Wright vs. Indiana, 10/17/12 5 MOST PERSONAL FOULS 4-Game Series: 17 Monica Wright vs. Indiana, 2012 Taj McWilliams-Franklin 3-Game Series: 12 vs. San Antonio, 2011 2-Game Series: 8 Rebekkah Brunson vs. Los Angeles, 2012 Game: 6 Maya Moore @ San Antonio, 9/18/11; Taj McWilliams-Franklin vs. Indiana, 10/17/12; Monica Wright @ Indiana. 10/19/12 MOST TURNOVERS 4-Game Series: 12 Lindsay Whalen vs. Indiana, 2012 Rebekkah Brunson vs. Seattle, 2012 3-Game Series: 10 vs. Seattle, 2004 2-Game Series: 11 Helen Darling Game<sup>.</sup> 6 Katie Smith @ Los Angeles, 8/30/03; Helen Darling

JESOTA

#### MOST MINUTES PLAYED

4-Game Series: 130 Seimone Augustus 3-Game Series: 120 Katie Smith 2-Game Series: 74 Nicole Ohlde Game: 44:01 Maya Moore

@ Seattle, 9/27/04
vs. Indiana, 2012
vs. Los Angeles, 2003
vs. Seattle, 2004
@ Seattle, 9/30/12 (20T)

IGHTS

**MEDIA GUIDE** 

UGUSTUS	BRUNSON	HARRIS	.IARRY	McCARVILLE	I MOORE	M MOORE	PETERS	RODGERS	WHAI FN	WRIGHT	ADDITIONAL RIG

MOST POINTS 4-Gan

NX FIFTEEN

111001 1 01111	,		
4-Game Series:	64	Seimone Augustus	vs. Indiana, 2
3-Game Series:	74	Seimone Augustus	vs. Atlanta, 2
2-Game Series:	40	Maya Moore	vs. Los Ange
Game:	36	Seimone Augustus	vs. Atlanta, 1
Half:	23	Seimone Augustus	vs. Indiana (2
10/17/12			
Quarter:	15	Seimone Augustus	vs. Atlanta (4
		Seimone Augustus	vs. Indiana (3
MOST FIELD	GOALS M	ADE	
4-Game Series:	25	Seimone Augustus	vs. Indiana, 2
3-Game Series:	28	Seimone Augustus	vs. San Anto
2-Game Series:	15	Seimone Augustus	vs. Los Ange
Game:	11	Seimone Augustus	vs. Atlanta, 1
		Seimone Augustus	vs. Indiana, 1
MOST FIELD	CUVI C V.	TTEMPTED	
4-Game Series:	68	Seimone Augustus	vs. Indiana, 2
3-Game Series:	55	Seimone Augustus	vs. San Anto
2-Game Series:	30	Seimone Augustus	vs. San Anto vs. Phoenix,
Game:	23	Seimone Augustus	vs. Indiana, 1
dame.	20	Sellione Augustus	vo. inulalia,
<b>HIGHEST FIEL</b>	D-GOAL	PERCENTAGE	
4-Game Series:	.525	(21-40) Lindsay Whalen	vs. Indiana, 2
3-Game Series:	.607	(17-28) Tamika Williams	vs. Los Ange
2-Game Series:	.625	(10-16) Tamika Williams	vs. Seattle, 2
Game:	.786	(11-14) Seimone Augustus	vs. Atlanta, 1
MOST THREE	-POINT F	IELD GOALS MADE	
4-Game Series:	10	Maya Moore	vs. Indiana, 2
3-Game Series:	8	Maya Moore	vs. Seattle, 2
2-Game Series:	8	Maya Moore	vs. Phoenix,
		Maya Moore	vs. Los Ange
Game:	6	Maya Moore	@ Phoenix, 9
		IELD GOALS ATTEMPTED	
4-Game Series:		Maya Moore	vs. Indiana, 2
3-Game Series:	20 19	Maya Moore	vs. Seattle, 2
2-Game Series:	19	Maya Moore	vs. Seattle, 2 vs. Los Ange
Game:	10	Maya Moore	vs. Los Ange vs. Indiana,
ualle.	10	IVIAYA IVIOUIC	vo. iliulaild,

#### HIGHEST THREE-POINT FIELD-GOAL PERCENTAGE

4-Game Series: .500	(3-6) Lindsay Whalen	vs. Indiana, 2012
3-Game Series: .750	(3-4) Seimone Augustus	vs. Atlanta, 2011
2-Game Series: .727	(8-11) Maya Moore	vs. Phoenix, 2011
Game: 1.000	(2-2) Seimone Augustus	vs. San Antonio, 9/20/11;
	(2-2) Lindsay Whalen	vs. Indiana, 10/17/12

AU

SCHEDULE TABLE OF CONTENTS 2013 ROSTER PLAYERS ADMINISTRATION MEDIA 2012 SEASON 2012 PLAYOFFS HISTORY RECORDS PLAYOFFS PRESEASON OPPONENTS WNBA COMMUNITY

116



Game

24

@ Los Angeles

# MEDIA GUIDE

### PLAYOFF HIGHS

### PLAYOFF LOWS

FEWEST POINTS

MOST POINTS				
	103	@ Phoenix	9/25/11	
Half:			9/25/11	
Quarter:	33	@ Phoenix (4th)	9/25/11	
Overtime:	5	<ul><li>@ Phoenix (2nd)</li><li>@ Phoenix (4th)</li><li>@ Seattle (1st)</li></ul>	9/30/12	
		( )		
MOST FIELD GOALS	MADE			
Game:	40	vs. Los Angeles	10/4/12	
MOST FIELD GOALS				
Game:	82	vs. Los Angeles	10/4/12	
HIGHEST FIELD-GOA			0/05/11	
Game: .	542	(39-72) @ Phoenix	9/25/11	
MOST THREE-POINT				
Game:	9	vs. Los Angeles	10/4/12	
uame.	5	Vo. LUS Aligeies	10/4/12	
MOST THREE-POINT	FIELD	GOALS ATTEMPTED		
Game:	21	vs. Los Angeles	10/4/12	
		<b>3</b>		
HIGHEST THREE-PO	INT FIEL	D-GOAL PERCENTAG	E	
Game: .	571	(8-14) @ Phoenix	9/25/11	
MOST FREE THROW		-		
Game:	38	vs. Atlanta	10/5/11	
MOST FREE THROW				
Game:		vs. Atlanta	10/5/11	
dame.	40	vs. Allania	10/3/11	
HIGHEST FREE-THR	OW PFR	CENTAGE		
			10/7/12	
		(+ · · ·) +···.g-···		
MOST REBOUNDS				
Game:	45	@ San Antonio	9/18/11	
MOST OFFENSIVE R			0/10/11	
Game:	21	@ San Antonio	9/18/11	
MOST DEFENSIVE R		ne		
Game:		@ Seattle	9/30/12 (20T)	
danio.	02	Socialit	5/50/12 (201)	
MOST ASSISTS				
Game:	22	vs. Phoenix	9/22/11;	
		vs. Atlanta	10/2/11;	
		vs. Los Angeles	10/4/12	
MOST BLOCKED SH			10/0/11	
Game:	11	vs. Atlanta	10/2/11	
MOST STEALS				
Game:	16	vs. Indiana	10/17/12	
udilit.	10	vo. Illulalla	10/17/12	
MOST PERSONAL FO	DULS			
Game:	26	@ Los Angeles	8/30/03	
			2. 23, 00	
MOST TURNOVERS				
Como	24	@ Los Angolos	0/20/02	

LEMEST LOUNTS		
Game: 54	@ Seattle vs. Seattle (1st)	9/27/04
Half: 24 Quarter: 10		9/25/04 9/30/12
Quarter: 10 Overtime: 4	@ Seattle (2nd) @ Seattle (2nd)	9/30/12
ovorumo. 4	Counte (Zhu)	5/00/12
FEWEST FIELD GOALS MA	ADE .	
Game: 20	@ Seattle	9/27/04;
	@ Indiana	10/19/12
FEWEST FIELD GOALS AT	TEMDTED	
Game: 50	vs. Seattle	9/25/04;
	@ Seattle	9/27/04
LOWEST FIELD-GOAL PER		
Game: .325	(25-77) @ Seattle	9/30/12 (20T)
FEWEST THREE-POINT FI	ELD GOALS MADE	
Game: 1	vs. San Antonio	9/16/11
FEWEST THREE-POINT FI	vs. Atlanta	10/5/11
Game: 7	vs. Atlanta	10/5/11
LOWEST THREE-POINT FI	ELD-GOAL PERCENTAGE	
Game: .125	(1-8) vs. San Antonio	9/16/11
FEWEST FREE THROWS N Game: 5		10/4/12
Game: 5	vs. Los Angeles	10/4/12
FEWEST FREE THROWS A	TTEMPTED	
Game: 6	vs. Los Angeles	10/4/12
LOWEST FREE-THROW PE	DCENTACE	
Game: .600	(9-15) vs. Seattle	9/25/04
dumo000	(6 10) 10. 004410	0/20/01
FEWEST REBOUNDS		
Game: 22	vs. Los Angeles	8/28/03
FEWEST OFFENSIVE REBO	NINDS	
Game: 3	vs. Seattle	9/28/12
FEWEST DEFENSIVE REBO		
Game: 13	@ Los Angeles	10/7/12
FEWEST ASSISTS		
Game: 6	@ Indiana	10/19/12
FEWEST BLOCKED SHOTS		0.000.000
Game: 0	vs. Los Angeles	8/28/03
FEWEST STEALS		
Game: 2	vs. Atlanta	10/5/11;
	@ Indiana	10/21/12
FEWEST PERSONAL FOUL	c	
Game: 12	s vs. Seattle	10/2/12;
1Z	@ Los Angeles	10/7/12
FEWEST TURNOVERS	Dheaniy	0/05/11

@ Phoenix

9/25/11

AUGUSTUS BRUNSON HARRIS JARRY McCARVILLE L. MOORE M. MOORE PETERS RODGERS WHALEN WRIGHT ADDITIONAL RIGHTS

Game<sup>.</sup>

8/30/03

### **OPPONENT INDIVIDUAL PLAYOFF RECORDS**

#### MOST POINTS

4-Game Series:	89	Tamika Catchings	Indiana, 2012
3-Game Series:	93	Angel McCoughtry	Atlanta, 2011
2-Game Series:	58	Candace Parker	Los Angeles, 2012
Game:	38	Angel McCoughtry	Atlanta @ Minnesota, 10/5/11
Half:	27	Angel McCoughtry	Atlanta @ Minnesota (2nd),
10/2/11			
Quarter:	19	Angel McCoughtry	Atlanta @ Minnesota (3rd),
10/2/11			

#### MOST FIELD GOALS MADE

4-Game Series: 27 Indiana, 2012 Tamika Catchings Angel McCoughtry 3-Game Series: 29 Atlanta, 2011 Los Angeles, 2012 2-Game Series: 23 Candace Parker Game<sup>.</sup> 14 Candace Parker @ Los Angeles, 10/7/12

#### MOST FIELD GOALS ATTEMPTED

4-Game Series: 63 Indiana, 2012 Tamika Catchings 3-Game Series: 67 Atlanta, 2011 Angel McCoughtry 2-Game Series: 37 Candace Parker Los Angeles, 2012 Game<sup>.</sup> 25 Angel McCoughtry @ Atlanta. 10/7/11

#### HIGHEST FIELD-GOAL PERCENTAGE

4-Game Series:	.481	(13-27) Erlana Larkins	Indiana, 2012
3-Game Series	.633	(19-30) Sophia Young	San Antonio, 2011
2-Game Series	.622	(23-37) Candace Parker	Los Angeles, 2012
Game:	.667	(8-12) Candice Dupree	@ Phoenix, 9/25/11;
		(8-12) Erlana Larkins	Indiana @ Minnesota, 10/14/12

#### MOST THREE-POINT FIELD GOALS MADE

4-Game Series:	8	Tamika Catchings	Indiana, 2012
3-Game Series:	9	Becky Hammon	San Antonio, 2011
2-Game Series:	5	Candace Parker	Los Angeles, 2012
Game:	4	Most recently: Sue Bird	@ Seattle, 9/30/12 (20T)

#### MOST THREE-POINT FIELD GOALS ATTEMPTED

4-Game Series:	24	Tamika Catchings	Indiana, 2012
3-Game Series:	23	Becky Hammon	San Antonio, 2011
2-Game Series:	12	Diana Taurasi	Phoenix, 2011
Game:	10	Becky Hammon	San Antonio @ Minnesota,
9/20/11;			
		Tamika Catchings	Indiana @ Minnesota 10/14/12

#### HIGHEST THREE-POINT FIELD-GOAL PERCENTAGE

4-Game Series: .467		(7-15) Erin Phillips	Indiana, 2012
3-Game Series: .667		(2-3) Tamecka Dixon	Los Angeles, 2003
2-Game Se	eries: .556	(5-9) Candace Parker	Los Angeles, 2012
Game:	1.000	(2-2) Penny Taylor	@ Phoenix, 9/25/11

#### MOST FREE THROWS MADE

4-Game Series:	27	Tamika Catchings
3-Game Series:	31	Angel McCoughtry
2-Game Series:	10	Diana Taurasi
Game:	16	Angel McCoughtry

#### MOST FREE THROWS ATTEMPTED

4-Game Series: 28 Tamika Catchings 3-Game Series: 39 Angel McCoughtry 2-Game Series: 11 Diana Taurasi Game<sup>.</sup> 21 Angel McCoughtry

#### HIGHEST FREE-THROW PERCENTAGE

4-Game	Series:1.000	(18-18) Shavonte Zellous	Indiana, 2012
3-Game	Series:1.000	(13-13) Tamecka Dixon	Los Angeles, 2003
2-Game	Series:1.000	(7-7) Lauren Jackson	Seattle, 2004
Game:	1.000	(9-9) Tamika Catchings	@ Indiana, 10/21/12

Indiana, 2012

Atlanta, 2011

Phoenix, 2011

Indiana, 2012 Atlanta, 2011

Phoenix, 2011

Atlanta @ Minnesota, 10/5/11

Atlanta @ Minnesota, 10/5/11

#### MOST REBOUNDS

4-Game Series:	48	Erlana Larkins	Indiana, 2012	
3-Game Series:	25	Érika de Souza	Atlanta, 2011	
2-Game Series:	26	Candace Parker	Los Angeles, 2012	
Game:	15	Most recently: Erlana Lark	ins @ Indiana	a,
10/19/12				

#### MOST OFFENSIVE REBOUNDS

4-Game Series:	22	Erlana Larkins	Indiana, 2012
3-Game Series:	10	Érika de Souza	Atlanta, 2011
2-Game Series:	7	Candace Parker	Los Angeles, 2012
Game:	8	Érika de Souza	@ Atlanta, 10/7/11;
		Erlana Larkins	@ Indiana, 10/19/12

#### MOST DEFENSIVE REBOUNDS

4-Game Series:	26	Erlana Larkins	Indiana, 2012
3-Game Series:	18	Lauren Jackson	Seattle, 2012
2-Game Series:	19	Candace Parker	Los Angeles, 2012
Game:	11	Lauren Jackson	@ Seattle, 9/30/12 (20T)

#### MOST ASSISTS

	•		
4-Game Series:	15	Briann January	Indiana, 2012
3-Game Series:	21	Sue Bird	Seattle, 2012
2-Game Series:	12	Sheri Sam	Seattle, 2004
Game:	11	Sue Bird	Seattle @ Minnesota, 10/2/12

#### MOST BLOCKED SHOTS . . . .

MINNES()

4-Game Series:	9	Tamika Catchings
3-Game Series:	9	Lisa Leslie
2-Game Series:	5	Janell Burse
		Candace Parker
Game:	5	Lisa Leslie

Tamika Catchings

Angel McCoughtry

Janell Burse

Tamecka Dixon

#### MOST STEALS

4-Game Series: 8 3-Game Series: 9 2-Game Series: 5 Game:

#### Indiana. 2012 Atlanta, 2011 Seattle, 2004 @ Los Angeles, 8/30/03

Indiana, 2012

Los Angeles, 2003 Seattle, 2004;

Los Angeles, 2012

@ Los Angeles, 9/1/03

**MEDIA GUIDE** 

#### MOST PERSONAL FOULS

4-Game Series:	13	T.Catchings/S.Zellous
3-Game Series:	15	DeLisha Milton
2-Game Series:	9	Penny Taylor
Game:	6	DeLisha Milton
		Sancho Lyttle
		Lauren Jackson

6

#### Indiana, 2012 Los Angeles, 2003 Phoenix, 2011 @ Los Angeles, 8/30/03: Atlanta @ Minnesota, 10/5/11; @ Seattle, 9/30/12 (20T)

#### MOST TURNOVERS

4-Game Series:	13	Briann January
3-Game Series:	12	Mwadi Mabika
2-Game Series:	7	Alana Beard
Game:	7	Mwadi Mabika
8/28/03;		
		Tamika Catchings

Los Angeles, 2012 Los Angeles @ Minnesota,

Los Angeles, 2003

Indiana. 2012

Indiana @ Minnesota, 10/17/12

#### MOST MINUTES PLAYED

4-Game Seri	es: 143	Briann January
3-Game Seri	es: 118	Mwadi Mabika
2-Game Seri	es: 74	Candace Parker
Game:	43:22	Katie Smith

Indiana. 2012 Los Angeles, 2003 Los Angeles, 2012 @ Seattle, 9/30/12 (20T)





MOST POINTS			
Game:	95	Atlanta @ Minnesota	10/5/11
Half:	58	Atlanta @ Minnesota (1st)	10/5/11
Quarter:	30	Atlanta @ Minnesota (2nd)	10/5/11
Overtime:	11	@ Seattle (2nd)	9/30/12
MOST FIELD GOALS	MADE		
Game:	35	@ Los Angeles	10/7/12
	ATTEN4		
MOST FIELD GOALS Game:	78	@ Atlanta	10/7/11
Game.	10	@ Alialita	10/7/11
HIGHEST FIELD-GOA	L PERC	ENTAGE	
Game: .	518	(29-56) Los Angeles @ Minnesota	8/28/03
MOST THREE-POINT			
Game:	9	San Antonio @ Minnesota	9/16/11;
danie.	5	@ Seattle	9/30/12 (20T)
			. ,
MOST THREE-POINT			0/00/11
Game:	25	San Antonio @ Minnesota	9/20/11
HIGHEST THREE-PO	INT FIEL	D-GOAL PERCENTAGE	
Game: .	429	(9-21) San Antonio @ Minnesota	9/16/11;
		(9-21) @ Seattle	9/30/12 (20T)
MOST FREE THROW			
Game:	29	@ Indiana	10/21/12
danie.	25	e mulana	10/21/12
MOST FREE THROW			
Game:	32	Atlanta @ Minnesota	10/5/11
HIGHEST FREE-THR	OW PFR	CENTAGE	
	000	(11-11) Los Angeles @ Minnesota	8/28/03
MOST REBOUNDS	40	@ C#I-	0/00/10 (007)
Game:	43	@ Seattle	9/30/12 (20T)
<b>MOST OFFENSIVE R</b>	EBOUND	S	
Game:	18	@ Los Angeles	10/7/12
	FROUND	NG	
MOST DEFENSIVE R Game:	31 31	@ Seattle	9/30/12 (20T)
Game.	31	@ Seallie	9/30/12 (201)
MOST ASSISTS			
Game:	25	@ Los Angeles	9/1/03
MOST BLOCKED SH	оте		
Game:	8	@ Los Angeles	9/1/03
danie.	0	Co Algeles	5/1/00
MOST STEALS			
Game:	15	@ Los Angeles	8/30/03
MOST PERSONAL FO	2 11 10		
Game:	33	Atlanta @ Minnesota	10/5/11
MOST TURNOVERS			10/17/17
Game:	24	Indiana @ Minnesota	10/17/12

FEWEST POINTS			
Game:	64	@ Seattle	9/27/04
Half:	23	Los Angeles @ Minnesota (2nd)	8/28/03
Quarter:	6	@ Indiana (4th)	10/19/12
Overtime:	5	@ Seattle (1st)	9/30/12
FEWEST FIELD GOAL	S MAD	E	
Game:	25	Most recently: @ Indiana	10/21/12
FEWEST FIELD GOAL	S ATTE	MPTED	
Game:	52	Indiana @ Minnesota	10/17/12
LOWEST FIELD-GOAI	PFRC	NTAGE	
	346	(27-78) @ Atlanta	10/7/11
FEWEST THREE-POIN			
Game:	2	@ Los Angeles	9/1/03:
dame.	2	@ Atlanta	10/7/11
FEWESI IHREE-PUI Game:	7	© GOALS ATTEMPTED © Los Angeles	9/1/03
dame.	'		5/1/00
		D-GOAL PERCENTAGE	
Game: .2	200	(4-20) Phoenix @ Minnesota	9/22/11
FEWEST FREE THRO	WS MAI	DE	
Game:	5	@ Los Angeles	10/7/12
FEWEST FREE THRO	WS ATT	EMPTED	
Game:	7	San Antonio @ Minnesota	9/16/11
LOWEST FREE-THRO Game: .5	500	(5-10) @ Los Angeles	10/7/12
		(0 10) 0 2007 angelee	
FEWEST REBOUNDS	00	Indiana @ Mianaata	10/17/10
Game:	20	Indiana @ Minnesota	10/17/12
FEWEST OFFENSIVE	REBOU		
Game:	2	Indiana @ Minnesota	10/17/12
FEWEST DEFENSIVE	REBOU	NDS	
Game:	16	@ Los Angeles	8/30/03
FEWEST ASSISTS Game:	11	Phoenix @ Minnesota	9/22/11;
dame.		Atlanta @ Minnesota	10/2/11
FEWEST BLOCKED S	HOTS 1	Maat recently Coattle @ Minnesota	10/0/10
Game:	I	Most recently: Seattle @ Minnesota	10/2/12
FEWEST STEALS			
Game:	2	@ Phoenix	9/25/11;
		Seattle @ Minnesota	10/2/12
FEWEST PERSONAL	FOULS		
Game:	12	@ Los Angeles	10/7/12
FEWEST TURNOVERS	3		
	0	Atlanta @ Minnagata	10/5/11

Atlanta @ Minnesota Game:

8

TEAM PLAYOFF HIGHS

**OPPONENT** 

SCHEDULE / TABLE OF CONTENTS / 2013 ROSTER / PLAYERS / ADMINISTRATION / MEDIA / 2012 SEASON / 2012 PLAYOFFS / HISTORY / RECORDS / PLAYOFFS / PRESEASON / OPPONENTS / WNBA / COMMUNITY

10/5/11

# MINIESOTALYNX MEDIA GUIDE

### 2011 PLAYOFFS RECAP

#### PLAYER POSTSEASON STATISTICS

					eld Goals	-	Point FG		e Throws		eboui									
PLAYER	G	GS	MIN	FG	FGA PCT	FG	FGA PCT	FT	FTA PCT	OFF	DEF	TOT	AST	PF	DQ	STL	<b>TO</b>	BLK	PTS AVG	i –
Augustus	8	8	264	69	131 .527	7	16 .438	31	35 .886	4	32	36	30	12	0	7	13	5	176 22.0	)
Moore	8	8	223	38	83 .458	14	35 .400	20	29 .690	19	28	47	18	26	1	8	15	5	110 13.8	;
Whalen	8	8	256	38	82 .463	2	7 .286	18	22 .818	8	21	29	30	23	0	12	20	4	96 12.0	)
Brunson	8	8	245	35	74 .473	0	0	25	32 .781	27	59	86	12	20	0	7	13	5	95 11.9	)
McWilliams-Frank	8	8	242	30	66 .455	0	1 .000	25	30 .833	10	32	42	26	22	0	4	18	10	85 10.6	;
Adair	8	0	98	15	32 .469	0	0	16	24 .667	13	16	29	2	16	0	5	12	5	46 5.8	;
Wiggins	8	0	128	10	29 .345	8	23 .348	4	6 .667	1	12	13	10	12	0	2	9	1	32 4.0	)
Houston	2	0	12	3	8 .375	0	1 .000	0	0	2	2	4	1	2	0	1	0	1	6 3.0	)
Hornbuckle	4	0	15	3	5 .600	0	1 .000	5	51.000	3	2	5	5	1	0	0	1	2	11 2.8	5
Wright	8	0	85	9	25 .360	1	4 .250	1	3 .333	3	7	10	5	12	0	6	6	2	20 2.5	;
Harris	6	0	31	4	10 .400	1	11.000	0	0	1	6	7	1	1	0	1	0	0	9 1.5	;
TEAM	8	-	1600	254	545 .466	33	89 .371	145	186 .780	91	217	308	140	147	1	53	110	40	686 85.8	;
OPPONENTS	8	-	1600	225	561 .401	46	136 .338	109	145 .752	68	176	244	127	150	1	65	95	31	605 75.6	;



AUGUSTUS BRUNSON HARRIS JARRY McCARVILLE L. MOORE M. MOORE PETERS RODGERS WHALEN WRIGHT ADDITIONAL RIGHTS

### 2011 WNBA FINALS VS. ATLANTA

#### THIRD ROUND: Minnesota wins series, 3-0.

GAME 1 – OCTOBER 2	AT TARGET	CENT	TER	Attendance – 15,2	58	Time – 2:03
	1	2	Final	Hi Scorer	Hi Reb	Hi Assist
Atlanta	39	35	74	McCoughtry, 33	Bales, 9	Harding, 5
Minnesota	36	52	88	Brunson, 26	Brunson, 11	Augustus, 7
GAME 2 – OCTOBER 5	AT TARGET	CENT	TER	Attendance – 15,1	24	Time – 2:26
	nesota 36 52 88 <b>ME 2 – OCTOBER 5 AT TARGET CENTER</b> <b>1 2 Final</b> inta 58 37 95			Hi Scorer	Hi Reb	Hi Assist
Atlanta	58	37	95	McCoughtry, 38	de Souza, 10	Harding, 7
Minnesota	50	51	101	Augustus, 36	Augustus, 8	Whalen, 4
GAME 3 – OCTOBER 7	AT PHILIPS	S AREI	NA	Attendance – 11,5	43	Time – 2:13
	1	2	Final	Hi Scorer	Hi Reb	Hi Assist
Minnesota			Augustus, 16	Brunson, 9	Augustus/McWilliams, 4	
Atlanta			McCoughtry, 22	de Souza, 15	Harding, 7	

#### PLAYER STATISTICS VS. ATLANTA (3-0)

				Fi	eld Go	als	3-Point FG							Rebounds									
PLAYER	G	GS	MIN	FG	FGA	PCT	FG	FGA	PCT	FT	FTA	PCT	OFF	DEF	TOT	AST	PF	DQ	STL	<b>TO</b>	BLK	PTS	AVG
Augustus	3	3	105	27	46	.587	3	4	.750	17	20	.850	1	16	17	14	6	0	1	6	2	74	24.7
Brunson	3	3	100	18	34	.529	0	0		12	15	.800	7	18	25	7	8	0	3	8	3	48	16.0
Whalen	3	3	101	13	31	.419	0	2	.000	9	11	.818	4	4	8	11	10	0	3	8	2	35	11.7
Moore	3	3	79	11	24	.458	3	11	.273	9	12	.750	5	12	17	4	11	0	3	6	2	34	11.3
McWilliams-Frank	3	3	89	8	25	.320	0	1	.000	9	10	.900	3	16	19	9	5	0	4	7	5	25	8.3
Adair	3	0	39	5	10	.500	0	0		12	15	.800	3	8	11	0	6	0	1	3	3	22	7.3
Wiggins	3	0	46	3	13	.231	3	9	.333	2	4	.500	1	7	8	4	5	0	1	3	1	11	3.7
Wright	3	0	31	4	11	.364	0	1	.000	0	1	.000	0	2	2	3	6	0	1	1	1	8	2.7
Harris	2	0	9	2	3	.667	1	1	1.000	0	0		1	2	3	0	0	0	0	0	0	5	2.5
LYNX	3		600	91	197	.462	10	29	.345	70	88	.795	25	85	110	52	57	0	17	42	19	262	87.3
DREAM	3		600	89	229	.389	12	33	.364	46	64	.719	30	67	97	42	66	1	26	29	11	236	78.7



#### Game One at Target Center - Sunday, Oct. 2 Minnesota 88. Atlanta 74

MINIESOTALYNX

Rebekkah Brunson tallied 26 points and 11 rebounds, and the Lynx withstood a 33-point barrage from Angel McCoughtry to notch an 88-74 victory in Sunday night's WNBA Finals opener at Target Center, Iziane Castro Margues and Lindsey Harding helped stake the Dream to an 18-14 lead after one quarter, and Alison Bales extended that to 29-17 with 6:22 left in the second. However, Seimone Augustus had seven points during a 9-2 rally that helped Minnesota narrow the gap to 39-36 by halftime, and Maya Moore's layup knotted the score at 42-42 early in the third period. McCoughtry scored the game's next seven points, only to see Brunson key a 9-0 counter. Lindsay Whalen opened the fourth with a three-point play, and the Lynx held Atlanta scoreless until Courtney Paris' layup at the 5:26 mark ended the game-turning 15-0 blitz. Augustus gave Minnesota its biggest lead at 77-64 with 5:09 to play and the Dream could get no closer than nine down the stretch. Augustus finished with 22 points and seven assists for the Lynx, with Whalen adding 15 points and six assists, and McWilliams-Franklin snaring 10 rebounds. Harding collected 20 points and five assists for Atlanta.

**MEDIA GUIDE** 

#### Game Two at Target Center - Wednesday, Oct. 5 Minnesota 101, Atlanta 95

Seimone Augustus scored 15 of her 36 points in the fourth quarter to help the Lynx overcome a 10-point deficit and slip past Atlanta, 101-95, on Wednesday night at Target Center. Lindsey Harding capped a 13-2 uprising to give the Dream a 32-22 lead early in the second, but Minnesota pulled even when Augustus' three-point play made it 36-36 at the 6:12 mark. Angel McCoughtry's 3-pointer as time expired topped off a 24-point half and rebuilt Atlanta's lead to 58-50. Minnesota held the Dream to 25 percent shooting in the third but could only shave three points off the deficit, heading into the fourth trailing 74-69. Amber Harris' trey put the Lynx on top with 6:55 remaining, but Sancho Lyttle's three-point play punctuated a 7-0 burst that left Atlanta in front 85-81 two minutes later. However, Augustus scored 10 points in the game-deciding 16-2 run, and Jessica Adair pushed the Lynx into triple digits in the closing seconds. Augustus pulled in eight rebounds while Adair and Lindsay Whalen scored 13 points apiece for Minnesota. The Dream were led by McCoughtry's 38 points, with Harding contributing 16 points and seven assists, and Érika de Souza hauling down 10 rebounds.

#### Game Three at Target Center - Friday, Oct. 7

#### Minnesota 73, Atlanta 67

Seimone Augustus tallied 16 points, Maya Moore added 15 and the Lynx held Atlanta to 35 percent shooting to complete the sweep and claim their first WNBA championship with a 73-67 victory on Oct. 7 at Philips Arena. Érika de Souza collected eight points and seven rebounds to stake the Dream to a 20-17 lead after one period, but Moore and Candice Wiggins hit back-to-back 3-pointers to spark a 10-0 Minnesota rally early in the second. However, Atlanta forced nine Lynx turnovers in the quarter and reclaimed a 37-33 lead by halftime. Moore put Minnesota ahead to stay midway through the third period and Rebekkah Brunson beat the buzzer to give the Lynx a 52-45 cushion entering the fourth. The margin grew to eight following a Moore trey with 2:10 left, but two Armintie Price steals sparked a Dream comeback, with Iziane Castro Margues cashing in from long range to pull Atlanta to within 64-63. Minnesota held on by sinking nine free throws down the stretch, including four by Taj McWilliams-Franklin. Brunson totaled 13 points and nine rebounds for the Lynx, while Atlanta was led by Angel McCoughtry's 22 points and an 11-point, 15rebound effort from de Souza.



### 2011 CONFERENCE FINALS VS. PHOENIX

#### SECOND ROUND: Minnesota wins series, 2-0.

GAME 1 – SEPTEMBER 2	2 AT TAR			Attendance – 8,9		Time – 2:01
	1	2	Final	Hi Scorer	Hi Reb	Hi Assist
Minnesota	47	48	95	Augustus, 21	Brunson, 13	Augustus, 7
Phoenix	36	31	67	Taurasi, 22	Bonner, 8	Johnson, 4
GAME 2 – SEPTEMBER 2	25 AT US . 1	AIRW 2	AYS ARENA Final	Attendance – 8,6 <b>Hi Scorer</b>	17 Hi Reb	Time – 1:55 <b>Hi Assist</b>
<b>GAME 2 – SEPTEMBER 2</b> Minnesota McWilliams-Franklin, 7	<b>25 AT US</b> 1 43			,	Hi Reb	

#### PLAYER STATISTICS VS. PHOENIX (2-0)

				Fi	eld Goals 3-Point FG			Free Throws Rebounds															
PLAYER	G	GS	MIN	FG	FGA	PCT	FG	FGA	PCT	FT	FTA	PCT	OFF	DEF	TOT	AST	PF	DQ	STL	<b>TO</b> I	BLK	PTS	AVG
Augustus	2	2	62	14	30	.467	0	3	.000	9	10	.900	0	5	5	8	1	0	3	1	1	37	18.5
Moore	2	2	59	12	21	.571	8	11	.727	4	6	.667	5	9	14	6	5	0	3	3	1	36	18.0
McWilliams-Frank	2	2	66	12	22	.545	0	0		11	12	.917	6	3	9	11	5	0	0	3	1	35	17.5
Brunson	2	2	57	11	18	.611	0	0		3	3	1.000	6	16	22	3	6	0	2	2	2	25	12.5
Whalen	2	2	61	9	19	.474	1	2	.500	3	4	.750	0	10	10	8	7	0	1	5	0	22	11.0
Wiggins	2	0	43	6	11	.545	5	10	.500	2	2	1.000	0	3	3	3	1	0	0	2	0	19	9.5
Adair	2	0	21	6	10	.600	0	0		2	6	.333	5	3	8	0	5	0	2	4	0	14	7.0
Houston	1	0	9	2	5	.400	0	1	.000	0	0		0	2	2	1	2	0	0	0	1	4	4.0
Harris	1	0	4	1	2	.500	0	0		0	0		0	3	3	0	0	0	1	0	0	2	2.0
Hornbuckle	1	0	4	1	1	1.000	0	0		0	0		0	0	0	3	0	0	0	0	2	2	2.0
Wright	2	0	14	1	5	.200	0	1	.000	0	0		1	2	3	0	2	0	0	2	1	2	1.0
LYNX	2	-	400	75	144	.521	14	28	.500	34	43	.791	23	56	79	43	34	0	12	23	9	198	99.0
MERCURY	2	-	400	58	146	.397	11	40	.275	26	33	.788	20	43	63	30	38	0	12	25	7	153	76.5



#### Game One at Target Center - Thursday, Sept. 22 Minnesota 95, Phoenix 67

MINIESUTALY

Seimone Augustus collected 21 points and seven assists as the Lynx opened the Western Conference Finals with a 95-67 victory over Phoenix on Thursday night at Target Center. Augustus' jumper capped a 15-3 start for Minnesota, and the lead grew to 28-11 after one quarter behind 13 points from Maya Moore. The Mercury rallied to within seven on a Marie Ferdinand-Harris 3-pointer with 2:15 to play before halftime, but Rebekkah Brunson's last-second basket rebuilt Minnesota's advantage to 47-36. Diana Taurasi scored the first five points of the third quarter and Phoenix remained with eight following Ferdinand-Harris' three-point play midway through the period. However, the Lynx closed with a16-5 flurry, including a pair of Candice Wiggins treys, to take a 19-point lead into the fourth. The Mercury could get no closer after that, and Monica Wright's jumper pushed the lead to 30 in the closing moments. Moore finished with 15 points, Wiggins and Taj McWilliams-Franklin chipped in 14 apiece, and Brunson registered 13 points and 13 rebounds for Minnesota. Taurasi's 22 points led the Mercury, while DeWanna Bonner had 11 points, eight boards and three blocks.

**MEDIA GUIDE** 

#### Game Two at US Airways Arena - Sunday, Sept. 25 Minnesota 103, Phoenix 86

Taj McWilliams-Franklin contributed 21 points and seven assists, and Maya Moore scored 16 of her 21 points in the 2nd half as the Lynx pulled away from Phoenix, 103-86, on Sunday afternoon at US Airways Center to sweep its best-of-three Western Conference Finals series. Trailing 24-20 after one quarter, the Mercury opened the second with a 9-1 burst and took their biggest lead when Diana Taurasi made it 45-39. However, a pair of Lindsay Whalen jumpers drew Minnesota within two at intermission, and the Lynx went ahead to stay at 60-59 on Rebekkah Brunson's layup with 3:33 to play in the third period. The margin grew to five entering the fourth, and Jessica Adair capped a 7-0 uprising that made it 77-67 at the 6:49 mark. Treys by Temeka Johnson and Penny Taylor helped Phoenix stay within eight, until Moore converted a four-point play with 3:48 left to ignite a run of eight unanswered points that put the game out of reach. Whalen finished with 18 points and seven rebounds, and Seimone Augustus tallied 16 points for the Lynx. Taurasi and DeWanna Bonner scored 22 points apiece for the Mercury, while Candice Dupree chipped in 18 points and 11 boards.



AUGUSTUS BRUNSON HARRIS JARRY McCARVILLE L. MOORE M. MOORE PETERS RODGERS WHALEN WRIGHT ADDITIONAL RIGHTS

### 2011 CONFERENCE SEMI-FINALS VS. SAN ANTONIO

#### FIRST ROUND: Minnesota wins series, 2-1.

GAME 1 – SEPTEMB	er 16 at taf	RGET (	CENTER	Attendance – 11,89	1	Time – 1:50					
	1	2	Final	Hi Scorer	Hi Reb	Hi Assist					
San Antonio	35	30	65	Adams/Hammon, 16	6 Young, 9	Young, 6					
Minnesota	32	34	66	Whalen, 20	Brunson, 14	14 Whalen, 5					
GAME 2 – SEPTEMB	ER 18 AT AT&	AT CEI	NTER	Attendance – 7,023		Time – 2:05					
	1	2	Final	Hi Scorer	Hi Reb	Hi Assist					
Minnesota	37	38	75	Augustus, 24	Brunson, 16	Whalen, 3					
San Antonio	40	44	84	Perkins, 24	Adams/Perkins	s, 6 Hammon, 6					
GAME 3 – SEPTEMB	er 20 at taf	RGET (	CENTER	Attendance – 8,734		Time – 1:57					
	1	2	Final	Hi Scorer	Hi Reb	Hi Assist					
San Antonio 36 31 67				Young, 17	Riley, 6	Hammon, 5					
Minnesota	44	41	85	Augustus, 22	Brunson, 9	3 Tied, 4					

#### PLAYER STATISTICS VS. SAN ANTONIO (2-1)

				Fi	eld Go			Point		Fre	e Thr	ows		ebound	ls								
PLAYER	G	GS	MIN	FG	FGA	PCT	FG	FGA	PCT	FT	FTA	PCT	OFF	DEF	TOT	AST	PF	DQ	STL	<b>TO</b>	BLK	PTS	AVG
Augustus	3	3	98	28	55	.509	4	9	.444	5	5	1.000	3	11	14	8	5	0	3	6	2	65	21.7
Moore	3	3	84	15	38	.395	3	13	.231	7	11	.636	9	7	16	8	10	1	2	6	2	40	13.3
Whalen	3	3	95	16	32	.500	1	3	.333	6	7	.857	4	7	11	11	6	0	8	7	2	39	13.0
McWilliams-Franklin	3	3	87	10	19	.526	0	0		5	8	.625	1	13	14	6	12	0	0	8	4	25	8.3
Brunson	3	3	87	6	22	.273	0	0		10	14	.714	14	25	39	2	6	0	2	3	0	22	7.3
Adair	3	0	38	4	12	.333	0	0		2	3	.667	5	5	10	2	5	0	2	5	2	10	3.3
Wright	3	0	40	4	9	.444	1	2	.500	1	2	.500	2	3	5	2	4	0	5	3	0	1	3.3
Hornbuckle	3	0	11	2	4	.500	0	1	.000	5	5	1.000	3	2	5	2	1	0	0	1	0	9	3.0
Houston	1	0	3	1	3	.333	0	0		0	0		2	0	2	0	0	0	1	0	0	2	2.0
Harris	3	0	19	1	5	.200	0	0		0	0		0	1	1	1	1	0	0	0	0	2	0.7
Wiggins	3	0	39	1	5	.200	0	4	.000	0	0		0	2	2	3	6	0	1	4	0	2	0.7
LYNX	3	-	600	88	204	.431	9	32	.281	41	55	.745	43	76	119	45	56	1	24	45	12	226	75.3
SILVER STARS	3	-	600	78	186	.419	23	63	.365	37	48	.771	18	66	84	55	46	0	27	41	13	216	72.0



#### Game One at Target Center - Friday, Sept. 16

#### Minnesota 66, San Antonio 65

MINNESOTA

Lindsay Whalen tallied 20 points, five rebounds and five assists, and came up with the game-saving steal as the Lynx held off San Antonio for a 66-65 series-opening victory on Friday night at Target Center. The Silver Stars broke on top 14-6 following Danielle Robinson's jumper with 3:32 left in the first quarter. Minnesota took its first lead of the contest when a Seimone Augustus 3-pointer made it 26-25 midway through the second, but Jia Perkins keyed a 7-0 burst that pushed San Antonio in front 35-32 at halftime. The third period ended with the Lynx on top 53-51 courtesy of a late jumper by Augustus. Maya Moore stretched the lead to five with 5:23 remaining, but Danielle Adams' three-point play knotted the score at 62-62 and Becky Hammon's fast break 3-pointer gave the Silver Stars a 65-64 lead with 1:10 to play. Augustus answered on Minnesota's next possession, and the Lynx withstood four missed free throws before Whalen deflected a San Antonio inbound pass to Maya Moore as time expired. Augustus scored 19 points and Rebekkah Brunson grabbed 14 rebounds for Minnesota, while the Silver Stars received 16 points apiece from Hammon and Adams.

**MEDIA GUIDE** 

#### Game Two at AT&T Center - Sunday, Sept. 18

#### San Antonio 84, Minnesota 75

Jia Perkins scored 24 points and Sophia Young tallied 17 of her 23 points in the second half as San Antonio evened its best-of-three series with the Lynx by notching an 84-75 victory on Sunday afternoon at the AT&T Center. The Silver Stars never trailed, grabbing an 18-14 lead after one quarter behind Perkins' eight points. After Maya Moore tied it at 20-20 early in the second, Perkins ignited an 11-0 San Antonio surge. Lindsay Whalen and Seimone Augustus combined to score Minnesota's next 16 points and help narrow the halftime deficit to 40-37, but after Augustus' jumper began the third-quarter scoring, the Silver Stars receled off 13 unanswered points and took their biggest lead of the contest when Young made it 57-41 at the 4:44 mark. Trailing by 14 entering the fourth period, the Lynx used a 9-2 spurt to pull within 68-59 on Taj McWilliams-Franklin's basket with 7:17 left. However, Young countered to halt the rally, and Minnesota could get no closer until the final moments. Becky Hammon netted 18 points and six assists for San Antonio. Augustus' 24 points topped the Lynx, while Moore added 16 and Whalen 15, and Rebekkah Brunson pulled down 16 rebounds.

#### Game Three at Target Center - Tuesday, Sept. 20 Minnesota 85, San Antonio 67

Seimone Augustus totaled 22 points and eight rebounds, and the Lynx used a 17-0 second-quarter uprising to roll past San Antonio, 85-67, on Tuesday night at Target Center. Minnesota spotted the Silver Stars a 12-4 start before Taj McWilliams-Franklin and Rebekkah Brunson fueled a 10-0 response. Tully Bevilaqua's 3-pointer opened the second quarter to put San Antonio on top 22-18, but a long-range strike from Maya Moore reclaimed the lead as Minnesota held the Silver Stars scoreless for over four minutes and Augustus' steal and layup capped the barrage to make it 35-22. San Antonio closed to within 44-36 at the half but couldn't whittle the margin further in the third quarter as Augustus and Brunson teamed up to score 15 points. Consecutive baskets from Monica Wright and McWilliams-Franklin bumped the Lynx' advantage to 71-56 early in the fourth period, and the margin remained in double figures the rest of the way. McWilliams-Franklin finished with 16 points and Brunson added 15 with nine rebounds for Minnesota, which won a playoff series for the first time in franchise history. Sophia Young led the Silver Stars with 17 points and Becky Hammon added 15.



AUGUSTUS BRUNSON HARRIS JARRY MCCARVILLE L. MOORE M. MOORE PETERS RODGERS WHALEN WRIGHT ADDITIONAL RIGHTS

123

### 2004 PLAYOFFS VS. SEATTLE

#### FIRST ROUND: Seattle wins series, 2-0.

GAME 1 – SEPTEMBER 25 AT TAF 1	RGET CENTER 2 Final	Attendance – 4,: <b>Hi Scorer</b>	277 Hi Reb	Time – 1:51 <b>Hi Assist</b>
Seattle32	38— 70	Jackson 14	Sam 10	Sam 7
Minnesota24	34— 58	Ohlde 17	Williams 8	Ohlde 6
GAME 2 – SEPTEMBER 27 AT KEY	(ARENA	Attendance – 7,	261	Time – 2:01
1	2 Final	Hi Scorer	Hi Reb	Hi Assist
Minnesota27	27— 54	Abrosimova 14	Williams 9	Williams 4
Seattle28	36— 64	Jackson 18	Lennox 7	Sam 5

#### 2004 VS. SEATTLE (0-2)

		Rebounds															
Player	G	GS	Min	FG-A Pct	3FG-A Po	t Fl	r-A Pct	Off	Def	Tot	Ast	PF-DQ	Stl	<b>TO</b>	Blk	Pts	Avg
Ohlde	2	2	74	11-23 .478	0-0	- 6-	10 .600	4	6	10	9	5-0	1	6	0	28	14.0
Williams	2	2	72	10-16 .625	0-2.00	0 4	4-4 1.00	5	12	17	6	4-0	1	1	0	24	12.0
Abrosimova	2	2	67	8-23.348	2-8.25	0 2	2-4 .500	3	6	9	3	7-0	1	3	2	20	10.0
Lassiter	2	0	30	3-7.429	3-6.50	0 0	)-0	0	4	4	1	5-0	2	4	3	9	4.5
Jacobs	2	0	36	3-5.600	1-2.50	0 1	1-2.500	0	1	1	2	0-0	0	4	0	8	4.0
Darling	2	2	44	2-9 .222	2-3.66	7 1	1-2.500	2	1	3	3	4-0	3	11	0	7	3.5
Edwards	2	2	43	1-6 .167	1-5.20	0 3	3-4.750	1	4	5	2	5-0	3	4	1	6	3.0
Lovelace-Tolber	t 2	0	17	2-4 .500	0-1.00	0 2	2-4 .500	1	2	3	1	0-0	0	1	1	6	3.0
Hayden	2	0	16	2-7.286	0-0	- (	)-0	0	2	2	0	2-0	0	3	1	4	2.0
Butts	1	0	1	0-0	0-0	- (	)-0	0	0	0	0	1-0	0	2	0	0	0.0
Lynx	2	-	400	42-100.420	9-27.33	3 19-	30 .633	16	38	54	27	33-0	11	40	8	112	56.0
Storm	2	-	400	55-125 .440	7-20.35	0 17-	25 .680	20	41	61	40	34-0	24	27	10	134	67.0

#### Game One at Target Center - Saturday, Sept. 25 Seattle 70, Minnesota 58

INNESOTA LY

Lauren Jackson and Sheri Sam combined to score 23 of their 25 points in the second half as Seattle handed the Lynx a 70-58 defeat in Game 1 of their WNBA Playoff series on Sept. 25 at Target Center. The Storm held Minnesota without a basket for the opening five minutes to grab an eight-point lead. Trailing 15-7 midway through the first half, the Lynx rattled off 13 unanswered points over a four-minute stretch. Amanda Lassiter fueled the outburst with three 3-pointers, but after Tamika Williams' layup made it 22-16, Seattle responded with a 12-0 run of its own. Minnesota committed turnovers on seven consecutive possessions, helping the Storm build a 32-24 halftime lead. Two Svetlana Abrosimova baskets cut Seattle's lead to four early in the second half, and the Lynx were within 40-35 before Jackson erupted for 10 points in a span of 3:30 that doubled the Storm's lead to 54-44. After Nicole Ohlde cut the lead to six, Seattle used an 11-4 spurt to grab its biggest lead of the night at 65-52 with 5:40 to play. Tully Bevilaqua's trey capped the run, and Minnesota could get no closer than nine the rest of the way as the Storm picked up the first playoff victory in franchise history. Jackson finished with 14 points, while Sam tallied 11 points, a playoff-career-high 10 rebounds and seven assists. Ohlde's 17 points and six assists led the Lynx, with Williams adding 16 points and eight rebounds, and Lassiter scoring nine points.

**MEDIA GUIDE** 

#### Game Two at KeyArena - Monday, Sept. 27 Seattle 64, Minnesota 54

Lauren Jackson scored 18 points and Seattle advanced to the Western Conference finals with a 64-54 victory over the Lynx on Sept. 27, sweeping the best-of-three series. Nicole Ohlde's three-point play triggered a 7-0 spurt that gave Minnesota a 13-10 lead midway through the first half. The Storm, having lost Sue Bird earlier in the contest due to a broken nose, battled back in front when Alicia Thompson converted a three-point play at the 10:16 mark. The Lynx then used a pair of Stacey Lovelace-Tolbert jumpers to reclaim a four-point margin, but after Vanessa Hayden's layup put Minnesota in front 22-19. Seattle held the Lynx without a basket for more than five minutes and Jackson's basket helped the Storm build a 28-27 halftime edge. Down five early in the second half, Minnesota got nine points from Svetlana Abrosimova in a four-minute stretch to jump ahead 45-41. Seattle rallied to the before Amber Jacobs struck from 3-point distance for a 48-45 Lynx lead with 9:47 to play, but Minnesota endured a seven-minute drought without a field goal as the Storm took control with a 14-1 run. A Janell Burse layup capped the uprising, which left Seattle ahead 59-49 with 2:51 to play. Abrosimova finally ended the scoring lull, but the Lynx did not threaten down the stretch in suffering their second straight first-round playoff ouster. Abrosimova led Minnesota with 14 points while Ohlde added 11 and Tamika Williams grabbed nine rebounds.



AUGUSTUS BRUNSON HARRIS JARRY McCARVILLE L. MOORE M. MOORE PETERS RODGERS WHALEN WRIGHT ADDITIONAL RIGHTS

### 2003 PLAYOFFS VS. LOS ANGELES

#### FIRST ROUND: Los Angeles wins series, 2-1.

GAME 1 – AUGUST 28 AT TARGET 1 Los Angeles49	2 Final	Attendance – 3,622 <b>Hi Scorer Hi Reb</b> Leslie 24 Leslie/Milton 7	Time – 2:01 <b>Hi Assist</b> Dixon 5
Minnesota		Smith 23 Burse/Williams 6	
GAME 2 – AUGUST 30 AT STAPLE 1	S CENTER 2 Final	Attendance – 8,128 <b>Hi Scorer Hi Reb</b>	Time – 2:10 <b>Hi Assist</b>
Minnesota26	43— 69	Smith 18 Williams 7	Harrower/Williams 3
Los Angeles36	44— 80	Leslie 20 Milton 10	Teasley 8
GAME 3 – SEPTEMBER 1 AT STAF 1	PLES CENTER 2 Final	Attendance – 6,920 Hi Scorer Hi Reb	Time – 2:03 <b>Hi Assist</b>
Minnesota26	38— 64	Williams 17 Williams 9	Edwards 8
Los Angeles	36— 74	Leslie 22 Leslie/Mabika 7	Teasley 8

#### 2003 VS. LOS ANGELES (1-2)

#### --Rebounds--

Player	G	GS	Min	FG-A	Pct	3FG-A	Pct	FT-A P	ct	0ff	Def	Tot	Astl	PF-DQ	Stl	<b>TO</b>	Blk	Pts	Avg
Smith	3	3	120	18-42	.429	5-14	.357	11-12.9	17	3	10	13	9	11-0	1	8	0	52	17.3
Williams	3	3	116	17-28	.607	0-0		16-24.66	67	12	10	22	3	5-0	7	4	1	50	16.7
Sam	3	0	74	10-28	.357	0-4	.000	6-8.75	50	5	11	16	8	6-0	6	8	0	26	8.7
Abrosimova	3	3	69	6-22	.273	3-7	.429	8-8 1.0	00	1	4	5	4	8-0	4	8	1	23	7.7
Edwards	3	3	83	6-19	.316	4-12	.333	4-4 1.0	00	1	9	10	19	6-0	5	8	1	20	6.7
Burse	3	3	42	6-18	.333	0-0		4-6.66	67	2	7	9	2	3-0	4	3	2	16	5.3
Harrower	3	0	65	4-11	.364	2-7	.286	1-2.50	00	1	6	7	5	6-0	1	3	0	11	3.7
Van Gorp	3	0	31	2-7	.286	0-0		5-8.62	25	0	1	1	3	11-0	1	4	3	9	3.0
Lynx	3	-	600	69-175	.394	14-44	.318	55-72.70	64	25	58	83	53	56-0	29	47	8	207	69.0
Sparks	3	-	600	87-180	.483	8-30	.267	44-55 .80	00	25	59	84	61	65-1	27	47	15	226	75.3



#### Game One at Target Center - Thursday, August 28 Minnesota 74, Los Angeles 72

JESOTA

Tamika Williams' steal and layup with 7.4 seconds remaining capped a monumental comeback as the Lynx handed Los Angeles a 74-72 setback in Game 1 of the best-of-three WNBA Playoff series on Aug. 28 at Target Center. The Sparks stormed out to a 17-6 lead less than five minutes into the contest, hitting eight of their first nane shots. Lisa Leslie poured in 17 points in the first half, which ended with Los Angeles on top 49-32 after Tamecka Dixon's three-pointer in the closing seconds. A jumper by Dixon gave the Sparks a 21-point advantage early in the second half, but Katie Smith ignited a 9-0 burst that sliced Minnesota's deficit to 53-41. Trailing by 10 with under nine minutes remaining, the Lynx outscored Los Angeles 13-2 to take their first lead of the night at 62-61 on a Williams layup. Leslie answered with a three-point play to reclaim the lead for L.A., but Teresa Edwards put Minnesota back in front 69-68 with a three-pointer at the 2:42 mark. Baskets by Mwadi Mabika and Leslie gave the Sparks at three-point edge in the final minute, setting the stage for a game-tying Smith trey that made it 72-72 with 24.4 seconds left. Williams then stole Mabika's inbound pass and drove for the go-ahead score. Edwards and Janell Burse combined to knock the ball loose from Mabika as time expired. Leslie finished with 24 points and Dixon added 18 for Los Angeles, which lost Nikki Teasley to injury midway through the first half. Smith's 23 points topped the Lynx in their first-ever playoff game, while Williams chipped in 16 points and Edwards handed out nine assists. Minnesota set a WNBA playoff fecord for largest comeback after trailing by as many as 21 points.

**MEDIA GUIDE** 

#### Game Two at STAPLES Center - Saturday, August 30 Los Angeles 80, Minnesota 69

Lisa Leslie had 20 points and nine rebounds as Los Angeles squared its first-round series by downing the Lynx, 80-69, on Aug. 30 at STAPLES Center. Janell Burse's three-point play gave Minnesota its only lead of the night at 5-3, before Mwadi Mabika sank a three-pointer to put the Sparks on top. Leslie's jumper capped a 10-0 surge that stretched L.A.'s lead to 13 midway through the first half. Trailing 30-15, the Lynx used a 9-2 spurt to close within eight on a Svetlana Abrosimova trey. The half ended with Los Angeles in front 36-26, taking advantage of 15 Minnesota turnovers for 16 points. The Sparks reeled off 10 unanswered points — four each by Leslie and Mabika — to open up the biggest lead of the night at 54-32 with 13:17 remaining. Minnesota battled back to within 73-65 when Teresa Edwards connected from long distance at the 3:05 mark, but the Lynx misfired on a pair of three-point attempts that would have sliced the deficit to five. Leslie answered on L.A.'s next possession, and the Sparks sank five consecutive free throws to seal the win. All five Los Angeles starters reached double figures, with DeLisha Milton and Tamecka Dixon tallying 17 points apiece and Milton grabbing 10 rebounds. Katie Smith's 18 points topped Minnesota, while Tamika Williams added 17 points and seven boards.

#### Game Three at STAPLES Center - Monday, September 1 Los Angeles 74, Minnesota 64

Lisa Leslie tallied 22 points and five blocks, and all five Los Angeles starters reached double figures in the series-clinching 74-64 win over the Lynx at STAPLES Center. Leslie scored the final two baskets of a 12-2 surge that gave the Sparks a 28-15 lead with 6:06 left in the first half. Minnesota chipped away with a pair of Katie Smith baskets sandwiched around Teresa Edwards' three-pointer to close within seven, but L.A. outscored the Lynx 6-1 down the stretch to take a 38-26 lead at intermission. DeLisha Milton had 12 first-half points to top the Sparks, who shot 50 percent from the floor while holding Minnesota to 32 percent. A three-point play by Leslie in the second half's opening minute gave Los Angeles its biggest lead of the night at 43-28. The Lynx rallied to within eight on a three-point play by Smith with 8:01 remaining, and Kristi Harrower's trey with 6:10 to play narrowed the deficit to 62-55. However, Mwadi Mabika answered on the Sparks' next possession and Leslie followed with a layup to push the margin back to 11, spoiling the second-half effort of Minnesota's Tamika Williams, who scored 11 7 of her team-high points after intermission. Smith chipped in 11 points for the Lynx, while Edwards netted eight points and eight assists. Sheri Sam had seven points, eight rebounds and five steals. Tamecka Dixon scored 14 points for Los Angeles, with Milton and Nikki Teasley adding 13 apiece.

125



# MINNESOTA LYNX MEDIA GUIDE

 $\infty$ 

Last season, the Lynx played a home preseason game at the University of Minnesota's Sports Pavillion, defeating the Chicago Sky 82-61. Rookie Deveraux Peters (pictured had six points, three rebounds and three steals in the win.

### **2013 PRESEASON INFO**

#### 2013 Preseason Schedule

Date	Opponent	Site	Time
May 18	Washington Mystics	Bismarck Civic Center (Bismarck, N.D.)	7:00 p.m.
May 21	Connecticut Sun	Target Center (Minneapolis, Minn.)	12:00 p.m.
* All Times Central			

#### 2012 Preseason Results (2-0)

Date	Score	Opponent	Site
May 10	W, 87-85	Connecticut Sun	Mohegan Sun Arena (Uncasville, Conn.)
May 15	W, 82-61	Chicago Sky	Sports Pavilion (University of Minnesota)

#### 2013 Training Camp Information

#### Training Camp Practices: May 5 - 23

Media access will be the final 30 minutes of practice. Lynx players and coaches will be available for interviews immediately following practice. Most practices will be held at the Life Time Fitness Training Center located inside Target Center. The Life-time Fitness entrance is located on the corner of Sixth Street and First Avenue across the street from Butler Square.

#### Locations

- Life Time Fitness Training Center (Inside Target Center)
- Target Center (Arena Floor) 600 First Avenue North, Minneapolis, MN

#### 2013 Training Camp Schedule -

**PRACTICE TIMES AND LOCATIONS ARE SUBJECT TO CHANGE WITHOUT NOTICE.** For day-to-day updates on practice and media availability, please contact the Lynx Public Relations department at (612) 673-1632.

MINNESULALYNX

**MEDIA GUIDE** 

DAY	DATE	LOCATION	PRACTICE 1	PRACTICE 2
Sunday	May 5	Life Time Fitness Training Center	2 p.m 5 p.m.	
Monday	May 6	Life Time Fitness Training Center	10 a.m 1 p.m.	
Tuesday	May 7	Life Time Fitness Training Center	10 a.m 1 p.m.	
Wednesday	May 8	Life Time Fitness Training Center	12 p.m 3 p.m.	
Thursday	May 9	Life Time Fitness Training Center	10 a.m 1 p.m.	
Friday	May 10	Life Time Fitness Training Center	10 a.m 1 p.m.	
Saturday	May 11	OFF		
Sunday	May 12	Life Time Fitness Training Center	2 p.m 5 p.m.	
Monday	May 13	Life Time Fitness Training Center	10 a.m 1 p.m.	
Tuesday	May 14	Life Time Fitness Training Center	10 a.m 1 p.m.	
Wednesday	May 15	Life Time Fitness Training Center	3 p.m 6 p.m.	
Thursday	May 16	Life Time Fitness Training Center	MEDIA DAY, 12 p.m 2 p.m	
Friday	May 17	Bismarck Civic Center	3 p.m 6 p.m.	
Saturday	May 18	Bismarck Civic Center	Preseason vs. Washington,	7 p.m.
Sunday	May 19	OFF		
Monday	May 20	Life Time Fitness Training Center	10 a.m 1 p.m.	
Tuesday	May 21	Target Center	Preseason vs. Connecticut,	12 p.m.
Wednesday	May 22	Life Time Fitness Training Center	10 a.m 1 p.m.	
Thursday	May 23	Life Time Fitness Training Center	10 a.m 1 p.m.	

AUGUSTUS BRUNSON HARRIS JARRY McCARVILLE L. MOORE M. MOORE PETERS RODGERS WHALEN WRIGHT ADDITIONAL RIGHTS

### **2013 PRESEASON INFO**

MINNESOTALYNX MEDIA GUIDE

All-Tin	ne Pres	season R	esults ———							
Date 06/04/99 06/06/99	W/L L	<b>Score</b> 76-80 71-81	<b>Opponent</b> Orlando Miracle Orlando Miracle	Site Mankato, Minn. Orlanda Araga	<b>Date</b> 05/23/09	W/L L	<b>Score</b> 51-68	<b>Opponent</b> Indiana Fever	Site Clair	e Lynch Hall (College of St. Benedict; St. Joseph, Minn.)
05/13/00	L	68-73	Charlotte Sting	Orlando Arena Charlotte Coliseum	04/30/10 05/06/10	L	78-87 65-74	Chicago Sky Chicago Sky		elhoff Arena (Concordia University, St. Paul) ate Arena
05/20/00	W	84-65	Charlotte Sting	Target Center	03/00/10	L	00-74	Unicago Sky	AllSta	ale Alelia
05/24/00	L	65-78	Utah Starzz	Delta Center	05/24/11	W	71-66	Indiana Fever		elhoff Arena (Concordia University, St. Paul)
05/26/00	W	95-67	Portland Fire	Rochester, Minn.	05/31/11	W	76-70	Indiana Fever	Cons	eco Fieldhouse
05/12/01	W	67-63	Charlotte Sting	Spartanburg, S.C.	05/10/12	W	87-85	Connecticut Sun		egan Sun Arena
05/16/01	L	51-53	Portland Fire	Rose Garden	05/15/12	W	82-61	Chicago Sky	Spor	ts Pavilion (University of Minnesota)
05/18/01	W	81-63	Utah Starzz	Target Center						
05/26/01	W	64-58	Charlotte Sting	Target Center						
05/11/02	W	59-50	Charlotte Sting	Target Center						
05/18/02	L	67-76	Charlotte Sting	Charlotte, N.C.						
05/21/02	L	57-68	Indiana Fever	Target Center						
05/06/03	W	86-72	Detroit Shock	Target Center						
05/09/03	L	46-52	Washington Mystics	Rochester, Minn.						
05/14/03	W	72-64	Detroit Shock	Birch Run, Mich.						
05/05/04	W	78-60	Sacramento Monarchs	Albuquerque, N.M.						
05/11/04	W	74-65	Detroit Shock	Target Center						
05/15/04	W	58-56	Detroit Shock	Pittsburgh, Pa.						
05/01/05	L	71-76	Connecticut Sun	Uncasville, Conn.						
05/07/05	L	70-76	Detroit Shock	Kansas City, Mo.						
05/14/05	L	66-91	Connecticut Sun	Williams Arena (University of Minnesota)						
05/13/06	W	84-75	Seattle Storm	Sports Pavilion (University of Minnesota)						
05/05/07	L	56-62	San Antonio Silver Stars	Charles Koch Arena (Wichita State Univ.)	ΔII_Tip	no Pro	coscon	Record: 19-16		
05/13/07	W	63-55	Los Angeles Sparks	Pete Maravich Assembly Center (LSU)					0000-1-0	0000-0.1
05/01/08	W	68-57	Connecticut Sun	Target Center	<b>1999:</b> 0-2		<b>000:</b> 3-1	<b>2001:</b> 3-1	<b>2002:</b> 1-2	<b>2003:</b> 2-1
05/07/08	W	78-64	Indiana Fever	Conseco Fieldhouse	<b>2004:</b> 3-0	2	<b>005:</b> 0-3	<b>2006:</b> 1-0	<b>2007:</b> 1-1	<b>2008:</b> 2-1
05/11/08	L		) Los Angeles Sparks	Betty Englestad Sioux Center (Grand Forks, ND)	<b>2009:</b> 0-1	20	<b>010:</b> 0-2	<b>2011:</b> 2-0	<b>2012:</b> 2-0	
		,								

AUGUSTUS BRUNSON HARRIS JARRY McCARVILLE L. MOORE M. MOORE PETERS RODGERS WHALEN WRIGHT ADDITIONAL RIGHTS

128

# MINNESOTA LYNX MEDIA GUIDE



Rebekkah Brunson wins the tip against Indiana's Erlana Larkins to start Game 2 of the 2012 WNBA Finals, presented by Boost Mobile.

AUGUSTUS BRUNSON HARRIS JARRY MCCARVILLE L. MOORE M. MOORE PETERS RODGERS WHALEN WRIGHT ADDITIONAL RIGHTS SCHEDULE / TABLE OF CONTENTS / 2013 ROSTER / PLAYERS / ADMINISTRATION / MEDIA / 2012 SEASON / 2012 PLAYOFFS / HISTORY / RECORDS / PLAYOFFS / PRESEASON / OPPONENTS / WNBA / COMMUNITY

1000

# MINNESOTALYNX **MEDIA GUIDE**



#### **Ownership:** Dream Too LLC (Mary Brock and Kelly Loeffler) **CEO:** Ashley Preisinger Assitant to the CEO: Ginger Sanford General Manager & Head Coach: Fred Williams Assistant Coaches: Joe Ciampi, Julie Plank Athletic Trainer/ Director of Basketball Operations: Kim Moseley Senior Director Marketing and Communications: Tonva Allevne Media Relations Manager: Brad Gust Television: Fox Sports South and SportSouth **Home Court:** Philips Arena (10,160) Team Colors: Dream Red, Dream Blue, Dream Light Blue, and Dream Navy

**2012 Season:** 19-15; 3rd place in Eastern Conference 2012 Postseason: Lost to Indiana in the Eastern Conference Semi-Finals (1-2) All-Time Record (Founded): 80-90 (2008)

> **2013 SEASON** July 9 @ MIN, 8:00 pm Aug. 20 @ ATL, 6:00 pm

## **ATLANTA DREAM**

Eastern Conference

Philips Arena • 225 Peachtree Street NE, Suite 2400 • Atlanta, GA 30303 (877) 977-7729 • Fax: (678) 510-7489



#### SERIES FACTS

Overall: 7-3 • Home: 3-2 • Road: 4-1 • Playoffs: 3-0 Current Streak: W5 • Home: W3 • Road: W2 Last Home Win: 09/07/12 (97-93 20T) Last Home Loss: 07/15/09 (77-91) Last Road Win: 08/25/12 (84-74) Last Road Loss: 07/01/10 (58-76) Lynx Largest margin of victory: 13; 06/19/11, Atlanta, 77-64 Lynx High Point Total: 96; 06/17/11, Minnesota, 96-85 Lynx Low Point Total: 58; 07/01/10, Atlanta, 58-76 Dream largest margin of victory: 18; 07/01/10, Atlanta, 76-58 Dream High Point Total: 91; 07/15/09, Minnesota, 91-77 Dream Low Point Total: 64; 06/19/11, Atlanta, 77-64

#### 2012 LYNX VS. DREAM (2-0) -

Date	Site	W/L	Score	Lynx High	Dream High	Attendance
08/25/12	ATL	W	84-74	Augustus, 21	Lyttle/McCoughtry, 14	7,224
09/07/12	MIN	W	97-93 (20T)	Moore, 23	McCoughtry, 30	9,308

#### 2012 SEASON SERIES STATS -

MINNESOTA PLAYER Augustus Moore Brunson Whalen McWilliams-Franklin Wiggins Harris Wright Adair Peters LYNX	G-GS 2-2 2-2 2-2 2-2 2-2 2-0 2-0 2-0 2-0 1-0 2-0 2-0 2-0	MIN 64 78 71 73 66 46 15 24 0 14 <b>450</b>	FG-FGA 15-30 12-30 12-24 10-21 7-17 3-8 2-6 3-9 0-0 0-2 64-147	PCT .500 .400 .500 .476 .412 .375 .333 .333 .000 .000 .000 .435	<b>3FG-A</b> 1-8 3-13 0-0 0-1 3-7 1-1 0-2 0-0 0-0 <b>8-33</b>	PCT .125 .231 .000 .000 .429 1.000 .000 .000 .000 .000 .242	FT-FTA 6-7 10-12 12-15 6-9 3-3 2-2 2-2 4-4 2-5 0-0 0-0 45-57	PCT .857 .833 .800 .667 1.000 1.000 1.000 .400 .000 .000 .789	<b>0FF</b> 0 5 15 2 2 1 1 1 0 0 <b>27</b>	DEF 10 17 16 13 5 4 5 0 1 1 72	REB 10 22 31 15 7 5 6 1 1 99	AST 5 2 13 5 3 0 0 0 4 38	<b>PF-DQ</b> 4-0 6-0 4-0 4-0 2-0 2-0 0-0 2-0 <b>37-0</b>	2 5	<b>TO</b> 4 3 5 9 1 2 4 0 0 <b>33</b>	BLK 1 2 4 0 5 0 1 0 0 1 0 0 1 3	PTS 37 36 26 17 11 9 8 0 0 181	AVG 18.5 18.5 18.0 13.0 8.5 5.5 4.5 4.0 0.0 0.0 <b>90.5</b>	HI 23 23 21 13 15 11 9 6 0 0 <b>97</b>
ATLANTA PLAYER McCoughtry Harding Hayes de Souza Lyttle Kraayeveld Henry Price Swanier Koehn DREAM	<b>G-GS</b> 2-0 2-2 2-2 2-2 2-0 2-0 2-0 2-0 2-0 1-0 <b>2</b>	MIN 57 80 71 59 72 37 22 40 13 0 <b>450</b>	<b>FG-FGA</b> 16-33 11-32 10-26 8-20 7-29 4-8 5-6 2-9 1-4 0-1 <b>64-168</b>	PCT .485 .344 .385 .400 .241 .500 .833 .222 .250 .000 .381	<b>3FG-A</b> 3-9 2-8 3-10 0-0 3-15 4-7 0-0 0-0 0-0 0-2 0-1 <b>15-52</b>	PCT .333 .250 .300 .200 .571 .000 .000 .000 .000 .000	FT-FTA 9-11 6-9 5-5 3-4 1-2 0-0 0-0 0-1 0-0 0-1 0-0 0-0 <b>24-32</b>	PCT .818 .667 1.000 .750 .500 .000 .000 .000 .000 .000	<b>OFF</b> 9 2 8 1 2 1 2 1 0 0 <b>26</b>	DEF 36671932220 50	REB 12 8 15 20 4 4 3 20 4 76	AST 3 16 2 2 6 4 0 2 2 0 37	PF-DQ 8-0 5-0 5-0 9-0 4-0 2-0 10-1 2-0 0-0 <b>52-1</b>	STL 0 22 0 52 0 20 20 0 20 0 13	<b>TO</b> 64 1 54 1 30 0 <b>27</b>	BLK 1 0 4 1 0 1 1 0 8	PTS 44 30 28 19 18 12 10 4 2 0 167	AVG 22.0 15.0 14.0 9.5 9.0 6.0 5.0 2.0 1.0 0.0 83.5	HI 30 23 16 10 14 12 6 2 0 <b>93</b>

# MINNESOTALYNX **MEDIA GUIDE**



Owner: Michael Alter Chairman: Margaret Stender President & CEO: Adam Fox General Manager & Head Coach: Pokey Chatman Assistant Coaches: Jeff House, Christie Sides Director of Basketball Operations: Ann Crosby Head Athletic Trainer: TBD VP of Operations: Michelle Henstock Coordinator of Communications & Media: Stephanie Perleberg Television: TBD Home Court: Allstate Arena (18,500) Team Colors: Blue, Yellow and White 2012 Season: 14-20; 5th in Eastern Conference 2012 Postseason: N/A All-Time Record (Founded): 89-149 (2006)

> **2013 SEASON** Aug. 11 @ CHI, 5:00 pm Sept. 14 @ MIN, 7:00 pm

# CHICAGO SKY

Eastern Conference

Allstate Arena • 6920 Mannheim Road • Rosemont, IL 60018 Sky Offices • 5500 W Howard St • Skokie, IL 60077 (312) 994-5984 • Fax: (312) 828-9979



#### SERIES FACTS

Overall: 7-7 • Home: 4-3 • Road: 3-4 Current Streak: L1 • Home: W2 • Road: L1 Last Home Win: 06/23/12 (79-67) Last Home Loss: 05/29/10 (58-73) Last Road Win: 08/12/11 (79-76) Last Road Loss: 09/11/12 (70-83) Lynx largest margin of victory: 17; 6/06/09, Minnesota, 102-85 Lynx high point total: 102; 6/06/09, Minnesota, 102-85 Lynx low point total: 58; 5/29/10, Minnesota, 58-73 Sky largest margin of victory: 15; 5/29/10, Minnesota, 58-73 Sky high point total: 85; 6/06/09, Minnesota, 85-102 Sky low point total: 69; (2x) MR: 09/08/11, Chicago, 78-69

#### 2012 LYNX VS. SKY (1-1) -

Date	Site	W/L	Score	Lynx High	Sky High	Attendance
06/23/12	MIN	W	79-67	Whalen, 25	Fowles, 22	9,267
09/11/12	CHI	L	70-83	Moore, 18	Prince, 26	4,296

#### 2012 SEASON SERIES STATS -

MINNESOTA PLAYER Whalen Moore Wiggins Augustus Brunson McWilliams-Franklin Wright Harris Adair Thorn LYNX	<b>G-GS</b> 2-2 2-0 1-1 2-2 2-2 2-1 2-0 2-0 2-0 1-0 2-0 2-0 2-0 2-0 2-0	MIN 55 66 56 31 58 63 22 10 1 5 <b>400</b>	FG-FGA 11-24 11-25 7-11 4-9 8-18 8-15 5-12 2-2 0-4 0-0 0-0 56-120	PCT .458 .440 .636 .444 .533 .417 1.000 .000 .000 .000 .000	<b>3FG-FGA</b> 2-2 6-17 5-6 1-1 0-0 0-0 1-3 0-0 0-2 0-0 0-0 <b>15-31</b>	PCT 1.000 .353 .833 1.000 .000 .333 .000 .000 .000 .000	FT-FTA 6-6 0-0 4-4 1-1 4-8 2-2 2-3 1-2 2-3 1-2 2-2 0-0 0-0 0-0 <b>22-28</b>	PCT 1.000 1.000 1.000 1.000 1.000 .667 500 1.000 .000 .000 .786	0FF 2 0 1 3 2 1 1 0 0 0 0 1	DEF 7 6 4 9 5 4 2 1 1 1 <b>44</b>	<b>TOT</b> 9655 12753 111 <b>55</b>	AST 13 11 6 2 1 7 1 0 1 0 42	<b>PF-DQ</b> 3-0 7-0 2-0 5-0 3-0 4-0 1-0 0-0 1-0 <b>33-0</b>	STL 5 3 1 3 4 2 1 0 0 0 20	<b>TO</b> 7 4 6 2 0 4 5 7 1 0 0 <b>38</b>	BLK 0 0 1 5 1 1 0 0 0 <b>11</b>	PTS 30 28 23 10 20 18 13 5 2 0 0 149	AVG 15.0 14.0 11.5 10.0 9.0 6.5 2.5 1.0 0.0 0.0 74.5	HI 25 18 14 10 17 12 7 3 2 0 0 79
CHICAGO PLAYER Prince Fowles Petrovic Vandersloot Cash Swords Young Murphy Carter Willingham Riley SKY	<b>G-GS</b> 1-1 1-1 2-0 2-2 2-2 2-1 2-2 1-0 1-0 2-0 2-1 <b>2</b>	MIN 32 37 44 64 67 23 44 16 9 31 33 <b>400</b>	FG-FGA 7-15 8-13 9-24 6-23 6-6 5-14 2-4 2-6 3-7 0-4 57-132	PCT .467 .563 .375 .261 1.000 .357 .500 .333 .429 .000 .432	<b>3FG-FGA</b> 2-4 0-0 2-4 3-9 2-7 0-0 0-0 1-2 0-2 0-3 0-1 <b>10-32</b>	PCT .500 .500 .333 .286 .000 .000 .000 .000 .000 .000 .313	FT-FTA 10-11 6-9 2-2 1-1 2-2 1-2 3-5 0-0 0-0 1-2 0-0 26-34	PCT .909 .667 1.000 1.000 .500 .600 .000 .000 .500 .000 .765	<b>OFF</b> 1 0 3 5 3 1 0 2 1 <b>23</b>	DEF 3 7 3 4 10 5 4 1 0 3 2 42	<b>TOT</b> 4 13 4 4 13 10 7 2 0 5 3 <b>65</b>	<b>AST</b> 5 0 3 9 5 1 4 0 0 1 3 <b>31</b>	PF-DQ 3-0 4-0 1-0 4-0 3-0 1-0 0-0 3-0 3-0 3-0 3-0 3-0 3-0 3	STL 1 2 7 3 2 1 1 1 1 2 22	<b>TO</b> 1 3 5 9 6 1 2 3 1 2 3 <b>7</b>	BLK 0 1 1 1 1 0 0 0 2 0 6	PTS 26 22 22 22 16 13 13 13 5 4 7 0 150	AVG 26.0 22.0 11.0 11.0 6.5 6.5 5.0 4.0 3.5 0.0 <b>75.0</b>	HI 26 22 13 17 11 11 8 5 4 5 0 83

# MINIESOTALYNX **MEDIA GUIDE**



#### **Owner:** The Mohegan Tribe

Chief Executive Officer/Governor: Mitchell Etess Alternate Governer: Jeffery Hartmann Vice President and General Manager: Christopher Sienko Head Coach: Anne Donovan Assistant Coaches: Jennifer Gillom, Catherine Proto Head Athletic Trainer: Jeremy Norman Strength and Conditioning Coach: Lisa White Media and Community Relations Manager: Bill Tavares Radio: www.connecticutsun.com (webcast) Home Court: Mohegan Sun Arena (9,318) Team Colors: White, Red, Blue, Yellow 2012 Season: 25-9; 1st in Eastern Conference 2012 Postseason: Lost to Indiana in the Eastern Conference Finals (1-2); Defeated New York in the Eastern Conference Semi-Finals (2-0)

All-Time Record (Founded): 266-192 (1999 — Orlando Miracle)

> **2013 SEASON** June 1 @ MIN, &:00 pm Aug. 22 @ CON, 6:00 pm

# **CONNECTICUT SUN**

Eastern Conference

Mohegan Sun Arena • One Mohegan Sun Boulevard • Uncasville, CT 06382 (860) 862-4000 • Fax: (860) 862-4010



#### SERIES FACTS

Overall: 12-14 • Home: 8-5 • Road: 4-9 Current Streak: L2 - Home: L1 - Road: W1 Last Home Win: 07/09/11 (90-67) Last Home Loss: 07/07/12 (80-86) Last Road Win: 06/01/12 (85-72) Last Road Loss: 08/16/11 (79-108) Lynx largest margin of victory: 23; 07/09/11, Minnesota, 90-67 Lynx high point total: 111; 08/03/10, Minnesota, 111-103 0T Lynx low point total: 49; 07/21/01, Orlando, 49-71 Sun largest margin of victory: 29; 08/16/11, Connecticut, 79-108 Sun high point total: 108; 08/16/11, Connecticut, 79-108 Sun low point total: 52; 07/22/04, Connecticut, 52-68 (\*Includes results as Orlando Miracle)

#### 2012 LYNX VS. SUN (1-1) -

Date	Site	W/L	Score	Lynx High	Sun High	Attendance
06/01/12	CON	W	85-72	Augustus, 23	Charles, 20	7,249
07/07/12	MIN	L	80-86	Moore, 19	Lawson, 22	10,882

#### 2012 SEASON SERIES STATS -

MINNESOTA PLAYER Augustus McWilliams-Franklin Moore Wright Brunson Whalen Whalen Wiggins Adair Peters Harris Thorn LYNX	<b>G-GS</b> 2-2 2-2 2-2 2-0 2-2 2-2 2-2 2-0 1-0 1-0 2-0 2-0 <b>2</b>	MIN 64 55 50 43 48 52 41 10 9 14 14 <b>400</b>	FG-FGA 16-28 9-18 7-23 6-13 7-19 7-16 5-12 1-1 2-4 2-7 1-1 <b>63-142</b>	PCT .571 .500 .304 .462 .368 .438 .417 1.000 .500 .286 1.000 .444	<b>3FG-A</b> 2-5 1-1 4-9 0-1 0-0 0-1 4-9 0-0 0-0 0-0 0-0 <b>11-26</b>	PCT .400 1.000 .444 .000 .000 .444 .000 .000	FT-FTA 3-4 5-6 4-4 7-9 3-5 2-2 2-2 2-2 2-4 0-0 0-0 0-0 0-0 <b>28-36</b>	PCT .750 .833 1.000 .778 .600 1.000 1.000 .500 .000 .000 .000 .000	<b>OFF</b> 2 4 2 0 7 1 0 2 2 1 1 2 <b>2</b>	DEF 8 11 2 3 14 8 62 1 2 2 59	REB 10 15 4 3 21 9 6 4 3 3 3 81	AST 252 13 13 4 0 1 21 36	<b>PF-DQ</b> 3-0 7-1 4-0 5-0 4-0 7-0 7-0 1-0 2-0 2-0 0-0 <b>42-1</b>	STL 2 3 2 2 1 0 0 0 1 0 1 4	<b>TO</b> 24430 641 101 <b>28</b>	BLK 0 1 0 1 1 0 0 1 1 0 5	PTS 37 24 22 19 17 16 16 4 4 4 2 165	AVG 18.5 12.0 11.0 9.5 8.5 8.0 4.0 4.0 2.0 1.0 82.5	HI 23 15 19 13 14 10 11 4 4 2 85
CONNECTICUT PLAYER Charles Lawson Jones Montgomery Hightower White Mims Greene McCray Griffin SUN	<b>G-GS</b> 2-2 2-2 2-2 2-0 2-1 2-0 2-0 2-2 2-1 2-0 2-0 2-0 2-2	MIN 68 62 66 52 44 23 17 38 22 8 400	FG-FGA 17-34 13-22 10-23 5-25 3-15 3-8 3-6 3-12 0-7 0-2 57-154	PCT .500 .591 .435 .200 .375 .500 .250 .250 .000 .000 <b>.370</b>	<b>3FG-A</b> 0-0 4-11 1-10 1-8 2-5 0-0 0-1 0-5 0-0 <b>8-41</b>	PCT .000 .364 .000 .125 .400 .000 .000 .000 .000 .000	FT-FTA 5-10 6-8 4-4 11-12 3-5 1-2 2-2 1-3 3-3 0-0 <b>36-49</b>	PCT .500 .750 1.000 .917 .600 .500 1.000 .333 1.000 .000 .735	<b>OFF</b> 11 7 2 1 4 2 1 4 2 1 <b>31</b>	DEF 16 10 2 4 2 0 3 2 51	REB 27 11 17 4 5 3 6 2 4 3 82	AST 37 32 60 1 20 0 <b>24</b>	PF-DQ 6-0 2-0 7-0 4-0 8-0 3-0 0-0 0-0 2-0 1-0 <b>33-0</b>	STL 1 2 1 2 1 2 1 0 5 0 1 14	<b>TO</b> 1 3 7 4 4 1 0 2 2 0 <b>24</b>	BLK 4 0 0 0 0 0 0 0 0 0 0 0 0 0 0 0 0 0 0	PTS 39 36 24 22 10 9 8 7 3 0 158	AVG 19.5 18.0 12.0 11.0 5.0 4.5 4.0 3.5 1.5 0.0 <b>79.0</b>	HI 20 22 16 16 8 9 8 6 3 0 86

# MINIESOTALYNX MEDIAGUIDE



#### SERIES FACTS ·

Overall: 12-12 • Home: 6-6 • Road: 6-6 • Playoffs: 1-3 Current Streak: W3 - Home: W1 - Road: W5 Last Home Win: 09/17/12 (86-79) Last Home Loss: 06/26/11 (75-78) Last Road Win: 09/14/12 (66-64) Last Road Loss: 05/19/07 (64-83) Lynx largest margin of victory: 22; 06/07/09, Indiana, 96-74 Lynx high point total: 96; 06/07/09, Indiana, 96-74 Lynx low point total: 51; 06/06/10, Minnesota, 51-89 Fever largest margin of victory: 38; 06/06/10, Minnesota, 89-51 Fever high point total: 91; 08/13/09, Minnesota, 91-81 Fever low point total: 45; 07/19/05, Minnesota, 45-66

#### 2012 LYNX VS. FEVER (2-0) -

Date	Site	W/L	Score	Lynx High	Fever High	Attendance
09/14/12	IND	W	66-64	Moore, 15	Zellous, 16	8,819
09/17/12	MIN	W	86-79	Moore, 29	Catchings, 19	9,523

#### 2012 SEASON SERIES STATS -

MINNESOTA PLAYER G Moore Vhalen Peters Augustus Wright Harris McWilliams-Franklin Brunson Wiggins Adair LYNX	<b>G-GS</b> 2-2 2-0 1-1 2-1 1-0 2-2 2-2 2-0 1-0 <b>2</b>	MIN 71 67 52 24 36 6 48 35 54 400	FG-FGA 15-27 12-26 8-12 3-11 5-10 2-3 6-12 3-8 3-10 0-0 57-119	PCT .556 .462 .667 .273 .500 .667 .500 .375 .300 .000 .479	<b>3FG-A</b> 7-13 1-2 0-0 0-5 0-1 0-1 0-0 0-0 3-8 0-0 <b>11-30</b>	.538 .500 .000 .000 .000 .000 .000 .000 .375 .000	<b>1-FTA</b> 7-8 2-3 7-9 2-2 4-4 2-2 0-0 3-4 0-0 0-0 <b>27-32</b>	PCT .875 .667 .778 1.000 1.000 .000 .750 .000 .000 .000	<b>OFF</b> 2 6 7 1 1 0 2 4 1 0 <b>24</b>	DEF 12 6 0 7 0 8 3 1 0 43	<b>REB</b> 14 12 13 1 8 0 10 7 2 0 <b>67</b>	<b>AST</b> 9 4 2 3 0 2 2 4 0 <b>34</b>	<b>PF-DQ</b> 7-0 6-0 1-0 1-0 0-0 4-0 3-0 4-0 1-0 <b>30-0</b>	<b>STL TO</b> 2 3 2 6 1 1 2 2 1 1 0 6 2 1 0 1 0 2 0 0 <b>12 31</b>	BLK 2 0 2 0 0 0 0 3 0 0 0 7	PTS 44 27 23 8 14 6 12 9 9 0 152	AVG 22.0 13.5 11.5 8.0 7.0 6.0 4.5 4.5 0.0 <b>76.0</b>	HI 29 14 13 8 6 8 6 9 0 86
INDIANA PLAYER C Catchings Douglas January Larkins Davenport Christmas (TOT) Christmas (IND) Sutton-Brown Philips Zellous Pohien FEVER	<b>G</b> 2-2 2-2 2-2 2-0 2-0 2-0 2-0 2-0 2-2 2-0 2-2 2-0 2-2 2-0 2-2 2-0 2-2	MIN 71 73 64 45 18 25 14 26 37 29 23 400	FG-FGA 13-35 12-32 10-20 8-12 6-11 4-9 0-4 5-11 2-5 1-7 0-1 57-138	PCT .371 .375 .500 .667 .545 .444 .000 .455 .400 .143 .000 .143	<b>3FG-A</b> 4-13 4-15 5-9 0-0 2-5 0-2 0-0 0-1 0-1 0-3 0-1 <b>13-44</b>	.308 .267 .556 .000 .000 .400 .000 .000 .000 .000 .00	<b>1-FTA</b> 3-3 3-4 5-6 0-0 1-1 1-2 0-0 0-0 1-2 3-4 0-0 <b>6-20</b>	PCT 1.000 .750 .833 .000 1.000 .500 .000 .500 .500 .750 .000 <b>.800</b>	<b>OFF</b> 7 4 1 7 1 0 2 2 0 0 <b>24</b>	DEF 15 4 1 2 2 2 1 0 0 28	<b>REB</b> 22 8 2 9 2 3 2 4 3 0 0 <b>52</b>	<b>AST</b> 6 4 9 2 2 2 2 2 0 6 1 1 <b>33</b>	<b>PF-DQ</b> 5-0 4-0 6-0 2-0 3-0 2-0 0-0 5-0 2-0 1-0 <b>31-0</b>	<b>STL TO</b> 2 2 3 1 4 4 3 2 5 1 2 0 0 1 2 0 0 1 1 2 0 1 <b>5 21</b>	BLK 4 1 0 0 0 1 1 0 0 0 0 6	PTS 33 31 30 16 13 11 0 10 5 5 0 143	AVG 16.5 15.5 15.0 6.5 5.5 0.0 5.0 2.5 2.5 0.0 71.5	HI 19 17 16 10 13 11 0 6 3 3 0 79



COO & General Manager: Kelly Krauskopf
Head Coach: Lin Dunn
Assistant Coach: Mickie DeMoss, Stephanie White
Head Athletic Trainer: Todd Champlin
Strength Coach: Emily Novitsky
Director of Media Relations: Kevin Messenger
Television: Fox Sports Indiana
Radio: 1070 The Fan
Home Court: Bankers Life Fieldhouse (9,643)
Team Colors: Red, Blue, Gold
2012 Season: 22-12; 2nd in the Eastern Conference
2012 Postseason: Defeated Minnesota in the WNBA Finals (3-1); Defeated Connecticut in the Eastern Conference Finals (2-1); Defeated Atlanta in the Eastern Conference Semi-Finals (2-1)
All-Time Record (Founded): 232-204 (2000)

Owner, Chairman and CEO: Herb Simon

2013 SEASON July 11 @ IND, 11:00 am Aug. 24 @ MIN, 6:00 pm

## **INDIANA FEVER**

Eastern Conference

Bankers Life Fieldhouse • 125 S. Pennsylvania Street • Indianapolis, IN 46204 (317) 917-2844 • Fax: (317) 917-2799

AUGUSTUS BRUNSON HARRIS JARRY McCARVILLE L. MOORE M. MOORE PETERS RODGERS WHALEN WRIGHT ADDITIONAL RIGHTS

133

# MINNESOTALYNX MEDIA GUIDE



Nneka Ogwumike

Ownership: Williams Group Holdings LLC Chairman & CEO: Paula Williams Madison President: Vincent Malcolm Executive Vice President/General Manager: Penny Toler Head Coach: Carol Ross Assistant Coaches: Sandy Brondello, Jim Lewis Head Athletic Trainer: Courtney Watson Director of Communications: Stacey Mitch Television: Time Warner Cable SportsNet Home Court: Staples Center (13,141) Team Colors: Purple, Teal, Yellow 2012 Season: 24-10; 2nd in Western Conference Finals (0-2); Defeated San Antonio in Western Conference Semi-Finals (1-2)

All-Time Record (Founded): 318-208 (1997)

2013 SEASON May 24 @ MIN, 7:00 pm July 5 @ LA, 2:00 pm Sept. 4 @ MIN, 7:00 pm Sept. 20 @ LA, 9:30 pm

# LOS ANGELES SPARKS

Western Conference

Staples Center • 1111 S Figueroa Street, Suite 104 • Los Angeles, CA 90017 Sparks Offices • 888 S Figueroa Street, Suite 104 • Los Angeles, CA 90017 (213) 929-1300 • Fax: (213) 929-1325



#### SERIES FACTS-

Overall: 15-36 · Home: 11-15 · Road: 4-21 · Playoffs: 3-3 Current Streak: L1 · Home: W5 · Road: L2 Last Home Win: 09/04/12 (88-77) Last Home Loss: 08/12/10 (77-78) Last Road Win: 08/07/11 (84-78) Last Road Loss: 09/20/12 (76-92) Lynx largest margin of victory: 43; 05/31/06, Minnesota, 114-71 Lynx high point total: 114; 05/31/06, Minnesota, 114-71 Lynx low point total: 54; 08/18/99, Los Angeles, 54-72 Sparks largest margin of victory: 29; 09/11/09, Los Angeles, 90-61 Sparks high point total: 100; 07/08/01, Los Angeles, 100-95 (0T) Sparks low point total: 58; (2x) MR: 06/16/07, Minnesota, 58-83

#### 2012 LYNX VS. SPARKS (4-1) -

Date	Site	W/L	Score	Lynx High	Sparks High	Attendance
05/24/12	MIN	W	92-84	Augustus, 25	Parker/Toliver, 23	7,923
07/05/12	LA	L	90-96	Augustus, 18	Toliver, 29	11,256
09/04/12	MIN	W	88-77	Augustus/Moore, 23	Beard, 17	8,123
09/20/12	LA	L	76-92	Wright, 19	Ogwumike/Parker, 22	10,217

#### 2012 SEASON SERIES STATS -

MINNESOTA           PLAYER         G-GS           Augustus         4-4           Moore         4-4           Whalen         3-3           Wright         4-0           Brunson         4-4           Harris         2-0           Wiggins         4-1           Thorn         2-0           Peters         4-0           Adair         2-0           LYNX         4	MIN 111 117 80 70 101 29 88 38 38 48 98 20 800	FG-FGA 28-56 23-52 14-27 10-27 13-29 6-15 9-26 4-15 9-12 9-30 0-3 <b>125-292</b>	PCT .500 .442 .519 .370 .448 .400 .346 .267 .750 .300 .000 .428	<b>3FG-FGA</b> 10-20 6-26 0-3 2-5 0-0 1-4 7-17 2-12 0-0 0-0 0-0 <b>28-87</b>	PCT .500 .231 .000 .400 .250 .412 .167 .000 .000 .000 .322	FT-FTA 8-11 9-9 6-6 14-20 9-15 3-5 6-8 4-4 4-4 5-7 0-0 4-6 <b>68-91</b>	PCT .727 1.000 1.000 .600 .600 .750 1.000 .714 .000 .667 .747	<b>OFF</b> 2 15 10 2 0 1 6 12 0 <b>54</b>	DEF 6 10 7 5 17 7 2 10 15 0 86	<b>TOT</b> 25 8 10 27 9 7 3 16 27 0 <b>140</b>	AST 10 10 10 10 10 1 10 1 15 15 77	PF-D0 2-0 13-1 7-0 9-0 2-0 10-0 1-0 15-1 11-0 2-0 <b>78-2</b>	<b>STL</b> 52 12 35 31 42 33 0 <b>41</b>	<b>TO</b> 91061051623822 <b>65</b>	BLK 0 1 0 2 2 0 0 0 2 5 0 12	PTS         AVG           74         18.5           61         15.3           34         11.3           36         9.0           35         8.8           16         8.0           31         7.8           14         7.0           23         5.8           18         4.5           4         2.0           346         86.5	<b>HI</b> 25 23 14 19 17 10 10 10 17 6 2 <b>92</b>
LOS ANGELES PLAYER G-GS Parker 4-4 Toliver 4-4 Ogwumike 4-4 Ofwumike 4-4 Ofwumike 4-4 Ofwumike 4-4 Ofwumike 4-4 Mitton-Jones 4-4 Mitton-Jones 4-4 Mitton-Jones 4-4 Lavender 4-0 Anosike 2-0 Coleman 4-0 Hoffman 3-0 Sykes 3-0 Riley 2-0 SPARKS 4	MIN 122 133 112 48 115 82 51 10 732 22 24 800	FG-FGA 30-54 18-41 25-40 9-14 19-33 9-30 8-21 1-1 3-10 2-8 2-6 0-8 <b>126-258</b>	PCT .556 .439 .625 .643 .576 .300 .381 1.000 .381 1.000 .300 .333 .000 .488	<b>3FG-FGA</b> 1-5 9-15 0-0 4-6 1-5 2-9 0-0 0-0 0-0 0-0 2-5 0-4 1-3 0-4 1-3 <b>20-52</b>	PCT .200 .600 .000 .667 .200 .222 .000 .222 .000 .400 .333 .000 .335	FT-FTA 18-26 22-24 12-13 3-5 9-12 4-5 2-2 4-5 2-2 1-2 0-0 2-4 77-95	PCT .692 .917 .923 .600 .750 1.000 1.000 1.000 .500 .500 .500	<b>OFF</b> 72 132 034 0220 0 <b>35</b>	DEF 29 7 21 25 5 10 39 8 1 1 100	<b>TOT</b> 36 9 34 5 8 14 3 11 10 1 1 <b>135</b>	<b>AST</b> 11 24 36 12 9 1 0 4 1 35 <b>74</b>	PF-DQ 7-0 16-0 5-0 11-0 12-0 5-0 3-0 7-0 5-0 2-0 1-0 <b>88-0</b>	STL 85 5 1 11 11 1 0 0 32 0 1 36	<b>TO</b> 17 14 3 1 11 642 342 4 <b>70</b>	BLK 6 2 2 2 0 1 0 1 0 1 0 1 4	PTS AVG 79 19.8 67 16.8 62 15.5 25 12.5 48 12.0 24 6.0 10 2.5 5 1.7 5 1.7 2 1.0 349 87.3	HI 28 222 15 17 96 4 5 4 5 2 <b>96</b>

AUGUSTUS BRUNSON HARRIS JARRY McCARVILLE L. MOORE M. MOORE PETERS RODGERS WHALEN WRIGHT ADDITIONAL RIGHTS

# MINIESOTALYNX **MEDIA GUIDE**



**Ownership:** The Madison Square Garden Company President/Chief Executive Officer, Cablevision: Hank Ratner President/Chief Executive Officer, MSG: James Dolan President, MSG Sports: Greg Economou Head Coach and General Manager: Bill Laimbeer Assistant Coaches: Taj McWilliams-Franklin, Barbara Farris Head Athletic Trainer: Laura Ramus Vice President, Public Relations, MSG Sports:

Manager, Communications: Hasim Phillips Television: MSG Network **Home Court:** Prudential Center (18,500) Team Colors: Blue, Seafoam Green, Orange, Black **2012 Season:** 15-19: 4th in Eastern Conference **2012 Postseason:** Lost in the Eastern Conference Semi-Finals All-Time Record (Founded): 279-247 (1997)

> 2013 SEASON Aug. 18 @ MIN, 6:00 pm Aug. 27 @ NY, 6:00 pm

# **NEW YORK LIBERTY**

Eastern Conference

Prudential Center • 165 Mulberry Street • Newark, N.J. 07102 (212) 564-9622 • Fax: (212) 465-6250



#### SERIES FACTS-

**Overall:** 11-14 • Home: 4-9 • Road: 7-5 Current Streak: W3 • Home: W1 • Road: W3 Last Home Win: 06/21/12 (102-70) Last Home Loss: 09/02/11 (62-78) Last Road Win: 05/22/12 (80-62) Last Road Loss: 08/23/09 (67-80) Lynx largest margin of victory: 32; 06/21/12, Minnesota, 102-70 Lynx high point total: 102; 06/21/12, Minnesota, 102-70 Lynx low point total: 47; 07/24/05, Minnesota, 47-59 Liberty largest margin of victory: 16; 09/02/11, Minnesota, 62-78 Liberty high point total: 93; 06/24/06, Minnesota, 93-83 Liberty low point total: 49; 08/06/02, New York, 49-52


#### 2012 LYNX VS. LIBERTY (2-0) ·

Date	Site	W/L	Score	Lynx High	Liberty High	Attendance
05/22/12	NY	W	80-62	Augustus, 22	Pondexter, 15	5,411
06/21/12	MIN	W	102-70	Augustus, 26	Pondexter, 30	9,050

#### 2012 SEASON SERIES STATS -

Augustus Moore McWilliams-Franklin Brunson Peters Wright Wiggins Whalen Adair Harris	GS         MIN           2-2         61           2-2         56           2-2         56           2-2         53           2-0         28           2-0         36           2-0         36           2-0         36           2-0         36           1-0         13           2-0         7           2-0         7           2         400	18-26 10-23 11-16 10-21 6-10 5-15 3-11 3-14 2-4 0-1 70-0	PCT .692 .435 .688 .476 .600 .333 .273 .214 .500 .000 .000 .482	<b>3FG-FGA</b> 5-10 0-0 0-0 0-3 3-9 0-1 0-0 0-0 0-0 <b>13-29</b>	PCT .833 .500 .000 .000 .000 .333 .000 .000 .0	FT-FTA 7-8 2-4 3-3 4-6 4-6 4-6 4-6 4-6 0-0 0-0 0-0 <b>33-44</b>	PCT .875 .500 1.000 .750 .857 .667 .667 .667 .000 .000 .000 .000 <b>.750</b>	<b>OFF</b> 2 6 4 6 4 0 2 1 0 2 <b>25</b>	DEF 11 9 12 12 2 2 4 6 4 0 0 62	<b>TOT</b> 13 15 16 18 6 2 4 8 5 0 <b>87</b>	AST 10 12 6 0 5 2 5 0 0 1 41	PF-DQ 1-0 4-0 3-0 4-0 2-0 6-0 3-0 4-0 0-0 0-0 <b>35-0</b>	STL 3 1 0 4 2 0 1 1 0 1 0 1 3 1 0 1 0 1 0 1 0 1 0 4 2 0 1 0 4 2 0 1 0 1 0 4 2 0 1 0 1 0 4 2 0 1 1 0 1 1 0 1 1 0 1 0 1 1 0 1 0 1 1 0 1 1 0 1 1 0 1 1 0 1 1 0 1 1 0 1 0 1 1 0 1 1 0 1 0 1 0 1 0 1 1 0 1 1 0 1 0 1 1 1 1 1 1 1 1 1 1 1 1 1	<b>TO E</b> 2 3 2 4 1 2 4 6 1 0 0 <b>26</b>	BLK         PTS           1         48           0         27           2         25           2         23           1         18           0         14           0         13           0         10           1         4           0         0           1         4           0         0           0         0           0         0	AVG 24.0 13.5 12.5 11.5 9.0 7.0 6.5 5.0 4.0 0.0 <b>91.0</b>	HI 26 15 15 14 18 8 10 6 4 0 0 102
Pondexter Powell Pierson Carson Mitchell Braxton Miller Montgomery Cain	GS         MIN           2-2         64           2-1         53           1-1         26           2-1         50           2-1         49           2-2         54           2-1         29           2-1         29           2-0         14           1-0         11           2-1         42           1-0         11           2-1         42           2         400	4 17-43 9-20 3-7 8-19 7-16 5-14 2-8 1-4 1-4 0 2-8 0-2 0-9	PCT .395 .429 .421 .438 .357 .250 .250 .250 .000 .000 .363	<b>3FG-A</b> 5-14 6-11 0-0 1-5 0-0 3-8 0-0 0-2 0-2 0-2 0-0 0-0 <b>15-42</b>	PCT .357 .545 .000 .200 .375 .000 .000 .000 .000 .000 .000 .000 .0	FT-FTA 6-8 0-0 3-4 0-0 0-2 0-2 2-2 2-2 0-0 0-0 0-0 0-0 11-18	PCT .750 .000 .750 .000 .000 .000 .000 .000	<b>OFF</b> 0 3 2 0 3 4 3 0 2 2 3 <b>2</b> 2 2 3 <b>2</b>	DEF 54 13 13 55 0 13 0 40	<b>REB</b> 57 3 16 9 80 35 5 3 <b>62</b>	<b>AST</b> 6 3 0 1 1 6 0 1 0 0 2 <b>20</b>	PF-DQ 4-0 5-0 6-0 4-0 2-0 1-0 2-0 5-0 <b>37-0</b>	<b>STL</b> 2 1 0 1 1 3 1 1 0 0 3 <b>13</b>	<b>TO E</b> 52232163104 <b>30</b>	BLK         PTS           1         45           1         24           2         9           4         17           1         14           1         13           0         4           0         2           0         0           1         0           1         10           11         132	AVG 22.5 12.0 9.0 8.5 7.0 6.5 2.0 2.0 2.0 0.0 0.0 <b>66.0</b>	HI 30 16 9 13 8 8 2 4 2 0 0 70

# MINNESOTALYNX MEDIA GUIDE



DeWanna Bonnei

#### Managing Partner: Robert Sarver

President and COO: Amber Cox Vice President: Ann Meyers Drysdale General Manager and Head Coach: Corey Gaines Assistant Coach: Julie Hairgrove, Earl Cureton Director of Basketball Operations: Bridget Pettis Head Athletic Trainer: Tamara Poole Basketball Comm/Operations/Scouting Manager: Bret Burchard

Television: Fox Sports Arizona Home Court: US Airways Center (10,200) Team Colors: Orange, Purple, Gray 2012 Season: 7-27; 6th in Western Conference 2012 Postseason: N/A All-Time Record (Founded): 256-270 (1997)

> 2013 SEASON June 6 @ MIN, 7:00 pm June 19 @ PHO, 9:00 pm July 7 @ MIN, 6:00 pm July 21 @ PHO, 5:00 pm July 24 @ MIN, 12:00 pm

# **PHOENIX MERCURY**

Western Conference

U.S. Airways Arena • 201 E. Jefferson St. • Phoenix, AZ 85004 (602) 514-8333 • Fax: (602) 379-7540



#### SERIES FACTS

Overall: 25-27 • Home: 15-10 • Road: 10-17 • Playoffs: 2-0 Current Streak: W5 • Home: W3 • Road: W3 Last Home Win: 06/27/12 (96-80) Last Home Loss: 07/13/11 (105-112) Last Road Win: 09/21/12 (89-66) Last Road Loss: 08/09/11 (80-85) Lynx largest margin of victory: 29; 06/27/09, Minnesota, 109-80 Lynx high point total: 124; 07/24/10, Minnesota, 124-127 20T Lynx low point total: 45; 07/29/02, Phoenix, 45-57 Mercury largest margin of victory: 33; 07/29/99, Phoenix, 79-46 Mercury high point total: 127; 07/24/10, Minnesota, 127-124 20T Mercury low point total: 47; 07/03/99, Minnesota, 47-56

#### 2012 LYNX VS. MERCURY (4-0)

Date	Site	W/L	Score	Lynx High	Mercury High	Attendance
05/20/12	MIN	W	105-83	Augustus, 19	Houston, 24	12,611
06/15/12	PHO	W	78-60	Whalen, 29	Bonner, 18	7,394
06/27/12	MIN	W	96-80	Augustus/Brunson, 16	Bonner, 23	9,674
09/21/12	PHO	W	89-66	Moore, 21	Bonner, 17	7,217

#### 2012 SEASON SERIES STATS-

MINNESOTA PLAYER Augustus Whalen Moore Brunson Brunson McWilliams-Franklin Thorn Harris Peters Wiggins Adair LYNX	<b>G-GS</b> 4-4 4-4 4-0 4-4 1 3-3 4-0 2-0 2-0 4-1 4-0 3-0 <b>4</b>	MIN 99 91 101 82 85 87 38 32 71 79 35 <b>800</b>	FG-FGA 28-59 25-38 19-41 14-32 13-26 11-24 8-14 4-11 7-20 6-27 5-11 140-303	PCT .475 .658 .463 .438 .500 .458 .571 .364 .350 .222 .455 .462	<b>3FG-FGA</b> 6-10 1-1 5-15 3-55 0-0 0-1 6-11 1-2 0-0 4-22 0-0 <b>26-67</b>	PCT .600 1.000 .333 .600 .000 .545 .500 .000 .182 .000 .388	<b>FT-FTA</b> 3-3 9-14 15-16 10-12 9-12 3-4 0-0 1-4 6-10 4-4 2-6 <b>62-85</b>	PCT 1.000 .643 .938 .833 .750 .750 .000 .250 .600 1.000 .333 .729	<b>OFF</b> 2 4 6 4 11 7 1 2 9 2 2 <b>50</b>	DEF 10 11 15 9 24 12 1 7 12 10 6 117	<b>TOT</b> 12 15 21 13 35 19 21 12 8 <b>167</b>	AST 10 17 15 14 3 8 4 3 8 8 8 8 8 8	PF-DQ 3-0 6-0 9-0 12-0 8-0 5-0 1-0 10-0 7-0 8-0 <b>70-0</b>	<b>STL</b> 4 6 7 6 3 5 0 0 0 4 1 <b>36</b>	<b>TO B</b> 578514 1653 <b>55</b>	LK 2 1 3 0 5 8 0 5 4 0 1 29	PTS 65 60 58 41 35 25 22 10 20 20 12 <b>368</b>	AVG 16.3 15.0 14.5 10.3 8.8 8.3 5.5 5.0 5.0 5.0 4.0 <b>92.0</b>	HI 19 29 21 15 16 13 17 10 8 11 9 105
PHOENIX PLAYER Bonner Prahalis Houston Dupree Gray-Lawson Kizer (TOT) Kizer (PHO) Hornbuckle Sanford Thomas Warley Riley Tamane MERCURY	<b>G-GS</b> 4-4 4-3 3-3 3-0 2-0 1-0 4-2 3-2 3-2 3-2 3-0 2-0 1-0 <b>4</b>	MIN 141 124 107 54 23 12 77 47 65 51 24 11 <b>800</b>	FG-FGA 24-65 19-47 16-52 14-28 7-23 4-9 3-5 8-25 4-15 3-11 2-3 0-8 0-2 100-284	PCT .369 .404 .308 .500 .300 .300 .267 .273 .667 .000 .000 .352	<b>3FG-FGA</b> 7-21 5-15 7-23 0-0 4-11 1-1 1-1 2-10 0-0 0-0 0-0 0-0 0-0 0-4 0-0 0-2 6-85	PCT .333 .304 .000 .364 1.000 .200 .000 .000 .000 .000 .000 .00	<b>FT-FTA</b> 25-28 10-12 6-10 4-6 4-5 5-6 0-0 0-0 4-4 4-6 4-4 2-4 2-4 0-0 <b>63-79</b>	PCT .893 .600 .667 .800 .833 .000 .000 1.000 .667 1.000 .500 .500 .000 .797	<b>OFF</b> 7228 15137820 1 <b>42</b>	DEF 12 9 14 3 5 3 8 6 16 11 1 92	<b>TOT</b> 19 10 11 22 4 10 4 11 13 24 13 1 2 <b>13</b> 1 2 <b>13</b>	AST 621 522 00 21 1 05 0 45	PF-DQ 9-0 10-0 2-0 5-0 3-0 1-0 13-0 11-0 10-1 8-0 1-0 10-1 79-1	STL 6 4 2 1 3 2 3 0 1 2 1 0 28	<b>TO B</b> 11 14 6 7 3 0 0 6 3 8 3 4 1 <b>67</b>	LK 2001000305200 13	PTS 80 53 45 32 22 14 7 18 12 10 8 2 0 289	AVG 20.0 13.3 11.3 10.7 7.0 7.0 4.5 4.0 3.3 2.7 1.0 0.0 <b>72.3</b>	HI 23 20 24 13 13 7 7 7 4 4 6 2 0 <b>83</b>

AUGUSTUS BRUNSON HARRIS JARRY McCARVILLE L. MOORE M. MOORE PETERS RODGERS WHALEN WRIGHT ADDITIONAL RIGHTS

# MINIESOTALYNX **MEDIA GUIDE**



#### **Ownership:** Spurs Sports & Entertainment Chairman & CEO: Peter Holt General Manager/Head Coach: Dan Hughes Assistamt Coaches: Vickie Johnson, James Wade Head Athletic Trainer: Tonya Holley Public Relations Manager: Lindsey Campbell Television: FOXSports Southwest Radio: Ticket 760 AM Home Court: AT&T Center (9.888) Team Colors: Silver and Black 2012 Season: 21-13; 3rd in Western Conference 2012 Postseason: Lost to Los Angeles in Western Conference Semi-Finals (0-2) All-Time Record (Founded): 240-286 (1997- Utah Starzz)

**2013 SEASON** June 11 @ MIN, 7:00 pm July 19 @ SA, 7:00 pm Aug. 2 @ MIN, 7:00 pm Aug. 6 @ SA, 7:00 pm

## SAN ANTONIO SILVER STARS

Western Conference

AT&T Center • One AT&T Center • San Antonio, TX 78219 (210) 444-5000 • Fax: (210) 444-5699



#### SERIES FACTS

Overall: 33-20 • Home: 22-5 • Road: 11-15 • Playoffs: 2-1 Current Streak: L1 • Home: W5 • Road: L1 Last Home Win: 08/28/12 (96-84) Last Home Loss: 07/22/10 (72-74) Last Road Win: 09/09/12 (81-62) Last Road Loss: 09/23/12 (84-99) Lynx largest margin of victory: 27; 07/25/03, Minnesota, 81-54 Lynx high point total: 96; 08/28/12, Minnesota, 90-78 Lynx low point total: 44; 05/26/04, San Antonio, 44-56 Silver Stars largest margin of victory: 31; 07/05/02, Utah, 87-56 Silver Stars high point total: 99; 09/23/12, San Antonio, 84-99 Silver Stars low point total: 47; 06/03/04, Minnesota, 47-55 (\*Includes results as Utah Starzz)


#### 2012 LYNX VS. SILVER STARS (4-0) -

Date	Site	W/L	Score	Lynx High	Silver Stars High	Attendance
06/03/12	MIN	W	83-79	Brunson/Moore, 17	Adams, 21	7,942
07/01/12	SA	L	84-93	Wright, 18	Hammon, 23	6,566
08/28/12	MIN	W	96-84	Augustus/McWilliams, 19	Perkins/Young, 19	8,532
09/09/12	SA	W	81-62	Moore, 18	Young, 20	6,025
09/23/12	SA	L	84-99	Augustus, 18	Adams, 28	8.084

#### 2012 SEASON SERIES STATS -

MINNESOTA PLAYER Brunson Augustus Winalen Moore Wingins Peters Harris Adair Adair Thorn Lynx	<b>G-GS</b> 4-4 5-5 5-5 5-5 5-0 5-1 4-0 3-0 5-0 <b>5</b>	MIN 131 116 138 135 105 121 104 85 31 29 29 29 1025	FG-FGA 24-41 23-58 28-51 27-65 18-33 21-36 8-23 10-17 6-10 1-4 2-9 168-347	PCT .585 .397 .549 .415 .545 .583 .348 .588 .600 .250 .222 .484	<b>3FG-A</b> 0-0 5-14 6-9 7-24 5-10 1-1 7-16 0-0 1-2 0-0 2-6 <b>34-82</b>	PCT .000 .357 .667 .292 .500 1.000 .438 .000 .500 .000 .333 .415	FT-FTA 14-20 9-11 8-11 3-3 8-12 5-7 3-4 3-4 0-1 5-8 0-0 58-81	PCT .700 .818 .727 1.000 .667 .714 .750 .750 .000 .625 .000 .625	<b>OFF</b> 13 1 15 15 0 6 2 3 0 <b>54</b>	21 2 6 6	$     \begin{array}{ccccccccccccccccccccccccccccccccc$	7-0 11-0 10-0 9-0 19-0 6-0 13-0 2-0 6-0	STL 5 2 0 4 3 2 3 3 1 0 0 23	<b>TO</b> 6 6 3 7 12 12 7 1 1 2 <b>66</b>	BLK 4 0 3 1 4 2 6 2 1 0 2 3 1 4 2 6 2 1 0 2 3 1 4 2 6 2 1 0 2 1 0 2 1 0 2 1 0 2 1 0 2 1 2 2 1 2 2 2 2 2 2 2 2 2 2 2 2 2	PTS 62 60 70 64 49 48 23 13 7 6 <b>428</b>	AVG 15.5 15.0 12.8 9.6 5.2 4.6 3.3 2.3 2.3 1.2 85.6	HI 17 19 15 18 19 10 7 4 3 96
SAN ANTONIO PLAVER Young Adams Hammon Perkins Christon Johnson Robinson Smith Appel Morrison Bevilaqua SILVER STARS	<b>G-GS</b> 4-4 5-1 4-4 5-5 5-5 5-5 3-0 5-5 5-5 5-0 4-0 <b>5</b>	MIN 133 108 121 131 112 84 154 31 85 34 31 <b>1025</b>	FG-FGA 30-54 24-52 15-49 19-56 13-32 12-30 14-38 7-13 9-14 3-8 1-2 147-348	PCT .556 .462 .306 .400 .368 .538 .643 .375 .500 .422	<b>3FG-A</b> 0-0 5-12 10-30 9-27 10-21 6-10 0-0 2-5 0-0 0-0 1-2 <b>43-107</b>	PCT .000 .417 .333 .333 .476 .600 .000 .400 .000 .500 .500 .402	<b>FT-FTA</b> 15-25 15-19 8-10 12-12 10-11 6-8 8-10 1-1 2-3 3-4 0-0 <b>80-103</b>	PCT .600 .789 .800 1.000 .909 .750 .800 1.000 1.000 .667 .750 .000 .777	<b>OFF</b> 9 8 1 3 1 9 0 1 9 2 1 <b>4</b> 4	<b>DEF RE</b> 22 3 11 1 11 1 9 1 9 1 8 1 14 1 5 14 2 8 1 0 <b>111 15</b>	1 7 9 7 2 18 2 13 0 6 7 5 4 20 6 8 3 6 0 0 1 2	12-0 16-0 8-0 5-0 10-0 10-0 3-0 7-0 6-0 2-0	<b>STL</b> 7 5 0 7 0 3 5 0 2 1 1 <b>31</b>	<b>TO</b> 6 4 10 4 3 5 1 4 1 0 <b>46</b>	BLK 1 3 1 0 2 1 0 1 2 0 1 2 0 1 1 2 1 0 1 2 1 0 1 0 2 1 0 1 0 2 1 0 1 0 2 1 0 1 0 1 0 1 0 2 1 0 1 1 1 1 1 1 1 1 1 1 1 1 1	PTS 75 68 48 59 46 36 36 17 20 9 3 417	AVG 18.8 13.6 12.0 11.8 9.2 7.2 7.2 7.2 5.7 4.0 1.8 0.8 83.4	HI 22 28 23 19 17 12 14 15 8 5 3 <b>99</b>

# MINIESOTALYNX **MEDIA GUIDE**



**Ownership:** Force 10 Hoops LLC Chairperson: Dawn Trudeau President & CEO: Karen Bryant Head Coach/GM: Brian Agler Assistant Coaches: Nancy Darsch, Jenny Boucek Head Athletic Trainer: Tom Spencer Media Relations: Kimberly Veale Television: KONG Radio: KPTK AM 1090 Home Court: KeyArena (9,686) Team Colors: Storm Green, Storm Gold, Storm Red, Storm Bronze 2012 Season: 16-18; 4th in Western Conference 2012 Postseason: Lost to Minnesota in the Western Conference Semi-Finals (1-2)

**2013 SEASON** 

All-Time Record (Founded): 230-203 (2000)

Aug. 4 @ MIN, 6:00 pm Aug. 31 @ MIN, 7:00 pm Sept. 7 @ SEA, 9:00 pm Sept. 10 @ SEA, 9:00 pm

# **SEATTLE STORM**

Western Conference

KeyArena • 305 Harrison St. • Seattle, WA 98109 Storm Offices • 3421 Thorndyke Ave W. • Seattle, WA 98119 (206) 217-9622 • Fax: (206) 281-5817



#### SERIES EACTS

Overall: 21-25 · Home: 15-8 · Road: 6-17 · Plavoffs: 2-3 Current Streak: W1 · Home: W5 · Road: W1 Last Home Win: 06/06/12 (79-55) Last Home Loss: 07/17/10 (71-73) Last Road Win: 08/21/12 (86-73) Last Road Loss: 06/17/12 (62-65) Lynx largest margin of victory: 25; 07/29/11, Minnesota, 92-67 Lynx high point total: 95; 08/07/07, Minnesota, 95-74 Lynx low point total: 55; (2x) MR: 06/24/11, Seattle, 55-65 Storm largest margin of victory: 28; 06/19/09, Seattle, 62--90 Storm high point total: 96; (2x) MR: 09/06/08, Seattle, 88-96 Storm low point total: 51; 08/10/01, Seattle, 65-51

#### 2012 LYNX VS. STORM (3-1) -

Date	Site	W/L	Score	Lynx High	Storm High	Attendance
05/27/12	MIN	W	84-71	Moore, 19	Wauters, 13	7,832
06/06/12	MIN	W	79-55	McWilliams-Franklin, 17	Wright, 14	8,263
06/17/12	SEA	L	62-65	Moore, 14	Bird, 21	8,349
08/21/12	SEA	W	86-73	Augustus, 22	Little, 20	6,169

#### 2012 SEASON SERIES STATS -

MINNESOTA PLAYER Moore Augustus Brunson Wright Peters McWilliams-Frankli Wiggins Whalen Adair Thorn Harris LYNX	<b>G-GS</b> 4-4 3-3 4-1 4-0 n 4-4 4-0 4-0 4-0 4-0 3-0 3-0 <b>4</b> -0 <b>4</b>	MIN 121 84 110 85 52 100 81 100 28 19 21 <b>800</b>	<b>FG-FGA</b> 23-48 16-40 19-34 14-22 13-22 12-25 8-20 9-28 2-7 1-2 1-6 <b>118-254</b>	PCT .479 .559 .636 .591 .480 .400 .321 .286 .500 .167 .465	<b>3FG-A</b> 12-23 6-11 0-0 3-5 0-0 0-1 6-14 0-2 0-0 1-2 0-1 <b>28-59</b>	PCT .522 .545 .000 .000 .000 .429 .000 .000 .500 .000 .475	<b>FT-FTA</b> 7-10 6-7 8-11 7-8 8-12 4-7 0-0 2-4 5-8 0-0 0-0 <b>47-67</b>	PCT .700 .857 .727 .875 .667 .571 .000 .500 .625 .000 .000 .000 .701	0FF 8 15 15 12 32 21 2 41	DEF 14 11 20 95 10 95 15 64 2 105	REB 22 35 10 10 11 11 18 8 5 4 146	AST 11 8 8 6 7 9 26 1 2 0 <b>86</b>	PF-DQ 8-0 4-0 7-0 11-0 8-0 5-0 7-0 2-0 0-0 5-0 <b>65-0</b>	<b>STL</b> 245 427 231 20 <b>32</b>	<b>TO BLK</b> 6 2 5 1 5 4 10 0 1 1 8 5 10 1 7 3 4 0 1 0 2 1 <b>60 18</b>	65 44 46 38 34 22 20 9 3 2	AVG 16.3 14.7 11.5 9.5 7.0 5.5 5.0 4.5 1.0 0.5 <b>77.8</b>	HI 20 22 20 15 14 17 12 8 5 3 2 86
SEATTLE PLAYER Bird Wright Little Thompson Wauters Dunlap Kobryn Abrosimova Stricklen Clark Smith STORM	G-GS 4-4 4-4 3-1 3-3 1-0 4-1 1-0 4-0 2-0 4-3 <b>4</b>	MIN 127 128 117 70 64 14 61 20 78 27 94 800	FG-FGA 19-46 16-41 15-29 9-26 10-21 1-5 8-14 1-8 8-33 3-5 5-13 95-241	PCT .413 .390 .517 .346 .476 .200 .571 .125 .242 .600 .385 .394	<b>3FG-A</b> 8-22 1-9 3-7 5-16 2-3 0-1 1-1 0-2 3-15 1-2 4-9 <b>28-87</b>	PCT .364 .111 .429 .313 .667 .000 1.000 .000 .200 .500 .444 .322	FT-FTA 4-7 10-11 8-14 3-4 5-8 8-9 3-4 1-4 1-2 0-0 46-69	PCT .571 .909 .571 .750 .625 .889 .750 .250 .500 .500 .000 .667	<b>OFF</b> 1 2 4 3 5 2 1 1 2 1 1 2 3	DEF 9 10 9 11 3 4 2 12 5 8 81	<b>REB</b> 10 10 14 12 16 5 5 3 14 6 9 <b>104</b>	AST 20 18 6 0 5 0 1 3 3 1 4 61	PF-DQ 3-0 13-0 9-0 7-0 2-0 5-0 1-0 2-0 1-0 2-0 13-1 73-1	<b>STL</b> 4 8 4 0 5 0 2 3 1 1 2 <b>30</b>	<b>TO BLK</b> 14 0 7 0 11 2 4 1 6 3 1 0 2 0 3 0 3 0 3 0 3 0 5 0 <b>62 6</b>	50 43 41 26 25 7 25 5 20 8 14	AVG 12.5 10.8 10.3 8.7 8.3 7.0 6.3 5.0 5.0 4.0 3.5 <b>66.0</b>	HI 21 14 20 10 13 7 8 5 12 6 9 73

# MINNESOTALYNX **MEDIA GUIDE**



**Ownership:** Bill Cameron, David Box, Pat Chernicky, Chris Christian, Sam and Rita Combs, Don and Pat Hardin, Paula Mashall, Stuart and Linda Price, Scott and Katie Schofield President/CRO: Steve Swetoha Head Coach: Gary Kloppenburg Assistant Coach/Dir. of Basketball Ops: Kathy McConnell-Miller Head Athletic Trainer: Allison Russell Manager of Public & Community Relations: Aimee Cooper Home Court: BOK Center (7,479) Team Colors: Black and Yellow 2012 Season: 9-25; 5th in Western Conference 2012 Postseason: N/A All-Time Record (Founded): 228-270 (1998 - Detroit Shock)

#### **2013 SEASON**

June 14 @ TUL, 7:00 pm June 23 @ MIN, 6:00 pm July 13 @ TUL, 7:00 pm Aug. 16 @ MIN, 7:00 pm

# **TULSA SHOCK**

Western Conference

BOK Center • 200 South Denver • Tulsa, OK 74103 Shock Offices • Williams Tower One • One West Third Street Suite 1100 • Tulsa, OK 74103 (918) 949-9700 • Fax: (918) 949-9797



#### SERIES FACTS

Overall: 22-11 • Home: 14-3 • Road: 8-8 Current Streak: W11 • Home: W6 • Road: W5 Last Home Win: 08/31/12 (92-83) Last Home Loss: 05/23/10 (82-94) Last Road Win: 07/10/12 (107-86) Last Road Loss: 06/04/10 (79-92) Lynx largest margin of victory: 30; 06/30/11, Tulsa, 101-71 Lynx high point total: 107; 07/10/12, Tulsa, 107-86 Lynx low point total: 56; 08/04/99, Detroit, 56-59 Shock largest margin of victory: 13; 06/04/10, Tulsa, 92-79 Shock high point total: 98; 06/20/08, Detroit, 98-93 (0T) Shock low point total: 51; 06/12/99, Minnesota, 51-68 (\*Includes results as Detroit Shock)

#### 2012 LYNX VS. SHOCK (5-0) -

Date	Site	W/L	Score	Lynx High	Shock High	Attendance
06/09/12	TUL	W	93-73	Moore, 26	Lacy, 15	5,113
07/10/12	TUL	W	107-86	Wiggins, 25	Latta, 25	6,012
07/12/12	MIN	W	89-74	Moore, 28	G. Johnson, 30	15,318
08/19/12	MIN	W	83-59	Moore, 22	G. Johnson, 17	10,223
08/31/12	MIN	W	92-83	Three Players, 19	Williams, 21	9,213

#### 2012 SEASON SERIES STATS -

MINNESOTA PLAYER Moore Augustus Brunson Whalen Wiggins McWilliams-Franklin Wright Harris Peters Adair Thorn Wolta	<b>G-GS</b> 5-5 4-4 3-3 5-5 5-0 5-5 5-3 5-0 2-0 2-0 4-0 1-0	MIN 159 119 90 140 120 146 111 53 22 7 30 4	FG-FGA 39-73 26-49 16-31 22-34 17-38 25-37 14-40 9-19 2-3 1-3 1-3 0-1 0-2	PCT .534 .531 .516 .647 .447 .676 .350 .474 .667 .333 .000 .000	3FG-A 15-29 6-17 0-0 3-4 14-30 0-0 2-8 3-5 0-0 0-0 0-1 0-1	PCT .517 .353 .000 .750 .467 .000 .250 .600 .000 .000 .000	FT-FTA 26-29 5-5 10-15 20-27 7-7 3-5 8-9 0-0 0-0 0-0 0-0 0-0	PCT .897 1.000 .667 .741 1.000 .600 .889 .000 .000 .000 .000	<b>OFF</b> 10 3 14 3 11 3 0 0 0 0	DEF 29 15 11 18 10 28 10 5 3 1 6	REB 39 18 25 21 13 39 13 5 3 1 6 2	AST 22 7 1 31 11 16 13 3 1 1 4 0	PF-DQ 14-1 3-0 7-0 11-0 7-0 11-0 9-0 7-0 1-0 0-0 2-0	6 1 3 2 4 6 10 2 1 0 0 0	<b>TO E</b> 11 8 11 9 9 10 5 4 1 2 1	4 1 4 1 1 8 2 2 4 0 0 0	PTS 119 63 42 67 55 53 38 21 4 2 0 0	AVG 23.8 15.8 14.0 13.4 11.0 10.6 7.6 4.2 2.0 1.0 0.0 0.0	HI 28 19 19 25 14 18 9 2 2 0 0	
LYŃX	5	1000	171-330	.518	43-95	.453	79-97	.814	48	137	185	110	87-1	35	82	27	464	92.8	107	
TULSA PLAYER G. Johnson Latta Christmas Hodges Lacy Williams T. Johnson Kizer Pedersen Holt Black Paris Dorrell Morris SHOCK	<b>G-GS</b> 5-5 5-3 1-0 3-2 5-1 4-4 1-0 3-3 4-3 5-1 4-3 5-1 1-0 <b>5</b>	MIN 153 132 11 101 68 105 112 11 79 62 73 62 73 62 73 62 73 62 4 1000	FG-FGA 25-47 24-56 4-5 16-38 10-24 15-50 12-31 1-4 7-20 6-11 7-13 3-9 0-1 <b>137-331</b>	PCT .532 .429 .800 .421 .417 .300 .387 .250 .350 .318 .538 .333 .000 .414	<b>3FG-A</b> 0-0 10-28 2-3 6-19 6-15 3-12 4-10 0-0 0-1 2-11 0-0 0-0 1-5 0-0 <b>34-104</b>	PCT .000 .357 .667 .316 .400 .250 .400 .000 .000 .000 .200 .000 .200 .000 .327	<b>FT-FTA</b> 22-27 4-5 1-2 2-3 2-3 13-17 3-5 5-6 4-6 1-1 7-8 1-2 2-3 0-0 <b>67-88</b>	PCT .815 .800 .667 .667 .765 .600 .875 .600 .875 .500 .667 .000 .761	<b>0FF</b> 17 2 1 0 3 3 1 4 3 0 4 5 2 0 <b>45</b>	DEF 20 6 0 8 1 9 10 2 13 3 6 6 3 1 88	REB 37 8 1 8 4 12 11 6 16 3 10 11 5 1 <b>133</b>	AST 9 13 0 13 4 10 20 0 6 1 1 3 0 81	PF-DQ 19-1 11-0 4-0 7-0 13-0 10-0 2-0 10-0 6-0 8-0 4-0 8-0 1-0 104-1	<b>STL</b> 11 53 20 95 15 10 1 10 <b>44</b>	<b>TO B</b> 13 0 10 6 6 12 0 9 2 4 1 2 0 <b>79</b>	<b>BLK</b> 3 2 0 2 0 1 0 0 1 0 5 1 1 0 5 1 1 0 5	PTS 72 62 11 40 28 46 31 7 18 17 19 15 9 0 <b>375</b>	AVG 14.4 12.4 11.0 9.3 9.2 7.8 7.0 6.0 4.3 3.8 3.8 3.8 3.0 0.0 <b>75.0</b>	HI 30 25 11 14 15 21 14 7 12 6 7 10 3 0 <b>86</b>	

# MINIESOTALYNX **MEDIA GUIDE**



**Owner:** Monumental Sports & Entertainment Chairman: Ted Leonsis President & Managing Partner: Sheila C. Johnson General Manager & Head Coach: Mike Thibault Assistant Coaches: Marianne Stanley, Eric Thibault Director of Basketball Operations: Maria Giovannetti Certified Athletic Trainer: Navin Hettiarachchi **Director of Corporate & Mystics Communications:** Ketsia Colimon

**Radio:** www.washingtonmystics.com (webcast) **Home Court:** Verizon Center (10,100) Team Colors: Red, White, Navy, Silver 2012 Season: 5-29; 6th in Eastern Conference 2012 Postseason: N/A All-Time Record (Founded): 191-307 (1998)

#### **2013 SEASON**

June 8 @ WAS 6:00 pm Aug. 8 @ MIN, 7:00 pm

# WASHINGTON MYSTICS

Eastern Conference

Verizon Center • 601 F Street NW • Washington, D.C. 20004 (202) 628-3200 • Fax: (202) 661-5113



#### SERIES FACTS -

Overall: 14-11 • Home: 7-5 • Road: 7-6 Current Streak: W4 • Home: W2 • Road: W2 Last Home Win: 08/17/12 (98-69) Last Home Loss: 05/16/10 (76-87) Last Road Win: 05/30/12 (79-77) Last Road Loss: 08/13/10 (58-61) Lynx largest margin of victory: 29; 08/17/12, Minnesota, 98-69 Lynx high point total: 98; 08/17/12, Minnesota, 98-69 Lynx low point total: 48; 08/21/99, Washington, 48-45 Mystics largest margin of victory: 15; 05/27/06, Washington, 90-75 Mystics high point total: 94; 07/07/09, Minnesota, 94-96 0T Mystics low point total: 45; 08/21/99, Washington, 45-48

#### 2012 LYNX VS. MYSTICS (2-0) -

Date	Site	W/L	Score	Lynx High	Mystics High	Attendance
05/30/12	WAS	W	79-77	Brunson/Moore, 16	Ajavon, 20	8,131
08/17/12	MIN	W	98-69	Augustus, 20	Three Players, 12	10,933

#### 2012 SEASON SERIES STATS -

MINNESOTA PLAYER Augustus Moore Brunson Wright Whalen Harris McWilliams-Franklin Wggins Thorn Adair Peters LYNX	<b>G-GS</b> 2-2 2-2 2-0 2-2 2-0 2-2 2-0 2-0 2-0 2-0	MIN 54 55 35 49 22 36 15 22 22 400	<b>FG-FGA</b> 15-25 13-21 9-12 7-14 4-7 3-5 2-11 1-5 1-4 2-5 <b>70-131</b>	PCT .600 .591 .750 .500 .571 .600 .182 .200 .250 .400 .534	<b>3FG-A</b> 3-6 3-9 0-0 0-0 0-0 0-0 2-8 1-2 0-0 0-0 <b>9-26</b>	PCT .500 .333 .000 .000 .000 .250 .250 .000 .000 .000	FT-FTA 2-2 4-4 1-3 5-8 7-11 3-4 2-3 0-0 2-2 2-3 0-0 <b>28-40</b>	PCT 1.000 1.000 .333 .625 .636 .750 .667 .000 1.000 .667 .000 <b>.700</b>	<b>OFF</b> 1 2 10 1 2 0 1 1 1 4 <b>24</b>	DEF 4 6 5 2 5 5 2 0 2 6 4	REB 5 6 16 4 5 6 3 1 3 10 <b>65</b>	6	PF-DQ 1-0 4-0 5-0 2-0 3-0 3-0 4-0 0-0 3-0 6-0 <b>31-0</b>	2 3 0 1 2 1 0 1 0 1 0	<b>TO</b> 35346132113 <b>33</b>	BLK 0 2 2 0 0 0 0 0 0 1 1 6	PTS 35 33 27 23 21 11 8 6 5 4 4 177	AVG 17.5 16.5 13.5 10.5 5.5 4.0 2.5 2.0 2.0 <b>88.5</b>	HI 20 17 16 17 11 6 6 3 4 98	
WASHINGTON PLAYER Ajavon Currie Langhorne Quinn Wisdom-Hylton Thomas Robinson Snow Novosel Lacy Bobbitt Canty MYSTICS	<b>G-GS</b> 2-1 2-2 2-2 2-1 2-1 2-1 2-1 2-1 2-1 2-0 1-0 1-1 <b>2</b>	MIN 43 59 48 25 32 34 42 24 30 13 10 400	FG-FGA 10-19 8-15 9-13 7-16 5-8 4-17 4-8 2-7 1-8 2-7 1-8 0-1 0-3 54-127	PCT .526 .533 .692 .438 .625 .235 .333 .500 .286 .125 .000 .000 .000 .425	<b>3FG-A</b> 3-7 1-4 0-0 4-8 0-0 2-5 0-1 0-0 0-3 0-3 0-1 0-0 <b>10-32</b>	PCT .429 .250 .000 .500 .400 .000 .000 .000 .000 .0	FT-FTA 2-3 8-10 6-8 4-4 2-2 1-2 1-2 1-2 1-2 1-2 1-2 1-2 28-39	PCT .667 .800 .750 1.000 .500 .500 .500 .500 .500 .500	0FF 1 3 4 1 2 0 5 4 3 1 0 24	DEF 0 3 2 4 0 4 9 2 3 0 0 30	REB 1 6 7 3 6 0 9 13 5 4 0 5 4 0 5 4	AST 2 4 2 4 1 3 2 1 4 7 1 1 32	PF-DQ 5-0 5-0 1-0 3-0 3-0 5-0 6-0 2-0 5-0 2-0 2-0 1-0 <b>41-0</b>	7 1 4 1 1 1 2 2 0 0	<b>TO</b> 343123541120 <b>30</b>	BLK 1 0 0 1 0 1 2 2 1 0 0 8	PTS 25 25 24 22 12 11 9 9 4 3 1 1 146	AVG 12.5 12.5 12.0 11.0 6.0 5.5 4.5 4.5 2.0 1.5 1.0 1.0 73.0	HI 20 13 12 13 12 6 5 5 2 2 1 1 77	

# MINNESOTA LYNX MEDIA GUIDE



Lynx mascot Prowl goes up for a dunk during a 2012 game.

AUGUSTUS BRUNSON HARRIS JARRY McCARVILLE L. MOORE M. MOORE PETERS RODGERS WHALEN WRIGHT ADDITIONAL RIGHTS

#### WNBA LEAGUE OFFICE

Olympic Tower, 645 Fifth Avenue, New York, NY 10022 Phone: 212.688.8000 Fax: 212.750.WNBA (9622) WNBA.COM

#### **PRESIDENT'S OFFICE**

NX FIFTER

President	Laurel J. Richie
Chief Operating Officer	Christine Godleski
Administrative Assistant to the President	

#### **BASKETBALL OPERATIONS AND PLAYER RELATIONS**

Chief of Basketball Operations & Player	RelationsReneé Brown
Senior Director, Basketball Operations	Todd DeMoss
Supervisor of Officials	Dee Kantner
Manager, Player Programs	Bonnie Thurston
Manager, Basketball Operations	David Dorfman
Coordinator	Megan Hughes

#### **BUSINESS DEVELOPMENT AND MARKETING PARTNERSHIPS**

Executive Vice President, Marketing Partnerships .. Mark Tatum Senior Vice President, Marketing Partnerships .... Emilio Collins Senior Vice President, Business DevelopmentRachel Jacobson Vice President, Marketing Partnerships ...... .....Kelly Flatow Sr. Account Executive, WNBA Marketing PartnershipsAlanna LeGall

#### **TEAM MARKETING & BUSINESS OPERATIONS**

Sr. VP, Team Business Development ...... Christopher Granger VP, Team Marketing & Strategic Planning ......Donna Daniels Director, WNBA Team Business Development....Dipali Ottaviani Admin, Asst., Marketing and Business DevelopmentScottie Graham

#### COMMUNICATIONS

VP, NBA/WNBA Basketball Communications......Maureen Coyle Director, WNBA Communications ...... ...Ron Howard Director, WNBA Communications ... .Dina Skokos Coordinator, WNBA Basketball CommunicationsSamantha Tager

#### BROADCASTING

Vice President, Broadcasting ...... ...Todd Harris

#### MARKETING

MANKLI IIVO	
Vice President, Marketing	Hilary Shaev
Vice President, Marketing	Melissa Brenner
Vice President, Marketing	Carolanne McAuliffe
Coordinator, Communication	sStuart Winchester

#### PRODUCTION AND PROGRAMMING

Sr. VP, Production, Programming and Broad	IcastingDaniel
Meiseles	-
Vice President, Production and Programmi	ngNancy Baldwin
Director, Corporate Services	Barry Carlin
Director, Production and Programming	

#### **INTERACTIVE SERVICES**

DirectorPatrick Mul	renin
ManagerDarren Mis	sener
ManagerBrian M	
Senior CoordinatorJim	Reilly
Senior CoordinatorKevin Sche	itrum
CoordinatorAnthony	Oliva

#### **COMMUNITY RELATIONS**

Exec. VP, Community Relations and Player ProgramsKathy Behrens Sr. VP, Community Relations and Player ProgramsTodd Jacobson

#### FINANCE

Senior Vice President, Finance...... .Michael Whitehead Senior Director ... .Wayne Rappaport

#### I EGAI

WNBA General Counsel. Jamin S. Dershowitz SECURITY

Director, Security . ..Kellev Hardwick

#### **EVENTS & ATTRACTIONS**

Executive Vice President, Events & Attractions......Ski Austin Senior Vice President, Events & Attractions ......Kenneth Pavne Senior Vice President, Events & Attractions ...... ...Peter Fink Vice President, Events & Attractions ..... ..Lou DiSabatino Director. Events & Attractions . Andrea Grumet Manager, Events & Attractions ..... Kristina Parente

#### GMG

Vice President, Team Outfitting and EquipmentChristopher Arena Vice President, Retail Marketing and DevelopmentBrian Keegan Vice President, Licensing and Business Affairs ......Vicky Picca Vice President, Licensing -- Trading Cards......Lisa Goldberg Brady

2012 WNBA FINAL S	<b>STANDINGS</b>
-------------------	------------------

MINNESOTA

	w	L	PCT	GB	HM	RD	L-10	STK
Connecticut	25	9	.735	0.0	12-5	13-4	7-3	W3
Indiana	22	12	.647	3.0	13-4	9-8	6-4	W2
Atlanta	19	15	.559	6.0	11-6	8-9	7-3	L1
New York	15	19	.441	10.0	9-8	6-11	6-4	W1
Chicago	14	20	.412	11.0	7-10	7-10	5-5	W1
Washington	5	29	.147	20.0	4-13	1-16	0-10	L13

#### **2012 WNBA PLAYOFFS**

#### (Home Team Listed In CAPS)

West First Round LOS ANGELES 93. San Antonio 86

Los Angeles 101, SAN ANTONIO 94 (Los Angeles wins series, 2-0)

MINNESOTA 78, Seattle 70 SEATTLE 86. Minnesota 79 MINNESOTA 73, Seattle 72 (Minnesota wins series, 2-1)

#### Western Conference Finals

MINNESOTA 94, Los Angeles 77 Minnesota 80, LOS ANGELES 79 (Minnesota wins series, 2-0)

#### WNBA Finals

Indiana 76, MINNESOTA 70 MINNESOTA 83. Indiana 71 INDIANA 76, Minnesota 59 INDIANA 87, Minnesota 78 (Indiana wins series, 3-1)

#### **2012 WNBA AWARD WINNERS**

WNBA Most Valuable Player	Tina Charles, Connecticut
WNBA Defensive Player of the Yea	r Tamika Catchings, Indiana
WNBA Most Improved Player	Kristi Toliver, Los Angeles
WNBA Rookie of the Year	Nneka Ogwumike, Los Angeles
WNBA Coach of the Year	Carol Ross, Los Angeles
Kim Perrot Sportsmanship Award	Kara Lawson, Connecticut
WNBA Sixth Woman of the Year	Renee Montgomery, Connecticut
WNRA All Bookie Teem	

#### WNBA All-Rookie Team

	Glory Johnson	Tulsa Shock
	Nneka Ogwumike	Los Angeles Sparks
3	Tiffany Hayes	Atlanta Dream
3	Samantha Prahalis	Phoenix Mercury

**Riguna Williams Tulsa Shock** 

#### East First Round

W L PCT GB HM

MINNESOTA 27 7 .794 0.0 16-1 11-6 7-3

Los Angeles 24 10 .706 3.0 16-1 8-9 6-4

San Antonio 21 13 .618 6.0 12-5 9-8 4-6

16 18 .471 11.0 10-7 6-11 5-5 W3

9 25 .265 18.0 6-11 3-14 4-6 L2

7 27 .206 20.0 3-14 4-13 2-8 L7

**MEDIA GUIDE** 

RD L-10 STK

L1

W4

W1

CONNECTICUT 65. New York 60 Connecticut 75, NEW YORK 62 (Connecticut wins series, 2-0)

WESTERN CONFERENCE

Seattle Tulsa

Phoenix

Atlanta 75, INDIANA 66 Indiana 103. ATLANTA 88 INDIANA 75, Atlanta 64 (Indiana wins series, 2-1)

#### **Eastern Conference Finals**

CONNECTICUT 76, Indiana 64 INDIANA 78, Connecticut 76 INDIANA 87, Connecticut 71 (Indiana wins series, 2-1)

G

All	WNBA First Team (select	ed by position)
F	Candace Parker	Los Angeles Spark
F	Tamika Catchings	Indiana Fever
С	Tina Charles	Connecticut Sun
G	Cappie Pondexter	New York Liberty
G	SEIMONE AUGUSTUS	MINNESOTA LYNX

All-	All-WNBA Second Team (selected by position)											
F	MAYA MOORE	MINNESOTA LYNX										
F	Sophia Young	San Antonio Silver Stars										
С	Sylvia Fowles	Chicago Sky										
G	Kristi Toliver	Los Angeles Sparks										
G	LINDSAY WHALEN	MINNESOTA LYNX										

142

# MINNESOJAL **MEDIA GUIDE**

### **2012 WNBA LEADERS**

#### **INDIVIDUAL**

NX FIFTS

		-									
SCORING AVG	G	FG	FT	PTS	AVG	REBOUNDS	G	OFF	DEF	тот	AVG
McCoughtry, Atl.	24	177	132	514	21.4	Charles, Ct.	33	123	222	345	10.5
Bonner, Pho.	32	212	184	660	20.6	Fowles, Chi.	25	94	166	260	10.4
Pondexter, N.Y.	34	249	144	695	20.4	Parker, L.A.	33	83	237	320	9.7
Prince, Chi.	26	157	98	471	18.1	BRUNSON, MIN.	31	108	169	277	8.9
Charles, Ct.	33	250	93	594	18.0	Thomas, Pho.	29	93	140	233	8.0
Toliver, L.A.	34	197	137	595	17.5	Catchings, Ind.	34	62	196	258	7.6
Parker, L.A.	33	228	98	573	17.4	Lyttle, Atl.	34	46	212	258	7.6
Catchings, Ind.	34	200	140	590	17.4	Ogwumike, L.A.	33	40 98	149	247	7.5
AUGUSTUS, MIN.	34 29	200 192	52	481	16.6	Young, S.A.	33	98 68	170	238	7.2
	<b>29</b> 32		<b>52</b> 81	<b>401</b> 529			33 32	66 55	170		7.2
Douglas, Ind.	32	184	01	529	16.5	Bonner, Pho.	32	55	1/5	230	1.2
ASSISTS		G	AST	AVG		FIELD GOAL PCT		FGM	FGA	PCT	
WHALEN, MIN.		33	178	5.4		Fowles, Chi.		157	246	.638	
Bird, Sea.		29	155	5.3		Langhorne, Was.		190	338	.562	
Hammon, S.A.		33	176	5.3		D. Robinson, S.A.		146	270	.541	
Toliver, L.A.		34	166	4.9		Ogwumike, L.A.		178	333	.535	
T. Johnson, Tul.		29	135	4.7		Young, S.A.		212	407	.521	
Vandersloot, Chi.		34	157	4.6		MCWILLIAMS-FRANK			235	.521	
Prahalis, Pho.		28	127	4.5		Price, Atl.	LIN, MIN	108	212	.509	
Harding, Atl.		34	153	4.5		BRUNSON, MIN.		138	273	.505	
		34	140	4.5				148	2/3	.505	
Wright, Sea.						WHALEN, MIN.					
Pondexter, N.Y.		34	146	4.3		Charles, Ct.		250	501	.499	
D. Robinson, S.A.		34	146	4.3							
3-PT FG PCT		3FG	3FGA	PCT		FREE THROW PCT		FTM	FTA	PCT	
T. Johnson, Tul.		34	64	.531		Lawson, Ct.		100	107	.935	
Murphy, Chi.		34 45	102	.441		Toliver, L.A.		137	152	.901	
		43 28	64	.441		Prince, Chi.		98	109	.899	
Phillips, Ind.		20 45	103	.430 .437		MOORE, MIN.		90 87	99	.899 .879	
AUGUSTUS, MIN.			184			Hammon, S.A.		85	99 97	.876	
Hammon, S.A.		80 74		.435				76	97 87	.874	
Lawson, Ct.			172	.430		January, Ind.		70 59	68		
January, Ind.		46	107	.430		Prahalis, Pho.				.868	
Thompson, Sea.		41	96	.427		Pondexter, N.Y.		144	166	.867	
Toliver, L.A.		64	151	.424		Catchings, Ind.		140	162	.864	
Douglas, Ind.		80	189	.423		Wright, Sea.		67	78	.859	
	_						-	~			
STEALS PER GAMI	E	G	STL	AVG		BLOCKS PER GAN	IE	G	BLK	AVG	
McCoughtry, Atl.		24	60	2.50		Parker, L.A.		33	76	2.30	
Lyttle, Atl.		34	82	2.41		Charles, Ct.		33	47	1.42	
Young, S.A.		33	74	2.24		MCWILLIAMS-FRANK	LIN, MIN		46	1.39	
G. Johnson, Tul.		34	73	2.15		Fowles, Chi.		25	30	1.20	
Catchings, Ind.		34	70	2.06		Brunson, Min.		31	29	0.94	
Beard, L.A.		33	66	2.00		Thomas, Pho.		29	26	0.90	
Prince, Chi.		26	47	1.81		Pierson, N.Y.		26	23	0.88	
Bonner, Pho.		32	54	1.69		Henry, Atl.		34	30	0.88	
Ajavon, Was.		33	53	1.61		Appel, S.A.		33	29	0.88	
Perkins, S.A.		33	53	1.61		Ogwumike, L.A.		33	29	0.88	
		~		AVC							
MINUTES PER GAN	VIE	G	MIN	AVG							
Bonner, Pho.		32	1120	35.0							
Pondexter, N.Y.		34	1162	34.2							
Charles, Ct.		33	1096	33.2							
Langhorne, Was.		31	999	32.2							
Young, S.A.		33	1049	31.8							
Prahalis, Pho.		28	886	31.6							
Lyttle, Atl.		34	1074	31.6							
Toliver, L.A.		34	1071	31.5							
Lawson, Ct.		34	1066	31.4							
Fowles, Chi.		25	778	31.1							

#### TEAM -

#### **TEAM STATISTICS**

	FI	ELD GO	ALS :	3-PT FI	ELD G	OALS	FREE	FREE THROWS			BOUN	DS			MISCE		OUS		SCORING	
TEAM G	MADE	ATT.	PCT. I	MADE	ATT.	PCT.	MADE	ATT.	PCT.	OFF.	DEF.	TOT.	AST	PF	DQ	STL	TO	BLK	PTS	AVG.
MINN.34	1100	2326	.473	226	565	.400	497	658	.755	380	905	1285	706	602	4	260	517	159	2923	86.0
L.A. 34	1059	2312	.458	194	540	.359	545	687	.793	382	872	1254	604	621	6	303	550	179	2857	84.0
S.A. 34	1024	2301	.445	253	675	.375	489	631	.775	325	803	1128	642	531	1	302	444	116	2790	82.1
Conn. 34	1013	2350	.431	199	559	.356	549	664	.827	351	819	1170	580	540	1	271	493	107	2774	81.6
Atl. 34	1004	2314	.434	144	487	.296	520	704	.739	348	835	1183	613	589	4	333	559	159	2672	78.6
Ind. 34	930	2226	.418	270	675	.400	533	655	.814	338	757	1095	563	570	1	324	464	146	2663	78.3
Tulsa 34	932	2302	.405	271	714	.380	491	677	.725	331	671	1002	521	649	2	329	501	94	2626	77.2
Chi. 34	957	2221	.431	209	615	.340	435	596	.730	364	824	1188	553	664	4	297	605	129	2558	75.2
Phoe. 34	920	2395	.384	193	655	.295	500	657	.761	417	855	1272	465	696	5	243	561	129	2533	74.5
N.Y. 34	968	2280	.425	204	575	.355	344	455	.756	341	794	1135	532	574	1	252	555	142	2484	73.1
Sea. 34	870	2006	.434	238	679	.351	444	591	.751	228	855	1083	577	602	2	205	578	101	2422	71.2
Wash. 34	882	2140	.412	144	478	.301	423	588	.719	340	721	1061	530	628	2	293	571	118	2331	68.6

#### **OPPONENTS' STATISTICS**

	FIELD GOALS 3-PT FIELD GOALS FREE THROWS							REBOUNDS				1	NISCE	LLANE	OUS		SCORING				
TEAM	MADE	ATT.	PCT.	MADE	ATT.	PCT.	MADE	ATT.	PCT.	OFF.	DEF.	TOT.	AST	PF	DQ	STL	<b>TO</b>	BLK	PTS	AVG.	DIFF.
Sea.	877	2244	.391	212	620	.342	470	615	.764	360	785	1145	511	592	2	307	462	123	2436	71.6	-0.4
Ind.	925	2154	.429	178	537	.331	431	576	.748	356	813	1169	485	644	4	242	592	168	2459	72.3	+6.0
Chi.	922	2147	.429	195	551	.354	527	690	.764	276	746	1022	570	571	4	301	538	154	2566	75.5	-0.2
Atl.	947	2282	.415	205	571	.359	477	616	.774	343	831	1174	573	654	5	313	600	123	2576	75.8	+2.8
MINN.	947	2327	.407	222	678	.327	474	626	.757	339	713	1052	530	656	4	267	493	105	2590	76.2	+9.8
S.A.	978	2263	.432	236	615	.384	424	545	.778	340	847	1187	565	609	5	240	532	118	2616	76.9	+5.1
N.Y.	972	2264	.429	209	616	.339	472	632	.747	367	801	1168	567	515	0	295	491	127	2625	77.2	-4.1
Conn.	1008	2344	.430	211	617	.342	404	542	.745	348	853	1201	593	635	2	283	545	110	2631	77.4	+4.2
Wash.	981	2132	.460	170	462	.368	529	677	.781	325	782	1107	602	542	1	301	530	128	2661	78.3	-9.7
L.A.	992	2385	.416	208	645	.322	469	641	.732	382	759	1141	589	606	2	302	536	104	2661	78.3	+5.8
Tulsa	1047	2197	.477	240	635	.378	529	668	.792	342	919	1261	668	651	3	265	624	154	2863	84.2	-7.0
Phoe.	1063	2434	.437	259	670	.387	564	735	.767	367	862	1229	633	591	1	296	455	165	2949	86.7	-12.2

#### TEAMS' STATISTICS, RANK WITHIN LEAGUE ATL CHI CT IND LA MIN NYPHO SA SEA THI WAS

	AIL	CHI	UI	IND	LA	WIIN	NY	ΉU	SA	SEA	IUL	WAS	
Points/game	5	8	4	6	2	1	10	9	3	11	7	12	
FG pct.	4	7	6	9	2	1	8	12	3	5	11	10	
FT pct.	9	10	1	2	3	7	6	5	4	8	11	12	
3-pt FG pct.	11	9	6	1t	5	1t	7	12	4	8	3	10	
Off. Reb./gm	6	4	5	9	2	3	7	1	11	12	10	8	
Def. Reb./gm	5	6	7	10	2	1	9	3t	8	3t	12	11	
Rebounds/gam	ne 5	4	6	9	3	1	7	2	8	10	12	11	
Assists/game	3	8	5	7	4	1	9	12	2	6	11	10	
Steals/game	1	6	8	3	4	9	10	11	5	12	2	7	
Turnovers/gm	8	12	3	2	6	5	7	9	1	11	4	10	
Blocks/gm	2t	6t	10	4	1	2t	5	6t	9	11	12	8	
Pers.Fouls/gm	5	11	2	3	8	6t	4	12	1	6t	10	9	
DQ/game	8t	8t	1t	1t	12	8t	1t	11	1t	5t	5t	5t	

#### **OPPONENTS' STATISTICS, RANK WITHIN LEAGUE**

	ATL	CHI	CT	IND	LA	MIN	NYI	PHO	SA	SEA	TUL \	NAS
Points/game	4	3	8	2	9t	5	7	12	6	1	11	9t
FG pct.	3	7	8	6	4	2	5	10	9	1	12	11
FT pct.	9	6	2	4	1	5	3	8	10	7	12	11
3-pt FG pct.	8	7	6	3	1	2	4	12	11	5	10	9
Off. Reb./gm	6	1	7	8	12	3	10t	10t	4	9	5	2
Def. Reb./gm	8	2	10	7	3	1	6	11	9	5	12	4
Rebounds/gam	e 8	1	10	7	4	2	6	11	9	5	12	3
Assists/game	7	6	9	1	8	3	5	11	4	2	12	10
Steals/game	12	8t	5	2	10	4	6	7	1	11	3	8t
Turnovers/gm	2	5	4	3	6	9	10	12	7	11	1	8
Blocks/gm	5t	9t	3	12	1	2	7	11	4	5t	9t	8
Pers.Fouls/gm	2	10	5	4	7	1	12	9	6	8	3	11
DQ/game	1t	3t	7t	3t	7t	3t	12	10t	1t	7t	6	10t

AUGUSTUS BRUNSON HARRIS JARRY McCARVILLE L. MOORE M. MOORE PETERS RODGERS WHALEN WRIGHT ADDITIONAL RIGHTS



## FSOTA MEDIA GUIL EAGUE HISTORY &

## FORMATION

History On April 24, 1996, women's basketball announced "We Got Next" as the NBA Board of Governors approved the concept of a Women's National Basketball Association (WNBA) to begin play in

Since that day in 1996, there have been many firsts for the WNBA: Val Ackerman -- the first president of the WNBA Sheryl Swoopes -- the first player signed to the WNBA Cvnthia Cooper -- the league's first Most Valuable Player Houston Comets --- the first WNBA champions Lisa Leslie -- the first WNBA player to dunk (July 30 2002 vs. Miami) Lauren Jackson -- the first international player to win MVP (2007) Candace Parker -- the first rookie to earn the league's MVP honor (2008) Sylvia Fowles -- the first goaltending call (June 3, 2008 vs. L.A.)

The inaugural WNBA season tipped off on June 21, 1997, with the New York Liberty taking on the Los Angeles Sparks at the Great Western Forum in Inglewood, Calif. A crowd of 14,284 watched as Sparks guard Penny Toler scored the first basket in WNBA history. The Liberty defeated the Sparks, 67-57.

Fifteen years later, in a rematch of those same two teams at Staples Center in Los Angeles, the increased skill, talent, and athleticism of WNBA players was evident as the Sparks, led by cen-ter/forward Candace Parker, defeated the Liberty 96-91. In 2011, the league also selected its "Top 15 Players of All Time." Voting was conducted among tans, media, and current players and coaches. Those named to the list were 2000 the Bird. Tamika Catchings, Cynthia Cooper, Volanda Griffith, Becky Hammon, Lauren Jackson, Lisa Leslie, Ticha Penicterio, Capple Pondexter, Katle Smith, Dawn Staley, Sheryl Swoopes, Diana Taurasi, Tina Thompson, and Teresa Weatherspoon.

#### A Growing Game:

The influence of the WNBA can be seen in the explosive growth of organized women's basketball over the past 14 seasons. An estimated 100 million women play basketball worldwide, and the league reflects this trend, featuring 15 international players from six countries and territories at the start of the 2011 season. Female AAU youth basketball participation has increased 277 per-cent since 1991 (from 28,840 to 108,758 players). Female high school basketball participation has increased 17 percent since 1991 (from 387,802 to 456,967 players). And female NCAA basketball participation has increased 43 percent since 1991 (from 10,551 to 15,096 players).

#### **Key Personnel:**

Laurel J. Richie – President Renee Brown – Chief of Basketball Operations and Player Relations Christine Godleski – Chief Operating Officer Jamin Dershowitz – General Counsel Dee Kantner - Supervisor of Officials

Key Players: Top veterans: Seimone Augustus (Lynx), Sue Bird (Storm), Rebekkah Brunson (Lynx), Swin Cash (Sky), Tamika Catchings (Fever), Tina Charles (Sun), Katie Douglas (Fever), Candice Dupree (Mercury), Sylvia Fowles (Sky), Becky Hammon (Silver Stars), Lindsey Harding (Dream), Lauren Jackson (Storm), Asjha Jones (Sun), Crystal Langhorne (Mystics), Angel McCoughtry (Dream), Maya Moore (Lynx), Candace Parker (Sparks), Cappie Pondexter (Liberty), Diana Taurasi (Mercury), Penny Taylor (Mercury), Tina Thompson (Storm), Lindsay Whalen (Lynx), Sophia Young (Silver Stars).

Rising young stars: Matee Ajavaon (Mystics), Danielle Adams (Silver Stars), DeWanna Bonner (Mercury), Liz Cambage (Shock), Essence Carson (Liberty), Renee Montgomery (Sun), Epiphanny Prince (Sky), Danielle Robinson (Silver Stars), Courtney Vandersloot (Sky), Kia Vaughn (Liberty)

#### Key Stats:

Ball size: 28.5" (high school and NCAA women's) 3-point line: 20'6 1/4" (International) Length of game: Four 10-minute quarters

#### All-Star Game:

The San Antonio Silver Stars and the AT&T Center hosted the 2011 WNBA All-Star Game presented by adidas in San Antonio on Saturday, July 23, 2011.

The first WNBA All-Star Game was held in New York at Madison Square Garden in 1999. The Garden also hosted the event in 2003 and in 2006. Washington's Verizon Center (2002, 2007) is the The first whok Air State Game was held in twee work at waturson square Galoen in 1995. The Galoen also nosted the event in 2005 and in 2000, washington's vertican center (2002, 2007) is une of the Ohrne vertican center (2002, 2007) is une of the Ohrne vertican center (2002, 2007) is une of the Ohrne vertican center (2002, 2007) is une of the Ohrne vertican center (2002, 2007) is une of the Ohrne vertican center (2002, 2007) is une of the Ohrne vertican center (2002, 2007) is une of the Ohrne vertican center (2002, 2007) is une of the Ohrne vertican center (2002, 2007) is une of the Ohrne vertican center (2002, 2007) is une of the Ohrne vertican center (2002, 2007) is une of the Ohrne vertican center (2002, 2007) is une of the Ohrne vertican center (2002, 2007) is une of the Ohrne vertican center (2002, 2007) is une of the Ohrne vertican center (2002, 2007) is une of the Ohrne vertican center (2002, 2007) is une of the Ohrne vertican center (2007, 2007) i at the Sun" at Mohegan Sun Arena in order to accommodate the FIBA World Championship schedule.

#### Inspiring Women:

The Inspiring Woman Award is an annual honor that celebrates an individual who, on a daily basis, demonstrates her ability to inspire others through her commitment, passion and dedication to work, family, and community. Past honorees include Emmy-award winning news and/or Katie Couric (2011), U.S. Ambassador to the United Nations Susan Rice (2010), Emmy-award winning journalist Cokie Roberts (2009), Good Morning America's Robin Roberts (2008), Secretary of State Condoleezza Rice (2007), and the WNBA All-Decade Team (2006).

#### Dawn Staley Award:

The Dawn Staley Community Leadership Award was announced in 2006 and is now presented annually to the player who best exemplifies the characteristics of a leader in the community and reflects Staley's contagious leadership, spirit, charitable efforts, and love for the game. Winners include Charde Houston (2010), Chamique Holdsclaw (2009), Tamika Raymond (2008), and Tamika Catchings (2007). A member of the WNBA's All-Decade Team, Staley, who retired following the 2006 season, established herself as one of the greatest ambassadors in women's basketball history, while also demonstrating outstanding leadership gualities as a coach on the collegiate level and as a philanthropist and humanitarian.

Marketing: The WNBA maintains marketing, promotional, and media partnerships with a variety of top companies, each with varying levels of activation and integration in league operations.

Marketing and Promotional Partners: adidas, American Express, Bacardi, BBVA, Boost Mobile, CieAura, Coca-Cola, Deuce Brand, EA Sports, Gatorade, General Mills/Wheaties, Growums, Hayworth, HP, InterContinental Hotels Group (IHG) Hotels, Jamba Juice, NewTek, Nike, Panasonic, Pepperidge Farm, Pirate's Booty, Russell Athletic, Sanofi Aventis, Sanofi Pasteur, Spalding

#### Media Partners: USA Today, Parenting Group, Essence, Heart & Soul

The WNBA's marketing partners utilize the league to support women's sports and reach its strong fanbase of women, families, and young girls through advertising in WNBA nationally televised games, national promotions, player endorsements, and special events

On Aug. 22, 2011 the WNBA and Boost Mobile, an industry leader in no-contract wireless service, announced a landmark multiyear marketing partnership that makes Boost Mobile the first leaguewide marguee partner of the WNBA. As the league's most prominent partner, Boost Mobile is tied closely to the WNBA brand on a national level. As part of this partnership, the Boost Mobile is a closely to the WNBA brand on a national level. As part of this partnership, the Boost Mobile is bed closely to the WNBA brand on a national level. As part of this partnership, the Boost Mobile is need closely to the WNBA has the Source of the Boost Mobile is need closely to the WNBA for the Source of the Boost Mobile is included included brand is prominently feasitive on the frong energies of 10 teams. Additionally, special programming highlighting the "WNBA's Top 15 Moments presented by Boost Mobile" is included the source of the source of the grame energies of 10 teams. Additionally, special programming highlighting the "WNBA's Top 15 Moments presented by Boost Mobile" is the closely to the source of the source of the grame energies of 10 teams. Additionally, special programming highlighting the "WNBA's Top 15 Moments presented by Boost Mobile" is included the source of the source of the grame energies of 10 teams. Additionally, special programming highlighting the "WNBA's Top 15 Moments presented by Boost Mobile" is the source of the sourc as part of the league's 15th season celebration

The WNBA has an extensive, highly integrated relationship with adidas. The sporting goods and apparel giant has served as the official outfitter of the WNBA, having unveiled new uniforms across the league in 2007 and again in 2011. In 2008, adidas became the first-ever presenting partner of the WNBA's entire postseason, including both the playoffs and Finals, and was the presenting partner of the 2011 WNBA all-Star Game.

Five WNBA teams have entered the league's Marquee Partnership program, which includes multiyear deals featuring branded sponsorship of game jerseys - the Phoenix Mercury partnering with LifeLock, the Los Angeles Sparks with Farmers Insurance Group, the Seattle Storm with Microsoft search engine Bing, the New York Liberty with Foxwoods Resort Casino, and the Washington Mystics with Inova Health System.

Attendance/TV Ratings: In 2011, WNBA attendance increased for the fifth consecutive year and regular-season TV viewership on ESPN2 reached its highest level since 2005, as fans responded to one of the most compelling seasons in the league's 15-year history.

Viewership for the league's showcase events also increased. Viewership for the WNBA All-Star Game on ABC was up 46 percent vs. the last All-Star on ABC in 2009 (there was no All-Star Game in 2010). Viewership for the 2011 WNBA Finals was up four percent over the 2010 championship series. U.S. ratings for the first round of the 2011 WNBA Draft on ESPN increased 47 percent vs. the first round of 2010 Draft on ESPN2.

The WNBA's broadcast coverage in 2011 included more than two dozen high-definition regular-season playoffs and Finals games on ESPN2 and ABC, as well as 70 regular-sea-son games and up to six playoff games on NBA TV. In addition, all WNBA games were available online via WNBA LiveAccess unless: (a) They were televised on ABC or ESPN2 – in which case they streamed live on ESPN3.com and were later archived to WNBA.com, or (b) Their game window fell within a national broadcast window on ABC or ESPN2.

In July 2007, the WNBA signed a new, eight-year TV deal with ESPN that tipped off in 2009 and runs through 2016, the WNBA's 20th season. The agreement, which calls for ABC, ESPN, and ESPN2 to telecast WNBA games, includes rights fees, a first for any women's professional team sports league in the U.S.

#### Digital/Social Media:

WNBA Digital assets continued to increase in popularity as WNBA.com saw continued growth during the 2011 season, with daily unique visits up 13 percent and overall visits up 11 percent. WNBA games streamed online at WNBA.com via LiveAccess saw a 55 percent increase in unique users. In terms of social media, the WNBA youTube channel experienced a 35 percent increase in video views this season. The WNBA Facebook page (www.Facebook.com/whba) saw an 11 percent increase in fans.

#### Global Reach:

The WNBA has a wide impact on overseas markets. In 2011, WNBA games and programming reached a record 203 countries in 25 languages. In addition, for the sixth consecu-tive year, fans around the globe are able to view WNBA action via live Webcasts on WNBA.com.

End-of-season 2011 WNBA rosters featured 15 international players from seven countries and territories. Among the league's international contingent are the three-time MVP, Seattle Storm forward/center Lauren Jackson (Australia), the Indiana Fever's Tammy Sutton-Brown (Canada), the San Antonio Silver Stars' Sophia Young (St. Vincent), the Los Angeles Sparks' Ticha Penicheiro (Portugal), and Tulsa's Liz Cambage (Australia), whom the Shock selected with the No. 2 overall pick in the 2011 Draft.

#### WNBA Draft:

The 2012 WNBA Draft presented by Boost Mobile took place on April 16 at ESPN headquarters in Bristol, Conn. It was the second straight year in which the league's draft was held on the ESPN campus. The Los Angeles Sparks selected Stanford University forward Nnemkadi Ogwumike as the No. 1 overall pick. The Seattle Storm selected Shekinna Stricklen second, the Minnesota Lynx tabbed Devereaux Peters third, the Tulsa Shock chose Glory Johnson fourth, and the San Antonio Silver Stars took Jantel Lavender fifth to round out the first five selections. In 2011, Maya Moore, selected No. 1 overall by the Lynx, went on to become the fifth top pick in the past six seasons to win Rookie of the Year honors.

#### **Ownership:**

Six WNBA teams now fall under the independent ownership model: the Atlanta Dream, Chicago Sky, Connecticut Sun, Los Angeles Sparks, Seattle Storm, and Tulsa Shock.

The Tulsa Shock (formerly Detroit), which began play in Tulsa in 2010, is owned by Tulsa Pro Hoops L.L.C. The Connecticut Sun, which began operation in 2003 after relocating from Orlando, is owned by the Mohegan Tribe. The Chicago Sky is owned by Michael Alter.

Entering the 2012 season, 10 women also serve as majority or minority owners of WNBA teams: Dr. Sheila Johnson (Washington Mystics); Paula Madison, Kathy Goodman and Carla Christofferson (Los Angeles Sparks); Mary Brock and Kelly Loeffler (Atlanta); and Dawn Trudeau, Ginny Gilder, and Lisa Brummel of Force 10 Hoops L.L.C. (Seattle Storm). A 10th, musical artist Michelle Williams, formerty of "Destiny" Schild, "is a minority owner of the Chicago Sky.

Key Highlights: On, Aug. 26, 2011, retired three-time league MVP Lisa Leslie became the first former WNBA player to become part owner of a team when she joined the existing ownership group of the Los Angeles Sparks led by Paula Madison and investors Kathy Goodman and Carla Christofferson.

In 2010, Tina Thompson of the Los Angeles Sparks became the all-time scoring leader with 6,413 points, surpassing her former teammate, Lisa Leslie (6,263) who retired following the 2009 season.

Tina Charles won the 2010 WNBA Rookie of the Year award after averaging 15.5 ppg, 11.7 rpg, and 1.7 bpg, while also setting league records for most rebounds (398) and doubles-doubles (22) in a season

Lauren Jackson won the 2010 WNBA MVP presented by Kia Motors award and also took home 2010 WNBA Finals MVP honors.

Jackson also became the third player to earn WNBA MVP honors three times (2003, 2007, 2010), joining the Sparks' Lisa Leslie (2001, 2004, 2006) and the Houston Comets' Sheryl Swoopes (2000, 2002, 2005), Houston's Cynthia Cooper earned the award twice (1997, 1998). The others to capture MVP honors are the Sacramento Monarch's Yolanda Griffth (1999), the Sparks' Candace Parker (2008, when she became the first rookie in league history to earn the award), and the Phoenix Mercury's Diana Tauras (2009).

Lisa Leslie of the Los Angeles Sparks became the first – and only – WNBA player to capture the regular-season, All-Star, and Finals MVP awards in the same season (2001).

Candace Parker became the first WNBA player to win Rookie of the Year and Most Valuable Player in the same season (2008). The first selection in the 2008 WNBA Draft, she earned both honors after leading the league in double-doubles and rebounds per game, while also ranking second in blocks per game and fourth in points per game.

Lauren Jackson became the WNBA's youngest (26 years, 77 days) and fastest (209 games) to score her 4,000th career point on July 27, 2007. Diana Taurasi subsequently sur-passed Jackson as the fastest to 4,000 points in terms of fewest games played when she reached the milestone on July 27, 2009 in just 197 games.

Taurasi rewrote the WNBA scoring records in 2006 when she led the league with 25.3 points per contest, became the first WNBA player to too 800 points in a single season (860). and the single-season mark for three-point field-goals (121), and the single-game mark for points (47, a number later equaled by the Storm's Lauren Jackson in 2007).

Sheryl Swoopes, who earned MVP and Defensive Player of the Year honors in 2000 and 2002, recorded the league's first triple-double (14 points, 15 rebounds, 10 assists) vs. the Detroit Shock on July 27, 1999

Lisa Leslie became the first player to dunk in a WNBA game when she did so on July 30, 2002 versus the Miami Sol. Candace Parker, also of the Sparks, was the second, dunking versus the Indiana Fever on June 22, 2008.

#### WNBA Cares:

Through the WNBA Cares initiative, the league is deeply committed to creating programs that improve the quality of life for all people, with a special emphasis on promoting health and wellness, youth and family development, and education. WNBA teams and players donate countless dollars and hours each year through league programs including WNBA FIT, Breast Health Awareness, and WNBA Green.

#### 1996 -

YNX FIFTEE

- APR. 24 The NBA Board of Governors approved the concept of a WNBA.
- AUG. 7 Val Ackerman is named the first president of the WNBA.
- OCT. 23 Sheryl Swoopes became the first player signed by the WNBA
- OCT. 30 WNBA announced eight teams to compete in the inaugural season – Charlotte, Cleveland, Houston, Los Angeles, New York, Phoenix, Sacramento and Utah.

#### 1997 -

- JAN. 2 The Initial Player Allocation distributed the league's first 16 players (two per team). Cynthia Cooper, Jennifer Gillom, Lisa Leslie, Sheryl Swoopes and Teresa Weatherspoon were among the allocated players.
- APR. 19 The WNBA and Spalding introduced the league's official orange-and-oatmeal game ball at the WNBA Pre-Draft Camp at Disney's Wide World of Sports complex in Orlando, Fla.
- APR. 8 The Houston Comets selected USC forward Tina Thompson as the No. 1 draft pick in the inaugural WNBA Draft.
- JUNE 21 The New York Liberty and Los Angeles Sparks participated in the first WNBA game at the Great Western Forum in Inglewood, Calif. Sparks guard **Penny Toler** scored the league's first basket at 19:01. New York won 67-57.
- JUNE 23 The Utah Starzz became the first team to surpass the 100point mark in a 102-89 victory against Los Angeles.
- JULY 2 New York forward Rebecca Lobo won her 100th consecutive game when the Liberty defeated Houston 70-67. The streak was com posed of Lobo's 35-0 senior season at UConn, 60-0 mark as a member of the U.S. Olympic Team and 5-0 record as a member of the Liberty. The streak ended at 102.
- AUG. 30 The Houston Comets became the first WNBA champion following a 65-51 win over the New York Liberty at The Summit in Houston.
- OCT. 1 The WNBA announced that franchises in Detroit and Washington would join the league as expansion teams for the 1998 season.

#### 1998

- APR. 22 The WNBA announced the addition of expansion teams in Orlando and Minnesota for the 1999 season.
- JUNE 19 Los Angeles center Lisa Leslie set a WNBA single-game record with 21 rebounds in the Sparks' 78-75 victory over New York.
- JUNE 21 Los Angeles center Lisa Leslie notched her seventh straight double-double, setting a WNBA record.
- JULY 18 Houston guard Cynthia Cooper became the first player to reach 1,000 career points during the Comets' 75-44 rout of Sacramento.

- JULY 29 Sacramento guard Ticha Penicheiro dished out a league single-game record 16 assists in a 75-67 loss vs. Cleveland. Penicheiro led the league in assists per game for six consecutive seasons (1998-2003).
- AUG. 29 In Game 2 of the WNBA Finals, Houston, who trailed Phoenix 1-0 in the best-of-three series, erased a 12-point deficit in the final 7:24, forced overtime and won the game. Houston went on to win the series and claimed its second of four titles.

#### 1999\_\_\_\_\_

- APR. 29 The WNBA and WNBPA signed the league's first collective bargaining agreement.
- JUNE 7 The WNBA announced the addition of four expansion teams to begin play in 2000 Indiana, Miami, Portland and Seattle.
- JULY 14 Whitney Houston sang the National Anthem in front of a capacity crowd of 18,649 at New York's Madison Square Garden for the Inaugural WNBA All-Star Game. The West defeated the East 79-61 as Sparks center Lisa Leslie was named MVP.
- JULY 27 Houston forward Sheryl Swoopes recorded the WNBA's first triple-double with 15 points, 14 rebounds and 10 assists in an 85-46 win over Detroit at the Compaq Center.
- SEPT. 4 New York guard Teresa Weatherspoon nailed a shot from beyond the midcourt line with 2.4 seconds remaining to give the Liberty a 68-67 victory over the Houston Comets in Game 2 of the WNBA Championship. The shot sent the series to a decisive Game 3. The Comets won Game 3 and captured their third straight WNBA title.

#### 2000

- JUNE 7 Cleveland forward Eva Nemcova ended her record streak of 66 consecutive free throws made with a miss against Orlando. Nemcova did not miss from the foul line from June 14. 1999 to June 5. 2000.
- JULY 17 The West defeated the East 73-61 at the 2000 WNBA All-Star Game at America West Arena in Phoenix. Houston forward Tina Thompson captured MVP honors.
- AUG. 25 Cleveland guard Suzie McConnell Serio was the recipient of the first Kim Perrot Sportsmanship Award. The award was named in honor of former Houston guard Kim Perrot, who passed away from cancer in 1999.
- AUG. 26 Houston guard Cynthia Cooper turned in a clutch performance to earn her fourth WNBA Finals MVP as the Comets claimed their fourth straight tille by defeating the New York Liberty. In Game 1 of the series at Madison Square Garden, Cooper convert ed a crucial three-point play with 25.4 seconds left to push the Comets' lead to five. In Game 2, she scored six of her 25 points in overtime and nine of Houston's final 18 points. She retired following the season as the WNBA's all-time scoring leader (2,537 points).

#### 2001

- JUNE 2 Houston's Van Chancellor became the first WNBA coach to record 100 victories as the Cornets defeated the Detroit Shock 74-73.
- JUNE 7 Utah center Margo Dydek recorded the WNBA's second triple-double, setting a league record for blocked shots in the process, as her 12 points, 11 rebounds and 10 blocks led Utah to an 82-79 win over Orlando.
- JULY 3 Washington and Seattle battled through four overtime peri ods — the most in WNBA history — before the Mystics edged the Storm 72-69.
- JULY 7 Minnesota forward Katie Smith set the WNBA single-game scor ing record with a 46-point performance, including six 3-pointers, in a 100-95 overtime loss at Los Angeles.
- JULY 14 The West three-peated at the 2001 WNBA All-Star Game in Orlando, Fla., as it defeated the East 80-72. Los Angeles center Lisa Leslie earned her second All-Star MVP award.
- JULY 30 Los Angeles center Lisa Leslie scored her 2,538th point to become the WNBA's all-time career scoring leader, surpassing Houston guard Cynthia Cooper.
- AUG. 10 Minnesota forward Katie Smith scored 22 points in the Lynx' 65-51 win over Seattle to break the WNBA single-season scoring record of 686 points set by Cynthia Cooper in 1999.
- AUG. 11 The L.A. Sparks were the first WNBA team to go undefeated at home in a season, finishing 16-0 at STAPLES Center.
- AUG. 13 Minnesota forward Katie Smith scored 29 points in a 74-60 loss at Houston, enabling her to set the highest single-season scoring average in WNBA history with 23.1 ppg. Smith rewrote the WNBA record books with seven single-season league records: scoring average, points (739), FTM (246), FTA (275), 3FGA (240), minutes played (1,234) and average minutes (38.6 mpg).
- AUG. 27 The Charlotte Sting, after dropping the opener of the Eastern Conference Finals at home, went into Madison Square Garden and took both games against the Liberty, ending New York's hopes of making a third straight trip to the WNBA Championship. Charlotte advanced to the championship after beginning the season with a 1-10 record.
- SEPT. 1 The Los Angeles Sparks claimed their first WNBA Championship and gave Los Angeles a sweep of professional basketball titles, following the L.A. Lakers' second straight NBA Championship. Lisa Leslie became the first WNBA player to capture all three MVP awards in the same season (regular season, All-Star, Finals), and joined NBA greats Shaquille O'Neal, Michael Jordan and Willis Reed as the only professional basketball players to accomplish that feat. Sparks coach Michael Cooper became the first to claim NBA and WNBA titles, having won five NBA titles with the Lakers.

SEPT. 1 The WNBA welcomed its 10 millionth fan prior to Game 2 of the WNBA Finals at the STAPLES Center in Los Angeles.

**MEDIA GUIDE** 

NOV. 13 The Seattle Storm won the first pick in the 2002 WNBA Draft in the inaugural WNBA Draft Lottery, held in New York.

#### 2002

MINNESOTALYNX

- JUNE 4 Minnesota guard Katie Smith became the WNBA's all-time career leader for three-pointers made, surpassing Houston guard Cynthia Cooper (232). Smith set the mark during the Lynx' 78-68 loss to the Seattle Storm.
- JUNE 5 New York guard Teresa Weatherspoon became the first WNBA player to record 1,000 assists during the Liberty's 60-59 win over the Detroit Shock at Madison Square Garden.
- JUNE 8 The Orlando Miracle and Cleveland Rockers squared off in the longest game in WNBA history. The Miracle won 103-99 in the 2:57 contest that spanned three overtimes.
- JUNE 22 Utah forward Natalie Williams recorded the first 20/20 performance in WNBA history when she scored 22 points and grabbed 20 rebounds in Utah's 77-61 win over Sacramento at ARCO Arena.
- JULY 15 The West earned its fourth straight win in the 2002 WNBA All-Star Game in Washington, D.C., edging the East 81-76. Sparks center Lisa Leslie took All-Star MVP honors for the second straight year and third time in her career.
- JULY 22 Los Angeles center Lisa Leslie became the first WNBA player to record 3,000 points during the Sparks' 92-84 win over Orlando at STAPLES Center. Leslie recorded 24 points and 21 rebounds (tying the league record she set on 6/19/98).
- JULY 30 Los Angeles center Lisa Leslie became the first WNBA player to dunk in a game when she threw down a one-handed break away with 4:44 remaining in the first half in Los Angeles' 82-73 loss to Miami at STAPLES Center.
- AUG. 9 Utah center Margo Dydek became the first WNBA player to record 500 career blocks.
- AUG. 15 Washington forward Chamique Holdsclaw became the first player to lead the league in both scoring (19.9 ppg) and rebounding (11.6 rpg) in a single season.
- AUG. 29 Los Angeles rookie guard Nikki Teasley nailed the game-winning shot in the waning seconds of Game 2 of the WNBA Finals, and gave the Los Angeles Sparks their second consecutive WNBA title. New York failed to win in its fourth all-time WNBA Finals appear ance (0-4). Lisa Leslie earned Finals MVP honors for the second straight year.
- OCT. 8 The WNBA Board of Governors votes to restructure the WNBA to allow individual team ownership, and to allow teams to be owned by non-NBA owners and located non-NBA markets.

- OCT. 11 The WNBA announced the Orlando Miracle will relocate to another city designated by the WNBA prior to the 2003 regular season
- NOV. 3 The WNBA announced the addition of a franchise in San Antonio that will begin play in 2003.
- NOV. 27 The Miami Sol announced it would not assume ownership of the team after its operating agreement with the WNBA expired.
- DEC. 5 The WNBA announced the Utah Starzz would relocate to San Antonio for the 2003 season and would be owned and operated by Spurs Sports & Entertainment. The franchise was later introduced as the San Antonio Silver Stars.
- DEC. 30 The Portland Fire announced it would not assume ownership of the team after its operating agreement with the WNBA expired.

#### 2003.

NNX FIFTEE

- JAN. 10 San Antonio announced "Silver Stars" as its official team name
- JAN. 28 The WNBA announced the Orlando Miracle would relocate to Connecticut for the 2003 season and would be owned and operated by the Mohegan Sun. The Sun is the first independently owned and operated WNBA team, and the first team with its home in a non-NBA market.
- APR. 24 The WNBA holds the second annual Draft Lottery and a Dispersal Draft to disseminate players from the Miami Sol and Portland Fire. The Cleveland Rockers win the Lottery, while the Detroit Shock make Ruth Riley, formerly of the Sol, the first selec tion in the Dispersal Draft.
- APR. 25 The WNBA and WNBPA announced that they signed a new collective bargaining agreement covering four seasons with a league option for a fifth year. The agreement introduced the first free agency system in women's professional sports.
- APR. 5 Cleveland selected Mississippi State's LaToya Thomas as the first overall pick in the 2003 draft.
- APR. 9 Houston guard Cynthia Cooper, a two-time WNBA MVP and four-time WNBA Finals MVP, announced her return (from retire ment) to the WNBA and the Comets for the 2003 season.
- MAY 23 Washington Mystics forward Chamique Holdsclaw broke the WNBA record for rebounds in a game, grabbing 24 in a seasonopening win over the Charlotte Sting. She also added 22 points and became the first WNBA player to record two 20-point, 20rebound performances.
- MAY 31 Washington Mystics forward Chamique Holdsclaw became the third-fastest player to 2,000 points and the fourth-fastest player to 1.000 rebounds, passing both milestones in a 71-60 loss at Indiana
- JUNE 7 Seattle Storm forward Lauren Jackson became the

voungest player in WNBA history to reach the 1.000point plateau at 22 years and 27 days old.

- JUNE 10 Minnesota Lvnx guard Katie Smith became the first WNBA play er to record 300 three-point field goals in her career.
- JULY 1 Minnesota quard Katie Smith became the second-fastest player to reach 2,500 career WNBA points (139 games).
- JULY 12 The West All-Stars captured their fifth straight WNBA All-Star game in New York's Madison Square Garden by defeating the East All-Stars 84-75. Los Angeles guard Nikki Teasley earned the MVP award
- JULY 31 Seattle Storm forward Lauren Jackson tallied 23 points and 20 rebounds, becoming only the fourth player in WNBA history to record a 20-point, 20-rebound performance.
- AUG. 6 Seattle guard Sue Bird notched her eighth point-assist double-dou ble of the year, adding to her single-season record.
- AUG. 12 Seattle's Lauren Jackson streak of consecutive double-doubles (points, rebounds) to extended seven straight games.
- AUG. 25 Los Angeles guard Nikki Teasley finished the year averaging 11.5 points, 6.3 assists and 5.1 rebounds and became the first player in WNBA history to average more than 10 points, five assists and five rebounds in a season.
- SEPT. 14 Seattle Storm forward Lauren Jackson became the first internation al player to win the WNBA's Most Valuable Player.
- SEPT. 16 The Detroit Shock won their first WNBA title by defeating the L.A. Sparks in front of a sell-out crowd of 22.076 (a WNBA single-game record). Detroit's Ruth Riley recorded a career-high 27 points in Game 3 and won the Finals MVP award
- SEPT. 19 The Cleveland Cavaliers/Gund Arena Company announced it would no longer operate the Cleveland Rockers.
- SEPT. 23 Connecticut's Rebecca Lobo, one of three original players signed by the WNBA, retired after a seven-year career.
- The Phoenix Mercury won the first pick in the 2004 WNBA DEC. 3 Draft in the third annual WNBA Draft Lottery.
- DEC. 17 The Board of Governors announced three rules changes. The three-point line moved from 19'9" to 20' 6 /4", and the lane was widened from 12' to the NBA width of 16'. The 30-second shot clock resets to 20 seconds (as opposed to 30 seconds under the previous rule) when a defensive foul or other defen sive violation occurs with less than 20 second remaining on the shot clock.

#### 2004

JAN. 6 The WNBA held a Dispersal Draft to disseminate the players from the Cleveland franchise. The Phoenix Mercury selected forward Penny Taylor with the first overall selection. APR. 17 Phoenix took University of Connecticut's Diana Taurasi with

MINNESOTALYNX

- the first pick of the 2004 WNBA Draft.
- JUNE 17 Ticha Penicheiro passed Teresa Weatherspoon to take over the number one spot in career assists.
- JULY 29 Lisa Leslie scored her 4,000th career point becoming the first WNBA player to reach the milestone.
- AUG. 2-31 The WNBA stopped play to give players the opportunity to com pete in the 2004 Olympic Games in Athens. Greece.
- AUG. 5 USA Basketball beat the WNBA All-Stars 74-58 at historic Radio City Music Hall. The game was a send-off for the U.S. National team as they prepared for the Olympics.
- SEPT. 10 Lisa Leslie recorded the WNBA's third triple-double, tying Margo Dydek's record for blocked shots in the process, as her 29 points, 15 rebounds and 10 blocked shots led Los Angeles to an 81-63 victory over the Detroit Shock.
- OCT. 12 The Seattle Storm won their first WNBA title against the Connecticut Sun before a sell-out crowd of 17,072. For the first time in WNBA history, all three games of the WNBA Finals were sell-outs. Seattle guard Betty Lennox averaged 22.3 points in the finals and earned MVP honors.
- DEC. 1 The Charlotte Sting beat the odds to win the first pick in the 2005 WNBA Draft in the WNBA Draft Lottery. Charlotte had only a 9.7 percent chance of winning the top pick.

#### 2005

- FEB. 8 NBA Commissioner David Stern announced that the WNBA will becoming to Chicago for the 2006 season. The Chicago Sky is the second WNBA team to be owned and run by an entity outside of the NBA. In 2003, the Connecticut Sun became the first independently owned WNBA team.
- APR. 16 Charlotte took University of Minnesota's Janel McCarville with the first pick of the 2005 WNBA Draft.
- MAY 24 Sheila Johnson, co-founder of Black Entertainment Television, became the WNBA's first African-American female owner when she joined Ted Leonsis' Lincoln Holdings LLC, which in turn purchased the Washington Mystics from Washington Wizards' owner Abe Pollin.
- MAY 25 The Chicago Sky announced the hiring of former Boston Celtics great and Hall-of-Famer Dave Cowens as head coach.
- JULY 13 Minnesota guard Katie Smith became the first woman in U.S. basketball history to score 5,000 points.
- AUG. 18 Seattle's Anne Donovan became the first female WNBA coach and fourth in the league - to win 100 games.

SEPT. 18 Houston forward Shervi Swoopes became the first three-time WNBA Most Valuable Player in league history.

**MEDIA GUIDE** 

- SEPT. 20 Sacramento Monarchs clinch the 2005 WNBA title bringing the city of Sacramento its first basketball title.
- OCT. 24 The Minnesota Lvnx beat the odds to win the first pick in the 2006 WNBA Draft in the fifth annual WNBA Draft Lottery. Minnesota had only a 16.7 percent chance of capturing the first nick
- NOV. 16 The Chicago Sky selected 13 players in the WNBA Expansion Draft: Jia Perkins (Charlotte), Brooke Wyckoff (Connecticut), Elaine Powell (Detroit), Kiesha Brown (Houston), Deanna Jackson (Indiana), Laura Macchi (Los Angeles), Stacey Lovelace (Minnesota), DeTrina White (New York), Ashley Robinson (Phoenix), Bernadette Ngoyisa (San Antonio), Chelsea Newton (Sacramento), Francesca Zara (Seattle) and Stacey Dales-Schuman (Washington).

#### 2006

- FEB.1 The WNBA announces the 2006 WNBA Draft and Pre-Draft Camp will be held in Boston. The WNBA events will conclude a week-long celebration of women's basketball emanating from Boston.
- The league holds the 2006 WNBA Draft, and Minnesota takes APR. 5 Louisiana State University guard Seimone Augustus as the No. 1 overall pick. It was the first time the WNBA Draft was held outside of the New York area and it concluded a week-long celebration of women's basketball emanating from Boston.
- JUNE 13 The WNBA All-Decade Team is selected by fans, a panel of nation al and WNBA-market media and the league's current players and coaches. The team is comprised of the 10 best and most influential players from its first 10 years of play, including Sue Bird. Tamika Catchings. Cynthia Cooper. Yolanda Griffith. Lauren Jackson, Lisa Leslie, Katie Smith, Dawn Staley, Sheryl Swoopes and Tina Thompson. Van Chancellor, who led the Houston Comets to consecutive WNBA championships in the league's first four seasons, was named the WNBA's Coach of Decade.
- JUNE 12 The 2006 WNBA All-Star Game takes place at New York City's Madison Square Garden. Four rookies - Seimone Augustus, Cappie Pondexter, Sophia Young and Candice Dupree - are named All-Stars. The East squad, led by All-Star MVP Katie Douglas of the Connecticut Sun, earns its first-ever victory with a 98-82 decision. Off the court, the inaugural All-Star Salute: Celebrating Inspiration Luncheon is a key highlight of the festivities.
- JUNE 23 In a game vs. San Antonio, L.A. Sparks center Lisa Leslie scores the 5,000th point in her WNBA career, becoming the first player in WNBA history to reach that milestone
- AUG. 10 Diana Taurasi scores a WNBA single-game record 47 points in a triple-overtime game against Houston.

- AUG. 30 As part of the League's 10th Anniversary season, the WNBA Greatest Moment presented by AOL.com is unveiled during Game 1 of the 2006 WNBA Finals. Fans, who were able to log on to www.aol.com/wnba, voted Teresa Weatherspoon's half-court, buzzer-beater — a shot that propelled the New York Liberty to victory in Game 2 of the 1999 WNBA Finals and on to a deciding Game 3 against the Houston Comets - as their favorite moment in the WNBA's 10-year history.
- SEPT. 3 Lisa Leslie of the Los Angeles Sparks is named MVP of the league for the third time in her career after having also earned the honor in 2001 and 2004. Leslie joined the Houston Comets Sheryl Swoopes as the only players in WNBA history to capture MVP honors three times.
- SEPT. 9 The 2006 WNBA Finals saw the Detroit Shock earn their second title when they topped the Sacramento Monarchs in the first Finals matchup ever to reach a deciding fifth game. The historic game featured a sellout crowd of 19.671 at Joe Louis Arena in Detroit. the second highest Finals crowd in WNBA history. Deanna Nolan is named Finals MVP
- OCT. 26 The Phoenix Mercury won the sixth annual Draft Lottery and earned the top pick in the 2007 WNBA Draft. It marked the first time that the team whose odds of winning the top pick were mathematically the smallest actually came away with the #1 pick.
- NOV. 7 The WNBA announces the creation of the Dawn Staley Community Leadership Award. The award will be presented to the player who best exemplifies the characteristics of a leader in the community and will reflect Staley's contagious leadership, spirit, charitable efforts and love for the game.
- DEC. 7 The WNBA Board of Governors approved the sale of the Los Angeles Sparks to an investment group led by Katherine E. Goodman and Carla J. Christofferson.
- DEC. 13 The Charlotte Bobcats Organization announces that it will no longer operate the Charlotte Sting.

#### 2007

YNX FIFTEE

- JAN. 8 The WNBA holds a Dispersal Draft to disseminate the players from the Charlotte franchise. The Chicago Sky select guard Monique Currie with the first overall selection.
- JAN. 31 The WNBA Board of Governors approved the sale of the Houston Comets to Hilton Koch/Hilton Acquisitions. LLC.
- FEB. 16 Electronic Arts announce that six WNBA players are featured in a new videogame NBA STREET Homecourt. Sue Bird. Tamika Catchings, Lauren Jackson, Lisa Leslie, Sheryl Swoopes and Diana Taurasi are the first female professional athletes to ever be featured and go head-to-head with their male coun terparts in a videogame.
- MAR. 31 Former University of Texas Coach Jody Conradt becomes the inaugural recipient of the WNBA Inspiring Coach Award.

- APR. 4 The 2007 WNBA Draft presented by adidas takes place in Cleveland, marking the second straight year that the Draft was held immediately following the NCAA Women's Division I Championship Game and conducted in the same city as the Final Four. The Phoenix Mercury make Lindsev Harding the top overall pick before trading her to the Minnesota Lynx in exchange for Tangela Smith. The fast-paced Draft earned a place in league history when Jessica Davenport, the second overall pick, was subsequently traded from San Antonio to New York in exchange for all-star guard Becky Hammon and a future selection. It marked the first time in WNBA history that the top two picks were traded on Draft Day.
- JULY 15 The 2007 WNBA All-Star Game, the league's eighth such contest, was played in front of a sellout audience on July 15 at the Verizon Center in Washington, D.C. A crowd of 19,487 fans witnessed the East defeat the West, 103-99, as Cheryl Ford of the Detroit Shock clinched the MVP honors.
- JULY 15 Signaling a major milestone in its second decade, the WNBA reached an eight-year agreement with ESPN to have ABC, ESPN and ESPN2 televise games through the 2016 season. The agree ment extends the WNBA's relationship with ESPN, which began in 1997, to 20 seasons.
- JULY 24 Seattle's Lauren Jackson scored 47 points in a 97-96 OT loss to the Washington Mystics, tying Diana Taurasi for the WNBA record for most points in a single game.
- JULY 27 Lauren Jackson scored her 4,000th career point during a 89-75 win over the Indiana Fever, becoming the youngest and fastest play er in league history to reach the milestone.
- SEPT. 5 Lauren Jackson is named WNBA MVP for the second time in her career after having also earned the honor in 2003. Jackson led the WNBA in scoring, rebounding and double-doubles and was also named the WNBA's Player of the Week on five occasions. Jackson joined Lisa Leslie, Sheryl Swoopes and Cynthia Cooper as the only players in WNBA history to capture multiple MVP honors.
- SEPT. 16 The 2007 WNBA Finals saw the Phoenix Mercury win their firstever championship. Cappie Pondexter was named MVP. The Mercury defeated the defending champion Detroit Shock in five games. It marked the first time the WNBA Championship has been won on the road, and Mercury head coach Paul Westhead became the first head coach to win both a WNBA and an NBA title (1980. Los Angeles Lakers). Total attendance for the 2007 WNBA Finals was 74,178, establishing a new all-time WNBA Finals record.
- OCT. 17 WNBA President Donna Orender announced that the city of Atlanta was awarded a WNBA expansion team for the 2008 sea son. The new team will be owned and operated by Atlanta busi nessman J. Ronald Terwilliger.
- OCT. 23 The Los Angeles Sparks won the seventh annual Draft Lottery and earned the top pick in the 2008 WNBA Draft The Sparks won the lottery for the first time in their history, after tying the Minnesota Lynx for fewest wins in 2007.

#### 2008

JAN. 28 The WNBA and the WNBAPA sign the league's third collective bargaining agreement covering six seasons, commencing with the 2008 season and continuing through 2013.

MINNESOTALYNX

- JAN. 29 Rule changes are announced for the 2008 season and include the following: the inbounding rule will permit a player to pass the ball anywhere (frontcourt or backcourt) on the court during the final minute of the fourth period and any overtime period: players not occupying lane spaces shall remain behind the three-point line during free-throws.
- FEB. 6 The WNBA held an Expansion Draft to build the inaugural roster of the Atlanta Dream. The Dream chose one player from each team, including Kristen Mann, Betty Lennox, Katie Feenstra, and Kristin Haynie. Atlanta also orchestrated trades for Iziane Castro Margues and Ivory Latta.
- FEB. 28 Force 10 Hoops, LLC, the entity owned by Seattle businesswomen and civic leaders Anne Levinson, Ginny Gilder, Lisa Brummel and Dawn Trudeau, purchased the Seattle Storm. Seven WNBA teams now fall under the independent ownership model: Atlanta, Chicago, Connecticut, Houston, Los Angeles, Seattle, and Washington.
- APR. 9 The 2008 WNBA Draft presented by adidas takes place in Tampa, marking the third straight year that the Draft was held immediately following the NCAA Women's Division I Championship Game and conducted in the same city as the Final Four. The Los Angeles Sparks make Candace Parker the top overall pick. Sylvia Fowles was selected No. 2 by Chicago, followed by the selection of Candice Wiggins by the Minnesota Lynx.
- MAY 17 Candace Parker of the Los Angeles Sparks nearly posted a triple-double in her pro debut on vs. Phoenix. She had 34 points, 12 rebounds and 8 assists. Her 34 points broke the record for a rookie in a debut game.
- MAY 29 On May 29 in a double-overtime loss at Indiana, Candace Parker became the first player in WNBA history to record a 5x5, which is total of five or more in five different categories. Parker had 16 points, 16 rebounds, six blocks, five assists and five steals
- JUNE 6 Tina Thompson of the Houston Comets becomes just the second player in WNBA history to reach the 5,000 point milestone, joining Lisa Leslie.
- JUNE 22 & 24 Candace Parker dunks in back-to-back games, joining Lisa Leslie as the only players to have dunked in a WNBA game
- JUNE 28 Lisa Leslie of the Los Angeles Sparks becomes the first WNBA player to record 3,000 career rebounds.
- JULY 30 Robin Roberts. co-anchor of ABC News' Good Morning America, is honored as the recipient of the 2008 WNBA

Inspiration Award. Roberts is the keynote speaker at the WNBA Inspiring Women Luncheon in San Francisco, an event that also honored the U.S. Olympic Women's Basketball Team and served as a final send-off to the Beijing for the Olympic Games

**MEDIA GUIDE** 

#### JULY 28-AUG, 27

- The WNBA stops play to give players the opportunity to compete in the 2008 Olympic Games in Beijing, China. The U.S. Olympic Women's Basketball Team defeated Australia in the gold medal game, while Russia defeated China for the bronze. The United States has now won four consecutive Olympic gold medals.
- AUG. 31 Katie Smith of the Detroit Shock reaches the 5,000 career point milestone, joining Lisa Leslie and Tina Thompson.
- SEPT. 5 Ticha Penicheiro of the Sacramento Monarchs becomes the first player in WNBA history to record 2.000 career assists.
- OCT. 3 Los Angeles Sparks forward Candace Parker is named the Hanns-G 'Go Beyond' Rookie of the Year as well as the WNBA Most Valuable Player presented by T-Mobile. It marks the first time a rookie won both awards in the same year. The top overall pick in the 2008 WNBA Draft, Parker capped a season in which she also earned All-WNBA First Team honors, two Hanns-G 'Go Beyond' Rookie of the Month Awards (May and July), one Player of the Week Award (Aug. 31) and the Peak Performer Rebounding Award.
- OCT. 5 The 2008 WNBA Finals saw the Detroit Shock sweep the San Antonio Silver Stars in three games. The Shock earned their third championship in six years. Detroit's Katie Smith was named Finals MVP.
- DEC. 2 The League announced that the Houston Comets, an original member of the WNBA, would suspend operations.
- DEC. 9 The WNBA holds a Dispersal Draft of the Houston Comets players. Teams drafted in inverse order of their regular-season finish in 2008. The Atlanta Dream selected Sancho Lyttle with the first pick, the Washington Mystics chose Matee Ajavon with the second selection and the Chicago Sky took Mistie Williams with the third pick.
- The Atlanta Dream won the eighth annual WNBA Draft Lottery DEC 9 and earned the top pick in the 2009 WNBA Draft. The winning team had 420 chances out of 1,000 to receive the first overall selection. The lottery went exactly according to odds for the first time in WNBA history. 2009
- FEB. 5 The WNBA Board of Governors voted to allow the expanded use of instant replay by game officials. The two modifications will allow referees to use instant replay 1.) to determine at any point during a game whether a field goal was correctly scored as a two- or three-point field goal, and, for the purposes of awarding the correct number of free throws, whether a shoot er was fouled while taking a two- or three-point attempt and

AUGUSTUS BRUNSON HARRIS JARRY McCARVILLE L. MOORE M. MOORE PETERS RODGERS WHALEN WRIGHT ADDITIONAL RIGHTS SCHEDULE / TABLE OF CONTENTS / 2013 ROSTER / PLAYERS / ADMINISTRATION / MEDIA / 2012 SEASON / 2012 PLAYOFFS / HISTORY / RECORDS / PLAYOFFS / PRESEASON / OPPONENTS / WNBA / COMMUNITY

 when the game clock malfunctions during a play con cluding with no time remaining on the clock (0:00) at the end of any quarter or overtime period.

APRIL 7 University of Tennessee head coach Pat Summit was named the recipient of the WNBA's Inspiring Coach Award.

NNX FIFTEEN

- APRIL 9 The 2009 WNBA Draft presented by adidas takes place at the NBA Entertainment studios in Secaucus, NJ. Angel McCoughtry, Kristi Toliver and Marissa Coleman were selected as the top three overall picks.
- MAY 13 WNBA Live Access, a new feature on WNBA.com that pro vides fans with free access to more than 200 live game Webcasts, is launched and allows fans around the world to access live game Webcasts on individual team Web sites.
- JUNE 1 The Phoenix Mercury announces a groundbreaking marquee partnership with LifeLock to launch the first-ever branded jersey in WNBA or NBA history. The LifeLock name will appear on the front of Phoenix Mercury player jerseys and on warm-up suits through the 2011 season.
- JUNE 5 The Los Angeles Sparks reach an agreement with the Farmer's Insurance Group of Companies to become the sec ond team to secure a marquee partnership and wear brand ed jerseys. The Farmer's Insurance Group of Companies name and logo will appear on player jerseys.
- JUNE 14 Raymond is named the recipient of the 2009 Dawn Staley Community Leadership Award.
- JULY 17 Sue Bird of the Seattle Storm reaches the 3,000-point plateau, becoming just the third player in league history to score 3,000 points and hand out 1,000 career assists (Shannon Johnson and Vickie Johnson).
- JULY 29 Cokie Roberts, political commentator for ABC News, senior news analyst for NPR News, and bestselling author, is hon ored as the recipient of the 2009 WNBA Inspiration Award. Roberts served as the keynote speaker at the WNBA Inspiring Women Luncheon in Chicago.
- AUG. 10 Lisa Leslie of the Los Angeles Sparks becomes the first play er in WNBA history to record 6,000 career points.
- AUG. 15 Lauren Jackson of the Seattle Storm scores her 5,000th point against the Atlanta Dream, becoming the youngest and fastest player in league history to reach the milestone. Jackson joins Lisa Leslie, Tina Thompson and Katie Smith as the WNBAis 5,000 point scorers.
- **SEPT. 5** Diana Taurasi of the Phoenix Mercury scores her 4,000th point, eclipsing Lauren Jackson as the youngest and fastest player in league history to reach the milestone. Taurasi accomplishes the feat in 197 games.

- SEPT. 26 Lisa Leslie tallies 22 points and 9 rebounds in the final game of her WNBA career as the Los Angeles Sparks are defeated by the Phoenix Mercury in the Western Conference Finals. Leslie had previously announced that 2009 would be her final season, and retires as the all-time WNBA leader in points (6.263) and rebounds (3.307).
- SEPT. 29 The Mercury's Diana Taurasi wins the WNBA Most Valuable Player Award presented by Kia Motors, marking the first MVP honor of her professional career. Taurasi tallied 20.4 points per game and recorded 20+ points in 20 games in 2009.
- OCT. 9 The Phoenix Mercury defeats the Indiana Fever to clinch the WNBA Championship for the second time in three years. Finals MVP Diana Taurasi, Cappie Pondexter and Penny Taylor led the Mercury and held off a late rally by the tenacious Indiana Fever for a 94-86 victory in the deciding Game 5. The 2009 WNBA Finals also featured three sellouts plus the high est total attendance figure (82,018) in WNBA Finals history. Overall, average attendance for the 2009 WNBA Playoffs increased 18.5% over 2008 (9,979 vs. 8,420).
- OCT. 20 The Detroit Shock relocates to Tulsa, Oklahoma under the own ership of Bill Cameron, David Box and Tulsa Pro Hoops, LLC. Nolan Richardson is named the team's general manager and head coach.
- **0CT. 29** Kathy Betty becomes managing partner of the Atlanta Dream after the investment group Dream Too, LLC purchases the team from Terwilliger.
- NOV. 5 The Minnesota Lynx win the ninth annual WNBA Draft Lottery And earned the top pick in the 2010 WNBA Draft. Minnesota had 428 chances out of 1,000 to receive the first overall selection by virtue of owning New York's combinations (261) in addition to its own (167).
- **NOV. 20** The Maloof Family announces that they will no longer operate the Sacramento Monarchs.
- DEC. 4 The WNBA Competition Committee and Board of Governors approves the expanded use of instant replay by game officials in the following situations: 1.) To determine at any point during the game whether a 24-second shot clock violation occurred prior to the release of a successful field goal attempt or prior to a foul being committed and 2.) To determine during the last minute of regulation play and the last minute of any overtime period which player last touched the ball prior to it going out-of-bounds or whether the ball was Last touched simultaneously by two opponents.
- DEC. 14 The WNBA holds a Dispersal Draft of the Sacramento Monarchs players. The New York Liberty selected Nicole Powell with the first pick while the Minnesota Lynx chose Rebekkah Brunson second and the Connecticut Sun took DeMya Walker with the third selection. The Chicago Sky selected Courtney Paris and the San Antonio Silver Stars took Laura Harper to round out the top five picks. Teams drafted in inverse order of their recular-season finish in 2009.

#### 2010 ———

JAN. 23 The Tulsa franchise unveils their team name, logo and col ors. The Tulsa Shock's color scheme will consist of black, red and gold.

MINNESOTA LYNX

- APRIL 8 The 2010 WNBA Draft presented by adidas takes place at the NBA Entertainment studios in Secaucus, NJ. Tina Charles, Monica Wright, Kelsey Griffin, Epiphanny Prince and Jayne Appel were selected as the top five overall picks.
- MAY 15 The newly relocated Shock complete with new ownership, a new head coach in Nolan Richardson, new colors and a new logo - tipoff their first game in Tulsa, Oklahoma.
- AUG. 8 Tina Thompson surpasses Lisa Leslie's WNBA career scoring mark of 6,263, making her the highest scoring player in league history.
- AUG. 13 Phoenix's Tangela Smith plays in her 411th career game, breaking Vickie Johnsonís previous record for most career games played.
- AUG. 15 In a game against Indiana, rookie Tina Charles of the Connecticut Sun sets WNBA single-season records for most double-doubles and total rebounds in a single season.
- SEPT. 7 Atlanta's Angel McCoughtry scores a WNBA Playoffs record 42 points in Game Two of the Eastern Conference Finals, a 105-93 vic tory over the New York Liberty. In that same game, New York's Cappie Pondexter tallies 36 points. Their combined total of 78 points set a WNBA record for most total points by two players in the same post-season game.
- SEPT. 16 The Seattle Storm won the 2010 WNBA championship by defeat ing the Atlanta Dream 87-84 in Game 3 of the WNBA Finals in Atlanta's Philips Arena. The Storm swept the Dream 3-0 in the best-of-five series and Seattle center Lauren Jackson, the league's regular season MVP, was named MVP of The Finals. It is the Storm's second championship and first since 2004.
- **DEC. 3** Donna Orender steps down as WNBA President to launch her own marketing, media and strategy company.

#### 2011 -

FEB. 28 As part of WNBA Live - Manchester 2011 - a new, multiyear partnership between the Manchester (Eng.) City Council and the NBA, WNBA and USA Basketball - it is announced that the Atlanta Dream will participate in the first WNBA game to be played in Europe. The game is set for May 29, 2011 vs. Standard Life Team GB (Great Britain's national team) at Manchester Evening News Arena. The partnership will promote women in sport and encourage participation in team sports. MAR. 3 At a press conference at the AT&T Center in San Antonio, the WNBA announces that the Silver Stars will host the 2011 All-Star Game for the first time in franchise history. The contest, set for Saturday, July 23, is to be the second WNBA All-Star Game played in a Western Conference venue and the first since the 2000 game was held in Phoenix.

**MEDIA GUIDE** 

- MAR. 8 In honor of Women's History Month and International Women's Day, the WNBA officially announced plans to celebrate its 15th season. Among those would be the selection of the Top 15 Players and the Top 15 Moments in league history. Key among other planned celebrations would be a nationally televised game (ESPN2) in which the New York Liberty would visit the Los Angeles Sparks on June 21, fifteen years to the date of the league/s inaugural game in 1997 featuring those same two teams.
- MAR. 28 Sheryl Swoopes, 40, returns to the WNBA, signing to play with the Tulsa Shock after a two-year hiatus. An inaugu ral member of the WNBA and a member of the league's All- Decade Team selected in 2006, Swoopes resume includes four WNBA championships as a member of the Houston Comets (1997-2000), three league MVP awards (2000, 2002, 2005) and three Defensive Player of the Year honors (2000, 2002, 2003).
- APR. 7 The Washington Mystics sign a marquee partnership with Inova Health System, becoming the fifth WNBA team to have such a partnership. Players will wear Inova Hospital Systemis name and logo on the front of their home and away jerseys during the 2011 WNBA season.
- APR. 7 The WNBA and partner adidas unveiled new uniforms for all 12 teams featuring Revolution 30 technology and womenis basketball specific TECHFIT base layers.
- APR. 11 The WNBA becomes the first professional sports league to conduct its annual Draft at ESPN headquarters in Bristol, Conn. The Minnesota Lynx made Maya Moore the top overall selection of the 2011 WNBA Draft pre sented by adidas. Australian native Elizabeth Cambage, selected second by the Tulsa Shock, and Courtney Vandersloot, tapped third by the Chicago Sky, rounded out the top three picks.
- APR. 21 Laurel J. Richie, a veteran of more than three decades in consumer marketing, corporate branding, public rela-
- tions and corporate management, is appointed President of the WNBA, NBA Commissioner David Stern announced. Laurel leaves her post as Senior Vice President and Chief Marketing Officer for Girl Scouts of the USA to join the WNBA.

# MINNESOIALYNX MEDIA GUIDE LEAGUE MILESTONES

JULY 23 In honor of the WNBA's 15th season, the league unveiled its "Top 15 Players of All Time" during a halftime ceremony live on ABC at the 2011 WNBA All-Star Game presented by adidas. With consideration given to on-court performance and ability, leadership, sportsmanship, and community service, as well as to contributions to team success and women's basketball, voting was conducted by fans, select national and WNBA-market media, and by current players and coaches. The players named were: Sue Bird, Tamika Catchings, Cynthia Cooper, Yolanda Griffith, Becky Hammon, Lauren Jackson, Lisa Leslie, Ticha Penicheiro, Cappie Pondexter, Katie Smith, Dawn Staley, Sheryl Swoopes, Diana Taurasi, Tina Thompson, and Teresa Weatherspoon.

NX FIFTER

- AUG. 9 In a road game at the Phoenix Mercury, Minnesota Lynx all-stars Lindsav Whalen and Seimone Augustus become the 35th and 36th players to to surpass the 3,000-point mark for their respective careers, but the first pair of teammates to eclipse the mark in the same game. In the process, Augustus also tied the Mercury's Diana Taurasi as the fastest player in WNBA history to reach 3,000 (151 games).
- AUG. 22 The WNBA and Boost Mobile, an industry leader in nocontract wireless service, announced a landmark multiyear marketing partnership that made Boost Mobile the first league-wide marguee partner of the WNBA. As part of the deal, the Boost Mobile brand logo was subsequently featured on the front of the game jerseys of 10 of the WNBA's 12 teams. It marked the first time the WNBA had a league partner with jersey branding for multiple teams throughout the season other than adidas, the league's official outfitter.
- OCT. 2 Despite falling to the host Minnesota Lynx in Game 1 of the WNBA Finals. Atlanta Dream forward Angel McCoughtry set Finals records for points in a guarter (19 in the third), points in a half (27 in the second), and consecutive points (14 from late in the first half into the third quarter).
- OCT. 5 The Atlanta Dream's Angel McCoughtry surpasses the WNBA Finals record (set by her in 2010) for most points in a single game with 38 in a loss to the host Minnesota l vnx
- OCT. 7 In a celebration of its 15th season, the WNBA and partner Boost Mobile unveiled the Top 15 Moments in league history as voted by fans. The top moment was Teresa Weatherspoon's half-court shot at the buzzer to win Game 2 of the 1999 WNBA Finals for the New York Liberty and send that series to a decisive third game. Ranking second was the WNBA's first ever game (NY Liberty at LA Sparks, June 21, 1997); third was Sparks' center Lisa

Leslie throwing down the first dunk in WNBA history in the first half of a game vs. the Miami Sol.

OCT. 7 The Minnesota Lynx captured their first WNBA title with a 73-67 win over the Atlanta Dream. Lynx guard/forward Seimone Augustus was named Finals MVP after leading the Lynx to a sweep in the best-of-five series. Augustus posted 22 points and seven assists in Game 1 and had a franchise-playoff record 36 points in Game 2, including 15 in the fourth quarter.

#### 2012 -

- APR. 16 The 2012 WNBA Draft presented by Boost Mobile takes place at ESPN headquarters in Bristol, CT, marking the second straight year that the draft was held on the campus of the league's broadcast partner. Stanford's Nnemkadi Ogwumike (Sparks), Tennessee's Shekinna Stricklen (Storm), Notre Dame's Devereaux Peters (Lynx), Tennessee's Glory Johnson (Shock), and Miami's Shenise Johnson (Silver Stars) are the top five picks.
- JUNE 3 Angel McCoughtry of the Atlanta Dream sets the WNBA's single-game mark for most successful free throws without a miss, going 17-for-17 vs. Chicago.
- JUNE 15 With a win over Phoenix on June 15, the defending champion Minnesota Lynx set a WNBA record for the best start to a season, going 10-0 out of the gate before being upended by Seattle.
- JUNE 16 Already the WNBA's career steals leader, Tamika Catchings also took over the top spot in league history for career free throws made when she hit six of eight from the charity stripe against Chicago.
- JUNE 17 Connecticut's Tina Charles, with 23 points and 22 rebounds at Atlanta, became the first player in WNBA history to log three 20-20 games in a career.

#### JULY 14 - AUG. 15

- The WNBA temporarily stops play to give players the opportunity to compete in the 2012 Olympic Games in London. The U.S. Olympic Women's Basketball Team comprised of 12 WNBA players - defeated France in the gold medal game. The win gave the United States women their fifth consecutive Olympic gold medal and, dating back to the bronze medal game in 1992, stretched the team's winning streak to 41 games.
- AUG. 28 A put-back basket against San Antonio by Minnesota Lynx center McWilliams-Franklin, moved the 14-year veteran and six-time All-Star into first place on the WNBA's career list for offensive rebounds, surpassing the 1.049 of Yolanda Griffith.

- SEPT. 18 Already the WNBA's all-time leading scorer, Tina Thompson (Seattle) became the first player in the history of the league to surpass 7,000 career points with her jump shot at the 9:03 mark of the second quarter of the Storm's victory over visiting Chicago at KeyArena. The milestone capped a season in which Thompson also became the first WNBA player to top 15,000 minutes played and 2.450 field goals made.
- SEPT. 22 Temeka Johnson of the Tulsa Shock finished the regular season with the league's best single-season mark in history for three-point FG percentage (.531, 34 of 64). On the same day, Ticha Penicheiro of the Chicago Sky plays the final game of her career and, with two assists, increases her WNBA career record to 2.599.
- SEPT. 26 The WNBA Draft Lottery (to determine the order of selection of the 2013 WNBA Draft) was held for the first time at ESPN's studios in Bristol, Conn., live during the 6 p.m. ET edition of SportsCenter. The Phoenix Mercury ultimately won the top pick, followed in succession by the Chicago Sky, Tulsa Shock, and Washington Mystics.
- OCT. 21 Indiana defeated the defending champion Minnesota Lynx 3-games-to-1, giving the Fever its first WNBA championship in franchise history. Following Game 4, an 87-78 home win at Indianapolis' Bankers Life Fieldhouse. Indiana forward Tamika Catchings was named MVP of the WNBA Finals presented by Boost Mobile. Catchings, a three-time Olympic gold medalist and the league's 2011 MVP, averaged 22.3 points, 6 rebounds, and 2 steals during the Finals.
- DEC. 13 Following the league's Board of Governor's Meeting, the WNBA announces it will implement new rules regarding flopping and defensive three-seconds, while also extending the three-point line from 20 feet, 6 1/4 inches to 22 feet, 1 3/4 inches, consistent with the distance inherent in all FIBA competitions. The rules will go into effect beginning with the 2013 season.

#### 2013

MAR. 28 The WNBA and ESPN announce an extension of their partnership for another six years, paying the way for WNBA games to be televised on ABC, ESPN, and ESPN2 through 2022. The announcement, made by John Skipper, President of ESPN. Inc. and Co-Chairman of the Disney Media Networks, and Laurel J. Richie, WNBA President, extends the WNBA's television relationship with ESPN to 26 years. With the deal, up to 30 live games will be televised on ABC, ESPN or ESPN2 each season, including exclusive telecasts of the WNBA Finals presented by Boost Mobile.

- MAR. 28 On the same day as the WNBA and ESPN announce an extension of their partnership, the league also introduced a new brand identity. The refreshed identity reflects how far the level of play has come in 16 years as stronger. more agile players have made the game more competitive. The cornerstone of the new WNBA visual identity is a more modern "Logowoman" -- the player silhouette within the logo -- that better embodies the athleticism and diversity of current WNBA players while leveraging the distinctive orange-and-oatmeal color scheme of the league's iconic game ball.
- **APR. 15** For the first time in the WNBA's 17 seasons, the league's Draft is televised live in primetime. The 2013 WNBA Draft presented by State Farm takes place for the third straight year at ESPN headquarters in Bristol, Conn., this time airing live at 8 p.m. ET on ESPN2. One of the most anticipated draft classes in league history is led by the "3 to See" -- Brittney Griner of Baylor, Elena Delle Donne of Delaware, and Notre Dame's Skylar Diggins. The Phoenix Mercury select Griner with the No. 1 overall pick; the Chicago Sky then take Delle Donne with the No. 2 selection, and the Tulsa Shock claim Diggins third.

## ALL-TIME WNBA AWARD WINNERS

#### WNBA MVP Award

NX FIFTEE

1997	Cynthia Cooper	Hou
1998	Cynthia Cooper	Hou
1999	Yolanda Griffith	Saci
2000	Sheryl Swoopes	Hou
2001	Lisa Leslie	Los
2002	Sheryl Swoopes	Hou
2003	Lauren Jackson	Sea
2004	Lisa Leslie	Los
2005	Sheryl Swoopes	Hou
2006	Lisa Leslie	Los
2007	Lauren Jackson	Sea
2008	Candace Parker	Los
2009	Diana Taurasi	Pho
2010	Lauren Jackson	Seat
2011	Tamika Catchings	India
2012	Tina Charles	Con

iston Comets iston Comets ramento Monarchs ston Comets Angles Sparks ston Comets ttle Storm Angeles Sparks iston Comets Angeles Sparks ttle Storm Angeles Sparks enix Mercury ttle Storm iana Fever necticut Sun

#### **Defensive Player of the Year**

1997 Teresa Weatherspoon New York Liberty 1998 Teresa Weatherspoon New York Liberty 1999 Yolanda Griffith Sacramento Monarchs 2000 Sheryl Swoopes Houston Comets 2001 Debbie Black Miami Sol 2002 Sheryl Swoopes Houston Comets 2003 Sheryl Swoopes Houston Comets 2004 Lisa Leslie Los Angeles Sparks 2005 Tamika Catchings Indiana Fever 2006 Tamika Catchings Indiana Fever 2007 Lauren Jackson Seattle Storm 2008 Lisa Leslie Los Angeles Sparks 2009 Tamika Catchings Indiana Fever 2010 Tamika Catchings Indiana Fever 2011 Sylvia Fowles Chicago Sky Indiana Fever 2012 Tamika Catchings

#### WNBA Rookie of the Year

1998	Tracy Reid	Charlotte Sting
1999	Chamique Holdsclaw	Washington Mystics
2000	BETTY LENNOX	MINNESOTA LYNX
2001	Jackie Stiles	Portland Fire
2002	Tamicka Catchings	Indiana Fever
2003	Cheryl Ford	Detroit Shock
2004	Diana Taurasi	Phoenix Mercury
2005	Temeka Johnson	Washington Mystics
~~~~	OFILIANUE AUXOUNTUR	ANNINE OOTA LIVNIV
2006	SEIMONE AUGUSTUS	MINNESUIA LYNX
	Armintie Price	Chicago Sky
2007		
2007 2008	Armintie Price	Chicago Sky
2007 2008 2009	Armintie Price Candace Parker	Chicago Sky Los Angeles Sparks
2007 2008 2009	Armintie Price Candace Parker Angel McCoughtry Tina Charles	Chicago Sky Los Angeles Sparks Atlanta Dream
2007 2008 2009 2010 <b>2011</b>	Armintie Price Candace Parker Angel McCoughtry Tina Charles	Chicago Sky Los Angeles Sparks Atlanta Dream Connecticut Sun

#### WNBA Most Improved Player

2000	Tari Phillips	New York Liberty
2001	Janeth Arcain	Houston Comets
2002	Coco Miller	Washington Mystics
2003	Michelle Snow	Houston Comets
2004	Wendy Palmer	Connecticut Sun
	Kelly Miller	Indiana Fever
2005	Nicole Powell	Sacramento Monarchs
2006	Erin Buescher	Sacramento Monarchs
2007	Janel McCarville	New York Liberty
2008	Ebony Hoffman	Indiana Fever
2009	Crystal Langhorne	Washington Mystics
2010	Leilani Mitchell	New York Liberty
2011	Kia Vaughn	New York Liberty
2012	Kristi Toliver	Los Angeles Sparks

**MEDIA GUIDE** 

#### WNBA Coach of the Year

1997	Van Chancellor	Houston Comets
1998	Van Chancellor	Houston Comets
1999	Van Chancellor	Houston Comets
2000	Michael Cooper	Los Angeles Sparks
2001	Dan Hughes	Cleveland Rockers
2002	Marianne Stanley	Washington Mystics
2003	Bill Laimbeer	Detroit Shock
2004	SUZIE MCCONNELL SERIO	) MINNESOTA LYNX
2005	John Whisenant	Sacramento Monarchs
2006	Mike Thibault	Connecticut Sun
2007	Dan Hughes	San Antonio Silver Stars
2008	Mike Thibault	Connecticut Sun
2009	Marynell Meadors	Atlanta Dream
2010	Brian Agler	Seattle Storm
2011	CHERYL REEVE	MINNESOTA LYNX
2012	Carol Ross	Los Angeles Sparks

#### **Kim Perrot Sportsmanship Award**

1997 Haixia Zheng Los Angles Sparks 1998 Suzie McConnell Serio **Cleveland Rockers** 1999 Dawn Stalev Charlotte Sting 2000 Suzie McConnell Serio **Cleveland Rockers** 2001 Sue Wicks New York Liberty 2002 Jennifer Gillom Phoenix Mercurv Sacramento Monarchs 2003 Edna Campbell 2004 TERESA EDWARDS MINNESOTA LYNX 2005 Tai McWilliams-Franklin Connecticut Sun 2006 Dawn Staley Houston Comets 2007 Tully Bevilagua Indiana Fever 2008 Vickie Johnson San Antonio Silver Stars 2009 Kara Lawson Sacramento Monarchs 2010 Tamika Catchings Indiana Fever 2011 Sue Bird Seattle Storm Ruth Rilev San Antonio Silver Stars 2012 Kara Lawson Connecticut Sun

#### WNBA Newcomer of the Year

1998 Suzie McConnell Serio 1999 Yolanda Griffith

Cleveland Rockers Sacramento Monarchs

MINNESOJALY

#### WNBA Sixth Woman of the Year

		Plenette Pierson CANDICE WIGGINS	Detroit Shock MINNESOTA LYNX
200	o	CANDICE WIGGINS	WINNESUIA LINA
200	9	DeWanna Bonner	Phoenix Mercury
201	0	DeWanna Bonner	Phoenix Mercury
201	1	DeWanna Bonner	Phoenix Mercury
201	2	Renee Montgomery	Connecticut Sun

AUGUSTUS BRUNSON HARRIS JARRY McCARVILLE L. MOORE M. MOORE PETERS RODGERS WHALEN WRIGHT ADDITIONAL RIGHTS

## ALL-TIME WNBA AWARD WINNERS

#### **All-WNBA First Teams**

199	8		G Deanna Nolan Detroit Shock	
F	Tina Thompson	Houston Comets	2006 F Lauren Jackson Seattle Storm	
F C	Sheryl Swoopes Jennifer Gillom	Houston Comets Phoenix Mercury	F Tamika Catchings Indiana Fever	
G	Suzie McConnell Serio	Cleveland Rockers	C Lisa Leslie Los Angeles Sparks	
G	Cynthia Cooper	Houston Comets	G Katie Douglas Connecticut Sun	
ŭ	ojnana ocopor		G Diana Taurasi Phoenix Mercury	
199			0007	
F	Sheryl Swoopes	Houston Comets	2007 F Diana Taurasi Phoenix Mercury	
F C	Natalie Williams Yolanda Griffith	Utah Starzz Sacramento Monarchs	F Penny Taylor Phoenix Mercury	
G	Cynthia Cooper	Houston Comets	C Lauren Jackson Seattle Storm	
G	Ticha Penicheiro	Sacramento Monarchs	G Becky Hammon San Antonio Silver Sta	rs
u			G Deanna Nolan Detroit Shock	
200				
F	Sheryl Swoopes	Houston Comets	2008 F Candace Parker Los Angeles Sparks	
F	Natalie Williams Lisa Leslie	Utah Starzz	F Candace Parker Los Angeles Sparks F Sophia Young San Antonio Silver Sta	ro
C G	Cynthia Cooper	Los Angeles Sparks Houston Comets	C Lisa Leslie Los Angeles Sparks	15
G	Ticha Penicheiro	Sacramento Monarchs	G Diana Taurasi Phoenix Mercury	
u			G Lindsay Whalen Connecticut Sun	
200				
F	KATIE SMITH	MINNESOTA LYNX	2009	
F	Natalie Williams	Utah Starzz	F Diana Taurasi Phoenix Mercury F Tamika Catchings Indiana Fever	
C G	Lisa Leslie Janeth Arcain	Los Angeles Sparks Houston Comets	C Lauren Jackson Seattle Storm	
G	Merlakia Jones	Cleveland Rockers	G Becky Hammon San Antonio Silver Sta	rs
u	Wenakia Julies		G Cappie Pondexter Phoenix Mercury	
	2			
200	2			
F	Sheryl Swoopes	Houston Comets	2010	
F F	Sheryl Swoopes Tamicka Catchings	Indiana Fever	F Lauren Jackson Seattle Storm	
F F C	Sheryl Swoopes Tamicka Catchings Lisa Leslie	Indiana Fever Los Angeles	FLauren JacksonSeattle StormFTamika CatchingsIndiana Fever	
F F C G	Sheryl Swoopes Tamicka Catchings Lisa Leslie Sue Bird	Indiana Fever Los Angeles Seattle Storm	F Lauren Jackson Seattle Storm F Tamika Catchings Indiana Fever C Sylvia Fowles Chicago Sky	
F F C	Sheryl Swoopes Tamicka Catchings Lisa Leslie	Indiana Fever Los Angeles	FLauren JacksonSeattle StormFTamika CatchingsIndiana Fever	
F F C G	Sheryl Swoopes Tamicka Catchings Lisa Leslie Sue Bird Mwadi Mabika	Indiana Fever Los Angeles Seattle Storm	F         Lauren Jackson         Seattle Storm           F         Tamika Catchings         Indiana Fever           C         Sylvia Fowles         Chicago Sky           G         Cappie Pondexter         New York Liberty           G         Diana Taurasi         Phoenix Mercury	
F F G G 200 F	Sheryl Swoopes Tamicka Catchings Lisa Leslie Sue Bird Mwadi Mabika 3 Lauren Jackson	Indiana Fever Los Angeles Seattle Storm Los Angeles Sparks Seattle Storm	F     Lauren Jackson     Seattle Storm       F     Tamika Catchings     Indiana Fever       C     Sylvia Fowles     Chicago Sky       G     Cappie Pondexter     New York Liberty       G     Diana Taurasi     Phoenix Mercury	
F F G G 200 F F	Sheryl Swoopes Tamicka Catchings Lisa Leslie Sue Bird Mwadi Mabika 3 Lauren Jackson Tamika Catchings	Indiana Fever Los Angeles Seattle Storm Los Angeles Sparks Seattle Storm Indiana Fever	F     Lauren Jackson     Seattle Storm       F     Tamika Catchings     Indiana Fever       C     Sylvia Fowles     Chicago Sky       G     Cappie Pondexter     New York Liberty       G     Diana Taurasi     Phoenix Mercury       2011     F     Tamika Catchings     Indiana Fever	
F F C G G 7 00 F F C	Sheryl Swoopes Tamicka Catchings Lisa Leslie Sue Bird Mwadi Mabika 3 Lauren Jackson Tamika Catchings Lisa Leslie	Indiana Fever Los Angeles Seattle Storm Los Angeles Sparks Seattle Storm Indiana Fever Los Angeles Sparks	F       Lauren Jackson       Seattle Storm         F       Tamika Catchings       Indiana Fever         C       Sylvia Fowles       Chicago Sky         G       Cappie Pondexter       New York Liberty         G       Diana Taurasi       Phoenix Mercury         2011       F       Tamika Catchings       Indiana Fever         F       Angel McCoughtry       Atlanta Dream	
F F G G G F F C G	Sheryl Swoopes Tamicka Catchings Lisa Leslie Sue Bird Mwadi Mabika 3 Lauren Jackson Tamika Catchings Lisa Leslie Sue Bird	Indiana Fever Los Angeles Seattle Storm Los Angeles Sparks Seattle Storm Indiana Fever Los Angeles Sparks Seattle Storm	F       Lauren Jackson       Seattle Storm         F       Tamika Catchings       Indiana Fever         C       Sylvia Fowles       Chicago Sky         G       Cappie Pondexter       New York Liberty         G       Diana Taurasi       Phoenix Mercury         2011       F       Tamika Catchings         F       Angel McCoughtry       Atlanta Dream         C       Tina Charles       Connecticut Sun	
F F C G G 7 00 F F C	Sheryl Swoopes Tamicka Catchings Lisa Leslie Sue Bird Mwadi Mabika 3 Lauren Jackson Tamika Catchings Lisa Leslie	Indiana Fever Los Angeles Seattle Storm Los Angeles Sparks Seattle Storm Indiana Fever Los Angeles Sparks	F       Lauren Jackson       Seattle Storm         F       Tamika Catchings       Indiana Fever         C       Sylvia Fowles       Chicago Sky         G       Cappie Pondexter       New York Liberty         G       Diana Taurasi       Phoenix Mercury         2011       F       Tamika Catchings         F       Angel McCoughtry       Atlanta Dream         C       Tian Charles       Connecticut Sun         G       Diana Taurasi       Phoenix Mercury	
F F G G G F F C G	Sheryl Swoopes Tamicka Catchings Lisa Leslie Sue Bird Mwadi Mabika 3 Lauren Jackson Tamika Catchings Lisa Leslie Sue Bird KATIE SMITH	Indiana Fever Los Angeles Seattle Storm Los Angeles Sparks Seattle Storm Indiana Fever Los Angeles Sparks Seattle Storm	F       Lauren Jackson       Seattle Storm         F       Tamika Catchings       Indiana Fever         C       Sylvia Fowles       Chicago Sky         G       Cappie Pondexter       New York Liberty         G       Diana Taurasi       Phoenix Mercury         2011       F       Tamika Catchings       Indiana Fever         F       Angel McCoughtry       Atlanta Dream       Connecticut Sun         G       Diana Taurasi       Phoenix Mercury         G       Diana Taurasi       Phoenix Mercury         G       Diana Taurasi       Phoenix Mercury         G       LINDSAY WHALEN       MINNESOTA LYNX	
F F C G G F F C G G <b>200</b> F F C C G F F	Sheryl Swoopes Tamicka Catchings Lisa Leslie Sue Bird Mwadi Mabika 3 Lauren Jackson Tamika Catchings Lisa Leslie Sue Bird KATIE SMITH	Indiana Fever Los Angeles Seattle Storm Los Angeles Sparks Seattle Storm Indiana Fever Los Angeles Sparks Seattle Storm	F       Lauren Jackson       Seattle Storm         F       Tamika Catchings       Indiana Fever         C       Sylvia Fowles       Chicago Sky         G       Cappie Pondexter       New York Liberty         Ø       Diana Taurasi       Phoenix Mercury         2011       F       Tamika Catchings         F       Angel McCoughtry       Atlanta Dream         C       Tina Charles       Connecticut Sun         G       Diana Taurasi       Phoenix Mercury         G       LINDSAY WHALEN       MINNESOTA LYNX         2012       2012       Consecticut Sun	
F F C G G F F C G G <b>200</b> F F F	Sheryl Swoopes Tamicka Catchings Lisa Leslie Sue Bird Mwadi Mabika 3 Lauren Jackson Tamika Catchings Lisa Leslie Sue Bird KATIE SMITH 4 Lauren Jackson Tina Thompson	Indiana Fever Los Angeles Seattle Storm Los Angeles Sparks Seattle Storm Indiana Fever Los Angeles Sparks Seattle Storm <b>MINNESOTA LYNX</b> Seattle Storm Houston Comets	F       Lauren Jackson       Seattle Storm         F       Tamika Catchings       Indiana Fever         C       Sylvia Fowles       Chicago Sky         G       Cappie Pondexter       New York Liberty         G       Diana Taurasi       Phoenix Mercury         2011       Indiana Fever         F       Angel McCoughtry       Atlanta Dream         C       Tina Charles       Connecticut Sun         G       Diana Taurasi       Phoenix Mercury         G       LINDSAY WHALEN       MINNESOTA LYNX         2012       F       Candace Parker       Los Angeles Sparks	
F C G G F F C G G <b>200</b> F F C C	Sheryl Swoopes Tamicka Catchings Lisa Leslie Sue Bird Mwadi Mabika 3 Lauren Jackson Tamika Catchings Lisa Leslie Sue Bird KATIE SMITH 4 Lauren Jackson Tina Thompson Lisa Leslie	Indiana Fever Los Angeles Seattle Storm Los Angeles Sparks Seattle Storm Indiana Fever Los Angeles Sparks Seattle Storm MINNESOTA LYNX Seattle Storm Houston Comets Los Angeles Sparks	F       Lauren Jackson       Seattle Storm         F       Tamika Catchings       Indiana Fever         C       Sylvia Fowles       Chicago Sky         G       Cappie Pondexter       New York Liberty         G       Diana Taurasi       Phoenix Mercury         2011       Indiana Fever       C         F       Angel McCoughtry       Atlanta Dream         C       Tina Charles       Connecticut Sun         G       Diana Taurasi       Phoenix Mercury         G       LINDSAY WHALEN       MINNESOTA LYNX         2012       F       Candace Parker       Los Angeles Sparks         F       Tamika Catchings       Indiana Fever	
F F C G G G F F C G G F F C G G F F C G G	Sheryl Swoopes Tamicka Catchings Lisa Leslie Sue Bird Mwadi Mabika 3 Lauren Jackson Tamika Catchings Lisa Leslie Sue Bird KATIE SMITH 4 Lauren Jackson Tina Thompson Lisa Leslie Sue Bird Sue Bird	Indiana Fever Los Angeles Seattle Storm Los Angeles Sparks Seattle Storm Indiana Fever Los Angeles Sparks Seattle Storm <b>MINNESOTA LYNX</b> Seattle Storm Houston Comets Los Angeles Sparks Seattle Storm	F       Lauren Jackson       Seattle Storm         F       Tamika Catchings       Indiana Fever         C       Sylvia Fowles       Chicago Sky         G       Cappie Pondexter       New York Liberty         G       Diana Taurasi       Phoenix Mercury         2011       E       Tamika Catchings         F       Tamika Catchings       Indiana Fever         F       Angel McCoughtry       Atlanta Dream         C       Tina Charles       Connecticut Sun         G       Diana Taurasi       Phoenix Mercury         G       LinDSAY WHALEN       MINNESOTA LYNX         2012       F       Candace Parker       Los Angeles Sparks         F       Tamika Catchings       Indiana Fever         C       Tina Charles       Connecticut Sun	
F C G G F F C G G <b>200</b> F F C C	Sheryl Swoopes Tamicka Catchings Lisa Leslie Sue Bird Mwadi Mabika 3 Lauren Jackson Tamika Catchings Lisa Leslie Sue Bird KATIE SMITH 4 Lauren Jackson Tina Thompson Lisa Leslie	Indiana Fever Los Angeles Seattle Storm Los Angeles Sparks Seattle Storm Indiana Fever Los Angeles Sparks Seattle Storm MINNESOTA LYNX Seattle Storm Houston Comets Los Angeles Sparks	F       Lauren Jackson       Seattle Storm         F       Tamika Catchings       Indiana Fever         C       Sylvia Fowles       Chicago Sky         G       Cappie Pondexter       New York Liberty         G       Diana Taurasi       Phoenix Mercury         2011       Indiana Fever       C         F       Angel McCoughtry       Atlanta Dream         C       Tina Charles       Connecticut Sun         G       Diana Taurasi       Phoenix Mercury         G       LINDSAY WHALEN       MINNESOTA LYNX         2012       F       Candace Parker       Los Angeles Sparks         F       Tamika Catchings       Indiana Fever	
F F C G G G F F C G G F F C G G F F C G G	Sheryl Swoopes Tamicka Catchings Lisa Leslie Sue Bird Mwadi Mabika 3 Lauren Jackson Tamika Catchings Lisa Leslie Sue Bird KATIE SMITH 4 Lauren Jackson Tina Thompson Lisa Leslie Sue Bird Diana Taurasi	Indiana Fever Los Angeles Seattle Storm Los Angeles Sparks Seattle Storm Indiana Fever Los Angeles Sparks Seattle Storm <b>MINNESOTA LYNX</b> Seattle Storm Houston Comets Los Angeles Sparks Seattle Storm	F       Lauren Jackson       Seattle Storm         F       Tamika Catchings       Indiana Fever         C       Sylvia Fowles       Chicago Sky         G       Cappie Pondexter       New York Liberty         G       Diana Taurasi       Phoenix Mercury         2011       F       Tamika Catchings       Indiana Fever         F       Angel McCoughtry       Atlanta Dream       Connecticut Sun         G       Diana Taurasi       Phoenix Mercury         G       Diana Taurasi       Phoenix Mercury         G       Diana Taurasi       Phoenix Mercury         G       LINDSAY WHALEN       MINNESOTA LYNX         2012       F       Candace Parker       Los Angeles Sparks         F       Tamika Catchings       Indiana Fever         C       Tina Charles       Connecticut Sun         G       Capie Pondexter       New York Liberty	
F F C G G F F C G G G C G G C G G C C G G F F C C G F F C C G G F F C C G G G F F C G G G F F F C G G G F F F C G G G G	Sheryl Swoopes Tamicka Catchings Lisa Leslie Sue Bird Mwadi Mabika 3 Lauren Jackson Tamika Catchings Lisa Leslie Sue Bird KATIE SMITH 4 Lauren Jackson Tina Thompson Lisa Leslie Sue Bird Diana Taurasi 5 Lauren Jackson	Indiana Fever Los Angeles Seattle Storm Los Angeles Sparks Seattle Storm Indiana Fever Los Angeles Sparks Seattle Storm MINNESOTA LYNX Seattle Storm Houston Comets Los Angeles Sparks Seattle Storm Phoenix Mercury Seattle Storm	F       Lauren Jackson       Seattle Storm         F       Tamika Catchings       Indiana Fever         C       Sylvia Fowles       Chicago Sky         G       Cappie Pondexter       New York Liberty         G       Diana Taurasi       Phoenix Mercury         2011       F       Tamika Catchings       Indiana Fever         F       Angel McCoughtry       Atlanta Dream       Connecticut Sun         G       Diana Taurasi       Phoenix Mercury         G       Diana Taurasi       Phoenix Mercury         G       Diana Taurasi       Phoenix Mercury         G       LINDSAY WHALEN       MINNESOTA LYNX         2012       F       Candace Parker       Los Angeles Sparks         F       Tamika Catchings       Indiana Fever         C       Tina Charles       Connecticut Sun         G       Capie Pondexter       New York Liberty	
F F C G G G F F C C G G F F C G G F F C G F F C G F F C G G F F C G G F F C G G G F F F C G G F F F C G G F F F C G G G F F F C G G F F F C G G G G	Sheryl Swoopes Tamicka Catchings Lisa Leslie Sue Bird Mwadi Mabika 3 Lauren Jackson Tamika Catchings Lisa Leslie Sue Bird KATIE SMITH 4 Lauren Jackson Tina Thompson Lisa Leslie Sue Bird Diana Taurasi 5 Lauren Jackson Sheryl Swoopes	Indiana Fever Los Angeles Seattle Storm Los Angeles Sparks Seattle Storm Indiana Fever Los Angeles Sparks Seattle Storm MINNESOTA LYNX Seattle Storm Houston Comets Los Angeles Sparks Seattle Storm Phoenix Mercury Seattle Storm Houston Comets	F       Lauren Jackson       Seattle Storm         F       Tamika Catchings       Indiana Fever         C       Sylvia Fowles       Chicago Sky         G       Cappie Pondexter       New York Liberty         G       Diana Taurasi       Phoenix Mercury         2011       F       Tamika Catchings       Indiana Fever         F       Angel McCoughtry       Atlanta Dream       Connecticut Sun         G       Diana Taurasi       Phoenix Mercury         G       Diana Taurasi       Phoenix Mercury         G       Diana Taurasi       Phoenix Mercury         G       LINDSAY WHALEN       MINNESOTA LYNX         2012       F       Candace Parker       Los Angeles Sparks         F       Tamika Catchings       Indiana Fever         C       Tina Charles       Connecticut Sun         G       Capie Pondexter       New York Liberty	
F F C G G G F F C G G G F F C G G F F C C G G F F C C G G F F C C G G F F C C G G G F F C C G G F F C C G G G F F C C G G G F F F C C G G G G	Sheryl Swoopes Tamicka Catchings Lisa Leslie Sue Bird Mwadi Mabika 3 Lauren Jackson Tamika Catchings Lisa Leslie Sue Bird KATIE SMITH 4 Lauren Jackson Tina Thompson Lisa Leslie Sue Bird Diana Taurasi 5 Lauren Jackson Sheryl Swoopes Yolanda Griffith	Indiana Fever Los Angeles Seattle Storm Los Angeles Sparks Seattle Storm Indiana Fever Los Angeles Sparks Seattle Storm HINNESOTA LYNX Seattle Storm Phoesix Mercury Seattle Storm Phoesix Mercury	F       Lauren Jackson       Seattle Storm         F       Tamika Catchings       Indiana Fever         C       Sylvia Fowles       Chicago Sky         G       Cappie Pondexter       New York Liberty         G       Diana Taurasi       Phoenix Mercury         2011       F       Tamika Catchings       Indiana Fever         F       Angel McCoughtry       Atlanta Dream       Connecticut Sun         G       Diana Taurasi       Phoenix Mercury         G       Diana Taurasi       Phoenix Mercury         G       Diana Taurasi       Phoenix Mercury         G       LINDSAY WHALEN       MINNESOTA LYNX         2012       F       Candace Parker       Los Angeles Sparks         F       Tamika Catchings       Indiana Fever         C       Tina Charles       Connecticut Sun         G       Capie Pondexter       New York Liberty	
F F C G G G F F C C G G F F C G G F F C G F F C G F F C G G F F C G G F F C G G G F F F C G G F F F C G G F F F C G G G F F F C G G F F F C G G G G	Sheryl Swoopes Tamicka Catchings Lisa Leslie Sue Bird Mwadi Mabika 3 Lauren Jackson Tamika Catchings Lisa Leslie Sue Bird KATIE SMITH 4 Lauren Jackson Tina Thompson Lisa Leslie Sue Bird Diana Taurasi 5 Lauren Jackson Sheryl Swoopes	Indiana Fever Los Angeles Seattle Storm Los Angeles Sparks Seattle Storm Indiana Fever Los Angeles Sparks Seattle Storm MINNESOTA LYNX Seattle Storm Houston Comets Los Angeles Sparks Seattle Storm Phoenix Mercury Seattle Storm Houston Comets	F       Lauren Jackson       Seattle Storm         F       Tamika Catchings       Indiana Fever         C       Sylvia Fowles       Chicago Sky         G       Cappie Pondexter       New York Liberty         G       Diana Taurasi       Phoenix Mercury         2011       F       Tamika Catchings       Indiana Fever         F       Angel McCoughtry       Atlanta Dream       Connecticut Sun         G       Diana Taurasi       Phoenix Mercury         G       Diana Taurasi       Phoenix Mercury         G       Diana Taurasi       Phoenix Mercury         G       LINDSAY WHALEN       MINNESOTA LYNX         2012       F       Candace Parker       Los Angeles Sparks         F       Tamika Catchings       Indiana Fever         C       Tina Charles       Connecticut Sun         G       Capie Pondexter       New York Liberty	

#### **All-WNBA Second Teams**

			G	Diana Taurasi	Phoenix Mercury
199	8		u		Theoria wordary
F F G G	Eva Nemcova Cindy Brown Lisa Leslie Teresa Weatherspoon Andrea Stinson	Cleveland Rockers Detroit Shock Los Angeles Sparks New York Liberty Charlotte Sting	200 F F C G G	6 Cheryl Ford Sheryl Swoopes Taj McWilliams-Franklin Alana Beard SEIMONE AUGUSTUS	Detroit Shock Houston Comets Connecticut Sun Washington Mystics MINNESOTA LYNX
199	-				
F F G G	Chamique Holdsclaw Tina Thompson Lisa Leslie Teresa Weatherspoon Shannon Johnson	Washington Mystics Houston Comets Los Angles Sparks New York Liberty Orlando Miracle	200 F F C G G	7 Tamika Catchings Sophia Young Tina Thompson Katie Douglas <b>SEIMONE AUGUSTUS</b>	Indiana Fever San Antonio Silver Stars Houston Comets Connecticut Sun MINNESOTA LYNX
200					
<b>F</b> F C G G <b>G</b>	KATIE SMITH Tina Thompson Yolanda Griffith Teresa Weatherspoon Shannon Johnson BETTY LENNOX	MINNESOTA LYNX Houston Comets Sacramento Monarchs New York Liberty Orlando Miracle MINNESOTA LYNX	200 F F C G G	8 Asjha Jones Deanna Nolan Lauren Jackson Becky Hammon Sue Bird	Connecticut Sun Detroit Shock Seattle Storm San Antonio Silver Stars Seattle Storm
200	1		200	n	
F F C G G	Tina Thompson Chamique Holdsclaw Yolanda Griffith Ticha Penicheiro Tamecka Dixon	Houston Comets Washington Mystics Sacramento Monarchs Sacramento Monarchs Los Angeles Sparks	F F C G G	Candace Parker Sophia Young Lisa Leslie Katie Douglas Deanna Nolan	Los Angeles Sparks San Antonio Silver Stars Los Angeles Sparks Indiana Fever Detroit Shock
200	2		201	n	
F F C G	Tina Thompson Chamique Holdsclaw Tari Phillips Shannon Johnson <b>KATIE SMITH</b>	Houston Comets Washington Mystics New York Liberty Orlando Miracle MINNESOTA LYNX	F F C G G	Crystal Langhorne Angel McCoughtry Tina Charles Sue Bird Katie Douglas	Washington Mystics Atlanta Dream Connecticut Sun Seattle Storm Indiana Fever
200	3		201	1	
F F C G G	Sheryl Swoopes Swin Cash Cheryl Ford Nikki Teasley Deanna Nolan	Houston Comets Detroit Shock Detroit Shock Los Angeles Sparks Detroit Shock	F F C G G	Penny Taylor <b>SEIMONE AUGUSTUS</b> Sylvia Fowles Sue Bird Cappie Pondexter	Phoenix Mercury MINNESOTA LYNX Chicago Sky Seattle Storm New York Liberty
200	4		201	2	
F F C G G	Tamika Catchings Swin Cash Yolanda Griffith Nikki Teasley Nykesha Sales	Indiana Fever Detroit Shock Sacramento Monarchs Los Angeles Sparks Connecticut Sun	F F C G G	MAYA MOORE Sophia Young Sylvia Fowles Kristi Toliver LINDSAY WHALEN	MINNESOTA LYNX San Antonio Silvers Stars Chicago Sky Los Angeles Sparks MINNESOTA LYNX
200	5				
F F C	Tamika Catchings Taj McWilliams-Franklin Lisa Leslie	Indiana Fever Connecticut Sun Los Angeles Sparks			

New York Liberty

MINNESOJALY

AUGUSTUS BRUNSON HARRIS JARRY McCARVILLE L. MOORE M. MOORE PETERS RODGERS WHALEN WRIGHT ADDITIONAL RIGHTS

SCHEDULE / TABLE OF CONTENTS / 2013 ROSTER / PLAYERS / ADMINISTRATION / MEDIA / 2012 SEASON / 2012 PLAYOFFS / HISTORY / RECORDS / PLAYOFFS / PRESEASON / OPPONENTS / WNBA / COMMUNITY

G Becky Hammon

**MEDIA GUIDE** 

## **ALL-TIME WNBA LEADERS**

INTS FIELD GOALS	
7009	1. Tina Thompson
6263	2. Lisa Leslie
6244	<ol><li>Lauren Jackson</li></ol>
6007	4. Tangela Smith
5766	5. Taj McWilliams-Franklin
5575	6. Katie Smith
5535	<ol><li>DeLisha Milton-Jones</li></ol>
5203	8. Tamika Catchings
5082	9. Sheryl Swoopes
5048	10. Chamique Holdsclaw
	6263 6244 6007 5766 5575 5535 5203 5082

NNX FIFTER

LD GOALS MADE	
ina Thompson	2476
isa Leslie	2332
auren Jackson	2090
angela Smith	2059
aj McWilliams-Franklin	1985

1977

1937

1845 1828

1825

**3-POINT FIELD GOAL %** 

#### FIELD GOAL % (400 or more FGM)

828/1405 869/1531
869/1531
548/998
847/1581
726/1363

FREE THROWS MADE		
1. Tamika Catchings	1573	
1. Lisa Leslie	1477	
3. Katie Smith	1412	
4. Lauren Jackson	1391	
5. Tina Thompson	1369	
6. Diana Taurasi	1255	
7. Yolanda Griffith	1232	
8. Swin Cash	1226	
9. Becky Hammon	1147	
10. DeLisha Milton-Jones	1026	

MINNESOTA

FREE THROW %
(200 or more FTM)

1. Eva Nemcova	.897	227/253
2. Becky Hammon	.894	1147/1283
3. Nicole Powell	.888.	411/463
4. Kristi Toliver	.887	251/283
5. Kara Lawson	.884	487/551
6. Cynthia Cooper	.871	758/870
7. Sue Bird	.867	620/715
8. Janeth Arcain	.867	580/669
9. Penny Taylor	.865	899/1039

**MEDIA GUIDE** 

#### **3-POINT FIELD GOALS**

		(100 or more atte	mots)	
1. Katie Smith	878	(		
2. Becky Hammon	782	1. Jennifer Azi	.458	158/3
3. Tina Thompson	688	2. Jeanette Pohlen	.442	61/1
4. Diana Taurasi	680	3. Laurie Koehn	.430	105/2
5. Katie Douglas	656	4. Cathy Joens	.418	46/1
6. Sue Bird	600	4. Sidney Spencer	.418	122/2
7. Nicole Powell	529	6. Kristen Rasmusser	ı.415	59/1
8. Kara Lawson	507	7. Kristi Toliver	.412	197/4
9. Tamika Catchings	503	8. Sandy Brondello	.410	114/2
10. Lauren Jackson	436	9. Shanna Zolman	.408	199/4
		10. Leilani Mitchell	.407	201/4

#### REBOUNDS 1.

REBOUNDS		ASSISTS
1. Lisa Leslie	3307	1. Ticha Pen
2. Taj McWilliams-Franklin	3013	2. Sue Bird
3. Tina Thompson	2872	3. Becky Ha
4. Tamika Catchings	2625	4. Lindsay V
5. Lauren Jackson	2447	5. Shannon
6. Yolanda Griffith	2444	6. Teresa We
7. DeLisha Milton-Jones	2383	7. Dawn Sta
8. Tangela Smith	2335	8. Tamika C
9. Michelle Snow	2316	9. Vickie Joł
10. Margo Dydek	2143	10. Katie Smi

1. Ticha Penicheiro	2599
2. Sue Bird	1935
<ol><li>Becky Hammon</li></ol>	1572
<ol> <li>Lindsay Whalen</li> </ol>	1525
5. Shannon Johnson	1424
6. Teresa Weatherspoon	1338
7. Dawn Staley	1337
8. Tamika Catchings	1254
9. Vickie Johnson	1205
10. Katie Smith	1197

BLOCKED SHOTS		MINUTES		STEALS		
	1. Margo Dydek	877	1. Tina Thompson	15112	1. Tamika Catchings	845
	2. Lisa Leslie	822	2. Katie Smith	14821	2. Ticha Penicheiro	764
	<ol><li>Lauren Jackson</li></ol>	586	<ol><li>Taj McWilliams-Franklin</li></ol>	13546	3. Sheryl Swoopes	657
	4. Tangela Smith	557	4. DeLisha Milton-Jones	13270	4. Katie Douglas	586
	5. Tammy Sutton-Brown	555	5. Ticha Penicheiro	12797	5. DeLisha Milton-Jones	584
	6. Ruth Riley	501	6. Tangela Smith	12735	6. Taj McWilliams-Franklin	580
	7. Taj McWilliams-Franklin	443	7. Vickie Johnson	12435	7. Tully Bevilaqua	573
	8. Michelle Snow	378	8. Becky Hammon	11747	8. Yolanda Griffith	529
	9. Tina Thompson	350	9. Sue Bird	11635	9. Sue Bird	497
	10. Yolanda Griffith	323	10. Lisa Leslie	11634	10. Shannon Johnson	494

## **PLAYOFF FORMAT & HISTORY**

## SUNBA PLAYOFFS 2013 ( Const)

The top four teams from each conference will qualify for the 2013 WNBA Playoffs, presented by Boost Mobile. Teams in each conference will be seeded one through four based on record. The first two rounds of the 2013 WNBA Playoffs are a best-of-three series, while the 2013 WNBA Finals is a best-of-five series. The team with the better regular-season record will have home court advantage in each round of the playoffs. The WNBA uses a 1-2 format in the first two rounds, in which the team with the better record plays on the road for Game 1 and returns home for Games 2 and 3. In the first round of the WNBA Playoffs, each conference's regular-season champion (#1 seed) will meet the conference's fourth-place team (#4 seed). The conference's second-place team (#2 seed) will meet the conference's third-place team (#3 seed). The winners of the first-round series advance to the Eastern Conference and Western Conference Finals, with the two conference champions squaring off in the WNBA Finals. In the WNBA Finals, the higher seed plays at home in games 1, 2 and 5. The first round of the playoffs begin Thursday, Sept. 19, 2013.



#### WNBA Champions

Year	Winning Team	Coach	Losing Team	Coach	Series
1997	Houston Comets	Van Chancellor	New York Liberty	Nancy Darsch	1-0
1998	Houston Comets	Van Chancellor	Phoenix Mercury	Cheryl Miller	2-1
1999	Houston Comets	Van Chancellor	New York Liberty	Richie Adubato	2-1
2000	Houston Comets	Van Chancellor	New York Liberty	Richie Adubato	2-0
2001	Los Angeles Sparks	Michael Cooper	Charlotte Sting	Anne Donovan	2-0
2002	Los Angeles Sparks	Michael Cooper	New York Liberty	Richie Adubato	2-0
2003	Detroit Shock	Bill Laimbeer	Los Angeles Sparks	Michael Cooper	2-1
2004	Seattle Storm	Anne Donovan	Connecticut Sun	Mike Thibault	2-1
2005	Sacramento Monarchs	John Whisenant	Connecticut Sun	Mike Thibault	3-1
2006	Detroit Shock	Bill Laimbeer	Sacramento Monarchs	John Whisenant	3-2
2007	Phoenix Mercury	Paul Westhead	Detroit Shock	Bill Laimbeer	3-2
2008	Detroit Shock	Bill Laimbeer	San Antonio Silver Stars	Dan Hughes	3-0
2009	Phoenix Mercury	Cory Gaines	Indiana Fever	Lin Dunn	3-2
2010	Seattle Storm	Brian Agler	Atlanta Dream	Marynell Meadors	3-0
2011	MINNESOTA LYNX	CHERYL REEVE	Atlanta Dream	Marynell Meadors	3-0
2012	Indiana Fever	Lin Dunn	MINNESOTA LYNX	CHERYL REEVE	1-3

FSOTA

**MEDIA GUIDE** 

#### Conference Winners (Regular Season) -

con cicico (incganai o casoni)						
East	W-L	West	W-L			
Houston	18-10	Phoenix	16-12			
Cleveland	20-10	Houston	27-3			
New York	18-14	Houston	26-6			
New York	20-12	Los Angeles	28-4			
Cleveland	22-10	Los Angeles	28-4			
New York	18-14	Los Angeles	25-7			
Detroit	25-9	Los Angeles	24-10			
Connecticut	18-16	Los Angeles	25-9			
Connecticut	26-8	Sacramento	25-9			
Connecticut	26-8	Los Angeles	25-9			
Detroit	24-10	Phoenix	23-11			
Detroit		San Antonio				
Indiana	22-12	Phoenix	23-11			
Washington	22-12	Seattle	28-6			
Connecticut	25-9	MINNESOTA	27-7			
	East Houston Cleveland New York New York Detroit Connecticut Connecticut Detroit Detroit Detroit Indiana Washington Indiana	Houston         18-10           Cleveland         20-10           New York         18-14           New York         20-12           Cleveland         22-10           New York         18-14           Detroit         25-9           Connecticut         18-16           Connecticut         26-8           Connecticut         26-8           Detroit         22-12           Indiana         22-12           Indiana         21-13	EastW-LWestHouston18-10PhoenixCleveland20-10HoustonNew York18-14HoustonNew York20-12Los AngelesCleveland22-10Los AngelesCleveland22-10Los AngelesDetroit25-9Los AngelesConnecticut18-16Los AngelesConnecticut26-8SacramentoConnecticut26-8Los AngelesDetroit22-12San AntonioIndiana22-12SeattleIndiana21-13MINNESOTA	East         W-L         West         W-L           Houston         18-10         Phoenix         16-12           Cleveland         20-10         Houston         27-3           New York         18-14         Houston         26-6           New York         18-14         Houston         26-6           New York         20-12         Los Angeles         28-4           Cleveland         22-10         Los Angeles         28-4           New York         18-14         Los Angeles         28-4           New York         18-14         Los Angeles         25-7           Detroit         25-9         Los Angeles         25-9           Connecticut         18-16         Los Angeles         25-9           Connecticut         26-8         Sacramento         25-9           Connecticut         26-8         Los Angeles         25-9           Connecticut         26-8         Los Angeles         25-9           Connecticut         26-8         Los Angeles         23-11           Detroit         22-12         San Antonio         24-10           Indiana         22-12         Seattle         28-6           Indiana <td< td=""></td<>		

#### All Time Regular Season Records (sorted by winning percentage)

-													
	TEAM	W	L	PCT	TEAM	W	L	PCT	TEAM	w	L	PCT	
	Houston Comets	224	132	.629	Phoenix Mercury	256	270	.487	Charlotte Sting^^	143	179	.444	
	Connecticut Sun	206	134	.606	Miami Sol^	48	48	.500	Washington Mystics	191	307	.384	
	Los Angeles Sparks	318	208	.605	Cleveland Rockers#	108	112	.491	Portland Fire##	37	59	.385	
	Indiana Fever	232	204	.532	Atlanta Dream	80	90	.471	Chicago Sky	89	149	.374	
	Seattle Storm	230	203	.532	MINNESOTA LYNX	219	247	.470	Tulsa Shock	18	84	.177	
	Detroit Shock***	210	186	.530	Orlando Miracle*	60	68	.469	* Orlando relocated to C	onnectic	ut on 1/2	8/03	
	New York Liberty	279	248	.529	Utah Starzz**	87	99	.468	** Utah relocated to San	Antonio d	n 12/5/0		
	Sacramento Monarch	1s224	200	.528	San Antonio Silver St	ars153	187	.450	*** Detroit relocated to Tu # Cleveland folded on 9. ## Portland folded on 12.	19/03	/20/09		

Miami folded on 11/27/02

AUGUSTUS BRUNSON HARRIS JARRY McCARVILLE L. MOORE M. MOORE PETERS RODGERS WHALEN WRIGHT ADDITIONAL RIGHTS

153

## **2013 WNBA DRAFT**

#### **FIRST ROUND**

No.	Team	Player
1.	Phoenix	Brittney Griner
2.	Chicago	Elena Delle Donne
3.	Tulsa	Skylar Diggins
4.	Washington	Tayler Hill
5.	New York	Kelsey Bone
6.	Seattle	Tianna Hawkins
7.	New York	Toni Young
8.	San Antonio	Kayla Alexander
9.	Indiana	Layshia Clarendon
10.	Los Angeles	A'dia Mathies
11.	Connecticut	Kelly Faris
12.	Minnesota	Lindsey Moore

College/From
Baylor
Tennessee
Notre Dame
Ohio State
Texas A&M
Maryland
Oklahoma State
Syracuse
California
Kentucky
Connecticut
Nebraska

**THIRD ROUND** 

Pos.

С

G

G/F G

#### **SECOND ROUND -**

No. Team	Player	Pos.	College/From
13. Atlanta	Alex Bentley	G	Penn State
14. Minnesota	Ta'Shauna Rodgers	G	Georgetown
15. New York	Kamiko Williams	G	Tennessee
16. San Antonio	Davellyn Whyte	G	Arizona
17. Washington	Nadirah McKenith	G	St. John's
18. Seattle	Chelsea Poppens	F	Iowa State
19. Washington	Emma Meesseman	С	Belgium
20. San Antonio	Diandra Tchatchouang	F	France
21. Indiana	Jasmine Hassell	F	Georgia
22. Los Angeles	Brittany Chambers	G	Kansas State
23. Connecticut	Anna Prins	С	Iowa State
24. Minnesota	Janeesa Jeffery	G	Colorado

MINNESOTAL





No. Team	Player	Pos.	College/From
25. Washington	Shenneika Smith	G	St. John's
26. Phoenix	Nikki Greene	F	Penn State
27. New York	Olcay Cakir	G	Turkey
28. Chicago	Brooklyn Pope	F	Baylor
29. Tulsa	Angel Goodrich	G	Kansas
30. Seattle	Jasmine James	G	Georgia
31. Atlanta	Anne Marie Armstrong	G	Georgia
32. San Antonio	Whitney Hand	G	Oklahoma
33. Indiana	Jennifer George	F	Florida
34. Los Angeles	Alina lagupova	F	Ukraine
35. Connecticut	Andrea Smith	G	South Florida
36. Minnesota	Waltiea Rolle	С	North Carolina





**MEDIA GUIDE** 

SCHEDULE / TABLE OF CONTENTS / 2013 ROSTER / PLAYERS / ADMINISTRATION / MEDIA / 2012 SEASON / 2012 PLAYOFFS / HISTORY / RECORDS / PLAYOFFS / PRESEASON / OPPONENTS / WNBA / COMMUNITY

## **WNBA COMMUNITY RELATIONS**



#### **WNBA CARES**

Through WNBA Cares, the WNBA is deeply committed to creating programs that improve the quality of life for all people with a special emphasis on programs that inspire youth and promote education, health and wellness and youth and family development.

WNBA Cares goal alignment focuses on Philanthropy, Service, Legacy and Inspiring Women. Since WNBA Cares launched, the league, players and teams have:

• **PHILANTHROPHY:** Donated more than \$11 million to charity, with more than \$3.5 million raised in the fight against breast cancer

- SERVICE: More than 525,000 hours of hands-on service
- LEGACY: More than 40 places where kids and families can live, learn or play

• **INSPIRATION:** 27 current and former WNBA coaches and players have traveled to 27 countries across five continents as sport ambassadors inspiring youth and promoting health and wellness through basketball.

#### WNBA CARES WEEK

To promote the tip off of the season, the league and teams will partner with community and marketing partners to host community and fan engagement events that highlight our commitment to the community. WNBA Cares Week will take place from May 17 - 23.



#### WNBA FIT

The NBA/WNBA FIT platform is the league's comprehensive health and wellness program that encourages physical activity and healthy living for children and families. Through programs such as Dribble to Stop Diabetes, Jamba Juice FIT Clinics and Coke Live Positively, the NBA/WNBA informs, engages and educates its fans in healthy living practices.



#### BREAST HEALTH AWARENESS

MEDIA GUIDE

The WNBA Breast Health Awareness program focuses on generating awareness and educating women about breast cancer in addition to raising funds for the initiative. This season, WNBA Breast Health Awareness Week will take place from August 18-August 24.

#### WNBA GREEN

The WNBA is committed to a long-term environmental plan through the implementation of sustainable business practices and procedures that decrease the league's carbon footprint and contribute to a clean, healthy environment. The WNBA Green Game will take place during the June 25 game between the Phoenix Mercury and San Antonio Silver Stars.

## MINNESOTA LYNX MEDIA GUIDE

ROCKY

-

Following the team's annual Catwalk for a Cure in 2012, the entire Lynx team put together a dance routine to surprise fans.

The second

AUGUSTUS BRUNSON HARRIS JARRY McCARVILLE L. MOORE M. MOORE PETERS RODGERS WHALEN WRIGHT ADDITIONAL RIGHTS

SCHEDULE / TABLE OF CONTENTS 2013 ROSTER / PLAYERS / ADMINISTRATION / MEDIA / 2012 SEASON / 2012 PLAYOFFS / HISTORY / RECORDS PLAYOFFS , PRESEASON / OPPONENTS / WNBA / COMMUNITY

Synux FIFTEEN

1999

COMMUNITY

2013

MINNESOTA LYNY

## MINNESOTALYNX MEDIA GUIDE

## IN THE COMMUNITY



The Minnesota Lynx Foundation supports breast cancer research and support programs in the state of Minnesota.





On Thursday, August 29, the Minnesota Lynx will host the fifth annual Catwalk for a Cure at Mall of America to spread awareness about breast cancer and raise money for support programs. The event includes a fashion show where Lynx players and coaches are the models. They will be wearing clothes from stores in the mall and will have the opportunity to show their personal style. The Lynx will also host a silent auction and program. All proceeds from this event benefit the Lynx Foundation.



# MEDIA GUIDE

## IN THE COMMUNITY




As part of the WNBA's FIT platform, Minnesota Lynx players and coaches host events and clinics throughout the season to encourage children and their families to stay active and live a healthy lifestyle. They also talk about the importance of staying in school and working as a team.









The Lynx Breast Health Awareness initiative focuses on generating awareness and education women about breast cancer and raising funds for the Lynx foundation. During the Sunday, August 24 game against the Indiana Fever, the players will wear pink jerseys to bring awareness to the cause.

# MEDIA GUIDE

## IN THE COMMUNITY





As part of the WNBA's Inspiring Women platform, each year the Minnesota Lynx celebrate women in the state who inspire, motivate and encourage others through personal and professional leadership. During the 2013 season, the Lynx will honor one woman per month, beginning in June. Each winner receives a team-autographed basketball and recognition on LynxBasketball.com in hopes their story will inspire others.





The Minnesota Lynx Read to Achieve program is a yearround literacy program to help students and kids develop a life-long love for reading. Reaching an estimated 50 million children per year, Read to Achieve is the most extensive education outreach program in the history of professional sports. During the season, Lynx players host reading timeouts throughout the Twin Cities area.





The Minnesota Lynx Tickets for Kids program donates game tickets to over 300 charitable organizations, including nonprofit agencies, schools and shelters throughout the state of Minnesota. Overall, the Lynx donate 6,000+ tickets as a part of the program throughout the season. Corporate sponsors, season ticket members and other Lynx supporters donate unused tickets, which are distributed to those who may not have otherwise been able to enjoy a Lynx game in person. Ticket donations must be received 72 hours prior to the game date.