

i) WNBA

SKY TABLE OF CONTENTS

GENERAL INFORMATION

Spotters Chart	3
2012 Season Schedule	4
Sky General Info/Training Facility	5
Allstate Arena	6
2012 Season Roster	7
In-Game Entertainment	8
Sky in the Community	9
Sky Cares	10
WNBA Cares	11

FRONT OFFICE

Chicago Sky Directory	13
Michael Alter	14
Margaret Stender	15
Adam Fox	16
Front Office	17
Front Office	17

COACHES & TRAINERS

Pokey Chatman	19
Jeff House	20
Christie Sides	21
Natalie Meckstroth	22
Ann Crosby	22
Team Physicians	23

2012 CHICAGO SKY TEAM

The Players

25-45

2011 REGULAR SEASON REVIEW

Regular Season Stats	47	
Season Notes	47	
2011 & 2012 Transactions	48	
Game by Game Results	49	
Game by Game Stats	50	
Individual & Team Highs	51	
Sky Individual Highs-Team Highs & Lows	52	
Opponent Individual Highs-		
Team Highs & Lows	53	
Game Leaders	54	
Game by Game Stats Individual & Team Highs Sky Individual Highs-Team Highs & Lows Opponent Individual Highs- Team Highs & Lows	50 51 52	

SKY HISTORY

Franchise Firsts	56
Draft History	57
Honor Roll/All-Time Records	58
Leaders by Year	59-60
All-Time Transactions	61-62
2010 Stats	63
2010 Game by Game Results	64
2009 Stats	65
2009 Game by Game Results	66
2008 Stats	67
2008 Game by Game Results	68
2007 Stats	69
2007 Game by Game Results	70
2006 Stats	71
2006 Game by Game Results	72
WNBA History	73-76

2011 WNBA REVIEW

Regular Season	78
Individual Leaders	79
Team/Opponent Stats	80
Team/Opponent Stats/Game	81
Playoffs	82

THE OPPONENTS

Atlanta	84-85
Connecticut	86-87
Indiana	88-89
Los Angeles	90-91
Minnesota	92-93
New York	94-95
Phoenix	96-97
San Antonio	98-99
Seattle	100-101
Tulsa	102-103
Washington	104-106

MEDIA/WNBA INFORMATION

Sky Broadcast Team	107
Chicago Sky Media Outlets	108
WNBA Directory/PR Contacts	109
2012 WNBA Officiating Staff	110

GENERAL INFORMATION

SPOTTERS CHART 2012 SEASON SCHEDULE SKY GENERAL INFO/TRAINING FACILITY ALLSTATE ARENA 2012 PRESEASON ROSTER IN-GAME ENTERTAINMENT SKY IN THE COMMUNITY SKY CARES WNBA CARES

SPOTTERS CHART



SWIN CASH #8 Forward



SYLVIA FOWLES #34 Center



MURPHY #7 Guard



TICHA **PENICHEIRO #21** Guard



SONJA PETROVIC #5 Forward



EPIPHANNY PRINCE #10 Guard



RUTH RILEY #00 Center



CAROLYN **SWORDS #30** Center



COURTNEY VANDERSLOOT #22 Guard



LE'COE WILLINGHAM #43 Forward



TAMERA YOUNG #1 Forward





2012 Chicago Sky Media Guide

2012 SKY SEASON SCHEDULE

JUNE 2012 Μ W WAS 7:30PM eATL 6PM TUL 7:30PM 14 12 15 eNY 3PM SEA 7PM eIND 6PM 18 19 20 21 22 eMIN 11:30AM 25 26 IND PHO 7:30PM 11:30AM

MAY 2012



JULY 2012

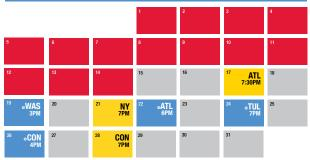
24

Μ



S

AUGUST 2012



W

Т

SEPTEMBER 2012





SKY GENERAL INFORMATION

SKY OFFICE ADDRESS

5500 W. Howard Street Skokie, IL 60077 Telephone: 312-828-9550 Website: www.chicagosky.net

SKY TRAINING FACILITY

Sachs Recreation Center

TEAM COLORS

Sky Blue, Yellow and White



TELEVISION

Comcast CN100

PA ANNOUNCER

Ray Clay

TV PLAY-BY-PLAY:

Brent Stover

TV COLOR:

Patricia Babcock McGraw

SKY TICKET INFO:

312-994-5978 or 866-SKY-WNBA

2012 KEY SKY DATES

WNBA Draft	April 16
Training Camp Start	April 29
Media Day	May 7
Pre-Season Games Start	May 5
Last Date for Pre-Season Games	May 15
Final Roster Cut-Down	May 17
Opening Day	May 19
Sky Home Opener	May 25
Olympic Break	July 14
Second Half Schedule Starts A	ugust 16
End of Regular Season Septe	mber 23
Playoffs Begin Septe	mber 27
Last Possible Finals Date Oc	tober 24

SKY TRAINING FACILITY

Sachs Recreation Center, facility of the Deerfield Park District, is a 100,000-square-foot community fitness center that was fully renovated in 2009. It boasts such amenities as basketball courts, tennis courts, weight rooms, a four-lane 160-meter track with elevated turns, lap pool, whirlpool, sauna, and spacious locker rooms. Open to the public, Sachs Recreation Center is located at 455 Lake-Cook Road, just west of Waukegan Road in Deerfield, Illinois.

ALLSTATE ARENA FACTS

- >> 6920 Mannheim Rd, Rosemont, IL 60018
- >> 2nd highest concert ticket sale venue in the US, with more than 1.5 million visitors and 150 events annually
- >> Ranked #12 venue worldwide based on ticket sales
- >> World-class professionalism, cleanliness, service and quality
- Received \$30 million facelift beginning in 1999
- Home of the Chicago Sky, Chicago Rush, Chicago Wolves and DePaul University mens basketball team
- >> Sky seating capacity over 7,000 expandable to 18,500

ALLSTATE ARENA BENEFITS

- » Very accessible, close to CTA Blue Line and major highways
- Plenty of parking with easy access to building
- >> State-of-the-art audio and visual systems, with center-hung screen and scoreboard
- >> Comfortable padded seats, many with cupholders
- » Big, wide, bright concourse, easy access to concessions, restrooms and merchandize outlets
- >> Club and group hospitality options including luxury boxes

COURTSIDE CLUB

Enjoy the Sky's courtside version of a skybox. The Courtside Club seats up to 100 guests to experience some of the most unique sight lines in the arena. Located on the floor right in front of the players' tunnel, guests will be able to mingle and watch the game from high-top tables while they enjoy unlimited food, beer, wine and soda. The Courtside Club is an excellent way to entertain while getting a great view of your favorite Sky players.

SEATING CHART



2012 SKY ROSTER

NUM	PLAYER	POS	HT	WT	DOB	FROM	YEARS
8	Swin Cash	F	6-1	176	09/22/1979	Connecticut	10
34	Sylvia Fowles	С	6-6	208	10/06/1985	Louisiana State	4
7	Eshaya Murphy	G	5-11	161	04/15/1985	USC	5
21	Ticha Penichero	G	5-11	145	09/18/1974	Old Dominican '98/Portugal	14
5	Sonja Petrovic	F	6-1	172	02/18/1989	Serbia	R
10	Epiphanny Prince	G	5-9	164	01/11/1988	Rutgers	2
00	Ruth Riley	С	6-5	198	08/28/1979	Notre Dame	11
30	Carolyn Swords	С	6-6	212	07/19/1989	Boston College	1
22	Courtney Vandersloot	G	5-9	132	02/08/1989	Gonzaga	1
43	Le'Coe Willingham	F	6-0	200	02/10/1981	Auburn	8
1	Tamera Young	F	6-2	172	10/30/1986	James Madison	4

HEAD COACH

Pokey Chatman (College - Louisiana State)

ASSISTANT COACHES

Jeff House (College - Nazareth College) Christie Sides (College - Louisiana Tech)

IN-GAME ENTERTAINMENT



SKY GUY

Born and raised in Chicago, Sky Guy is the team's biggest fan. With five older sisters, all of whom were basketball players, Sky Guy formed a love for women's basketball at an early age. Sky Guy can be seen at every Sky game at Allstate Arena as well as at Sky clinics, girls' basketball tournaments, parades and libraries throughout the Chicagoland area. Sky Guy is always looking to make new friends and meet other Sky fans so say "hi" when you see him.



SKY DRUMLINE presented by Discover Card

The Sky Drumline brings the noise at every Sky home game. Started by Jamie Poindexter seven years ago in his Englewood home as a way to keep busy, the Sky Drumline now performs all over Chicago. His mission is to teach kids to stay in school, stay out of trouble and use their talent. Poindexter's mantra: "When kids get involved in a drumline, it changes their lives."



MCDONALD'S FLY KIDS

The Fly Kids are members of the Chicago Boyz Acrobatic Team, started in 1999 by former circus performer and competitive tumbler, Tim Shaw. Team members learn discipline, respect, hard work, integrity and team work. The Fly Kids' high energy performances feature incredible tumbling, high flying trampoline, and awe-inspiring tricks and stunts inside of twirling jump ropes.



SKY SQUAD

This five-man aerial ensemble amazes fans with extraordinary dunking displays, complete with mid-air passes, flips and twists. Besides performing at Allstate Arena for Chicago Sky games, Sky Guy and the Sky Squad have dunked all over Illinois at sporting events, birthday parties and city festivals. Sky Guy and the Sky Squad will appear at numerous Sky home games in 2012.



FLIGHT CREW

Choreographed by Cathy Core, the creator and coach of the Chicago Bulls' Luvabulls, these amazing dancers all fall between the ages of seven and fourteen. Their unique dance routines will inspire you to get up on your feet and move. The Flight Crew will appear at eight Sky home games in 2012.

SKY ROCKETS

Also choreographed by the Luvabulls' Cathy Core, this junior dance group is comprised of girls aged seven to seventeen. These remarkable girls participated in a special ticket promotion that enabled them to take part in a weekly professional dance program to learn creative dance routines and perform in four Chicago Sky home games. The Sky is proud to provide an opportunity such as this to Chicago's youth and future performers.

BEING ACTIVE IN THE COMMUNITY IS A HIGH PRIORITY FOR THE CHICAGO SKY.

The Sky participates in numerous community projects throughout the year and focuses on building relationships with community groups and organizations. By getting involved in communities throughout the Chicagoland area, the Sky hopes to inspire fans to get involved.

WNBA Fit

WNBA Fit encourages girls and women of all ages to learn more about their bodies and the importance of physical fitness through programs related to health, fitness, nutrition and self-esteem. Programming inspires girls and women to get started on "being fit" through small changes in their daily routine. The content of the program is communicated and delivered through a 'Team' of Spokespeople and National and Local Events. 2012 programming includes Sky players, coaches and staff running instructional basketball clinics throughout the year. A Chicago Sky Cares Fitness Festival will also take place prior to the July 13th game.

The fitness festival plus an in-game experience are designed to show youth age seven to sixteen different ways to get active. The Sky Cares Foundation works with local girl-serving organizations (Girls in theGame, Girls on the Run, GoGirlGo Chicago, Step Up Women's Network, Chicago Park District and the Mayor's Fitness Council as well as Chicago Public Schools) to identify youth from low income areas of Chicago and welcome them into an inspiring community of positive role-model volunteers. During the fitness festival various organizations show the kids how to get moving whether it's playing a sport, dancing or jumping double-dutch. At each station, the kids will watch and participate in demonstrations and interact with instructors, with the goal of helping them make a fitness plan. Following an afternoon at the fitness festival, the kids will participate in the excitement of a Chicago Sky game which affords an unforgettable opportunity for these kids to witness first hand the power and poise of professional female athletes and provides a motivating message of what can be accomplished through dedication, determination and discipline.

WNBA Cares Week of Service

On May 11th the Chicago Sky, its Foundation – Sky Cares, the Chicago Sky Legacy Partners will join Samaritan's Feet to provide one thousand new shoes for children in need in Chicago's Austin community. Dedicated to providing children in need with new athletic shoes and socks, Samaritan's Feet strives to instill both shoe recipients and volunteers with a life changing message of hope and respect for all people.

Anti-Bullying

On June 13th the Sky will host a pre-game antibullying workshop with the Anti-Defamation League. The workshop will focus on how to become an ally when it comes to all forms of bullying.

Breast Health Awareness

For sixteen years, the WNBA Breast Health Awareness program has focused on generating awareness and educating women about breast cancer in addition to raising funds for the initiative. The WNBA and its teams have raised over \$2.5 million to aid in the fight against breast cancer. The Chicago Sky will host it's Breast Health Awareness game on September 20th.

As part of the day's festivities, the Sky players will wear pink uniforms, and the Sky encourages all fans to wear pink in an effort to "pink out" the arena. At the game, breast cancer survivors will be honored guests, and a silent auction will take place where fans will have a chance to bid on the pink game jerseys, numerous sports experiences and autographed memorabilia from teamsand athletes from the Chicagoland area as well as the WNBA.

Get Served By the Sky

During the Olympic Break (Date TBD) the Chicago Sky players, coaches and staff will wait tables and bartend to collect tips to be donated directly to the American Diabetes Association. During this public event Sky fans will have the chance to get autographs and photos, all for a tip. The team will also host a raffle where fans can win unique autographed Sky memorabilia

SKYCARES

HELPING BUILD GIRL'S SELF-ESTEEM AND PROVIDING GIRLS AND YOUNG WOMEN WITH POSITIVE MENTORS.



The Chicago Sky Cares Foundation's mission is to enrich the lives of our community's youth and families by demonstrating the positive impact a professional women's basketball team can make in the community by inspiring greatness through strong, athletic and educated roles models. Sky Cares Foundation is able to actively support the mission through a series of programs and events built around the importance of education, health and fitness.

Over the last few years thousands of 7-18 year old children from diverse ethnic, economic and geographical communities have participated in Sky Cares' events. This year Sky Cares aims to again have a direct and sustainable impact by working collaboratively with local organizations to identify and serve youth from underprivileged Chicagoland areas, with the mission of:

- >> Increasing youths' self esteem and access to positive, strong leaders and mentors
- >> Teaching conflict resolution and proper ways to overcome obstacles
- >> Teaching ways to get active that fit with daily schedules at home, school and life
- >> Teaching how to become confident and positive individuals

WNBA CARES



WNBA CARES LEAGUE & MARKETING PROGRAMS OVERVIEW

Through WNBA Cares, our teams, players and partners are deeply committed to creating programs that improve the quality of life for all people, with a special emphasis on education, youth and family development and health and wellness.



The NBA/WNBA FIT platform is the league's comprehensive health and wellness program that encourages physical activity and healthy living for children and families through grassroots programs and events, and products related to health, fitness, nutrition and self-esteem. In cooperation with well-established health and wellness organizations, NBA/WNBA FIT informs, educates and engages children and families in healthy living practices.



WNBA GREEN

The WNBA is committed to a long-term environmental plan through the implementation of sustainable business practices and procedures that decrease the league's carbon footprint and contribute to a clean, healthy environment. The WNBA Greening Initiative is an innovative program designed to reduce the environmental impact of the league's operations and events.



BREAST HEALTH AWARENESS

The WNBA Breast Health Awareness program focuses on generating awareness and educating women about breast cancer in addition to raising funds for the initiative.



BACARDI GOLD INSPIRING WOMEN SCHOLARSHIP AWARD

The Bacardi Gold Inspiring Women Scholarship Award, in partnership with The Thurgood Marshall College Fund and the Hispanic Scholarship Fund, recognizes young adult leaders from the African American and Hispanic communities who excel in the classroom and demonstrate leadership in their communities.



DRIBBLE TO STOP DIABETES

Launched in January 2011, the American Diabetes Association, Sanofi US, NBA, WNBA and NBA Development League partnered to raise awareness for diabetes and to promote the importance of healthy, active lifestyles, as well as diabetes awareness, prevention and management through a new campaign, Dribble to Stop Diabetes.



VACCINES FOR TEENS

Launched in February 2009, in partnership with the Adolescent Health and Medicine and sanofi Pasteur, Vaccines for Teens is a national multimedia campaign designed to educate teens and their parents about the importance of vaccination against serious, potentially life- threatening diseases.



JAMBA JUICE In partnership with Jamba Juice, WNBA FIT will highlight both companies' commitment to promoting fitness/healthy nutrition through joint promotional activities with WNBA teams.

LIVE POSITIVELY (Callette

COKE LIVE POSITIVELY CLINICS

In partnership with Coke Live Positively campaign, WNBA Cares will host events in key TCCC/WNBA markets, led by WNBA Players or Legends. Last year, WNBA Cares hosted five (5) WNBA FIT Live Positively Clinics in key markets across the country.

FRONT OFFICE

CHICAGO SKY DIRECTORY MICHAEL ALTER MARGARET STENDER ADAM FOX FRONT OFFICE

FRONT OFFICE

Principle Owner - Michael Alter

ADMINISTRATION

Team President/CEO - Adam Fox Human Resources - Amy Klein-Alter

BASKETBALL OPERATIONS

General Manager and Head Coach - Pokey Chatman Assistant Coach - Jeff House Assistant Coach - Christie Sides Strength & Conditioning Coach - Ann Crosby Athletic Trainer - Natalie Meckstroth

MARKETING PARTNERSHIPS

Senior Vice President of Marketing Partnerships - Avery Robbins Vice President of Marketing Partnerships - Rob Popowcer Manager of Marketing Partnerships - Andrew Lieber Client Services Coordinator - Jacklyn Tedesco

COMMUNICATIONS AND OPERATIONS

Vice President of Operations - Michelle Henstock Director of Media Relations - Will Steinberg Manager of Community Relations and Sky Cares Activities - Erika Swilley Mascot Coordinator - Andres Baines Marketing and Events Coordinator - Stephanie Lovingood Creative Director - Ashley Gerou

TICKET SALES

Director of Ticket Operations - James Thompson Director of Ticket Sales and Service - Shelli Anderson Account Executive - Justin Kirk Account Executive - Devon Mitchell Account Executive - Julie Bielawski Account Executive - Eric Seljan Account Executive - Eric Seljan Account Executive & Group Specialist - Shane Cleghorn Account Executive - Bryan Van Den Bosch Account Executive - Jordan Mendelson Account Executive - Tess Mitchell Account Executive - Rueven Fridmar Account Executive - Bryan Van Den Bosch Account Executive - Bryan Van Den Bosch Account Executive - David Nelson

FINANCE

Chief Finance Officer - Rommel Famatid

MICHAEL ALTER

MICHAEL ALTER CHAIRMAN/PRINCIPLE OWNER



Sky owner Michael Alter, a Chicago native with a deep commitment to the city, is dedicated to his franchise and sees it as a way to encourage opportunities for young women in professional athletics. He holds strong beliefs that Chicago is the best sports town in the country, which is a big reason why he decided Chicago needed a WNBA team. Alter's values include hard work, education, excellence and sportsmanship, all characteristics he believes that will lead the Sky to succeed as both an organization and a team. Alter, who was recognized in the Crain's Chicago Business 40 under 40 list in 2000, is the President of Chicago-based The Alter Group, one of the nation's 10 largest commercial real estate developers. Since becoming President in 1995, he has transformed his family's company from a strong, regional office and industrial developer into one of the nation's preeminent privately held full-service real estate companies.

Today, the company has 6,700,000 square feet of space worth \$712,000,000 under development in 25 different markets across the nation, from Washington D.C. to Orange County, CA. Alter has created three new companies under The Alter Group umbrella in the last 7 years -- Alter+Care, EnTrust Realty Advisors and Alter Construction Group -- each of which has become a strong entity in its respective field.

In 1994, Alter founded City Year Chicago, a cutting-edge, non-profit, national-service program which is best known for its signature program, the City Year Youth Service Corps. The goal of the program is to bring together approximately 1,000 people ranging in age from 17-24 from diverse backgrounds and hold them to a full-time commitment of a year of community service, leadership development and civic engagement where they mentor children. During City Year's existence, more than 1 million hours

of service in local communities has been logged. When asked why he thought to bring a WNBA franchise to Chicago, Alter stated, "For me, it was like meeting Ernie Banks or Bill Russell in their prime. I was so impressed, not only by the WNBA players' prowess as athletes but their intelligence, their passion, their dignity and their power to inspire. After meeting these amazing women and learning more about the WNBA, it did not make sense to me that the third largest city in the country, and frankly, in my opinion, the best sports town in the country, did not have a WNBA team."

Alter has a Bachelor of Arts degree in government from Harvard University and a law degree from the University of Chicago. He and his wife Ellen are parents of three children, all of whom are interested in sports and keep their parents very busy. They live in Winnetka, IL.

MARGARET STENDER

MARGARET STENDER CHAIRMAN AND MINORITY OWNER



As the first employee, Margaret Stender served as the founding President and CEO of the Chicago Sky for the first six years of this WNBA franchise. She led the team development from a vision and a dream to a thriving multifaceted professional organization. Margaret has overseen several milestones: a growing passionate fan base, partnerships with many diverse businesses, the venue move to Allstate Arena, a monumental T.V. broadcast schedule, the creation of the Chicago Sky Cares Foundation plus an exceptional athlete roster which includes three WNBA all-stars, one who also plays on Team USA.

"We have been proud to introduce our world-class athletes as exceptional role models," said Stender. "It has been rewarding to showcase strong accomplished women as an inspiration and a force for positive social change."

Margaret experienced corporate success prior to joining the Sky throughout her 22 years in business while holding positions that included: President of the Juice Drinks for PepsiCo, President for Quaker Oats Ready-To-Eat Cereals and Senior VP/GM of Travel Solutions for Rand McNally.

Stender attended the University of Richmond where she was a three sport student athlete and was elected co-captain of the basketball team for three years. She earned a Bachelor of Arts degree in Education and Masters Degree in Business Administration from the University of Virginia.

Margaret, originally from Virginia, resides on the north side of Chicago with her two school-aged children. She serves on the Boards of The Latin School of Chicago and the Girl Scouts of Greater Chicago & Northwest Indiana. She is also a member of The Chicago Network.

ADAM FOX

ADAM FOX PRESIDENT AND CEO



In his second year as President and CEO of the Chicago Sky, Adam Fox oversees team operations in all matters pertaining to the day-to-day functioning of the franchise on the administrative side of the organization.

Adam Fox is the Sky's second Chief Executive Officer since the company's formation in 2005 and brings nearly 20 years of executive sports experience to the top of the Sky front office. He was promoted to the position on October 1, 2010. Fox had joined the team in October 2007 as Chief Operating Officer.

Fox's plans to have the Sky focused on winning basketball games and growing the fan base have had tremendous results. In 2011 the Sky's attendance increased by an impressive 29%, and he intends to further that momentum through ticket sales, sponsorship sales, and creating large-scale awareness.

"We have built a solid foundation here on which to expand," said Fox. "Moving forward our short term goal is to continue to keep the upward trend we have going. Long term it's about making the Sky and women's basketball part of the regular sports fabric in this city and beyond."

Prior to joining the Sky, Fox spent 14 years with the Chicago Wolves of the American Hockey League. During his time with the Wolves, the '02, '00 and '98 AHL Champions, Fox took on a variety of roles including ticket sales, managing merchandise, sponsorships sales, directing game operations and ultimately leading the front office as the Executive Vice President of Business Operations for his final eight years with the team.

For five years leading up to his time with the Wolves, Fox worked in sales and sports marketing. For three years Fox worked for Elite Sports Marketing, operating temporary sports memorabilia stores at major sporting events around the country. Fox also spent two years as district manager for Retail Star, Inc.

Fox graduated from Indiana University in 1989 with a degree in speech. He and his wife Brooke have two daughters and live in the northern suburbs.

SKY FRONT OFFICE



SHELLI ANDERSON Director of Ticket Sales and Services



ANDRES BAINES Mascot Coordinator



JULIE BIELAWSKI Senior Executive/Youth Basketball Specialist



SHANE CLEGHORN Account Executive & Group Specialist



ROMMEL FAMATID Chief Financial Officer



REUVEN FRIDMAN Account Executive



ASHLEY GEROU Creative Services Coordinator



MICHELLE HENSTOCK Vice President of Operations



JUSTIN KIRK Account Executive



ANDREW LIEBER Manager of Marketing Partnerships



JORDAN MENDELSON Account Executive



DEAVON MITCHELL Account Executive



TESS MITCHELL Account Executive



ROB POPOWCER Vice President of Marketing Partnerships



AVERY ROBBINS Senior Vice President of Marketing Partnerships



ERIC SELJAN Account Executive

NOT PICTURED:

Stephanie Lovingood, Marketing and Events Coordinator

David Nelson, Account Executive



WILL STEINBERG Director of Media Relations



ERIKA SWILLEY Manager of Community Relations and Sky Cares Activities



JACKLYN TEDESCO Client Services Coordinator



JAMES THOMPSON Director of Ticket Operations



BRYAN VAN DEN BOSCH Account Executive

2012 Chicago Sky Media Guide

COACHES AND TRAINERS

POKEY CHATMAN JEFF HOUSE CHRISTIE SIDES ANN CROSBY NATALIE MECKSTROTH TEAM PHYSICIANS

HEAD COACH/GENERAL MANAGER

POKEY CHATMAN HEAD COACH/GENERAL MANAGER



Now in her second season coaching in the WNBA, Pokey Chatman is driven to bring success to the Sky organization.

Chatman was named head coach of the Chicago Sky on Oct. 29, 2010. In the 2011 season, Chatman led a young Sky squad to a 14-20 record with a winning record at home for only the second time in the organization's history. Through sheer determination, she rallied the team to beat several of the most talented teams in the league. An expert at guiding young, talented players, the organization's future looks promising.

Chatman came to the Sky after coaching professional women's basketball in Russia and 15 years on the coaching staff at Louisiana State University (LSU), her alma mater.

She served two seasons as an assistant coach for the Russian Spartak Moscow Region before being promoted to head coach in 2010. That year, she led her team to a perfect 16-0 record in Euroleague, the most competitive European basketball league, and also claimed the esteemed 2010 Euroleague Championship.

Chatman also helped coach the traditionally unsuccessful Slovakian national women's team narrowly miss a spot in the FIBA World Championship.

Chatman was named head coach of the LSU Lady Tigers in the 2003-2004 season, when Sue Gunter was forced to take medical leave mid-season. Chatman went a remarkable 47-3 in her first 50 games as head coach, the second best starting record in women's basketball history. She later took the Tigers to three consecutive finished in the Final Four. In her first full season as head coach, she was named the U.S. Basketball Writers Association National Coach of the Year, Women's Basketball Coaches Association National Coach of the Year, And the Victor Award Female Coach of the Year. Chatman earned a coaching record of 90-14 with the Lady Tigers in three season as head coach and 15 seasons overall.

She has earned two gold medals with USA basketball, one as a player for the Junior National Team in 1987 and another as an assistant coach of the World University Team in 2005.

As an LSU point guard from 1987-1991, Chatman led the Lady Tigers to their first ever SEC Tournament title in 1991, and earned recognition as the tournament's MVP. In her college career, she was named All-SEC three times, named Kodak All-American in 1991, and set 20 school records.

Chatman earned her Bachelor's Degree from LSU in December of 1991. She is originally from Ama, Louisiana.

ASSISTANT COACHES

JEFF HOUSE ASSISTANT COACH



Jeff House returns to Chicago for his second season, bringing over 25 years of basketball coaching experience at the NBA, WNBA, college and high school levels.

House started his professional basketball career in New York as a member of the Knicks game night video staff in 1998. That same year, he served the New York Liberty under Nancy Darsch as video coordinator and advance scout. When Richie Adubato took over as head coach of the Liberty in 1999, House was promoted to assistant coach and took on that role full time. He served the tem in that position until 2004, and was an instrumental part of the team's 1999, 2000, and 2002 Eastern Conference Championships.

House joined the Washington Mystics as its top assistant coach in 2005. After one season, House tool the recruiting coordinator and assistant coaching position at the University of Virginia. House helped propel the Virginia women's basketball program to the top of the Atlantic Coast Conference by bringing in top-ranked recruiting classes in each of his four years with the program. House was instrumental in in the recruiting development of Monica Wright, who was chosen by the Minnesota Lynx as the second overall pick in the 2010 WNBA Draft. He also played a role in recruiting 2009 draft picks Aisha Mohammed (Minnesota) and Lyndra Littles (Connecticut). Relocating to Virginia in 2006,

House started his own basketball website, AllBasketballReview.com. He has also acted as an outside consultant for several college basketball teams, helping elevate aspects of their program including practice and recruiting as well as their players. House works in the Virginia Basketball Academy on the development of a Pre-K through 4th grade league that launched in 2011, focusing on character development though the game of basketball.

House's coaching career began while he was still in college, getting his start in 1985 under former Houston Rockets Head Coach Jeff Van Gundy at McQuaid Jesuit High School in Rochester, NY. Since then, he has had the opportunity to work with a number of top coaches, later coaching at UMass Lowell under current Orlando Head Coach Stan Van Gundy, and Bob Wenzel at Rutgers University. House played college basketball at Nazareth College in Rochester, NY before suffering a career-ending injury.

House received his bachelor's degree from Nazareth in 1987 in art education. He earned a master's degree in teaching, guidance and counseling from Jackson University in 1991. House and his wife, Ann Leonard-House, who is the former Head Coach of women's volleyball at UMass-Lowell and Rutgers, reside in Virginia in the off-season with their two children.

ASSISTANT COACHES

CHRISTIE SIDES ASSISTANT COACH



Christie Sides returns to the Sky for her second season to coach side by side once again with Pokey Chatman. She has nine years of coaching experience at the college, international and professional levels. Over this past off-season Sides coached overseas with head coach Pokey Chatman in Russia for Spartak Moscow Region.

Since 2008, Sides has been an assistant on Spartak Moscow Region in Russia, where she helped Head Coach Pokey Chatman lead Spartak to consecutive FIBA EuroLeague Championships in 2008 and 2009. Sides has also served as an assistant on the Slovakian Women's National Team coaching staff since 2008 helping the team qualify for the European Championships in 2009, 2010 and 2011. The Slovaks took eighth place in 2009, their highest finish of Sides' tenure.

From 2004-2007 Sides was an assistant on the Louisiana State University staff also under Coach Chatman. She helped guide the Lady Tigers program to three Final Fours and two Southeastern Conference regular season titles in her three seasons with the team. Prior to LSU, Sides spent the 2003-04 season at Louisiana Tech as an assistant coach.

Sides began her coaching career as the head junior varsity coach and assistant varsity coach at Ruston (La.) High School where she served under Ricky Durrett. While at Ruston, Sides helped guide the Lady Bearcats to consecutive state playoff appearances.

Athletically, Sides played her first two collegiate seasons at Ole Miss for Hall of Fame coach Van Chancellor and helped the Rebels to a 34-22 overall record. She then transferred to Louisiana Tech where she finished her playing career for fellow Hall of Fame coach Leon Barmore. Sides helped the Lady Techsters to a 61-6 record in two seasons, including a trip to the 1999 Final Four. She holds the career record at Tech for three-point field goal percentage and ranks seventh in three-pointers made and eighth in three-pointer attempted.

Earlier in her playing career, Sides led Central Private High School to the state championship her senior season while earning the Louisiana Gatorade Player of the Year award and all-state honors. She ended her high school playing career ranked No. 1 in school history with 3,375 points.

Sides is a native of Baton Rouge, Louisiana.

SKY TRAINERS

NATALIE MECKSTROTH HEAD ATHLETIC TRAINER



Natalie enters her first season with Chicago Sky. She is employed through ATI-Physical Therapy. She joined ATI's Sports medicine team in August of 2011. Prior to ATI Natalie was an Assistant Athletic Trainer at Northern Illinois University working with the Women's Basketball team. She spent three seasons with the Huskies. Before NIU she was a Graduate Assistant at the University of Connecticut, she earned her Master's Degree in Kinesiology, while working with the Field Hockey, and Baseball teams. She spent one year in Evanston, IL serving as an Intern for Northwestern University working primarily with the softball team. She earned her Bachelor's degree in Kinesiology with a specialization in Athletic Training at Indiana University. Natalie is certified by the NATABOC, and is licensed in the state of Illinois.

ANN CROSBY STRENGTH AND CONDITIONING COACH



Ann Crosby is in her sixth season with the Sky. She has 15 years of experience as an independent strength and conditioning consultant for professional athletes. She served as the head strength and conditioning coach for all 18 UIC athletic teams for three years. Prior to UIC, she served as a strength and conditioning coach for Georgia Tech and Northwestern University. Crosby was the first full-time strength and conditioning coach for the Women's United Soccer Association after serving as the head of athlete performance for the Carolina Courage WUSA team. Crosby also consulted for the Chicago Red Stars women's soccer team.

DR. BENJAMIN DOMB HEAD TEAM PHYSICIAN

Dr. Benjamin Domb is now in his second year with the Sky. Dr. Domb currently practices with Hinsdale Orthopaedic Associates, focusing on sports medicine and hip preservation. Dr. Domb is also a clinical instructor in the Department of Orthopaedics at Loyola University in Chicago.

Dr. Domb is a nationally recognized orthopaedic surgeon specializing in sports medicine and arthroscopic surgery of the hip, shoulder and knee. Dr. Domb is also an expert in arthroscopic surgery of the shoulder and knee, adept in specialized techniques including arthroscopic rotator cuff repair and all-inside ACL reconstruction.

Dr. Domb has treated numerous professional athletes, and has cared for the Los Angeles Lakers, Dodgers, Kings and Galaxy professional sports teams. As the author of more than 20 publications in the field of sports medicine, arthroscopic surgery and hip injuries, Dr. Domb lectures and teaches courses regularly for orthopaedic surgeons around the country. He has repeatedly been invited to be a guest speaker at the American Academy of Orthopaedic Surgeons and other national meetings and is actively involved in the research and development of new techniques in arthroscopic surgery.

DR. DANIELLE BASS

An athlete since her youth, Danielle Bass, M.D., turned her love of sports into a career as a general medicine physician with a focus on sports medicine. While completing her undergraduate degree she was a member of the University of Florida Women's 1998 National Championship Soccer Team. She earned her medical degree from Florida State University, served as a family medicine resident at MacNeal Hospital in Berwyn and completed a sports medicine fellowship at O'Connor Hospital in California.

Dr. Bass is a member of the American Medical Society for Sports Medicine and has presented research on lower extremity injuries in runners. She gives lectures on primary care sports injuries along with non-operative treatments for athletes.

Dr. Bass has served as team physician for the Women's Professional Soccer League and the U.S. Olympic Weightlifting Team at the World's Championship in Turkey. She is the team physician for St. Rita High School, St. Ignatius College Prep, and Chicago State and Robert Morris universities. She evaluates sports injuries and works with children and adults to help them return to their sport non-operatively.

DR. BRUCE A. ROSENZWEIG

Bruce A. Rosenzweig is Associate Chief of Gynecology at Weiss Memorial Hospital and Assistant Professor of Obstetrics/Gynecology at Rush Medical College. He is board certified in obstetrics and gynecology, and completed subspecialty fellowships in urogynecology and female pelvic medicine and reconstructive surgery.

With more than two decades of gynecology and urogynecology experience in the Chicago area, Dr. Rosenzweig has published dozens of articles in peer-reviewed journals, authored chapters in several medical textbooks, and given nearly 150 lectures and presentations in the United States and abroad.

In addition, he holds patents on medical inventions, has conducted clinical trials under grants and for major pharmaceutical corporations, and served on numerous medical advisory and journal editorial boards.

CHICAGO SKY THE TEAM

SWIN CASH SYLVIA FOWLES SHAY MURPHY TICHA PENICHERO SONJA PETROVIC EPIPHANNY PRINCE RUTH RILEY CAROLYN SWORDS COURTNEY VANDERSLOOT LE'COE WILLINGHAM TAMERA YOUNG

SWIN CASH



POSITION	Forward
HEIGHT	6'1"
WEIGHT	176
WNBA YEARS	10
COLLEGE	Connecticut
BIRTHDATE	September 22, 1979
BIRTHPLACE	McKeesport, PA
ACQUIRED	Aquired via trade from Seattle on January 2, 2012 for 2nd overall pick in the 2012 draft

WNBA CAREER

2011: Led the team in rebounds 20 times... reached double figures in points 22 times... Named Conference Player of the Week for games played June 27-July 3, 2011... fifth time she has earned the award... Posted 25 points and nine rebounds and was a perfect 12-for-12 at the free throw line in a 75-70 loss at Connecticut, July 1... Followed that with 19 points, seven boards and two assists to lead Seattle in a 73-63 victory at Washington...The two-game totals put her atop the Western Conference in scoring (22.0 ppg) and fourth in rebounding (8.0 rpg) for the week... Represented the Storm in her third appearance as an All-Star game starter... Named All-Star MVP for the second consecutive time for her 21 points and 12 rebounds...scored a game-high 18 points at Minn July 29 to lead her team in scoring for the fifth time this season ... one of four starters in double figures with 14 points vs. Connecticut, Aug. 5 ... Passed Deanna Nolan (17) on the list of all-time point leaders with the win over L.A. 8/28... at Tulsa, Sept. 2, got back on track, scoring 13 points on 5-of-9 from the field to reach double figures for the first time since Aug. 13 ... passed the 4,000-point plateau when she scored 14 points at San Antonio, Sept. 3 ... added 12 rebounds for her first doubledouble of the season in that same game. **2010:** Averaged 13.8 ppg, 6.0 rpg, 2.0 apg and 30.8 mpg in 34 games...Member of USA Basketball in the 2010 WNBA vs. USA Basketball: The Stars at the Sun...Scored a season-high 24 points vs. Minnesota on May 19...Ranked 15th in the WNBA in rebounds per game...Ranked 18th in scoring average...Ranked eighth is three-point goal percentage...Led the team in scoring 7 times...Led the team in rebounds 6 times...Led the team in assists 1 time...Scored 20-plus points 5 times and 10-plus points 29 times...Pulled down 10-plus rebounds 3 times...Posted 4 point/rebound double-doubles...Scored her 3,500th career point on August 5 vs. Connecticut...Started in all 34 games played. 2009: Averaged 12.2 ppg, 6.7 rpg, 2.9 apg and 34.2 mpg... Voted as a starter to the WNBA All-Star Game for the second time in her career - her third All-Star appearance overall...Cash is just the third player in WNBA history to start for both the Eastern and Western Conference teams (Becky Hammon and Dawn Staley)...Reached the 3,000 career-point milestone at Atlanta on Aug. 15, 2009 - becoming the 29th player in WNBA history to achieve the mark and the second from the 2002 Draft class...Finished the season ranked fifth in the WNBA in minutes played per game (34.2) and 12th in total rebounds (214)...Led the team in scoring three times...Led the team in rebounds 12 times...Led the team in assists once...Scored 20-plus points once and 10-plus points 23 times...Pulled down 10-plus rebounds five times...Recorded five double-doubles (points and rebounds)...Started in 29 of 32 games played...Recorded three double-doubles in the regular season...Scored in double digits 23 times...Had a season-high 6 assists at Detroit on 8/18...Finished third on the team in points per game (12.2) and rebounds per game (6.7)...Finished second on the team in minutes (1,094)...Grabbed 11 rebounds twice against San Antonio (7/28) and Phoenix (8/4)... Missed the last two games of the regular season due to the passing of her grandmother. **2008:** Averaged 11.3 ppg, 5.4 rpg, 1.9 apg and 29.9 mpg...Appeared in 31 games and started 28 times...Posted career-high 5 blocks vs. Houston on 6/14...Led team in scoring twice...Tallied season-high 19 points on 8-for-15 shooting vs. Phoenix on 5/22... Led team in assists once...Grabbed 11 rebounds vs. Minnesota on 7/22...Finished third on team in scoring per game (11.3), total points (351) and minutes per game (29.9)...Finished second on team in blocks...(32)...2008 Playoffs: Averaged 2.7 ppg and 14.7 mpg in three games. 2007: Was the team's leading scorer in three games, including a season-high 21 points vs. Washington on May 30...Was the team's leading rebounder five times, including a season-high 13 rebounds on June 27 vs. Connecticut...Led the team in assists five times...Finished second on the team in season

SEASON	TEAM	G	GS	MPG	FG%	3P%	FT%	0FF	DEF	RPG	APG	SPG	BPG	TO	PF	PPG
2011	SEA	34	34	33.2	0.4	0.29	0.85	1.5	5.4	6.9	2.4	0.9	0.6	2.76	2.94	13.3
Career		314	308	32.4	0.42	0.29	0.76	1.9	4.1	6.0	2.7	0.9	0.6	2.73	2.61	12.8

SWIN CASH

rebounding average (6.1)...Finished third on the team in assists per game (2.5)...Finished fifth on the team in scoring average (11.1)...Recorded a double-double 11 times. 2006: Finished 19th in the WNBA in assists (3.1) ... Posted her first 20+ point, 10+ rebound game since the 2002 WNBA Season on June 1 vs. New York with a season-high 20 points and 12 rebounds...Led or tied for the team lead in scoring on seven occasions, rebounding on one occasion and assists on nine occasions...2006 Playoffs Was the team's second leading rebounder in the postseason (6.1) and finished third on the team in assists (3.2)...Led the team in assists (3.6) in the WNBA Finals and finished second on the team in rebounds (5.8) 2005: Named to the Eastern Conference All-Star Team as a reserve ... Missed the first 12 games of the season rehabbing her injured knee (Shock was 6-6 without her in the lineup) ... Voted by the fans as a starter for the Eastern Conference All-Star Team ... Recorded one double-double (11 points and a season-high 12 rebounds) vs. New York on August 7...Scored a season-high 12 points on August 21 vs. Washington . . . Handed out a seasonhigh five assists at Sacramento on July 24... Recorded three double-digit scoring games...Led or tied for the team lead in rebounding once, and in assists on four occasions...2005 Playoffs Started both games of Detroit's first-round series loss to Connecticut...Struggled from the field connecting on just 30.8 percent of her field goal attempts, but tied for the team lead in assists and steals. 2004: Named Second Team All-WNBA... Led the WNBA in free throws made (158) and attempted (219) ... Scored a career-high 29 points at Sacramento on June 19... Grabbed a season-high 14 rebounds vs. Charlotte on July 23...Tied a career-high with nine assists at Charlotte on Sept. 4...Picked up a career-high and Shock record six steals vs. Houston on July 6...Blocked a season-high four shots vs. San Antonio on July 18...Led team in scoring 14 times, assists 15 times and rebounds six times...Recorded three double-doubles on the season...Scored 20 or more points on nine occasions and 10 or more points on 27 occasions ... Grabbed 10 or more rebounds on three occasions ... 2004 Playoffs Missed the entire postseason after injuring her knee on September 11 at Phoenix (team was 1-2 without her in the lineup). 2003: Member of the 2003 WNBA Champion Detroit Shock . . . Named Second Team All-WNBA ... Named to the Eastern Conference All-Star Team as a reserve ... One of two players in the league to rank in Top-20 in points, rebounds and assists (Tamika Catchings, Ind.) ... Led the league in free throws made (146) and attempted (214)...Scored a season-high 26 points vs. San Antonio on July 1 ... Grabbed a season high 10 rebounds vs. Charlotte on May 31 ... Handed out a season-high six assists on five occasions...Blocked a season-high two shots on four occasions ... Picked up a season-high five steals vs. Indiana on June 24 ... Recorded her lone double-double of the year that same evening (16 points, 10 rebounds) ... Scored 20 or more points on nine occasions and 10 or more points on 32 occasions ... Led team in scoring 19 times, assists 12 times and rebounds three times ... 2003 Playoffs Averaged team-best 16.3 points with 6.4 rebounds and 4.4 assists in 36.1 minutes while starting all eight playoff games...Scored 26 points in Game 1 of the First Round at Cleveland on August 29 and recorded two double-doubles - 20 points and 10 rebounds in Game 2 of the Eastern Conference Finals vs. Connecticut on September 7; and 13 points, 12 rebounds and nine assists in Game 3 of the Finals vs. Los Angeles on September 16. 2002: Finished third in WNBA Rookie-of-the-Year voting ... Honored in June with the WNBA's Community Assist Award ...Led the WNBA in free throws made (173) and attempted (227) ...Led team in minutes played, field goals (144), field goal attempts (353), free throws, free throw attempts, offensive rebounds (77), defensive rebounds (145), assists (2.7), steals (37), and scoring average...Scored a season-high 25 points at Utah on July 8...Grabbed a season-high 15 rebounds at Washington on July 18...Handed out a season-high five assists on three occasions - at Indiana on June 1, at Minnesota on July 1 and vs. Charlotte on August 6 ... Picked up a seasonhigh three steals on five occasions...Blocked a season-high four shots vs. Seattle on July 28...Her 15 free throws and 21 free throw attempts on June 28 were the most ever by a Shock player...Led team in scoring 21 times, rebounds 17 times and assists four times...Scored 20 or more points on five occasions and 10 or more points on 23 occasions...Grabbed 10 or more rebounds on eight occasions...Recorded seven double-doubles.

INTERNATIONAL

Won an Olympic Gold Medal as a member of the USA Women's Senior National Team in Athens...In doing so, became one of only six women to have won an NCAA Championship, a WNBA Championship, and an Olympic gold medal.

COLLEGE

As a senior averaged 14.9 points, 8.6 rebounds and 2.2 assists...Earned 2002 Final Four Most Outstanding Player honors after leading the Huskies to an undefeated 39-0 season and second national title in three years...2002 Kodak All-America First Team and 2002 AP All-America Second Team...All-Big East First Team and WBCA All-Star Team selection ...Improved her free throw shooting by over 10 percent from junior season (.592 to .700) ...As a junior, became 20th player all-time at UCONN to score 1,000 career points, finishing with 1,583 ...Averaged 12.2 points, 7.5 rebounds and 1.5 assists while leading UCONN to the 2001 Final Four and earning a spot on the 2001 All-Big East Second Team... As a sophomore, won her first career national title averaging 9.9 points and 5.3 rebounds and earning All-Big East Third Team honors...Started in 14 of 22 games as a freshman despite missing 12 games due to a stress fracture...Scored in double figures in twelve games in 1999 while averaging 9.5 points and 5.2 rebounds per gameWore number 23 as a freshman before changing to 32 for her final three seasons.

PERSONAL

Full name is Swintayla Marie Cash...Name stands for "astounding woman"...President of McKeesport (PA) High School Student Council...Ran track senior year in high school and finished third in state (Pennsylvania) in hurdles...Member of Girl Scouts, Boys and Girls Club, YMCA/YWCA and AAU growing up...Majored in Communication Science at UConn...Enjoys speaking to youth...Listens to gospel music before games...Launched Cash for Kids, a charitable organization that raises money for children in need, in 2005.

CAREER HIGHS

- Points 29 @ Sacramento 6/19/04
- Field Goals Made 11@ Cleveland 7/29/03
- Field Goals Attempted 21 vs. Los Angeles 7/22/09
- Three Point Field Goals Made 4 Multiple
- Three Point Field Goals Attempted 8 vs.
- Minnesota 6/9/11
- Free Throws Made 15 vs. Miami 6/28/02

- Free Throws Attempted 21 vs. Miami 6/28/02
- Offensive Rebounds 7 vs. Houston 7/6/04
- Defensive Rebounds 13 @ Phoenix 8/16/11
- Total Rebounds 15 Multiple
- Assists 9 Multiple
- Steals 6 vs. Houston 7/6/04
- Blocks 5 @ Houston 6/14/08
- Minutes 45 Multiple

SYLVIA FOWLES



POSITION	Center
HEIGHT	6'6"
WEIGHT	208
WNBA YEARS	4
COLLEGE	LSU
BIRTHDATE	October 6, 1985
BIRTHPLACE _	Miami, FL
ACQUIRED	Selected by the Sky second overall in the 2008 WNBA Draft

WNBA CAREER

2011: Named 2011 WNBA Defensive Player of the Year ... Named to the Eastern Conference All-Star Team as a reserve player and played 16 minutes, shot 3-4 from the field, for six points and grabbed six rebounds. ... Broke her own Chicago Sky record for points in a season with 680, previous mark 606 ... Started all 34 games and averaged 20.0 points and 10.2 rebounds per game (only second player in WNBA history to average 20 points and 10 rebounds) ... Named Player of the Week three times in 2011 (July 11-17, August 8-14, August 22-28) ... Sylvia recorded her 1,000th career rebound vs. Seattle on the final game of the season on September 11th becoming the Sky's all-time leading rebounder ... Recorded a Chicago Sky record of 22 double-doubles in a season, with a streak WNBA record of 8 double-double games in a row ... Fowles' 68 consecutive games scoring in double figures is the longest active streak in the WNBA and 4th longest in league history. 2010: Fowles started a career-high 34 games in her third WNBA season ... She averaged 17.8 points, 2.6 blocks, 9.9 rebounds and 1.5 assists in 32 minutes per game, all career-highs ... Sylvia ranked third in the league with a .582 FG% ... Fowles blocked a league and team best 88 shots, the 9th best single season total in WNBA history ... Sylvia also set single season Sky records with 338 rebounds, 264 defensive rebounds and 606 points ... Fowles reached 159 career blocks, the Sky franchise record ... She scored a career-high 35 points at Phoenix on August 1 ... She grabbed 21 rebounds against the Liberty on July 11, a single game career best and franchise record ... Over a 10-game span ranging from June 27 to July 24 Fowles recorded nine double-doubles ... Fowles scored in double figures in all 34 Sky games ... Fowles was an All-Star selection for the second consecutive season and was named MVP of the Stars at the Sun All-Star Game ... Named a member of the First Team All-WNBA and WNBA All-Defensive First Team. 2009: Fowles started 20 of the 24 games played ... Missed 10 games with ankle and shoulder injuries ... Averaged 11.3 points, 7.8 rebounds and 1.4 blocks per game ... Shot .599 percent from the field ... Scored a season-high 22 points in an 88-77 win at New York ... Recorded a career-best 18 rebounds in a 64-58 loss at Detroit on August 9 ... Blocked four shots in a game four different times ... Started in the WNBA All-Star Game ... Dunked with time winding down in the All-Star game. 2008: Selected second overall in the 2008 WNBA Draft... Averaged 10.5 points, 7.5 rebounds and 2.1 blocks per game...Slowed by an early season injury that kept her sidelined for 17 games, her return to play came on July 22 against the Indiana Fever... Fowles totaled 178 points and had 36 blocks in 17 games played, starting in 14...Ranked third in the league in blocks per game (2.12)...Ranked fifth in the league in double-doubles (6)...Selected to the WNBA All-Rookies team... On August 29 at Washington, Fowles had a season-high 20 points with 11 rebounds and five blocks in the win against the Mystics.

SEASON	TEAM	G	GS	MPG	FG%	3P%	FT%	0FF	DEF	RPG	APG	SPG	BPG	TO	PF	PPG
2011	CHI	34	34	34.6	0.59	N/A	0.77	2.9	7.3	10.2	0.6	1.2	2.0	2.82	2.50	20.0
Career		109	102	31.0	0.580	1.000	0.73	2.3	6.8	9.2	0.9	1.1	2.1	2.68	2.42	15.9

INTERNATIONAL

Played for Galatasaray Medical Park in Turkey for the past two offseasons.

COLLEGE

During her four years at LSU, Fowles helped lead the Lady Tigers to a 125-21 record, three Southeastern Conference regular season titles (twice with perfect league records), and four NCAA Final Four appearances...Named the 2008 WBCA National Defensive Player of the Year ... First-team AP, State Farm and ESPN.com All-American selection ... Finalist for the John R. Wooden Award and the State Farm Wade Trophy for the third consecutive year... One of four finalists for the Naismith Trophy and finalist for the Lowes' Senior CLASS Award ... Named the 2008 SEC Player of the Year, SEC Defensive Player of the Year and unanimous first-team All-SEC (for the third year in a row) ... Became the SEC's all-time rebounding leader on March 24 ... Collected a school and SEC record 86 double-doubles ... Became the fifth player in school history to reach the 2,000 point milestone and finished fifth on the career scoring list with 2,234 points ... Owns the school records for career rebounds with 1,570, career blocked shots with 321, career free throws made with 494 and career free throws attempted with 822 ... Scored in double figures in 124 of her 144 career games and grabbed at least 10 rebounds in 90 games ... Became the first player in SEC history to record a double-double in every conference game as a junior... Missed two games after knee surgery on Dec. 2, 2007.

USA BASKETBALL

Fowles was a member of the Gold winning USA team in 2010 FIBA World Championship for women where she averaged 8.9 points and 4.3 rebounds per game... Won a gold medal as part of the 2008 U.S. Women's Olympic Basketball team during the Beijing Olympics where she averaged 13.4 points and 8.4 rebounds per game...Member of the Gold winning USA team in the 2008 FIBA Diamondball Tournament played in China where she averaged 9.7 points and 3.3 rebounds per game....Member of the 2006 Team USA Champion-ship team at the 2006 Opals World Challenge....Won a Gold medal as part of the USA 2005 World University Games Team.

SEASON	TEAM	G	GS	MPG	FG%	3P%	FT%	OFF	DEF	RPG	APG	SPG	BPG	то	PF	PPG
2011	CHI	34	34	34.6	0.59	N/A	0.77	2.9	7.3	10.2	0.6	1.2	2.0	2.82	2.50	20.0
Career		109	102	31.0	0.580	1.000	0.73	2.3	6.8	9.2	0.9	1.1	2.1	2.68	2.42	15.9

SYLVIA FOWLES

PERSONAL

Full name is Sylvia Shaqueria Fowles ... Nickname is "Big Syl" ... Mother is Arrittio Fowles ... Has three brothers: Walter, Morris and Jeremy, and one sister, Dorothy ... Enjoys drawing and sewing in her spare time. Plays the saxophone and is learning the guitar ... Was born and raised in Miami, FL...Originally dreamed of following in her mother's footsteps by running track before being introduced to basketball by her brothers... Did not play organized basketball until eighth grade... First high school player to dunk in a game, using two hands to dunk twice in a regional playoff game for Edison HS...Would like to work in a mortician's office as a mortuary beautician one day and would also like to design clothes for tall women... Loves gadgets and remote controlled helicopters.

CAREER HIGHS

- Points 35 @ Phoenix 8/1/10
- Field Goals 14 @ Phoenix 8/1/10
- Field Goals Attempted 21 vs. Connecticut 7/23/11
- Three Point Field Goals Made none
- Three Point Field Goals Attempted none
- Free Throws 14 vs. Washington 7/05/11
- Free Throws Attempted 17 vs. Washington 7/5/11

- Offensive Rebounds 7 vs. Seatle 9/11/11
- Defensive Rebounds 17 @ New York 7/1//10
- Total rebounds 21 @ New York 7/1//10
- Assists 5 @ Seattle 7/30/10
- Steals 4 Multiple
- Blocks 5 Multiple
- Minutes 40 vs. Los Angeles 7/30/11

SHAY MURPHY



POSITION	Guard
HEIGHT	5'11"
WEIGHT	161
WNBA YEARS	5
COLLEGE	USC
BIRTHDATE	April 15, 1985
BIRTHPLACE	Conoga Park, Calif.
ACQUIREDSigned	d via free agency on July
	25, 2010

WNBA CAREER

2011: Signed with the Sky on July 25 to a seven-day contact ... Murphy played 10 games off the bench averaging 9.8 points and 4.8 rebounds per game ... Her first game of the season was her 100th career game where she scored six points and grabbed five rebounds ... She had four double-digit scoring games with her best game against the Indiana Fever on August 7 where she scored career a high 21 points and added six rebounds ... On August 23rd against Atlanta Murphy sprained her thumb and missed the last seven games of the season. 2010: Murphy signed with the Sky on July 22 after starting the season with the Fever ... Played in 11 games off the bench for the Sky ... Averaged 5.1 points, and 1.8 rebounds in 14.1 minutes per game ... Scored a season-high 12 points against the Fever on July 27 ... Grabbed a season-high six rebounds against the Lynx on August 7th. 2009: Murphy played in 24 games, signing with the Fever after the third game of the season... She scored a career-high 15 points and had six rebounds at Chicago, July 10...Murphy scored in double figures in three games versus Chicago, averaging 12.6 points against the Sky... Her field goal and 3-point shooting percentages were the best of her career... She had a season high of seven rebounds against Chicago, August 5... The three-year veteran appeared in four games in her first WNBA Playoffs appearance, played three minutes in three different games and did not register any points. 2008: Murphy spent time on the rosters of the Minnesota Lynx, Detroit Shock and Washington Mystics...she averaged 2.2 points per game... She had season highs of 24 minutes and 13 points against the Chicago Sky, June 28, while in her first week with the Shock... She opened the season with Minnesota before being traded to Detroit in exchange for LaToya Thomas, June 22... She later was traded from the Shock to the Mystics, August 12, in exchange for Taj McWilliams-Franklin. 2007: Murphy came off the bench in all 32 games for the Lynx, averaging 5.2 points and 3.3 rebounds in 13.6 minutes per game... She reached double figures on nine occasions and scored a season-high 14 points at Houston, July 12... She registered her first career double-double vs. New York, June 1, scoring 11 points with a season-high 12 rebounds ... She logged a season-high 25 minutes vs. Seattle, August 7.

INTERNATIONAL

Murphy played for Soller Joventut Mariana in Spain in the 2010 offseason. In the 2011/2012 offseason played for Ros Casares in Spain.

SEASON	TEAM	G	GS	MPG	FG%	3P%	FT%	OFF	DEF	RPG	APG	SPG	BPG	TO	PF	PPG	
2011	CHI	10	0	20.5	0.37	0.400	0.93	2.6	2.2	4.8	1.1	1.3	0.4	1.90	2.90	9.8	
Career		109	4	12.3	0.35	0.300	0.77	1.3	1.5	2.8	0.7	0.6	0.2	0.81	1.50	4.9	

SHAY MURPHY

COLLEGE

Murphy finished her career at USC as the school's all-time leader with 181 career 3-point field goals... She finished as one of its top 10 scorers with 1,492 points... She ranked sixth at USC in steals (234) and eighth in rebounds (722)... She had a 47-game double-figure scoring streak spanning the 2005-06 and 2006-07 seasons... Named to the All-Pac-10 first team in 2007, she was a Kodak/WBCA All-America finalist... She was a Pac-10 All-Freshman honorable mention selection in 2004.

PERSONAL

Her full name is Eshaya Marie Murphy, but she prefers to be called "Shay"... The daughter of Pauletta Murphy, she has a younger brother, George... Her interests include snowboarding, singing, dancing, listening to Janet Jackson and pulling pranks on people... She has always wanted to be a backup dancer for Janet Jackson and believes she would be in the entertainment industry if she were not playing basketball... She graduated from USC in 2007 with a bachelor's degree in sociology... She was elected the associated student body vice president as a senior at Monclair Prep High School in Van Nuys, Calif.

CAREER HIGHS

- Points 21 vs. Indiana 8/7/11
- Field Goals 7 @ Chicago 07/10/09
- Field Goals Attempted 15 @ Connecticut 09/13/09
- Three Point Field Goals Made 3 multiple
- Three Point Field Goals Attempted 7 @ Chicago 05/22/10
- Free Throws 6 multiple
- Free Throws Attempted 7 vs. Indiana 8/7/11
- Offensive Rebounds 7 vs. New York 06/01/07
- Defensive Rebounds 7 multiple
- Total Rebounds 12 vs. New York 06/01/07
- Assists 6 @ Chicago 05/22/10
- Steals 4 vs. Connecticut 8/09/11
- Blocks 2 multiple
- Minutes 36 @ Chicago 05/22/10



Guard
<u> </u>
145
14
Old Dominion
September 18, 1974
_ Figueria da Foz, Portugal
Signed with the Sky on
February 22, 2012 from Los
Angeles

WNBA CAREER

The WNBA's record holder for career assists (2,560) who also ranks second in steals (756) and games played (435)...A four-time All-Star from 1999-2002...Helped lead Sacramento to the 2005 WNBA title... Two-time First Team All-WNBA performer (1999, 2000) who earned a Second Team selection in 2001... Named as an honorable mention for the league's All-Decade Team in 2006 as well as the Top-15 Players of All-Time in 2011. 2011: Played for Los Angeles... Averaged 6.0 points, 2.8 rebounds and 4.8 assists while playing in all 34 games...Assists average ranked sixth in the WNBA, as did her assist-to-turnover ratio (2.3) ... Reached the 2,500 career assist plateau Aug. 18 vs. Indiana...Scored a season-high 23 points against Tulsa on Aug. 9, her highest-scoring output since also tallying 23 points in June 2002...Recorded 11 assists on July 28 vs. Atlanta, equaling the most by a WNBA player in a single game on the season... Named one of the Top-15 WNBA Players of All-Time during a July 23 ceremony at the All-Star Game in San Antonio...Suited up in Nov. and Dec. 2011 with USK Prague in the Czech Republic. 2010: Averaged 4.9 points and league-best 6.9 assists per contest in her first season as a Spark...Also ranked first in assists per 40 minutes (10.4) and total assists with 220...Ranked second in the league in assist-to-turnover ratio (3.1). 2009: Played for Sacramento...Posted averages of 4.9 points and 5.2 assists per game in her final season with the Monarchs. 2008: Averaged 8.6 points, 3.0 rebounds, 5.2 assists and 2.0 steals in 24.7 minutes per game...Started 32 of 33 contests...Became the first player in WNBA history to record 2,000 career assists...Became the WNBA's all-time leader in steals. 2007: Averaged 5.7 points, 2.6 rebounds, 4.5 assists and 1.5 steals in 23.7 minutes per game. 2006: Named to the WNBA All-Decade Team ... Ranked ninth in the WNBA in steals per game and total steals (58).2005: Helped lead the Monarchs to the team's only WNBA Championship...Ranked sixth in WNBA in total assists (149). 2004: Ranked fourth in WNBA in total assists with 163. 2003: Set a new WNBA/career-high with 10 steals on July 10 ... Earned the 2003 WNBA Cascade Dish & Assist Award 2002: All-WNBA Second Team honoree after averaging 8.0 assists per game, which still ranks as her career-high...2.7 steals per game were her personal best in a single season...Passed the 1.000 mark in total assists for her career...Again selected as an All-Star Game starter. 2001: Ranked first in WNBA in assists per game, 10th in steals per game...Ranked first in WNBA with 192 total assists, despite missing eight contests...Named Second Team All-WNBA and All-Star Game starter, 2000: Led the WNBA in assists and finished fourth in steals...she named to the 2000 Western Conference All-Star Team as a starter...Recorded her 500th career assist at Seattle (6/15) 1999: Named First-Team All-WNBA after averaging 7.3 ppg, 4.8 rpg, 7.1 apg, 2.1 spg in 35.0 mpg, starting all 32 sgames ...Led the WNBA in assists for the second straight season...Ranked third in minutes and sixth in steals... Participated in inaugural WNBA All-Star Game. 1998: Selected second overall in the 1998 WNBA Draft by the Monarchs...Finished third in Rookie of the Year balloting after averaging 6.3 ppg...Led the WNBA in assists per game with 7.5...Averaged 2.2 steal per game for fourth in league...Recorded 10 or more assists eight times.

SEASON	TEAM	G	GS	MPG	FG%	3P%	FT%	OFF	DEF	RPG	APG	SPG	BPG	то	PF	PPG
2011	LAS	34	23	23.7	0.49	0.42	0.87	0.8	2.6	2.8	4.8	0.8	0.1	2.09	1.41	6.0
Career		435	417	28.8	0.35	0.250	0.73	0.5	2.9	3.4	5.9	1.7	0.1	2.52	2.08	6.2

TICHA PENICHERO

COLLEGE

Penicheiro led Old Dominion to the 1997 NCAA Championship game...During her Lady Monarchs career, collected 1,304 points, finished as ODU's all-time steal leader with 591, and ranked second all-time in assists with 939... As a senior, earned the Wade Trophy as the nation's top player and was a two-time Kodak First Team All-American in 1997 and 1998...Completed degrees in communications and interdisciplinary studies.

PERSONAL

Full name is Patricia Nunes Penicheiro...Her Father, Joao, was a former basketball player and now coaches her older brother, Paulo, who plays professionally in Portugal...Became an aunt during the 2008-09 off-season as her brother and his wife welcomed their first child, Joao Miguel.

CAREER HIGHS

- Points 27 vs. Minnesota, 7/27/99
- Field Goals 9 vs. Minnesota, 7/27/99
- Field Goals Attempted 17 vs. Indiana, 6/14/03
- Three Point Field Goals Made 3 Multiple
- Three Point Field Goals Attempted 7 vs. Indiana, 6/14/03
- Free Throws 12 vs. New York, 6/13/02
- Free Throws Attempted 15 Multiple
- Offensive Rebounds 4 @ New York, 7/8/07

- Defensive Rebounds 12 Multiple
- Total Rebounds 14 Multiple
- Assists 16 Multiple
- Steals 10 vs. San Antonio, 7/10/03
- Blocks 3 vs. Portland, 7/27/01
- Minutes 48 vs. New York, 6/13/02

SONJA PETROVIC



INTERNATIONAL

Played for Spartak in Russia in 2012... Averaged 9.0 points, 5.1 rebounds, and 1.3 assists per game in 2012... Shot 46.9% from beyond the three point line, best for third in FIBA Euroleague... 2008 FIBA Europe Young Player of the Year... Won a bronze medal during the U19 World Championships in 2008... Also won a goal medal during the U18 European Championships in 2007... Wore number 6 while playing for Spartak.

POSITION	Forward
HEIGHT	6'1"
WEIGHT	172
WNBA YEARS	R
COLLEGE	N/A
BIRTHDATE	February 18, 1989
BIRTHPLACE	Beograd, Serbia
ACQUIRED	Acquired via trade from San Antonio on March 14, 2012 for a 2013 second round draft pick.

EPIPHANNY PRINCE



POSITION	Guard
HEIGHT	5'9"
WEIGHT	164
WNBA YEARS	2
COLLEGE	Rutgers
BIRTHDATE	January 11, 1988
BIRTHPLACE	New York, NY
ACQUIRED	 Selected by the Sky fourth overall in the 2010 WNBA Draft.

WNBA CAREER

2011: For the second straight year Prince played in all 34 games in the regular season ... She started in 27 games and averaged 13.6 points and 3.0 assists per game and had six games where she scored 20 points or more ... She was the second leading scorer on the team behind Sylvia Fowles (20.0 points) ... In her second season in the WNBA, Prince was selected to her first All-Star team as a reserve player and played 20 minutes scoring eight points with two assists ... Her best game came on July 23rd vs. the Connecticut Sun where she tallied 25 points and six assists in 37 minutes of play ... Prince led the team in steals with 2.32 steals per game ... Prince finished the year with 79 steals ranking her second in the WNBA in 2011, and set a single-season record for steals with the Sky. **2010**: Prince played in all 34 games as rookie, starting two ... She averaged 9.8 points per game which was third best on the Sky ... Her 2.7 assists per game led the Sky ... Prince had 1.62 steals per game, second on the Sky ... She averaged 19.6 minutes per game ... Prince set the all-time Sky rookie record with 55 steals ... Prince was second all-time among Sky rookies with 1.62 steals per game, 117-for-274 FGM-A on the season, 99 total assists, 24 3FGS and 78.4 FT percentage ... Prince scored a career-high 20 points on two different occasions, vs. Indiana on May 22 and vs. New York on June 8 ... In her first career start on Aug. 20 against Connecticut, Prince had 19 points on 8-of-16 shooting, 5 rebounds and 6 assists.

INTERNATIONAL

During the 2010/2011 offseason Prince played for Spartak Moscow under Sky Head Coach Pokey Chatman, In 2011/2012 Prince played for Galatasaray Medical Park in Turkey with teammate Sylvia Fowles.

COLLEGE

Attended Rutgers University from 2006-2009 where she ranked ninth in scoring (1.552 points) and sixth in steals (260)... She averaged 19.5 points, 2.8 assists and 2.6 steals during her third and final season as a Scarlet Knight... In 2007, the Scarlet Knights won the BIG EAST and went on to the NCAA Championship, but came up short against Tennessee... During the 2008 season, Rutgers made a post season run to the Elite Eight, but lost to University of Connecticut... In 2009, Prince helped Rutgers, with 15 points, 3 steals and 2 assists, to the NCAA Sweet Sixteen before falling to Purdue ...

Prince was named BIG EAST First Team selection in 2008 and 2009 and received Associated Press All-America Third Team in 2009.

PERSONAL

Epiphanny Prince is originally from Brooklyn, New York... She left Rutgers University a year early to play overseas... Prince holds the record for most points in a single high school basketball game with 113... Father Jerry and Mother Kathy were both in attendance at the 2010 WNBA Draft.

- Points 25 vs. Connecticut 7/23/11
- Field Goals 9 vs. Seattle 7/19/11

- Free Throws 11 vs. Atlanta 7/09/11 Free Throws Attempted 12 vs. Atlanta 7/09/11 Steals 5 Multiple
- Offensive Rebounds 3 multiple
- Defensive Rebounds 6 vs. Seattle 7/30/10
- Total Rebounds 6 @ Tulsa 7/30/10
- Assists 8 vs. New York 6/17/11
- Blocks 2 @ Indiana 7/21/11
- Minutes 39 vs. Connecticut 6/19/11

- Field Goals Attempted 19 vs. Washington 8/20/11 Three Point Field Goals Made 4 Multiple
- Three Point Field Goals Attempted 10 vs. Connecticut 6/19/11

SEASON	TEAM	G	GS	MPG	FG%	3P%	FT%	OFF	DEF	RPG	APG	SPG	BPG	TO	PF	PPG	
2011	CHI	34	27	29.4	0.38	0.37	0.8	0.7	1.4	2.1	3.0	2.3	0.4	1.68	2.24	13.6	
Career		68	29	24.5	0.4	0.36	0.79	0.5	1.5	2.0	2.9	2.0	0.3	1.72	2.10	11.7	



POSITION	Center
HEIGHT	6'5"
WEIGHT	198
WNBA YEARS	11
COLLEGE	Notre Dame '01
BIRTHDATE	– August 28, 1979
BIRTHPLACE	Ransom, KS
ACQUIRED via free age	ncy on February 6, 2012

WNBA CAREER

2011: Was a member of the San Antonio Silver Stars...Named co-winner of the Kim Perrot Sportsmanship Award along with Sue Bird ... Started all 34 regular-season games ... Averaged 5.6 points per game with 3.8 rebounds, 1.2 assists and 0.9 blocks ... Ranked 11th in the WNBA in total blocks (30) and 13th in blocks per game (0.9) and blocks per 40 minutes (1.9) ... Led the team in blocks per game and ranked second with 3.8 rebounds per contest ... Notched five double-figure scoring games ... Led San Antonio in blocks a team-best 15 times and in rebounding on three occasions ... Led the team with two blocks while adding 12 points and four rebounds against Tulsa on June 4 ... Notched three assists at Tulsa on June 10 ... Recorded four blocks against Atlanta on June 11 ... Posted her first steal of the season at Phoenix on June 17 ... Scored her 600th point with San Antonio against Phoenix on June 21 ... Led the team with nine rebounds against Los Angeles on June 24 ... Notched two offensive boards at Atlanta on June 26 ... Posted a season-high two steals and was one of five players in double-figures with 10 points at Chicago on June 28 ... Played her 2,500th minute with the Silver Stars at Seattle on July 21 ... Notched her 200th defensive rebound with San Antonio at Seattle on Aug. 2 ... Dished out a season-best four assists at Connecticut on Aug. 11 ... Ranked second on the team with eight points and six rebounds against Indiana on Aug. 16 ... Notched a season-best 16 points on a career-best four made three-point field goals at Phoenix on Aug. 20 ... Had a team-best two blocks against Minnesota on Aug. 28 ... Led the team with three blocks and five rebounds versus Seattle on Sept. 2010: Played in 20 games, starting two ... Averaged 3.8 points per game while shooting 53.7 percent from the floor ... Collected 45 rebounds while ranking second on the team with 13 blocked shots ... Led the team in rebounding twice ... Notched a season-best five field goals against New York on May 28 ... Posted a season-best six total rebounds on three occasions ... Blocked a season-best three shots at Atlanta on June 13 ... Dished out a season-high four assists against Phoenix on Aug. 22 ... Missed 12 games due to a broken finger. 2009: Played in 31 games, starting 17 ... Averaged 5.3 points, 4.5 rebounds and 1.5 blocks in 21.0 minutes per game ... Ranked seventh in the WNBA with her 1.5 blocks per game average ... Scored in double figures eight times and collected a double-double in the season opener in Phoenix on June 6 with 12 points and 13 rebounds (five offensive) ... Scored a season-high 16 points and added five rebounds and season-highs in assists (4) and blocked shots (4) against Phoenix on June 23 ... Scored 14 points on 6-of-7 shooting and grabbed eight rebounds in a home contest against Chicago on July 3 ... Scored 10 of San Antonio's record 106 points at home against Phoenix on Aug. 15 ... Missed the last two games before the All-Star break with left Achilles tendonitis. 2008: Played in 30 games, making three starts... Averaged 5.1 points, 3.6 rebounds, 1.4 blocks and 1.0 assists per game ... Tallied 41 blocks on the season ... Started the season with five blocks and seven points at Sacramento on May 17 ... Tallied 11 points and eight rebounds in the home opener against Phoenix May 20 ... Recorded four

SEASON	TEAM	G	GS	MPG	FG%	3P%	FT%	OFF	DEF	RPG	APG	SPG	BPG	TO	PF	PPG
2011	SAN	34	34	19.0	0.49	0.57	0.77	0.8	3.0	3.8	1.2	0.4	0.9	0.85	2.59	5.6
Career		338	24 6	23.6	0.45	0.3	0.79	1.2	3.3	4.5	1.2	0.6	1.4	1.78	3.30	6.9

RUTH RILEY

blocks in back-to-back games on July 1 and July 3 against Detroit and Sacramento, respectively... Scored 14 points and added eight rebounds at Detroit on July 27. 2007: Played in 30 games, starting 29 ... Averaged 5.9 points and 4.9 rebounds per game ... Had 10 games with double-figures scoring and scored a season-best 13 points at Seattle on June 2 ... Recorded 59 blocks, including a career-best six vs. Houston on June 26... Recorded her 1,000th career rebound on July 3, 2007 at Washington, scoring 10 points and grabbing six rebounds to go with four blocks in the contest. 2006: Was a member of the Detroit Shock...Led Detroit to the 2006 WNBA Championship ... Averaged 4.4 points, 3.2 rebounds and 1.3 blocks per game ... Led the team in scoring on three occasions and in rebounds on one occasions ... Scored in double figures nine times ... Shot 45.6 percent from the field ... Ranked fifth in the WNBA with 1.44 blocks per game Recorded her third career double-double vs. Chicago on June 4. 2005: Voted by fans as the starting center for the Eastern Conference All-Star Team ... Finished the season tied for fifth in the WNBA in blocked shots (46) ... Tied for the team lead in free throw percentage (48-of-60, .800) and blocked shots ... Tied for second on the team in rebound average (4.7) ... Notched 12 double figure scoring games ... Handed out a season-high three assists on two occasions - at Washington on July 7 and vs. Connecticut on July 30 ... Blocked a season-high four shots on three occasions - vs. Los Angeles on June 26, at Sacramento on July 24 and at Charlotte on Aug. 6 ... Scored a season-high 20 points at San Antonio on Aug. 13 ... Grabbed a seasonhigh nine rebounds at Los Angeles on August 19. 2004: Finished 15th in the WNBA in rebound average (5.9) and fifth in blocked shots (53) ... Led Detroit in free throw percentage (71-of-87, .816) and blocked shots and was third in rebounds per game, field goals (153) and field goal attempts (343) ... Scored 20 or more points on two occasions and 10 or more points on 18 occasions ... Scored a career-high 26 points vs. Indiana on June 12 ... Handed out a season-high five assists at Minnesota on July 3 ... Blocked a season-high five shots vs. Seattle on July 10 ... Picked up a season-high three steals on three occasions - at Charlotte on June 23, at Minnesota on July 3 and vs. Houston on July 6 ... Grabbed a career-high 13 rebounds in back-to-back games - at New York on July 24 and at Washington on July 28. 2003: Led Detroit to the 2003 WNBA Title ... Named MVP of the WNBA Finals ... Finished 17th in the WNBA in rebound average (5.9), third in field goal percentage (115-of-231, .498) and fifth in blocked shots (58) ... Led the team in blocked shots and field goal percentage and was second in rebound average and free throw percentage (97-of-127, .764) ... Scored in double figures in 18 games ... Handed out a season-high five assists on two occasions - at San Antonio on June 7 and

Scored in double lightes in 18 games ... franced out a season-high four shots on two occasions at San Antonio on June 7 and at Indiana on July 16
Scored a season-high 19 points at Washington on Aug. 6 ... Grabbed a season-high 11 rebounds in back-to-back games – at Sacramento on August 15 and at Seattle on August 17 ... Grabbed double-digit rebounds in three straight games – Aug. 15 to 22. **2002:** Was a member of the Miami Sol...Ranked fourth in the WNBA in blocked shots per game (1.59) ... Led the team in blocked shots and ranked third in field goal percentage (60-of-129, .465) ... Scored in double figures on six occasions ... Blocked a season-high five shots on two occasions – at Charlotte on June 22 and at Detroit on July 20 ... Picked up a season-high two steals on three occasions – versus Houston on June 18, at Cleveland on June 25 and against Indiana on June 30 ... Grabbed a season-high seven rebounds on two occasions – vs. Washington on June 21 and at Indiana on July 12 ... Scored a season-high 14 points at Utah on July 31 ... Handed out a season-high four assists vs. Cleveland on Aug. 9. **2001**: Ranked ninth in the WNBA in blocked shots (49) ... Scored 10 or more points on five occasions ... Blocked a season-high three shots on eight occasions ... Scored a season-high 12 points at Utah on July 31 ... Handed out a season-high 10 rebounds at Detroit on July 13 ... Picked up a season-high three steals against Houston on June 29 ... Grabbed a season-high 11 rebounds at Orlando on July 10 ... Recorded her first career double-double with 12 points and 10 rebounds at Detroit on July 13 ... Picked up a season-high three steals against Houston on July 12 ... Handed out a season-high three assists on two occasions – July 22 at New York and Aug. 3 versus Phoenix.

RUTH RILEY

INTERNATIONAL

Has played for Sony Athinaikos in Byron, Greece. In the 2011/2012 offseason, Riley played for iaoning in Liaoning, China.

COLLEGE

Attended University of Notre Dame...Naismith Award winner her senior year... Led Notre Dame to its first national championship with 28 points, 13 rebounds and seven blocks in a 68-66 win against Purdue in 2001 ... Garnered NCAA Final Four Most Outstanding Player honors ... Earned Player of the Year honors from the Associated Press, Sports Illustrated and the Women's Basketball Journal ... Named to the NCAA Today's Top VIII and Verizon Women's Basketball Academic All-America of the Year ... Selected to the Verizon Academic All-America Team ... Consensus Associated Press First Team All-America selection ... BIG EAST Player of the Year ... Averaged 18.7 points and 7.8 rebounds per game her final year ... Led the nation in field goal percentage (.628) ... Finished her collegiate career with 2,072 points and 1,007 rebounds ... Established school records in career blocks (370) and field goal percentage (63.2).

PERSONAL

Helped Team USA capture the silver medal at the 2004 World University Games in Palma de Mallorca, Spain...Selected to the USA Women's Senior National Team for the Olympic Games ... Helped Team USA compile an undefeated record to capture the gold medal in 2004...Born on Aug. 28, 1979 in Ransom, Kan. ... Hails from Macy, Ind. ... Daughter of Sharon Riley ... Has one older sister, Rachel Cattin, and one younger brother, Jacob Riley ... Graduated from Notre Dame in May 2001 with degrees in psychology and sociology.

- Points 26 vs. Indiana 6/12/04
- Field Goals 9 Multiple
- Field Goals Attempted 21 vs. New York 7/24/04
- Three Point Field Goals Made 4 @ Phoenix 8/20/11
- Three Point Field Goals Attempted 5 @ Phoenix 8/20/11
- Free Throws 8 Multiple
- Free Throws Attempted 10 @ Charlotte 7/24/03
- Offensive Rebounds 6 Multiple
- Defensive Rebounds 11 @ Chicago 6/4/06
- Total rebounds 14 @ Chicago 6/4/06
- Assists 5 Multiple
- Steals 3 Multiple
- Blocks 6 @ Houston 6/26/07
- Minutes 42 @ Connecticut 6/22/03

CAROLYN SWORDS



POSITION	Center
HEIGHT	6'6"
WEIGHT	212
WNBA YEARS	1
COLLEGE	Boston College
BIRTHDATE	July 19, 1989
BIRTHPLACE	Sudbury, MA
ACQUIRED	Selected by the Sky 15th overall in the 2011 WNBA Draft.

WNBA CAREER

2011: In her first season in the WNBA, Swords played 29 games and started four ... She averaged 2.7 points and 1.8 rebounds per game ... Her most outstanding game came on September 8th at Minnesota where Swords picked up nine points, grabbed eight boards, tallied four assists, and recorded three blocks.

INTERNATIONAL

During the 2011/2012 offseason Swords played for Mariana in Spain then moved to Turkey to play for Istanbul Universitesi.

COLLEGE

Second all-time leading scorer in Boston College history... Scored 2,029 career points ... Is No. 1 rebounder of all-time at BC with 1,159 boards ... No. 1 in blocks with 178 ... No. 1 in career FG percentage (67.6 career) Led the country in field goal percentage as a senior ... First BC player to finish the season as an individual national statistical champion ... Finished career with 46 double-doubles, a Boston College record ... Earned All-ACC first team in her junior and senior seasons, and second team as a sophomore...AP All-American Honorable Mention Team ... Recipient of the ACC Postgraduate Scholarship ... two-time All-ACC Academic team ... ECAC First Team... Two-time WBCA State Farm All-America finalist...All-ACC Tournament Second Team as a junior ... ACC All-Tournament team as a sophomore... Led the team in scoring (15.4 ppg.) and rebounding (9.0 rpg.), and led the country in field goal percentage (67.8) as a sophomore ... Owns the single season individual record for most rebounds with 316 and broke her own record of highest field goal percentage in the single season by shooting 67.8 percent from the floor Earned the Athletic Director's Award for Academic Achievement honor twice ... Received the Outstanding Scholar Athlete for the sophomore class... Played and started all 33 games as a freshman ... Led the team and was third in the country in field goal percentage of 64.2 as a freshman ... Named to the All-ACC Freshmen team and earned a spot on the All-ACC Academic team ... Was named ACC Rookie of the Week four times honor ... Received the Outstanding Scholar Athlete for the freshman class ... Named to the ACC Honor Roll.

PERSONAL

Born on July 19, 1989 ... Carolyn has a brother John and sister Marybeth ... Carolyn and her siblings reside in Sudbury, MA with their Aunt Susan Halliday and cousins Rob and Russ, who both played lacrosse at Bowdoin ... A National Honor Society student and a member of the Cum Laude Society ... Graduated from Boston College with a degree in communications.

- Points 9 @ Minnesota 9/8/11
- Field Goals 4 Multiple
- Field Goals Attempted 6 @ Minnesota 9/8/11
- Three Point Field Goals Made None
- Three Point Field Goals Attempted None
- Free Throws 4 @ New York 7/10/11
- Free Throws Attempted 4 @ New York 7/10/11
- Offensive Rebounds 2 Multiple
- Defensive Rebounds 6 @ Minnesota 9/8/11
- Total rebounds 8 @ Minnesota 9/8/11
- Assists 4 @ Minnesota 9/8/11
- Steals 2 @ Los Angeles 9/10/11
- Blocks 3 @ Minnesota 9/8/11
- Minutes 28 @ Los Angeles 9/10/11

SEASON	TEAM	G	GS	MPG	FG%	3P%	FT%	OFF	DEF	RPG	APG	SPG	BPG	то	PF	PPG
2011	CHI	29	4	7.5	0.53	0.000	0.88	0.6	1.2	1.8	0.3	0.2	0.2	0.55	0.90	2.7
Career		29	4	7.5	0.53	0.000	0.88	0.6	1.2	1.8	0.3	0.2	0.2	0.55	0.90	2.7

COURTNEY VANDERSLOOT





POSITION	Guard
HEIGHT	5'8"
WEIGHT	132
WNBA YEARS	1
COLLEGE	Gonzaga
BIRTHDATE	February 8, 1989
BIRTHPLACE	Kent, WA
ACQUIRED	Selected by the Sky third overall in the 2011 WNBA Draft.

WNBA CAREER

2011: In her first season in the WNBA, Vandersloot played in all 34 games starting in 26... She averaged 6.5 points, 2.0 rebounds, and 3.7 assists per game ... She had eight games where she scored in double figures, most notably on June 10th where she scored 18 points and 5 assists in a win over Connecticut ... She was named to the 2011 All-Star team as a reserve player and scored eight points, tallied two assists, and grabbed three boards in 13 minutes. On September 10th, Vandersloot set the Sky's single-season assists record with 124 assists in a season. At the end of the year Vandersloot was named to the WNBA All-Rookie Team.

INTERNATIONAL

In the 2011/2012 offseason Vandersloot played for Besiktas in Turkey.

COLLEGE

As a freshman at Gonzaga, Vandersloot averaged 10.6 points, 3.9 rebounds, and 5.6 assists per game. She was named the West Coast Conference newcomer of the year. Her next year Courtney set a school record as she finished with 239 assists averaging 7.3 a game. She averaged 16.4 points per game and earned her first of three WCC Player of the Year awards. During Vandersloot's junior year, she broke her own school record of assists and averaged 9.4 per game, which led Division I women's basketball. In her final year, she was named the Frances Pomeroy Naismith Award recipient for most outstanding Division I player no taller than 5'8", the Nancy Lieberman Award recipient for most outstanding DI point guard, and was listed in several All-American teams. Vandersloot was the first ever Division I player — man or woman — to notch more than 2000 points and 1000 assists in a career.

PERSONAL

Born on February 8, 1989 in Kent, Washington, Courtney was the daughter of two parents who worked at Boeing. She grew up playing sports of all kinds with neighborhood children. She credits playing against all the neighborhood boys as a very important aspect to her future development.

- Points 18 vs. Connecticut 6/10/11
- Field Goals 7 Multiple
- Field Goals Attempted 13 vs. Minnesota 8/12/11
- Three Point Field Goals Made 4 vs. Connecticut 6/10/11
- Three Point Field Goals Attempted 5 Multiple
- Free Throws 4 Multiple
- Free Throws Attempted 6 vs. Connecticut 7/23/11
- Offensive Rebounds 1 Multiple

- Defensive Rebounds 5 Multiple
- Total rebounds 5 Multiple
- Assists 10 vs. Connecticut 6/23/11
- Steals 2 Multiple
- Blocks 2 Multiple
- Minutes 39 vs. Connecticut 6/23/11

SEASON	TEAM	G	GS	MPG	FG%	3P%	FT%	OFF	DEF	RPG	APG	SPG	BPG	TO	PF	PPG
2011	CHI	34	26	22.9	0.39	0.27	0.77	0.1	1.8	2.0	3.7	0.7	0.4	2.71	2.53	6.5
Career		34	26	22.9	0.39	0.27	0.77	0.1	1.8	2.0	3.7	0.7	0.4	2.71	2.53	6.5

LE'COE WILLINGHAM



POSITION	Forward
HEIGHT	6'0"
WEIGHT	200
WNBA YEARS	8
COLLEGE	Auburn '04
BIRTHDATE	February 10, 1981
BIRTHPLACE _	Augustana, GA
ACQUIRED	Acquired via trade from Seattle on January 2, 2012 for 2nd overall pick in the 2012 draft

WNBA CAREER

2011: Scored double figures for the fourth time on July 9 vs. Los Angeles, setting a new career high of double figure games for a season... was 7-of-12 from the field in loss at Minnesota ... a perfect 3-of-3 from the field, with two from long range, for eight points vs Connecticut ... hit 2-of-3 from long range vs, Phoenix, 9/9. 2010: Averaged 5.5 ppg, 4.1 rpg, 0.7 apg and 15.6 mpg in 33 games...Scored a season-high 13 on July 6 vs. New York...Led the team in rebounds three times...Scored 10-plus points three times...Pulled down 10-plus rebounds 1 time...Grabbed a season-high 10 rebounds on July 25 vs. Tulsa...Grabbed a seasonhigh 5 offensive rebounds on Aug. 5 vs. Connecticut...Started twice. 2009: Was one of four players to start every game this season... Led team in shooting percentage (.533, 3rd-WNBA)... Averaged 10.0 points per game, marking the second-straight year she's posted at least 10 points per game... Scored a career-high 26 points on June 13 vs. SAC... Grabbed 5-plus rebounds 16 times (12-4)... Posted 10+ points 15 times... Posted 15-plus points four times... Recorded 10-plus points and 5-plus rebounds eight times... Posted 20-plus points and 5-plus rebounds once... Led the Mercury in rebounding four times... Recorded season highs in assists (5) and steals (3) on Aug. 1 at MIN. 2008: Was one of five Mercury players to appear in all 34 games in 2008, including 27 starts...Shot a league-best 57.0 percent from the floor, far surpassing the Mercury's previous franchise record set in 2001 (Maria Stepanova, 50.7 percent)...Recorded career-highs in scoring (10.1 ppg), rebounding (5.9 rpg), assists (0.9 apg), steals (0.7 spg) and minutes (24.5 mpg)... Recorded a career-high 17 points on June 16, 2008 vs. Detroit...Grabbed a career-high 12 rebounds at Los Angeles on June 6, 2008...Recorded 10+ points 19 times and 15-plus points five times...Recorded 5-plus rebounds a team-high tying 23 times and 10+ rebounds three times...Recorded her first two career double-doubles in a three-game span from June 6-14, 2008...Led the team in rebounds 10 times, steals five times, blocks twice and minutes once...Signed with the Mercury on March 10, 2008. 2007: Appeared in 28 games, including five starts...Averaged a career-high 11.4 minutes per game...Recorded a season-high 10 points against San Antonio (6/23)...Grabbed a career-high eight rebounds against Phoenix (6/2). 2006: Third-year forward appeared in a career-high 29 games...Scored a season-high 10 points at Charlotte (6/10)...Made her first career WNBA three-pointer in that game...Finished the season 6 of 10 from behind the arc...Matched her season high with six rebounds against New York (8/1)...Had a career-high three assists twice...Had a single-season career-high 25 made field goals. 2005: Saw limited plaving time this season...Scored a season-high seven points against Washington (8/26), making 3-of-5 shots with three rebounds...Appeared in first six games of the season, averaging just over six minutes per game. 2004: Appeared in final 17 games... Scored 12 points on 6-of-9 shooting at Detroit (7/21)...Had career highs with six made free throws on seven attempts in win over Indiana (9/19)...Had a career-high six rebounds at Minnesota (7/22).

SEASON	TEAM	G	GS	MPG	FG%	3P%	FT%	OFF	DEF	RPG	APG	SPG	BPG	то	PF	PPG	
2011	SEA	3	0	13	0.27	0.000	0.000	1.0	2.3	3.3	0.7	0.3	0.0	0.67	2.0	2.0	
Career		3	0	13	0.27	0.000	0.000	1.0	2.3	3.3	0.7	0.3	0.0	0.67	2.0	2.0	

INTERNATIONAL

Joined Halcon Avenida prior to the 2008-09 season and reached the 2009 Euroleague Final Four, losing to Spartak Moscow Region in the championship game...Averaged 14.5 points and 7.1 rebounds in 2009-10...Spent the 2006-07 offseason playing for T.E.D. Kayseri Koleji in Turkey...Played for Hapoel Haifa Motzkin in Israel in 2005-06... Spent 2004-05 offseason playing for Bnei Yehuda in Israel, where she was named Most Valuable Player of the Month.

COLLEGE

Finished her career among Auburn's top ten career leaders in starts, points, field goals made, field goal percentage, free throws made, free throws attempted, rebounds, No. 7 scorer all-time (1,475 points) and sixth all-time rebounder (927)...Led Auburn to a 22-9 record and an appearance in the second round of the NCAA Tournament as a senior....Kodak/WBCA All-America finalist in the 2003-04 season... Named MVP as a senior....Three-time All-SEC (2004, 2002 and 2000)....Redshirted 2000-01 season...Named to the All-SEC freshman team...Scored a team-high 14 points in WNIT Championship win over Baylor including the game-winning shot.

PERSONAL

Daughter of Louis Willingham and Louise Shivers...Majored in psychology at Auburn University...Has three brothers: Louis, Jr., Gavin and Tony...Has a son named Derrick

- Points 26 vs. Sacramento 6/13/09
- Field Goals 11 vs. Sacramento 6/13/09
- Field Goals Attempted 17 vs Sacramento 6/13/09
- Three Point Field Goals Made 2 Multiple
- Three Point Field Goals Attempted 4 vs. San Antonio 6/29/10
- Free Throws 7 vs San Antonio 6/23/09
- Free Throws Attempted 8 Multiple

- Offensive Rebounds 8 @ Los Angeles, 6/6/08
- Defensive Rebounds 8 Multiple
- Total Rebounds 12 @ Los Angeles 6/6/08
- Assists 5 @ Minnesota 8/1/09
- Steals 3 Multiple
- Blocks 2 Multiple
- Minutes 33 vs Detroit 7/18/09

TAMERA YOUNG



POSITION	Forward
HEIGHT	6'2"
WEIGHT	172
WNBA YEARS	4
COLLEGE	James Madison
BIRTHDATE	October 30, 1986
BIRTHPLACE	Wilmington, NC
ACQUIRED	Acquired via trade from Atlanta in exchange for Armintie Price on August 12, 2009

WNBA CAREER

2011: Young played in 33 games and started 19... She averaged 7.9 points, 3.8 rebounds, and 1.3 assists per game. Tamera surpassed the 100 steal mark and set a career high with seven steals on August 20th at Washington ... Young set her career high in rebounds per game with 15 on August 9 at Connecticut...Of those 15 rebounds, 11 of them came on the defensive side. **2010:** Young started 22 of 32 games played in her 4th WNBA season and first full season with the Sky... Averaged 6.8 points, 3.1 rebounds and a career-high 1.6 assists in 18.6 minutes per game ... Young scored a season-high 15 points against Connecticut on July 1 ... On August 4 she scored 14 points and grabbed seven rebounds against the Sparks. **2009:** Acquired from Atlanta in exchange for Armintie Price on August 12 ... Started 6 of 10 games played with the Sky ... Averaged five points and three rebounds in 12.9 minutes per game with Chicago ... Scored a season-high 14 points in a 76-67 loss against Detroit on August 22. **2008:** Appeared in 33 games for the Dream, including 15 starts in her rookie season... Averaged 7.3 points, 4.2 rebounds and 1.2 assists per game... Scored a career-high 26 points against Detroit on June 29... Recorded a career-high 13 rebounds against San Antonio on June 18... Tied for second on team in rebounding (4.2 rpg)...Tied for single-game record for steals (5 vs. Washington on June 20).

INTERNATIONAL

In the 2010/2011 offseason Young played for Basket Landes in France. In the 2011/2012 offseason Young played for Istanbul Universitesi in Turkey then moved to play in Israel for Ashdod.

COLLEGE

CAA and school career scoring record (2,121)... Second on JMU and CAA career rebounding list (1,127) and only the second player in school history with more than 1,000 rebounds... School-record season points (693) and season scoring average (20.4)... School record career scoring average (16.7)... School-record career steals (275)... School-record career starts (125)... School-record 44 consecutive games in double figures... School-record 38 points in a single game... CAA Player of the Year (2007-08)... Associated Press All-America honorable mention as a senior... Leading scorer (20.4) and rebounder (10.4) in the CAA as a senior... Earned all- CAA first team honors three times... Named to the Richmond Times-Dispatch All-State First-Team three times... Named to the CAA All-Tournament and All- Defensive teams as a sophomore... Named to the CAA All-Rookie team as a freshman... Set the freshman record for steals.

SEASON	TEAM	G	GS	MPG	FG%	3P%	FT%	0FF	DEF	RPG	APG	SPG	BPG	TO	PF	PPG
2011	CHI	33	19	24.0	0.43	0.14	0.72	1.2	2.5	3.8	1.3	1.1	0.3	1.88	2.97	7.9
Career		119	62	19.6	0.37	0.280	0.71	1.1	2.3	3.4	1.2	0.9	0.3	1.60	2.40	6.7

TAMERA YOUNG

PERSONAL

Daughter of Greg Young and Lynda Nichols-Brown and John Brown....Has a brother, A.J., and two sisters, Nikia and Valerie... Nickname is Tee... Hobbies include watching movies and shopping... Lists the Bible as her favorite book... Favorite actress is Sanaa Lathan and favorite actor is Denzel Washington... Wears her hair in pigtails during most games, a superstition that started in college... First player from James Madison to play in the WNBA... Majored in Kinesiology with a concentration in sports management and a minor in business at James Madison... Attended the same high school in North Carolina (Laney High School) as Michael Jordan.

- Points 26 @ Detroit 6/29/08
- Field Goals 8 @ Seattle 9/12/08
- Field Goals Attempted 16 vs. Phoenix 7/1/08Three Point Field Goals Made 3 @Detroit
- 6/29/08
- Three Point Field Goals Attempted 5 vs. New York 7/23/10
- Free Throws 9 @ Detroit 6/29/08

- Free Throws Attempted 10 multiple
- Offensive Rebounds 8 vs. San Antonio 6/18/08
- Defensive Rebounds 11 @ Connecticut 8/9/11
- Total Rebounds 15 @ Connecticut 8/9/11
- Assists 7 vs. San Antonio 6/18/08
- Steals 7 @ Washington 8/20/11
- Blocks 2 (multiple) @ Atlanta 7/3/10
- Minutes 38 @ Houston 6/16/08

2011 REGULAR SEASON REVIEW

REGULAR SEASON STATS SEASON NOTES 2011/2012 TRANSACTIONS GAME-BY-GAME RESULTS GAME-BY-GAME STATS INDIVIDUAL & TEAM HIGHS SKY INDIVIDUAL-TEAM HIGHS & LOWS OPPONENT INDIVIDUAL-TEAM HIGHS & LOWS GAME LEADERS

2011 REGULAR SEASON STATS

PLAYER	G	GS	MIN	FG%	3P%	FT%	OFF	DEF	RPG	APG	SPG	BPG	TO	PF	PPG
Sylvia Fowles	34	34	34.6	0.59	0.000	0.766	2.9	7.3	10.2	0.6	1.2	2.0	2.8	2.5	20.0
Epiphanny Prince	34	27	29.4	0.38	0.373	0.804	0.7	1.4	2.1	3.0	2.3	0.4	1.7	2.2	13.6
Shay Murphy	10	0	20.5	0.37	0.400	0.929	2.6	2.2	4.8	1.1	1.3	0.4	1.9	2.9	9.8
Tamera Young	33	19	24.0	0.43	0.143	0.724	1.2	2.5	3.8	1.3	1.1	0.3	1.9	3.0	7.9
Courtney Vandersloot	34	26	22.9	0.39	0.271	0.766	0.1	1.8	2.0	3.7	0.7	0.4	2.7	2.5	6.5
Michelle Snow	34	30	24.1	0.46	0.000	0.760	1.1	5.1	6.3	1.9	0.5	1.3	2.1	2.5	5.9
Catherine Kraayeveld	33	15	20.6	0.4	0.409	0.733	0.7	1.9	2.6	1.2	0.6	0.2	1.2	1.2	5.9
Erin Thorn	34	7	16.8	0.41	0.395	0.947	0.3	1.4	1.7	2.4	0.3	0.1	1.7	0.4	5.4
Dominique Canty	22	8	15.0	0.32	0.143	0.576	0.4	0.9	1.2	2.0	0.5	0.1	1.5	1.7	4.1
Carolyn Swords	29	4	7.5	0.53	0.000	0.875	0.6	1.2	1.8	0.3	0.2	0.2	0.6	0.9	2.7
Lindsay Wisdom-Hylton	29	0	8.1	0.42	0.000	0.500	0.6	1.2	1.9	0.6	0.4	0.5	0.7	1.3	1.7
Angie Bjorklund	7	0	6.1	0.18	0.200	1.000	0.0	0.3	0.3	0.3	0.1	0.0	0.3	1.1	1.1
Team Averages	34	0	201.5	0.44	0.364	0.771	9.1	24.6	33.8	16.7	7.9	5.4	17.6	18.2	74.2
Opponents	34	0	201.5	0.42	0.337	0.763	9.7	22.8	32.6	16.6	9.2	4.7	14.7	17.4	75.2

2011 SKY SEASON NOTES

>> The Sky set a new attendance record of 94,116 for the 2011 season, with a 5,536 average per game.

>> The Sky set a single game attendance record of 13,838 against Tulsa on July 13.

>> Sylvia Fowles, Courtney Vandersloot and Epiphanny Prince were all named to the 2011 WNBA Eastern Conference All-Star Team. >> Sylvia Fowles was named the 2011 Defensive Player of the Year and to the WNBA All-Defensive Team.

>> Courtney Vandersloot was named to the 2011 All-Rookie Team.

>> Sylvia Fowles became only the second player in WNBA history to average at least 20 (20.0) points and 10 (10.2) rebounds per game. >> Sylvia Fowles set and broke her own singleseason record for most points scored with 606.

>> Sylvia Fowles set the Sky single-season record with 85 offensive rebounds.

>> Courtney Vandersloot set a new Sky singleseason record with 127 assists.

>> The Sky blocked 183 shots in 2011, a singleseason record for the team.

2011/2012 TRANSACTIONS



2012 TRANSACTIONS

- May 16: Felicia Chester-Wootton was waived
- May 14: Sydney Carter was waived
- May 14: Shey Peddy was waived
- May 11: Lindsay Wisdom-Hylton was waived
- May 3: Lykendra Johnson was waived
- April 25: Lykendra Johnson signed as a free agent
- April 16: Sydney Carter drafted as 27th overall pick in WNBA Draft
- April 16: Shey Peddy drafted as 23rd overall pick in WNBA Draft
- April 16: Sky re-signed Sylvia Fowles
- March 14: Sky acquired Sonja Petrovic in a trade for a 2013 second round draft pick from San Antonio
- February 28: Felicia Chester-Wootton signed as free agent
- February 22: Ticha Penicheiro signed as free agent
- February 21: Sky re-signed Tamera Young
- February 7: Sky re-signed Shay Murphy
- February 6: Ruth Riley signed as a free agent
- January 2: Sky acquires Swin Cash and Le'Coe Willingham from Seattle Storm in exchange for No.2 overall pick

2011 TRANSACTIONS

- July 25: Sky signed Eshaya Murphy
- July 22: Angie Bjorlund was waived
- June 2: Sameka Christon was waived
- June 1: Linda Frohlich was waived
- May 27: Sky waived Jolene Anderson and Amy Jaeschke

2011 GAME-BY-GAME RESULTS

		HIGHS									
DATE	OPP	RESULT	RECORD	SCORER	REBOUNDER	ASSISTS	OPP SCORER	ATTENDANCE			
4-Jun	@IND	L, 65-57	0-1	Prince 20	Three with 7	Vandersloot 7	Douglas 19	8024			
10-Jun	CON	W, 78-75	1-1	Fowles 23	Fowles 13	Prince 7	Montgomery 22	6609			
11-Jun	@WAS	W, 84-77	2-1	Fowles 23	Snow 9	Canty 6	Ajavon 24	11943			
17-Jun	NY	W, 85-73	3-1	Fowles 27	Fowles 11	Prince 8	Pondexter 20	5718			
19-Jun	@CON	L, 83-68	3-2	Fowles 23	Fowles 10	Vandersloot 7	Charles 31	6875			
21-Jun	@ATL	L, 71-68	3-3	Fowles 21	Snow 12	Vandersloot 6	McCoughtry 14	6154			
23-Jun	CON	W, 107-101	4-3	Prince 25	Snow 17	Vandersloot 10	Montgomery 33	3319			
25-Jun	РНО	L, 86-78	4-4	Fowles 28	Fowles 11	Vandersloot 4	Taurasi 23	5547			
28-Jun	SA	L, 84-74	4-5	Prince 19	Fowles 12	Two with 4	Young 19	3894			
1-Jul	@PHO	L, 97-84	4-6	Prince 19	Two with 8	Prince 6	Taurasi 24	9517			
5-Jul	WAS	W, 78-65	5-6	Fowles 34	Fowles 16	Thorn 4	Coleman 14	3187			
9-Jul	ATL	W, 81-69	6-6	Prince 24	Fowles 12	Vandersloot 9	McCoughtry 17	5679			
10-Jul	@NY	L, 80-73	6-7	Two with 14	Fowles 8	Prince 3	Two with 18	7315			
13-Jul	TUL	W, 72-54	7-7	Fowles 21	Fowles 13	Two with 6	Lacy 13	13838			
16-Jul	@ATL	L, 76-68	7-8	Fowles 20	Snow 13	Thorn 9	McCoughtry 24	7413			
19-Jul	SEA	W, 78-69	8-8	Fowles 24	Fowles 9	Vandersloot 7	Bird 26	6026			
21-Jul	@IND	L, 77-63	8-9	Fowles 21	Snow 6	Thorn 5	Davenport 20	8050			
26-Jul	CON	L, 77-66	8-10	Prince 16	Fowles 12	Young 5	Jones 22	3091			
28-Jul	@TUL	W, 64-55	9-10	Fowles 14	Snow 11	Vandersloot 5	Latta 22	4012			
30-Jul	LA	L, 88-84	9-11	Thorn 17	Fowles 9	Prince 5	Milton-Jones 19	5909			
4-Aug	@NY	L, 59-49	9-12	Fowles 11	Fowles 9	Prince 3	Pondexter 15	10133			
7-Aug	IND	W, 88-69	10-12	Two with 21	Fowles 12	Thorn 4	Douglas 14	5794			
9-Aug	@CON	L, 68-59	10-13	Fowles 19	Young 15	Vandersloot 3	Charles 16	6049			
12-Aug	MIN	L, 79-76	10-14	Fowles 28	Fowles 13	Vandersloot 8	Whalen 16	6289			
14-Aug	@SA	W, 85-73	11-14	Fowles 28	Fowles 17	Canty 6	Perkins 18	7060			
20-Aug	@WAS	W, 71-70	12-14	Fowles 25	Fowles 11	Two with 4	Ajavon 23	10273			
23-Aug	ATL	L, 83-80	12-15	Fowles 20	Fowles 12	Snow 3	McCoughtry 22	2876			
26-Aug	WAS	W, 80-67	13-15	Prince 18	Fowles 12	Two with 5	Langhorne 19	4434			
28-Aug	NY	W, 74-73	14-15	Two with 17	Fowles 14	Two with 4	Pierson 19	5707			
30-Aug	@NY	L, 71-67	14-16	Fowles 22	Fowles 8	Thorn 5	Pondexter 19	6634			
4-Sep	IND	L, 88-80	14-17	Prince 21	Fowles 9	Prince 6	Two with 17	6199			
8-Sep	@MIN	L, 78-69	14-18	Two with 17	Swords 8	Two with 4	Augustus 22	8781			
10-Sep	@LA	L, 74-67	14-19	Fowles 18	Fowles 11	Canty 6	Milton-Jones 15	13501			
11-Sep	@SEA	L, 81-70	14-20	Fowles 30	Fowles 13	Thorn 7	Two with 17	13659			

2011 GAME-BY-GAME STATS

DATE	OPP	FG-FGA	РСТ	3FG-A	PCT	FT-FTA	PCT	OR	DR	TR	A	PF	ST	TO	BS	PTS
4-Jun	@IND	20-57	35.1	7-15	46.7	10-15	66.7	6	30	36	12	20	7	17	6	57
10-Jun	CON	33-66	50.0	5-14	35.7	7-15	46.7	7	31	38	22	19	6	12	6	78
11-Jun	@WAS	30-50	60.0	9-16	56.2	15-18	83.3	2	19	21	23	13	8	12	8	84
17-Jun	NY	29-61	47.5	5-18	27.8	22-24	91.7	8	26	34	20	23	8	17	1	85
19-Jun	@CON	25-62	40.3	7-24	29.2	11-12	91.7	7	26	33	17	23	10	18	4	68
21-Jun	@ATL	27-68	39.7	4-13	30.8	10-19	52.6	10	28	38	18	21	8	19	11	68
23-Jun	CON	43-77	55.8	4-12	33.3	17-27	63.0	9	35	44	28	22	5	19	5	107
25-Jun	РНО	27-67	40.3	5-18	27.8	19-24	79.2	12	17	29	13	20	11	17	5	78
28-Jun	SA	27-64	42.2	5-15	33.3	15-19	78.9	7	28	35	15	22	7	16	8	74
1-Jul	@PHO	32-70	45.7	2-10	20.0	18-21	85.7	11	22	33	14	30	9	21	8	84
5-Jul	WAS	26-54	48.1	1-3	33.3	25-33	75.8	11	27	38	14	19	8	15	5	78
9-Jul	ATL	28-62	45.2	3-14	21.4	22-29	75.9	8	28	36	16	19	12	20	11	81
10-Jul	@NY	28-63	44.4	5-17	29.4	12-13	92.3	11	23	34	12	21	4	19	5	73
13-Jul	TUL	32-66	48.5	1-4	25.0	7-12	58.3	10	27	37	18	11	15	19	6	72
16-Jul	@ATL	25-70	35.7	7-15	46.7	11-13	84.6	17	21	38	15	17	9	21	10	68
19-Jul	SEA	30-63	47.6	3-6	50.0	15-17	88.2	9	24	33	19	11	10	15	4	78
21-Jul	@IND	22-54	40.7	4-10	40.0	15-20	75.0	9	18	27	15	20	8	18	6	63
26-Jul	CON	26-56	46.4	3-8	37.5	11-15	73.3	4	27	31	17	18	6	20	5	66
28-Jul	@TUL	23-60	38.3	2-7	28.6	16-23	69.6	10	26	36	12	15	9	13	6	64
30-Jul	LA	33-71	46.5	10-21	47.6	8-10	80.0	12	16	28	21	19	9	8	0	84
4-Aug	@NY	18-60	30.0	1-10	10.0	12-17	70.6	11	25	36	6	15	11	22	5	49
7-Aug	IND	29-61	47.5	8-16	50.0	22-26	84.6	9	30	39	19	13	6	17	4	88
9-Aug	@CON	19-69	27.5	3-10	30.0	17-24	70.8	12	27	39	10	20	12	15	2	58
12-Aug	MIN	31-71	43.7	3-10	30.0	11-15	73.3	6	26	32	15	16	8	10	6	76
14-Aug	@SA	33-68	48.5	4-12	33.3	15-19	78.9	12	33	45	18	20	6	17	5	85
20-Aug	@WAS	28-66	42.4	7-12	58.3	8-11	72.7	10	18	28	16	16	16	19	5	71
23-Aug	ATL	32-72	44.4	6-11	54.5	10-13	76.9	17	20	37	15	15	12	24	7	80
26-Aug	WAS	29-60	48.3	8-13	61.5	14-17	82.4	5	29	34	21	16	3	16	7	80
28-Aug	NY	29-59	49.2	6-16	37.5	10-12	83.3	6	27	33	21	10	5	17	7	74
30-Aug	@NY	22-51	43.1	5-15	33.3	18-19	94.7	6	23	29	17	24	6	20	0	67
4-Sep	IND	32-64	50.0	4-12	33.3	12-18	66.7	8	17	25	22	20	7	16	4	80
8-Sep	@MIN	25-69	36.2	7-23	30.4	12-14	85.7	9	23	32	15	16	3	10	8	69
10-Sep	@LA	26-63	41.3	3-14	21.4	12-14	85.7	7	25	32	17	21	2	13	3	67
11-Sep	@SEA	24-59	40.7	6-14	42.9	16-18	88.9	12	16	28	14	13	3	12	2	70

2011 INDIVIDUAL & TEAM HIGHS

PLAYER	MIN	FGS	FT	OFF REB	DEF REB	TOT REB	ASSISTS	STEALS	то	BLOCKS	PTS
A. Bjorklund	12C JUL. 13 vs Tulsa	1C(2) JUL. 9 vs Atl.	3C JUN. 17 vs N.Y.	0C	1C(2) JUL. 9 vs Atl.	1C(2) JUL. 9 vs Atl.	1C(2) JUL. 13 vs Tulsa	1C JUL. 9 vs Atl.	1C(2) JUL. 13 vs Tulsa	0C	3C(2) JUL. 9 vs Atl.
D. Canty	29	5	6	3	4	5	6 (3)	2 (2)	4 (2)	1 (2)	16
	SEP. 10	SEP. 10	SEP. 10	AUG. 4	SEP. 10	SEP. 10	SEP. 10	SEP. 4	AUG. 30	SEP. 4	SEP. 10
	at L.A.	at L.A.	at L.A.	at N.Y.	at L.A.	at L.A.	at L.A.	vs Ind.	at N.Y.	vs Ind.	at L.A.
S. Fowles	46C	12	14C	7C(3)	12 (2)	17	3 (2)	4T	7T	8C	34
	JUN. 23	AUG. 14	JUL. 5	SEP. 11	AUG. 28	AUG. 14	SEP. 4	JUN. 25	AUG. 20	JUL. 16	JUL. 5
	vs Conn.	at S.A.	vs Wash.	at Sea.	vs N.Y.	at S.A.	vs Ind.	vs Phoe.	at Wash.	at Atl.	vs Wash.
C. Kraayev	36	6	3 (2)	3 (2)	8	11	4	2 (4)	6	2	19
	JUN. 19	JUN. 11	JUL. 19	JUN. 10	JUN. 10	JUN. 10	JUN. 10	AUG. 28	AUG. 30	AUG. 26	JUN. 11
	at Conn.	at Wash.	vs Sea.	vs Conn.	vs Conn.	vs Conn.	vs Conn.	vs N.Y.	at N.Y.	vs Wash.	at Wash.
S. Murphy	26	6	6C(2)	5	4	7 (2)	3	4C	4T	2T	21C
	AUG. 9	AUG. 7	AUG. 9	AUG. 23	JUL. 26	AUG. 23	JUL. 30	AUG. 9	AUG. 4	AUG. 14	AUG. 7
	at Conn.	vs Ind.	at Conn.	vs Atl.	vs Conn.	vs Atl.	vs L.A.	at Conn.	at N.Y.	at S.A.	vs Ind.
E. Prince	39C	9C	11C	3C	5	5	8C	5T(6)	4 (4)	2C	25C
	JUN. 19	JUL. 19	JUL. 9	JUL. 30	JUN. 10	JUN. 10	JUN. 17	AUG. 23	JUL. 16	JUL. 21	JUN. 23
	at Conn.	vs Sea.	vs Atl.	vs L.A.	vs Conn.	vs Conn.	vs N.Y.	vs Atl.	at Atl.	at Ind.	vs Conn.
M. Snow	40	6 (2)	5	4	16C	17	5	2 (4)	6T	6	13 (2)
	JUN. 23	JUL. 1	JUL. 9	JUN. 28	JUN. 23	JUN. 23	JUN. 21	AUG. 9	JUL. 26	JUL. 9	JUL. 9
	vs Conn.	at Phoe.	vs Atl.	vs S.A.	vs Conn.	vs Conn.	at Atl.	at Conn.	vs Conn.	vs Atl.	vs Atl.
C. Swords	28C	4C(2)	4C	2C(2)	6C	8C	4C	2C	3C	3C	9C
	SEP. 10	SEP. 8	JUL. 10	SEP. 11	SEP. 8	SEP. 8	SEP. 8	SEP. 10	SEP. 11	SEP. 8	SEP. 8
	at L.A.	at Minn.	at N.Y.	at Sea.	at Minn.	at Minn.	at Minn.	at L.A.	at Sea.	at Minn.	at Minn.
E. Thorn	34	7	3	2	6	6	9C	2	6C	1T(3)	17 (3)
	SEP. 10	AUG. 28	JUL. 21	JUL. 10	AUG. 14	AUG. 14	JUL. 16	JUN. 28	JUL. 26	SEP. 10	SEP. 8
	at L.A.	vs N.Y.	at Ind.	at N.Y.	at S.A.	at S.A.	at Atl.	vs S.A.	vs Conn.	at L.A.	at Minn.
C. Vandersloot	39C	7C(2)	4C(2)	1C(5)	5C(4)	5C(5)	10C	3C	7C	2C(2)	18C
	JUN. 23	JUL. 9	JUN. 25	SEP. 11	SEP. 8	SEP. 8	JUN. 23	JUL. 9	JUL. 9	SEP. 8	JUN. 10
	vs Conn.	vs Atl.	vs Phoe.	at Sea.	at Minn.	at Minn.	vs Conn.	vs Atl.	vs Atl.	at Minn.	vs Conn.
L. Wisdom-Hylton	18	3	2T	4	6	8	4C	2T	3T(3)	3T	6 (2)
	JUL. 1	JUL. 1	JUN. 19	JUL. 1	JUN. 19	JUL. 1	JUN. 19	JUL. 9	JUL. 1	JUL. 1	JUL. 1
	at Phoe.	at Phoe.	at Conn.	at Phoe.	at Conn.	at Phoe.	at Conn.	vs Atl.	at Phoe.	at Phoe.	at Phoe.
T. Young	37 (2)	8T	5	4	11C	15C	5	7C	5	1 (9)	20
	SEP. 11	JUN. 23	AUG. 14	AUG. 9	AUG. 9	AUG. 9	JUL. 26	AUG. 20	SEP. 4	SEP. 10	JUN. 23
	at Sea.	vs Conn.	at S.A.	at Conn.	at Conn.	at Conn.	vs Conn.	at Wash.	vs Ind.	at L.A.	vs Conn.
SKY High Games	250 JUN. 23 vs Conn.	43 JUN. 23 vs Conn.	25 JUL. 5 vs Wash.	17 (2) AUG. 23 vs Atl.	35 JUN. 23 vs Conn.	45 AUG. 14 at S.A.	28 JUN. 23 vs Conn.	16 AUG. 20 at Wash.	25 AUG. 23 vs Atl.	11 (2) JUL. 9 vs Atl.	107 JUN. 23 vs Conn.
SKY Low Games	200 (33) SEP. 11 at Sea.	18 AUG. 4 at N.Y.	7 (2) JUL. 13 vs Tulsa	2 JUN. 11 at Wash.	16 (2) SEP. 11 at Sea.	21 JUN. 11 at Wash.	6 AUG. 4 at N.Y.	2 SEP. 10 at L.A.	11 (2) SEP. 8 at Minn.	0 (2) AUG. 30 at N.Y.	49 AUG. 4 at N.Y.
OPPONENT High Games	250 JUN. 23 vs Conn.	35 JUN. 23 vs Conn.	42 JUL. 1 at Phoe.	16 AUG. 28 vs N.Y.	30 AUG. 12 vs Minn.	42 AUG. 12 vs Minn.	25 SEP. 10 at L.A.	15 AUG. 30 at N.Y.	25 JUL. 13 vs Tulsa		101 JUN. 23 vs Conn.
OPPONENT Low Games	200 (33) SEP. 11 at Sea.	17 JUL. 13 vs Tulsa	5 AUG. 7 vs Ind.	3 AUG. 14 at S.A.	15 JUL. 10 at N.Y. 2 Chicago Sky	20 AUG. 14 at S.A.	9 JUL. 5 vs Wash.	3 JUL. 28 at Tulsa	8 SEP. 10 at L.A.	0 JUN. 19 at Conn.	54 JUL. 13 vs Tulsa

2011 SKY INDIVIDUAL HIGHS - TEAM HIGH & LOWS







CATEGORY	SKY TEAM HIGH	SKY TEAM LOWS
Minutes	(N/A)	(N/A)
Points	101 vs. CON, 6/23	49 @ NY, 8/4
FGM	43 vs. CON, 6/23	18 @ NY, 8/4
FGA	77 vs. CON, 6/23	50 @ WAS, 6/11
3PM	10 vs. LA, 7/30	1 vs. WAS, 7/5
		1 vs. TUL, 7/13
3PA	24 @ CON, 6/19	1 @ NY, 8/4
FTM	25 vs. WAS, 7/5	3 vs. WAS, 7/5
	33 vs. WAS, 7/5	7 vs. CON, 6/10
FTA	17 @ ATL, 7/16	7 v. TUL, 7/13
Off. Reb.	17 v. ATL, 8/23	10 vs. LA, 7/30
Def. Reb.	35 vs. CON, 6/23	2 @ WAS, 6/11
Tot. Reb.	45 @ SA, 8/14	16 vs. LA, 7/30
AST	28 vs. CON, 6/23	21 @ WAS, 6/11
ST	16 @ WAS, 8/20	6 @ NY, 8/4
то	24 vs. ATL, 8/23	2 @ LA, 9/10
BL	11 @ ATL, 6/21	8 vs. LA, 7/30
	11 v. ATL, 7/9	0 vs. LA, 7/30
PF	30 @ PHO, 7/1	10 vs. NY, 8/28
PF		,

0.1 1 10000				
CATEGORY	HIGH	PLAYER	OPPONENT	DATE
Minutes	46	Fowles	vs. Connecticut	Jun 23
Points	34	Fowles	vs. Washington	Jul 5
FGM	12	Fowles	@ Seattle	Aug 14
FGA	21	Fowles	vs. Connecticut	Jun 23
3PM	6	Kraayeveld	@ Washington	Jun 11
3PA	10	Prince	@ Connecticut	June 19
FTM	14	Fowles	vs. Washington	Jul 5
FTA	17	Fowles	vs. Washington	Jul 5
Off. Reb.	7	Fowles (3 times)	vs. Washington	Jul 5
			@ Washington	Aug 20
			@ Seattle	Sep 11
Def. Reb.	16	Snow	vs. Connecticut	Jun 23
Tot. Reb.	17	Snow	vs. Connecticut	June 23
AST	17	Fowles	@ San Antonio	Aug 14
ST	10	Vandersloot	vs. Connecticut	Jun 23
то	7	Young	@ Washington	Aug 20
BL				
PF	8	Fowles	@ Atlanta	Jul 16

OPPONENT

CATEGORY	HIGH	PLAYER	OPPONENT	DATE
Minutes	46	Charles	vs. Connecticut	Jun 23
Points	33	Montgomery	vs. Connecticut	Jun 23
FGM	13	Charles	@ Connecticut	Jun 19
FGA	23	McCoughtry	vs. Atlanta	Jul 9
	23			
	23	Bird	vs. Seattle	July 19
3PM	6	Montgomery	vs. Connecticut	Jun 23
3PA	9	Riley	vs. Tulsa	Jul 13
FTM	12	Pondexter	vs. New York	Jun 17
FTA	14	Pondexter	vs. New York	Jun 17
Off. Reb.	8	Jackson	@ Tulsa	Jul 28
Def. Reb.	11	Charles	vs. Connecticut	Jul 26
Tot. Reb.	15	Charles	vs. Connecticut	Jul 26
AST	10	Price	@ Atlanta	Jul 16
ST	10	Whalen	@ Minnesota	Sep 8
то	7	Anosike	@ Washington	Aug 20
BL				
PF	8	Bales	@ Atlanta	Jul 16

CATEGORY	OPPONENT TEAM HIGH	OPPONENT TEAM LOWS
Minutes	(N/A)	(N/A)
Points	107 vs. CON, 6/23	54 vs. TUL, 7/13
FGM	35 vs. CON, 6/23	17 vs. TUL, 7/13
FGA	88 vs. CON, 6/23	54 vs. WAS, 7/5
		54 @ SEA, 9/11
3PM	11 vs. CON, 6/23	0@ATL, 7/16
3PA	28 vs. CON, 6/23	4 @ ATL, 7/16
		4 vs. ATL, 8/23
FTM	42 @ PHO, 7/1	5 vs. IND, 8/7
FTA	45 @ PHO, 7/1	8 @ NY, 8/4
		8 vs. IND, 8/7
Off. Reb.	16 vs. NY, 8/28	3 @ SA, 8/14
Def. Reb.	30 vs. MIN, 8/12	15 @ NY, 7/10
Tot. Reb.	42 vs. MIN, 8/12	20 @ SA, 8/14
AST	25 @ LA, 9/10	9 vs. WAS, 7/5
ST	15 @ NY, 8/30	3 @ TUL, 7/28
то	24 vs. TUL, 7/13	7 @ LA, 9/10
BL	11 @ ATL, 7/16	0 @ CON, 6/19
PF	27 vs. WAS, 7/5	11 vs. NY, 8/28
PF		

2011 GAME LEADERS

MINUTES PLAYED		POINTS SCORED		POINTS PER GAME	
Sylvia Fowles	1,175	Sylvia Fowles	680	Sylvia Fowles	20.0
Epiphanny Prince	1,001	Epiphanny Prince	464	Epiphanny Prince	13.6
Michelle Snow	821	Tamera Young	260	Eshaya Murphy	9.8
FIELD GOAL PCT.		FREE THROW PCT.		3-POINT FG PCT.	
(MIN 25 FGM)		(MIN 20 FTM)		(MIN 10 3PT FGM)	
Sylvia Fowles	59.1%	Erin Thorn	94.7%	Cathrine Kraayeveld	40.9%
Carolyn Swords	52.8%	Eshaya Murphy	92.9%	Eshaya Murphy	40.0%
Michelle Snow	45.6%	Carolyn Swords	87.5%	Erin Thorn	39.5%
THREE-POINT		OFFENSIVE REBOU	NDS	DEFENSIVE REBOUN	DS
FIELD GOALS MA	DE	Sylvia Fowles	100	Sylvia Fowles	247
Cathrine Kraayeveld	52	Tamera Young	41	Michelle Snow	174
Epiphanny Prince	50	Michelle Snow	39	Tamera Young	83
Erin Thorn	32				
TOTAL REBOUNDS		REBOUNDS PER GA	ME	ASSISTS	
Sylvia Fowles	347	Sylvia Fowles	10.2	Courtney Vandersloot	127
Michelle Snow	213	Michelle Snow	6.3	Epiphanny Prince	102
Tamera Young	124	Eshaya Murphy	4.8	Erin Thorn	83

BLOCKED SHOTS

Sylvia Fowles	68
Michelle Snow	44
Lindsay Wisdon-Hylton	14

CHICAGO SKY HISTORY

FRANCHISE FIRSTS DRAFT HISTORY HONOR ROLL/ALL-TIME RECORDS LEADERS BY YEAR ALL-TIME TRANSACTIONS 2010-2006 SEASONS WNBA HISTORY

FRANCHISE FIRSTS

STARTING LINE UP

5/20 @ Charlotte: Nikki McCray (F), Brooke Wyckoff (F), Ashley Robinson (C), Stacey Dales (G), Elaine Powell (G)

FIELD GOAL MADE Stacey Dales, 8:06 1st Quarter, 5/20/06

3 POINT FIELD GOAL MADE Stacey Dales, 5/20/06

REBOUND Ashley Robinson, 5/20/06

ASSIST Ashley Robinson, 8:06 1st Quarter, 5/20/06

STEAL Brooke Wyckoff, 7:07 1st Quarter, 5/20/06

DOUBLE/DOUBLE Bernadette Ngoyisa, 10 rebs & 11 points

DOUBLE-DIGIT SCORER

Candice Dupree, 19 pts. @ Charlotte, 5/20/06

FREE THROW ATTEMPT

Chelsea Newton, 6:27 2nd Quarter, 5/20/06

PERSONAL FOUL Nikki McCray, 9:37 1st Quarter, 5/20/06

OFFENSIVE FOUL Stacey Dales, 7:21 1st Quarter, 5/20/06

DEFENSIVE FOUL Nikki McCray, 9:37 1st Quarter, 5/20/06

HOME WIN Chicago 75 – Charlotte 69 vs. Charlotte 6/29/06

HOME LOSS Sacramento 76 – Chicago 63 vs. Sacramento 5/23/06

ROAD WIN Chicago 83 – Charlotte 82 @ Charlotte 5/20/06

ROAD LOSS Houston 71 – Chicago 60 @ Houston 6/2/06

DRAFT HISTORY

2005 WNBA DRAFT EXPANSION

PLAYER	POSITION	DATE
Jia Perkins	Guard	Charlotte Sting
Brooke Wyckoff	Forward	Connecticut Sun
Elaine Powell	Guard	Detroit Shock
Keisha Brown	Guard	Houston Comets
Deanna Jackson	Forward	Indiana Fever
Laura Macchi	Forward	Los Angeles Sparks
Stacey Lovelace	Forward	Minnesota Lynx
DeTrina White	Forward	New York Liberty
Ashley Robinson	Center	Phoenix Mercury
Bernadette Ngoyisa	Center	San Antonio Silver Stars
Chelsea Newton	Guard	Sacramento Monarchs
Francesca Zara	Guard	Seattle Storm
Stacey Dales	Guard	Washington Mystics

2008 WNBA DRAFT

ROUND	PICK	PLAYER	FROM
1	2	Sylvia Fowles	LSU
2	19	Quianna Chaney	LSU
3	33	Angela	Baylor

2009 WNBA DRAFT

ROUND	PICK	PLAYER	FROM
1	3	Kristi Toliver	Maryland
2	16	Danielle Grant	Texas A&M
3	29	Jennifer Risper	Vanderbilt

2010 WNBA DRAFT

ROUND	PICK	PLAYER	FROM
1	4	Epiphanny Prince	Rutgers
2	DNA	DNA	
3	28	Abi Olajuwon	Oklahoma

2006 WNBA DRAFT

ROUND	PICK	PLAYER	
1	4	Candice Durpree	
2	20	Jennifer Harris	
3	34	Kerri Gardin	

FROM

Temple Wahington Virginia Tech

2007 WNBA DRAFT

ROUND	PICK	PLAYER	FROM
1	3	Armintie Price	Mississippi
1	10	Carla Thomas	Vanderbilt
2	20	Stephanie Raymond	Northern Illinois
3	27	Jenna Rubino	Depaul

2011 WNBA DRAFT

ROUND	PICK	PLAYER	FROM
1	3	Courtney Vandersloot	Gonzaga
2	15	Carolyn Swords	Boston College
2	17	Angie Bjorklund	Tennessee
3	27	Amy Jaeschke	Northwestern

2012 WNBA DRAFT

ROUND	PICK	PLAYER	FROM
2	23	Shey Peddy	Temple
3	27	Sydney Carter	Texas A&M

2012 Chicago Sky Media Guide

HONOR ROLL / ALL-TIME RECORDS

HONOR ROLL

WNBA ALL-STAR TEAM

2006 – Candice Dupree (Injury Replacement) 2007 – Candice Dupree (Reserve) 2009 – Candice Dupree (Starter) Sylvia Fowles (Starter) Jia Perkins (Reserve) 2010 – Sylvia Fowles (Starter – MVP)

2011- Sylvia Fowles (Reserve)

- Epiphanny Prince (Reserve)
- Courtney Vandersloot (Reserve)

WNBA ALL-ROOKIE TEAM

2006 – Candice Dupree (Unanimous Choice) 2007 – Armintie Price 2010 – Epiphanny Prince 2011- Courtney Vandersloot

WNBA ROOKIE OF THE YEAR

2007 - Armintie Price

WNBA ALL-DEFENSIVE TEAM

2008 – Sylvia Fowles (Second Team) 2010 – Sylvia Fowles (First Team) 2011- Sylvia Fowles (First Team)

WNBA DEFENSIVE PLAYER OF THE YEAR

20011 - Sylvia Fowles

ALL-TIME RECORDS

COACH	YEARS	W-L	PERCENTAGE
Dave Cowens	2006	5-29	0.147
Bo Overton	2007	14-20	0.412
Steve Key	2008	12-22	0.353
Steve Key	2009	16-18	0.471
Steve Key	2010	14-20	0.412
Pokey Chatma	n 2011	14-20	0.412

ANNUAL ATTENDANCE FIGURES

2006
Total : 57,647
Average/Game : 3,392

2007

Total : 63,061

Total : 62,146 Average/Game : 3,656

2009

2008

Total : 66,845 Average/Game : 3,932

2010 Total : 72,9

Total : 72,959 Average/Game : 4,292

2011

Total : 94,116 Average/Game : 5,536

WON-LOST BY YEAR

Average/Game : 3,710

YEAR	OVERALL	HOME	ROAD	CONFERENCE PLACE
2006	5-29	3-14	2-15	7th
2007	14-20	6-11	8-9	6th
2008	12-22	8-9	4-13	5th
2009	16-18	12-5	4-13	4th*
2010	14-20	7-10	7-10	6th
2011	14-20	10-7	4-13	5th
TOTAL	61-109	36-49	25-60	*3-way tie, eliminated from playoffs on tie-breakers

SKY RECORD VS. OPPONENT

	2011 SEASON RECORD		ALL-	TIME REC	ORD	
	HOME	ROAD	TOTAL	HOME	ROAD	TOTAL
Atlanta	0-1	0-2	0-3	3-3	6-3	9-5
Charlotte	-	-	-	1-0	1-1	2-1
Connecticut	2-1	0-2	2-3	6-7	2-8	8-15
Detroit	-	-	-	2-6	1-6	3-12
Houston	-	-	-	1-2	1-2	2-4
Indiana	1-1	0-2	1-4	4-8	1-11	5-19
Los Angeles	0-1	0-1	0-2	2-4	1-5	3-9
Minnesota	0-1	0-1	0-2	3-3	3-3	6-6
New York	2-0	0-3	2-3	6-5	2-10	8-15
Phoenix	0-1	0-1	0-2	1-5	0-6	1-11
Sacramento	-	-	-	2-2	1-3	3-5
San Antonio	0-1	1-0	1-1	3-3	3-3	6-6
Seattle	1-0	0-1	1-1	3-3	1-5	4-8
Tulsa	1-0	1-0	2-0	2-0	1-1	3-1
Washington	2-0	2-0	4-0	6-5	5-6	11-11
Totals	10-12	4-13	14-20	46-61	29-73	75-129

LEADERS BY YEAR

GAMES PLAYED

MINUTES

Candice Dupree	2006	1,032
Candice Dupree	2007	1,078
Candice Dupree	2008	1,119
Candice Dupree	2009	1,186
Sylvia Fowles	2010	1,087
Sylvia Fowles	2011	1,175

FIELD GOALS MADE

Candice Dupree	2006	186
Candice Dupree	2007	210
Jia Perkins	2008	214
Candice Dupree	2009	204
Sylvia Fowles	2010	228
Sylvia Fowles	2011	263

FIELD GOALS ATTEMPTS

Candice Dupree	2006	407
Candice Dupree	2007	471
Jia Perkins	2008	448
Candice Dupree	2009	476
Sylvia Fowles	2010	392
Sylvia Fowles	2011	445

3PT FG MADE

Amanda Lassiter	2006	49
Stacey Dales	2007	68
Jia Perkins	2008	45
Kristi Toliver	2009	40
Erin Thorn	2010	42
Epiphanny Prince	2011	50

3 PT FG ATTEMPTED TOTAL REBOUNDS

Amanda Lassiter	2006	194
Stacey Dales	2007	201
Jia Perkins	2008	124
Erin Thorn	2009	92
Jia Perkins	2010	109
Epiphanny Prince	2011	134

FREE THROWS MADE

Candice Dupree	2006	95
Candice Dupree	2007	124
Candice Dupree	2008	138
Jia Perkins	2009	104
Sylvia Fowles	2010	149
Sylvia Fowles	2011	154

FREE THROWS ATTEMPTED STEALS

Candice Dupree	2006	122
Candice Dupree	2007	160
Candice Dupree	2008	177
Candice Dupree	2009	130
Sylvia Fowles	2010	196
Sylvia Fowles	2011	201

OFFENSIVE REBOUNDS

Bernadette Ngoyisa	2006	65
Candice Dupree	2007	79
Chasity Melvin	2008	85
Candice Dupree	2009	67
Sylvia Fowles	2010	74
Sylvia Fowles	2011	100

DEFENSIVE REBOUNDS

Candice Dupree	2006	133
Candice Dupree	2007	175
Candice Dupree	2008	193
Candice Dupree	2009	193
Sylvia Fowles	2010	264
Sylvia Fowles	2011	267

Candice Dupree	2006	188
Candice Dupree	2007	254
Candice Dupree	2008	270
Candice Dupree	2009	268
Sylvia Fowles	2010	338
Sylvia Fowles	2011	347

ASSISTS

Jia Perkins	2006	97
Dominique Canty	2007	123
Dominique Canty	2008	115
Dominique Canty	2009	109
Dominique Canty	2010	115
Courtney Vandersloot	2011	127

2006 2007	43 50
2008	64
2009	73
2010	56
2011	79
	2007 2008 2009 2010

BLOCKS

Candice Dupree	2006	25
Candice Dupree	2007	41
Candice Dupree	2008	45
Candice Dupree	2009	41
Sylvia Fowles	2010	88
Sylvia Fowles	2011	68

LEADERS BY YEAR

TURNOVERS

2006	60
2006	60
2007	81
2008	98
2009	81
2010	82
2011	96
	2006 2007 2008 2009 2010

Bernadette Ngoyisa	2006	89
Amanda Lassiter	2006	89
Chasity Melvin	2007	88
Candice Dupree	2008	98
Dominique Canty	2009	96
Dominique Canty	2010	89
Tamera Young	2011	98

TOTAL POINTS

Candice Dupree	2006	467
Candice Dupree	2007	544
Jia Perkins	2008	577
Candice Dupree	2009	534
Sylvia Fowles	2010	606
Sylvia Fowles	2011	680

FIELD GOAL % (Min. 50 Made)

Bernadette Ngoyisa	2006	52.80%
Chasity Melvin	2007	46.80%
Sylvia Fowles	2008	40.80 % 51.30%
Sylvia Fowles	2009	59.90%
Sylvia Fowles	2010	59.90 % 58.20%
Sylvia Fowles	2011	58.20 % 59.10%
		09.1070

PERSONAL FOULS 3 PT FG % (Min. 15 Made)

Amanda Lassiter	2006	32.90%
Cathy Joens	2007	48.90%
Cathy Joens	2008	36.90%
Kristi Toliver	2009	44.40%
Erin Thorn	2010	42.00%
Erin Thorn	2011	39.50%

FREE THROW %

_ _

Jia Perkins	2006	80.60%
Stacey Dales	2007	84.60%
Jia Perkins	2008	89.10%
Erin Thorn	2009	90.90%
Erin Thorn	2010	88.90%
Erin Thorn	2011	94.70%

DISQUALIFICATIONS

Amanda Lassiter Brooke Wyckoff Many Many Dominique Canty	2006 2007 2008 2008 2010 2011	3 2 1 1 1	
Tamera Young	2011	1	

SCORING AVERAGE

Candice Dupree	2006	13.7
Candice Dupree	2007	16.5
Jia Perkins	2008	17.0
Candice Dupree	2009	15.7
Sylvia Fowles	2010	17.8
Sylvia Fowles	2011	20.0

ALL-TIME TRANSACTIONS

2005

Selected the following players in Expansion Draft on November 16:

Jia Perkins from Charlotte Sting Brooke Wyckoff from Connecticut Sun Elaine Powell from Detroit Shock Keisha Brown from Houston Comets Deanna Jackson from Indiana Fever Laura Macchi from Los Angeles Sparks Stacey Lovelace from Minnesota Lynx DeTrina White from New York Liberty Ashley Robinson from Phoenix Mercury Bernadette Ngoyisa from San Antonio Silver Stars

Chelsea Newton from Sacramento Monarchs Francesca Zara from Seattle Storm Stacey Dales from Washington Mystics

2006

- February 14 : Signed Bernadette Ngoyisa and Deanna Jackson
- April 13 : Signed Mfon Udoka
- April 18 : Signed Missy Traversi
- April 19 : Signed Steffanie Blackmon
- April 21 : Signed Stacey Dales, Nikki McCray and Amanda Lassiter
- April 28 : Waived DeTrina White and Missy Traversi
- April 30 : Waived Steffanie Blackmon and Mfon Udoka
- May 1 : Signed Holly Tyler and Julie McBride
- May 16 : Waived Kerri Gardin and Jennifer Harris
- May 18 : Waived Rita Williams
- June 29 : Traded Ashley Robinson to Seattle for Cisti Greenwalt and Seattle's 2007 2nd Round Draft Pick
- June 29 : Waived Cisti Greenwalt
- July 5 : Signed Coretta Brown and Katie Cronin
- July 23 : Waived Elaine Powell

2007

- January 8 : Selected Monique Curry in the Charlotte Sting player dispersal draft
- February 12 : Signed free agent Dominique Canty
- March 8 : Signed restricted free agent Kayte Christensen

- March 23 : Traded Chelsea Newton and the 21st pick in the 2007 draft to the Sacramento Monarchs for the 10th pick in the 2007 draft
- April 11 : Re-signed Amanda Lassiter
- May 1 : Waived Elisha Turek
- May 7 : Waived Cisti Greenwalt, Christina Quaye and Chelsi Welch
- May 8 : Signed Cathy Joens
- May 14 : Waived Dionnah Jackson
- May 18 : Waived Deanna Jackson, Amanda Lassiter and Jenna Rubino
- May 24 : Waived Cathy Joens Trade Monique Curry to Washington Mystic for Chasity Melvin
- July 5 : Signed Cathy Joens

2008

- February 6 : Carla Thomas (F) selected by Atlanta Dream in Expansion Draft
- February 28 : Re-signed Jia Perkins (G)
- April 4 : Signed Carrie Moore (G)
- April 5 : Stacey Dales (F) retired
- April 9 : Selected the following players in the

2008 WNBA Draft:

Sylvia Fowles (C), 2nd overall Quianna Chaney (G), 19th overall Angela Tisdale (G), 33rd overall

- April 16 : Signed Amanda Jackson (G), Nina Stone (G)
- April 18 : Signed Brooke Queenan (F)
- August 14 : Waived Brooke Queenan (F), signed Leah Rush (F)
- December 8 : Selected Mistie Bass (F) in the Houston Dispersal Draft.

ALL-TIME TRANSACTIONS

2009

- January 7 : Signed free agent Erin Thorn (G).
- January 9 : Re-signed free agent K.B. Sharp (G).
- January 12 : Signed free agent Shyra Ely (F).
 April 9 : Selected the following players in the

2009 WNBA Draft:

Kristi Toliver (G), 3rd Overall Danielle Gant (G/F), 16th overall Jennifer Risper (G), 29th overall

- April 28 : The Sky signed free agent Chen Nan (C).
- May 25 : Waived Quianna Chaney and Danielle Gant
- May 29 : Waived Liz Moggenberg
- May 31 : Waived Jennifer Risper
- June 4 : Waived Mistie Bass
- August 21 : Signed Mistie Bass and waived Chen Nan
- September 1 : Signed Katie Mattera and waived Brooke Wyckoff
- September 11 : Signed Jia Perkins to multi-year extension
- December 14 : Selected Courtney Paris in Sacramento Monarchs player dispersal draft

2010

- February 2 : Re-signed free agent Dominique Canty
- March 30 : In a three-team trade, Phoenix sends Cappie Pondexter and Kelly Mazzante to New York, New York sends Shameka Christon and Cathrine Kraayeveld to Chicago, and Chicago sends Candice Dupree to Phoenix and a second round pick in the 2010 WNBA Draft (16th overall) to New York.
- April 20 : Released Katie Mattera
- April 25 : Signed Larrissa Williams, Kristi Cirone, Sami Whitcomb and Sandora Irvin
- May 2 : Waived Kristi Cirone and Shyra Ely
- May 9 : Waived Sami Whitcomb and Larrissa Williams
- May 11 : Suspended KB Sharp for the 2010 season
- May 12 : Waived Courtney Paris
- May 13 : Traded Kristi Toliver to the Los Angeles Sparks for L.A.'s second round pick in the 2011 Draft
- July 1 : Waived Abi Olajuwon

- July 7 : Signed Christi Thomas
- July 22 : Waived Sandora Irvin
- July 23 : Signed Shay Murphy


2011

- April 8 : Signed Jolene Anderson
- May 27: Sky waived Jolene Anderson and Amy Jaeschke
- June 1: Linda Frohlich was waived
- June 2: Sameka Christon was waived
- July 22: Angie Bjorlund was waived
- July 25: Sky signed Eshaya Murphy

2012

 January 2: Sky acquires Swin Cash and Le'Coe Willingham from Seattle Storm in exchange for No.2 overall pick

- February 6: Ruth Riley signed as a free agent
- February 7: Sky re-signed Shay Murphy
- February 21: Sky re-signed Tamera Young
- February 22: Ticha Penicheiro signed as free
 agent
- February 28: Felicia Chester-Wootton signed as free agent
- March 14: Sky acquired Sonja Petrovic in a trade for a 2013 second round draft pick from San Antonio
- April 16: Sky re-signed Sylvia Fowles
- April 16: Shey Peddy drafted as 23rd overall pick in WNBA Draft
- April 16: Sydney Carter drafted as 27th overall pick in WNBA Draft
- April 25: Lykendra Johnson signed as a free agent
- May 3: Lykendra Johnson was waived
- May 11: Lindsay Wisdom-Hylton was waived
- May 14: Shey Peddy was waived
- May 14: Sydney Carter was waived
- May 16: Felicia Chester-Wootton was waived



2010 CHICAGO SKY SEASON

Back Row (from left): Michael Alter, Stephanie White, Steven Key, Shandora Irvin, Christi Thomas, Sylvia Fowles, Cathrine Kraayeveld, Mistie Bass, Ann Crosby, Michelle Kania, Margaret Stender

Front Row (from left): Epiphanny Prince, Jia Perkins, Shameka Christon, Tamera Young, Erin Thorn, Dominique Canty

2010 REGULAR SEASON STATS

PLAYER	G	GS	MPG	FG%	3P%	FT%	OFF	DEF	RPG	то	PF	PPG
Sylvia Fowles	34	34	32.0	0.582	1.000	0.760	2.2	7.8	9.9	2.4	2.2	17.8
Jia Perkins	34	34	27.5	0.396	0.349	0.814	1.0	1.9	2.9	1.2	1.8	10.7
Epiphanny Prince	34	2	19.6	0.427	0.338	0.784	0.4	1.6	2.0	1.8	2.0	9.8
Dominique Canty	34	34	26.0	0.430	0.182	0.693	1.0	1.6	2.6	2.2	2.6	9.0
Shameka Christon	10	9	21.3	0.359	0.400	0.938	0.3	2.1	2.4	0.9	2.3	8.5
Tamera Young	32	22	18.6	0.362	0.277	0.684	1.0	2.0	3.1	1.5	2.0	6.8
Erin Thorn	34	0	20.1	0.412	0.420	0.889	0.4	1.5	1.9	1.3	1.1	6.3
Cathrine Kraayeveld	34	14	21.2	0.350	0.316	0.875	0.7	2.0	2.7	1.4	1.4	5.2
Eshaya Murphy	11	0	14.1	0.288	0.286	0.667	0.6	1.2	1.8	1.0	1.6	5.1
Eshaya Murphy (TOT)	26	1	14.5	0.324	0.277	0.612	1.0	2.1	3.1	1.1	1.5	5.1
Mistie Bass	34	20	18.9	0.527	0.000	0.625	1.6	2.3	3.9	1.2	1.4	4.9
Sandora Irvin	18	1	7.6	0.467	0.143	0.667	0.6	0.8	1.4	0.6	1.6	1.9
Christi Thomas	15	0	8.5	0.400	0.000	0.500	0.4	1.3	1.7	0.5	2.3	1.3
Abi Olajwon	6	0	5.0	0.500	0.000	0.000	0.5	0.2	0.7	0.3	0.5	1.0
SKY	34		202.2	0.437	0.341	0.745	9.1	22.6	31.7	14.6	17.6	76.1
OPPONENTS	34		202.2	0.444	0.377	0.749	10.1	23.3	33.4	15.7	18.8	76.8

	20)10 GAN	IE BY GA	AME RES	ULTS			
DATE	OPP	RESULT	RECORD	SCORER	REBOUNDER	ASSISTS	OPP SCORER	ATTENDANCE
15-May	@CON	L, 74-61	0-1	Fowles 16	Fowles 9	Christon 4	Jekabsone-Zogota 18	8072
16-May	@NY	L, 85-82	0-2	Fowles 23	Canty 8	Canty 5	Pondexter 22	12088
22-May	IND	L, 92-86	0-3	Fowles 22	Fowles 12	Canty 5	Catchings 28	6447
23-May	@IND	L, 69-61	0-4	Kraayeveld 11	Fowles 9	Two with 2	Murphy 16	7665
27-May	SEA	W, 84-75	1-4	Fowles 19	Fowles 8	Canty 4	Jackson 15	2923
29-May	@MIN	W, 58-73	2-4	Fowles 18	Bass 6	Two with 4	Two with 12	6129
4-Jun	@ATL	W, 80-70	3-4	Fowles 19	Fowles 9	Perkins 5	Marques 18	5655
5-Jun	TUL	W, 95-70	4-4	Fowles 32	Fowles 13	Canty 6	Crossley 20	4549
8-Jun	NY	L, 85-70	4-5	Prince 20	Fowles 6	Four with 3	Pondexter 31	2408
11-Jun	WAS	L, 95-78	4-6	Fowles 23	Fowles 7	Three with 4	Harding 25	3107
15-Jun	ATL	L, 93-86	4-7	Perkins 25	Young 7	Canty 6	Marques 31	3292
19-Jun	@WAS	L, 65-61	4-8	Fowles 17	Fowles 9	Perkins 4	Smith 17	9034
22-Jun	@CON	W, 86-77	5-8	Prince 19	Fowles 9	Two with 4	Two with 13	6981
25-Jun	WAS	W, 79-72	6-8	Perkins 20	Fowles 7	Perkins 5	Langhorne 25	3419
27-Jun	IND	L, 70-64	6-9	Thorn 15	Fowles 17	Two with 3	Hoffman 13	4051
1-Jul	CON	W, 92-80	7-9	Fowles 26	Fowles 11	Two with 5	Gruda 17	3061
3-Jul	@ATL	W 88-82	8-9	Fowles 22	Fowles 12	Three with 2	McCoughtry 20	6920
6-Jul	IND	L 58-51	8-10	Fowles 26	Fowles 18	Prince 4	Catchings 16	3732
11-Jul	@NY	L 57-54	8-11	Perkins 26	Fowles 20	Fowles 3	Pondexter 30	9644
14-Jul	SA	W 88-61	9-11	Three with 14	Bass 7	Two with 5	Young 14	6950
16-Jul	LA	W, 80-68	10-11	Thorn 15	Fowles 10	Canty 6	Milton-Jones 21	4841
18-Jul	@WAS	W, 61-59	11-11	Fowles 13	Fowles 11	Three with 3	Langhorne 12	8790
23-Jul	NY	L, 79-71	11-12	Prince 14	Fowles 16	Canty 6	McWilliams-Franklin 15	5256
24-Jul	@SA	W, 75-72	12-12	Fowles 23	Fowles 12	Canty 6	Two with 13	8999
27-Jul	@IND	L, 78-74	12-13	Fowles 18	Fowles 8	Two with 4	Catchings 16	6853
30-Jul	@SEA	L, 80-60	12-14	Fowles 13	Fowles 5	Fowles 5	Cash 16	7749
1-Aug	@PHO	L, 97-96	12-15	Fowles 35	Fowles 8	Two with 5	Taurasi 35	11237
4-Aug	@LA	L, 82-77	12-16	Perkins 16	Fowles 11	Two with 4	Milton-Jones 22	9732
7-Aug	MIN	L, 87-82	12-17	Perkins 16	Fowles 8	Canty 6	Augustus 27	4992
10-Aug	РНО	W, 91-82	13-17	Fowles 24	Fowles 14	Four with 4	Taurasi 28	4089
14-Aug	ATL	L, 98-74	13-18	Prince 18	Fowles 9	Prince 4	DeSouza 18	4214
17-Aug	@ATL	W, 84-79	14-18	Fowles 18	Fowles 12	Fowles 14	Marques 19	5209
20-Aug	CON	L, 78-71	14-19	Prince 19	Fowles 6	Canty 7	Montgomery 20	5598
21-Aug	@TUL	L, 84-71	14-20	Fowles 16	Fowles 7	Canty 5	Two with 17	6321



2009 CHICAGO SKY SEASON

Back Row (from left): Stephanie White, Steven Key, Mike Mitchell, Shyra Ely, Sylvia Fowles, Chen Nan, Tamera Young, Ann Crosby, Nick Rubel

Front Row (from left): Jia Perkins, K.B. Sharp, Erin Thorn, Candice Dupree, Brooke Wyckoff, Dominique Canty, Kristi Toliver

2009 REGULAR SEASON STATS

		REBOUNDS													
PLAYER	G	GS	MPG	FG%	3P%	FT%	OFF	DEF	тот	APG	SPG	BPG	T0	PF	PPG
Candice Dupree	34	34	34.9	.429	.387	.785	2.20	5.60	7.90	2.2	1.03	1.21	2.38	1.60	15.7
Jia Perkins	34	34	27.4	.417	.385	.846	.80	2.60	3.40	2.9	2.15	.18	1.62	2.30	13.2
Sylvia Fowles	24	20	28.8	.599	.000	.646	2.20	5.70	7.80	.8	.88	1.46	3.17	3.00	11.3
Kristi Toliver	27	0	14.3	.453	.444	.913	.20	1.10	1.40	1.9	.37	.11	1.63	1.20	7.6
Dominique Canty	34	34	22.8	.381	.364	.689	.50	1.30	1.90	3.2	.82	.15	1.68	2.80	6.9
Shyra Ely	34	9	14.6	.418	.383	.804	.60	1.90	2.60	.6	.35	.24	1.06	1.60	6.8
Erin Thorn	34	0	17.0	.424	.402	.909	.40	1.20	1.60	1.6	.59	.00	.91	0.90	6.2
Mistie Bass	8	5	15.8	.513	.000	.563	1.50	1.90	3.40	.4	.63	.38	.50	1.50	6.1
Katie Mattera	2	0	11.5	.750	.000	.833	1.00	2.00	3.00	.0	.00	.50	3.00	4.50	5.5
Tamera Young	10	6	12.9	.348	.250	.889	1.00	2.00	3.00	.7	.70	.40	1.10	1.80	5.0
Chen Nan	26	5	12.3	.484	.000	.625	.90	1.20	2.10	.2	.31	.35	1.12	1.50	3.7
Brooke Wyckoff	27	23	19.7	.378	.392	.875	.60	2.10	2.70	1.4	.74	.74	1.07	2.30	3.1
K.B. Sharp	27	0	12.0	.404	.353	.947	.10	.60	0.70	.9	.07	.07	.85	.60	2.6
SKY	34	-	200.7	.435	.395	.760	9.00	22.80	31.90	15.6	7.30	4.10	15.6	17.80	75.7
OPPONENTS	34	•	200.7	.442	.347	.781	10.60	23.40	34.00	17.9	8.00	3.60	14.4	18.70	79.2

2009 GAME BY GAME RESULTS

DATE	OPPONENT	RESULT	RECORD	HIGH SCORER	HIGH REBOUNDER	HIGH ASSISTS	OPP. HIGH SCORER	ATT.
6/6	@ MIN	L, 102-85	0-1	Perkins 24	Perkins 6	Canty 6	Augustus 23	8708
6/12	ATL	W, 81-73	1-1	Dupree 23	Dupree 8	Perkins 8	Castro Marques 20	5689
6/14	SEA	W, 64-57	2-1	Dupree 14	Fowles 15	Wyckoff 3	Jackson 22	2681
6/16	CON	W, 78-75	3-1	Perkins 24	Fowles 10	Perkins 5	Jones/Whitmore 16	2396
6/19	@ CON	L, 91-61	3-2	Toliver 14	Fowles 9	Price 3	Jones 17	5892
6/20	@ WASH	L, 81-72	3-3	Perkins 15	Price 7	Perkins 6	Beard 31	11745
6/23	@ ATL	W, 99-98	4-3	Perkins 22	Dupree 10	Perkins 6	McCoughtry 26	10351
6/27	WASH	W, 68-63	5-3	Dupree 23	Fowles 10	Perkins 5	Harding 15	3918
6/30	SAC	W, 74-72	6-3	Perkins 17	Fowles 14	Perkins 8	Powell 21	2721
7/3	@ SA	L, 85-72	6-4	Price 17	Ely 5	Canty 5	Young 19	6662
7/7	@ SAC	L, 83-73	6-5	Perkins 21	Perkins 6	Perkins 6	Maiga-Ba/Lawson 13	5672
7/8	@ PHO	L, 90-70	6-6	Dupree 23	Dupree 12	Price 2	Taurasi 22	5597
7/10	IND	L, 83-54	6-7	Ely 12	Dupree 8	Toliver 4	Murphy 15	4021
7/12	@ SEA	W, 86-81	7-7	Dupree 28	Dupree 7	Toliver 7	Jackson/Wright 18	6796
7/15	@ IND	L, 84-74	7-8	Dupree 17	Dupree 10	Three with 3	Sutton-Brown 22	10050
7/19	SA	W, 85-75	8-8	Perkins 29	Dupree 11	Canty 6	Hammon 22	3282
7/22	NY	L, 77-70	8-9	Fowles 15	Dupree 11	Canty 4	Spencer 15	5881
7/23	@ WASH	L, 75-64	8-10	Perkins 14	Fowles 7	Toliver 2	Langhorne 16	11651
7/29	LA	W, 75-63	9-10	Perkins 18	Fowles 7	Dupree 5	Milton-Jones 15	5633
8/1	CON	W, 84-72	10-10	Dupree 23	Dupree 8	Canty 6	White 16	3071
8/5	@ IND	L, 76-67	10-11	Dupree 19	Dupree 13	Canty 4	Douglas 14	6581
8/8	@ ATL	W, 82-80	11-11	Thorn 20	Dupree 11	Perkins 5	Latta 18	5424
8/9	@ DET	L, 64-58	11-12	Dupree 16	Fowles 18	Wyckoff 3	Zellous 19	6893
8/14	@ NY	W, 88-77	12-12	Fowles 22	Dupree/Fowles 9	Canty 6	Christon 25	9832
8/15	MIN	W, 79-76	13-12	Thorn 17	Dupree 14	Canty 8	Hodges 25	3877
8/18	РНО	L, 106-99	13-13	Ely 26	Dupree 7	Dupree 5	Taurasi 27	3334
8/22	DET	L, 76-67	13-14	Dupree 20	Dupree 14	Three with 3	Smith 17	5167
8/25	@ LA	L, 75-63	13-15	Ely 16	Dupree 8	Canty 4	Parker/Leslie 21	9615
8/28	NY	W, 96-77	14-15	Dupree 26	Dupree 6	Dupree 4	Jackson 15	3707
8/30	@ NY	L, 77-63	14-16	Dupree 15	Dupree 13	Thorn 7	Christon 18	8685
9/4	WASH	W, 92-86	15-16	Fowles 13	Dupree 10	Perkins 5	Ajavon 32	3241
9/6	@ DET	L, 84-75	15-17	Ely/Dupree 18	Ely 8	Ely/Sharp 3	Nolan 19	6619
9/10	IND	W, 86-79	16-17	Toliver 19	Dupree 9	Canty 6	Douglas 25	2902
9/12	DET	L, 80-69	16-18	Dupree 27	Dupree 7	Canty 6	Zellous 20	5334



2008 CHICAGO SKY SEASON

Back Row (from left): Assistant Coach Stephanie White, Head Coach Steven Key, Assistant Coach Michael Mitchell, Brooke Queenan, Brooke Wyckoff, Sylvia Fowles, Tye'sha Fluker, Chasity Melvin, Candice Dupree, Strength and Conditioning Coach Ann Crosby, Head Trainer Nick Rubel

Front Row (from left): Armintie Price, Jia Perkins, Quianna Chaney, Dominique Canty, Cathy Joens, K.B. Sharp

2008 REGULAR SEASON STATS

				FIE	LD GO	ALS	3-POINT FG			FREE THROWS			REBOUNDS										
PLAYER	G	GS	MIN	FG	FGA	PCT	FG	FGA	PCT	FT	FTA	PCT	OFF	DEF	TOT	AST	PF	DQ	STL	TO	BLK	PTS	AVG
Perkins	34	34	1,083	213	488	0.436	45	124	0.362	106	119	0.890	44	93	137	96	76	1	64	61	10	577	17.0
Dupree	34	34	1,119	208	455	0.457	1	7	0.143	138	177	0.780	77	193	270	78	78	0	36	98	45	555	16.3
Melvin	34	18	759	98	221	0.443	1	3	0.333	81	132	0.614	85	87	172	50	99	1	31	51	49	279	8.2
Price	34	11	763	85	194	0.438	0	1	0.000	65	125	0.520	57	68	125	59	79	1	36	50	12	235	6.9
Canty	28	28	737	71	180	0.394	1	6	0.166	83	124	0.669	24	47	71	115	74	0	28	54	3	226	8.1
Fowles	17	14	430	77	150	0.513	0	0	0.000	24	41	0.585	28	99	127	5	32	1	19	69	36	178	10.5
Sharp	34	6	598	39	90	0.388	9	28	0.321	19	29	0.655	7	38	45	45	27	0	14	57	0	106	3.1
Joens	26	0	272	34	91	0.373	24	65	0.369	7	8	0.875	5	30	35	14	26	0	5	23	2	99	3.8
Wykoff	34	23	594	25	73	0.342	16	51	0.096	9	16	0.562	14	65	79	46	80	0	14	34	20	75	2.2
Raymond	20	0	180	20	61	0.328	14	44	0.318	7	13	0.538	2	12	14	27	11	0	4	18	0	61	3.1
Flucker	26	2	231	26	55	0.473	1	3	0.333	19	25	0.760	11	23	34	10	40	0	6	18	8	70	2.7
Chaney	28	0	241	23	83	0.277	12	50	0.240	10	12	0.833	4	24	28	24	19	0	16	23	3	68	2.4
Rush	2	0	12	0	2	0.000	0	1	0.000	3	4	0.750	0	0	0	0	4	0	0	2	0	3	1.5
Queenan	8	0	36	1	8	0.125	0	2	0.000	0	0	0.000	1	3	4	2	5	0	0	5	0	2	0.2
SKY	34	-	6,875	899	2,100	0.428	110	341	0.322	564	812	0.694	537	770	1,127	548	639	4	296	525	149	2,472	72.7
OPPONENTS	34	-	6,875	917	2,203	0.416	107	508	0.210	506	655	0.772	366	794	1,160	531	681	0	255	522	124	2,510	73.8

2008 GAME BY GAME RESULTS

DATE	OPPONENT	RESULT	RECORI	HIGH D SCORER	HIGH REBOUNDER	HIGH ASSISTS	OPP. HIGH SCORER	ATT.
5/17	@ SEA	L, 61-67	0-1	Melvin 15	Dupree 10	Price 2	Jackson 14	12,079
5/22	SAC	W, 87-77	1-1	Dupree 22/Price 22	Fowles 7	Canty 6	Brunson 16	4,188
5/29	MIN	L, 75-69	1-2	Dupree 12	Fowles 11	Canty 6	Augustus 19	3,014
6/1	СТ	L, 73-75	1-3	Dupree 29	Fowles 12	Canty 5	Whitmore 19/ Whalen 19	2,276
6/3	LA	L, 81-77	1-4	Dupree 22	Dupree 11	Price 5	Lennox 14	6,304
6/6	@ ATL	W, 86-72	2-4	Canty 16/Perkins 16	Dupree 9/Perkins	9 Canty 5	Augustus 23	7,418
6/7	ATL	W, 91-70	3-4	Dupree 20	Melvin 7	Canty 6	Lacy 18	3,182
6/13	WASH	L, 64-57	3-5	Perkins 17	Dupree 8	Price 4/Canty 4	Beard 22	2,600
6/18	@ LA	L, 67-80	2-5	Perkins 18	Dupree 8	Dupree 3/Canty 3	Leslie 21	7,245
6/20	@ PHX	L, 112-105 (OT)	3-7	Perkins 30	Dupree 12	Dupree 5	Taurasi 33	7,311
6/22	@ SAC	L, 70-82	3-8	Perkins 22	Dupree 11	Canty 8	Kelly 13	6,107
6/26	РНХ	L, 89-79	3-9	Melvin 19	Melvin 15	Wykoff 9	Miller 17	3,103
6/28	DET	W, 59-76	4-9	Dupree 18	Dupree 8/Melvin 8	B Melvin 5	Murphy 13	3,407
7/1	@ MIN	W, 73-71	5-9	Dupree 26	Melvin 11	Price 6	Wiggins 17	4,765
7/2	@ IND	L, 67-74	5-10	Dupree 20	Dupree 13	Dupree 4/Wykoff 4	Catchings 18	6,196
7/5	@ ATL	L, 84-91	5-11	Perkins 24	Dupree 8	Perkins 6	Latta 18	8,468
7/10	SAN	L, 75-67	5-12	Perkins 17	Dupree 8	Canty 4/Perkins 4	Wauters 23	3,040
7/12	@ IND	L, 57-66	5-13	Dupree 19	Melvin 12	Melvin 5	Douglas 25	7,134
7/13	ATL	W, 66-79	6-13	Dupree 18/Perkins 18	Wykoff 6	Dupree/Wykoff/Perkins/Flu	ker 3 Feenstra 21	2,907
7/16	@ DET	L, 63-66	6-14	Perkins 26	Dupree 12	Dupree 4/Melvin 4	Ford 14	15,210
7/18	СТ	W, 65-73	7-14	Perkins 15	Dupree 9	Sharp 4	Jones 18	3,379
7/20	@ CT	L, 67-74	7-15	Price 15	Melvin 10	Perkins 5	Whalen 20	7,367
7/22	IND	W, 68-60	8-15	Dupree 20	Perkins 10	Perkins 8	Sutton-Brown 14/Douglas 14	3,035
7/24	@ SAN	L, 67-78	8-16	Dupree 20	Dupree 10	Perkins 3/Sharp 3	Young 20	9,372
7/26	@ HOU	L, 65-79	8-17	Dupree 28	Chaney 5	Perkins 5	Thompson 16	6,569
8/28	@ NY	W, 69-60	9-17	Perkins 19	Fowles 10	Price 5	Carson 19	8,566
8/29	@ WASH	W, 79-75	10-17	Perkins 28	Fowles 13	Price 4	Beard 18	10,043
9/4	SEA	L, 70-62	11-18	Perkins 22	Dupree 6	Canty 6	Bird 19	3,829
9/5	@ CT	L, 75-80	11-19	Perkins 18	Fowles 6	Canty 7	Whitmore 17	8,088
9/7	@ NY	L, 61-69	11-20	Perkins 18	Fowles 12	Canty 2/Sharp 2	McCarville 16	7,903
9/9	WASH	W, 59-78	12-20	Perkins 17	Dupree 10	Dupree 6	Humphrey 15	3,087
9/12	NY	L, 69-62	12-21	Dupree 18	Fowles 6	Canty 4/Wykoff 4	Christon 27	5,681
9/14	HOU	L, 7976	12-22	Dupree 20	Price 7	Canty 6	Thompson 26	4,917



2007 CHICAGO SKY SEASON

Back Row (from left): Assistant Coach Steven Key, Assistant Coach Stephanie White, Head Coach Bo Overton, Stacey Dales, Brooke Wyckoff, Carla Thomas, Kayte Christensen, Chasity Melvin, Candice Dupree, Liz Moeggenberg, Head Trainer Georgia Fischer, Assistant Coach Roger Reding, Strength and Conditioning Coach Ann Crosby

Front Row (from left): Jia Perkins, Cathy Joens, Stephanie Raymond, Claire Coggins, Dominique Canty, Armintie Price

2007 REGULAR SEASON STATS

				FIELD GOALS			3-POINT FG			FREE THROWS			R	EBOUI	NDS								
PLAYER	G	GS	MIN	FG	FGA	PCT	FG	FGA	PCT	FT	FTA	PCT	OFF	DEF	TOT	AST	PF	DQ	STL	TO	BLK	PTS	AVG
Dupree	33	33	1,078	210	471	.446	0	5	.000	124	160	.775	79	175	254	46	82	1	29	81	41	544	16.5
Currie	2	2	61	8	27	.296	2	11	.182	11	15	.733	3	9	12	4	3	0	1	4	0	29	14.5
Perkins	33	5	762	153	330	.464	39	90	.433	41	53	.774	30	80	110	75	65	1	50	51	7	386	11.7
Dales	31	30	845	109	314	.347	68	201	.338	33	39	.846	14	41	55	83	53	0	20	57	0	319	10.3
Melvin (TOT)	32	28	935	118	259	.456	1	7	.143	85	129	.659	73	140	213	37	101	0	38	71	22	322	10.1
Melvin (CHI)	29	25	853	109	233	.468	1	5	.220	69	110	.627	66	127	193	37	88	0	32	69	22	288	9.9
Canty	30	27	776	87	241	.361	4	16	.250	81	115	.704	19	45	64	123	42	0	30	57	4	259	8.6
Price	34	34	893	95	232	.409	1	3	.333	78	151	.517	83	121	204	99	67	0	40	59	7	269	7.9
Joens	19	0	271	31	79	.392	22	45	.489	11	13	.846	6	27	33	32	18	0	17	13	1	95	5.0
Raymond	20	0	180	20	61	.328	14	44	.318	7	13	.538	2	12	14	27	11	0	4	18	0	61	3.1
Wyckoff	34	7	520	32	85	.376	24	67	.358	10	13	.769	24	84	108	47	81	2	20	27	18	98	2.9
Thomas	17	0	122	15	38	.395	0	1	.000	13	14	.929	11	17	28	3	22	0	1	7	4	43	2.5
Coggins	20	0	196	19	77	.247	10	50	.200	1	4	.250	3	13	16	8	28	0	5	19	1	49	2.5
Christensen	23	7	212	20	48	.417	0	0		8	18	.444	17	26	43	7	59	1	19	21	5	48	2.1
Moeggenberg-	23	0	206	17	41	.415	1	6	.167	2	5	.400	26	5	31	6	15	0	3	10	2	37	1.6
SKY	34	-	6,975	925	2,277	.406	186	544	.342	489	723	.676	383	782	1,165	597	634	5	262	510	112	2,525	74.3
OPPONENTS	34	-	6,975	963	2,243	.429	184	481	.383	501	642	.780	279	846	1,225	584	683	6	242	566	138	2,611	76.8

2007 GAME BY GAME RESULTS

DATE	OPPONENT	RESULT	RECORI	HIGH D SCORER	HIGH REBOUNDER	HIGH ASSISTS	OPP. HIGH SCORER	ATT.
20-May	@ NY	L, 71-83	0-1	Currie 20	Currie 10/Dupree 10	Price 8	Thorn 28	11,341
22-May	LA	L, 64-81	0-2	Canty 18	Christensen 8	Canty 4	Holdsclaw 18	5,140
25-May	@ MIN	W, 82-77	2-Jan	Dupree 25	Christensen 7	Dales 6	Augustus 31	4,891
31-May	СТ	L, 97-102 (OT)	3-Jan	Dupree 29	Dupree 7	Wycoff 10	Jones 31	2,634
1-Jun	@ WAS	W, 75-70	3-Feb	Dupree 19/Perkins 19	Melvin 15	Canty 7	Beard 19	6,391
3-Jun	MIN	W, 78-72	3-Mar	Dupree 20	Dupree 11	Canty 5	Augustus 23	3,477
7-Jun	@ PHO	L, 66-80	4-Mar	Melvin 15	Melvin 11	Canty 3/Melvin 3	Taurasi 22	6,161
9-Jun	@ SA	W, 70-60	4-Apr	Dupree 22	Melvin 12	Dales 5	Hammon 20	9,899
12-Jun	SEA	L, 69-81	5-Apr	Dupree 18	Price 13	Dales 7	Jackson 19	2,645
15-Jun	NY	W, 73-66	5-May	Dupree 24	Dupree 13	Price 6	Christon 18	3,236
17-Jun	@ CT	W, 87-74	5-Jun	Dupree 28	Melvin 8/Dupree 8	Canty 6	Jones 22	7,614
19-Jun	SAC	L, 52-54	6-Jun	Dupree 21	Dupree 14	Canty 7	Lawson 19	2,505
23-Jun	WAS	L, 86-99	7-Jun	Dupree 26	Melvin 9/Price 9	Price 6	Milton-Jones 22	3,617
26-Jun	@ SEA	L, 76-94	8-Jun	Perkins 19	Dupree 7/Perkins 7	Dupree 4/Price 4	Jackson 33	6,752
29-Jun	@ SAC	W, 92-84	8-Jul	Perkins 39	Price 9	Perkins 10	Williams 16	6,862
1-Jul	@ LA	W, 74-71 (OT)	8-Aug	Dupree 24	Dupree 11	Price 6	C. Thomas 14	7,522
7-Jul	WAS	L, 73-77	9-Aug	Dupree 24	Dupree 11	Dales 6	Beard 25	3,161
8-Jul	@ IND	L, 70-86	10-Aug	Joens 16	Dupree 9	Perkins 4	Catchings 16	8,247
10-Jul	@ DET	L, 84-92	11-Aug	Perkins 22	Dupree 10	Perkins 4	Cash 20	8,975
12-Jul	DET	L, 65-78	12-Aug	Perkins 17	Dupree 6	Joens 5	Nolan 18	3,085
18-Jul	@ IND	L, 74-75	13-Aug	Perkins 24	Price 17	Price 3/Canty 3	Catchings 22	10,542
21-Jul	IND	W, 68-65	13-Sep	Perkins 17	Price 8	Canty 5	Whitmore 26	3,383
22-Jul	SA	W, 84-82 (OT)	13-Oct	Perkins 27	Price 7	Dales 4	Young 25	3,286
26-Jul	@ DET	W, 83-73	13-Nov	Dupree 24	Dupree 12	Canty 5	Feenstra 13/Latta 13	9,238
27-Jul	PHO	L, 96-98	14-Nov	Dales 23	Melvin 8/Price 8	Canty 8	Taurasi 26	4,053
29-Jul	HOU	W, 88-70	14-Dec	Dales 18	Melvin 5	Joens 5/Canty 5	Turner 11	3,469
31-Jul	@ CT	L, 56-74	15-Dec	Perkins 17	Dupree 7/Perkins 7	Joens 3/Canty 3	Douglas 18	8,048
3-Aug	DET	L, 60-66	16-Dec	Perkins 19	Perkins 7	Perkins 3/Price 3/Canty 3	Pierson 15	4,635
5-Aug	@ WAS	L, 66-71	17-Dec	Dupree 18	Melvin 12	Canty 5	Milton-Jones 20	8,395
7-Aug	IND	L, 70-75 (20T)	18-Dec	Melvin 26	Dupree 20	Dales 4/Perkins 4/Canty 4	DeForge 16	5,029
11-Aug	СТ	L, 66-88	19-Dec	Dupree 18	Dupree 6	Melvin 4/Perkins 4	Dydek 18	4,261
14-Aug	NY	W, 77-65	13-19	Perkins 24	Wycoff 10	Canty 9	Davenport 14	5,443
16-Aug	@ HOU	W, 81-70	14-19	Dales 17	Dupree 9	Canty 7	Thompson 33	6,814
19-Aug	@ NY	L, 52-58	14-20	Canty 14	Wycoff 9	Canty 2	Christon 15	9,520



2006 CHICAGO SKY SEASON

Back Row (from left): Video Coordinator Michael Fischer, Assistant Coach Steven Key, Owner Michael Alter, President and CEO Margaret Stender, Head Coach Dave Cowens, Head Athletic Trainer Georgia Fischer

Front Row (from left): Coretta Brown, Jia Perkins, Katie Cronin, Amanda Lassiter, Brooke Wyckoff, Stacey Lovelace, Bernadette Ngoyisa, Candice Dupree, Liz Moeggenberg, Stacey Dales, Deanna Jackson, Chelsea Newton

2006 REGULAR SEASON STATS

				FIELD GOALS			3-POINT FG			FREE THROWS			R	EBOU	VDS								
PLAYER	G	GS	MIN	FG	FGA	PCT	FG	FGA	PCT	FT	FTA	PCT	0FF	DEF	TOT	AST	PF	DQ	STL	TO	BLK	PTS	AVG
Candice Dupree	34	31	1,032	186	407	.457	0	5	.000	95	122	.779	55	133	188	60	72	0	43	25	60	467	13.7
Bernadette Ngoyisa	30	23	627	122	231	.528	0	0	.000	58	98	.000	65	105	170	28	89	1	14	7	60	302	10.1
Jia Perkins	30	27	841	105	299	.351	18	65	.277	54	67	.806	33	74	107	97	72	0	43	13	56	282	9.4
Amanda Lassiter	32	29	778	93	254	.366	49	149	.329	22	31	.710	25	63	88	65	89	3	42	17	57	257	8.0
Stacey Lovelace	34	6	623	95	229	.415	19	63	.302	44	56	.786	48	88	136	22	69	0	19	20	53	253	7.4
Chelsea Newton	27	11	648	52	155	.335	13	49	.265	59	80	.738	19	52	71	58	69	0	36	7	40	176	6.5
Stacey Dales	23	16	454	52	147	.354	25	81	.309	32	46	.696	6	21	27	40	39	0	9	1	32	161	7.0
Deanna Jackson	22	1	328	49	124	.395	1	3	.333	33	51	.647	32	34	66	13	38	0	9	3	22	132	6.0
Elaine Powell	14	3	251	26	60	.433	0	3	.000	17	24	.708	7	18	25	37	26	0	13	3	26	69	4.9
Elaine Powell (TOT)	25	3	371	29	76	.382	0	5	.000	25	38	.658	14	24	38	52	35	0	16	3	35	83	3.3
Liz Moeggenberg	27	1	277	20	63	.317	4	12	.333	14	30	.467	27	19	46	17	14	0	10	6	15	58	2.1
Brooke Wyckoff	15	13	345	16	66	.242	1	10	.100	8	10	.800	15	25	40	33	40	0	14	12	16	50	3.3
Coretta Brown	15	2	252	16	59	.271	1	12	.083	4	8	.500	4	18	22	26	12	0	10	0	18	48	3.2
Katie Cronin	11	0	134	9	30	.300	4	13	.308	2	7	.286	3	9	12	2	18	0	6	2	11	24	2.2
Ashley Robinson	12	5	124	9	29	.310	1	1	1.000	2	6	.333	16	18	34	6	19	0	2	8	10	21	1.8
Ashley Robinson (TOT)	29	5	321	18	54	.333	1	2	.500	5	16	.313	34	44	78	13	53	0	8	16	22	42	1.4
SKY	34		6,800	858	2,175	.394	157	536	.293	449	643	.698	357	680	1,037	509	674	4	277	527	125	2,322	68.3
OPPONENTS	34	-	6,800	971	2,147	.452	200	536	.373	545	736	.740	379	860	1,239	623	584	1	262	535	120	2,687	79.0

2006 CHICAGO SKY SEASON

2006 GAME BY GAME RESULTS

DATE	OPPONENT	W/L	FGM-A	FG%	3GM-A	FTM-A	OFF	DEF	тот	AST	PF	ST	TO	BS	FINAL Score
5/20	@CHA	1-1	26-60	0.433	5-15	26-31	8	15	23	14	28	17	21	5	W, 83-82
5/23	SAC	1-1	24-54	0.444	3-12	12-19	8	19	27	17	18	7	16	7	L, 76-63
5/26	IND	1-2	24-73	0.329	3-14	9-13	16	18	34	13	23	10	15	9	L, 75-60
5/30	LA	1-3	18-64	0.281	6-23	13-18	10	24	34	10	22	10	15	5	L, 64-55
6/2	@HOU	1-4	23-67	0.343	5-18	9-12	8	25	33	14	25	8	17	0	L, 71-60
6/4	DET	1-5	23-67	0.343	8-15	12-17	13	20	33	18	26	5	14	3	L, 81-66
6/7	@SEA	1-6	30-70	0.429	2-12	11-16	8	21	29	20	21	8	17	6	L, 86-73
6/9	@LA	1-7	29-73	0.397	3-12	4-8	15	19	34	15	14	8	17	4	L, 73-65
6/10	@SAC	1-8	27-60	0.450	5-14	11-17	13	19	32	16	23	3	16	3	L, 80-70
6/15	SEA	1-9	24-58	0.414	5-13	8-14	8	14	22	16	17	5	13	5	L, 74-61
6/17	SA	1-10	23-69	0.333	1-9	18-24	19	22	41	13	19	11	17	6	L, 69-65
6/21	@IND	1-11	22-68	0.324	3-19	8-13	20	13	34	11	14	11	19	3	L, 77-55
6/23	СТ	1-12	31-72	0.431	7-19	10-15	8	19	27	16	18	8	10	4	L, 84-79
6/25	@PHO	1-13	30-66	0.455	4-15	13-20	7	19	26	9	22	7	13	9	L, 90-77
6/29	CHA	2-13	26-63	0.413	3-9	20-25	9	22	31	17	22	7	6	4	W, 75-69
7/1	@SA	2-14	22-67	0.328	5-15	8-10	9	27	36	16	15	8	12	4	L, 69-57
7/7	NY	3-14	27-54	0.474	1-11	23-30	8	25	33	15	20	7	12	2	W, 78-73
7/9	@WAS	3-15	29-59	0.492	8-16	17-22	8	20	28	17	25	4	13	2	L, 89-83
7/14	HOU	3-16	29-63	0.460	6-16	13-18	10	16	26	19	23	7	13	0	L, 82-77
7/16	WAS	3-17	26-63	0.413	8-16	15-26	12	16	28	14	18	12	14	3	L, 83-75
7/19	@MIN	3-18	32-72	0.444	5-17	13-19	10	22	32	19	22	16	12	1	L, 90-82
7/20	@CT	3-19	29-73	0.397	7-20	7-10	12	19	31	20	16	8	13	1	L, 86-72
7/22	@DET	3-20	28-77	0.364	8-23	6-11	15	23	38	16	21	5	10	1	L, 89-70
7/25	NY	3-21	27-64	0.422	3-18	15-24	12	22	35	17	17	4	8	3	L, 79-72
7/27	@WAS	3-22	28-57	0.491	4-8	14-20	5	14	19	21	21	7	13	1	L, 92-74
7/28	MIN	4-22	26-60	0.433	8-18	19-28	10	23	33	16	16	8	8	5	W, 79-65
7/30	IND	4-23	28-63	0.444	2-12	6-12	9	18	27	22	17	12	16	0	L, 69-64
8/1	РНО	4-24	20-68	0.294	8-30	22-31	11	23	34	14	22	5	9	8	L, 90-70
8/4	DET	4-25	15-54	0.278	1-15	18-26	9	23	32	8	23	9	23	4	L, 76-49
8/5	@NY	4-26	24-55	0.436	5-17	16-16	4	15	19	14	19	12	16	4	L, 80-69
8/8	СТ	4-27	22-66	0.333	4-21	11-16	14	20	34	14	19	4	17	4	L, 85-59
8/10	@DET	4-28	17-65	0.262	2-17	12-17	13	16	29	7	15	8	13	5	L, 82-48
8/12	@CHA	4-29	20-55	0.364	2-12	15-25	8	28	36	6	16	9	19	1	L, 84-57
8/13	@IND	5-29	29-53	0.547	7-15	15-20	7	20	27	15	17	7	20	3	L, 80-73

WNBA HISTORY

LEAGUE OFFICE

645 Fifth Ave New York, NY 10022 212) 688-WNBA (9622)

On April 24, 1996, women's basketball announced "We Got Next" as the NBA Board of Governors approved the concept of a Women's National Basketball Association (WNBA) to begin play in June 1997.

Since that day in 1996, there have been many firsts for the WNBA:

Val Ackerman -- the first president of the WNBA Sheryl Swoopes -- the first player signed to the WNBA

Cynthia Cooper -- the league's first Most Valuable Player

Houston Comets -- the first WNBA Champions Lisa Leslie -- the first WNBA player to dunk (7/30/02 vs. Miami)

Lauren Jackson – the first international player to win MVP (2007)

Candace Parker – the first rookie to earn the league's MVP honor (2008)

Sylvia Fowles – the first goaltending call (6/3/2008 vs. LA)

The inaugural WNBA season tipped off on June 21, 1997, with the New York Liberty taking on the Los Angeles Sparks at the Great Western Forum in Inglewood, Calif. A crowd of 14,284 watched as Sparks guard Penny Toler scored the first basket in WNBA history. The Liberty defeated the Sparks, 67-57.

Fifteen years later, in a rematch of those same two teams at Staples Center in Los Angeles, the increased skill, talent, and athleticism of WNBA players was evident as the Sparks, led by center/forward Candace Parker, defeated the Liberty 96-91. In 2011, the league also selected its "Top 15 Players of All Time." Voting was conducted among fans, media, and current players and coaches. Those named to the list were Sue Bird,

EASTERN CONFERENCE

Atlanta Dream Chicago Sky Connecticut Sun Indiana Fever New York Liberty Washington Mystics

WESTERN CONFERENCE

Los Angeles Sparks Minnesota Lynx Phoenix Mercury San Antonio Silver Stars Seattle Storm Tulsa Shock

Tamika Catchings, Cynthia Cooper, Yolanda Griffith, Becky Hammon, Lauren Jackson, Lisa Leslie, Ticha Penicheiro, Cappie Pondexter, Katie Smith, Dawn Staley, Sheryl Swoopes, Diana Taurasi, Tina Thompson, and Teresa Weatherspoon.

KEY PERSONNEL

Laurel Richie	President
Renee Brown	Chief of Basketball Operations and Player Relations
Christine Godleski	Chief Operating Officer
Jamin Dershowitz	General Counsel
Dee Kantner	Supervisor of Officials

KEY PLAYERS

Top veterans: Seimone Augustus (Lynx), Sue Bird (Storm), Rebekkah Brunson (Lynx), Swin Cash (Sky), Tamika Catchings (Fever), Tina Charles (Sun), Katie Douglas (Fever), Candice Dupree (Mercury), Sylvia Fowles (Sky), Becky Hammon (Silver Stars), Lindsey Harding (Dream), Lauren Jackson (Storm), Asjha Jones (Sun), Crystal Langhorne (Mystics), Angel McCoughtry (Dream), Maya Moore (Lynx), Candace Parker (Sparks), Cappie Pondexter (Liberty), Diana Taurasi (Mercury), Penny Taylor (Mercury), Tina Thompson (Storm), Lindsay Whalen (Lynx), Sophia Young (Silver Stars).

RISING YOUNG STARS

Rising young stars: Matee Ajavaon (Mystics), Danielle Adams (Silver Stars), DeWanna Bonner (Mercury), Liz Cambage (Shock), Essence Carson (Liberty), Renee Montgomery (Sun), Epiphanny Prince (Sky), Danielle Robinson (Silver Stars), Courtney Vandersloot (Sky), Kia Vaughn (Liberty)

A GROWING GAME

The influence of the WNBA can be seen in the explosive growth of organized women's basketball over the past 14 seasons. An estimated 100 million women play basketball worldwide, and the league reflects this trend, featuring 20 international players from 13 countries and territories at the end of the 2010 season. Female AAU youth basketball participation has increased 277 percent since 1991 (from 28,840 to 108,758 players). Female high school basketball participation has increased 17 percent since 1991 (from 387,802 to 456,967 players). And female NCAA basketball participation has increased 43 percent since 1991 (from 10,551 to 15,096 players).

ALL-STAR GAME

The San Antonio Silver Stars and the AT&T Center hosted the 2011 WNBA All-Star Game presented by adidas in San Antonio on Saturday, July 23, 2011.

The first WNBA All-Star Game was held in New York at Madison Square Garden in 1999. The Garden also hosted the event in 2003 and in 2006, Washington's Verizon Center (2002, 2007) is the other venue to host the game multiple times. Other All-Star Games were played in Phoenix (2000), Orlando (2001), and at Mohegan Sun Arena in Uncasville, Conn. (2009). Due to the Olympics, no All-Star Game was held in 2004 and 2008, although Radio City Music Hall in New York City was the site of an exhibition game on August 5, 2004, as the U.S. National Team, comprised mainly of WNBA greats, faced a squad of WNBA All-Stars in "WNBA vs. USA Basketball: The Game at Radio City." In 2010, the WNBA held a special event called "WNBA vs. USA Basketball: The Stars at the Sun" at Mohegan Sun Arena in order to accommodate the FIBA World Championship schedule.

INSPIRING WOMEN

The Inspiring Woman Award is an annual honor that celebrates an individual who, on a daily basis, demonstrates her ability to inspire others through her commitment, passion and dedication to work, family, and community. Past honorees include Emmy-award winning news anchor Katie Couric (2011), U.S. Ambassador to the United Nations Susan Rice (2010), Emmy-award winning journalist Cokie Roberts (2009), Good Morning America's Robin Roberts (2008), Secretary of State Condoleezza Rice (2007), and the WNBA All-Decade Team (2006).

DAWN STALEY AWARD

The Dawn Staley Community Leadership Award was announced in 2006 and is now presented annually to the player who best exemplifies the characteristics of a leader in the community and reflects Staley's contagious leadership, spirit, charitable efforts, and love for the game. Winners include Charde Houston (2010), Chamique Holdsclaw (2009), Tamika Raymond (2008), and Tamika Catchings (2007). A member of the WNBA's All-Decade Team, Staley, who retired following the 2006 season, established herself as one of the greatest ambassadors in women's basketball history, while also demonstrating outstanding leadership gualities as a coach on the collegiate level and as a philanthropist and humanitarian.

MARKETING

The WNBA maintains marketing, promotional, and media partnerships with a variety of top companies, each with varying levels of activation and integration in league operations.

Marketing and Promotional Partners: adidas, American Express, Bacardi, BBVA, Boost Mobile, CieAura, Coca-Cola, Deuce Brand, EA Sports, Gatorade, General Mills/Wheaties, Growums, Hayworth, HP, InterContinental Hotels Group (IHG) Hotels, Jamba Juice, NewTek, Nike, Panasonic, Pepperidge Farm, Pirate's Booty, Russell Athletic, Sanofi Aventis, Sanofi Pasteur, Spalding

Media Partners: USA Today, Parenting Group, Essence, Heart & Soul

The WNBA's marketing partners utilize the league to support women's sports and reach its strong fanbase of women, families, and young girls through advertising in WNBA nationally televised games, national promotions, player endorsements, and special events.

On Aug. 22, 2011 the WNBA and Boost Mobile, an industry leader in no-contract wireless service, announced a landmark multiyear marketing partnership that makes Boost Mobile the first leaguewide marquee partner of the WNBA. As the league's most prominent partner, Boost Mobile is tied closely to the WNBA brand on a national level. As part of this partnership, the Boost Mobile brand is prominently featured on the front of the game jerseys of 10 teams. Additionally, special programming highlighting the "WNBA's Top 15 Moments presented by Boost Mobile" is included as part of the league's 15th season celebration.

The WNBA has an extensive, highly integrated relationship with adidas. The sporting goods and apparel giant has served as the official outfitter of the WNBA, having unveiled new uniforms across the league in 2007 and again in 2011. In 2008, adidas became the first-ever presenting partner of the WNBA's entire postseason, including both the playoffs and Finals, and was the presenting partner for the 2011 WNBA All-Star Game.

Five WNBA teams have entered the league's Marquee Partnership program, which includes multiyear deals featuring branded sponsorship of game jerseys – the Phoenix Mercury partnering with LifeLock, the Los Angeles Sparks with Farmers Insurance Group, the Seattle Storm with Microsoft search engine Bing, the New York Liberty with Foxwoods Resort Casino, and the Washington Mystics with Inova Health System. the Washington Mystics with Inova Health System.

WNBA HISTORY

ATTENDANCE/ TV RATINGS

In 2011, WNBA attendance increased for the fifth consecutive year and regular-season TV viewership on ESPN2 reached its highest level since 2005, as fans responded to one of the most compelling seasons in the league's 15-year history.

Viewership for the league's showcase events also increased. Viewership for the WNBA All-Star Game on ABC was up 46 percent vs. the last All-Star on ABC in 2009 (there was no All-Star Game in 2010). Viewership for the 2011 WNBA Finals was up four percent over the 2010 championship series. U.S. ratings for the first round of the 2011 WNBA Draft on ESPN increased 47 percent vs. the first round of 2010 Draft on ESPN2.

The WNBA's broadcast coverage in 2011 included more than two dozen high-definition regular-season playoffs and Finals games on ESPN2 and ABC, as well as 70 regular-season games and up to six playoff games on NBA TV. In addition, all WNBA games were available online via WNBA LiveAccess unless: (a) They were televised on ABC or ESPN2 – in which case they streamed live on ESPN3.com and were later archived to WNBA.com, or (b) Their game window fell within a national broadcast window on ABC or ESPN2.

In July 2007, the WNBA signed a new, eightyear TV deal with ESPN that tipped off in 2009 and runs through 2016, the WNBA's 20th season. The agreement, which calls for ABC, ESPN, and ESPN2 to telecast WNBA games, includes rights fees, a first for any women's professional team sports league in the U.S.

DIGITAL / SOCIAL MEDIA

WNBA Digital assets continued to increase in popularity as WNBA.com saw continued growth during the 2011 season, with daily unique visits up 13 percent and overall visits up 11 percent. WNBA games streamed online at WNBA.com via LiveAccess saw a 55 percent increase in unique users. In terms of social media, the WNBA YouTube channel experienced a 35 percent increase in video views this season. The WNBA Facebook page (HYPERLINK "http:// www.Facebook.com/wnba" www.Facebook.com/ wnba) saw an 11 percent increase in fans.

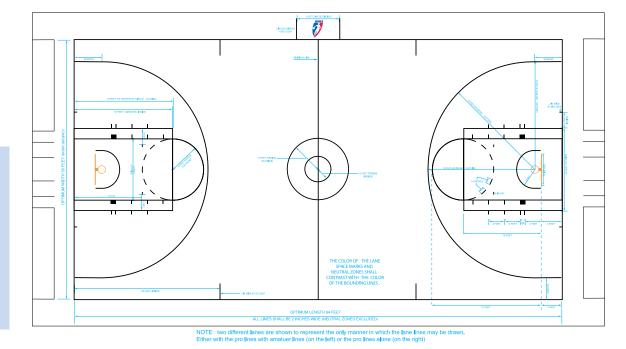
GLOBAL REACH

The WNBA has a wide impact on overseas markets. In 2011, WNBA games and programming reached a record 203 countries in 25 languages. In addition, for the sixth consecutive year, fans around the globe are able to view WNBA action via live Webcasts on WNBA.com.

End-of-season 2011 WNBA rosters featured 15 international players from seven countries and territories. Among the league's international contingent are the three-time MVP, Seattle Storm forward/center Lauren Jackson (Australia), the Indiana Fever's Tammy Sutton-Brown (Canada), the San Antonio Silver Stars' Sophia Young (St. Vincent), the Los Angeles Sparks' Ticha Penicheiro (Portugal), and Tulsa's Liz Cambage (Australia), whom the Shock selected with the No. 2 overall pick in the 2011 Draft.

WNBA DRAFT

Six WNBA teams now fall under the independent ownership model: the Atlanta Dream, Chicago Sky, Connecticut Sun, Los Angeles Sparks, Seattle Storm, and Tulsa Shock.



KEY STATS

Ball size: 28.5" (high school and NCAA women's) 3-point line:

20'6 1/4" (International)

Length of game: Four 10-minute quarters

WNBA HISTORY

The 2012 WNBA Draft presented by Boost Mobile took place on April 16 at ESPN headquarters in Bristol, Conn. It was the second straight year in which the league's draft was held on the ESPN campus. The Los Angeles Sparks selected Stanford University forward Nnemkadi Ogwumike as the No. 1 overall pick. The Seattle Storm selected Shekinna Stricklen second, the Minnesota Lynx tabbed Devereaux Peters third, the Tulsa Shock chose Glory Johnson fourth, and the San Antonio Silver Stars took Jantel Lavender fifth to round out the first five selections. In 2011, Maya Moore, selected No. 1 overall by the Lynx, went on to become the fifth top pick in the past six seasons to win Rookie of the Year honors.

OWNERSHIP

Six WNBA teams now fall under the independent ownership model: the Atlanta Dream, Chicago Sky, Connecticut Sun, Los Angeles Sparks, Seattle Storm, and Tulsa Shock.

The Tulsa Shock (formerly Detroit), which began play in Tulsa in 2010, is owned by Tulsa Pro Hoops L.L.C. The Connecticut Sun, which began operation in 2003 after relocating from Orlando, is owned by the Mohegan Tribe. The Chicago Sky is owned by Michael Alter.

KEY HIGHLIGHTS

Entering the 2012 season, 10 women also serve as majority or minority owners of WNBA teams: Dr. Sheila Johnson (Washington Mystics); Paula Madison, Kathy Goodman and Carla Christofferson (Los Angeles Sparks); Mary Brock and Kelly Loeffler (Atlanta); and Dawn Trudeau, Ginny Gilder, and Lisa Brummel of Force 10 Hoops L.L.C. (Seattle Storm). A 10th, musical artist Michelle Williams, formerly of "Destiny's Child," is a minority owner of the Chicago Sky.

On, Aug. 26, 2011, retired three-time league

MVP Lisa Leslie became the first former WNBA player to become part owner of a team when she joined the existing ownership group of the Los Angeles Sparks led by Paula Madison and investors Kathy Goodman and Carla Christofferson.

In 2010, Tina Thompson of the Los Angeles Sparks became the all-time scoring leader with 6,413 points, surpassing her former teammate, Lisa Leslie (6,263) who retired following the 2009 season.

Tina Charles won the 2010 WNBA Rookie of the Year award after averaging 15.5 ppg, 11.7 rpg, and 1.7 bpg, while also setting league records for most rebounds (398) and doubles-doubles (22) in a season.

Lauren Jackson won the 2010 WNBA MVP presented by Kia Motors award and also took home 2010 WNBA Finals MVP honors.

Jackson also became the third player to earn WNBA MVP honors three times (2003, 2007, 2010), joining the Sparks' Lisa Leslie (2001, 2004, 2006) and the Houston Comets' Sheryl Swoopes (2000, 2002, 2005). Houston's Cynthia Cooper earned the award twice (1997, 1998). The others to capture MVP honors are the Sacramento Monarchs' Yolanda Griffith (1999), the Sparks' Candace Parker (2008, when she became the first rookie in league history to earn the award), and the Phoenix Mercury's Diana Taurasi (2009).

Lisa Leslie of the Los Angeles Sparks became the first – and only – WNBA player to capture the regular-season, All-Star, and Finals MVP awards in the same season (2001).

Candace Parker became the first WNBA player to win Rookie of the Year and Most Valuable Player in the same season (2008). The first selection in the 2008 WNBA Draft, she earned both honors after leading the league in doubledoubles and rebounds per game, while also ranking second in blocks per game and fourth in points per game.

Lauren Jackson became the WNBA's youngest (26 years, 77 days) and fastest (209 games) to score her 4,000th career point on July 27, 2007. Diana Taurasi subsequently surpassed Jackson as the fastest to 4,000 points in terms of fewest games played when she reached the milestone on July 27, 2009 in just 197 games.

Taurasi rewrote the WNBA scoring records in 2006 when she led the league with 25.3 points per contest, became the first WNBA player to top 800 points in a single season (860), and the single-season mark for three-point field-goals (121), and the single-game mark for points (47, a number later equaled by the Storm's Lauren Jackson in 2007).

Sheryl Swoopes, who earned MVP and Defensive Player of the Year honors in 2000 and 2002, recorded the league's first triple-double (14 points, 15 rebounds, 10 assists) vs. the Detroit Shock on July 27, 1999.

Lisa Leslie became the first player to dunk in a WNBA game when she did so on July 30, 2002 versus the Miami Sol. Candace Parker, also of the Sparks, was the second, dunking versus the Indiana Fever on June 22, 2008.

WNBA CARES

Through the WNBA Cares initiative, the league is deeply committed to creating programs that improve the quality of life for all people, with a special emphasis on promoting health and wellness, youth and family development, and education. WNBA teams and players donate countless dollars and hours each year through league programs including WNBA FIT, Breast Health Awareness, and WNBA Green.

WNBA REVIEW

REGULAR SEASON INDIVIDUAL LEADERS TEAM/OPPONENT STATS TEAM/OPPONENT STATS/GAME PLAYOFFS

EASTERN CONFERENCE

	W	L	PCT	GB	CONF	HOME	ROAD	L 10	STREAK
Indiana	21	13	0.62	0	13-9	13-4	8-9	4-6	L 2
Connecticut	21	13	0.62	0	14-8	15-2	6-11	5-5	W 1
Atlanta	20	14	0.59	1	14-8	11-6	9-8	8-2	W 4
New York	19	15	0.56	2	11-11	12-5	7-10	6-4	L 1
Chicago	14	20	0.41	7	10-12	10-7	4-13	4-6	L 5
Washington	6	28	0.18	15	4-18	4-13	2-15	1-9	L 4

WESTERN CONFERENCE

V L	PCT	GB	CONF	HOME	ROAD	L 10	STREAK
77	0.79	0	18-4	14-3	13-4	9-1	W 3
1 13	0.62	6	15-7	15-2	6-11	8-2	W 4
9 15	0.56	8	11-11	11-6	8-9	5-5	L 2
8 16	0.53	9	11-11	9-8	9-8	5-5	W 3
5 19	0.44	12	10-12	10-7	5-12	5-5	W 2
31	0.09	24	1-21	2-15	1-16	2-8	L 6
	7 7 1 13 9 15 3 16 5 19	7 7 0.79 1 13 0.62 9 15 0.56 3 16 0.53 5 19 0.44	7 7 0.79 0 1 13 0.62 6 9 15 0.56 8 3 16 0.53 9 5 19 0.44 12	7 7 0.79 0 18-4 1 13 0.62 6 15-7 0 15 0.56 8 11-11 3 16 0.53 9 11-11 5 19 0.44 12 10-12	7 7 0.79 0 18-4 14-3 1 13 0.62 6 15-7 15-2 0 15 0.56 8 11-11 11-6 3 16 0.53 9 11-11 9-8 5 19 0.44 12 10-12 10-7	7 7 0.79 0 18-4 14-3 13-4 1 13 0.62 6 15-7 15-2 6-11 9 15 0.56 8 11-11 11-6 8-9 3 16 0.53 9 11-11 9-8 9-8 5 19 0.44 12 10-12 10-7 5-12	7 7 0.79 0 18-4 14-3 13-4 9-1 1 13 0.62 6 15-7 15-2 6-11 8-2 9 15 0.56 8 11-11 11-6 8-9 5-5 3 16 0.53 9 11-11 9-8 9-8 5-5 5 19 0.44 12 10-12 10-7 5-12 5-5

ASSISTS PER GAME

PLAYER	TEAM	G	AST	AVG	
Whalen	MIN	34	199	5.85	
Hammon	SAN	33	192	5.82	
Montgomery	CON	34	167	4.91	
Bird	SEA	34	165	4.85	
Harding	ATL	34	162	4.76	
Penicheiro	LAS	34	162	4.76	
Pondexter	NYL	34	160	4.71	
Taylor	РНО	29	135	4.66	
Johnson	РНО	30	132	4.40	
Robinson	SAN	34	132	3.88	

STEALS	S PER	GA	ME	
PLAYER	TEAM	G	STL	AVG
Lyttle	ATL	22	52	2.36
Prince	СНІ	34	79	2.32
McCoughtry	ATL	33	72	2.18
Catching	IND	33	67	2.03
Young	SAN	33	67	2.03
Taylor	РНО	29	49	1.69
Ajavon	WAS	34	57	1.68
Price	ATL	34	52	1.53
Hammom	SAN	33	49	1.48
Anosike	WAS	34	49	1.44

BLOCKS PER GAME

PLAYER	TEAM	G	BLK	AVG
Fowles	СНІ	34	68	2.00
Charles	CON	34	60	1.76
Bales	ATL	34	53	1.56
De Souza	ATL	32	43	1.34
Davenport	IND	34	45	1.32
Snow	СНІ	34	44	1.29
Sutton-Brown	IND	34	41	1.21
Bonner	РНО	34	36	1.06
Robinson	SEA	34	33	0.97
McCoughtry	ATL	33	32	0.97

2011 WNBA INDIVIDUAL LEADERS

SCORING AVERAGE

PLAYER	TEAM	G	FG	FT	PTS	AVG
Taurasi	РНО	32	208	195	692	21.6
McCoughtry	ATL	33	235	233	712	21.6
Fowles	CHI	34	263	154	680	20.0
Langhorne	WAS	31	227	108	563	18.2
Charles	CON	34	254	92	600	17.6
Pondexter	NYL	34	212	109	591	17.4
Taylor	РНО	29	164	111	484	16.7
Augustus	MIN	34	321	64	551	16.2
Hammon	SAN	33	176	99	526	15.9
Catchings	IND	33	168	143	511	15.5
Ajavon	WAS	34	174	116	501	14.7
Bird	SEA	34	183	63	500	14.7
Dupree	РНО	34	198	98	495	14.6
Montgomery	CON	34	154	126	495	14.6
Douglas	IND	32	166	47	455	13.9
Prince	CHI	34	162	90	464	13.6
Whalen	MIN	34	179	89	464	13.6
Jones	CON	34	198	54	453	13.3
Cash	SEA	34	151	115	452	13.3
Moore	MIN	34	164	63	449	13.2

REBOUNDS PER GAME

PLAYER	TEAM	G	OFF	DEF	тот	AVG
Charles	Con	34	126	248	374	11.0
Fowles	Chi	34	100	247	347	10.2
Brunson	Min	34	96	205	301	8.9
Jackson	Tul	34	100	186	286	8.4
Dupree	Pho	34	86	193	279	8.2
Langhorne	Was	31	96	139	235	7.6
De Souza	Atl	32	83	157	240	7.5
Anosike	Was	34	83	162	245	7.2
Catchings	Ind	33	63	170	233	7.1
Bonner	Pho	34	62	176	238	7.0
Cash	Sea	34	52	182	234	6.9
Vaughn	Nyl	34	96	131	227	6.7
Young	San	33	48	164	212	6.4
Jones	Con	34	64	153	217	6.4
Snow	Chi	34	39	174	213	6.3
McWilliam-Frank	Min	34	74	131	205	6.0
McCoughtry	Atl	33	53	120	173	5.2
Pierson	Nyl	33	62	110	172	5.2
Little	Sea	33	46	125	171	5.2
Taylor	Pho	29	28	113	141	4.9

MINUTES PER GAME

PLAYER	TEAM	G	MIN	AVG	
Fowles	Chi	34	1175	34.6	
Langhorne	Was	31	1063	34.3	
Jackson	Tul	34	1152	33.9	
Pondexter	Nyl	34	1151	33.9	
Charles	Con	34	1136	33.4	
Cash	Sea	34	1128	33.2	
Bird	Sea	34	1123	33.0	
Hammon	San	33	1050	31.8	
Duoree	Pho	34	1075	31.6	

3-POINT FIELD GOAL PCT. FREE THROW PCT.

PLAYER	TEAM	3P	ATT	PCT
Pohlen	Ind	29	62	0.47
O'Hea	Las	28	63	0.44
Miller	Was	49	111	0.44
Douglas	Ind	66	150	0.440
Lawson	Con	55	128	0.430
Bird	Sea	71	166	0.428
Toliver	Las	56	131	0.43
Phillips	Ind	26	61	0.43
Augustus	Min	25	60	0.42

PLAYER	TEAM	FT	ATT	PCT
Bonner	Pho	90	99	0.91
D. Robinson	San	84	93	0.9
Taurasi	Pho	195	216	0.9
Wright	Sea	78	87	0.9
Hammon	San	99	111	0.89
Lawson	Con	65	73	0.890
Catchings	Ind	143	162	0.88
Bird	Sea	63	72	0.88
Taylor	Pho	111	127	0.87

WNBA TEAM STATS

TEAM	G	MIN	FGM-A	3PM-A	FTM-A	OFF	DEF	TOT	AST	STL	BLK	TO	PF	PTS
Atlanta	34	6,850	1,087-2,449	131-453	598-843	436	883	1,319	666	304	141	569	709	2,903
Chicago	34	6,875	942-2,158	174-510	528-709	310	767	1,077	581	284	160	497	599	2,586
Connecticut	34	6,900	1,008-2,358	213-640	525-655	357	883	1,240	604	241	130	499	606	2,754
Indiana	34	6,875	941-2,147	216-591	563-720	327	779	1,106	567	331	171	551	705	2,661
New York	34	6,875	1,001-2,212	233-570	458-560	295	767	1,062	631	278	100	494	645	2,693
Washington	34	6,850	946-2,098	160-454	563-726	341	821	1,162	473	277	79	589	682	2,615
Los Angeles	34	6,825	972-2,205	201-597	503-612	260	788	1,048	626	244	123	496	571	2,648
Minnesota	34	6,925	944-2,375	169-525	618-818	394	803	1,197	507	304	112	493	682	2,675
Phoenix	34	6,950	1,151-2,432	252-701	638-752	295	920	1,215	686	237	148	519	679	3,192
San Antonio	34	6,800	972-2,110	195-587	472-619	266	757	1,023	599	255	84	522	574	2,611
Seattle	34	6,900	992-2,228	246-667	551-695	394	840	1,234	636	281	128	524	704	2,781
Tulsa	34	6,825	984-2,323	198-554	486-684	344	731	1,075	567	332	144	616	671	2,652

WNBA OPPONENT STATS

TEAM	G	MIN	FGM-A	3PM-A	FTM-A	0FF	DEF	TOT	AST	STL	BLK	TO	PF	PTS
Atlanta	34	6,850	1,019-2,345	163-509	625-823	328	833	1,161	630	323	146	578	720	2,826
Chicago	34	6,875	978-2,202	207-549	448-598	342	793	1,135	622	257	120	535	64 0	2,611
Connecticut	34	6,900	1,017-2,350	193-587	488-633	344	866	1,210	625	279	105	497	667	2,715
Indiana	34	6,875	885-2,128	181-547	567-716	339	783	1,122	497	282	120	603	687	2,518
New York	34	6,875	929-2,133	176-483	549-696	309	778	1,087	486	246	130	530	552	2,583
Washington	34	6,850	896-2,101	159-486	540-697	285	676	961	543	285	135	527	689	2,491
Los Angeles	34	6,825	1,025-2,322	217-621	494-627	357	842	1,199	594	275	97	484	622	2,761
Minnesota	34	6,925	998-2,236	217-638	578-737	297	891	1,188	607	254	178	564	681	2,791
Phoenix	34	6,950	1,186-2,605	245-670	571-769	397	883	1,280	729	303	115	445	673	3,188
San Antonio	34	6,800	1,027-2,197	174-516	494-636	330	796	1,126	604	283	108	489	616	2,722
Seattle	34	6,900	888-2,152	186-556	550-702	308	705	1,013	484	241	121	515	624	2,512
Tulsa	34	6,825	1,092-2,324	270-688	599-759	383	893	1,276	722	340	145	602	656	3,053

WNBA TEAM STATS/GAME

TEAM	G	GS	MPG	FG%	3P%	FT%	OFF	DEF	TOT	APG	SPG	BPG	T0	PF	PPG
Atlanta	34	0	201.5	0.435	0.26	0.69	11.5	25	36.1	18.4	9.3	5.3	15	19	82.5
Chicago	34	0	202.2	0.444	0.36	0.77	9.1	25	33.8	16.7	7.9	5.4	17.6	18	74.2
Connecticut	34	0	202.9	0.433	0.36	0.76	10	25.6	35.6	17.1	7.3	3.4	13.1	15.7	80.1
Indiana	34	0	202.2	0.416	0.38	0.79	8.7	22.9	31.6	16.4	8.8	4.8	14.8	17.9	77.7
New York	34	0	202.2	0.436	0.36	0.77	10.5	22.3	32.8	15.7	8.4	3.8	14.8	18.9	76.0
Washington	34	0	201.5	0.426	0.33	0.73	11.5	21.6	33.1	14	8.3	3.3	16.9	18.7	70.8
Los Angeles	34	0	200.7	0.441	0.4	0.79	8.6	23.1	31.7	18.1	7.3	3.4	15.2	16.9	77.1
Minnesota	34	0	203.7	0.446	0.37	0.74	10.9	25.6	36.5	18.1	7.3	3.6	12.9	17.7	81.5
Phoenix	34	0	204.4	0.455	0.37	0.85	9.1	26	35.1	19.2	6.6	3.9	15.4	20	89.0
San Antonio	34	0	200.0	0.467	0.36	0.75	7.1	24.2	31.3	18.1	8.4	3.6	12.8	17.4	77.6
Seattle	34	0	202.9	0.413	0.36	0.800	7.9	23.7	31.6	16	7.4	3.4	16.1	18.9	71.6
Tulsa	34	0	200.7	0.470	0.28	0.8	8.9	21.8	30.7	14.4	7.4	3.1	17.1	20	69.2

WNBA OPPONENT STATS/GAME

TEAM	G	GS	MPG	FG%	3P%	FT%	OFF	DEF	TOT	APG	SPG	BPG	T0	PF	PPG
Atlanta	34	0	202.2	0.43	0.36	0.79	10.3	24	34.6	17.3	7.9	5.4	17.4	20	80.8
Chicago	34	0	201.5	0.42	0.34	0.76	9.7	23	32.6	16.6	9.2	4.7	14.7	17	75.2
Connecticut	34	0	203.7	0.43	0.35	0.75	10.1	26.3	36.5	18.1	7.7	3.2	15.5	19.2	76.8
Indiana	34	0	200.7	0.42	0.34	0.73	10.6	22.8	33.4	15.8	7.9	3.9	15.9	19	73.8
New York	34	0	201.5	0.43	0.320	0.78	9.1	23.3	32.4	16.5	6.8	3.6	16.9	16.8	74.8
Washington	34	0	202.2	0.47	0.39	0.800	8.9	22.9	31.8	17.3	9.4	4.9	14.5	17.7	78.8
Los Angeles	34	0	202.9	0.45	0.34	0.77	11.1	23.8	34.8	18.1	7.7	2.3	13.6	17.9	80.3
Minnesota	34	0	200.0	0.41	0.35	0.79	7.9	22.3	30.1	15.1	6	3.6	14.9	18.1	73.6
Phoenix	34	0	202.2	0.440	0.37	0.76	10.2	24.1	34.2	18.5	8.1	3.6	13.6	20.9	86.0
San Antonio	34	0	201.5	0.43	0.350	0.8	9.2	27.8	37	16.2	7.4	4.2	16.2	18.6	75.5
Seattle	34	0	200.0	0.42	0.36	0.76	8.6	21.2	29.8	15	7.9	3.7	14.2	16	69.9
Tulsa	34	0	200.7	0.48	0.4	0.75	8.3	24.4	32.6	17.9	8.6	4.1	14.3	17.4	82.1

2011 WNBA PLAYOFFS

WESTERN CONFERENCE SEMI FINALS

Minnesota defeated San Antonio 2-1 Game 1: Minnesota 66, San Antonio 65 Game 2: San Antonio 84, Minnesota 75 Game 3: Minnesota 85, San Antonio 67

Phoenix defeated Seattle 2-1

Game 1: Seattle 80, Phoenix 61 Game 2: Phoenix 92, Seattle 83 Game 3: Phoenix 77, Seattle 75

EASTERN CONFERENCE SEMI FINALS

Indiana defeated New York 2-1

Game 1: Indiana 74, New York 72 Game 2: New York 87, Indiana 72 Game 3: Indiana 72, New York 62

Atlanta defeated Connecticut 2-0

Game 1: Atlanta 89, Connecticut 84 Game 2: Atlanta 69, Connecticut 64

WESTERN CONFERENCE FINALS

Minnesota defeated Phoenix 2-0

Game 1: Minnesota 95, Phoenix 67 Game 2: Minnesota 103, Phoenix 86

EASTERN CONFERENCE FINALS

Atlanta defeated Fever 2-0

Game 1: Fever 82, Atlanta 82 Game 2: Atlanta 94, Fever 77 Game 3: Atlanta 83, Fever 67

WNBA FINALS

Minnesota defeated Atlanta 3-0

Game 1: Minnesota 88, Atlanta 74 Game 2: Minnesota 101, Atlanta 95 Game 3: Minnesota 73, Atlanta 67

2012 OPPONENTS

ATLANTA CONNECTICUT INDIANA LOS ANGELES MINNESOTA NEW YORK PHOENIX SAN ANTONIO SEATTLE TULSA WASHINGTON

ATLANTA DREAM





ATLANTA DREAM

225 Peachtree Street NW Peachtree Center, Suite 2400 Atlanta, GA 30303 Tel: (877) 977-7729 Fax: (678) 510-7489

GENERAL INFORMATION

Conference:	Eastern
Arena:	Philips Arena (10,160)
TV:	FOX Sports South and SportSouth
Team Mascot:	Star
Team Colors:	Dream blue and red
Website:	www.AtlantaDream.net
Facebook:	www.facebook.com/AtlantaDream
Twitter:	@AtlantaDream

DIRECTORY

Owner:	Dream Too LLC*
President & COO:	Pete Canalichio
Head Coach & General Manager:	Marynell Meadors
Assistant Coach:	Joe Ciampi
Assistant Coach:	Fred Williams
Director of Basketball Operations:	Sue Panek
Athletic Trainer:	Kim Moseley
Director of Community & Public Relations:	Sprague Paynter
Director of Broadcasting & New Media:	Tonya Alleyne

*Dream Too LLC: Mary Brock & Kelly Loeffler

2012 VS. ATLANTA DREAM

Saturday June 2	Chicago @ Atlanta 6:00 PM
Sunday July 1	Chicago vs. Atlanta 5:00 PM
Friday August 17	Chicago vs. Atlanta 7:30 PM
Wednesday August 22	Chicago @ Atlanta 6:00 PM
Thursday September 20	Chicago vs. Atlanta 7:00 PM

SKY VS. ATLANTA: 2011 SEASON SERIES (1-3)

				FIE	LD GOA	LS	3-	POINT F	G	FRE	E THR	DWS	R	EBOUN	DS							
PLAYER	G	GS	MIN	FG	FGA	PCT	FG	FGA	PCT	FT	FTA	PCT	OFF	DEF	TOT	AST	PF	STL	T0	BLK	PTS	AVG
Fowles	4	4	130	30	51	0.59	0	0	0	11	15	0.73	13	26	39	2	12	8	19	20	71	17.8
Murphy	1	0	23	5	12	0.42	2	4	0.500	4	4	1.000	5	2	7	1	2	0	1	1	16	16.0
Prince	4	4	119	19	57	0.33	6	17	0.35	13	15	0.87	3	5	8	8	11	18	9	1	57	14.3
Snow	4	4	109	12	34	0.35	0	0	0	10	14	0.71	9	26	35	12	6	1	8	9	34	8.5
Kraayeveld	4	2	95	9	19	0.47	8	17	0.47	5	6	0.83	4	8	12	2	5	2	6	1	31	7.8
Young	4	2	83	11	27	0.41	0	0	0	7	11	0.64	9	5	14	3	14	3	8	2	29	7.3
Vandersloot	4	4	94	10	25	0.400	0	3	0	2	4	0.500	2	11	13	19	8	5	15	2	22	5.5
Canty	2	0	32	5	15	0.33	0	0	0	0	1	0	3	2	5	4	4	1	4	0	10	5.0
Thorn	4	0	59	5	18	0.28	3	10	0.300	0	0	0	0	6	6	12	2	0	9	1	13	3.3
Bjorklund	1	0	7	1	3	0.33	1	2	0.500	0	0	0	0	1	1	0	1	1	0	0	3	3.0
Swords	4	0	22	3	6	0.500	0	0	0	1	2	0.500	2	3	5	0	3	0	3	1	7	1.8
Wisdom-Hylton	3	0	26	2	5	0.400	0	0	0	0	2	0	2	2	4	1	4	2	2	1	4	1.3
SKY	4	-	800	112	272	.41	20	53	.38	53	74	.72	52	97	149	64	72	41	84	39	297	74.3
DREAM	4	-	800	118	273	.43	5	23	.22	59	84	.7	37	95	132	76	72	47	66	29	299	74.8

ATLANTA VS. DREAM: 2011 SEASON SERIES (3-1)

				FIE	LD GOA	LS	3-I	POINT F	G	FRE	E THR	DWS	R	EBOUN	DS							
PLAYER	G	GS	MIN	FG	FGA	PCT	FG	FGA	PCT	FT	FTA	PCT	OFF	DEF	TOT	AST	PF	STL	TO	BLK	PTS	AVG
McCoughtry	4	4	134	27	79	0.34	1	9	0.11	23	31	0.710	8	20	28	11	11	13	15	5	77	19.3
de Souza	4	4	122	24	53	0.45	0	0	0	3	6	0.500	9	15	24	4	17	5	9	5	51	12.8
Lyttle	1	1	31	6	13	0.46	0	0	0	0	0	0	0	6	6	0	1	1	2	2	12	12.0
Harding	4	4	131	18	35	0.51	1	5	0.200	9	11	0.82	2	13	15	23	6	6	9	2	46	11.5
Price	4	2	98	14	19	0.74	0	0	0	10	16	0.63	6	3	9	17	6	9	9	0	38	9.5
Castro Marques	4	2	79	11	19	0.58	2	5	0.400	5	8	0.63	1	8	9	6	6	0	10	0	29	7.3
Bales	4	3	92	9	19	0.47	1	2	0.500	0	0	0	5	15	20	4	8	5	2	12	19	4.8
Paris	4	0	37	7	18	0.39	0	0	0	3	6	0.500	4	5	9	2	10	1	3	0	17	4.3
Miler	3	0	25	2	11	0.18	0	1	0	2	2	1.000	0	3	3	1	1	4	2	0	6	2.0
Lehning	3	0	26	0	3	0	0	1	0	2	2	1.000	0	2	2	6	1	2	3	0	2	0.7
Irvin	4	0	26	0	4	0	0	0	0	2	2	1.000	2	5	7	2	5	1	2	3	2	0.5
Mazzante	0	0	0	0	0	0	0	0	0	0	0	0	0	0	0	0	0	0	0	0	0	0
DREAM	4	-	800	118	273	.43	5	23	.22	59	84	.7	37	95	132	76	72	47	66	29	299	74.8
SKY	4	-	800	112	272	.41	20	53	.38	53	74	.72	52	97	149	64	72	41	84	39	297	74.3

2012 Chicago Sky Media Guide

CONNECTICUT SUN





CONNECTICUT SUN

One Mohegan Sun Boulevard Uncasville, CT 06382 Tel: (860) 862-4000 Fax: (860) 862-4010

GENERAL INFORMATION

Team Colors:	White, Red, Orange
Arena:	Mohegan Sun Arena (9,518)
TV:	TBD
Website:	www.ConnecticutSun.com

DIRECTORY

Chief Executive Officer:	
Vice President & General Manager:	
Head Coach:	
Assistant Coach:	
Media Relations Manager:	

Mitchell Etess Chris Sienko Mike Thibault Scott Hawk Bill Tavares

2012 VS. CONNECTICUT SUN

Friday July 13	Chicago vs. Connecticut 7:30 PM
Sunday August 26	Chicago @ Connecticut 4:00 PM
Tuesday August 28	Chicago vs. Connecticut 7:00 PM
Sunday September 9	Chicago @ Connecticut 4:00 PM

CONNECTICUT SUN

SKY VS. CONNECTICUT : 2011 SEASON SERIES (2-3)

				FIE	LD GOAI	LS	3-F	POINT F	G	FRE	E THRO	OWS	RI	EBOUN	DS							
PLAYER	G	GS	MIN	FG	FGA	PCT	FG	FGA	PCT	FT	FTA	PCT	OFF	DEF	TOT	AST	PF	STL	TO	BLK	PTS	AVG
Fowles	5	5	186	41	83	0.49	0	0	0	21	32	0.66	13	45	58	5	13	6	9	10	103	20.6
Prince	5	5	166	27	66	0.41	9	22	0.41	12	19	0.63	2	12	14	17	9	11	9	4	75	15.0
Murphy	2	0	45	7	17	0.41	2	4	0.500	8	8	1.000	4	5	9	3	8	4	2	1	24	12.0
Vandersloot	5	5	152	20	41	0.49	4	11	0.36	6	8	0.750	0	8	8	27	19	3	18	2	50	10.0
Young	4	2	95	16	28	0.57	1	1	1.000	7	11	0.64	7	15	22	9	15	5	5	1	40	10.0
Snow	5	5	140	14	24	0.58	0	1	0	6	9	0.67	3	33	36	13	18	4	16	3	34	6.8
Kraayeveld	5	3	111	9	27	0.33	6	21	0.29	0	2	0	6	11	17	7	7	2	4	0	24	4.8
Wisdom-Hylton	5	0	55	7	18	0.39	0	1	0	2	2	1.000	3	10	13	6	6	1	5	1	16	3.2
Canty	3	0	39	4	13	0.31	0	1	0	1	2	0.500	0	1	1	4	4	2	4	0	9	3.0
Thorn	5	0	43	1	9	0.11	0	6	0	0	0	0	1	4	5	3	0	0	11	0	2	0.4
Swords	4	0	18	0	4	0	0	0	0	0	0	0	0	2	2	0	3	1	1	0	0	0
SKY	5	-	1050	146	330	0.44	22	68	0.32	63	93	.68	39	146	185	94	102	39	84	22	377	75.4
SUN	5	-	1050	146	363	0.4	27	83	0.4	86	116	.74	48	129	177	84	87	48	59	19	405	81.0

CONNECTICUT VS. SKY : 2011 SEASON SERIES (3-2)

				FIE	LD GOA	LS			FRE	E THR	OWS	R	EBOUN	DS								
PLAYER	G	GS	MIN	FG	FGA	PCT	FG	FGA	PCT	FT	FTA	PCT	OFF	DEF	TOT	AST	PF	STL	TO	BLK	PTS	AVG
Charles	5	5	173	42	90	0.47	0	0	0	14	21	0.67	16	40	56	3	19	5	5	14	98	19.6
Montgomery	5	5	158	25	62	0.4	9	22	0.41	27	34	0.79	1	9	10	21	9	9	14	0	86	17.2
Jones	5	5	145	29	78	0.37	1	2	0.500	17	22	0.77	7	18	25	9	16	6	10	3	76	15.2
Lawson	5	1	144	20	40	0.500	10	22	0.46	11	12	0.92	2	16	18	17	12	6	13	0	61	12.2
White	5	0	118	10	30	0.33	1	13	0.08	8	10	0.800	5	9	14	18	11	8	4	1	29	5.8
Greene	5	5	110	8	15	0.53	4	8	0.500	2	2	1.000	3	14	17	7	9	8	4	0	22	4.4
Griffin	5	2	80	6	25	0.240	2	10	0.200	5	10	0.500	12	12	24	4	3	3	1	1	19	3.8
McCray	5	2	54	3	14	0.21	0	4	0	1	3	0.33	1	8	9	4	4	3	4	0	7	1.4
Walker	3	0	25	1	3	0.33	0	0	0	1	2	0.500	1	1	2	0	2	0	3	0	3	0.6
Hightower	2	0	16	1	5	0.200	0	2	0	0	0	0	0	1	1	1	1	0	0	0	2	0.4
Moore	5	0	27	1	1	1.000	0	0	0	0	0	0	0	1	1	0	1	0	1	0	2	0.4
Breland	1	0	0	0	0	0	0	0	0	0	0	0	0	0	0	0	0	0	0	0	0	0
SUN	5	-	1050	146	363	0.4	27	83	0.4	86	116	0.74	48	129	177	84	87	48	59	19	405	81.0
SKY	5	-	1050	146	330	0.44	22	68	0.32	63	93	0.68	39	146	185	94	102	39	84	22	377	75.4

2012 Chicago Sky Media Guide

INDIANA FEVER





INDIANA FEVER

125 S. Pennsylvania St. Indianapolis, Ind. 46204 Tel: (317) 917-2500 Fax: (312) 917-2799

GENERAL INFORMATION

Eastern
Blue, Red, Gold
Bankers Life Field House (9,643)
1070 The Fan
Fox Sports Indiana
www.FeverBasketball.com

DIRECTORY

Owner, Chairman: Chief Operating Officer/GM: Head Coach: Assistant Coaches: Head Athletic Trainer: Operations Coordinator: Equipment Manager: Director of Media Relations: Herbert Simon Rick Fuson Lin Dunn Stephanie White Todd Champlin Ashley Floyd Brittany Hollingsworth Kevin Messenger

2012 VS. INDIANA FEVER

Friday May 25	Chicago vs. Indiana 7:30 PM
Saturday June 16	Chicago @ Indiana 6:00 PM
Wednesday June 27	Chicago vs. Indiana 11:30 AM
Saturday July 7	Chicago @ Indiana 6:00 PM
Saturday September 1	Chicago @ Indiana 6:00 PM

INDIANA FEVER

SKY VS. INDIANA : 2011 SEASON SERIES (1-3)

				FIE	LD GOA	LS	3-I	POINT F	⁼G	FRE	E THR	ows	R	EBOUN	DS							
PLAYER	G	GS	MIN	FG	FGA	PCT	FG	FGA	PCT	FT	FTA	PCT	OFF	DEF	TOT	AST	PF	STL	TO	BLK	PTS	AVG
Murphy	1	0	22	6	11	0.55	3	4	0.750	6	7	0.86	4	2	6	1	2	3	2	0	21	21.0
Fowles	4	4	136	27	38	0.71	0	0	0	13	23	0.57	10	19	29	4	9	2	13	4	67	16.8
Prince	4	3	120	20	48	0.42	9	18	0.500	13	14	0.93	2	6	8	13	9	10	7	3	62	15.5
Young	4	3	103	14	33	0.42	0	2	0	5	6	0.83	2	15	17	5	12	4	11	0	33	8.3
Thorn	4	1	81	8	23	0.35	3	10	0.300	5	5	1.000	2	6	8	15	1	2	7	0	24	6.0
Kraayeveld	4	1	67	8	23	0.35	6	12	0.500	2	2	1.000	4	9	13	5	3	1	3	0	24	6.0
Vadnersloot	4	2	83	4	17	0.24	1	5	0.200	7	10	0.700	2	7	9	12	10	1	8	3	16	4.0
Canty	3	2	45	4	19	0.21	1	2	0.500	1	4	0.205	0	3	3	6	10	2	3	2	10	3.3
Snow	4	3	70	4	10	0.400	0	0	0	5	6	0.83	3	17	20	3	8	1	11	4	13	3.3
Swords	4	1	39	5	7	0.71	0	0	0	2	2	1.000	2	4	6	0	3	1	3	1	12	3.0
Wisdom-Hylton	4	0	34	3	7	0.43	0	0	0	0	0	0	1	7	8	4	6	1	0	3	6	1.5
SKY	4	-	800	103	236	0.44	23	53	0.43	59	79	0.75	32	95	127	68	73	28	68	20	288	72.0
FEVER	4	-	800	108	245	0.44	29	70	0.41	54	70	0.77	35	88	123	67	67	41	51	17	298	74.5

INDIANA VS. SKY : 2011 SEASON SERIES (3-1)

				FIE	LD GOA	LS	3-	POINT F	G	FRE	E THR	ows	R	EBOUN	DS							
PLAYER	G	GS	MIN	FG	FGA	PCT	FG	FGA	PCT	FT	FTA	PCT	OFF	DEF	TOT	AST	PF	STL	TO	BLK	PTS	AVG
Douglas	4	4	119	22	48	0.46	8	13	0.62	7	11	0.64	6	18	24	16	5	4	8	1	59	14.8
Catchings	4	4	125	16	41	0.390	2	9	0.22	19	22	0.86	8	17	25	17	8	8	8	2	53	13.3
Smith	4	4	114	16	37	0.43	9	21	0.43	2	2	1.000	4	8	12	5	15	4	5	2	43	10.8
Davenport	4	0	68	16	31	0.52	0	0	0	11	14	0.79	6	9	15	4	8	1	4	2	43	10.8
Phillips	4	3	75	12	20	0.600	5	7	0.71	4	4	1.000	2	9	11	6	4	4	6	0	33	8.3
Bobbitt	4	0	62	8	14	0.400	2	5	0.400	0	0	0	1	3	4	5	7	4	6	0	18	4.5
Sutton-Brown	4	4	91	5	10	0.36	0	0	0	6	7	0.86	3	8	11	3	5	10	5	10	16	4.0
Pohlen	4	0	49	6	11	0.600	2	5	0.400	0	0	0	1	2	3	2	2	2	2	0	14	3.5
Ely	4	0	41	5	11	0.46	0	2	0	2	4	0.500	3	7	10	0	5	0	3	0	12	3.0
January	1	1	30	0	11	0	0	3	0	3	6	0.500	0	1	1	4	3	4	3	0	2	3.0
Zellous	4	0	26	2	11	0.18	1	5	0.200	0	0	0	1	6	7	5	5	0	1	0	5	1.3
FEVER	4	-	800	108	245	0.44	29	70	0.41	54	70	0.77	35	88	123	67	67	41	51	17	298	74.5
SKY	4	-	800	103	236	0.44	23	53	0.43	59	79	0.75	32	95	127	68	73	28	68	20	288	72.0

LOS ANGELES SPARKS





LOS ANGELES SPARKS

865 S. Figueroa Street, Suite 104 Los Angeles, CA 90017 Tel: (213) 929-1300 Fax: (213) 929-1325

GENERAL INFORMATION

Team Colors:	Purple, Yellow, Teal
Arena:	Staples Center
TV:	KDOC and Time Warner Cable SoCal 101
Website:	www.LASparks.com

DIRECTORY

CEO:	Р
President:	
Vice President / General Manager:	
Vice President, Marketing Partnerships:	
Head Coach:	
Assistant Coach:	
Assistant Coach:	Sa
Athletic Trainer:	
	Cou

Paula Williams Madison Mike Levy Penny Toler Diana Imhoff Carol Ross Sandy Brondello Jim Lewis Courtney Watson

2012 VS. LOS ANGELES SPARKS

Sunday September 2	Chicago vs. Los Angeles 5:00 PM
Thursday September 13	Chicago @ Los Angeles 9:30 PM

SKY VS. LOS ANGELES : 2011 SEASON SERIES (0-2)

				FIE	LD GOA	LS	3-1	POINT F	G	FRE	E THRO	ows	RI	EBOUN	DS							
PLAYER	G	GS	MIN	FG	FGA	PCT	FG	FGA	PCT	FT	FTA	PCT	OFF	DEF	TOT	AST	PF	STL	TO	BLK	PTS	AVG
Fowles	2	2	73	14	24	0.58	0	0	0	6	8	0.750	5	15	20	1	5	0	6	0	34	17.0
Thorn	2	1	52	11	18	0.61	7	12	0.58	0	0	0	1	4	5	5	1	0	0	1	29	14.5
Prince	2	1	42	8	24	0.33	2	7	0.29	2	2	1.000	3	0	3	6	4	5	1	0	20	10.0
Murphy	1	0	23	4	10	0.400	2	5	0.400	0	0	0	4	3	7	3	5	1	2	0	10	10.0
Canty	2	1	34	6	11	0.55	0	0	0	6	6	1.000	1	4	5	7	5	0	1	0	18	9.0
Snow	2	1	53	5	13	0.39	0	0	0	4	4	1.000	2	5	7	3	7	0	3	0	14	7.0
Swords	1	1	28	3	5	0.600	0	0	0	0	0	0	1	2	3	3	1	2	0	0	6	6.0
Young	2	2	32	4	8	0.500	0	0	0	2	4	0.500	1	4	5	5	5	1	5	1	10	5.0
Kraayeveld	2	0	29	2	11	0.18	2	9	0.22	0	0	0	1	1	2	0	5	0	0	0	6	3.0
Vandersloot	2	1	27	2	9	0.22	0	2	0	0	0	0	0	2	2	5	2	1	2	0	4	2.0
Wisdom-Hylton	2	0	7	0	1	0	0	0	0	0	0	0	0	1	1	0	0	1	1	1	0	0
SKY	2	-	400	59	134	0.440	13	35	0.37	20	24	0.83	19	41	60	38	40	11	21	3	151	75.5
SPARKS	2	-	400	60	125	0.480	14	31	0.45	28	34	0.82	17	41	58	48	29	10	23	8	162	81.0

LOS ANGELES VS. SKY : 2011 SEASON SERIES (2-0)

				FIE	LD GOA	LS			FRE	E THR	ows	R	EBOUN	DS								
PLAYER	G	GS	MIN	FG	FGA	PCT	FG	FGA	PCT	FT	FTA	PCT	OFF	DEF	TOT	AST	PF	STL	TO	BLK	PTS	AVG
Milton-Jones	2	2	59	12	20	0.600	4	7	0.57	6	9	0.67	5	4	9	5	3	2	9	2	34	17.0
Toliver	2	2	47	8	17	0.47	1	1	1.000	6	6	1.000	2	4	6	8	4	0	5	0	23	11.5
Thompson	2	2	49	8	17	0.47	6	13	0.46	0	0	0	2	4	6	5	6	2	1	1	22	11.0
Lavender	2	1	42	10	15	0.67	0	0	0	1	1	1.000	4	8	12	2	2	0	2	2	21	10.5
Quinn	2	1	48	6	16	0.38	0	2	0	4	4	1.000	1	2	3	4	0	2	2	0	16	8.0
Lacy	1	0	23	2	8	0.250	0	0	0	4	7	0.57	2	3	5	7	2	1	0	0	8	8.0
Pringle	2	0	28	4	5	0.800	0	0	0	3	3	1.000	0	6	6	1	6	1	0	2	11	5.5
Hoffman	2	1	41	4	15	0.27	1	4	0.250	0	0	0	1	7	8	4	3	2	1	1	9	4.5
Penicherio	2	1	38	3	8	0.38	1	2	0.500	2	2	1.000	0	3	3	9	1	0	2	0	9	4.5
O-Hea	2	0	25	3	4	0.750	1	2	0.500	2	2	1.000	0	0	0	3	2	0	1	0	9	4.5
Parker	0	0	0	0	0	0	0	0	0	0	0	0	0	0	0	0	0	0	0	0	0	0
SPARKS	2	-	400	60	125	0.480	14	31	0.45	28	34	0.82	17	41	58	48	29	10	23	8	162	81.0
SKY	2	-	400	59	134	0.440	13	35	0.37	20	24	0.83	19	41	90	38	40	11	21	3	151	75.5

MINNESOTA LYNX





MINNESOTA LYNX

600 First Avenue North Minneapolis, MN 55403 Tel: (612) 673-1600 Fax: (612) 673-8407

GENERAL INFORMATION

Conference:	Western
Mascot:	Prowl
Team Colors:	Blue, Green, Silver, Light Blue, Red
Arena:	Target Center (9,181)
Radio:	KLCI 106.1 FM (BOB 106)
TV:	Fox Sports North
Website:	www.lynxbasketball.com

DIRECTORY

Owner: Chief Executive Officer:	Glen Taylor Rob Moor
President:	Chris Wright
Chief Operating Officer:	Conrad Smith
Basketball Operations:	
Executive Vice President:	Roger Griffith
Head Coach:	Cheryl Reeve
Assistant Coaches: Ji	m Petersen, Shelley Patterson
Manager of Basketball Operation	าร
and Video; Equipment Manager:	Katie Alsdurf
Head Athletic Trainer:	Chuck Barta
Public Relations Coordinator:	Alex King

2012 VS. MINNESOTA LYNX

Saturday June 23	Chicago @ Minnesota 11:30 AM
Tuesday September 11	Chicago @ Minnesota 7:00 PM

MINNESOTA LYNX

SKY VS. MINNESOTA : 2011 SEASON SERIES (0-2)

				FIE	LD GOA	LS	3-POINT F		G	FRE	E THR	ows	R	EBOUN	DS							
PLAYER	G	GS	MIN	FG	FGA	PCT	FG	FGA	PCT	FT	FTA	PCT	OFF	DEF	TOT	AST	PF	STL	TO	BLK	PTS	AVG
Fowles	2	2	75	18	26	0.69	0	0	0	9	9	1.000	5	14	19	3	6	3	4	4	45	22.5
Young	2	2	66	8	19	0.42	0	1	0	6	8	0.750	3	7	10	2	6	4	2	0	22	11.0
Prince	2	1	52	7	24	0.29	4	12	0.33	2	4	0.500	3	4	7	0	4	0	0	0	20	10.0
Thorn	2	1	26	6	11	0.55	4	7	0.57	1	1	1.000	0	2	2	2	1	0	2	0	17	8.5
Vandersloot	2	1	48	6	23	0.26	1	7	0.14	3	3	1.000	0	7	7	12	8	1	4	2	16	8.0
Murphy	1	0	18	4	9	0.44	0	1	0	0	0	0	1	2	3	0	0	2	3	0	8	8.0
Swords	2	1	27	4	7	0.57	0	0	0	1	1	1.000	3	7	10	4	0	0	0	3	9	4.5
Snow	2	1	38	1	7	0.14	0	0	0	1	1	1.000	0	6	6	3	3	0	0	4	3	1.5
Kraayeveld	2	0	18	1	5	0.200	1	4	0.250	0	0	0	0	0	0	2	2	1	2	1	3	1.5
Canty	2	1	29	1	9	0.11	0	1	0	0	2	0	0	0	0	2	2	0	3	0	2	1.0
Wisdom-Hylton	1	0	3	0	0	0	0	0	0	0	0	0	0	0	0	0	0	0	0	0	0	0
SKY	2	-	400	56	140	0.40	10	33	0.3	23	29	0.79	15	49	64	30	32	11	20	14	145	72.5
LYNX	2	-	400	60	140	0.43	12	29	0.41	25	36	0.69	21	59	80	28	29	12	20	12	157	78.5

MINNESOTA VS. SKY : 2011 SEASON SERIES (2-0)

				FIE	LD GOA	LS			FRE	E THRO	DWS	R	EBOUN	DS								
PLAYER	G	GS	MIN	FG	FGA	PCT	FG	FGA	PCT	FT	FTA	PCT	OFF	DEF	TOT	AST	PF	STL	TO	BLK	PTS	AVG
Augustus	2	2	64	14	31	0.45	3	5	0.600	5	5	1.000	1	5	6	2	2	1	1	1	36	18.0
Whalen	2	2	58	17	24	0.71	0	1	0	2	5	0.400	1	10	11	16	2	3	2	0	36	18.0
Moore	2	2	57	9	22	0.41	4	10	0.400	7	9	0.78	4	8	12	4	4	1	6	4	29	14.5
Wiggins	2	0	43	5	12	0.42	5	8	0.63	2	2	1.000	1	8	9	1	4	1	3	1	17	8.5
Harris	1	0	17	3	8	0.38	0	0	0	0	1	0	3	2	5	1	4	1	0	0	6	6.0
Wright	2	0	32	4	7	0.57	0	2	0	2	2	1.000	0	4	4	0	2	2	1	0	10	5.0
McWilliams-Frankli	n 2	2	43	4	18	0.22	0	2	0	1	4	0.250	1	6	7	2	2	3	4	1	9	4.5
Adair	2	0	31	3	8	0.38	0	0	0	3	4	0.750	5	3	8	2	5	0	1	4	9	4.5
Brunson	2	2	46	1	9	0.11	0	0	0	3	4	0.750	4	11	15	0	2	0	1	1	5	2.5
Houston	1	0	8	0	1	0	0	1	0	0	0	0	1	2	3	0	2	0	1	0	0	0
Hornbuckle	1	0	1	0	0	0	0	0	0	0	0	0	0	0	0	0	0	0	0	0	0	0
LYNX	2	-	400	60	140	0.43	12	29	0.41	25	36	0.69	21	59	80	28	29	12	20	12	157	78.5
SKY	2		400	56	140	0.40	10	33	0.3	23	29	0.79	15	49	64	30	32	11	20	14	145	72.5

NEW YORK LIBERTY



NEW YORK LIBERTY

Madison Square Garden Two Pennsylvania Plaza, 14th Floor New York, NY 10121 Tel: (212) 564-9622 Fax: (212) 465-6250

GENERAL INFORMATION

Team Colors:	Light Blue, Seafoam Green, Orange,
	White & Black
Arena:	Prudential Center (18,500)
TV:	MSG Network
Website:	www. NYLiberty.com

DIRECTORY

General Manager, Head Coach:John WhisenantAssistant General Manager:Jill CulbertsonAssistant Coaches:Monique Ambers, Norm EllenbergerHead Athletic Trainer:Laura RamusManager, Corporate Communications:Alyson FurchVice President, Communication,Stacey Escudero

2012 VS. NEW YORK LIBERTY

Sunday June 10	Chicago @ New York 3:00 PM
Friday July 6	Chicago vs New York 7:30 PM
Tuesday August 21	Chicago vs. New York 7:00 PM
Friday September 7	Chicago @ New York 6:30 PM



NEW YORK LIBERTY

SKY VS. NEW YORK: 2011 SEASON SERIES (2-3)

				FIE	LD GOA	LS	3- I	POINT F	G	FRE	E THR	ows	R	EBOUN	DS							
PLAYER	G	GS	MIN	FG	FGA	PCT	FG	FGA	PCT	FT	FTA	PCT	OFF	DEF	TOT	AST	PF	STL	TO	BLK	PTS	AVG
Fowles	5	5	178	37	55	0.67	0	0	0	17	21	0.810	9	41	50	3	11	5	9	7	91	18.2
Prince	5	3	155	19	67	0.28	7	28	0.250	14	15	0.93	4	7	11	20	14	8	12	1	59	11.8
Murphy	1	0	21	2	10	0.200	1	4	0.250	4	4	1.000	3	2	5	0	4	2	4	0	9	9.0
Thorn	5	2	84	15	27	0.56	6	12	0.500	5	5	1.000	2	6	8	12	4	2	8	0	41	8.2
Snow	5	5	122	15	26	0.58	0	0	0	5	5	1.000	4	22	26	5	12	1	8	5	35	7.0
Canty	4	2	68	8	23	0.35	0	1	0	8	11	0.73	4	33	7	4	4	2	12	0	24	6.0
Kraayeveld	4	2	105	8	23	0.35	5	19	0.26	0	0	0	4	14	18	10	7	4	11	1	21	5.3
Vadersloot	5	3	104	9	22	0.41	3	10	0.300	5	6	0.83	0	9	9	13	14	4	13	0	26	5.2
Young	5	3	111	8	30	0.27	0	0	0	8	10	0.800	5	13	18	7	12	4	14	1	24	4.8
Swords	3	0	13	3	4	0.750	0	0	0	5	5	1.000	2	2	4	0	5	0	2	0	11	3.7
Bjorklund	1	0	5	0	2	0	0	2	0	3	3	1.000	0	0	0	0	1	0	0	0	3	3.0
Wisdo-Hylton	5	0	34	2	5	0.400	0	0	0	0	0	0	5	5	10	2	5	2	2	3	4	0.8
SKY	5	-	1000	126	294	0.43	22	76	0.29	74	85	0.87	42	123	204	76	93	34	101	18	348	69.6
LIBERTY	5	-	1000	135	333	0.41	17	71	0.24	69	92	0.750	54	105	196	71	76	56	66	23	356	71.2

NEW YORK VS. SKY: 2011 SEASON SERIES (3-2)

				FIELD GOALS		3-	POINT F	G	FRE	E THR	ows	R	EBOUN	DS								
PLAYER	G	GS	MIN	FG	FGA	PCT	FG	FGA	PCT	FT	FTA	PCT	OFF	DEF	TOT	AST	PF	STL	TO	BLK	PTS	AVG
Pondexter	5	5	169	26	72	0.36	5	21	0.24	29	33	0.88	1	16	17	19	7	20	12	2	86	17.2
Pierson	5	5	140	25	51	0.490	0	2	0	12	17	0.71	10	15	25	3	11	4	4	4	62	12.4
Carson	5	0	113	25	49	0.510	3	8	0.38	9	16	0.56	2	9	11	15	7	12	7	5	62	12.4
Vaughn	5	5	145	22	46	0.48	0	0	0	7	8	0.88	12	18	30	2	12	9	7	6	51	10.2
Powell	5	5	138	17	49	0.35	5	19	0.26	6	6	1.000	11	16	27	11	12	2	8	2	45	9.0
Breland	1	0	12	3	5	0.600	0	0	0	0	0	0	0	3	3	0	2	0	0	0	6	6.0
Hollingsworth	5	0	84	7	18	0.39	0	0	0	4	7	0.57	9	10	19	2	7	6	7	2	18	3.6
Mitchell	5	5	118	4	21	0.190	3	17	0.18	0	1	0	5	8	13	13	11	10	8	0	11	2.2
Montgomery	4	0	32	3	7	0.43	1	3	0.33	1	2	0.500	1	4	5	3	2	3	1	1	8	2.0
Braxton	2	0	15	1	5	0.200	0	0	0	1	2	0.500	3	3	6	1	3	0	0	0	3	1.5
Spencer	2	0	18	1	5	0.200	0	1	0	0	0	0	0	2	2	2	0	0	1	0	2	1.0
Colson	4	0	16	1	5	0.200	0	0	0	0	0	0	0	1	1	0	2	0	3	1	2	0.5
Chester	0	0	0	0	0	0	0	0	0	0	0	0	0	0	0	0	0	0	0	0	0	0
Phillips	0	0	0	0	0	0	0	0	0	0	0	0	0	0	0	0	0	0	0	0	0	0
LIBERTY	5	•	1000	135	333	0.41	17	71	0.24	69	92	0.750	54	105	196	71	76	56	66	23	356	71.2
SKY	5	-	1000	126	294	0.43	22	76	0.29	74	85	0.87	42	123	204	76	93	34	101	18	348	69.6

2012 Chicago Sky Media Guide

PHOENIX MERCURY



PHOENIX MERCURY

201 E. Jefferson St. Phoenix, AZ 85004 Tel: (602) 514-8333 Fax: (602) 379-7540

GENERAL INFORMATION

Team Colors: Arena: TV: Website: Orange, Purple, and Gray U.S. Airways Center (10,200) Fox Sports Arizona www.PhoenixMercury.com

DIRECTORY

Managing Partner:	Robert Sarver
Executive VP, Finance/Administration:	Jim Pitman
President and COO:	Amber Cox
Generaml Manager and Head Coach:	Corey Gaines
Assistant Coach:	Julie Hairgrove
Assistant Coach:	Earl Cureton
Head Athletic Trainer:	Tamara Poole
Public/Community Relations Director:	Lesley Factor
Basketball Communications Manager:	Bret Burchard
Strength and Conditioning Coach:	Pro Advantage Training

2012 VS. PHOENIX MERCURY

Friday June 29	Chicago vs. Phoenix 7:30 PM
Sunday September 16	Chicago @ Phoenix 5:00 PM



SKY VS. PHOENIX : 2011 SEASON SERIES (0-2)

				FIE	LD GOA	LS	3-	POINT F	G	FRE	E THR	WS	R	EBOUN	DS							
PLAYER	G	GS	MIN	FG	FGA	PCT	FG	FGA	PCT	FT	FTA	PCT	OFF	DEF	TOT	AST	PF	STL	TO	BLK	PTS	AVG
Fowles	2	2	58	15	29	0.52	0	0	0	10	12	0.83	7	9	16	1	5	7	7	3	40	20.0
Prince	2	2	71	12	24	0.500	2	6	0.33	9	9	1.000	1	2	3	9	5	4	2	0	35	17.5
Vandersloot	2	2	54	7	17	0.41	2	8	0.250	7	8	0.88	0	2	2	9	5	2	6	0	23	11.5
Young	2	0	54	6	18	0.33	0	1	0	5	7	0.71	2	5	7	1	9	3	6	1	17	8.5
Snow	2	2	52	8	17	0.47	0	0	0	0	2	0	4	10	14	4	9	1	6	5	16	8.0
Swords	2	0	9	3	5	0.600	0	0	0	3	3	1.000	1	2	3	0	4	0	1	0	9	4.5
Kraayeveld	2	2	44	3	11	0.27	2	8	0.250	0	0	0	2	2	4	0	2	1	3	1	8	4.0
Thorn	2	0	29	2	9	0.22	1	5	0.200	2	2	1.000	1	3	4	2	1	1	1	0	7	3.5
Wisdom-Hylton	2	0	24	3	6	0.500	0	0	0	1	2	0.500	5	4	9	1	8	1	6	3	7	3.5
Bjorklund	1	0	5	0	1	0	0	0	0	0	0	0	0	0	0	0	2	0	0	0	0	0
Canty	0	0	0	0	0	0	0	0	0	0	0	0	0	0	0	0	0	0	0	0	0	0
SKY	2	-	400	59	137	0.43	7	28	0.250	37	45	0.82	23	39	62	27	50	20	38	13	162	81
MERCURY	2	-	400	58	129	0.450	8	27	0.3	59	62	0.95	24	53	77	34	43	18	41	9	183	91.5

PHOENIX VS. SKY : 2011 SEASON SERIES (2-0)

				FIE	LD GOA	LS	3-1	POINT F	G	FRE	E THRO	OWS	RI	EBOUN	DS							
PLAYER	G	GS	MIN	FG	FGA	PCT	FG	FGA	PCT	FT	FTA	PCT	OFF	DEF	TOT	AST	PF	STL	TO	BLK	PTS	AVG
Taurasi	2	2	61	14	23	0.61	3	9	0.33	16	17	0.94	1	6	7	9	4	4	4	1	47	23.5
Taylor	2	2	57	11	23	0.48	2	4	0.500	9	9	1.000	5	11	16	9	5	4	3	2	33	16.5
Braxton	2	2	42	9	17	0.53	0	2	0	5	6	0.83	4	10	14	4	9	2	5	2	23	11.5
Bonner	2	0	44	5	15	0.33	1	4	0.250	9	9	1.000	0	4	4	1	1	2	4	1	20	10.0
Ferdinand-Harris	2	0	40	6	15	0.400	0	0	0	5	5	1.000	0	0	0	2	3	0	3	0	17	8.5
Dupree	2	2	60	6	14	0.43	0	0	0	4	5	0.800	6	11	17	2	5	2	5	3	16	8.0
Sanford	2	0	10	3	8	0.38	0	0	0	5	5	1.000	6	3	9	0	3	0	1	0	11	5.5
Gray-Lawson	2	0	40	1	6	0.17	1	3	0.33	4	4	1.000	0	2	2	4	3	0	5	0	7	3.5
Swanier	2	2	40	2	7	0.29	1	5	0.200	2	2	1.000	1	6	7	3	7	3	9	0	7	3.5
Sanni	1	0	6	1	1	1.000	0	0	0	0	0	0	1	0	1	0	3	1	2	0	2	2.0
Johnson	0	0	0	0	0	0	0	0	0	0	0	0	0	0	0	0	0	0	0	0	0	0
MERCURY	2	-	400	58	129	0.45	8	27	0.3	59	62	0.95	23	39	77	34	43	18	41	9	183	91.5
SKY	2	-	400	59	137	.043	7	28	0.25	37	45	0.82	23	39	62	27	50	20	38	13	162	81

SAN ANTONIO SILVER STARS



SAN ANTONIO SILVER STARS

AT&T Center One AT&T Center San Antonio, TX 78219 Tel: (210) 444-5000 Fax: (210) 444-5699

GENERAL INFORMATION

Team Colors: Arena: Radio: TV: Website: Silver and Black AT&T Center (9839) The Ticket 760 AM FoxSports SouthWest www.SASilverStars.com

DIRECTORY

- Chairman/CEO: President: Head Coach and General Manager: Assistant Coach: Assistant Coach: Head Athletic Trainer: Manager of Public Relations:
- Peter Holt Rick Pych Dan Hughes Vickie Johnson Steve Shuman LaTonya Holley Lindsey Campbell

2012 VS. SAN ANTONIO SILVER STARS

Wednesday May 30	Chicago @ San Antonio 7:00 PM
Wednesday July 11	Chicago vs. San Antonio 11:30 AM



SAN ANTONIO SILVER STARS

SKY VS. SAN ANTONIO : 2011 SEASON SERIES (1-1)

				FIE	LD GOA	LS	3- I	POINT F	G	FRE	E THR	OWS	R	EBOUN	DS							
PLAYER	G	GS	MIN	FG	FGA	PCT	FG	FGA	PCT	FT	FTA	PCT	OFF	DEF	TOT	AST	PF	STL	TO	BLK	PTS	AVG
Fowles	2	2	70	17	24	0.71	0	0	0	10	14	0.71	7	22	29	1	4	0	5	5	44	22.0
Prince	2	2	42	7	17	0.41	1	3	0.33	8	10	0.800	1	2	3	4	8	5	3	0	23	11.5
Thron	2	0	52	8	20	0.400	4	8	0.500	2	2	1.000	0	9	9	6	1	2	5	0	22	11.0
Young	2	1	52	8	16	0.500	0	0	0	5	5	1.000	2	7	9	1	8	1	4	1	21	10.5
Kraayeveld	2	1	51	6	15	0.400	4	11	0.36	0	0	0	2	6	8	3	3	2	2	1	16	8.0
Snow	2	2	42	6	15	0.400	0	0	0	1	1	1.000	4	6	10	4	4	0	4	2	13	6.5
Murphy	1	0	22	1	8	0.13	0	2	0	2	2	1.000	2	3	5	2	3	0	3	2	4	4.0
Canty	1	0	20	2	6	0.33	0	1	0	0	1	0	0	0	0	6	2	2	1	0	4	4.0
Vandersloot	2	2	28	3	8	0.38	0	1	0	0	0	0	0	2	2	4	5	1	6	0	6	3.0
Swords	2	0	9	2	2	1.000	0	0	0	2	3	0.67	1	2	3	0	1	0	0	1	6	3.0
Wisdom-Hylton	1	0	6	0	0	0	0	0	0	0	0	0	0	2	2	0	2	0	0	1	0	0
Bjorkund	1	0	6	0	1	0	0	1	0	0	0	0	0	0	0	1	1	0	0	0	0	0
SKY	2	-	400	60	132	0.46	9	27	0.33	30	38	0.79	19	61	80	33	42	13	37	13	159	79.5
SILVER STARS	2	-	400	54	133	0.41	13	37	0.35	36	44	0.82	10	42	52	40	35	16	22	8	157	78.5

SAN ANTONIO VS. SKY : 2011 SEASON SERIES (1-1)

				FIE	LD GOA	LS	3-	POINT F	G	FRE	E THR	ows	RI	EBOUN	DS							
PLAYER	G	GS	MIN	FG	FGA	PCT	FG	FGA	PCT	FT	FTA	PCT	OFF	DEF	TOT	AST	PF	STL	TO	BLK	PTS	AVG
Young	2	2	66	13	28	0.46	0	2	.0	9	14	0.64	2	13	15	4	3	4	2	1	35	17.5
Adams	1	0	24	6	11	0.55	3	5	0.600	1	2	0.500	1	1	2	0	3	0	2	3	16	16.0
Hammons	2	2	65	8	20	0.400	4	10	0.400	8	8	1.000	0	3	3	9	4	3	8	1	28	14.0
Perkins	2	0	47	9	23	0.39	2	8	0.250	4	4	1.000	0	9	9	6	5	2	2	1	24	12.0
Robinson	2	0	46	5	12	0.42	0	1	0	6	6	1.000	0	4	4	11	1	2	3	0	16	8.0
Robinson	2	2	36	5	13	0.39	2	4	0.500	3	4	0.750	1	1	2	2	5	2	1	0	15	7.5
Riley	2	2	36	5	9	0.56	1	1	1.000	3	4	0.750	1	3	3	2	7	2	1	2	14	7.0
Hodges	2	0	12	1	4	0.250	1	3	0.33	2	2	1.000	0	1	1	0	0	0	0	0	5	2.5
Appel	2	0	24	2	8	0.250	0	1	0	0	0	0	1	5	6	3	5	0	0	0	4	2.0
Phillips	2	0	23	0	3	0	0	0	0	0	0	0	2	0	2	3	1	1	1	0	0	0
Bevilaqua	2	2	22	0	2	0	0	2	0	0	0	0	2	2	4	0	1	0	0	0	0	0
SILVER STARS	2	-	400	54	133	0.41	13	37	0.35	36	44	0.82	10	42	52	40	35	16	22	8	157	78.5
SKY	2	-	400	60	132	0.46	9	27	0.33	30	38	0.79	19	61	80	33	42	13	37	13	159	79.5

SEATTLE STORM



SEATTLE STORM

3421 Thorndyke Ave. W. Seattle, WA 98119 Tel: (206) 217-WNBA (9622) Fax: (206) 281-5817

GENERAL INFORMATION

Team Colors:Storm Green, Storm Gold, Storm Red, Storm BronzeArena:KeyArena at Seattle Center (9,686)Radio:KPTK 1090 AMTV:KONG 6/16Website:www.stormbasketball.com

DIRECTORY

Force 10 Hoops L.L.C. Ownership: Chairperson: Dawn Trudeau Chief Executive Officer: Karen Bryant Brian Agler Head Coach & Director of Player Personnel: Nancy Darsch Assistant Coach: Jenny Boucek Assistant Coach: Missy Bequette Director of Basketball Operations: Head Athletic Trainer: Tom Spencer Michael Brandenberg Strength & Conditioning Coach: Equipment Manager: Kacey Kirihara Susan Reid Public Relations Manager:

2012 VS. SEATTLE STORM

Wednesday June 13	Chicago vs. Seattle 7:00 PM
Tuesday September 18	Chicago @ Seattle 9:00 PM

SKY VS. SEATTLE : 2011 SEASON SERIES (1-1)

				FIE	LD GOA	LS	3-	POINT F	G	FRE	E THR	OWS	R	EBOUN	DS							
PLAYER	G	GS	MIN	FG	FGA	PCT	FG	FGA	PCT	FT	FTA	PCT	OFF	DEF	TOT	AST	PF	STL	TO	BLK	PTS	AVG
Fowles	2	2	69	18	33	0.55	0	0	0	18	19	0.95	10	12	22	0	5	3	2	3	54	27.0
Prince	2	1	55	10	21	0.48	3	3	1.000	4	5	0.800	1	1	2	6	1	3	3	1	27	13.5
Vandersloot	2	1	50	7	20	0.350	2	7	0.29	0	0	0	1	5	6	9	4	0	6	0	16	8.0
Kraayeveld	2	1	45	4	10	0.400	4	8	0.500	3	3	1.000	0	2	2	4	1	3	1	0	16	7.5
Canty	1	1	16	3	7	0.43	0	0	0	0	0	0	0	1	1	1	2	0	2	0	6	6.0
Young	2	1	56	4	11	0.36	0	0	0	3	4	0.750	2	3	5	1	5	1	2	0	11	5.5
Wisdom-Hylton	1	0	10	2	3	0.67	0	0	0	0	0	0	1	2	3	2	1	1	1	0	4	4.0
Snow	2	1	38	3	6	0.500	0	0	0	1	2	0.500	3	6	9	2	3	2	1	2	7	3.5
Swords	2	1	24	2	5	0.400	0	0	0	2	2	1.000	2	6	8	0	2	0	4	0	6	3.0
Thorn	2	1	36	1	6	0.17	0	2	0	0	0	0	1	2	3	8	0	0	5	0	2	1.0
Bjorklund	1	0	1	0	0	0	0	0	0	0	0	0	0	0	0	0	0	0	0	0	0	0
Murphy	0	0	0	0	0	0	0	0	0	0	0	0	0	0	0	0	0	0	0	0	0	0
SKY	2	-	400	54	122	0.44	9	20	0.45	31	35	0.89	21	40	61	33	24	13	30	6	148	74.0
STORM	2	-	400	56	117	0.48	13	37	0.41	23	30	0.77	14	39	53	37	44	15	27	11	150	75.0

SEATTLE VS. SKY : 2011 SEASON SERIES (1-1)

				FIE	LD GOA	LS	3-1	POINT F	G	FRE	E THR	ows	RI	EBOUN	DS							
PLAYER	G	GS	MIN	FG	FGA	PCT	FG	FGA	PCT	FT	FTA	PCT	OFF	DEF	TOT	AST	PF	STL	TO	BLK	PTS	AVG
Bird	2	2	70	14	30	0.47	6	12	0.500	2	3	0.67	3	3	6	9	2	3	3	0	18.0	18.0
Cash	2	2	64	9	17	0.53	0	3	0.33	7	10	0.700	0	9	9	4	8	0	4	2	12.5	12.5
Little	2	2	57	8	16	0.500	1	3	0.600	8	11	0.73	3	6	9	6	7	4	5	4	12.5	12.5
Smith	2	0	41	8	15	0.53	6	10	0	2	2	1.000	0	3	3	7	4	3	2	0	12.0	12.0
Robinson	2	2	51	9	15	0.600	0	0	0	2	2	1.000	6	8	14	0	11	2	2	3	10.0	10.0
Wright	2	2	57	5	15	0.33	0	3	0.500	2	2	1.000	0	6	6	5	5	1	7	0	6.0	6.0
Willingham	2	0	37	3	7	0.43	2	4	0	0	0	0	2	4	6	4	3	2	2	2	4.0	4.0
Snell	2	0	11	0	1	0	0	1	0	0	0	0	0	0	0	1	3	0	1	0	0	0
Kobryn	2	0	7	0	1	0	0	1	0	0	0	0	0	0	0	0	1	0	0	0	0	0
Thomas	1	0	4	0	0	0	0	0	0	0	0	0	0	0	0	1	0	0	0	0	0	0
Quigley	1	0	1	0	0	0	0	0	0	0	0	0	0	0	0	0	0	0	0	0	0	0
Jackson	0	0	0	0	0	0	0	0	0	0	0	0	0	0	0	0	0	0	0	0	0	0
STORM	2	-	400	56	117	0.48	13	37	0.41	23	30	0.77	14	39	53	37	44	15	27	11	150	75.0
SKY	2	-	400	54	122	0.44	9	20	0.45	31	35	0.89	21	40	61	33	24	13	30	6	148	74.0

2012 Chicago Sky Media Guide

TULSA SHOCK



TULSA SHOCK

Williams Center Tower One One West Third Street Suite 1100 Tulsa, OK 74103 Tel: (918) 599-9622 Fax: (918) 599-7729

GENERAL INFORMATION

Team Colors: Arena: Website: Black, Yellow, Red BOK Center (7,500) www.WNBA.com/shock

DIRECTORY

Ownership:	Bill Cameron & David Box
President:	Steve Swetoha
Head Coach:	Gary Kloppenburg
Assistant Coach:	Katherine McConnell-Miller
Head Athletic Trainer:	Allison Russell
Equipment Manager:	Cody Bookout
Media & Community Relation	s Coordinator: Pardeep Toor

2012 VS. TULSA SHOCK

Friday June 8	Chicago vs. Tulsa 7:30 PM
Friday August 24	Chicago @ Tulsa 7:00 PM



TULSA SHOCK

SKY VS. TULSA : 2011 SEASON SERIES (2-0)

				FIE	LD GOA	LS	3-1	POINT F	G	FRE	E THR	ows	R	EBOUN	DS							
PLAYER	G	GS	MIN	FG	FGA	PCT	FG	FGA	PCT	FT	FTA	PCT	OFF	DEF	TOT	AST	PF	STL	TO	BLK	PTS	AVG
Fowles	2	2	68	12	28	0.43	0	0	0	11	15	0.73	5	18	23	0	5	5	9	4	35	17.5
Prince	2	2	53	10	25	0.400	0	2	0	2	5	0.400	1	4	5	7	2	6	3	0	22	11.0
Vandersloot	2	2	57	9	17	0.53	1	2	0.500	1	2	0.500	0	5	5	7	3	2	5	2	20	10.0
Young	2	1	49	7	20	0.350	0	1	0	3	4	0.750	5	1	6	1	2	4	3	1	17	8.5
Murphy	1	0	22	2	5	0.400	0	1	0	2	3	0.67	3	3	6	1	3	0	1	0	6	6.0
Snow	2	2	55	5	10	0.500	0	0	0	0	0	0	3	14	17	5	4	4	4	4	10	5.0
Thorn	2	0	26	4	8	0.500	1	3	0.33	0	0	0	0	2	2	6	0	1	4	1	9	4.5
Swords	2	0	17	2	4	0.500	0	0	0	3	4	0.750	2	2	4	1	2	0	0	0	7	3.5
Kraayeveld	2	1	26	2	4	0.500	1	2	0.500	0	0	0	1	3	4	1	0	1	1	0	5	2.5
Wisdom-Hylton	2	0	13	2	3	0.67	0	0	0	0	0	0	0	1	1	0	2	1	1	0	4	2.0
Canty	1	0	2	0	0	0	0	0	0	1	2	0.500	0	0	0	0	1	0	0	0	1	1.0
Bjorklund	1	0	12	0	2	0	0	0	0	0	0	0	0	0	0	1	2	0	1	0	0	0
SKY	2	-	400	55	126	0.44	3	11	0.27	23	35	0.66	20	53	73	30	26	24	33	12	136	68.0
SHOCK	2	-	400	40	123	0.33	11	36	0.31	18	30	0.60	24	45	69	26	33	14	43	7	109	54.5

TULSA VS. SKY : 2011 SEASON SERIES (0-2)

				FIE	LD GOA	LS	3-1	POINT F	G	FRE	E THRO	ows	R	EBOUN	DS							
PLAYER	G	GS	MIN	FG	FGA	PCT	FG	FGA	PCT	FT	FTA	PCT	OFF	DEF	TOT	AST	PF	STL	TO	BLK	PTS	AVG
Latta	1	1	30	8	12	0.67	3	5	0.600	1	1	1.000	0	3	3	3	1	1	6	1	20	20.0
Jackson	2	1	72	4	18	0.22	0	0	0	7	10	0.700	13	12	25	6	6	4	4	2	15	7.5
Holt	2	1	46	6	18	0.33	0	3	0	2	2	1.000	2	3	5	6	1	0	3	0	14	7.0
Lacy	2	1	40	5	14	0.36	3	7	0.43	1	2	0.500	0	4	4	1	5	1	5	2	14	7.0
Riely	2	1	0.2	3	15	0.200	3	12	0.205	3	4	0.750	0	2	2	4	7	2	9	0	12	6.0
Cambage	2	2	34	5	19	0.26	0	1	0	2	7	0.29	6	8	14	2	7	3	5	1	12	6.0
Lewis	1	1	16	2	6	0.33	1	2	0.500	0	0	0	1	2	3	0	0	1	2	1	5	5.0
Pedersen	2	1	51	3	7	0.43	1	3	0.33	1	2	0.500	1	5	6	1	3	2	3	0	8	4.0
Olajuwon	1	0	19	2	5	0.400	0	0	0	0	0	0	0	1	1	1	2	0	0	0	4	4.0
Swoopes	2	1	33	2	7	0.29	0	2	0	0	0	0	0	4	4	1	0	0	1	0	4	2.0
Lennox	1	0	5	0	2	0	0	1	0	1	2	0.500	0	1	1	0	1	0	2	0	1	1.0
Jones	1	0	5	0	0	0	0	0	0	0	0	0	0	0	0	1	0	0	0	0	0	0
Christmas	1	0	3	0	0	0	0	0	0	0	0	0	1	0	1	0	0	0	0	0	0	0
Reed	0	0	0	0	0	0	0	0	0	0	0	0	0	0	0	0	0	0	0	0	0	0
SHOCK	2	-	400	40	123	0.33	11	36	0.31	18	30	0.60	24	45	69	26	33	14	43	7	109	54.5
SKY	2	-	400	55	126	0.44	3	11	0.27	23	35	0.66	20	53	73	30	26	24	33	12	136	68.0

WASHINGTON MYSTICS





WASHINGTON MYSTICS

601 F. Street NW Washington D.C., 20004 Tel: 202-628-3200

GENERAL INFORMATION

Team Colors: Arena: TV: Website:

Red, White, Navy, Silver Verizon Center (10,100) Comcast SportsNet www.washingtonmystics.com

DIRECTORY

Owner:	Monumental Sports & Entertainment
Chairman:	Ted Leonsis
President:	Sheila C. Johnson
Chief Operating Officer:	Greg Bibb
Director of Communicatio	ns: Ketsia Colimon
Head Coach/General Mar	nager: Trudi Lacey
Assistant Coach:	Marianne Stanley
Assistant Coach:	Jennifer Gillom
Head Athletic Trainer:	Navin Hettiarachchi
Director of Basketball Op	erations: Maria Giovannetti

2012 VS. WASHINGTON MYSTICS

Saturday May 19	Chicago @ Washington 6:00 PM
Friday June 1	Chicago vs. Washington 7:30 PM
Sunday August 19	Chicago @ Washington 3:00 PM
Saturday September 22	Chicago vs. Washington 7:00 PM

WASHINGTON MYSTICS

SKY VS. WASHINGTON: 2011 SEASON SERIES (4-0)

				FIELD GOALS			3-POINT FG			FREE THROWS			R	EBOUN	DS							
PLAYER	G	GS	MIN	FG	FGA	PCT	FG	FGA	PCT	FT	FTA	PCT	OFF	DEF	TOT	AST	PF	STL	T0	BLK	PTS	AVG
Fowles	4	4	132	34	54	0.630	0	0	0	28	33	0.85	16	26	42	2	10	2	13	8	96	24.0
Prince	4	3	125	23	59	0.390	7	16	0.44	11	14	0.79	2	5	7	12	9	9	8	3	64	16.0
Kraayeveld	4	2	90	14	19	0.74	13	16	0.81	1	2	0.500	0	6	6	7	5	4	5	3	42	10.5
Young	4	2	90	16	30	0.53	0	1	0	4	6	0.67	3	8	11	8	10	7	2	1	36	9.0
Snow	4	4	101	9	18	0.500	0	1	0	5	6	0.83	4	29	33	9	10	2	9	6	23	5.8
Vandersloot	4	3	80	7	16	0.44	2	3	0.67	5	6	0.83	0	4	4	10	8	4	9	2	21	5.3
Thorn	4	1	81	5	14	0.36	3	6	0.500	3	4	0.750	1	5	6	12	1	3	7	0	16	4.0
Canty	3	1	46	2	7	0.29	0	1	0	2	4	0.500	0	5	5	11	3	1	2	0	6	2.0
Bjorklund	1	0	7	1	2	0.500	0	0	0	0	0	0	0	1	1	0	1	0	1	0	2	2.0
Swords	3	0	16	1	4	0.250	0	0	0	2	2	1.000	1	2	3	1	2	1	2	1	4	1.3
Wisdom-Hylton	3	0	22	1	5	0.200	0	0	0	1	2	0.500	1	2	3	2	3	1	3	1	3	1.0
Murphy	1	0	10	0	2	0	0	0	0	0	0	0	0	0	0	0	2	1	1	0	0	0
SKY	4	-	800	113	230	.49	25	44	.57	62	79	.79	28	93	121	74	64	35	62	25	313	22.9
MYSTICS	4	-	800	101	250	.4	15	48	.31	62	81	.77	47	80	127	55	75	36	58	16	279	54.8

WASHINGTON VS. SKY: 2011 SEASON SERIES (0-4)

				FIELD GOALS			3-POINT FG			FREE THROWS			REBOUNDS									
PLAYER	G	GS	MIN	FG	FGA	PCT	FG	FGA	PCT	FT	FTA	PCT	OFF	DEF	TOT	AST	PF	STL	TO	BLK	PTS	AVG
Ajavon	4	4	1126	25	56	0.45	2	13	0.15	18	22	0.82	4	7	11	11	10	7	14	2	70	17.5
Langhorne	3	3	106	21	47	0.45	0	1	0	9	11	0.82	10	9	19	8	8	5	9	1	51	17.0
Coleman	4	4	121	17	36	0.47	6	13	0.46	5	8	0.63	3	18	21	5	10	3	10	1	45	11.3
Miller	4	4	132	13	29	0.45	6	12	0.500	5	6	0.83	2	7	9	11	7	3	1	1	37	9.3
Walker	2	0	30	5	11	0.46	0	0	0	5	6	0.83	5	4	9	1	5	0	7	2	15	7.5
Phillips	1	0	13	3	3	1.000	0	0	0	1	4	0.250	4	2	6	0	5	0	0	1	7	7.0
Anosike	4	4	122	5	27	0.19	0	0	0	12	16	0.750	13	19	32	3	16	10	7	4	22	5.5
Thomas	4	0	64	6	19	0.32	1	4	0.250	3	3	1.000	1	5	6	11	6	2	5	1	16	4.0
Dunlap	3	1	43	4	11	0.36	0	0	0	3	4	0.750	1	5	6	3	5	5	2	0	11	3.7
Cheek	1	0	6	1	3	0.33	0	1	0	1	1	1.000	0	2	2	0	1	0	0	0	3	3.0
Christmas	2	0	19	1	6	0.17	0	4	0	0	0	0	2	0	2	0	1	0	1	1	2	1.0
Gardin	3	0	18	0	2	0	0	0	0	0	0	0	2	2	4	2	1	1	2	2	0	0
Beard	0	0	0	0	0	0	0	0	0	0	0	0	0	0	0	0	0	0	0	0	0	0
Currie	0	0	0	0	0	0	0	0	0	0	0	0	0	0	0	0	0	0	0	0	0	0
MYSTICS	4	-	800	101	250	.4	15	48	.31	62	81	.77	47	80	127	55	75	36	58	16	279	86.8
SKY	4	-	800	113	230	.49	25	44	.57	62	79	.79	28	93	121	74	64	35	62	25	313	80.9

2012 Chicago Sky Media Guide

MEDIA/WNBA INFORMATION

SKY BROADCAST TEAM MEDIA OUTLETS WNBA PR CONTACTS 2012 WNBA OFFICIATING STAFF

SKY BROADCAST TEAM

BRENT STOVER PLAY-BY-PLAY



Brent Stover enters his second year on the Sky broadcast team as the play-by-play announcer. Stover moved to Chicago in 2006 after spending six years as a Fox Sports Net anchor in both Pittsburgh, Pennsylvania, and St. Louis, Missouri. He worked for the Big Ten Network as an anchor and reporter where he was the play-by-play announcer since the network's inception in August of 2007. In August of 2010, Stover moved to CBS Sports Network where he calls collegiate football, basketball, and Olympic sports. He has covered Big 12 women's basketball, St. Louis Cardinals games, and the Big 10 Baseball Tournament. A Kansas native, he attended Kansas State where he ran track and cross country while receiving his bachelor's degree in journalism.

PATRICIA BABCOCK MCGRAW COLOR ANALYST



JULIUS RHODES SIDELINE REPORTER



Patricia Babcock McGraw brings six years of experience, covering the Sky since its inception. Since 1997, she has been a reporter and columnist for the Daily Herald. Each week, she writes a women's sports column that is one of the few of its kind in the country. During basketball season, she is a color and in-studio analyst for women's basketball games on the Big Ten Network. She also is a color analyst for the Illinois girls state high school basketball tournament on the IHSA TV Network. Babcock McGraw is a 1994 graduate of the Medill School of Journalism at Northwestern University, where she played basketball for the Wildcats. Babcock McGraw earned all-Big Ten and academic all-Big Ten honors over the course of her career. A native of Culver, Indiana, Babcock McGraw was Indiana's 1990 Miss Basketball.

Julius E. Rhodes enters his second season covering the Sky as the team's sideline reporter. In this capacity he provides in-game updates and interviews with coaches and players giving Sky fans the opportunity to receive the latest breaking news. A native of Chicago, Illinois he attended and played basketball at Chicago Mount Carmel High School, before going on to play collegiately at Roosevelt University where he received his bachelor's degree in human resources. He then continued his academic pursuits earning a master's in human resources from Loyola University and has completed his coursework for a Ph.D. in ethics. He is the Founder and Principal of the mpr group (which provides human resources and management consulting services), is a published author of "BRAND: YOU - Personal Branding for Success in Life and Business" and is a much sought after motivational speaker.

SKY MEDIA OUTLETS

NEWSPAPERS

Chicago Tribune

435 N Michigan Ave Chicago, IL 60611 Main Number: 312.222.3232 Sports Line: 312.222.3478 Sports Editor: Tim Bannon Sky Beat Writer: Fred Mitchell

Chicago Sun-Times

350 N Orleans Chicago, IL 60654 Main Number: 312.321.3000 Sports Line: 312.321.2664 Sports Editor: Chris DeLuca Sky Beat Writer: Tina Akouris

Daily Herald

155 E Algonquin Road Arlington Heights, IL 60006 Main Number: 847.427.4300 Sports Editor: Tom Quinlan Sky Beat Writer: Patricia Babcock McGraw

WIRE SERVICES

Associated Press

10 S Wacker Dr Suite 2500 Chicago, IL 60606 Main Number: 312.920.3620 Sky Beat Writer: Jack McCarthy

TELEVISION

WBBM-TV (CBS2)

22 W Washington Chicago, IL 60602 Sports Line: 312.899.2330 Sports Anchors: Ryan Baker Megan Mawicke

WMAQ-TV (NBC5)

454 N Columbus Dr Chicago, IL 60611 Sports Line: 312.836.5665 Sports Anchor: Mike Adamle

WLS-TV (ABC7)

190 N State St Chicago, IL 60601 Sports Line: 312.750.7108 Sports Anchors: Mark Giangreco Jim Rose

WFLD-TV (FOX)

205 N Michigan Ave Lobby 2 Chicago, IL 60601 Sports Line: 312.565.5530 Sports Anchor: Lou Canellis

WGN-TV (WGN9)

2501 W Bradley Place Chicago, IL 60618 Sports Line: 773.883.3325 Sports Anchor: Dan Roan

Comcast SportsNet Chicago

350 North Orleans Street Suite S1-100 Chicago, IL 60654 Sports Line: 312.222.6000 Sports Anchors: Gail Fischer Sarah Kustok

EASTERN CONFERENCE ATLANTA DREAM

PR Contact: Tonya Alleyne Email: tonya.alleyne@atlantadream.net 678-510-7397 (office) 404-693-5181 (cell)

Additional PR Contact: Sprague Paynter Email: sprague.paynter@atlantadream.net 678-510-7396 (office) 404-561-0421 (cell)

CHICAGO SKY

PR Contact: Will Steinberg Email: wsteinberg@chicagosky.net 312-994-5984 (office) 847-840-4867 (cell)

Additional PR Contact: Michelle Henstock Email: mhenstock@chicagosky.net 312-994-5981 (office) 606-776-1122 (cell)

CONNECTICUT SUN

PR Contact: Bill Tavares Email: btavares@connecticutsun.com 860-862-4073 (office) 860-961-0240 (cell)

Additional PR Contact: Jen Hildebrand Email: jhildebrand@connecticutsun.com 860-862-4087 (office) 860-961-2245 (cell)

INDIANA FEVER

PR Contact: Kevin Messenger Email: kmessenger@pacers.com 317-917-2844 (office) 317-370-3437 (cell)

Additional PR Contact: Tim Edwards Email: tedwards@pacers.com 317-917-2853 (office) 317-253-3446 (home)

NEW YORK LIBERTY

PR Contact: Stacey Escudero Email: stacey.escudero@thegarden.com 212-465-5902 (office) 917-572-2534 (cell)

PR Contact: Alyson Furch Email: alyson.furch@msg.com 212-465-6263 (office) 480-330-0900 (cell)

WASHINGTON MYSTICS

PR Contact: Ketsia Colimon Email: Kcolimon@monumentalsports.com 202-527-7535 (office) 571-235-6305 (cell)

Additional PR Contact: Scott Hall Email: shall@monumentalsports.com

Additional PR Contact: Daren Jenkins Email: djenkins@monumentalsports.com

WESTERN CONFERENCE LOS ANGELES SPARKS

PR Contact: Shawn Trondsen Email: stronden@la-sparks.com 213-929-1313 (office) 562-508- (cell)

MINNESOTA LYNX

PR Contact: Alex King Email: king@lynxbasketball.com 612-673-1632 (office) 612-483-3391 (cell)

Additional PR Contact: Aaron Seehusen Email: seehusen@lynxbasketball.com 612-673-1602 (office) 763-350-5550 (cell)

PHOENIX MERCURY

PR Contact: Bret Burchard Email: bburchard@phoenixmercury.com 602-514-8305(office) 602-904-3751 (cell)

Additional PR Contact: Lesley Factor Email: Ifactor@phoenixmercury.com 602-514-8370 (office) 480-225-5335 (cell)

SAN ANTONIO SILVER STARS

PR Contact: Lindsey Campbell 210-444-5738 (office) 210-998-9000 (cell) Email: lcampbell@attcenter.com

SEATTLE STORM

PR Contact: Susan Reid Email: sreid@stormbasketball.com 206-272-2706 (office) 858-864-2090 (cell)

Additional PR Contact: Carrie Krueger Email: ckrueger@stormbasketball.com 206-272-2638 (office) 206-617-0609 (cell)

TULSA SHOCK

PR Contact: Pardeep Toor Email: PToor@tulsashock.net 918-949-9726 (office) 312-576-1120 (cell)

2012 WNBA OFFICIATING STAFF

Sue Blauch #4Daryl HuAmy Bonner #31CameroEric Brewton #55Byron JaDenise Brooks #9Tom MaMarcus Clayton #25Matt MyTony Dawkins #24Brenda ICherl Flores #41MichaelTyler Ford #22LamontMaj Forsberg #34Billy SmJanetta Graham #40Jeffrey STim Greene #46Kevin SpFelicia Grinter #44Clarke SRoy Gulbeyan #42AngelicaLauren Holtkamp #11Kurt WaDon Hudson #57Jeff Woo

Daryl Humphrey #8 Cameron Inouye #13 Byron Jarrett #21 Tom Mauer #45 Matt Myers #37 Brenda Pantoja #43 Michael Price #39 Lamont Simpson #38 Billy Smith #35 Jeffrey Smith #53 Kevin Sparrock #49 Clarke Steven #7 Angelica Suffren #28 Kurt Walker #18 Jeff Wooten #62



call 866.SKY.WNBA or visit CHICAGOSKY.NET