


JUĽ	7					
SUN	MON	TUE	WED	THU	1 CON 4:30 P.M.	SAT 2
3 WAS	4	5 IND 4 P.M.	6	7	8	9 L.A. 7 P.M.
10	11	12 WAS 12 P.M.	13	14 S.A. m 6 P.M.	15	16 MIN 5 P.M.
17	18	19 CHI # 4 P.M.	20	21 S.A. 7 P.M.	22	23
24/31	25	26 PHO 7 P.M.	27	28	29 MIN 5 P.M.	30 TUL 5 P.M.





# **2011 PROMOTIONAL SCHEDULE**

June 4 Opening Day June 17 Dads & Daughters Night June 24 LJ MVP Bobblehead July 9 Team Poster Giveaway July 12 Kids Day

**August 2** Breast Health Awareness August 5 Women of Inspiration Night August 13 Sue Bird Decade Bobblehead August 28 Back to School Night September 11 Appreciation Night

GENERAL INFORMATION			
General Information/WNBA Key Dates	4	2008 Season Review	96
Ticket Information	<u></u> 5	2009 Season Review	98
WNBA Cares		All-Time Roster	100
WNBA Cares Storm in the Community	. Ž	All-Time Jersey Numbers	110
Dawn Trudeau	8	All-Time College Roster	111
Lisa Brummel	9	· ·	
Ginny Gilder	10	STORM PLAYOFF HISTORY	
Karen Bryant	11	Year-By-Year Playoff Results	114
•		Team Playoff Records	115
OTODIA DAGUETDALI		Opponent Team Playoff Records	440
STORM BASKETBALL		Storm/Opponent Individual Playoff Records	116
Brian Agler	14	Year-By-Year Playoff Statistics	117
Nancy Darsch, Jenny Boucek	16 17	STORM OPPONENTS	
Missy Bequette, Danielle Yellam	18	Atalanta Dream	122
Micheal Brandenburg, Tom Spencer	.0	Chicago Sky	124
STORM PLAYERS		Connecticut Sun	126
2011 Seattle Storm Roster	20	Indiana Fever	128
Sue Bird	22	Los Angeles Sparks	130
Swin Cash	26	Minnesota Lynx	132
Ify Ibekwe	30	New York Liberty	134
Lauren Jackson	32	Phoenix Mercury	136
Camille Little	36	San Antonio Silver Stars	138
Jacinta Monroe	38	Tulsa Shock	140
Ashley Robinson	40	Washington Mystics	142
Katie Smith	42	WNBA Team PR Contacts	144
Belinda Snell	46	WNBA League PR Contacts	146
Krystal Thomas	48	2010 WNBA REVIEW	
Le'coe Willingham	50 52	Standings/Head-To-Head Standings/	148
Tanisha Wright	32	WNBA Attendance	140
2242 22011 22 222221 22111111		Individual Leaders	149
2010 REGULAR SEASON REVIEW		Team Offensive Statistics	150
Regular Season Statistics/Season Notes	56	Team Rankings/Miscellaneous Statistics	151
Miscellaneous Statistics/Game-by-Game Results	57 58	WNBA Playoffs/Award Winners	152
Game-by-Game Statistics/Game Leaders/	28	AATRIA INFORMATION/MINDA INFORMATION	
Starting Lineups Player Injury/Team Highs	59	MEDIA INFORMATION/WNBA INFORMATION	454
Storm and Opponent Individual Statistics	60	General Media Information	154
Individual and Team Season High Games	61	Seattle Media Outlets Storm Broadcast Team	155 156
Transactions	62	WNBA Fact Sheet	157
Tanoactions		2011 Seattle Storm Roster Cheat Sheet	170
STORM ALL-TIME RECORDS		2011 Seattle Stoff Noster Offeat Sheet	170
Year-By-Year Record/Overtime Results/	64		
Opening Night			
High-Low Scoring Games/Win-Loss Streaks	65		
Team Records/Opponent Team Records	67		
Storm/Opponent Individual Records	68		
All-Time 30+ Point Performances	69		
All-Time Double-Doubles	70		
Award Winners/All-Stars	72		
League Leaders/Year-by-Year Statistical Leaders Year-By-Year Statistics/All-Time Career Leaders	73 74		
rear-by-rear Statistics/All-Time Gareer Leaders	74		
STORM HISTORY			
All-Time Attendance/Franchise Firsts	76		
Draft History	77		
All-Time Transactions	78		
2000 Season Rreview	81		
2001 Season Review	82		
2002 Season Review 2003 Seasom Review	84		
2003 Seasom Review 2004 Season Review	86 88		
2005 Season Review	90		
2006 Season Review	92		
2007 Season Review	94		

StormBasketball.com

**Storm Office Address** Seattle Storm

3421 Thorndyke Ave. W., Seattle, WA 98119 **Storm Training Facility** Royal Brougham Pavilion, Seattle Pacific University

3414 Third Ave W, Seattle, WA 98119

Telephone 206-217-WNBA (9622)

**Home Court** KeyArena (Storm Capacity: 9,686)

**Team Colors** Storm Green, Storm Gold, Storm Red and Storm Bronze

**Television** KONG 6/16, Universal Sports Network

Radio **KPTK 1090 AM** 

Website www.StormBasketball.com

**PA Announcer** Matt Pitman **Play-By-Play Announcer** Dick Fain **Game Analyst** Adia Barnes

**Home Game Times** 12 p.m., 2 p.m., 6 p.m., 7 p.m. **Single-Game Ticket Prices** \$14, \$19, \$28, \$34, \$46, \$55

**Storm Ticket Information** 206-217-WNBA (9622) or 1-877-WNBA-TIX (9622-849)

## **2011 WNBA KEY DATES**

#### **ALL DATES ARE SUBJECT TO CHANGE**

#### April 3 & 5

NCAA Women's Final Four - Indianapolis, IN

### April 11

WNBA Draft - Bristol, CT and Announce

single-game tickets on-sale

### April 29 - May 6

Local team tryouts

**May 15** 

Training Camp Begins

**May 21** 

Pre-season Games begin

May 24

Inspiring Women's Luncheon

May 24 - June 1

WNBA Cares Week of Service

June 1

Last possible date for Pre-season Games

June 2

Final Roster Cut-down Date: 11 players,

2:00 pm EDT

June 3

Regular Season Begins/WNBA Season Tip-Off

(Minn @ LA)

#### June 4

Tip-Off Game on ABC (Phx @ Seattle)

June 13-19

Dads & Daughters Week

June 21

15th Anniversary Game (NY @ LA on ESPN2)

June 21-28

Green Week

July 23

WNBA All-Star Game

(San Antonio - 3:30pm ET on ABC)

August 2-9

Breast Health Awareness Week

September 11

Regular Season Ends

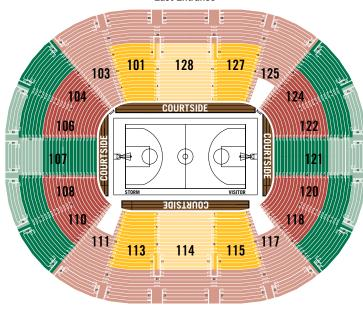
September 15

Playoffs Begin

October 12

Last possible Finals Date

# East Entrance



West Entrance

#### SINGLE-GAME TICKET PRICING

\$55 \$46 \$34 \$28 \$19 \$14

# **COURTSIDE SEATING**

\$85-\$150

To purchase your tickets, log on to StormBasketball.com or call 206-217-WNBA

#### Produced by:

#### **Seattle Storm**

3421 Thorndyke Ave. W. Seattle, WA 98119 PR Hotline: 206-281-5847

The 2011 Seattle Storm Media Guide was written and edited by Tessa Kalfell, Susan Reid, Jennifer Carroll and Storm web content coordinator Kevin Pelton. Special thanks to Elias Sports Bureau and the WNBA for providing statistical information.

Photography by Terrence Vaccaro, PSBJ and NBAE Photos. Design and page layout by Ruth Cielo, Visual Designer.

The information contained in this publication was compiled by the Seattle Storm and is provided as a courtesy to fans and the media and may be used only for personal or editorial purposes. Any commercial use of this information is prohibited without the prior written consent of the Seattle Storm.

All WNBA and team insignias depicted in this publication are the property of NBA Properties, Inc. and the respective teams of the WNBA and may not be reproduced for commercial purposes without the prior written consent of NBA Properties, Inc.

© Copyright 2011 Seattle Storm

# **STORM IN THE COMMUNITY**

WNBA Cares

Through WNBA Cares, our teams, players and partners are deeply committed to creating programs that improve the quality of life for all people, with a special emphasis on education, youth and family development and health and wellness.



#### NBA/WNBA FIT

The NBA/WNBA FIT platform is the league's comprehensive health and wellness program that encourages physical activity

and healthy living for children and families through grassroots programs and events, and products related to health, fitness, nutrition and self-esteem. In cooperation with well-established health and wellness organizations, NBA/WNBA FIT informs, educates and engages children and families in healthy living practices.



#### **WNBA GREEN**

The WNBA is committed to a long-term environmental plan through the implementation of sustainable business practices and procedures that decrease the

league's carbon footprint and contribute to a clean, healthy environment. The WNBA Greening Initiative is an innovative program designed to reduce the environmental impact of the league's operations and events.



### **BREAST HEALTH AWARENESS**

The WNBA Breast Health Awareness program has focused on generating awareness and educating women about breast cancer in addition to raising funds for the initiative.



### WNBA READ TO ACHIEVE

The Read to Achieve campaign is a program that values reading and on-line literacy and encourages

families and adults to read regularly with young children. The program includes special reading time-outs, the donation of books and literacy materials to schools and community based organizations.



#### **DRIBBLE TO STOP DIABETES**

Launched in January 2011, the 'Dribble to Stop Diabetes' campaign raises awareness of the American Diabetes Association's "Stop Diabetes" movement and addresses

an important piece of diabetes care and prevention – physical fitness. The program will be aimed at using the simple and fun activity of dribbling a basketball as a way to promote healthy, active lifestyles and diabetes awareness, prevention and management during in-arena team nights.



#### **VACCINES FOR TEENS**

Launched in February 2009, Vaccines for Teens is a national multimedia campaign designed to educate

teens and their parents about the importance of vaccination against meningitis, flu and pertussis. Press events are hosted by WNBA teams and joined by the Society of Adolescent Health and Medicine, sanofi pasteur and the NBA league office (including NBA Legend Bob Lanier). WNBA Legend Lisa Leslie is a campaign spokesperson.



#### JAMBA JUICE

In partnership with Jamba Juice, WNBA FIT will highlight both companies' commitment to promoting fitness/healthy nutrition through joint promotional activities with WNBA teams.



# COKE LIVE POSITIVELY CLINICS

In partnership with Coke, WNBA Cares will host five (5) WNBA

FIT Live Positively Clinics in priority markets. These fitness clinics will be led by Players or Legends, for more than 75 youth.

The Seattle Storm believes that success is not measured solely by wins on the basketball court. Giving back to the community is also a high priority, and the Storm has established a strong connection with its fans throughout the region. The team aims to serve as a powerful community advocate with a focus on literacy, health and fitness, support for women and girls and youth basketball. The Storm strives to strengthen the bond between players and fans by creating meaningful, personal experiences and to enrich their support of local organizations through effective community partnerships. Recognized as one of the WNBA's most active teams in the community, the Storm is committed to serving others through the team's community initiatives.



#### **READ TO ACHIEVE**

With the goal of making "Every Child a Reader," the Storm is partnering with the Seattle Public Library

to promote summer reading in the Read to Achieve program. Youth participants who complete the program earn Storm tickets, and a Storm representative will appear at the Seattle Public Library Foundation breakfast of champions. Storm players will also make an appearance at Library programs to read to kids.



#### **TICKETS FOR KIDS**

One of the Storm's signature community initiatives is Tickets for Kids, a charitable donation program that allows individuals and corporations

to purchase Storm tickets for local nonprofit organizations that serve children in the Puget Sound area. Through Tickets for Kids, children have the opportunity to experience the WNBA firsthand and to be exposed to positive female role models.



# JR. STORM PROGRAM

The Storm is a positive organization that demonstrates its

commitment to the community by investing in local youth. Storm players are strong role models and the organization actively leads community initiatives that encourage youth to lead a healthy and active lifestyle. Through the Storm, Bing too will connect with the Seattle community from the ground level and support positive initiatives to ensure our community can continue to have access to these activities. As the presenting sponsor of the Jr. Storm youth basketball initiative Bing will provide tickets to all program participants during the 2011 season. In April of 2010, the Storm and Bing launched the first Jr. Storm Tour and will continue to host free basketball clinics for youth between Kindergarten and 6th grade at King County Boys and Girls Club location during the 2011 season.





The Seattle Storm's ownership group, Force 10 Hoops LLC, is comprised of three Seattle businesswomen and civic leaders, all season ticket holders, who stepped forward to purchase the Storm in January 2008 so that the team would remain in Seattle. Their actions were driven by their shared commitment to the importance of giving back to the community and to the philosophy that women and girls should have the chance to compete at every level.

The group's announcement of intent to purchase the Storm was made on Jan. 8, 2008, and the purchase was approved by the WNBA Board of Governors on Feb. 28, making the Storm one of six independently owned franchises in the WNBA. Force 10 derives its name from the point on the Beaufort wind scale at which bad weather officially becomes a storm.



# **DAWN TRUDEAU**

#### Chairperson

Dawn Trudeau spent over 20 years in the software industry. During 14 years at Microsoft she held a variety of leadership positions, heading up divisions in Database and Development tools as well as Consumer Products. For the past twelve years she has helped emerging non-profits to develop the capacity to deliver their programs with maximum effectiveness.

She is the Chairperson for Force 10 Hoops, President of the Seattle Storm Foundation, chairs the Board of the Economic Opportunity Institute and is a member of the University of Washington Women's Center Advisory Board. She also serves on the Board of Social Venture Partners International.

Trudeau focuses her energies on early learning and social and economic justice programs that help provide equal opportunity for all people to develop economic security and personal success.

# **LISA BRUMMEL**

Lisa Brummel is the senior vice president for Human Resources at Microsoft, and a member of Microsoft's senior management team. For 10 years prior to that, she served as corporate vice president of Microsoft's Home & Retail Division. As head of this billion-dollar division, she was responsible for overseeing worldwide development and business strategy for Microsoft's line of consumer hardware, software and Macintosh products.

As an athlete at Yale University, she was named to the Ivy League Women's Hall of Fame for Softball, MVP on the All-Ivy teams for both basketball and softball, and held a number of university records. She was drafted by the Dallas Diamonds in the 3rd round of the 1981 Women's Professional Basketball League (WBL) draft.

She is active in charitable ventures associated with Hopelink community services, the University of Washington Medical Center, and Yale University.





# **GINNY GILDER**

Ginny Gilder has started several entrepreneurial ventures, both businesses and non-profits. Today she is principal of her own investment business and president of one of her family's philanthropic entities, which invests in projects throughout the world that seek to level the economic playing field and promote social justice. She established Washington Works, a local non-profit dedicated to supporting welfare recipients obtain and retain livable-wage employment, and served as its first Executive Director. Gilder has also served on various non-profit boards, locally and around the country, all focused on education or sports.

A rower, Gilder earned four varsity letters at Yale University, and was an All-Ivy Champion twice. Her freshman year she helped usher in the post-Title IX era at Yale by participating in the now-famous women's crew strip-in protesting the lack of equal facilities. In addition, she represented the United States on four national teams, including two Olympic teams. She was named to the U.S. team which boycotted the 1980 Moscow Olympic Games and won a silver medal at the Los Angeles Olympic Games in 1984. She has helped launch two community rowing programs, one in Boston, MA and another in Derby, CT. She received an NCAA Silver Anniversary Award for community service in 2004.

Ginny resides with her partner, Lynn Slaughter, an avid Storm fan, and has three children, all athletes themselves.

# **KAREN BRYANT**

#### President and CEO

Karen Bryant has been involved with women's professional basketball for more than 14 years. Under Bryant's leadership over the past 11 seasons, the reigning WNBA Champion Seattle Storm has won two league titles (2004 and 2010), and has been recognized as one of the league's premier independently-owned franchise.

Named the Storm's Chief Executive Officer in 2008, Bryant is responsible for overseeing business and basketball operations for the organization, including long-term growth strategies and developing partnerships and initiatives focused on support for women and girls. Bryant has been instrumental in bringing professional women's basketball to a diverse and rapidly-growing fan base and making the Storm a unique community asset combining competition, sportsmanship and world-class entertainment value.

She started her career in sports in 1996 as the Director of Operations for the American Basketball League's Seattle Reign. She then served as General Manager of the Reign before being recruited in June 1999 by the Seattle Sonics to lead the organization's effort to secure a WNBA expansion franchise.

Widely acknowledged as a professional sports visionary and community leader, Bryant was recognized by the Seattle Sports Commission at the 2010 Sports



Executive of the Year and as one of the Puget Sound Business Journal's Women of Influence in 2005, Additionally, Bryant was recognized in March of 2010 by the Americans for UNFPA with its prestigious Health and Dignity Award for her continued efforts toward elevating the status of women and avocation for equality. She is involved with several nonprofit organizations and currently serves on the board of the Seattle Sports Commission and Boys & Girls Clubs of King County. Bryant was a standout athlete at Woodway High School in Edmonds before continuing her basketball career at Green River Community College, Seattle University and the University of Washington. She graduated from U.W. with a degree in Communications. The Girl Scouts of America recently named Bryant and Storm owners Ginny Gilder, Dawn Trudeau and Lisa Brummel as 2011 Women of Distinction.



# STORM BASKETBALL



# **BRIAN AGLER**



Head Coach and Director of Player Personnel

The 2011 WNBA season marks Brian Agler's fourth campaign as the Seattle Storm head coach, and his seventh year as a head coach in the WNBA. Agler was introduced as the Storm's head coach on Jan. 8, 2008 and is the third coach in Storm history. He also assumed the role of Director of Player Personnel

In 2010 the Storm captured the league's championship title, its second, with an impressive regular season record of 28-6 and an undefeated playoff record of 7-0. Additionally, Coach Agler was recognized as the WNBA's Coach of the Year.

Prior to joining the Storm is 2008, Agler was the head coach and general manager of the expansion team Minnesota Lynx from 1999-2002, where he compiled a 42-54 (.438) record. Before being named the first coach of the expansion Lynx, Agler served as the head coach of the Columbus Quest of the ABL from 1996-1999, compiling an 82-22 record. He led the Quest to back-to-back ABL championships in 1997 and 1998 and was named the ABL Coach of the Year for the 1996-97 season.

Agler completed his third season as an assistant coach for the San Antonio Silver Stars in 2007. Prior to joining San Antonio, he served as assistant coach with the Phoenix Mercury and helped guide the team to a 17-17 record after the Mercury finished with an 8-26 record in 2003.

Agler spent 15 seasons coaching among the college ranks, including 13 seasons as a head coach. He posted an impressive collegiate record of 248-135 (.648 winning percentage). From 1993-96 he served as the head women's basketball coach at Kansas State.

In 1988, Agler took over as the head women's coach at the University of Missouri-Kansas City. In five seasons at UMKC, Agler was 85-54 and took the Kangaroos from a 9-16 record in 1988-89 to four straight winning seasons with 17 or more victories. Under his direction, UMKC led the NCAA in scoring defense three consecutive seasons from 1990-93. In 1991, UMKC set an NCAA team record, allowing 51.8 points per game.

As the head women's basketball coach at Northeast Oklahoma A&M Junior College from 1984-88, Agler

compiled a 124-42 record (.747 winning percentage). In 1985-86, NEO A&M was ranked second nationally and posted a 30-2 record.

Agler attended Wittenberg University in Springfield, Ohio, where he starred on the basketball team for four seasons. He led the Tigers to their only NCAA Division III Championship in basketball as a freshman. He started all 112 games during his college career, leaving the school as the all-time assist leader (481). Agler helped lead his team to a 91-21 record during his four years with the Tigers, and was named most valuable player in the Ohio Athletic Conference and first-team All-America as a senior. In 1995, he was inducted into the Wittenberg Hall of Honor.

In 1980, Agler graduated with a degree in special education and physical education. He received his master's degree in education from Pittsburg State University (Pittsburg, Kansas) in 1985. Agler and his wife Robin, have one son, Bryce, and one daughter, Taylor.





# WNBA Head Coaching Record

Season	Team	Record	Pct.	Playoffs	Pct.
1999	MIN	15-17	.469	DNQ	
2000	MIN	15-17	.469	DNQ	
2001	MIN	12-20	.375	DNQ	
2008	SEA	22-12	.647	1-2	.333
2009	SEA	20-14	.588	1-2	.333
2010	SEA	28-6	.824	7-0	1.000
WNBA TO	OTALS	112-86	.566	9-4	.333

## **ABL Head Coaching Record**

Season	Team	Record	Pct.	Playoffs	Pct.
1996-97	COL	31-9	.775	5-2*	.714
1997-98	COL	36-8	.818	5-2*	.714
1998-99	COL	11-3	.786	N/A	(ABL folded in Dec. '98)
ABL TOTALS		78-20	.796	10-4	.714

# **Collegiate Head Coaching Record**

Season	Team		Record	Pct.
1988-89	MISSOURI-KANSAS	CITY	9-16	.360
1989-90	MISSOURI-KANSAS	CITY	17-11	.607
1990-91	MISSOURI-KANSAS	CITY	18-10	.643
1991-92	MISSOURI-KANSAS	CITY	24-7	.774
1992-93	MISSOURI-KANSAS	CITY	17-10	.630
1993-94	KANSAS STATE		13-14	.481
1994-95	KANSAS STATE		14-13	.519
1995-96	KANSAS STATE		11-12	.478
COLLEGIA <sup>*</sup>	TE TOTALS	123-93	.569	
	1988-89 1989-90 1990-91 1991-92 1992-93 1993-94 1994-95 1995-96	1988-89 MISSOURI-KANSAS 1989-90 MISSOURI-KANSAS 1990-91 MISSOURI-KANSAS 1991-92 MISSOURI-KANSAS 1992-93 MISSOURI-KANSAS 1993-94 KANSAS STATE 1994-95 KANSAS STATE 1995-96 KANSAS STATE	1988-89 MISSOURI-KANSAS CITY 1989-90 MISSOURI-KANSAS CITY 1990-91 MISSOURI-KANSAS CITY 1991-92 MISSOURI-KANSAS CITY 1992-93 MISSOURI-KANSAS CITY 1993-94 KANSAS STATE 1994-95 KANSAS STATE 1995-96 KANSAS STATE	1988-89       MISSOURI-KANSAS CITY       9-16         1989-90       MISSOURI-KANSAS CITY       17-11         1990-91       MISSOURI-KANSAS CITY       18-10         1991-92       MISSOURI-KANSAS CITY       24-7         1992-93       MISSOURI-KANSAS CITY       17-10         1993-94       KANSAS STATE       13-14         1994-95       KANSAS STATE       14-13         1995-96       KANSAS STATE       11-12





# **NANCY DARSCH**

## **Assistant Coach**

Nancy Darsch, in her fourth season as an assistant coach for the Seattle Storm, has coached women's basketball at both the professional and Division I college levels.

As head coach for the WNBA's New York Liberty during the inaugural season in 1997, she led them to the championship game and a 17-11 record. She compiled a 36-24 record with New York over two seasons. Darsch took over the reigns for the Washington Mystics in 1999. After two seasons as head coach of the Mystics, Darsch became an advance scout for the team

for three seasons. She later joined the Minnesota Lynx as an assistant coach from 2003-2005.

In 2006 and 2007 Darsch was an assistant coach at Boston College, helping lead the Eagles to a 13-16 campaign in 2006-07, and a 20-11 record in 2007-08, including a berth in the post-season WNIT.

Prior to her WNBA experience, Darsch was the head coach at Ohio State University for 12 seasons. She compiled a record of 234-125 (.652) while at Ohio State. Darsch led the Buckeyes to four Big Ten Conference Championships and seven NCAA tournament appearances. In 1993, Darsch led Ohio State to an impressive 24-4 record, a Big Ten Championship and the NCAA championship game. Before her arrival at Ohio State, Darsch was an assistant coach at Tennessee for seven seasons under head coach Pat Summitt. Darsch has also been involved with USA Basketball since 1984. She has won two Olympic gold medals as an assistant coach for the 1984 Olympic Games in Los Angeles and the 1996 Olympic Games in Atlanta.

A native of Plymouth, Mass., Darsch is a 1973 graduate of Springfield College. She earned her master's degree in physical education from the University of Tennessee.



# **JENNY BOUCEK**

## **Assistant Coach**

Boucek, in her first season an assistant coach for the Storm under the leadership of Brian Agler, re-joined the defending WNBA champions in 2010 as the Director of Player Development and Scouting. Boucek served as an assistant coach for the Storm under Anne Donovan during the 2003, 2004 and 2005 seasons and was an integral part of the 2004 WNBA championship team. Additionally, Boucek served as the head coach for the now-defunct Sacramento Monarchs and compiled a record of 40-41 during her two-plus seasons (2007-2009) with the organization.

After beginning her WNBA coaching career began in 1999 as an assistant with the Washington Mystics, Boucek spent three seasons as an assistant with the Miami Sol. She played professional basketball for two years before joining the coach ranks. In 1997, the WNBA's inaugural season, Boucek was a member of the Cleveland Rockers.

Boucek also played in Iceland in 1998 and was voted the country's best player after averaging 23 points, seven rebounds and six assists. She returned to Cleveland for the 1998 season but was forced to retire due to a career-ending back injury.

A four-year starter at the University of Virginia (1992-96), Boucek helped lead the Cavaliers to four regular-season ACC Championships and three NCAA Elite Eight appearances. She was a two-time GTE Academic All-America team member and two-time ACC selection. Boucek twice earned team Defensive Player of the Year honors and finished her career at Virginia as a member of the 1,000-point club. She also competed in the U.S. Olympic Festival in 1993.

# **MISSY BEQUETTE**

#### **Director of Basketball Operations**

A member of the 2000 inaugural Storm staff, Missy Bequette celebrates her 12th season with the club and has been the director of basketball operations since the 2001 season. She is responsible for all travel arrangements, housing and practice scheduling, in addition to assisting with the draft, scouting and player personnel.

A native of Crystal City, Mo., Bequette graduated from the University of Missouri-Columbia before earning a master's degree in education with an emphasis in sport management from the University of Arkansas. While at Arkansas, Bequette served as the Lady Razorbacks assistant coach during the 1985-86 season.



After a year at the Arkansas School of Law, Bequette returned to the University of Missouri as an assistant coach from 1988 through 1997. Bequette's responsibilities at Missouri included evaluation and recruitment, a task at which she achieved great success by bringing in two Big 8 Freshmen of the Year and several all-conference athletes.

Bequette began her career in professional basketball with the Portland Power (ABL) in 1997, assisting former Storm Head Coach Lin Dunn. The Power won the ABL Western Conference with eventual WNBA players Natalie Williams, DeLisha Milton, Elaine Powell and Sylvia Crawley.

Prior to joining the Storm in March 2000, Bequette was a teacher and basketball coach at Southridge High School in Beaverton, Ore.

# **DANIELLE YELLAM**

#### **Equipment Manager and Video Coordinator**

Danielle Yellam is in her fourth season as the equipment manager and video coordinator for the Seattle Storm. Her duties include managing the Storm players' gear, managing and scheduling the team's ball kids, editing Storm game tapes, helping with the scouting of Storm opponents and assisting the coaching staff with additional video production.

Before joining the Storm, Yellam attend Green River Community College on both a soccer and tennis scholarship from 2003 to 2005, winning a Washington state tennis title during her freshman campaign. She transferred to the University of Washington in 2005 and was a member of the crew team as a coxswain her sophomore year. Yellam graduated with a Bachelor's degree in Sociology from UW in 2007.

A native of Federal Way, Yellam attended Federal Way High School where she played volleyball, basketball and tennis.





# **MICHAEL BRANDENBURG**

## **Strength and Conditioning Coach**

Michael F. Brandenburg is in his first year as the strength and conditioning coach for the Seattle Storm. He is a Former United States Marine and earned his B. S. in Exercise Science and Personal Training Certification through the Dr. Cooper Institute of Aerobic Research. Brandenberg has 22 years experience and knowledge to motivate, encourage, and help clients see how sharp their iron is.

Brandenburg has trained thousands of people from ages 7 to senior citizens, including athletes at the pro, semi-pro, college, high school, select, junior high, club and grade school levels. These athletes have been involved in football, soccer, baseball, fastpitch, gymnastics, basketball, lacrosse, swimming, track & field, wrestling,down hill skiing, and ballet.



# **TOM SPENCER**

A.T., C. PTA

Tom Spencer, in his fourth season as the head athletic trainer for the Seattle Storm, graduated from Central Washington University in 1990 with a degree in individualized studies: Sports Medicine and Adaptive Physical Education.

Spencer worked for the Milwaukee Brewers for one summer as the Head Athletic Trainer for the Peoria Brewers of the Arizona summer league in 1988. From 1989-1999, Spencer worked for the Cincinnati Reds as a Head Minor League Athletic Trainer at many different levels from Rookie ball to Double A. Most recently, Spencer went back to school to become a Physical Therapist Assistant in 2002 and since then he has been working for Peak Sports and Spine Physical Therapy. Spencer opened an office in the Lake city area in August of 2006.

Spencer was born and raised in the Seattle area. He, his wife Margaret and his two daughters Marisa (13) and Mariel (11), live in the greater Seattle area. In Tom's spare time he likes to watch and coach his daughters' sports.



# **2011 STORM ROSTER**

NO.	PLAYER	POS.	HT.	WT.	DOB	FROM	YRS.
10	Sue Bird	G	5-9	150	10/16/80	Connecticut '02	9
2	Swin Cash	F	6-1	162	9/22/79	Connecticut, '02	9
3	Ify Ibekwe	F	6-2		10/5/89	Arizona, '11	R
15	Lauren Jackson	F/C	6-5	187	5/11/81	Australia	10
20	Camille Little	F	6-2	180	1/18/85	UNC, '07	4
50	Jacinta Monroe	F	6-5	162	9/4/88	Florida State, '10	1
43	Ashley Robinson	C	6-4	180	8/12/82	Tennessee '04	7
14	Katie Smith	G	5-11	175	6/4/74	Ohio State '96	12
12	Belinda Snell	G	5-11	165	1/10/81	Australia	5
32	Krystal Thomas	F	6-5		6/10/89	Duke, 2011	R
34	Le'Coe Willingham	F	6-0	200	2/10/81	Auburn	7
30	Tanisha Wright	G	5-11	165	11/29/83	Penn State '05	6

**HEAD COACH:** Brian Agler (Wittenburg)

ASSISTANT COACH: Nancy Darsch (Springfield College)


ASSISTANT COACH: Jenny Boucek (Virginia)

ATHLETIC TRAINER: Tom Spencer (Central Washington)

# **NUMERICALLY:**

2	Cash
3	lbekwe
10	Bird
12	Snell
13	Phillips
14	Smith
15	Jackson
20	Little
30	Wright
32	Thomas
34	Willingham
43	Robinson
50	Monroe

# STORM PLAYERS



# 10 SUE BIRD



POSITION: Guar HEIGHT: 5-9 WEIGHT: 150 WNBA YEARS: Nine

FROM: Connecticut '02
BIRTHDATE: October 16, 1980
BIRTHPLACE: Syosset, NY

**ACQUIRED:** Selected by Seattle in the first round

(first pick overall) of the 2002 WNBA Dra

## 2010 WNBA REGULAR SEASON:

Averaged 11.1 ppg, 2.7 rpg, 5.8 apg, 1.5 spg, and 30.5 mpg in 33 games... Led the league in assists per turnover...Became the second player in WNBA history to reach 1,500 career-assist milestone on June 20...Started for the USA Basketball team in the 2010 WNBA vs. USA Basketball: The Stars at the Sun...Finished eighth in MVP voting...Finished tenth in Kim Perrot Sportsmanship Award voting...Scored a season-high 22 points on June 5th at Los Angeles and June 18th at New York...Finished the season ranked second in assists per game... Led the team in scoring 5 times...Led the team in rebounds 2 times...Led the team in assists 20 times...Scored 20-plus points 3 times and 10-plus points 19 times...Handed out 10-plus assists 4 times...Posted 3 point/assist double-doubles...Started in all 32 games played.

#### 2010 PLAYOFFS:

Averaged 12.1 ppg, 4.1 rpg, 7.7 apg, 1.7 spg, and 37.0 mpg in seven games.


#### WNBA CAREER:

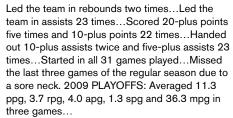
Selected by the Storm as the first overall pick in the 2002 WNBA Draft...Named to four consecutive All-WNBA First Teams from 2002-05...Voted as a starter at the WNBA All-Star Game in 2002, 2003, 2005, 2006, 2007, and 2009...Member of the 2004 and 2010 WNBA champion Storm... Member of the gold-medal-winning 2004 and 2008 U.S. Olympic Women's Senior National Basketball Teams...Named to the 10-member WNBA All-Decade Team in 2006...Ranks as the Storm's all-time leader in assists...Has played in a total of

290 games, averaging 5.6 assists per game...Has recorded 18 career point/assist double-doubles (incl. one playoff game)...Scored a career-high 33 points vs. Portland on 8/9/02...Currently ranked fifth in free throw percentage (.873), sixth in three-point field goals (476), and second in assists (1,615) among career leaders...

2009: Averaged 12.8 ppg, 2.8 rpg, 5.8 apg, 1.5 spg and 35.5 mpg in 31 games...Nominated by Storm fans to the Storm II-Decade Team as part of the Seattle Storm's 10th Anniversary...Won the 2009 WNBA Peak Performer Award for leading the league in assists...Voted as a starter to the WNBA All-Star Game for the sixth time in her career... Named WNBA Western Conference Player of the Week twice (Aug. 24-30 and July 20-26)...Reached the 3,000 career-point milestone at Sacramento on Friday, July 17, 2009...Scored a season-high 24 points on 8/29 against Atlanta... Finished the season ranked first in minutes per game (35.5)...Led the team in scoring five times...







2008: Averaged 14.1 ppg, 2.5 rpg, 5.1 apg, 1.2 spg and 33.7 mpg in 33 games...Finished third in WNBA MVP voting...Named to All-WNBA Second Team, her first All-WNBA honors since the 2005 season...Finished the season ranked second in the WNBA in total assists and third in assists per game... Finished first on team in points and assists ... Posted her only double-double of the season with 12 points and 11 assists vs. Minnesota on 7/5...Led team in scoring 11 times... Scored 20-plus points seven times, including scoring 24 points twice...Dished out 10-plus assists twice...Helped Storm finish 8-5 over the last 13 games to clinch second place in the Western Conference without Lauren Jackson...2008 Playoffs: Averaged 19.7 ppg, 2.3 rpg, 3.0 apg, 1.3 spg and 37.0 mpg in three games...

2007: Averaged 10.4 ppg, 2.0 rpg, 4.9 apg, 1.5 spg and 31.7 mpg in 29 games...Finished the season ranked third in the WNBA in assists and tied for 12th in steals...Scored 10-plus points 16 times and 20-plus points twice...Handed out 10-plus assists twice and led the team in assists 16 times... Underwent successful arthroscopic surgery on her left knee on 7/6 and missed five games (7/6-17), with the Storm going 2-3 over that span...Named to her fifth WNBA All-Star Team but did not play due to injury...Posted her first double-double of the season with 13 points and 11 assists at Chicago on 6/12...Scored a season-high 25 points on 10-of-15 shooting (5-



of-7 from three) at Minnesota on 6/22...Grabbed her 500th career rebound at Los Angeles on 6/24...Recorded her1,000th career assist vs. New York on 7/1, becoming the youngest player in league history to reach the milestone...Made her 300th career three-pointer at Connecticut on 7/20...2007 Playoffs: Averaged 16.5 ppg, 2.0 rpg, 5.0 apg, 2.0 spg and 35.5 mpg in two games...

2006: Averaged 11.4 ppg, 3.0 rpg, 4.8 apg, 1.8 spg and 31.3 mpg in 34 games...Finished the season ranked third in the WNBA in assists. seventh in steals and eighth in free throw percentage...Swiped a career high and franchise-record seven steals in the season opener vs. Los Angeles on 5/21...Grabbed a career-high five offensive rebounds vs. Phoenix on 6/2...Swiped her 200th career steal at Connecticut on 6/9...Named to the WNBA's All-Decade Team on 6/13...Handed out a career-high and franchise-record 14 assists vs. Minnesota on 7/1...Made her fourth WNBA All-Star appearance on 7/12, tallying nine points and handing out three assists in 19 minutes of action... Tallied her 2,000th career point at Minnesota on 8/1... Set a WNBA record for three-pointers in a half with six in the opening 20 minutes at Detroit on 8/8...2006 Playoffs : Averaged 12.7 ppg, 2.7 rpg, 3.3 apg and 35.0 mpg in three games...

2005: Averaged 12.1 ppg, 2.4 rpg, 5.9 apg, 1.0 spg and 34.0 mpg in 30 games...Named to her third WNBA All-Star Team and her fourth consecutive All-WNBA First Team...Missed four games with fractured right nasal and orbital bones

suffered on 6/7 at Connecticut...Led the WNBA in assists per game (5.9) for the first time in her career...Ranked fourth

in three-point percentage (.437), fourth in assist-to-turnover ratio (2.02) and sixth in free throw percentage (.855)...Dished out her 700th career assist vs. Detroit on 7/23...Hit her 200th career three-pointer vs. Los Angeles on 7/31...2005 Playoffs: Averaged 9.0 ppg, 1.7 apg, 4.3 apg, 1.0 spg and 34.3 mpg in three games...

2004: Averaged 12.9 ppg, 3.1 rpg, 5.4 apg, 1.50 spg and 33.4 mpg in 34 games...Named All-WNBA First Team for her third straight season... Finished second in the WNBA in assists, fourth in three-point field-goal percentage and tied for sixth in free throw percentage... Scored her 1,000th career point vs. Houston on 6/22...Started her 100th consecutive game for the Storm in the season finale on 9/18...Converted the game winning layup with two seconds left in overtime against Washington on 7/17...2004 PLAYOFFS: Averaged 8.5 ppg, 3.3 rpg, 5.3 apg, 1.50 spg and 29.1 mpg in eight games...

2003: Averaged 12.4 ppg, 3.3 rpg, 6.5 apg, 1.41 spg and 33.4 mpg in 34 games...Named All-WNBA First Team for the second straight season...Voted as a starter for the Western Conference at the WNBA All-Star Game where she scored 11 points and grabbed four rebounds... Ranked second in the WNBA in assists and fifth in free throw percentage...Handed out a career-high tying 12 assists at Los Angeles on 6/19 and at Cleveland on 6/27...Recorded a WNBA-record seven point/assist double-doubles...Handed out 10 or more assists in eight games during the season, tying the second-highest total in WNBA history...Became the fifth player in WNBA history to post a 20-point/10-assist game when she registered 21 points and 10 assists vs. Washington on 7/3...Became the third player in WNBA history

to amass more than 200 assists in a season (221), joining Ticha Penicheiro and Teresa Weatherspoon...

2002: Averaged 14.4 ppg, 2.6 rpg, 1.7 spg, 6.0 apg and 35.0 mpg in 32 games...Named All-WNBA First Team, joining Indiana's Tamika Catchings as the first rookies in league history to attain the distinction...Named runner-up to Catchings for the 2002 WNBA Rookie of the Year Award...Named a starter for the Western Conference at the WNBA All-Star Game in Washington D.C. after leading all guards in the league's fan voting...Handed out a WNBA-All-Star-record seven assists in the midseason classic...Ranked second in the WNBA in assists, eighth in steals, first in free throw percentage and ninth in three-point percentage...Scored a then-franchise-record 33 points vs. Portland on 8/9...2002 PLAYOFFS: Averaged 14.0 points, 6.0 assists and 2.50 steals in 36.5 minutes per game...

## **COLLEGE:**

A member of the NCAA Division I Champion Connecticut Huskies in 2000 and 2002...Selected as a two-time All-American...Recipient of the Wade Trophy in 2002 and named the 2002 Associated Press and Naismith Player of the Year...Won the 2002 Honda Award for Women's Basketball...Received the first-annual Senior CLASS Award presented to the nation's most outstanding senior basketball player...Selected three times as winner of the Conseco/Nancy Lieberman-Cline National Point Guard of the Year Award...Ranks as UConn's all-time leader in three-point field-goal percentage (.459) and free throw percentage (.892)...Became one of only two players at UConn to amass more than 1,000 points, 500 assists and 200 steals in her career (Jennifer Rizzotti)...Named as a 2002 Kodak All-American, 2002 Associated




Press First Team All-American and 2002 NCAA Final Four All-Tournament Team selection... Selected as Big East

Player of the Year, First Team All-Big East and Big East All-Tournament in 2002...Started in all 39 games in the 2001-02 season and registered the UConn school record for most assists in a season (231)...Led the nation in free throw percentage (.942) in 2001-02.

#### PERSONAL:

Born Suzanne Brigit Bird...Earned a degree in communication science at Connecticut...Wears number 10 on her jersey because she and her sister Jennifer were both born in October (the 10th month)...Considers her greatest collegiate basketball memory to be hitting the game-winning shot in the Big East Championship her junior year in college...Named the Best Female College Athlete of the Year at the 10th Annual ESPY Awards on 7/10/02...Chosen as Team Sportswoman of the Year by The Women's Sports Foundation on 10/21/02...Selected as the Female Sports Star of the Year by the Seattle Post-Intelligencer at the 68th Annual Sports Star of the Year Awards



Banquet in Seattle on 1/27/03...Says she's interested in a career in broadcasting following her playing days and served as a guest color analyst on several of ESPN's broadcasts of the 2003 NCAA Women's Basketball Tournament.

### Rlks

2010 SEASON HIGHS

at New York June 18 (2x) vs. Portland, August 9, 2002 at Phoenix May 22 at Phoenix, May 22, 2010 (6x) vs Phnenix June 6 vs. Minnesota, July 1, 2006 **∆sts** vs. Phoenix July 27 (2x) vs. Los Angeles, May 21, 2006 vs. Minnesota May 19 at Minnesota, August 1, 2006 (2x) at Phoenix July 14, 2010 at Phoenix July 14

WNBA CAREER STATISTIC
-----------------------

	LG	TM	G	GS	Min	FG	FGA	PCT	3P	3PA	PCT	FT	FTA	PCT	OR	DR	REB	AS	PF	ST	TO	BLK	PTS
2002	W	Sea	32	32	1121	151	375	.403	57	142	.401	102	112	.911	17	66	83	191	48	55	109	3	461
2003	W	Sea	34	34	1136	155	368	.421	49	140	.350	61	69	.884	22	91	113	221	47	48	110	1	420
2004	W	Sea	34	34	1136	151	326	.463	64	146	.438	73	85	.859	22	84	106	184	48	51	87	5	439
2005	W	Sea	30	30	1020	130	294	.442	45	103	.437	59	69	.855	21	51	72	176	46	29	87	6	364
2006	W	Sea	34	34	1066	137	333	.411	56	153	.366	59	68	.868	24	78	102	162	60	61	88	5	389
2007	W	Sea	29	29	919	118	276	.428	45	133	.338	22	26	.846	8	49	57	143	46	43	67	8	303
2008	W	Sea	33	33	1111	172	390	.441	47	137	.343	74	85	.871	14	70	84	169	61	39	88	3	465
2009	W	Sea	31	31	1101	154	377	.408	54	150	.360	35	41	.854	12	66	78	179	50	47	81	3	397
2010	W	Sea	33	33	1,005	135	311	0.434	59	148	0.399	36	42	0.857	7	81	88	190	45	50	60	5	365
Totals			290	290	9,625	1,303	3,050	0.427	476	1,252	0.380	521	597	0.873	147	636	783	1,615	451	423	777	39	3,603

### WNBA CAREER PLAYOFF STATISTICS

	TM	G	GS	Min	FG	FGA	PCT	3P	3PA	PCT	FT	FTA	PCT	OR	DR	REB	AS	PF	ST	TO	BLK	PTS
2002	Sea	2	2	73	9	22	.409	3	11	.273	7	7	1.000	0	0	0	12	6	5	5	0	28
2004	Sea	8	8	233	23	61	.377	6	20	.300	16	21	.762	5	21	26	42	13	12	16	0	68
2005	Sea	3	3	103	9	33	.273	2	15	.133	7	8	.875	1	4	5	13	6	3	4	0	27
2006	Sea	3	3	106	7	21	.361	7	21	.333	5	8	.625	3	5	8	10	3	1	7	2	38
2007	Sea	2	2	71	11	24	.458	7	12	.583	4	4	1.000	0	4	4	10	4	4	6	0	33
2008	Sea	3	3	111	23	50	.460	5	17	.294	8	8	1.000	0	7	7	9	3	4	6	0	59
2009	Sea	3	3	109	11	33	.333	5	12	.417	7	8	.875	1	10	11	12	5	4	7	0	34
2010	SEA	7	7	259	32	83	11	33	10	13	2	27	29	54	2012	14	3	85				
Total	s	44	41	1,267	179	416	.430	19	54	.352	124	164	.756	82	142	224	120	32	104	103	22	501

# 2 SWIN CASH



POSITION: Forwa HEIGHT: 6'1 WEIGHT: 165

WNBA YEARS: Nine

FROM: Connecticut '02
BIRTHDATE: September, 22, 1979
BIRTHPLAGE: McKeesport, PA

**ACQUIRED:** Traded from the Detroit Shock to Seattle

nick in 2008 WNRA Draft

## 2010 WNBA REGULAR SEASON:

Averaged 13.8 ppg, 6.0 rpg, 2.0 apg and 30.8 mpg in 34 games...Member of USA Basketball in the 2010 WNBA vs. USA Basketball: The Stars at the Sun...Scored a season-high 24 points vs. Minnesota on May 19...Ranked fifteenth in rebounds per game this season...Ranked eighteenth in scoring average this season...Ranked eighth is three-point goal percentage...Led the team in scoring 7 times...Led the team in rebounds 6 times...Led the team in assists 1 time...Scored 20-plus points 5 times and 10-plus points 29 times...Pulled down 10-plus rebounds 3 times...Posted 4 point/rebound double-doubles...Scored her 3,500th career point on August 5 vs. Connecticut...Started in all 34 games played.

## 2010 PLAYOFFS:

Averaged 16.1 ppg, 4.9 rpg, 3.0 apg and 31.4 mpg in seven games...

## WNBA CAREER:

2009: Averaged 12.2 ppg, 6.7 rpg, 2.9 apg and 34.2 mpg...Voted as a starter to the WNBA All-Star Game for the second time in her career - her third All-Star appearance overall...Named MVP of the All-Star game for her All-Star game record of 22 points...Cash is just the third player in WNBA history to start for both the Eastern and Western Conference teams (Becky Hammon and Dawn Staley)...Reached the 3,000 career-point milestone at Atlanta on Aug. 15, becoming the 29th player in WNBA history to achieve the mark and the second from the 2002 Draft class...Finished the season ranked fifth in the WNBA in minutes. played per game and 12th in total rebounds...Led the team in scoring three times...Led the team in rebounds 12 times...Led the team in assists once...Scored 20-plus points once and 10-plus points 23 times...Pulled down 10-plus rebounds five times...Recorded five point/rebound double-



doubles...Started in 29 of 32 games played... Scored in double digits 23 times...Had a season-high 6 assists at Detroit on 8/18... Finished third on the team in points per game and rebounds per game...Finished second on the team in minutes (1,094)...Grabbed 11 rebounds twice against San Antonio (7/28) and Phoenix (8/4)...Missed the last two games of the regular season due to the passing of her grandmother. 2009 PLAYOFFS: Averaged 21.0 ppg, 5.3 rpg, 1.7 apg and 38.7 mpg. 2008: Averaged 11.3 ppg, 5.4 rpg, 1.9 apg and 29.9 mpg...Appeared in 31 games and started 28 times...Posted career high 5 blocks vs. Houston on 6/14...Led team in scoring twice... Tallied season-high 19 points on 8-for-15 shooting vs. Phoenix on 5/22... Led team in assists once...Grabbed 11 rebounds vs. Minnesota on 7/22...Finished third on team in scoring per game, total points and minutes per game...Finished second on team in blocks...2008 Playoffs: Averaged 2.7 ppg and 14.7 mpg in three games... 2007: Was the team's leading scorer in three games, including a season high 21 points vs. Washington on May 30... Was the team's leading rebounder five times, including a season-high 13 rebounds on June 27 vs. Connecticut...Led the team in assists five times...Finished second on the team in season rebounding average (6.1)...Finished third on the team in assists per game (2.5)...Finished fifth on the team in scoring average (11.1)...Recorded a double-double 11 times...2007 Playoffs: Averaged 8.6 ppg, 3.8 rpg, and 1.6 apg in eleven games... 2006: Finished 19th in the WNBA in assists...Posted her first 20+ point, 10+ rebound game since the 2002 WNBA Season on June 1 vs. New York with a season-high 20 points and 12 rebounds...Led or tied for the team lead in scoring on seven occasions, rebounding on one occasion and assists on nine occasions...2006 Playoffs: Was the team's second leading rebounder in the

rebounds (5.8)...

2005: Named to the Eastern Conference All-Star
Team as a reserve... Missed the first 12 games
of the season rehabbing her injured knee (Shock
was 6-6 without her in the lineup)...Voted by
the fans as a starter for the Eastern Conference
All-Star Team...Recorded one double-double (11
points and a season-high 12 rebounds) vs. New

postseason (6.1) and finished third on the team in

assists (3.2)...Led the team in assists (3.6) in the

WNBA Finals and finished second on the team in





York on August 7...Scored a season-high 12 points on August 21 vs. Washington...Handed out a season-high five assists at Sacramento on July 24... Recorded three double-digit scoring games...Led or tied for the team lead in rebounding once, and in assists on four occasions...2005 Playoffs: Started both games of Detroit's firstround series loss to Connecticut... Struggled from the field connecting on just 30.8 percent of

in assists and steals...

2004: Named Second Team All-WNBA...Won an Olympic Gold Medal as a member of the USA Women's Senior National Team in Athens... In doing so, became one of only six women to have won an NCAA Championship, a WNBA Championship, and an Olympic gold medal...Led the WNBA in free throws made and attempted... Scored a career high 29 points at Sacramento on June 19...Grabbed a season-high 14 rebounds vs. Charlotte on July 23...Tied a career-high with nine assists at Charlotte on Sept. 4... Picked up a career-high and Shock record six steals vs. Houston on July 6...Blocked a season-high four shots vs. San Antonio on July 18...Led team in scoring 14 times, assists 15 times and rebounds six times... Recorded three double-doubles on the season... Scored 20 or more points on nine occasions and 10 or more points on 27 occasions...Grabbed 10 or more rebounds on three occasions...2004 Playoffs: Missed the entire postseason after injuring her knee on September 11 at Phoenix (team was 1-2 without her in the lineup)...


2003: Member of the 2003 WNBA Champion Detroit Shock...Named Second Team All-WNBA...
Named to the Eastern Conference All-Star Team as a reserve...One of two players in the league to rank in Top-20 in points, rebounds and assists (Tamika Catchings)...Led the league in free throws made and attempted...Scored a season-high 26 points vs. San Antonio on July 1... Grabbed a season high 10 rebounds vs. Charlotte on May 31...Handed out a season-high six assists on five occasions...Blocked a season-high two shots on four occasions...Picked up a season-high five steals vs. Indiana on June 24...Recorded her lone double-double of the year that same evening (16

points, 10 rebounds)...Scored 20 or more points on nine occasions and 10 or more points on 32 occasions... Led team in scoring 19 times, assists 12 times and rebounds three times...2003 Playoffs: Averaged 16.3 ppg with 6.4 rpg, 4.4 apg, and 36.1 mpg in eight games...

2002: Finished third in WNBA Rookie-of-the-Year voting... Honored in June with the WNBA's Community Assist Award...Led the WNBA in free throws made and attempted...Led team in minutes played, field goals, field goal attempts, free throws, free throw attempts, offensive rebounds, defensive rebounds, assists, steals, and scoring average... Scored a season-high 25 points at Utah on July 8...Grabbed a season-high 15 rebounds at Washington on July 18...Handed out a season-high five assists on three occasions - at Indiana on June 1, at Minnesota on July 1 and vs. Charlotte on August 6...Picked up a season-high three steals on five occasions...Her 15 free throws and 21 free throw attempts on June 28 were the most ever by a Shock player...Led team in scoring 21 times, rebounds 17 times and assists four times...Scored 20 or more points on five occasions and 10 or more points on 23 occasions...Grabbed 10 or more rebounds on eight occasions...Recorded seven double-doubles.

#### **COLLEGE:**

As a senior averaged 14.9 points, 8.6 rebounds and 2.2 assists...Earned 2002 Final Four Most Outstanding Player honors after leading the Huskies to an undefeated 39-0 season and second national title in three years...2002 Kodak All-America First Team and 2002 AP All-America Second Team...All-Big East First Team and







WBCA All-Star Team selection...Improved her free throw shooting by over 10 percent from junior season (.592 to .700)...As a junior, became 20th player all-time at UCONN to score 1,000 career points, finishing with 1,583...Averaged 12.2 points, 7.5 rebounds and 1.5 assists while leading UCONN to the 2001 Final Four and earning a spot on the 2001 All-Big East Second Team... As a sophomore, won her first career national title averaging 9.9 points and 5.3 rebounds and earning All- Big East Third Team honors...Started in 14 of 22 games as a freshman despite missing 12 games due to a stress fracture...

Scored in double figures in twelve games in 1999 while averaging 9.5 points and 5.2 rebounds per game...Wore number 23 as a freshman before changing to 32 for her final three seasons.

#### PERSONAL:

Born Swintayla Marie Cash on September 22, 1979...Member of Girl Scouts, Boys and Girls Club, YMCA/YWCA and AAU growing up...
Majored in Communication Science at UConn...
Launched Cash for Kids, a charitable organization that raises money for children in need, in 2005...
Awarded an honorary doctorate of public service at Washington & Jefferson College, May 21, 2011.

# 2010 SEASON HIGHS

ts	24	vs. Minnesota May 19	29	a
ebs	12	at Phoenix July 14	15	a
sts	7	at Phoenix July 14 (2x)	9	a
tls	2	vs. Los Angeles August 21 (6x)	6	٧
lks	2	vs. Connecticut August 5 (4x)	5	a
lin	45	at Phoenix July 14	45	а

#### CAREER HIGHS

UMI	LEK MUND
29	at Sacramento, June 19, 2004
15	at Washington, July 18, 2002
9	at Charlotte, Sept. 4, 2004 (2x)
6	vs. Houston, July 6, 2004
5	at Houston, June 14, 2008
45	at Phoenix July 14, 2010 (2x)

WNBA CAREER STATISTICS

	LG	TM	G	GS	Min	FG	FGA	PCT	3P	3PA	PCT	FT	FTA	PCT	OR	DR	REB	AS	PF	ST	TO	BLK	PTS
2002	W	Det	32	32	1079	144	353	.408	13	63	.206	173	227	.762	77	145	222	86	85	37	100	31	474
2003	W	Det	33	33	1097	195	430	.453	12	40	.300	146	214	.682	65	128	193	119	76	43	108	23	548
2004	W	Det	32	32	1105	180	384	.469	8	23	.348	158	219	.721	78	130	208	135	84	44	81	29	526
2005	W	Det	21	21	458	48	126	.381	2	10	.200	21	32	.656	42	46	88	43	44	12	47	6	119
2006	W	Det	34	34	991	124	323	.384	1	13	.077	109	143	.762	63	105	168	106	85	20	88	11	358
2007	W	Det	31	31	959	126	307	.410	0	3	.000	92	121	.760	54	135	189	79	70	19	81	13	344
2008	W	Sea	31	28	927	114	293	.389	1	8	.125	122	158	.772	46	121	167	58	72	21	69	32	351
2009	W	Sea	32	29	1,094	139	155	.392	10	31	.323	102	128	.797	62	152	214	82	98	28	91	16	390
2010	W	Sea	34	34	1,046	161	370	.435	35	86	.407	113	140	.807	65	138	203	68	19	106	98	17	470
Totals			280	274	8 741	1 231	2 941	419	82	977	296	1 036	1 382	750	552	1 100	1 652	776	243	720	763	178	3.58

## WNBA CAREER PLAYOFF STATISTICS

	IM	li	GS	Min	Hi	FGA	PUI	34	3PA	PUI	H	FIA	PUI	UK	UK	KFR	AS	PF	SI	IU	RLK	PIS
2003	Det	8	8	289	43	104	.413	2	10	.200	42	52.	808	24	27	51	35	21	4	28	5	130
2005	Det	2	2	50	4	13	.308	0	1	.000	8	11	.727	5	4	9	7	4	3	4	2	16
2006	Det	10	10	265	29	80	.363	0	3	.000	18	25	.720	19	42	61	32	22	3	22	3	76
2007	Det	11	11	277	41	91.	451	0	3	.000	13	23	.565	16	26	42	18	5	5	18	2	95
2008	Sea	3	0	44	4	12	.333	0	1	.000	0	0	.000	3	8	11	2	3	1	3	2	8
2009	Sea	3	3	38.7	19	39	.487	4	10	.400	21	25	.840	6	10	16	5	10	7	6	3	63
2010	Sea	7	7	220	39	77.	506	13	26	.500	22	28	.786	9	25	34	21	9	21	22	5	113
Totals		44	41	1,267	179 4	16	.430	19	54	.352	124	164	.756	82	142	224	120	32	104	103	22	501

# 3 IFY IBEKWE



**POSITION:** Forward HEIGHT: 6-2

WEIGHT: -

WNBA YEARS: Rookie

FROM: University of Arizona
BIRTHDATE: October 5, 1989
BIRTHPLACE: Carson, CA

**ACQUIRED:** Selected by Seattle in the second round

twenty-fourth pick overall) of the 201

WNBA Draf

# **COLLEGE:**

2010-11 Pac-10 Defensive Player of the Year..All-Pac-10...All-Pac-10 Defensive Team...2009-10 Pac-10 Media Defensive Player of the Year...All-Pac-10...2008-10 All-Pac-10 Defensive Team...2008-09 Associated Press All-America Honorable Mention...All-Pac-10, All-Pac-10 Defensive Team. 2007-08 Pac-10 All-Freshman Team.

COLLI	EGIAT	E CA	REER	STAT	ISTICS	3											
SEASON	TEAM	G	FGM	FGA	PCT	FTM	FTA	PCT	3PM	3PA	PCT	REB	AST	STL	BL	PTS	AVG
2007	08	24	104	220	.473	41	77	.532	0	3	.000	192	14	27	30	249	10.4
2008	09	29	173	377	.459	109	165	.661	1	4	.250	336	32	60	52	456	15.7
2009	10	31	167	354	.472	94	152	.618	6	17	.353	352	69	68	37	434	14.0
2010	11	31	178	373	.477	115	164	.701	28	65	.431	308	59	73	46	499	16.1
2 IATOT		115	622	1324	470	359	558	643	35	89	393	1188	174	228	165	1638	14.2

# 15 LAUREN JACKSON



**POSITION:** Forward/Cente

HEIGHT: 6-5
WEIGHT: 187
WNBA YEARS: 10
FROM: Australia
BIRTHDATE: May 11, 1981
BIRTHPLACE: Albury, Australia

**ACQUIRED:** Selected by Seattle in the first round (first

oick overall) of the 2001 WNBA Draft

#### 2010 WNBA REGULAR SEASON:

Averaged 20.5 ppg, 8.3 rpg, 1.2 apg and 31.0 mpg in 32 games...Picked up three Player of the Month and five Player of the Week honors in 2010...That ran her P.O.T.W. total throughout her career to 19, a league record...Second time in her career she's won five of those honors (2007)... Named to the WNBA All-Defensive Second Team...Named both the league and Finals top player...She's the fourth player to acquire both nods in a single season...Voted onto the WNBA team in the 2010 WNBA vs. USA Basketball: The Stars at the Sun but did not play due to injury... Scored a season-high 33 points on July 27th vs. Phoenix...Finished the season ranked 4th in scoring average...Finished the season ranked 7th in rebounds per game...Finished the season ranked 4th in free throw percentage...Finished the season ranked 5th in blocks per game...Led the team in scoring 19 times...Led the team in rebounds 19 times...Scored 30-plus points 5 times, 20-plus points 14 times and 10-plus points 30 times...



Pulled down 8 10-plus rebounds times...Posted 7 point/rebound double-doubles...Streak of seven straight games with 20-plus points snapped on July 25 vs Tulsa...Started in all 32 games played...

#### 2010 PLAYOFFS:

Averaged 21.6 ppg, 9.6 rpg, 1.1 apg and 36.1 mpg seven games...

#### WNBA CAREER:

Selected as the first overall pick by the Storm in the 2001 WNBA Draft...Eight-time WNBA All-Star (2001, 2002, 2003, 2005, 2006, 2007, 2009, and 2010)...2003, 2007, and 2010 WNBA MVP...2007 WNBA Defensive Player of the Year...Seven-time All WNBA First Team selection (2003, 2004, 2005, 2006, 2007, 2009, and 2010)...2001 WNBA Rookie of the Year Runner up...Member of the 2004 and 2010 WNBA champion Storm...Shares WNBA record for most points in a game (47 at Washington on 7/24/07) and minutes played in a game (55 vs. Washington on 7/3/01 - 4OT)...Currently ranked third in field goals made (2,003), third in free throws made (1, 335), third in free throw attempts (1,585), fifth in total rebounds (2,333), third in blocked shots (568), fourth in points (5,757) and fifth in scoring average (19.5) among career leaders... 2009: Averaged 19.4 ppg, 7.0 rpg, 0.8 apg and 32.4 mpg...Nominated by Storm fans to the Storm All-Decade Team as part of the Seattle Storm's 10th Anniversary...Voted as a starter to the WNBA All-Star Game...Named WNBA Western Conference Player of the Week for the week of June 15-21...Reached the 5,000 career point milestone Saturday, Aug. 15 in Atlanta - becoming the fourth player in the WNBA to reach the





5,000 career points milestone...Jackson played in a total of 259 games and was 28 years, 96 days old – the youngest WNBA player to reach 5,000 points in the shortest amount of time...Led the team in scoring 17 times...Led the team in rebounds 16 times...Scored 30-plus points twice, 20-plus points 13 times and 10-plus points 24 times...Pulled down 10-plus rebounds five times...Recorded four point/rebound doubledoubles...Started in all 26 games played...Missed the last six games of the regular season due to a stress fracture in her back.

2008: Averaged 20.2 ppg, 7.0 rpg, 1.2 apg, 1.5 spg, 1.6 bpg and 33.0 mpg in 21 games...Named to the All-WNBA Second Team...Finished second in the WNBA in free throw percentage...Missed five games to train with Australian National Team, then missed last eight games of regular season due to having arthroscopic surgery on her right ankle after the Olympics...Finished tenth in WNBA MVP voting...Scored 20-plus points nine times and 30-plus points three times...Finished first on team in scoring, rebounds and blocks per game...Recorded her only double-double of the season with 20 points and 14 rebounds vs. Phoenix on 6/11... Scored season-high 34

points on 15 for-22 shooting vs. Minnesota on 7/5...Blocked five shots vs. Los Angeles on 7/12...

2007: Averaged 23.8 ppg, 9.7 rpg, 1.3 apg, 1.0 spg, 2.0 bpg and 32.9 mpg...Led the league and posted career highs in scoring, rebounding and double-doubles...Named WNBA MVP for the second time in her career and earned WNBA Defensive Player of the Year honors for the first time...Ranked second in the WNBA in blocks, third in field goal percentage, fifth in free throw percentage and 13th in three-point percentage...Scored 30-plus points a WNBArecord nine times...Named Western Conference Player of the Week a WNBA record five times... Grabbed the 1,500th rebound of her career at Indiana on 6/13... Hit the 250th three-pointer of her career vs. Houston on 6/15...Made her sixth All-Star Game appearance on 7/15, tallying 14 points and five rebounds while shooting 4-of-7 from behind the arc...Matched the WNBA record with a career-high 47 points at Washington on 7/24...Scored her 4,000th career point vs. Indiana on 7/27, becoming the fastest (209 games) and youngest (26 years old) player in league history to reach the milestone...Blocked seven shots vs. Sacramento on 7/31, the high game in the league this season...Played just 14 minutes at Sacramento on 8/3 after suffering a groin strain in the first half, ending her streak of consecutive games scoring in double figures at

2007 Playoffs: Averaged 19.0 ppg, 11.5 rpg, 1.5 bpg and 34.0 mpg in two games...

2006: Averaged 19.5 ppg, 7.7 rpg, 1.6 apg, 1.7 bpg and 28.3 mpg in 30 games...Posted career highs in field goal percentage and free throw percentage...Finished first in the league in efficiency rating, third in blocks, fourth in scoring, fifth in rebounding and fifth in double-doubles...Scored a career-high and franchise-record 35 points at Phoenix on 5/25...Scored 19 points vs. Chicago on 6/7 to move past the 3,000-point mark for her career, becoming the youngest player (25 years, 27 days old) and the fastest player (162 career games) in league history to reach the milestone... Named to the WNBA's All-Decade Team on 6/13...Named Player of the Week for the seventh time in her career on 7/5...Made her fifth WNBA All-Star appearance on 7/12, scoring seven points to go along with four rebounds and a game-high four steals...2006 Playoffs: Averaged 18.0 ppg, 8.0 rpg, 2.3 bpg and 30.3 mpg in three games... 2005: Averaged 17.6 ppg, 9.2 rpg, 1.7 apg, 1.1 spg and 1.97 bpg in 34.6 mpg...Named to her fourth WNBA All-Star Team...Named to the





All-WNBA First Team for the third consecutive year... Started all 34 games...Led the WNBA in efficiency rating...Finished second in the league in scoring, second in rebounding, fourth in blocks and fifth in minutes...Co-led the WNBA with 12 double-doubles...Named WNBA Player of the Week on 6/6...Scored a season-high 31 points in a win over Sacramento on 7/3...Grabbed her 1.000th career rebound on 6/22 vs. Connecticut...Hit her 1,000th career field goal on 8/20 at Sacramento, becoming the youngest player in WNBA history to reach the milestone...Received the ESPY Award for "Best WNBA Player of 2004" on 7/17...2005 PLAYOFFS: Started all three playoff games and averaged 14.3 ppg, 8.0 rpg, 0.7 apg, 1.33 spg and 1.33 bpg in 34.0 mpg...

2004: Averaged 20.5 ppg, 6.6 rpg, 1.7 apg, 1.0 spg and 2.07 bpg in 34.5 mpg...Named to the All-WNBA First Team for her second straight year...Led the WNBA in scoring for the second consecutive year...Led the Storm in points, rebounds, three-point field-goal percentage and blocks...Finished 10th in the league in rebounding, third in blocks, third in three-point field-goal percentage, seventh in field-goal percentage and tied for third in minutes...Scored in double-figures



in all 31 games played to extend her streak to 84 consecutive games, the second-longest streak in WNBA history (92 - Cynthia Cooper)...Named WNBA Player of the Week two times (7/19 and 7/26)...Scored her 2,000th career point at Sacramento on 7/15 to become the youngest WNBA player ever to attain the milestone and the secondfastest to the feat at 109 games (90 - Cynthia Cooper)...Scored 20 or more points in a half in three games, including a team-record 23 points vs. Sacramento on 7/3...Missed three games (9/1-4) while on the injured list with a right mid-foot sprain (the Storm went 0-3 during her time on the injured list)...Received the ESPY Award for "Best WNBA Player of 2003" on 7/14...2004 PLAYOFFS: Started all eight playoff games and averaged 19.6 ppg, 7.5 rpg, 1.4 apg, 1.00 spg and 1.13 bpg in 35.9 mpa...

2003: Averaged 21.2 ppg, 9.3 rpg, 1.9 apg, 1.15 spg, 1.94 bpg and 33.6 mpg in 33 games... Named 2003 WNBA MVP, becoming the first international player and youngest ever to garner the league's highest honor...Selected to the All-WNBA First Team for the first time...Led the WNBA in scoring and finished fourth in rebounding, sixth in field-goal percentage (.483), third in blocks and 10th in minutes...Recorded the fifth 20-20 game in WNBA history on 7/31 vs. Charlotte, scoring 23 points and grabbing a careerhigh and team-record 20 rebounds...Became the youngest player in WNBA history to reach the 1,000-point mark for career scoring vs. Phoenix on 6/7...Selected to her third straight WNBA All-Star Game (first time as a starter)...Named WNBA Player of the Week a league-record-tying three times...Made a WNBA-record 17 field goals vs. Los Angeles on 8/6...Made a franchise-record and WNBA-season-high 14 free throws vs. San Antonio on 8/12...Recorded 13 double-doubles, including a WNBA-record-tying seven consecutive games with double-doubles (7/25-8/12)...

2002: Averaged 17.2 ppg, 6.8 rpg, 2.9 bpg, 1.1 spg, 1.5 apg and 31.5 mpg in 28 games...

Selected as a reserve for the Western Conference squad at the WNBA All-Star Game for the second straight season...Ranked third in the WNBA in blocks, fourth in scoring and tied for 12th in rebounding...Scored in double-figures in 27 games, including 20 consecutive games to end the regular season (6/26-8/13)...Blocked a career-high and franchise-record eight shots (third-most in WNBA history) vs. Utah on 8/11...Missed four games due to a sprained right ankle (5/30-6/6)...2002 PLAYOFFS: Averaged 11.5 ppg, 5.0 rpg, 1.5 apg, 3.0 bpg and 34.0 mpg in 2 games...



2001: Averaged 15.2 ppg, 6.7 rpg, 1.5 apg, 1.86 spg, 2.21 bpg and 34.5 mpg in 29 games...Led all WNBA rookies in scoring, rebounding, steals, blocks and minutes...Named as a reserve on the Western Conference team at the 2001 WNBA All-Star Game in Orlando where she scored 11 points, grabbed three rebounds, handed out one assist and recorded three steals...Finished second behind Portland's Jackie Stiles for the 2001 WNBA Rookie of the Year Award...Selected as a nominee for the 2001 Female Athlete of the Year Award at the 67th Annual Seattle Post Intelligencer Sports Stars Banquet... Scored a season-high 26 points at L.A. on 8/4...Missed three games due to injury (mild concussion on 6/28 and a sore right shoulder on 8/11 and 8/14)...

#### PERSONAL:

Full name is Lauren Elizabeth Jackson...Nicknames are "Loz," "Jacko" and "LJ"...Began playing basketball at age 4...Her father Gary and her mother Maree each played for Australia's national teams (Gary in 1975 and Maree from 1974 to 1982)...Won a gold medal with the Australian National Team at the 2006 FIBA World Championships in Brazil and silver medals at the 2000 Olympics in Sydney, the 2004 Olympics in Athens, the 2008 Olympics in Beijing and the 2002 FIBA World Championships in China... Wears jersey number 15 in honor of her mother (Maree also wore 15 in her playing days)...Has been featured in various national and international sports publications.

2010	SEASON HIGHS	CAF	REER HIGHS
Pts	33 vs Phoenix, July 27	47	at Washington, July 24, 2007
Rebs	18 vs. Phoenix, July 14	20	vs. Charlotte, June 19, 2003
Asts	3 at Washingon, August 15 (2x)	5	vs. Detroit, June 7, 2008 (4x)
Stls	4 at Phoenix, May 22	6	vs. Minnesota June 19, 2009
Blks	4 at Minnesota, July 17 (2x)	8	vs. Utah, August 11, 2002
Min	47 at Phoenix, July 14	55	vs. Washington, July 3, 2001

# WNBA CAREER STATISTICS

WINDA CAREED DI AVOCE CTATICTICO

	LG	TM	G	GS	Min	FG	FGA	PCT	3P	3PA	PCT	FT	FTA	PCT	OR	DR	REB	AS	PF	ST	TO.	BLK	PTS
2001	W	Sea	29	29	1001	149	406	.367	40	129	.310	104	143	.727	57	136	193	44	97	54	53	64	442
2002	W	Sea	28	28	882	186	462	.403	42	120	.350	68	90	.756	66	124	190	41	95	30	47	81	482
2003	W	Sea	33	33	1109	254	526	.483	39	123	.317	151	183	.825	82	225	307	62	106	38	69	64	698
2004	W	Sea	31	31	1070	220	460	.478	52	115	.452	142	175	.811	64	143	207	51	93	31	67	62	634
2005	W	Sea	34	34	1176	206	450	.458	34	118	.288	151	181	.834	96	217	313	57	100	36	59	67	597
2006	W	Sea	30	30	853	193	361	.535	29	77	.377	170	189	.899	70	160	230	48	90	24	40	51	585
2007	W	Sea	31	31	1020	258	497	.519	49	122	.402	174	197	.883	80	220	300	40	93	31	56	63	739
2008	W	Sea	21	21	694	149	330	.452	28	95	.295	99	106	.934	39	108	147	26	67	31	40	33	425
2009	W	Sea	26	26	843	168	363	.463	49	114	.430	114	143	.797	48	134	182	22	97	38	43	45	499
2010	W	Sea	32	32	993	220	476	.462	54	156	.346	162	178	.910	89	175	264	38	30	91	46	38	656
Totals			295	295	9,642	2,003	4,331	.462	416	1,169	.356	1,335	1,585	.842	691	1,642	2,333	429	343	929	520	568	5,757

VVI	IDA	<b>UA</b>	KEEK		AT U	LL 9	IAII	<b>311</b> 6	3													
	TM	G	GS	Min	FG	FGA	PCT	3P	3PA	PCT	FT	FTA	PCT	OR	DR	REB	AS	PF	ST	TO	BLK	PTS
2002	Sea	2	2	68	9	26	.346	0	6	.000	5	7	.714	5	5	10	3	9	3	4	6	23
2004	Sea	8	8	287	53	113	.469	16	22	.727	35	39	.897	20	40	60	11	23	8	16	9	157
2005	Sea	3	3	102	17	39	.436	4	13	.308	5	6	.833	4	20	24	2	11	4	8	4	43
2006	Sea	3	3	91	15	28	.536	2	7	.286	22	24	.917	4	20	24	2	8	2	5	7	54
2007	Sea	2	2	68	13	23	.565	3	10	.300	9	9	1.000	4	19	23	1	9	2	5	3	38
2010	SEA	7	7	253	47	101	.465	11	35	.314	46	55	.836	13	54	67	8	12	16	13	10	151
Totals		25	25	869	154	330	.467	36	93	.387	122	140	.871	50	158	208	27	31	76	51	39	466

# 20 CAMILLE LITTLE



POSITION: Forward HEIGHT: 6-2 WEIGHT: 180 WNBA YEARS: 4

FROM: North Carolina '06
BIRTHDATE: January 18, 1985
BIRTHPLACE: Winston-Salem, NC

**ACQUIRED:** Via trade with the Atlanta Dream on

round pick in 2009 WNBA Draft

#### 2010 WNBA REGULAR SEASON:

Averaged 10.1 ppg, 5.2 rpg, 1.4 apg and 24.6 mpg in 34 games...Scored a season-high 22 points on August 21 vs. Los Angeles...Finished the season ranked 10th in free throw percentage... Finished the season ranked 6th in steals per game...Led the team in scoring 1 time...Led the team in rebounds 2 times...Led the team in assists 1 time...Scored 10-plus points 20 times...Pulled down 10-plus rebounds 1 time... Posted 1 point/ rebound double-double...Reached 1,000 career points on August 7 vs. Tulsa...Started in all 34 games played.

#### 2010 PLAYOFFS:

Averaged 11.3 ppg, 6.9 rpg, 1.4 apg and 28.7 mpg in seven games...



#### WNBA CAREER:

2009: Averaged 10.0 ppg, 6.5 rpg, played in 34 games...Finished the season tied for eighth in the WNBA in total rebounds (222)...Led the team in scoring four times...Led the team in rebounds 14 times...Scored 10-plus points 17 times, including a season-high 20 points Aug 4 vs. Phoenix... Pulled down 10-plus rebounds five times...Recorded three double-doubles (points and rebounds)... Grabbed a career-high 15 rebounds vs. Atlanta Aug. 29...Played a career high 51 minutes July 22 vs. Los Angeles...Only Storm player to start in all 34 games. 2009 Playoffs: Averaged 7.7 ppg, 3.3 rpg, 1.0 apg and 34.0 mpg. 2008: Averaged 12.2 ppg, 5.6 rpg in 13 starts for the Storm after being traded from Atlanta on June 22...Stepped into the starting lineup when Lauren Jackson missed the final 13 games of the season...As a starter averaged 12.2 points and 5.6 rebounds on 52.9 percent shooting, helping the Storm survive without Jackson... 2007: Averaged 3.0 ppg, 4.5 rpg, and 20.9 mpg in her rookie season with the Silver Stars...Shot 41.2% from the field...Little first played under Storm Head Coach Brian Agler when he was

## **COLLEGE:**

WNBA's All-Rookie Team.

A four-time all-ACC selection, tallied more than 1,700 points, 800 rebounds, 250 assists and 250 steals during her collegiate career...As a senior, averaged 13.7 points and 5.9 rebounds per game along with totaling 99 steals to help guide the Tar Heels to the Final Four... Ranked among the top 20 all-time at UNC in scoring...Named an honorable mention All-American by the Associated Press following her junior year...Averaged

an assistant in San Antonio during her rookie season, which resulted in her being named to the

11.7 points and 5.5 rebound as a junior... As a sophomore, averaged 13.3 points and 8.0 rebounds in the ACC tournament, including a 23-point game against Duke in the finals... Named the 2004 ACC Rookie of the Year...Was the only freshman selected as a finalist for Kodak All-America honors...Became the first Tar Heel to be named first team All-ACC as a freshman...Started every game as a freshman, except Senior Day.



#### PERSONAL:

Full name is Marissa Camille Little...Parents are Robert and Elaine Little...Has a sister, Brandi...Father played for the Harlem Globetrotters...Named Associated Press North Carolina Player of the Year as a high school senior...Two-time North Carolina Gatorade Player of the Year as a prep athlete...Led her high school to a state championship with a 30-0 record in 2001...Member of the National Honor Society...Majored in communication studies.

#### 2010 SEASON HIGHS

2010	OLMOUIT	IIIuiio
Pts	22	vs. Los Angeles, August 21
Rebs	14	vs. Minnesota, August 17
Asts	4	at Phoenix, August 20 (2x)
Stls	5	vs. Los Angeles, June 11
Blks	3	at Phoenix May 22
Min	39	at Phoenix July 14

#### CAREER HIGHS

22	vs. Los Angeles, August 21, 2010
15	vs. Atlanta, August 29, 2009
4	at Phoenix, August 20, 2010 (4x)
5	vs. Los Angeles, June 11, 2010
3	at Phoenix May 22, 2010
51	vs. Los Anneles July 22, 2009

### WNBA CAREER STATISTICS

	LG	TM	G	GS	Min	FG	FGA	PCT	3P	3PA	PCT	FT	FTA	PCT	OR	DR	REB	AS	PF	ST	TO	BLK	PTS
2007	W	San	34	7	711	54	131	.412	3	11	.273	21	40	.525	57	95	152	23	70	30	40	11	132
2008	W	Atl	13	2	221	21	50	.420	4	10	.400	16	27	.593	18	22	40	9	34	10	18	7	62
	W	Sea	19	13	442	75	141	.532	5	15	.333	30	45	.667	29	54	83	27	52	18	42	6	185
2009	W	Sea	34	34	1044	124	263	.471	7	15	.33	30	45	.667	29	54	83	35	118	39	67	13	341
2010	W	Sea	34	34	838	128	256	.500	8	23	.348	81	114	.711	72	104	176	48	55	106	60	21	345
Totals			134	90	3,257	402	841	.478	27	86	.314	234	352	.665	251	422	673	142	152	380	227	58 1,0	65

#### WNBA CAREER PLAYOFF STATISTICS

	TM	G	GS	Min	FG	FGA	PCT	3P	3PA	PCT	FT	FTA	PCT	OR	DR	REB	AS	PF	ST	TO	BLK	PTS
2007	San	5	0	87	6	14	.429	0	0	.000	6	12	.500	4	7	11	4	10	2	4	6	18
2008	Sea	3	3	105	9	27	.333	2	4	.500	15	18	.833	4	6	10	1	9	3	10	0	35
2010	Sea	7	7	201	30	59	.508	1	5	.200	18	27	.667	17	31	48	10	8	21	13	2	79
Totals		18	13	494	55	125	.440	4	15	.267	41	59	.695	26	53	79	18	15	54	31	10	155





# 50 JACINTA MONROE



POSITION: Forward HEIGHT: 6-5
WEIGHT: 162
WNBA YEARS: 1

**FROM:** Florida State '10 **BIRTHDATE:** September 4, 1988

**BIRTHPLACE: -**

**ACQUIRED:** Traded from the Washington Mystics

April 29, 2011, along with Katie Smith, in exchange for Jasmine Thomas and a 2012

tirst-round pick

#### 2010 WNBA REGULAR SEASON:

Averaged 2.1 ppg, 0.9 rpg and 6.9 mpg in 17 games...Did not play in 14 games due to an injured left hand.

#### 2010 PLAYOFFS:

Averaged 0.0 ppg, 0.5 rpg, 0.0 apg and 2.5 mpg in 2 games.

#### **COLLEGE:**

2009-10: Most blocks in a career at FSU – 301...6th player in ACC history with 300-plus blocks...played the most games in FSU history (136)...4th leading scorer and rebounder (1,518 points, 913 rebounds) in FSU history...holds the fifth-highest field goal percentage (53.2)...68 blocks this season ranks fourth in single-season totals

2008-09: Played in all 34 games and started all but one of them as a junior... named to the 2009 All-ACC Second Team, as well as 2009 All-ACC Defensive Team... averaged a team-high 13.1 points and 7.4 rebounds per game... set the single-season record for blooks in a season... by getting two blocks against Miami on Feb. 22, she broke the FSU career record of 209 set by Brooke Wyckoff as she now has 222 career blocks... combined for 14 points in the two NCAA Tournament games... scored 10 points while going 6-for-6 from FT line and grabbed six rebounds in the ACC Tournament win against Boston College... gained her eighth double-double of the season, and 16th of her career, with 21 points and 10 rebounds at Wake Forest... scored a team-high 16 points at home against the Hurricanes... scored a careerhigh 24 points and grabbed a team-high nine rebounds in the win at Clemson... named ACC Player of the Week for the week ending Jan. 18... scored in double figures in 25 games, including

20 or more points in four games... led the team in scoring 13 times and in rebounding 20 times... tied a career high with three steals in the win against No. 8 UNC... had a historic performance against Georgia Tech when she achieved a new school record with nine blocks to go along with 15 points and 10 rebounds.... had a 14-point, nine-rebound performance in the loss to No. 8 Maryland... registered 17 points and eight rebounds in the win against No. 3 Duke... scored 10 points and got 11 rebounds at No. 14 UVA... finished with 14 points and a season-high 15 rebounds in the win at NC State... recorded 15 points on 75 percent shooting and snagged nine rebounds in the win over No. 3 Texas A&M... shot 70 percent from the field on her way to 17 points in the UCF win... scored a team-high 14 points off the bench in the Northern Colorado game.

2007-08: Tied a school record by shooting a perfect 9-of-9 from the field against FGCU... has been perfect from the floor in four games this year... fell one blocked shot short of tying the single-game school record with seven swats against Alabama State (12/16)... 23rd in the country at 2.4 blocks per game... had 78 blocks, which is second on the FSU single-season chart... second in school history at 141 blocks... tied a career-high with 23 points in the season-opener at Florida Gulf Coast (11/9)... recorded her first double-double of the season - the sixth of her career - with 13 points and 10 rebounds against North Florida (11/11)... second double-double was 11 points and 10 rebounds at Clemson (1/20)... recorded her first postseason double-double with 14 points and 13 rebounds in the second round against Oklahoma State (3/24/08)... put back the game winner at the buzzer against Samford (12/27)... also scored 17 points and grabbed nine boards... scored 21 point - including a season-best 7-of-9 at the free throw line - grabbed eight rebounds and had four blocks

at Miami (1/24)... had 15 points and eight rebounds in the victory against Virginia Tech (1/6)... notched 12 points, five boards and had two steals vs. Wake Forest (1/17)... recorded 15 points, nine rebounds and four blocks against Virginia (1/26)... scored 10 points with seven rebounds and two blocks and steals against Wake Forest in the the ACC Tournament (3/6)... reached double figures in 18 of 33 games... grabbed five or more rebounds in 24 games... swatted two or more shots in 23 contests. 2006-07: Named to the ACC All-Freshman Team... three-time ACC Rookie of the Week honoree... led the team with 63 blocks, which is the third-highest single-season total in school history... cracked the single-season top 10 list with a .539 (111-of-206) shooting percentage... among the league leaders for blocks (4th - 1.85), field goal percentage (6th - .539) and rebounding (20th - 6.0)... her 1.85 blocks per game was tops by an ACC rookie and the sixth in the country within the freshmen ranks... also on the ACC rookie charts for points (third), rebounding (third) and field goal percentage (second)... fourth during conference games at 1.86 bpg, and seventh with a .500 field goal percentage... averaged 8.1 points and was second on the team at 6.0 rebounds... played in all 34 games and started 14 games, including 10 ACC... had a career-high five blocks in the win over Old Dominion (3/17) in the NCAA Tournament which is the most by a Seminole in an NCAA Tournament game... produced one of the best debuts in school history with 23 points on 10-of-13 shooting and 21 rebounds - the highest single-game total in the ACC- against UAB (11/12)... had five double-doubles, including 16 points and 10 rebounds vs. Wake Forest (3/1) in the ACC Tournament... scored in double figures 14 times and led the team in scoring twice, including 15 points vs. LSU in the Sweet Sixteen (3/24)... led the team in rebounding

#### PERSONAL:

Born September 4, 1988... Majored in undergraduate studies.

#### WNBA CAREER STATISTICS

	LG	TM	G	GS	Min	FG	FGA	PCT	3P	3PA	PCT	FT	FTA	PCT OR	DR	REB	AS	PF	ST	TO	BLK	PTS
	W	WAS	17	0	117	15	31.	484	0	1	.000	6	12	.500 4	12	16	3	20	5	6	8	36
Totals			17	0	117	15	31	.484	0	1	.000	6	12	.500 4	12	16	3	20	5	6	8	36

#### WNBA CAREER PLAYOFF STATISTICS

Lta	IIVI	u	uə	IVIIII	ru	rua	PUI	3P	JPA	PUI	rı .	FIA	PUI	UK	UK	KED	H9	PF	91	10	DLK	P19
W	WAS	2	0	5	0	0		0	0		0	0		0	1	1	0	1	1	0	0	0
Totals		2	0	5	0	0		0	0		0	0		0	1	1	0	1	1	0	0	0

# 43 ASHLEY ROBINSON



**POSITION:** HEIGHT: WEIGHT: WNBA YEARS: 7

BIRTHDATE: **BIRTHPLACE:** 

ACOUIRED:

### 2010 WNBA REGULAR SEASON:

Averaged 1.4 ppg, 1.9 rpg, .5 apg and 8.2 mpg in 30 games...Scored a season-high 10 points on August 7 vs. Tulsa...Led the team in rebounds 2 times...Scored 10-plus points 1 time... Pulled down a season-high seven rebounds in a season-high 14 minutes on August 1 at Minnesota...Tied her career high with 10 points on August 7 vs. Tulsa.

#### 2010 PLAYOFFS:

Averaged 0 ppg, .8 rpg, .3 apg and 1.8 mpg in four games...

#### WNBA CAREER:

Acquired by the Chicago Sky in the 2005 WNBA Expansion Draft...Selected by the Mercury in the second round (14th overall pick) of the 2004 WNBA Draft...

2009: Averaged 0.5 PPG, 0.9 RPG and 6.4 MPG in 26 games...blocked at least one shot in all five September games, averaging 1.6 per game... Started in the last two games of the season. 2009 Playoffs: Averaged 6.0 mpg in three games against the Los Angeles Sparks.

2008: Averaged 0.9 ppg, 2.2 rpg and 10.0 mpg in 33 games for the Storm...Scored season-high 5 points and grabbed season-high 6 rebounds vs. Atlanta on 9/12...Played season-high 27 minutes vs. Los Angeles on 9/14...2008 Playoffs: Averaged 2.3 ppg, 4.0 rpg and 15.3 mpg in three games.

2007: Appeared in 33 games for the Storm and was in the starting lineup five times...Ranked third on the team with 25 total blocks...Grabbed 10plus rebounds twice and led the team in rebounding three times... Averaged 8.8 rpg over the final six games of the season...Grabbed a career-high-tying 13 rebounds at Detroit on 8/9...

2006: Averaged 1.4 ppg, 2.7 rpg and 11.1 mpg in 29 games split between Chicago and Seattle... Traded to Seattle on 6/29...Appeared in 17 games for the Storm, averaging 1.2 ppg, 2.6 rpg and 11.6 mpg...Led the Storm in rebounding twice...Made her Storm debut vs. Minnesota on 7/1, grabbing two rebounds in four minutes of action...Scored her first points in a Storm uniform vs. New York on 7/14...Grabbed a career-high 13 rebounds vs. Detroit on 7/28...2006 Playoffs: Logged six minutes in two games for the Storm...





2005: Averaged 3.0 ppg, 3.5 rpg, 1.0 bpg and 19.4 mpg... Was the only Mercury player to appear in all 34 games...Blocked a careerhigh five shots and grabbed a then-career-high nine rebounds at Houston on 6/4...Scored a career-high 10 points on 5/24 at

2004: Averaged 0.9 ppg, 0.7 rpg and 6.8 mpg...Began the season on the injured list and appeared in just 19 games...Finished the season ranked third in the WNBA in blocks per 40 minutes (3.1) and ninth in steals per 40 minutes (2.46)...Played a season-high 17 minutes and had two steals on 7/7 at Los Angeles.

#### **COLLEGE:**

2003-04: Started all 35 games for the Lady Vols... Finished the season ranked third in the SEC in blocks per game (2.0)...Averaged 8.1 ppg, 6.4 rpg and 2.0 bpg...2002-03: Led the Lady Vols in blocks with 63 on the season... Averaged 5.8 ppg, 5.4 rpg and 1.7 bpg...2001-02: Averaged 4.7 ppg and 2.6 rpg... Underwent ACL surgery prior to the season...2000-01: Named to the SEC All-Freshman Team...Averaged 8.9 ppg, 5.3 rpg and 1.5 bpg.

#### PERSONAL:

Enjoys reading, watching TV and completing crossword puzzles... Wants to become a professional makeup artist once her playing days are over... Has been an active member of the community, especially with Race for the Cure and other breast cancer initiatives...Earned a degree in public relations with a minor in business for the University of Tennessee...If given the opportunity to have dinner with anyone she would choose Oprah Winfrey... Drives a 2005 Mustang...Lists her favorite book as "Change the Way you See Everything: Through Asset Based Thinking" by Kathryn D. Cramer and Hank Wasiak...Hired as the ambassador for the team's 2007 "Stormin' the Sound" off-season community initiative, where she participated in events with Sonics All-Star Ray Allen and Legend Spencer Haywood.



#### 2010 SEVEUN MICHE

2010	OLNOU	it illulio	UNI
Pts	10	vs. Tulsa, August 7	10
Rebs	7	at Connecticut, August 13 (2x)	13
Asts	2	vs. Los Angeles, August 21 (4x)	4
Stls	1	vs. Los Angeles, August 21 (4x)	3
Blks	3	at Washington, August 15 (3x)	5
Min	32	at Connecticut, August 13	35

1	GAN	KEEK HIGHS
sa, August 7	10	vs. Tulsa, August 7, 2010
necticut, August 13 (2x)	13	at Detroit, August 9, 2007 (2x)
Angeles, August 21 (4x)	4	vs. Minnesota, August 21, 2005
Angeles, August 21 (4x)	3	at Washington, July 24, 2007 (2x)
shington, August 15 (3x)	5	at Houston, June 4, 2005
necticut, August 13	35	vs. Sacramento, May 21, 2005

# WNBA CAREER STATISTICS

	LG	TM	G	GS	Min	FG	FGA	PCT	3P	3PA	PCT	FT	FTA	PCT	OR	DR	REB	AS	PF	ST	TO.	BLK	PTS
2004	W	Pho	19	0	130	7	14	.500	0	1	.000	3	7	.429	4	9	13	2	22	8	4	10	17
2005	W	Pho	34	15	658	42	129	.326	0	1	.000	19	38	.500	48	70	118	31	108	20	38	34	103
2006	W	Chi/Sea	a 29	5	324	18	54	.333	1	2	.500	5	16	.313	34	44	78	13	53	8	22	16	42
2007	W	Sea	33	5	409	22	63	.349	0	1	.000	4	15	.267	30	70	100	14	57	16	26	25	48
2008	W	Sea	33	1	329	13	43	.302	0	0		3	10	.300	29	43	72	12	62	12	28	20	29
2009	W	Sea	26	2	167	5	25	.200	0	1		2	4	.500	5	19	24	2	31	2	10	13	12
2010	W	Sea	30	0	245	19	46	.413	0	0		3	9	.333	16	41	57	15	4	40	17	21	41
Totals			204	28	2,279	126	374	.337	1	6	.167	39	99	.394	166	296	462	89	70	373	145	139	292

#### WNBA CAREER PLAYOFF STATISTICS

	TM	G	GS	Min	FG	FGA	PCT	3P	3PA	PCT	FT	FTA	PCT	OR	DR	REB	AS	PF	ST	TO	BLK	PTS
2006	Sea	2	0	5	0	0	.000	0	0	.000	0	2	.000	0	0	0	0	3	0	0	0	0
2007	Sea	2	2	52	4	11	.364	0	0	.000	0	0	.000	4	12	16	6	4	2	3	5	8
2008	Sea	3	1	46	3	6	.500	0	0	.000	1	2	.500	5	7	12	2	9	1	2	2	7
2009	Sea	3	0	18	0	2	.000	0	0	.000	0	0	.000	1	0	1	0	2	0	1	1	0
2010	Sea	4	0	7	0	1	.000	0	0	.000	0	0	.000	1	2	3	1	0	1	1	0	0
Totals		14	3	128	7	20	.350	0	0	.000	1	4	.250	11	21	32	9	3	19	7	8	15

# 14 KATIE SMITH



POSITION: Guard HEIGHT: 5-11 WEIGHT: 175 WNBA YEARS: 12

FROM: Ohio State '96
BIRTHDATE: June 4, 1974
BIRTHPLACE: Lancaster, Ohio

**ACQUIRED:** Traded from the Washington Mystics on

April 29, 2011, along with Jacinta Monroe in exchange for Jasmine Thomas and a

2012 first-round picl

#### 2010 WNBA REGULAR SEASON:

9.5 ppg, 2.1 rpg, 2.6 apg & 30.8 mpg...
Hit the game winning three-pointer with 43.5 seconds left vs. Connecticut on 8/10...Played a season high 32 minutes vs. Connecticut on 8/8...
Scored a season high 25 points including 5-for-10 from three point range and 8-for-8 from the free throw line vs. Indiana on 6/29...Reached her 1,000th career assist vs. Chicago on 6/25...
Finished the season with a .362 three-point shot percentage...

#### 2010 PLAYOFFS:

Averaged 7.0 ppg, 4.0 rpg, 1.0 apg and 27.5 mpg in two games...

#### WNBA CAREER:

2009: Averaged 13.7 ppg, 2.3 rpg, 2.8 apg and 33.1 mpg in 27 games...shot 91.8% from the free throw line (ranks second in the league)...scored a season high 31 points against the San Antonio Silver Stars (8/23)...ranks 15th in the league in points per game (13.7)...ranks 8th in the league in three-point field goals made (57.0)...scored a season-high of six three-point goals made against the San Antonio Silver Stars (8/23)

2008: Averaged 14.7 ppg, 2.8 rpg, 4.0 apg, and 33.9 mpg in 34 games... Dished out a career-high 137 assists...Made her 600th WNBA three-pointer vs. Houston (5/17)...Hit the 10,000-minute mark of her career vs. Houston (5/17)...Scored 33 points, the most she'd scored in a Shock uniform vs. Seattle (6/4)...Selected to the 2008 US Olympic team where she won her third consecutive gold medal...Dished her 800th assist at Atlanta (6/22) becoming only the second woman

to join the 4,000-point/800-assist club...Moved into 10th place on the WNBA's All-Time Assists list when she assisted on three shots at Chicago (6/28)...Tied the franchise high for three pointers made in a game with seven vs. Washington (7/11)... Pulled down her 1,000th-career rebound vs. New York (8/29)...Scored her 5,000th career point while playing a season-high tying 43 minutes at Chicago (8/31), she is the third WNBA player to score 5,000 points and the second WNBA player to 5,000 points, 1,000 rebounds and 800 assists (behind Lisa Leslie)...Awarded Player of the Week honors for the week ending 6/8...Named the 2008 USA Basketball Female Athlete of the Year. 2008 Playoffs: Won her second WNBA Championship with the Detroit Shock and was

named Finals MVP...Started all nine games and

averaged 15.3 points, 4.0 rebounds and 2.4 as-

sists in 34.3 minutes per game...Led the Shock in the Finals scoring 21.7 points per game...Pulled down her 100th career rebound while setting a career playoff high in rebounds (9) and points scored (25) at San Antonio (10/1)... Dished out her 100th career assist vs. New York (9/29)...Scored her 400th career playoff point at New York (9/26).

2008 PLAYOFFS: Averaged 15.3 ppg, 4.0 rpg, 2.4 apg and 34.3 mpg in 9 games...

2007: Averaged 13.2 ppg, 3.8 rpg, 3.6 apg, and 34.3 mpg in 34 games... Recorded the first point-assist double-double of her career with 10 pts and 10 assists vs. Connecticut on 6/15... Scored her 6,000th career point (ABL/WNBA) at Minnesota on 8/16... Led or tied for the team lead in scoring on eight occasions, in rebounding four occasions, and in assists 14 times...Handed out the 700th assist of her career...Scored her 4500th WNBA point. 2007 Playoffs: Finished second on the team in scoring with 12.2 ppg...Set career postseason highs in both minutes played (44; Aug.



28 vs. NY) and free throws made (12; Sept. 5 vs. Pho).

2007 PLAYOFFS: Averaged 12.2 ppg, 3.2 rpg, 3.6 apg and 35.7 mpg in 11 games...

2006: Averaged 11.7 ppg, 2.7 rpg, 3.3 apg, and 33.4 mpg in 34 games... Set a Shock franchise record for most three-point field goals made (55) and attempted (155) in a season... Established a career-high in assists per game with 3.3... Led or tied for the team lead in scoring on six occasions, in rebounding once and in assists 12 times. 2006 Playoffs: Led the Shock in assists (40), three pointers made (20) and three pointers attempted (50) while finishing second on the team in scoring (14.7).

2006 PLAYOFFS: Averaged 14.7 ppg, 3.0 rpg, 4.0 apg and 36.8 mpg in 10 games...

2005: Averaged 13.3 ppg, 2.4 rpg, 2.7 apg, and 33.3 mpg in 23 games with Minnesota... Averaged 9.5 ppg, 2.2 rpg, 2.0 apg, and 30.3 mpg in 13 games with Detroit... Led or tied for the team lead in scoring on 14 occasions (three times with the Shock) and in assists on eight occasions (three times with the Shock) ... Due to her being traded from the Lynx to the Shock, Smith played in a total of 36 games (23 for Minnesota, 13 for Detroit) which set a WNBA season record for games played. 2005 Playoffs: Finished second on the team in scoring (10.5) ... Scored 13 points in Detroit's game one loss to Connecticut.

2005 PLAYOFFS: Averaged 10.5 ppg, 3.0 rpg, .5 apg and 33.5 mpg in 2 games...

2004: Averaged 18.8 ppg, 3.7 rpg, 2.3 apg, and 34.8 mpg in 23 games... Would have ranked third in the league scoring, but she did not play in enough games to qualify for the WNBA's leader board ... Ranked fifth in made three-pointers (60) and third in minutes per game (34.8) ... Led or tied for the team lead in scoring on 17 occasions in assist on four occasions and in rebounding once. 2004 Playoffs: Missed the entire postseason after tearing the meniscus in her right knee during the Olympic Games in Athens, Greece.

2003: Averaged 18.2 ppg, 4.1 rpg, 2.5 apg, and 34.9 mpg in 34 games... Finished fifth in the league in scoring (18.2), third in made field goals (208), fifth in field goal attempts (455), first in made three-pointers (78), second in three-point field goal attempts (200), seventh in made free throws (126), seventh in free-throw percentage (.881), and sixth in minutes per game (34.9) ... Led or tied for the team lead in scoring on 22 occasions, in assists and rebounding on four occasions each. 2003 Playoffs: Led Minnesota in scoring (17.3) and was second in assists (3.0) against Los Angeles in the first round a three game series defeat ... Scored a game-high 23-point in the Lynx' Game 1 win over the Sparks ... Her 18 points in Game 2 also were a team high.

2003 PLAYOFFS: Averaged 17.3 ppg, 4.3 rpg, 3.0 apg and 40.0 mpg in 3 games...

2002: Averaged 16.5 ppg, 3.0 rpg, 2.5 apg, and 36.7 mpg in 31 games... Finished eighth in the WNBA in scoring, 10th in field goal attempts (401), fifth in made three-pointers (62), third in three-point field goal attempts (188), seventh in made free throws (126), ninth in free throw attempts (153), and first in minutes played (36.7)... Led the Lynx in minutes played, field goals (162), field goal attempts (401)... Made at least one three-pointer in 28 of 31 games... Led or tied for the team lead in scoring in 18 occasions, in assists on eight occasions and in rebounds one time.

2001: Averaged 23.1 ppg, 3.8 rpg, 2.2 apg, and 38.6 mpg in 32 games... Set WNBA records for free throws made (246) and attempted (275) ... Established what were then WNBA single-season records for scoring average (23.1) and points (739), and three-point field goal attempts (240) ... Set what was then the league single-game mark for points scored (46) at Los Angeles on July 8 (OT) ... Led the WNBA in scoring, made three-pointers (85), three-point field goal attempts, free throws made and attempted ... Finished fourth in the league in made field goals (204) and second in field goal attempts (519) ... Led or tied for the team lead in scoring on 25 occasions.

2000: Averaged 20.2 ppg, 2.9 rpg, 2.8 apg, and 37.3 mpg in 32 games... Set what was then a WNBA single-season record with 88 made three pointers . . . Led the WNBA in three-pointers made and attempted (232) and in minutes played (37.3) . . . Finished second in the league in scoring (20.2), fifth in made field goals (203), third in field goal attempts (482), third in made free throws (152), fourth in free throw attempts (175), ninth in free throw percentage (.869) and 19th in assists (2.8) . . . Connected on at least one three-pointer in 31 of 32 games (0-6 vs. Phoenix on June 20) . . . Scored 30 or more points on three occasions, 20 or more points on 18 occasions and in double-figures 31 times . . . Led or tied for the team lead in scoring on 16 occasions, in assists on 10 occasions and in rebounds once.

1999: Averaged 11.7 ppg, 2.9 rpg, 2.0 apg, and 32.4 mpg in 30 games... Finished sixth in the WNBA in made three-pointers and eighth in three-point field goal attempts (136)... Led or tied for the team lead in scoring on six occasions, assists on three occasions, and in rebounding twice.

#### **COLLEGE:**

Finished her Ohio State career as the leading scorer in Big Ten women's basketball history (2,598 points / 20.8 ppg) . . . Named a Kodak First Team All-American in 1993 and 1996 . . . Three-time All-Big Ten First Team selection (1994, '95, '96) . . . Averaged 22.4 ppg as a senior . . . Named the 1996 Big Ten Player of the Year and 1996 GTE Co-Academic All-American of the Year . . . Named AP All-America Second Team . . . As a junior, named All-America First Team member by the USBWAA . . . Recorded 22.0 ppg and a career-high 6.1 rpg as a sophomore . . . Led the Buckeyes to a runner-up finish in the NCAA Tournament as a freshman, scoring 28 points in the championship game loss to Texas Tech . . . Named Big Ten Freshman of the Year and National Freshman of the Year by Sports Illustrated.



#### PERSONAL:

Full name is Katherine May Smith . . . Lists her parents and her late grandmother as her most admired people . . . Has two brothers, Tom and John . . . Graduated from Ohio State with a degree in zoology...

received her bachelors of arts in Life and Human Sciences in the fall of '08...Served as the spokesperson for United Way Race Relations Department in Ohio (1995-1997)... Enjoys playing pool and cooking... Took tap and ballet lessons as a youth... On Jan. 21, 2001, became the first female athlete in the history of Ohio State to have her number retired... Enshrined into the Women's "O" Hall of Fame at Ohio State on Oct. 20, 2001... Named the Ohio State female athlete of the century by the Columbus Touchdown Club in January 2002... Served as an Olympic torchbearer in Columbus, Ohio for the 2002 Salt Lake Games on Jan. 2, 2002.



## WNBA CAREER STATISTICS

	LG	TM	G	GS	Min	FG	FGA	PCT	3P	3PA	PCT	FT	FTA	PCT	OR	DR	REB	AS	PF	ST	TO	BLK	PTS
1999	W	min	30	29	971	113	292	.387	52	136	.382	72	94	.766	42	46	88	60	106	19	10	350	
2000	W	min	32	32	1193	203	482	.421	88	232	.379	152	175	.869	20	65	93	90	71	44	76	7	646
2001	W	min	32	32	1234	204	519	.393	85	240	.354	246	275	.895	40	82	122	70	94	23	87	5	739
2002	W	min	31	31	1138	162	401	.404	62	188	.330	126	153	.824	24	68	92	79	87	32	70	7	512
2003	W	min	34	34	1185	208	455	.457	78	200	.390	126	143	.881	40	98	138	84	112	25	67	6	620
2004	W	min	23	23	800	137	318	.431	60	139	.432	98	109	.899	17	67	84	52	63	23	51	6	432
2005	W	min	23	23	766	100	261	.383	35	104	.337	71	90	.789	12	43	55	61	46	25	54	2	306
2005	W	min	13	9	394	40	107	.374	18	55	.327	26	34	.765	11	17	28	26	27	5	17	3	124
2006	W	min	34	34	1140	123	302	.407	59	161	.366	93	102	.912	19	73	92	112	78	25	65	4	398
2007	W	det	34	34	1166	128	355	.361	61	196	.311	133	157	.847	18	110	128	124	81	42	59	3	450
2008	W	det	34	34	1152	157	410	.383	76	211	.360	110	124	.887	10	84	94	137	70	32	80	3	500
2009	W	det	27	27	894	128	294	.435	57	132	.432	56	61	.918	13	50	63	76	69	21	62	2	369
2010	W	was	33	33	1016	109	276	.395	54	149	.362	42	55	.764	13	5	70	85	94	24	53	5	314
Totals			380	375	13,039	1,812	4,472	.405	785	2,143	.366	1,351	1,572	.859	28	860	1147	1056	998	340	796	63	5760

#### WNRA CAREER PLAYNEE STATISTICS

		Un			.A. U				•														
	LG	TM	G	GS	Min	FG	FGA	PCT	3P	3PA	PCT	FT	FTA	PCT	OR	DR	REB	AS	PF	ST	TO	BLK	PTS
2003	W	Min	3	3	120	18	42	.429	5	14	.357	11	12	.917	3	10	13	9	11	1	0	8	52
2005	W	Det	2	2	67	7	26	.269	2	10	.200	5	5	1.000	2	4	6	1	2	5	2	0	21
2006	W	Det	10	10	371	51	117	.436	20	50	.400	25	34	.735	7	18	25	40	29	5	24	0	147
2007	W	Det	11	11	393	45	132	.341	25	73	.342	19	25	.760	7	28	35	40	32	8	25	2	134
2008	W	Det	9	9	309	48	117	.410	17	48	.365	25	33	.758	4	32	36	22	21	4	16	1	138
2010	W	Was	2	2	55	4	12	.333	1	7	.143	5	6	.833	2	6	8	2	7	1	3	0	14
Totals			37	37	1,315	173	446	.388	70	202	.347	90	115	.783	25	98	123	114	105	21	78	3	506

# 12 BELINDA SNELL



POSITION: Guard HEIGHT: 5-11 WEIGHT: 165 WNBA YEARS: 5 FROM: Austra

**BIRTHDATE:** January 10, 1981 **BIRTHPLACE:** Mirboo North, Aus

**ACOUIRED:** Signed as a free agent on

February 9, 2011

#### WNBA CAREER:

The Storm signed Belinda Snell as a free agent on Feb. 9, 2011...Has won silver medals with the Australian National Team in the 2004 and 2008 Olympics and was a starter when the Opals won the 2006 FIBA World Championship...A two-time Australian Olympic silver medalist...Member of the 2007 Phoenix Mercury WNBA Championship squad.

2010: Played in two games for San Antonio, starting in one.

2009: Played in 30 games for San Antonio, starting in six...Averaged a career-high 6.2 points and 2.3 rebounds in 18.4 minutes per game...Set a career-high with 21 points and four steals to go with her four rebounds and two assists at home against Phoenix on June 23...Scored 14 points and collected three rebounds at home against Washington on June 30...Scored 13 points and collected three rebounds in 25 minutes on Aug. 23 in Detroit...

2009 Playoffs: Played in one game for the Silver Stars and recorded two rebounds and one assist in seven minutes.

2007: Appeared in 30 games for the Phoenix Mercury, making two starts... Averaged 11.4 minutes, 3.6 points, 1.5 rebounds and 1.5 assists per game... Shot a career-best 32.9 percent from 3-point range... Scored in double figures three times... Scored a career-high 17 points in her first career start on June 24 vs. Houston... Led the team in steals once...Played in eight playoff games, averaging 1.6 points and 1.1 rebounds per game...

2006: Appeared in 30 games for the Mercury...

averaged 3.3 points, 1.3 rebounds and 0.6 assists per game...

2005: Appeared in 20 games, averaging 3.3 points, 1.8 rebounds and 0.9 assists per game...

### INTERNATIONAL EXPERIENCE:

Named a 2010 Opals Squad Member...2009-10: Spent the offseason with Ros Casares (Valencia, Spain)...Helped her team win the Spain league title by averaging 10.0 points, 3.6 rebounds, 2.6 assists, 1.6 steals and 25.6 minutes per game... Ros Casares finished the season with a 29-1 record...2008-09: Played for Dynamo Moscow (Moscow, Russia) where she averaged 13.5 points, 5.9 rebounds and 4.6 assists per game in EuroCup play during the 2008-09 season...2007-08: Played with Bourges in France...Helped her team fi nish fourth in the FIBA EuroLeague Women...Averaged 13.8 points, 3.7 assists, 1.3 steals and 30.3 minutes per game in 16 games played...Also was a member of the Opals and helped the Australians earn a silver medal in the 2008 Olympics in Beijing, China... Averaged 11.4 points, 5.9 rebounds and 2.3 assists per game in eight Olympic games played...Best game shooting percentage-wise was against the Czech Republic in the semifi nal game, when she shot 57.1% (4-of-7) from the fi eld, 75.0% (3-of-4) from behind the arc and 100% (4-of-4) from the charity stripe...Also recorded a 2008 Olympics personal best three steals and tied her highest rebound tally of nine...2006-07: La Spezia (Italy)...A 2007 Opals squad member...2005-06: Played with the Sydney Uni Flames in Australia...Won a gold medal in the 2006 FIBA World Championship,

held in Brazil...Played in eight games in the World Championships, averaging 11.1 points, 3.3 rebounds, 1.9 assists and 1.4 steals per game...Also won a gold medal in the Commonwealth Games, held in Melbourne, Australia...Averaged 5.1 points, 4.4 rebounds and 1.0 assists per games in the Commonwealth Games...2004-05: A 2005 Opals squad member...2005 WNBL Grand Finalist with Sydney Uni... Captain of Sydney Uni...Set Flames record for most points in a game (54)...Named a WNBL All-Star 5, a WNBL Top Scorer and a WNBL Ambassador...2003-04: Won a silver medal in the 2004 Olympic Games in Athens...Named a 2004 WNBL All-Star five... Finished as a WNBL Grand Finalist with Sydney Uni...2002-03: 2003 FIBA Oceania Championship and European tour...2003 WNBL Grand Finalist with Sydney Flames...2001-2002: 2002 Japanese Tour...2002 WNBL Grand Finalist with Sydney Flames...2000-01: Made her Opals debut at East Asian Games...Won WNBL Championship with Sydney Flames...Named a WNBL All-Star 5...1999-00: Won an AlS scholarship and was named co-captain of team...Won WNBL Championship with AlS in 1998-99 season.

#### PERSONAL:

Born Jan. 10, 1981... Member of the Australian National Team... Gold medalist (2006 World Championships) and silver medalist (2004 Athens Olympics and 2008 Beijing Olympics)... All-star in Australian professional league, WNBL.

## **WNBA CAREER STATISTICS**

	LG	TM	G	GS	Min	FG	FGA	PCT	3P	3PA	PCT	FT	FTA	PCT	OR	DR	REB	AS	PF	ST	TO	BLK	PTS
2005	W	Pho	20	0	226	19	55	.345	11	37	.297	16	18	.889	19	17	36	18	7	31	11	1	65
2006	W	Pho	30	0	258	35	90	.389	20	63	.317	10	10	1.000	11	28	39	19	15	28	17	3100	
2007	W	Pho	30	2	343	37	106	.349	26	79	.329	7	11	.636	12	34	46	44	20	31	18	4	107
2009	W	San	30	6	553	61	182	.335	42	137	.307	23	29	.793	21	49	70	37	27	50	29	3	187
2010	W	San	2	1	38	3	9	.333	1	5	.200	2	2	1.000	1	3	4	5	0	0	2	0	9
Totals			112	9	1,418	155	442	.351	100	321	.312	58	70	.829	64	131	195	123	69	140	77	11	468

## WNBA CAREER PLAYOFF STATISTICS

	TM	G	GS	Min	FG	FGA	PCT	3P	3PA	PCT	FT	FTA	PCT	OR	DR	REB	AS	PF	ST	TO	BLK	PTS
2007	Pho	8	0	52	4	23	.174	4	18	.222	1	2	.500	6	3	9	7	1	9	2	0	13
2009	San	1	0	7	0	2	.000	0	2	.000	0	0		0	2	2	1	0	0	0	0	0
Totals		9	0	59	4	25	.160	4	20	.200	1	2	.500	6	5	11	8	1	9	2	0	13



# 32 KRYSTAL THOMAS



POSITION: Center HEIGHT: 6-5 WEIGHT: -

WNBA YEARS: R

FROM: Duke University
BIRTHDATE: June 10, 1989
BIRTHPLACE: Orlando, FL

**ACQUIRED:** Selected by Seattle in the third

the 0011 MANDA Duet

the 2011 WNBA Draft

### **COLLEGE:**

2010-11: Named Full Court Press ACC Defensive Player of the Year and selected to the All-ACC Third Team ... ranked 73rd in NCAA with 1.6 blocks per game ... started all 36 games played ... logged 981 minutes ... led the team in rebounds pulling down 300, which was the third-most in Duke single-season history ... led the ACC in rebounding with a 9.0 rebounding average in the regular season ... in ACC games only, led the league with a 10.3 per game average ... tallied 42 assists, 59 blocks, and 41 steals ... averaged 7.6 points, 8.3 rebounds, 1.2 assists, 1.1 steals, and 1.6 blocks per game ... scored in the double-digits on 13 occasions ... grabbed 17 rebounds in the win over Virginia Tech and 16 in the win over Virginia ... blocked a career-high eight shots in the win at Charlotte ... recorded a career high of six double-doubles ... pulled down 46 rebounds in three games to rank as the second most in a threegame span in school history ... ranked fourth in the ACC with a 1.6 blocks average ... concluded the season ranking tied for fourth in the ACC with an 8.3 rebounds average.

2009-10: Started 26-of-36 contests, averaging 23.7 minutes per contest ... averaged 7.3 points, 6.6 rebounds and 1.9 blocks per game ... netted a career-high 21 points against Providence ... tal-

lied four double-doubles on the season, including 15 points and 12 boards at Miami ... finished the season with a team-high 238 rebounds... grabbed a career-high 13 rebounds in an upset of Ohio State ... her 70 blocks on the year ranked 43rd in the NCAA and fifth on Duke's single-season charts ...averaged 8.0 points, 6.9 rebounds and 1.4 blocks per contest in ACC play.

2008-09: Came off the bench in all 33 games ... scored a season-high 16 points against Clemson ... grabbed a career-high tying 13 rebounds against Siena ... had two double-doubles on the season ... finished out the year notching 12 games with five or more rebounds ... averaged 4.3 points, 4.0 rebounds, and 1.0 blocks, and11.6 minutes played per game.

2007-08: Came off the bench in 30 games ... averaged 4.3 points, 3.5 rebounds and 1.2 blocks ... missed five games in December with a knee injury ... earned ACC Rookie of the Week on Nov. 19 ... collected a double-double with 20 points and 10 rebounds versus UNC Greensboro ... hit 9-of-16 field goals, had three steals and two blocked shots in 20 minutes against UNCG ... totaled double-figure scoring also against South Florida (10) and Virginia Tech (10) ... her 35 blocked shots ranked second on the Duke squad ... blocked a season-high six shots against South Florida.

#### PERSONAL:

Full name is Krystal Victoria Thomas ... born June 10, 1989 in Orlando, Fla....daughter of the late Natalie Thomas ... father is Victor Thomas ... guardians are Don and Sheri Deluzio ... has one brother, Victor (14), and three sisters, Loren (19), Erika (16) and Kelli (10) ... other members of the Deluzio family include Alexa (21), Brynna (10), Ben (15) and Joe (9) ... her sister, Loren, is a sophomore on the Liberty volleyball team ... Alexa is a redshirt sophomore on the Florida State women's basketball team.

### **COLLEGIATE CAREER STATISTICS**

SEASON	G	FGM	FGA	PCT	FTM	FTA	PCT	3PM	3PA	PCT	REB	AST	STL	BL	PTS	AVG
2007-08	30	52	112	.464	26	42	.619	0	0	.000	105	13	14	35	130	4.30
2008-09	33	50	118	.424	42	63	.667	0	0	.000	133	7	9	32	142	4.30
2009-10	36	100	199	.503	64	112	.571	0	2	.000	238	30	21	70	264	7.30
2010-11	32	101	211	.479	55	100	.550	0	0	.000	278	34	37	58	257	8.00
TOTALS	131	303	640	.473	187	317	.590	0	2	.000	754	84	81	195	793	6.10



# 34 LE'COE WILLINGHAM



POSITION: Forwar HEIGHT: 6-0 WEIGHT: 200 WNBA YEARS: 7

FROM: Auburn University
BIRTHDATE: February 10, 1981
BIRTHPLACE: Augusta, GA

**ACQUIRED:** Signed as a free agent on

February 9, 2010

#### 2010 WNBA REGULAR SEASON:

Averaged 5.5 ppg, 4.1 rpg, 0.7 apg and 15.6 mpg in 33 games...Scored a season-high 13 on July 6 vs. New York...Led the team in rebounds 3 times... Scored 10-plus points 3 times...Pulled down 10-plus rebounds 1 time...Grabbed a season-high 10 rebounds on July 25 vs. Tulsa...Grabbed a season-high 5 offensive rebounds on August 5 vs. Connecticut...Started 2 games.

#### 2010 PLAYOFFS:

Averaged 4.7 ppg, 2.9 rpg, 1.0 apg and 13.3 mpg in seven games...

#### WNBA CAREER:

2009: Was one of four players to start every game this season...Led team in shooting percentage (3rd WNBA)...Averaged 10.0 points per game, marking the second-straight year she's posted at least 10 points per game...Scored a career-high 26 points on June 13 vs. SAC...Grabbed 5+ rebounds 16 times (12-4)...Posted 10+ points 15 times...Posted 15+ points four times...Pecorded 10+ points and 5+ rebounds eight times...Posted 20+ points and 5+ rebounds once... Led the Mercury in rebounding four times...Recorded season highs in assists (5) and steals (3) on Aug. 1 at MIN...

2008: Was one of five Mercury players to appear in all 34 games in 2008, including 27 starts Shot a league-best 57.0 percent from the floor, far surpassing the Mercury's previous franchise record set in 2001 (Maria Stepanova, 50.7 percent)...Recorded career-highs in scoring, rebounding, assists, steals, and minutes...Recorded a career-high 17 points on June 16, 2008 vs. Detroit...Grabbed a career-high 12 rebounds at Los Angeles on June

6, 2008...Recorded 10+ points 19 times and 15+ points five times... Recorded 5+ rebounds a team-high tying 23 times and 10+ rebounds three times...Recorded her first two career doubledoubles in a three-game span from June 6-14, 2008...Led the team in rebounds 10 times, steals five times, blocks twice and minutes once...Signed with the Mercury on March 10, 2008...

2007: Appeared in 28 games, including five starts...Averaged a then-career-high 11.4 minutes per game...Recorded a season-high 10 points on June 23, 2007 against San Antonio...Grabbed a then-career-high eight rebounds on June 2, 2007 against Phoenix...

2006: Third-year forward appeared in a career-high 29 games...Scored a season-high 10 points on June 10, 2006 at Charlotte...Made her first career WNBA three-pointer in that game...Finished the season 6-10 from behind the arc... Matched her season high with six rebounds on August 1, 2006 against New York...Had a career-high three assists twice...

2005: Scored a season-high seven points on August 26, 2005 against...Washington, making 3-of-5 shots with three rebounds...Appeared in first six games of the season, averaging just over six minutes per game... Appeared in final 17 games...Scored 12 points on 6-9 shooting on July 21, 2004 at Detroit...Recorded a career-high six made free throws on September 19, 2004 in win over Indiana.

#### COLLEGE:

Among Auburn's top 10 career leaders in starts, points, field goal percentage, free throws made, free throws attempted and rebounds...Ranks ninth all-time in scoring and seventh in rebounding on Auburn's all time charts...Led Auburn to a 22-9

record and an appearance in the second round of the NCAA Tournament as a senior in 2003-04... Kodak/WBCA All-America finalist in her senior season 2003-04... Named team MVP as a senior... Three time All-SEC (2004, 2002 and 2000)...Redshirted 2000-01 season... Named to the All-SEC freshman team...Scored a team high 14 points in WNIT Championship win over Baylor including the game-winning shot.

#### PERSONAL:

Daughter of Louis Willingham and Louise Shivers...Majored in psychology at Auburn University...Has three brothers: Louis, Jr. (30), Gavin (25) and Tony (23)...Has an 10-year-old son named Derrick.

2010	<b>SEASO</b>	N HIGHS	CAI	REER HIGHS
Pts	13	vs. New York, July 6	26	vs. Sacramento, June 13, 2009
Rebs	10	vs. Tulsa, July 25	12	at Los Angeles, June 6, 2008
Asts	2	at Washington, August 15 (6x)	5	at Minnesota, August 1, 2009
Stls	3	at Minnesota, July 17	3	at Minnesota, July 17, 2010 (3x)
Blks	1	vs. Tulsa, August 7 (5x)	2	at San Antonio, August 15 (3x)
Min	26	at Minnesota, July 17 (2x)	33	vs. Detroit, July 18, 2009

### WNBA CAREER STATISTICS

	LG	TM	G	GS	Min	FG	FGA	PCT	3P	3PA	PCT	FT	FTA	PCT	OR	DR	REB	AS	PF	ST	TO	BLK	PTS
2004	W	Con	23	0	175	24	38	.632	0	1	.000	20	26	.769	22	21	43	7	16	8	12	2	68
2005	W	Con	18	0	91	7	17	.412	0	0	.000	10	20	0.500	10	7	17	3	16	2	14	0	24
2006	W	Con	29	0	209	25	53	.472	6	10	.600	7	13	.538	20	35	55	17	23	5	15	0	63
2007	W	Con	28	5	320	20	52	.385	0	4	.000	18	25	.720	27	50	77	11	44	8	19	6	58
2008	W	Pho	34	27	834	139	244	.570	5	27	.185	60	81	.741	86	116	202	29	116	22	46	7	343
2009	W	Pho	34	34	713	136	255	.533	1	8	.125	67	79	.848	64	79	143	35	91	22	46	9	340
2010	W	Sea	33	2	515	70	130	.538	1	431	.452	28	42	.667	64	72	136	22	16	61	30	5	182
Totals			199	69	2,863	421	789	.534	26	81	.321	210	286	.734	293	380	673	124	182	29	83	367	1,078

#### WNBA CAREER PLAYOFF STATISTICS

	TM	G	GS	Min	FG	FGA	PCT	3P	3PA	PCT	FT	FTA	PCT	OR	DR	REB	AS	PF	ST	TO	BLK	PTS
2004	Con	8	0	60	7	18	.389	0	0		0	0		0	11	19	1	0	0	1	0	17
2005	Con	3	0	10	0	2	.000	0	0		2	2	1.000	0	1	1	0	0	0	1	12	
2006	Con	3	0	18	2	5	.400	1	1	1.000	0	0		3	1	4	0	0	1	1	05	
2007	Con	3	0	41	6	8	.750	1	1	1.000	3	3	1.000	5	5	10	2	0	5	3	116	
2009	Pho	11	11	254	35	65	.538	0	1	.000	20	24	.833	21	27	48	10	4	26	14	5 90	
2010	Sea	7	0	93	13	26	.500	2	7	.286	5	7	.714	8	12	20	7	0	14	4	0 33	
Totals		35	11	475	63	124	.508	4	10	.400	30	36	.833	37	57	102	20	4	45	23	9 163	





# 30 TANISHA WRIGHT



POSITION: Guar HEIGHT: 5-11 WEIGHT: 165 WNBA YEARS: 6

FROM: Penn State '05
BIRTHDATE: November 29, 1983
BIRTHPLACE: West Mifflin, PA

**ACQUIRED:** Selected by Seattle in the first round (12th

pick overall) of the 2005 WNBA Dra

#### 2010 WNBA REGULAR SEASON:

Averaged 9.2 ppg, 3.3 rpg, 4.5 apg and 29.1 mpg in 34 games...Named to the WNBA All-Defensive First Team...Scored a season-high 20 points on July 14 at Phoenix ...Finished the season ranked 10th in assists...Led the team in scoring 3 times...Led the team in assists 9 times...Scored 20-plus points 1 time and 10-plus points 15 times...Handed out 10-plus assists 3 times... Posted 1 point/assist double-double...Recorded a career-high 12 assists, her second straight double-double, and her third straight double-figure assists game on June 29 vs. San Antonio...Hit the game winning 3-pointer on July 17 at Minnesota...Collected her 500th career rebound on August 17 vs. Minnesota...Started in all 34 games played.

#### 2010 PLAYOFFS:

Averaged 9.6 ppg, 2.6 rpg, 2.9 apg and 28.7 mpg in seven games.

#### WNBA CAREER:

2009: Averaged 12.2 PPG, 3.5 RPG, 3.9 APG, 1.52 SPG and 32.5 MPG in 33 games...finished the season ranked third in free throw percentage



and 10th in the league in total minutes played... Voted to WNBA All-Defensive First Team...Led the team in scoring six times... Led the team in rebounds three times...Led the team in assists 11 times...Scored 20-plus points five times and 10-plus points 21 times...Handed out five-plus assists 10 times...Started in all 33 games played...Did not play in the last game of the regular season. 2009 Playoffs: Averaged 11.7 ppg, 5.3 rpg, 1.7 spg and 32.7 mpg in 3 games against the Los Angeles Sparks.

2008: Appeared in all 34 games and was in the starting lineup 14 times...Averaged 7.9 ppg, 3.4 rpg, 2.5 apg and 23.8 mpg...Tallied 10-plus points 14 times...Scored 17 points on 6-for-11 shooting vs. Minnesota on 9/6...Led team in assists four times...Second on the team in assists per game and total assists...2008 Playoffs: Averaged 13.7 ppg, 5.7 rpg, 2.7 apg, 2.0 spg and 34.3 mpg in three games...Scored 20 points on 8-for-15 shooting vs. Los Angeles on 9/23...

2007: Averaged 4.1 ppg, 1.3 rpg, 2.0 apg and 16.1 mpg...One of four Storm players to appear in all 34 games... Posted career highs in scoring, assists, and free throw percentage...Started five games in place of the injured Sue Bird and averaged 9.0 ppg and 4.8 apg as a starter... Scored 10-plus points twice and surpassed 20 points once...Led the team in scoring once and in assists four times...Recorded her 100th career assist vs. San Antonio on 6/2...Scored the 100th field goal of her career vs. Chicago on 6/26...Scored a career-high 23 points in a career-high 38 minutes at San Antonio on 7/7...2007 Playoffs: Handed out one assist in 11 total minutes of action in two games...

2006: Averaged 3.8 ppg, 1.8 rpg, 1.2 apg and 15.4 mpg in 33 games...Scored in double figures once and led the team in assists three

times...Handed out a season-high four assists vs. San Antonio on 6/23, at Phoenix on 7/25 and at Minnesota on 8/1...Hit the first three-pointer of her WNBA career at Los Angeles on 6/28...Grabbed her 100th career rebound vs. Sacramento on 7/18...Scored a season high 11 points vs. Sacramento on 7/18...2006 Playoffs: Handed out one assist in 11 total minutes of action in two games... 2005: Averaged 3.6 ppg, 1.7 rpg, 1.6 apg and 15.5 mpg in 34 games... One of just four Seattle players

to appear in every game...Started eight games, averaging 6.9 ppg, 3.3 rpg and 3.0 apg in 27.8 mpg... Tallied at least five assists three times and led the Storm in assists four times... Scored five-plus points 10 times and 10-plus points three times, including a career-high 17 vs. Phoenix on 8/27... Reached the 100-point mark for her career at San Antonio on 8/23...2005 Playoffs: Averaged 3.0 ppg, 1.7 rpg, 2.3 apg, 1.0 spg and 12.7 mpg in three games.

#### **COLLEGE:**

2004-05: Selected three times as the Big Ten Defensive Player of the Year (2003, 2004 and 2005)... Led the Big Ten in scoring with 19.3 points per game...Named a first-team USBWA All-American, an Associated Press third-team All American and a Kodak All-American honorable mention selection...2003-04: Won unprecedented back-to-back Big Ten Defensive Player of the Year Awards...Also named First-Team All-Big Ten by both the coaches and the media...Recognized by the AP as Honorable Mention All-America...Named Big Ten Co-Player of the Week on 2/23...Was selected as the Junkanoo Jam Tourney MVP after scoring 39 points vs. George Washington and Kansas State...Won the Lady Lions' Robin Lombard Award which recognizes a player who exemplifies the true Lady Lion spirit...Posted a season high eight assists and hit two three-pointers vs. LSU...Tallied a season-high 24 points (10-of-17 from the field), six rebounds, three assists, two steals and a block at lowa...Tied a career high with 28 points vs. Virginia Tech...2002-03: Tied a career high in rebounds with nine vs. Buck-nell...Posted a career best 28 points at Pitt...Scored 10 points vs. Holy Cross in the first round of the NCAA Tournament on 3/23...2001-02: Registered a career-best 26 points in the NCAA second round vs. Florida International.

#### PERSONAL:

In college, majored in elementary education with a minor in sociology...Has a superstition of wearing two pairs of socks during games...Lists winning the Big Ten Championship in consecutive seasons as her best basketball memories...Enjoys shopping in her spare time, especially for sneakers...Drives a 2002 Dodge Stratus named Ole' Betty...Played in Israel during 2006-07 and 2007-08 offseasons, and says the best part of playing basketball overseas is that it's a great opportunity to learn about and experience different cultures...

# 2010 SEASON HIGHS CAREER HIGHS Pits 20 art Phoenix, July 14 25 vs. Atlanta, Aug. 29, 2009 (2x) Rebs 9 art Phoenix, May 22, 2010 ys. Atlanta, Aug. 29, 2010 Sts 12 vs. San Antonio, June 29 12 vs. San Antonio, June 29, 2010 Stls 3 t Tulsa, August 3 (6x) 5 vs. Washington, Aug. 25, 2009

ts 12 vs. San Antonio, June 29 12 vs. San Antonio, June 29, 2015
s 3 at Tulsa, August 3 (6x) 5 vs. Washington, Aug. 25, 2005
ks 1 at Phoenix, August 20 (9x) 3 vs. Sacramento, July 9, 2009
ns 46 at Phoenix, July 14 46 at Phoenix, July 14, 2010

## WNBA CAREER STATISTICS

	LG	TM	G	GS	Min	FG	FGA	PCT	3P	3PA	PCT	FT	FTA	PCT	OR	DR	REB	AS	PF	ST	TO	BLK	PTS
2005	W	Sea	34	8	528	49	106	.462	0	1	.000	24	36	.667	20	37	57	53	60	18	40	3	122
2006	W	Sea	33	0	507	42	119	.353	2	14	.143	38	45	.844	19	41	60	41	53	11	53	2	124
2007	W	Sea	34	5	547	50	125	.400	6	22	.273	33	39	.846	17	26	43	69	56	31	55	2	139
2008	W	Sea	34	14	808	108	250	.432	4	24	.167	48	61	.787	32	84	116	84	94	31	78	8	268
2009	W	Sea	33	33	1072	150	324	.463	8	30	.267	96	106	.906	44	73	117	129	119	50	85	10	404
2010	W	Sea	34	34	988	107	261	.410	23	56	.411	76	90	.844	27	85	112	154	41	110	71	9	313
Totals			202	94	4,461	506	1,185	.427	43	147	.293	315	377	.836	159	346	505	530	182	492	381	34	1,370

#### WNBA CAREER PLAYOFF STATISTICS

	TM	G	GS	Min	FG	FGA	PCT	3P	3PA	PCT	FT	FTA	PCT	OR	DR	REB	AS	PF	ST	TO	BLK	PTS
2005	Sea	3	0	38	1	5	.200	0	0	.000	7	7	1.000	1	4	5	7	6	3	2	0	9
2006	Sea	2	0	12	0	3	.000	0	1	.000	0	0	.000	0	0	0	1	1	0	2	0	0
2007	Sea	2	0	42	7	15	.467	0	2	.000	4	4	1.000	5	0	5	5	6	1	6	1	18
2008	Sea	3	3	103	14	34	.412	1	3	.500	12	16	.750	4	13	17	8	10	6	11	0	41
2009	Sea	3	3	98	13	38	.342	1	4	.250	8	8	1.00	9	7	16	16	12	5	9	0	35
2010	SEA	7	7	201	25	56	.446	5	14	.357	12	21	.571	3	15	18	20	9	1	19	20	67
Totals		20	13	494	60	151	.397	7	23	.304	43	56	.768	22	39	61	57	24	2	49	55	170



# 2010 REGULAR SEASON REVIEW





## 2010 REGULAR SEASON STATS (28-6)

	F	IELD	GOALS		FREE T	HROWS	;	3-1	POINT	FG			REB	OUND	s								
PLAYER	G	GS	MIN	FG	FGA	PCT	FG	FGA	PCT	FT	FTA	PCT	OFF	DEF	TOT	AST	PF	DQ	STL	TO	BLK	PTS	AVG
Jackson	32	32	993	220	476	.462	54	156	.346	162	178	.910	89	175	264	38	91	0	30	46	38	656	20.5
Cash	34	34	1046	161	370	.435	35	86	.407	113	140	.807	65	138	203	68	106	1	19	98	17	470	13.8
Bird	33	33	1005	135	311	.434	59	148	.399	36	42	.857	7	81	88	190	45	0	50	60	5	365	11.1
Little	34	34	838	128	256	.434	8	23	.348	81	114	.711	72	104	176	48	106	2	55	60	21	345	10.1
Wright	34	34	988	107	261	.410	23	.56	.411	76	90	.844	27	85	112	154	110	0	41	71	9	313	9.2
Abrosimova	34	1	686	97	234	.415	38	101	.376	25	44	.568	24	80	104	69	72	1	40	61	3	257	7.6
Willingham	33	2	515	70	130	.538	14	31	.452	28	42	.667	64	72	136	22	61	0	16	30	5	182	5.5
Vesela	29	0	330	35	64	.547	6	15	.400	16	20	.800	16	42	58	18	28	0	18	26	7	92	3.2
Bishop	16	0	109	16	45	.356	6	24	.250	6	11	.545	11	9	20	4	26	0	2	12	1	44	2.8
Robinson	30	0	245	19	46	.413	0	0	-	3	9	.333	16	41	57	15	40	0	4	17	21	41	1,4
Lacey	21	0	144	4	35	.144	3	27	.111	5	5	1.000	3	13	16	10	19	0	6	8	1	16	8.0
STORM	34	-	6900	992	2228	.445	246	667	.369	551	695	.793	394	840	1234	636	704	4	281	524	128	2781	81.8
OPPONENTS	34	-	6900	888	2152	.413	186	556	.335	550	702	.783	308	705	1013	484	624	6	241	515	121	251	73.9

#### **2010 STORM SEASON NOTES**

- The Storm became the first team since the WNBA Finals expanded to a best-of-five series to sweep its way through
  the postseason and the only team in league history to finish the regular season and playoffs unbeaten at home.
- The Storm completed the 2010 WNBA regular season with a record of 28-6 (the WNBA's best in 2010 and
  a Storm franchise best). It was the team's fifth 20-win season, third 20-win season in a row and the third with Coach Brian Agler.
- The Storm has become only the fourth professional team to go through the playoffs undefeated while playing at least seven games.
- The Storm completed the 2010 regular season and postseason on a 10-game winning streak.
- The Storm went undefeated at home, joining the 2001 Los Angeles Sparks as the only teams in WNBA history to do so and becoming the first team in league history to win 17 home games during the regular season.
- The Storm won 28 games, tying the record for the most wins in WNBA history (with the 2000 and 2001 L.A. Sparks, both 28-4).
- The Storm won 13 games in a row from June 18-July 30, 2010, the longest streak in team history and the third longest the WNBA has ever seen (Los Angeles, 18, June 26-Aug. 11, 2001; Houston, 15, June 27-July 30, 1998).
- The Storm started the season (20-2), equaling the WNBA record for the best start after 22 games (the 1998 Houston Comets started 25-2 and finished 27-3).
- The Storm (28-6, .824) surpassed the 2005 Seahawks (13-3, .813) for the best single-season win percentage in Seattle pro sports history.
- The Storm beat Tulsa by 46 points, 111-65, on Aug. 7 to break the WNBA record for the largest margin of victory (previously 45 by Houston at Washington, 110-65, Aug. 17, 1998) and tie the team record for most points scored in a game.
- Three Storm players (Sue Bird, Lauren Jackson & Swin Cash) were voted to the All Star team (more players than from any other team).
- · Seattle became the first all-female ownership group to win a professional sports title.

#### STORM VS. THE WNBA IN 2010

	RECORD	HOME	ROAD	01
OVERALL	28-6	17-0	11-6	2-0
EASTERN	8-4	6-0	2-4	
WESTERN	20-2	11-0	9-2	2-0

## **2010 MARGINS OF VICTORY/DEFEAT**

MARGINS	1 2 3 4 5 6 7 8 9 10 11 12 13 14 15 16 17 18 19 20 21 22 23 24 25
WON BY: Lost by:	2 1 1 4 4 2 1 1 1 2 1 1 1 1 1 1 1 1 1 3 1
MARGINS WON BY: LOST BY:	26 27 28 29 30 31 32 33 34 35 36 37 38 39 40 41 42 43 44 45 46 47 46 1

## 2010 WINNING AND LOSING STREAKS

	OVERALL	HOME	ROAD
	WIN - 3	WIN - 17	WIN - 1
LONG:	WIN - 13	WIN - 17	WIN - 6
	LOSS- 2	LOSS- 0	LOSS- 2
LAST:	WIN -08/21 vs LA 76-75	WIN -08/21 vs LA 76-75	WIN -08/20 @ PHO 78-73
	LOSS-08/15 @ WAS 71-80	L0SS	LOSS-08/15 @ WAS 71-80

	WON	LOST	OFFENSE	VS. OPPONENT	HOME ATTENDANCE
ΛAY	5	1	70+ 27-4	.500+ 9-2	17 Games
UNE	9	1	70< 1-2	.500< 19-4	141,472 Total
ULY	8	0	DEFENSE		8,322 Average
VG.	6	4	70+ 19-6		11,012 High
EP.	0	0	70< 9-0		

AT START OF:	OVERALL	HOME	ROAD	FG%	OVERALL	HOME	ROAD
2ND-AHEAD	15-3	9-0	6-3	-44%	14-4	7-0	7-4
BEHIND:	10-3	6-0	4-3	45-49%	9-2	6-0	3-2
TIED:	3-0	2-0	1-0	50-54%	3-0	2-0	1-0
3RD-AHEAD:	17-1	11-0	6-1	55-59%	2-0	2-0	0-0
BEHIND:	11-5	6-0	5-5	+60%	0-0	0-0	0-0
TIED:	0-0	0-0	0-0				
4TH-AHEAD:	14-0	9-0	5-0				
BEHIND:	13-6	8-0	5-6				
TIED:	1-0	0-0	1-0				

#### **2010 GAME-BY-GAME RESULTS**

G	DATE	OPPONENT	RESULTS	RECORD	HIGH SCORER H	IGH REBOUNDER	HIGH ASSISTS	OPP. HIGH SCORER	ATTEN.
1	May 16	LOS ANGELES	W 81- 67	1-0	Jackson-23	Jackson-10	Bird-4	Thompson-19	9,686
2	May 19	MINNESOTA	W 79- 76	2-0	Cash-24	Jackson-8	Bird-10	Wright-19	6,687
3	May 22	@Phoenix	W 95-89(OT)	3-0	Jackson-25	Wright-9	Bird-8	Bonner-24	10,144
4	May 25	WASHINGTON	W 82- 76	4-0	Bird/Wright-16	Jackson-7	Bird-7	Currie-24	6,612
5	May 27	@Chicago	L 75- 84	4-1	Jackson-15	Jackson-11	Bird-4	Fowles-19	2,923
6	May 30	@San Antonio	W 84- 56	5-1	Jackson-27	Cash-8	Bird-6	Hodges-12	4,924
7	Jun 1	ATLANTA	W 90- 72	6-1	Jackson-32	Jackson-10	Bird-6	McCoughtry-16	7,586
8	Jun 5	@Los Angeles	W 79- 75	7-1	Bird-22	Jackson-9	Bird-6	Parker-24	6,026
9	Jun 6	PHOENIX	W 97- 74	8-1	Jackson/Cash/Little-10	6 Abrosimova-7	Bird-11	Bonner/Lilley-12	7,827
10	Jun 11	LOS ANGELES	W 82- 60	9-1	Jackson-17	Jackson-9	Bird-5	Parker-13	7,286
11	Jun 17	@Indiana	L 65- 72	9-2	Jackson-17	Jackson-9	Cash-4	Douglas-15	7,520
12	Jun 18	@New York	W 92- 84	10-2	Bird-22	Jackson-12	Bird-10	Pondexter-24	8,883
13	Jun 20	SAN ANTONIO	W 82- 61	11-2	Cash-22	Jackson-14	Wright-6	Hammon/Holdsclaw-12	8,086
14	Jun 25	INDIANA	W 85- 81	12-2	Jackson-28	Jackson-7	Wright-10	Douglas-29	9,083
15	Jun 27	@Tulsa	W 83- 72	13-2	Jackson-24	Little-9	Wright-10	Robinson-16	4,865
16	Jun 29	SAN ANTONIO	W 86- 72	14-2	Jackson-31	Jackson-15	Wright-12	Hammon-24	7,823
_17	Jul 3	@Los Angeles	W 75- 62	15-2	Jackson-20	Jackson/Cash-8	Bird-7	Toliver-18	9,319
18	Jul 6	NEW YORK	W 78- 70	16-2	Cash-20	Cash-11	Little/Wright-4	McWilliams-Frank-21	1,012
19	Jul 14	@Phoenix	W111-107(30T)	17-2	Jackson-31	Jackson-18	Bird-8	Taurasi-44	13,508
20	Jul 17	@Minnesota	W 73- 71	18-2	Jackson-26	Cash-11	Wright-10	Brunson-19	7,216
21	Jul 20	@San Antonio	W 80- 74	19-2	Jackson-21	Jackson/Cash-7	Wright-7	Young-18	12,414
22	Jul 25	TULSA	W 75- 59	20-2	Jackson-16	Willingham-10	Wright/Bird-6	Crossley-19	9,686
23	Jul 27	PHOENIX	W 91- 85	21-2	Jackson-33	Jackson-11	Bird-7	Taurasi-27	8,044
24	Jul 30	CHICAGO	W 80- 60	22-2	Cash-16	Little/Willingham-7	Bird-8	Fowles-13	7,749
25	Aug 1	@Minnesota	L 71- 72	22-3	Bird-16	Robinson-7	Bird-10	Augustus-24	7,312
26	Aug 3	@Tulsa	L 75- 84	22-4	Bird-19	Bird-7 Wright-7	Robinson-21	-	3,697
27	Aug 5	CONNECTICUT	W 83- 82	23-4	Jackson-31	Jackson-8	Bird-6	Charles-23	7,539
28	Aug 7	TULSA	W111- 65	24-4	Abrosimova-20	Jackson-10	Abrosimova-8	Latta-14	9,686
29	Aug 10	@Atlanta	W 80- 70	25-4	Jackson/Wright-14	Jackson-8	Abrosimova-6	McCoughtry-16	6,042
30	Aug 13	@Connecticut	L 68- 88	25-5	Abrosimova-19	Robinson-7	Abrosimova-6	Jones-19	9,197
31	Aug 15	@Washington	L 71- 80	25-6	Cash-15	Abrosimova/Willingham-6	Bird-7	Currie-25	9,438
32	Aug 17	MINNESOTA	W 68- 64	26-6	Jackson-24	Little-14	Bird-8	Whalen-20	7,394
33	Aug 20	@Phoenix	W 78- 73	27-6	Cash-13	Bird-7	Bird-5	Braxton-15	12,459
34	Aug 21	LOS ANGELES	W 76- 75	28-6	Little-22	Cash-7	Bird-9	Thompson-20	9,686
	•							•	

## **2010 GAME-BY-GAME STATISTICS**

Date	Opponent	FG-FGA	PCT	3FG-A	PCT	FT-FTA	PCT	OR	DR	TR	A	PF	ST	TO	BS	PTS
5/16	Los Angeles	23-68	0.338	5-17	0.294	30-37	0.811	13	22	35	9	22	10	11	6	81
5/19	Minnesota	27-62	0.435	7-19	0.368	18-23	0.783	9	19	28	18	17	7	10	6	79
5/22	Phoenix	37-94	0.394	4-24	0.167	17-19	0.895	18	30	48	22	26	17	10	6	95
5/25	Washington	25-55	0.455	8-16	0.500	24-28	0.857	8	22	30	17	21	6	14	2	82
5/27	Chicago	28-71	0.394	5-16	0.313	14-18	0.778	20	16	36	18	23	5	13	3	75
5/30	San Antonio	32-68	0.471	7-19	0.368	13-16	0.813	10	28	38	19	24	6	8	2	84
6/1	Atlanta	32-58	0.552	7-13	0.538	19-26	0.731	8	27	35	19	19	14	21	5	90
6/5	Los Angeles	28-63	0.444	6-16	0.375	17-21	0.810	11	21	32	19	22	9	11	1	79
6/6	Indiana	36-75	0.480	7-16	0.438	18-24	0.750	17	30	47	26	18	8	11	4	97
6/11	Los Angeles	28-63	0.444	6-24	0.250	20-23	0.870	13	22	35	17	18	13	12	4	82
6/17	Indiana	23-61	0.377	5-24	0.208	14-18	0.778	12	22	34	11	23	8	14	3	65
6/18	New York	28-59	0.475	10-17	0.588	26-27	0.963	10	23	33	16	19	4	15	1	92
6/20	San Antonio	33-73	0.452	4-20	0.200	12-13	0.923	17	29	46	18	21	10	14	5	82
6/25	Indiana	28-54	0.519	10-15	0.667	19-32	0.594	13	18	31	20	18	9	18	4	85
6/27	Tulsa	25-56	0.445	9-22	.409	24-31	0.774	12	26	38	18	24	11	24	1	83
6/29	San Antonio	33-65	0.508	6-21	0.286	14-19	0.737	8	24	32	18	23	4	8	3	86
7/3	Los Angeles	26-62	0.419	11-27	0.407	12-14	0.857	8	23	31	18	19	4	8	1	75
7/6	New York	30-54	0.556	8-12	0.667	10-16	0.625	9	27	36	15	12	2	16	6	78
7/14	Phoenix	40-100	0.400	11-28	0.393	20-26	0.769	18	39	57	26	24	6	17	3	111
7/17	Minnesota	25-59	0.424	8-23	0.348	15-15	1.000	6	31	37	22	26	7	23	7	73
7/20	San Antonio	29-55	0.527	8-19	0.421	14-17	0.824	8	16	24	18	18	11	15	1	80
7/25	Tulsa	27-63	0.429	10-26	0.385	11-15	0.733	13	30	43	19	18	10	17	6	75
7/27	Phoenix	34-73	0.466	2-13	0.154	21-27	0.778	15	24	39	18	19	9	10	2	91
7/30	Chicago	32-69	0.464	10-27	0.370	6-7	0.857	9	28	37	24	21	8	14	5	80
8/1	Minnesota	28-62	0.452	5-18	0.278	10-12	0.833	9	22	31	23	20	10	17	5	71
8/3	Tulsa	26-58	0.448	9-21	0.429	14-15	0.933	9	24	33	12	24	9	24	3	75
8/5	Connecticut	26-65	0.400	7-16	0.438	24-27	0.889	12	23	35	17	14	4	9	4	83
8/7	Tulsa	40-81	0.494	8-23	0.348	23-27	0.852	23	34	57	24	25	8	17	5	111
8/10	Atlanta	28-68	0.412	7-23	0.304	17-23	0.739	10	29	39	18	26	6	15	8	80
8/13	Connecticut	26-62	0.419	7-22	0.318	9-13	0.692	5	19	24	18	19	9	16	2	68
8/15	Washington	26-54	0.481	7-17	0.412	12-15	0.800	8	17	25	22	24	4	15	4	71
8/17	Minnesota	24-61	0.393	6-14	0.429	14-21	0.667	11	32	43	15	25	7	18	2	68
8/20	Phoenix	32-71	0.451	8-17	0.471	6-11	0.545	11	22	33	23	20	14	13	4	78
8/21	Los Angeles	27-66	0.409	8-22	0.364	14-19	0.737	11	21	32	19	12	11	12	4	76

Reg. Season Totals: Reg. Season Averages: 992-2228 0.445 246-667 0.369 551-695 0.793 394 840 1234 636 704 280 490 128 2791 29.2-65.5 7.2-19.6 16.2-20.4 11.6 24.7 36.3 18.7 20.7 8.2 14.4 3.8 34.3 14.4 3.8 82.1

## **2010 GAME LEADERS**

	DOUBLE FI	GURES		DO	GAME LEADERS					
PLAYER	10+ PTS	30+PTS	10+ REB	10+AST	PT/REB	PT/AST	PTS	REB	AST	
Svetlana Abrosimova	6	2	0	0	0	0	0	2	3	2
Sue Bird	19	3	0	0	4	0	3	5	2	20
Abby Bishop	1	0	0	0	0	0	0	0	0	0
Swin Cash	29	5	0	3	0	4	0	7	6	1
Lauren Jackson	30	14	5	8	0	7	0	19	19	0
Alison Lacey	0	0	0	0	0	0	0	0	0	1
Camille Little	20	0	0	1	0	1	0	1	3	1
Ashley Robinson	1	0	0	0	0	0	0	0	2	0
Jana Vesela	3	0	0	0	0	0	0	0	0	0
Le'coe Willingham	3	0	0	1	0	0	0	0	3	0
Tanisha Wright	15	1	0	0	3	0	1	3	0	9

# **2010 STARTING LINEUPS**

FORWARD	FORWARD	CENTER	GUARD	GUARD	GS	W	L
Little	Cash	Jackson	Wright	Bird	31	26	5
Little	Cash	Jackson	Wright	Abrosimova	1	1	0
Cash	Willingham	Little	Rird	Wright	2	1	1

STARTERS RECORDS	GS	W	L
Abrosimova	1	1	0
Bird	33	27	6
Bishop	0	0	0
Cash	34	28	6
Jackson	32	27	5
Lacey	0	0	0
Little	34	28	6
Robinson	0	0	0
Vesela	0	0	0
Willingham	2	1	1
Wright	34	28	6

# PLAYER DATE(S) GAMES INJURY OR ILLNESS

PLAYER	DATE(S) INJURED/ILL	GAMES MISSED	INJURY OR ILLNESS
Alison Lacey	6/5-6/10	2	Flu
Sue Bird	6/29	1	Back spasms
Lauren Jackson	7/6	1	Concussion
	7/13	1	Back Spasms

Total games missed (3 players): 5

# **2010 TEAM'S HIGHS AND LOWS**

2010 12:00 0 10:00 10:00 10:00					
	STORM TEAM HIGHS	STORM TEAM LOWS			
Points					
1st Quarter	28, 2x, last vs. TUL, 8/7/10	11, vs. WAS, 5/25/10			
2nd Quarter	32, vs. TUL, 8/7/10	7, at INDY, 6/17/10			
3rd Quarter	37 vs. PHX, 6/06/10	11, vs. CONN, 8/13/10			
4th Quarter	36, vs. WAS, 5/25/10	8, vs. CHI, 7/30/10			
1st Half	60, vs. TUL, 8/7/10	27, vs. WAS, 5/25/10			
2nd Half	55, vs. WAS, 5/25/10	25, vs. CHI, 7/30/10			
Overtime	33, at PHX, 7/14/10	N/A			
FG Made	40, 2x, last vs. TUL, 8/7/10	23, 2x, last at INDY, 6/17/10			
FG Attempted	100, at PHX, 7/14/10	54, 3x, last at WASH, 8/15/10			
FG Percentage	.556, vs. NY, 7/6/10	.338, vs. LA, 5/16/10			
3P Made	11, 2x, last at PHX, 7/14/10	2, vs. PHX, 7/27/10			
3P Attempted	28, at PHX, 7/14/10	12, vs. NY, 7/6/10			
3P Percentage	.667, 2x, last vs. NY, 7/6/10	.154, vs. PHX, 7/27/10			
FT Made	30, vs. LA, 5/16/10	6, 2x, last at PHO, 8/20/10			
FT Attempted	37, vs. LA, 5/16/10	7, vs. CHI, 7/30/10			
FT Percentage	100, at MIN, 7/17/10	.545, vs. PHO, 8/20/10			
Off. Rebounds	23, 2x, last vs. TUL, 8/7/10	5, at CONN, 8/13/10			
Def. Rebounds	39, at PHX, 7/14/10	16, at CHI, 5/27/10			
Tot. Rebounds	57, 2x, last vs. TUL, 8/7/10	24, 2x, last at CONN, 8/13/10			
Assists	26, 2x, last at PHX, 7/17/10	9, vs. LA, 5/16/10			
Steals	17, at PHX, 5/22/10	2, vs. NY, 7/6/10			
Turnovers	24, 2x, last at TUL, 8/3/10	8, 3x, last at LA, 7/3/10			
Blocks	8, at ATL, 8/10/10	1, 3x, last at LA, 7/3/10			
	OPPONENT TEAM HIGHS	OPPONENT TEAM LOWS			
Points	107, at PHX, 7/14/10	56, at SAS, 5/30/10			

Points	107, at PHX, 7/14/10	56, at SAS, 5/30/10
1st Quarter	28, at CONN, 8/13/10	8, vs. SAS, 6/29/10
2nd Quarter	31, vs. PHX, 7/27/10	14, vs. TUL, 7/25/10
3rd Quarter	30, at NY, 6/18/10	8, vs. PHX, 7/27/10
4th Quarter	28, at LA, 6/05/10	8, vs. MIN, 8/17/10
1st Half	56, vs. PHX, 7/27/10	27, 3x, last vs. TUL, 8/7/10
2nd Half	51, at NY, 6/18/10	25, vs. MIN, 8/17/10
Overtime	29, at PHX 7/14/10	N/A
FG Made	41, at PHX, 7/14/10	18, at SAS, 5/30/10
FG Attempted	98, at PHX, 7/14/10	54, at TUL, 8/3/10
FG Percentage	.552, vs. CONN, 8/13/10	.154, at SAS, 5/30/10
3P Made	9, 3x, last at WASH, 8/15/10	1, vs. MIN, 8/17/10
3P Attempted	28, vs. PHX, 7/14/10	9, 2x, last at TUL, 7/17/10
3P Percentage	.556, vs. WAS, 5/25/10	.083, vs. MIN, 8/17/10
FT Made	25, 2x, last at TUL, 8/3/10	4, vs. TUL, 7/25/10
FT Attempted	33, at ATL, 8/10/10	4, vs. TUL, 7/25/10
FT Percentage	100, 2x, last vs. LA, 8/21/10	.571, vs. LA, 6/11/10
Off. Rebounds	22, at ATL, 8/10/10	4, at TUL, 8/3/10
Def. Rebounds	33, at PHX, 7/14/10	13, vs. NY, 7/6/10
Tot. Rebounds	47, at ATL, 8/10/10	21, 2x, last vs. TUL, 8/7/10
Assists	27, at CONN, 8/13/10	5, vs. SAS, 6/29/10
Steals	14, 2x, last at TUL, 8/3/10	2, 3x, last at LA, 7/3/10
Turnovers	24, at PHX, 5/22/10	8, 2x, last vs. CONN, 8/5/10
Blocks	9, at CHI, 5/27/10	1, 5x, last vs. TUL, 7/25/10

## **STORM INDIVIDUAL HIGHS**

	HIGH	PLAYER	OPPONENT	DATE
Minutes	50	Bird	at Phoenix	7/14/10
FG Made	13	Jackson	vs. Phoenix	7/27/10
FG Attempted	24	Jackson	at Phoenix	7/14/10
3P Made	5	Abrosimova	vs. Tulsa	7/25/10
3P Attempted	9	Jackson	at Tulsa	7/17/10
FT Made	10	Jackson	vs. Los Angeles	5/16/10
FT Attempted	12	Cash	vs. Indiana	6/25/10
Off. Rebounds	8	Jackson	vs. Phoenix	7/27/10
Def. Rebounds	13	Jackson	at Phoenix	7/14/10
Tot. Rebounds	18	Jackson	at Phoenix	7/14/10
Assists	12	Wright	vs. San Antonio	6/29/10
Steals	5	Bird	2x, last vs. Phoenix	7/27/10
Blocks	4	Jackson	2x, last at Minnesota	7/17/10
Points	33	Jackson	vs. Phoenix	7/27/10

#### **STORM TOP INDIVIDUAL PERFORMANCES**

POINTS	

33, Jackson, vs. Phoenix, 7/27/10 32, Jackson, vs. Atlanta, 6/1/10 31, Jackson, 3x, last vs. Conn., 8/5/10

28, Jackson, vs. Indiana, 6/25/10 27, Jackson, at San Antonio, 5/30/10

#### REBOUNDS

18, Jackson, at Phoenix, 7/14/10 15, Jackson, vs. San Antonio, 6/29/10 14, Jackson, vs. San Antonio, 6/20/10 14, Little, vs. Minnesota, 8/17/10 12, Cash, at Phoenix, 7/14/10

#### ASSISTS

12, Wright, vs. San Antonio, 6/29/10 11, Bird, vs. Phoenix, 6/6/10 10, Wright, 3x, last at Tulsa, 7/17/10 10, Bird, 3x, last at Minnesota, 8/1/10

## **OPPONENT INDIVIDUAL HIGHS**

	HIGH	PLAYER	OPPONENT	DATE
Minutes	52	Dupree	vs. SEA	7/14 (3 OT)
Field Goals	16	Taurasi	vs. SEA	7/14 (3 OT)
FG Attempts	33	Taurasi	vs. SEA	7/14 (3 OT)
3-Pt. Field Goals	8	Taurasi	at TUL	5/25
3-Pt. FG Attempts	14	Hammon	at MIN	8/15
Free Throws	14	Taurasi	Last at MIN	7/24 (2 OT)
FT Attempts	18	Castro Marques	vs. LA	6/27
Off. Rebounds	12	Lyttle	vs. SEA	8/10
Def. Rebounds	17	Fowles	Last at NY	7/11
Rebounds	23	Charles	vs. PHO	6/25
Assists	15	Penicheiro	vs. CHI	8/4
Steals	7	Mitchell	Last vs. WAS	7/15
Turnovers	11	Taurasi	vs. NY	7/3
Blocks	8	Charles	vs. WAS	8/8
Points	44	Taurasi	vs. SEA	7/14 (3 OT)

## **OPPONENT TOP INDIVIDUAL PERFORMANCES**

#### POINTS

44, Taurasi, at Phoenix, 7/14/10 29, Douglas, vs. Indiana, 6/25/10 27, Taurasi, vs. Phoenix, 7/17/10 25, Currie, at Washington, 8/15/10

#### REBOUNDS

17, Lyttle, at Atlanta, 8/10/10
14, Dupree, at Phoenix, 7/14/10
12, Ohlde, at Phoenix, 5/22/10
11, Parker, vs. Los Angeles, 5/16/10

#### ASSISTS

10, Montgomery, vs. Connecticut 8/5/10 10, Hammon, at San Antonio, 7/20/10 8, Penicheiro, vs. LA, 8/21/10 7, 2x, Latta, last at Tulsa, 8/3/10 7, Whalen, at Minnesota, 8/1/10

#### **2010 INDIVIDUAL AND TEAM SEASON HIGH GAMES**

PLAYER	MINUTES	FIELD GOALS	FREE THROWS	REBOUND: OFFENSIVE		TOTAL	ASSISTS	STEALS	BLOCKED TURNOVERS	SHOTS	POINTS
SVETLANA Abrosimova	34 AUG. 13 at Conn.	7 (3) AUG. 13 at Conn.	3 (3) AUG. 13 at Conn.	3 JUN. 25 vs Ind.	5 (3) AUG. 5 vs Conn.	7 JUN. 6 vs Pho.	8 AUG. 7 vs Tulsa	4 AUG. 20 at Pho.	7 JUL. 25 vs Tulsa	1 (3) AUG. 21 vs L.A.	21 JUN. 27 at Tulsa
SUE BIRD	50C JUL. 14 at Pho.	8 (2) AUG. 3 at Tulsa	6 MAY. 25 vs Wash.	2 MAY. 22 at Pho.	6 (3) AUG. 20 at Pho.	8T MAY. 22 at Pho.	11 JUN. 6 vs Pho.	5 (2) JUL. 27 vs Pho.	4 (2) AUG. 17 vs Minn.	2T MAY. 19 vs Minn.	22 (2) JUN. 18 at N.Y.
ABBY BISHOP	29C AUG. 13 at Conn.	5C AUG. 13 at Conn.	3C AUG. 13 at Conn.	5C AUG. 7 vs Tulsa	3C AUG. 13 at Conn.	5C(2) AUG. 13 at Conn.	1C(4) AUG. 20 at Pho. a	2C AUG. 13 at Conn.	5C AUG. 13 at Conn.	1C AUG. 10 at Atl.	14C AUG. 13 at Conn.
SWIN Cash	45T JUL. 14 at Pho.	8 (3) AUG. 7 vs Tulsa	9 MAY. 19 vs Minn.	6 Jun. 20 vs S.A.	9 (3) JUL. 17 at Minn.	12 JUL. 14 at Pho.	7 JUL. 14 at Pho.	2 (6) AUG. 21 vs L.A.	7 AUG. 3 at Tulsa	2 (4) AUG. 5 vs Conn.	24 MAY. 19 vs Minn.
LAUREN Jackson	47 JUL. 14 at Pho.	13 JUL. 27 vs Pho.	10 (2) JUL. 14 at Pho.	8T JUL. 27 vs Pho.	13 JUL. 14 at Pho.	18 JUL. 14 at Pho.		4 MAY. 22 at Pho.	5 AUG. 3 at Tulsa	4 (2) JUL. 17 at Minn.	33 JUL. 27 vs Pho.
ALISON Lacey	29C AUG. 13 at Conn.	1C(4) AUG. 20 at Pho.	3C JUL. 25 vs Tulsa	2C JUN. 27 at Tulsa	3C AUG. 7 vs Tulsa	4C JUN. 27 at Tulsa		2C MAY. 22 at Pho.	2C(3) AUG. 13 at Conn.	1C JUL. 30 vs Chi.	3C(4) AUG. 20 at Phoe.
CAMILLE Little	39 JUL. 14 at Pho.	7 (4) AUG. 21 Vs L.A.	9C Jun. 11 vs L.a.	5 (2) AUG. 17 vs Minn.	9 AUG. 17 vs Minn.	14 AUG. 17 vs Minn.		5C JUN. 11 vs L.a.	4 (3) AUG. 3 at Tulsa	3C MAY. 22 at Pho.	22C AUG. 21 vs L.A.
ASHLEY Robinson	32 AUG. 13 at Conn.	5C AUG. 7 vs Tulsa	2 JUN. 27 at Tulsa	3 AUG. 7 vs Tulsa	6 AUG. 13 at Conn.	7 (2) AUG. 13 at Conn.		1 (4) AUG. 21 vs L.A.	2 (5) AUG. 17 vs Minn.	3 (3) AUG. 15 at Wash.	10T AUG. 7 vs Tulsa
JANA Vesela	34C AUG. 13 at Conn.	5C AUG. 20 at Pho.	5C AUG. 7 vs Tulsa	2C(3) JUL. 25 vs Tulsa	6C AUG. 7 vs Tulsa	7C JUL. 25 vs Tulsa		4C JUL. 25 vs Tulsa	4C AUG. 13 at Conn.	2C JUN. 6 vs Pho.	12C AUG. 20 at Pho.
LE'COE Willingham	26 (2) JUL. 17 at Minn.	6 JUL. 6 vs N.Y.	4 JUL. 27 vs Pho.	5 AUG. 5 vs Conn.	8T JUL. 25 vs Tulsa	10 JUL. 25 vs Tulsa	2 (6) AUG. 15 J at Wash.		3 (2) JUN. 25 vs Ind.	1 (5) AUG. 7 vs Tulsa	13 JUL. 6 vs N.Y.
TANISHA Wright	46C JUL. 14 at Pho.	8 JUL. 14 at Pho.	7 May. 16 vs L.A.	2 (6) AUG. 17 vs Minn.	7C MAY. 22 at Pho.	9C MAY. 22 at Pho.	JUN. 29 A	3 (6) NUG. 3 It Tulsa	5 (2) JUL. 17 at Minn.	1 (9) AUG. 20 at Pho.	20 JUL. 14 at Pho.
STORM High Games	275 JUL. 14 at Pho.	40 (2) AUG. 7 vs Tulsa	30 May. 16 vs L.a.	23 AUG. 7 vs Tulsa	39 JUL. 14 at Pho.	57 (2) AUG. 7 vs Tulsa	JUL. 14	17 MAY. 22 t Pho.	26 AUG. 3 at Tulsa	8 AUG. 10 at Atl.	111 (2) AUG. 7 vs Tulsa
STORM Low Games	200 (32) AUG. 21 vs L.A.	23 (2) JUN. 17 at Ind.	6 (2) AUG. 20 at Pho.	5 AUG. 13 at Conn.	16 (2) JUL. 20 at S.A.	24 (2) AUG. 13 at Conn.	MAY. 16 J	2 UL. 6 vs N.Y.	8 MAY. 30 at S.A.	1 (5) JUL. 20 at S.A.	65 JUN. 17 at Ind.
OPPONENTS High Games	275 JUL. 14 at Pho.	41 JUL. 14 at Pho.	25 (2) AUG. 3 at Tulsa	22 AUG. 10 at Atl.	33 JUL. 14 at Pho.	47 AUG. 10 at Atl.	27 AUG. 13 A at Conn. a		24 MAY. 22 at Pho.	9 MAY. 27 at Chi.	107 JUL. 14 at Pho.
OPPONENTS Low Games	200 (32) AUG. 21 vs L.A.	18 MAY. 30 at S.A.	4 JUL. 25 vs Tulsa	4 AUG. 3 at Tulsa	13 JUL. 6 vs N.Y.	21 (2) AUG. 7 vs Tulsa		2 (3) JUL. 3 at L.A.	9 JUL. 6 vs N.Y.	1 (5) JUL. 25 vs Tulsa	56 MAY. 30 at S.A.
"O" ' I' - I I											

<sup>&</sup>quot;C" indicates a new career-high, "T" a tied career-high.

Numbers in parentheses indicate the number of games in which a player or team has reached a given total (if more than one).

#### **2010 TRANSACTIONS**

Dec.14, 2009 - Selected guard Chelsea Newton in the Sacramento Monarchs Dispersal Draft

Dec. 17, 2009 - Re-signed Assistant Coach Nancy Darsch

Jan. 21, 2010 - Hired Jenny Boucek as director of player development and scouting

Feb. 9, 2010 - Signed forward Le'coe Willingham, formerly of the Phoenix Mercury

March 3, 2010 - Signed forward Jana Veselá to a training camp contract

March 11, 2010 - Re-signed forward Lauren Jackson to a multi-year contract

March 17, 2010 - Signed forward Devanei Hampton to a training camp contract

April 1, 2010 - Signed forwards Abby Bishop, Laura Kurz and Aja Parham to training camp contracts

April 8, 2010 - Selected guard Alison Lacey (first round, No. 10 overall), guard Tanisha Smith (second round, No. 22 overall) and center Tijana Krivacevic (third round, No. 34 overall) in the 2010 WNBA Draft

April 8, 2010 - Announced forward Katie Gearlds will forego the 2010 WNBA season

April 8, 2010 - Signed guard Lindsey Wilson to a training camp contract

April 14, 2010 - Signed guard Loree Moore to a training camp contract

April 22, 2010 - Signed forward Svetlana Abrosimova and released center Janell Burse

April 27, 2010 - Chelsea Newton announces her retirement from the WNBA

April 30, 2010 - Waived Tanisha Smith


May 6, 2010 - Waived Heather Bowman

May 10, 2010 - Waived Lindsey Wilson and Devanei Hampton

May 11, 2010 - Waived Laura Kurz

May 14, 2010 - Waived Loree Moore, Ashley Walker and Aja Parham

# STORM ALL-TIME RECORDS



## YEAR-BY-YEAR RECORD

SEASON	номе	ROAD	TOTAL
SEASUN	HUIVIE	KUAD	IUIAL
2000	4-12	2-14	6-26 (.188)
2001	5-11	5-11	10-22 (.313)
2002	10-6	7-9	17-15 (.531)
2003	13-4	5-12	18-16 (.529)
2004	13-4	7-10	20-14 (.588)*
2005	14-3	6-11	20-14 (.588)
2006	9-8	9-8	18-16 (.529)
2007	12-5	5-12	17-17 (.500)
2008	16-1	6-11	22-12 (.647)
2009	13-4	7-10	20-14 (.588)
2010	17-0	11-6	28-6 (.824)*
Totals	126-58	70-114	196-172
*Won WNBA championship			







## **ALL-TIME OVERTIME RESULTS**

DATE	OPPONENT	RESULT	
6/13/00	Los Angeles	W, 69-59	
8/6/00	Portland	W, 66-58	
8/8/00	Los Angeles	L, 52-60	
6/4/01	at Indiana	W, 74-71	
7/3/01	Washington	L, 69-72 (40T)	
7/24/01	Detroit	W, 74-69	
6/4/02	Minnesota	W, 78-68	
7/7/02	at Miami	L, 61-65	
5/30/03	Los Angeles	L, 74-77	
8/20/03	at San Antonio	L, 70-78	
7/17/04	Washington	W, 85-83	
6/15/05	Minnesota	L, 81-86	
7/24/07	at Washington	L, 96-97	
7/22/09	Los Angeles	W, 98-87 (30T)	
8/1/09	San Antonio	W, 85-82	
8/4/09	Phoenix	L, 90-101	
8/6/09	at Los Angeles	L, 75-79	
8/29/09	Atlanta	W, 91-84 (20T)	
9/10/09	Phoenix	L, 84-92	
5/22/10	at Phoenix	W, 95-89	
7/14/10	at Phoenix	W, 111-107 (30T)	
Totals	21 Overtime G	ames	11-10 (

11-10 (.524)

(Home: 8-6; Road: 3-4)

# **ON OPENING NIGHT**

UII UI III							
HOME OPENER	RS (7-4)			ROAD OPENERS (6-5)			
DATE	OPPONENT	RESULT	SCORE	DATE	OPPONENT	RESULT	SCORE
6/1/00	Houston	L	47-77	* 5/31/00	Sacramento	L	60-76
* 5/31/01	Phoenix	W	83-70	6/3/01	Washington	L	63-68
* 5/30/02	New York	L	61-78	6/2/02	Portland	W	57-47
5/30/03	Los Angeles	L	74-77 (OT)	* 5/22/03	Houston	L	64-75
* 5/20/04	Minnesota	W	88-85	5/28/04	Phoenix	L	76-84
* 5/21/05	Los Angeles	L	50-68	6/2/05	Phoenix	W	78-67
* 5/21/06	Los Angeles	W	90-67	5/25/06	Phoenix	W	94-81
* 5/19/07	Houston	W	82-69	5/25/07	San Antonio	L	71-82
* 5/17/08	Chicago	W	67-61	5/22/08	Phoenix	W	87-83
6/7/09	Sacramento	W	80-70	* 6/6/09	Sacramento	W	71-61
* 5/16/10	Los Angeles	W	81-67	5/22/10	Phoenix	W	95-89 (OT)
* Season Opening Games (7-4)							

# **OPENING NIGHT STARTING LINEUPS**

2000	2004	2008
Sonja Henning	Sue Bird	Sue Bird
Edna Campbell	Betty Lennox	Sheryl Swoopes
Quacy Barnes	Kamila Vodichkova	Yolanda Griffith
Katrina Hibbert	Sheri Sam	Swin Cash
Kamila Vodichkova	Lauren Jackson	Lauren Jackson
2001	2005	2009
Sonja Henning	Sue Bird	Sue Bird
Semeka Randall	Betty Lennox	Lauren Jackson
Simone Edwards	Janell Burse	Shannon Johnson
Katy Steding	Mandisa Stevenson	Camille Little
Lauren Jackson	Lauren Jackson	Tanisha Wright
2002	2006	2010
Sue Bird	Sue Bird	Sue Bird
Semeka Randall	Betty Lennox	Lauren Jackson
Simone Edwards	Wendy Palmer	Swin Cash
Adia Barnes	Iziane Castro Marques	Camille Little
Danielle McCulley	Lauren Jackson	Tanisha Wright
2003	2007	
Sue Bird	Sue Bird	
Sandy Brondello	Betty Lennox	
Alisa Burras	Janell Burse	
Adia Barnes	Iziane Castro Marques	

## STORM LEADERS FOR MOST STARTS ON OPENING NIGHT

Lauren Jackson

Sue Bird	9
Lauren Jackson	9
Betty Lennox	4
Adia Barnes	2
Swin Cash	2
Simone Edwards	2
Sonja Henning	2
Camille Little	2
Semeka Randall	2
Kamila Vodichkova	2
Tanisha Wright	2

Lauren Jackson

## **HIGH/LOW SCORING GAMES - WIN/LOSS STREAKS**

STORM HI	GHEST SCORING	GAMES		OPPONENT	'S HIGHEST SCORII	IG GAMES
POINTS	OPPONENT	DATE	RESULT	POINTS	OPPONENT	DATE
111	Tulsa	8/7/10	111-65	107	at Phoenix	7/14/10
111	at Phoenix	7/14/10	111-107 (30T)	101	Phoenix	8/4/09
111	Phoenix	8/4/07	111-101	101	Phoenix	8/4/07
100	Phoenix	5/23/07	100-87	97	at Washington	7/24/07
98	Los Angeles	7/22/09	98-87	97	at Detroit	8/9/07
97	at Phoenix	6/6/06	97-87	95	at Minnesota	8/7/07
97	Phoenix	6/6/2010	97-74	95	Detroit	8/17/03
97	Los Angeles	8/17/07	97-77	94	at Phoenix	7/25/08
96	Minnesota	9/6/08	96-88	92	San Antonio	7/29/07
95	at Phoenix	5/22/6	95-89(OT)	92	Connecticut	7/16/06
96	at Washington	7/24/07	96-97	90	at Indiana	6/13/07
95	Connecticut	6/22/05	95-86			

POINTS	OPPONENT	DATE	RESULT
36	Cleveland	6/14/01	36-58
38	at Charlotte	7/7/01	38-48
42	at Miami	7/10/00	42-59
43	at Portland	6/19/01	43-58
45	at Indiana	7/14/00	45-64
46	at Sacramento	8/9/00	46-79
47	at Houston	8/19/03	47-52
47	Houston	6/1/00	47-77

POINTS	OPPONENT	DATE	RESULT
107	at Phoenix	7/14/10	111-107
101	Phoenix	8/4/09	90-101
101	Phoenix	8/4/07	111-101
97	at Washington	7/24/07	96-97
97	at Detroit	8/9/07	70-97
95	at Minnesota	8/7/07	74-95
95	Detroit	8/17/03	86-95
94	at Phoenix	7/25/08	80-94
92	San Antonio	7/29/07	88-92
92	Connecticut	7/16/06	83-92
90	at Indiana	6/13/07	62-90

POINTS	OPPONENT	DATE	RESULT
45	Phoenix	6/3/04	72-45
47	at Portland	6/2/02	57-47
47	at Utah	6/25/01	65-47
47	at Los Angeles	7/10/07	82-47
48	Phoenix	7/19/02	89-48
48	at Charlotte	7/7/01	38-48
49	Washington	6/29/08	64-49
49	Houston	8/28/08	66-49
51	at San Antonio	8/23/05	78-51
51	San Antonio	5/29/05	79-51
51	Indiana	6/10/03	78-51

#### LONGEST WINNING STREAKS

STREAK	DATES OF STREAK	END OF STREAK	STREAK ENDED BY	SCORE
13	6/18/10 to 7/26/10	8/1/10	at Minnesota	71-72
7	6/29/08 to 7/18/08	7/20/08	at Washington	57-89
6	8/18/09 to 9/1/09	9/3/09	at Washington	67-78
6*	8/11/07 to 5/22/08	5/24/08	at San Antonio	72-87
6	7/15/05 to 7/31/05	8/4/05	at Indiana	68-78
6	6/3/04 to 6/19/04	6/22/04	Houston	57-63
5	7/12/04 to 7/24/04	7/27/04	at Houston	55-80
5	7/25/02 to 8/1/02	8/4/02	at Minnesota	60-73
5	5/5/30/10 to 6/11/10	6/17/10	at Indiana	65-72
* Streak over two	seasons			

#### LONGEST LOSING STREAKS

STREAK	DATES OF STREAK	END OF STREAK	STREAK ENDED BY	SCORE
8	6/15/00 to 7/3/00	7/5/00	at Minnesota	67-60
7	7/7/01 to 7/21/01	7/24/01	Detroit	74-69
6	7/6/00 to 7/19/00	7/21/00	Minnesota	67-61
5	8/12/03 to 8/20/03	8/23/03	Houston	71-64

#### LONGEST HOME WINNING STREAKS

STREAK	DATES OF STREAK	END OF STREAK	STREAK ENDED BY	SCORE
17	5/16/10 to Current			
15*	6/20/08 to 7/9/09	7/12/09	Chicago	81-86
10*	8/4/07 to 6/11/08	6/16/08	Connecticut	67-74
10*	7/15/05 to 5/21/06	5/23/06	Houston	59-84
8	6/22/03 to 8/8/03	8/12/03	San Antonio	77-87
7	7/1/04 to 8/1/04	9/1/04	Sacramento	65-73
6*	8/23/03 to 6/11/04	6/22/04	Houston	57-63

#### **LONGEST ROAD WINNING STREAKS**

STREAK	DATES OF STREAK	END OF STREAK	STREAK ENDED BY	SCORE
6	6/18/10 to 7/20/10	8/1/10	at Minnesota	71-72
5	7/22/06 to 8/8/06	8/10/06	at San Antonio	65-75
4	6/5/04 to 6/19/04	7/7/04	at Washington	69-72
4	7/25/02 to 8/1/02	8/4/02	at Minnesota	60-73

#### **LONGEST HOME LOSING STREAKS**

STREAK	DATES OF STREAK	END OF STREAKST	REAK ENDED BY SCOR	E
7	6/15/00 to 7/19/00	7/21/00	Minnesota	67-61
4	7/16/06 to 7/30/06	8/3/06	Washington	86-78
4	6/30/01 to 7/20/01	7/24/01	Detroit	74-69

#### **LONGEST ROAD LOSING STREAKS**

STREAK	DATES OF STREAK	END OF STREAKSTREAK ENDED BY	SCORE
10*	7/6/00 to 6/3/01 6/4/01	at Indiana	74-71 (OT)
9*	7/18/03 to 6/1/04 6/5/04	at Sacramento	65-63
8	7/7/01 to 8/11/01 6/2/02	at Portland	57-47
5	6/24/05 to 7/6/05 7/16/05	at Los Angeles	78-70

### **LARGEST MARGINS OF VICTORY/DEFEAT**

						I ADOLOG MADOLING OF DEFENT
LARGEST MA	ARGINS OF VICTOR	RY		LARGEST N	LARGEST MARGINS OF DEFE	LARGEST MARGINS OF DEFEAT
MARGIN	OPPONENT	DATE	SCORE	MARGIN	MARGIN OPPONENT	MARGIN OPPONENT DATE
46	Tulsa	8/7/10	111-65	33		
41	Phoenix	7/19/02	89-48	33		
40	San Antonio	6/22/03	93-53	32		
37	at New York	7/22/06	91-54	30		
36	Los Angeles	8/6/03	92-56	30		
35	at Los Angeles	7/10/07	82-47			
32	Charlotte	8/1/04	87-55	28		
31	New York	7/1/07	84-53	27		
				27	27 at Los Angeles	27 at Los Angeles 6/28/09
30	San Antonio	6/23/06	87-57	26	26 at Houston	26 at Houston 7/25/00
29	Phoenix	7/25/03	82-53	25	25 Houston	25 Houston 5/23/06
28	San Antonio	5/29/05	79-51	25		
28	at SA	5/30/10	90-62	20	25 at Houston	25 at Houston 1721704

#### STORM TEAM RECORDS

#### MOST POINTS SCORED

GAME: 111 3x, MR Tulsa 8/7/10 HALF: 61 Phoenix 8/4/07

#### FEWEST POINTS SCORED

GAME: 36 Cleveland 6/14/01 HALF: 9 Cleveland 5/14/01

#### FIELD GOALS MADE

GAME: 40 Tulsa 8/7/10 LOW GAME: 13 Phoenix 7/27/01 13 at Miami 7/10/00

#### FIELD GOALS ATTEMPTED

GAME: 100 at Phoenix 7/14/10 (30T)

#### FIELD GOAL PERCENTAGE

HIGHEST: .587 at Sacramento 6/05/04 (27-46) LOWEST: .237 Los Angeles 5/21/05 (18-76)

#### THREE-POINT FIELD GOALS MADE

GAME: 14 Los Angeles 7/22/09 (30T) LOW GAME: 0 Houston 6/1/08 0 at Charlotte 6/12/05

#### THREE-POINT FIELD GOALS ATTEMPTED

GAME: 32 Los Angeles 7/22/09 (30T) 32 Los Angeles 5/21/05 LOW GAME: 3 Connecticut 9/12/04

## THREE- POINT FIELD GOAL PERCENTAGE

GAME: .750 New York 7/23/03 (6-8) LOW GAME: .000 Houston 6/1/08 (0-9) .000 at Charlotte 6/12/05 (0-6)

#### FREE THROWS MADE

GAME: 33 Minnesota 9/6/08 LOW GAME: 1 at Los Angeles 9/14/08

#### FREE THROWS ATTEMPTED

GAME: 43 Minnesota 9/6/08 LOW GAME: 2 at Los Angeles 9/14/08 2 at Phoenix 7/6/05

#### FREE THROW PERCENTAGE

GAME:1.000 7 times, last at Minnesota 7/17/10 (15-15) LOW GAME: .400 at Houston 8/19/03 (4-10)

#### REBOUNDS

GAME: 57 Tulsa 8/7/10 LOW GAME: 15 at Sacramento 8/9/00

#### OFFENSIVE REBOUNDS

GAME: 23 Tulsa 8/7/10 TIE: 23 Phoenix 6/11/08 LOW GAME: 2 Detroit 6/7/08 2 at Los Angeles 7/27/00

#### DEFENSIVE REBOUNDS

GAME: 39 at Phoenix 7/14/10 LOW GAME: 10 at Sacramento 8/9/00

#### ASSISTS

GAME: 26 at Phoenix 7/17/10 26 Minnesota 7/5/08 LOW GAME: 5 Phoenix 7/27/01 5 at Miami 7/10/00

#### PERSONAL FOULS

GAME: 35 at Miami 7/10/00 LOW GAME: 6 Miami 7/30/00

#### STEALS

GAME: 17 at Phoenix 5/22/10 17 at San Antonio 9/12/09 LOW GAME: 1 at Phoenix 7/25/06 1 at Houston 6/28/05 1 Connecticut 6/22/05

#### TURNOVERS

GAME: 28 Atlanta 8/29/09 (20T) 28 Indiana 7/9/06 LOW GAME: 5 at Charlotte 6/30/03

#### BLOCKED SHOTS

GAME: 12 Utah 8/11/02

LOW GAME: 0 9 times, last at Sacramento 7/17/09

#### **OPPONENT TEAM RECORDS**

#### MOST POINTS SCORED

GAME: 107 at Phoenix 7/14/10 (3 0T) 101 Phoenix 8/4/09 101 Phoenix 8/4/07 HALF: 58 Detroit 8/17/03 58 Phoenix 8/4/07

#### FEWEST POINTS SCORED

GAME: 45 Phoenix 6/3/04 HALF: 15 at Washington 7/3/01

#### FIELD GOALS MADE

GAME: 41 at Phoenix 7/14/10 LOW GAME: 10 at Miami 7/10/00

#### FIELD GOALS ATTEMPTED

GAME: 98 at Phoenix 7/14/10 LOW GAME: 41 at Miami 7/10/00

#### FIELD GOAL PERCENTAGE

HIGHEST: .636 at Phoenix 8/3/00 (28-44) LOWEST: .244 at Miami 7/10/00 (10-41)

#### THREE-POINT FIELD GOALS MADE

GAME: 11 Phoenix 6/21/06 11 Phoenix 5/23/07

# LOW GAME: 0 8 times, last, vs. Houston 8/28/08

THREE-POINT FIELD GOALS ATTEMPTED

GAME: 30 Phoenix 5/23/07 LOW GAME: 1 at San Antonio 6/19/04

#### THREE-POINT FIELD GOAL PERCENTAGE

GAME: 1.000 at Houston 6/28/05 (3-3) 1.000 at San Antonio 6/19/04 (1-1) LOW GAME: 000 8 times. last vs. Houston 8/28/08 (0-11)

### FREE THROWS MADE

GAME: 38 at Miami 7/10/00 LOW GAME:1 Miami 7/30/00 1 at Houston 7/6/07

### FREE THROWS ATTEMPTED

GAME: 55 at Miami 7/10/00 LOW GAME: 1 Miami 7/30/00

#### FREE THROW PERCENTAGE

GAME: 1.000 Los Angeles 8/21/10 (15-15) 1.000 Tulsa 7/25/10 (4-4) LOW GAME: .286 Indiana 7/22/04 (2-7)

## REBOUNDS

GAME: 50 Washington 7/3/01 (40T) 48 at Los Angeles 8/4/01 LOW GAME: 17 Phoenix 6/03/04

#### OFFENSIVE REBOUNDS

GAME: 22 at Atlanta 8/10/10 LOW GAME: 1 at San Antonio 6/30/05 1 at New York 7/2/02

#### DEFENSIVE REBOUNDS

GAME: 36 Washington 7/3/01 (40T) 33 at Phoenix 7/14/10 (30T) LOW GAME: 11 Phoenix 6/03/04

#### ASSISTS

GAME: 29 at Minnesota 8/7/07 LOW GAME: 3 Minnesota 8/8/03

#### PERSONAL FOULS

GAME: 34 at Atlanta 9/16/10 LOW GAME: 7 Houston 5/22/03

#### STEALS

GAME: 19 at Washington 7/20/08 LOW GAME: 1 Connecticut 6/22/05

#### TURNOVERS

GAME: 27 Los Angeles 7/22/09 LOW GAME: 6 at San Antonio 8/23/05 6 Connecticut 6/22/05 6 at Minnesota 8/7/07

#### BLOCKED SHOTS

GAME: 12 at Phoenix 7/6/05 LOW GAME: 0 12 times, last vs. Detroit 6/7/08

# STORM INDIVIDUAL RECORDS

	HIGH	PLAYER		OPPONENT	DATE
MINUTES	55		Weekinster		
MINUTES		Lauren Jackson	Washington	7/3/01 (40T)	7 (00 (00 (007)
	51	Camille Little		Los Angeles	7/22/09 (30T)
	50	Sue Bird		at Phoenix	7/14/10 (30T)
	49	Sue Bird		Los Angeles	7/22/09 (30T)
	44	Swin Cash		Los Angeles	7/22/09 (30T)
POINTS	47	Lauren Jackson	at Washington	7/24/07 (OT)	
	36	Lauren Jackson	at Detroit	8/18/09	
REBOUNDS	20	Lauren Jackson	Charlotte	7/31/03	
ASSISTS	14	Sue Bird		Minnesota	7/1/06
STEALS	7	Sue Bird		Los Angeles	5/21/06
BLOCKED SHOTS	8	Lauren Jackson	Utah	8/11/02	
FIELD GOALS MADE	18	Lauren Jackson	at Washington	7/24/07	
FIELD GOALS ATTEMPTED	29	Lauren Jackson	Washington	7/3/01 (40T)	
	28	Lauren Jackson	at Washington	7/24/07 (OT)	
THREE-POINT FIELD GOALS MADE	7	Sue Bird	•	Los Angeles	7/22/09 (30T)
THREE-POINT FIELD GOALS ATTEMPTED	14	Sue Bird		Los Angeles	7/22/09 (30T)
FREE THROWS MADE	15	Lauren Jackson	Los Angeles	8/17/07	
FREE THROWS ATTEMPTED	16	Lauren Jackson	San Antonio	8/12/03	
	16	Lauren Jackson	Los Angeles	8/17/07	

# **OPPONENT INDIVIDUAL RECORDS**

	HIGH	PLAYER	OPPONENT	DATE
MINUTES	55	Vicky Bullet	Washington	7/3/01 (40T)
	52	Candice Dupree	at Phoenix	7/14/10 (30T)
	52	Tina Thompson	Los Angeles	7/22/09 (30T)
POINTS	44	Diana Taurasi	Phoenix	7/14/10 (30T)
REBOUNDS	18	Cheryl Ford	Detroit	7/28/06
ASSISTS	11	Temeka Johnson	Los Angeles	5/21/06
	11	Nikki Teasley	Los Angeles	9/18/04
STEALS	7	Tamika Catchings	at Indiana	8/4/05
BLOCKED SHOTS	6	Erika de Souza	Atlanta	8/29/09
	6	Tangela Smith	Charlotte	7/29/05
FIELD GOALS MADE	16	Diana Taurasi	at Phoenix	7/14/10 (30T)
FIELD GOALS ATTEMPTED	33	Diana Taurasi	at Phoenix	7/14/10 (30T)
THREE-POINT FIELD GOALS MADE	7	Katie Smith	Minnesota	6/14/03
	7	Diana Taurasi	Phoenix	6/11/08
THREE-POINT FIELD GOALS ATTEMPTED	12	Diana Taurasi	Phoenix	6/11/08
FREE THROWS MADE	13	Marlies Askamp	at Miami	7/10/00
FREE THROWS ATTEMPTED	18	Marlies Askamp	at Miami	7/10/00

# ALL-TIME 30+ POINTS PERFORMANCES

PLAYER	OPPONENT	DATE	POINTS
Lauren Jackson	at Washington	7/24/07	47 (OT)
Lauren Jackson	at Detroit	8/18/09	36
Lauren Jackson	at Los Angeles	6/24/07	35
Lauren Jackson	at Phoenix	5/25/06	35
Lauren Jackson	Minnesota	7/5/08	34
Betty Lennox	Washington	8/11/07	34
Lauren Jackson	Los Angeles	8/6/03	34
Lauren Jackson	Phoenix	7/27/10	33
Lauren Jackson	New York	7/3/08	33
Lauren Jackson	Washington	7/17/04	33
Sue Bird	Portland	8/9/02	33
Lauren Jackson	Chicago	6/26/07	33
Lauren Jackson	at Phoenix	7/17/07	33
Lauren Jackson	Atlanta	6/1/10	32
Lauren Jackson	Los Angeles	6/26/09	32
Lauren Jackson	Los Angeles	8/17/07	32
Lauren Jackson	Sacramento	7/3/04	32
Lauren Jackson	San Antonio	8/12/03	32
Lauren Jackson	Connecticut	8/5/10	31
Lauren Jackson	San Antonio	6/29/10	31
Lauren Jackson	Phoenix	5/23/07	31
Lauren Jackson	Sacramento	7/3/05	31
Lauren Jackson	at Sacramento	10/1/04	31*
Lauren Jackson	Minnesota	5/20/04	31
Lauren Jackson	at Phoenix	5/22/08	30
Lauren Jackson	at Minnesota	7/20/03	30
Lauren Jackson	Minnesota	6/9/07	30
Lauren Jackson	Houston	6/15/07	30
Lauren Jackson	Sacramento	6/31/07	30
Total: 25			
* Playoffs			



# **ALL-TIME DOUBLE-DOUBLES**

PLAYER	DATE	OPPONENT	PTS	REB	AST
Lauren Jackson	7/3/01	Washington	24	12	
Lauren Jackson	7/4/01	at Portland	18	12	
Lauren Jackson	7/18/01	at Minnesota	21	10	
Lauren Jackson	7/27/01	Phoenix	16	13	
Kamila Vodichkova	6/4/02	Minnesota	12	12	
Lauren Jackson Lauren Jackson	6/18/02 6/20/02	Los Angeles at Sacramento	23	10	
Sue Bird	7/5/02	at Sacramento at Cleveland	15 12	11	12
Lauren Jackson	7/7/02	at Miami	13	11	12
Sue Bird	7/25/02	at Orlando	10		11
Lauren Jackson	7/27/02	at Washington	25	10	
Kamila Vodichkova	8/1/02	at Los Angeles	18	10	
Sue Bird	8/1/02	at Los Angeles	17		10
Lauren Jackson	8/9/02	Portland	23	13	
Sue Bird	5/22/03	at Houston	19		10
Lauren Jackson Lauren Jackson	6/3/03 6/7/03	Sacramento Phoenix	22 27	13 14	
Lauren Jackson Lauren Jackson	6/17/03	at Phoenix	23	10	
Sue Bird	6/19/03	at Los Angeles	15		12
Sue Bird	6/27/03	at Cleveland	11		12
Sue Bird	6/28/03	at Indiana	11		11
Simone Edwards	6/28/03	at Indiana	14	11	
Sue Bird	7/3/03	Washington	21		10
Sue Bird	7/15/03	Houston	13		10
Kamila Vodichkova	7/23/03	New York	14	10	
Lauren Jackson	7/25/03	Phoenix	26 23	10 10	
Lauren Jackson Lauren Jackson	7/26/03 7/30/03	at Sacramento Charlotte	23	20	
Lauren Jackson	8/2/03	at Minnesota	16	12	
Sue Bird	8/6/03	Los Angeles	10		10
Lauren Jackson	8/6/03	Los Angeles	34	13	
Lauren Jackson	8/8/03	Minnesota	16	11	
Lauren Jackson	8/12/03	San Antonio	32	18	
Lauren Jackson	8/17/03	Detroit	23	13	
Lauren Jackson	8/19/03	at Houston	16 22	15 14	
Lauren Jackson Betty Lennox	8/20/03 5/20/04	at San Antonio Minnesota	22 18	14 10	
Lauren Jackson	5/28/04	at Phoenix	20	11	_
Kamila Vodichkova	6/11/04	Connecticut	18	10	
Lauren Jackson	6/15/04	at New York	16	12	
Kamila Vodichkova	6/22/04	Houston	10	12	
Sheri Sam	7/1/04	San Antonio	11	10	
Lauren Jackson	7/3/04	Sacramento	32	12	
Sheri Sam		at Minnesota*	11	10	
Lauren Jackson Sue Bird		at Sacramento* Sacramento*	31 10	13	14
Sheri Sam	10/5/04	Sacramento*	12	10	14
Lauren Jackson	10/10/04	Connecticut*	15	11	
Lauren Jackson	5/27/05	Houston	17	12	
Lauren Jackson	6/2/05	at Phoenix	12	14	
Janell Burse	6/4/05	Indiana	15	10	
Lauren Jackson	6/4/05	Indiana	24	15	
Lauren Jackson	6/12/05	at Charlotte	17	14	
Lauren Jackson	6/22/05	Connecticut	23	17	
Lauren Jackson Lauren Jackson	6/30/05 7/3/05	San Antonio Sacramento	17 31	15 13	
Betty Lennox	7/6/05	at Phoenix	17	11	_
Janell Burse	7/19/05	Phoenix	15	11	
Lauren Jackson	7/31/05	Los Angeles	17	10	
Sue Bird	8/6/05	at New York	12	_	10
Lauren Jackson		at Minnesota	17	10	
Janell Burse		at Houston	15	11	
Lauren Jackson		Minnesota	18	11	
Lauren Jackson		at Sacramento	16	15	
Lauren Jackson Lauren Jackson		at San Antonio at Houston*	10 19	11 13	
Wendy Palmer		at Houston Los Angeles	18	13	
Janell Burse		Phoenix	12	10	
Janell Burse		at Connecticut	23	14	
Lauren Jackson	6/15/06	at Chicago	27	10	
Lauren Jackson	6/21/06	Phoenix	28	14	

# ALL-TIME DOUBLE-DOUBLES

ALL-LIMIT DOOD!	L-DUUDLL3				
PLAYER	DATE	OPPONENT	PTS	REB	AST
Lauren Jackson	6/27/06	Sacramento	16	12	
Sue Bird	7/1/06	Minnesota	11		14
Lauren Jackson	7/1/06	Minnesota	25	10	
Janell Burse	7/14/06		12	14	
Janell Burse	7/16/06			13	
Lauren Jackson	7/16/06	Connecticut	20	11	
Betty Lennox	7/20/06	at Charlotte	13	10	
Lauren Jackson	7/23/06	at Washington	18	11	
Lauren Jackson	7/25/06	at Phoenix	16	12	
Janell Burse	8/5/06	Charlotte	23	12	
Lauren Jackson	8/5/06	Charlotte	20	11	
Lauren Jackson	8/22/06	at Los Angeles* 19	10		
Lauren Jackson	5/19/07	Houston	23	10	
Janell Burse	5/23/07	Phoenix	13	19	
Lauren Jackson	5/25/07	at San Antonio	16	11	
Janell Burse	5/25/07	at San Antonio	19	11	
Lauren Jackson	6/2/07	San Antonio	20	14	11
Sue Bird Lauren Jackson	6/12/07 6/22/07		13 16	10	11
Lauren Jackson	6/24/07			10	
Lauren Jackson	6/26/07		33	12	
Lauren Jackson	7/1/07			11	
Sue Bird	7/3/07		10		11
Lauren Jackson	7/6/07			13	
Lauren Jackson	7/7/07	at San Antonio	15	13	
Lauren Jackson	7/10/07			13	
Lauren Jackson	7/17/07			11	
Lauren Jackson	7/20/07	at Connecticut	19	14	
Lauren Jackson	7/22/07		23	17	
Lauren Jackson	7/24/07	at Washington	47	14	
Lauren Jackson	7/27/07		27	10	
Janell Burse	8/3/07		10	11	
Lauren Jackson	8/4/07	Phoenix	23	12	
Lauren Jackson	8/17/07	Los Angeles	32	15	
Lauren Jackson	8/26/07	Phoenix*	22	14	
Lauren Jackson	6/11/08	Phoenix	20	14	
Sue Bird	7/5/08	Minnesota	12		11
Camille Little	7/20/08			12	
Swin Cash	7/22/08			11	
Lauren Jackson	6/12/09			11	
Swin Cash	7/7/09			12	
Camille Little	7/22/09			14	
Swin Cash	7/28/09			11	
Swin Cash	8/1/09			10	
Lauren Jackson	8/1/09			13	
Swin Cash	8/4/09			11	
Lauren Jackson	8/4/09			11	
Lauren Jackson	8/13/09			10	
Camille Little	8/27/09			10	
Swin Cash Camille Little	8/29/09			10	
	9/1/09			13	
Swin Cash Lauren Jackson	9/20/09 5/16/10			10 10	
Lauren Jackson	5/27/10			11	
Lauren Jackson	6/1/10			10	
Sue Bird	6/6/10		12		11
Lauren Jackson	6/18/10			12	
Sue Bird	6/18/10		22		10
Lauren Jackson	6/20/10			14	
Tanisha Wright	6/27/10				10
Lauren Jackson	6/29/10			15	
	6/29/10				12
	8/1/10		16		10
	8/7/10			10	
Camille Little	8/17/10			14	
Lauren Jackson	9/2/10	Phoenix*	23	17	
	9/12/10			 11	
Total: 138 (Regular Sea					

\*Playoffs

#### **STORM ALL-TIME RECORDS**

#### STORM DOUBLE-DOUBLE LEADERS

Lauren Jackson 80 (incl. 6 playoff games) Sue Bird 19 (incl. 1 playoff game) Janell Burse

Swin Cash 11 (incl. 1 playoff game) Camille Little 6 (incl. 1 playoff game)

Kamila Vodichkova 5 Betty Lennox 3

Sheri Sam 3 (incl. 2 playoff games)

Tanisha Wright Simone Edwards 1 Wendy Palmer

#### **AWARD WINNERS/ALL-STARS/LEAGUE LEADERS**

#### WNBA MOST VALUABLE PLAYER

2007 Lauren Jackson 2010 Lauren Jackson







#### WNBA FINALS MOST VALUABLE PLAYER

2004 Betty Lennox



#### **ALL-WNBA TEAM**

2003 Sue Bird (First Team) Lauren Jackson (First Team) 2004 Sue Bird (First Team) Lauren Jackson (First Team) 2005 Sue Bird (First Team) Lauren Jackson (First Team) 2006 Lauren Jackson (First Team)

2007 Lauren Jackson (First Team) 2008 Sue Bird (Second Team)

Lauren Jackson (Second Team)

2009 Lauren Jackson (First Team) 2010 Sue Bird (Second Team)

Lauren Jackson (First Team)



#### STORM ALL-STAR GAME PARTICIPANTS

2001 Lauren Jackson

2002 Sue Bird, Lauren Jackson

2003 Sue Bird, Lauren Jackson

2004 (No All-Star Game held due to Olympics)

2005 Sue Bird, Lauren Jackson

Coaches: Anne Donovan, Jenny Boucek , Jessie Kenlaw

2006 Sue Bird, Lauren Jackson

2008 (No All-Star Game held due to Olympics)

2009 Sue Bird, Swin Cash, Lauren Jackson

2010 Sue Bird, Swin Cash, Lauren Jackson



#### **STORM LEAGUE LEADERS**

PLAYER	YEAR	CATEGORY	AVG/PCT
Sue Bird	2002	Free Throw Pct.	.911
Lauren Jackson	2003	Scoring	21.2
Lauren Jackson	2004	Scoring	20.5
Sue Bird	2005	Assists	5.9
Lauren Jackson	2007	Scoring	23.8
Lauren Jackson	2007	Rebounding	9.7
Sue Bird	2009	Assists	5.7

#### **YEAR-BY-YEAR STATISTICAL LEADERS**

AFWK-R	Y-YEAR STA	HISTICA	L LEADER	12					
SCORING (M	IN. 200 POINTS)				FREE THROV	N PERCENTAGE (MI	N. 30 FT MAD	Eì	
YEAR	PLAYER	G	PTS	AVG	YEAR	PLAYER	FT	FTA	PCT
2000	Edna Campbell	16	222	13.9	2000	Kamila Vodichkova	60	78	.769
2001	Lauren Jackson	29	442	15.2	2001	Kamila Vodichkova	38	44	.864
2002	Lauren Jackson	28	482	17.2	2002	Sue Bird	102	112	.911
2003	Lauren Jackson	33	698	21.2	2003	Sue Bird	61	69	.884
2004	Lauren Jackson	31	634	20.5	2004	Sue Bird	73	85	.859
2005	Lauren Jackson	34	597	17.6	2005	Betty Lennox	76	87	.874
2006	Lauren Jackson	30	585	19.5	2006		170	189	.899
2007	Lauren Jackson	31	739	23.8	2007	Betty Lennox	110	121	.909
2008	Sue Bird	33	465	14.1	2008	Lauren Jackson	99	106	.934
2009	Lauren Jackson	26	499	19.2	2009	Tanisha Wright	96	106	.906
2010	Lauren Jackson	32	656	20.5	2010		162	178	.910
	MIN. 100 REBO			2010		N. 30 STEALS)	102		10.10
YEAR	PLAYER	G	REB	AVG	YEAR	PLAYER	G	STL	AVG
2000	Simone Edwards	29	107	3.7	2000	Sonja Henning	32	61	1.91
2001	Lauren Jackson	29	193	6.7	2001	Lauren Jackson	29	54	1.86
2002	Lauren Jackson	28	190	6.8	2002	Sue Bird	32	55	1.72
2003	Lauren Jackson	33	307	9.3	2003	Sue Bird	34	48	1.41
2004	Lauren Jackson	31	207	6.7	2004	Sheri Sam	34	53	1.56
2005	Lauren Jackson	34	313	9.2	2005	Betty Lennox	28	35	1.25
2006	Lauren Jackson	30	227	7.6	2006	Sue Bird	34	61	1.79
2007	Lauren Jackson	31	300	9.7	2007	Sue Bird	29	43	1.48
2008	Yolanda Griffith	30	189	6.3	2007		30/29	43	1.43/1.48
2009	Camille Little	34	222	6.5	2009	Tanisha Wright	33	50	1.5
2010	Lauren Jackson	32	264	8.3	2010	Camille Little	34	55	1.6
	N. 75 ASSISTS)	0 <u>2</u>	204	0.0		HOTS (MIN. 30 BLO		00	1.0
YEAR	PLAYER	G	AST	AVG	YEAR	PLAYER	G G	BS	AVG
2000	Sonja Henning	32	79	2.5	2000	Adia Barnes	31	33	1.06
2001	Sonja Henning	32	93	2.9	2001	Lauren Jackson	29	64	2.21
2002	Sue Bird	32	191	6.0	2002		28	81	2.89
2003	Sue Bird	34	221	6.5	2003	Lauren Jackson	33	64	1.94
2004	Sue Bird	34	184	5.4	2004	Lauren Jackson	31	62	2.00
2005	Sue Bird	30	176	5.9	2005	Lauren Jackson	34	67	1.97
2006	Sue Bird	34	162	4.8	2006	Lauren Jackson	30	51	1.70
2007	Sue Bird	29	143	4.9	2007	Lauren Jackson	31	63	2.03
2008	Sue Bird	33	169	5.1	2008	Lauren Jackson	21	33	1.57
2009	Sue Bird	31	179	5.7	2009	Lauren Jackson	26	45	1.73
2010	Sue Bird	33	190	5.8	2010	Lauren Jackson	32	38	1.19
	PERCENTAGE (MI		1F)	-10	MINITES P	LAYED (MIN. 900 N	IINIITES)		
YEAR	PLAYER	FG FG	FGA	PCT	YEAR	•	G	MIN	AVG
2000	Simone Edwards	83	182	.456	2000	Sonja Henning	32	980	30.6
2001	Simone Edwards	91	190	.479	2001		29	1001	34.5
2002	Simone Edwards	84	158	.532	2002	Sue Bird	32	1121	35.0
2003	Lauren Jackson	254	526	.483	2003	Lauren Jackson	33	1109	33.6
2004	Lauren Jackson	220	460	.478	2004	Lauren Jackson	31	1070	34.5
2005	Janell Burse	127	243	.523	2005	Lauren Jackson	34	1176	34.6
2006	Lauren Jackson	192	359	.535	2006	Sue Bird	34	1065	31.3
2007	Lauren Jackson	258	497	.519	2007	Lauren Jackson	31	1020	32.9
2008	Camille Little	75	141	.532	2008	Sue Bird	33	1111	33.7
2009	Camille Little	124	263	.471	2009	Sue Bird	31	1101	35.5
2010	Camille Little	128	256	.500	2010	Lauren Jackson	32	993	31.0
20.0		0		.000	20.0			200	00

# **STORM ALL-TIME RECORDS**

#### **YEAR-BY-YEAR STATISTICS**

YEAR	G	FGM	FGA	PCT	3FGM	3FGA	PCT	FTM	FTA	PCT	REB	AST	STL	TO	BS	PTS	AVG
2000	32	667	1741	.383	109	364	.299	376	561	.676	793	390	255	525	93	1822	56.9
2001	32	689	1821	.378	128	412	.311	415	606	.685	891	412	273	431	127	1921	60.0
2002	32	794	1948	.408	182	506	.360	418	543	.770	995	514	282	477	151	2188	68.4
2003	34	890	2045	.435	166	500	.332	442	567	.780	1074	548	232	465	138	2388	70.2
2004	34	873	2025	.431	167	439	.380	524	676	.775	1059	552	302	499	131	2437	71.7
2005	34	906	2066	.439	142	429	.331	544	688	.791	1099	520	201	516	158	2498	73.5
2006	34	960	2122	.452	160	475	.337	562	712	.789	1147	514	232	570	127	2642	77.7
2007	34	964	2210	.436	224	639	.351	582	715	.814	1164	533	620	533	151	2734	80.4
2008	34	899	2112	.426	143	453	.316	552	728	.758	1162	530	684	526	140	2493	73.3
2009	34	909	2116	.430	171	486	.352	555	707	.785	1104	536	710	555	150	2544	74.8
2010	34	992	2228	.445	246	667	.369	551	695	.793	1234	636	281	524	128	2781	81.8

#### **STORM ALL-TIME CAREER STATISTICAL LEADERS**

POINTS			BLOCKED SHOTS
1.	Lauren Jackson	5,757	<ol> <li>Lauren Jackson 568</li> </ol>
2.	Sue Bird	3,603	<ol><li>Janell Burse 160</li></ol>
3.	Betty Lennox	1,623	<ol><li>Ashley Robinson 87</li></ol>
REBOUNDS	3		GAMES PLAYED
1.	Lauren Jackson	2,333	<ol> <li>Lauren Jackson 295</li> </ol>
2.	Sue Bird	783	2. Sue Bird 290
3.	Janell Burse	734	<ol><li>Tanisha Wright 202</li></ol>
ASSISTS			MINUTES PLAYED
1.	Sue Bird	1,615	<ol> <li>Lauren Jackson 9,640</li> </ol>
2.	Tanisha Wright	530	2. Sue Bird 9,615
3.	Lauren Jackson	429	<ol> <li>Tanisha Wright 4,450</li> </ol>
STEALS			PERSONAL FOULS
1.	Sue Bird	423	<ol> <li>Lauren Jackson 929</li> </ol>
2.	Lauren Jackson	343	<ol> <li>Tanisha Wright 492</li> </ol>
3.	Tanisha Wright	182	<ol><li>Janell Burse 471</li></ol>

#### WNBA ALL-TIME SCORING LEADERS



Tina Thompson 6,413



iana Tauraci // 731



isa Leslie 6,263



haminua Holdeelaw / 17



atie Smith 5,760



Tamika Catchings 4,66



auren Jackson 5,757



Sheryl Swoopes 4,604



angela Smith 4,773



Becky Hammon 4,56

# STORM HISTORY



#### **STORM HISTORY**

#### **STORM ALL-TIME ATTENDANCE**

YEAR	GAMES	ATTENDANCE	AVERAGE	TOTAL GAMES	TOTAL ATTENDANCE	TOTAL AVERAGE
2000	16	142,594	8,912	16	142,594	8,912
2001	16	95,257	5,954	32	237,851	7,433
2002	16	111,774	6,986	48	349,625	7,284
2003	17	120,857	7,109	65	470,482	7,238
2004	17	135,320	7,960	82	605,802	7,388
2005	17	150,760	8,868	99	756,562	7,642
2006	17	145,142	8,538	116	901,704	7,773
2007	17	135,396	7,964	133	1,037,100	7,798
2008	17	140,503	8,265	150	1,177,603	7,851
2009	17	133,858	7,874	167	1,311,461	7,853
2010	17	141,472	8,322	184	1,452,933	7,896

#### **STORM FRANCHISE FIRSTS**

First Game: at Sacramento, 5/31/00 (L, 60-76)

First Field Goal: Katrina Hibbert (at 16:04 off own rebound), at Sacramento, 5/31/00

First Three-Pointer: Edna Campbell (at 11:22 in first half to give Seattle a 15-8 lead), at Sacramento, 5/31/00

First Made Free Throw: Edna Campbell (at 1:15 in first half to cut Sacramento's lead to four), at Sacramento, 5/31/00

First Blocked Shot: Quacy Barnes (blocked Lady Hardmon's attempt), at Sacramento, 5/31/00

First Rebound: Quacy Barnes (off Tangela Smith miss), at Sacramento, 5/31/00

First Assist Katrina Hibbert (to Kamila Vodichkova), at Sacramento, 5/31/00

First Lead: 6-4 on Edna Campbell's layup at 14:40 in the first half, at Sacramento, 5/31/00

 First Win:
 67-62, at Charlotte, 6/9/00

 First Home Win:
 69-59, vs. Los Angeles, 6/13/00

 First Road Win:
 67-62, at Charlotte, 6/9/00

 First Overtime Game:
 69-59 (W), vs. Los Angeles, 6/13/00

First 20-Point Performance: Edna Campbell (22 points), at Sacramento, 5/31/00

First 30-Point Performance: Sue Bird (33 points), vs. Portland, 8/9/02

First 40-Point Performance: Lauren Jackson (47 points), at Washington, 7/24/07
First 10-Rebound Performance: Simone Edwards (14 rebounds), vs. Orlando, 6/12/01
First 10-Assist Performance: Sue Bird (12 assists). at Cleveland. 7/5/02

First Double-Double: Lauren Jackson (24 points and 12 rebounds), vs. Washington, 7/3/01

#### STORM DRAFT HISTORY

210KM	UKAFI	HI2 I UKY					
	EXPANSION			2006 WNB	A DRAFT		
ROUND	PICK	PLAYER	FROM	ROUND	PICK	PLAYER	FROM
1	2	Edna Campbell	Phoenix Mercury	1	11	Barbara Turner	Connecticut
2	7	Sonja Henning	Houston Comets	2	25	Dalila Eshe	Florida
3	10	Angela Aycock	Minnesota Lynx	3	39	Erin Grant	Texas Tech
4	15	Nina Bjedov	Los Angeles Sparks				
5	18	Toni Foster	Phoenix Mercury		A DISPERSAL		
6	23	Charmin Smith	Minnesota Lynx	ROUND	PICK	PLAYER	FROM
				1	7	Tye'sha Fluker	Charlotte Sting
2000 WNBA Round	DRAFT PICK	PLAYER	FROM	2007 WNB	A DDAET		
1	9	Kamila Vodichkova	Czech Republic	ROUND	PICK	PLAYER	FROM
2	25	Charisse Sampson	Kansas	1	7	Katie Gearlds	Purdue
3	25 41	Kirra Jordan	Rice	3	33	Brandie Hoskins	Ohio State
4	57	Katrina Hibbert	Louisiana State	2008 WNB			
2001 WNBA	NRAFT			ROUND	PICK	PLAYER	FROM
ROUND	PICK	PLAYER	FROM	2	22	Allie Quigley	DePaul
1	1	Lauren Jackson	Australia	3	36	Kimberly Beck	George Washington
2	17	Semeka Randall	Tennessee				
4	49	Juana Brown	North Carolina	2009 WNB Round	A DRAFT PICK	PLAYER	FROM
				1	12		California
2002 WNBA	DRAFT			3	38	Ashley Walker	Florida State
ROUND	PICK	PLAYER	FROM	3	30	Mara Freshour	riorida state
1	1	Sue Bird	Connecticut	2009 WNB	A DISPERSAL	DRAFT	
2	19	Lucienne Berthieu	Old Dominion	ROUND	PICK	PLAYER	FROM
2	28	Felicia Ragland	Oregon State	2	22	Chelsea Newton	Sacramento Monarchs
3	35	Takeisha Lewis	Louisiana Tech				
				2010 WNB			
2003 WNBA Round	DISPERSAL PICK	DRAFT PLAYER	FROM	ROUND	PICK	PLAYER	FROM
1	9	Alisa Burras	Portland Fire	1	10	Alison Lacey	Iowa State
'	ð	Alisa Dullas	rutualiu file	2	22	Tanisha Smith	Texas A&M
2003 WNBA	DRAFT			3	34	Tijana Krivacevic	Hungary
ROUND	PICK	PLAYER	FROM	2011 WNB	A DDAFT		
1	8	Jung Sun-Min	Korea	ROUND	PICK	PLAYER	FROM
2	22	Suzy Batkovic	Australia	1	12	Jasmine Thomas	Duke
3	37	Chrissy Floyd	Clemson	2	24	Ify Ibekwe	Arizona
				3	36	Krystal Thomas	Duke
	DISPERSAL			J	00	ruyotai intilläö	Dune
ROUND	PICK	PLAYER	FROM				
1	6	Betty Lennox	Cleveland Rockers				
2004 WED	DDAET						
2004 WNBA Round	PICK	PLAYER	FROM				
2	19	Trina Frierson	Louisiana Tech				
2005 WNBA		iiiiu i ii610011	Zouloiulia 1860				
ROUND	PICK	PLAYER	FROM				
1	12	Tanisha Wright	Penn State				
2	25	Ashley Battle	Connecticut				
3	38	Steffanie Blackmon	Baylor				

<b>ALL-TIME</b>	TRANSACTIONS		
2000			
May 15, 2000	Waived Laura Baker, Toni Foster and Tomika Patterson.	April 19, 2002	Selected guard Sue Bird with the first overall pick in the 2002 WNBA Draft.
May 24, 2000	Acquired Roshonda Reed off waivers from Washington; acquired Darla Simpson off waivers from Detroit.		Selected forward/center Lucienne Berthieu (19th pick overall) in the second round, guard Felicia Ragland (28th pick overall) in the second round and Takeisha Lewis (35th pick overall) in the third round of the
May 26, 2000	Placed Nina Bjedov on the suspended list.		2002 WNBA Draft.
May 27, 2000	Traded 2001 third round draft pick to Houston for Andrea Garner.	April 25, 2002	The WNBA allocated free agents Adia Barnes, Katie Cronin, Crystal Givens,
May 28, 2000	Waived Kirra Jordan, Roshonda Reed, Darla Simpson and Dana Wynne; placed Tajama Abraham and Angela Aycock on the injured reserve list.		Danielle McCulley, Carla Morrow, Beth Record and Angelina Wolvert to the Storm's training camp roster.
June 5, 2000	Placed Robin Threatt on the injured reserve list; activated Angela Aycock.	May 5, 2002	Waived Katie Cronin and Carla Morrow.
June 8, 2000	Waived Tajama Abraham and Angela Aycock; acquired free agent Stacey Lovelace.	May 9, 2002 May 13, 2002	Waived Angelina Wolvert. Signed free agent Elizabeth Pickney.  Waived Beth Record and Elizabeth Pickney.
June 10, 2000	Placed Jamie Redd on the injured reserve list.	May 14, 2002	Claimed Kate Paye off waivers; waived Charmin Smith.
June 11, 2000	Traded the rights of Nina Bjedov (suspended list) to the Cleveland Rockers for Michelle Edwards.	May 21, 2002	Waived Quacy Barnes.
June 28, 2000	Activated Jamie Redd and Robin Threatt; placed Simone Edwards and Charisse Sampson on the injured list.	May 24, 2002	Placed Jamie Redd on the injured list; placed Kamila Vodichkova on the suspended list.
July 3, 2000	Activated Charisse Sampson and Simone Edwards; placed Edna Campbell	May 28, 2002	Waived Lucienne Berthieu; placed Michelle Marciniak on the injured list.
, -,	and Kamila Vodichkova on the injured list.	May 28, 2002	Activated Kamila Vodichkova from the suspended list.
July 8, 2000	Activated Kamila Vodichkova; placed Michelle Edwards on the injured list.	June 6, 2002	Placed Takeisha Lewis on the injured list; activated Jamie Redd.
July 19, 2000	Activated Edna Campbell and Michelle Edwards; placed Stacey Lovelace and Robin Threatt on the injured list.	June 12, 2002	The WNBA suspended Michelle Marciniak for one game for an altercation with Latasha Byears of Los Angeles Sparks on July 11.
Aug. 2, 2000	Activated Katrina Hibbert and placed Edna Campbell on the injured list.	June 13, 2002	Placed Danielle McCulley on the injured list; activated Takeisha Lewis.
2001		June 17, 2002	Acquired Amanda Lassister from the Houston Comets in exchange for Sonja Henning; placed Adia Barnes on the injured list and activated Michelle Marciniak.
April 20, 2001	Selected Australian center Lauren Jackson with the first overall pick in	June 27, 2002	Placed Takeisha Lewis on the injured list; activated Adia Barnes.
	the 2001 WNBA Draft, Tennessee guard Semeka Randall with the second	July 11, 2002	Placed Jamie Redd on the injured list; activated Takeisha Lewis.
	round pick (17th overall) and North Carolina guard Juana Brown with the fourth round pick (49th overall).	July 22, 2002	Acquired Kate Starbird from the Utah Starzz in exchange for Semeka Randall.
April 24, 2001	Acquired Katy Steding and a second round draft pick from the Sacramento Monarchs in exchange for Edna Campbell and a fourth-round pick in the 2002 WWBA Draft.	Sept. 3, 2002	General Manager & Head Coach Lin Dunn resigned after three seasons leading the team. Sonics & Storm Executive Vice President Billy McKinney was named general manager.
April 30, 2001	The WNBA allotted the Storm free agents Janice Felder, Amber Hall, Linda Miles and Alessandra Santos de Oliveira for training camp.	Dec. 18, 2002	Announced the hiring of Anne Donovan as the Storm's new head coach.
April 26, 2001	Waived Charisse Sampson.		
May 4, 2001	Waived Janice Felder.	2003	
May 11, 2001	Waived Amber Hall and Linda Miles and Robin Threatt-Elliott	Feb. 21, 2003	Announced the hiring of Jenny Boucek and Jessie Kenlaw as
May 25, 2001	Waived Juana Brown and Andrea Garner.	A:! 14 0000	assistant coaches.
May 27, 2001	Placed Katrina Hibbert on the injured list and Alessandra Santos de Oliveira on the suspended list.	April 14, 2003 April 24, 2003	Announced the retirement of Michelle Marciniak.  Selected forward Alisa Burras from Portland with the ninth pick in the
June 6, 2001	Waived Katrina Hibbert		WNBA Dispersal Draft.
June 8, 2001	Acquired Michelle Marciniak off waivers and added her to the active roster. Placed Michelle Edwards and Alessandra Santos de Oliveira on the injured list.	April 25, 2003	Selected forward Jung Sun-Min with the eighth overall pick in the first round of the 2003 WIMBA Draft. Selected center Suzy Batkovic in the second round (22nd pick overall) and guard Chrissy Floyd in the third round (37th pick overall).
June 19, 2001	Activated Alessandra Santos de Oliveira. Placed Quacy Barnes on the	May 8, 2003	Waived Takeisha Lewis.
June 28, 2001	injured list.  Activated Quacy Barnes. Placed Alessandra Santos de Oliveira on the	May 9, 2003	Waived Felicia Ragland and Jamie Redd.
	injured list.	May 19, 2003	Waived Kate Paye.
July 7, 2001	Activated Michelle Edwards. Placed Katy Steding on the injured list.	May 20, 2003	Waived Chrissy Floyd, Kate Starbird and Stacey Thomas.
July 13, 2001	Activated Katy Steding and Alessandra Santos de Oliveira. Placed Michelle Edwards and Stacey Lovelace on the injured list.	May 21, 2003	Acquired Rita Williams from the Houston Comets in exchange for a third-round pick in the 2004 WNBA Draft; placed Danielle McCulley on the injured list and Suzy Batkovic on the draft reserve list.
Aug. 3, 2001	Activated Stacey Lovelace and placed Quacy Barnes on the injured list.	July 4, 2003	Activated Danielle McCulley and placed Alisa Burras on the injured list.
Aug. 10, 2001	Activated Quacy Barnes and placed Kamila Vodichkova on the injured list.	July 8, 2003	Placed Adia Barnes on the injured list.
		July 14, 2003	Signed Mactabene Amachree to a sevenday contract.
2002		July 14, 2003 July 20, 2003	Signed Mactabene Amachree to a sevenday contract.  Signed Mactabene Amachree to a second seven-day contract.
April 2, 2002	Announced the retirement of Katy Steding.	July 20, 2003 July 22, 2003	Activated Alisa Burras and placed Danielle McCulley on the injured list.
April 16, 2002	Announced the hiring of assistant coach Carrie Graf.	July 28, 2003	Signed Tonya Massaline to a seven-day contract.
April 17, 2002	Announced the retirement of Michelle Edwards.	Aug. 4, 2003	Signed Tonya Massaline to a seven-day contract.  Signed Tonya Massaline for the remainder of the season.
April 17, 2002	Waived Stacey Lovelace.	Aug. 4, 2003 Aug. 14, 2003	Activated Danielle McCulley and placed Kamila Vodichkova on the
, ,		Aug. 14, 2003	Activated Damene McCuney and praced Namila Volicikova on the injured list.

2004		2006	
Jan. 6, 2004	Acquire Betty Lennox in 2004 WNBA Dispersal Draft of the	Feb. 6, 2006	Named Heidi VanDerveer assistant coach.
	Cleveland Rockers.	Feb. 17, 2006	Re-signed Betty Lennox.
Feb. 10, 2004	Signed free agent Alicia "Chelle" Thompson.	Feb. 22, 2006	Signed free agent Wendy Palmer.
Feb. 18, 2004	Signed Tully Bevilaqua.	Feb. 23, 2006	Signed free agents Tiffani Johnson and Toccara Williams.
Feb. 25, 2004	Signed Danielle McCulley as a free agent.	Feb. 27, 2006	Re-signed assistant coach Jessie Kenlaw.
March 4, 2004	Signed Sue Bird to a three-year contract.	March 15, 2006	Signed free agent Shaunzinski Gortman.
March 31, 2004 April 15, 2004	Signed Maren Walseth as a free agent.  The Storm traded its first round selection (6th overall) in the 2004  WNBA Draft and forward Amanda Lassiter to the Minnesota Lynx in  exchange for forward Sheri Sam and center Janell Burse.	March 28, 2006	Signed free agents Leah Metcalf and Lindsey Yamasaki. April 5, 2006 Selected Barbara Turner in the first round (11th pick overall), Dalila Eshe in the second round (25th pick overall) and Erin Grant in the third round (39th pick overall) of the 2006 WNBA Draft.
April 17, 2004	Selected Trina Frierson in the second round (19th overall pick) of the 2004 WNBA Draft.	April 11, 2006 April 13, 2006	Signed free agent Jordan Adams. Signed free agent Lindsay Taylor.
April 27, 2004	Signed Andrea Lalum and Stacy Clinesmith as free agents.	April 17, 2006	Re-signed Lauren Jackson.
April 28, 2004	Signed Lindsey Wilson and Michelle Greco as free agents.	April 26, 2006	Waived Jordan Adams and Leah Metcalf.
April 29, 2004	Trina Frierson underwent arthroscopic surgery (left knee).	May 2, 2006	Waived Erin Grant.
May 1, 2004	Waived Andrea Lalum and Lindsey Wilson from training camp.	May 3, 2006	Waived Lindsey Yamasaki.
May 3, 2004	Waived Danielle McCulley and Stacey Clinesmith from training camp.	May 4, 2006	Waived Dalila Eshe and Toccara Williams.
May 5, 2004	Signed Andrea Gardner-Combs as a free agent.	May 17, 2006	Waived Lindsay Taylor.
May 10, 2004	Waived Rita Williams and Tonya Massaline from training camp.	May 19, 2006	Announced the retirement of center Simone Edwards.
May 11, 2004	Signed Shaquala Williams as a free agent.	May 20, 2006	Signed free agent Kaayla Chones.
May 17, 2004	Waived Shaquala Williams, Andrea Gardner-Combs and Maren Walseth	May 23, 2006	Signed free agent Edwige Lawson-Wade.
	from training camp.	May 26, 2006	Waived Kaayla Chones.
June 30, 2004	Betty Lennox underwent nose realignment surgery.	May 27, 2006	Signed free agent Cisti Greenwalt.
July 22, 2004	Placed Janell Burse on the injured list (right hip bursitis) and activated TrinaFrierson.	June 29, 2006	Acquired Ashley Robinson from the Chicago Sky in exchange for Cisti Greenwalt and a 2007 second-round draft pick.
Sept. 1, 2004	Activated Janell Burse and placed Lauren Jackson on the injured list (right mid-foot sprain).	July 25, 2006	Signed free agent Cisti Greenwalt to a seven-day contract.
Sept. 8, 2004	Activated Lauren Jackson and placed Trina Frierson on the injured list	July 31, 2006	Signed free agent Willnett Crockett to a seven-day contract.
	(chronic left knee effusion).	Aug. 1, 2006	Waived Willnett Crockett.
2005		2007	
Feb. 23, 2005	Re-signed Lauren Jackson and Alicia Thompson.	Nov. 16, 2007	Re-signed Assistant Coach Heidi VanDerveer.
March 2, 2005	Re-signed Betty Lennox.	Jan. 8, 2007	Selected Tye'sha Fluker with the seventh pick in the 2007 WNBA
March 3, 2005	Signed Jessica Bibby and Adrienne Johnson as free agents and		Dispersal Draft.
	re-signed Janell Burse.	Feb. 21, 2007	Named Shelley Patterson assistant coach.
March 15, 2005	Signed Suzy Batkovic.	Feb. 23, 2007	Re-signed Shaunzinski Gortman.
April 6, 2005	Signed Eva Montesdeoca Lopez, Iziane Castro Marques, Natalia Vodopyanova and Shaquala Wiliams as free agents.	March 8, 2007 March 13, 2007	Re-signed Janell Burse. Signed free agents Andrea Bills, Yolanda Paige, Brooke Queenan, Aya
April 16, 2005	Drafted Tanisha Wright in the first round (12th overall pick), Ashley Battle in the second round (25th overall pick) and Steffanie Blackmon in	March 15, 2007	Traore and Shereka Wright. Signed free agent Chameka Scott.
	the third round (38th overall pick) of the 2005 WNBA Draft.	March 29, 2007	Re-signed Iziane Castro Marques.
April 19, 2005	Re-signed Michelle Greco.	April 4, 2007	Selected Katie Gearlds in the first round (seventh overall pick) and
April 20, 2005	Signed Amy Taylor, Mandissa Stevenson and Dionne Brown as free agents.	7.p. 1, 2001	Brandie Hoskins in the third round (33rd overall pick) of the 2007 WNBA Draft.
April 25, 2005	Re-signed Simone Edwards.	April 11, 2007	Signed free agent Debbie Merrill.
April 28, 2005	Waived Steffanie Blackmon.	April 17, 2007	Signed free agents Alexis Kendrick, Victoria Lucas-Perry and
April 29, 2005	Re-signed Adia Barnes.		Sarah McKay.
May 3, 2005	Waived Amy Taylor.	April 19, 2007	Signed free agents Kerri Gardin and Cameo Hicks.
May 9, 2005	Waived Eva Montesdeoca Lopez and Michelle Greco.	April 20, 2007	Signed free agent Francesca Zara.
May 12, 2005	Waived Trina Frierson and Dionne Brown.	April 23, 2007	Waived Shaunzinski Gortman and Debbie Merrill.
May 17, 2005	Signed Francesca Zara as a free agent.	April 24, 2007	Waived Andrea Bills, Cameo Hicks, Alexis Kendrick, Victoria Lucas-Perry,
May 18, 2005	Waived Adia Barnes.		Chameka Scott and Shereka Wright.
May 20, 2005	Placed Natalia Vodopyanova on the linjured List and Suzy Batkovic	April 25, 2007	Signed free agent Shyra Ely; Waived Kerri Gardin.
	on the Suspended List; waived Shaquala Williams.	April 26, 2007	Waived Sarah McKay and Aya Traore.
June 1, 2005	Activated Natalia Vodopyanova and placed Ashley Battle on the	April 28, 2007	Waived Yolanda Paige.
luna C 200E	injured list.	May 1, 2007	Waived Brooke Queenan.
June 6, 2005	Activated Suzy Batkovic and placed Mandisa Stevenson on the injured list.	May 12, 2007	Re-signed Sue Bird.
June 17, 2005	Waived Ashley Battle.	May 13, 2007	Placed Francesca Zara on the Suspended List.
June 28, 2005	League suspended Iziane Castro Marques for one game.	May 16, 2007	Waived Barbara Turner.
July 6, 2005	Waived Mandisa Stevenson.	July 1, 2007	Waived Tye'sha Fluker.
		July 5, 2007 July 16, 2007	Signed free agent Shona Thorburn to a seven-day contract.
		July 10, 2001	Signed free agent Doneeka Lewis to a seven-day contract.

Signed forward Sheryl Swoopes

Kristen O'Neill to training camp contracts

Signed forward/center Yolanda Griffith

Re-signed guard Sue Bird

in the 2008 WNBA Draft

Re-signed forward Janell Burse

Re-signed forward Ashley Robinson

Released guard Dee Davis and forward Leah Rush

Released forward Natalie Doma and guard Allie Quigley

Released guard Brandie Hoskins

Released guard Daphanie Kennedy

Released quard Roneeka Hodges

Signed center Florina Pascalau

Released guard Kristen O'Neill

Released guard Doneeka Lewis

Released center Florina Pascalau

Released guard Kimberly Beck

in exchange for forward Camille Little

Placed center Kelly Santos on suspended list

Signed guard Kristen O'Neill to a seven-day contract

Signed guard Kristen O'Neill to a second seven-day contract

Signed guard Kristen O'Neill to a third seven-day contract

Signed guard Kristen O'Neill to a fourth seven-day contract

Signed guard Kristen O'Neill to a fifth seven-day contract

Signed guard Kristen O'Neill to a sixth seven-day contract

Signed guard Kimberly Beck for the remainder of the regular season

Signed guard Kristen O'Neill for remainder of the regular season

Traded second round pick in 2009 WNBA Draft to Atlanta Dream

camp contract

Re-signed Doneeka Lewis to a second seven-day contract.

Re-signed Doneeka Lewis for the remainder of the season. Signed free agent Astou Ndiaye-Diatta to a seven-day contract.

Re-signed forward Shyra Ely to training camp contract

Signed free agent Astou Ndiaye-Diatta for the remainder of the season.

Traded #4 pick in 2008 WNBA Draft to the Detroit Shock for Swin Cash

Re-signed guard Doneeka Lewis and signed Dee Davis, Leah Rush and

Selected guard Allie Quigley (#22) and guard Kimberly Beck (#36)

Signed guard Brandie Hoskins and signed Kelly Santos to a training

July 23, 2007

July 30, 2007

Aug. 7, 2007 Aug. 14, 2007

2008 Feb. 19, 2008

March 3, 2008

March 6, 2008

March 14, 2008

April 2, 2008

April 8, 2008

April 9, 2008

April 10, 2008

April 14, 2008

April 21, 2008

April 26, 2008

May 2, 2008

May 8, 2008

May 13, 2008

May 14, 2008

May 14, 2008

May 15, 2008

May 16, 2008

June 1, 2008

June 22, 2008

June 22, 2008

June 28, 2008

July 1, 2008

July 8, 2008

July 15, 2008

July 23, 2008

Sept. 5, 2008

Sept. 11, 2008

Sept. 12, 2008

August 28, 2008

#### **2000 SEATTLE STORM**

May 7, 2009	Added guard/forward La'Tangela Atkinson, guard A'Quonesia Franklin and guard/ forward Aja Parham to 2009 training camp roster
May 22, 2009	Waived guard Kimberly Beck and guard Mara Freshour
May 31, 2009	Waived guard/forward La'Tangela Atkinson and center/forward Kasha Terry
June 4, 2009	Waived guard A'Quonesia Franklin and guard/forward Aja Parham
Sept. 9, 2009	Signed guard/forward La'Tangela Atkinson
Sept. 10, 2009	Re-signed guard Sue Bird to multi-year extension
Sept. 10, 2009	Signed guard A'Quonesia Franklin
Sept. 14, 2009	Signed Head Coach Brian Agler to New Contract
Dec. 14, 2009	Selected guard Chelsea Newton in Dispersal Draft
Dec. 17, 2009	Re-signed Assistant Coach Nancy Darsch
2010	
Jan. 21, 2010	Hired Jenny Boucek as director of player development and scouting
Feb. 9, 2010	Signed forward Le'coe Willingham, formerly of the Phoenix Mercury
March 3, 2010	Signed forward Jana Veselá to a training camp contract
March 11, 2010	Re-signed forward Lauren Jackson to a multi-year contract
March 17, 2010	Signed forward Devanei Hampton to a training camp contract
April 1, 2010	Signed forwards Abby Bishop, Laura Kurz and Aja Parham to training camp contracts
April 8, 2010	Selected guard Alison Lacey (first round, No. 10 overall), guard Tanisha Smith (second round, No. 22 overall) and center Tijana Krivacevic (third round, No. 34 overall) in the 2010 WNBA Draft
April 8, 2010	Announced forward Katie Gearlds will forego the 2010 WNBA season
April 8, 2010	Signed guard Lindsey Wilson to a training camp contract
April 14, 2010	Signed guard Loree Moore to a training camp contract
April 22, 2010	Signed forward Svetlana Abrosimova and released center Janell Burse
April 27, 2010	Chelsea Newton announces her retirement from the WNBA
April 30, 2010	Waived Tanisha Smith
May 6, 2010	Waived Heather Bowman

Waived Lindsay Wilson and Devanei Hampton

Waived Loree Moore, Ashley Walker and Aja Parham

Waived Laura Kurz

- AV 80-
MIN THE

#### 2000 REGULAR SEASON STATISTICS (6-26)

				- 1	FIELD	GOALS		3-POI	NT FG	FREE	THRO	WS	REBOL	JNDS									
PLAYER	G	GS	MIN	FG	FGA	PCT	FG	FGA	PCT	FT	FTA	PCT	OFF	DEF	TOT	AST	PF	DQ	STL	TO	BLK	PTS	AVG
Campbell	16	16	510	84	215	.391	13	49	.265	41	58	.707	8	26	34	37	35	0	19	40	4	222	13.9
Vodichkova	23	19	489	68	171	.398	4	20	.200	60	78	.769	28	69	97	22	63	0	13	57	12	200	8.7
Threatt	20	7	377	60	158	.380	12	37	.324	23	35	.657	10	22	32	18	36	1	13	30	3	155	7.8
S. Edwards	29	7	645	83	182	.456	0	0		50	80	.625	38	69	107	22	57	0	16	45	10	216	7.4
Barnes	31	23	705	89	213	.418	1	9	.111	30	56	.536	27	57	84	33	103	2	19	62	33	209	6.7
M. Edwards (TOT)	23	13	472	55	153	.359	6	35	.171	23	35	.657	7	29	36	41	32	0	14	42	5	139	6.0
M. Edwards (SEA)	20	13	455	51	143	.357	6	32	.188	23	35	.657	7	27	34	40	29	0	14	38	5	131	6.6
Redd	26	8	387	49	125	.392	18	52	.346	24	34	.706	18	27	45	16	53	0	19	35	1	140	5.4
Henning	32	32	980	53	151	.351	25	66	.379	37	61	.607	22	64	86	79	73	1	61	54	3	168	5.3
Lovelace (TOT)	23	1	324	36	103	.350	2	9	.222	25	31	.806	19	38	57	16	42	0	13	35	2	99	4.3
Lovelace (SEA)	23	1	324	36	103	.350	2	9	.222	25	31	.806	19	38	57	16	42	0	13	35	2	99	4.3
Sampson	21	6	280	22	47	.468	9	23	.391	25	28	.893	14	27	41	11	37	0	18	14	6	78	3.7
Garner (TOT)	32	19	560	37	115	.322	1	2	.500	24	38	.632	42	55	97	25	44	0	27	43	10	99	3.1
Garner (SEA)	32	19	560	37	115	.322	1	2	.500	24	38	.632	42	55	97	25	44	0	27	43	10	99	3.1
Hibbert	20	6	240	19	59	.322	8	31	.254	7	9	.778	8	22	30	18	22	0	7	17	1	53	2.7
Smith	32	3	516	16	56	.286	10	32	.313	10	18	.556	14	33	47	53	52	0	16	32	3	52	1.6
Aycock	1	0	7	0	3	.000	0	2	.000	0	0		1	1	2	0	2	0	0	0	0	0	0.0
STORM	32	6	475	66	7 174	1 .383	109	364	.299	376	561	.676	256	537	793	390	648	4	255	525	93	1822	56.9
OPPONENTS	32	6	475	778	1721 .	452	117	334	.350	498	654	.761	288	721	1009	506	618	9	284	529	123	2171	67.8

#### **2000 STORM SEASON NOTES**

City of Seattle was awarded a WNBA franchise on June 7, 1999.

The first player chosen in expansion draft was Edna Campbell from the Phoenix Mercury.

The Storm played its inaugural regular-season game vs. the Sacramento Monarchs on May 31, 2000.

The Storm finished eighth in the Western Conference, 22 games behind Los Angeles.

January 7, 2009 Re-signed guard Tanisha Wright and added Kimberly Beck and Kristen O'Neill to training camp roster Feb. 9,2009 Re-signed center Janell Burse

Re-signed center Ashley Robinson Feb. 10,2009 Feb. 20.2009 Re-signed center Suzy Batkovic Feb. 23, 2009 Signed guard Shannon Johnson

March 19, 2009 Added Kasha Terry and Melanie Thomas to training camp roster April 9,2009 Selected forward Ashley Walker and guard Mara Freshour in WNBA Draft April 23, 2009 Kristen O'Neill announced forgoing 2009 training camp due to knee injury

May 3, 2009 Re-signed All-Star forward Lauren Jackson

May 6, 2009 Melanie Thomas announced forgoing 2009 training camp opportunity due

to knee injury

Ginger Ackerley headed the first Storm ownership group. First head coach and general manager was Lin Dunn.

May 10, 2010

May 11, 2010

May 14, 2010

## **STORM HISTORY**

#### 2000 GAME-BY-GAME RESULTS (6-26)

	200	U UAII	NE-DI-GA	INIE KES	OLIS (U-	20)				
Ī	G	DATE	OPPONENT	RESULT	RECORD	HIGH SCORER	HIGH REBOUNDER	HIGH ASSISTS	OPP. HIGH SCORER	ATT.
	1	5/31	at Sacramento	L, 60-76	0-1	Campbell 22	Vodichkova 9	Hibbert 3	Byears 17	9,013
	2	6/1	Houston	L, 47-77	0-2	Barnes 16	Vodichkova 7	Henning 3	Swoopes 20	10,840
	3	6/3	Portland	L, 58-65	0-3	Campbell 18	Vodichkova 8	Smith 4	Crawley 18	10,182
	4	6/7	at Phoenix	L, 49-82	0-4	Vodichkova 12	S. Edwards 8	Henning 2	Reed 24	9,509
	5	6/9	at Charlotte	W, 67-62	1-4	Campbell 19	Lovelace 9	Campbell 5	Mapp 19	3,946
	6	6/10	at Cleveland	L, 49-61	1-5	S. Edwards 17	3 players 4	Campbell 3	Wauters 12	5,830
	7	6/13	Los Angeles	W, 69-59 (OT)	2-5	Campbell 22	S. Edwards 8	M. Edwards 4	Milton 13	7,700
	8	6/15	Sacramento	L, 50-54	2-6	Campbell 17	Vodichkova 9	3 players 2	Griffith 13	7,656
	9	6/18	Utah	L, 53-56	2-7	Campbell 21	S. Edwards 9	S. Edwards/Henning 2	Dydek 16	8,492
	10	6/20	at Utah	L, 63-66	2-8	Campbell 17	M. Edwards 5	Henning 5	Goodson 23	5,376
	11	6/23	at Portland	L, 61-72	2-9	Hibbert 17	Vodichkova 5	M. Edwards 5	Crawley 20	9,390
	12	6/28	Detroit	L, 78-82	2-10	Vodichkova 22	Vodichkova/Henning 4	M.Edwards/Henning 5	Palmer 32	7,929
	13	6/30	Minnesota	L, 53-65	2-11	Vodichkova 15	Garner 5	3 players 2	Smith 19	9,131
	14	7/1	Utah	L, 60-81	2-12	Threatt 22	3 players 4	Smith 6	Williams 18	8,260
	15	7/3	Washington	L, 55-60	2-13	S. Edwards 14	3 players 4	M. Edwards 5	Holdsclaw 21	8,446
	16	7/5	at Minnesota	W, 67-60	3-13	Threatt 24	Garner 8	Henning 4	Dickerson/Folkl 15	6,264
	17	7/6	at Houston	L, 50-80	3-14	Sampson 12	Garner/S. Edwards 5	Hibbert 3	Thompson 23	10,695
	18	7/8	at Orlando	L, 53-64	3-15	S. Edwards 18	Sampson 7	Smith 5	A. Johnson 18	8,266
	19	7/10	at Miami	L, 42-59	3-16	Lovelace 11	S. Edwards 5	Smith 2	Askamp 21	7,041
	20	7/12	at Detroit	L, 56-61	3-17	Redd 17	Garner 7	Threatt 3	Canty 15	9,853
	21	7/14	at Indiana	L, 45-64	3-18	Threatt 13	Henning 5	Henning/Sampson 2	McCarty 16	10,920
	22	7/19	New York	L, 55-78	3-19	Barnes/Vodichkova 12	M. Edwards 4	Campbell/Smith 3	Johnson 18	9,395
	23	7/21	Minnesota	W, 67-61	4-19	Campbell 17	Sampson 6	Henning 4	Smith 20	9,246
	24	7/25	at Houston	L, 53-79	4-20	Henning 10	Vodichkova 6	Campbell 3	Cooper 28	11,539
	25	7/27	at Los Angeles	L, 63-76	4-21	Henning 19	Vodichkova/Sampson 5	Campbell 6	Leslie 18	6,455
	26	7/28	Phoenix	L, 55-65	4-22	Campbell 14	Garner 6	Smith 7	Reed 25	8,767
	27	7/30	Miami	L, 51-64	4-23	Barnes 16	Henning 7	Henning 4	Sam 17	8,616
	28	8/1	Indiana	W, 66-60	5-23	Redd 17	S. Edwards/Garner 5	Henning 6	3 players 15	8,670
	29	8/3	at Phoenix	L, 63-85	5-24	Barnes 17	M. Edwards 5	M. Edwards 4	Harrison 15	9,439
	30	8/6	Portland	W, 66-58 (OT)	6-24	Redd 14	Barnes 8	3 players 3	Nygaard 14	9,328
	31	8/8	Los Angeles	L, 52-60 (OT)	6-25	M. Edwards 20	M. Edwards 6	Henning 4	Dixon 17	9,936
	32	8/9	at Sacramento	L, 46-79	6-26	Redd 14	S. Edwards 4	Smith 4	Bolton-Holifield 17	7,156

#### **2001 SEATTLE STORM**



BACK ROW (from left): Athletic Trainer Sheri Hedlund, General Manager and Head Coach Lin Dunn,Assistant Coach Kay James Quacy Barnes, Alessandra Santos de Oliveira, Lauren Jackson, Kamila Vodichkova, Simone Edwards, Stacey Lovelace, Assistant Coach Gary Kloppenburg, Equipment Manager Ryan Bragdon, Player Development Coach Daniel Shapiro, Director of Rackethall Onerations Hister, Sequette

FRONT ROW (from left): Katy Steding, Semeka Randall, Charmin Smith, Sonja Henning, Jamie Redd, Michelle Marciniak Michelle Edwards

#### **2001 REGULAR SEASON STATISTICS (10-22)**

					FIELD			GOAL	S	3-P	DINT		FG	FRI	EE THR	ows	REBO	UNDS					
PLAYER	G	GS	MIN	FG	FGA	PCT	FG	FGA	PCT	FT	FTA	PCT	OFF	DEF	TOT	AST	PF	DQ	STL	TO.	BLK	PTS	AVG
Jackson	29	29	1001	149	406	.367	40	129	.310	104	143	.727	57	136	193	44	97	3	54	53	64	442	15.2
Randall	32	30	884	117	315	.371	0	4	.000	66	100	.660	32	73	105	44	45	0	29	73	4	300	9.4
S. Edwards	32	27	810	91	190	.479	0	0		55	83	.663	67	90	157	26	54	0	24	37	20	237	7.4
Redd	32	6	659	82	216	.380	22	77	.286	45	66	.682	29	53	82	48	101	0	17	48	3	231	7.2
Vodichkova	29	4	405	51	122	.418	10	25	.400	38	44	.864	25	46	71	23	56	0	16	34	7	150	5.2
Marciniak	27	5	392	51	139	.367	10	33	.303	20	37	.541	17	21	38	47	49	0	30	30	2	132	4.9
Steding	26	17	393	35	94	.372	16	35	.457	16	20	.800	9	26	35	24	23	1	16	22	9	102	3.9
Lovelace	22	2	211	27	71	.380	10	26	.385	12	17	.706	14	18	32	9	23	0	8	18	5	76	3.5
Barnes	20	3	229	23	59	.390	1	11	.000	21	27	.778	14	20	34	11	29	0	9	16	6	68	3.4
Henning	32	28	902	41	129	.318	8	44	.182	18	35	.514	14	57	71	93	62	2	52	43	6	108	3.4
Smith	32	8	589	17	63	.270	11	38	.289	13	21	.619	18	37	55	39	52	0	17	26	1	58	1.8
M. Edwards	3	0	13	1	3	.333	0	0		2	21	.000	0	2	2	4	2	0	1	3	0	4	1.3
Santos de Oliveir	a 10	1	62	4	14	.286	0	0		5	11	.455	10	6	16	0	12	0	0	3	0	13	1.3
STORM	32	655	0 689	18	21	.378	128	412	.311	415	606	.685	306	585	891	412	605	6	273	431	127	1921	60.0
OPPONENTS	32	655	0 753	17	50	.430	125	325	.385	417	559	.746	296	756	1052	492	588	3	228	519	127	2048	64.0

#### **2001 STORM SEASON NOTES**

The Storm finished eighth in the Western Conference, 18 games behind Los Angeles.

The team's 10-22 record was a four-game improvement over the inaugural season.

Rookie forward Lauren Jackson, the first overall pick in the 2001 WNBA Draft, became the first Storm player to be named a WNBA All-Star and played in the 2001 WNBA All-Star Game.

Jackson led all WNBA rookies in scoring, rebounding, steals and blocked shots and was the WNBA Rookie of the Year runner-up.

Rookie guard Semeka Randall scored a then-franchise-record 28 points vs. Orlando on June 12, 2001.

#### 2001 GAME-BY-GAME RESULTS (10-22)

G	DATE	OPPONENT	RESULT	RECORD	HIGH SCORER	HIGH REBOUNDER	HIGH ASSISTS	OPP. HIGH SCORER	ATT.
1	5/31	Phoenix	W, 83-70	1-0	Jackson 21	S. Edwards 8	Henning 5	Harrison/Edwards 14	7,567
2	6/03	at Washington	L, 63-68	1-1	Randall 16	S. Edwards/Jackson 7	Henning 6	Holdsclaw 18	17,310
3	6/04	at Indiana	W, 74-71 (OT)	2-1	Jackson 18	Steding 8	Henning 6	Scott-Richardson 18	7,021
4	6/07	Miami	L, 57-70	2-2	Jackson 16	Barnes 5	Henning 4	Brondello 23	6,430
5	6/09	at Utah	W, 73-65	3-2	Steding 16	S. Edwards 8	Henning 4	Ferdinand 17	6,323
6	6/12	Orlando	W, 70-63	4-2	Randall 28	S. Edwards 14	3 players 3	McWilliams-Franklin 14	3,873
7	6/14	Cleveland	L, 36-58	4-3	Jackson 12	Randall/Smith 5	Randall 3	Melvin 16	3,821
8	6/16	Los Angeles	L, 60-73	4-4	Jackson 19	Randall 7	Lovelace 3	Leslie 22	6,964
9	6/18	Charlotte	W, 60-52	5-4	Jackson 18	Jackson 9	Jackson 3	Stinson 13	4,016
10	6/19	at Portland	L, 43-58	5-5	Jackson 11	Jackson 8	Redd 2	Bevilaqua 12	8,151
11	6/22	at Phoenix	W, 58-55	6-5	Jackson 17	Jackson/S.Edwards 8	Henning/Vodichkova 3	Fallon 12	7,123
12	6/25	at Utah	W, 65-47	7-5	Jackson 14	Jackson 9	Jackson/Smith 3	Williams 14	5,833
13	6/28	at Minnesota	L, 59-68	7-6	Vodichkova 14	Vodichkova/S.Edwards 5	Henning 4	Smith 26	7,505
14	6/30	Sacramento	L, 59-65	7-7	Jackson 18	Jackson 5	Randall 6	Griffith 15	7,048
15	7/03	Washington	L, 69-72 (40T)	7-8	Jackson 24	Jackson 12	3 players 4	McCray 20	4,312
16	7/04	at Portland	W, 61-56	8-8	Jackson/Redd 18	Jackson 12	Randall 4	Stiles 18	7,928
17	7/07	at Charlotte	L, 38-48	8-9	S. Edwards 14	S. Edwards/Randall 5	Henning 3	Staley 15	7,007
18	7/10	at Cleveland	L, 53-59	8-10	Jackson 17	Jackson 7	Henning 6	Brown 18	7,018
19	7/11	at New York	L, 53-67	8-11	S. Edwards 16	S. Edwards 7	Henning/Smith 3	Hammon 16	14,176
20	7/13	Houston	L, 55-58	8-12	S. Edwards 19	S. Edwards/Jackson 5	Henning 7	Thompson 22	5,026
21	7/18	at Minnesota	L, 58-68	8-13	Jackson 21	Jackson 10	3 players 3	Abrosimova 21	5,627
22	7/20	Portland	L, 49-56	8-14	Randall 14	Randall 6	Henning 5	Witherspoon 21	9,232
23	7/21	at Los Angeles	L, 79-85	8-15	Redd 24	Jackson 6	Marciniak 4	Leslie 19	11,519
24	7/24	Detroit	W, 74-69 (OT)	9-15	Jackson 25	Jackson 9	Henning 4	Ndiaye-Diatta 23	4,323
25	7/27	Phoenix	L, 54-56	9-16	Randall 19	Jackson 13	Jackson 2	Stepanova 11	5,278
26	7/30	at Houston	L, 51-55	9-17	Jackson 16	4 players	4 Vodichkova/Redd 2	Arcain 16	12,573
27	8/03	Utah	L, 61-64	9-18	Jackson 16	Jackson 6	4 players 2	Goodson/Ferdinand 15	5,873
28	8/04	at Los Angeles	L, 60-79	9-19	Jackson 26	Jackson 7	Marciniak 8	Leslie 22	9,493
29	8/08	Houston	W, 72-55	10-19	S. Edwards 17	Jackson/Marciniak 6	Redd/Marciniak 5	Arcain 24	6,003
30	8/10	Minnesota	L, 51-65	10-20	Jackson 13	Barnes 6	Henning 4	Smith 22	7,823
31	8/11	at Sacramento	L, 61-81	10-21	Redd 24	Barnes 8	Marciniak 5	Griffith 25	13,873
32	8/14	Sacramento	L, 62-72	10-22	Redd/Lovelace 14	Edwards 7	Marciniak 4	Griffith 19	7,668



BACK ROW (from left): Athletic Trainer Sheri Hedlund, Strength and Conditioning Coach Daniel Shapiro, Director of Basketball Operations Missy Bequette, Adia Barnes, Kate Starbird, Danielle McCulley, Simone Edwards, Kamila Voldichkora, Talekisha Lewis, Assistant Coach Gary Kloppenburg, General Manager and Head Coach Lin Dunn, Coordinator of Individual Player Development Chris Bown, Assistant Coach Carrie Graf

FRONT ROW (from left): Amanda Lassiter, Lauren Jackson, Jamie Redd, Sue Bird, Michelle Marciniak, Felicia Ragland, Kate Paye

#### **2002 REGULAR SEASON STATISTICS (17-15)**

					FIELD	GOALS		3-P0	INT	FG			FREE	THROV	vs		REBO	DUNDS	:				
PLAYER	G	GS	MIN	FG	FGA	PCT	FG	FGA	PCT	FT	FTA	PCT	OFF	DEF	TOT	AST	PF	DQ	STL	TO	BLK	PTS	AVG
Jackson	28	28	882	186	462	.403	42	120	.350	68	90	.756	66	124	190	41	95	1	30	47	81	482	17.2
Bird	32	32	1121	151	375	.403	57	142	.401	102	112	.911	17	66	83	191	48	0	55	109	3	461	14.4
Vodichkova	32	30	817	114	245	.465	13	38	.342	54	67	.806	61	115	176	47	96	1	36	55	18	295	9.2
Edwards	32	5	694	84	158	.532	1	11	.000	54	73	.740	46	95	141	19	66	0	21	44	12	223	7.0
Redd	10	0	112	17	34	.500	9	18	.500	9	12	.750	8	5	13	7	17	0	2	7	0	52	5.2
Ragland	31	3	432	48	125	.384	22	55	.400	23	28	.821	27	21	48	23	44	0	27	29	1	141	4.5
Lassiter (TOT)	30	22	600	47	140	.336	20	71	.282	13	19	.684	24	45	69	57	62	1	29	51	21	127	4.2
Lassiter (SEA)	24	22	554	47	130	.362	20	66	.303	12	17	.706	23	40	63	55	58	1	27	49	19	126	5.3
Barnes	26	17	493	37	111	.333	1	4	.250	15	29	.517	45	57	102	28	64	1	32	25	9	90	3.5
Starbird (TOT)	24	0	274	30	69	.435	7	19	.368	12	16	.750	3	23	26	19	35	0	15	13	8	79	3.3
Starbird (SEA)	9	0	186	20	44	.455	5	11	.455	8	9	.889	3	16	19	12	19	0	6	11	4	53	5.9
Marciniak	23	1	280	24	68	.353	2	8	.250	22	29	.759	8	20	28	38	33	0	11	25	2	72	3.1
Lewis	14	0	57	4	10	.400	0	1	.000	10	18	.556	7	17	24	3	12	0	2	7	0	18	1.3
Paye	19	0	114	7	19	.368	6	16	.375	1	2	.500	2	5	7	5	18	1	3	8	0	21	1.1
McCulley	4	1	43	0	12	.000	0	3	.000	2	21	.000	3	4	7	1	5	0	1	2	0	2	0.5
STORM	32	645	0 794	1948	.408	182	506	.360	418	543.	770	362	633	995	514	623	5	282	477	151	2188	68.4	
OPPONENTS	32	645	0 783	1818	.431	102	342	.298	435	587.	741	307	662	969	488	563	5	254	531	125	2103	65.7	

#### **2002 STORM SEASON NOTES**

The Storm finished fourth in the Western Conference with a 17-15 record.

 $Seattle\ set\ franchise\ records\ with\ 17\ wins,\ a\ five-game\ winning\ streak\ and\ four\ straight\ sellouts.$ 

The Storm qualified for the WNBA Playoffs for the first time in franchise history, earning the fourth seed.

Seattle fell to Los Angeles 2-0 in the first round of the 2002 WNBA Playoffs.

No. 1 draft pick Sue Bird was named All-WNBA First Team, voted as a starter at the 2002 WNBA All-Star Game and selected as the runner-up for Rookie of the Year.

Lauren Jackson was named to the WNBA All-Star Game for the second straight season.

Bird scored a franchise-record 33 points vs. Portland on Aug. 9, 2002.

Bird was second in the WNBA in assists per game (6.0 apg) and first in free throw percentage (91.1 percent).

Jackson registered a franchise-record eight blocks vs. Utah on Aug. 11, 2002.

Jackson finished fourth in the WNBA in scoring (17.2 ppg) and third in blocks (2.89 bpg).

The team's original general manager and head coach Lin Dunn resigned on Sept. 3, 2002.

#### 2002 GAME-BY-GAME RESULTS (17-15)

20	UZ GA	MF-RA-m	AINIE KE2	OLI 2 (1)	/-15J				
G	DATE	OPPONENT	RESULT	RECORD	HIGH SCORER	HIGH REBOUNDER	HIGH ASSISTS	OPP. HIGH SCORER	ATT.
1	5/30	New York	L, 61-78	0-1	Bird 18	Ragland 8	Bird 6	Robinson 17	7,842
2	6/2	at Portland	W, 57-47	1-1	Bird 14	Vodichkova 10	Bird 5	Crawley 16	8,627
3	6/4	Minnesota	W, 78-68 (OT)	2-1	Bird 27	Vodichkova 12	Bird 7	Abrosimova 16	4,318
4	6/6	Charlotte	W, 65-59	3-1	Bird 17	Henning 8	Bird 7	Sutton-Brown 11	3,927
5	6/9	Utah	L, 68-71	3-2	Randall 21	3 players 5	Bird/Randall 3	Dydek 22	5,139
6	6/11	Portland	L, 63-70	3-3	Bird 19	Vodichkova 9	Bird 3	Figgs 16	3,715
7	6/14	at Phoenix	W, 90-82	4-3	Jackson 23	Vodichkova 9	Bird 8	Gillom 25	8,237
8	6/15	at Utah	L, 54-61	4-4	Bird 19	Jackson 13	Bird 4	Ferdinand 16	5,852
9	6/18	Los Angeles	L, 68-80	4-5	Jackson 23	Jackson 10	Bird 5	Mabika 23	6,410
10	6/20	at Sacramento	L, 64-72	4-6	Jackson 15	Jackson/Vodichkova 11	Vodichkova 4	Smith 20	7,259
11	6/21	Indiana	W, 63-51	5-6	Vodichkova 20	Jackson/Vodichkova 6	Jackson 5 S	cott-Richard 12	5,232
12	6/23	Sacramento	W, 86-60	6-6	Vodichkova 15	Vodichkova 8	Bird 7	Smith 14	6,138
13	6/26	at Phoenix	L, 62-53	6-7	Jackson 13	Edwards 6	Bird 7	Harrison 22	7,836
14	6/27	Orlando	W, 73-71	7-7	Marciniak 18	Vodichkova 5	Bird 7	Sales 15	4,718
15	7/2	at New York	L, 74-63	7-8	Jackson 17	Vodichkova 9	Bird 6	Phillips 19	14,401
16	7/5	at Cleveland	W, 73-65	8-8	Jackson 19	Randall 10	Bird 12	Taylor 16	11,114
17	7/7	at Miami	L, 61-65 (OT)	8-9	Jackson 13	Jackson 11	Bird 11	Lennox 19	7,973
18	7/9	at Houston	L, 59-67	8-10	Jackson 16	Vodichkova 8	Bird 5	Swoopes 24	10,051
19	7/11	Los Angeles	W, 79-60	9-10	Jackson 21	Barnes 8	Bird 5	Leslie 21	6,357
20	7/12	Cleveland	L, 58-62	9-11	Jackson 22	Jackson 7	Bird 7	Wauters 16	8,072
21	7/19	Phoenix	W, 89-48	10-11	Jackson 22	3 players 9	Marciniak 5	Williams 10	6,759
22	7/20	Houston	L, 54-56	10-12	Bird 21	Vodichkova 8	3 players 3	Thompson 18	9,686
23	7/23	at Houston	L, 54-66	10-13	Bird 20	Barnes 6	Bird 7	Swoopes 19	10.205
24	7/25	at Orlando	W, 79-76	11-13	Jackson 27	Edwards 9	Bird 11	Johnson 17	6,449
25	7/27	at Washington	W, 80-71	12-13	Jackson 25	Jackson 10	Bird 5	Holdsclaw 32	18,311
26	7/28	at Detroit	W, 72-59	13-13	Bird 18	Starbird 7	Bird 5	Cash 15	6,308
27	7/31	Minnesota	W, 75-63	14-13	Bird 22	Jackson 7	Bird 4	Smith 13	9,686
28	8/1	at Los Angeles	W, 81-76	15-13	Jackson 19	Vodichkova 10	Bird 10	Leslie 30	11,915
29	8/4	at Minnesota	L, 60-73	15-14	Jackson 19	Vodichkova 6	Bird 5	Smith/Schweitzer 17	6,777
30	8/9	Portland	W, 83-74	16-14	Bird 33	Jackson 13	Lassiter 7	Stiles 18	12,327
31	8/11	Utah	W, 74-57	17-14	Jackson 27	Jackson 7	Bird 8	Azzi/Ferdinand 10	11,448
32	8/13	at Sacramento	L, 59-51	17-15	Edwards 18	Jackson 9	4 players 2	Griffith 19	10,691



BACK ROW (from left): Assistant Coach Jenny Boucek, Assistant Coach Jessie Kenlaw, Adia Barnes, Danielle McCulley, Simone Edwards, Kamila Vodichkova, Alisa Burras, Lauren Jackson, Head Coach Anne Donovan FRONT ROW (from left): Rita Williams, Tully Bevilaqua, Jung Sun-Min, Amanda Lassiter, Sue Bird, Sandy Brondello, Athletic Trainer Sheri Hedlund

#### **2003 REGULAR SEASON STATISTICS (18-16)**

					3-P0	INT FG	FRE	E THRO	WS	REBO	UNDS												
PLAYER	G	GS	MIN	FG	FGA	PCT	FG	FGA	PCT	FT	FTA	PCT	OFF	DEF	TOT	AST	PF	DQ	STL	TO	BLK	PTS	AVG
Jackson	33	33	1109	254	526	.483	39	123	.317	151	183	.825	82	225	307	62	106	1	38	69	64	698	21.2
Bird	34	34	1136	155	368	.421	49	140	.350	61	69	.884	22	91	113	221	47	0	48	110	1	420	12.4
Vodichkova	28	27	709	101	213	.474	0	5	.000	82	101	.812	55	88	143	31	101	4	20	53	21	284	10.1
Brondello	34	34	975	117	282	.415	21	48	.438	25	31	.806	19	37	56	69	58	0	31	37	2	280	8.2
Barnes	16	16	396	32	84	.381	12	31	.387	12	21	.571	26	39	65	23	36	1	11	18	7	88	5.5
Lassiter	32	18	733	60	156	.385	24	73	.329	19	30	.633	33	79	112	42	92	2	27	42	26	163	5.1
Edwards	34	6	577	61	134	.455	0	0		35	56	.625	54	79	133	16	55	0	10	31	9	157	4.6
Burras	27	2	270	35	75	.467	0	0		19	27	.704	27	34	61	5	58	0	5	25	5	89	3.3
Williams	32	0	381	28	75	.373	11	43	.256	11	15	.733	3	19	22	41	34	0	14	27	0	78	2.4
Massaline (TOT)	24	0	222	20	63	.317	6	20	.300	7	7	1.000	12	9	21	8	12	0	5	10	0	53	2.2
Massaline (SEA)	11	0	121	13	33	.394	2	8	.250	5	5	1.000	7	4	11	5	8	0	4	5	0	33	3.0
Bevilaqua	31	0	252	17	51	.333	8	21	.381	16	21	.762	9	17	26	32	30	0	14	20	1	58	1.9
Jung	17	0	118	13	32	.406	0	7	.000	4	4	1.000	1	9	10	1	13	0	5	5	0	30	1.8
McCulley	7	0	26	1	6	.167	0	1	.000	0	0		0	1	1	0	3	0	0	4	0	2	0.3
STORM	34	685	0 890	2045	.435	166	50	0	.332	442	567	.780	342	732	1074	548	644	8	232	465	138	2388	70.2
OPPONENTS	34	685	0 844	2039	.414	145	437	.332	441	591	.746	352	689	1041	456	570	9	245	459	104	2274	66.9	

#### **2003 STORM SEASON NOTES**

The Storm finished fifth in the Western Conference with a 18-16 record.

Seattle set a franchise record with 18 wins.

Sue Bird was named All-WNBA First Team and was voted a starter at the 2003 WNBA All-Star Game.

Lauren Jackson was named 2003 WNBA MVP, All-WNBA First Team and was voted to the 2003 Western Conference All-Star Team for the third straight season.

On June 7, Jackson became the youngest player in WNBA history to reach 1,000 career points at 22 years, 27 days old.

Jackson recorded the fifth 20-20 game in WNBA history vs. Charlotte on July 31, 2003 finishing with 23 points and

a team-record and career-high 20 rebounds.

Jackson set a career-high and Storm record with 34 points on a WNBA-record 17 field goals on Aug. 6, 2003 vs. Los Angeles.

Jackson finished first in the WNBA in scoring (21.2 ppg), third in blocks (1.94 bpg) and fourth in rebounds per game (9.3 rpg).

Through the 2003 season, Jackson was the Storm's all-time leading scorer (1,622 points) and rebounder (690 rebounds).

#### 2003 GAME-BY-GAME RESULTS (18-16)

200	o uan	IE-D T-UA	INIE KE91	DLI 9 (I	0-10]				
G	DATE	OPPONENT	RESULT	RECORD	HIGH SCORER	HIGH REBOUNDER	HIGH ASSISTS	OPP. HIGH SCORER	ATT.
1	5/22	at Houston	L, 64-75	0-1	Bird 19	Barnes/Jackson 5	Bird 10	Swoopes 2	7 9,658
2	5/24	at San Antonio	L, 56-65	0-2	Jackson 15	Jackson 7	Bird 5	Ferdinand 20	15,593
3	5/30	Los Angeles	L, 74-77 (OT)	0-3	Bird 22	Jackson/Vodichkova 8	Bird 7	Leslie 20	9,686
4	6/3	Sacramento	W, 70-56	1-3	Jackson 22	Jackson 13	Bird 5	Smith 14	4,528
5	6/7	Phoenix	W, 66-57	2-3	Jackson 27	Jackson 14	Bird 10	DeForge 16	6,549
6	6/10	Indiana	W, 78 -51	3-3	Jackson 20	Edwards 7	Bird 8	Catchings/White 13	5,638
7	6/14	Minnesota	L, 72-77	3-4	Jackson 18	Vodichkova 7	Bird 4	Smith 32	6,486
8	6/17	at Phoenix	W, 61-60	4-4	Jackson 23	Jackson 10	Bird 5	DeForge 22	8,950
9	6/19	at Los Angeles	W, 69-67	5-4	Brondello 21	Jackson 9	Bird 12	Leslie 21	8,861
10	6/21	at Sacramento	L, 64-69	5-5	Jackson 19	Jackson 9	Bird 6	Griffith 22	9,269
11	6/22	San Antonio	W, 93-53	6-5	Jackson 24	Jackson 9	Bird 6	Goodson 15	6,395
12	6/27	at Cleveland	W, 71-59	7-5	Jackson 16	Bird 7	Bird 12	Melvin 15	6,065
13	6/28	at Indiana	L, 70-79	7-6	Brondello 19	Edwards 11	Bird 11	Catchings 20	7,890
14	6/30	at Charlotte	W, 83-71	8-6	Jackson 22	Burras 6	Bird 5	Feaster 18	5,003
15	7/3	Washington	W, 76-72	9-6	Jackson 25	Vodichkova 9	Bird 10	Holdsclaw 21	7,042
16	7/5	at Los Angeles	L, 75-84	9-7	Bird 27	Barnes 9	Brondello 7	Leslie 23	9,820
17	7/15	Houston	W, 69-55	10-7	Jackson/Vodichkova 18	Bird 8	Bird 10	Swoopes 17	6,718
18	7/17	at Connecticut	W, 67-65	11-7	Jackson 20	Edwards 9	Bird 7	McWilliams-Franklin 9	9,341
19	7/18	at Detroit	L, 61-74	11-8	Jackson 23	Jackson 7	Jackson 4	Powell 16	6,923
20	7/20	at Minnesota	L, 58-69	11-9	Jackson 30	Vodichkova 6	Williams 5	Smith 19	6,992
21	7/23	New York	W, 75-65	12-9	Jackson 27	Vodichkova 10	Bird 8	Johnson 17	8,003
22	7/25	Phoenix	W, 82-53	13-9	Jackson 26	Jackson 10	Bird 6	Jackson 13	6,753
23	7/26	at Sacramento	L, 63-76	13-10	Jackson 23	Jackson 10	Bird/Brondello 5	Walker 21	7,411
24	7/31	Charlotte	W, 69-54	14-10	Jackson 23	Jackson 20	Bird 8	Staley 16	6,289
25	8/2	at Minnesota	L, 71-73	14-11	Bird 17	Jackson 12	Bird 4	Burse 20	6,555
26	8/6	Los Angeles	W, 92-56	15-11	Jackson 34	Jackson 13	Bird 10	Mabika/Teasley 15	8,305
27	8/8	Minnesota	W, 68-65	16-11	Jackson 16	Jackson 11	Bird 5	Smith 20	8,494
28	8/12	San Antonio	L, 77-87	16-12	Jackson 32	Jackson 18	Bird 8	Azzi/Ferdinand 18	7,300
29	8/15	at Phoenix	L, 50-64	16-13	BirdJackson 14	Jackson/Lassiter 8	Brondello 4	Jackson 20	9,423
30	8/17	Detroit	L, 86-95	16-14	Jackson 23	Jackson 13	Bird 5	Nolan 18	7,590
31	8/19	at Houston	L, 47-52	16-15	Jackson 16	Jackson 15	Bird 5	Swoopes 17	8,306
32	8/20	at San Antonio	L, 70-78 (OT)	16-16	Jackson 22	Jackson 14	Bird 5	Goodson 26	9,045
33	8/23	Houston	W, 71-64	17-16	Jackson 22	Jackson 8	Bird 5	Thompson 18	7,786
34	8/25	Sacramento	W, 70-57	18-16	Jackson 18	Jackson 9	Bird 8	Smith 13	7,295



BACK ROW (from left): Janell Burse, Assistant Coach Jenny Boucek, Kamila Vodichkova, Simone Edwards, Head Coach Anne Donovan, Lauren Jackson, Sheri Sam, Assistant Coach Jessie Kenlaw FRONT ROW (from left): Adia Barnes, Betty Lennox, Tully Bevilaqua, Michelle Greco, Sue Bird, Trina Frierson, Alicia Thompson

#### **2004 REGULAR SEASON STATISTICS (20-14)**

				-	FIELD	GOALS		3-P0	INT	FG			FREE	THROWS		REE	OUND	S					
PLAYER	G	GS	MIN	FG	FGA	PCT	FG	FGA	PCT	FT	FTA	PCT	OFF	D EF	TOT	AST	PF	DQ	STL	TO	BLK	PTS	AVG
Jackson	31	31	1070	220	460	.478	52	115	.452	142	175	.811	64	143	207	51	93	0	31	67	62	634	20.5
Bird	34	34	1136	151	326	.463	64	146	.438	73	85	.859	22	84	106	184	48	0	51	87	5	439	12.9
Lennox	32	32	920	139	330	.421	22	83	.265	58	68	.853	28	131	159	79	89	0	34	77	3	358	11.2
Sam	34	32	1018	117	284	.412	11	42	.262	65	76	.855	42	97	139	82	108	1	53	63	6	310	9.1
Vodichkova	34	34	873	94	241	.390	1	2	.500	84	108	.778	65	103	168	55	110	5	32	73	12	273	8.0
Burse	29	0	514	51	119	.429	0	0		39	67	.582	51	45	96	19	84	2	23	41	36	141	4.9
Bevilaqua	34	0	358	24	60	.400	11	26	.423	20	29	.690	6	20	26	29	48	0	38	26	2	79	2.3
Thompson	23	2	182	24	54	.444	3	16	.188	1	2	.500	8	16	24	9	9	0	6	7	0	52	2.3
Greco	13	0	73	10	18	.556	0	2	.000	9	13	.692	3	7	10	8	6	0	3	8	0	29	2.2
Edwards	23	3	257	20	55	.364	0	0		8	19	.421	25	31	56	5	25	0	8	13	3	48	2.1
Barnes	34	2	402	21	69	.304	3	6	.500	22	31	.710	33	30	63	31	38	0	23	24	2	67	2.0
Frierson	50	22	2	9	.222	0	1	.000	3	3	1.00	0	3	2	5	0	7	0	0	1	0	7	1.4
STORM	34	6825	873	2025	.431	167	439	.380	524	676	.775	350	709	1059	552	665	8	302	499	131	24	37	71.7
OPPONENTS	34	6825	851	1989	.428	139	391	.355	423	592	.715	303	679	982	507	678	4	252	527	137	22	64	66.6

#### **2004 STORM SEASON NOTES**

The Storm finished second in the Western Conference with a 20-14 record, setting the then franchise mark for regular-season wins.

Seattle won its first WNBA Championship, the city's first professional sports title in 25 years.

 $Betty\ Lennox,\ who\ was\ selected\ by\ the\ Storm\ in\ the\ 2004\ WNBA\ Dispersal\ Draft,\ was\ named\ the\ WNBA\ Finals\ MVP\ after$ 

leading all players in the championship series by scoring an average of 22.3 points per game.

Sue Bird and Jackson were named to the All-WNBA First Team. It was Bird's third year in a row and Jackson's second straight year receiving the honor.

Head Coach Anne Donovan became the first female coach to win the WNBA Championship. During the season, she also served as an assistant coach on the

2004 gold-medal winning U.S. Women's Senior National Team at the Olympic Summer Games in Athens, Greece. Bird was also a member of the Olympic-champion U.S. squad.

Jackson won the silver medal, leading the Australian National Team to the Olympic final against the U.S.

#### 2004 GAME-BY-GAME RESULTS (20-14)

200	4 UAN	IE-D I - UA	INIE KE9	ULI O (ZU	-14j				
G	DATE	OPPONENT	RESULT	RECORD	HIGH SCORER	HIGH REBOUNDER	HIGH ASSISTS OPP.	HIGH SCORER	ATT.
1	5/20	Minnesota	W, 88-85	1-0	Jackson 31	Lennox 10	3 players 4	Edwards/Smith 17	6,624
2	5/22	Los Angeles	W, 93-67	2-0	Lennox 20	Jackson 7	Bird 5	Leslie 20	9,686
3	5/28	at Phoenix	L, 76-84	2-1	Bird 22	Jackson 11	Bird/Lennox 2	DeForge 24	5,368
4	6/1	at Los Angeles	L, 70-73	2-2	Jackson 17	Sam 9	Bird 5	Mabika 19	8,652
5	6/3	Phoenix	W, 72-45	3-2	Lennox 17	Lennox 7	Bird/Vodichkova 4	DeForge 12	7,668
6	6/5	at Sacramento	W, 65-63	4-2	Sam 17	Jackson 8	Sam 8	Griffith 20	7,094
7	6/11	Connecticut	W, 68-63	5-2	Jackson 22	Sam 12	Bird 6	Douglas/Derevjanik 13	7,012
8	6/15	at New York	W, 86-62	6-2	Jackson 16	Jackson 12	Bird/Lennox 5	Wauters 15	9,769
9	6/18	at Houston	W, 69-63	7-2	Jackson 18	Jackson 6	Bird 6	Swoopes 33	7,409
10	6/19	at San Antonio	W, 74-61	8-2	Jackson 27	Lennox 9	Bird 9	Thomas 16	8,558
11	6/22	Houston	L, 57-63	8-3	Jackson 16	Vodichkova 12	Bird 6	Swoopes 18	8,265
12	6/26	New York	L, 62-67	8-4	Vodichkova 15	Jackson 8	Bevilaqua 5	Hammon 15	4,527
13	7/1	San Antonio	W, 76-52	9-4	Jackson/Bird 20	Sam 10	Bird 7	Goodson 10	6,371
14	7/3	Sacramento	W, 75-61	10-4	Jackson 32	Jackson 12	Bird 6	Maiga 17	7,467
15	7/7	at Washington	L, 69-72	10-5	Jackson 22	Jackson 7	Bird 6	Holdsclaw 23	11,502
16	7/8	at Charlotte	L, 67-70	10-6	Jackson 24	Jackson 8	Bird 9	Feaster/Lewis 19	5,493
17	7/10	at Detroit	L, 65-70	10-7	Bird 21	Vodichkova 9	Bird 6	Nolan 21	10,741
18	7/12	San Antonio	W, 75-59	11-7	Jackson 25	Bird 8	Bird 9	Dydek 15	6,800
19	7/15	at Sacramento	W, 66-63	12-7	Jackson 18	Vodichkova 7	Lennox 6	Bolton 14	11,275
20	7/17	Washington	W, 85-83 (OT)	13-7	Jackson 33	Lennox 7	Bird/Lennox 5	Beard 18	7,867
21	7/22	Indiana	W, 59-54	14-7	Jackson 25	Vodichkova 10	Bird 4	Catchings/Miller 15	8,579
22	7/24	Houston	W, 67-63	15-7	Jackson 26	Jackson 9	Bird 4	Swoopes 23	8,107
23	7/27	at Houston	L, 55-80	15-8	Jackson 14	Vodichkova 6	3 players 3	Thompson 22	6,663
24	7/30	at Minnesota	W, 70-55	16-8	Lennox 23	Edwards 9	Bird 5	Hayden 12	8,788
25	8/1	Charlotte	W, 87-55	17-8	Jackson 25	Jackson/Edwards 8	Bird 5	Powell 14	8,338
26	9/1	Sacramento	L, 65-73	17-9	Lennox 19	Vodichkova 7	Barnes 4	Griffith 18	8,408
27	9/3	at Los Angeles	L, 81-82	17-10	Bird 25	Vodichkova 8	Bird/Thompson 5	Leslie 26	9,721
28	9/4	at Phoenix	L, 55-63	17-11	Vodichkova/Bird 12	Vodichkova 8	Bird 3	Taurasi/Taylor 18	8,887
29	9/8	Detroit	W, 86-67	18-11	Bird 23	Jackson 7	Bird 8	Ford 16	6,862
30	9/10	at Minnesota	L, 61-64	18-12	Bird 15	Bird 7	Bird/Lenox 5	Edwards 18	11,402
31	9/12	at Connecticut	L, 64-71	18-13	Jackson 24	Jackson/Bird 5	Bird 7	Douglass 21	9,341
32	9/13	at Indiana	W, 76-70	19-13	Jackson 20	Jackson 9	Bird 7	Catchings 16	9,656
33	9/15	Phoenix	W, 73-58	20-13	Jackson 25	Lennox 8	Bird 8	Taurasi 20	7,855
34	9/18	Los Angeles	L, 80-83	20-14	Jackson 22	Jackson 8	Bird/Lennox 6	Teasley 8	14,884



BACK ROW (from left): Equipment Manager Skyler Young, Head Coach Anne Donovan, Sury Batkovic, Janell Burse, Lauren Jackson, Assistant Coach Jessie Kenlaw, Strength and Conditioning Coach Chattin Hill, Wideo Coordinator Ayena Clinton MIDDLE ROW (from left): Assistant Coach Jenny Boucck, Alicia Thompson, Natalia Vodopyanova, Simone Edwards, Iziane Castro Marques, Director of Basketball Operations Missy Bequette

FRONT ROW (from left): Assistant Athletic Trainer Kate Fitzmaurice, Tanisha Wright, Sue Bird, Betty Lennox, Francesca Zara, Athletic Trainer Annmarie Henkel

#### **2005 REGULAR SEASON STATISTICS (20-14)**

					FIELD	GOALS		3-P0	INT	FG			FREE	THROV	vs		REBO	UNDS	;				
PLAYER	G	GS	MIN	FG	FGA	PCT	FG	FGA	PCT	FT	FTA	PCT	OFF	DEF	TOT	AST	PF	DQ	STL	TO	BLK	PTS	AVG
Jackson	34	34	1176	206	450	.458	34	118	.288	151	181	.834	96	217	313	57	100	2	36	59	67	597	17.6
Lennox	28	26	800	123	314	.392	24	78	.308	76	87	.874	21	103	124	57	82	0	35	75	5	346	12.4
Bird	30	30	1020	130	294	.442	45	103	.437	59	69	.855	21	51	72	176	46	0	29	87	6	364	12.1
Burse	34	34	859	127	243	.523	0	0		86	123	.699	81	118	199	23	139	6	19	78	40	340	10.0
Castro Marques	33	32	879	93	242	.384	24	72	.333	59	73	.808	23	74	97	49	73	0	18	59	4	269	8.2
Batkovic	29	0	461	76	174	.437	2	7	.286	45	58	.776	26	68	94	26	85	1	17	32	24	199	6.9
Wright	34	8	528	49	106	.462	0	1	.000	24	36	.667	20	37	57	53	60	1	18	40	3	122	3.6
Thompson	30	1	329	32	81	.395	7	22	.318	12	16	.750	10	35	45	14	17	0	4	18	4	83	2.8
Zara	34	4	413	34	85	.400	5	22	.227	17	21	.810	11	28	39	51	29	0	16	41	1	90	2.6
Edwards	28	0	201	24	41	.585	0	0		7	12	.583	9	22	31	3	13	0	4	4	2	55	2.0
Stevenson	4	1	53	3	12	.250	0	1	.000	0	0		2	4	6	1	3	0	2	4	0	6	1.5
Vodopyanova	17	0	98	8	22	.364	1	5	.200	8	12	.667	3	17	20	10	9	0	3	8	2	25	1.5
Battle	2	0	8	1	2	.500	0	0		0	0		0	2	2	0	1	0	0	1	0	2	1.0
STORM	34	682	5 906	2066	.439	142	429	.331	544	688	.791	323	776	1099	520	657	10	201	516	158	24	98	73.5
OPPONENTS	34	682	5 892	2163	.412	133	419	.317	490	646	.759	334	686	1020	568	691	5	267	438	154	24	07	70.8

#### **2005 STORM SEASON NOTES**

The Storm finished second in the Western Conference with a 20-14 record, matching the then franchise mark for regular-season wins.

Seattle made its third postseason appearance, falling 2-1 to Houston in the First Round.

The Storm set a club record by posting a 14-3 mark at KeyArena. The Storm finished the season with a nine-game home winning streak, the longest in team history.

Sue Bird and Lauren Jackson were both named to the All-WNBA First Team. Bird received the honor for the fourth consecutive year and Jackson for her third straight year.

Both Bird and Jackson were named as starters for the Western Conference in the 2005 WNBA All-Star Game.

Anne Donovan became the first female coach in WNBA history to win 100 games when the Storm beat the Minnesota Lynx at KeyArena on Aug. 18. Donovan became the fourth coach overall to reach the 100-win plateau.

Sue Bird won the WNBA's assist title after finishing second the previous three seasons.

The Storm broke the 150,000 barrier in attendance as 150,760 fans attended games at KeyArena. Seattle's 11 percent increase over 2004 attendance was the largest in the league.

On Aug. 27, Donovan signed a contract extension to remain head coach of the Storm.

#### 2005 GAME-BY-GAME RESULTS (20-14)

200	5 GAI	NF-RA-@W	IME KE2	ULI 3 (2U	J-14J				
G	DATE	OPPONENT	RESULT	RECORD	HIGH SCORER	HIGH REBOUNDER	HIGH ASSISTS	OPP. HIGH SCORER	ATT.
1	5/21	Los Angeles	L, 50-68	0-1	Lennox 14	Burse 11	Bird 3	Leslie 23	11,726
2	5/27	Houston	W, 79-69	1-1	Lennox 24	Jackson 12	Bird 7	Snow 17	7,219
3	5/29	San Antonio	W, 79-51	2-1	Jackson 21	Jackson 7	Bird 5	Palmer-Daniel 9	6,910
4	6/2	at Phoenix	W, 78-67	3-1	Burse 21	Jackson 14	Bird 6	Taurasi 27	7,132
5	6/4	Indiana	W, 83-77	4-1	Jackson 24	Jackson 15	Bird 7	White 26	8,651
6	6/7	at Connecticut	L, 69-81	4-2	Jackson 20	Jackson 6	Bird 4	Douglas 20	7,080
7	6/8	at Detroit	W, 76-61	5-2	Burse 18	3 players 7	Lennox 4	Nolan 23	5,841
8	6/10	at Washington	L, 52-64	5-3	Jackson/Lennox 18	Jackson 9	Zara 4	Beard 16	10,024
9	6/12	at Charlotte	W, 62-60	6-3	Jackson 17	Jackson 14	Jackson 4	Sam 14	4,551
10	6/15	Minnesota	L, 81-86(OT)	6-4	Jackson 26	Castro Marques 9	Wright 6	Smith 21	7,789
11	6/22	Connecticut	W, 95-86	7-4	Lennox 29	Jackson 17	Bird 7	McWilliams-Franklin 21	8,120
12	6/24	at Los Angeles	L, 65-76	7-5	Jackson 21	Lennox 6	Bird 10	Holdsclaw 27	7,833
13	6/26	at Minnesota	L, 70-73	7-6	Batkovic 12	Jackson 13	Castro Marques 5	Smith 22	5,352
14	6/28	at Houston	L, 67-71	7-7	Batkovic 16	Jackson 7	Bird 7	Swoopes 21	5,610
15	6/30	at San Antonio	L, 69-81	7-8	Jackson 17	Jackson 15	Jackson 3	Johnson 18	7,451
16	7/3	Sacramento	W, 74-67	8-8	Jackson 31	Jackson 13	Bird 8	Walker 14	8,371
17	7/6	at Phoenix	L, 61-73	8-9	Lennox 17	Lennox 11	Bird 5	Taylor 17	6,919
18	7/13	Washington	L, 71-78	8-10	Castro Marques 19	Jackson 8	Bird 7	Beard/Milton-Jones 15	11,080
19	7/15	San Antonio	W, 92-70	9-10	Jackson 27	Jackson 9	Bird 7	Feenstra/Ferdinand 17	7,447
20	7/16	at Los Angeles	W, 78-70	10-10	Jackson 20	Jackson 8	Bird 8	Leslie 19	10,151
21	7/19	New York	W, 87-78	11-10	Castro Marques 20	Burse 11	Bird 5	Hammon 18	7,361
22	7/23	Detroit	W, 74-71	12-10	Jackson 21	Jackson 7	Bird/Jackson 4	Nolan 22	8,819
23	7/29	Charlotte	W, 79-68	13-10	Burse 27	Burse 6	Bird 7	Perkins 21	8,213
24	7/31	Los Angeles	W, 77-72	14-10	Jackson/Lennox 17	Jackson 10	Bird 7	Leslie 18	10,097
25	8/4	at Indiana	L, 68-78	14-11	Jackson 14	Jackson 9	Bird 6	Catchings 24	9,290
26	8/6	at New, York	L, 67-79	14-12	Jackson 25	Jackson 7	Bird 10	Wauters 18	11,226
27	8/9	Houston	W, 71-68	15-12	Jackson 27	Jackson 9	3 players 3	Swoopes 34	9,470
28	8/12	at Minnesota	W, 72-66	16-12	Bird 20	Jackson 10	Bird 6	Jones 16	6,352
29	8/14	at Houston	L, 72-75	16-13	Jackson 18	Burse 11	Bird 4	Swoopes 23	7,992
30	8/18	Minnesota	W, 76-60	17-13	Jackson 18	Jackson 11	Bird 9	Ohlde 17	9,245
31	8/20	at Sacramento	L, 65-75	17-14	Jackson 16	Jackson 15	Wright 7	Griffith 26	13,027
32	8/23	at San Antonio	W, 78-51	18-14	Wright/Lennox 12	Jackson 11	Bird 7	Feenstra 14	5,508
33	8/25	Sacramento	W, 76-63	19-14	Burse 17	Castro Marques 8	3 players 5	Powell 17	9,686
34	8/27	Phoenix	W, 85-74	20-14	Bird 20	Batkovic 6	Bird 7	Taurasi 31	11,206



BACK ROW (from left): Athletic Trainer Annmarie Henkel, Equipment Manager Andrew Starmer, Assistant Cosch Heidi YanDerveer, Assistant Cosch Jessie Kenlaw, Wendy Palmer, Janell Burse, Lauren Jackson, Ashley Robinson, Tiffani Johnson, Tanisha Wright, Player Development Specialist Talvin Skinner, Head Cosch Anne Donovan, Strength and Conditioning Cosch Chattin Hill

FRONT ROW (from left): Director of Basketball Operations Missy Bequette, Iziane Castro Marques, Betty Len Edwige Lawson-Wade. Sue Bird. Barbara Turner. Shaunzinski Gortman. Video Coordinator Avana Clinton

#### **2006 REGULAR SEASON STATISTICS (18-16)**

					FIELD	GOALS		3-P0	INT	FG			FREE	THROV	IS		REBO	UNDS	;				
PLAYER	G	GS	MIN	FG	FGA	PCT	FG	FGA	PCT	FT	FTA	PCT	OFF	DEF	TOT	AST	PF	DQ	STL	TO	BLK	PTS	AVG
Jackson	30	30	848	193	361	.535	29	77	.377	170	189	.899	70	160	230	48	90	1	24	40	51	585	19.5
Lennox	34	34	891	191	423	.452	29	90	.322	54	71	.761	34	103	137	73	92	2	36	98	5	465	13.7
Bird	34	34	1065	137	333	.411	56	153	.366	59	68	.868	24	78	102	162	60	1	61	88	5	389	11.4
Burse	27	27	737	113	221	.511	1	1	1.000	73	109	.670	63	115	178	22	91	1	17	55	25	300	11.1
Palmer	5	2	120	16	33	.485	1	3	.333	14	19	.737	13	25	38	3	17	0	5	10	3	47	9.4
Castro Marques	34	26	655	91	194	.469	25	65	.385	39	59	.661	16	56	72	47	58	0	23	49	2	246	7.2
Turner	34	9	622	71	159	.447	10	40	.250	64	77	.831	26	60	86	48	56	0	13	47	6	216	6.4
Johnson	32	8	643	61	147	.415	0	0		28	37	.757	31	93	124	17	66	0	10	31	17	150	4.7
Wright	33	0	508	42	119	.353	2	14	.143	38	45	.844	19	41	60	41	53	0	11	52	2	124	3.8
Gortman	20	0	265	20	55	.364	2	12	.167	14	18	.778	9	39	48	17	32	0	11	25	2	56	2.8
Lawson-Wade	26	0	209	17	45	.378	5	19	.263	4	6	.667	2	19	21	29	20	0	15	19	1	43	1.7
Robinson	17	0	197	9	25	.360	0	1	.000	3	10	.300	18	26	44	7	34	0	6	12	8	21	1.2
Greenwalt	5	0	24	0	7	.000	0	0		2	4	.500	2	6	8	0	9	0	0	0	0	2	0.4
Chones	3	0	16	0	2	.000	0	0		0	0		0	0	0	0	4	0	0	1	0	0	0.0
STORM	34	680	D 961	2124	.452	160	475	.337	562	712	.789	327	821	1148	514	682	5	232	570	127	26	44	77.8
OPPONENTS	34	680	940	2218	.424	164	484	.339	531	707	.751	322	709	1031	520	683	8	297	485	115	25	75	75.7

#### **2006 STORM SEASON NOTES**

The Storm finished fourth in the Western Conference with a record of 18-16 and earned a playoff berth for the third consecutive season. Seattle's nine road victories were a franchise record.

Seattle fell to Los Angeles 2-1 in the First Round of the WNBA Playoffs.

Sue Bird and Lauren Jackson were both named to the WNBA's All-Decade Team.

Both Bird and Jackson were also named as starters for the Western Conference at the WNBA All-Star Game.

Jackson tallied her 3,000th career point on June 7 at Chicago, becoming the youngest (25 years, 33 days) and fastest (162 career games) player in WNBA historyto reach the milestone. The victory over Charlotte on Aug. 5 was the 120th of Anne Donovan's career, moving her past Michael Cooper and into third place on the league's all-timewins list.

#### 2006 GAME-BY-GAME RESULTS (18-16)

200	b GAN	/IE-R.A-@W	ME KE21	NF19 (19	i-16J				
G	DATE	OPPONENT	RESULT	RECORD	HIGH SCORER	HIGH REBOUNDER	HIGH ASSISTS	OPP. HIGH SCORER	ATT.
1	5/21	Los Angeles	W, 90-67	1-0	Jackson 23	Palmer 13	Bird 9	Leslie 24	9,686
2	5/23	Houston	L, 59-84	1-1	Bird 12	Jackson 6	Bird 3	Canty/Thompson 19	7,541
3	5/25	at Phoenix	W, 94-81	2-1	Jackson 35	Jackson 9	Bird 6	Taurasi 28	10,401
4	5/31	at Sacramento	L, 66-87	2-2	Jackson 20	Jackson 8	Wright 2	Griffith 21	6,055
5	6/2	Phoenix	W, 97-87	3-2	Jackson 27	Burse 10	Lennox 6	Pondexter 30	7,753
6	6/4	San Antonio	L, 87-89	3-3	Jackson 21	Jackson/Burse 6	Bird/Jackson 5	Thomas/Wecker 15	7,746
7	6/7	Chicago	W, 86-73	4-3	Jackson 19	Burse 8	Bird 5	Dupree/Ngoyisa 16	5,741
8	6/9	at Connecticut	L, 81-85	4-4	Burse 23	Burse 14	Bird 10	Douglas 18	8,138
9	6/11	at Indiana	L, 62-69	4-5	Lennox 20	Bird/Jackson 8	Bird 5	Catchings 18	7,654
10	6/14	at Minnesota	W, 74-66	5-5	Lennox 15	Jackson/Lennox 7	Bird 8	Augustus 32	5,273
11	6/15	at Chicago	W, 74-61	6-5	Jackson 27	Jackson 10	Bird 5	Lovelace 15	2,956
12	6/17	at Sacramento	L, 74-76	6-6	Lennox 23	Jackson 9	Bird 4	Lawson 16	7,331
13	6/21	Phoenix	L, 80-87	6-7	Jackson 28	Jackson 14	Bird 8	Pondexter 27	7,536
14	6/23	San Antonio	W, 87-57	7-7	Jackson 27	Burse 9	3 players 4	Feenstra 12	8,555
15	6/25	at Houston	L, 74-84	7-8	Lennox 29	Burse 8	Bird/Castro Marques 2	Thompson 21	7,557
16	6/27	Sacramento	W, 68-53	8-8 B	Bird 18	Jackson 12	Turner 7	Buescher 12	7,961
17	6/28	at Los Angeles	W, 75-67	9-8	Lennox 27	Lennox 8	Bird 4	Moore 16	6,774
18	7/1	Minnesota	W, 92-75	10-8	Jackson 25	Jackson 10	Bird 14	Augustus 24	7,240
19	7/9	Indiana	L, 62-74	10-9	Jackson 19	Jackson 6	Bird 4	Catchings 20	8,222
20	7/14	New York	W, 86-66	11-9	Jackson 26	Burse 14	Bird 5	Christon 25	8,755
21	7/16	Connecticut	L, 83-92	11-10	Jackson 20	Burse 13	Bird 6	Douglas 26	8,952
22	7/18	Sacramento	L, 61-74	11-11	Lennox 16	3 players 6	Lawson 4	Brunson 15	11,221
23	7/20	at Charlotte	L, 72-86	11-12	Bird 19	Lennox 10	Bird 4	Sam 23	10,898
24	7/22	at New York	W, 91-54	12-12	Castro Marques 26	Jackson 9	Lawson-Wade 4	Thorn 19	9,172
25	7/23	at Washington	W, 73-71	13-12	Jackson 18	Jackson 11	Lennox 5	Beard 30	7,911
26	7/25	at Phoenix	W, 91-85	14-12	Bird 25	Jackson 12	Turner 5	Taurasi 27	7,164
27	7/28	Detroit	L, 67-77	14-13	Johnson 15	Robinson 13	Castro Marques/Robinson 2	Nolan 23	9,686
28	7/30	Los Angeles	L, 70-71	14-14	Jackson 27	Jackson 8	Bird 7	Leslie 31	9,686
29	8/1	at Minnesota	W, 77-75	15-14	Bird 21	Burse 7	Bird 7	Mann 19	4,704
30	8/3	Washington	W, 86-78	16-14	Jackson 27	Bird 8	Bird 8	Beard 23	9,340
31	8/5	Charlotte	W, 87-81	17-14	Burse 23	Burse 12	3 players 3	McCarville 17	9,521
32	8/8	at Detroit	W, 81-79	18-14	Bird 24	3 players 5	Lennox 5	Smith 25	9,783
33	8/10	at San Antonio	L, 65-75	18-15	Lennox 17	Burse/Castro Marques 8	Lennox/Wright 3	Thomas 16	9,082
34	8/12	at Houston	L, 72-89	18-16	Lennox 16	Robinson 6	Bird 5	Thompson 31	6,579



BACK ROW (from left): Head Coach Anne Donovan, Wendy Palmer, Ashley Robinson, Lauren Jackson, Janell Burse, Iziane Castro Marques, Assistant Coach Shelley Patterson, Assistant Coach Heidi Van Derveer FRONT ROW (from left): Shvra Flv. Katie Gearlds. Sue Bird. Bety Lennox. Tanisha Wright

#### **2007 REGULAR SEASON STATISTICS (17-17)**

			FIELD GOALS					3-P0	INT	FG			FREE	THROV	IS		REBO	OUNDS	3				
PLAYER	G	GS	MIN	FG	FGA	PCT	FG	FGA	PCT	FT	FTA	PCT	OFF	DEF	TOT	AST	PF	DQ	STL	TO	BLK	PTS	AVG
Jackson	31	31	1020	258	497	.519	49	122	.402	174	197	.883	80	220	300	40	93	1	31	56	63	739	23.8
Lennox	34	34	937	155	362	.428	34	99	.343	110	121	.909	47	113	160	92	75	0	36	91	5	454	13.4
Castro Marques	34	34	963	139	331	.420	60	156	.385	81	101	.802	19	77	96	95	70	0	35	64	4	419	12.3
Bird	29	29	919	118	276	.428	45	133	.338	22	26	.846	8	49	57	143	46	0	43	67	8	303	10.4
Burse	29	29	709	93	209	.445	0	1	.000	70	101	.693	67	87	154	22	86	0	13	58	28	256	8.8
Palmer	34	3	474	55	132	.417	3	21	.143	43	55	.782	44	101	145	17	75	0	15	36	7	156	4.6
Wright	34	5	547	50	125	.400	6	22	.273	33	39	.846	17	26	43	69	56	0	31	55	2	139	4.1
Gearlds	33	0	437	44	114	.386	22	64	.344	22	25	.880	16	37	53	24	22	0	12	20	6	132	4.0
Ndiaye-Diatta	4	0	58	5	14	.357	0	1	.000	0	0		4	3	7	0	6	0	1	5	1	10	2.5
Ely	29	0	282	20	62	.323	5	15	.333	20	31	.645	10	29	39	11	28	0	8	19	1	65	2.2
Robinson	33	5	409	22	63	.349	0	1	.000	4	15	.267	30	70	100	14	57	0	16	26	25	48	1.5
Lewis	7	0	33	4	13	.308	0	3	.000	2	2	1.000	0	2	2	6	2	0	1	6	0	10	1.4
Thorburn	2	0	8	1	2	.500	0	0		0	0		0	1	1	0	0	0	0	2	0	2	1.0
Fluker	9	0	31	0	10	.000	0	1	.000	1	2	.500	2	5	7	0	4	0	0	3	1	1	0.1
STORM	34	6825	964	2210	.436	224	639	.351	582	715	.814	344	820	1164	533	620	1	242	533	151	2734	80.4	
OPPONENTS	34	6825	987	2321	.425	195	528	.369	478	586	.816	333	761	1094	591	642	6	272	495	112	2647	77.9	

#### **2007 STORM SEASON NOTES**

The Storm finished fourth in the Western Conference with a record of 17-17 and earned a playoff berth for the fourth consecutive season. Seattle finished the regular season with a three-game winning streak.

Seattle fell to Phoenix 2-0 in the First Round of the WNBA Playoffs.

Sue Bird and Lauren Jackson were both named as starters for the Western Conference at the WNBA All-Star Game.

Jackson was named the winner of the 2007 WNBA MVP Award for the second time in her career.

Jackson was also named 2007 WNBA Defensive Player of the Year, while being named to the 2007 WNBA All-Defensive First Team.

Jackson was also named a 2007 WNBA Peak Performer, while leading the league in scoring and rebounding, averaging 23.8 points per game and 9.7 rebounds per game.

Jackson was named to the 2007 All-WNBA First Team for the fifth consecutive season.

Jackson scored a league record tying 47 points at Washington on July 24.

Anne Donovan, who led the Storm to the playoffs four times and won a WNBA title in 2004, resigned.

#### 2007 GAME-BY-GAME RESULTS (17-17)

200	/ UAN	/IE-D T-U <i>A</i>	INIE KES	DLI9 (17	-173				
G	DATE	OPPONENT	RESULT	RECORD	HIGH SCORER	HIGH REBOUNDER	HIGH ASSISTS	OPP. HIGH SCORER	ATT.
1	5/19	Houston	W, 82-69	1-0	Castro Marques 25	Jackson 10	Lennox 4	Shields 19	9,686
2	5/23	Phoenix	W, 100- 87	2-0	Jackson 31	Burse 19	Bird/Lennox 5	Pondexter 31	6,833
3	5/25	At San Antonio	L, 71- 82	2-1	Burse 19	Burse/Jackson 11	Bird 6	Hammon 21	5,806
4	6/2	San Antonio	L, 68- 78	2-2	Jackson 20	Jackson 14	Bird/Gearlds 3	Crossley 14	7,035
5	6/7	At Sacramento	L, 72-81	2-3	Bird 21	Palmer 13	Castro Marques 5	Lawson 16	6,600
6	6/9	Minnesota	W, 90- 76	3-3	Jackson 30	Jackson 9	Bird 8	Abrosimova 15	8,105
7	6/12	At Chicago	W, 81-69	4-3	Jackson 19	Burse 9	Bird 11	Dupree 18	2,645
8	6/13	At Indiana	L, 62-90	4-4	Burse 18	Jackson 7	Bird 4	White 23	5,838
9	6/15	Houston	W, 84-71	5-4	Jackson 30	Burse/Jackson 7	Castro Marques 4	Maiga-Ba 18	7,756
10	6/20	Detroit	L, 71-87	5-5	Burse 21	Jackson 7	Lennox 4 K.	Smith 23	7,335
11	6/22	At Minnesota	L, 76- 78	5-6	Bird 25	Jackson 10	Bird 4	Augustus 23	6,482
12	6/24	At Los Angeles	W, 83-71	6-6	Jackson 35	Jackson 10	Lennox 6	Baker/Spencer 15	8,127
13	6/26	Chicago	W, 94- 76	7-6	JackSon 33	Jackson 12	Bird 6	Perkins 19	6,752
14	6/28	At Houston	L, 76-81	7-7	Jackson 25	Jackson 8	Castro Marques 4	Thompson 20	7,319
15	7/1	New York	W, 84- 53	8-7	Castro Marques 24	Jackson 11	Lennox 6	Moore 10	6,938
16	7/3	Los Angeles	W, 90- 71	9-7	Jackson 23	Palmer 11	Bird 11	Brown 16	7,140
17	7/6	At Houston	W, 71-55	10-7	Jackson 28	Jackson 13	Castro Marques/Wright	5 Thompson 14	7,645
18	7/7	At San Antonio	L, 73-80	10-8	Wright 23	Jackson 13	Lennox 5	Buescher 27	7,510
19	7/10	At Los Angeles	W, 82- 47	11-8	Castro Marques 19	Jackson 13	Lennox/Wright 5	Mcwilliams-Franklin 11	3,092
20	7/11	Connecticut	L, 63-76	11-9	Jackson 24	Lennox 8	Wright 6	Douglas 17	10,891
21	7/17	At Phoenix	L, 79-89	11-10	Jackson 33	Jackson 11	Castro Marques/Wright	1 Taylor 32	7,804
22	7/20	At Connecticut	L, 58- 76	11-11	Jackson 19	Jackson 14	Castro Marques 5	Whalen 19	9,003
23	7/22	At New York	W, 77- 75	12-11	Castro Marques 23	Jackson 17	Bird 5	Mccarville/Moore/Thorn 16	7,531
24	7/24	At Washington	L, 96- 97(0t)	12-12	Jackson 47	Jackson 14	Bird 7	Beard 27	7,036
25	7/27	Indiana	W, 89- 75	13-12	Jackson 27	Jackson 10	Lennox 5	Deforge 12	8,052
26	7/29	San Antonio	L, 88- 92	13-13	Jackson 29	Lennox 7	Bird 5	Hammon 30	7,861
27	7/31	Sacramento	L, 74- 78	13-14	Jackson 30	Jackson 8	Castro Marques/Bird 6	Powell 28	7,568
28	8/3	At Sacramento	L, 76- 82	13-15	Lennox 18	Burse 11	Castro Marques 6	Brunson 14	8,013
29	8/4	Phoenix	W, 111-101	14-15	Lennox 25	Jackson 12	Lennox 5	Taurasi 28	7,759
30	8/7	At Minnesota	L, 74- 95	14-16	Lennox 16	Robinson 8	Bird 7	Augustus 21	5,018
31	8/9	At Detroit	L, 70- 97	14-17	Castro Marques 24	Robinson 13	Wright 4	Nolan 18	9,355
32	8/11	Washington	W, 91- 68	15-17	Lennox 34	Robinson 11	Castro Marques 3	Currie/Beard 13	8,443
33	8/14	Minnesota	W, 81- 67	16-17	Jackson 18	Jackson 9	Bird 7	Augustus 28	8,144
34	8/17	Los Angeles	W, 97-77	17-17	Jackson 32	Jackson 15	Bird 8	Spencer 25	9,255



Back Row (from left): Head Coach Brian Agler, Assistant Coach Nancy Darsch, Kristen O'Neill, Kelly Santos, Ashley Robinson, Shyra Ely, Katie Gearlds, Camille Little, Assistant Coach Shelley Patterson

Front Row (from left): Tanisha Wright, Yolanda Griffith, Sheryl Syngones, Lauren, Jackson, Sue Bird, Swin Cash

#### 2008 REGULAR SEASON STATS (22-12)

	FIELD GOALS					3-P0	INT	FG			EDEE	THROW	ıc		DEDC	UNDS							
PLAYER	G	GS	MIN	FG	FGA	PCT	FG	FGA	PCT	FT	FTA	PCT	OFF	DEF	TOT	AST	PF	DQ	STL	TO	BLK	PTS	AVG
Jackson	21	21	694	149	330	.452	28	95	.295	99	106	.934	39	108	147	26	67	0	31	40	33	425	20.2
Bird	33	33	1111	172	390	.441	47	137	.343	74	85	.871	14	70	84	169	61	0	39	88	3	465	14.1
Cash	31	28	927	114	293	.389	1	8	.125	122	158	.772	46	121	167	58	72	0	21	69	32	351	11.3
Wright	34	14	808	108	250	.432	4	24	.167	48	61	.787	32	84	116	84	94	1	31	78	8	268	7.9
Little (TOT)	32	15	663	96	191	.503	9	25	.360	46	72	.639	47	76	123	36	86	2	28	60	13	247	7.7
Little (SEA)	19	13	442	75	141	.532	5	15	.333	30	45	.667	29	54	83	27	52	2	18	42	6	185	9.7
Griffith	30	30	658	67	145	.462	0	0		83	128	.648	77	112	189	45	110	1	43	51	17	217	7.2
Swoopes	29	25	706	75	192	.391	14	63	.222	41	59	.695	26	100	126	60	44	0	43	31	9	205	7.1
Gearlds	34	3	468	59	158	.373	36	92	.391	17	23	.739	5	39	44	21	28	0	11	15	3	171	5.0
Ely	34	1	389	47	115	.409	4	11	.364	15	24	.625	30	60	90	16	56	0	12	29	5	113	3.3
Santos	22	1	134	16	41	.390	0	0		15	23	.652	10	18	28	5	26	0	4	10	2	47	2.1
Beck	17	0	93	4	9	.444	4	6	.667	56	.833	2	10	12	6	7	0	4	4	2	1	7	1.0
Robinson	33	1	329	13	43	.302	0	0	3	10	.300	29	43	72	12	62	0	12	28	20	2	9	0.9
O'Neill	11	0	31	0	4	.000	0	2	.000	0	0		0	3	3	1	4	0	0	1	0	0	0.0
Pascalau	3	0	90	1	.000	0	0		0	0		1	0	1	0	1	0	0	1	0	0	0	.0
STORM	34	680	0 899	2112	.426	143	453	.316	552	728	.758	340	822	1162	530	684	4	269	526	140	2493	73.3	
OPPONENTS	34	680	0 861	2164	.398	172	539	.319	512	680	.753	332	760	1092	498	674	7	263	515	115	2406	70.8	

#### **2008 STORM SEASON NOTES**

The Storm completed its 2008 regular-season home schedule 16-1, tying the most home wins for a WNBA team.

The Storm tied the franchise record for longest home winning streak with a pair of 10-game streaks, including the final 10 games at KeyArena from June 20-Sept. 12.

The Storm's 22-win season set a new franchise record.

Seattle's 3-0 start to the 2008 season was the first time in franchise history the team remained undefeated after its first three games.

The Storm dropped to 1-5 all-time in First Round playoff series and was eliminated in the semifinals for the fourth consecutive season. Seattle fell to Los Angeles

1-2 in the First Round of the WNBA Playoffs.

Sue Bird returned from the 2008 Beijing Summer Olympics with a Gold Medal, while Storm teammate Lauren Jackson finished with a Silver Medal.

Lauren Jackson was named to the 2008 WNBA All-Defensive Second Team.

Sue Bird and Lauren Jackson were both named to the 2008 All-WNBA Second Team.

The Storm's seven-game winning streak, from June 29 through July 18, was the longest in team history. Six of the seven wins came by double-figures.

#### 2008 GAME-BY-GAME RESULTS (22-12)

200	8 GAN	/IE-BY-GA	ME KF2	ULI	-12]				
G	DATE	OPPONENT	RESULT	RECORD	HIGH SCORER	HIGH REBOUNDER	HIGH ASSISTS	OPP. HIGH SCORER	ATT.
1	5/17	CHICAGO	W, 67- 61	1-0	Jackson-14	Cash-8	Bird-7	Melvin-15	12,079
2	5/20	SACRAMENTO	W, 74- 62	2-0	Cash-17	Swoopes-7	Bird-5	Brunson-15	6,871
3	5/22	at Phoenix	W, 87-83	3-0	Jackson-30	Jackson-9	Bird-6	Taurasi-23	7,059
4	5/24	at San Antonio	L, 72-87	3-1	Cash-15	Jackson-7	Bird-7	Young-23	9,767
5	5/30	SAN ANTONIO	W, 78- 57	4-1	Jackson-28	Griffith-10	Bird-10	Young-14	6,810
6	6/1	HOUSTON	W, 64- 63	5-1	Cash-19	Jackson-13	Bird-4	Johnson-17	6,116
7	6/3	at New York	L, 63-77	5-2	Jackson-19	Swoopes-9	Bird-4	Christon-25	6,928
8	6/4	at Detroit	L, 67-77	5-3	Jackson-27	Griffith-9	Bird-8 K.	Smith-33	8,108
9	6/7	DETROIT	W, 75- 67	6-3	Jackson-24	Griffith-8	Bird-8 K.	Smith-18	7,105
10	6/11	PHOENIX	W, 83- 77	7-3	Jackson-20	Jackson-14	Bird-6	Taurasi-37	7,483
11	6/13	at San Antonio	L, 69- 74	7-4	Bird-21	Griffith-10	Bird-7	Hammon-17	6,478
12	6/14	at Houston	L, 60- 68	7-5	Jackson-18	Jackson-9	Bird-3	Thompson-21	7,023
13	6/16	CONNECTICUT	L, 67- 74	7-6	Jackson-26	Swoopes-10	Bird-5	Jones-15	6,872
14	6/20	INDIANA	W, 78- 70	8-6	Jackson-18	Cash-8	Bird-5	Sutton-Brown-14	7,393
15	6/24	at Los Angeles	L, 62- 76	8-7	Bird-11	Jackson-7	Bird-4	Parker-22	8,032
16	6/29	WASHINGTON	W, 64- 49	9-7	Bird-14	Griffith-6	Bird-7	Beard-16	7,965
17	7/3	NEW YORK	W, 84- 71	10-7	Jackson-33	Cash-10	Bird-6	Christon-19	6,973
18	7/5	MINNESOTA	W, 96- 71	11-7	Jackson-34	Jackson-7	Bird-11	Anosike-15	7,553
19	7/8	at Sacramento	W, 79- 64	12-7	Jackson-17	Jackson-9	Bird-9	Kelly-12	5,724
20	7/10	PHOENIX	W, 89- 78	13-7	Jackson-25	Griffith-8	Cash-6	Pondexter-20	10,454
21	7/12	LOS ANGELES	W, 70- 52	14-7	Bird-18	Griffith-12	Bird-3	Parker-14	10,833
22	7/18	at Indiana	W, 65- 59	15-7	Swoopes-15	Griffith-10	Bird-3	Sutton-Brown-12	7,450
23	7/20	at Washington	L, 57-89	15-8	Gearlds-13	Little-12	Little-3	McWilliams-Frank-22	8,543
24	7/22	at Minnesota	W, 76- 73	16-8	Bird-22	Cash-11	Cash-4	Houston-16	12,276
25	7/25	at Phoenix	L, 80- 94	16-9	Griffith-17	Wright-8	Bird-4	Taurasi-31	8,323
26	7/27	SACRAMENTO	W, 77- 71	17-9	Bird-24	Griffith-6	Wright-6	Robinson-13	8,651
27	8/28	HOUSTON	W, 66- 49	18-9	Bird-22	Griffith-9	Wright-5	Hodges-10	8,320
28	8/31	at Connecticut	L, 76- 80	18-10	Bird-24	Gearlds-5	Griffith-3	Jones-20	9,518
29	9/2	at Atlanta	W, 83- 69	19-10	Bird-21	Griffith-7	Bird-9	Lennox-25	7,390
30	9/4	at Chicago	W, 70- 62	20-10	Bird-19	Griffith-6	Bird-4	Perkins-22	3,829
31	9/6	MINNESOTA	W, 96- 88	21-10	Bird-23	Cash-6	Wright-6	Augustus-26	9,339
32	9/9	at Sacramento	L, 74- 77	21-11	Gearlds-17	Wright-8	Griffith-5	Powell-20	11,644
33	9/12	ATLANTA	W, 77- 72	22-11	Little-21	Ely-8	Little-4	Young-20	9,686
34	9/14	at Los Angeles	L, 48- 65	22-12	Ely-16	Ely-8	Wright-4	Ferdinand-Harris-11	3,142



Back Row (from left): Assistant Coach Shelley Patterson, Assistant Coach Nancy Darsch, Ashley Walker, Suzy Batkovic-Brown, Ashley Robinson, Janell Burse, Katie Gearlds, Head Coach Brian Apler

Front Row (from left): Shannon Johnson, Camille Little, Lauren Jackson, Sue Bird, Tanisha Wright, Swin Cash

#### 2009 REGULAR SEASON STATS (20-14)

								3-P0	INT	FG			FREE	THROV	IS		REBO	UNDS	;				
PLAYER	G	GS	MIN	FG	FGA	PCT	FG	FGA	PCT	FT	FTA	PCT	OFF	DEF	TOT	AST	PF	DQ	STL	TO.	BLK	PTS	AVG
JACKSON	26	26	843	168	363	.463	49	114	.430	114	143	.797	48	134	182	22	97	2	38	43	45	499	19.2
BIRD	31	31	1101	154	377	.408	54	150	.360	35	41	.854	12	66	78	179	50	0	47	81	3	397	12.8
WRIGHT	33	33	1072	150	324	.463	8	30	.267	96	106	.906	44	73	117	129	119	5	50	85	10	404	12.2
CASH	32	29	1094	139	355	.392	10	31	.323	102	128	.797	62	152	214	82	98	1	28	91	16	390	12.2
LITTLE	34	34	1044	124	263	.471	7	27	.259	86	126	.683	75	147	222	35	118	1	39	67	13	341	10.0
BURSE	34	8	541	74	145	.510	0	0		59	80	.738	31	76	107	10	71	1	21	35	31	207	6.1
GEARLDS	20	0	243	29	74	.392	21	52	.404	3	4	.750	4	22	26	11	14	0	6	12	3	82	4.1
JOHNSON	34	6	618	36	107	.336	18	61	.295	47	55	.855	14	48	62	52	56	0	27	52	7	137	4.0
ATKINSON	2	1	46	2	8	.250	0	1	.000	1	2	.500	6	12	18	5	5	0	10	4	1	5	2.5
BATKOVIC-BROWN2	2 0	0	147	21	43	.488	3	11	.273	2	8	.250	9	20	29	4	29	0	5	24	6	47	2.4
WALKER	13	0	90	7	28	.250	1	6	.167	8	10	.800	6	17	23	4	20	0	2	7	2	23	1.8
ROBINSON	26	2	167	5	25	.200	0	1	.000	2	4	.500	5	19	24	2	31	0	2	10	13	12	0.5
FRANKLIN	2	0	20	0	4	.000	0	2	.000	0	0		0	2	2	1	2	0	1	1	0	0	0.0
STORM	34	702	5 909	2116	.430	171	486	.352	555	707	.785	316	788	1104	536	710	10	276	555	150	2544	74.8	
OPPONENTS	34	702	5 882	2150	.410	202	585	.345	510	671	.760	332	746	1078	517	672	7	275	555	131	2476	72.8	

#### **2009 STORM SEASON NOTES**

For the second straight year, the Storm led the WNBA in scoring defense, allowing 72.8 points per game.

The Seattle Storm completed the 2009 WNBA regular season with a record of 20-14. It was our fourth 20-win season, our second 20-win season in a row and the second with Coach Brian Agler.

Lauren Jackson, Sue Bird and Swin Cash all were voted by fans as starters for the 2009 WNBA All-Star game.

Lauren Jackson reached her 5,000-career-point milestone Saturday, Aug. 15 in Atlanta, becoming the fastest in league history to reach the 5,000-points plateau.

She also reached her 2,000-career-rebound milestone on Saturday, Aug. 1 at home vs. San Antonio.

Swin Cash also reached her 3,000-career-point milestone Saturday, Aug. 15 in Atlanta. Cash was also named the All-Star game MVP.

Sue Bird reached the 3,000-career point milestone at Sacramento on Friday, July 17, 2009. She passed Shannon Johnson on the career assists list this season, moving into the 2nd spot on the WNBA career list with 1,425.

Sue Bird won the 2009 WNBA Peak Performer Award for assists - she led the WNBA in assists, averaging 5.8 assists per game in 2009.

Lauren Jackson and Tanisha Wright were named to the 2009 WNBA All-Defensive First Team.

Lauren Jackson was named to the 2009 All-WNBA First Team.

#### 2009 GAME-BY-GAME RESULTS (20-14)

200	o uni	ne bi un	IAIT IVEO	0210 (20	' '7'				
G	DATE	OPPONENT	RESULT	RECORD	HIGH SCORER	HIGH REBOUNDER	HIGH ASSISTS	OPP. HIGH SCORER	ATT.
1	Jun 6	at Sacramento	W 71-61	1-0	Jackson-23	Little-6	Bird-8	Harper/Penicheiro-11	14,824
2	Jun7	SACRAMENTO	W 80-70	2-0	Jackson-25	Tied with-5	Bird-8	Lawson-17	9,686
3	Jun 9	at Indiana	L 66-73	2-1	Jackson-21	Jackson/Little-6	Bird-5	Douglas-20	7,253
4	Jun 12	at Minnesota	W 88-71	3-1	Jackson-22	Jackson-11	Bird-9	Houston-18	6,423
5	Jun 14	at Chicago	L 57-64	3-2	Jackson-22	Jackson/Little-8	Wright-4	Dupree-14	2,681
6	Jun 19	MINNESOTA	W 90-62	4-2	Jackson-26	Johnson/Jackson-6	Bird-10	Wiggins-12	7,607
7	Jun 21	at Phoenix	W 93-84	5-2	Jackson-25	Jackson-8	Bird-9	Taurasi-25	6,181
8	Jun 26	LOS ANGELES	W 69-67	6-2	Jackson-32	Jackson/Wright-8	Bird-5	Thompson-20	9,686
9	Jun 28	at Los Angeles	L 55-82	6-3	Jackson/Little-9	Cash-8	Johnson-3	Ferdinand-Harris-15	10,797
10	Jul 1	at Phoenix	L 81-93	6-4	Cash/Jackson-17	Cash-9	Wright-6	Pondexter/Taurasi-22	6,341
11	Jul 7	SAN ANTONIO	W 66-53	7-4	Cash-18	Cash/Jackson-12	Bird-3	Hammon-13	10,137
12	Jul 9	SACRAMENTO	W 66-55	8-4	Cash-18	Tied with-5	Wright-7	Brunson/Robinson-10	6,838
13	Jul 12	CHICAGO	L 81-86	8-5	Jackson/Wright-18	Jackson/Wright-7	Wright-7	Dupree-28	6,796
14	Jul 15	DETROIT	L 63-66	8-6	Little-12	Little-6	Bird-6	Smith-19	6,821
15	Jul 17	at Sacramento	W 69-56	9-6	Bird-20	Little-9	Bird-6	Powell-13	6,386
16	Jul 19	MINNESOTA	W 72-69	10-6	Little-18	Cash-9	Wright/Bird/Johnson-4	Wiggins/Anosike/Hodges-12	6,912
17	Jul 22	LOS ANGELES	W 98-87(30T)	11-6	Bird-23	Little-14	Bird-5/Cash-5	Thompson-22	7,154
18	Jul 28	at San Antonio	L 71-74	11-7	Jackson-19	Cash-11	Bird-5	Hammon-24	5,382
19	Aug 1	SAN ANTONIO	W 85-82(OT)	12-7	Jackson-23	Jackson-13	Bird-5	Hammon-20	8,167
20	Aug 4	PHOENIX	L 90-101(0T)	12-8	Wright-25	Cash/Jackson-11	Wright-7	Taurasi-19	6,728
21	Aug 6	at Los Angeles	L 75-79(0T)	12-9	Jackson-21	Cash-8	Bird-6/Wright-6	Quinn-23	9,735
22	Aug 8	NEW YORK	W 70-69	13-9	Jackson-21	Jackson-9	Bird-6	McCarville-22	7,496
23	Aug 13	at Connecticut	L 53-64	13-10	Wright-13	Jackson-10	Bird-3	Gruda-14	6,983
24	Aug 15	at Atlanta	L 79-88	13-11	Jackson-25	Jackson-9	Bird-12	Lyttle-20	8,751
25	Aug 18	at Detroit	W 79-75	14-11	Jackson-36	Cash/Jackson-7	Bird-8	Nolan-29	7,392
26	Aug 22	INDIANA	W 74-60	15-11	Bird-16	Cash-9	Bird/Wright-5	Douglas-12	8,273
27	Aug 25	WASHINGTON	W 78-68	16-11	Burse-14	Little-7	Wright-6	Currie/Coleman-13	6,791
28	Aug 27	CONNECTICUT	W 86-74	17-11	Bird-21	Little-10	Bird-7	Whalen-18	6,588
29	Aug 29	ATLANTA	W 91-84(20T)	18-11	Wright-25	Little-15	Bird-8	McCoughtry-16	9,089
30	Sep 1	at New York	W 65-58	19-11	Little-17	Little-13	Wright-3	Kraayeveld-14	8,469
31	Sep 3	at Washington	L 67-78	19-12	Bird-17	Cash-7	Bird-6	Currie-17	10,648
32	Sep 5	at Minnesota	L 68-76	19-13	Wright-20	Little-8	Johnson/Wright-4	Houston-22	8,170
33	Sep 10	PHOENIX	L 84-92(OT)	19-14	Wright-24	Burse/Little-9	Wright-5	Taurasi-22	9,089
34	Sep 12	at San Antonio	W 64-55	20-14	Johnson-16	Little-11	Johnson-5	Crossley-12	10,153

Includes statistics compiled while with the Storm only. Lists roster members through end of 2010 Storm season.































Total 17 0 93 4-9 Three-Point Field Goals: 2008: 4-6 (.667)

Svetlam YR G	a Abri GS	osimova MIN	FG-FGA	PCT	HT. (	6-2, Wt. PCT	169, Co OFF	onnectic DEF	ut, Born TOT	July 9, 19 AST	980 PF-DO	STL	BLK	PTS	AVG
2010 34	1	686	97-234	.415	25-44	.568	24	80	104	69	72-1	40	3	257	7.6
Total 34	1	686	97-234	.415	25-44	.568	24	80	104	69	72-1	40	3	257	7.6
Three-Poir	nt Field	Goals: 2010	): 38-101 (.3	76)											
Mactab	ene Aı	machree	,	Ht. 6	-1, Wt. 175	i, Nigeria	a, Born	June 30	, 1978						
YR G	GS	MIN	FG-FGA	PCT	FT-FTA	PCT	OFF	DEF	TOT	AST	PF-DQ	STL	BLK	PTS	AVG
2003 7	0	49	3-10	.300	2-4	.500	4	10	14	0	3-0	5	2	8	1.1
Total 7	0	49	3-10	.300	2-4	.500	4	10	14	0	3-0	5	2	8	1.1
Three-Poir			3: 0-0 ()												
La'Tang YR G	ela At GS	kinson MIN	FG-FGA	PCT	Ht. 6	i-1, Wt. ' PCT	164, No OFF	rth Card DEF	olina, Boi TOT	n March AST	22,1984 PF-DQ	STL	BLK	PTS	AVG
2009 2	1	46	2-8	.250	1-2	.500	6	12	18	5	5-0	10	1	5	2.5
Total 2	1	46	2-8	.250	1-2	.500	6	12	18	5	5-0	10	1	5	2.5
			3: 0-1 (.000)	.230	1-2	.000	U	12	10	J	3-0	10	'	J	2.0
Angela			7. 0 1 (.000)		U+ 0	-9 IAH	161 Va	nese Br	orn Eab	28. 1972					
YR G	GS	MIN	FG-FGA	PCT	FT-FTA	PCT	OFF	DEF	TOT	AST	PF-DQ	STL	BLK	PTS	AVG
2000 1	0	7	0-3	.000	0-0		1	1	2	0	2-0	0	0	0	0.0
Total 1	0	7	0-3	.000	0-0		1	1	2	0	2-0	0	0	0	0.0
Three-Poir	nt Field	Goals: 2000	0: 0-2 (.000)												
Adia Ba	rnes				Ht. S	i-11, Wt.	. 165, A	rizona, I	Born Feb	. 3, 1977					
YR G	GS	MIN	FG-FGA	PCT	FT-FTA	PCT	OFF	DEF	TOT	AST	PF-DQ	STL	BLK	PTS	AVG
2002 26	17	493	37-111	.333	15-29	.517	45	57	102	28	64-1	32	9	90	3.5
2003 16	16	396	32-84	.381	12-21	.571	26	39	65	23	36-1	11	7	88	5.5
2004 34	2	402	21-69	.304	22-31	.710	33	30	63	31	38-0	23	2	67	2.0
Total 76	35	1291	90-264	.341	49-81	.604	104	126	230	82	138-2	66	18	245	3.2
Three-Poir	nt Field	Goals: 2002	2: 1-4 (.250);	2003: 12	-31 (.387); 20	04: 3-6 (.5	00); Total	s: 16-41 (.	390)						
Quacy B										26, 197			B		
YR G	GS	MIN	FG-FGA	PCT	FT-FTA	PCT	OFF	DEF	TOT	AST	PF-DQ	STL	BLK	PTS	AVG
2000 31	23	705	89-213	.418	30-56	.536	27	57	84	33	103-2	19	33	209	6.7
2001 20	3	229	23-59	.390	21-27	.778	14	20	34	11	29-0	9	6	68	3.4
Total 51	26	934	112-272	.412	51-83	.614	41	77	118	44	132-2	28	39	277	5.4
			J: 1-9 (.111);	2001: 1-	1 (1.000); Tota	•									
Suzy Ba	tkovic GS	-Brown MIN	FG-FGA	PCT	Ht. E	6-4, Wt. 2 PCT	203, Au OFF	stralia, DEF	Born Dec	:. 17, 191 AST	80 PF-DO	STL	BLK	PTS	AVG
2005 29	0	461	76-174	.437	45-58	.776	26	68	94	26	85-1	17	24	199	6.9
2009 20	0	147	21-43	.488	2-8	.250	9	20	29	4	29-0	5	6	47	2.4
Total 49	0	608	97-217	.447	47-66	.712	35	88	123	30	114-1	22	30	246	5.0
					oc 11 (.273); Tota			•••	.20		••••		•	2.0	0.0
Ashlev E			,, , , (,,,,,,,,,,,,,,,,,,,,,,,,,,,,,,,	2000.0				nnoctic	ut Rorn	May 31,	1989				
YR G	GS	MIN	FG-FGA	PCT	FT-FTA	PCT	OFF	DEF	TOT	AST	PF-DQ	STL	BLK	PTS	AVG
2005 2	0	8	1-2	.500	0-0		0	2	2	0	1-0	0	0	2	1.0
Total 2	0	8	1-2	.500	0-0		0	2	2	0	1-0	0	0	2	1.0
Three-Poir	nt Field	Goals: 2005	5: 0-0 ()												
Kimberl	y Becl	k			Ht. 5	i-8. Wt.	125, Ge	orge Wa	ashingto	n, Born D	ec 27, 1985	i			
YR G	GS	MIN	FG-FGA	PCT	FT-FTA	PCT	OFF	DEF	TOT	AST	PF-DQ	STL	BLK	PTS	AVG

Tully												July 19, 19				
YR	G	GS	MIN	FG-FGA	PCT	FT-FTA	PCT	OFF	DEF	TOT	AST	PF-DQ	STL	BLK	PTS	AVG
2003	31	0	252	17-51	.333	16-21	.762	9	17	26	32	30-0	14	1	58	1.9
2004	34	0	358	24-60	.400	20-29	.690	6	20	26	29	48-0	38	2	79	2.3
Total	65	0	610	41-111	.369	36-50	.720	15	37	52	61	78-0	52	3	137	2.1
Three	-Point	Field G	oals: 2003:	8-21 (.381);	2004: 11	-26 (.423); Tot	als: 19-47	(.404)								
Sue												Born Oct. 10				
YR	G	GS	MIN	FG-FGA	PCT	FT-FTA	PCT	OFF	DEF	TOT	AST	PF-DQ	STL	BLK	PTS	AVG
2002		32	1121	151-375	.403	102-112	.911	17	66	83	191	48-0	55	3	461	14.4
2003		34	1136	155-368	.421	61-69	.884	22	91	113	221	47-0	48	1	420	13.1
2004	34	34	1136	151-326	.463	73-85	.859	22	84	106	184	48-0	51	5	439	12.9
2005	30	30	1020	130-294	.442	59-69	.855	21	51	72	176	46-0	29	6	364	12.1
2006	34	34	1065	137-333	.411	59-68	.868	24	78	102	162	60-1	61	5	389	11.4
2007	29	29	919	118-276	.428	22-26	.846	8	49	57	143	46-0	43	8	303	10.4
2008	33	33	1111	172-390	.441	74-85	.871	14	70	84	169	31-0	39	3	465	14.1
2009	31	31	1101	154-377	.408	35-41	.854	12	66	78	179	50-0	47	3	397	12.8
2010	33	33	1005	135-311	.434	36-42	.857	7	81	88	190	45-0	50	5	365	11.1
Total	290	290	9714	1303-3550	.367	521-597	.873	147	636	783	1615	783-1 1615 39	3603 12.4			
						49-140 (.350);	2004: 64	-146 (.438	); 2005: 45	i-103 (.436	); 2006: 56-1	53 (.366); 200	7: 45-133 (.	338); 2008:	47-137 (.3	43); 2009: 54-150
, ,			8 (.399); To	tals: 476-125	52 (.380)											
	Bish			FG-FGA	ВОТ	FT FTA	DOT					n Nov. 29, 1		DI II	PTS	AVG
YR	G	GS	MIN		PCT	FT-FTA	PCT	OFF	DEF	TOT	AST	PF-DQ	STL	BLK		
2010		0	109	16-45	.356	6-11	.545	11	9	20	4	26-0	2	1	44	2.8
Total		0	109	16-45	.356	6-11	.545	11	9	20	4	26-0	2	1	44	2.8
				6-24 (.250)												
Sand YR	ly Bro G	ondel GS	O MIN	FG-FGA	PCT	FT-FTA	PCT	Ht. 5-1	7, Wt. 13 DEF	36, Austr TOT	alia, Born AST	Aug. 20, 19 PF-DQ	968 STL	BLK	PTS	AVG
2003		34	975	117-282	.415	25-31	.806	19	37	56	69	58-0	31	2	280	8.2
Total		34	975	117-282	.415	25-31	.806	19	37	56	69	58-0	31	2	280	8.2
				21-48 (.438)		20-01	.000	ıυ	31	50	US	J0-U	31	2	200	0.2
			oais: zoos:	21-40 (.430)												
Alisa	Buri G	ras GS	MIN	FG-FGA	PCT	FT-FTA	PCT	Ht. 6-3	3, Wt. 21 DEF	18, Louis TOT	iana Tech AST	, Born June PF-DQ	23, 1975 STL	BLK	PTS	AVG
2003		2	270	35-75	.467	19-27	.704	27	34	61	5	58-0	5	5	89	3.3
Total		2	270	35-75	.467	19-27	.704	27	34	61	5	58-0	5	5	89	3.3
			oals: 2003:		.401	19-21	.104	21	34	UI	J	JO-U	J	J	00	3.3
			uais. zuus.	0-0 ()									40.40			
Jane YR	G G	se GS	MIN	FG-FGA	PCT	FT-FTA	PCT	OFF	b, Wt. 19 DEF	99, Tulan Tot	e Univers AST	ity, Born Ma PF-DO	19 19, 19 STL	79 BLK	PTS	AVG
2004		0	514	51-119	.429	39-67	.582	51 4	5	96 1	9	84-2	23	36	141	4.9
2004		34	859	127-243	.523	86-123	.699	81	118	199	23	139-6	19	40	340	10.0
2005		27	737	113-221	.523	73-109	.670	63	115	178	23	91-1	17	25	300	11.1
2007		29	709	93-209	.445	70-109	.693	67	87	154	22	86-0	13	28	256	8.8
2007		29 8	709 541	74-145	.440 .510	70-101 59-80	.738	31	76	107	10	71-0		31	207	
													21			6.1
Total		98 	3360	458-937	.488	327-480	.681	293	441	734	96	471-9	93	160	1244	8.1
				U-U (); 2U	vo: U-U (·	); 2006: 1-1	(1.000); 2									
Edna YR	Can G	ipbel GS	MIN	FG-FGA	PCT	FT-FTA	PCT	Ht. 5-4 OFF	8, Wt. 19 Def	50, Texas TOT	s, Born No AST	v. 26, 1968 PF-DO	STL	BLK	PTS	AVG
2000		16	510	84-215	.391	41-58	.707	8 8	26	34	AS1 37	35-0	31L 19	4	222	13.9
Total		16	510	84-215	.391	41-38	.707	8	26 26	34	37	35-0 35-0	19	4	222	13.9
				13-67 (.265)		41-00	.101	U	20	J4	JI.	JJ-U	10	4	222	10.0
111166-	ruiil	ı ıtıu t	uais: ZUUU:	10-01 (.200)												

































Swir	Cas	h						HT. 6	-1, WT.	162, Cor	necticut	, Born Sep.	22, 1972			
YR	G	GS	MIN	FG-FGA	PCT	FT-FTA	PCT	OFF	DEF	TOT	AST	PF-DQ	STL	BLK	PTS	AVG
2008	31	28	927	114-293	.389	112-158	.772	46	121	167	58	72-0	21	32	351	11.3
2009	32	29	1094	139-355	.392	102-128	.797	62	152	214	82	98-0	28	16	390	12.2
2010	34	34	1046	161-370	.435	113-140	.807	65	138	203	68	106-1	19	17	470	13.8
Total	97	91	3067	414-1018	.407	327-426	.768	173	411	584	208	276-1	68	12	11	12.48
Three	-Point	Field (	Goals: 2008	: 1-8 (.125);	2009: 10	0-31 (.323); 2	010: 35-86	i (.407); T	otal: 46-12	5 (.368)						

Iziane Ca	stro	Marques					Ht. 6	-0, Wt.	140, Braz	zil, Born	March 13, 1	982			
YR G	GS	MIN	FG-FGA	PCT	FT-FTA	PCT	OFF	DEF	TOT	AST	PF-DQ	STL	BLK	PTS	AVG
2005 33	32	879	93-242	.384	59-73	.808	23	74	97	49	73-0	18	4	269	8.2
2006 34	26	655	91-194	.469	39-59	.661	16	56	72	47	58-0	23	2	246	7.2
2007 34	34	963	139-331	.420	81-101	.802	19	77	96	95	70-0	35	4	419	12.3
Total 101	92	2497	323-767	.421	179-233	.768	58	207	265	191	201-0	76	10	934	9.3
Thron-Doint	Field (	Cooler 2005	24-72 (222	V 2008 ·	25_65 / 205\·	2007 · 60_1	EE / 20E)	· Totale · 10	10_202 / 27	9\					

Kaa	yla C	hone	s					Ht. 6	-3, Wt. 1	180, Nort	th Carolii	na State, Bo	rn Jan. 1	1, 1981		
YR	G	GS	MIN	FG-FGA	PCT	FT-FTA	PCT	OFF	DEF	TOT	AST	PF-DQ	STL	BLK	PTS	AVG
2006	3	0	16	0-2	.000	0-0		0	0	0	0	4-0	0	0	0	0.0
Total	3	0	16	0-2	.000	0-0		0	0	0	0	4-0	0	0	0	0.0
Three	Doint	Eigld (	200101 200	c. n n / \												

Micl	helle	Edwa	ards					Ht. 5	-9, Wt. 1	150, low	a, Born N	March 6, 19	66			
YR	G	GS	MIN	FG-FGA	PCT	FT-FTA	PCT	OFF	DEF	TOT	AST	PF-DQ	STL	BLK	PTS	AVG
2000	20	13	455	51-143	.357	23-35	.657	7	27	34	40	29-0	14	5	131	6.6
2001	3	0	13	1-3	.333	2-2 1	.000	0	2	2	4	2-0	1	0	4	1.3
Total	23	13	468	52-146	.356	25-37	.676	7	29	36	44	31-0	15	5	135	5.9
Three	-Point	Field (	Goals: 2000	D: 6-32 (.188)	; 2001: 0	-0 (); Totals	s: 6-32 (.1	88)								

Simo	ne E	dwar	ds					Ht. 6-4	I, Wt. 16	4, Iowa,	Born Nov	. 17, 1973				
YR	G	GS	MIN	FG-FGA	PCT	FT-FTA	PCT	OFF	DEF	TOT	AST	PF-DQ	STL	BLK	PTS	AVG
2000	29	7	645	83-182	.456	50-80	.625	38	69	107	22	57-0	16	10	216	7.4
2001	32	27	810	91-190	.479	55-83	.663	67	90	157	26	54-0	24	20	237	7.4
2002	32	5	694	84-158	.532	54-73	.740	46	95	141	19	66-0	21	12	223	7.0
2003	34	6	577	61-134	.455	35-56	.625	54	79	133	16	55-0	10	9	157	4.6
2004	23	3	257	20-55	.364	8-19	.421	25	31	56	5	25-0	8	3	48	2.1
2005	28	0	201	24-41	.585	7-12	.583	9	22	31	3	13-0	4	2	55	2.0
Total	178	48	3184	363-760	.478	209-323	.647	239	386	625	91	270-0	83	56	936	5.3

Tillee	Intree-Point ried deals: 2000: 0-0 (); 2001: 0-0 (); 2002: 1-1 (1.000); 2003: 0-0 (); 2004: 0-0 (); 2003: 0-0 (); 10lais: 1-1 (1.000)															
Shyr	ra Ely	ı						Ht. 6	-2, Wt.	182, Teni	nessee, l	Born Aug. 9,	1983			
YR	G	GS	MIN	FG-FGA	PCT	FT-FTA	PCT	OFF	DEF	TOT	AST	PF-DQ	STL	BLK	PTS	AVG
2007	29	0	282	20-62	.323	20-31	.645	10	29	39	11	28-0	8	1	65	2.2
2008	34	1	389	47-115	.409	15-24	.625	30	60	90	16	56-0	12	5	113	3.3
Total	36	1	671	67-177	.366	35-55	.635	40	89	129	27	84-0	20	6	178	2.8
Three	-Point	Field (	Goals: 2007	: 5-15 (.333)	; 2008: 4	-11 (.364)										
A'Qu	iones	sia Fra	anklin					Ht. 5	-4, Wt.	154, Texa	as A&M,	Born Sept	29, 1985			

A'Qu	ones	ia Fra	anklin					Ht. 5-	4, Wt. 1	54, Texa	s A&M, B	orn Sept 2	9, 1985			
YR	G	GS	MIN	FG-FGA	PCT	FT-FTA	PCT	OFF	DEF	TOT	AST	PF-DQ	STL	BLK	PTS	AVG
2009	2	0	20	0-4	.000	0-0	.000	0	2	2	1	2-0	1	0	0	0.0
Total	2	0	20	0-4	.000	0-0	.000	0	2	2	1	2-0	1	0	0	0.0
Three	-Point	Field 6	loals: 2009:	: 0-2 (.000)												

	<b>\</b>
100	
<b>1</b> 5	2
-arn	





		erson										ch, Born Oct				
YR	G	GS	MIN	FG-FGA	PCT	FT-FTA	PCT	OFF	DEF	TOT	AST	PF-DQ	STL	BLK	PTS	AVG
2004	5	0	22	2-9	.222	3-3	1.000	3	2	5	0	7-0	0	0	7	1.4
Total	5	0	22	2-9	.222	3-3	1.000	3	2	5	0	7-0	0	0	7	1.4
Three	-Point	Field G	Goals: 2004	: 0-1 (.000)												
Andı	rea G	arnei	r					Ht. 6	-3. Wt. 1	160. Peni	ı State. E	Born Jan. 5,	1979			
YR	G	GS	MIN	FG-FGA	PCT	FT-FTA	PCT	OFF	DEF	TOT	AST	PF-DQ	STL	BLK	PTS	AVG
2000	32	19	560	37-115	.322	24-38	.632	42	55	97	25	44-0	27	10	99	3.1
Total	32	19	560	37-115	.322	24-38	.632	42	55	97	25	44-0	27	10	99	3.1
Three	-Point	Field G	Goals: 2000	: (1-2, .500)												
Kati	e Gea	arlds						Ht. 6	-1. Wt. 1	184. Purd	ue. Born	Oct. 26, 19	84			
YR	G	GS	MIN	FG-FGA	PCT	FT-FTA	PCT	OFF	DEF	TOT	AST	PF-DQ	STL	BLK	PTS	AVG
2007	33	0	437	44-114 .	386	22-25	.880	16	37	53	24	22-0	12	6	132	4.0
2008	34	3	468	59-158	.373	17-23	.739	5	39	44	21	28-0	11	3	171	5.0
2009	20	0	243	29-74	.392	3-4	.750	4	22	26	11	14-0	6	3	82	4.1
Total	97	3	1148	132-346	.381	42-52	.807	23	98	123	56	64-0	29	12	385	3.9
						36-92 (.391);										
				. 22 07 (.044	,, 2000. 1	JO JE (.UJ1),	LUUU. 21 <sup>-</sup> U	, ,,		. ,	dh Oar-1	ine Dew D	. 7 107	•		
YR	ınzın G	ISKI G GS	ortman MIN	FG-FGA	PCT	FT-FTA	PCT	OFF	-1U, Wt. DEF	TOT	ith Carol AST	ina, Born De PF-DO	C. 7, 197 STL	9 BLK	PTS	AVG
2006	20	0	265	20-55	.364	14-18	.778	9	39	48	17	32-O	11	2	56	2.8
Total		0	265	20-55	.364	14-18	.778	9	39	48	17	32-0	11	2	56	2.8
					.004	14 10	.110	J	00	40	"	32 U	"	2	30	2.0
	hee-Point Field Goals: 2006: 2-12 (167)  Michelle Greco															
											,	, ,		•		
YR	G	GS	MIN	FG-FGA	PCT	FT-FTA	PCT	OFF	DEF	TOT	AST	PF-DQ	STL	BLK	PTS	AVG
2004		0	73	10-18	.556	9-13	.692	3	7	10	8	6-0	3	0	29	2.2
Total		0	73	10-18	.556	9-13	.692	3	7	10	8	6-0	3	0	29	2.2
Three	-Point	Field G	Goals: 2004	: 0-2 (.000)												
Cisti		nwalt						Ht. 6				April 4, 1983				
YR	G	GS	MIN	FG-FGA	PCT	FT-FTA	PCT	OFF	DEF	TOT	AST	PF-DQ	STL	BLK	PTS	AVG
2006		0	24	0-7		2-4	.500	2	6	8	0	9-0	0	0	2	0.4
Total	5	0	24	0-7		2-4	.500	2	6	8	0	9-0	0	0	2	0.4
Three	-Point	Field G	Goals: 2006	: 0-0 ()												
Yola	nda	Griffit	th					Ht. 6	-3, Wt. 1	188, Flori	da Atlan	tic, March 1	, 1970			
YR	G	GS	MIN	FG-FGA	PCT	FT-FTA	PCT	OFF	DEF	TOT	AST	PF-DQ	STL	BLK	PTS	AVG
2008	30	30	658	67-145	0.462	83-128	0.648	77	112	51	45	110-0	43	17	217	7.2
Total	5	30	658	67-125	.462	83-128	.648	77	112	51	45	110-0	43	17	217	7.2
Three	-Point	Field G	Goals: 2008	: 0-0 ()												
Soni	a He	nnina	1					Ht. 5	-7. Wt. 1	143. Stan	ford. Bo	rn Oct. 4, 19	169			
YR	G	GS	MIN	FG-FGA	PCT	FT-FTA	PCT	OFF	DEF	TOT	AST	PF-DQ	STL	BLK	PTS	AVG
2000	32	32	980	53-151	.351	37-61	.607	22	64	86	79	73-1	61	3	168	5.3
2001	32	28	902	41-129	.318	18-35	.514	14	57	71	93	62-2	52	6	108	3.4
2002	8	5	207	8-22	.364	2-4	.500	8	18	26	15	15-0	9	1	18	2.3
Total		65	2089	102-302	.338	57-100	.570	44	139	183	187	150-3	122	10	294	4.1
						8-44 (.182); 2										
				. 20-00 (.313	,, 2001. (	v <del>++</del> (.10∠), ∠	JUZ. U-4 (.	000 <i>)</i> , 100	no. 00-114	• •	0 1414 41	70 1	- 01-1	· •- ·	00 40=	
Katr YR	ina F G	libbe: GS	rt MIN	FG-FGA	PCT	FT-FTA	PCT	OFF	DEF	Ht. 5-1 TOT	0, Wt. 17 AST	70, Louisian PF-DQ	a State, E STL	BLK	. 29, 197 PTS	7 AVG
2000	20	6	240	19-59	.322	7-9	.778	8 8	22	30	18	22-0	31L 7	DLN 1	53	<b>AVG</b> 2.7
Total		6	240	19-59	.322	7-9	.778	8	22	30	18	22-0	7	1	53	2.7
					.JZZ	1-0	.110	U	LL	JU	10	22-0	'	'	JJ	4.1
Inree	-roint	rield 6	ıuais: 2000	8-31 (.258)												































STL

BLK

PTS

33

AVG

2.2

2.2

0.5

0.3



Laur	en Ja	ickso	n					HT. 6-	5, WT. 1	87, Aust	ralia, Boi	rn May 11,	1981			
YR	G	GS	MIN	FG-FGA	PCT	FT-FTA	PCT	OFF	DEF	TOT	AST	PF-DQ	STL	BLK	PTS	AVG
2001	29	29	1001	149-406	.367	104-143	.727	57	136	193	44	97-3	54	64	442	15.2
2002	28	28	882	186-462 .	403	68-90	.756	66	124	190	41	95-1	30	81	482 1	7.2
2003	33	33	1109	254-526	.483	151-183	.825	82	225	307	62	106-1	38	64	698	21.2
2004	31	31	1070	220-460	.478	142-175	.811	64	143	207	51	93-0	31	62	634	20.5
2005	34	34	1176	206-450	.458	151-181	.834	96	217	313	57	100-2	36	67	597	17.6
2006	30	30	848	193-361	.535	170-189	.899	70	160	230	48	90-1	24	51	585	19.5
2007	31	31	1020	258-497	.519	174-197	.883	80	220	300	40	93-1	31	63	739	23.8
2008	21	21	694	149-330	.452	99-106	.934	39	108	147	26	67-0	31	33	425	20.2
2009	26	26	843	168-363	.463	114-143	.797	48	143	182	22	97-0	38	45	499	19.2
2010	32	32	993	220-476	.462	162-178	.910	89	175	264	38	91-0	30	38	656	20.5
Total	295	295	9636	2003-4133	.485	1335-1585	.842	691	1651	2333	429	929-9	343	568	5757	19.5
Three	-Point	Field G	loals: 2001:	40-129 (.310	0); 2002:	42-120 (.350)	2003: 39	-123 (.317	); 2004: 5	2-115 (.452	); 2005: 34-	118 (.288); 20	06: 29-77 (.	377); 2007:	49-122 (.40	02);

2008	28-93	(.294	); 2009: 49	-114 (.430);	ZUTU: 54·	-156 (.346) 10	tais: 41b-1	109 (.330	)							
Sha	nnon	John	son					Ht. 5	-7, Wt.	152, Sout	th Carolii	na, Born Au	g. 18, 19	74		
YR	G	GS	MIN	FG-FGA	PCT	FT-FTA	PCT	OFF	DEF	TOT	AST	PF-DQ	STL	BLK	PTS	AVG
2009	34	6	618	36-107	.336	47-55	.855	14	48	62	52	56-0	27	7	137	4.0
Total	34	6	618	36-107	.336	47-55	.855	14	48	62	52	56-0	27	7	137	4.0
Three	-Point	Field (	Goals: 2009	): 18-61 (.259	1)											

Tiffa	ni Jo	hnso	n					Ht. 6	-4, Wt. 1	195, Teni	nessee, I	Born Dec. 27	7, 1975			
YR	G	GS	MIN	FG-FGA	PCT	FT-FTA	PCT	OFF	DEF	TOT	AST	PF-DQ	STL	BLK	PTS	AVG
2006	32	8	643	61-147	.415	28-37	.757	32	93	125	17	66-0	10	17	150	4.7
Total	32	8	643	61-147	.415	28-37	.757	32	93	125	17	66-0	10	17	150	4.7
Thurs	D=:=4	r:-IJ (		c. n n / \												

Jung	Sun	-Min						Ht. 6	-1, Wt. 1	168, Kore	ea, Born	Oct. 12, 197	4			
YR	G	GS	MIN	FG-FGA	PCT	FT-FTA	PCT	OFF	DEF	TOT	AST	PF-DQ	STL	BLK	PTS	AVG
2003	17	0	118	13-32	.406	4-4	1.000	1	9	10	1	13-0	5	0	30	1.8
Total	17	0	118	13-32	.406	4-4	1.000	1	9	10	1	13-0	5	0	30	1.8
Three	-Point	Field (	Goals: 2003	: 0-7 (.000)												

Aliso	on La	icey				HT. 6	i-0, Wt.	155, lov	wa State	e, Born D	ec. 26, 1	987				
YR	G	GS	MIN	FG-FGA	PCT	FT-FTA	PCT	OFF	DEF	TOT	AST	PF-DQ	STL	BLK	PTS	AVG
2010	21	0	144	4-35	.114	5-5	1.000	3	13	16	10	19-0	6	1	16	0.8
Total	21	0	144	4-35	.114	5-5	1.000	3	13	16	10	19-0	6	1	16	0.8
Three	-Point	Field (	Goals: 2010	: 3-27 (.111)												

Ama	nda	Lassi	ter					Ht. 6	-1, Wt.	143, Mis	souri, Bo	rn June 9, 1	979			
YR	G	GS	MIN	FG-FGA	PCT	FT-FTA	PCT	OFF	DEF	TOT	AST	PF-DQ	STL	BLK	PTS	AVG
2002	24	22	554	47-130	.362	12-17	.706	23	40	63	55	58-1	27	19	126	5.3
2003	32	18	733	60-156	.385	19-30	.633	33	79	112	42	92-2	27	26	163	5.1
Total	56	40	1287	107-286	.374	31-47	.656	56	119	175	97	150-3	54	45	289	5.2
Three	-Point	Field 6	Goals: 2002	: 20-66 (.303	); 2003:	24-73 (.329);	Totals: 44-	139 (.317	)							

Edw	ige L	awso	n-Wade					Ht. 5-	-6, Wt. 1	30, Fran	ce, Born	May 14, 19	79			
YR	G	GS	MIN	FG-FGA	PCT	FT-FTA	PCT	OFF	DEF	TOT	AST	PF-DQ	STL	BLK	PTS	AVG
2006	26	0	209	17-45	.378	4-6	.667	2	19	21	29	20-0	15	1	43	1.7

Total 26 0 209 17-45 .378 4-6 .667 2 19 21 29 20-0 15 1 43 1.7 Three-Point Field Goals: 2006: 5-19 (.263)

Bett	v Len	nox						Ht. 5	-8. Wt.	143. Loui	siana Te	ch, Born De	c. 4. 197	6		
YR	G	GS	MIN	FG-FGA	PCT	FT-FTA	PCT	OFF	DEF	TOT	AST	PF-DQ	STL	BLK	PTS	AVG
2004	32	32	920	139-330	.421	58-68	.853	28	131	159	79	89-0	34	3	358	11.2
2005	28	26	800	123-314	.392	76-87	.874	21	103	124	57	82-0	35	5	346	12.4
2006	34	34	887	191-423	.452	54-71	.761	34	103	137	73	92-2	36	5	465	13.7
2007	34	34	937	155-362	.428	110-121	.909	47	113	160	92	75-0	36	5	454	13.4
otal	128	126	3544	608-1429	.425	298-347	.859	130	350	580	301	338-2	141	18	1623	12.7
hree	-Point	Field (	Goals: 2004	1: 22-83 (.265	); 2005:	24-78 (.308);	2006: 29-9	0 (.322);	2007: 34-9	99 (.343); T	otals: 109-3	50 (.311)				
Done	eeka	Lewi	s							Ht. 5-9	9. Wt. 17	5, Louisiana	State. B	orn July 1	9. 1982	
YR	G	GS	MIN	FG-FGA	PCT	FT-FTA	PCT	OFF	DEF	TOT	AST	PF-DQ	STL	BLK	PTS	AVG
2007	7	0	33	4-13	.308	2-2	1.000	0	2	2	6	2-0	1	0	10	1.4
<b>Total</b>	7	0	33	4-13	.308	2-2	1.000	0	2	2	6	2-0	1	0	10	1.4
íhree	-Point	Field 0	Goals: 2007	7: 0-3 (.000)												
<b>Take</b>	isha	Lewi	is					Ht. 6	-0, Wt. :	212, Loui	siana Te	ch, Born Jul	y 10, 197	79		
YR	G	GS	MIN	FG-FGA	PCT	FT-FTA	PCT	OFF	DEF	TOT	AST	PF-DQ	STL	BLK	PTS	AVG
2002	14	0	57	4-10	.400	10-18	.556	7	17	24	3	12-0	2	0	18	1.3
otal	14	0	57	4-10	.400	10-18	.556	7	17	24	3	12-0	2	0	18	1.3
hree	-Point	Field 0	Goals: 2002	2: 0-1 (.000)												
Cam	ille L	ittle				HT. 6	-2, Wt.	180, No	orth Car	olina, Bo	rn Jan. 1	8, 1985				
/R	G	GS	MIN	FG-FGA	PCT	FT-FTA	PCT	OFF	DEF	TOT	AST	PF-DQ	STL	BLK	PTS	AVG
2008	19	13	442	75-141	.532	30-45	.667	29	54	83	27	52-0	18	6	185	9.7
2009	34	34	1044	124-263	.471	86-126	.683	75	147	222	35	118-0	39	13	341	10.0
2010	34	34	838	128-256	.500	81-114	.711	72	104	176	48	106-2	55	21	345	10.1
otal	87-8	1 2324	327-660	.495		197-285	.691	176	305	381	110	276-2	112	40	871	10.0
hree	-Point	Field 0	Goals: 2008	3: 5-15 (.333)	; 2009: 7	-15 (.330) 201	0: 8-23 (.3	348)								
		ovela										Dec. 5, 19				
YR	G	GS	MIN	FG-FGA	PCT	FT-FTA	PCT	OFF	DEF	TOT	AST	PF-DQ	STL	BLK	PTS	AVG
	23	1	324	36-103	.350	25-31	.806	19	38	57	16	42-0	13	2	99	4.3
2001		2	211	27-71	.380	12-17	.706	14	18	32	9	23-0	8	5	76	3.5
Total	45	3	535	63-174	.362	37-48	.771	33	56	89	25	65-0	18	5	175	3.9
Three	-Point	Field 0	Goals: 2000	): 2-9 (.222);	2001: 10	-26 (.385); Tot	als: 12-35	(.343).								
-			iniak						•		,	Born Oct. 2				
/R	G	GS	MIN	FG-FGA	PCT	FT-FTA	PCT	OFF	DEF	TOT	AST	PF-DQ	STL	BLK	PTS	AVG
2001		5	392	51-139	.367	20-37	.541	17	21	38	47	49-0	30	2	132	4.9
002	23	1	280	24-68	.353	22-29	.759	8	20	28	38	33-0	11	2	72	3.1
otal	50	6	672	75-207	.362	42-66	.636	25	41	66	85	82-0	41	4	204	4.1
				1: 10-33 (.303	); 2002:	2-8 (.250); Tot	als: 12-41	` '								
ony	a Ma	assali	ine	FO FOA	ВОТ	FT FTA	пот	Ht. 5	-11, Wt.	160, Flo	rida, Bor	n Dec. 30, 1	977	DI IV	пте	AVO

TOT

StormBasketball.com

Total 11 1 69

YR G GS MIN

Total 11 0 121

Three-Point Field Goals: 2003: 2-8 (.250)

FG-FGA PCT FT-FTA

.394 5-5

.056 2-2

FT-FTA

1.000

1.000

13-33

1-18

Three-Point Field Goals: 2002: 0-3 (.000); 2003: 0-1 (.000); Totals: 0-4 (.000)































sto	ı Ndi	aye-l	Diatta					Ht. 6	-3, Wt.	182, Sou	thern Na	zarene, Bor	n Nov. 5,	1973		
R	G	GS	MIN	FG-FGA	PCT	FT-FTA	PCT	OFF	DEF	TOT	AST	PF-DQ	STL	BLK	PTS	AV
nn7	1	n	58	5-14	357	N-N	nnn	4	3	7	n	6-0	1	1	10	25

Thron Doint Field	Coole, 2007, 0 1	nnn\
I III ree-Point Field	Goals: 2007: 0-1	.000)

Krist	en O	'Neill						Ht. 6	-1, Wt. 1	58, Was	hington, I	Born April 1	2, 1983			
YR	G	GS	MIN	FG-FGA	PCT	FT-FTA	PCT	OFF	DEF	TOT	AST	PF-DQ	STL	BLK	PTS	AVG
2008	11	0	31	0-4	.000	0-0	.000	0	3	3	1	4-0	0	0	0	.00
Total	11	0	31	0-4	.000	0-0	.000	0	3	3	1	4-0	0	0	0	.00

#### Three-Point Field Goals: 2008: 0-2 (.000)

Wen	dy P	alme	r					Ht. 6	-2, Wt. 1	65, Virg	inia, Bori	n Aug. 12, 1	974			
YR	G	GS	MIN	FG-FGA	PCT	FT-FTA	PCT	OFF	DEF	TOT	AST	PF-DQ	STL	BLK	PTS	AVE
2006	5	2	120	16-33	.485	14-19	.737	13	25	38	3	17-0	5	3	47	9.4
2007	34	3	474	55-132	.417	43-55	.782	44	101	145	17	75-0	15	7	156	4.6
Total	39	5	594	71-165	.430	57-74	.770	57	126	183	20	92-0	20	10	203	5.2

#### Three-Point Field Goals: 2006: 1-3 (.333); 2007: 3-21 (.143); Totals: 4-24 (.167)

Flori	na P	ascal	au					Ht. 6	-4, Wt. 1	87, N/A,	Born Jan	19, 1982				
YR	G	GS	MIN	FG-FGA	PCT	FT-FTA	PCT	OFF	DEF	TOT	AST	PF-DQ	STL	BLK	PTS	AVG
2008	3	0	9	0-1	.000	0	.000	1	0	1	0	1-0	0	0	0	0
Total	3	0	9	0-1	.000	0	.000	1	0	1	0	1-0	0	0	0	0

#### Three-Point Field Goals: 2008: 0-0 (.000)

Kate	Pay	e						Ht. 5	-8, Wt. 1	50, Star	ıford, Bo	rn March 6,	1974			
YR	G	GS	MIN	FG-FGA	PCT	FT-FTA	PCT	OFF	DEF	TOT	AST	PF-DQ	STL	BLK	PTS	AVG
2002	19	0	114	7-19	.368	1-2	.500	2	5	7	5	18-1	3	0	21	1.1
Total	19	0	114	7-19	.368	1-2	.500	2	5	7	5	18-1	3	0	21	1.1
Three	-Point	Field (	Goals: 2002	: 6-16 (.375)												

	Felic	ia Ra	iglan	d					Ht. 5	-8, Wt. 1	30, Oreg	jon State,	Born Feb.	3, 1980			
Г	YR	G	GS	MIN	FG-FGA	PCT	FT-FTA	PCT	OFF	DEF	TOT	AST	PF-DQ	STL	BLK	PTS	AVG
	2002	31	3	432	48-125	.384	23-28	.821	27	21	48	23	44-0	27	1	141	4.5
	Total	21	2	120	49-195	201	22_20	221	97	91	ΛQ	22	44-N	97	1	1/11	4.5

The Date of			/ #00\
Three-Point Fie	IU GOZIS: ZUC	12: 22-00	(.400)

Sem	eka l	Randa	ali					Ht. 5	-10, Wt.	168, Ter	nessee,	Born Feb. 7	, 1979			
YR	G	GS	MIN	FG-FGA	PCT	FT-FTA	PCT	OFF	DEF	TOT	AST	PF-DQ	STL	BLK	PTS	AVG
2001	32	30	994	116-315	.371	66-100	.660	32	73	105	44	45-0	29	4	300	9.4
2002	21	16	458	47-133	.353	36-51	.706	38	30	68	29	33-0	20	1	134	6.4
Total	53	46	1452	163-448	.364	102-151	.675	70	103	173	73	78-0	49	5	434	8.2

Jan	iie Re	dd						Ht. 5-10, Wt. 140, Washington, Born Nov. 5, 1977								
YR	G	GS	MIN	FG-FGA	PCT	FT-FTA	PCT	OFF	DEF	TOT	AST	PF-DQ	STL	BLK	PTS	AVG
2000	26	8	387	49-125	.392	24-34	.706	18	27	45	16	53-0	19	1	140	5.4
2001	32	6	659	82-216	.380	45-66	.682	29	53	82	48	101-0	17	3	231	7.2
2002	10	0	112	17-34	.500	9-12	.750	8	5	13	7	17-0	2	0	52	5.2
Tota	68	14	1158	148-375	.395	78-112	.696	55	85	140	71	171-0	38	4	423	6.2
Thre	Three-Point Field Goals: 2000: 18-52 (.346); 2001: 22-77 (.286); 2002: 9-18 (.500); Totals: 49-147 (.333)															



Ashle	ev Ro	bins	on					HT. 6	-4. WT.	180. Ten	nessee.	Born Aua. 1	2. 1982			
YR	<b>G</b> 17	<b>GS</b> 0	MIN 197	<b>FG-FGA</b> 9-25	PCT .360	<b>FT-FTA</b> 3-10	PCT .300	<b>OFF</b> 18	<b>DEF</b> 27 4	<b>TOT</b> 5	<b>AST</b> 7	<b>PF-DQ</b> 34-0	STL 6	BLK 8	<b>PTS</b> 21	<b>AVG</b> 1.2
	33	5	409	22-63	.349	3-10 4-15	.267	30	70	100	14	57-0	16	o 25	48	1.5
	33	1	329	13-43	.302	3-10	.300	29	43	72	12	62-0	12	20	29	0.8
		2									2		2		12	
	26		167	5-25	.200	2-4	.500	5	19	24		31-0	4	13		.5
	30	0	245	19-46	.413	3-9	.333	16	41	57	15	40-0	-	21	41	1.4
	139	8	1347	68-202	.337	15-48	.312	98	216	298	50	224-0	40	87	151	1.1
			ioals: 2006	: 0-1 (.000);	2007: 0-	1 (.000); 2008	: 0-0 (.000					. ,				
	i San G	n GS	MIN	FG-FGA	PCT	FT-FTA	PCT	Ht. 6 OFF	-0, Wt. DEF	160, Van TOT	derbilt, E AST	Born May 5, PF-DQ	1974 STL	BLK	PTS	AVG
1004		32	1018	117-284	.412	65-76	.855	42	97	139	82	108-1	53	6 6	310	9.1
	34	32	1018	117-284	.412	65-76	.855	42	97	139	82	108-1	53	6	310	9.1
				: 11-42 (.262		30.0	.000	-	٠.		-		••	٠	0.0	٠
		Sami		(1202	,			H1 5	-10 W#	175 Ka	neae Ro	rn Sept. 1. 1	974			
/R	G	GS	MIN	FG-FGA	PCT	FT-FTA	PCT	OFF	DEF	TOT	AST	PF-DQ	STL	BLK	PTS	AVG
000	21	6	280	22-47	.468	25-28	.893	14	27	41	11	37-0	18	6	78	3.7
otal	21	6	280	22-47	.468	25-28	.893	14	27	41	11	37-0	18	6	78	3.7
hree-	Point	Field (	Goals: 2000	: (9-23, .391)												
	San	tos						Ht. 6				Nov 10, 197				
	<b>G</b> 22	GS 1	MIN 134	<b>FG-FGA</b> 16-41	PCT .390	<b>FT-FTA</b> 15-23	PCT .652	<b>OFF</b> 10	DEF 18	<b>TOT</b> 28	AST 5	<b>PF-DQ</b> 26-0	STL 4	<b>BLK</b> 2	<b>PTS</b> 47	<b>AVG</b> 2.1
otal	22	1	134	16-41	.390	15-23	.652	10	18	28	5	26-0	4	2	47	2.1
hree-	Point	Field 0	Goals: 2008	: 0-0 (.000)												
less	sand	ra Sa	intos De	Oliveira						Ht. 6-	5, Wt. 19	O, Brazil, Bo	rn Dec. 2	, 1973		
R	G	GS	MIN	FG-FGA	PCT	FT-FTA	PCT	OFF	DEF	TOT	AST	PF-DQ	STL	BLK	PTS	AVG
001		1	62	4-14	.286	5-11	.455	10	6	16	0	12-0	0	0	13	1.3
otal		1	62	4-14	.286	5-11	.455	10	6	16	0	12-0	0	0	13	1.3
		Smit		F0 F0-	ВОТ		пот					orn May 2,		DI I/	DTO	4110
/ <b>R</b> :000	<b>G</b> 32	<b>GS</b> 3	MIN 516	<b>FG-FGA</b> 16-56	PCT .286	<b>FT-FTA</b> 10-18	PCT .556	<b>OFF</b> 14	DEF 33	<b>TOT</b> 47	<b>AST</b> 53	<b>PF-DQ</b> 52-0	<b>STL</b> 16	BLK 3	PTS 52	AVG 1.6
	32	8	589	17-63	.270	13-21	.619	18	37	55	39	52-0	17	1	58	1.8
otal		o 11	1105	33-119	.277	23-39	.590	32	70	102	92	104-0	33	4	110	1.7
						23-33 11-38 (.289);			10	102	JŁ	104 0	00	7	110	1.7
	Star		avaio. ZUUU	. 10 02 (.013	,, 2001:	00 (.200),	1JUIIJ. Z1-	. ,	_1 18#	150 84	oford D-	rn July 30, 1	075			
	Star	GS	MIN	FG-FGA	PCT	FT-FTA	PCT	OFF	-1, VVC.	150, Stai TOT	NOTA, BO	rn July 30, 1 PF-DO	STL	BLK	PTS	AVG
<b>/R</b> 2002	_	0	186	20-44	.455	6-9	.889	3	16	101 19	12	<b>РГ-ИŲ</b> 19-0	51L 6	BLK 4	53	5.9
otal		0	186	20-44	.455	8-9	.889	3	16	19	12	19-0	6	4	53	5.9
				: 5-11 (.455)	.400	3.0	.000	Ü		10	12	10 0	Ü	7	00	0.0
	Sted		20010. 2002	. 5 11 (.700)				Ht c	-n w+	160 Star	oford Po	rn Dec. 11,	1967			
raty /R	G	GS	MIN	FG-FGA	PCT	FT-FTA	PCT	OFF	-u, vvi. DEF	TOT	AST	PF-DO	STL	BLK	PTS	AVG
	26	17	393	35-94	.372	16-20	.800	9	26	35	24	23-1	31L 16	9 9	102	3.9
	26	17	393	35-94	.372	16-20	.800	9	26	35	24	23-1	16	9	102	3.9
				: 16-35 (.457				-						-		
			enson	(	,			Ht. 6	-3. Wt	166. Auh	urn. Berr	n Feb. 4, 198	32			
	G	GS	MIN	FG-FGA	PCT	FT-FTA	PCT	OFF	DEF	TOT	AST	PF-DO	STL	BLK	PTS	AVG
	4	1	53	3-12	.250	0-0		2	4	6	1	3-0	2	0	6	1.5
Total	4	1	53	3-12	.250	0-0		2	4	6	1	3-0	6	0	6	1.5

StormBasketball.com

Three-Point Field Goals: 2005: 0-1 (.000)



















Three-Point Field Goals: 2005: 5-22 (.227)





Sher	yl Sv	voope	es					Ht. 6-0, Wt. 145, Texas Tech, Born Mar. 25, 1971								
YR	G	GS	MIN	FG-FGA	PCT	FT-FTA	PCT	OFF	DEF	TOT	AST	PF-DQ	STL	BLK	PTS	AVG
2008	29	25	706	75-192	.391	37-127	.695	26	100	126	60	44-0	43	9	205	7.0
Total	29	25	706	75-192	.391	37-127	.695	26	100	126	60	44-0	43	9	205	7.0
Three	Three-Point Field Goals: 2008: 14-63 (.222)															
Alici	a Th	omps	on					Ht. 6-1, Wt. 180, Texas Tech, Born June 30, 1976								

Alici	a The	omps	on					Ht. 6-1, Wt. 180, Texas Tech, Born June 30, 1976								
YR	G	GS	MIN	FG-FGA	PCT	FT-FTA	PCT	OFF	DEF	TOT	AST	PF-DQ	STL	BLK	PTS	AVG
2004	23	2	182	24-54	.444	1-2	.500	8	16	24	9	9-0	6	0	52	2.3
2005	30	1	329	32-81	.395	12-16	.750	10	35	45	14	17-0	4	4	83	2.8
Total	53	3	511	56-135	.415	13-18	.722	18	51	69	23	26-0	10	4	135	2.5
_																

Three-Point Field Goals	: 2004: 3-16 (.18	8): 2005: 7-22 (	.318): Totals:	10-38 (.263)

Robin Threatt							Ht. 5-7, Wt. 150, Wisconsin, Born July 1, 1970									
YR	G	GS	MIN	FG-FGA	PCT	FT-FTA	PCT	OFF	DEF	TOT	AST	PF-DQ	STL	BLK	PTS	AVE
2000	20	7	377	60-158	.380	23-35	.657	10	22	32	18	36-1	13	3	155	7.8
Total	20	7	377	60-158	.380	23-35	.657	10	22	32	18	36-1	13	3	155	7.8

Three-Point	Field	Gnals:	2000-	12-37	(324)

Barb	Barbara Turner								Ht. 6-0, Wt. 172, Connecticut, Born June 8, 1984							
YR	G	GS	MIN	FG-FGA	PCT	FT-FTA	PCT	OFF	DEF	TOT	AST	PF-DQ	STL	BLK	PTS	AVG
2006	34	9	622	71-159	.447	64-77	.831	26	60	86	48	56-0	13	6	216	6.4
Total	34	9	622	71-159	.447	64-77	.831	26	60	86	48	56-0	13	6	216	6.4

Three-Point	Field	Goals:	2006:	10-40	(.250)	

Jana Veselá							HT. 6-3, WT. N/A, CZECH REPUBLIC, BORN DEC. 31, 1983									
YR	G	GS	MIN	FG-FGA	PCT	FT-FTA	PCT	OFF	DEF	TOT	AST	PF-DQ	STL	BLK	PTS	AVG
2010	29	0	330	35-64	.547	16-20	.800	16	42	58	18	28-0	18	7	92	3.2
Total	29	0	330	35-64	.547	16-20	.800	16	42	58	18	28-0	18	7	92	3.2

Three-Point Field Goals: 2010: 6-15 (.400)

Kam	ila Vo	odich	kova					Ht. 6-4	i, Wt. 18	5, Czech	ı Republic	c, Born Dec.	19, 1972	2		
YR	G	GS	MIN	FG-FGA	PCT	FT-FTA	PCT	OFF	DEF	TOT	AST	PF-DQ	STL	BLK	PTS	AVG
2000	23	19	489	68-171	.398	60-78	.769	28	69	97	22	63-0	13	12	200	8.7
2001	29	4	405	51-122	.418	38-44	.864	25	46	71	23	56-0	16	7	150	5.2
2002	32	30	817	114-245	.465	54-67	.806	61	115	176	47	96-1	36	18	295	9.2
2003	28	27	709	101-213	.474	82-101 .	812	55	88	143	31	101-4	20	21	284	10.1
2004	34	34	873	94-241	.390	84-108	.778	65	103	168	55	110-5	32	12	273	8.0
Total	146	114	3293	428-992	.431	318-398	.798	234	421	655	178	426-10	117	70	1202	8.2

Three-Point Field Goals: 2000: 4-20 (.200); 2001: 10-25 (.400); 2002: 13-38 (.342); 2003: 0-5 (.000); 2004: 1-2 (.500); Totals: 27-88

Nata	ılia V	odop	yanova					Ht. 6	-3, Wt. 1	181, Russ	sia, Born	April 6, 19	31			
YR	G	GS	MIN	FG-FGA	PCT	FT-FTA	PCT	OFF	DEF	TOT	AST	PF-DQ	STL	BLK	PTS	AVG
2005	17	0	98	8-22	.364	8-12	.667	3	17	20	10	9-0	3	2	25	1.5
Total	17	0	98	8-22	.364	8-12	.667	3	17	20	10	9-0	3	2	25	1.5

Three-Point Field Goals: 2005: 1-5 (.200)

Ast	ıley W	lalke	r					Ht. 6	-1, Wt. 2	200, Cali	fornia, B	orn Feb. 24,	1987			
YR	G	GS	MIN	FG-FGA	PCT	FT-FTA	PCT	OFF	DEF	TOT	AST	PF-DQ	STL	BLK	PTS	AVG
200	13	0	90	7-28	.250	8-10	.800	6	17	23	4	20-0	2	2	23	1.8
Tota	1 13	0	90	7-28	.250	8-10	.800	6	17	23	4	20-0	2	2	23	1.8

Three-Point Field Goals: 2009: 1-6 (.167)

Rita	Willi	ams						Ht. 5	-6, Wt. 1	35, Coni	necticut,	Born Jan. 1	1, 1976			
YR	G	GS	MIN	FG-FGA	PCT	FT-FTA	PCT	OFF	DEF	TOT	AST	PF-DQ	STL	BLK	PTS	AVG
2003	32	0	381	28-75	.373	11-15	.733	3	19	22	41	34-0	14	0	78	2.4
Total	32	0	381	28-75	.373	11-15	.733	3	19	22	41	34-0	14	0	78	2.4

Three-Point Field Goals: 2003: 11-43 (.256)

Le'Coe Willingham HT. 6-0, WTt. 200, Auburn, Born FEB. 10, 1981																
YR		GS	MIN	FG-FGA	PCT	FT-FTA	PCT	OFF	DEF	TOT	AST	PF-DQ	STL	BLK	PTS	AVG
2010		2	515	70-130	.538	28-42	.667	64	72	136	22	61-0	16	5	182	5.5
Total	33	2	515	70-130	.538	28-42	.667	64	72	136	22	61-0	16	5	182	5.5
Three	Three-Point Field Goals: 2010: 14-31 (.452)															

Tanisha Wright HT. 5-11, Wt. 163, Penn State, Boi											Born Nov. 29	1, 1983				
YR	G	GS	MIN	FG-FGA	PCT	FT-FTA	PCT	OFF	DEF	TOT	AST	PF-DQ	STL	BLK	PTS	AVG
2005	34	8	528	49-106	.462	24-36	.667	20	37	57	53	60-1	18	3	122	3.6
2006	33	0	508	42-119	.353	38-45	.844	19	41	60	41	53-0	11	2	124	3.8
2007	34	5	547	50-125	.400	33-39	.846	17	26	43	69	56-0	31	2	139	4.1
2008	34	14	808	108-250	.432	48-61	.787	32	84	116	84	94-0	31	8	268	7.8
2009	33	33	1072	150-324	.463	96-106	.906	44	73	117	129	119-0	50	10	404	12.2
2010	34	34	988	107-261	.410	76-90	.844	27	85	112	154	110-0	41	9	313	9.2
Total	202	94	4451	446-1185	.376	315- 377	.836	159	373	547	530	492-1	182	34	1370	6.8
Three	-Point	Field G	oals: 2005:	0-1 (.000);	2006: 2-14	(.143); 2007	: 6-22 (.27	3); 2008:	4-24 (.167	); 2009: 8-3	30 (.267); 20	110: 8-23 (.348)	Totals: 28-	114 (.246)		

Fran	cesc	a Zar	a	Ht	. 5-10,	Wt. 146, I	taly, Boı	n Dec. i	B, 1976							
YR	G	GS	MIN	FG-FGA	PCT	FT-FTA	PCT	OFF	DEF	TOT	AST	PF-DQ	STL	BLK	PTS	AVG
2005	34	4	413	34-85	.400	17-22	.810	11	28	39	51	29-0	16	1	90	2.6
Total	34	4	413	34-85	.400	17-22	.810	11	28	39	51	29-0	16	1	90	2.6

#### **STORM ALL-TIME JERSEY NUMBERS**

Jersey numbers listed are through the 2010 season

O Shyra Ely

2 Swin Cash

> **3** Michelle Marcini

Michelle Marciniak Wendy Palmer Charisse Sampson

4 Simone Edwards Katie Gearlds

Tiffani Johnson Danielle McCulley Robin Threatt Abby Bishop

Sandy Brondello Doneeka Lewis Natalia Vodopyanova

**7**Edwige Lawson-Wade
Kamila Vodichkova
Francesca Zara
Jana Vesela

8 Iziane Castro Marques Kimberly Beck

9 Suzy Batkovic-Brown Kelly Santos

10 Sue Bird

11

Jamie Redd Barbara Turner

Edna Campbell Tonya Massaline

Mactabene Amachree Alessanda Santos De Oliveira 14 Astou Ndiaye-Diatta Kate Paye

15 Lauren Jackson

17 Jung Sun-Min

20 Michelle Greco Camille Little

Semeka Randall Charmin Smith

22 Betty Lennox Jamie Redd Sheryl Swoopes

23
Angela Aycock
Katy Steding
Rita Williams

**24** Amanda Lassiter

25 Svetlana Abrosimova

30 Andrea Garner Kate Starbird Tanisha Wright

31 Cisti Greenwalt

32

Adia Barnes Shaunzinski Gortman Stacey Lovelace Kristen O'Neill 33 Janell Burse Felicia Ragland Yolanda Griffith

34 Sonja Henning Le'coe Willingham

40 Katrina Hibbert Alison Lacey

41 Alisa Burras Takeisha Lewis

**42** Quacy Barnes

43
Ashley Robinson
Alicia Thompson

4.4.
Tully Bevilaqua
Michelle Edwards
Ashley Walker

45 Ashley Battle

**50** Kaayla Chones Trina Frierson

**54**Mandisa Stevenson

55 Sheri Sam Charmin Smith

#### **ALL-TIME COLLEGE ROSTER**

Includes Storm players that have appeared on the regular season roster through 2010 Arizona (1)......Adia Barnes Auburn (2)...... Mandisa Stevenson, Le'coe Willingham California (1)......Ashlev Walker Connecticut (5)....... Ashley Battle, Sue Bird, Swin Cash, Barbara Turner, Rita Williams, Svetlana Abrosimova Florida (1)...... Tonya Massaline George Washington (1)..... Kimberly Beck Indiana (1)...... Quacy Barnes Iowa (2)..... Michelle Edwards, Simone Edwards lowa State (1)......Alison Lacey Kansas (2)...... Angela Avcock, Charisse Sampson Louisiana State (2)......Katrina Hibbert, Doneeka Lewis Louisiana Tech (4)...... Alisa Burras, Trina Frierson, Betty Lennox, Takeisha Lewis Missouri (1)......Amanda Lassiter North Carolina (2).....La'Tangela Atkinson, Camille Little North Carolina State (1).......Kaavla Chones Oregon State (1)..... Felicia Ragland Penn State (2).....Andrea Garner, Tanisha Wright Stanford (5)....... Sonja Henning, Kate Paye, Charmin Smith, Kate Starbird, Katy Steding South Carolina (2)......Shaunzinski Gortman, Shannon Johnson Southern Nazarene (1)...... Astou Ndiaye-Diatta Texas (1)..... Edna Campbell Texas A&M (1......A'Ouonesia Franklin Texas Tech (2)......Cisti Greenwalt, Sheryl Swoopes, Alicia Thompson Tulane (1)...... Janell Burse UCLA (1).....Michelle Greco Vanderbilt (1)......Sheri Sam Virginia (1)..... Wendy Palmer Washington (2)......Jamie Redd, Kristen O'Neill Wisconsin (1).....Robin Threatt Czech Republic (2).....Kamila Vodichkova, Jana Vesela France (1)..... Edwige Lawson-Wade Italy (1)..... Francesca Zara Korea (1)...... Jung Sun-Min Romania (1)...... Florina Pascalau

StormBasketball.com 11

Russia (1)......Natalia Vodopyanova



# STORM PLAYOFF HISTORY



#### YEAR-BY-YEAR PLAYOFF RESULTS

GAME DAT	E OPPONENT	W/L	SCORE	HOME	ROAD	TOTAL	HIGH SCORER	HIGH REBOUNDER	ATT
2002									
Los Angeles	2 – Seattle O	Wes	tern Confer	ence First I	Round				
1 8/15/02	Los Angeles	L	61-78	0-1	0-0	0-1	Jackson 19	3 players 5	9,685
2 8/17/02	at Los Angeles	L	59-69	0-1	0-1	0-2	Bird/Vodichkova 17	4 players 5	8,187
	•								
2004									
Seattle 2 -	Minnesota O	Wes	tern Confer	ence First I	Round				
1 9/25/04	at Minnesota	W	70-58	0-0	1-0	1-0	Jackson 14	Sam 10	4,277
2 9/27/04	Minnesota	W	64-54	1-0	1-0	2-0	Jackson 18	Lennox 7	7,261
	Sacramento 1		tern Confer						
3 10/1/04	at Sacramento	L	72-74 (OT)	1-0	1-1	2-1	Jackson 31	Jackson 13	10,662
4 10/3/04	Sacramento	W	66-54	2-0	1-1	3-1	Jackson 23	Jackson 9	8,737
5 10/5/04	Sacramento	W	82-62	3-0	1-1	4-1	Jackson 27	Sam 10	8,826
Seattle 2 _	Connecticut 1	MM	BA Finals						
6 10/8/04	at Connecticut	L	64-68	3-0	1-2	4-2	Lennox 17	Edwards/Lennox 8	9,341
7 10/10/04	Connecticut	W	67-65	4-0	1-2	5-2	Lennox 27	Jackson 11	17,072
8 10/12/04	Connecticut	w	74-60	5-0	1-2	6-2	Lennox 23	Jackson 7	17,072
0 10/12/04	Connecticut	w	74-00	J-U	1-2	0-2	LEIIIIUX 23	Jackson i	11,012
2005									
Houston 2 -	Seattle 1	Wes	tern Confer	ence First I	Round				
1 8/30/05	at Houston	W	75-67	0-0	1-0	1-0	Jackson 19	Jackson 13	5,055
2 9/1/05	Houston	L	64-67	0-1	1-0	1-1	Lennox 16	Burse 8	8,466
3 9/3/05	Houston	L	58-75	0-2	1-0	1-2	Lennox 12	3 players 4	8,415
2006									
-	2 - Seattle 1		tern Confer			4.0			0.404
1 8/18/06	Los Angeles	W	84-72	1-0	0-0	1-0	Jackson 22	Jackson 9	9,481
2 8/20/06	at Los Angeles	L	70-78	1-0	0-1	1-1	Lennox 19	Lennox 8	6,304
3 8/22/06	at Los Angeles	L	63-68	1-0	0-2	1-2	Jackson 19	Jackson 10	8,259
2007									
Phoenix 2 -	Seattle 0	Wes	tern Confer	ence First I	Round				
1 8/24/07	Phoenix	L	84-101	0-1	0-0	0-1	Lennox 23	Jackson 9	8,833
2 8/26/07	at Phoenix	L	89-95	0-1	0-1	0-2	Jackson 22	Jackson 14	7,428
									•
2008									
Los Angeles	2 – Seattle 1	Wes	tern Confer	ence First I	Round				
1 9/19/08	at Los Angeles	L	66-77	0-0	0-1	0-1	Bird 23	Robinson/Griffith 6	9,601
2 9/21/08	Los Angeles	W	64-50	1-0	0-1	1-1	Bird 20	Wright 7	8,230
3 9/23/08	Los Angeles	L	64-71	1-1	0-1	1-2	Wright 20	Griffith 8	7,805

#### YEAR-BY-YEAR PLAYOFF RESULTS

GAME DATE	OPPONENT	W/L	SCORE	HOME	ROAD	TOTAL	HIGH SCORER	HIGH REBOUNDER	ATT
2009									
Los Angeles 2	- Seattle 1	West	ern Confere	nce First R	ound				
1 9/16/09	at Los Angeles	L	63-70	0-0	0-1	0-1	Cash 24	Batkovic-Brown 7	7,919
2 9/18/09	Los Angeles	W	75-74	1-0	0-1	1-1	Cash 18	Wright 6	8,854
3 9/20/09	Los Angeles	L	64-75	1-1	0-1	1-2	Cash 21	Cash 10	8,159
2010									
Seattle 2 – Lo	s Angeles O	West	ern Confere	nce First R	ound				
1 8/25/10	Los Angeles	W	79-66	1-0	0-0	1-0	Cash 20	Jackson 9	10,589
2 8/28/10	at Los Angeles	W	81-66	1-0	1-0	2-0	Jackson 24	Jackson 9	8,326
Seattle 2 – Pr	oenix O	West	ern Confere	nce Finals					
3 9/2/10	Phoenix	W	82-74	2-0	1-0	3-0	Jackson 23	Jackson 17	9,686
4 9/5/10	at Phoenix	W	91-88	2-0	2-0	4-0	Cash 23	Cash/Jackson/Little 8	9,010
Seattle 3 – At	lanta O	WNB	A Finals						
5 9/12/10	Atlanta	W	79-77	3-0	2-0	5-0	Jackson 26	Little 11	15,084
6 9/14/10	Atlanta	W	87-84	4-0	2-0	6-0	Jackson 26	Little 9	13,898
7 9/16/10	at Atlanta	W	87-84	4-0	3-0	7-0	Cash 18	Jackson 9	10,522

#### **STORM TEAM PLAYOFF RECORDS**

MOST POI	NTS SCORED		
GAME:	91	at Phoenix	9/5/10
HALF:	51	at Phoenix	9/5/10
FEWEST P	DINTS SCORED		
GAME:	58	Houston	9/3/05
HALF:	25	at Los Angeles	8/17/02
	25	Los Angeles	9/20/09
FIELD GOA			
G	35	at Phoenix	8/26/07
LOW GAME:		Los Angeles	8/15/02
FIELD GOA	LS ATTEMPTED		
GAME: 7	5	at Phoenix	8/26/07
LOW GAME:	51	at Los Angeles	8/20/06
FIELD GOA	L PERCENTAGE		
HIGHEST:	.561	Los Angeles	10/25/10
(32-57)		•	
LOWEST:	.299	at Los Angeles	8/22/06
(20-67)			
THREE-PO	INT FIELD GOAL	S MADE	
GAME:	13	Phoenix	8/24/07
LOW GAME:	1	Connecticut	10/12/04
THREE-PO	INT FIELD GOAL	S ATTEMPTED	
GAME:	30	Phoenix	8/24/07
LOW GAME:	5	Connecticut	10/12/04
THREE-PO	INT FIELD GOAL	PERCENTAGE	
GAME:	.667	Sacramento	10/5/04
(12-18)			
LOW GAME:	.158	Houston	9/1/05
(3-19)			
FREE THRO	IWS MADE		
GAME:	27	Atlanta	10/14/10
LOW GAME:	5	Houston	9/1/05
FREE THRO	IWS ATTEMPTE	D	
GAME:	37	Atlanta	10/14/10
LOW GAME:		Houston	9/1/05

FREE THRO	OW PERCENTAG	E	
GAME: (11-11)	1.000	Phoenix	8/24/07
(5-5)	1.000	Houston	9/1/05
LOW GAME: (9-15)	.600	at Minnesota	9/25/04
REBOUNDS	S		
GAME: LOW GAME:	42 22	at Connecticut Houston	10/8/04 9/3/05
OFFENSIVE	REBOUNDS		
GAME: Low game:	20 4 4 4	at Connecticut Los Angeles Atlanta at Los Angeles	10/8/04 8/25/10 9/14/10 8/20/06
DEFENSIVE	REBOUNDS		
GAME:	30 30	Phoenix at Phoenix	9/2/10 8/26/07
LOW GAME:	16	Houston	9/3/05
ASSISTS			
GAME: Low game:	24 9	Sacramento at Los Angeles	10/5/04 8/20/06
PERSONAL	. FOULS		
GAME: LOW GAME: STEALS	30 12	at Phoenix Los Angeles	8/26/07 8/18/06
GAME:	13	Atlanta	9/14/10
LOW GAME:	3	at Los Angeles Houston	8/22/06 9/3/05
TURNOVER	RS		
GAME: Low game:	19 8 8	Sacramento Los Angeles at Los Angeles	10/3/04 8/18/06 9/16/09
BLOCKED S	SHOTS		
GAME:	6 6 6	Atlanta Phoenix at Los Angeles at Minnesota	9/12/10 8/24/07 8/20/06 9/25/04

StormBasketball.com StormBasketball.com

#### **STORM PLAYOFF HISTORY**

#### **OPPONENT TEAM PLAYOFF RECORDS**

MOST POINTS SCORED

GAME: 101 Phoenix 8/24/07 HALF: 56 Phoenix 8/24/07

FEWEST POINTS SCORED

GAME: 50 Los Angeles 9/21/08

HALF: 15 Los Angeles 9/21/08

FIELD GOALS MADE GAME: 38 Phoenix 8/24/07

LOW GAME: 16 Los Angeles 9/21/08

FIELD GOALS ATTEMPTED

GAME: 83 Phoenix 8/24/07

LOW GAME: 44 Houston 9/1/05

FIELD GOAL PERCENTAGE

HIGHEST: .559 Los Angeles 8/15/02 (33-59) LOWEST: .328 Connecticut 10/12/04 (20-61)

THREE-POINT FIELD GOALS MADE

Game: 14 Phoenix 8/24/07

Low game: 0 Houston 9/1/05

THREE -POINT FIELD GOALS ATTEMPTED

GAME: 34 Phoenix 8/24/07 LOW GAME: 5 Houston 9/1/05

THREE-POINT FIELD GOAL PERCENTAGE

GAME: .667 Houston 9/3/05 (4-6) LOW GAME: .000 Houston 9/1/05 (0-5)

FREE THROWS MADE

GAME: 28 at Phoenix 8/26/07

LOW GAME: 5 Sacramento 10/3/04 FREE THROWS ATTEMPTED

GAME: 33 at Phoenix 8/26/07

LOW GAME: 6 Los Angeles 8/15/02

FREE THROW PERCENTAGE

GAME: 1.000 Phoenix 8/24/07 (11-11) 1.000 Los Angeles 8/15/02(6-6)

LOW GAME: .500 at Connecticut 10/

#### STORM INDIVIDUAL PLAYOFF RECORDS

HIGH	PLAYER	OPPONENT	DATE	
MINUTES	41 (OT)	Lauren Jackson	at Sacramento	10/1/04
	40	Lauren Jackson	at Connecticut	10/8/04
POINTS	31	Lauren Jackson	at Sacramento	10/1/04
REBOUNDS	17	Lauren Jackson	Phoenix	8/2/10
ASSISTS	14	Sue Bird	Sacramento	10/5/04
STEALS	5	Tanisha Wright	Atlanta	8/14/10
BLOCKED SHOTS	4	Ashley Robinson	Phoenix	8/24/07
FIELD GOALS MADE	11	Betty Lennox	Connecticut	10/10/04
FIELD GOALS ATTEMPTED	20	Betty Lennox	Houston	9/1/05
	20	Betty Lennox	Phoenix	8/24/07
THREE-POINT FIELD GOALS MADE	6	Lauren Jackson	Sacramento	10/5/04
THREE-POINT FIELD GOALS ATTEMPTED	12	Iziane Castro Marque	Phoenix	8/24/07
FREE THROWS MADE	13	Lauren Jackson	at Dream	9/14/10
FREE THROWS ATTEMPTED	17	Lauren Jackson	at Dream	9/14/10

#### **OPPONENT INDIVIDUAL PLAYOFF RECORDS**

	HIGH	PLAYER	OPPONENT	DATE
MINUTES	40 4x, last	Lisa Leslie/Tamecka Dixon	at Los Angeles	8/17/02
POINTS	35	Angel McCoughtry	at Atlanta	9/16/10
REBOUNDS	14	Erika de Souza	at Atlanta	9/16/10
	14	Sancho Lyttle	Atlanta	9/12/10
	14	Lisa Leslie	Los Angeles	9/18/09
ASSISTS	12	Tameka Johnson	at Phoenix	9/5/10
STEALS	5	Sancho Lyttle	Atlanta	9/12/10
BLOCKED SHOTS	5	Lisa Leslie	at Los Angeles	9/19/08
	5 (OT)	DeMya Walker	at Sacramento	10/1/04
FIELD GOALS MADE	14	Nykesha Sales	Connecticut	10/10/04
FIELD GOALS ATTEMPTED	23	Angel McCoughtry	at Atlanta	9/16/10
THREE-POINT FIELD GOALS MADE	7	Diana Taurasi	at Phoenix	9/5/10
THREE-POINT FIELD GOALS ATTEMPTED	12	Diana Taurasi	Phoenix	8/24/07
FREE THROWS MADE	10	Cappie Pondexter	at Phoenix	8/26/07
FREE THROWS ATTEMPTED	10	Lisa Leslie	Los Angeles	9/20/09
	10	Candace Parker	at Los Angeles	9/16/09
	10	Cappie Pondexter	at Phoenix	8/26/07
	10	Lisa Leslie	at Los Angeles	8/20/06

#### **YEAR-BY-YEAR PLAYOFF STATISTICS**

2002 (0-2	2)																					
			FIELI	GOAL	S	3-P	OINT FG		FREE	THROW	S	REB	OUNDS									
PLAYER	G	MIN	FG	FGA	PCT	FG	FGA	PCT	FT	FTA	PCT	OFF	DEF	TOT	AST	PF	DQ	STL	TO	BLK	PTS	AVG
Bird	2	73	9	22	.409	3	11	.273	7	7	1.000	0	0	0	12	6	0	55	0	28	1	4.0
Vodichkova	2	61	7	16	.438	1	2	.500	10	11	.909	2	8	10	3	3	0	22	0	2	5	12.5
Jackson	2	68	9	26	.346	0	6	.000	5	7	.714	5	5	10	3	9	0	3 4	6	2	3	11.5
Barnes	2	50	4	9	.444	2	4	.500	0	0		3	5	8	3	4	0	37	0	1	0	5.0
Lassiter	2	46	4	15	.267	2	9	.222	0	0		0	7	7	4	4	0	3	5	1	10	5.0
Marciniak	2	29	1	5	.200	0	1	.000	6	6	1.000	0	2	2	1	3	0	3	4	0	8	4.0
Ragland	2	19	3	9	.333	1	3	.333	0	0		2	4	6	1	0	0	0	2	0	7	3.5
Starbird	2	23	1	2	.500	1	1	1.000	2	2	1.000	1	2	3	1	2	0	1	4	1	5	2.5
Edwards	2	31	1	8	.125	0	0		2	4	.500	2	1	3	0	4	0	0	2	0	4	2.0
STORM	2	400	39	112	.348	10	37	.270	32	37	.865	15	34	49	28	35	0	20	36	8	120	60.0
OPPONENTS	2	400	58	119	.487	8	23	.348	23	25	.920	11	53	64	38	41	1	23	33	51	47	73.5

2004 (6-2	2)																					
	-		FIELD	GOALS	S	3-P	DINT FG		FREE	THROW	S	REB	OUNDS									
PLAYER	G	MIN	FG	FGA	PCT	FG	FGA	PCT	FT	FTA	PCT	OFF	DEF	TOT	AST	PF	DQ	STL	TO	BLK	PTS	AVG
Jackson	8	287	53	113	.469	16	22	.727	35	39	.897	20	40	60	11	23	0	8	16	91	57 1	9.6
Lennox	8	251	44	97	.454	8	18	.444	21	24	.875	4	25	29	21	21	0	8	23	1	117	14.6
Bird	8	233	23	61	.377	6	20	.300	16	21	.762	5	21	26	42	13	0	12	16	0	68	8.5
Sam	8	248	25	76	.329	3	12	.250	6	9	.667	13	31	44	28	21	0	10	25	0	59	7.4
Vodichkova	8	204	19	47	.404	0	0		11	18	.611	13	17	30	6	16	0	7	13	7	49	6.1
Thompson	8	83	15	33	.455	6	12	.500	3	3	1.000	6	9	15	6	6	0	2	7	1	39	4.9
Burse	8	109	12	27	.444	0	0		3	4	.750	10	8	18	1	17	0	9	8	10	27	3.4
Bevilaqua	8	111	8	17	.471	3	7	.429	3	4	.750	3	13	16	11	12	0	8	9	1	22	2.8
Edwards	7	54	6	9	.667	0	0		0	0		7	7	14	1	5	0	0	2	1	12	1.7
Barnes	6	39	3	11	.273	0	0		1	4	.250	4	4	8	5	10	0	3	1	1	7	1.2
Greco	4	6	1	11	.000	0	0		0	0		0	0	0	1	0	0	0	1	0	2	0.5
STORM	8	1625	209	492	.425	42	91	.462	99	126	.786	85	175	260	133	144	0	67	127	31	559	69.9
OPPONENTS	8 8	1625	190	463	.410	32	100	.320	83	120	.692	69	150	219	104	135	0	78	128	38	495	61.9

	F	IELD G	OALS	3-P0	INT FG	FREE	THROW	S REBOL	JNDS													
PLAYER	G	MIN	FG	FGA	PCT	FG	FGA	PCT	FT	FTA	PCT	OFF	DEF	TOT	AST	PF	DQ	STL	TO	BLK	PTS	AVG
Lennox	3	94	15	38	.395	3	12	.250	13	14	.929	1	13	14	8	9	0	3	6	0	46	15.3
Jackson	3	102	17	39	.436	4	13	.308	5	6	.833	4	20	24	2	11	0	4	8	4	43	14.3
Burse	3	90	11	18	.611	0	0		6	6	1.000	8	6	14	3	11	0	3	2	1	28	9.3
Bird	3	103	9	33	.273	2	15	.133	7	8	.875	1	4	5	13	6	0	3	4	0	27	9.0
Castro Marques	3	86	6	18	.333	1	6	.167	4	4	1.000	0	3	3	4	12	0	2	8	0	17	5.7
Batkovic	3	43	6	12	.500	0	0		2	5	.400	2	8	10	0	8	0	0	5	2	14	4.7
Zara	3	26	4	6	.667	1	1	1.000	2	2	1.000	0	0	0	2	0	0	0	5	0	11	3.7
Wright	3	38	1	5	.200	0	0		7	7	1.000	1	4	5	7	6	0	3	2	0	9	3.0
Thompson	1	10	1	4	.250	0	1	.000	0	0		0	3	3	0	0	0	0	0	0	2	2.0
Edwards	2	5	0	1	.000	0	0		0	0		0	1	1	1	0	0	0	0	0	0	0.0
Vodopyanova	1	3	0	1	.000	0	0		0	0		0	0	0	0	0	0	0	0	0	0	0.0
STORM	3	600	70	175	.400	11	48	.229	46	52	.885	17	62	79	40	63	0	18	40	7	197	65.7
OPPONENTS	3	600	73	159	.459	5	17	.294	58	70	.829	16	67	83	41	52	0	20	39	4	209	69.7

StormBasketball.com

2005 (1-2)


2006 (1-2)	1																					
			FIEL	D GOA	LS	3-	POINT	FG		FREE TH	ROWS		REBO	DUNDS								
PLAYER (	G	MIN	FG	FGA	PCT	FG	FGA	PCT	FT	FTA	PCT	OFF	DEF	TOT	AST	PF	DQ	STL	TO	BLK	PTS	AVG
Jackson	3	91	15	28	.536	2	7	.286	22	24	.917	4	20	24	2	8	0	2	5	7	54	18.0
Bird	3	105	13	36	.361	7	21	.333	5	8	.625	3	5	8	10	3	0	1	7	2	38	12.7
Lennox	3	90	13	44	.295	5	19	.263	4	7	.571	2	15	17	15	4	0	5	8	0	35	11.7
Burse	3	82	10	26	.385	0	0		11	13	.846	3	7	10	1	11	1	2	1	3	31	10.3
Castro Marqu	es 3	89	7	18	.389	2	9	.222	13	15	.867	3	5	8	8	10	0	2	6	1	29	9.7
Johnson	3	63	6	12	.500	0	0		7	7	1.000	4	9	13	5	8	0	1	3	1	19	6.3
Turner	3	52	3	9	.333	1	3	.333	0	0		2	6	8	5	1	0	1	0	2	7	2.3
Lawson-Wade	3	11	1	4	.250	1	4	.250	1	2	.500	0	0	0	1	0	0	0	0	0	4	1.3
Robinson	2	6	0	0		0	0		0	2		0	0	0	0	3	0	0	0	0	0	0.0
Wright	2	11	0	3	.000	0	1	.000	0	0		0	0	0	1	1	0	0	2	0	0	0.0
STORM	3	600	68	180	.378	18	64	.281	63	78	.808	21	67	88	48	49	1	14	35	16	217	72.3
OPPONENTS	3	600	81	209	.388	15	42	.357	41	57	.719	38	70	108	56	68	1	17	32	10	218	72.7

2007 (0-2)																						
2007 (0-2)			FIEL	LD GOA	LS	3-	POINT	FG		FREE TH	irows		REBO	DUNDS								
PLAYER	G	MIN		FGA	PCT	FG	FGA	PCT	FT	FTA	PCT	OFF	DEF	TOT	AST	PF	DQ	STL	TO	BLK	PTS	AVG
Jackson	2	68	13	23	.565	3	10	.300	9	9	1.000	4	19	23	1	9	0	2	5	3	38	19.0
Lennox	2	62	13	36	.361	5	13	.385	5	5	1.000	5	8	13	4	9	1	2	4	0	36	18.0
Bird	2	71	11	24	.458	7	12	.583	4	4	1.000	0	4	4	10	4	0	4	6	0	33	16.5
Castro Marque	s 2	51	8	20	.400	4	13	.308	0	0	.000	0	4	4	4	6	0	0	4	1	20	10.0
Wright	2	42	7	15	.467	0	2	.000	4	4	1.000	5	0	5	5	6	0	1	6	1	18	9.0
Palmer	2	27	8	16	.500	1	2	.500	0	1	.000	4	4	8	0	6	0	0	2	1	17	8.5
Robinson	2	52	4	11	.364	0	0	.000	0	0	.000	4	12	16	6	4	0	2	3	5	8	4.0
Gearlds	2	23	1	2	.500	1	1	1.000	0	0	.000	1	2	3	3	2	0	1	1	0	3	1.5
Ndiaye-Diatta	1	4	0	1	.000	0	0	.000	0	0	.000	0	0	0	0	0	0	1	1	0	0	0.0
STORM	2	400	65	148	439	21	53	396	22	23	957	23	53	76	33	46	1	13	32	11	173	86.5

2008 (1-2)																						
PLAYER	G	FIELD (	GOALS FG	3-PO FGA	INT FG PCT	FREE FG	THROV FGA	VS REBO PCT	UNDS FT	FTA	PCT	OFF	DEF	тот	AST	PF	DQ	STL	TO	BLK	PTS	AVG
Bird	3	111	23	40	.575	5	17	.294	8	8	1.000	0	7	7	9	3	0	4	6	0	59	19.7
Wright	3	104	14	34	.412	1	2	.500	12	16	.750	4	13	17	8	10	0	6	11	0	41	13.7
Little	3	105	9	27	.333	2	4	.500	15	18	.833	4	6	10	1	8	0	3	10	0	35	11.6
Swoopes	3	72	8	25	.320	2	10	.200	8	9	.889	3	7	10	3	7	0	6	5	0	26	8.7
Griffith	3	88	3	14	.214	0	0	.000	7	8	.875	6	13	19	5	16	0	1	5	4	13	4.3
Cash	3	44	4	12	.333	0	1	.000	0	0	.000	3	8	11	2	3	0	1	3	2	8	2.6
Robinson	3	46	3	6	.500	0	0	.000	1	2	.500	5	7	12	2	9	0	1	2	2	7	2.3
Gearlds	3	22	2	6	.333	1	4	.250	1	2	.500	1	0	1	2	3	0	3	0	0	6	2.0
Santos	2	1	1	2	.500	0	0	.000	0	0	.000	0	0	0	0	0	0	0	0	0	2	1.0
Beck	2	5	0	1	.000	0	1	.000	0	0	.000	0	0	0	0	0	0	0	0	0	0	0.0
Ely	2	2	0	0	.000	0	0	.000	0	0	.000	0	0	0	0	2	0	0	0	0	0	0.0
STORM	3	600	67	167	.401	11	39	.282	52	63	.825	26	61	87	32	61	0	25	42	6	197	65.9
OPPONENTS	3	600	72	179	.402	11	37	.297	43	59	.729	28	68	96	46	63	0	16	55	21	198	66.0

2009 (1-2)																						
			FIELD	GOAL	s	3-P	OINT FG		FREE	THROW	vs	REI	BOUNDS									
PLAYER	G	MIN	FG	FGA	PCT	FG	FGA	PCT	FT	FTA	PCT	OFF	DEF	TOT	AST	PF	DQ	STL	TO	BLK	PTS	AVG
Cash	3	116	19	39	.487	4	10	.400	21	25	.840	6	10	16	5	10	0	7	6	3	63	21.0
Batkovic-Brov	vn 3	86	14	28	.500	7	13	.538	3	4	.750	0	10	10	0	9	0	4	7	7	38	12.7
Wright	3	98	13	38	.342	1	4	.250	8	8	1.000	9	7	16	16	12	0	5	9	0	35	11.7
Bird	3	109	11	33	.333	5	12.	417	7	8	.875	1	10	11	12	5	0	4	7	0	34	11.3
Little	3	102	10	25	.400	1	6	.167	2	2	1.000	1	9	10	3	14	0	2	4	2	23	7.7
Johnson	3	39	3	9	.333	1	5	.200	0	0		0	5	5	3	8	1	3	6	0	7	2.3
Burse	3	32	0	8	.000	0	0		2	4	.500	1	7	8	2	9	1	0	3	2	2	0.7
Robinson	3	18	0	2	.000	0	0		0	0		1	0	1	0	2	0	0	1	1	0	0.0
Walker	1	1	0	0		0	0		0	0		0	0	0	0	0	0	0	1	0	0	0.0
STORM	3	600	70	182	.385	19	50	.380	43	51	.843	19	58	77	41	69	2	25	48	15	202	67.3
OPPONENTS	3	600	74	185	.400	15	35	.429	56	72	.778	40	75	115	50	52	0	28	47	12	219	73.0
Lacey	1	1	0	0		0	0		0	0		0	0	0	0	0	0	0	0	0	0	
Robinson	4	7	0	1	.000	0	0		0	0		1	2	3	1	1	0	0	1	0	0	
STORM	7	0	1.400	207	447	.463	54	143	.378	118	160	.738	59	177	236	129	130	354	24	110	586	83.7

2010 (7-0)																						
			FIEL	D GOAL	S	3-F	OINT FG		FRE	THROW	IS	RE	BOUNDS									
PLAYER	G	MIN	FG	FGA	PCT	FG	FGA	PCT	FT	FTA	PCT	OFF	DEF	TOT	AST	PF	DQ	STL	TO	BLK	PTS	AVG
Jackson	7	253	47	101	.465	11	35	.314	46	55	.836	13	54	67	8	16	3	12	13	10	151	21.6
Cash	7	220	39	77	.506	13	26	.500	22	28	.786	9	25	34	21	9	21	22	5	113	16.1	
Bird	7	259	32	83	.386	11	33	.333	10	13	.469	2	27	29	54	20	12	3	14	85	12.1	
Little	7	201	30	59	.508	1	5	.200	18	27	.667	17	31	48	10	21	8	2	13	79	11.3	
Wright	7	201	25	56	.287	5	14	.357	12	21	.571	3	15	18	20	20	9	1	19	67	9.6	
Abrosimova	7	106	12	31	.387	6	16	.375	5	9	.556	5	7	12	6	14	2	1	13	35	5.0	
Willingham	7	93	13	26	.500	2	7	.286	5	7	.714	8	12	20	7	14	0	0	4	33	4.7	
Vesela	6	60	9	13	.692	5	7	.714	0	0		1	4	5	2	3	2	2	4	23	3.8	



#### **ATLANTA DREAM**

225 Peachtree Street NE, Suite 2400, Atlanta, GA 30303 Phone: (877) 977-7729 Fax: 678-510-7489 www.AtlantaDream.net

#### 2011 VS. DREAM

All times Pacific Sunday, August Seattle at Atlanta 12:00 p.m.

Saturday, August 13 Atlanta at Seattle 7:00 pm

www.twitter.com/AtlantaDream

#### DIRECTORY

Ownership President & COO Head Coach & General Manager Assistant Coach Assistant Coach Director of Basketball Operations

Athletic Trainer Director of Community & Public Relations Director of Broadcasting & New Media

\* Dream Too LLC: Kathy Betty (Managing Partner), Mary Brock & Kelly Loeffler



GENERAL INFORMATION	2010 SE	ISON	SER	IES (2-0	D) SEA	TTLE ST	ORM 1	VS. ATL	ANTA.										·	
Conference: Eastern	PLAYER	G-GS							PCT	0FF	DEF	TOT	AST	PF-DQ	STL	TO	BLK	PTS	AVG	HI
	Jackson	2-2	53	15-31	.484	6-11	.545	10-10	1.000	5	13	18	2	5-0	3	4	5	46	23.0	32
Arena: Philips Arena (10,160)	Little	2-2	50	9-12	.750	0-0		7-8	.875	2	5	7	1	6-0	4	6	2	25	12.5	15
TV:	Bird	2-2	55	9-24	.375	2-10	.200	2-4	.500	0	4	4	10	0-0	5	4	0	22	11.0	13
FOX Sports South and SportSouth	Wright	2-2	55	5-10	.500	1-2	.500	8-12	.667	1	9	10	6	9-0	1	5	0	19	9.5	14
Team mascot:	Abrosimova	2-0	53	7-16	.438	1-4	.250	1-2	.500	1	7	8	7	8-0	3	8	0	16	8.0	9
Star	Cash	2-2	50	5-9	.556	1-2	.500	5-8	.625	2	8	10	5	9-0	1	5	1	16	8.0	13
Primary Colors:	Bishop	2-0	10	4-6	.667	1-3	.333	1-3	.333	0	1	1	0	2-0	0	0	1	10	5.0	7
Dream blue and red	Willingham	2-0	30	4-11	.364	1-1	1.000	0-0		5	5	10	1	2-0	3	2	0	9	4.5	7
Website:	Lacey	1-0	17	1-5	.200	1-3	.333	0-0		0	0	0	0	1-0	0	0	0	3	3.0	3
www.AtlantaDream.net	Vesela	2-0	11	1-1	1.000	0-0		2-2	1.000	0	2	2	2	2-0	0	1	0	4	2.0	2
Facebook:	Robinson	2-0	17	0-1	.000	0-0		0-0		2	2	4	3	1-0	0	1	4	0	0.0	0
www.facebook.com/atlantadream	STORM	2	400	60-126	.476	14-36	.389	36-49	.735	18	56	74	37	45-0	20	36	13	170	85.0	90
Twitter:	DREAM	2	400	49-151	.325	9-30	.300	35-54	.648	35	39	74								

Toby Wyman

Carol Ross

Sue Panek

Kim Moseley

Tonya Alleyne

BACKGROUND	2010 SEA	SON	SER	IFS (N-2	21 ATI	ANTA DI	RFAM	VS. SF	ATTIF											
Founded 2008	PLAYER	G-GS		FG-FGA		3FG-FGA		FT-FTA		OFF	DEF	TOT	AST	PF-DQ	STL	TO	BLK	PTS	AVG	НІ
2010 Record	McCoughtry Lyttle	2-2 2-2	65 61	10-43 9-27	.233	2-7 0-0	.286	10-18 4-6	.556 .667	5 13	4 10	9 23	7	6-0 6-0	8	7 6	0	32 22	16.0 11.0	16 12
19-15	Marques	2-2	49	8-23	.348	1-9	.111	2-2	1.000	1	4	5	3	1-0	1	3	0	19	9.5	13
2010 Postseason 4-3 (lost to Seattle in WNBA Finals)	de Souza	2-2	45	5-10	.500	0-0		5-10	.500	6	9	15	5	8-0	2	3	1	15	7.5	13
All-Time Record 41-61	Miller Raven	2-0 1-0	40 8	4-9 2-3	.444 .667	4-8 1-1	.500 1.000	0-0 1-2	.500	1	4 0	5 1	3	4-0 3-0	0	3 0	0	12 6	6.0 6.0	9 6
All-Time Postseason Record	Miller	2-0	16	3-5	.600	0-1	.000	4-4	1.000	0	1	1	1	1-0	0	1	0	10	5.0	6
4-5	Lehning	2-2 2-0	40 20	3-11 3-11	.273 .273	1-3 0-1	.333	2-4 2-2	.500 1.000	2	1	3 5	8	5-0 1-0	1	4	0	9	4.5 4.0	5 8
	Leuchanka Price	2-0	24	3-11 1-4	.250	0-0	.000	2-2 4-5	.800	1	ა 1	2	1	3-0	0	0	0	6	3.0	4
	Bales	2-0	32	1-5	.200	0-0		1-1	1.000	3	2	5	2	3-0	2	2	2	3	1.5	3
	DREAM STORM	2	400 400	49-151 60-126	.325 .476	9-30 14-36	.300	35-54 36-49	.648 .735	35 18	39 56	74 74	32 37	41-0 45-0	15 20	32 36	4 13	142 170	71.0 85.0	72 90

#### 2010 VS. DREAM (2-0)

DATE	SITE	W/L	SCORE	STORM HIGH SCORER	STORM HIGH REBOUNDER	DREAM HIGH SCORER	DREAM HIGH REBOUNDER
6/1	Seattle	W	90-72	Jackson 32	Jackson 10	McCoughtry 16	Lyttle 6
8/10	Atlanta	W	80-70	Jackson, Wright 14	Jackson 8	McCoughtry 16	Lyttle 17

#### **CURRENT STREAKS VS. DREAM**

SITE	LAST WIN	SCORE	LAST LOSS	SCORE	STREAK
In Seattle	6/1/10	90-72			Won 3
In Atlanta	8/10/10	80-70	8/15/09	79-88	Won 1
Overall	8/10/10	80-70	8/27/09	91-84	Won 3

STORM VS.	DREAM ALL-TIME			LARGES	T WINN	ING MARGIN			
YEAR	HOME	ROAD	TOTAL	Seattle:	14	6/22/08	at Atlanta	83-69	
2008	1-0	1-0	2-0	Atlanta:	9	8/15/09	at Atlanta	88-79	
2009	1-0	0-1	1-1						
2010	1-0	1-0	1-0						
Totals	3-0	2-1	5-1						



#### STORM CONNECTION

Iziane Castro Marques played with the Storm from 2005-07. Camille Little was an inaugural member of the Dream in 2008.

#### MATCHUP FACTS

The Storm defeated Atlanta 3-0 in the 2010 WNBA Finals

The Storm's winning percentage against the Dream (.833) is the best of any WNBA opponent.

#### **CHICAGO SKY**

20 W. Kinzie St, Suite 1200, Chicago, IL 60654 Phone: (312) 828-9550 Fax: (312) 828-9979 Ticket Information: 866-SKY-WNBA www.chicagosky.net

#### 2011 VS. SKY

All times Pacific Tuesday, July 19 Seattle at Chicago

Sunday, September 11 Chicago at Seattle 6:00 pm

GENERAL INFORMATION

#### DIRECTORY

Will Steinberg



2010 SEASON SERIES (1-1) SEATTLE STORM VS. CHICAGO

400 60-140 .429 15-43

Principal Owner Chairman/Minority Owner President/CEO General Manager/Head Coach Chief Financial Officer

Vice President of Operations Assistant Coach Assistant Coach Head Athletic Trainer Director of Basketball Operations/ Head Strength and Conditioning Coach Ann Crosby Director of Media Relations

Michael Alter Margaret Stender Adam Fox Pokey Chatman Rommel Famatid Michelle Henstock Jeff House Christie Sides Michelle Kania

44-0 13 31

13 28 12

				_ •	,															
Conference: Eastern	PLAYER LAYER	G-GS G-GS		FG-FGA FG-FGA		3FG-FGA 3FG-FGA		FT-FTA FT-FTA		OFF OFF	DEF DEF	TOT TOT	AST AST	PF-DQ PF-D0	STL STL	T0 T0	BLK BLK	PTS PTS	AVG AVG	HI HI
Arena: Allstate Arena 7.000	Jackson	2-2	50	11-24	.458	1-7	.143	6-6	1.000	6	9	15	3	8-0	1	4	1	29	14.5	15
(expanded to 18,500)	Cash	2-2	54	10-21	.476	2-3	.667	6-9	.667	5	6	11	6	4-0	0	5	1	28	14.0	16
TV:	Abrosimova	2-0	42	10-21	.476	3-10	.300	3-3	1.000	2	2	4	5	4-0	2	2	0	26	13.0	13
CN 100	Little	2-2	43	9-17	.529	1-2	.500	1-2	.500	6	5	11	3	5-0	3	3	1	20	10.0	10
Team mascot:	Willingham	2-0	38	7-13	.538	2-3	.667	1-1	1.000	5	6	11	3	6-0	2	1	0	17	8.5	9
Sky Guy	Bird	2-2	53	6-13	.462	4-7	.571	0-0		0	4	4	12	1-0	1	4	0	16	8.0	11
Primary Colors:	Wright	2-2	50	4-15	.267	1-3	.333	1-2	.500	1	4	5	6	5-0	1	5	0	10	5.0	5
Light blue, yellow and white	Robinson	2-0	21	2-4	.500	0-0		0-0		2	1	3	1	3-0	1	0	3	4	2.0	2
	Bishop	2-0	14	1-5	.200	1-4	.250	0-0		1	2	3	1	5-0	0	1	0	3	1.5	3
	Lacey	2-0	14	0-4	.000	0-3	.000	2-2	1.000	0	2	2	1	1-0	0	0	1	2	1.0	2
	Vesela	2-0	22	0-3	.000	0-1	.000	0-0		1	3	4	1	2-0	2	2	1	0	0.0	0

2 400 47-114 .412 11-27 .407 39-51 .765 19 37 56 27 29-0

.349 20-25 .800 29 44 73 42

BACKGROUND	2010 SEAS	ON S	ERIES	S (1-1)	CHICA	GO SKY	VS. SE	ATTLE												
Founded 2006	PLAYER Fowles	G-GS 2-2	MIN 62	FG-FGA 10-14	PCT .714	3FG-FGA 0-0	PCT	FT-FTA 12-16	PCT .750	OFF 4	DEF 9	TOT 13	AST 8	PF-DQ 1-0	STL 1	T0	BLK 4	PTS 32	AVG 16.0	HI 19
2010 Record <b>14-20</b>	Prince	2-0	34	8-15	.533	1-3	.333	6-7	.857	0	7	7	3	3-0	2	3	1	23	11.5	13
2010 Postseason DNQ	Kraayeveld Canty	2-1 2-2	53 45	6-12 5-17	.500 .294	4-7 0-1	.571 .000	5-8 3-4	.625 .750	3 1	5 1	8 2	2 4	5-0 5-0	1	2 6	2 1	21 13	10.5 6.5	14 9
All-Time Record 61-109	Thorn Christon	2-0 1-1	30 26	3-7 2-8	.429 .250	3-5 0-2	.600 .000	4-4 2-2	1.000 1.000	1	0 2	1 3	2	2-0 3-0	0	2	1	13 6	6.5 6.0	13 6
All-Time Postseason Record	Perkins Young	2-2 2-1	51 34	5-14 4-12	.357 .333	1-3 0-1	.333	1-2 4-4	.500 1.000	2	4	6	2	1-0 3-0	3	2	0	12 12	6.0 6.0	7 8
	Murphy (TOT)	3-0	30	2-9	.222	2-5	.400	1-4	.250	1	3	4	1	3-0	1	2	0	7	2.3	6
	Murphy (CHI) Bass	1-0 2-1	19 23	2-8 1-5	.250 .200	2-5 0-0	.400 	0-2 2-2	.000 1.000	3	2 5	3 8	1	2-0 1-0	0 2	1	0 1	6 4	6.0 2.0	6 2
	Irvin Olajuwon	1-0 1-0	6	1-1 0-0	1.000	0-0 0-0		0-0 0-0		1 0	0	1 0	0	0-0 0-0	0	2	0	2	2.0 0.0	2
	Thomas	1-0	12	0-1	.000	0-0		0-0		1	1	2	0	3-0	0	1	0	0	0.0	0
	SKY STORM	2	400 400	47-114 60-140		11-27 15-43	.407 .349	39-51 20-25	.765 .800	19 29	37 44	56 73	27 42	29-0 44-0	13 13	28 31	12 8	144 155	72.0 77.5	84 80

#### 2010 VS. SKY (1-1)

DATE	SITE	W/L	SCORE	STORM HIGH SCORER	STORM HIGH REBOUNDER	SKY HIGH SCORER	SKY HIGH REBOUNDER
5/27	Chicago	L	75-84	Jackson 15	Jackson 11	Fowles 19	Fowles 8
7/30	Seattle	W	80-60	Cash 16	Little, Willingham 7	Fowles 13	Bass 7

#### **CURRENT STREAKS VS. SKY**

SITE	LAST WIN	SCORE	LAST LOSS	SCORE	STREAK
In Seattle	7/30/10	80-60	7/12/09	81-86	Won 1
In Chicago	9/4/08	70/62	5/27/10	75-84	Lost 1
Overall	7/30/10	80-60	5/27/10	75-84	Won 1

STORM VS.	SKY ALL-TIME			LARGEST	WINN	ING MARGIN		
YEAR	HOME	ROAD	TOTAL	Seattle:	20	7/30/10	at Seattle	80-60
2006	1-0	1-0	2-0	Chicago:	9	5/27/10	at Chicago	75-84
2007	1-0	1-0	2-0					
2008	1-0	1-0	2-0					
2009	0-1	0-1	0-2					
2010	1-0	0-1	1-1					
Totals	4-1	3-2	7-3					



#### STORM CONNECTION

Ashley Robinson was an inaugural member of the Sky in 2006.

Cathrine Kraayeveld (Lake Washington) and Courtney Vandersloot (Kentwood) are both Seattle-area natives.

Sky Head Coach Pokey Chatman coached both Sue Bird and Lauren Jackson in Russia with Sparta & K Moscow Region. Sylvia Fowles and Epiphanny Prince were both part of that team as well.

#### MATCHUP FACTS

Since the Storm won the first six meetings between the two teams,

Chicago has gone 3-1 the last two seasons.

#### **CONNECTICUT SUN**

1 Mohegan Sun Blvd., Uncasville, CT 06382 Phone: (860) 862-4000 Fax: (860) 862-4010

#### 2011 VS. SUN

All times Pacific Friday, July 1 Seattle at Connecticut 4:30 pm

Friday, August 5 Connecticut at Seattle 7:00 pm

Owner Chief Executive Officer/Governor Chief Operating Officer/Alternate Governor Alternate Governor Vice President and General Manager **Head Coach** Assistant Coach Assistant Coach Head Athletic Trainer Strength and Conditioning Coach Video Coordinator Director of Business Operations Media Relations Manager Game Operations Manager Sales Manager Account Executive Account Executive Account Executive Account Executive Account Executive Publicist Administrative Assistant Team Physician Team Physician Director of Box Office Operations Event Production Supervisor

Radio Play-by-Play

TV Play-by-Play

TV Color Analyst

The Mohegan Tribe Mitchell Etess Jeffrey Hartmann Raymond Pineault Christopher Sienko Mike Thibault Scott Hawk Bernadette Mattox Jeremy Norman Joanna Hopkins Jon Whitkin Dave Martinelli Bill Tavares Brennan Galloway Annmarie Gengo Matt Edwards Katie Berube Louis Nuzzo, Jr. Lauren Plante Ebony Belcher Jen Hildebrand Bill Tinnel Diana Heiman, MD Ammar Anbari, MD April Paris Frank Paylich Bob Heussler TBD



GENERAL INFORMATION	2010 SE	ISON	SER	IES (1-1	) SEA	TTLE ST	ORM \	/S. CON	INECT	CUT										
Conference: Eastern	PLAYER Jackson	G-GS 1-1	MIN 35	FG-FGA 11-22	PCT .500	3FG-FGA 3-7	PCT .429	FT-FTA 6-7	PCT .857	OFF 4	DEF 4	TOT 8	AST 1	PF-DQ 2-0	STL O	T0	BLK 0	PTS 31	AVG 31.0	HI 31
Arena: Mohegan Sun Arena (9,518)	Bishop	1-0	29	5-10	.500	1-5	.200	3-4	.750	2	3	5	0	5-0	2	5	0	14	14.0	14
TV:	Abrosimova	2-0	52	8-17	.471	2-7	.286	4-7	.571	0	7	7	7	3-0	2	2	1	22	11.0	19
TBD	Cash	2-2	37	6-17	.353	1-2	.500	8-8	1.000	1	3	4	2	1-0	0	1	2	21	10.5	21
Radio:	Little	2-2	34	4-9	.444	0-1	.000	4-4	1.000	0	5	5	2	3-0	0	2	1	12	6.0	10
Webcast	Willingham	2-1	28	4-6	.667	3-4	.750	0-0		6	3	9	1	4-0	1	2	0	11	5.5	8
Website:	Wright	2-2	36	4-11	.364	0-1	.000	3-4	.750	1	3	4	5	7-0	2	1	0	11	5.5	7
www.connecticutsun.com	Bird	2-2	40	3-12	.250	2-4	.500	2-2	1.000	0	4	4	9	1-0	1	2	0	10	5.0	8
	Robinson	2-0	34	4-8	.500	0-0		0-0		1	7	8	1	2-0	1	2	1	8	4.0	8
	Vesela	2-0	44	2-10	.200	1-2	.500	3-4	.750	2	1	3	2	4-0	3	5	1	8	4.0	8
	Lacey	2-0	30	1-5	.200	1-5	.200	0-0		0	2	2	5	1-0	1	2	0	3	1.5	3
	STORM	2	400	52-127	.409	14-38	.368	33-40	.825	17	42	59	35	33-0	13	27	6	151	75.5	83
	SUN	2	400	69-131	.527	12-38	.316	20-24	.833	13	51	64	48	30-0	14	25	5	170	85.0	88

TBD

DAGRE	GROUND		2010 SEAS	SON SE	RIES (	[1-1] (	CONNEC	TICU	T SUN VS	. SEAT	TLE												
Founded	d		PLAYER		G-GS	MIN	FG-FGA	PCT	3FG-FGA	PCT	FT-FTA	PCT	OFF	DEF	TOT	AST	PF-DQ	STL	TO	BLK	PTS	AVG	н
	elocated from		Charles		2-2	50	15-20	.750	0-0		7-8	.875	1	11	12	5	1-0	1	4	1	37	18.5	23
	in 2003		Montgomery		2-2	57	14-26	.538	3-9	.333	4-6	.667	1	4	5	15	3-0	1	4	0	35	17.5	22
2010 Re	ecord		Jones		2-2	57	15-20	.750	2-2	1.000	0-0		3	9	12	4	3-0	0	1	0	32	16.0	19
17-17			White		2-2	40	9-20	.450	2-8	.250	0-0		0	2		1	3-0	3	•	0	20		15
	ostseason														2				3			10.0	
DNQ			Gruda		2-0	53	5-12	.417	0-0		6-7	.857	2	9	11	3	4-0	2	5	1	16	8.0	9
All-Time 220-148	e Record		Lawson		2-2	49	5-14	.357	2-9	.222	2-2	1.000	0	4	4	9	4-0	0	1	0	14	7.0	10
			Griffin		2-2	32	2-6	.333	2-3	.667	0-0		3	5	8	5	0-0	3	2	2	6	3.0	6
All-1 ime 18-16	e Postseason I	Record	Walker		2-0	27	2-5	.400	0-0		1-1	1.000	1	5	6	3	8-0	3	2	1	5	2.5	5
10-10			Gardin		1-0	21	1-4	.250	0-3	.000	0-0		1	2	3	1	1-0	1	1	0	2	2.0	2
			Jekabsone-Zo	ogota	2-0	15	1-4	.250	1-4	.250	0-0		1	0	1	2	3-0	0	0	0	3	1.5	3
			SUN		2	400	69-131	.527	12-38	.316	20-24	.833	13	51	64	48	30-0	14	25	5	170	85.0	88
			STORM		2	400	52-127	.409	14-38	.368	33-40	.825	17	42	59	35	33-0	13	27	6	151	75.5	83
2010 V	/S. SUN (1-	1) _																					
DATE	SITE	W/L	SCORE	STOD	M HIGH :	SCUDE	, ,	TOPM	HIGH REBOL	INDED	npr	AM HIGH	SCUE	FR		DREAM	A HIGH R	FRUII	NDED				
8/05	Seattle	W	83-82	Jacks		OUUNE		lackson		MULI		aw niun rles 23	OUUN	LI		Jones !		-DUU	NDLI				
8/13	Connecticut		68-88		imova 19	n		Robinso				es 19				Gruda :							
0/13	Connecticut	L	00-00	AUTUS	iiiiuva is	3		roniliso	11 /		Juli	82 19				uruua	ฮ						
CURRE	NT STREAM	(S VS. S	SUN																				
SITE		LAST WI	IN	SCOF	RE		LAST L	.088		SCORE			STRE	AK									
In Seattle	е	8/05/10		83-82	2		6/18/0	18		67/74			Won	2									
In Conne	cticut	7/17/03		67-65	i		8/13/1	0		68-88			Loss	7									
Overall		8/05/10		83-82	2		8/13/1	0		68-88			Loss	1									
STORM	N VS.SUN A	LL-TIM	E							LARGE	ST WIN	INING	MAR	GIN									
STORM Year	M VS.SUN A	<b>LL-TIM</b> Home	E	ROAD	)		TOTAL			LARGE Seattle:	ST WIN					at Sea	ıttle		86-74				
	M VS.SUN A		E	ROAD 0-1	)					Seattle:		1	MAR 3/27/0	19			ittle inecticut		86-74 58-76				
YEAR 2000	N VS.SUN A	HOME 0-0	E	0-1	)		TOTAL 0-1			Seattle:	12	1	3/27/0	19									
YEAR 2000 2001	N VS.SUN A	HOME 0-0 1-0	E	0-1 0-0	)		TOTAL 0-1 1-0			Seattle:	12	1	3/27/0	19									
YEAR 2000 2001 2002	N VS.SUN A	HOME 0-0 1-0 1-0	E	0-1 0-0 1-0	)		TOTAL 0-1 1-0 2-0			Seattle:	12	1	3/27/0	19									
YEAR 2000 2001 2002 2003	N VS.SUN A	HOME 0-0 1-0 1-0 0-0	E	0-1 0-0 1-0 1-0	)		TOTAL 0-1 1-0 2-0 1-0			Seattle:	12	1	3/27/0	19									
YEAR 2000 2001 2002 2003 2004	N VS.SUN A	HOME 0-0 1-0 1-0 0-0	E	0-1 0-0 1-0 1-0 0-1	)		TOTAL 0-1 1-0 2-0			Seattle:	12	1	3/27/0	19									
YEAR 2000 2001 2002 2003 2004 2005	1 VS.SUN A	HOME 0-0 1-0 1-0 0-0 1-0	E	0-1 0-0 1-0 1-0 0-1 0-1			TOTAL 0-1 1-0 2-0 1-0 1-1			Seattle:	12	1	3/27/0	19									
YEAR 2000 2001 2002 2003 2004 2005 2006	A VS.SUN A	HOME 0-0 1-0 1-0 0-0 1-0 1-0	E	0-1 0-0 1-0 1-0 0-1 0-1 0-1	ו		TOTAL 0-1 1-0 2-0 1-0 1-1 1-1			Seattle:	12	1	3/27/0	19									
YEAR 2000 2001 2002 2003 2004 2005 2006 2007	N VS.SUN A	HOME 0-0 1-0 1-0 0-0 1-0 1-0 0-1	E	0-1 0-0 1-0 1-0 0-1 0-1 0-1			TOTAL 0-1 1-0 2-0 1-0 1-1 1-1 0-2			Seattle:	12	1	3/27/0	19									
YEAR 2000 2001 2002 2003 2004 2005 2006 2007 2008	A VS.SUN A	HOME 0-0 1-0 1-0 0-0 1-0 1-0 0-1 0-1	E	0-1 0-0 1-0 1-0 0-1 0-1 0-1 0-1			TOTAL 0-1 1-0 2-0 1-0 1-1 1-1 0-2 0-2 0-2			Seattle:	12	1	3/27/0	19									
YEAR 2000 2001 2002 2003 2004 2005 2006 2007 2008 2009	A VS.SUN A	HOME 0-0 1-0 1-0 0-0 1-0 1-0 1-0 0-1 0-1 1-1	E	0-1 0-0 1-0 1-0 0-1 0-1 0-1 0-1 0-1			TOTAL 0-1 1-0 2-0 1-0 1-1 1-1 0-2 0-2 1-1			Seattle:	12	1	3/27/0	19									
YEAR 2000 2001 2002 2003 2004 2005 2006 2007 2008 2009 2010	1 VS.SUN A	HOME 0-0 1-0 1-0 0-0 1-0 1-0 0-1 0-1 0-1 1-0 1-0	E	0-1 0-0 1-0 1-0 0-1 0-1 0-1 0-1 0-1			TOTAL 0-1 1-0 2-0 1-0 1-1 1-1 0-2 0-2 1-1 1-1			Seattle:	12	1	3/27/0	19									
YEAR 2000 2001 2002 2003 2004 2005 2006 2007 2008 2009	1 VS.SUN A	HOME 0-0 1-0 1-0 0-0 1-0 1-0 1-0 0-1 0-1 1-1	E	0-1 0-0 1-0 1-0 0-1 0-1 0-1 0-1 0-1	)		TOTAL 0-1 1-0 2-0 1-0 1-1 1-1 0-2 0-2 1-1			Seattle:	12	1	3/27/0	19									
YEAR 2000 2001 2002 2003 2004 2005 2006 2007 2008 2009 2010	A VS.SUN A	HOME 0-0 1-0 1-0 0-0 1-0 1-0 0-1 0-1 0-1 1-0 1-0	E	0-1 0-0 1-0 1-0 0-1 0-1 0-1 0-1 0-1	)		TOTAL 0-1 1-0 2-0 1-0 1-1 1-1 0-2 0-2 1-1 1-1			Seattle:	12	1	8/27/0	9 17		at Com							
YEAR 2000 2001 2002 2003 2004 2005 2006 2007 2008 2009 2010	A VS.SUN A	HOME 0-0 1-0 1-0 0-0 1-0 1-0 0-1 0-1 0-1 1-0 1-0	E	0-1 0-0 1-0 1-0 0-1 0-1 0-1 0-1 0-1 2-8	) / MA	тсн	TOTAL 0-1 1-0 2-0 1-0 1-1 1-1 0-2 0-2 0-2 1-1 1-1 8-11			Seattle:	12	1	8/27/0 7/20/0	9 7	I COI	at Con	necticut		58-76	rom 20	004-07	ī.	
YEAR 2000 2001 2002 2003 2004 2005 2006 2007 2008 2009 2010	I VS.SUN A	HOME 0-0 1-0 1-0 0-0 1-0 1-0 0-1 0-1 0-1 1-0 1-0		0-1 0-0 1-0 1-0 0-1 0-1 0-1 0-1 0-1 2-8	/ MA		TOTAL 0-1 1-0 2-0 1-0 1-1 1-1 0-2 0-2 1-1 1-1 1-1 8-11			Seattle:	12	1	S1 Le	9 7 ORM	<b>I COI</b>	at Con NNEC	TION	rthe	58-76 Sun fi				
YEAR 2000 2001 2002 2003 2004 2005 2006 2007 2008 2009 2010	I VS.SUN A	HOME 0-0 1-0 1-0 0-0 1-0 1-0 0-1 0-1 1-0	F/C	0-1 0-0 1-0 1-0 0-1 0-1 0-1 0-1 0-1 2-8	<b>Y MA</b>	S	TOTAL 0-1 1-0 2-0 1-0 1-1 1-1 0-2 0-2 1-1 1-1 8-11			Seattle:	12	1	8/27/0 7/20/0 S1 Le'	9 17 ORM 'coe W iha Jo	<b>I CON</b> Villingl nes pl	NNEC ham pi ayed v	TION layed fo	r the S	58-76 Sun fi	win C	ash at	the	
YEAR 2000 2001 2002 2003 2004 2005 2006 2007 2008 2009 2010	I VS.SUN A	HOME 0-0 1-0 1-0 0-0 1-0 1-0 0-1 0-1 1-0		0-1 0-0 1-0 1-0 0-1 0-1 0-1 0-1 0-1 2-8	<b>Y MA</b>	S	TOTAL 0-1 1-0 2-0 1-0 1-1 1-1 0-2 0-2 1-1 1-1 1-1 8-11			Seattle:	12	1	S1 Le As; Un	9 17 CORM Coe W ijha Jo iversii ampio	<b>1 CO</b> Villingl nes pl ty of C nship	NNEC ham pi ayed v connec s.	TION layed fo with Sue	r the S	Sun fi and S they v	Swin C von tv	ash at vo NC	the IA	
YEAR 2000 2001 2002 2003 2004 2005 2006 2007 2008 2009 2010	I VS.SUN A	HOME 0-0 1-0 1-0 0-0 1-0 1-0 0-1 0-1 1-0	F/C 6-5	0-1 0-0 1-0 1-0 0-1 0-1 0-1 0-1 0-1 2-8	<b>Y MA</b>	S	TOTAL 0-1 1-0 2-0 1-0 1-1 1-1 0-2 0-2 1-1 1-1 8-11 UP			Seattle:	12	1	S1 Le As, Un Ka	9 17 CORM Coe W iha Jo iversii ampio ra Lav	CON Villings Interpolation	NNEC ham pi ayed v connec s.	TION layed fo with Sue sticut, w	r the : Bird there	Sun fi and S they v	Swin C von tv	ash at vo NC	the IA	
YEAR 2000 2001 2002 2003 2004 2005 2006 2007 2008 2009 2010 Totals		HOME 0-0 1-0 1-0 0-0 1-0 1-0 1-0 0-1 0-1 0-1	F/C 6-5 10	0-1 0-0 1-0 1-0 0-1 0-1 0-1 0-1 0-1 2-8	Y MA PO: HT WNBA	S EXP	TOTAL 0-1 1-0 2-0 1-0 1-1 1-1 0-2 0-2 1-1 1-1 8-11 UP			Seattle: Connect	12 18	1	S1 Le As, Un Ka	9 17 CORM Coe W iha Jo iversii ampio ra Lav	CON Villings Interpolation	NNEC ham pi ayed v connec s.	TION layed fo with Sue	r the : Bird there	Sun fi and S they v	Swin C von tv	ash at vo NC	the IA	
YEAR 2000 2001 2002 2003 2004 2005 2006 2007 2008 2009 2010 Totals	A VS.SUN A	HOME 0-0 1-0 1-0 0-0 1-0 1-0 1-0 0-1 0-1 0-1	F/C 6-5 10	0-1 0-0 1-0 1-0 0-1 0-1 0-1 0-1 0-1 2-8	<b>Y MA</b>	S EXP	TOTAL 0-1 1-0 2-0 1-0 1-1 1-1 0-2 0-2 1-1 1-1 8-11 UP			Seattle: Connect	12 18	1	S1 Le As, Un Ka	9 17 CORM Coe W iha Jo iversii ampio ra Lav	CON Villings Interpolation	NNEC ham pi ayed v connec s.	TION layed fo with Sue sticut, w	r the : Bird there	Sun fi and S they v	Swin C von tv	ash at vo NC	the IA	



21	DIO HEAD-TO-HEAD STATS	
1.5	PPG	15.5
52	FG%	.487
16	3P%	.000
10	FT%	.763
3	RPG	11.7
2	APG	1.5
	SPG	
^	1100	04.0

#### MATCHUP FACTS

The Storm defeated Connecticut 2-1 in the 2004 WNBA Finals

The Storm's seven-game losing streak at Mohegan Sun Arena is the team's longest in any other WNBA arena.

#### INDIANA FEVER

125 S. Pennsylvania Street, Indianapolis, Ind. 46204

Phone: (317) 917-2500 Fax: (317) 917-2799 Ticket Information: 317-917-2500 Single Game Ticket Information: (877) WNBA-TIX www.FeverBasketball.com

#### 2011 VS. FEVER

All times Pacific Friday, June 17 Indiana at Seattle 7:00 pm

Tuesday, July 5 Seattle at Indiana 4:00 pm

#### DIRECTORY

Owner, Chairman and Chief Executive Officer, PS&E President, PS&E President, Pacers Basketball Chief Operating Officer, PS&E General Manager/Basketball Operations Chief Operating Officer & General Manager, Fever Basketball Kelly Krauskopf Senior VP/Chief Financial Officer Senior VP/Marketing **Head Coach** 

**Assistant Coaches** Athletic Trainer Strength Coach Equipment Manager Video Coordinator

NBA/WNBA Operations Coordinator Team Physician Team Orthopedists

Director of Media Relations **Public Information Assistant**  Herbert Simon Jim Morris Larry Bird Rick Fuson David Morway Kevin Bower

Larry Mago Lin Dunn Gary Kloppenburg, Stephanie White

Craig Stull Emily Novitsky Brittany Hollingsworth Hansen Wong Ashley Floyd David Harsha, M.D.

Stephen Kollias, M.D., Scott A. Lintner, M.D. Kevin Messenger

Tim Edwards

#### Conference: OFF DEF TOT AST PF-DQ STL TO BLK PTS Fastern Jackson 2-2 73 13-24 .542 5-11 .455 10 7-0 Arena: Bird 12-22 .545 7-12 .583 31 Conseco Fieldhouse (9,643) 2-2 58 .000 Little 450 0-2 6-0 FOX Sports Indiana 2-2 57 4-10 0-2 Wright Radio: Willingham 2-0 28 .500 0-2 .000 1070 The Fan 4-7 571 1-2

2010 SEASON SERIES (1-1) SEATTLE STORM VS. INDIANA

Blue (PMS 282), Red (PMS 186), Gold (PMS 116)

GENERAL INFORMATION

0-4 .000 0-0 STORM .385 400 51-115 .443 15-39 33-50 .660 25 40 65 31 41-0 17 400 55-117 .470 16-35 .457 27-39 .692 19 38 57 32 41-1 15 30 12

BACKGROUND	2010 SEASON SI	ERIES (	[1-1] I	NDIAN/	A FEVE	ER VS. SE	ATTLE													
Founded 2000	PLAYER Douglas	G-GS 2-2	MIN 68	FG-FGA 15-28	PCT .536	3FG-FGA 4-9	PCT	FT-FTA 10-12	PCT .833	OFF	DEF 6	TOT	AST	PF-DQ 3-0	STL 4	T0	BLK O	PTS 44	AVG 22.0	HI 29
2010 Record 21-13	Catchings	2-2	64	11-21	.524	2-6	.333	5-6	.833	3	8	11	8	8-1	5	2	3	29	14.5	17
2010 Postseason 1-2 (Lost to New York in	Morris Bevilaqua	1-0 2-2	19 48	5-8 4-8	.625 .500	4-5 2-5	.800 .400	0-1 1-4	.000 .250	0 3	3 6	3 9	0 3	1-0 5-0	0 2	4	0 1	14 11	5.5	14 6
Conference Semi-Finals) All-Time Record	Sutton-Brown Davenport	2-2 2-0	48 24	4-12 5-8	.333 .625	0-0 0-0		3-6 0-0	.500 	6 0	4 2	10 2	2 1	4-0 5-0	1 0	4 5	2	11 10	5.5 5.0	9 6
189-179 All-Time Postseason Record	January Hoffman	2-0 2-2	37 39	3-10 4-12	.300 .333	2-4 1-5	.500 .200	2-2 0-0	1.000	2	2	4	3 4	4-0 4-0	1 0	4 2	0 1	10 9	5.0 4.5	8 5
14-17	Moore Zellous (TOT)	2-0 2-0	24 19	2-5 2-4	.400 .500	0-0 1-1	1.000	4-4 1-2	1.000 .500	3	3	6	3	2-0 4-0	0	1	0	8	4.0 3.0	4 6
	Zellous (IND)	2-0	19	2-4	.500	1-1	1.000	1-2	.500	0	1	1	1	4-0	1	1	1	6	3.0	6
	Murphy FEVER	2-0 2	11 400	0-1 55-117	.000 .470	0-0 16-35	 .457	1-2 27-39	.500 .692	0 19	1 38	1 57	0 32	1-0 41-1	1 15	1 30	0 12	1 153	0.5 76.5	1 81
	STORM	2	400	51-115	.443	15-39	.385	33-50	.660	25	40	65	31	41-0	17	36	7	150	75.0	85

#### 2010 VS. FEVER (1-1)

DATE	SITE	W/L	SCORE	STORM HIGH SCORER	STORM HIGH REBOUNDER	DREAM HIGH SCORER	DREAM HIGH REBOUNDER
6/17	Indiana	L	65-72	Jackson 17	Jackson 9	Douglas 15	Sutton-Brown 7
6/25	Seattle	W	85-81	Jackson 28	Jackson 7	Douglas 29	Catchings 5

#### CURRENT STREAKS VS. SUN

SITE	LAST WIN	SCORE	LAST LOSS	SCORE	STREAK
In Seattle	6/25/10	85-81	7/09/06	62-74	Win 4
In Indiana	7/18/08	65-59	6/17/10	65-72	Loss 3
Overall	6/25/10	85-81	6/17/10	65-72	Win 1

STORM VS.	STORM VS.SUN ALL-TIME				T WINN	ING MARGIN		
YEAR	HOME	ROAD	TOTAL	Seattle:	27	6/10/03	at Seattle	75-51
2000	1-0	0-1	1-1	Indiana:	28	6/13/07	at Indiana	62-90
2001	0-0	1-0	1-0					
2002	1-0	0-0	1-0					
2003	1-0	0-1	1-0					
2004	1-0	1-0	2-0					
2005	1-0	0-1	1-1					
2006	0-1	0-1	0-2					
2007	1-0	0-1	1-1					
2008	1-0	1-0	2-0					
2009	1-0	0-1	1-1					
2010	1-0	0-1	0-1					
Totals	9-1	3-7	12-8					



#### STORM CONNECTION

Lin Dunn was the Storm's first head coach and led the Storm to its first playoff berth in 2002.

Shyra Ely played with the Storm from 2007-08.

#### MATCHUP FACTS

The Storm and the Fever both entered the WNBA in 2000.

The Storm's .900 winning percentage against Indiana at KeyArena is its best against any team with a minimum of five head-to-head matchups.

15.5

#### **LOS ANGELES SPARKS**

865 S. Figueroa Street, Suite 104, Los Angeles, CA 90017 P: (213) 929-1300 F: (213) 929-1325 Ticket Information: 877-44-SPARKS www.LASparks.com

#### 2011 VS. SPARKS

All times Pacific Sunday, June 19 Seattle at Los Angeles 5:30 pm

Saturday, July 9 Los Angeles at Seattle 7:00 pm

Sunday, August 28 Los Angeles at Seattle 6:00 pm

Tuesday, August 30 Seattle at Los Angeles 7:30 pm

#### DIRECTORY

Owner Owner President Vice President / General Manager Vice President, Marketing Partnerships **Head Coach** Assistant Coach Assistant Coach Equipment Manager Athletic Trainer Video Coordinator

Executive Assistant / Office Manager

Director, Communications

Coordinator, Media Relations

Kathy Goodman Mike Levy Penny Toler Diana Imhoff Jennifer Gillom Sandy Brondello Joe Bryant Thomas Archie Courtney Watson Michael McIntyre Angela Bryant Ben Alkaly Patrick Hayes



GENERAL INFORMATION	2010 SE	SON	SERI	ES (5-0	) SEA	TTLE ST	ORM \	/S. LOS	ANGE	LES										
Conference:	PLAYER	G-GS	MIN	FG-FGA	PCT	3FG-FGA	PCT	FT-FTA	PCT	OFF	DEF	TOT	AST	PF-DQ	STL	TO	BLK	PTS	AVG	HI
Western	Jackson	5-5	166	32-76	.421	8-29	.276	26-27	.963	10	32	42	5	11-0	7	9	6	98	19.6	23
Arena	Bird	5-5	173	25-56	.446	14-36	.389	5-8	.625	2	10	12	31	10-0	6	4	1	69	13.8	22
STAPLES Center (19,079)	Cash	5-5	166	23-63	.365	6-15	.400	17-20	.850	14	19	33	10	17-0	4	20	2	69	13.8	18
TV	Little	5-5	139	19-35	.543	1-2	.500	25-35	.714	9	15	24	9	18-0	14	7	3	64	12.8	22
Fox Sports Prime Ticket	Wright	5-5	147	12-40	.300	2-7	.286	12-15	.800	5	8	13	14	16-0	5	7	2	38	7.6	17
Team Mascot	Abrosimova	5-0	83	10-27	.370	4-12	.333	3-4	.750	4	8	12	5	4-0	7	3	1	27	5.4	9
Sparky	Vesela	3-0	38	5-6	.833	1-2	.500	2-2	1.000	4	5	9	4	4-0	1	1	0	13	4.3	7
Colors	Willingham	4-0	52	5-13	.385	0-2	.000	3-3	1.000	6	5	11	2	8-0	2	1	0	13	3.3	6
Purple, Yellow and Teal	Robinson	5-0	29	1-4	.250	0-0		0-0		2	7	9	2	5-0	1	2	1	2	0.4	2
	Bishop	2-0	2	0-2	.000	0-1	.000	0-0		0	0	0	0	0-0	0	0	0	0	0.0	0
	Lacey	3-0	4	0-0		0-0		0-0		0	0	0	0	0-0	0	0	0	0	0.0	0
	STORM	5	1000	132-322	.410	36-106	.340	93-114	.816	56	109	165	82	93-0	47	60	16	393	78.6	82
	SPARKS	5	1000	121-296	.409	25-74	.338	72-88	.818	38	108	146	71	91-0	22	84	12	339	67.8	75

BACKGROUND	2010 SEASON S	ERIES	(0-5)	LOS AN	GELES	SPARKS	VS. S	EATTLE												
Founded 1997	PLAYER	G-GS	MIN	FG-FGA	PCT	3FG-FGA	PCT	FT-FTA	PCT	OFF	DEF	TOT	AST	PF-DQ	STL	TO	BLK	PTS	AVG	HI
	Parker	3-3	107	18-37	.486	1-5	.200	10-13	.769	5	21	26	8	4-0	1	15	4	47	15.7	24
2010 Record 13-21	Thompson	5-5	174	26-59	.441	5-13	.385	20-24	.833	12	22	34	7	10-0	4	10	1	77	15.4	20
2010 Postseason	Milton-Jones	5-5	141	18-42	.429	5-13	.385	13-17	.765	2	15	17	12	20-0	3	21	3	54	10.8	15
0-2 (Lost to Seattle in	Toliver	5-1	131	16-42	.381	5-15	.333	8-8	1.000	4	13	17	7	12-0	3	8	0	45	9.0	18
Conference Semi-Finals)	Quinn	5-5	138	15-34	.441	4-7	.571	6-7	.857	2	7	9	7	10-0	2	3	1	40	8.0	18
All-Time Record	Wisdom-Hylton	4-0	74	12-21	.571	0-1	.000	5-5	1.000	8	9	17	1	8-0	1	5	2	29	7.3	10
279-179	Lennox	3-0	46	5-14	.357	4-10	.400	0-0		1	4	5	5	13-0	1	2	0	14	4.7	6
All-Time Postseason Record	Ferdinand-Harris	3-2	57	4-17	.235	0-3	.000	4-6	.667	1	5	6	2	6-0	1	2	0	12	4.0	8
30-23 (2001, 2002 WNBA Champions)	Penicheiro	4-4	87	6-17	.353	0-0		2-2	1.000	1	10	11	19	5-0	2	4	0	14	3.5	6
WNDA GIIAIIIPIUIIS)	Riley	4-0	36	1-13	.077	1-7	.143	4-6	.667	1	1	2	3	2-0	3	8	1	7	1.8	3
	Mokango	3-0	6	0-0		0-0		0-0		1	1	2	0	0-0	1	0	0	0	0.0	0
	Stansbury	1-0	3	0-0		0-0		0-0		0	0	0	0	1-0	0	0	0	0	0.0	0
	SPARKS	5	1000	121-296	.409	25-74	.338	72-88	.818	38	108	146	71	91-0	22	84	12	339	67.8	75
	STORM	5	1000	132-322	.410	36-106	.340	93-114	.816	56	109	165	82	93-0	47	60	16	393	78.6	82

2010 \	VS. SPARKS	S (5-0)					
DATE	SITE	W/L	SCORE	STORM HIGH SCORER	STORM HIGH REBOUNDER	SPARKS HIGH SCORER	SPARKS HIGH REBOUNDER
5/16	Seattle	W	81-67	Jackson 23	Jackson 10	Thompson 19	Parker 11
6/5	Los Angeles	W	79-75	Bird 22	Jackson 9	Parker 24	Parker 8
6/11	Seattle	W	82-60	Jackson 17	Jackson 9	Parker 13	Parker 7
7/3	Los Angeles	W	75-62	Jackson 20	Jackson, Cash 8	Toliver 18	Thompson, Wisdom-Hylton 10
8/21	Seattle	W	76-75	Little 22	Cash 7	Thompson 20	Milton-Jones 9

CURRENT STREAKS VS. SPARKS										
SITE	LAST WIN	SCORE	LAST LOSS	SCORE	STREAK					
In Seattle	7/21/10	76-75	7/30/06	70-71	Won 7					
In Los Angeles	7/3/10	75-62	8/6/09	75-79	Won 2					
Overall	7/21/10	76-75	7/28/09	71-74	Won 5					

STORM VS.	SPARKS ALL-TIME			LARGEST 1	WINN	ING MARGIN		
YEAR	номе	ROAD	TOTAL	Seattle:	36	8/6/03	at Seattle	92-56
2000	1-1	0-1	1-2	Los Angeles:	27	6/28/09	at Los Angeles	55-82
2001	0-1	0-2	0-3	•			•	
2002	1-1	1-0	2-1					
2003	1-1	1-1	2-2					
2004	1-1	0-2	1-3					
2005	1-1	1-1	2-2					
2006	1-1	1-0	2-1					
2007	2-0	2-0	4-0					
2008	1-0	0-2	1-2					
2009	2-0	0-2	2-2					
2010	3-0	2-0	5-0					
Totals	14-7	8-11	22-18					



#### STORM CONNECTION

Loree Moore attended training camp with the Storm in 2010 before suffering a knee injury.

Assistant Coach Sandy Brondello played her final season in the WNBA for the Storm in 2003.

Jenna O'Hea is a teammate of Lauren Jackson and Belinda Snell on the Australian National Team.

#### MATCHUP FACTS

The Storm swept all seven head-to-head meetings between the teams in 2010, including the playoffs, the first time that happened in WNBA history.

Previously, Los Angeles had won all four playoff series between the teams.

#### MINNESOTA LYNX

600 First Avenue North Minneapolis, MN 55403 P: (612) 673-1600 F: (612) 673-8407

Ticket Information: (612) 673-8400 www.lynxbasketball.com

#### **2011 VS. LYNX**

All times Pacific

Thursday, June 9 Minnesota at Seattle 7:00 pm

Friday, June 24 Minnesota at Seattle 7:00 pm

Saturday, July 16 Seattle at Minnesota 5:00 pm

Friday, July 29 Seattle at Minnesota 5:00 pm

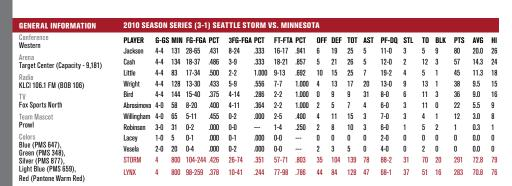
#### DIRECTORY

Chief Executive Officer President Chief Operating Officer Executive Vice President **Head Coach** Assistant Coaches

Manager of Basketball Operations and Video Head Athletic Trainer Associate Athletic Trainer and Head Strength and Conditioning Coach Vice President, Team Medical Services Orthopaedic Surgeon Public Relations Manager

Glen Taylor Rob Moor Chris Wright Conrad Smith Roger Griffith Cheryl Reeve Jim Petersen, Shelley Patterson Katie Alsdurf Chuck Barta

Keith Uzpen Dr. Sheldon Burns Dr. David Fischer Aaron Seehusen



BACKGROUND	2010 SEAS	ON SER	IES (1	-3) MINI	NESOT	A LYNX VS	S. SEA	TTLE												
Founded	PLAYER	G-GS	MIN	FG-FGA	PCT	3FG-FGA	PCT	FT-FTA	PCT	OFF	DEF	TOT	AST	PF-DQ	STL	TO	BLK	PTS	AVG	НІ
1999	Jackson	4-4	131	28-65	.431	8-24	.333	16-17	.941	6	19	25	5	11-0	3	5	9	80	20.0	26
2010 Record	Cash	4-4	134	18-37	.486	3-9	.333	18-21	.857	5	21	26	5	12-0	2	12	3	57	14.3	24
13-21	Little	4-4	83	17-34	.500	2-2	1.000	9-13	.692	10	15	25	7	19-2	4	5	1	45	11.3	18
2010 Postseason	Wright	4-4	128	13-30	.433	5-9	.556	7-7	1.000	4	13	17	20	13-0	9	13	1	38	9.5	15
DNQ	Bird	4-4	144	15-40	.375	4-14	.286	2-2	1.000	0	9	9	31	8-0	6	11	3	36	9.0	16
All-Time Record	Abrosimova	4-0	58	8-20	.400	4-11	.364	2-2	1.000	2	5	7	4	6-0	3	11	0	22	5.5	9
179-251	Willingham	4-0	65	5-11	.455	0-2	.000	2-5	.400	4	11	15	3	7-0	3	4	1	12	3.0	8
All-Time Postseason Record	Robinson	3-0	31	0-2	.000	0-0		1-4	.250	2	8	10	3	6-0	1	5	2	1	0.3	1
1-4	Lacey	1-0	5	0-1	.000	0-1	.000	0-0		0	0	0	0	2-0	0	0	0	0	0.0	0
	Vesela	2-0	20	0-4	.000	0-2	.000	0-0		2	3	5	0	4-0	0	2	0	0	0.0	0
	STORM	4	800	104-244	.426	26-74	.351	57-71	.803	35	104	139	78	88-2	31	70	20	291	72.8	79
	LANX	Δ	800	98-259	378	10-41	244	77-98	786	44	84	128	Δ7	68-1	37	51	16	283	70.8	76

2010 \	/S. LYNX (	3-1)					
DATE	SITE	W/L	SCORE	STORM HIGH SCORER	STORM HIGH REBOUNDER	LYNX HIGH SCORER	LYNX HIGH REBOUNDER
5/19	Seattle	W	79-76	Cash 24	Jackson 8	Wright 19	Anosike 10
7/17	Minnesota	W	73-71	Jackson 26	Cash 11	Brunson 19	Brunson 19
8/01	Minnesota	L	71-72	Bird 16	Robinson 7	Augustus 24	Brunson 8
8/17	Seattle	W	68-64	Jackson 24	Little 14	Whalen 20	Houston 9

CURRENT STREAKS VS. LYNX										
SITE	LAST WIN	SCORE	LAST LOSS	SCORE	STREAK					
In Seattle	8/17/10	68-64	6/15/05	81-86 (OT)	Won 8					
In Minnesota	7/17/10	73-71	8/01/10	71-72	Lost 1					
Overall	8/17/10	68-64	8/01/10	71-72	Won 1					

STORM VS.	LYNX ALL-TIME			LARGEST	LARGEST WINNING MARGIN						
YEAR	HOME	ROAD	TOTAL	Seattle:	28	6/19/09	at Seattle	90-62			
2000	1-1	1-0	2-1	Minnesota:	21	8/7/07	at Minnesota	74-95			
2001	0-1	0-2	0-3								
2002	2-0	0-1	2-1								
2003	1-1	0-2	1-3								
2004	1-0	1-1	2-1								
2005	1-1	1-1	2-2								
2006	1-0	2-0	3-0								
2007	2-0	0-2	2-2								
2008	1-0	2-0	3-0								
2009	2-0	1-1	3-1								
2010	2-0	1-1	3-1								
Totals	14-4	9-11	23-15								



#### STORM CONNECTION

Head Coach Brian Agler was the Lynx's inaugural head coach, working in Minnesota from 1999-2002.

Assistant Coach Shelley Patterson served the Storm in the same role from 2007-09.

Tai McWilliams-Franklin and Le'coe Willingham were teammates with the Connecticut Sun.

#### MATCHUP FACTS

The Storm's eight-game KeyArena winning streak over Minnesota is the longest against any WNBA foe.

The Lynx snapped the Storm's franchise-record 13-game winning streak last Aug. 1

#### **NEW YORK LIBERTY**

Offices: Madison Square Garden

Two Pennsylvania Plaza, 14th Floor, New York, NY 10121

P: (212) 564-9622 F: (212) 465-6250

Ticket Information: (212) 465-6766 www.NYLiberty.com

#### 2011 VS. LIBERTY

All times Pacific

Tuesday, August 9 Seattle at New York 5:00 pm

Saturday, August 20 New York at Seattle 7:00 pm

DIRECTORY

Executive Chairman, Madison Square Garden Jim Dolan President & CEO, Madison Square Garden President, MSG Sports Executive Vice President, Business Development

& Operations, MSG Sports Executive Vice President, Revenue Performance, MSG Sports Greg Economou Executive Vice President, MSG Sports Executive Vice President, Marketing & Sales, MSG Sports

Hank Ratner Scott O'Neil

Casey Coffman Joel Fisher **Howard Jacobs** 

BASKETBALL

Head Coach & General Manager Assistant General Manager Assistant Coaches

Head Athletic Trainer Strength and Conditioning Coach Equipment Manager Director, Player Care Team Physician

OTHER

Vice President, Marketing & Operations ent, Public Relations, MSG Sports John Whisenant Jill Culbertson

Monique Ambers, Lady Grooms

Lisa White Kevin Duffy Rob Mangan Dr. Lisa Callahan Dr. Jo Hannafin Dr. Marci Goolsby

Kristin Bernert Stacey Escudero

Vice Presiden

GENERAL INFORMATION	2010 SE	ISON	SER	IES (2-0	)) SE <i>i</i>	TTLE ST	ORM	VS. NEV	N YOR	K										
Conference:	PLAYER	G-GS	MIN	FG-FGA	PCT	3FG-FGA	PCT	FT-FTA	PCT	0FF	DEF	TOT	AST	PF-DQ	STL	TO	BLK	PTS	AVG	HI
Eastern	Jackson	1-1	37	6-15	.400	2-4	.500	6-6	1.000	3	9	12	1	4-0	1	3	0	20	20.0	20
Arena	Bird	2-2	75	13-22	.591	5-8	.625	7-7	1.000	0	4	4	13	2-0	4	6	0	38	19.0	22
Prudential Center (18,500)	Cash	2-2	67	12-26	.462	2-5	.400	10-11	.909	6	12	18	4	5-0	0	5	2	36	18.0	20
TV	Wright	2-2	64	7-15	.467	3-4	.750	6-7	.857	0	5	5	7	4-0	0	5	1	23	11.5	18
MSG Network	Little	2-2	57	5-11	.455	0-1	.000	5-6	.833	3	6	9	4	5-0	1	5	3	15	7.5	12
Team Mascot	Vesela	2-0	24	5-6	.833	3-3	1.000	2-2	1.000	2	1	3	1	0-0	0	1	0	15	7.5	10
Maddie	Willingham	2-1	39	6-10	.600	1-1	1.000	0-2	.000	3	8	11	0	3-0	0	1	1	13	6.5	13
Colors	Abrosimova	2-0	25	3-6	.500	2-3	.667	0-2	.000	2	5	7	0	4-0	0	4	0	8	4.0	8
Blue, Seafoam Green.	Robinson	2-0	13	1-2	.500	0-0		0-0		0	0	0	1	4-0	0	1	0	2	1.0	2
Orange and Black	STORM	2	400	58-113	.513	18-29	.621	36-43	.837	19	50	69	31	31-0	6	34	7	170	85.0	92
	LIBERTY	2	400	58-134	.433	12-35	.343	26-32	.813	20	29	49	29	43-1	18	21	5	154	77.0	84

Founded 1997
2010 Record 22-12
2010 Postseason 2-3 (Lost to Atlanta in Conference Finals)
All-Time Record 245-213
All-Time Postseason Record 23-27

BACKGROUND	2010 SEASON S	ERIES	(0-2)	NEW Y	DRK LI	BERTY V	S. SEA	TTLE												
Founded	PLAYER	G-GS	MIN	FG-FGA	PCT	3FG-FGA	PCT	FT-FTA	PCT	OFF	DEF	TOT	AST	PF-DQ	STL	TO	BLK	PTS	AVG	НІ
1997	Pondexter	2-2	70	15-40	.375	2-11	.182	8-9	.889	3	8	11	9	8-0	3	4	0	40	20.0	24
2010 Record	McWilliams-Frank	2-2	62	10-20	.500	0-1	.000	11-14	.786	7	7	14	1	5-0	1	3	3	31	15.5	20
22-12	Mitchell	2-2	47	7-12	.583	4-8	.500	0-1	.000	0	3	3	6	7-0	2	2	1	18	9.0	13
2010 Postseason	McCarville	2-2	56	6-14	.429	0-0		5-6	.833	6	1	7	3	11-1	4	4	0	17	8.5	9
2-3 (Lost to Atlanta	Pierson (TOT)	2-0	34	8-14	.571	0-0		0-0		0	3	3	3	4-0	0	4	0	16	8.0	10
in Conference Finals)	Pierson (NY)	2-0	34	8-14	.571	0-0		0-0		0	3	3	3	4-0	0	4	0	16	8.0	10
All-Time Record	Blue	1-0	11	2-6	.333	1-3	.333	2-2	1.000	0	0	0	0	0-0	1	0	0	7	7.0	7
245-213	Powell	2-2	53	4-14	.286	3-6	.500	0-0		3	6	9	5	4-0	2	2	1	11	5.5	9
All-Time Postseason Record	Greene	2-0	43	4-10	.400	1-4	.250	0-0		0	0	0	2	3-0	2	0	0	9	4.5	9
23-27	Spencer	2-0	11	2-2	1.000	1-1	1.000	0-0		0	1	1	0	1-0	2	0	0	5	2.5	5
	Carson	2-0	5	0-1	.000	0-1	.000	0-0		1	0	1	0	0-0	1	0	0	0	0.0	0
	Vaughn	2-0	8	0-1	.000	0-0		0-0		0	0	0	0	0-0	0	1	0	0	0.0	0
	LIBERTY	2	400	58-134	.433	12-35	.343	26-32	.813	20	29	49	29	43-1	18	21	5	154	77.0	84
	STORM	2	400	58-113	.513	18-29	.621	36-43	.837	19	50	69	31	31-0	6	34	7	170	85.0	92

2	0	10	N	S.	LI	В	E	R	т	И	[2-(	ונ	

DATE	SITE	W/L	SCORE	STORM HIGH SCORER	STORM HIGH REBOUNDER	LIBERTY HIGH SCORER	LIBERTY HIGH REBOUNDER
6/18	New York	W	92-84	Bird 22	Jackson 12	Pondexter 24	Powell 6
7/6	Seattle	W	78-70	Cash 20	Cash 11	McWilliams-Franklin 20	McWilliams-Franklin 10

CHER	ENT STR	EAKS VS.	LIRERTY
LUKK	ENI SIKI	EAK9 V9.	LIDERIY

SITE	LAST WIN	SCORE	LAST LOSS	SCORE	STREAK
In Seattle	7/6/10	78-70	6/26/04	62-67	Won 6
In New York	6/18/10	92-84	6/3/08	63-77	Won 1
Overall	7/6/10	92-84	6/3/08	63-77	Won 4

STORM VS.	LIBERTY ALL-TIME	:	
YEAR	HOME	ROAD	TOTAL
2000	0-1	0-0	0-1
2001	0-0	0-1	0-1
2002	0-1	0-1	0-2
2003	1-0	0-0	1-0
2004	0-1	1-0	1-1
2005	1-0	0-1	1-1
2006	1-0	1-0	2-0
2007	1-0	1-0	2-0
2008	1-0	0-1	1-1
2009	1-0	1-0	2-0
2010	1-0	1-0	2-0
Totals	7-3	5-4	19-7



111111	II L	ittle		

10.1	PPG	8.8
.500	FG%	.462
.348	3P%	.273
.711	FT%	.820
5.2	RPG	5.9
1.4	APG	2.2
1.6	SPG	1.4
24.6	MPG	28.4

#### STORM CONNECTION

at New York

at Seattle

91-54

55-78

LARGEST WINNING MARGIN

7/22/05

7/19/00

37

Seattle:

New York: 23

> Storm Assistant Coach Nancy Darsch was the first coach in Liberty history and led the team to the 1997 WNBA Finals.

Alex Montgomery is a native of Tacoma, Wash. and played at Lincoln HS. Leilani Mitchell is a native of Richland, Wash. and played at Kennewick HS.

Swin Cash, Katie Smith, and Plenette Pierson teamed up to win the 2006 WNBA championship with the Detroit Shock.

#### MATCHUP FACTS

The Storm has swept the season series over New York four of the last five years.

The Liberty last beat the Storm at KeyArena on May 30, 2002. The 2004 game between the teams was played at Spokane Arena.

#### PHOENIX MERCURY

201 E. Jefferson Street, Phoenix, AZ 85004 P: (602) 514-8333 F: (602) 379-7540 www.PhoenixMercury.com

#### 2011 VS. MERCURY

All times Pacific

Saturday, June 4 Phoenix at Seattle 12:00 pm

Tuesday, July 26 Seattle at Phoenix 7:00 pm

Tuesday, August 16 Seattle at Phoenix 7:00 pm

Friday, September 9 Phoenix at Seattle 7:00 pm DIRECTORY

Managing Partner Vice Chairman

President and CEO, Phoenix Suns Executive VP, Finance/Administration President and General Manager COO, Phoenix Mercury Sr. Vice President, Marketing Partnerships Vice President, Partnership Activation Head Coach

Head Coach
Assistant Coach
Director of Basketball Operations
Head Athletic Trainer
Equipment Manager
Strength and Conditioning Coach
Public/Community Relations Director
Basketball Communications Manager
Warketing Manager
Vice President, Game Entertainment
Mercury Play-by-Play
Director of Broadcasting
Mercury TV Director
Vice President, Sales
Director, Factor Experience

Robert Sarver
Sam Garvin
Jahm Najafi
Rick Welts
Jim Pitman
Ann Meyers Drysdale
Amber Cox
Lynn Agnello
Matt Wright
Scott Coleman
Corey Gaines
Julie Hairgrove
Bridget Pettis
Tamara Poole

Scott Ooleman
Corey Gaines
Julie Hairgrove
Bridget Pettis
Tamara Poole
Eric Hallman
Ben Hadley
Lesley Factor
Bret Burchard
Shayna Kuper
Kip Helt
Kevin Ray
Dan Siekmann

Hap Hopper

Jeff Lanello

Kyle Hudson



102-2

Bob Hamer Jeramie McPeek William Bolt Adam Somers Jen Irish Barry Gossage

GENERAL INFORMATION 2010 SEASON SERIES (5-0) SEATTLE STORM VS. PHOENIX Conference: PLAYER G-GS MIN FG-FGA PCT 3FG-FGA PCT FT-FTA PCT OFF DEF TOT AST PF-DQ STL TO BLK Western 5-5 156 39-87 .448 26-31 .839 23 25 48 7 14-0 22.2 33 Jackson 7-20 .350 5 2 Cash 5-5 166 25-68 .368 6-16 .375 15-20 .750 8 24 32 14 17-0 Arena US Airways Center (9,485) Wright 5-5 165 29-61 .475 4-10 .400 9-10 .900 17 24 21 14.2 20 Little 5-5 146 23-48 .479 1-3 .333 12-16 .750 12 15 27 10 13-0 11.8 16 Fox Sports Arizona 5-5 169 23-58 .397 .250 1.000 39 Rird 6-24 6-6 29 12-N Abrosimova 5-0 100 12-42 .286 .313 3-6 15 21 15 Willingham 5-0 66 10-20 .500 .000 10-14 .714 13 0-2 21 Orange, Purple, and Gray 13-14 .929 1.000 Vesela 5-0 65 1-1 1-2 10 Bishop 3-0 22 2-6 .333 1-4 .250 0-2 3 3-0 12 1-2 .500 1-2 .500 0-0 0 0 1-0 Lacev Robinson 4-0 34 2-7 .286 0-0 0-0 2 7 9 2 7-0 1100 179-413 .433 32-98 .327 82-107 .766 79 145 224 115 107-0 55 65 19 472

1100 150-357 .420 36-110 .327 92-113 .814 46 135 181 84

BACKGROUND	2010 SEASON	SERIES (	[0-5]	PHOENI	X ME	RCURY V	S. SEA	TTLE												
Founded	PLAYER	G-GS	MIN	FG-FGA	PCT	3FG-FGA	PCT	FT-FTA	PCT	OFF	DEF	TOT	AST	PF-DQ	STL	TO	BLK	PTS	AVG	НІ
1997	Taurasi	4-4	146	31-78	.397	10-34	.294	23-28	.821	0	14	14	14	15-0	4	19	2	95	23.8	44
2010 Record	Bonner	5-1	150	26-53	.491	5-12	.417	19-25	.760	11	23	34	8	8-0	0	7	9	76	15.2	24
15-19	Dupree	5-5	145	24-41	.585	0-0		10-10	1.000	8	25	33	5	12-0	3	8	2	58	11.6	18
2010 Postseason	Braxton (TOT)	3-0	53	11-21	.524	0-0		8-10	.800	5	5	10	6	9-0	1	10	2	30	10.0	15
2-2 (Lost to Seattle	Braxton (PHO)	2-0	45	9-19	.474	0-0		5-6	.833	5	5	10	6	8-0	1	7	2	23	11.5	15
in Conference Finals)	Lilley	3-0	44	8-15	.533	4-11	.364	8-9	.889	0	2	2	3	2-0	4	6	0	28	9.3	14
All-Time Record	Johnson	5-5	123	18-44	.409	6-18	.333	2-2	1.000	1	13	14	11	13-0	3	14	3	44	8.8	15
230-228	Taylor	5-5	147	12-32	.375	7-16	.438	11-14	.786	5	14	19	24	11-0	2	9	1	42	8.4	16
All-Time Postseason Record	B. Smith	2-0	34	7-7	1.000	0-0		1-1	1.000	0	6	6	1	3-0	1	1	3	15	7.5	10
19-14	T. Smith	5-5	133	9-31	.290	3-13	.231	4-4	1.000	6	20	26	1	22-2	5	5	5	25	5.0	9
	Holmes	2-0	36	1-10	.100	0-2	.000	6-8	.750	6	2	8	3	1-0	1	2	0	8	4.0	6
	Swanier	5-0	59	4-20	.200	1-4	.250	0-0		2	9	11	6	1-0	2	5	0	9	1.8	5
	Ohlde	3-0	37	1-7	.143	0-0		3-6	.500	2	2	4	2	6-0	1	3	1	5	1.7	5
	MERCURY	5	1100	150-357	.420	36-110	.327	92-113	.814	46	135	181	84	102-2	27	86	28	428	85.6	107
	STORM	5	1100	179-413	.433	32-98	.327	82-107	.766	79	145	224	115	107-0	55	65	19	472	94.4	111

2010 V	/S. MERC	URY (5-0	J)				
DATE	SITE	W/L	SCORE	STORM HIGH SCORER	STORM HIGH REBOUNDER	MERCURY HIGH SCORER	MERCURY HIGH REBOUNDER
5/22	Phoenix	W	95-89	Jackson 25	Wright 9	Bonner 24	Bonner 12
6/6	Seattle	W	97-74	Bonner, Lilley 12	Abrosimova 7	Cash, Jackson, Little 16	Smith 8
7/14	Phoenix	W	111-107	Jackson 31	Jackson 18	Taurasi 44	Dupree 14
7/27	Seattle	W	91-85	Jackson 33	Jackson 11	Taurasi 27	Taylor 7
8/20	Phoenix	W	78-73	Cash 13	Bird 7	Braxton 15	Bonner 7

CURRENT STR	EAKS VS. MERCU	RY			
SITE	LAST WIN	SCORE	LAST LOSS	SCORE	STREAK
In Seattle	7/27/10	91-85	9/10/09	84-92	Won 2
In Phoenix	8/20/10	78-73	7/1/09	81-93	Won 2
Overall	8/20/10	78-73	9/10/09	84-92	Won 5

STORM VS.	MERCURY ALL-TIN	ME .		LARGES	WINN	ING MARGIN			
YEAR	номе	ROAD	TOTAL	Seattle:	41	7/19/02	at Seattle	89-48	
2000	0-1	0-2	0-3	Phoenix:	33	6/7/00	at Phoenix	49-82	
2001	1-1	1-0	2-1						
2002	1-0	1-1	2-1						
2003	2-0	1-1	3-1						
2004	2-0	0-2	2-2						
2005	1-0	1-1	2-1						
2006	1-1	2-0	3-1						
2007	2-0	0-1	2-1						
2008	2-0	1-1	3-1						
2009	0-2	1-1	1-3						
2010	2-0	3-0	5-0						
Totals	14-5	11-10	25-15						



#### STORM CONNECTION

Ashley Robinson was drafted by the Mercury in 2004 and played in Phoenix from 2004-05.

Belinda Snell began her WNBA career with the Mercury from 2005-07, helping Phoenix to the 2007 WNBA championship.

Le'coe Willingham played for the Mercury from 2008-09, winning the 2009 WNBA championship.

Diana Taurasi played with Sue Bird and Swin Cash at the University of Connecticut, winning the 2002 NCAA Championship.

Penny Taylor joined with Lauren Jackson and Belinda Snell to win the 2006 FIBA World Championship for Australia.

Swin Cash, Katie Smith, and Kara Braxton teamed up to win the 2006 WNBA championship with the Detroit Shock.

#### MATCHUP FACTS

The Storm swept all seven head-to-head meetings between the teams in 2010, including the playoffs.

#### **SAN ANTONIO SILVER STARS**

AT&T Center One AT&T Center, San Antonio, TX 78219 P: (210) 444-5000 F: (210) 444-5003

Ticket Information: (210) 444-5000 www.SASilverStars.com

#### 2011 VS. SILVER STARS DIRECTORY

All times Pacific

Thursday, July 14 Seattle at San Antonio 6:00 pm

Saturday, July 21 San Antonio at Seattle 7:00 pm

Tuesday, August 2 San Antonio at Seattle 7:00 pm

Tuesday, August 23 San Antonio at Seattle 7:00 pm

Saturday, September 3 Seattle at San Antonio 5:00 pm

Ownership

Chairman & CEO President of Business Operations President of Sports Franchises/Spurs GM Executive Vice President of Executive Vice President of Corporate Partnership & Broadcasting
Senior Vice President of Sales & Marketing
Senior Vice President of Finance & Corporate Administration
Vice President of Sales
Vice President of Sales
Vice President of Public & Government Aff airs
Leo Gomez

Executive Director of Silver and Black Give Back & Community Service Director of Business Operations, WNBA General Manager/Head Coach Assistant Coach

Head Athletic Trainer Team Physicians

Coordinator of Video & Athletic Performance Equipment Manager Basketball Operations Manager Public Relations Manager

Spurs Sports & Entertainment Peter Holt Rick Pych R.C. Buford

Lawrence Payne

Laura Dixon

Russell J. Warren Dan Hughes Steve Shuman Vickie Johnson LaTonya Holley Richard Steffen, M.D. Paul Saenz, D.O. Timothy S. Palomera, M.D. Chrissy Stragisher Will Grove Melissa Martinez Lindsey Campbell



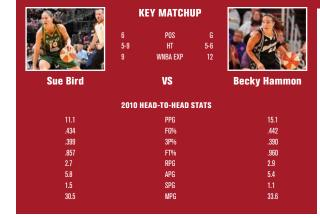
GENERAL INFORMATION	2010 SEAS	DN SI	RIES	(4-0)	SEAT	TLE STO	RM V	S. SAN I	ANTO	NIO										
Conference:	PLAYER	G-GS	MIN	FG-FG/	PCT	3FG-FG/	PCT	FT-FTA	PCT	OFF	DEF	TOT	AST	PF-DQ	STL	TO	BLK	PTS	AVG	н
Western	Jackson	4-4	121	35-62	.565	7-18	.389	21-23	.913	13	27	40	3	10-0	5	3	3	98	24.5	31
Arena:	Cash	4-4	129	24-49	.490	7-12	.583	9-10	.900	11	18	29	10	11-0	3	8	0	64	16.0	22
AT&T Center (18,797)	Bird	3-3	84	9-28	.321	5-18	.278	6-7	.857	1	4	5	13	3-0	4	6	0	29	9.7	20
Colors:	Little	4-4	90	15-29	.517	1-2	.500	5-8	.625	10	16	26	5	14-0	7	7	2	36	9.0	17
Silver and Black	Abrosimova	4-1	94	15-26	.577	1-7	.143	2-5	.400	0	9	9	7	11-0	4	2	0	33	8.3	11
	Wright	4-4	118	13-29	.448	2-8	.250	4-4	1.000	2	8	10	29	6-0	4	7	2	32	8.0	11
	Willingham	4-0	69	11-19	.579	2-7	.286	6-8	.750	5	4	9	3	11-0	1	3	1	30	7.5	11
	Vesela	4-0	39	2-5	.400	0-1	.000	0-0		0	3	3	1	3-0	3	4	1	4	1.0	4
	Bishop	3-0	12	1-5	.200	0-2	.000	0-0		0	3	3	1	4-0	0	2	0	2	0.7	2
	Lacey	3-0	23	1-6	.167	0-4	.000	0-0		1	3	4	0	8-0	0	0	0	2	0.7	2
	Robinson	4-0	22	1-3	.333	0-0		0-0		0	2	2	1	5-0	0	2	2	2	0.5	2
	STORM	4	800	127-261	1 .487	25-79	.316	53-65	.815	43	97	140	73	86-0	31	47	11	332	83.0	86
	SILVER STARS	4	800	91-228	.399	16-62	.258	65-86	.756	32	78	110	46	61-0	19	61	7	263	65.8	74

	OILVEIT OTATO 4	000	J1 220	.000	10 02	.200 00	00	.100 02	10	110	40	01	U	15 01		-	200	00.0	14	
BACKGROUND	2010 SEASON S	ERIES	(0-4)	SAN AN	ITONI	O SILVER	STAR	S VS. SE	ATTLE											
FOUNDED FOUNDED FOUNDED FOUNDED FOUNDED FOR THE PROPERTY OF T	PLAYER Holdsclaw (TOT) Holdsclaw (SA) Hammon Young Snow Hodges Riley Frazee Lawson-Wade Appel Kelly Darling Quigley (TOT)	G-GS 4-4 4-4 4-4 4-1 1-0 2-0 3-2 4-0 3-0 4-1 2-0	MIN 116 116 122 115 96 94 17 32 67 59 24 45	FG-FGA 19-43 19-43 14-33 18-40 14-33 10-26 1-3 2-9 3-16 6-10 1-4 3-8 0-3	.442 .442 .424 .450 .424 .385 .333 .222 .188 .600 .250 .375 .000	3FG-FGA 1-3 1-3 8-17 0-9 0-1 4-15 0-0 0-3 2-9 0-0 0-0 1-4 0-1	PCT .333 .333 .471 .000 .000 .267000 .222250 .000	FT-FTA 13-17 13-17 8-8 5-8 8-10 5-7 4-4 4-6 4-4 3-4 7-12 1-2 3-4	PCT .765 .765 1.000 .625 .800 .714 1.000 .667 1.000 .750 .583 .500		5 DEF 20 20 5 11 15 5 4 2 3 11 0 1 1	TOT 25 25 6 17 19 8 4 3 5 16 4 2 1	6 6 17 7 4 3 2 0 5 0 0 2	PF-DQ 5-0 5-0 9-0 9-0 8-0 3-0 3-0 3-0 5-0 4-0 5-0 7-0	2 2 4 1 2 1 1 0 4 1 1 2 0	9 9 15 5 6 6 0 1 4 2 0 8	BLK 2 2 0 0 2 0 1 0 0 2 0 0 2 0 0	52 52 44 41 36 29 6 8 12 15 9 8	AVG 13.0 13.0 11.0 10.3 9.0 7.3 6.0 4.0 4.0 3.8 3.0 2.0 1.5	HI 16 24 18 16 12 6 6 8 7 4 5
	Quigley (SA) SILVER STARS	2-0 4	12 800	0-3 91-228	.000 .399	0-1 16-62	.000 .258	3-4 65-86	.750 .756	0 32	1 78	1 110	0 46	0-0 61-0	0 19	0 61	0 7	3 263	1.5 65.8	2 7
	STORM	4	800	127-261	.487	25-79	.316	53-65	.815	43	97	140	73	86-0	31	47	11	332	83.0	86

2010 V	/S. SILVER	STARS	(4-0)				
DATE	SITE	W/L	SCORE	STORM HIGH SCORER	STORM HIGH REBOUNDER	SILVER STARS HIGH SCORER	SILVER STARS HIGH REBOUNDER
5/30	San Antonio	W	84-56	Jackson 27	Cash 8	Hodges 12	Snow 6
6/20	Seattle	W	86-61	Cash 22	Jackson 14	Holdsclaw, Hammon 12	Holdsclaw 9
6/29	Seattle	W	86-72	Jackson 31	Jackson 15	Hammon 24	Holdsclaw, Appel 6
7/20	San Antonio	W	82-74	Jackson 21	Cash, Jackson 7	Young 18	Young 7

CURRENT STRI	EAKS VS. SILVER	STARS			
SITE	LAST WIN	SCORE	LAST LOSS	SCORE	STREAK
In Seattle	6/29/10	86-72	7/29/07	88-92	Win 4
In San Antonio	7/20/10	82-74	7/28/09	71-74	Win 3
Overall	7/20/10	82-74	7/28/09	71-74	Win 6

STORM VS.	SILVER STARS ALL	-TIME		LARGEST	WINN	ING MARGIN			
YEAR	номе	ROAD	TOTAL	Seattle:	40	6/22/03	at Seattle	93-53	
2000	0-2	0-1	0-3	San Antonio:	21	7/1/00	at Seattle	60-81	
2001	0-1	2-0	2-1	oun rantomor			ut ooutilo	00 01	
2002	1-1	0-1	1-2						
2003	1-1	0-2	1-3						
2004	2-0	1-0	3-0						
2005	2-0	1-1	3-1						
2006	1-1	0-1	1-2						
2007	0-2	0-2	0-4						
2008	1-0	0-2	1-2						
2009	2-0	1-1	3-1						
2010	2-0	2-0	4-0						
Totals	12-8	7-11	19-19						



#### STORM CONNECTION

Brian Agler was an assistant to Dan Hughes in San Antonio from 2005-07.

Camille Little was drafted by the Silver Stars and played for them in 2008.

Belinda Snell played for San Antonio from 2009-10.

Tully Bevilaqua played for the Storm from 2003-04 and was a member of the 2004 championship team.

Ashley Walker was drafted by the Storm in 2008 and played one season in Seattle.

Swin Cash, Katie Smith, and Ruth Riley teamed up to win the 2003 and 2006 WNBA championships with the Detroit Shock.

#### MATCHUP FACTS

The Storm's six-game winning streak against the Silver Stars is the team's longest overall.

#### **TULSA SHOCK**

Office Address: One West Third Street, Suite 1100, Tulsa, OK, 74103 Ticket Information: (918) 599-9622 www.tulsashock.net

#### 2011 VS. SHOCK

All times Pacific Sunday, May 29

Tulsa at Seattle (Preseason) 2:00 pm Tuesday, June 21

Seattle at Tulsa 5:00 pm Saturday, July 30 Seattle at Tulsa

5:00 pm Thursday, August 11 Tulsa at Seattle 7:00 pm

Thursday, August 25 Tulsa at Seattle 7:00 pm

Friday, September 2 Seattle at Tulsa 5:00 pm

#### DIRECTORY

Ownership

General Manager/Head Coach Assistant Coach Director of Player Personnel Player Ambassador Heath Athletic Trainer/Equipment Manager Public/Community Relations Manager Ticket Operations Manager Bill Cameron David Box Steve Swetoha Nolan Richardson Wayne Stehlik Teresa Edwards Cara Phippen Stuart Nichols Pardeep Toor Chris Flores



GENERAL INFORMATION	2010 SEAS	ON SI	ERIES	S (3-1) S	EATT	LE STOR	M VS	S. TULS/	١											
Conference:	PLAYER	G-GS	MIN	FG-FGA	PCT	3FG-FGA	PCT	FT-FTA	PCT	OFF	DEF	TOT	AST	PF-DQ	STL	TO	BLK	PTS	AVG	HI
	Jackson	4-4	114	22-46	.478	5-15	.333	21-24	.875	11	20	31	5	10-0	3	9	4	70	17.5	24
Arena:	Abrosimova	4-0	108	20-38	.526	14-22	.636	5-7	.714	2	14	16	13	14-1	5	17	1	59	14.8	21
BOK Center (19,199)	Cash	4-4	99	20-36	.556	5-13	.385	7-8	.875	7	16	23	1	16-1	4	16	3	52	13.0	18
0.1	Wright	4-4	110	10-24	.417	3-7	.429	17-17	1.000	3	6	9	26	17-0	7	9	1	40	10.0	15
Colors: Black, Gold, Red	Bird	4-4	84	12-24	.500	4-9	.444	0-0		1	9	10	13	3-0	3	5	0	28	7.0	19
DIACK, UUIU, NEU	Little	4-4	99	10-28	.357	0-5	.000	7-12	.583	11	13	24	4	9-0	5	10	0	27	6.8	10
	Willingham	4-0	57	9-12	.750	3-4	.750	2-2	1.000	7	12	19	3	3-0	1	4	2	23	5.8	9
	Bishop	2-0	18	3-11	.273	2-5	.400	2-2	1.000	5	0	5	1	7-0	0	1	0	10	5.0	8
	Vesela	4-0	49	7-15	.467	0-3	.000	6-8	.750	3	13	16	4	2-0	9	3	1	20	5.0	11
	Robinson	4-0	30	5-12	.417	0-0		2-5	.400	5	6	11	0	6-0	0	4	3	12	3.0	10
	Lacey	3-0	33	0-12	.000	0-9	.000	3-3	1.000	2	5	7	3	4-0	1	4	0	3	1.0	3
	STORM	4	800	118-258	.457	36-92	.391	72-88	.818	57	114	171	73	91-2	38	86	15	344	86.0	111
	SHOCK	4	gnn	06-247	380	25_76	320	63-77	919	28	60	07	44	75-1	40	71	11	280	70.0	9/1

ı																					
	BACKGROUND	2010 SEASON SE	ERIES (	[1-3]	TULSA S	SHOCK	( VS. SEA	TTLE													
ľ	Founded 2010	PLAYER	G-GS	MIN	FG-FGA		3FG-FGA		FT-FTA		OFF	DEF	TOT	AST	PF-DQ	STL	TO	BLK	PTS	AVG	
ı		Robinson	4-4	95	19-43	.442	2-11	.182	11-11	1.000	5	9	14	2	8-0	7	13	1	51	12.8	21
ı	2010 Record	Crossley	3-0	55	13-24	.542	9-14	.643	1-2	.500	0	2	2	2	1-0	4	4	0	36	12.0	19
ı	6-28	Latta	3-3	75	10-27	.370	2-12	.167	10-11	.909	3	3	6	10	4-0	5	7	0	32	10.7	15
ı	2010 Postseason	Jackson (TOT)	4-4	107	11-23	.478	1-1	1.000	10-14	.714	2	21	23	8	9-0	5	7	1	33	8.3	11
ı	DNQ	Jackson (TUL)	4-4	107	11-23	.478	1-1	1.000	10-14	.714	2	21	23	8	9-0	5	7	1	33	8.3	11
ı	All-Time Record	Braxton	1-0	8	2-2	1.000	0-0		3-4	.750	0	0	0	0	1-0	0	3	0	7	7.0	7
ı	6-28	Holt	4-1	66	7-28	.250	4-12	.333	9-12	.750	3	5	8	3	7-0	7	4	0	27	6.8	8
ı	All-Time Postseason Record	McCants (TOT)	3-2	66	7-24	.292	2-9	.222	3-4	.750	2	7	9	4	9-0	3	2	2	19	6.3	10
ı	N/A	McCants (TUL)	2-2	46	3-16	.188	2-9	.222	1-2	.500	1	5	6	3	7-0	1	1	2	9	4.5	6
ı		Hornbuckle	2-0	32	4-10	.400	1-3	.333	1-2	.500	0	2	2	3	4-0	4	2	0	10	5.0	10
ı		Brown	4-1	75	5-20	.250	2-7	.286	6-6	1.000	1	5	6	6	6-0	4	4	0	18	4.5	7
ı		Ohlde (TOT)	6-2	121	8-23	.348	0-0		7-10	.700	6	7	13	2	17-1	4	11	3	23	3.8	8
ı		Ohlde (TUL)	3-2	83	7-16	.438	0-0		4-4	1.000	4	5	9	0	11-1	3	8	2	18	6.0	8
ı		Black	4-2	63	7-14	.500	0-0		1-2	.500	6	9	15	0	5-0	2	6	4	15	3.8	6
ı		J. Lacy	4-1	60	4-16	.250	2-7	.286	4-4	1.000	1	1	2	3	7-0	5	3	1	14	3.5	4
ı		Jones	3-0	26	3-6	.500	0-0		2-3	.667	2	2	4	2	3-0	1	4	0	8	2.7	6
		N. Lacy	1-0	8	1-2	.500	0-0		0-0		0	0	0	2	2-0	1	2	0	2	2.0	2
		SHOCK	4	800	96-247	.389	25-76	.329	63-77	.818	28	69	97	44	75-1	49	71	11	280	70.0	84
		STORM	4	800	118-258	.457	36-92	.391	72-88	.818	57	114	171	73	91-2	38	86	15	344	86.0	111
ı																					

2010	VS. SHOCI	( (3-1)					
DATE	SITE	W/L	SCORE	STORM HIGH SCORER	STORM HIGH REBOUNDER	SHOCK HIGH SCORER	SHOCK HIGH REBOUNDER
6/27	Tulsa	W	83-72	Jackson 24	Little 9	Robinson 16	Jackson 8
7/25	Seattle	W	75-59	Jackson 16	Willingham 10	Crossley 19	Robinson 6
8/03	Tulsa	L	75-84	Bird 19	Bird 7	Robinson 21	Jackson 5
8/07	Seattle	W	111-65	Abrosimova 20	Jackson 10	Latta 14	Jackson 6

CURRENT ST	REAKS VS. SHOCK					
SITE	LAST WIN	SCORE	LAST LOSS	SCORE	STREAK	
In Seattle	08/07/10	111-65	7/15/09	63-66	Won 2	
In Tulsa	06/27/10	83-72	08/03/10	75-84	Lost 1	
Overall	08/07/10	111-65	08/03/10	75-84	Won 1	

STORM VS.	SHOCK ALL-T	IME			LARGES	T WINNI	ING MARGIN			
YEAR	HOME	ROAD	TOTAL		Seattle:	46	8/07/10	at Seattle	111-65	
2000	0-1		0-1	0-2	Detroit:	27	8/9/07	at Detroit	70-97	
2001	1-0		0-0	1-0	Doctor.		0/0/01	ut Double	10 01	
2002	0-0		1-0	1-0						
2003	0-1		0-1	0-2						
2004	1-0		0-1	1-1						
2005	1-0		1-0	2-0						
2006	0-1		1-0	1-1						
2007	0-1		0-1	0-2						
2008	1-0		0-1	1-1						
2009	0-1		1-0	1-1						
2010	2-0		1-1	3-1						
Totals	6-5		5-6	11-11						

Liz Cambage



<b>医腹侧</b> 侧	
THE REAL PROPERTY.	F
100	F
	١ ١
28	

WNBA EXP

**KEY MATCHUP** 

Lauren Jackson VS

2010 HEAD-TO-HEAD STATS								
20.5	PPG	22.3*						
.462	FG%	58.9*						
.346	3P%	0.0*						
.910	FT%	72.9*						
8.3	RPG	8.2*						
1.2	APG	1.6*						
0.9	SPG	.7*						
31.0	MPG	24*						

#### STORM CONNECTION

Swin Cash began her career with the Shock in Detroit, playing with the Shock from 2002-07and winning WNBA championships in 2003 and 2006.

Katie Smith played with the Shock in Detroit from 2005-09 and won championships in 2006 and 2008.

Sheryl Swoopes played for the Storm in 2008.

Elizabeth Cambage is a teammate of Lauren Jackson, Erin Phillips and Belinda Snell on the Australian National Team.

#### MATCHUP FACTS

The Storm set a WNBA record for largest margin of victory (46 points) against Tulsa on Aug. 7, 2010.

#### **WASHINGTON MYSTICS**

601 F Street NW, Washington, DC 20004 P: (202) 628-3200 F: (202) 661-5111 Ticket Information: 1 (800) DC-H00P1 www.WashingtonMystics.com

#### 2011 VS. MYSTICS

All times Pacific Sunday, July 3 Seattle at Washington

1:00 pm

Tuesday, July 12 Washington at Seattle 12:00 pm

#### DIRECTORY

Ownership

Head Coach and General Manager Assistant Coaches

Athletic Trainer Director of Corporate and Mystics Communications Monumental Sports and Entertainment Trudi Lacey Marianne Stanley Laurie Byrd Navin Hettiarachchi Ketsia Colimon



GENERAL INFORMATION	2010 SEAS	ON S	ERIE	S (1-1) S	EATT	LE STOR	M VS	. WASH	IINGT	ON										
Conference:	PLAYER	G-GS	MIN	FG-FGA	PCT	3FG-FGA	PCT	FT-FTA	PCT	OFF	DEF	TOT	AST	PF-DQ	STL	TO	BLK	PTS	AVG	HI
	Cash	2-2	70	10-21	.476	0-3	.000	9-11	.818	1	5	6	4	7-0	0	8	0	29	14.5	15
Arena:	Bird	2-2	60	8-12	.667	6-6	1.000	6-6	1.000	0	2	2	14	2-0	2	4	1	28	14.0	16
Verizon Center (10,152)	Jackson	2-2	57	8-24	.333	2-10	.200	10-11	.909	2	7	9	5	9-0	1	4	1	28	14.0	14
Radio:	Little	2-2	40	8-13	.615	2-3	.667	2-2	1.000	3	3	6	1	8-0	2	2	0	20	10.0	11
www.WashingtonMystics.com	Wright	2-2	59	6-16	.375	2-3	.667	4-4	1.000	2	8	10	9	8-0	1	4	0	18	9.0	16
TV:	Willingham	2-0	43	5-8	.625	1-3	.333	4-5	.800	6	6	12	2	1-0	1	3	0	15	7.5	8
www.WashingtonMystics.com	Robinson	1-0	14	3-3	1.000	0-0		0-0		0	1	1	1	1-0	0	0	3	6	6.0	6
Colors:	Abrosimova	2-0	40	3-12	.250	2-5	.400	1-4	.250	2	5	7	3	5-0	2	1	0	9	4.5	6
Red, White, Navy, Silver	Bishop	1-0	1	0-0		0-0		0-0		0	0	0	0	0-0	0	0	0	0	0.0	0
	Lacey	2-0	5	0-0		0-0		0-0		0	1	1	0	1-0	1	1	0	0	0.0	0
	Vesela	2-0	11	0-0		0-0		0-0		0	1	1	0	3-0	0	2	1	0	0.0	0
	STORM	2	400	51-109	.468	15-33	.455	36-43	.837	16	39	55	39	45-0	10	32	6	153	76.5	82
	MYSTICS	2	400	54-118	.458	14-28	.500	34-40	.850	14	37	51	24	43-0	12	26	9	156	78.0	80

BACKGROUND	2010 SEASON S	ERIES	[1-1]	WASHI	IGTON	I MYSTIC	s vs.	SEATTL	.E											
Founded	PLAYER	G-GS	MIN	FG-FGA	PCT	3FG-FGA	PCT	FT-FTA	PCT	OFF	DEF	TOT	AST	PF-DQ	STL	TO	BLK	PTS	AVG	HI
1998	Currie	2-2	55	16-27	.593	7-10	.700	10-11	.909	0	7	7	3	6-0	4	6	2	49	24.5	25
2010 Record	Langhorne	2-2	72	10-18	.556	0-1	.000	9-11	.818	4	7	11	3	7-0	0	6	0	29	14.5	15
22-12	Harding	2-2	69	11-26	.423	1-2	.500	5-6	.833	0	7	7	6	5-0	3	4	0	28	14.0	15
2010 Postseason	Coleman	2-0	40	5-9	.556	4-7	.571	0-0		1	3	4	1	7-0	0	2	1	14	7.0	8
0-2 (Lost to Atlanta in	K. Smith	2-2	61	6-12	.500	2-5	.400	0-0		0	2	2	4	7-0	1	0	1	14	7.0	9
Conference Semi-Finals)	Melvin	2-1	47	4-8	.500	0-0		3-5	.600	5	5	10	3	5-0	3	2	3	11	5.5	8
All-Time Record	Sanford	2-1	34	2-8	.250	0-0		5-5	1.000	3	5	8	3	4-0	1	5	1	9	4.5	5
180-250	Ajavon	2-0	17	0-8	.000	0-3	.000	2-2	1.000	1	1	2	0	1-0	0	0	1	2	1.0	2
All-Time Postseason Record	Monroe	2-0	6	0-2	.000	0-0		0-0		0	0	0	1	1-0	0	0	0	0	0.0	0
4-13	MYSTICS	2	400	54-118	.458	14-28	.500	34-40	.850	14	37	51	24	43-0	12	26	9	156	78.0	80
	MAULTS	2	/INN	51_100	468	15,33	455	36-43	837	16	30	55	30	45_0	10	32	6	153	76.5	92

2010 VS. MYSTIC	CS (1-1)
-----------------	----------

DATE	SITE	W/L	SCORE	STORM HIGH SCORER	STORM HIGH REBOUNDER	MYSTICS HIGH SCORER	MYSTICS HIGH REBOUNDER
5/25	Seattle	W	82-76	Bird, Wright 16	Jackson 7	Currie 24	Sanford 6
8/15	Washingto	ı L	71-80	Cash 15	Abrosimova, Willingham 6	Currie 25	Langhorne 7

CURRENT STRE	CURRENT STREAKS VS. MYSTICS												
SITE	LAST WIN	SCORE	LAST LOSS	SCORE	STREAK								
In Seattle	5/25/10	82-76	7/13/05	71-78	Won 5								
In Washington	7/23/06	73-71	8/15/10	71-80	Lost 4								
Overall	5/25/10	82-76	8/15/10	71-80	Lost 1								

STORM VS.	MYSTICS ALL-TIM	E		LARGEST WINNING MARGIN							
YEAR	номе	ROAD	TOTAL	Seattle:	23	8/11/07	at Washington	91-68			
2000	0-1	0-0	0-1	Washington:	12	6/10/05	at Washington	52-64			
2001	0-1	0-1	0-2	•••uoimigtoiii		0.10.00	at Tradinington	02 01			
2002	0-0	1-0	1-0								
2003	1-0	0-0	1-0								
2004	1-0	0-1	1-1								
2005	0-1	0-1	0-2								
2006	1-0	1-0	2-0								
2007	1-0	0-1	1-1								
2008	1-0	0-1	1-1								
2009	1-0	0-1	1-1								
2010	1-0	0-1	1-1								
Totals	7-3	2-7	9-10								



Camille Little		VS	
	4	WNBA EXP	
2	6-2	HT	6-
A Company	F	POS	F/

	2010 HEAD-TO-HEAD STATS	
10.1	PPG	16.3
.500	FG%	.589
.348	3P%	.167
.711	FT%	.772
5.2	RPG	9.7
1.4	APG	1.1
1.6	SPG	0.9

**KEY MATCHUP** 



Crystal Langhorne

#### STORM CONNECTION

Storm Assistant Coach Nancy Darsch was head coach of the Mystics in 1999 and 2000.

Katie Smith and Jacinta Monroe were part of a April 2011 trade with the Mystics.

#### MATCHUP FACTS

The home team has won every game between the Storm and the Mystics the last four seasons

#### **EASTERN CONFERENCE**



#### ATLANTA DREAM

83 Walton St. Suite 500 Atlanta, GA 30303

PR Contact: Tonya Alleyne Email: tonya.alleyne@atlantadream.net 404-954-6645 (office) 404-954-6666 (office fax) 404-693-5181 (cell)

Additional PR Contact: Sprague Paynter

Email: sprague.paynter@atlantadream.net 404-954-6660 (office) 404-954-6666 (office fax) 404-561-0421 (cell)



#### CHICAGO SKY

20 W. Kinzie St. Suite 1010 Chicago, IL 60610

PR Contact: Matt Kurnik Email: mkurnik@chicagosky.net 312-994-5984 (office) 312-828-9979 (office fax) 847-338-3424 (cell)

Additional PR Contact: Michelle Henstock Email: mhenstock@chicagosky.net 312-994-5981 (office) 312-828-9979 (office fax) 606-776-1122 (cell)



#### **CONNECTICUT SUN**

1 Mohegan Sun Boulevard Uncasville, CT 06382 PR Contact: Bill Tavares Email: btavares@connecticutsun.com 860-862-4073 (office) 860-862-4010 (office fax) 860-961-0240 (cell)

Additional PR Contact: Jen Hildebrand

Email: jhildebrand@connecticutsun.com 860-862-4087 (office) 860-862-4010 (office fax) 860-961-2245 (cell)





#### **INDIANA FEVER**

One Conseco Court 125 S. Pennsylvania St. Indianapolis, IN 46204

PR Contact: Kevin Messenger

Email: kmessenger@pacers.com 317-917-2844 (office) 317-917-2799 (office fax) 317-370-3437 (cell)

Additional PR Contact: Tim Edwards

Email: tedwards@pacers.com 317-917-2853 (office) 317-917-2799 (office fax) 317-253-3446 (home)



#### **NEW YORK LIBERTY**

Two Penn Plaza - 14th Floor New York, NY 10121

PR Contact: Casey Sherman Email: casey.sherman@thegarden.com 212-465-6208 (office) 201-294-1550 (cell) 212-465-6250 (office fax) Additional PR Contact: Amy Scheer Email: amy.scheer@thegarden.com 212-465-6805 (office)



#### **WASHINGTON MYSTICS**

601 F Street NW - 3rd Floor Washington. DC, 20004

PR Contact: Ketsia Colimon Email: Kcolimon@washmystics.com 202-527-7535 (office) 571-235-6305 (cell)



#### **LOS ANGELES SPARKS**

888 S. Figueroa St. Suite 2010 Los Angeles, CA 90017

PR Contact: Alayne Ingram Email: aingram@la-sparks.com 213-929-1313 (office) 818-585-0579 (cell) 213-929-1325 (office fax)

Additional PR Contact: TBD



#### MINNESOTA LYNX

Target Center 600 First Avenue North Minneapolis, MN 55403

PR Contact: Aaron Seehusen Email: seehusen@lynxbasketball.com 612-673-1602 (office) 763-350-5550 (cell)



#### PHOENIX MERCURY

US Airways Arena 201 E. Jefferson Phoenix, AZ 85004 PR Contact: Eric Barkyoumb

Email: ebarkyoumb@phoenixmercury.com 602-514-8344 (office) 602-379-7540 (office fax) 480-209-7993 (cell)

Additional PR Contact: Lesley Factor

Email: Ifactor@phoenixmercury.com 602-514-8370 (office) 602-379-7540 (office fax) 480-225-5335 (cell)

Additional PR Contact: Matt Stone Email: mstone@phoenixmercury.com



#### SAN ANTONIO SILVER STARS

AT&T Center One AT&T Center San Antonio, TX 78219

PR Contact: Rachel Askin Email: raskin@attcenter.com 210-444-5738 (office) 210-444-5737 (office fax) TBD (cell)



#### SEATTLE STORM

3421 Thorndyke Ave. W. Seattle, WA 98119

PR Contact: Susan Reid Email: sreid@stormbasketball.com 206-272-2706 (office) 206-281-5817 (office fax) 858-864-2090 (cell)



#### **TULSA SHOCK**

Williams Center Tower One One West Third Street Suite 1100 Tulsa, OK 74103

PR Contact: Pardeep Toor

Email: ptoor@tulsashock.net TBD (office) TBD (office fax) 312-576-1120 (cell)

## **WNBA LEAGUE PR CONTACTS**

#### WNBA COMMUNICATIONS

#### **DINA SKOKOS**

Director, WNBA Marketing Communications 645 Fifth Avenue, 14th Floor New York, NY 10022

**Email:** dskokos@nba.com 212-407-8840 (office) 212-407-8044 (office fax) 917-733-8316 (cell)

#### **RON HOWARD**

Director, WNBA Communications 645 Fifth Avenue, 14th Floor New York, NY 10022

Email: rhoward@nba.com 212-407-8641 (office) 212-407-8044 (office fax) 917-574-7114 (cell)

#### **SAMANTHA TAGER**

Assistant, WNBA Basketball Communications 645 Fifth Avenue, 14th Floor New York, NY 10022

**Email:** stager@nba.com 212-407-8358 (office) 212-407-8044 (office fax) 914-882-1474 (cell)

#### **COMMUNITY RELATIONS**

#### NANCY LAROCHE

Manager, WNBA Community Relations 645 Fifth Avenue New York, NY 10022 **Email:** nlaroche@nba.com 212-407-8336 (office) 516-521-9969 (cell)

#### WNBA.COM

#### Frank Della Femina

Editor, WNBA.com 450 Harmon Meadow Boulevard Secaucus, NJ 07094

**Email:** fdellafemina@nba.com 201-974-6848 (office) 732-857-6382 (cell)



# 2010 WNBA REVIEW



## **2010 WNBA INDIVIDUAL STATISTICAL LEADERS**

## **2010 WNBA REGULAR SEASON STANDINGS**

WESTERN CO	NEERENCE							
TEAM	W	L	PCT	GB	HOME	ROAD	LAST-10	STREAK
New York	22	12	.647	-	13-4	9-8	9-1	Won 1
Washington	22	12	.647	-	13-4	9-8	8-2	Won 6
Indiana	21	13	.618	1	12-5	9-8	5-5	Lost 3
Atlanta	19	15	.559	3	10-7	9-8	4-6	Lost 2
Connecticut	17	17	.500	5	12-5	5-12	4-6	Lost 1
Chicago	14	20	.412	8	7-10	7-10	2-8	Lost 2
EASTERN CO	NFERENCE							
TEAM	W	L	PCT	GB	HOME	ROAD	LAST-10	STREAK
Seattle	28	6	.824	-	17-0	11-6	6-4	Won 3
Phoenix	15	19	.441	13	9-8	6-11	4-6	Lost 2
San Antonio	14	20	.412	14	8-9	6-11	5-5	Won 2
Los Angeles	13	21	.382	15	8-9	5-12	5-5	Lost 1
Minnesota	13	21	.382	15	7-10	6-11	5-5	Won 1
Tulsa	6	28	.176	22	4-13	2-15	2-8	Won 1

## **2010 WNBA HEAD-TO-HEAD STANDINGS**

EAST	FEDM	CUI	JEEC	EM	UE

	ATL	CHI	CT	IND	LA	MIN	NY	PHO	SA	SEΛ	TUL	WAS	w	L	PCT	GB	Last 10 Games	Streak
NY	2	4	4	2	2	1	-	1	2	0	2	2	22	12	.647	-	9-1	Won 1
WAS	3	2	2	3	1	2	3	2	1	1	2	-	22	12	.647	-	8-2	Won 6
IND	3	5	2	-	2	1	2	2	1	1	1	1	21	13	.618	1	5-5	Lost 3
ATL	-	2	3	2	2	1	2	2	2	0	2	1	19	15	559	3	4-6	Lost 2
CT	1	2	-	2	1	1	1	2	1	1	2	3	17	17	.500	5	4-6	Lost 1
CHI	3		2	0	1	1	0	1	2	1	1	2	14	20	.412	8	2-8	Lost 2

## WESTERN CONFERENCE

	ATL	СНІ	CT	IND	LA	MIN	NY	PHO	SA	SEA	TUL	WAS	w	L	PCT	GB	Last 10 Games	Streak
SEA	2	1	1	1	5	3	2	5	4		3	1	28	6	.824	-	6-4	Won 3
PHO	0	1	0	0	4	3	1		2	0	4	0	15	19	.441	13	4-6	Lost 2
SA	0	0	1	1	3	2	0	2	-	0	4	1	14	20	.412	14	5-5	Won 2
LA	0	1	1	0	-	4	0	1	1	0	4	1	13	21	.382	15	5-5	Lost 1
MIN	1	1	1	1	0	-	1	1	3	1	3	0	13	21	.382	15	5-5	Won 1
TUL	0	1	0	1	0	2	0	0	1	1	-	0	6	28	.176	22	2-8	Won 1

## **2010 WNBA ATTENDANCE**

TEAM		HOME		ROAD					
	G	ATT	AVG	G	ATT	AVG			
Atlanta Dream	17	104,469	6,145	17	137,529	8,090			
Chicago Sky	17	72,959	4,292	17	131,424	7,731			
Connecticut Sun	17	127,268	7,486	17	132,165	7,774			
Indiana Fever	17	140,504	8,265	17	132,016	7,766			
Los Angeles Sparks	17	160,951	9,468	17	140,351	8,256			
Minnesota Lynx	17	129,582	7,622	17	120,166	7,069			
New York Liberty	17	188,173	11,069	17	126,336	7,432			
Phoenix Mercury	17	152,686	8,982	17	123,143	7,244			
San Antonio Silver Stars	17	136,706	8,042	17	131,176	7,716			
Seattle Storm	17	141,472	8,322	17	135,887	7,993			
Tulsa Shock	17	81,811	4,812	17	146,110	8,595			
Washington Mystics	17	159,065	9,357	17	139,343	8,197			
Women's NBA	204	1,595,646	7,822	204	1,595,646	7,822			

	_					i
CORING AVERAGE	G	FG	FT	PTS	AVG	
aurasi, Pho.	31	212	198	702	22.6	
ondexter, N.Y.	34	254	157	729	21.4	
AcCoughtry, Atl.	34	246	191	716	21.1	
ackson, Sea.	32	220	162	656	20.5	
atchings, Ind.	34	207	157	618	18.2	
owles, Chi.	34	228	149	606	17.8	
astro Marques, Atl.	34	220	89	575	16.9	
ugustus, Min.	25	176	34	422	16.9	
hompson, L.A.	33	198	95	548	16.6	
anghorne, Was.	34	221	112	555	16.3	
aylor, Pho.	32	173	117	509	15.9	
lupree, Pho.	34	231	73	535	15.7	
harles, Ct.	34	206	116	528	15.5	
Milton-Jones, L.A.	34	193	110	522	15.4	
oung, S.A.	34	216	79	521	15.3	
lammon, S.A.	32	159	97	484	15.1	
urrie, Was.	34	146	150	479	14.1	
ash, Sea.	34	161	113	470	13.8	
louglas, Ind.	34	170	59	467	13.7	
loldsclaw, AtlS.A.	29	162	58	393	13.6	

REBOUNDS PER GAME	G	OFF	DEF	TOT	AVG
Charles, Ct.	34	129	269	398	11.7
Brunson, Min.	30	120	190	310	10.3
Fowles, Chi.	34	74	264	338	9.9
Lyttle, Atl.	32	102	214	316	9.9
Langhorne, Was.	34	98	232	330	9.7
de Souza, Atl.	34	96	187	283	8.3
Jackson, Sea.	32	89	175	264	8.3
Dupree, Pho.	34	75	182	257	7.6
Catchings, Ind.	34	57	185	242	7.1
Anosike, Min.	31	82	130	212	6.8
Black, Tul.	34	85	137	222	6.5
Thompson, L.A.	33	63	143	206	6.2
Snow, S.A.	34	52	158	210	6.2
Bonner, Pho.	32	67	129	196	6.1
Cash, Sea.	34	65	138	203	6.0
McCarville, N.Y.	34	66	134	200	5.9
McWilliams-Frank, N.Y	34	74	110	184	5.4
Holdsclaw, AtlS.A.	29	51	104	155	5.3
Young, S.A.	34	44	134	178	5.2
T. Smith, Pho.	34	33	144	177	5.2

ASSISTS PER GAME	G	AST	AVE
Penicheiro, L.A.	32	220	6.9
Bird, Sea.	33	190	5.8
Whalen, Min.	33	184	5.6
Hammon, S.A.	32	172	5.4
Taylor, Pho.	32	161	5.0
Pondexter, N.Y.	34	165	4.9
Lehning, Atl.	33	159	4.8
Taurasi, Pho.	31	146	4.7
Johnson, Pho.	34	160	4.7
Wright, Sea.	34	154	4.5
Montgomery, Ct.	34	138	4.1
Harding, Was.	34	137	4.0
Catchings, Ind.	34	135	4.0
Mitchell, N.Y.	34	130	3.8
Lawson, Ct.	34	118	3.5
Canty, Chi.	34	115	3.4
Douglas, Ind.	34	111	3.3
January, Ind.	30	94	3.1
McCoughtry, Atl.	34	105	3.1
Lawson-Wade, S.A.	33	94	2.8

FIELD GOAL PCT.	FG	FGA	PCT
Dupree, Pho.	231	348 .	664
Langhorne, Was.	221	375	.589
Fowles, Chi.	228	392	.582
Snow, S.A.	144	251	.574
de Souza, Atl.	190	333	.571
Braxton, TulPho.	146	283	.516
McWilliams-Frank, N.	140	274	.511
Taylor, Pho.	173	340	.509
Young, S.A.	216	431	.501
Little, Sea.	128	256	.500
3-PT FIELD GOAL PCT.	3FG	3FGA	PCT
Mitchell, N.Y.	72	148	.486
Catchings, Ind.	47	105	.448
Currie, Was.	37	83	.446
Taylor, Pho.	46	104	.442
Pondexter, N.Y.	64	149	.430
Crossley, Tul.	57	135	.422
Thorn, Chi.	42	100	.420
Cash, Sea.	35	86	.407
Quinn, L.A.	35	87	.402
Coleman, Was.	41	102	.402
FREE THROW PCT.	FT	FTA	PCT
Hammon, S.A.	97	101	.960
Dupree, Pho.	73	78	.936
Taurasi, Pho.	198	217	.912
Jackson, Sea.	162	178	.910
Whalen, Min.	133	148	.899
Taylor, Pho.	117	131	.893
	157	176	.892
Pondexter, N.Y.		474	.877
Pondexter, N.Y.	150	171	.011
* '	150 95	171	.872

STEALS PER GAME	li	SIL	AVG
Catchings, Ind.	34	77	2.26
Anosike, Min.	31	62	2.00
McCoughtry, Atl.	34	66	1.94
Lyttle, Atl.	32	55	1.72
Perkins, Chi.	34	56	1.65
Little, Sea.	34	55	1.62
Mitchell, N.Y.	34	55	1.62
Prince, Chi.	34	55	1.62
White, Ct.	34	54	1.59
Young, S.A.	34	54	1.59
BLOCKS PER GAME	G	BLK	AVG

DECORG I EK UMINE	u	DLIN	AVU
Fowles, Chi.	34	88	2.59
Charles, Ct.	34	57	1.68
Sutton-Brown, Ind.	34	55	1.62
Black, Tul.	34	54	1.59
Jackson, Sea.	32	38	1.19
de Souza, Atl.	34	40	1.18
Bonner, Pho.	32	37	1.16
Bales, Atl.	34	39	1.15
Anosike, Min.	31	32	1.03
Brunson, Min.	30	29	0.97

HINUTES PER GAIVIE	u	IVIIIV	AVU
ondexter, N.Y.	34	1167	34.3
anghorne, Was.	34	1158	34.1
/halen, Min.	33	1110	33.6
ammon, S.A.	32	1075	33.6
ugustus, Min.	25	832	33.3
arding, Was.	34	1130	33.2
hompson, L.A.	33	1095	33.2
uinn, L.A.	34	1104	32.5
lilton-Jones, L.A.	34	1096	32.2
aurasi, Pho.	31	998	32.2

## **2010 WNBA REVIEW**

#### **2010 WNBA TEAM STATISTICS**

			ı	FIELD GO	DALS 3-	PT. F.G.'	S F	REE THRO	OWS	REBO	OUNDS :		- MISC	ELLANE	OUS		SCORI	NG			
TEAM	G	MADE	ATT.	PCT.	MADE	ATT.	PCT.	MADE	ATT.	PCT.	OFF.	DEF.	TOT.	AST	PF	DQ	STL	TO.	BLK	PTS	AVG.
Pho.	34	1151	2432	.473	252	701	.359	638	752	.848	295	920	1215	686	679	8	237	519	148	3192	93.9
Atl.	34	1087	2449	.444	131	453	.289	598	843	.709	436	883	1319	666	709	4	304	569	141	2903	85.4
Sea.	34	992	2228	.445	246	667	.369	551	695	.793	394	840	1234	636	704	4	281	524	128	2781	81.8
Conn.	34	1008	2358	.427	213	640	.333	525	655	.802	357	883	1240	604	606	4	241	499	130	2754	81.0
N.Y.	34	1001	2212	.453	233	570	.409	458	560	.818	295	767	1062	631	645	1	278	494	100	2693	79.2
Minn.	34	944	2375	.397	169	526	.321	618	818	.756	394	803	1197	507	682	7	304	493	112	2675	78.7
Ind.	34	941	2147	.438	216	591	.365	563	720	.782	327	779	1106	567	705	4	331	551	171	2661	78.3
Tulsa	34	984	2323	.424	198	554	.357	486	684	.711	344	731	1075	567	671	5	332	616	144	2652	78.0
L.A.	34	972	2205	.441	201	597	.337	503	612	.822	260	788	1048	626	571	4	244	496	123	2648	77.9
Wash.	34	946	2098	.451	160	454	.352	563	726	.775	341	821	1162	473	682	5	277	589	79	2615	76.9
S.A.	34	972	2110	.461	195	587	.332	472	619	.763	266	757	1023	599	574	0	255	522	84	2611	76.8
Chi.	34	942	2158	.437	174	510	.341	528	709	.745	310	767	1077	581	599	1	284	497	160	2586	76.1

#### **2010 WNBA OPPONENT STATISTICS**

			FIELD G	OALS	3-PT. F.G."	S FI	REE THROW	S I	REBOUN	IDS		MISC	ELLANEO	US		SCOR	ING	-			
TEAM	MADE	ATT.	PCT.	MADE	ATT.	PCT.	MADE	ATT.	PCT.	OFF.	DEF.	TOT.	AST	PF	DQ	STL	TO	BLK	PTS	AVG.	DIFF.
Wash.	896	2101	.426	159	486	.327	540	697	.775	285	676	961	543	689	7	285	527	135	2491	73.3	+3.6
Sea.	888	2152	.413	186	556	.335	550	702	.783	308	705	1013	484	624	6	241	515	121	2512	73.9	+7.9
Ind.	885	2128	.416	181	547	.331	567	716	.792	339	783	1122	497	687	3	282	603	120	2518	74.1	+4.2
N.Y.	929	2133	.436	176	483	.364	549	696	.789	309	778	1087	486	552	1	246	530	130	2583	76.0	+3.2
Chi.	978	2202	.444	207	549	.377	448	598	.749	342	793	1135	622	640	2	257	535	120	2611	76.8	-0.7
Conn.	1017	2350	.433	193	587	.329	488	633	.771	344	866	1210	625	667	5	279	497	105	2715	79.9	+1.1
S.A.	1027	2197	.467	174	516	.337	494	636	.777	330	796	1126	604	616	2	283	489	108	2722	80.1	-3.3
L.A.	1025	2322	.441	217	621	.349	494	627	.788	357	842	1199	594	622	5	275	484	97	2761	81.2	-3.3
Minn.	998	2236	.446	217	638	.340	578	737	.784	297	891	1188	607	681	5	254	564	178	2791	82.1	-3.4
Atl.	1019	2345	.435	163	509	.320	625	823	.759	328	833	1161	630	720	3	323	578	146	2826	83.1	+2.3
Tulsa	1092	2324	.470	270	688	.392	599	759	.789	383	893	1276	722	656	5	340	602	145	3053	89.8	-11.8
Phoe.	1186	2605	.455	245	670	.366	571	769	.743	397	883	1280	729	673	3	303	445	115	3188	93.8	+0.1
AVG.'S	995	2258	.441	199	571	.349	542	699	.775	335	812	1147	595	652	4	281	531	127	2731	80.3	
Team's		11940	6850	6503	9739	7143	47	6369	32771		27095	2388	8393	4019	13758	7827	3368	1520			

## **2010 WNBA TEAM STATISTICS (PER GAME)**

		FIEL	D GOALS	3-PT. I	.G.'S	FR	EE THRO	JWS	6	KEBOUI	NDS -			MISC	ELLAI	NEOUS			
TEAM	G	MADE	ATT PCT	MADE	ATT	PCT	MADE	ATT	PCT	OFF	DEF	TOT	AST	PF	DQ	STL	TO	BLK	PTS
Atl.	34	31.97	72.03 .444	3.85	13.32	.289	17.59	24.79	.709	12.82	25.97	38.79	19.59	20.85	0.12	8.94	16.74	4.15	85.4
Chi.	34	27.71	63.47 .437	5.12	15.00	.341	15.5	3	20.85	.745	9.12	22.56	31.68	17.09	17.62	0.03	8.35	14.62	4.71 76.1
Conn.	34	29.65	69.35 .427	6.26	18.82	.333	15.44	19.26	.802	10.50	25.97	36.47	17.76	17.82	0.12	7.09	14.68	3.82	81.0
Ind.	34	27.68	63.15 .438	6.35	17.38	.365	16.56	21.18	.782	9.62	22.91	32.53	16.68	20.74	0.12	9.74	16.21	5.03	78.3
L.A.	34	28.59	64.85 .441	5.91	17.56	.337	14.79	18.00	.822	7.65	23.18	30.82	18.41	16.79	0.12	7.18	14.59	3.62	77.9
Minn.	34	27.76	69.85 .397	4.97	15.47	.321	18.18	24.06	.756	11.59	23.62	35.21	14.91	20.06	0.21	8.94	14.50	3.29	78.7
N.Y.	34	29.44	65.06 .453	6.85	16.76	.409	13.47	16.47	.818	8.68	22.56	31.24	18.56	18.97	0.03	8.18	14.53	2.94	79.2
Phoe.	34	33.85	71.53 .473	7.41	20.62	.359	18.76	22.12	.848	8.68	27.06	35.74	20.18	19.97	0.24	6.97	15.26	4.35	93.9
S.A.	34	28.59	62.06 .461	5.74	17.26	.332	13.88	18.21	.763	7.82	22.26	30.09	17.62	16.88	0.00	7.50	15.35	2.47	76.8
Sea.	34	29.18	65.53 .445	7.24	19.62	.369	16.21	20.44	.793	11.59	24.71	36.29	18.71	20.71	0.12	8.26	15.41	3.76	81.8
Tulsa	34	28.94	68.32 .424	5.82	16.29	.357	14.29	20.12	.711	10.12	21.50	31.62	16.68	19.74	0.15	9.76	18.12	4.24	78.0
Wash.	34	27.82	61.71 .451	4.71	13.35	.352	16.56	21.35	.775	10.03	24.15	34.18	13.91	20.06	0.15	8.15	17.32	2.32	76.9

## **2010 WNBA OPPONENT STATISTICS (PER GAME)**

		FIELD GO	DALS	3-РТ	. F.G.'S	FREE	THROWS	RI	BOUND	s		MIS	CELLAN	IEOUS -		-				
TEAM	G	MADE	ATT	PCT	MADE	ATT	PCT	MADE	ATT	PCT	OFF	DEF	TOT	AST	PF	DQ	STL	TO	BLK	PTS
Atl.	34	29.97	68.97	.435	4.79	14.97	.320	18.38	24.21	.759	9.65	24.50	34.15	18.53	21.18	0.09	9.50	17.00	4.29	83.1
Chi.	34	28.76	64.76	.444	6.09	16.15	.377	13.18	17.59	.749	10.06	23.32	33.38	18.29	18.82	0.06	7.56	15.74	3.53	76.8
Conn.	34	29.91	69.12	.433	5.68	17.26	.329	14.35	18.62	.771	10.12	25.47	35.59	18.38	19.62	0.15	8.21	14.62	3.09	79.9
Ind.	34	26.03	62.59	.416	5.32	16.09	.331	16.68	21.06	.792	9.97	23.03	33.00	14.62	20.21	0.09	8.29	17.74	3.53	74.1
L.A.	34	30.15	68.29	.441	6.38	18.26	.349	14.53	18.44	.788	10.50	24.76	35.26	17.47	18.29	0.15	8.09	14.24	2.85	81.2
Minn.	34	29.35	65.76	.446	6.38	18.76	.340	17.00	21.68	.784	8.74	26.21	34.94	17.85	20.03	0.15	7.47	16.59	5.24	82.1
N.Y.	34	27.32	62.74	.436	5.18	14.21	.364	16.15	20.47	.789	9.09	22.88	31.97	14.29	16.24	0.03	7.24	15.59	3.82	76.0
Phoe.	34	34.88	76.62	.455	7.21	19.71	.366	16.79	22.62	.743	11.68	25.97	37.65	21.44	19.79	0.09	8.91	13.09	3.38	93.8
S.A.	34	30.21	64.62	.467	5.12	15.18	.337	14.53	18.71	.777	9.71	23.41	33.12	17.76	18.12	0.06	8.32	14.38	3.18	80.1
Sea.	34	26.12	63.29	.413	5.47	16.35	.335	16.18	20.65	.783	9.06	20.74	29.79	14.24	18.35	0.18	7.09	15.15	3.56	73.9
Tulsa	34	32.12	68.35	.470	7.94	20.24	.392	17.62	22.32	.789	11.26	26.26	37.53	21.24	19.29	0.15	10.00	17.71	4.26	89.8
Wash.	34	26.35	61.79	.426	4.68	14.29	.327	15.88	20.50	.775	8.38	19.88	28.26	15.97	20.26	0.21	8.38	15.50	3.97	73.3
ONE TEA	M	29.26	66.41	.441	5.85	16.79	.349	15.94	20.57	.775	9.85	23.87	33.72	17.51	19.18	0.12	8.25	15.61	3.73	80.3
BOTH TE	AMS	58.53	132.82	.441	11.71	33.58	.349	31.88	41.14	.775	19.70	47.74	67.44	35.01	38.37	0.23	16.51	31.22	7.45	160.6

## **2010 WNBA TEAM STATISTICS, RANK WITHIN LEAGUE**

CATEGORY	ATL	CHI	CT	IND	LA	MIN	NY	PHO	SA	SEA	TUL	WAS
Points/game	2	12	4	7	9	6	5	1	11	3	8	10
FG pct.	6	9	10	8	7	12	3	1	2	5	11	4
FT pct.	12	10	4	6	2	9	3	1	8	5	11	7
3-pt FG pct.	12	7	9	3	8	11	1	4	10	2	5	6
Off. Reb./gm	1	8	4	7	12	2t	9t	9t	11	2t	5	6
Def. Reb./gm	2t	9t	2t	8	7	6	9t	1	11	4	12	5
Rebounds/game	1	8	2	7	11	5	10	4	12	3	9	6
Assists/game	2	8	6	9t	5	11	4	1	7	3	9t	12
Steals/game	3t	5	11	2	10	3t	7	12	9	6	1	8
Turnovers/gm	10	4	5	9	3	1	2	6	7	8	12	11
Blocks/gm	5	2	6	1	8	9	10	3	11	7	4	12
Pers.Fouls/gm	12	3	4	11	1	8t	5	7	2	10	6	8t
DQ/game	4t	2t	4t	4t	4t	11	2t	12	1	4t	9t	9t

## 2010 OPPONENT STATISTICS, RANK WITHIN LEAGUE

CATEGORY	ATL	CHI	CT	IND	LA	MIN	NY	PHO	SA	SEA	TUL	WAS
Points/game	10	5	6	3	8	9	4	12	7	2	11	1
FG pct.	5	8	4	2	7	9	6	10	11	1	12	3
FT pct.	3	2	4	12	9	8	10	1	6	7	11	5
3-pt FG pct.	1	11	3	4	8	7	9	10	6	5	12	2
Off. Reb./gm	5	8	9	7	10	2	4	12	6	3	11	1
Def. Reb./gm	7	5	9	4	8	11	3	10	6	2	12	1
Rebounds/game	7	6	10	4	9	8	3	12	5	2	11	1
Assists/game	10	8	9	3	5	7	2	12	6	1	11	4
Steals/game	11	4	6	7	5	3	2	10	8	1	12	9
Turnovers/gm	3	5	9	1	11	4	6	12	10	8	2	7
Blocks/gm	11	5t	2	5t	1	12	8	4	3	7	10	9
Pers.Fouls/gm	1	8	6	3	10	4	12	5	11	9	7	2
DQ/game	7t	10t	3t	7t	3t	3t	12	7t	10t	2	3t	1

## 2010 COMBINATION TEAM/OPPONENT STATISTICS, RANK WITHIN LEAGUE

CATEGORY	ATL	CHI	CT	IND	LA	MIN	NY	PHO	SA	SEA	TUL	WAS	
Pts/game/diff.	5	8	6	2	10	11	4	7	9	1	12	3	
Off. Řeb. Pct.	2	7	6	5	12	4	9	11	10	1	8	3	
Def. Reb. Pct.	4	10	5	8	11	3	6	7	9	2	12	1	

2010 I	MISC	ELLAI	NEOUS	TEAL	M STA	ITIST	CS							DECII	ED	DECI	IDED
	POII Per G		FIELD Percei			OVERS Game		OUND ENTAG		BEL 70 I	OW PTS.	OVER GAN		3 PT OR L		10 F OR M	
TEAM	OWN	OPP.	OWN	OPP.	OWN	OPP.	OFF.	DEF.	TOT.	OWN	OPP.	W	L	W	L	W	L
Atlanta	85.4	83.1	.444	.435	16.7	17.0	.344	.729	.536	1	3	2	0	1	3	7	7
Chicago	76.1	76.8	.437	.444	14.6	15.7	.281	.692	.486	8	8	0	3	2	3	6	6
Connecticut	81.0	79.9	.427	.433	14.7	14.6	.292	.720	.506	7	9	0	4	3	2	9	7
Indiana	78.3	74.1	.438	.416	16.2	17.7*	.295	.697	.496	8	11	2	1	3	1	9	4
Los Angeles	77.9	81.2	.441	.441	14.6	14.2	.236	.688	.462	7	3	1	0	3	4	3	9
Minnesota	78.7	82.1	.397	.446	14.5*	16.6	.307	.730	.518	7	6	3	1	2	7	4	11
New York	79.2	76.0	.453	.436	14.5	15.6	.275	.713	.494	5	7	2	1	4	2	8	3
Phoenix	93.9*	93.8	.473*	.455	15.3	13.1	.250	.699	.474	1	0	1	2	4	7	8	6
San Antonio	76.8	80.1	.461	.467	15.4	14.4	.250	.696	.473	9	3	0	0	3	1	7	11
Seattle	81.8	73.9	.445	.413*	15.4	15.1	.359*	.732	.545*	3	9	2	0	4	1	13	1
Tulsa	78.0	89.8	.424	.470	18.1	17.7	.278	.656	.467	6	1	0	1	0	1	3	21
Washington	76.9	73.3*	.451	.426	17.3	15.5	.335	.742*	.539	10	12	1	1	4	1	11	2
COMPOSIT 204 games		.3	.4	41	1	5.6	.292	.708		72	72		14		33		88

<sup>\* -</sup> League Leader

#### REBOUND PERCENTAGES

OFF. - Percentage of a given team's missed shots which that team rebounds.

DEF. - Percentage of opponents' missed shots which a given team rebounds.

TOT. - Average of offensive and defensive rebound percentages.

## **2010 WNBA REVIEW**

#### **2010 WNBA PLAYOFFS**

#### WESTERN CONFERENCE SEMIFINALS

#1 Seattle Storm def. #4 Los Angeles Sparks

Game 1, Seattle 79, Los Angeles 66

Game 2, Seattle 81, Los Angeles 66

#2 Phoenix Mercury def. #3 San Antonio Silver Stars

Game 1, Phoenix 106, San Antonio 93

Game 2. Phoenix 92. San Antonio 73

#### WESTERN CONFERENCE FINALS

#1 Seattle Storm def. #2 Phoenix Mercury

Game 1, Seattle 82, Phoenix 74

Game 2, Seattle 91, Phoenix 88

#### **EASTERN CONFERENCE SEMIFINALS**

#4 Atlanta Dream def. #1Washington Mystics

Game 1, Atlanta 95, Washington 90

Game 2, Atlanta 101, Washington 77

#2 New York Liberty def. #3Indiana Fever

Game 1, New York 85, Indiana 73 Game 2. Indiana 75. New York 67

Game 3, New York 77, Indiana 74

#### FASTERN CONFERENCE FINALS

#4 Atlanta Dream def. #2 New York Liberty

Game 1, Atlanta 81, New York 75

Game 2, Atlanta 105, New York 93

#### WNBA FINALS

#1 Seattle Storm def. #4 Atlanta Dream

Game 1, Seattle 79, Atlanta 77

Game 2, Seattle 87, Atlanta 84

Game 3, Seattle 87, Atlanta 84

#### **2010 AWARD WINNERS**

#### ALL-WNBA FIRST TEAM (SELECTED BY POSITION)

Forward/Center Lauren Jackson Seattle Storm
Forward Tamika Catchings Indiana Fever
Center Sylvia Fowles Chicago Sky
Guard Cappie Pondexter New York Liberty
Guard Diana Taurasi Phoenix Mercury

#### ALL-WNBA SECOND TEAM (SELECTED BY POSITION)

Forward Crystal Langhorne Washington Mystics
Forward Angel McCoughtry Atlanta Dream
Center Tina Charles Connecticut Sun
Guard Sue Bird Seattle Storm
Guard Katie Douglas Indiana Fever

#### WNBA Most Valuable Player presented by KIA Motors:

Lauren Jackson (Seattle Storm)

#### Kim Perrot Sportsmanship Award:

Tamika Catchings (Indiana Fever)

#### WNBA Coach of the Year:

Brian Agler (Seattle Storm)

#### WNBA Defensive Player of the Year presented by KIA Motors:

Tamika Catchings (Indiana Fever)

#### WNBA Rookie of the Year presented by adidas:

Tina Charles (Connecticut Sun)

#### WNBA Most Improved:

Leilani Mitchell (New York Liberty)

#### WNBA Sixth Woman of the Year presented by KIA Motors

DeWanna Bonner (Phoenix Mercury)

#### **Peak Performers:**

Scoring: Diana Taurasi (Phoenix Mercury) Rebounding: Tina Charles (Connecticut Sun) Assists: Ticha Penicheiro (Los Angeles Sparks)

#### ALL-DEFENSIVE FIRST TEAM (SELECTED BY POSITION)

Forward Tamika Catchings Indiana Fever
Forward Angel McGoughtry Atlanta Dream
Center Sylvia Fowles Chicago Sky
Guard Tanisha Wright Seattle Storm
Guard Cappie Pondexter New York Liberty


#### ALL-DEFENSIVE SECOND TEAM (SELECTED BY POSITION)

Lauren Jackson Seattle Storm Forward/Center Forward Rebekkah Brunson Minnesota Lvnx Forward Sancho Lyttle Atlanta Dream Washington Mystics Guard Lindsey Harding Guard Tully Bevilagua Indiana Fever Guard Katie Douglas Indiana Fever

### ALL-ROOKIE TEAM PRESENTED BY ADIDAS

Center	Tina Charles	Connecticut Sun
Guard/Forward	Monica Wright	Minnesota Lynx
Guard	Epiphanny Prince	Chicago Sky
Guard	Kalana Greene	New York Liberty
Forward	Kelsy Griffin	Connecticut Sun

# MEDIA INFORMATION



#### **GENERAL MEDIA INFORMATION**

#### **GENERAL MEDIA INFORMATION**

Welcome to the 2011 Seattle Storm season. The following media guidelines have been established to assist you in your coverage of the Storm and to provide a professional, comfortable working environment for all members of the media.

## PR HOTLINE 206-281-5847

If you have any questions or interview requests, please contact the Storm PR Hotline.

**KEYARENA** is located on the grounds of the Sattle Center. From I-5 (north or southbound) take the Mercer Street exit and follow the signs marked "Seattle Center." The arena is approximately 25 minutes north of the airport.

MEDIA ENTRANCE is located through Parking Lot 4 on the south side of KeyArena (corner of Warren Street and Thomas Street).

CREDENTIALS may be requested by calling the public relations department 24 hours prior to the game. Credentials are issued to accredited members of the media who are on assignment to cover a specific game. Please confirm your credential request prior to arriving at the game. Credentials should be used for work at all times and are non-transferable. Unauthorized use of a credential may subject the bearer to ejection from the arena and forfeiture of the credential.

**PARKING** is available on a limited basis and may be arranged by phoning the public relations department.

**TELEPHONES** are provided in the media workroom and on a limited basis at courtside. If you need a dedicated phone line, call the public relations department to make arrangements.

**SEATING** is located at courtside, on the second level of the west side of the arena and in all media sections. Please do not switch seating without approval from a member of the public relations department. Seating charts can be found at the media entrance and in the media workroom.

PHOTOGRAPHERS can find photo charts with their assigned spots at the media entrance, in the media workroom and on the basket stanchions. All lanes are assigned and photographers are asked to not switch lanes without approval from a member of the public relations department. Please be considerate of season-ticket holders seated directly behind you. For the safety of players and in accordance with league rules, photographers must remain at least four feet behind the baseline at all times. Remote cameras and tripods are not permitted. Use of a flash is prohibited. Rubber lens shades

are required on all lenses for still photographers, broadcasters, news and entertainment video and film crews.

**THE MEDIA ROOM** is located on the lower west concourse directly above the visitors' locker room. The room opens two hours prior to each game and is equipped with telephones, outlets, a fax machine, Storm game notes, league statistics and scores from other WNBA games.

LOCKER ROOMS are located on the west side at court level. In accordance with WNBA policy, locker rooms will be open for a 30 minute period ending one hour before the start of a game. Locker rooms are reopened to the media after the game no later than 10 minutes following the game's conclusion and remain open for a minimum of 30 minutes. Following the 30 minute media access period, locker rooms will be closed for a 20-30 minute period to allow players to shower and dress, and the locker rooms then may again be opened to the media.

**INTERVIEW REQUESTS** that require special accommodations should be made ahead of time by calling the PR Hotline at 206-281-5847.

**GAME NOTES AND STATISTICS** are available in the media room two hours before each game, during the game and postgame. Statistics are distributed to the media seating area after each quarter.

PRACTICE TIMES AND POLICIES may be obtained by contacting the public relations department. The Storm practice at Royal Brougham Pavilion at Seattle Pacific University located at 3414 Third Ave. W., Seattle. Media should enter through Third Ave. W. entrance designated marked the Seattle Storm logo.

**STATISTICIANS** for radio and television broadcasts may be arranged by contacting the public relations department.

**PLAYOFF INFORMATION** may differ from the regular season due to increased media coverage. Should the Storm qualify for the postseason, information regarding the playoffs may be obtained by contacting the public relations department.

## **SEATTLE-AREA MEDIA OUTLETS**

#### PRINT MEDIA

Associated Press 3131 Elliott Ave.,

Ste. 750 Seattle, WA 98121 (206) 682-1812 Sports Writer: Tim Booth
Photographer: Elaine Thompson

Seattle P-I Sports Prod 101 Elliott Ave. W. Photo Edito Seattle, WA 98119

**Seattle Times** 1120 John St. Seattle, WA 98109 Seattle, WA 98109 (206) 464-2111

(206) 448-8000

109 Co Co Ph

**The News Tribune** 1950 South State St. Tacoma, WA 98411 (253) 597-8742

**The Kitsap Sun** 545 Fifth St. Bremerton, WA 98337 (360) 792-9200

**The Olympian**P.O. Box 407
Olympia, WA 98507
(360) 754-5432

#### Radio Broadcast Media

CBS Radio || KZOK FM, KJAQ FM, KPTK AM, HD1, HD2

1000 Dexter Ave N Suite 100 Seattle, WA 98109 (206) 805-1225

**KJR Radio (950 AM)** 351 Elliott Ave. W. Ste. 300 Seattle, WA 98119 (206) 494-2000

Sports Director: Jason Pucket Producer: Joshua Sabrowsky Producer: Matt Gaschk Talent: Ian Furness Talent: Mike Gastineau Talent: Dave Grosby Talent: Mitch Levy Talent: Dave Mahler Talent: Steve Sandmeyer Talent: Elise Woodward

**KIRO Radio (97.3 FM)** 1802 Eastlake Ave. E. Seattle, WA 98102 (206) 726-7000 (20

Sports Producer: Gerald Spratt Photo Editor: Josh Trujillo

Editor: Don Shelton Asst. Editor: Bill Reader Beat Writer: Jayda Evans Columnist: Jerry Brewer Columnist: Steve Kelley Photo Editor: Kevin Fuji

Team Leader: Paul Miller Team Leader: Darrin Beene Columnist: Dave Boling Columnist: John McGrath Photo Editor: Jeremy Harrison

Edtior/Columnist: Chuck Stark Sports Writer: Annette Griffus

Editor: Jerry Wakefield Asst. Editor: Adam Thaler Columnist: Gail Wood Photo Editor: Steve Herppich

## Program Director: Carey Curelop Storm Talent: Dick Fain

Storm Talent: Adia Barnes

Program Director: Rich Moore Sports Director: Jason Puckett

Talent: Bill Swartz Program Director: Rod Arquette

#### 710 ESPN Seattle

1802 Eastlake Ave. E. Seattle, WA 98102 (206) 726-7000

E. Program Director: Rod Arquette Asst. Program Director: Owen Murphy Producer: Jessamyn McIntyre Producer: Colin Paisley Talent: Kevin Calabro Talent: Chris Cashman Talent: Shannon Drayer Talent: Brock Huard Talent: Matt Pitman

**KOMO Radio (1000 AM)** 140 4th Ave. W..

4th Floor Seattle, WA 98109 (206) 404-5666 Sports Director: Tom Glasgow Talent: Tom Hutyler Talent: Mark Aucutt

Editor: Jeremy Grater Editor: Frank Lenzi

Talent: Mike Salk

TELEVISION

**KING-TV (NBC Ch. 5)** 333 Dexter Ave. N. Seattle, WA 98109 (206) 448-3850 Director/Talent: Paul Silvi Producer: Joel Knip Producer: Chris Swanson Producer: Tony White Talent: Chris Egan Talent: Andrea Nakano

Producer/Talent:

Gaard Swanson

**KIRO-TV (CBS Ch. 7)** Seattle, WA 98121 2807 Third Ave. (206) 728-8307

KOMO-TV (ABC Ch. 4) 140 Fourth Ave. N. Seattle, WA 98109

Producer/Talent: James Sido Producer/Talent: Mike Ferreri Talent: Eric Johnson

(206) 404-4164 KCPQ-TV (Fox Ch. 13)

1813 Westlake Ave. N Seattle, WA 98109 (206) 674-1305

1813 Westlake Ave. N. Produce/Talentr: Aaron Levine

FSN Northwest

3626 156th Ave. S.E. Bellevue, WA 98006 (425) 641-0104 Coordinating Producer: Tim McQuillan Coordinating Producer: Todd Mossburg Producer: Jon Bradford Talent: Brad Adam Talent: Angie Mentink

Talent: Angie Ment Talent: Jen Mueller Assign. Editors: Editor: Pike Parker Assign. Editors: Bryon Washington

Northwest Cable News 333 Dexter Ave. North

Director/Talent: Paul Silvi Producer/Talent: Chris Egan

## **STORM RADIO BROADCAST TEAM**



# **DICK FAIN**

#### Radio Play-By-Play Announcer

Fain is entering his fourth year as the "Voice of the Storm." He worked alongside David Locke and Elise Woodward and was the sideline reporter as well as fill-in play-by-play and color analyst from 2002-2006 and was part of the broadcast team during the WNBA championship runs in 2004 and 2010.

Fain has spent 13 years at Sports Radio 950 KJR, where he has served as show host and Sports Director. He also serves as a play-by-play voice for the Seattle University men's basketball team.

Fain graduated from the University of Washington in 1996 with a degree in broadcast journalism. He attended Mount Rainier High School in Des Moines where he continues to serve as a Varsity Boys' Basketball coach.

Fain is a lifelong resident of the Seattle area. He and his wife Janna live in the Seattle suburb of Normandy Park.



## **ADIA BARNES**

#### **Radio Color Analyst**

Former Storm player Adia Barnes is in her fifth season as the color analyst for the two-time WNBA champion Seattle Storm. She has also provided color commentary for women's college basketball broadcasts on ROOT Sports (previously Fox Sports Northwest), NBA-TV, KONG, and the 2004 World Championship Games in Brazil. Barnes teamed with play-by-play voice Dick Fain in 2010 to call Seattle's second WNBA title. She has earned two pieces of hardware in her career, one as a member of the WNBA champion Seattle Storm in 2004 and the other as a broadcaster in 2010. For the past 13 years Barnes has held 29 school records and

was the first women's basketball player inducted into the University of Arizona's Hall of Fame. She finished her collegiate career as Arizona's all-time leading scorer, male or female, with 2,237 points and was drafted in 1998 by the Sacramento Monarchs. Barnes went on to play seven seasons in the WNBA, including three with Seattle. Her professional career spanned 12 seasons, including multiple stints in Europe in the Ukraine, Portugal, Israel, Russia, Turkey, and Italy.

She started the Adia Barnes Foundation in 2003, which serves to mentor and provide positive direction to Seattle-area youth. The San Diego native is active in the community and earned the 2004 WNBA Community Assist Award. She was the Director of Player and Coaching Development at Seattle Academy, a local private school, and a mentor and color analyst for Seattle University Redhawks women's basketball team. Barnes was the youngest member of the Smillow Rainier Vista Boys & Girls Club Advisory Board and a volunteer coach/mentor before being hired as an assistant women's basketball coach with the University of Washington in May 2011.

## **WNBA FACT SHEET**

League: Women's National Basketball Association League Office: 645 Fifth Ave; New York, NY 10022; (212) 688-WNBA (9622)

#### **WNBA Teams:**

#### **EASTERN CONFERENCE**

Atlanta Dream

Chicago Sky

Connecticut Sun

Indiana Fever

New York Liberty

Washington Mystics

#### **WESTERN CONFERENCE**

Los Angeles Sparks

Minnesota Lynx

Phoenix Mercury

San Antonio Silver Stars

Seattle Storm

Tulsa Shock

History: On April 24, 1996, women's basketball announced "We Got Next" as the NBA Board of Governors approved the concept of a Women's National Basketball Association (WNBA) to begin play in June 1997.

Since that day in 1996, there have been many firsts for the WNBA:

Val Ackerman -- the first president

of the WNBA

Sheryl Swoopes -- the first player signed

to the WNBA

Cynthia Cooper -- the league's first

Most Valuable Player

Houston Comets -- the first WNBA

Champions

Lisa Leslie -the first WNBA player

to dunk (7/30/02 vs. Miami)

**Lauren Jackson** – the first international player

to win MVP (2007)

Candace Parker - the first rookie to earn the

league's MVP honor (2008)

Sylvia Fowles - the first goaltending call

(6/3/2008 vs. LA)

The inaugural WNBA season tipped off on June 21, 1997, with the New York Liberty taking on the Los Angeles Sparks at the Great Western Forum in Inglewood, Calif. A crowd of 14,284 watched as Sparks guard Penny Toler scored the first basket in WNBA history. The Liberty defeated the Sparks, 67-57.

A Growing Game: The influence of the WNBA can be seen in the explosive growth of organized women's basketball over the past 14 seasons. An estimated 100 million women play basketball worldwide, and the league reflects this trend, featuring 20 international players from 13 countries and territories at the end of the 2010 season. Female AAU youth basketball participation has increased 277 percent since 1991 (from 28,840 to 108,758 players). Female high school basketball participation has increased 17 percent since 1991 (from 387,802 to 456,967 players). And female NCAA basketball participation has increased 43 percent since 1991 (from 10,551 to 15,096 players).

#### **Key Personnel:**

Laurel Richie -President

Renee Brown -Chief of Basketball

Operations and Player Relations

Christine Godleski - Chief Operating Officer

Jamin Dershowitz - General Counsel Dee Kantner -Supervisor of Officials Hilary Shaev -

Vice President, Marketing

#### **Key Players:**

Top veterans: Seimone Augustus (Lynx), Alana Beard (Mystics), Sue Bird (Storm), Swin Cash (Storm), Iziane Castro Marques (Dream), Tamika Catchings (Fever), Katie Douglas (Fever), Candice Dupree (Mercury), Sylvia Fowles (Sky), Becky Hammon (Silver Stars), Lauren Jackson (Storm), Asjha Jones (Sun), Crystal Langhorne (Mystics), Kara Lawson (Sun), Angel McCoughtry (Dream), Candace Parker (Sparks), Cappie Pondexter (Liberty), Sheryl Swoopes (Shock), Diana Taurasi (Mercury), Tina Thompson (Sparks), Lindsay Whalen (Lynx), Sophia Young (Silver Stars).

### **Rising young stars:**

Tina Charles (Sun), Epiphanny Prince (Sky), Monica Wright (Lynx), Jayne Appel (Silver Stars), Leilani Mitchell (Liberty), DeWanna Bonner (Mercury), Essence Carson (Liberty), Lindsey Harding (Dream), Renee Montgomery (Sun), Candice Wiggins (Lynx)

#### **Kev Stats:**

Ball size: 28.5" (high school and NCAA women's) 3-point line: 20'6 1/4" (International) Length of game: Four 10-minute guartersAll-Star Game: The San Antonio Silver Stars and the AT&T Center will host the 2011 WNBA All-Star Game in San Antonio on Saturday, July 23, 2011. In place of the All-Star Game last season, the league hosted a special event, "WNBA vs. USA Basketball: The Stars at the Sun" at Mohegan Sun Arena in Uncasville Conn. on July 10, 2010. The event showcased the world's best female basketball players under one roof and helped the USA

Basketball Women's National Team prepare for the upcoming FIBA World Championship that fall. The USAB squad, featuring 10 WNBA players and one collegian, defeated a team of WNBA stars 99-72. Sylvia Fowles of the Chicago Sky and playing for USAB, earned game MVP honors. University of Connecticut's Geno Auriemma coached the U.S. squad while Seattle Storm Head Coach Brian Agler led the WNBA team.

The first WNBA All-Star Game was held in New York at Madison Square Garden in 1999. The Garden also hosted the event in 2003 and in 2006. Washington's Verizon Center (2002, 2007) is the other venue to host the game multiple times. Other All-Star Games were played in Phoenix (2000), Orlando (2001) and at the Mohegan Sun Arena in Uncasville, Conn. (2009). Due to the Olympics, no All-Star Game was held in 2004 and 2008, although Radio City Music Hall in New York City was the site of an exhibition game on August 5, 2004, as the U.S. National Team, comprised mainly of WNBA greats, faced a squad of WNBA All-Stars in "WNBA vs. USA Basketball: The Game at Radio City"

Inspiring Coach: The Inspiring Coach Award is an annual honor introduced in 2007 to recognize coaches who have positively influenced athletes across numerous levels and whose achievements leave an indelible mark on sports as a whole. The University of Connecticut's Geno Auriemma earned the honor in 2010 for his profound impact on female athletes and his demonstrated commitment, passion, and dedication to work, family, and community. Previous winners include Pat Summit, Kay Yow, and Jody Conradt.

Inspiring Women: The Inspiring Woman Award is an annual honor that celebrates an individual who, on a daily basis, demonstrates her ability to inspire others through her commitment, passion and dedication to work, family, and community. Past honorees include U.S. Ambassador to the United Nations Susan Rice (2010), Emmy-award winning journalist Cokie Roberts (2009), Good Morning America's Robin Roberts (2008), Secretary of State Condoleezza Rice (2007), and the WNBA All-Decade Team (2006).

**Dawn Staley Award:** The Dawn Staley Community Leadership Award was announced in 2006 and is now presented annually to the player who best exemplifies the characteristics of a leader in the community and reflects Staley's contagious leadership, spirit, charitable efforts and love for the game.

Winners include Chamique Holdsclaw (2009), Tamika Raymond (2008), and Tamika Catchings (2007). A member of the WNBA's All-Decade Team, Staley, who retired following the 2006 season, established herself as one of the greatest ambassadors in women's basketball history, while also demonstrating outstanding leadership qualities as a coach on the collegiate level and as a philanthropist and humanitarian.

**Marketing:** The WNBA maintains marketing, promotional, and media partnerships with a variety of top companies, each with varying levels of activation and integration in league operations.

Marketing and Promotional Partners: adidas, American Express, Bacardi, BBVA, CieAura, Coca-Cola, EA, Gatorade, General Mills/Wheaties, Hayworth, HP, InterContinental Hotels Group (IHG) Hotels, Jamba Juice, NewTek, Nike, Panasonic, Pepperidge Farm, Russell Athletic, Sanofi Aventis, Sanofi Pasteur, Spalding, T-Mobile

**Media Partners:** USA Today, Parenting Group, Essence, Heart & Soul

The WNBA's marketing partners utilize the league to support women's sports and reach its strong fanbase of women, families, and young girls through advertising in WNBA nationally televised games, national promotions, player endorsements, and special events.

The WNBA has an extensive, highly integrated relationship with adidas. The sporting goods and apparel giant not only serves as the official outfitter of the WNBA – having unveiled new uniforms across the league in 2007 and again in 2011 – but also served as the presenter of the WNBA Draft since 2007. In 2008 adidas became the first-ever presenting partner of the WNBA's entire postseason, including both the playoffs and Finals.

Five WNBA teams have entered the league's Marquee Partnership program, which includes multiyear deals featuring branded sponsorship of game jerseys – the Phoenix Mercury partnering with LifeLock, the Los Angeles Sparks with Farmers Insurance Group, the Seattle Storm with Microsoft search engine Bing, the New York Liberty with Foxwoods Resort Casino, and the Washington Mystics with Inova Health System.

Attendance /TV Ratings: The WNBA concluded the 2010 regular season with its fourth consecutive year of increased attendance. Postseason attendance increased for the third consecutive year,

finishing up 36 percent over 2009.

For Games 2 and 3 of the 2010 WNBA Finals presented by adidas, average viewership on ESPN2 jumped 15 percent from 2009 and 79 percent from 2008.

The WNBA has one of the top five Facebook fanbases among sports leagues, with more than 318,000 fans (www.Facebook.com/wnba).

The WNBA's broadcast coverage in 2010 included more than 30 live national telecasts of regularseason and postseason contests on ESPN2 and ABC, and another 40-plus games on NBA TV, as well as games streamed on ESPN360.com.

The WNBA's broadcast coverage in 2011 will include 70 high-definition regular-season, playoff, and Finals games on ESPN2, ABC and NBA TV. In addition, all WNBA games are available online via WNBA LiveAccess unless: (a) They are televised on ABC or ESPN2 – in which case they stream live on ESPN3.com and are later archived to WNBA.com, or (b) They are televised at the same time a game is televised on ABC or ESPN2 – in which case they stream live on ESPN3.com and are later archived to WNBA.com.

In July 2007, the WNBA signed a new, eight-year TV deal with ESPN that tipped off in 2009 and runs through 2016, the WNBA's 20th season. The agreement, which calls for ABC, ESPN, and ESPN2 to telecast WNBA games, includes rights fees, a first for any women's pro team sports league in the U.S.

Global Reach: Now in its second decade, the WNBA has a wide impact on overseas markets. In 2010, for the fourth straight year, WNBA games and programming reached a record 203 countries in 32 languages, surpassing the previous total of 198 countries. In addition, for the fifth consecutive year, fans around the globe are able to view WNBA action via live Webcasts on WNBA.com.

At the conclusion of the 2010 regular season, WNBA rosters featured 20 international players from 13 countries and territories. Among the league's international contingent were the league's MVP, Seattle Storm forward/center Lauren Jackson (Australia), the Indiana Fever's Tammy Sutton-Brown (Canada), the San Antonio Silver Stars' Sophia Young (St. Vincent), and the Los Angeles Sparks' Ticha Penicheiro (Portugal). They will be joined in 2011 by Tulsa's Elizabeth Cambage (Australia), whom the Shock selected with the No. 2 overall pick in the 2011 Draft.

**WNBA Draft:** The 2011 WNBA Draft presented by adidas took place on April 11 at ESPN headquarters in Bristol, Conn. It marked the first professional sports league draft held on the ESPN

campus. The Minnesota Lynx selected University of Connecticut's Maya Moore as the top overall pick. The Tulsa Shock selected Elizabeth Cambage second, the Chicago Sky tabbed Courtney Vandersloot third, the Lynx chose Amber Harris fourth, and the Los Angeles Sparks took Jantel Lavender fifth to round out the first five selections.

**Ownership:** Six WNBA teams now fall under the independent ownership model: the Atlanta Dream, Chicago Sky, Connecticut Sun, Los Angeles Sparks, Seattle Storm, and Tulsa Shock.

With the announcement on Oct. 20, 2009 that the Detroit Shock would relocate to Tulsa. Okla.. Tulsa Pro Hoops L.L.C. began play in 2010, Force 10 Hoops, L.L.C., the entity owned by Seattle businesswomen and civic leaders Anne Levinson, Ginny Gilder, Lisa Brummel, and Dawn Trudeau, purchased the Seattle Storm on Feb. 28, 2008. In October, 2009, Kathy Betty purchased the Atlanta Dream. In addition, the Los Angeles Sparks opened the 2007 season with new ownership after Kathy Goodman and Carla Christofferson, two long-time season ticket holders, bought the Sparks on Dec. 7, 2006. They joined Michael Alter's Chicago Sky, and the Mohegan Tribe's Connecticut Sun as independently owned WNBA franchises.

Entering the 2011 season, 10 women serve as owners of WNBA teams: Dr. Sheila Johnson (Washington Mystics); Kathy Goodman and Carla Christofferson (Los Angeles Sparks); Kathy Betty, Mary Brock, and Kelly Loeffler (Atlanta); and Dawn Trudeau, Ginny Gilder, and Lisa Brummel (Seattle Storm). A 10th, musical artist Michelle Williams, formerly of "Destiny's Child," is a minority owner of the Chicago Sky.

Dr. Sheila Johnson, a co-founder of Black Entertainment Television, became the WNBA's first African-American female owner on May 24, 2005 when she joined Ted Leonsis' Lincoln Holdings LLC, which in turn purchased the Washington Mystics from Washington Wizards' owner Abe Pollin.

**Key Highlights:** In 2010, Tina Thompson of the Los Angeles Sparks became the all-time scoring leader with 6,413 points, surpassing her former teammate, Lisa Leslie (6,263) who retired following the 2009 season.

Tina Charles won the 2010 WNBA Rookie of the Year award after averaging 15.5 ppg, 11.7 rpg, and 1.7 bpg, while also setting league records for most total rebounds (398) and doubles-doubles (22) in a single season.

Lauren Jackson won the 2010 WNBA MVP presented by Kia Motors award and also took

home 2010 WNBA Finals MVP honors. Lisa Leslie of the Los Angeles Sparks became the first – and only – WNBA player to capture the regular-season, All-Star, and Finals MVP awards during the same season (2001).

Jackson also became the third player to earn WNBA MVP honors three times (2003, 2007, 2010), joining the Sparks' Lisa Leslie (2001, 2004, 2006) and the Houston Comets' Sheryl Swoopes (2000, 2002, 2005). Houston's Cynthia Cooper earned the award twice (1997, 1998). The others to capture MVP honors are the Sacramento Monarchs' Yolanda Griffith (1999), the Sparks' Candace Parker (2008, when she became the first rookie in league history to earn the award), and the Phoenix Mercury's Diana Taurasi (2009).

Candace Parker became the first WNBA player to win Rookie of the Year and Most Valuable Player in the same season (2008). The first selection in the 2008 WNBA Draft, she earned both honors after leading the league in double-doubles and rebounds per game, while also ranking second in blocks per game and fourth in points per game.

Lauren Jackson became the WNBA's youngest (26 years, 77 days) and fastest (209 games) to score her 4,000th career point on July 27, 2007. Diana Taurasi subsequently surpassed Jackson as the fastest to 4,000 points in terms of fewest games played when she reached the milestone on July 27, 2009 in just 197 games.

Taurasi rewrote the WNBA scoring records in 2006 when she led the league with 25.3 points per contest, became the first WNBA player to top 800 points in a single season (860), and the single-season mark for three-point field-goals (121) and the single-game mark for points (47, a number later equaled by the Storm's Lauren Jackson in 2007).

Sheryl Swoopes, who earned MVP and Defensive Player of the Year honors in 2000 and 2002, made WNBA history with the league's first triple-double (14 points, 15 rebounds, 10 assists) vs. the Detroit Shock on July 27, 1999.

Lisa Leslie became the first player to dunk in a WNBA game when she did so on July 30, 2002 vs. the Miami Sol. Candace Parker, also of the Sparks, was the second, throwing down a dunk vs. the Indiana Fever on June 22, 2008.

**WNBA Cares:** Through the WNBA Cares initiative, the league is deeply committed to creating programs that improve the quality of life for all people, with a special emphasis on promoting a

healthy lifestyle and positive body image, breast health awareness, youth and family development, and education. WNBA teams and players donate countless dollars and hours each year through league programs including Breast Health Awareness, WNBA Green Week, Go Red For Women, WNBA Fit, and Read to Achieve.

#### WNBA TIMELINE

**April 24, 1996** Women's basketball announces "We Got Next" as the NBA Board of Governors approves the concept of a WNBA.

**August 7, 1996** Val Ackerman is named first president of the WNBA.

**October 23, 1996** Houston Comets forward Sheryl Swoopes becomes the first player signed by the WNBA.

**October 30, 1996** WNBA announces eight teams to compete in the inaugural season – Charlotte, Cleveland, Houston, Los Angeles, New York, Phoenix, Sacramento and Utah.

**January 22, 1997** The league's first 16 players are allocated to teams, an elite group comprised of Olympians and collegiate stars.

**April 19, 1997** WNBA and Spalding introduce the league's official orange-and-oatmeal game ball during WNBA Pre-Draft Camp at Disney's Wide World of Sports complex in Orlando.

**April 28, 1997** Tina Thompson is the first No. 1 draft pick, selected by the Houston Comets in the inaugural WNBA Draft.

**June 21, 1997** The New York Liberty and the Los Angeles Sparks tip-off the first WNBA game at the Great Western Forum in Los Angeles. Sparks guard Penny Toler scores the league's first basket at 19:01. New York wins 67-57.

**June 23, 1997** Utah Starzz becomes first team to pass the 100-point mark in a 102-89 victory over the Los Angeles Sparks.

**July 2, 1997** New York Liberty center Rebecca Lobo wins her 100th consecutive personal victory when the Liberty defeat the Houston Comets 70-67. Winning streak comprises Lobo's 35-0 senior season at the University of Connecticut, 60-0 as member of U.S. Olympic Team and 5-0 as a member of the Liberty. The streak ends at 102.

**August 30, 1997** The Houston Comets become the first WNBA Champions, employing the unstoppable Cynthia Cooper and a suffocat-

ing defense for a 65-51 victory over the New York Liberty at The Summit.

**October 1, 1997** The WNBA announces that franchises in Detroit and Washington will join the fold as expansion teams for the 1998 season.

**April 22, 1998** The league announces the addition of expansion teams in Orlando and Minnesota for the 1999 season, bringing the total number of teams to 12.

**June 19, 1998** Los Angeles Sparks center Lisa Leslie sets a WNBA record by pulling down 21 rebounds in the Sparks' victory over the New York Liberty.

**June 21, 1998** Lisa Leslie notches her seventhstraight double-double, setting a WNBA record.

**July 18, 1998** Houston's Cynthia Cooper becomes the first player to reach 1,000 points during Comets' 75-44 rout of the Sacramento Monarchs.

**July 29, 1998** Sacramento Monarchs guard Ticha Penicheiro dishes out 16 assists in a 75-67 loss vs. the Cleveland Rockers to set a WNBA record.

**August 29, 1998** In Game 2 of the WNBA Finals, the Houston Comets, trailing the Phoenix Mercury 1-0 in the best-of-three series, erases a 12-point deficit in the final 7:24 to force overtime. Houston wins the series and claims its second of four titles.

**April 29, 1999** The WNBA and WNBPA reaches final accord as the league's first Collective Bargaining Agreement is signed.

**June 7, 1999** WNBA announces the addition of four expansion teams for the 2000 season – Indiana, Miami, Portland and Seattle. The WNBA family now includes 16 teams.

**June 29, 1999** The Sacramento Monarchs and the Minnesota Lynx combine for a WNBA-record 21 three-pointers (10 by Sacramento, 11 by Minnesota) in the Monarchs' 86-72 victory over the Lynx.

**July 14, 1999** Whitney Houston sings the National Anthem in front of an electrified crowd on hand at Madison Square Garden to witness the Inaugural WNBA All-Star Game. The West defeats the East 79-61 and Lisa Leslie is named MVP.

**July 27, 1999** Sheryl Swoopes records the WNBA's first triple-double with 15 points, 14 rebounds and 10 assists in an 85-46 win over Detroit at the Compaq Center.

**September 4, 1999** New York Liberty guard Teresa Weatherspoon nails a shot from beyond

the midcourt line with 2.4 seconds remaining to give the Liberty a 68-67 victory over the Houston Comets in Game 2 of the WNBA Finals. The shot sends the series to a decisive Game 3, which the Comets win to claim their third straight WNBA title

**June 7, 2000** Cleveland Rockers forward Eva Nemcova ends her record-streak of 66 consecutive free throws with a miss against Orlando. Nemcova did not miss from the foul line from June 14, 1999 to June 5, 2000.

**July 17, 2000** The West defeats the East 73-61 at the 2000 WNBA All-Star Game, hosted by the Phoenix Mercury at America West Arena. Houston's Tina Thompson captures MVP honors.

**August 25, 2000** Cleveland Rockers guard Suzie McConnell Serio is named the recipient of the first Kim Perrot Sportsmanship Award presented by American General, named in honor of Houston's Kim Perrot, who died of cancer in 1999.

**August 26, 2000** Cynthia Cooper turns in a clutch performance to earn her fourth WNBA Finals MVP as the Houston Comets claim fourth straight title by defeating the New York Liberty. In Game 1 at Madison Square Garden, Cooper converts a crucial three-point play with 25.4 seconds remaining to push the Comets' lead to five. In Game 2, she scores six of her 25 points in overtime and nine of Houston's final 18 points. It marks Cooper's last appearance in the WNBA Finals. She retires as the WNBA's all-time scoring leader.

**June 2, 2001** Houston's Van Chancellor becomes first WNBA coach to record 100 victories as the Comets defeat the Detroit Shock 74-73.

**June 7, 2001** Utah Starzz center Margo Dydek records the WNBA's second triple-double, setting a league record for blocked shots in the process as her 12 points, 11 rebounds and 10 blocks leads Utah to an 82-79 win over Orlando.

**July 3, 2001** Washington and Seattle battle through quadruple overtime – the longest game in WNBA history – before the Mystics edge the Storm 72-69.

**July 7, 2001** Minnesota Lynx guard Katie Smith sets the WNBA single-game scoring record with a 46-point performance, including six three-pointers, in a 100-95 overtime loss to Los Angeles.

**July 14, 2001** The West wins the 2001 WNBA All-Star Game in Orlando, defeating the East 80-72. Lisa Leslie earns her second All-Star MVP award.

July 30, 2001 Lisa Leslie scores her 2,538th point

to become the WNBA's career scoring leader, surpassing Cynthia Cooper.

**August 10, 2001** Katie Smith scores 22 points in Minnesota's 65-51 win over Seattle to break the WNBA single-season scoring record of 686 points set by Cynthia Cooper in 1999.

**August 11, 2001** Los Angeles becomes the first team to go undefeated at home for an entire season, finishing 16-0 at the STAPLES Center.

**August 27, 2001** The Charlotte Sting, after dropping the opener of the Eastern Conference Finals at home, go into Madison Square Garden and take both games against the Liberty to derail New York's hopes of making a third consecutive trip to the WNBA Finals. Charlotte advances to the Finals after a 1-10 season start.

**September 1, 2001** The Los Angeles Sparks claim their first WNBA Championship to give the city of Los Angeles a sweep of professional basketball titles in 2001. Lisa Leslie becomes the first WNBA player to capture all three MVP awards in the same season, joining NBA greats Shaquille O'Neal, Michael Jordan and Willis Reed as the only pro hoopsters to accomplish this feat.

Sparks coach Michael Cooper becomes the first person to claim NBA and WNBA titles, having won five championships as a player with the Lakers.

**September 1, 2001** The WNBA welcomes its 10 millionth fan prior to Game 2 of the WNBA Finals at the STAPLES Center.

**November 13, 2001** The Seattle Storm win the first pick in the 2002 WNBA Draft in the inaugural WNBA Draft Lottery.

**June 4, 2002** Katie Smith becomes the WNBA's all-time career leader for three-pointers (233), surpassing Cynthia Cooper (232).

**June 5, 2002** Teresa Weatherspoon becomes the first WNBA player to record 1,000 assists during the Liberty's 60-59 victory over the Detroit Shock at Madison Square Garden.

**June 8, 2002** The Orlando Miracle and the Cleveland Rockers square off for the longest game in WNBA history. The Miracle claims a 103-99 victory in the 2:57 contest that spans three overtime periods.

**June 22, 2002** Utah Starzz forward Natalie Williams records the first 20/20 performance in WNBA history when she scores 22 points and grabs 20 rebounds in Utah's 77-61 win over the Sacramento Monarchs at ARCO Arena.

**July 15, 2002** The West earns its fourth straight victory in the 2002 WNBA All-Star Game in Washington, D.C., edging the East 81-76. Lisa Leslie takes All-Star MVP honors for the second straight year and third time in her career.

**July 22, 2002** Lisa Leslie becomes the first WNBA player to record 3,000 points during the Sparks' 92-84 victory over Orlando at the STAPLES Center. Leslie records 24 points and 21 rebounds (tying the league record she set on 6/19/98) in the victory.

**July 30, 2002** Lisa Leslie becomes the first WNBA player to dunk in a game when she throws down a one-handed breakaway layup with 4:44 remaining in the first half in Los Angeles' 82-73 loss to Miami at the STAPLES Center.

**August 9, 2002** Margo Dydek becomes the first WNBA player to record 500 career blocks.

**August 15, 2002** Washington Mystics forward Chamique Holdsclaw becomes the first player to lead the league in both scoring (19.9 ppg) and rebounding (11.6 rpg) in a single season.

**August 29, 2002** Los Angeles Sparks rookie guard Nikki Teasley nails the game-winning shot in the waning seconds of Game 2 of the WNBA Finals to give the Sparks their second consecutive WNBA Championship, defeating the New York Liberty.

Lisa Leslie earns WNBA Finals MVP honors for the second straight year.

**October 8, 2002** The NBA Board of Governors votes to restructure the WNBA to allow individual team ownership, to allow teams to be owned by non-NBA owners and to be located in non-NBA markets.

**October 21, 2002** The WNBA announces that the Miracle will be relocated from Orlando to a city to be designated by the WNBA.

**November 27, 2002** The Miami Heat organization elects not to assume ownership of the Sol.

**December 5, 2002** The WNBA announces that the Utah Starzz will relocate to San Antonio for the 2003 season.

**December 30, 2002** The Portland Trailblazers organization elects not to assume ownership of the Fire.

**January 10, 2003** San Antonio announces "Silver Stars" as its official team name.

**January 28, 2003** The Connecticut Sun join the WNBA for 2003, as the Mohegan Tribe of Indians become the first non-NBA owner in league history. The Orlando Miracle become the Connecticut Sun.

**April 24, 2003** The WNBA holds the second annual Draft Lottery and a Dispersal Draft to disseminate players from the Miami Sol and Portland Fire. The Cleveland Rockers win the lottery, while the Detroit Shock make Ruth Riley, formerly of the Sol, the first selection in the Dispersal Draft.

**April 25, 2003** At 3 a.m., the WNBA and the WNBAPA sign the league's second Collective Bargaining Agreement. The agreement is for four years, with a league option for a fifth, and gives WNBA players the first free agency rights in the history of women's professional team sports.

**April 25, 2003** The league holds the 2003 WNBA Draft, and Cleveland takes Mississippi State's LaToya Thomas as the first overall pick.

May 23, 2003 Chamique Holdsclaw breaks the WNBA record for rebounds in a game grabbing 24 in the Washington Mystics season-opening win over the Charlotte Sting. She also added 22 points and become the first WNBA player to record two 20-point, 20-rebound performances in a career.

**June 7, 2003** Seattle Storm center Lauren Jackson becomes the youngest player in WNBA history to reach the 1,000 point milestone at age 22.

**June 10, 2003** Minnesota's Katie Smith becomes the first WNBA player to record 300 three-point field goals in her career.

**July 12, 2003** The West captures its fifth straight WNBA All-Star victory at New York's Madison Square Garden by defeating the East All-Stars 84-75, while Los Angeles's Nikki Teasley earns MVP honors.

**August 25, 2003** Nikki Teasley finishes the year averaging 11.5 points, 6.3 assists, and 5.1 rebounds becoming the first player in WNBA history to average more than ten points, five assists, and five rebounds in a season.

**September 14, 2003** Seattle's Lauren Jackson becomes the first international player to win the WNBA's Most Valuable Player award.

**September 16, 2003** The Detroit Shock win their first WNBA title against the Los Angeles Sparks in front of a sell-out crowd and record attendance of 22,076.

Detroit's Ruth Riley records a career high 27 points in Game Three and earns the series MVP.

**September 23, 2003** Rebecca Lobo, one of three original WNBA players, (together with Sheryl Swoopes and Lisa Leslie) signed by the league, retires after a seven-year career.

**December 3, 2003** The Phoenix Mercury win the first pick in the WNBA Draft in the 2004 WNBA Draft Lottery.

**December 17, 2003** The Board of Governors announces three rules changes. The three-point line moves from 19' 9" to 20' 6¼", and the lane is widened from 12' to the NBA width of 16'. The 30-second shot clock resets to 20 seconds (as opposed to 30 seconds under the previous rule) when a defensive foul or other defensive violation occurs with less than 20 seconds remaining on the shot clock.

**January 6, 2004** The WNBA holds a Dispersal Draft to disseminate the players from the Cleveland Rockers. The Phoenix Mercury select forward Penny Taylor with the first overall selection.

**April 17, 2004** The league holds the 2004 WNBA Draft, and Phoenix takes the University of Connecticut's Diana Taurasi as the #1 overall pick.

**June 17, 2004** Ticha Penicheiro passes Teresa Weatherspoon to take over the number one spot in career assists.

**July 29, 2004** Lisa Leslie scores her 4,000th career point and becomes the first WNBA player to reach the milestone.

**August 2-31, 2004** The WNBA stops play to give players the opportunity to compete in the 2004 Olympic Games in Athens, Greece.

August 5, 2004 USA Basketball defeats the WNBA All-Stars 74-58 as the two teams face-off in the historic game at Radio City Music Hall in New York City. The game was a send off for the US Women's National Team as they prepared to compete in the 2004 Olympic Games in Athens.

**September 10, 2004** Lisa Leslie records the WNBA's third triple-double, tying Margo Dydek's record for blocked shots in the process as her 29 points, 15 rebounds and 10 blocked shots leads Los Angeles to an 81-63 victory over the Detroit Shock.

**October 12, 2004** The Seattle Storm win their first WNBA title against the Connecticut Sun before a sell-out crowd of 17,072. For the first time in WNBA history, all three games of the WNBA Finals were sell-outs.

Seattle guard Betty Lennox averaged 22.3 points for the three games on her way to earning the series MVP.

**December 1, 2004** The Charlotte Sting beat the odds to win the first pick in the 2005 WNBA Draft in the fourth annual WNBA Draft Lottery. Charlotte had only a 9.7 percent chance of capturing the first pick.

**February 8, 2005** NBA Commissioner David Stern announces that the WNBA will be expanding to Chicago for the 2006 season. The Chicago Sky becomes the second WNBA team to be

owned and run by an entity outside of the NBA. In 2003, the Connecticut Sun became the first independently owned and operated WNBA team.

**February 15, 2005** Donna Orender is appointed by David Stern as the second president of the WNBA.

**April 16, 2005** The league holds the 2005 WNBA Draft, and Charlotte takes the University of Minnesota center Janel McCarville as the #1 overall pick.

May 24, 2005 Sheila Johnson, co-founder of Black Entertainment Television, becomes the WNBA's first African-American female owner when she joined Ted Leonsis' Lincoln Holdings LLC, which in turn purchased the Washington Mystics from Washington Wizards' owner Abe Pollin.

**July 13, 2005** Katie Smith becomes the first woman in U.S. basketball history to score 5,000 points in her professional career (WNBA and ABL).

**August 18, 2005** Anne Donovan becomes the first female WNBA coach – and fourth overall in the league – to win 100 games.

**September 18, 2005** Sheryl Swoopes becomes the first three-time WNBA Most Valuable Player in league history.

**September 20, 2005** The Sacramento Monarchs clinch the 2005 WNBA Championship, bringing the city of Sacramento their first basketball title.

**October 24, 2005** The Minnesota Lynx beat the odds to win the first pick in the 2006 WNBA Draft in the fifth annual WNBA Draft Lottery. Minnesota had only a 16.7 percent chance of capturing the first pick.

**February 1, 2006** The WNBA announces the 2006 WNBA Draft and Pre-Draft Camp will be held in Boston, site of the NCAA Women's Final Four. The WNBA events will conclude a week-long celebration of women's basketball emanating from Boston.

**April 5, 2006** The league holds the 2006 WNBA Draft, and Minnesota takes the Louisiana State University's Seimone Augustus as the #1 overall pick.

June 13, 2006 The WNBA All-Decade Team is selected by fans, a panel of national and WNBA-market media and the league's current players and coaches. The team is comprised of the 10 best and most influential players from its first 10 years of play. Players named are: Sue Bird, Tamika Catchings, Cynthia Cooper, Yolanda Griffith,

Lauren Jackson, Lisa Leslie, Katie Smith, Dawn Staley, Sheryl Swoopes and Tina Thompson. Van Chancellor, who led the Houston Comets to consecutive WNBA championships in the league's first four seasons, was named the WNBA's Coach of Decade.

July 12, 2006 The 2006 WNBA All-Star Game takes place at New York City's Madison Square Garden. Four rookies – Seimone Augustus, Cappie Pondexter, Sophia Young and Candice Dupree – are named All-Stars. The East squad, led by All-Star MVP Katie Douglas of the Connecticut Sun, earns its first—ever victory with a 98-82 decision. Off the court, the inaugural All-Star Salute: Celebrating Inspiration Luncheon is a key highlight of the festivities as former Secretary of State Madeleine Albright is the keynote speaker.

**June 23, 2006** In a game against the San Antonio, Los Angeles Sparks center Lisa Leslie scores the 5,000th point in her WNBA career and becomes the first player in WNBA history to reach that milestone.

**August 10, 2006** Diana Taurasi scores a WNBA single-game record 47 points in a triple-overtime game against Houston. Taurasi would also finish the 2006 season with new WNBA records for most points in a single-season (860) and highest scoring average in a single season (25.3).

**August 30, 2006** As part of the League's 10th Anniversary season, the WNBA Greatest Moment presented by AOL.com is unveiled during Game 1 of the 2006 WNBA Finals. Fans, who were able to log on to www.aol.com/wnba, voted Teresa Weatherspoon's half-court, buzzer-beater – a shot that propelled the New York Liberty to victory in Game 2 of the 1999 WNBA Finals and on to a deciding Game 3 against the Houston Comets – as their favorite moment in the WNBA's 10-year history.

**September 3, 2006** Lisa Leslie of the Los Angeles Sparks is named MVP for the third time in her career after having also earned the honor in 2001 and 2004. Leslie joined the Houston Comets' Sheryl Swoopes as the only players in WNBA history to capture MVP honors three times.

**September 9, 2006** The 2006 WNBA Finals see the Detroit Shock earn their second league championship when they topped the Sacramento Monarchs in the first WNBA Finals match up ever to reach a fifth and deciding game. The historic game featured a sellout crowd of 19,671 at Joe

Louis Arena in Detroit, the second highest Finals crowd in WNBA history. Detroit's Deanna Nolan is named Finals MVP.

**October 26, 2006** The Phoenix Mercury wins the sixth annual Draft Lottery and earns the top pick in the 2007 WNBA Draft. It marks the first time that the team whose odds of winning the top pick were mathematically the smallest actually came away with the #1 pick.

**November 7, 2006** The WNBA announces the creation of the Dawn Staley Community Leadership Award. The award will be presented to the player who best exemplifies the characteristics of a leader in the community and will reflect Staley's contagious leadership, spirit, charitable efforts and love for the game.

**December 7, 2006** The WNBA Board of Governors approves the sale of the Los Angeles Sparks to an investment group led by Katherine E. Goodman and Carla J. Christofferson.

December 13, 2006 The Charlotte Bobcats Organization announces that it will no longer operate the Charlotte Sting.

**January 8, 2007** The WNBA holds a Dispersal Draft to disseminate the players from the Charlotte Sting. The Chicago Sky select guard Monique Currie with the first overall selection.

January 30, 2007 Rule changes are announced for the 2007 season and include the following: the backcourt rule requires offensive teams to bring the ball across the mid-court line within eight seconds rather than 10 seconds; the timeout rule requires that officials grant requests for a timeout (full or 20-second) by a player in the game or the head coach; and the teams will now be able to designate 11 active players and up to two inactive players on playoff rosters, with the ability to activate any inactive players on a game-by-game

**January 31, 2007** The WNBA Board of Governors approves the sale of the Houston Comets to Hilton Koch/Hilton Acquisitions, LLC.

**February 16, 2007** Electronic Arts announces that six WNBA players are featured in a new videogame NBA STREET Homecourt. Sue Bird, Tamika Catchings, Lauren Jackson, Lisa Leslie, Sheryl Swoopes and Diana Taurasi are the first female professional athletes to ever be featured and go head-to-head with their male counterparts in a videogame.

**March 31, 2007** Former University of Texas Head Coach Jody Conradt becomes the inaugural recipient of the WNBA Inspiring Coach Award.

April 4, 2007 The 2007 WNBA Draft presented

by adidas takes place in Cleveland, marking the second straight year that the draft was held immediately following the NCAA Women's Division I Championship Game and conducted in the same city as the Final Four. The Phoenix Mercury make Lindsey Harding the top overall pick before trading her to the Minnesota Lynx in exchange for Tangela Smith. The fast-paced draft earned a place in league history when Jessica Davenport, the second overall pick, was subsequently traded from San Antonio to New York in exchange for all-star guard Becky Hammon and a future selection. It marked the first time in WNBA history that the top two picks were traded on Draft Day.

July 15, 2007 The 2007 WNBA All-Star Game, the league's eighth such contest, is played in front of a sellout audience on July 15 at the Verizon Center in Washington, D.C. A crowd of 19,487 fans witnessed the East defeat the West, 103-99, as Cheryl Ford of the Detroit Shock clinched the MVP honors. A key highlight of the All-Star festivities in 2007 was the second annual All-Star Salute: Inspiring Women Luncheon, featuring keynote speaker and Secretary of State Dr. Condoleezza Rice.

July 15, 2007 Signaling a major milestone in its second decade, the WNBA reaches an eight-year agreement with ESPN to have ABC, ESPN and ESPN2 televise games through the 2016 season. The agreement was announced in conjunction with the 2007 WNBA All-Star Game by Donna Orender, WNBA President, and John Skipper, ESPN Executive Vice President, Content. The agreement extends the WNBA's relationship with ESPN, which began with the league's inaugural season in 1997, to 20 seasons.

**July 24, 2007** Seattle's Lauren Jackson scores 47 points in a 97-96 overtime loss to the Washington Mystics, tying Diana Taurasi for the WNBA record for most points in a single game.

**July 27, 2007** Lauren Jackson scores her 4,000th career point during a 89-75 win over the Indiana Fever, becoming the youngest and fastest player in league history to reach the milestone. Jackson reaches the milestone in 209 games.

**September 5, 2007** Lauren Jackson is named MVP of the league for the second time in her career after having also earned the honor in 2003. Jackson led the WNBA in scoring, rebounding and double-doubles and was also named the WNBA's Player of the Week on five occasions. Jackson joined Lisa Leslie, Sheryl Swoopes and Cynthia Cooper as the only players in WNBA history to capture multiple MVP honors.

**September 16, 2007** The 2007 WNBA Finals see the Phoenix Mercury win their first-ever

championship behind the play of Diana Taurasi, Penny Taylor and Cappie Pondexter, who was named Finals MVP. The Mercury capped the most exciting WNBA season ever by defeating the defending champion Detroit Shock in five games. It marked the first time that a the WNBA Championship has been won on the road, and Mercury head coach Paul Westhead became the first head coach to win both a WNBA title and an NBA title (1980, Los Angeles Lakers). Total attendance for the 2007 WNBA Finals between the Phoenix Mercury and the Detroit Shock was 74,178, establishing a new all-time WNBA Finals record. In addition, Game 5's crowd of 22,076 at The Palace of Auburn Hills tied the all-time, single-game attendance record for the WNBA Finals (also set on Sept. 16 2003 of the 2003 WNBA Finals, Los Angeles at Detroit).

**October 17, 2007** WNBA President Donna Orender announces that the City of Atlanta was awarded a WNBA expansion team for the 2008 season. The new team will be owned and operated by Atlanta businessman J. Ronald Terwilliger.

October 23, 2007 The Los Angeles Sparks win the seventh annual Draft Lottery and earned the top pick in the 2008 WNBA Draft. The Sparks won the lottery for the first time in franchise history, after tying the Minnesota Lynx for fewest wins in 2007.

**January 23, 2008** The Atlanta expansion franchise unveils their team name, logo and colors. The Atlanta Dream's color scheme will consist of sky blue and red.

**January 28, 2008** The WNBA and the WNBAPA sign the league's third collective bargaining agreement covering six seasons, commencing with the 2008 season and continuing through 2013.

January 29, 2008 Rule changes are announced for the 2008 season and include the following: the inbounding rule will permit a player to pass the ball anywhere (frontcourt or backcourt) on the court during the final minute of the fourth period and the final minute of any overtime period; players not occupying lane spaces shall now remain behind the three-point line (above the free-throw line extended) during free-throws; and instant-replay rules will now require automatic video reviews by the officiating crew in the case of flagrant fouls that result in ejections and other player altercations.

**February 6, 2008** The WNBA holds an Expansion Draft to build the inaugural roster of the Atlanta

Dream. The Dream selected one player from each team, including Betty Lennox, Katie Feenstra, Erika DeSouza and Kristin Haynie. The Dream also orchestrated trades for Iziane Castro Marques and Ivory Latta.

**February 28, 2008** Force 10 Hoops, L.L.C., the entity owned by Seattle businesswomen and civic leaders Anne Levinson, Ginny Gilder, Lisa Brummel and Dawn Trudeau, purchases the Seattle Storm. Seven WNBA teams now fall under the independent ownership model: the Atlanta Dream, Chicago Sky, Connecticut Sun, Houston Comets, Los Angeles Sparks, Seattle Storm and Washington Mystics.

**April 4, 2008** North Carolina State Head Coach Kay Yow is honored with the WNBA's Inspiring Coach Award during the Women's Final Four activities in Tampa, Florida.

**April 9, 2008** The 2008 WNBA Draft presented by adidas takes place in Tampa, marking the third year that the draft was held immediately following the NCAA Women's Division I Championship Game and conducted in the same city as the Final Four. Candace Parker, Sylvia Fowles and Candice Wiggins were selected as the top three overall picks.

**May 17, 2008** Candace Parker of the Los Angeles Sparks nearly posts a triple-double in her pro debut on vs. Phoenix. She had 34 points, 12 rebounds and 8 assists. Her 34 points broke the record for a rookie in a debut game.

**May 29, 2008** On May 29 in a double-overtime loss at Indiana, Candace Parker becomes the first player in WNBA history to record a 5x5, which is total of five or more in five different categories. Parker had 16 points, 16 rebounds, six blocks, five assists and five steals.

**June 6, 2008** Tina Thompson of the Houston Comets becomes just the second player in WNBA history to reach the 5,000 point milestone, joining Lisa Leslie.

**June 22& 24, 2008** Candace Parker dunks in back-to-back games, joining Lisa Leslie as the only players to have dunked in a WNBA game.

**June 28, 2008** Lisa Leslie of the Los Angeles Sparks becomes the first WNBA player to record 3,000 career rebounds.

**July 30, 2008** Robin Roberts, co-anchor of ABC News' Good Morning America, is honored as the recipient of the 2008 WNBA Inspiration Award.

Roberts is the keynote speaker at the WNBA Inspiring Women Luncheon in San Francisco, an event that also honored the U.S. Olympic Women's Basketball Team and served as a final send-off to the Beijing for the Olympic Games.

July 28-Aug. 27, 2008 The WNBA stops play to give players the opportunity to compete in the 2008 Olympic Games in Beijing, China. The U.S. Olympic Women's Basketball Team defeated Australia in the gold medal game, while Russia defeated China for the bronze. The United States has now won four consecutive Olympic gold medals.

**August 31, 2008** Katie Smith of the Detroit Shock reaches the 5,000 career point milestone, joining Lisa Leslie and Tina Thompson.

September 5, 2008 Ticha Penicheiro of the Sacramento Monarchs becomes the first player in WNBA history to record 2,000 career assists.

October 3, 2008 Los Angeles Sparks forward Candace Parker is named the Hanns-G 'Go Beyond' Rookie of the Year as well as the WNBA Most Valuable Player presented by T-Mobile. It marks the first time a rookie won both awards in the same year. The top overall pick in the 2008 WNBA Draft, Parker capped a season in which she also earned All-WNBA First Team honors, two Hanns-G 'Go Beyond' Rookie of the Month Awards (May and July), one Player of the Week Award (Aug. 31) and the Peak Performer Rebounding Award.

**October 5, 2008** The 2008 WNBA Finals see the Detroit Shock sweep the San Antonio Silver Stars in three games. The Shock earned their third championship in six years. Detroit's Katie Smith was named Finals MVP.

**December 2, 2008** The League announces that the Houston Comets, an original member of the WNBA, would suspend operations.

**December 9, 2008** The WNBA holds a Dispersal Draft of the Houston Comets players. Teams drafted in inverse order of their regular-season finish in 2008.

The Atlanta Dream selected Sancho Lyttle with the first pick, the Washington Mystics chose Matee Ajavon with the second selection and the Chicago Sky took Mistie Williams with the third pick.

**December 9, 2008** The Atlanta Dream win the eighth annual WNBA Draft Lottery and earned the top pick in the 2009 WNBA Draft. The winning team had 420 chances out of 1,000 to receive the first overall selection. The lottery went exactly according to odds for the first time in WNBA history.

February 5, 2009 The WNBA Board of Gover-

nors votes to allow the expanded use of instant replay by game officials. The two modifications will allow referees to use instant replay 1.) to determine at any point during a game whether a field goal was correctly scored as a two- or three-point field goal, and, for the purposes of awarding the correct number of free throws, whether a shooter was fouled while taking a two- or three-point attempt and 2.) when the game clock malfunctions during a play concluding with no time remaining on the clock (0:00) at the end of any quarter or overtime period.

**April 7, 2009** University of Tennessee head coach Pat Summit is named the recipient of the WNBA's Inspiring Coach Award.

**April 9, 2009** The 2009 WNBA Draft presented by adidas takes place at the NBA Entertainment studios in Secaucus, NJ. Angel McCoughtry, Marissa Coleman and Kristi Toliver were selected as the top three overall picks.

May 13, 2009 WNBA LiveAccess, a new feature on WNBA.com that provides fans with free access to more than 200 live game Webcasts, is launched and allows fans around the world to access live game Webcasts on individual team Web sites.

**June 1, 2009** The Phoenix Mercury announces a groundbreaking marquee partnership with LifeLock to launch the first-ever branded jersey in WNBA or NBA history. The LifeLock name will appear on the front of Phoenix Mercury player jerseys and on warm-up suits through the 2011 season.

**June 5, 2009** The Los Angeles Sparks reach an agreement with the Farmer's Insurance Group of Companies to become the second team to secure a marquee partnership and wear branded jerseys. The Farmer's Insurance Group of Companies name and logo will appear on player jerseys.

**June 14, 2009** Tamika Raymond is named the recipient of the 2009 Dawn Staley Community Leadership Award.

**July 17, 2009** Sue Bird of the Seattle Storm reaches the 3,000-point plateau, becoming just the third player in league history to score 3,000 points and hand out 1,000 career assists. (Shannon Johnson and Vickie Johnson)

**July 29, 2009** Cokie Roberts, political commentator for ABC News, senior news analyst for NPR News, and bestselling author, is honored as the recipient of the 2009 WNBA Inspiration Award. Roberts served as the keynote speaker at the WNBA Inspiring Women Luncheon in Chicago.

August 10, 2009 Lisa Leslie of the Los Angeles

Sparks becomes the first player in WNBA history to record 6,000 career points.

**August 15, 2009** Lauren Jackson of the Seattle Storm scores her 5,000th point against the Atlanta Dream, becoming the youngest and fastest player in league history to reach the milestone. Jackson joins Lisa Leslie, Tina Thompson and Katie Smith as the WNBA's 5,000 point scorers.

**September 5, 2009** Diana Taurasi of the Phoenix Mercury scores her 4,000th point, eclipsing Lauren Jackson as the youngest and fastest player in league history to reach the milestone. Taurasi accomplishes the feat in 197 games.

**September 26, 2009** Lisa Leslie tallies 22 points and 9 rebounds in the final game of her WNBA career as the Los Angeles Sparks are defeated by the Phoenix Mercury in the Western Conference Finals. Leslie had previously announced that 2009 would be her final season, and retires as the all-time WNBA leader in points (6,263) and rebounds (3,307).

**September 29, 2009** The Mercury's Diana Taurasi wins the WNBA Most Valuable Player Award presented by Kia Motors, marking the first MVP honor of her professional career. Taurasi tallied 20.4 points per game and recorded 20+ points in 20 games in 2009.

**October 9, 2009** The Phoenix defeats Indiana Fever to clinch the WNBA Championship for the second time in three years. Finals MVP Diana Taurasi, Cappie Pondexter and Penny Taylor led the Mercury and held off a late rally by the tenacious Indiana Fever for a 94-86 victory in the deciding Game 5. The 2009 WNBA Finals also featured three sellouts plus the highest total attendance figure (82,018) in WNBA Finals history. Overall, average attendance for the 2009 WNBA Playoffs increased 18.5% over 2008 (9,979 vs. 8,420).

**October 20, 2009** The Detroit Shock relocates to Tulsa, Oklahoma under the ownership of Bill Cameron, David Box and Tulsa Pro Hoops, LLC. Nolan Richardson is named the team's general manager and head coach.

**October 29, 2009** Kathy Betty becomes managing partner of the Atlanta Dream after the investment group Dream Too, LLC purchases the team from Terwilliger.

**November 5, 2009** The Minnesota Lynx win the ninth annual WNBA Draft Lottery and earned the top pick in the 2010 WNBA Draft. Minnesota

had 428 chances out of 1,000 to receive the first overall selection by virtue of owning New York's combinations (261) in addition to its own (167).

**November 20, 2009** The Maloof Family announces that they will no longer operate the Sacramento Monarchs.

**December 4, 2009** The WNBA Competition Committee and Board of Governors approves the expanded use of instant replay by game officials in the following situations: 1.) To determine at any point during the game whether a 24-second shot clock violation occurred prior to the release of a successful field goal attempt or prior to a foul being committed and 2.) To determine during the last minute of regulation play and the last minute of any overtime period which player last touched the ball prior to it going out-of-bounds or whether the ball was last touched simultaneously by two opponents.

**December 14, 2009** The WNBA holds a Dispersal Draft of the Sacramento Monarchs players. The New York Liberty selected Nicole Powell with the first pick while the Minnesota Lynx chose Rebekkah Brunson second and the Connecticut Sun took DeMya Walker with the third selection. The Chicago Sky selected Courtney Paris and the San Antonio Silver Stars took Laura Harper to round out the top five picks. Teams drafted in inverse order of their regular-season finish in 2009.

**January 23, 2010** The Tulsa franchise, with new ownership that brought the team from its former home in Detroit, announces it will keep the name "Shock," and unveils a new logo and color scheme featuring black, red and gold.

**April 8, 2010** The 2010 WNBA Draft presented by adidas takes place at the NBA Entertainment studios in Secaucus, NJ. Tina Charles, Monica Wright, Kelsey Griffin, Epiphanny Prince and Jayne Appel, respectively, were the top five selections.

May 15, 2010 The newly relocated Shock – complete with new ownership, a new head coach in Nolan Richardson, new colors and a new logo – tip-off their first game in Tulsa, Oklahoma.

**August 8, 2010** Tina Thompson surpasses Lisa Leslie's WNBA career scoring mark of 6,263, making her the highest scoring player in league history.

**August 13, 2010** Phoenix's Tangela Smith plays in her 411th career game, breaking Vickie Johnson's previous record for most career games played.

August 15, 2010 In a game against Indiana, rookie

Tina Charles of the Connecticut Sun sets WNBA single-season records for most double-doubles and total rebounds in a single season.

**September 7, 2010** Atlanta's Angel McCoughtry scores a WNBA Playoffs record 42 points in Game Two of the Eastern Conference Finals, a 105-93 victory over the New York Liberty. In that same game, New York's Cappie Pondexter tallies 36 points. Their combined total of 78 points set a WNBA record for most total points by two players in the same post-season game.

**September 16, 2010** The Seattle Storm won the 2010 WNBA championship by defeating the Atlanta Dream 87-84 in Game 3 of the WNBA Finals in Atlanta's Philips Arena. The Storm swept the Dream 3-0 in the best-of-five series and Seattle center Lauren Jackson, the league's regular season MVP, was named MVP of The Finals. It is the Storm's second championship and first since 2004.

**December 3, 2010** Donna Orender steps down as WNBA President to launch her own marketing, media and strategy company.

February 28, 2011 As part of WNBA Live - Manchester 2011 – a new, multiyear partnership between the Manchester (Eng.) City Council and the NBA, WNBA and USA Basketball – it is announced that the Atlanta Dream will participate in the first WNBA game to be played in Europe. The game is set for May 29, 2011 vs. Standard Life Team GB (Great Britain's national team) at Manchester Evening News Arena. The partnership will promote women in sport and encourage participation in team sports.

March 3, 2011 At a press conference at the AT&T Center in San Antonio, the WNBA announces that the Silver Stars will host the 2011 All-Star Game for the first time in franchise history. The contest, set for Saturday, July 23, is to be the second WNBA All-Star Game played in a Western Conference venue and the first since the 2000 game was held in Phoenix.

March 8, 2011 In honor of Women's History Month and International Women's Day, the WNBA officially announced plans to celebrate its 15th season. Among those would be the selection of the Top 15 Players and the Top 15 Moments in league history. Key among other planned celebrations would be a nationally televised game (ESPN2) in which the New York Liberty would visit the Los Angeles Sparks on June 21, fifteen years to the date of the league's inaugural game in 1997 featuring those same two teams.

March 28, 2011 Sheryl Swoopes, 40, returns to

the WNBA, signing to play with the Tulsa Shock after a two-year hiatus. An inaugural member of the WNBA and a member of the league's All-Decade Team selected in 2006, Swoopes resume includes four WNBA championships as a member of the Houston Comets (1997-2000), three league MVP awards (2000, 2002, 2005) and three Defensive Player of the Year honors (2000, 2002, 2003).

**April 7, 2011** The Washington Mystics sign a marquee partnership with Inova Health System, becoming the fifth WNBA team to have such a partnership. Players will wear Inova Hospital System's name and logo on the front of their home and away jerseys during the 2011 WNBA season.

**April 7, 2011** The WNBA and partner adidas unveiled new uniforms for all 12 teams featuring Revolution 30 technology and women's basketball specific TECHFIT base layers.

**April 11, 2011** The WNBA becomes the first professional sports league to conduct its annual Draft at ESPN headquarters in Bristol, Conn. The Minnesota Lynx made Maya Moore the top overall selection of the 2011 WNBA Draft presented by adidas. Australian native Elizabeth Cambage, selected second by the Tulsa Shock, and Courtney Vandersloot, tapped third by the Chicago Sky, rounded out the top three picks.

**April 21, 2011** Laurel J. Richie, a veteran of more than three decades in consumer marketing, corporate branding, public relations and corporate management, is appointed President of the WNBA, NBA Commissioner David Stern announced. Laurel leaves her post as Senior Vice President and Chief Marketing Officer for Girl Scouts of the USA to join the WNBA.

## 10



**SUE BIRD Position: Guard** Height: 5-9 Weight: 150



**LAUREN JACKSON** Position: Forward/Center Height: 6-5 Weight: 187



**ASHLEY ROBINSON Position: Center** Height: 6-4 Weight: 180



**KRYSTAL THOMAS Position: Center** Height: 6-5 Weight: N/A



**SHARNEE ZOLL** Position: Guard Height: 5-5 Weight: N/A



**SWIN CASH Position:** Forward Height: 6-1 Weight: 162



**CAMILLE LITTLE Position:** Forward Height: 6-2 Weight: 180





**KATIE SMITH Position: Guard** Height: 5-11 Weight: 175



**LE'COE WILLINGHAM Position:** Forward Height: 6-0 Weight: 200





**IFY IBEKWE Position:** Forward Height: 6-2 Weight: N/A



**JANCITA MONROE Position:** Forward/Center Height: 6-5 Weight: 162



**BELINDA SNELL Position:** Forward/Guard Height: 5-11 Weight: 165





**TANISHA WRIGHT** Position: Guard Height: 5-11 Weight: 165

