



MEDIA

2011 Media Guide

HISTORY

TABLE OF CONTENTS

MEDIA	
Media Information	
Media Directory	
WNBA 2011 Key Dates	4
•	
PERSONNEL	
Team Directory	6
Front Office Staff	8
Mercury Coaching Staff	
PLAYERS	
2011 Mercury Roster	
Player Bios	
DeWanna Bonner	17
Kara Braxton	20
Candice Dupree	23
Marie Ferdinand-Harris	26
Temeka Johnson	30
Taylor Lilley	34
Nakia Sanford	36
Ketia Swanier	
Diana Taurasi	
Penny Taylor	
Alexis Gray-Lawson	
Yuko Oga	
Olayinka Sanni	
Brittany Spears	
Mercury in the Rafters	
Weredry in the Naters	
2010 SEASON IN REVIEW	
Season Summary / Team Photo	60
Mercury Statistics	
WNBA Statistics	
RECORDS	
Mercury Honor Roll	76
Mercury Team Highs and Lows	77
Mercury Individual Records	82
Opponent Team Highs and Lows	87
Opponent Top Nights	
Mercury Year by Year Statistics	
US Airways Center Records	
Miscellaneous Records	
Coaching Records	
Code iii ig i (CCO) da	100

1997 Season	108
1998 Season	
1999 Season	
2000 Season	
2001 Season	
2002 Season	
2003 Season	
2004 Season	
2005 Season	
2006 Season	
2007 Season	
2008 Season	130
2009 Season	132
All-Time Roster	134
Year by Year Transactions	163
Draft History	
WNBA History	
WNBA Timeline	
WNDA TITICITIC	102
PLAYOFFS	
All-time Playoff Results	100
Mercury Playoff Records	
Opponent Playoff Records	213
OPPONENTS	
WNBA Team PR Contacts	
WNBA Team PR ContactsWNBA League PR Contacts	219
WNBA Team PR Contacts. WNBA League PR Contacts. Atlanta Dream	219 220
WNBA Team PR Contacts. WNBA League PR Contacts. Atlanta Dream. Chicago Sky	219 220 222
WNBA Team PR Contacts. WNBA League PR Contacts. Atlanta Dream	219 220 222
WNBA Team PR Contacts. WNBA League PR Contacts. Atlanta Dream. Chicago Sky	219 220 222 224
WNBA Team PR Contacts	219 220 222 224
WNBA Team PR Contacts WNBA League PR Contacts Atlanta Dream. Chicago Sky Connecticut Sun Indiana Fever Los Angeles Sparks	219 220 222 224 226
WNBA Team PR Contacts WNBA League PR Contacts	219 220 222 224 226 230
WNBA Team PR Contacts. WNBA League PR Contacts. Atlanta Dream. Chicago Sky. Connecticut Sun. Indiana Fever. Los Angeles Sparks. Minnesota Lynx. New York Liberty.	219 220 222 224 226 230
WNBA Team PR Contacts WNBA League PR Contacts Atlanta Dream. Chicago Sky Connecticut Sun Indiana Fever Los Angeles Sparks. Minnesota Lyrux New York Liberty. San Antonio Silver Stars	219 220 224 224 226 230 232
WNBA Team PR Contacts WNBA League PR Contacts. Atlanta Dream. Chicago Sky Connecticut Sun. Indiana Fever Los Angeles Sparks. Minnesota Lynx. New York Liberty. San Antonio Silver Stars Seattle Storm.	219 220 224 26 230 232 234 236
WNBA Team PR Contacts WNBA League PR Contacts. Atlanta Dream. Chicago Sky Connecticut Sun. Indiana Fever Los Angeles Sparks Minnesota Lynx. New York Liberty San Antonio Silver Stars Seattle Storm. Tulsa Shock.	219 220 224 26 230 232 234 236 238
WNBA Team PR Contacts WNBA League PR Contacts. Atlanta Dream. Chicago Sky Connecticut Sun. Indiana Fever Los Angeles Sparks. Minnesota Lynx. New York Liberty. San Antonio Silver Stars Seattle Storm.	219 220 224 26 230 232 234 236 238
WNBA Team PR Contacts WNBA League PR Contacts Atlanta Dream Chicago Sky. Connecticut Sun Indiana Fever Los Angeles Sparks Minnesota Lynx New York Liberty. San Antonio Silver Stars Seattle Storm Tulsa Shock Washington Mystics	219 220 224 26 230 232 234 236 238
WNBA Team PR Contacts WNBA League PR Contacts Atlanta Dream. Chicago Sky Connecticut Sun Indiana Fever Los Angeles Sparks Minnesota Lynx New York Liberty San Antonio Silver Stars Seattle Storm Tulsa Shock Washington Mystics COMMUNITY RELATIONS/USAC	219220224226230232234236238240
WNBA Team PR Contacts WNBA League PR Contacts Atlanta Dream. Chicago Sky Connecticut Sun Indiana Fever Los Angeles Sparks. Minnesota Lynx New York Liberty San Antonio Silver Stars Seattle Storm. Tulsa Shock. Washington Mystics COMMUNITY RELATIONS/USAC WNBA Community Relations.	219220224226230232234236238240
WNBA Team PR Contacts WNBA League PR Contacts. Atlanta Dream. Chicago Sky Connecticut Sun Indiana Fever Los Angeles Sparks Minnesota Lynx New York Liberty San Antonio Silver Stars Seattle Storm Tulsa Shock. Washington Mystics COMMUNITY RELATIONS/USAC WNBA Community Relations. Mercury Community Relations.	219220224226232234236238240244
WNBA Team PR Contacts. WNBA League PR Contacts. Atlanta Dream. Chicago Sky. Connecticut Sun. Indiana Fever Los Angeles Sparks. Minnesota Lynx. New York Liberty. San Antonio Silver Stars. Seattle Storm. Tulsa Shock. Washington Mystics. COMMUNITY RELATIONS/USAC WNBA Community Relations. Mercury Community Relations. US Airways Center.	219220224226230232234236238240244244
WNBA Team PR Contacts WNBA League PR Contacts Atlanta Dream. Chicago Sky Connecticut Sun Indiana Fever Los Angeles Sparks Minnesota Lynx New York Liberty San Antonio Silver Stars Seattle Storm Tulsa Shock Washington Mystics COMMUNITY RELATIONS/USAC WNBA Community Relations Mercury Community Relations Mercury Community Relations US Airways Center Seating Chart	219220222234236234240246244246247248248248248248248248248248248248248248248248248
WNBA Team PR Contacts WNBA League PR Contacts Atlanta Dream. Chicago Sky Connecticut Sun. Indiana Fever Los Angeles Sparks. Minnesota Lynx. New York Liberty. San Antonio Silver Stars Seattle Storm. Tulsa Shock. Washington Mystics. COMMUNITY RELATIONS/USAC WNBA Community Relations. Mercury Community Relations. US Airways Center Seating Chart. Court Diagram.	
WNBA Team PR Contacts WNBA League PR Contacts Atlanta Dream. Chicago Sky Connecticut Sun Indiana Fever Los Angeles Sparks Minnesota Lynx New York Liberty San Antonio Silver Stars Seattle Storm Tulsa Shock Washington Mystics COMMUNITY RELATIONS/USAC WNBA Community Relations Mercury Community Relations Mercury Community Relations US Airways Center Seating Chart	

Executive Editor: Bret Burchard **Assistant Editor:** Chris Baker **Layout:** Page One Productions

Photography: Barry Gossage, NBAE, Getting Images **Special Thanks to:** Bob Sertich, Liz Magura, Elias Sports Bureau

The 2011 Phoenix Mercury Media Guide was written and edited by the Mercury Communications Department. The information contained in this publication was compiled by the Phoenix Mercury and is provided as a courtesy to our fans and the media and may be used only for personal or editorial purposes. Any commercial use of this information is prohibited without the prior written consent of the Phoenix Mercury. All WNBA and team insignias depicted in this publication are the property of the WNBA.



MEDIA GUIDELINES

On behalf of the entire Phoenix Mercury organization, welcome to the 2011 Women's National Basketball Association season. There is sure to be many exciting moments at US Airways Center this summer as the Mercury uses its record-setting offense to seek a third championship in five years. The Mercury Basketball Communications Department is here to serve and will accommodate your needs as quickly and thoroughly as possible. In an effort to continue to provide a professional working environment, please note the following guidelines.

CREDENTIALS

All media working at USAC are required to be credentialed. Season credentials will be made available to writers and broadcasters regularly assigned to the club. All single-game credential requests must be made to the Mercury communications department before noon the day before a weeknight game and by 4:00 p.m. on Friday for a Saturday or Sunday game. All single-game passes are distributed the day of the game and available for pick up at media will call located at guest relations in the Casino Arizona Pavilion.

PRESS ENTRANCE

The designated press entrance at USAC is located at Guest Relations in the Casino Arizona Pavilion. All members of the media must use this entrance, accessible from the street level of the attached parking garage through the double doors on the south side of the building.

PRESS PARKING

The Mercury provides a limited number of press parking spaces in the USAC garage, located on the east side of the arena on 1st Street. Members of the media with season credentials will be allowed entrance to the garage by showing their passes. All single-game parkers must be on the parking list and receive approval from the Mercury communications department to park in the garage.

PRESS SEATING

Media seating on press row at USAC is restricted to accredited working media representatives. All seating requests, including photographers, are filled on a first come, first served basis and must be submitted to the Mercury communications department. Press seating is located courtside between the team benches and in sections 102 and 103 (approximately 20 rows off the floor). All live broadcasters will be seated courtside.

TELEVISION CAMERA LOCATIONS

Television camera locations are available in approximately 16 different areas in the building. For more information, contact Dan Siekmann at (602) 379-7673.

PRACTICES

All Mercury practices are open to the media for the final 30 minutes. It is advisable to check with the Mercury communications department for all practice times and locations. Please be aware that all times are approximate and practices do run long or end early on any given day.

Media are not allowed on the court during practice, nor are the media allowed to talk with players or coaches during practice.

GAMES

Mercury players and coaches are available for pregame interviews, per WNBA guidelines, from 4:30 p.m. to 5:00 p.m. for a 6:00 p.m. game and from 5:30 p.m. to 6:00 p.m. for 7:00 p.m. games.

The Mercury locker room will be closed for a maximum of 10 minutes following a game. Assistance will be provided in arranging interviews for visiting players and coaches.

WORKING AREAS

Phones and working space for the media will be provided in the Al McCoy Media Center prior to, during and following all Mercury games. Workspace is available during games on press row.

WIRELESS INTERNET

Wireless internet access is provided throughout USAC. For the wireless login information, please see a member of the Basketball Communications staff in the Al McCoy Media Center on game day.

Thank you for your coverage of the Phoenix Mercury. We look forward to an excellent season on and off the court. Please don't hesitate to contact me if you need anything at all.

Bret Burchard

Basketball Communications Manager Office: 602.514.8305 Email: <u>bburchard@phoenixmercury.com</u>

Fax: 602 379 7540

Media Guide 2011

MEDIA DIRECTORY





Odeen Domingo Arizona Republic Beat Writer



Al Bravo Associated Press Beat Writer



Kevin Ray Mercury Play-by-Play 13 Seasons

NEWSPAPERS

The Arizona Republic

200 E. Van Buren Phoenix, AZ 85004 Ph: (602) 444-8641 Fax: (602) 444-8686 Odeen Domingo (beat) Mark Faller (sports editor) Tom Blodgett (asst. sports editor)

WIRE SERVICES

Associated Press

1850 N. Central Ave., #640 Phoenix, AZ 85004 Ph: (602) 258-8934 Fax: (602) 254-9573 Al Bravo (writer)

FS ARIZONA/SUNS PRODUCTIONS

201 E. Jefferson St Phoenix, AZ 85004 Ph: (602) 279-7900 Kevin Ray (play-by-play) Dan Siekmann (director of broadcasting) Bob Adloch (director) David Hughes (producer)





April 11 WNBA Draft – ESPN/Bristol, CT

April 29 – May 6 Local team tryouts

May 15 Training Camp Begins

May 19 Pre-season Games begin

June 1 Last possible date for Pre-season Games

June 2 Final Roster Cut-down Date: 11 players, 2:00 pm EDT

June 3 Regular Season Begins

July 23 WNBA All-Star Game – San Antonio, Texas

August 15 Trade Deadline

September 11 Regular Season Ends

September 15 Playoffs Begin

October 12 Last possible Finals Date



2011 MEDIA GUIDE PERSONNEL



PERSONNEL

TEAM DIRECTORY

US AIRWAYS CENTER 201 E. JEFFERSON ST. PHOENIX, AZ 85004

Tel: (602) 514-8333 Fax: (602) 379-7540

www.phoenixmercury.com

SENIOR MANAGEMENT

Managing Partner	Robert Sarver
Vice Chairman	Sam Garvin, Jahm Najafi
President and CEO Phoenix Suns	Rick Welts
Executive VP, Finance/Administration	Jim Pitman
President	Ann Meyers Drysdale
Chief Operating Officer	Amber Cox

BASKETBALL OPERATIONS STAFF

General Manager	Ann Meyers Drysdale
Head Coach	Corey Gaines
Assistant Coach	Julie Hairgrove
Director of Basketball Operations	Bridget Pettis
Head Athletic Trainer	Tamara Poole
Equipment Manager	Eric Hallman
Strength and Conditioning Coach	Ben Hadley
Video Coordinator	Nick U'Ren
Team Physicians	Dr. Evan Lederman
	Dr. Craig Phelps

BASKETBALL COMMUNICATIONS

Basketball Communications	s Manager	Bret Burchard
Basketball Communications	s Assistant	Chris Baker

PUBLIC AND COMMUNITY RELATIONS

PR/CR DirectorLesley Factor

MARKETING AND GAME ENTERTAINMENT

Vice President, Game Entertainment	Kip Helt
Game Entertainment Manager	Shaun Stanhibel
Marketing Manager	Shayna Kuper
Marketing/PR Intern	Jennifer Clark
Scorch's Executive Assistant	Koko Hunter
Music Operator	Shawn Crespin
Hip Hop Squad Coach	Luis "Weezy" Egurrola
Hip Hop Squad Coordinator:	Kari Herrick
Mercury TV Director	Hap Hopper
Mercury TV Director	Rob Hart
Mercury TV Producer	Kevin Bonham
Mercury TV Producer	Nick Williams
Mercury Editor	Martin Flores
Game Night Assistant	Steve Friesen

MARKETING PARTNERSHIPS

Sr. Vice President, Marketing Partnerships	Lynn Agnello
Vice President of Sales, Marketing Partnerships	sMatt Wright
Local Sales Manager, Marketing Partnerships	Carlissa Henry
National Sales Manager, Marketing Partnership	osDan Costello
Account Executive	Todd Merrill
Account Executive	Michael Shockley
Digital Sales Executive	Mandy Medsker
Director, Marketing Partnerships Activation	Devney Preuss
Activation Specialist	Eric Barkyoumb
Activations Specialist	Megan Gallegos
Activations Specialist	Jorge Aguirre
Promotions Manager	.Megan Montgomery
Media Traffic Manager	Benicia Thompson
Marketing Accounting Manager	Sandra Vega
Executive Assistant to the Sr. VP	
of Marketing Partnerships	April Johnson

CREATIVE SERVICES

Sr. Design Manager	Angela Woods
Graphic Designers	Cheyenne Lopez
	Erin Wolfe
	Liz Magura
	Ashley Moore

SALES AND TICKETING

JALLS AND HEALTHING	
Vice President, Ticket Operations	Brett Wojtulewicz
Ticket Manager	Adam Somers
Vice President, Sales	
Senior Director, Suite Experience	Geoff Budoff
Director, Season Sales- Suns & Mercury	
Director, Organizational Sales	Bob Hamer
TicketPASS and Group Sales Activator	Adam Glovitz
Mercury Season Sales Account Executives:	Carrie Kmetzo
•	Logan Mayer
Mercury Group Sales Account Executives:	Krissy Keen
, .	Phillip Douglas
	Hairat Agbaje
Season Sales Account Executives:	lan Davie
	Krysten Howey
	Brad Morin
	Eva Kohn
	Josh Wein
Sr. Group Sales Account Executives:	David Segal
Group Sales Account Executives:	
·	Kyle Pottinger
	Ernie Vega
	Lisa Wilson
Manager of New Business Development:	Dave Baldwin
Sales Consultants:	Kevin Scott
	Mikel Hoffman
	Jen Fusci
	Brian Kieth
	Kelly Wilson
	Trevor Van Essen
	Joseph McLean
Sales & Service Coordinator	
Asst. Sales & Service Coordinator	Kelsey Freese

Media Guide 2011

PERSONNEL



X-FACTOR EXPERIENCE	
Director, X-Factor Experience Specialist	Kyle Hudson
Sr. X-Factor Experience Specialist	Sean Bafan
X-Factor Experience Specialist	Chris Clement
	Linda Permenter
	Justin Mora
	Khalif Fortune
	Travis Campbell
PHOENIXMERCURY.COM	
Vice President, Digital	Jaramia McDaak
Sr. Manager, Digital and Multimedia	Stavan I Knak
Sr. Manager, Digital and Publishing	Inch Craana
Coordinator, Digital Analytics	
Coordinator, Digital Design	
Coordinator, Digital Design	Stafan Swiat
Coordinator, Digital Content	Brad Faye
Photo Archivist	
Assistant Photo Archivist	
ASSISTANT FILL ALCHIVIST	IVEdi VVdik
SUITE SERVICES	T . D .
Suite Event Manager	
Suite Account Coordinator	
Suite Account Coordinator	Melissa Fender
MERCURY BROADCASTING	
Director of Broadcasting	Dan Siekmann
Mercury Play-by-Play	
Sr. Videographer	
Videographer	
Producers	
	David Hughes
	Josh Hall
	Richard Mendez
Sports Editor	
Associate Producer	
Chief Engineer	Roger Dunn
US AIRWAYS CENTER	
General Manager	Ralph Marchetta
Vice President, Facility Management	Alvan Adams
Executive Assistant	
Director of Marketing	Niki Adams
Director of Telecommunications	Vicki Berryman
Director of Security	Jon Bloom
Security Coordinator	Taryn Aguilera
Director of Event Operations	Jim Bochenek
Assistant Director of Event Operations	Jen Barnett
Event Manager	Jen Irish
Director of Traffic Support Services	"Woodie" Browder
Director of Engineering	
Engineering Admin. Assistant	Shelly Kellum
Assistant Controllor	

HUMAN RESOURCES	
Vice President, Human Resources	Peter Wong
Director, Human Resources	
Benefits Manager	Daniella Gonzalez
Employment Manager	Jonathan Tellez
HR Coordinator	Mary Martinez
Administrative Assistant	Patricia Tejeda
INFORMATION SERVICES	
Vice President, Information Services	
SR Database Manager/Systems	
IT Events Coord/Network Manager	
Help Desk Manager/Admin. Support	
SR Systems Manager/Database Support	Crystal Wiecken
GAME NIGHT PERSONNEL	
Public Address Announcer	
Team Photographer	
Game Night Press Operations	
Press Room Staff	
Alexandra Flood	
STATISTICAL CREW	
Official Scorer	
Official Timer	
	Mike Lange
30-Second Clock Operator	
	Mike Orcutt
Scoreboard Operator	
	Doug King
Director of Statistical IDS	
Statistics Crew	
	Jeff Hosterman
	Tyler Barton
	Floyd Agosta
Broadcast Statistician	Eric Hodgson
OTHER INFORMATION	
Home Court	
	201 E. Jefferson Street
	Phoenix, AZ 85004
	Opened 1992
Phoenix Mercury Ticket Office	
Team ColorsMercury Purple, Mer Executive Office	
	() 2000

Ceola Coaston



PERSONNEL



Robert G. Sarver

Managing Partner

Robert Sarver, 48, who became the youngest person ever to found a national bank at the age of 23, grew up a Suns fan and attended games as a youth at Veterans Memorial Coliseum after receiving tickets as birthday gifts from Donald Diamond, one of the original owners along with Richard Bloch and Donald Pitt.

The self-made entrepreneur embarked on another challenge as the new majority owner

of the Phoenix Suns in 2004-05 and the Suns enjoyed unparalleled success as the club tied a franchise record with an NBA-best 62 wins and posted what was then the third-greatest turnaround in league history (33-game improvement). Since taking ownership of the Suns, Phoenix has made three trips to the Western Conference Finals and has a cumulative regular season record of 372-202 (.648). He currently serves on the NBA's Board of Governors and Advisory Finance Committee, as well as the Labor Relations Committee. He is also the majority owner of the Phoenix Mercury, one of the eight original WNBA franchises. The Mercury has won two WNBA Championships under Sarver (2007, 2009) and has set WNBA records for scoring average in four of the last five seasons (2006, 2007, 2009, 2010), while leading the league in scoring in a WNBA-record five consecutive seasons.

He is currently Chairman and CEO of Western Alliance Bancorporation, a \$6 billion bankholding company doing business in Arizona, California, Nevada and Colorado. He is also the co-founder of Southwest Value Partners (SVP), a real estate and investment company, since 1990 and currently serves as a director of SkyWest Airlines and Phoenix-based Meritage Corporation.

A 1979 graduate of Sabino High School in Tucson and a 1982 graduate of the University of Arizona, Sarver earned his bachelor's degree in business administration, and became a certified public accountant in 1983. Sarver spent the first 35 years of his life in Arizona and has returned after living in San Diego for nine years. Sarver has demonstrated a commitment to community and philanthropic contributions, and has helped raise over \$4 million for Phoenix Suns Charities since taking ownership of the club in 2004. Sarver and his wife, Penny, were also instrumental in helping to build the Children's Museum of Phoenix.

Sarver sits on the Board of Trustees of the Sarver Heart Center at the University of Arizona, which he helped build in memory of his late father, Jack, who was among the first to undergo heart bypass surgery. The center now houses over 40 physicians and researchers dedicated to fighting heart disease. He is also on the board of the Weil Foundation, which supports integrative medicine.

He and his wife, Penny, a Kansas City, Mo., native, have three boys.

PERSONNEL





Rick Welts

President and Chief Executive Officer Phoenix Suns

The 2010-11 season marks Rick Welts' ninth season with the Phoenix Suns and Phoenix Mercury organization and his second as the club's president and chief executive officer after being named to the post on April 30, 2009. Welts, who served seven seasons as the team's president and chief operating officer after joining the franchise in July 2002, supervises all

business operations of the Suns and oversees the club's interests in the management of US Airways Center and the Phoenix Mercury.

Welts previously served successful stints in professional basketball with the NBA league office and the Seattle SuperSonics. His association with the NBA office spanned from 1982-99 until he departed as the league's executive vice president, chief marketing officer and president of NBA Properties. Welts helped guide the revitalization of the league and its image through strong marketing initiated by the NBA and he is credited with the creation of the NBA All-Star Weekend concept in 1984, now a league highlight and a standard in both the National Hockey League and Major League Baseball.

He was also responsible for the 1992 Olympics "Dream Team" marketing program as the agent for USA Basketball. In 1998, Brandweek magazine named Welts "Marketer of the Year" for his role in creating and launching the WNBA. It was an honor he shared with former WNBA President Val Ackerman. In 2006, he was named the winner of the Splaver/McHugh "Tribute to Excellence" Award, given annually by the NBA Public Relations Directors' Association to a former member of the NBA public relations family who has demonstrated an outstanding level of performance and service during his or her career.

During his tenure at the NBA office Welts supervised league departments including corporate sponsorship and media sales, consumer products, media relations, community relations, team services, special events, creative services, and retail including the NBA Store and the "NBA City" restaurant. He was also responsible for the NBA's international business activities, from placing preseason games in foreign countries to opening the league's first international office in Australia to supervising six regional offices and 75 international employees in Asia, Europe, Australia, Mexico and Canada.

Recruited in 1982 by David Stern, then the NBA's executive vice president for business and legal affairs, Welts joined the NBA as director of national promotions for NBA Properties (NBAP). He established the corporate sponsorship department for the league and in 1983 was named vice president of marketing, NBAP. When Stern became NBA commissioner in February 1984, he promoted Welts to vice president, marketing and communications. Four years later he was promoted again to president of NBA Properties, responsible for virtually all the league's off-court revenue businesses and marketing activities. He added the title of NBA executive vice president and chief marketing officer in 1996.

Welts entered the world of the NBA in 1969 as a ball boy for the Seattle SuperSonics. He remained with the Sonics for 10 years in several different capacities, including director of public relations during Seattle's back-to-back trips to the NBA Finals and the club's lone NBA Championship in 1979.

Following his stint with the Sonics he moved in 1979 to Bob Walsh & Associates, one of the first sports marketing firms in the United States. As vice president, he was involved in creating the first sports subscription cable service (Sonics SuperChannel) as well as representing athletes in the NBA, MLB and NFL.

Welts left the NBA in June 1999 to become president of Fox Sports Enterprises, a new entity that managed Fox interests in facilities and sports teams including the Los Angeles Dodgers, Dodger Stadium, STAPLES Center, the Los Angeles Kings, Madison Square Garden, the New York Knicks and New York Rangers.

In June 2001 along with two partners, Casey Wasserman and Gary Stevenson, Welts became a partner in a sports consulting firm, ONSPORT. Prior to that start-up venture he served as president for one year of "First In Line," a joint venture between USA Network's TicketMaster & SFX.

A native of Seattle, Welts attended the University of Washington.



Ann Meyers Drysdale

General Manager, Phoenix Mercury Vice President, Phoenix Suns

One of the true pioneers in women's basketball, Hall of Famer and award-winning broadcaster Ann Meyers Drysdale enters her fifth season as General Manager of the two-time WNBA Champion Phoenix Mercury (2009,2007). Meyers Drysdale was named the third General Manager in Mercury history on Sept. 12, 2006 and added the title of president in June 2010.

Enshrined into the Naismith Basketball Hall of Fame in Springfield, Mass. as a player in 1993, Meyers Drysdale's basketball resume spans over four decades after becoming the first high school player ever to make a United States National Team in 1974.

As an amateur, Meyers Drysdale was the first woman to receive a full athletic scholarship from UCLA. The UCLA basketball legend was a four-time Kodak All-American, the first male or female to achieve that honor. Upon graduation, Meyers Drysdale held 12 of 13 school records and led the Bruins to a national championship in 1978. Meyers Drysdale, who was the first female to be named to the school's Athletic Hall of Fame and had her jersey No. 15 retired, also competed in volleyball and won a national championship in track in 1975.

An outstanding all-around player, the 5-9, 140-pound guard represented the United States in the 1976 Olympics, 1975 and '79 Pan American Games and the 1975 and '79 World Championships. She earned a silver medal as part of the first women's US Olympic Basketball team at the Montreal Games in 1976.

Meyers Drysdale remains the only female ever to sign a free-agent contract with an NBA team when she signed with the Indiana Pacers in 1979. After being released by the Pacers, she provided color commentary for Pacers broadcasts and was the first woman to broadcast an NBA game.

The first player drafted in the Women's Professional Basketball League (WBL) in 1978, Meyers Drysdale resumed her playing career for the New Jersey Gems, where she was named MVP after leading the league in steals and averaging 22.2 points. She also took home the title as one of only two women to win the ABC Sports Superstars competition three years in a row from 1981 – 1983 and was the only woman to participate in the men's competition.

Most recently, Meyers Drysdale has established herself as an expert analyst on ESPN, NBC, ABC, FOX Sports and CBS and has done commentary for men's and women's basketball, softball, tennis, volleyball and baseball since 1979. Meyers Drysdale's illustrious broadcasting resume includes the 1984, 2000, 2004 and 2008 Summer Olympics as well as a stint as a broadcaster for the 1988-89 Loyola Marymount men's basketball team, coached by former Mercury Head Coach Paul Westhead and featuring Mercury Head Coach Corey Gaines, a guard on the team. Meyers Drysdale is also a frequent contributor to WNBA.com. Her incredible sports journalism contributions were recently honored as the 2006 winner of the United States Sports Academy's (USSA) Ronald Reagan Media Award, joining an elite group of winners that includes Howard Cosell, Bob Costas, Keith Jackson, Frank Deford and Rupert Murdoch.

In her role as President and General Manager, Meyers Drysdale is in charge of all basketball operations, including player procurement, scheduling, and management of the league's salary cap.

Meyers Drysdale has five sisters and five brothers, including brother Dave Meyers, who also played college basketball at UCLA, under legendary coach John Wooden and won two NCAA Championships with teammate Bill Walton. He played five seasons (1975-80) for the Milwaukee Bucks after being one of four players traded from the Los Angeles Lakers for Kareem Abdul-Jabbar in 1975.

In 1986, she married former Los Angeles Dodgers Hall of Fame pitcher Don Drysdale and took the name Ann Meyers Drysdale. It was the first time that a married couple was members of their respective sports' Hall of Fame. The Southern Californian native and Drysdale, who passed away in 1993, have three children together: sons Don Jr. (D.J.) and Darren, and daughter Drew.

Media Guide 2011

PERSONNEL



Ann Meyers Drysdale

LICI A

- 1975-78 First four-time Kodak All-American (Male or Female)
- 1978 NCAA National Champion
- 1978 UCLA Athlete of the Year and Outstanding Basketball Player
- 1978 Broderick Award for Outstanding Collegiate Basketball Player
- 1978 Broderick Award for Outstanding Collegiate Basketball Flayer
 1978 Broderick Cup Award for Outstanding Female Athlete
- Competed in Volleyball (1977-78), Track and Field (1975, 1979);
 1975 National Champions

AAL

- 1977, '78, '79 Three-time MU and National Champions for Anna's Banana's – MVP 1978
- 1972, '73, '74 National General West

INTERNATIONAL TEAMS

- 1974 First high school player to make the USA National team, toured US vs. Soviets
- 1975, 1979 World Championship Games (Columbia 8th place, Korea – Gold Medal, captain)
- 1975, 1979 Pan Am Games (Mexico City Gold Medal, Puerto Rico – Silver Medal, captain; first woman to carry flag for USA 1979)
- 1975, 1979 Jones Cup (Taiwan two Gold Medals, captain in 1979)
- 1976 Olympic Games (Montreal Silver Medal; first time for Women's Basketball in the Olympics)
- 1977 World University Games (Bulgaria Silver Medal)
- 1979 Spatikade Games (Russia Silver Medal, captain)

PROFESSIONAL

- 1978 Number one player drafted in the WBL (first women's professional basketball league)
- 1979 Signed as a free-agent with the Indiana Pacers of the NBA; first and only woman to do so
- 1979-80 Signed with the New Jersey Gems of the WBL; MVP of the League

WOMEN'S SUPERSTARS

- 1979 Fourth-place finish
- 1980, '81, '82 First-place finish
- 1981 World Superstars, first and only woman to compete

SPEAKING

Has made presentations to athletic and corporate groups, including:

- AAU National Basketball Tourn.
- Nike Women's Sports Conference
- US Bank
- Merrill Lynch
- New York Athletic Club
- · University of Nebraska

BROADCASTING

Worked both Men's and Women's basketball, softball, tennis, volleyball and soccer in her career that began in 1979.

- 1979-80 (12 games) Indian Pacers, color commentator; first woman on an NBA broadcast
- 1980-81 University of Hawaii Men's Basketball; color commentator
- · 1982 Versatile Video; commentator
- 1983 Parade Magazine; co-host
- 1983 Metro Sports on ESPN, UCLA Men's Basketball; color commentator
- 1983-84, 87-89 ESPN, Women's Softball Nationals; color commentator
- 1984 ABC, Olympics, Los Angeles
- 1984 CBS, Men's Basketball and Women's NCM Basketball Finals, color commentator and features
- 1984 ESPN, Women's Regional Basketball Finals, semifinals for the NCAA Final; color commentator
- 1984 WTTV Indiana, Pre-game for Men's US Olympic Basketball vs. the NBA Pros; co-host
- 1984 ABC, Women's Olympic Basketball
- 1985 Sportstime, Big 8 Women's Basketball Finals
- 1985-89 ESPN, Women's West Regional Basketball Finals
- 1985-87 Sportsvision, No. 1 color commentator for Chicago-area college sports
- 1985-95 Prime Ticket, Women's collegiate basketball and softball
- 1986, '90, '94 WTBS, Goodwill Games
- 1988-89 SportsChannel, Loyola Marymount Univ. Men's Bball
- 1989-1990 KMPC Radio and UCLA Men's Basketball
- 1992-97 CBS TV Men's and Women's NCAA Basketball
- 1992-94 Creative Sports, Men's and Women's NCAA Basketball
- 1994 CBS TV Women's NCAA Volleyball
- 1994-96 ABC-TV, NCAA Women's Basketball
- 1994-96 NBC-TV, Hoop-It-Up
- 1996-Present ESPN, Women's NCAA Basketball, Regionals, Finals
- 1997-2003 NBC-TV, NBA, WNBA
- 2000, 2004, 2008 NBC-TV, Olympics

INDUCTIONS

- 1985 Orange County Sports Hall of Fame
- 1986 Cincinnati Sports HOF
- 1987 UCLA Sports Hall of Fame; first woman inducted
- 1987 Women's Sports Hall of Fame; first team athlete inducted
- 1990 California High School Sports Hall of Fame
- 1993 National Basketball HOF
- 1995 National High School HOF
- 1996 Catholic Youth Organization Hall of Fame
- 1999 First class, Women's Basketball Hall of Fame
- 2007 First class, FIBA HOF

PERSONAL

- · Ann Elizabeth Meyers Drysdale
- · Graduate of Sonora High School
- Graduate of UCLA.
- · Sons: Don, Jr., Darren
- · Daughter: Drew
- Born: March 26,1955
- · Height: 5 feet, 9 inches
- Married in 1986 to the late Baseball Hall of Famer Don Drysdale





Amber Cox

Chief Operating Officer Phoenix Mercury

Amber Cox enters her first full season as Chief Operating Officer for the two-time WNBA champion Phoenix Mercury after being promoted to the position in June 2010. Cox is responsible for overseeing all business operations of the Mercury including ticket and sponsorship revenue, advertising, public relations and community relations.

Prior to taking over as COO, Cox had served as the director of Marketing for the Mercury for the previous five seasons, in addition to leading the marketing efforts for the Phoenix RoadRunners, the Valley's former minor league hockey team for three seasons, from 2006-2009.

Before joining the Mercury, Cox served as assistant director of athletics, in charge of media relations and development at Columbia College in Columbia, Mo. She administered and implemented statewide marketing strategies for five sports in addition to building internal promotions targeting students, faculty and staff. Her duties also included managing the office of sports information and game operations, as well as coordinating the duties of the athletic departments' fundraising and community relations efforts.

Additionally, Cox served as the Sports Information Director for the American Midwest Conference (AMC) as well as the National Association of Intercollegiate Athletics (NAIA) Region V. For both organizations, she compiled and distributed weekly statistical information to 18 member institutions. She also administered all-conference voting and player of the week selection for six sports.

Cox also spent time at Visionworks Marketing and Communications as an account executive, supervising all phases of development plans for the firm's clients and serving as the financial officer.

Cox, a Missouri native, earned her Bachelor's Degree in Communications/Journalism and Master's Degree in Business Administration from William Woods University in Fulton, Mo. She also currently serves on the Phoenix Women's Sports Association board of directors.

PERSONNEL





Corey Gaines

Head Coach

A 21-year veteran of fastbreak basketball on the collegiate, professional and international levels, Corey Gaines is enters his fourth season as head coach of the Phoenix Mercury. Gaines was named the club's seventh head coach on Nov. 7, 2007, and served as a player development coach for the NBA's Phoenix Suns during the 2010-11 season.

Gaines garnered the promotion to the head spot after serving under mentor and former head coach Paul Westhead for two seasons as the top assistant in charge of an offense that set WNBA records for scoring average in both 2006 (87.1) and 2007 (89.0). With Gaines on the

sideline, the Mercury has led the league in scoring in five consecutive seasons and has set WNBA scoring records in four of the last five seasons, including 2010 (93.9 ppg).

In his first season as head coach, Gaines led the Mercury to a 16-18 record, narrowly missing a postseason berth in the highly-competitive Western Conference. In 2009, the Mercury was the first team to secure a playoff spot and entered the postseason as the WNBA's top-seeded team. Gaines led the team to the WNBA Finals, where the Mercury defeated the Indiana Fever in five games to hoist the 2009 championship trophy at US Airways Center on Oct. 9, 2009.

As a collegiate athlete, the Los Angeles native spent his first three seasons at UCLA alongside Reggie Miller before transferring to Loyola Marymount in 1986 to play for former Mercury Head Coach Paul Westhead, who coached Phoenix to its first WNBA title in 2007. Gaines learned the fastbreak offense under the "Guru of Go" during the 1986-87 season while redshirting at LMU before becoming the starting point guard the following season and helping to engineer a 26-game win streak as a teammate of Bo Kimble and Hank Gathers.

Originally selected by the Seattle Supersonics in the third round (65th overall) of the 1988 NBA Draft, Gaines spent five seasons with five different NBA teams, earning a trip to the 1994 NBA Finals with the New York Knicks. Gaines played 12 years internationally, including a stint as the starting point guard with Scavalini in Italy playing against a Benetton team, which was coached at the time by former Phoenix Suns Head Coach Mike D'Antoni.

The well-traveled 45-year-old re-joined Westhead in the ABA with the Long Beach Jam in 2003, serving as a player and an assistant coach before taking over as head coach and leading the team to a championship. Gaines coached a squad with six current and former NBA players including Matt Barnes (Orlando Magic), Matt Carroll (Dallas Mavericks), Yuta Tabuse and Dennis Rodman.



Julie Hairgrove Assistant Coach

Julie Hairgrove enters her seventh season with the Phoenix Mercury after spending the previous two seasons as an assistant coach at Loyola Marymount University.

Prior to becoming an assistant at Loyola Marymount, Hairgrove played point guard at the University of Arizona. In four seasons, Hairgrove was a four-year starter and led her team to the NCAA tournament each year. She led the Wildcats as a team captain for three seasons.

Besides playing basketball, Hairgrove worked as an assistant coach at Lute Olson's basketball camps and served on the Student-Athlete Advisory Board. She completed her bachelor's degree in social and behavioral sciences in communication and minored in business.

Hairgrove is the granddaughter of NCAA Hall of Famer and former University of Arizona coach Lute Olson. She and her husband Mike are the proud parents of three daughters, Madison (5), Hailey (3) and Grace (1).



Bridget Pettis Director of Basketball Operations

Bridget Pettis enters her 11th season with the Mercury as a front office executive, coach or player. It will mark Pettis' second season as Director of Basketball Operations after serving as an assistant coach the previous three seasons. In her new capacity, Pettis is responsible for player development, scouting and team administrative duties.

A nine-year veteran of the WNBA, Pettis was an original member of the inaugural Mercury club in 1997, selected by the team with the seventh pick in the 1997 Elite Draft. The University of Florida product played in a club-record 154 consecutive games from 1997-2001 and owns career averages of 6.2 points, 2.0 rebounds, 1.4 assists in 228 career games.

Pettis, who returned to play for the Mercury in 2006 before retiring midway through the season, was honored along with former teammates Michele Timms and Jennifer Gillom and former coach Cheryl Miller with a banner that hangs permanently in US Airways Center. The ceremony was held at halftime of the Mercury's June 6, 2006 game vs. Sacramento.

Pettis played 14 years internationally in Italy, Turkey and Spain.



Tamara Poole Head Athletic Trainer

A veteran of athletic training and sports medicine in women's professional sports, Tamara Poole enters her sixth season with the Mercury in 2011 as Head Athletic Trainer. Just the second head trainer in Mercury history, Poole acts as a medical liaison with the team's medical and organizational staff, focusing on injury prevention and management. She also assists the team with travel administration.

Prior to join the Mercury, Poole served as Head Athletic Trainer of the WNBA's Connecticut Sun, Seattle Storm and served two seasons with the Charlotte Sting. Poole's experience also includes stints in the CBA, ABL and Italian Women's Professional League.

A 1995 graduate of California State Dominguez Hills in Carson, Calif., Poole has a degree in Physical Education with an emphasis in athletic training and a minor in biology.



2011 MEDIA GUIDE PLAYERS



2011 PHOENIX MERCURY OFFICIAL ROSTER

MERCURY ALPHABETICAL ROSTER

NO.	PLAYER	POS.	HT.	WT.	BIRTHDATE	EXP	FROM/YEAR
24	DeWanna Bonner	G/F	6-4	137	08/21/1987	2	Auburn '09
45	Kara Braxton	F/C	6-6	225	02/18/1983	6	Georgia '05
4	Candice Dupree	F	6-2	175	08/16/1984	5	Temple '06
9	Marie Ferdinand-Harris	s G	5-9	162	10/13/1978	9	Louisiana State '01
21	Alexis Gray-Lawson	G	5-8	176	04/21/1987	R	California '10
2	Temeka Johnson	G	5-3	142	09/06/1982	6	Louisiana State '05
23	Taylor Lilley	G	5-6	130	02/29/1988	1	Oregon '10
1	Yuko Oga	G	5-6	135	10/17/1982	1	Japan
43	Nakia Sanford	C/F	6-4	195	05/10/1976	8	Kansas '03
34	Olayinka Sanni	F/C	6-2	200	08/21/1986	2	West Virginia '08
22	Brittany Spears	G/F	6-1	164	09/27/1988	R	Colorado '11
11	Ketia Swanier	G	5-7	150	08/10/1986	3	Connecticut '08
3	Diana Taurasi	G	6-0	163	06/11/1982	7	Connecticut '04
13	Penny Taylor	F	6-1	165	05/24/1981	9	Australia

Head Coach: Corey Gaines (Loyola Marymount) **Assistant Coach:** Julie Hairgrove (Arizona)

Director Of Basketball Operations: Bridget Pettis (Florida) **Athletic Trainer:** Tamara Poole (Cal. State-Dominguez Hills) **Strength And Conditioning Coach:** Ben Hadley (Arizona State)

NUMERICAL ROSTER

1	Yuko Oga	11	Ketia Swanier	24	DeWanna Bonner
2	Temeka Johnson	13	Penny Taylor	34	Olayinka Sanni
3	Diana Taurasi	21	Alexis Gray-Lawson	43	Nakia Sanford
4	Candice Dupree	22	Brittany Spears	45	Kara Braxton
9	Marie Ferdinand-Harris	23	Taylor Lilley		

PLAYERS Western

DEWANNA BONNER

GUARD/FORWARD

HEIGHT: 6-4 WEIGHT: 137

BIRTHDATE: August 21, 1987 BIRTHPLACE: Fairfield, Alabama COLLEGE: Auburn WNBA EXP: 2 years

ACQUIRED: Selected with the fifth overall pick

in the first round of the 2009 WNBA Draft on April 11, 2009 24



WNBA REGULAR SEASON/CAREER HIGHS

Points
Field Goals Made
Field Goals Attempted
Three Point Field Goals Made
Three Point Field Goals Attempted
Free Throws Made
Free Throws Attempted
Offensive Rebounds
Defensive Rebounds
Total Rebounds
Steals
Blocks
Minutes Played

2010 SEASON HIGHS

24 Twice **9** vs. LA, 6/4

16 at SEA, 7/27

4 at ATL, 6/29 **6** at ATL, 6/29

9 vs. SEA, 5/22 **11** vs. SEA, 5/22

5 vs. SEA, 5/22

12 vs. ATL, 5/28 **13** vs. ATL, 5/28

5 at ATL, 6/29 **3** at NY, 8/14

3 Five Times **37** at ATL, 6/29

CAREER HIGHS

24 Twice

9 vs. LA, 6/4/10

16 at SEA, 7/27/10

4 at ATL, 6/29/10

6 at ATL, 6/29/10

9 Twice

II IWICE

5 Five Times

12 vs. ATL, 5/28/10

13 vs. ATL, 5/28/10

5 at ATL, 6/29/10

3 Twice

3 Seven Times **37** at ATL, 6/29/10



DEWANNA BONNER (CONTINUED)

WNBA CAREER

CAREER CAPSULE

- WNBA champion (2009).
- Two-time WNBA Sixth Woman of the Year (2009, 2010)... Only player in league history to win the award multiple times.
- Matched or outscored opponent's entire bench six times when coming off the bench herself.
- Nine career double-doubles.
- Originally selected with the fifth overall pick (first round) in the 2009 WNBA Draft on April 9, 2009

2010 WNBA SEASON

- 2010 WNBA Sixth Woman of the Year
- Second WNBA season: Averaged career highs in scoring (12.0 points) and rebounding (6.1).
- Shot a career-high 46.5 percent from the field... 35.8 percent from the three-point line, 20.4 percent better than rookie campaign.
- Ranked first in scoring and first in rebounding among WNBA players who came off the bench in at least 15 games.
- Single-handedly outscored the opponent's entire bench three times when coming off the bench herself.
- Collected career highs in threes made (4), assists (5), steals (3) and minutes played (37) in two of four starts (June 29 at Atlanta, August 14
 at New York).
- Scored a career-high 24 points on two separate occasions (May 22 vs. Seattle, June 4 vs. Los Angeles).
- Reached the 20-point mark three times... 15+ points 12 times... double figures 20 times.
- Tied a franchise record with 12 defensive rebounds May 28 vs. Atlanta.
- Recorded four double-doubles.
- Ranked seventh in the league in blocks per game (1.1)... Led the team in blocks a team-high 14 times.

2009 WNBA SEASON

- WNBA champion
- 2009 WNBA Sixth Woman of the Year
- Led Mercury in rebounding (5.8 rpg, 21st-WNBA)
- Ranked third on the team in scoring (11.2 ppg, 35th-WNBA)
- Led the team in rebounding a team-high 15 times
- Led the team in scoring three times
- Grabbed 70 offensive rebounds (10th-WNBA)
- Recorded 10+ points and 5+ rebounds 16 times
- Recorded 15+ points nine times
- Posted a team-high five double-doubles. The Mercury recorded seven total double-doubles in all of 2008, led by Tangela Smith's three
- Matched or outscored the entire opponent bench three times
- Ranked first in the league among rookies in rebounding (5.8 rpg), second in blocks (0.74 bpg), third in scoring (11.2 ppg), fourth in free
 throw percentage (.812), field goal percentage (.457), fifth in minutes (21.3 mpg) and sixth in steals (0.68)
- Became first Mercury rookie in franchise history to record a double-double in a WNBA debut with 16 points and 11 rebounds on June 6
- Selected with the fifth overall pick (first round) in the 2009 WNBA Draft on April 9, 2009

COLLEGE CAREER

- Led the SEC in scoring in 2008-09, becoming the first Auburn player to do so
- As a senior in 2008-09, posted averages of 21.1 points (9th- NCAA Division I) and 8.5 rebounds in 33.0 minutes per game
- Was one of eight players in the country ranked in the top 25 in scoring and top 80 in rebounding in 2008-09
- Posted eight double-doubles in 2008-09
- Second player ever at Auburn to lead the team in scoring and rebounding all four years (Becky Jackson, 1981-84)
- Started all 126 games in which she appeared at Auburn
- Set an Auburn career scoring record with 2,162 points (prev. Becky Jackson)
- Set an Auburn single-season scoring record of 716 points (prev. Carolyn Jones)
- Ranks second on Auburn's all-time rebounding list with 1,047 total rebounds
- Her 600 career free throws stands as a school record, surpassing the previous mark by more than 150 made free throws
- Averaged 17.2 points and 8.3 rebounds in four seasons at Auburn
- SEC Player of the Year (2009)
- Naismith, Wooden and Wade Award Finalist (2009)



DEWANNA BONNER (CONTINUED)

- State Farm/WBCA All-America First Team (2008-09)
- USBWA and ESPN.com First Team All-American (2008-09)
- AP Second Team All-American (2008-09)
- Honorable Mention All-American (2007-08)
- Three-time First Team All-SEC (2008-09, 2007-08, 2006-07)
- Associated Press First Team All-SEC (2007-08)
- SEC All-Tournament Team (2007-08)
- SEC All-Freshman Team (2005-06)

INTERNATIONAL/NATIONAL TEAM

- Spent the 2010-11 offseason playing for Rivas Ecopolis in Madrid, Spain. Ranked third in scoring (18.8 points per game) and ninth in rebounding (8.5 rebounds) for Euroleague play.
- Was named a 2011 Euroleague All-Star.
- Was named Euroleague Player of the Week Dec. 11, 2010 following a 33-point, 13-rebound performance.
- Spent 2009-10 offseason playing for Frisco Sika Brno in Brno, Czech Republic
- Gold medalist USA Basketball U21 National Team FIBA Americas U21 Championship
- Gold medalist USA Basketball U20 National Team in FIBA Americas U20 Championship

PERSONAL

- Daughter of LaShelle Bonner and Greg McCall
- Has three siblings: two sisters (Vin'Centia Dewberry & Erica Mccall) and one brother (Justin Mccall)
- Wears No. 24 in honor of her mother, who wore the number in high school
- Attended Fairfield High School in Fairfield, Alabama, where she became the first athlete in school history to have her jersey retired on April 24, 2009
- Favorite TV shows are Sportscenter, Fresh Prince of Bel-Air and Sanford & Son
- Aside from basketball, enjoys volleyball and cooking

CAREER SEASON STATISTICS

	FIELD GO YEAR TEAM G MIN FG FGA					DALS	3-	PT F.	G.'S	FRE	E THI	ROWS		REBO	UND	S		MI	SCEI	.LAN	IEOU	IS		SCO	RING
YEAR	TEAM	G	MIN	FG	FGA	PCT	FG	FGA	PCT	FT	FTA	PCT	OFF	DEF	TOT	RPG	AST	APG	PF	DQ	STL	T0	BLK	PTS	PPG
2009	PHOENIX	34	724	127	278	.457	2	13	.154	125	154	.812	70	126	196	5.8	13	0.4	70	0	23	34	25	381	11.2
2010	PHOENIX	32	813	132	284	.465	19	53	.358	100	119	.840	67	129	196	6.1	40	1.3	58	0	22	41	37	383	12.0
TOTA	LS	66	1537	259	562	.461	21	66	.318	225	273	.824	137	255	392	5.9	53	8.0	128	0	45	75	62	764	11.6

CAREER PLAYOFF STATISTICS

	FIELD GO FEAR TEAM G MIN FG FGA					3-	PT F	.G.'S	FRE	E THI	ROWS		REBO	UND	S		MI	SCE	LLAN	IEOU	IS		SCO	RING
YEAR TEAM	G	MIN	FG	FGA	PCT	FG	FGA	PCT	FT	FTA	PCT	OFF	DEF	TOT	RPG	AST	APG	PF	DQ	STL	TO	BLK	PTS	PPG
2009 PHOENIX	11	186	34	69	.493	0	1	.000	29	35	.829	17	30	47	4.3	3	0.3	13	0	5	7	6	97	8.8
2010 PHOENIX	4	91	11	24	.458	3	4	.750	5	6	.833	3	10	13	3.3	2	0.5	14	0	3	3	7	30	7.5
TOTALS	15	277	45	93	.484	3	5	.600	34	41	.829	20	40	60	4.0	5	0.3	27	0	8	10	13	127	8.5

CAREER FINALS STATISTICS

	FIELD GOAL G MIN FG FGA PO				OALS	3-	PT F.	G.'S	FREE	: TH	ROWS	- 1	REBO	UNE	S		MIS	CELL	.ANE	OUS		SCO	RING
YEAR TEAM	G	MIN	FG	FGA	PCT	FG	FGA	PCT	FT	FTA	PCT	OFF	DEF	TOT	RPG	AST	APG	PF	DQ	STL	BLK	PTS	PPG
2009 PHOENIX	5	75	11	25	.440	0	0	_	15	19	.789	7	9	16	3.2	1	0.2	6	0	2	5	37	7.4
TOTALS	5	75	11	25	.440	0	0	_	15	19	.789	7	9	16	3.2	1	0.2	6	0	2	5	37	7.4



KARA BRAXTON

FORWARD/CENTER

HEIGHT: 6-6 WEIGHT: 225

BIRTHDATE: February, 18, 1983 BIRTHPLACE: Tallahassee, Florida COLLEGE: Georgia WNBA EXP: 6 years

ACQUIRED: Acquired from Tulsa via trade

on July 21, 2010, signed a contract extension on August 20

45



WNBA REGULAR SEASON/CAREER HIGHS

Points
Field Goals Made
Field Goals Attempted
Three Point Field Goals Attempted
Three Point Field Goals Attempted
Free Throws Made
Free Throws Mate
Free Throws Attempted
Offensive Rebounds
Defensive Rebounds
Total Rebounds
Assists
Steals
Blocks

Minutes Played

2010 SEASON HIGHS

20 vs. MIN, 7/29

9 vs. MIN, 7/29

19 at ATL, 6/23

1 at IND, 7/8

1 Four Times

5 Three Times

10 at NY, 8/14

5 vs. LA, 7/13

6 Three Times

10 vs. LA, 7/13 **4** Three Times

5 at IND, 7/8

4 at MIN, 6/8

24 Twice

CAREER HIGHS

26 vs. ATL, 6/29/08

12 vs. ATL, 7/22/09

19 at ATL, 6/23/10

1 at IND, 7/8/10

1 Nine Times

8 at SEA, 6/7/08

11 at WAS, 9/11/08

8 vs. CHI, 8/9/09

12 at CON, 7/11/09

13 at CON, 7/11/09

4 Six Times

5 Twice

4 Twice

35 Twice

Media Guide 2011



KARA BRAXTON (CONTINUED)

WNBA CAREER

CAREER CAPSULE

- Two-time WNBA Champion (2006, 2008)
- 2007 WNBA All-Star game starter
- Named to the 2005 All-Rookie team
- Acquired by Phoenix on July 23, 2010 in a trade sending Nicole Ohlde and a 2011 first round draft pick to Tulsa
- Originally selected seventh overall (first round) by the Detroit Shock in the 2005 WNBA Draft

2010 WNBA SEASON

- Averaged a career-high 9.9 points per game.
- Ranked sixth in the WNBA in field goal percentage shooting 51.6 percent from the field
- Single-handedly outscored the opponent's entire bench twice while coming off the bench herself: Braxton 17 San Antonio 16, Aug. 6;
 Braxton 16 Los Angeles 4, Aug. 17
- Mercury home debut on July 29 vs. Minnesota: Season-high 20 points on 9-of-13 shooting, six rebounds and three assists in 18 minutes off the hench
- Mercury debut July 24 at Minnesota: Seven points and two rebounds in 15 minutes
- With Phoenix: 11.1 points on 54.4 percent shooting, 4.8 rebounds and 24 minutes in 13 games
- With Tulsa: 9.3 points on 50 percent shooting, 4.6 rebounds and 16.8 minutes in 22 games
- Averaged 12.8 points and 4.0 rebounds in four games against the Mercury while playing for Tulsa
 Acquired from Tulsa on July 23 in exchange for Nicole Ohlde and a 2011 first round draft pick

2009 WNBA SEASON

- Appeared in 28 games for the Detroit Shock, starting twice
- Set new career highs averaging 9.0 points, 6.0 rebounds, and 18.0 minutes
- Shot a career-high 52.7 percent from the field
- Topped the 1,000-point mark for her WNBA career
- Ranked fifth on her team in scoring, third in rebounding and led the squad in field-goal percentage
- Grabbed a career-high 13 rebounds against Connecticut on July 11

2008 WNBA SEASON

- WNBA Champion (Detroit Shock)
- Appeared in 33 games, including 10 starts, and averaged a career-high 8.9 points and 5.1 rebounds in 17.9 minutes per game (also a career high)
- In 10 games as a starter averaged 9.1 points and 6.1 rebounds in 19.4 minutes per game
- Recorded a career-high 24 blocks
- Played in the 100th game of her career at Minnesota May 18
- Scored a career-high 26 points vs. Atlanta June 29
- Tied her career high in assists with four vs. Connecticut July 8
- Registered her 50th career block vs. Washington July 11
- Grabbed the 500th rebound of her career vs. Los Angeles July 22

2007 WNBA SEASON

- Made second straight WNBA Finals appearance with the Detroit Shock, losing in five games to the Phoenix Mercury
- Averaged 6.7 points and then a career-high 5.4 rebounds per game
 - WNBA All-Star starte
- Surpassed the 500-point mark with a 15-point outing vs. the Washington Mystics on July 28th

2006 WNBA SEASON

- WNBA Champion (Detroit Shock)
- Finished second on the team in scoring (4.3) and rebounding (3.4) off the bench
- Led the team in scoring on one occasion and in rebounding three times
- Connected on 47.8 percent of her field goal attempts in home games and 34.2 percent on the road

2005 WNBA SEASON

- Named to the WNBA All-Rookie Team
- Ranked fourth among rookies in scoring (6.9), fifth in rebounding (3.0) and third in field goal percentage (97-of-210, .462)
- Established a Shock rookie record by scoring 18 points in her first pro game vs. Connecticut on May 21
- Made her first WNBA start on June 24 vs. Washington
- Averaged 8.4 points and connected on 52.2 percent of her field goal attempts in 17 home games and 5.3 points and 38.9 percent shooting in 16 road games

COLLEGE CAREER

- Averaged 13.7 points, 8.0 rebounds, 1.2 assists, 1.25 blocks, 1.35 steals and 25.5 minutes while shooting 47.8% (108-226 FG) in 20 games in 2003-04, her junior season
- Did not play during her senior season at Georgia due to pregnancy
- Finished her three-year collegiate career at Georgia with averages of 15.4 points, 7.3 rebounds, 2.0 assists, 1.93 blocks, 1.53 steals, and 24.3
 minutes while shooting 52.6% (440-836 FG) in 71 games



- KARA BRAXTON (CONTINUED)
- In her sophomore season she was tabbed first-team pre-season All-SEC at the league's media day • Posted double-doubles in seven of 21 games including back-to-back outing against No. 15 South Carolina and No. 18 Vanderbilt
- In 2002, named All-SEC First Team and SEC Freshman of the Year with averages of 16.3 points, 6.8 rebounds, 2.3 assists and 24.5 minutes while shooting 54.0% (198-367 FG) from the field

INTERNATIONAL/NATIONAL TEAM

- Spent the 2010-11 offseason playing for Liaoning Hengye in the Women's Chinese Basketball Association
- Spent the 2009-10 offseason playing for Liaoning Hengye in the Women's Chinese Basketball Association...won the league championship and was named league MVP
- Spent the 2008-09 offseason playing for Wisla Krako in Poland... won the league championship
- Spent the 2007-08 offseason playing for Besitas in Istanbul, Turkey
- Spent the 2006-07 offseason playing for Wisla Krako in Poland... won the league championship

PERSONAL

- Full name is Kara Liana Brown-Braxton
- Born in Tallahassee, FL, spent 12 years as a resident of Jackson, MI
- Daughter to Christine Brown and Quentin Braxton
- Father starred collegiately at Portland (Ore.) State and was drafted by the Portland Trail Blazers in 1975
- Has a twin sister named Kimberly Braxton
- Gave birth to son, Jelani Thurman, on January 15, 2005
- Boyfriend and Jelani's father, Odell Thurman, was drafted in the second round of the 2005 NFL Draft (48th overall) by the Cincinnati Bengals a week after Kara was drafted in the WNBA

CAREER SEASON STATISTICS

	DALS	3-	PT F	.G.'S	FRE	E THI	ROWS	- 1	REBC	UND	S		MI	SCEI	.LAI	NEOU	IS		SCOR	RING				
YEAR TEAM	G	MIN	FG	FGA	PCT	FG	FGA	PCT	FT	FTA	PCT	OFF	DEF	TOT	RPG	AST	APG	PF	DQ	STL	TO	BLK	PTS	PPG
2005 DETROIT	33	455	97	210	.462	0	1	.000	33	60	.550	42	58	100	3.0	14	0.4	78	0	18	52	13	227	6.9
2006 DETROIT	34	360	58	143	.406	0	2	.000	30	48	.625	42	75	117	3.4	26	8.0	83	1	11	53	11	146	4.3
2007 DETROIT	31	545	84	188	.447	0	0	-	39	58	.672	54	112	166	5.4	16	0.5	91	2	14	62	16	207	6.7
2008 DETROIT	33	590	107	258	.415	0	2	.000	81	109	.743	48	120	168	5.1	27	8.0	84	1	14	54	24	295	8.9
2009 DETROIT	28	504	106	201	.527	0	0	-	40	62	.645	66	101	167	6.0	41	1.5	79	0	19	51	18	252	9.0
2010 TULPHO.	35	593	146	283	.516	1	4	.250	55	81	.679	55	108	163	4.7	45	1.3	91	0	33	93	22	348	9.9
TOTALS	194	3048	598	1283	.466	1	9	.111	278	418	.665	307	574	881	4.5	169	0.9	506	4	109	365	104	1475	7.6

CAREER PLAYOFF STATISTICS

	OALS	3-	PT F	.G.'S	FRE	E THI	ROWS	- 1	REBO	UND	S		MI	SCEL	.LAN	IEOU	IS		SCOI	RING				
YEAR TEAM	G	MIN	FG	FGA	PCT	FG	FGA	PCT	FT	FTA	PCT	OFF	DEF	TOT	RPG	AST	APG	PF	DQ	STL	TO	BLK	PTS	PPG
2005 DETROIT	2	36	5	18	.278	0	0	-	5	6	.833	4	3	7	3.5	2	1.0	5	0	0	3	0	15	7.5
2006 DETROIT	10	123	22	52	.423	0	0	-	6	11	.545	8	20	28	2.8	6	0.6	27	0	8	18	4	50	5.0
2007 DETROIT	11	170	30	64	.469	0	1	.000	17	24	.708	21	39	60	5.5	5	0.5	29	0	3	20	8	77	7.0
2008 DETROIT	9	180	32	64	.500	0	0	-	13	20	.650	20	28	48	5.3	9	1.0	22	0	4	17	5	77	8.6
2009 DETROIT	5	96	20	37	.541	0	0	-	8	14	.571	12	22	34	6.8	7	1.4	10	0	4	12	7	48	9.6
2010 TULPHO.	4	53	16	27	.593	1	1	1.000	3	7	.429	4	6	10	2.5	3	8.0	7	0	1	7	1	36	9.0
TOTALS	41	658	125	262	.477	1	2	.500	52	82	.634	69	118	187	4.6	32	8.0	100	0	20	77	25	303	7.4

CAREER FINALS STATISTICS

	OALS	3-	PT F.G	i.'S	FRE	E THI	ROWS	- 1	REBO	UND	S		MI	SCEI	.LAN	IEOU	S		SCO	RING				
YEAR TEAM	G	MIN	FG	FGA	PCT	FG	FGA I	PCT	FT	FTA	PCT	OFF	DEF	TOT	RPG	AST	APG	PF	DQ	STL	TO	BLK	PTS	PPG
2006 DETROIT	5	79	12	26	.462	0	0	-	5	9	.556	5	8	13	2.6	3	0.6	15	0	5	8	2	29	5.8
2007 DETROIT	5	75	16	38	.421	0	0	-	9	11	.818	15	19	34	6.8	4	8.0	8	0	0	11	3	41	8.2
2008 DETROIT	3	66	15	29	.517	0	0	-	1	4	.250	7	10	17	5.7	4	1.3	7	0	3	4	2	31	10.3
TOTALS	13	221	43	93	.462	0	0	-	15	24	.625	27	37	64	4.9	11	8.0	30	0	8	23	7	101	7.8

CAREER ALL-STAR STATISTICS

FIELD GOA						3-	PT F.G	.'S	FRE	E THE	ROWS	- 1	REBO	UNI	os		MI	SCE	LLAN	IEOU	IS		SCO	RING
YEAR TEAM	G	MIN	FG	FGA	PCT	FG	FGA F	CT	FT	FTA	PCT	OFF	DEF	TOT	RPG	AST	APG	PF	DQ	STL	TO	BLK	PTS	PPG
2007 DETROIT	1	12	2	7	.286	0	0	_	0	0	_	2	2	4	4.0	0	0.0	0	0	0	1	0	4	4.0
TOTALS	1	12	2	7	286	0	0	_	0	0	_	2	2	4	4.0	0	0.0	0	n	n	1	0	4	40

PLAYERS



CANDICE DUPREE

FORWARD

HEIGHT: 6-2 COLLEGE: Temple WEIGHT: 175 WNBA EXP: 5 years

BIRTHDATE: August 16, 1984 Acquired from Chicago in a three-ACQUIRED: **BIRTHPLACE: Midwest City, Oklahoma**

team trade on March 30, 2010





WNBA REGULAR SEASON/CAREER HIGHS

2010 SEASON HIGHS CAREER HIGHS Points 32 at MIN, 7/24 32 at MIN, 7/24/10 **Field Goals Made** 13 at MIN, 7/24 13 at MIN, 7/24/10 **Field Goals Attempted** 18 vs. SEA, 7/14 26 at DET, 7/10/07 **Three Point Field Goals Made** 3 Twice Three Point Field Goals Attempted 1 vs.CON, 6/20 5 Twice Free Throws Made 7 at LA, 8/17 10 Three times Free Throws Attempted 8 at MIN, 7/24 12 Twice Offensive Rebounds 6 vs. SAN, 6/18 8 vs. LA, 6/3/08 **Defensive Rebounds** 12 at MIN, 7/24 14 vs. IND, 8/7/07 **Total Rebounds** 16 at MIN, 7/24 20 vs. IND, 8/7/07 Assists 5 at SAN, 8/3 7 vs. DET. 8/31/08 Steals 4 at TUL, 5/25 5 at SAC, 7/7/09 Blocks 3 at LA, 8/17 4 Twice **Minutes Played** 52 vs. SEA, 7/14 52 vs. SEA, 7/14/10



CANDICE DUPREE (CONTINUED)

WNBA CAREER

CAREER CAPSULE

- Three-time WNBA All-Star (2009, 2007, 2006)
- Owns career averages of 15.6 points and 7.3 rebounds in 32.1 minutes (169 games)
- Has appeared in all 34 games in four of her five seasons... Missed just one game in her career (2007).
- Has started all but three games she has played in (166-169) including all 34 in each of the last three seasons
- Enters 2011 season with 108 consecutive starts, the second-longest active streak in the WNBA
- Holds Mercury franchise records for highest field goal percentage in a season (.664, 2010) and most field goals made in a game without a
 miss (9, June 12, 2010).
- Was acquired from Chicago in a three-team trade that sent Cappie Pondexter and Kelly Mazzante to New York on March 30, 2010
- Originally selected sixth overall (first round) by the Chicago Sky in the 2006 WNBA Draft

2010 WNBA SEASON

- Started all 34 games in first season with the Mercury.
- Recorded 17 points and 10 rebounds, both team-highs, in her Mercury debut May 15 vs. Los Angeles.
- Shot a franchise record 66.4 percent (231-of-348) from the field... Second-best performance in WNBA history.
- Made 14 consecutive field goals from June 10-12, tying the second-best performance in WNBA history.
- Set franchise record for most field goals made in a game without a miss (9-of-9) June 12 vs. Tulsa.
- Shot better than 80 percent from the field in eight games.
- July: Season-high scoring in three-straight games... Five new scoring marks overall... Averaged 22.3 points, 69.7 percent (85-of-122) shooting and 9.3 rebounds... Three double-doubles.
- Recorded a team-high eight double-doubles... Tied for eighth most in the league.
- Led the team in rebounding 18 times.
- Ranked 12th in the WNBA in scoring (15.7 points), eighth in rebounding (7.6) and second in free throw percentage (.936, 73-78).
- Named Western Conference player of the Week on July 12 after scoring a season-high 25 points (11-of-17, .647) and grabbing a game-high 12 rebounds vs. Los Angeles on July 6.
- Recorded her 1,000th rebound May 25 at Tulsa giving her 2,000 points and 1,000 rebounds for her career.

2009 WNBA SEASON

- 2009 WNBA All-Star
- Started all 34 games for the Sky, playing 1,185 minutes (2nd-WNBA)
- Ranked 11th in the WNBA in scoring, averaging a team-high 15.7 points
- Ranked 2nd in the league in total rebounds (268) and third in rebounds per game (7.9)
- Recorded career-highs in rebounding (7.9 rpg), three-point field goal percentage (.387) and free throw percentage (.785)
- Tallied a career-high 24 made three-pointers after recording just one made three-pointer in her first three seasons combined
- Recorded a season-high 28 points at Seattle on July 12
- Recorded a team-high nine double-doubles, third-most in the league
- Notched consecutive double-doubles twice
- Scored 20+ points a team-high 11 times
- Grabbed 10+ rebounds a team-high 11 times

2008 WNBA SEASON

- Started all 34 games for the Sky
- Averaged a team-high 16.3 points, team-best 7.9 rebounds and 1.3 blocks per game
- Ranked third in the WNBA in both total rebounds (270) and defensive rebounds (193), both team-highs
- Ranked fifth in the league in blocked shots (45)
- Shot a career-high tying 45.7 percent from the field
- Notched a season-high 28 points twice (at Phoenix on June 20; at Houston on July 26)

2007 WNBA SEASON

- 2007 WNBA All-Star
- Appeared in and started 33 games for Chicago (missed one game due to death in family)
- Posted a career-high 16.5 points and team-high 7.7 rebounds in her second year in the WNBA
- Grabbed a Sky franchise-record and career-high 20 rebounds on August 7 vs. Indiana
- Recorded a career-high 29 points on May 31 vs. Connecticut (OT)
- Ranked third in the WNBA in rebounds per game with a 7.7-rebound average
- Was named Eastern Conference Player of the Week for the week ending Sunday, June 17

2006 WNBA SEASON

- 2006 WNBA All-Star
- Was named to the 2006 WNBA All-Rookie team
- Was the first draft pick all-time for the Chicago Sky franchise, selected with the sixth overall pick (first round) in the 2006 WNBA Draft



CANDICE DUPREE (CONTINUED)

- In her rookie season, averaged a team-high 13.7 points, 5.5 rebounds and 1.8 assists in 34 games for the Sky
- Shot a career-high 45.7 percent from the field
- Scored in double-figures 26 times, recording a season-high 25 points on July 30 vs. Indiana

COLLEGE CAREER

- Graduated from Temple University, where she played for WNBA great Dawn Staley. The two later became the only coach-player duo to compete against each other in the WNBA in 2006
- As a senior, played in every game for the Owls, averaging 17.4 points and 8.0 rebounds
- In 2006, was nominated for pre-season John R. Wooden Award and pre-season WBCA/State Farm Wade Trophy
- In 2005, was named AP All-American Honorable Mention, Atlantic 10 Player of the Year and Atlantic 10 Defensive Player of the Year
- Two-Time Most Outstanding Player in the Atlantic 10 Tournament (2004, 2005)

INTERNATIONAL/NATIONAL TEAM

- Spent 2010-11 playing for Good Angels in Kosice, Slovakia.
- Averaged a double-double in 2011 Euroleague play with 15.4 points (17th best in Euroleague) and 10.2 rebounds (third best).
- Gold medalist USA Basketball National Team FIBA World Championship for Women 2010
- Spent 2009-10 playing for Good Angels in Kosice, Slovakia. She ranked first in all of Euroleague in rebounding (11.0 rpg) and third in scoring (18.9 ppg)
- Three-time Euroleague Women All-Star (2011, 2010, 2009) and starter in 2010 and 2011. In 2010, started alongside Mercury teammate Diana Taurasi, posting 11 points and a game-high nine rebounds
- Made her debut with USA Basketball Women's National Team in October 2009 at the Ekaterinburg International Invitational in Russia
- Spent 2008-09 offseason playing for Wisla Can-Pack in Krakow, Poland
- Spent 2007-08 offseason playing for Wisla Can-Pack in Krakow, Poland

PERSONAL

- Grew up in Tampa, Florida and owns a home there
- Has a twin sister, Crystal, and younger sister, Shayna
- Is very close to her mother, who she describes as her biggest inspiration and craziest fan
- Has a dog named Little Bit, a Shihpoo (half schitzoo and half toy poodle)
- Her game is often compared to that of Tim Duncan
- One of the most interesting places she's visited is Auschwitz, Poland, near where she played during the 2007-08 and 2008-09 offseasons
- Favorite movie is Sister Act 2
- Enjoys watching HGTV, specifically shows like House Hunters
- Loves to shop for sneakers

CAREER SEASON STATISTICS

		FIELD GOALS	3-PT F.G.'S	FREE THROWS	REBOUNDS	MISCELLANEOUS	SCORING
YEAR TEAM G	MIN	FG FGA PCT	FG FGA PCT	FT FTA PCT	OFF DEF TOT RPG	AST APG PF DQ STL TO BLK	PTS PPG
2006 CHICAGO 34	4 1034	186 407 .457	0 5 .000	95 122 .779	55 133 188 5.5	60 1.8 72 0 43 60 25	467 13.7
2007 CHICAGO 33	3 1078	210 471 .446	0 5 .000	124 160 .775	79 175 254 7.7	46 1.4 82 1 29 81 41	544 16.5
2008 CHICAGO 34	4 1119	208 455 .457	1 7 .143	138 177 .780	77 193 270 7.9	78 2.3 78 0 36 98 45	555 16.3
2009 CHICAGO 34	4 1186	204 476 .429	24 62 .387	102 130 .785	76 192 268 7.9	75 2.2 54 0 35 81 41	534 15.7
2010 PHOENIX 34	4 1014	231 348 .664	0 1 .000	73 78 .936	75 182 257 7.6	45 1.3 84 0 35 65 28	535 15.7
TOTALS 16	9 5431	1039 2157 .482	25 80 .313	532 667 .798	362 875 1237 7.3	304 1.8 370 1 178 385 180	2635 15.6

CAREER PLAYOFF STATISTICS

FIELD GO						J -	PI I.U.		LKE	E INI	KUVV		KEDU	JUNE	,s		IVII	SCEI	LLAN	EUU	3		300	UNIIN
YEAR TEAM	G	MIN	FG	FGA	PCT	FG	FGA P	CT	FT	FTA	PCT	OFF	DEF	TOT	RPG	AST	APG	PF	DQ	STL	TO	BLK	PTS	PPG
2010 PHOENIX	4	129	34	54	.630	0	0	_	15	16	.938	10	23	33	8.3	5	1.3	13	0	6	2	3	83	20.8
TOTALS	4	129	34	54	.630	0	0	_	15	16	.938	10	23	33	8.3	5	1.3	13	0	6	2	3	83	20.8

DEDOUBLE

BALCOTT AND OUR

CCODING

CAREER ALL-STAR STATISTICS

	OALS	3-	PT F	.G.'S	FRE	E TH	ROWS		REBO	UNE)S		MI	SCE	LLAN	IEOU	S		SCO	RING				
YEAR TEAM	EAR TEAM G MIN FG FGA F				PCT	FG	FGA	PCT	FT	FTA	PCT	OFF	DEF	TOT	RPG	AST	APG	PF	DQ	STL	TO	BLK	PTS	PPG
2006 CHICAGO	1	12	4	8	.500	0	0	-	0	0	-	1	4	5	5.0	2	2.0	0	0	1	1	0	8	8.0
2007 CHICAGO	1	14	4	5	.800	0	0	-	0	0	_	0	4	4	4.0	0	0.0	0	0	1	1	0	8	8.0
2009 CHICAGO	1	17	5	12	.417	1	2	.500	1	2	.500	4	2	6	6.0	2	2.0	0	0	1	3	0	12	12.0
TOTALS	3	43	13	25	.520	1	2	.500	1	2	.500	5	10	15	5.0	4	1.3	0	0	3	5	0	28	9.3



MARIE FERDINAND-HARRIS

GUARD

HEIGHT: 5-9 WEIGHT: 162

BIRTHDATE: October 13, 1978

BIRTHPLACE: Miami, Florida

COLLEGE: **Louisiana State University**

WNBA EXP: 9 years

ACQUIRED: Signed as a free agent on

Feb. 24, 2011





WNBA REGULAR SEASON/CAREER HIGHS

Points Field Goals Made **Field Goals Attempted Three Point Field Goals Made** Three Point Field Goals Attempted Free Throws Made Free Throws Attempted Offensive Rebounds **Defensive Rebounds Total Rebounds** Assists Steals

Blocks

Minutes Played

2010 SEASON HIGHS

21 vs. PHX, 8/17

8 vs. PHX, 8/17

20 vs. PHX, 8/17

2 Three Times

5 At IND, 7/22

6 vs. MIN, 6/13

6 Twice

3 at PHX. 5/15

5 vs. CON, 6/18

6 at IND, 7/22

4 Twice

3 Twice

1 Five Times 35 Four Times

CAREER HIGHS

27 vs. IND, 6/18/02

12 at HOU, 5/20/04

20 Twice

3 vs. HOU, 5/21/05

6 Twice

11 vs. LA, 6/26/03

14 Twice

5 vs. SEA 6/9/01

7 vs. SEA, 5/24/03

9 vs. LA, 8/4/07

7 vs. LA. 8/13/01

5 Twice

2 Three Times

41 at MIN, 5/25/02

Media Guide 2011



MARIE FERDINAND-HARRIS (CONTINUED)

WNBA CAREER

CAREER CAPSULE

- Three-time WNBA All-Star (2002, 2003, 2005)
- San Antonio's franchise leader with 246 career steals
- Signed as a free agent with the Phoenix Mercury on Feb. 24, 2011
- Signed as a free agent with the Los Angeles Sparks prior to the 2008 season
- Eighth overall selection in the 2001 WNBA Draft by the Utah Starzz (now the San Antonio Silver Stars)

2010 WNBA SEASON

- Averaged 8.9 points, 2.7 rebounds and 1.2 assists per game
- Ranked 15th in WNBA in free throw percentage (.839)
- Grabbed 750th career rebound July 30 at New York

2009 WNBA SEASON

- Averaged 5.4 points and 1.5 rebounds
- Played in 26 games with six starts
- Reached 2,500 career points

2008 WNBA SEASON

- First season with Los Angeles
- Started 25 of 33 games
- Averaged 8.4 points, 2.6 rebounds and 1.3 assists per game

2007 WNBA SEASON

- Reached the 2,000-point plateau for her career
- Played all 34 games in her first season back with 12 starts
- Averaged 4.8 points and 2.4 rebounds in 14.1 minutes per game
- Reached 2,000 career points and 500 rebounds

2006 WNBA SEASON

• Missed the entire season due to the birth of her son, Cedrick

2005 WNBA SEASON

- Western Conference All-Star
- Averaged 12.5 points, 3.7 rebounds and 2.2 assists per game
- Ranked 13th in the WNBA in steals per game (1.5)

2004 WNBA SEASON

- Limited to just 17 games due to a dislocated elbow
- Averaged 11.7 points, 3.2 rebounds, 1.7 assists and 1.9 steals per game
- Reached 1,500 career points

2003 WNBA SEASON

- Western Conference All-Star
- Led the WNBA in free throws made (176) and free throw attempts (223)
- Ranked fourth in the WNBA in steals per game (1.7) and total steals (61)
- Averaged 13.8 points, 3.7 rebounds and 2.6 assists per game
- Reached 1,000 career points

2002 WNBA SEASON

- Western Conference All-Star
- Scored a career-high 15.3 points per game (489 total points)
- Averaged 3.3 rebounds, 2.8 assists and 1.6 steals in 32 games

2001 WNBA SEASON

- Selected as the eighth pick in the WNBA draft by Utah
- Started 22 of 32 games in her rookie season
- Averaged 11.4 points, 2.7 rebounds, 2.5 assists and 1.2 blocks per game
- Ranked in the top five in the league among rookies in points, assists and steals
- Finished third in Rookie of the Year voting



MARIE FERDINAND-HARRIS (CONTINUED)

COLLEGE CAREER

- 2001 Kodak All-American
- AP Second Team All-American
- Unanimous First Team All-SEC selection (2001)
- 2001 finalist for Naismith Award
- ESPN the Magazine Shooting Guard of the Year Award finalist (2001)
- Graduated as one of only three LSU players with 1,500 points, 500 rebounds, 300 assists and 200 steals
- Honored as a Southeastern Conference "Great" and inducted into LSU Hall of Fame in 2007
- Career averages of 13.7 points and 4.1 rebounds per game
- Led LSU to 2000 Elite Eight with team-highs in points, assists and steals
- Named to the 2000 East Regional all-tournament team

INTERNATIONAL/NATIONAL TEAM

- Helped lead the U.S. Women's Select Team to a gold medal at the 2000 Jones Cup Tournament in Taipei, Taiwan
- Spent 2001-02 offseason playing for Lotos Clima in Poland
- Spent the 2002-03 and 2003-04 offseasons playing Russia
- Spent the 2004-05 offseason playing for Fenerbache in Turkey
- Spent the 2005-06 offseason playing in France

PERSONAL

- Was named the 1997 high school Player of the Year in Florida with averages of 24.0 points, 7.0 rebounds, 5.4 assists, and 2.0 steals per game
- Speaks fluent Creole
- · Enjoys eating crawfish
- Owns investment properties in Orlando, Fla.
- Recently opened her own business in her hometown, Miami, Fla., a bakery named "Sakap Fet" (Creole for "What's Up?")
- Her husband, Cedrick Harris, won three national titles as a centerfielder on LSU's baseball team and was drafted by the Arizona Diamondbacks in the 10th round of the 2000 MLB June Amateur Draft.
- They have one son, Cedrick Michael Harris, Jr., who was born in 2006
- After her basketball career, she would like to become a successful entrepreneur and eventually own a WNBA franchise
- Created the Marie Ferdinand Basketball School of Excellence in 2010 to teach individual life skills on and off the court to youth
- As a member of the Mayor Fitness Council she was chosen as one of the leaders to help transform San Antonio into a healthier and more active community
- Has joined forces with the "N'Play Foundation" to help prevent childhood obesity and jumpstarted the "Marie Ferdinand Foundation" which educates on the importance of health and wellness

CAREER SEASON STATISTICS

FIELD GOALS							PT F.	G.'S	FRE	E THE	rows		REBC	UND	S		MI	SCEL	LA!	NEOL	IS		SCO	RING
YEAR TEAM	G	MIN	FG	FGA	PCT	FG	FGA	PCT	FT	FTA	PCT	OFF	DEF	TOT	RPG	AST	APG	PF	DQ	STL	TO	BLK	PTS	PPG
2001 UTAH	32	864	143	290	.493	11	42	.262	69	113	.611	23	63	86	2.7	79	2.5	70	1	40	63	4	366	11.4
2002 UTAH	32	1065	176	371	.474	5	34	.147	132	171	.772	19	88	107	3.3	91	2.8	86	0	51	89	7	489	15.3
2003 SAN ANTONIO	34	1116	139	384	.362	16	52	.308	176	223	.789	28	99	127	3.7	90	2.6	87	0	58	85	6	470	13.8
2004 SAN ANTONIO	17	509	67	162	.414	10	27	.370	55	64	.859	18	36	54	3.2	29	1.7	34	0	32	35	2	199	11.7
2005 SAN ANTONIO	31	999	132	358	.369	20	65	.308	104	134	.776	40	76	116	3.7	68	2.2	74	0	46	70	5	388	12.5
2007 SAN ANTONIO	34	481	61	170	.359	6	27	.222	36	40	.900	33	48	81	2.4	28	8.0	55	0	19	37	3	164	4.8
2008 LA	33	680	91	246	.370	12	44	.273	82	92	.891	30	55	85	2.6	43	1.3	71	0	25	41	4	276	8.4
2009 LA	28	339	58	135	.430	4	22	.182	31	37	.838	17	24	41	1.5	24	0.9	44	1	15	22	2	151	5.4
2010 LA	30	728	101	247	.409	14	48	.292	52	62	.839	19	61	80	2.7	37	1.2	64	0	26	33	5	268	8.9
TOTALS	271	6780	968	2363	.410	98	361	.271	737	936	.787	227	550	777	2.9	489	1.8	585	2	312	475	38	2771	10.2



MARIE FERDINAND-HARRIS (CONTINUED)

CAREER PLAYOFF STATISTICS

			FIELD GOALS			3-	PI E	G. S	FKE	E IMI	KUWS	- 1	KFRC	UNL	15		MI	2CFI	LLAN	NEOL	15		SCO	KING
YEAR TEAM	G	MIN	FG	FGA	PCT	FG	FGA	PCT	FT	FTA	PCT	OFF	DEF	TOT	RPG	AST	APG	PF	DQ	STL	TO	BLK	PTS	PPG
2001 UTAH	2	69	7	16	.438	0	2	.000	15	18	.833	2	6	8	4.0	7	3.5	4	0	3	2	0	29	14.5
2002 UTAH	5	186	25	56	.446	1	5	.200	23	34	.676	4	18	22	4.4	13	2.6	16	0	10	20	0	74	14.8
2007 SAN ANTONIO	5	71	11	26	.423	0	2	.000	11	13	.846	7	12	19	3.8	6	1.2	7	0	10	6	0	33	6.6
2008 LA	6	111	15	39	.385	4	11	.364	11	12	.917	5	10	15	2.5	11	1.8	8	0	2	8	0	45	7.5
2009 LA	2	14	1	4	.250	1	2	.500	2	2	1.000	1	1	2	1.0	0	0.0	2	0	1	0	0	5	2.5
2010 LA	2	65	9	23	.391	3	7	.429	4	4	1.000	2	2	4	2.0	1	0.5	6	0	3	2	0	25	12.5
TOTALS	22	517	68	164	.415	9	29	.310	66	83	.795	21	49	70	3.2	38	1.7	43	0	29	38	0	211	9.6

CAREER ALL-STAR STATISTICS

			FIELD GOALS			3-	PT F	.G.'S	FRE	E THE	ROWS	- 1	REBO	UNE	S		MI	SCE	LLAN	IEOU	S		SCO	RING
YEAR TEAM	G	MIN	FG	FG/	PCT	FG	FGA	PCT	FT	FTA	PCT	OFF	DEF	TOT	RPG	AST	APG	PF	DQ	STL	TO	BLK	PTS	PPG
2002 UTAH	1	9	1	3	.333	0	0	-	0	0	-	0	0	0	0.0	1	1.0	0	0	0	1	0	2	2.0
2003 SAN ANTONIO	1	19	3	7	.429	0	1	.000	0	0	_	0	0	0	0.0	1	1.0	4	0	2	3	0	6	6.0
2005 SAN ANTONIO	1	13	5	8	.625	0	0	-	0	0	-	0	0	0	0.0	1	1.0	1	0	2	1	0	10	10.0
TOTALS	3	41	9	18	.500	0	1	.000	0	0	-	0	0	0	0.0	3	1.0	5	0	4	5	0	18	6.0



COLLEGE:

TEMEKA JOHNSON

GUARD

HEIGHT: WNBA EXP: 6 years 5-3

WEIGHT: 142 ACQUIRED: Acquired from Los Angeles in a sign-and-**BIRTHDATE: September 6, 1982** trade deal in exchange for a 2010 first **BIRTHPLACE: New Orleans, Louisiana** round draft pick on March 26, 2009,

re-signed on April 16, 2010





WNBA REGULAR SEASON/CAREER HIGHS

THIDIT REGULATION SEASON, CAL	KEEK IIIGIIS	
	2010 SEASON HIGHS	CAREER HIGHS
Points	23 at IND, 8/13	23 at IND, 8/13/10
Field Goals Made	10 at IND, 8/13	10 at IND, 8/13/10
Field Goals Attempted	16 at ATL, 6/23	18 vs. DET, 6/7/06
Three Point Field Goals Made	3 at IND, 7/8	4 vs. DET, 7/18/09
Three Point Field Goals Attempted	6 Four Times	7 vs. LA, 9/13/09
Free Throws Made	6 Three Times	6 Five Times
Free Throws Attempted	6 at NY, 8/14	8 vs. WAS, 7/1/06
Offensive Rebounds	3 vs. LA, 7/13	3 Three Times
Defensive Rebounds	6 Three Times	8 at SEA, 7/30/06
Total Rebounds	7 vs. LA, 7/13	8 Twice
Assists	12 at ATL, 6/29	12 at ATL, 6/29/10
Steals	4 at IND, 7/8	4 Four Times
Blocks	2 at MIN, 6/8	2 Twice
Minutes Played	35 Twice	38 Twice

Media Guide 2011



TEMEKA JOHNSON (CONTINUED)

WNBA CAREER

CAREER CAPSULE

- WNBA champion (2009)
- 2005 WNBA Rookie of the Year
- Averaging 9.4 points, 4.7 assists, and 3.4 rebounds in two seasons with the Mercury, the best two-year span of her career.
- In 2009, her first season with the Mercury recorded career highs in scoring (9.6 ppg) and rebounding (3.5 rpg) (prev. 9.3 ppg and 3.1 rpg, both set in 2005) while shooting a career-high 41.4 percent from three-point range (6th-WNBA)
- Acquired by Phoenix from Los Angeles in a sign-and-trade deal in exchange for a 2010 first-round draft pick on March 26, 2009
- Was acquired by Los Angeles from Washington along with Murriel Page and fifth overall pick in the 2006 draft for Nikki Teasley and eighth
 overall pick in the 2006 draft on March 1, 2006
- Originally selected by the Washington Mystics with the sixth overall pick in the first round of the 2005 WNBA Draft

2010 WNBA SEASON

- Started all 34 games for the second-straight season and third time in her career (2005).
- Averaged 4.7 assists per game, most since 2006 and eighth most in the WNBA.
- Recorded three double-doubles, one more than her previous five years combined.
- Collected 10+ assists three times including back-to-back performances on June 29 and July 1.
- Tallied a career-high 12 assists June 29 at Atlanta.
- Ranked seventh in the league with a 2.3 assist/turnover ratio.
- Scored a career-high 23 points on 10-of-16 shooting (.625) August 13 at Indiana.
- Scored in double figures 15 times.
- Re-signed with the Mercury on April 16.

2009 WNBA SEASON

- WNBA champion (2009)
- Was one of four players to start all 34 games
- Recorded career highs in scoring (9.6 ppg) and rebounding (3.5 rpg) (prev. 9.3 ppg and 3.1 rpg, both set in 2005)
- Averaged 4.6 assists per game (T-5th-WNBA)
- Shot a career-high 41.4 percent from three-point range (6th-WNBA)
- Shot 44.5 percent from the field (29th-WNBA), the best she's shot since 2005 (.458)
- Posted 10+ points and 5+ assists nine times
- Posted 15+ points and 5+ assists three times
- Recorded 10+ points, 5+ rebounds and 5+ assists four times
- Led the team in assists a team-high 13 times
- Dished 5+ assists a team-high 17 times
- Phoenix was 15-2 in 2009 when Meek dished at least five assists
- Hit a game-winning bucket at the buzzer on July 11 at SAC
- Acquired from L.A. in a sign-and-trade deal in exchange for a 2010 first-round draft pick on March 26, 2009

2008 WNRA SEASON

- In her third season in Los Angeles, appeared in 23 games for the Sparks, starting eight of them
- Posted averages of 4.2 points, 1.9 rebounds and 3.1 assists in 17.1 minutes per game
- Ranked 12th in the league in assist per turnover (1.92)
- Posted 11 points on 5-11 shooting in 31 minutes (all season highs) at Connecticut on July 24, 2008
- · Recorded double-digits in scoring four times
- Dished five-plus assists six times
- Appeared in all six of the Sparks' postseason contests (zero starts)
- Posted playoff averages of 8.0 points, 2.3 rebounds and 3.5 assists in 19.2 minutes per game

2007 WNBA SEASON

- Missed 23 games, mostly due to injury, but started all 11 games she appeared in
- Averaged 6.4 points, 2.6 rebounds and 2.7 assists in 18.7 minutes per game
- Scored 11 points while dishing a team-high seven assists in a season-high 27 minutes at Detroit on July 29, 2007
- Contributed 10 points and a season-high seven rebounds at New York two days later on July 31, 2007
- Recorded a season-high 13 points vs. Washington on August 9, 2007



TEMEKA JOHNSON (CONTINUED)

2006 WNBA SEASON

- Acquired by Los Angeles along with Murriel Page and fifth overall pick in the 2006 draft in exchange for Nikki Teasley and eighth overall
 pick in the 2006 draft on March 1, 2006
- Was acquired from Washington along with Murriel Page and fifth overall pick in the 2006 draft for Nikki Teasley and eighth overall pick in the 2006 draft on March 1, 2006
- Ranked second in the WNBA in assists (5.0 apg), third in total assists (161) and 13th in total steals (47)
- In sophomore season, averaged 8.0 points, 3.0 rebounds and 5.0 assists in 25.3 minutes
- Started 30 of the 32 games in which she appeared
- Shot a career-high 80.0 percent from the free throw line (48-60)
- Tied career-high assists with 11 and scored 4 points in 36 minutes at Seattle on May 21, 2006
- Scored a season-high 19 points, dished out 6 assists and grabbed 6 rebounds in 34 minutes vs. Detroit on June 7, 2006
- Started five games for the Sparks in the 2006 postseason, averaging 9.2 points and 4.8 assists in 28.0 minutes per game

2005 WNBA SEASON

- 2005 WNBA Rookie of the Year
- Was selected by the Washington Mystics with the sixth overall pick in the first round of the 2005 WNBA Draft
- Ranked second in WNBA in assist average (5.2 apg)
- Started all 34 games as a rookie for the Washington Mystics
- Recorded career-highs in scoring (9.3 ppg), rebounding (3.1 rpg), assists (5.2 apg), field goal percentage (.458) and minutes (28.6 mpg)
- Recorded her first career double-double with 13 points and a team-high 11 assists vs. New York on June 1, 2005
- Posted a career-high 21 points vs. Indiana on June 18, 2005
- In her first career start, played 26 minutes and scored 10 points while adding three assists and three steals against Charlotte on May 21, 2005
- In a 33-minute performance versus New York on August 23, 2005, was 4-for-4 from the line while adding 11 points, four rebounds and a team-high five assists
- In 31 minutes at Los Angeles on July 19, 2005, dropped 11 points, four rebounds, a game-high seven assists and two steals

COLLEGE CAREER

- AP All-American Second Team (2005)
- USBWA All-American (2005)
- AP All-American Honorable Mention (2004, 2003, 2002)
- All-SEC First Team (2005, 2004)
- All-SEC Third Team (2003)
- SEC Tournament MVP (2003)
- SEC All-Tournament Team (2003, 2002)
- Broke LSU's career assist record, single-season record and tied her own single-game assist mark in the 2003-04 season

INTERNATIONAL/NATIONAL TEAM

- Spent 2009-10 offseason playing for USO Mondeville in Mondeville, France
- Spent 2008-09 offseason playing for Bnot Hasharon in Israel
- Spent 2005-06 offseason playing for Lotos Gdynia in Poland
- Competed for USA in the World Championship for Young Women in 2003

PERSONAL

- Owns a house in Baton Rouge, Louisiana, and has a horse, Dreamer, and a dog, Max
- Founded and runs the charitable organization, Heaven Open People's Eyes (HOPE), which provides an outlet for those in need
- Initiated the Jewel Johnson Education Scholarship for those looking to pursue a career in education
- Honored by Kenner, La., with Temeka Johnson Day April 16, 2011
- Selected as the inaugural athlete for UNCF's Athlete Ambassador program, promoting education initiatives for youth
- Adopted schools in Kenner, La., Baton Rouge, La., and New Orleans, La.
- Author of the children's book series, Meek Moments, with its first title, "Decisions, Decisions, Decisions", published in August 2010
- Nickname: Meek



TEMEKA JOHNSON (CONTINUED)

CARFFR	SEASON	STATISTICS
	JEAJOIA	JIMIJIICJ

				FIE	LD G	DALS	3-	·PT F.	G.'S	FRE	E THI	ROWS		REBO	UND	S		MI	SCEL	.LAI	NEOL	IS		SCOF	ling	
Υ	EAR	TEAM	G	MIN	FG	FGA	PCT	FG	FGA	PCT	FT	FTA	PCT	OFF	DEF	TOT	RPG	AST	APG	PF	DQ	STL	TO	BLK	PTS	PPG
2	005	WASHINGTON	V 34	973	125	273	.458	13	43	.302	52	66	.788	13	91	104	3.1	177	5.2	99	2	44	88	1	315	9.3
2	006	LA	32	810	102	254	.402	3	26	.115	48	60	.800	15	82	97	3.0	161	5.0	57	0	47	70	1	255	8.0
2	007	LA	11	206	29	88	.330	1	3	.333	11	16	.688	4	25	29	2.6	30	2.7	17	0	8	31	1	70	6.4
2	800	LA	23	393	35	101	.347	0	10	.000	26	36	.722	12	31	43	1.9	71	3.1	38	0	24	37	2	96	4.2
2	009	PHOENIX	34	901	125	281	.445	36	87	.414	42	50	.840	8	112	120	3.5	157	4.6	79	1	29	76	4	328	9.6
2	010	PHOENIX	34	928	122	297	.411	30	97	.309	39	49	.796	19	89	108	3.2	160	4.7	84	0	32	69	7	313	9.2
Т	OTA	LS	168	4211	538	1294	.416	83	266	.312	218	277	.787	71	430	501	3.0	756	4.5	374	3	184	371	16	1377	8.2

CAREER PLAYOFF STATISTICS

			FIE	LD G	OALS	3-	PT F	.G.'S	FRE	E TH	ROWS	- 1	REBC	UND	S		MI	SCEI	.LAN	NEOU	IS		SCOI	RING
YEAR TEAM	G	MIN	FG	FGA	PCT	FG	FGA	PCT	FT	FTA	PCT	OFF	DEF	TOT	RPG	AST	APG	PF	DQ	STL	TO	BLK	PTS	PPG
2006 LA	5	140	20	48	.417	1	5	.200	5	6	.833	3	6	9	1.8	24	4.8	12	0	8	10	0	46	9.2
2008 LA	6	115	20	44	.455	2	7	.286	6	7	.857	3	11	14	2.3	21	3.5	10	0	6	13	1	48	8.0
2009 PHOENIX	11	267	30	76	.395	13	27	.481	10	12	.833	4	17	21	1.9	34	3.1	27	0	8	17	2	83	7.5
2010 PHOENIX	4	121	16	45	.356	4	12	.333	2	2	1.000	2	13	15	3.8	33	8.3	10	0	4	8	0	38	9.5
TOTALS	26	644	86	213	.404	20	51	.392	23	27	.852	12	47	59	2.3	112	4.3	59	0	26	48	3	215	8.3

CAREER FINALS STATISTICS

			FIE	LD G	OALS	3-	PT F	.G.'S	FRE	E TH	ROWS		REBO	UND)S		MI	SCEI	LLAN	IEOL	IS		SCOI	RING	
	YEAR TEAM	G	MIN	FG	FGA	PCT	FG	FGA	PCT	FT	FTA	PCT	OFF	DEF	TOT	RPG	AST	APG	PF	DQ	STL	TO	BLK	PTS	PPG
	2009 PHOENIX	5	116	14	33	.424	8	12	.667	8	10	.800	2	11	13	2.6	15	3.0	13	0	3	12	1	44	8.8
	TOTALS	5	116	14	33	.424	8	12	.667	8	10	.800	2	11	13	2.6	15	3.0	13	0	3	12	1	44	8.8



TAYLOR LILLEY

GUARD

HEIGHT: 5-6 WEIGHT: 130

BIRTHDATE: February 29, 1988 BIRTHPLACE: Van Nuys, California COLLEGE: Oregon WNBA EXP: 1 year

ACQUIRED: Signed with the Mercury on

April 19, 2010

23



WNBA REGULAR SEASON/CAREER HIGHS

Points
Field Goals Made
Field Goals Attempted
Three Point Field Goals Made
Three Point Field Goals Attempted
Free Throws Made
Free Throws Attempted
Offensive Rebounds
Defensive Rebounds
Total Rebounds
Steals
Blocks
Minutes Played

2010 SEASON HIGHS

14 Twice

5 vs. TUL, 6/12

10 vs. SEA, 8/20

4 vs. TUL, 6/12

8 Three Times

4 Twice

5 vs. SEA, 8/20

2 at SAN, 8/22

3 at MIN, 6/1

4 at SAN, 8/22

4 at LA, 7/6

2 Twice

1 at SAN, 8/22

37 at SAN, 8/22

CAREER HIGHS

14 Twice

5 vs. TUL, 6/12/10

10 vs. SEA, 8/20

4 vs. TUL, 6/12/10

8 Three Times

4 Twice **5** vs. SEA, 8/20

2 at SAN, 8/22

Z at 3AN, 0/22

3 at MIN, 6/1/10

4 at SAN, 8/22

4 at LA, 7/6/10

2 Twice

1 at SAN, 8/22

37 at SAN, 8/22



TAYLOR LILLEY (CONTINUED)

WNBA CAREER

2010 WNBA SEASON

- Appeared in 21 games, including one start, averaging 10.8 minutes per outing in her rookie campaign
- Ranked fourth among rookies shooting 14-of-23 (.326) from the three-point line
- Ranked 10th in the league among rookies scoring 3.3 points per game
- Made four three-pointers in her first 8:12 of play against Tulsa on July 12 on her way to a career-high 14 points
- Mercury debut June 1 at Minnesota: Scored three points on 1-of-2 shooting from the three-point line and grabbed three rebounds in 10
 minutes off the bench
- Was invited to training camp after starring in former Mercury Head Coach Paul Westhead's fastbreak system at the University of Oregon

COLLEGE CAREER

- Pac-10 Honorable Mention (2008-09)
- Pac-10 Third Team, Pac-10 All-Tournament Team, Team MVP, Pac-10 All-Academic Honorable Mention (2007-08)
- Pac-10 All-Freshman Honorable Mention (2006-07)
- Recorded 13 20-point games in four seasons at Oregon
- Started all 34 games for the Ducks as a senior, averaging a team-high 17.7 points, 3.2 rebounds and 3.1 assists
- Led the Pac-10 and set a new Oregon single-season record shooting 50.6 percent (39-77) from three-point range during the 2006-07 season
- Lilley's 146 career three-pointers ranks fourth all-time in Oregon history.
- Posted a career-high 27 points as a freshmen on Nov. 17, 2006

PERSONAL

- Born Taylor Paige Lilley on February 29, 1988, in Van Nuys, California
- Mother is Deborah Lillev
- · Has an older sister, Erika

CAREER SEASON STATISTICS

			FIE	D G	OALS	3-	PT F	.G.'S	FRE	E THI	ROWS	1	REBO	UND	S		MI	SCEI	LLAN	NEOL	IS		SCO	RING
YEAR TEAM	G	MIN	FG	FGA	PCT	FG	FGA	PCT	FT	FTA	PCT	OFF	DEF	TOT	RPG	AST	APG	PF	DQ	STL	TO	BLK	PTS	PPG
2010 PHOENIX	21	227	23	58	.397	14	43	.326	10	11	.909	3	15	18	0.9	15	0.7	18	0	11	16	1	70	3.3
TOTALS	21	227	23	58	.397	14	43	.326	10	11	.909	3	15	18	0.9	15	0.7	18	0	11	16	1	70	3.3

CAREER PLAYOFF STATISTICS

	FIELD GO EAR TEAM G MIN FG FGA				OALS	3-	PT F	.G.'S	FRE	E TH	ROWS	- 1	REBO	UNI	os		MI	SCE	LLAN	IEOU	IS		SCO	RING
YEAR TEAM	G	MIN	FG	FG/	A PCT	FG	FG/	A PCT	FT	FTA	PCT	OFF	DEF	TOT	RPG	AST	APG	PF	DQ	STL	TO	BLK	PTS	PPG
2010 PHOENIX	2	6	1	3	.333	0	1	.000	0	0	_	0	1	1	0.5	1	0.5	0	0	0	0	0	2	1.0
TOTALS	2	6	1	3	.333	0	1	.000	0	0	_	0	1	1	0.5	1	0.5	0	0	0	0	0	2	1.0



NAKIA SANFORD

FORWARD/CENTER

HEIGHT: 6-4 WEIGHT: 195

BIRTHDATE: May 10, 1976 **BIRTHPLACE: Lithonia, Georgia**

Kansas COLLEGE: WNBA EXP: 8 years

ACQUIRED: Signed as a free agent

on Feb. 24, 2011



WNBA REGULAR SEASON/CAREER HIGHS

Points Field Goals Made **Field Goals Attempted Three Point Field Goals Made** Three Point Field Goals Attempted Free Throws Made Free Throws Attempted Offensive Rebounds **Defensive Rebounds Total Rebounds** Assists Steals

Blocks

Minutes Played

2010 SEASON HIGHS

12 vs. PHX, 6/27 5 Three Times

10 Twice

7 at SAN, 8/17

8 at SAN, 8/17

5 vs. CHI, 6/19

5 Four Times

8 at TUL, 7/3 4 Twice

3 Twice

2 Twice

28 vs. CON, 5/30

CAREER HIGHS

25 Twice

10 vs. CHI, 7/9/06

14 vs. CHI, 7/9/06

15 at HOU, 6/22/07

18 at HOU, 6/22/07

8 at SAC, 8/12/07

10 Three Times

15 at CON, 8/19/07

5 Twice

4 Three Times

3 Three Times

39 Three Times



NAKIA SANFORD (CONTINUED)

WNBA CAREER

CAREER CAPSULE

- Two-time candidate for Most Improved Player of the Year
- Played in 172 consecutive games... including every game the last five seasons and the last two games of 2005 (active streak entering 2011)
- Career averages of 6.6 points and 4.7 rebounds, shooting 49.3% from the field
- Tallied 1,500+ points and 1,000+ rebounds in her career

2010 WNBA SEASON

- Played in all 34 games for the fifth-straight season, making 22 starts
- Averaged 6.0 points and 4.2 rebounds per game
- Scored 1,500th career point on June 19 vs. Chicago
- Reached double figures in scoring 10 times

2009 WNBA SEASON

- Played in all 34 games
- Blocked 14 shots, bringing her career total to 103
- Collected her 1.000th career rebound
- Grabbed 147 total rebounds
- Averaged 6.3 points per game

2008 WNBA SEASON

- Played in all 34 games, starting 28 times
- Averaged 6.7 points and 5.7 rebounds per game
- Ranked 17th in the WNBA in total rebounds (188)
- Scored 10 or more points eight times
- Grabbed 10 or more rebounds five times
- Led her team with three double-doubles

2007 WNBA SEASON

- For the second-straight season was a candidate for Most Improved Player of the Year, setting career-highs in nearly every statistical category: 11.0 points, 7.1 rebounds, 0.7 assists, 0.8 steals, 53% field goal, 66.5% free throw
- Recorded career highs in total points (375), total rebounds (242), minutes played (994) and blocks (28)
- Ranked fourth in WNBA in total rebounds (career-high 242) and rebound average (career-high 7.1)
- Ranked second in WNBA in field goal percentage (career-high 53%)
- Played in all 34 games, starting 31 times
- Tied a career-high with 25 points against Minnesota on July 10
- Grabbed a career-high 15 rebounds against Connecticut on Aug. 19
- Led her team in rebounding 15 times
- Grabbed the 500th rebound of her career on June 22 against Houston

2006 WNBA SEASON

- A candidate for Most Improved Player of the Year, set career-highs in nearly every statistical category: 8.9 points, 6.0 rebounds, 1.1 assists, 51.9% field goals
- Ranked fifth in the WNBA in field goal percentage (.519)
- Scored a career-high 25 points against Chicago on July 9
- Led her team in rebounding six times
- Recorded five assists and four steals, both career-highs, against Sacramento on Aug. 5

2005 WNBA SEASON

- Played in 27 games
- Averaged 3.3 points, 1.7 rebounds, 0.2 assists and 0.4 steals in 10.9 minutes per game

2004 WNBA SEASON

- Played in 31 games, making 29 starts
- Averaged 5.5 points, 5.0 rebounds, 0.6 assists and 0.6 steals in 21.1 minutes per game
- Shot 50.0% from the field



NAKIA SANFORD (CONTINUED)

2003 WNBA SEASON

- Averaged 2.9 points and 1.5 rebounds in 7.9 minutes per game
- Played in just 17 games, spending much of her rookie season on the injured reserve
- Signed as a free agent with Washington on April 30, 2003

COLLEGE CAREER

- Two-time All-Big 12 Honorable Mention (1997, 1999)
- Graduated from Kansas ranked fourth on the school's all-time career rebounding list (832) and blocked shots list (89)
- Left Kansas ranked fifth on the school's all-time career minutes played list (3,403)
- Appeared in 128 career games, then the second-most of any player in Jayhawks history
- A member of the 1995-96 Kansas team that won the final Big Eight title
- A member of the 1996-97 Kansas team that won the first ever Big 12 title
- Made four trips to the NCAA tournament, including the school's first two Sweet Sixteen appearances (1996, 1998)
- Graduated in 1999 with career averages of 7.6 points and 6.5 rebounds

INTERNATIONAL/NATIONAL TEAM

- Spent 2010-11 offseason playing with TED Kayseri in Turkey
- Spent 2009-10 offseason playing in Ibita, Spain
- Spent 2008-09 season playing in the Eurocup for Vologda-Chevakata
- Spent 2007-08 offseason playing for Umana Reyer in Venezia, Italy
- Spent 2006-07 offseason playing for Umana Reyer in Venezia, Italy
- Spent 2005-06 offseason playing in Israel

PERSONAL

- Parents are Jackie and Gary Johnson and Jerome and Angela Choates
- Raised in Decatur, Ga.
- Maiored in broadcast journalism
- Founded the Betty Ann Robinson foundation, which provides support to young people (www.thebarfoundation.net)

CAREER SEASON STATISTICS

			FIE	LD GO	DALS	3-	PT F.G	.'S	FREE THROWS		I	REBO	UND	S		MI	SCEL	LAN	IEOU	IS		SCOR	RING	
YEAR	TEAM G	MIN	FG	FGA	PCT	FG	FGA I	PCT	FT	FTA	PCT	OFF	DEF	TOT	RPG	AST	APG	PF	DQ	STL	TO	BLK	PTS	PPG
2003	WASHINGTON 17	134	20	40	.500	0	0	-	9	20	.450	10	16	26	1.5	1	0.1	35	0	3	14	2	49	2.9
2004	WASHINGTON 31	653	63	126	.500	0	0	_	43	75	.573	53	101	154	5.0	18	0.6	99	0	18	37	16	169	5.5
2005	WASHINGTON 27	293	29	60	.483	0	0	_	30	62	.484	15	30	45	1.7	6	0.2	50	0	10	17	11	88	3.3
2006	WASHINGTON 34	888	112	216	.519	0	0	_	77	125	.616	69	134	203	6.0	36	1.1	118	2	28	72	21	301	8.9
2007	WASHINGTON 34	994	123	232	.530	0	0	_	129	194	.665	100	142	242	7.1	23	0.7	141	5	27	88	28	375	11.0
2008	WASHINGTON 34	795	90	199	.452	0	0	_	49	123	.398	77	116	193	5.7	40	1.2	138	3	21	83	11	229	6.7
2009	WASHINGTON 34	663	77	164	.470	0	0	_	59	102	.578	55	92	147	4.3	22	0.6	109	1	26	73	14	213	6.3
2010	WASHINGTON 34	608	76	159	.478	0	0	_	53	76	.697	51	92	143	4.2	25	0.7	100	1	25	68	8	205	6.0
TOTAL	S 245	5029	590	1196	.493	0	0	-	449	777	.578	430	723	1153	4.7	171	0.7	790	12	158	452	111	1629	6.6

CAREER PLAYOFF STATISTICS

		FIEL	D GOALS	3-	-PT F	.G.'S	FRE	E THI	ROWS		REBO	UND	S		MI	SCEI	.LAN	NEOU	IS		SCO	RING
YEAR TEAM C	MIN	FG	FGA PCT	FG	FGA	PCT	FT	FTA	PCT	OFF	DEF	TOT	RPG	AST	APG	PF	DQ	STL	TO	BLK	PTS	PPG
2004 WASHINGTON 3	62	4	12 .333	0	0	-	5	6	.833	8	11	19	6.3	0	0.0	12	0	2	7	1	13	4.3
2006 WASHINGTON 2	60	5	15 .333	0	1	.000	3	11	.273	7	9	16	8.0	1	0.5	5	0	3	2	0	13	6.5
2009 WASHINGTON 2	35	5	7 .714	0	0	_	0	2	.000	3	2	5	2.5	3	1.5	10	1	0	2	1	10	5.0
2010 WASHINGTON 2	28	5	7 .714	0	0	_	1	2	.500	3	3	6	3.0	1	0.5	8	0	1	2	1	11	5.5
TOTALS 9	184	19	41 .463	0	1	.000	9	21	.429	21	25	46	5.1	5	0.6	35	1	6	13	3	47	5.2

PLAYERS



KETIA SWANIER

GUARD

HEIGHT: 5-7 WEIGHT: 150

BIRTHDATE: August 10, 1986 BIRTHPLACE: Ft. Polk, Louisiana

Connecticut COLLEGE: WNBA EXP: 3 years

Was claimed off waivers from ACQUIRED:

Connecticut on June 3, 2009





WNBA REGULAR SEASON/CAREER HIGHS

Points Field Goals Made Field Goals Attempted Three Point Field Goals Made Three Point Field Goals Attempted Free Throws Made Free Throws Attempted Offensive Rebounds **Defensive Rebounds Total Rebounds** Assists Steals Blocks **Minutes Played**

2010 SEASON HIGHS

17 at TUL, 7/22

7 at TUL, 7/22

11 at TUL, 7/22

3 at WAS, 6/27

3 Four Times

3 vs. TUL, 6/12

5 Twice 1 Four Times

4 at SEA, 6/6

4 at SEA, 6/6

6 at TUL, 7/22

1 Eleven Times

1 vs. WAS, 7/1 26 at SAN, 8/22

CAREER HIGHS

17 at TUL, 7/22/10 7 at TUL, 7/22/10

11 at TUL, 7/22/10

3 Twice

5 vs. PHX. 6/29/08

4 vs. ATL, 6/27/08

5 Twice

2 Twice

4 Three Times

5 vs. DET, 7/18/09

6 Three Times

2 Six Times

1 Five Times

26 at SAN, 8/22



KETIA SWANIER (CONTINUED)

WNBA CAREER

2010 WNBA SEASON

- Played in 32 games, her second consecutive season of 30+ games after playing 25 her rookie season
- Recorded career highs in points per game (3.0), assists per game (1.7), field goal percentage (.391) and three-point percentage (.387)
- Made a career-high 12 three-point field goals
- Matched a career-high with three made three pointers (3-for-3) on June 27 at Washington
- July 22 at Tulsa: 17 points on 7-of-11 shooting and six assists (all career highs)

2009 WNBA SEASON

- Appeared in a career-high 33 games for the Mercury in 2009 (prev. 25, 2008)
- Averaged career highs in scoring (2.8 ppg), rebounding (1.6 rpg) and assists (1.6 apg)
- On July 18 vs. Detroit, recorded a career-high 13 points on 4-of-5 (.800) shooting and grabbed a career-best five rebounds. Went a career-high 3-for-3 from long range in that game
- After just one 15-minute performance in her first eight games and averaging just 0.75 points per game over that span, saw her minutes increase as the season progressed, playing 15 or more minutes eight times and averaging 3.48 points over that final stretch
- Dished a career-high six assists twice in just 15 minutes on Aug. 8 vs. IND and in just nine minutes on Aug. 18 at Chicago
- Shot 88.9 percent (16-of-18) from the free throw line
- Shot a career-high 37.5 percent from the field (prev. .277 in 2008).
- After scoring just six points in her first eight games with the Mercury, she posted 46 points in her next eight games
- Was claimed off waivers from Connecticut Sun on June 3, 2009

2008 WNBA SEASON

- Appeared in 25 games for the Connecticut Sun in 2008, making eight starts
- Posted a career-high four assists against Washington on September 13, 2008
- Scored a career-high seven points against the Mercury on June 29, 2008
- Selected by the Sun in the first round (12th overall) of the 2008 WNBA Draft

COLLEGE CAREER

- Earned the inaugural BIG EAST Sixth Man of the Year Award as a senior after leading the conference with a 2.10 assist to turnover ratio
- Finished her career at UCONN as the only player in school history to rank among the top 10 career leaders in games played (142), assists (479) and steals (247)
- 2008 All-BIG EAST Honorable Mention
- Over her final two seasons at UCONN, averaged 4.2 assists per game
- Scored in double figures 16 times during her four-year collegiate career

INTERNATIONAL/NATIONAL TEAM

- Spent 2010-11 offseason playing with Lotos Gdynia in Poland
- Selected as a Polish /League All-Star in 2010-11 season
- Spent 2009-10 season playing with Tarsus Beledyesi in Turkey

PERSONAL

- Born Naketia Marie Swanier
- Daughter of Cornell and Rosie Swanier
- Majored in sociology at UCONN
- Founder of Ketia4Kidz
- Started the Adrian & Corena Swanier Scholarship Fund, which assists military families in reaching their educational goals
- Averaged 23.2 points, 8.5 steals, 6.3 assists and 5.8 rebounds as a junior while leading Columbus High to a 23-5 record
- 2004 Georgia AAAA Player of the Year



KETIA SWANIER (CONTINUED)

CARFFR	SFASON	STATISTICS

			HE	LD G	UALS	3-	-PI F.G.'S FR		FRE	E IHI	ROWS		KFRO	עמטע	5		MI	SCFL	LAP.	IEOU	15		SCO	RING
YEAR TEAM	G	MIN	FG	FGA	PCT	FG	FGA	PCT	FT	FTA	PCT	OFF	DEF	TOT	RPG	AST	APG	PF	DQ	STL	TO	BLK	PTS	PPG
2008 CONN	25	231	13	47	.277	7	30	.233	8	10	.800	5	24	29	1.2	26	1.0	17	0	14	20	1	41	1.6
2009 PHOENIX	33	388	33	88	.375	11	33	.333	16	18	.889	7	46	53	1.6	54	1.6	34	0	15	46	3	93	2.8
2010 PHOENIX	32	322	36	92	.391	12	31	.387	11	21	.524	5	33	38	1.2	53	1.7	21	0	11	41	1	95	3.0
TOTALS	90	941	82	227	.361	30	94	.319	35	49	.714	17	103	120	1.3	133	1.5	72	0	40	107	5	229	2.5

CAREER PLAYOFF STATISTICS

				FIE	LD G	OALS	3-	PT F	G.'S FREE THROW		ROWS		REBO	UNE	os		MI	SCE	LLAN	IEOL	JS		SCO	RING	
YEAR	TEAM	G	MIN	FG	FGA	PCT	FG	FGA	PCT	FT	FTA	PCT	OFF	DEF	TOT	RPG	AST	APG	PF	DQ	STL	TO	BLK	PTS	PPG
2009	PHOENIX	9	91	8	27	.296	4	11	.364	0	0	_	2	7	9	1.0	13	1.4	10	0	2	7	0	20	2.2
2010	PHOENIX	2	9	1	3	.333	0	0	-	0	0	_	0	0	0	0.0	0	0.0	1	0	0	0	0	2	1.0
TOTA	LS	11	100	9	30	.300	4	11	.364	0	0	-	2	7	9	8.0	13	1.2	11	0	2	7	0	22	2.0

CAREER FINALS STATISTICS

			FIE	LD G	OALS	3-	PT F	.G.'S	FRE	E THI	ROWS		REBO	UNI	os		MI	SCE	LLAN	IEOU	IS		SCO	RING
YEAR TEAM	G	MIN	FG	FG/	\ PCT	FG	FG/	PCT	FT	FTA	PCT	OFF	DEF	TOT	RPG	AST	APG	PF	DQ	STL	TO	BLK	PTS	PPG
2009 PHOENIX	3	27	2	7	.286	1	3	.333	0	0	_	0	2	2	0.7	3	1.0	0	0	0	2	0	5	1.7
TOTALS	3	27	2	7	.286	1	3	.333	0	0	-	0	2	2	0.7	3	1.0	0	0	0	2	0	5	1.7



DIANA TAURASI

GUARD

HEIGHT: 6-0 WEIGHT: 163

BIRTHDATE: June 11, 1982 BIRTHPLACE: Glendale, California COLLEGE: Connecticut WNBA EXP: 7 years

ACQUIRED: Re-signed with the Mercury on

August 23, 2010





WNBA REGULAR SEASON/CAREER HIGHS

Points
Field Goals Made
Field Goals Attempted
Three Point Field Goals Attempted
Three Point Field Goals Attempted
Free Throws Made
Free Throws Attempted
Offensive Rebounds
Defensive Rebounds
Total Rebounds
Assists
Steals
Blocks
Minutes Played

2010 SEASON HIGHS 44 vs. SEA, 7/14 **16** vs. SEA, 7/14

33 vs. SEA, 7/14 8 at TUL, 5/25

13 at TUL, 5/25 **14** at MIN, 7/24

15 vs. SAN, 6/182 Twice7 Twice

7 Five Times
11 vs. CHI, 8/1
4 Twice
2 Six Times

49 vs. SEA, 7/14

CAREER HIGHS

47 at HOU, 8/10/06 **17** at HOU, 8/10/06

33 Twice **8** Twice

16 at HOU, 8/10/06 **17** vs. HOU, 9/7/08

18 vs. HOU, 9/7/08 **4** at HOU, 7/22/08

 at NY, 7/26/09 at NY, 7/26/09 vs. CHI, 8/1/10 vs. MIN, 8/8/06

5 Twice

49 vs. SEA, 7/14/10



DIANA TAURASI (CONTINUED)

WNBA CAREER

CAREER CAPSULE

- Two-time WNBA Champion (2009, 2007)
- Four-time WNBA All-Star (2009, 2007, 2006, 2005)
- 2009 WNBA MVP
- 2009 WNBA Finals MVP
- Six-time All-WNBA First Team (2010, 2009, 2008, 2007, 2006, 2004)
- Two-time Olympic gold medalist (2008, 2004)
- WNBA-best four-time Peak Performer as the league's leading scorer... three-straight... four times in the last five seasons (22.6 ppg in 2010, 20.4 ppg in 2009, 24.1 ppg in 2008, 25.3 ppg in 2006)
- All-WNBA Second Team (2005)
- WNBA All-Decade Team Honorable Mention
- 2004 WNBA Rookie of the Year
- No. 1 overall pick, 2004 WNBA Draft
- Mercury all-time franchise leader in 16 categories: seasons (seven), games played (229), minutes played (7,453), points scored (4,731), scoring average (20.7), field goals made (1,558), field goal attempts (3,568), three-pointers (582), three-point attempts (1,586), free throws made (1,033), free throw attempts (247), rebounds (1,026), defensive rebounds (877), assists (934), steals (288), blocks (222).
- Became the fastest player in WNBA history to record 4,500 points, 1,000 rebounds and 900 assists (224 games).
- Became the fastest player in league history to eclipse 4,000 career points (197 games)
- Became the first player in league history to record 500 or more points in each of her first five seasons... has scored 500 or more points in
 each of her seven WNBA seasons, the longest streak by any player in league history.
- The only player in WNBA history to score 600 or more points in five consecutive seasons (2006-2010).
- Only player in WNBA history to record 800 points in a season... has done so twice (860 in 2006, 820 in 2008)
- Owns the WNBA record for most consecutive games with at least one made three-pointer (55 games)
- Scored in double figures in a franchise-record 50 consecutive games (July 1, 2009 Aug. 13, 2010)
- Owns league scoring records for scoring average in a season (25.3 ppg), points in a season (860), and shares single-game record (47)
- Second player all-time to record multiple 40-point games in the same season (2006; Smith)... Has most career 40-point games in WNBA history (three)
- Five career back-to-back 30-point performances, most in WNBA history (one in 2008, two in 2006, two in 2010)
- 31 career 30-point efforts, most in WNBA history
- Scored 20 or more points in a WNBA-record 13 consecutive games (final 12 of 2006, first game of 2007)
- Second-most career games of 20 or more points in WNBA history (127)
- Scored 10 or more points in a franchise-record 50 consecutive games from July 1, 2009 Aug. 13, 2010.
- 13-time Player of the Week (three times in 2010, once in 2009, four times in 2008, twice in 2007, twice in 2006, once in 2005), fourth most nominations in WNBA history

2010 SEASON

- 2010 All-WNBA First Team
- 2010 Peak Performer for leading the league in scoring with 22.6 points per game... third consecutive award... WNBA-record fourth overall
- Was named the Best WNBA Player at the 2010 ESPY Awards on July 14. her fourth career ESPY award.
- Recorded eight 30-point performances
- Recorded two double-doubles... the sixth and seventh of her career
- Became the fastest player in WNBA history to record 4,500 points, 1,000 rebounds and 900 assists (224 games)
- On Aug. 1 recorded just the second 30-point, 10-assist performance in WNBA history (Jia Perkins, 2007).
- Three-time Western Conference Player of the Week (June 14, July 26, Aug. 2).
- Scored a season-high 44 points on July 14 vs. Seattle (3OT)... third career 40-point performance, most in WNBA history.
- Tied her own WNBA record with 33 field goal attempts vs. Seattle on July 14 (3OT).
- Scored in double figures in a franchise-record 50 consecutive games (July 1, 2009 Aug. 13, 2010).
- Recorded back-to-back 30-point performances twice, extending her WNBA record to five such occurrences.
- Tallied the 800th assist of her career on June 4 vs. Los Angeles and the 900th on Aug. 3 at San Antonio.
- Played in her 200th career game on May 22 vs. Seattle, all starts, all for the Mercury.
- Recorded her 900th career rebound on May 22 vs. Seattle and 1,000th on Aug. 6 vs. San Antonio.



DIANA TAURASI (CONTINUED)

2009 SEASON

- WNBA champion
- WNBA MVP
- WNBA Finals MVP
- 2009 WNBA All-Star
- 2009 All-WNBA First Team
- Led the WNBA in scoring with 20.4 points per game, marking the third time in four seasons she's been the league's leading scorer
- Averaged a career-high 5.7 rebounds per game (22nd-WNBA)
- Posted 1.39 blocks per game (8th-NBA), and ranked first among guards
- Shot a career-best 46.1 percent from the field (prev. 45.2, 2006)
- Ranked seventh in the WNBA in three-point field goal percentage, shooting a career-best 40.7 percent (prev. .297, 2006)
- Led the WNBA in three-pointers made (79)
- Recorded 20+ points in seven of her last 10 games
- Scored 20+ points in 20 of 31 games
- Phoenix was 16-4 in 2009 when Taurasi scored at least 20 points
- Posted two 30-point efforts, bringing her all-time league-best total to 23
- Recorded two double-doubles
- Scored a then-WNBA season-high 34 points on July 26 at NY
- Recorded 34 points and a career-high 13 rebounds on July 26 at NY, the first 30-10 performance in the WNBA in over a year (C. Parker, July 9, 2008, 40-16)
- For the second consecutive season, was only player ranking in the top 33 in the WNBA in scoring (1st), rebounds (22nd), assists (T-11th), FG PCT (23st), 3-PT FG PCT (7th), FT PCT (T-6th), steals (30th), blocks (8th) and minutes (19th)
- Was named WNBA Player of the Week for the week ending Aug. 16, 2009
- Led the Mercury in scoring a team-high 17 times
- Led the Mercury in steals a team-high 15 times
- Recorded a season-high five steals on Sept. 10 at SEA
- Missed two games from July 18-22 due to a team suspension
- Became the fastest player in league history to record 4,000 career points (197 games)
- Became Mercury's all-time franchise leader in minutes played on June 6 vs. SAN

2008 WNBA SEASON

- 2008 All-WNBA First Team
- Led the league in scoring (24.1 ppg) for the second time in three seasons (25.3 ppg in 2006), and was awarded her second career Peak Performer award
- Scored 30+ points 10 times
- Was only player in the league ranked in the top 30 in scoring, rebounding, assists, field goal percentage, three-point field goal percentage, free throw percentage, steals, blocks and minutes
- Scored a Mercury season-high 37 points at Seattle on June 11, 2008
- Scored 20+ points in a Mercury franchise-tying 26 games, a record Taurasi first set in 2006
- Recorded two double-doubles
- Led the team in scoring a team-high 22 times
- Led the team in rebounds 10 times, assists seven times, blocks 13 times, steals 14 times and minutes 12 times
- Became the fastest player in WNBA history to reach 3,000 career points, doing so in 151 games (previously Lauren Jackson, 162)
- Along with Cappie Pondexter, became the first pair of teammates in WNBA history to score 30 or more points in the same game twice on June 20, 2008 (prev. June 6, 2006)
- Shot 44.6 percent from the floor, the third consecutive season she's shot over 44 percent
- Was one of two Mercury players to start all 34 games in 2008 (Miller)
- Re-signed with the Mercury on March 20, 2008

2007 WNBA SEASON

- WNBA champion
- 2007 WNBA All-Star
- 2007 All-WNBA First Team
- Became just the second player in league history to record 500 or more points in each of her first four seasons (Cynthia Cooper)
- Became just the fifth player in WNBA history to score 600 or more points in back-to-back seasons (Cooper, Katie Smith, Lauren Jackson, Seimone Augustus)

PLAYERS Metronity

DIANA TAURASI (CONTINUED)

- Second-fastest player to 2,000 points in WNBA history (Jackson and Smith); reached the mark in 104 games
- Two-time WNBA Player of the Week in 2007 (August 6, May 28)
- Only WNBA player ranked in top 10 in points, assists and blocks
- · Averaged 19.2 points, third-most in the league
- Averaged at least four assists for the third-straight season (4.3, 8th-WNBA)
- Two 30-point efforts
- Team-high 16 20-point efforts
- Led the team in scoring 14 times, steals 11 times, blocks 14 times
- Led all WNBA guards in blocks with 1.06 (8th-WNBA)
- Shot 44.0 percent from the field

2006 WNBA SEASON

- 2006 All-WNBA First Team
- 2006 WNBA Peak Performer as league's leading scorer (25.3 ppg)
- 2006 WNBA All-Star
- WNBA All-Decade Team Honorable Mention
- Two-time WNBA Player of the Week (July 3-9, August 7-13)
- Averaged a WNBA-record 25.3 points per game (prev. 23.1, Katie Smith)
- First player in WNBA history to break the 800-point mark in a single season
- Scored a league-record 860 points in 2006
- Moved into second place on the Mercury all-time scoring list, 828 points behind Jennifer Gillom
- Set franchise records for single season double-figure scoring games (33), 20-point games (26), 30-point games (8, ties WNBA record) and 40-point games (2, ties WNBA record)
- Second player in league history to record multiple 40-point games in the same season (Smith)
- Third player all-time to record multiple 40-point games in a career (Smith, Cynthia Cooper)
- Scored a league-record 47 points at Houston on August 10, 2006
- Scored a then-franchise record 41 points at Houston on July 27, 2006
- Eight scoring efforts of 30 or more points (includes both 40-point efforts) in 34 games in 2006; franchise entered season with nine 30-point
 efforts in first nine seasons (288 games)
- Scored at least 20 points in a WNBA-record 13 consecutive games (last 12 games of 2006, first game of 2007)
- Broke Jennifer Gillom's franchise record for points in a season in just 26 games (624, Gillom set in 30) on July 28, 2006 at San Antonio
- Became the fourth player to score 500 or more points in each of her first three seasons (eighth player to do it in three consecutive seasons overall)
- Along with Cappie Pondexter, became the first pair of teammates in WNBA history to score 30 or more points in the same game on June 6, 2006
- Scored 30 or more points in back-to-back games twice in 2006 (second player all-time)
- Shot career-bests from the field (.452) and three-point range (.397, 8th-WNBA)
- Dished a team-leading 4.1 assists per game (5th-WNBA)
- Averaged a staggering 30.1 points per game in seven games in the month of August (211/7), a franchise record for a single month
- Averaged 25.2 points in July (4th all-time, Mercury history) and 23.3 points in May (tied, 6th)
- Committed a career-low 79 turnovers despite leading the league in scoring and the team in assists
- Additional WNBA records that belong to DT after 2006:
- FGM, season (298) 3FGM, season (121)
- FGA, game (33) 3FGA, game (16)
- FGA, season (660) 3FGA, season (305)

2005 WNBA SEASON

- 2005 WNBA All-Star
- 2005 All-WNBA Second Team
- WNBA Player of the Week (August 1-7, 2005)
- Became just the fifth player in Mercury history to score over 1,000 career points
- Second player in franchise history to score over 1,000 career points in her first two seasons (Gillom)
- Nearly had a triple double on August 5, 2005 vs. Houston (27 points, 9 rebounds, and 8 assists)
- Scored a then-career-high 31 points in the 2005 season finale at Seattle, the first 30-point effort of her career
- Scored in double figures in 28 of 33 games



DIANA TAURASI (CONTINUED)

2004 WNBA SEASON

- 2004 WNBA Rookie of the Year
- 2004 All-WNBA First Team
- Selected by the Phoenix Mercury with the No. 1 pick in the 2004 WNBA Draft on April 17, 2004
- Led Mercury in scoring with 17.0 points per game
- First player in WNBA history to start career with three consecutive 20+ point games (22, 26, 22)
- Led all rookies in scoring, three-point field goal percentage, free throw percentage and minutes
- Second among rookies in rebounds and assists
- Scored 20+ points on 13 occasions
- Recorded first career double-double on September 3, 2004 at Houston (27 points, 11 rebounds)
- In first season, scored third-most points in a single season in franchise history

COLLEGE CAREER

- Led UCONN to three consecutive national championships (2002, 2003, 2004)
- NCAA Final Four Most Outstanding Player in two consecutive seasons (2003, 2004)
- Naismith Player of the Year Award (best female player in the nation) winner in two consecutive seasons (2003, 2004)
- Just the fourth player ever to win back-to-back Naismith awards (Cheryl Miller, Dawn Staley, Chamique Holdsclaw)
- Named to the first women's Wooden Award All-American team for senior season
- 2003-04 Big East Player of the Year
- 2004 AP All-American
- 2002, 2003, 2004 All-BIG EAST First Team
- First player in UCONN history to finish career with 2,000 points, 600 assists and 600 rebounds
- 2003 USBWA National Player of the Year
- 2003 Honda Trophy Award winner for basketball
- 2003 Wade Trophy recipient
- 2003 BIG EAST All-Tournament team
- 2001 Kodak All-American and AP Second Team All-American
- 2001-02 Naismith Player of the Year and Honda Award for Women's Basketball Finalist
- Named Most Outstanding Player of the NCAA East Region in 2001
- Named 2001 BIG EAST Championship Most Outstanding Player, the first rookie ever to earn the honor
- 2001 BIG EAST All-Rookie Team

INTERNATIONAL/NATIONAL TEAM

- Won gold medal at the 2010 FIBA World Championships
- Member of the 2008 USA Basketball Senior National Team that captured the gold medal at the 2008 Olympics
- Two-time Olympic gold medalist (2008, 2004)
- Named 2006 Female Athlete of the Year by USA Basketball
- Member of the bronze medal-winning 2006 USA National Team at the World Championships in Brazil
- Averaged 14.3 points in nine games (8-1), second-most behind leading scorer Tina Thompson
- In 2008, played a third consecutive season in Russia for Spartak Moscow alongside college teammate Sue Bird
- Youngest member of the gold medal-winning 2004 US Women's National Team in the Athens Olympics
- Earned a bronze medal as a member of the 2001 USA Junior World Championship team
- Earned a gold medal as a member of the 2000 USA Basketball Women's Junior World Championship Qualifying team
- Member of the 2001 All-FIBA Junior World Championship team
- Named July 2001 USA Basketball "Female Athlete of the Month"
- Spent 2010-11 offseason playing for Fenerbahce in Instanbul, Turkey
- Spent 2009-10 offseason playing for Spartak Moscow in Russia where she led the league in scoring with 24.9 points per game
- Spent 2008-09 offseason playing for Spartak Moscow in Russia where she led the league in scoring with 20.5 points per game
- Spent 2007-08 offseason playing for Spartak Moscow in Russia
- Spent 2006-07 offseason playing for Spartak Moscow in Russia
- Spent 2005-06 offseason playing for Dynamo in Russia



DIANA TAURASI (CONTINUED)

PERSONAL

- Born Diana Lurena Taurasi, goes by the nickname "Dee"
- Mother Lili is from Argentina and father Mario Taurasi, once a pro soccer goalie, hails from Taurasi, Italy
- Has an older sister, Jessika
- Spanish is the language of choice spoken in the Taurasi household
- Sociology major at UCONN
- Scored 3,047 career points at Don Lugo High School in Chino, CA
- Received the 2000 Cheryl Miller Award, presented by the LA Times to the best player in Southern California
- Lists "Above the Rim" as her favorite basketball movie and "Duck Tales" as her favorite cartoon growing up
- Would like to play one-on-one against Magic Johnson
- Wears No. 3 because "coach made me"
- First car was a 1986 Toyota Corolla that was "the ugliest thing"
- For breakfast, dips saltine crackers in hot tea: "It's an Argentinean thing."
- In 2006, launched official website: dianataurasi.com
- One of the first professional athletes with an official myspace page: www.myspace.com/dianataurasi

CAREER SEASON STATISTICS

			FIELD GOALS	3-PT F.G.'S	FREE THROWS	REBOUNDS	MISCELLANEOUS	SCORING
YEAR TEAM	G	MIN	FG FGA PCT	FG FGA PCT	FT FTA PCT	OFF DEF TOT RPG	AST APG PF DQ STL TO BLK	PTS PPG
2004 PHOENIX	34	1130	209 503 .416	62 188 .330	98 129 .760	28 121 149 4.4	132 3.9 117 4 43 90 25	578 17.0
2005 PHOENIX	33	1089	175 427 .410	56 179 .313	121 151 .801	22 116 138 4.2	150 4.5 111 2 38 112 28	527 16.0
2006 PHOENIX	34	1152	298 660 .452	121 305 .397	143 183 .781	25 97 122 3.6	139 4.1 100 2 42 79 27	860 25.3
2007 PHOENIX	32	1025	206 468 .440	95 259 .367	106 127 .835	18 117 135 4.2	137 4.3 106 1 45 84 34	613 19.2
2008 PHOENIX	34	1083	258 579 .446	89 247 .360	215 247 .870	26 146 172 5.1	121 3.6 125 2 46 83 46	820 24.1
2009 PHOENIX	31	976	200 434 .461	79 194 .407	152 170 .894	18 160 178 5.7	109 3.5 95 0 36 82 43	631 20.4
2010 PHOENIX	31	998	212 497 .427	80 214 .374	198 217 .912	12 120 132 4.3	146 4.7 110 0 38 110 19	702 22.6
TOTALS	229	7453	15583568.437	582 1586 .367	1033 1224 .844	149 877 1026 4.5	934 4.1 764 11 288 640 222	4731 20.7

CAREER PLAYOFF STATISTICS

			FIE	LD GO	ALS	3-	PT F.	G.'S	FRE	E THI	ROWS		REBO	UND	S		MI	SCEI	LLAN	NEOU	S		SCOI	RING
YEAR TEAM	G	MIN	FG	FGA F	PCT	FG	FGA	PCT	FT	FTA	PCT	OFF	DEF	TOT	RPG	AST	APG	PF	DQ	STL	TO	BLK	PTS	PPG
2007 PHOENIX	9	299	64	127 .	504	32	82	.390	19	26	.731	6	33	39	4.3	27	3.0	31	1	13	18	7	179	19.9
2009 PHOENIX	11	362	82	182 .	451	31	85	.365	50	56	.893	9	56	65	5.9	42	3.8	41	2	8	33	14	245	22.3
2010 PHOENIX	4	125	26	55 .	473	13	24	.542	9	11	.818	3	18	21	5.3	15	3.8	14	1	7	16	3	74	18.5
TOTALS	24	785	172	364 .	473	76	191	.398	78	93	.839	18	107	125	5.2	84	3.5	86	4	28	67	24	498	20.8

CAREER FINALS STATISTICS

	FIELD GO G MIN FG FGA			OALS	3-	PT F	.G.'S	FRE	E THI	ROWS		REBC	UND	S		MI	SCEI	LLAN	IEOU	IS		SCO	RING	
YEAR TEAM	G	MIN	FG	FGA	PCT	FG	FGA	PCT	FT	FTA	PCT	OFF	DEF	TOT	RPG	AST	APG	PF	DQ	STL	TO	BLK	PTS	PPG
2007 PHOENIX	5	163	35	71	.493	18	46	.391	11	16	.688	5	25	30	6.0	12	2.4	21	1	7	14	6	99	19.8
2009 PHOENIX	5	175	32	86	.372	12	41	.293	26	31	.839	4	30	34	6.8	14	2.8	20	0	3	17	8	102	20.4
TOTALS	10	338	67	157	.427	30	87	.345	37	47	.787	9	55	64	6.4	26	2.6	41	1	10	31	14	201	20.1

CAREER ALL-STAR STATISTICS

			FIE	LD G	OALS	3-	PT F	.G.'S	FRE	E TH	ROWS		REBC	UNE	os		MI	SCEL	LLAN	IEOL	S		SCO	RING
YEAR TEAM	G	MIN	FG	FGA	PCT	FG	FGA	PCT	FT	FT/	PCT	OFF	DEF	TOT	RPG	AST	APG	PF	DQ	STL	TO	BLK	PTS	PPG
2005 PHOENIX	1	24	3	8	.375	2	6	.333	2	2	1.000	1	1	2	2.0	4	4.0	0	0	1	2	0	10	10.0
2006 PHOENIX	1	19	3	11	.273	3	8	.375	0	0	-	0	2	2	2.0	2	2.0	1	0	0	0	0	9	9.0
2007 PHOENIX	1	25	5	11	.455	2	8	.250	1	1	1.000	0	4	4	4.0	9	9.0	2	0	0	0	1	13	13.0
2009 PHOENIX	1	21	7	11	.636	2	6	.333	2	2	1.000	0	4	4	4.0	4	4.0	0	0	0	4	0	18	18.0
TOTALS	4	90	18	41	.439	9	28	.321	5	5	1.000	1	11	12	3.0	19	4.8	3	0	1	6	1	50	12.5



PENNY TAYLOR

FORWARD

HEIGHT: 6-1

WEIGHT: 165

BIRTHDATE: May 24, 1981 BIRTHPLACE: Melbourne, Australia WNBA EXP: 9 years

ACQUIRED: Re-signed with the Mercury

on April 16, 2010



WNBA REGULAR SEASON/CAREER HIGHS

Points Field Goals Made **Field Goals Attempted Three Point Field Goals Made** Three Point Field Goals Attempted Free Throws Made Free Throws Attempted Offensive Rebounds **Defensive Rebounds Total Rebounds** Assists Steals Blocks **Minutes Played**

2010 SEASON HIGHS

31 at ATL, 6/29

12 at ATL, 6/29

19 at TUL, 5/25

6 at TUL, 5/25

12 at TUL, 5/25

10 Twice

11 vs. ATL, 5/28

3 Twice 8 at LA, 8/17

11 at LA, 8/17

8 Twice 5 at ATL, 6/29

2 at CON, 6/25

51 vs. SEA, 7/14

CAREER HIGHS

33 vs. PHX, 8/1/03

13 vs. NY, 8/9/07

23 at ORL, 6/8/02

6 Twice

12 at TUL, 5/25/10

14 vs. HOU, 6/24/07

15 Twice

7 vs. MIN, 7/22/07

9 at CT, 6/2/07

11 Four Times

8 Three Times

6 vs. SEA, 7/17/07

4 Twice

51 vs. SEA, 7/14/10

PLAYERS



PENNY TAYLOR (CONTINUED)

WNBA CAREER

CAREER CAPSULE

- Two-time WNBA Champion (2009, 2007)
- 2006 World Championships MVP for Australia, gold medalist
- Two-time WNBA All-Star (2007, 2002)
- 2007 All-WNBA First Team
- No. 1 pick, 2004 Cleveland dispersal draft (Phoenix)
- No. 11 pick, 2001 WNBA Draft (Cleveland)
- Two-time Olympic silver medalist for Australia (2008, 2004)
- Nine-year WNBA veteran, six-year member of the Mercury... second-longest tenure in franchise history (Taurasi-7)
- Seven 30-point efforts since joining the Mercury, third-most in franchise history (Taurasi-31)
- Mercury franchise leader in career field goal percentage (.483 entering 2011), three-point field goal percentage (.407) and free throw percentage (.877)
- Has made the second-most three-pointers in franchise history (193)

2010 WNBA SEASON

- Ranked 11th in the WNBA averaging 15.9 points per game, second most of her career (17.8 in 2007)
- Shot a career-high 50.9 percent (173-of-340) from the field, eighth-best effort in the WNBA... fourth-highest single-season performance in Mercury franchise history
- Shot a career-high 44.2 percent (46-of-104) from three, fourth-best effort in the WNBA... second-best single-season performance in Mercury franchise history
- Made a franchise-record 38 consecutive free throws from July 6-Aug. 17
- Shot 89.3 percent (117-of-131) from the free throw line, sixth best in the WNBA
- Tallied a career-high 5.0 assists, most on the team and fifth-most in the WNBA
- Her 161 total assists were the second-most in a single season in franchise history
- Led the team in assists a team-high 14 times
- Tallied five or more assists in 20 games
- Ranked 10th in the league with a 2.1 assist/turnover ratio
- Averaged a team-high 1.5 steals per game (14th WNBA), matching the second-highest mark of her career
- Led the team in steals a team-high 14 times
- Second on the Mercury's all-time steals list (235)
- Scored her 3.000th career point on June 10 vs. Minnesota
- Made her 1,000th field goal on May 28 vs. Atlanta
- Played a career-high 51 minutes on July 14 vs. Seattle (3OT)
- Tied a career-high with eight assists on June 12 vs. Tulsa
- Tied a career-high with six three pointers in a game on May 25 at Tulsa

2009 WNBA SEASON

- Averaged 10.9 pts, 2.4 rebounds and 2.3 assists in 20.1 minutes per game
- Ranked fourth on the team in scoring at 10.9 points per game
- Shot a career-high 43-of-48 (.896) from the free throw line
- Scored 10+ points in nine of 14 games
- Scored 15+ points four times
- Led the team in steals three times
- In just her second game of the season (an OT game on Aug. 4 at SEA), she recorded 18 points, two rebounds and four assists in just 19
 minutes off the bench. Notched seven of those points in overtime
- Made her first appearance of the season on Aug. 1 at MIN
- Missed the first five games after signing with the Mercury (3-2)
- Signed with the Mercury on July 17, 2009

2007 WNBA SEASON

- 2007 WNBA All-Star
- 2007 All-WNBA First Team
- Garnered first career Player of the Week award for the week of August 6-12 (Western Conference)
- Averaged career-highs in points (17.8) and rebounds (6.3) for the second consecutive season
- One of only two WNBA players ranked in the top 11 in points (7th-WNBA), rebounds (11th), field goal percentage (.499, 6th) and free-throw
 percentage (.884, 4th) in 2007 (Lauren Jackson)



PENNY TAYLOR (CONTINUED)

- Her 6.3 rebounding average was second on the team
- Shot a career-best 49.9 percent from the field (6th-WNBA)
- Posted a career-high and team-best five 30-point efforts
- Scored 25 or more points in a WNBA record-tying four consecutive games from June 24-July 6
- Led the Mercury with a career-high 88.4 percent shooting from the free-throw line (min. 20 attempts)
- In a 12-game stretch from June 20-July 25, averaged 24.6 points, 7.2 rebounds and 2.7 assists
- Posted averages of 21.0 points, 6.6 rebounds and 3.0 assists in the final 22 games of the season after averaging 11.9 points, 5.8 rebounds and 2.6 assists in the year's first 11 contests
- Led the team in scoring 11 times (2nd-team)
- Led the team in rebounding 12 times (2nd-team)
- Led Mercury in steals 11 times, blocks six times and minutes seven times
- Co-led team with three double-doubles (T. Smith)
- Led team with four double-digit rebounding games
- Posted 13 20-point efforts (2nd-team)
- One of three Mercury starters to start every game in 2007 (Kelly Miller, T. Smith)

2006 WNBA SEASON

- Missed the team's first 13 games; joined the club on June 30 at Los Angeles
- Phoenix was 6-8 without Taylor (6-7 before arrival, 0-1 due to injury) and 12-8 with her
- Averaged career-highs in points (13.9) and rebounds (5.7) in 20 games (eight starts)
- The Mercury was 6-2 in Taylor's eight starts
- With 277 total points in 2006, eclipsed the 2,000-point mark for her career
- Scored 20 or more points four times, 15+ eight times and in double figures 16 times
- Led the team in scoring three times and in rebounding four times
- Tallied a team-best 1.5 steals per game
- Scored a season-high 24 points off the bench August 8 vs. Minnesota, tied for the second-most points scored off the bench in Mercury history.

2005 WNBA SEASON

- Played 29 games (all starts)
- Missed the first four games of the season due to her overseas playing commitment to the Italian Women's League
- Averaged 13.2 points, 4.1 rebounds and 3.2 assists in 29.4 minutes
- Shot 46.4 percent from the field, including 40.4 percent from beyond the arc; also shot 86.4 percent from the line
- Scored 20+ points seven times and became the fourth Mercury player in franchise history to score 30 or more points (13 vs. WAS on 7/15)
- Tied Brandy Reed's then-Phoenix arena record for points in a game (31)

2004 WNBA SEASON

- Played 33 games for the Mercury (all starts)
- Averaged 13.2 points, 4.8 rebounds, 2.5 assists and 1.58 steals
- Set career season marks for points (434), rebounds (160), assists (82) and steals (52)
- Ranked fifth in the league in field- goal percentage (.484), sixth in free-throw percentage (.861) and three-point field goal percentage (.427)
- Ranked eighth in steals per game (1.58) and ninth in the league in total steals (52)
- Recorded one double-double on July 18 vs. Minnesota (20 points and 10 rebounds).

2003 WNBA SEASON

- Appeared in 34 games (33 starts)
- Averaged 11.7 points, 2.4 assists and 4.4 rebounds in 26.5 minutes
- Scored a Cleveland franchise-record 33 points vs. PHO on 8/1
- Led the team in scoring 12 times and steals 11 times
- Scored in double-figures 21 times
- Surpassed 1,000 career-point plateau against Detroit on 8/21.

2002 WNBA SEASON

- 2002 WNBA All-Star
- In 30 games (26 starts), averaged 13.0 points, 5.3 rebounds, 2.3 assists and 1.23 steals in 30.3 minutes
- Among WNBA leaders, ranked 20th in scoring and seventh in free-throw percentage (.853).



PENNY TAYLOR (CONTINUED)

2001 WNBA SEASON

- Selected with the 11th overall pick in the 2001 WNBA Draft by the Cleveland Rockers
- One of only four Cleveland players to play in all 32 games
- Averaged 7.2 points, 3.5 rebounds, 1.4 assists and 1.1 steals
- During the 2001 WNBA Playoffs, averaged 7.0 points, 3.0 rebounds and 2.0 steals
- Scored a then-playoff career-high 10 points on 8/18 vs. Charlotte.

INTERNATIONAL/NATIONAL TEAM

- Spent 2010-11 offseason playing for Fenerbahce in Istanbul, Turkey
- Spent 2009-10 offseason playing for Fenerbahce in Istanbul, Turkey
- Spent 2008-09 offseason playing for UMMC Ekaterinburg in Ekaterinburg, Russia
- Helped lead the Australian National Team to a silver medal in the 2008 Olympics in Beijing, China
- Spent 2007-08 offseason playing for UMMC Ekaterinburg in Ekaterinburg, Russia
- Spent 2006-07 offseason playing for Famila Basket in Shio, Italy
- Spent 2005-06 offseason playing for Famila Basket in Shio, Italy
- Named the Most Valuable Player at the 2006 FIBA World Championships in Brazil
- 2006 gold medalist at the World Championships in Brazil
- 2004 silver medalist as a member of the Australian Women's National Team in Athens Olympics
- 2000 bronze medalist in the Sydney Olympics as a member of the Australian Women's National Team
- During the 2005 offseason, played for Termomeccanica La Spezia in the Italian Championship
- Played for WNBL Dandenong Rangers from 1998-2002
- Led the league in scoring with 25.5 ppg and steals with 2.5 spg during the 2000-01
- Named the WNBL Most Valuable Player during the 2000-01 season and was selected to the WNBL All-Star Five
- Member of the 1999 WNBL championship team
- 1997-98: Played for the AIS (Australian Institute of Sports)

PERSONAL

- Full name is Penelope Jane Taylor
- Has been a member of the Australian National Team since 1998
- Began playing basketball at the age of four and decided she wanted to pursue basketball professionally when she was offered a scholarship with the AIS
- Says her favorite place to be is on the beach with a good book
- Her parents are Michael Taylor and Denna Noble
- She has one brother (Phillip) and one sister (Heather)

CAREER SEASON STATISTICS

				FIE	LD GO	DALS	3-	3-PT F.G.'S FREE THROWS FG FGA PCT FT FTA PCT O		-	REBO	UND	S		MI	SCEL	LAN	NEOU	IS		SCO	RING			
YEAR	TEAM	G	MIN	FG	FGA	PCT	FG	FGA	PCT	FT	FTA	PCT	OFF	DEF	TOT	RPG	AST	APG	PF	DQ	STL	TO	BLK	PTS	PPG
2001	CLEVELAND	32	561	86	225	.382	22	73	.301	36	46	.783	36	76	112	3.5	44	1.4	46	0	35	38	11	230	7.2
2002	CLEVELAND	30	908	133	320	.416	38	111	.342	87	102	.853	51	107	158	5.3	68	2.3	66	0	37	58	11	391	13.0
2003	CLEVELAND	34	898	143	340	.421	34	99	.343	78	95	.821	44	104	148	4.4	80	2.4	53	0	38	60	10	398	11.7
2004	PHOENIX	33	1076	150	310	.484	41	96	.427	93	108	.861	51	109	160	4.8	82	2.5	108	1	52	81	14	434	13.2
2005	PHOENIX	29	852	121	261	.464	38	94	.404	102	118	.864	38	82	120	4.1	94	3.2	86	2	38	77	11	382	13.2
2006	PHOENIX	20	536	98	220	.445	24	65	.369	57	66	.864	32	81	113	5.7	51	2.6	57	1	29	29	9	277	13.9
2007	PHOENIX	34	1010	198	397	.499	34	90	.378	175	198	.884	73	141	214	6.3	98	2.9	120	2	51	77	22	605	17.8
2009	PHOENIX	14	283	50	108	.463	10	25	.400	43	48	.896	12	22	34	2.4	32	2.3	32	0	18	31	2	153	10.9
2010	PHOENIX	32	959	173	340	.509	46	104	.442	117	131	.893	32	109	141	4.4	161	5.0	88	2	47	76	9	509	15.9
TOTA	LS	258	7083	1152	2521	.457	287	757	.379	788	912	.864	369	831	1200	4.7	710	2.8	656	8	345	527	99	3379	13.1



PLAYERS

PENNY TAYLOR (CONTINUED)

CARFER	DI AVOFF	STATISTICS
CAREER	PLAIUFF	JIAHJILJ

	FIELD Year team G min FG FO						3-	PT F	.G.'S	FRE	E THI	ROWS		REBC	DUND	S		MI	SCEI	.Lai	NEOL	IS		SCOI	RING
YE/	R TEAM	G	MIN	FG	FGA	PCT	FG	FGA	PCT	FT	FTA	PCT	OFF	DEF	TOT	RPG	AST	APG	PF	DQ	STL	TO	BLK	PTS	PPG
200	CLEVELAND	3	59	8	25	.320	2	11	.182	3	4	.750	2	7	9	3.0	3	1.0	4	0	6	5	1	21	7.0
200	CLEVELAND	3	99	16	36	.444	3	10	.300	10	12	.833	1	12	13	4.3	3	1.0	10	0	6	6	1	45	15.0
200	PHOENIX	9	311	52	112	.464	8	20	.400	62	68	.912	24	47	71	7.9	34	3.8	33	0	16	25	10	174	19.3
200	PHOENIX	11	265	49	93	.527	15	31	.484	44	51	.863	10	28	38	3.5	37	3.4	23	0	4	12	2	157	14.3
2010	PHOENIX	4	127	18	38	.474	5	9	.556	15	17	.882	5	14	19	4.8	27	6.8	6	0	8	9	2	56	14.0
TOT	ALS	30	861	143	304	.470	33	81	.407	134	152	.882	42	108	150	5.0	104	3.5	76	0	40	57	16	453	15.1

CAREER FINALS STATISTICS

			FIE	LD G	OALS	3-	PT F	.G.'S	FRE	E THI	ROWS		REBC	UND	S		MI	SCEI	LLAN	IEOU	IS		SCO	RING
YEAR TEAM	G	MIN	FG	FGA	PCT	FG	FGA	PCT	FT	FTA	PCT	OFF	DEF	TOT	RPG	AST	APG	PF	DQ	STL	TO	BLK	PTS	PPG
2007 PHOENIX	5	173	24	57	.421	2	10	.200	43	47	.915	16	23	39	7.8	16	3.2	20	0	9	14	4	93	18.6
2009 PHOENIX	5	126	24	39	.615	6	9	.667	24	27	.889	5	11	16	3.2	13	2.6	10	0	3	6	0	78	15.6
TOTALS	10	299	48	96	.500	8	19	.421	67	74	.905	21	34	55	5.5	29	2.9	30	0	12	20	4	171	17.1

CAREER ALL-STAR STATISTICS

				FIE	.D G	OALS	3-	PT F	.G.'S	FRE	E TH	ROWS	- 1	REBO	UNE)S		MI	SCE	LLAN	IEOL	IS		SCO	RING
YEAR	TEAM	G	MIN	FG	FGA	PCT	FG	FGA	PCT	FT	FTA	PCT	OFF	DEF	TOT	RPG	AST	APG	PF	DQ	STL	TO	BLK	PTS	PPG
2002	CLEVELAND	1	17	4	8	.500	0	2	.000	1	1	1.000	1	2	3	3.0	0	0.0	0	0	2	0	0	9	9.0
2007	PHOENIX	1	15	1	6	.167	1	3	.333	1	2	.500	3	1	4	4.0	2	2.0	2	0	3	1	0	4	4.0
TOTAL	S	2	32	5	14	.357	1	5	.200	2	3	.667	4	3	7	3.5	2	1.0	2	0	5	1	0	13	6.5

CAMP INVITEES



ALEXIS GRAY-LAWSON

GUARD

 HEIGHT:
 5-8
 COLLEGE:
 California

 WEIGHT:
 176
 WNBA EXP:
 Rookie

BIRTHDATE: April 21, 1987 ACQUIRED: Signed with the Mercury on

BIRTHPLACE: Oakland, California February 24, 2011

21

WNBA CAREER

CAREER CAPSULE

- Signed a training camp contract with the Mercury on February 24, 2011
- Originally selected by the Washington Mystics in the third round (30th overall) of the 2010 WNBA Draft

COLLEGE CAREER

- All-Pac-10 First Team (2009, 2010)
- Pac-10 All-Defensive Team (2010)
- Associated Press All-America Honorable Mention (2009)
- All-Pac-10 Second Team (2008)
- Pac-10 Freshman of the Year (2006)
- Women's Basketball News Service All-Freshman Team (2006)
- Pac-10 All-Freshman Team (2006)
- All-Pac-10 Honorable Mention (2006)
- 2010 WNIT Champion
- Played just nine games in 2006-07 before suffering a season-ending knee injury
- First on the California career list for made three-pointers (148)
- Was named one of the top five 2-guards in the nation by ESPN.com in a 2008-09 women's basketball preseason ranking

INTERNATIONAL/NATIONAL TEAM

- Spent the 2010-11 offseason playing in the Turkish league for Samsun Basketbol
- Participated on the 2009 Team USA squad that competed at the World University Games in Belgrade, Serbia

COLLEGE CAREER SEASON STATISTICS

YEAR	TEAM	G	FGM	FGA	PCT	FTM	FTA	PCT	3PM	3PA	PCT	REB	AST	STL	BLK	PTS	PPG
2005-06	CALIFORNIA	30	158	377	.419	80	129	.620	42	108	.389	117	80	41	2	438	14.6
2006-07	CALIFORNIA	9	34	76	.447	21	28	.750	6	23	.261	26	28	15	0	95	10.6
2007-08	CALIFORNIA	34	128	313	.409	80	118	.678	56	140	.400	130	82	47	4	392	11.5
2008-09	CALIFORNIA	34	139	325	.428	91	120	.758	46	121	.380	130	102	44	2	415	12.2
2009-10	CALIFORNIA	31	184	475	.387	124	174	.713	50	164	.305	169	54	37	3	542	17.5
TOTALS		138	643	1566	.411	396	569	.696	200	556	.360	572	346	184	11	1882	13.6





YUKO OGA

GUARD

HEIGHT: 5-6 BIRTHPLACE: Yamagata-shi, Yamagata, Japan

WEIGHT: 135 WNBA EXP: 1 year

BIRTHDATE: October 17, 1982 ACQUIRED: Signed with the Mercury on

April 20, 2011

WNBA CAREER

CAREER CAPSULE

- Second Japanese player in franchise and league history (Mikiko Hagiwara 1997-98)
- Appeared in 23 games for the Mercury in 2008
- Signed a training camp contract with the Mercury on April 20, 2011
- Signed with the Mercury on April 5, 2010... waived on May 12, 2010
- Waived by the Mercury on June 2, 2009
- Originally signed with the Mercury on March 19, 2008

2008 WNBA SEASON

- Appeared in 23 games for the Mercury
- Recorded a career-high eight points and four field goals made on July 5, 2008 vs. New York
- Led team in assists twice and steals twice
- Led team in free throw shooting (.941)
- Missed four games from June 3-18, 2008 while playing with the Japanese National Team to attempt to qualify for the 2008 Olympics in Beijing

INTERNATIONAL/NATIONAL TEAM

- Averaged 19.1 points, 5.3 rebounds and 3.8 assists during the 2010 World Championships
- Averaged 11.7 points, 3.0 rebounds and 3.3 assists in the 2009 Asian Championships
- 2007 Women's Japanese Basketball League MVP
- Plays for the Japan Energy JOMO Sunflowers of the WJBL
- Six-time WJBL Champion (2001-02, 2002-03, 2003-04, 2006-07, 2008-09, 2009-10)
- Three-time Japan Cup champion (2002, 2003, 2004)
- Was selected by Japanese National Team in 2001
- 2001 FIBA U-19 Championship
- 2000 FIBA Asia U-19 Championship
- Shot 54.5 percent from the field in 2007-08 (WJBL)
- In 2004, she represented Japan at the 2004 Summer Olympics in Athens and became the youngest Japanese female basketball player in Olympic history (10th place)

PERSONAL

- Nickname "Shin" means "God" in Japanese
- Hates cucumbers

CAREER SEASON STATISTICS

			FIE	LD G	OALS	3-	PT F.	G.'S	FRE	E TH	ROWS		REBO	UND	S		MIS	CELL	ANE	OUS		SCO	RING
YEAR TEAM	G	MIN	FG	FGA	PCT	FG	FGA	PCT	FT	FTA	PCT	OFF	DEF	TOT	RPG	AST	APG	PF	DQ	STL	BLK	PTS	PPG
2008 PHOENIX	23	180	20	57	.351	16	17	.941	0	10	.000	5	12	17	0.7	14	0.6	13	1	7	0	56	2.4
TOTALS	23	180	20	57	.351	16	17	.941	0	10	.000	5	12	17	0.7	14	0.6	13	1	7	0	56	2.4



CAMP INVITEES



OLAYINKA SANNI

FORWARD/CENTER

HEIGHT:6-2COLLEGE:West VirginiaWEIGHT:200WNBA EXP:2 years

BIRTHDATE: August 21 1986 ACQUIRED: Signed with the Mercury

BIRTHPLACE: Chicago Heights, Illinois on April 20, 2011

34

WNBA CAREER

2009 WNBA SEASON

- Played in 31 games for the Detroit Shock
- Averaged 3.8 points and 1.8 rebounds in 9.6 minutes per game

2008 WNBA SEASON

- Drafted by the Detroit Shock in the second round (18th overall) of the 2008 WNBA Draft
- 2008 WNBA Champion (Detroit Shock)
- Appeared in 31 games, nine starts, and averaged 3.4 points and 2.1 rebounds in 10.5 minutes per game... averaged 4.2 points and 3.0 rebounds in nine starts
- Made her first career start May 21 vs. Indiana
- Set career highs in points (16), steals (5) and minutes played (33) July 24 at Houston
- Grabbed a career-high seven rebounds August 31 at Chicago

COLLEGE CAREER

- Two-time All-Big East First Team (2007, 2008)
- 2007-08 (Senior season): Started every game for WVU, leading the team in total points for the season with 533... Averaged career-highs in
 points per game (16.2) and rebounds per game (7.1)... Reached double figures in scoring in 27-of-33 contests on the season, including 11
 games with 20 or more points and six double-doubles
- Finished her career at WVU as the school's single game, single season, and career field goal percentage leader
- Ranks seventh all-time in WVU history with 1,602 career points
- 2006-07: Fourth in BIG EAST offensive rebounding (3.16)... 16th in the BIG EAST in scoring average ... 20th in conference rebounding ... Nine 20-point contests ... Six double-figure rebounding efforts ... Six double-doubles
- 2005-06: Started 30 of 31 games ... Set WVU single season field goal percentage record at 58.3% (162/278) BIG EAST leader and 13th
 nationally in that category ... 23 contests of shooting 50% or better ... Two double-doubles ... Three 20-point contests ... Three double-figure
 rebounding efforts ... 22 double-digit scoring outputs ... Career-best 28 points on 13-13 shooting with 10 rebounds in Kennesaw State win ...
 Also set single-game WVU field-goal record (100%) with perfect night vs. KSU

INTERNATIONAL/NATIONAL TEAM

- Spent 2010-11 season playing for ESB Lille Metropole
- Played with Nigeria in the FIBA All-Africa Games: Tournament for Women in 2007
- Played with Nigeria in the 2006 FIBA World Championships

PERSONAL

- Hometown is Chicago Heights, Ill.
- · Nickname is "Yinka"
- Daughter of Olatunji and Olubunmi Sanni
- Majored in communications

CAREER SEASON STATISTICS

				FIELD	GOALS	3-PT	F.G.'S	FREE T	HROWS	RE	BOUN	DS	- 1	MISC	ELLAN	IEOU	S	SCORING
YEAR TEAM	G	GS	MIN	FG	FGA	FG	FGA	FTM	FTA	OFF	DEF	REB	AST	STL	BLK	TO	PF	PTS
2008 DETROIT	31	9	325	41	82	0	1	24	37	26	38	64	6	11	7	40	59	106
2009 DETROIT	31	1	298	47	98	0	0	25	36	27	30	57	16	11	5	30	56	119
TOTALS	62	10	624	88	180	0	1	49	73	53	68	121	22	22	12	70	115	225





BRITTANY SPEARS

GUARD/FORWARD

HEIGHT: 6-1 WEIGHT: 164

BIRTHDATE: September 27, 1988

BIRTHPLACE: Pasadena, California

Colorado COLLEGE: WNBA EXP: Rookie

Drafted by the Mercury in the ACOUIRED: second round (19th overall)

of the 2011 WNBA Draft



COLLEGE CAREER

- 2011 All-Big 12 Conference First Team
- 2010 All-Big 12 Conference Honorable Mention
- 2009 All-Big 12 Conference Second Team
- 2008 All-Big 12 Conference Honorable Mention
- 2008 All-Big 12 Conference Rookie Team
- Started all 127 games of her career setting the school record for consecutive starts and starts at the beginning of a career
- Colorado's all-time leading scorer with 2,185 career points... seventh all-time in the Big 12
- Scored 652 points during senior season, the second most in team history
- Averaged 19.176 points per game, trailing Jamillah Lang's 1993-94 single season school record of 19.219 points per game
- Registered two of her four career 30-point games in the 2011 WNIT including a career-high 36 points against USC in her final collegiate game
- The second player in team history to score 500 points in three consecutive seasons... second player in team history to score 400 points in four consecutive seasons.



COLLEGE CAREER SEASON STATISTICS

YEAR	TEAM	GP	GS	MIN	FG-FGA	PCT	3FG-FGA	PCT	FT-FTA	PCT	OFF	DEF	TOT	AVG	PF	F0	AST	TO	BLK	STL	PTS	AVG
2007-0	8 COLORADO	34	34	1118	174-409	.425	57-176	.324	67-82	.817	63	196	259	7.6	69	2	64	79	52	57	472	13.9
2008-0	9 COLORADO	29	29	1028	199-459	.434	44-134	.328	88-122	.721	53	174	227	7.8	51	0	51	109	33	55	530	18.3
2009-1	O COLORADO	30	30	963	184-431	.427	55-154	.357	108-129	.837	70	164	234	7.8	75	1	61	96	31	64	531	17.7
2010-1	COLORADO	34	34	1093	239-590	.405	81-235	.345	93-112	.830	73	204	277	8.1	72	0	44	107	40	61	652	19.2
TOTAI	.S	127	127	4202	796-1889	.421	237-699	.339	356-445	.800	259	738	997	7.9	267	3	220	391	156	237	2185	17.2

MERCURY IN THE RAFTERS



MERCURY IN THE RAFTERS

In a unique ceremony at halftime of the club's nationally televised matchup with the Sacramento Monarchs on **June 6, 2006**, the Phoenix Mercury unveiled a tribute to four of the organization's pillars since its inception in 1997. The banner features photographs of the first three players ever to join the organization—forward Jennifer Gillom and guards Michele Timms and Bridget Pettis—and the original coach and general manager, Cheryl Miller. It hangs permanently in the northeast corner of the US Airways Center rafters.



"To celebrate the tenth anniversary of our league and our franchise without creating a lasting tribute to the four most important individuals in our team's history would have been a mistake. In honoring our past, we use these individuals as an example to our current and future players because they exemplify the will and spirit of Mercury basketball on the court and in our community. We look forward to the day when we will raise a championship banner alongside this tribute to Bridget Pettis, Jennifer Gillom, Michele Timms and Cheryl Miller."

- Jay Parry
President and Chief Operating Officer, Phoenix Mercury



MERCURY IN THE RAFTERS MEDIA GUIDE 2011



JENNIFER GILLOM - 22

First player allocated to the Mercury in team history... played six seasons in Phoenix from 1997-2002... 1999 WNBA All-Star... 1998 All-WNBA First Team... 1997 All-WNBA Second Team... winner of the 2002 Kim Perrot Sportsmanship Award...two-time WNBA Player of the Week... averaged 15.3 points per game while in the Valley of the Sun... averaged 20.8 points per game in 1998 for the Mercury, a franchise-record which stood until 2006.

MICHELE TIMMS - 7

Second player allocated to the Mercury in team history... played five seasons in Phoenix from 1997-2001... 1999 WNBA All-Star...Owns career averages of 7.5 points and a franchise-record 4.8 assists per game... Owns Mercury records for assists in a season (158), assists per game in a single season (5.3), steals in a season (71) and steals per game in a single season (2.6).

BRIDGET PETTIS - 32

Selected by the Mercury in the 1997 Elite Draft (seventh overall), becoming the third player in franchise history... played in Phoenix from 1997-2001 and in 2006... made the first basket in franchise history, a three-pointer against Charlotte on June 22, 1997... played in 154 consecutive games, still a franchise record... owns career averages of 6.2 points, 2.0 rebounds and 1.4 assists... named a Mercury assistant coach on June 29, 2006.

CHERYL MILLER

First coach and general manager in team history... served in that position from 1997-2000... led the Mercury to three postseason appearances (1997, 1998, 2000), including a berth in the 1998 WNBA Finals... owns a 70-52 (.574) record as Mercury head coach, the most wins and second-highest winning percentage in team history.



2011 MEDIA GUIDE 2010 SEASON IN REVIEW





The foundation of the defending champion Phoenix Mercury seemed to be rocked just prior to the start of the 2010 season when All-Star guard Cappie Pondexter requested a trade to New York after winning two championships in four years in the Valley of the Sun, but General Manager **Ann Meyers Drysdale** quickly reassembled the club from inside out. As part of the three-team deal involving Pondexter, the Mercury acquired All-Star forward **Candice Dupree** from the Chicago Sky on March 30 and two-and-a-half weeks later forward **Penny Taylor** and guard **Temeka Johnson** re-signed multi-year deals with the club. It appeared then that the two-time WNBA champions had all of the right pieces to repeat in 2010.

The season tipped off on May 15 when the players and coaches received their rings as part of Championship Saturday and promptly defeated Los Angeles 78-77 thanks to a pair of made free throws by Taylor with 1.5 seconds left. It was a promising start as the Mercury has made the playoffs each year it has won the season opener.

After an overtime loss to Seattle a week later and a win over the relocated Tulsa Shock in the first of four record-setting matchups, the Mercury went on to win just three of its next 13 games stumbling to a 5-11 start. Similar to its two championship seasons, though, the month of July became the bright spot of the regular season and the Mercury seemed to round into championship form.

Racing to a 6-3 record for the month, the league's most potent offense averaged 105.3 points in those nine games highlighted by a WNBA record seven consecutive 90-point performances and back-to-back record nights. On July 22 the Mercury scored 123 points in a win at Tulsa, a WNBA record that lasted all of 48 hours. In its next game at Minnesota on July 24, the Mercury overcame a 14-point fourth quarter deficit to force overtime and eventually win 127-124 in 20T. The 251 combined points shattered the previous WNBA record for most points scored in a game set in 2006 during a triple overtime matchup between Phoenix (111) and Houston (110).

Sandwiched between the bombshell outings was another burst of fireworks coming in the form of a trade. After defeating the Shock on Thursday night, the Mercury acquired Tulsa forward **Kara Braxton** on Friday. The 6-6 forward added a physical presence that was absent from the Mercury front court and wasted no time making an impact. In her first game in front of the X-Factor on July 29, the same game Phoenix scored a WNBA record 69 first half points, Braxton poured in 20 points and grabbed six rebounds in just 18 minutes of play helping the Mercury to a 110-92 win over Minnesota.

An even larger factor in the club's turnaround was the emergence of Dupree who finally caught up to the Mercury's up-tempo pace. Through nine games in July, the 6-2 forward topped her previous season high in scoring five times, including a career-high 32 points at Minnesota, and recorded three double-doubles to average 22.3 points and 9.3 rebounds per game. On her way to setting a franchise record for highest field goal percentage in a season (.664), Dupree made 69.7% of her shots during the month and won her third career Player of the Week award.

The momentum carried into the first week of August when the Mercury won a season-best four consecutive games to cap off nine wins in a span of 11 games and moved above .500 (14-13) for the first time since starting the year 2-1. However, injuries and the decision to rest key players for the playoffs left the club with just one win in its final seven games.

Despite the 15-19 record, the Mercury still secured the second seed in the Western Conference and hosted San Antonio in the first round of the playoffs. Making the first postseason appearance of her career, Dupree led the Mercury to a Game One win with 32 points, the most ever scored by a postseason rookie. She followed that performance with a 19-point, 11-rebound double-double in Game Two to help Phoenix sweep San Antonio and advance to the Western Conference Finals.

The Western Conference Finals became the matchup every WNBA fan was anticipating: the defending champion Phoenix Mercury vs. the league-leading Seattle Storm. After a hard-fought Game One loss in Seattle the Mercury was forced into its eighth must-win situation in the least three postseasons (7-0). Playing in front of a raucous US Airways Center crowd for Game Two, the home team used a 20-1 run to take a 15-point first half lead and a 48-40 advantage into the break. The Mercury led by as many as 19 in the second half and by 13 with 5:35 left in



2010 (15-19)

Back Row left to right: COO Amber Cox, Basketball Communications Manager Bret Burchard, Director of Basketball Operations Bridget Pettis, Head Coach Corey Gaines, Candice Dupree, Tangela Smith, Kara Braxton, DeWanna Bonner, Brooke Smith, Assistant Coach Julie Hairgrove, President/General Manager Ann Meyers Drysdale, Equipment Manager Denies Romero, PR/CR Manager Lesley Factor Front Row left to right: Head Athletic Trainer Tamara Poole, Taylor Lilley, Ketia Swanier, Diana Taurasi, Penny Taylor, Temeka Johnson, Sequoia Holmes, Strength and Conditioning Coach Ben Hadley

SEASON IN REVIEW



the game behind Taurasi's game-high 28 points. The Storm took over from there, though, finishing the game on a 15-0 run capped by a Sue Bird three-pointer with 2.8 seconds left to steal the 91-88 win and the series.

Aside from the final record, the changes in personnel did not seem to slow the 2010 edition of the Phoenix Mercury. Living up to reputation, head coach **Corey Gaines'** squad led the league in scoring for the fifth consecutive season with 93.9 points per game, setting a new WNBA record for the fourth time in the last five years. The league's most potent offense eclipsed the century mark 10 times during the regular season surpassing its record set in 2009. Along with 22 WNBA and franchise single game records tied or broken in four meetings with Tulsa, Phoenix also shot a franchise best 47.3% from the field and dished out a WNBA record 20.2 assists per game.

PHOENIX MERCURY GAME-BY-GAME

REGULAR SEASON 2010

Date	Opponent	W/L	Орр	Home	Road	Total	High Scoring	High Rebounds	High Assists	Opp Scoring	Attendance
May 15	LOS ANGELES	W	78-77	1-0	0-0	1-0	Dupree-17	Dupree-10	Johnson/Taurasi-3	Parker-24	14,772
May 22	SEATTLE	L	89-95(OT)	1-1	0-0	1-1	Bonner-24	Bonner-12	Johnson/Taylor-5	Jackson-25	10,144
May 25	@Tulsa	W	110-96	1-1	1-0	2-1	Taurasi-35	Dupree-14	Taylor-7	Holt-20	4,100
May 28	ATLANTA	L	93-96	1-2	1-0	2-2	Taurasi-30	Bonner-13	Taylor-7	McCoughtry-28	7,986
Jun 1	@Minnesota	L	82-92	1-2	1-1	2-3	Taurasi-21	Dupree-9	Johnson-5	Wright-32	6,854
Jun 4	LOS ANGELES	W	90-89	2-2	1-1	3-3	Bonner-24	Dupree-8	Johnson-5	Parker-26	6,485
Jun 6	@Seattle	L	74-97	2-2	1-2	3-4	Bonner/Lilley-12	T. Smith-8	Taylor-6	Cash/Jackson/Little-16	7,827
Jun 8	@Los Angeles	L	91-92	2-2	1-3	3-5	Taurasi-21	T. Smith-9	Johnson/Taylor-7	Parker-22	7,993
Jun 10	MINNESOTA	W	99-88	3-2	1-3	4-5	Taurasi-31	Dupree-8	Johnson-10	Wright-21	5,506
Jun 12	TULSA	W	116-84	4-2	1-3	5-5	Dupree/Taurasi-18	Bonner-7	Taylor-8	Crossley-17	6,580
Jun 18	SAN ANTONIO	L	105-108	4-3	1-3	5-6	Taurasi-39	Dupree-11	Johnson/Taurasi-7	Young-25	6,147
Jun 20	CONNECTICUT	. F	94-96	4-4	1-3	5-7	Taurasi-24	Ohlde-7	Taylor-4	Charles-24	6,068
Jun 25	@Connecticut	L	79-82	4-4	1-4	5-8	Taurasi-26	Bonner-10	Taurasi-6	Charles-19	9,518
Jun 27	@Washington	L	85-95	4-4	1-5	5-9	Taurasi-18	Dupree-9	Taylor-5	Langhorne-31	7,547
Jun 29	@Atlanta	L	88-94	4-4	1-6	5-10	Taylor-31	Bonner-9	Johnson-12	McCoughtry-18	4,073
Jul 1	WASHINGTON	L	104-107	4-5	1-6	5-11	Dupree/Taylor-23	Dupree-9	Johnson-11	K. Smith-25	5,509
Jul 3	NEW YORK	W	97-82	5-5	1-6	6-11	Dupree-24	T. Smith-10	Taurasi-5	Pondexter-21	6,780
Jul 6	@Los Angeles	W	98-89	5-5	2-6	7-11	Taurasi-30	Dupree-12	Taurasi-7	Milton-Jones-20	8,336
Jul 14	SEATTLE	LI	107-111(30	r) 5-6	2-6	7-12	Taurasi-44	Dupree-14	Taurasi/Taylor-5	Jackson-31	13,508
Jul 17	TULSA	W	97-88	6-6	2-6	8-12	Taylor-29	Taurasi-7	Taurasi-8	Robinson-15	8,564
Jul 22	@Tulsa	W	123-91	6-6	3-6	9-12	Taurasi-26	Ohlde-8	Johnson-7	Braxton-18	3,333
Jul 24	@Minnesota	W 1	27-124(20)	T) 6-6	4-6	10-12	Dupree-32	Dupree-16	Johnson-9	Augustus-36	8,518
Jul 27	@Seattle	L	85-91	6-6	4-7	10-13	Taurasi-27	Taylor-7	Taurasi/Taylor-6	Jackson-33	8,044
Jul 29	MINNESOTA	W	110-92	7-6	4-7	11-13	Taylor-22	Dupree-8	Johnson/T. Smith-8	Houston-26	7,037
Aug 1	CHICAGO	W	97-96	8-6	4-7	12-13	Taurasi-35	DB/KB/CD-6	Taurasi-11	Fowles-35	11,237
Aug 3	@San Antonio	W	103-92	8-6	5-7	13-13	Dupree-24	Dupree-12	Taurasi-10	Young-24	6,116
Aug 6	SAN ANTONIO	W	103-87	9-6	5-7	14-13	T. Smith/Taylor-18	Braxton-7	Taylor-8	Hammon-21	12,909
Aug 8	INDIANA	L	82-104	9-7	5-7	14-14	Taurasi-21	Dupree-6	Taurasi-7	Douglas-28	10,995
Aug 10	@Chicago	L	82-91	9-7	5-8	14-15	Taurasi-28	T. Smith-10	Taylor-7	Fowles-24	4,089
Aug 13	@Indiana	L	90-110	9-7	5-9	14-16	Johnson-23	Braxton/Taylor-6	Taurasi-4	Catchings-29	10,002
Aug 14	@New York	L	69-107	9-7	5-10	14-17	Bonner-20	Braxton/Dupree-8	Johnson-4	Pondexter-28	9,645
Aug 17	@Los Angeles	W	90-84	9-7	6-10	15-17	Braxton-16	Dupree/Taylor-11	Taylor-7	Thompson-33	8,817
Aug 20	SEATTLE	L	73-78	9-8	6-10	15-18	Braxton-15	Bonner-7	Bonner-4	Cash-13	12,459
Aug 22	@San Antonio	L	82-83	9-8	6-11	15-19	Bonner-20	Bonner-12	DB/TL/KS-3	Hammon-30	8,331

POSTSEASON 2010

Date	Opponent	W/L	Орр	Home	Road	Total	High Scoring	High Rebounds	High Assists	Opp Scoring	Attendance
Aug 26	SAN ANTONIO	W	106-93	1-0	0-0	1-0	Dupree-32	Dupree-8	Taurasi-10	Hammon-19	8,927
Aug 28	@San Antonio	W	92-73	1-0	1-0	2-0	Taurasi-23	Dupree-11	Taylor-12	Hammon-21	7,638
Sep 2	@Seattle	L	74-82	1-0	1-1	2-1	Taylor-16	Dupree-11	Johnson-7	Jackson-23	9,686
Sep 5	SEATTLE	1.	88-91	1-1	1-1	2-2	Taurasi-28	T. Smith-7	Johnson-12	Cash-23	9.010



PHOENIX MERCURY REGULAR SEASON STATISTICS

				FIE	LD GO	DALS	3-	POIN	T FG	FRE	E THE	ROWS	RE	BOUN	IDS								
PLAYER	G	GS	MIN	FG	FGA	PCT	FG	FGA	PCT	FT	FTA	PCT	OFF	DEF	TOT	AST	PF	DQ	STL	TO	BLK	PTS	avg
Taurasi	31	31	998	212	497	.427	80	214	.374	198	217	.912	12	120	132	146	110	0	38	110	19	702	22.6
Taylor	32	32	959	173	340	.509	46	104	.442	117	131	.893	32	109	141	161	88	2	47	76	9	509	15.9
Dupree	34	34	1014	231	348	.664	0	1	.000	73	78	.936	75	182	257	45	84	0	35	65	28	535	15.7
Bonner	32	4	813	132	284	.465	19	53	.358	100	119	.840	67	129	196	40	58	0	22	41	37	383	12.0
Braxton (TOT)	35	16	593	146	283	.516	1	4	.250	55	81	.679	55	108	163	45	91	0	33	93	22	348	9.9
Braxton (PHO)	13	0	224	56	103	.544	0	0		32	45	.711	28	34	62	16	36	0	8	27	5	144	11.1
T. Smith	34	34	992	118	299	.395	51	147	.347	27	36	.750	33	144	177	30	116	5	23	37	29	314	9.2
Johnson	34	34	928	122	297	.411	30	97	.309	39	49	.796	19	89	108	160	84	0	32	69	7	313	9.2
Lilley	21	1	227	23	58	.397	14	43	.326	10	11	.909	3	15	18	15	18	0	11	16	1	70	3.3
Ohlde	20	0	222	23	52	.442	0	0		14	23	.609	7	30	37	10	32	0	3	15	8	60	3.0
Swanier	32	0	322	36	92	.391	12	31	.387	11	21	.524	5	33	38	53	21	0	11	41	1	95	3.0
B. Smith	16	0	131	17	23	.739	0	0		6	7	.857	6	23	29	4	16	1	1	3	4	40	2.5
Holmes	15	0	119	8	39	.205	0	11	.000	11	15	.733	8	12	20	6	16	0	6	10	0	27	1.8
MERCURY	34	-	6950	1151	2432	.473	252	701	.359	638	752	.848	295	920	1215	686	679	8	237	519	148	3192	93.9
OPPONENTS	34	-	6950	1186	2605	.455	245	670	.366	571	769	.743	397	883	1280	729	673	3	303	445	115	3188	93.8

SINGLE-GAME HIGHS PLAYER MIN REB AST ST TO BL									Δ\/Ι	ERAG	F DFR	GAM	IF					EER H Tied t			
PLAYER							PTS	MIN	REB		STL	TO	BLK	PTS	FG	FGA			REB		
Taurasi	49	7	11	4	11	2	44	32.2	4.3	4.7	1.23	3.5	0.61	22.6	17	33T	17	18	13	110	47
Taylor	51	11	8	5	7	2	31	30.0	4.4	5.0	1.47	2.4	0.28	15.9	13	23	14	15	11T	8T	33
Dupree	52	16	4	4	8	3	32	29.8	7.6	1.3	1.03	1.9	0.82	15.7	13C	26	10	12	20	7	32C
Bonner	37	13	5	3	5	3	24	25.4	6.1	1.3	0.69	1.3	1.16	12.0	9C	16C	9T	11T	13C	5C	24C
Braxton (TOT)	24	10	4	5	6	4	20	16.9	4.7	1.3	0.94	2.7	0.63	9.9	12	19C	8	11	13	4T	26
Braxton (PHO)	24	8	3	1	5	1	20	17.2	4.8	1.2	0.62	2.1	0.38	11.1							
T. Smith	41	10	3	3	3	3	21	29.2	5.2	0.9	0.68	1.1	0.85	9.2	14	23	11	12	13	5	28
Johnson	35	7	12	4	5	2	23	27.3	3.2	4.7	0.94	2.0	0.21	9.2	10C	18	6T	8	8	12C	23C
Lilley	37	4	4	2	4	1	14	10.8	0.9	0.7	0.52	8.0	0.05	3.3	5C	110	4C	5C	4C	4C	14C
Ohlde	22	8	3	1	3	2	11	11.1	1.9	0.5	0.15	8.0	0.40	3.0	9	18	13	15	14	8	25
Swanier	26	4	6	1	4	1	17	10.1	1.2	1.7	0.34	1.3	0.03	3.0	7C	11C	4	5C	5	6T	17C
B. Smith	29	7	1	1	1	3	10	8.2	1.8	0.3	0.06	0.2	0.25	2.5	5C	6	3	5	9	2	10C
Holmes	25	4	2	1	2	0	8	7.9	1.3	0.4	0.40	0.7	0.00	1.8	4	8T	4T	6C	7	4	8T
MERCURY	275	45	30	14	24	9	127	204.4	35.7	20.2	6.97	15.3	4.35	93.9	47C	98C	35	47	49	30C	127C
OPPONENTS	275	57	27	17	19	8	124	204.4	37.6	21.4	8.91	13.1	3.38	93.8	43C	100C	39	48	57C	32	124C

SEASON IN REVIEW



PHOENIX MERCURY MISCELLANEOUS STATISTICS

	RECORD	HOME	ROAD	OT
Overall	15-19	9-8	6-11	1-2
EASTERN	2-10	2-4	0-6	
WESTERN	13-9	7-4	6-5	1-2

TEAM WINNING & LOSING STREAKS

	OVERALL	HOME	ROAD
	Loss - 2	Loss - 2	Loss - 1
Long:	Win - 4	Win - 4	Win - 3
	Loss - 6	Loss - 3	Loss - 6

Last: Win - 08/17 @ LA 90-84 Win - 08/06 vs SA 103-87 Win - 08/17 @ LA 90-84 Loss - 08/22 @ SA 82-83 Loss - 08/20 vs SEA 73-78 Loss - 08/22 @ SA 82-83

	WON	LOST	OFFENSE	vs OPP	HOME ATTENDANCE
May	2	2	70+ 15-18	.500+ 1-14	17 Games
June	3	8	70< 0-1	.500< 13-5	152,686 Total
July	6	3	DEFENSE		8,982 Average
Aug.	4	6	70+ 15-19		14,772 High
Sep.	0	0	70< 0-0		_

 MARGINS
 1
 2
 3
 4
 5
 6
 7
 8
 9
 10
 11
 12
 13
 16
 17
 18
 19
 20
 21
 22
 23
 32
 38

 Won By:
 3
 1
 1
 1
 2
 2
 2
 1
 1
 1
 1
 1
 1
 1
 1
 1
 1
 1
 1
 1
 1
 1
 1
 1
 1
 1
 1
 1
 1
 1
 1
 1
 1
 1
 1
 1
 1
 1
 1
 1
 1
 1
 1
 1
 1
 1
 1
 1
 1
 1
 1
 1
 1
 1
 1
 1
 1
 1
 1
 1
 1
 1
 1
 1
 1
 1
 1
 1
 1
 1
 1
 1
 1
 1
 1
 1
 1
 1
 1
 1<

AT ST 2nd	TART OF: Ahead:	OVERALL 11-8	HOME 7-3	ROAD 4-5	FG% -44%	OVERALL 2-12	HOME 1-4	ROAD 1-8
ZIIG	Behind:	4-10	2-5	2-5	45-49%	4-4	2-3	2-1
	Tied:	0-1	0-0	0-1	50-54% 55-59%	4-2 4-1	4-0 1-1	0-2 3-0
3rd	Ahead: Behind:	11-7 4-12	7-4 2-4	4-3 2-8	+60%	1-0	1-0	0-0
4th	Tied: Ahead: Behind: Tied:	0-0 12-4 1-14 2-1	0-0 7-1 0-6 2-1	0-0 5-3 1-8 0-0				



PHOENIX MERCURY 2010 HIGH GAMES

PLAYER	MIN	FG	FT	OFF REB	DEF REB	TOT REB	AST	STL	TO	BLK	POINTS
DEWANNA BONNER	37C June 29 at Atl.	9C June 4 vs L.A.	9T May 22 vs Sea.	5T May 22 vs Sea.	12C May 28 vs Atl.	13C May 28 vs Atl.	5C June 29 at Atl.	3T Aug. 14 at N.Y.	5C Aug. 14 at N.Y.	3T(5) Aug. 20 vs Sea.	24C(2) June 4 vs L.A.
KARA BRAXTON TulPho.	24 (2) Aug. 20 vs Sea.	9 July 29 vs Minn.	5 (3) Aug. 20 vs Sea.	5 July 13 vs L.A.	6 (3) June 18 at Minn.	10 July 13 vs L.A.	4T(3) July 22 vs Phoe.	5T July 8 at Ind.	6 (2) July 13 vs L.A.	4T June 18 at Minn.	20 July 29 vs Minn.
KARA BRAXTON Pho.	24 Aug. 20 vs Sea.	9 July 29 vs Minn.	5 (3) Aug. 20 vs Sea.	4 (3) Aug. 14 at N.Y.	5 Aug. 6 vs S.A.	8 Aug. 14 at N.Y.	3 (3) Aug. 20 vs Sea.	1 (8) Aug. 14 at N.Y.	5 Aug. 20 vs Sea.	1 (5) Aug. 20 vs Sea.	20 July 29 vs Minn.
CANDICE DUPREE	52C July 14 vs Sea.	13C July 24 at Minn.	7 Aug. 17 at L.A.	6 June 18 vs S.A.	12 July 24 at Minn.	16 July 24 at Minn.	4 May 25 at Tulsa	4 May 25 at Tulsa	8C May 15 vs L.A.	3 (2) Aug. 17 at L.A.	32C July 24 at Minn.
SEQUOIA HOLMES	25 Aug. 20 vs Sea.	3 Aug. 22 at S.A.	4T Aug. 20 vs Sea.	3T(2) Aug. 20 vs Sea.	4 Aug. 22 at S.A.	4 (3) Aug. 22 at S.A.	2 (2) Aug. 20 vs Sea.	1 (6) Aug. 22 at S.A.	2 May 28 vs Atl.	0	8T Aug. 22 at S.A.
TEMEKA JOHNSON	35 (2) July 24 at Minn.	10C Aug. 13 at Ind.	6T Aug. 14 at N.Y.	3T Aug. 10 at Chi.	6 (2) July 6 at L.A.	7 (2) July 29 vs Minn.	12C June 29 at Atl.	4T Aug. 3 at S.A.	5 July 3 vs N.Y.	2T June 4 vs L.A.	23C Aug. 13 at Ind.
TAYLOR LILLEY	37C Aug. 22 at S.A.	5C June 12 vs Tulsa	4C(2) Aug. 20 vs Sea.	2C Aug. 22 at S.A.	3C June 1 at Minn.	4C Aug. 22 at S.A.	4C July 6 at L.A.	2C(2) Aug. 20 vs Sea.	4C(2) Aug. 22 at S.A.	1C Aug. 22 at S.A.	14C(2) Aug. 20 vs Sea.
NICOLE OHLDE	22 June 12 vs Tulsa	5 June 12 vs Tulsa	3 June 6 at Sea.	2 June 6 at Sea.	8 July 22 at Tulsa	8 July 22 at Tulsa	3 June 12 vs Tulsa	1 (3) July 22 at Tulsa	3 July 22 at Tulsa	2 (2) June 12 vs Tulsa	11 June 12 vs Tulsa
BROOKE SMITH	29C Aug. 22 at S.A.	5C Aug. 20 vs Sea.	2 (2) July 22 at Tulsa	2 (3) Aug. 22 at S.A.	5 Aug. 22 at S.A.	7 Aug. 22 at S.A.	1 (4) Aug. 22 at S.A.	1T June 6 at Sea.	1 (3) Aug. 22 at S.A.	3C Aug. 20 vs Sea.	10C Aug. 20 vs Sea.
TANGELA SMITH	41 (2) July 24 at Minn.	7 (4) Aug. 6 vs S.A.	3 (2) Aug. 17 at L.A.	3 (2) Aug. 14 at N.Y.	10 Aug. 10 at Chi.	10 (2) Aug. 10 at Chi.	3 (3) Aug. 17 at L.A.	3 Aug. 3 at S.A.	3 (3) July 17 vs Tulsa	3 May 15 vs L.A.	21 July 3 vs N.Y.
KETIA SWANIER	26C Aug. 22 at S.A.	7C July 22 at Tulsa	3 June 12 vs Tulsa	1 (5) Aug. 22 at S.A.	4T June 6 at Sea.	4 June 6 at Sea.	6T July 22 at Tulsa	1 (11) Aug. 20 vs Sea.	4 (2) Aug. 20 vs Sea.	1T July 1 vs Wash.	17C July 22 at Tulsa
DIANA TAURASI	49C July 14 vs Sea.	16 July 14 vs Sea.	14 July 24 at Minn.	2 (2) Aug. 8 vs Ind.	7 (2) June 10 vs Minn.	7 (5) Aug. 10 at Chi.	11C Aug. 1 vs Chi.	4 (2) July 14 vs Sea.	11C July 3 vs N.Y.	2 (6) Aug. 10 at Chi.	44 July 14 vs Sea.
PENNY TAYLOR	51C July 14 vs Sea.	12 June 29 at Atl.	10 (2) July 1 vs Wash.	3 (2) Aug. 17 at L.A.	8 Aug. 17 at L.A.	11T Aug. 17 at L.A.	8T(2) Aug. 6 vs S.A.	5 June 29 at Atl.	7 Aug. 10 at Chi.	2 June 25 at Conn.	31 June 29 at Atl.
MERCURY High Games	275 July 14 vs Sea.	47 (2) July 29 vs Minn.	29 (2) July 24 at Minn.	16 June 18 vs S.A.	35 (2) May 28 vs Atl.	45 (2) May 25 at Tulsa	30 (2) July 29 vs Minn.	14 June 29 at Atl.	24 May 22 vs Sea.	9 May 28 vs Atl.	127 July 24 at Minn.
MERCURY Low Games	200 (31) Aug. 22 at S.A.	21 Aug. 14 at N.Y.	10 June 29 at Atl.	5 (3) Aug. 3 at S.A.	15 Aug. 8 vs Ind.	24 Aug. 8 vs Ind.	8 May 15 vs L.A.	3 (5) July 27 at Sea.	8 June 20 vs Conn.	1 (3) Aug. 14 at N.Y.	69 Aug. 14 at N.Y.
OPPONENTS High Games	275 July 14 vs Sea.	43 Aug. 13 at Ind.	30 July 24 at Minn.	20 May 28 vs Atl.	39 July 14 vs Sea.	57 July 14 vs Sea.	27 (2) Aug. 14 at N.Y.	17 May 22 vs Sea.	19 (2) July 22 at Tulsa	8 July 17 vs Tulsa	124 July 24 at Minn.
OPPONENTS Low Games	200 (31) Aug. 22 at S.A.	27 June 25 at Conn.	6 Aug. 20 vs Sea.	6 (2) Aug. 17 at L.A.	17 Aug. 6 vs S.A.	28 (2) Aug. 6 vs S.A.	12 July 29 vs Minn.	4 (2) June 12 vs Tulsa	8 Aug. 17 at L.A.	0 Aug. 3 at S.A.	77 May 15 vs L.A.

"C" indicates a new career-high, "T" a tied career-high. Numbers in parentheses indicate the number of games in which a player or team has reached a given total (if more than one).

SEASON IN REVIEW



2010 PHOENIX MERCURY HIGHS & LOWS

HIGHS

TOTAL PTS 127, vs. Minnesota, 7/24++!* 123, vs. Tulsa, 7/22*! PTS, 1ST HALF 69, vs. Minnesota, 7/29*!

PTS, 1ST HALF 69, vs. Minnesota, 7/29*1

PTS, 2ND HALF 64, vs. Seattle 7/14+++

PTS, 1ST QUARTER 35, at Tulsa, 5/25, vs. Minnesota, 7/29

 PTS, 2ND QUARTER
 36, vs. Tulsa, 7/22!

 PTS, 3RD QUARTER
 32, vs. Tulsa, 7/22

 PTS, 4TH QUARTER
 36, vs. Washington, 7/1

 PTS, OT PERIOD
 17, vs. Minnesota, 7/24+

FGM 47, vs. Minnesota, 7/24++*!, vs. Minnesota, 7/29*!

FGA 98, vs. Seattle 7/14+++*
FG% 6.03, vs. San Antonio, 8/6
3-PT FGM 16, at Tulsa, 5/25*!
3-PT FGA 36, at Tulsa, 5/25*!
3-PT FG% 6.00, vs. New York, 7/3

FTM 29, vs. Atlanta, 5/28, vs. Minnesota, 7/24++

FTA 33, vs. Minnesota, 7/24++

FT% 1.000, at Los Angeles, 7/6*, vs. Tulsa, 7/17, at San Antonio, 8/3

OFF REBS 16, vs. San Antonio, 6/18

DEF REBS 35, vs. Los Angeles, 5/15, vs. Atlanta, 5/28
TOTAL REBS 45, vs. Los Angeles, 5/15, at Tulsa, 5/25
ASSISTS 30, vs. Tulsa, 7/22*, vs. Minnesota, 7/29*

STEALS 14, at Atlanta, 6/29

TURNOVERS 24, vs. Seattle, 5/22+
BLOCKED SHOTS 9 vs. Atlanta 5/28#

BLOCKED SHOTS 9, vs. Atlanta, 5/28#
POINTS IN THE PAINT 78, vs. Minnesota, 7/29
SECOND CHANCE POINTS 21, vs. San Antonio, 6/18

SECOND CHANCE POINTS 21, vs. San Antonio, 6/18 FASTBREAK POINTS 39, at San Antonio, 8/3

FASTBREAK PUINTS 39, at San Antonio, 8/3

LOWS

69, at New York, 8/14

35, at Seattle, 6/6, vs. Seattle, 8/20, at San Antonio, 8/22

27, at New York, 8/14

17, at Seattle, 6/6

15, at Connecticut, 6/25, vs. Seattle, 8/20, at San Antonio, 8/22

8, at Seattle, 7/27

8, at New York, 8/14

7, vs. Seattle, 5/22+, vs. Seattle 7/14+++,

21, at New York, 8/14 62, vs. Los Angeles, 5/15 .328, at New York, 8/14 2, vs. Minnesota, 7/29 13, vs. Washington, 7/1 .133. vs. Minnesota, 7/29

12, at San Antonio, 8/3, at Indiana, 8/13

12, at San Antonio, 8/3

.733, at Los Angeles, 6/8

5, at Connecticut, 6/25, vs. Washington, 7/1, at San Antonio, 8/3

15, vs. Indiana, 8/8 24, vs. Indiana, 8/8 8, vs. Los Angeles, 5/15

3, vs. Seattle, 5/22+, at Seattle, 6/6, vs. Connecticut, 6/20,

at Connecticut, 6/25, at Seattle, 7/27

8, vs. Connecticut, 6/20

1, at Los Angeles, 6/8, vs. New York, 7/3, at New York, 8/14

22, at New York, 8/14

2, at Atlanta, 6/29, at Indiana, 8/13

2, vs. Indiana, 8/8

2010 OPPONENTS HIGHS & LOWS

HIGHS

TOTAL PTS 124. vs. Minnesota, 7/24++ PTS, 1ST HALF 65. vs. Atlanta, 5/28! PTS, 2ND HALF 70, vs. Seattle 7/14+++ 34, vs. Minnesota, 7/24++ PTS, 1ST QUARTER PTS, 2ND QUARTER 33, vs. Indiana, 8/8 PTS, 3RD QUARTER 37, at Seattle, 6/6 PTS, 4TH QUARTER 34, vs. Washington, 7/1 PTS, OT PERIOD 14, vs. Minnesota, 7/24++ FGM 43, at Indiana, 8/13 FGA 100, vs. Seattle 7/14+++!

FG% .583, vs. Indiana, 8/8 3-PT FGM 11, vs. Los Angeles, 6/4, vs. Washington, 7/1,

vs. Seattle 7/14+++, at New York, 8/14
3-PT FGA 28, at Los Angeles, 6/8, vs. Seattle 7/14+++

3-PT FG% .556, vs. Connecticut, 6/20 FTM 30, vs. Minnesota, 7/24++ FTA 43, vs. Minnesota, 7/24++ FT% .895, vs. San Antonio, 6/18 OFF REBS 20, vs. Atlanta, 5/28 DEF REBS 39, vs. Seattle 7/14+++

ASSISTS 27, at San Antonio, 8/3, at New York, 8/14

STEALS 17, vs. Seattle, 5/22+

TOTAL REBS

TURNOVERS 18, at Tulsa, 5/25, at Atlanta, 6/29, vs. Tulsa, 7/22

57. vs. Seattle 7/14+++#

BLOCKED SHOTS 8, vs. Tulsa, 7/17
POINTS IN THE PAINT 58, at Chicago, 8/10
SECOND CHANCE POINTS 27, at Atlanta, 6/29
FASTBREAK POINTS 18, at Tulsa, 5/25

LOWS

77, vs. Los Angeles, 5/15 34, vs. Seattle, 8/20 31, vs. Atlanta, 5/28 10, at Los Angeles, 7/6

12, vs. Los Angeles, 5/15, vs. San Antonio, 8/6

13, vs. Atlanta, 5/28 10, at Seattle, 6/6

10, vs. Seattle 7/14+++, vs. Minnesota, 7/24++

29, vs. Minnesota, 6/10

66, vs. Minnesota, 6/10, vs. San Antonio, 6/18

.360, vs. Los Angeles, 5/15 2, at Seattle, 7/27

12, at Atlanta, 6/29 .154, at Seattle, 7/27 6, vs. Seattle, 8/20 11, vs. Seattle, 8/20 .545, vs. Seattle, 8/20

6, vs. San Antonio, 6/18, at Los Angeles, 8/17

17, vs. San Antonio, 8/6

28, at San Antonio, 8/3, vs. San Antonio, 8/6

12, vs. Minnesota, 7/29

4, vs. Tulsa, 6/12

8, vs. Connecticut, 6/20, at Los Angeles, 8/17

0, at San Antonio, 8/3 22, vs. Minnesota, 6/10 0, vs. Seattle, 8/20

2, vs. Connecticut, 6/20, at Connecticut, 6/25, at San Antonio, 8/22



2010 TOP INDIVIDUAL PERFORMANCES

n	ш	n	EN	ΠV	B/A	ED	cı	JRY
r	п	v	EI,	AIN.	IVI	ER	u	ואנ

POINTS (REGULATION)	39	Diana Taurasi, vs. SAN, 6/18
POINTS (OT GAME)	44	Diana Taurasi, vs. SEA, 7/14#
POINTS (HALF)	23	Diana Taurasi, vs. SAN, 6/18
MINUTES	52	Candice Dupree, vs. SEA, 7/1
FGM	16	Diana Taurasi, vs. SEA, 7/14

FGA	33	Diana Taurasi, vs. SEA, 7/14*
3-PT FGM	8	Diana Taurasi, at TUL, 5/25*
3-PT FGA	13	Diana Taurasi, at TUL, 5/25

FTM	14	Diana Taurasi, at MIN, 7/24
FTA	15	Diana Taurasi, vs. SAN, 6/18
OFF. REBOUNDS	6	Candice Dupree, vs. SAN, 6/18
DEF. REBOUNDS	12	DeWanna Bonner, vs. ATL, 5/28

Candice Dupree, at MIN, 7/24 TOTAL REBOUNDS 16 Candice Dupree, at MIN, 7/24 **ASSISTS** 12 Temeka Johnson, at ATL, 6/29

STFALS. Penny Taylor, at ATL, 6/29 **TURNOVERS** 11 Diana Taurasi, vs. NY, 7/3* BLOCKS Tangela Smith, vs. LA, 5/15

DeWanna Bonner, 5 times (vs. ATL, 5/28; at SEA, 6/6; at ATL, 6/29; at MIN, 7/24; vs. SEA 8/20) Candice Dupree, twice (vs. IND, 8/8; at LA, 8/17)

OPPONENTS

- 35 Svlvia Fowles, vs. CHI, 8/1
- 36 Seimone Augustus, at MIN, 7/24
- 22 Cappie Pondexter, at NY, 8/14
- 50 Sue Bird, vs. SEA, 7/14
- 14 Seimone Augustus, at MIN, 7/24 Sylvia Fowles, vs. CHI, 8/1 Tina Thompson, at LA 8/17
- 28 Angel McCoughtry, vs. ATL, 5/28
- Lauren Jackson, vs. SEA, 7/14
- 10 Andrea Rilev, vs. LA, 5/15 Monica Wright, at MIN, 6/1 Candice Wiggins, vs. MIN, 6/10 Katie Smith, vs. WAS, 7/1 Tina Thompson, at LA 8/17 Becky Hammon, at SAN, 8/22
- Sophia Young, vs. SAN, 6/18
- 13 Sophia Young, vs. SAN, 6/18
- Sancho Lyttle, vs. ATL, 5/28 Rebekkah Brunson, at MIN, 7/24 Lauren Jackson, at SEA, 7/27
- 16 Tina Charles, at CON, 6/25
- 23 Tina Charles, at CON, 6/25
- 11 Sue Bird, at SEA, 6/6 Becky Hammon, at SAN, 8/3 Ticha Penicheiro, at LA 8/17
- Sue Bird, at SEA, 7/27
- Becky Hammon, at SAN, 8/3
- Chante Black, vs. TUL, 7/17

WNBA STANDINGS

EASTERN CONFERENCE

TEAM	WINS	LOSSES	PCT	GB	HOME	ROAD	LAST10	STREAKS
New York	22	12	.647	-	13-4	9-8	9-1	Won 1
Washington	22	12	.647	-	13-4	9-8	8-2	Won 6
Indiana	21	13	.618	1	12-5	9-8	5-5	Lost 3
Atlanta	19	15	.559	3	10-7	9-8	4-6	Lost 2
Connecticut	17	17	.500	5	12-5	5-12	4-6	Lost 1
Chicago	14	20	.412	8	7-10	7-10	2-8	Lost 2

WESTERN CONFERENCE

TEAM	WINS	LOSSES	PCT	GB	HOME	ROAD	LAST10	STREAKS
Seattle	28	6	.824	-	17-0	11-6	6-4	Won 3
Phoenix	15	19	.441	13	9-8	6-11	4-6	Lost 2
San Antonio	14	20	.412	14	8-9	6-11	5-5	Won 2
Los Angeles	13	21	.382	15	8-9	5-12	5-5	Lost 1
Minnesota	13	21	.382	15	7-10	6-11	5-5	Won 1
Tulsa	6	28	176	22	4-13	2-15	2-8	Won 1

2010 WNBA AWARD WINNERS

Most Valuable Plaver Coach of the Year Most Improved Player Rookie of the Year

Lauren Jackson, Seattle Storm Brian Agler, Seattle Storm Defensive Player of the Year Tamika Catchings, Indiana Fever Leilani Mitchell, New York Liberty Tina Charles, Connecticut Sun

Peak Performers (league leaders)

Scoring: Diana Taurasi, Phoenix Mercury Rebounding: Tina Charles, Connecticut Sun

Assists: Ticha Penicheiro, Los Angeles Sparks

^{* -} Franchise Record ! - WNBA Record # - USAC Record



REGULAR SEASON - TEAMS' STATISTICS

	FIELD GOALS			LS	3-PT. F.G.'S			FREE THROWS		REBOUNDS				M	SCORING						
TEAM	G	MADE	ATT.	PCT.	MADE	ATT.	PCT.	MADE	ATT.	PCT.	OFF.	DEF.	TOT.	AST	PF	DQ	STL	TO	BLK	PTS	AVG.
Phoe.	34	1151	2432	.473	252	701	.359	638	752	.848	295	920	1215	686	679	8	237	519	148	3192	93.9
Atl.	34	1087	2449	.444	131	453	.289	598	843	.709	436	883	1319	666	709	4	304	569	141	2903	85.4
Sea.	34	992	2228	.445	246	667	.369	551	695	.793	394	840	1234	636	704	4	281	524	128	2781	81.8
Conn.	34	1008	2358	.427	213	640	.333	525	655	.802	357	883	1240	604	606	4	241	499	130	2754	81.0
N.Y.	34	1001	2212	.453	233	570	.409	458	560	.818	295	767	1062	631	645	1	278	494	100	2693	79.2
Minn.	34	944	2375	.397	169	526	.321	618	818	.756	394	803	1197	507	682	7	304	493	112	2675	78.7
Ind.	34	941	2147	.438	216	591	.365	563	720	.782	327	779	1106	567	705	4	331	551	171	2661	78.3
Tulsa	34	984	2323	.424	198	554	.357	486	684	.711	344	731	1075	567	671	5	332	616	144	2652	78.0
L.A.	34	972	2205	.441	201	597	.337	503	612	.822	260	788	1048	626	571	4	244	496	123	2648	77.9
Wash.	34	946	2098	.451	160	454	.352	563	726	.775	341	821	1162	473	682	5	277	589	79	2615	76.9
S.A.	34	972	2110	.461	195	587	.332	472	619	.763	266	757	1023	599	574	0	255	522	84	2611	76.8
Chi.	34	942	2158	.437	174	510	.341	528	709	.745	310	767	1077	581	599	1	284	497	160	2586	76.1

REGULAR SEASON - OPPONENTS' STATISTICS

	FIELD GOALS			3-P	3-PT. F.G.'S			FREE THROWS		RI	REBOUNDS		MISCELLANEOUS						SCORING		
TEAM	MADE	ATT.	PCT.	MADE	ATT.	PCT.	MADE	ATT.	PCT.	OFF.	DEF.	TOT.	AST	PF	DQ	STL	TO	BLK	PTS	AVG.	DIFF.
Wash.	896	2101	.426	159	486	.327	540	697	.775	285	676	961	543	689	7	285	527	135	2491	73.3	+3.6
Sea.	888	2152	.413	186	556	.335	550	702	.783	308	705	1013	484	624	6	241	515	121	2512	73.9	+7.9
Ind.	885	2128	.416	181	547	.331	567	716	.792	339	783	1122	497	687	3	282	603	120	2518	74.1	+4.2
N.Y.	929	2133	.436	176	483	.364	549	696	.789	309	778	1087	486	552	1	246	530	130	2583	76.0	+3.2
Chi.	978	2202	.444	207	549	.377	448	598	.749	342	793	1135	622	640	2	257	535	120	2611	76.8	-0.7
Conn.	1017	2350	.433	193	587	.329	488	633	.771	344	866	1210	625	667	5	279	497	105	2715	79.9	+1.1
S.A.	1027	2197	.467	174	516	.337	494	636	.777	330	796	1126	604	616	2	283	489	108	2722	80.1	-3.3
L.A.	1025	2322	.441	217	621	.349	494	627	.788	357	842	1199	594	622	5	275	484	97	2761	81.2	-3.3
Minn.	998	2236	.446	217	638	.340	578	737	.784	297	891	1188	607	681	5	254	564	178	2791	82.1	-3.4
Atl.	1019	2345	.435	163	509	.320	625	823	.759	328	833	1161	630	720	3	323	578	146	2826	83.1	+2.3
Tulsa	1092	2324	.470	270	688	.392	599	759	.789	383	893	1276	722	656	5	340	602	145	3053	89.8	-11.8
Phoe.	1186	2605	.455	245	670	.366	571	769	.743	397	883	1280	729	673	3	303	445	115	3188	93.8	+0.1

REGULAR SEASON - TEAMS' STATISTICS (PER GAME)

		FIELD GOALS		3-PT. F.G.'S		FREE THROWS		REBOUNDS		MISCELLANEOUS					SCORING					
TEAM	G	MADE	ATT.	PCT.	MADE	ATT.	PCT.	MADE	ATT.	PCT.	OFF.	DEF.	TOT.	AST	PF	DQ	STL	TO	BLK	PTS
Atl.	34	31.97	72.03	.444	3.85	13.32	.289	17.59	24.79	.709	12.82	25.97	38.79	19.59	20.85	0.12	8.94	16.74	4.15	85.4
Chi.	34	27.71	63.47	.437	5.12	15.00	.341	15.53	20.85	.745	9.12	22.56	31.68	17.09	17.62	0.03	8.35	14.62	4.71	76.1
Conn.	34	29.65	69.35	.427	6.26	18.82	.333	15.44	19.26	.802	10.50	25.97	36.47	17.76	17.82	0.12	7.09	14.68	3.82	81.0
Ind.	34	27.68	63.15	.438	6.35	17.38	.365	16.56	21.18	.782	9.62	22.91	32.53	16.68	20.74	0.12	9.74	16.21	5.03	78.3
L.A.	34	28.59	64.85	.441	5.91	17.56	.337	14.79	18.00	.822	7.65	23.18	30.82	18.41	16.79	0.12	7.18	14.59	3.62	77.9
Minn.	34	27.76	69.85	.397	4.97	15.47	.321	18.18	24.06	.756	11.59	23.62	35.21	14.91	20.06	0.21	8.94	14.50	3.29	78.7
N.Y.	34	29.44	65.06	.453	6.85	16.76	.409	13.47	16.47	.818	8.68	22.56	31.24	18.56	18.97	0.03	8.18	14.53	2.94	79.2
Phoe.	34	33.85	71.53	.473	7.41	20.62	.359	18.76	22.12	.848	8.68	27.06	35.74	20.18	19.97	0.24	6.97	15.26	4.35	93.9
S.A.	34	28.59	62.06	.461	5.74	17.26	.332	13.88	18.21	.763	7.82	22.26	30.09	17.62	16.88	0.00	7.50	15.35	2.47	76.8
Sea.	34	29.18	65.53	.445	7.24	19.62	.369	16.21	20.44	.793	11.59	24.71	36.29	18.71	20.71	0.12	8.26	15.41	3.76	81.8
Tulsa	34	28.94	68.32	.424	5.82	16.29	.357	14.29	20.12	.711	10.12	21.50	31.62	16.68	19.74	0.15	9.76	18.12	4.24	78.0
Wash.	34	27.82	61.71	.451	4.71	13.35	.352	16.56	21.35	.775	10.03	24.15	34.18	13.91	20.06	0.15	8.15	17.32	2.32	76.9

REGULAR SEASON – OPPONENTS' STATISTICS (PER GAME)

						,						,								
		FIE	LD GOA	LS	3-	PT. F.G	.'S	FREI	E THRO	WS	R	EBOUN	DS		MI	SCELL	ANEO	US		SCORING
TEAM	G	MADE	ATT.	PCT.	MADE	ATT.	PCT.	MADE	ATT.	PCT.	OFF.	DEF.	TOT.	AST	PF	DQ	STL	TO	BLK	PTS
Atl.	34	29.97	68.97	.435	4.79	14.97	.320	18.38	24.21	.759	9.65	24.50	34.15	18.53	21.18	0.09	9.50	17.00	4.29	83.1
Chi.	34	28.76	64.76	.444	6.09	16.15	.377	13.18	17.59	.749	10.06	23.32	33.38	18.29	18.82	0.06	7.56	15.74	3.53	76.8
Conn.	34	29.91	69.12	.433	5.68	17.26	.329	14.35	18.62	.771	10.12	25.47	35.59	18.38	19.62	0.15	8.21	14.62	3.09	79.9
Ind.	34	26.03	62.59	.416	5.32	16.09	.331	16.68	21.06	.792	9.97	23.03	33.00	14.62	20.21	0.09	8.29	17.74	3.53	74.1
L.A.	34	30.15	68.29	.441	6.38	18.26	.349	14.53	18.44	.788	10.50	24.76	35.26	17.47	18.29	0.15	8.09	14.24	2.85	81.2
Minn.	34	29.35	65.76	.446	6.38	18.76	.340	17.00	21.68	.784	8.74	26.21	34.94	17.85	20.03	0.15	7.47	16.59	5.24	82.1
N.Y.	34	27.32	62.74	.436	5.18	14.21	.364	16.15	20.47	.789	9.09	22.88	31.97	14.29	16.24	0.03	7.24	15.59	3.82	76.0
Phoe.	34	34.88	76.62	.455	7.21	19.71	.366	16.79	22.62	.743	11.68	25.97	37.65	21.44	19.79	0.09	8.91	13.09	3.38	93.8
S.A.	34	30.21	64.62	.467	5.12	15.18	.337	14.53	18.71	.777	9.71	23.41	33.12	17.76	18.12	0.06	8.32	14.38	3.18	80.1
Sea.	34	26.12	63.29	.413	5.47	16.35	.335	16.18	20.65	.783	9.06	20.74	29.79	14.24	18.35	0.18	7.09	15.15	3.56	73.9
Tulsa	34	32.12	68.35	.470	7.94	20.24	.392	17.62	22.32	.789	11.26	26.26	37.53	21.24	19.29	0.15	10.00	17.71	4.26	89.8
Wash.	34	26.35	61.79	.426	4.68	14.29	.327	15.88	20.50	.775	8.38	19.88	28.26	15.97	20.26	0.21	8.38	15.50	3.97	73.3



2010 ALL-WNBA TEAMS

2010 adidas ALL-ROOKIE TEAM

First Team

Lauren Jackson Tamika Catchings Forward Sylvian Fowles Cappie Pondexter Guard Diana Taurasi

Forward/Center Center Guard

Seattle Storm Indiana Fever Chicago Sky Phoenix Mercury Phoenix Mercury Tina Charles Monica Wright Epiphanny Prince Kalana Greene Kelsey Griffin

Connecticut Sun Minnesota Lvnx Chicago Sky New York Liberty Connecticut Sun

Second Team

Crystal Langhorne Angel McCoughtry Forward Tina Charles Sue Bird Katie Douglas

Forward Center Guard Guard

Washington Mystics Atlanta Dream Connecticut Sun Seattle Storm Indiana Fever

TEAMS' STATISTICS RANK WITHIN LEAGUE

	ATL	CHI	CT	IND	LA	MIN	NY	PHO	SA	SEA	TUL	WAS
Points/game	2	12	4	7	9	6	5	1	11	3	8	10
FG pct.	6	9	10	8	7	12	3	1	2	5	11	4
FT pct.	12	10	4	6	2	9	3	1	8	5	11	7
3-pt FG pct.	12	7	9	3	8	11	1	4	10	2	5	6
Off. Reb./gm	1	8	4	7	12	2t	9t	9t	11	2t	5	6
Def. Reb./gm	2t	9t	2t	8	7	6	9t	1	11	4	12	5
Rebounds/game	1	8	2	7	11	5	10	4	12	3	9	6
Assists/game	2	8	6	9t	5	11	4	1	7	3	9t	12
Steals/game	3t	5	11	2	10	3t	7	12	9	6	1	8
Turnovers/gm	10	4	5	9	3	1	2	6	7	8	12	11
Blocks/gm	5	2	6	1	8	9	10	3	11	7	4	12
Pers.Fouls/gm	12	3	4	11	1	8t	5	7	2	10	6	8t
DQ/game	4t	2t	4t	4t	4t	11	2t	12	1	4t	9t	9t

OPPONENTS' STATISTICS RANK WITHIN LEAGUE

	ATL	CHI	CT	IND	LA	MIN	NY	PHO	SA	SEA	TUL	WAS
Points/game	10	5	6	3	8	9	4	12	7	2	11	1
FG pct.	5	8	4	2	7	9	6	10	11	1	12	3
FT pct.	3	2	4	12	9	8	10	1	6	7	11	5
3-pt FG pct.	1	11	3	4	8	7	9	10	6	5	12	2
Off. Reb./gm	5	8	9	7	10	2	4	12	6	3	11	1
Def. Reb./gm	7	5	9	4	8	11	3	10	6	2	12	1
Rebounds/game	7	6	10	4	9	8	3	12	5	2	11	1
Assists/game	10	8	9	3	5	7	2	12	6	1	11	4
Steals/game	11	4	6	7	5	3	2	10	8	1	12	9
Turnovers/gm	3	5	9	1	11	4	6	12	10	8	2	7
Blocks/gm	11	5t	2	5t	1	12	8	4	3	7	10	9
Pers.Fouls/gm	1	8	6	3	10	4	12	5	11	9	7	2
DO/game	7t	10t	3t	7t	3t	3t	12	7t	10t	2	3t	1

COMBINATION TEAM/OPPONENT STATISTICS, RANK WITHIN LEAGUE

	ATL	CHI	CT	IND	LA	MIN	NY	PHO	SA	SEA	TUL	WAS
Pts/game/diff.	5	8	6	2	10	11	4	7	9	1	12	3
Off. Reb. Pct.	2	7	6	5	12	4	9	11	10	1	8	3
Def. Reb. Pct.	4	10	5	8	11	3	6	7	9	2	12	1
Total Reb. Pct.	3	8	5	6	12	4	7	9	10	1	11	2

SEASON IN REVIEW



REGULAR SEASON - WNBA LEADERS

SCORING AVERAGE	G	FG	FT	PTS	AVG	REBOUNDS PER GAME	G	OFF	DEF	TOT	AVG
Taurasi, Pho.	31	212	198	702	22.6	Charles, Ct.	34	129	269	398	11.7
Pondexter, N.Y.	34	254	157	729	21.4	Brunson, Min.	30	120	190	310	10.3
McCoughtry, Atl.	34	246	191	716	21.1	Fowles, Chi.	34	74	264	338	9.9
Jackson, Sea.	32	220	162	656	20.5	Lyttle, Atl.	32	102	214	316	9.9
Catchings, Ind.	34	207	157	618	18.2	Langhorne, Was.	34	98	232	330	9.7
Fowles, Chi.	34	228	149	606	17.8	De Souza, Atl.	34	96	187	283	8.3
Castro Marques, Atl.	34	220	89	575	16.9	Jackson, Sea.	32	89	175	264	8.3
Augustus, Min.	25	176	34	422	16.9	Dupree, Pho.	34	75	182	257	7.6
Thompson, L.A.	33	198	95	548	16.6	Catchings, Ind.	34	57	185	242	7.1
Langhorne, Was.	34	221	112	555	16.3	Anosike, Min.	31	82	130	212	6.8
Taylor, Pho.	32	173	117	509	15.9	Black, Tul.	34	85	137	222	6.5
Dupree, Pho.	34	231	73	535	15.7	Thompson, L.A.	33	63	143	206	6.2
Charles, Ct.	34	206	116	528	15.5	Snow, S.A.	34	52	158	210	6.2
Milton-Jones, L.A.	34	193	110	522	15.4	Bonner, Pho.	32	67	129	196	6.1
Young, S.A.	34	216	79	521	15.3	Cash, Sea.	34	65	138	203	6.0
Hammon, S.A.	32	159	97	484	15.1	McCarville, N.Y.	34	66	134	200	5.9
Currie, Was.	34	146	150	479	14.1	McWilliams-Frank, N.Y	34	74	110	184	5.4
Cash, Sea.	34	161	113	470	13.8	Holdsclaw, AtlS.A.	29	51	104	155	5.3
Douglas, Ind.	34	170	59	467	13.7	Young, S.A.	34	44	134	178	5.2
Holdsclaw, AtlS.A.	29	162	58	393	13.6	T. Smith, Pho.	34	33	144	177	5.2
Montgomery, Ct.	34	158	71	453	13.3	Little, Sea.	34	72	104	176	5.2
Lyttle, Atl.	32	162	87	411	12.8	Sutton-Brown, Ind.	34	69	105	174	5.1
Whalen, Min.	33	134	133	416	12.6	Jackson, N.YTul.	34	54	118	172	5.1
De Souza, Atl.	34	190	41	421	12.4	McCoughtry, Atl.	34	63	104	167	4.9
Harding, Was.	34	157	82	411	12.1	Jones, Ct.	30	48	99	147	4.9
Bonner, Pho.	32	132	100	383	12.0	Currie, Was.	34	43	120	163	4.8
Robinson, Tul.	34	145	92	405	11.9	Milton-Jones, L.A.	34	34	127	161	4.7
Houston, Min.	34	153	50	402	11.8	Griffin, Ct.	34	43	117	160	4.7
Gruda, Ct.	28	111	98	322	11.5	Melvin, Was.	34	70	89	159	4.7
Brunson, Min.	30	117	106	340	11.3	Braxton, TulPho.	35	55	108	163	4.7
Wright, Min.	34	139	68	378	11.1	Pondexter, N.Y.	34	21	132	153	4.5
Bird, Sea.	33	135	36	365	11.1	Gruda, Ct.	28	52	73	125	4.5
Jones, Ct.	30	139	39	323	10.8	Taylor, Pho.	32	32	109	141	4.4
Perkins, Chi.	34	145	35	363	10.7	Taurasi, Pho.	31	12	120	132	4.3
McWilliams-Frank, N.Y.	34	140	76	362	10.6	Hoffman, Ind.	34	44	100	144	4.2
Snow, S.A.	34	144	64	352	10.4	Powell, N.Y.	34	33	110	143	4.2
Quinn, L.A.	34	137	38	347	10.2	Sanford, Was.	34	51	92	143	4.2
Little, Sea.	34	128	81	345	10.1	Willingham, Sea.	33	64	72	136	4.1
White, Ct.	34	121	52	343	10.1	Houston, Min.	34	32	106	138	4.1
Braxton, TulPho.	35	146	55	348	9.9	Quinn, L.A.	34	26	109	135	4.0



REGULAR SEASON - WNBA LEADERS (cont'd)

ASSISTS PER GAME	G	AST	AVG	FIELD GOAL PCT.	FG	FGA	PCT
Penicheiro, L.A.	32	220	6.9	Dupree, Pho.	231	348	.664
Bird, Sea.	33	190	5.8	Langhorne, Was.	221	375	.589
Whalen, Min.	33	184	5.6	Fowles, Chi.	228	392	.582
Hammon, S.A.	32	172	5.4	Snow, S.A.	144	251	.574
Taylor, Pho.	32	161	5.0	De Souza, Atl.	190	333	.571
Pondexter, N.Y.	34	165	4.9	Braxton, TulPho.	146	283	.516
Lehning, Atl.	33	159	4.8	McWilliams-Frank, N.	140	274	.511
Taurasi, Pho.	31	146	4.7	Taylor, Pho.	173	340	.509
Johnson, Pho.	34	160	4.7	Young, S.A.	216	431	.501
Wright, Sea.	34	154	4.5	Little, Sea.	128	256	.500
Montgomery, Ct.	34	138	4.1	Holdsclaw, AtlS.A.	162	328	.494
Harding, Was.	34	137	4.0	Gruda, Ct.	111	226	.491
Catchings, Ind.	34	135	4.0	Charles, Ct.	206	423	.487
Mitchell, N.Y.	34	130	3.8	Catchings, Ind.	207	428	.484
Lawson, Ct.	34	118	3.5	Lyttle, Atl.	162	335	.484
Canty, Chi.	34	115	3.4	Pondexter, N.Y.	254	526	.483
Douglas, Ind.	34	111	3.3	Pierson, TulN.Y.	125	261	.479
January, Ind.	30	94	3.1	Milton-Jones, L.A.	193	411	.470
McCoughtry, Atl.	34	105	3.1	Bonner, Pho.	132	284	.465
Lawson-Wade, S.A.	33	94	2.8	Jackson, Sea.	220	476	.462
Quinn, L.A.	34	96	2.8	McCarville, N.Y.	127	275	.462
Prince, Chi.	34	92	2.7	Sutton-Brown, Ind.	103	229	.450
K. Miller, Atl.	30	79	2.6	Douglas, Ind.	170	379	.449
Castro Marques, Atl.	34	89	2.6	Jones, Ct.	139	310	.448
K. Smith, Was.	33	85	2.6	Thompson, L.A.	198	444	.446
Milton-Jones, L.A.	34	86	2.5	Harding, Was.	157	353	.445
Perkins, Chi.	34	83	2.4	Castro Marques, Atl.	220	496	.444
Young, S.A.	34	81	2.4	Quinn, L.A.	137	309	.443
Brown, Tul.	27	64	2.4	Hammon, S.A.	159	360	.442
White, Ct.	34	79	2.3	Mitchell, N.Y.	105	238	.441
Powell, N.Y.	34	76	2.2	Toliver, L.A.	105	240	.438
Jones, Ct.	30	66	2.2	Currie, Was.	146	335	.436
Lyttle, Atl.	32	70	2.2	Cash, Sea.	161	370	.435
McCarville, N.Y.	34	74	2.2	Bird, Sea.	135	311	.434
Thorn, Chi.	34	73	2.1	Canty, Chi.	105	244	.430
Hornbuckle, TulMin.	28	57	2.0	Augustus, Min.	176	410	.429
Abrosimova, Sea.	34	69	2.0	Brunson, Min.	117	273	.429
McWilliams-Frank, N.Y.	34	69	2.0	Prince, Chi.	117	274	.427
Cash, Sea.	34	68	2.0	Taurasi, Pho.	212	497	.427
Holdsclaw, AtlS.A.	29	58	2.0	White, Ct.	121	288	.420



REGULAR SEASON - WNBA LEADERS (cont'd)

3-PT FIELD GOAL PCT.	3FG	3GA	PCT	FREE THROW PCT.	FT	FTA	PCT
Mitchell, N.Y.	72	148	.486	Hammon, S.A.	97	101	.960
Catchings, Ind.	47	105	.448	Dupree, Pho.	73	78	.936
Currie, Was.	37	83	.446	Taurasi, Pho.	198	217	.912
Taylor, Pho.	46	104	.442	Jackson, Sea.	162	178	.910
Pondexter, N.Y.	64	149	.430	Whalen, Min.	133	148	.899
Crossley, Tul.	57	135	.422	Taylor, Pho.	117	131	.893
Thorn, Chi.	42	100	.420	Pondexter, N.Y.	157	176	.892
Cash, Sea.	35	86	.407	Currie, Was.	150	171	.877
Quinn, L.A.	35	87	.402	Thompson, L.A.	95	109	.872
Coleman, Was.	41	102	.402	Milton-Jones, L.A.	110	127	.866
Bird, Sea.	59	148	.399	Montgomery, Ct.	71	83	.855
Powell, N.Y.	66	167	.395	Catchings, Ind.	157	185	.849
Douglas, Ind.	68	174	.391	Wright, Sea.	76	90	.844
Hammon, S.A.	69	177	.390	Bonner, Pho.	100	119	.840
Abrosimova, Sea.	38	101	.376	Ferdinand-Harris, L.	52	62	.839
Taurasi, Pho.	80	214	.374	Douglas, Ind.	59	71	.831
Latta, Tul.	30	81	.370	Pierson, TulN.Y.	67	81	.827
White, Ct.	49	134	.366	McWilliams-Frank, N.	76	92	.826
Houston, Min.	46	126	.365	January, Ind.	71	86	.826
K. Smith, Was.	54	149	.362	Penicheiro, L.A.	59	72	.819
Lawson, Ct.	46	128	.359	Wright, Min.	68	83	.819
Thompson, L.A.	57	162	.352	Cash, Sea.	113	140	.807
Jekabsone-Zogota, Ct	27	77	.351	Holdsclaw, AtlS.A.	58	72	.806
Montgomery, Ct.	66	189	.349	McCoughtry, Atl.	191	238	.803
Toliver, L.A.	37	106	.349	Holt, Tul.	65	81	.802
Perkins, Chi.	38	109	.349	White, Ct.	52	65	.800
T. Smith, Pho.	51	147	.347	Jackson, N.YTul.	70	89	.787
Jackson, Sea.	54	156	.346	Prince, Chi.	76	97	.784
Wright, Min.	32	94	.340	Ajavon, Was.	58	75	.773
Lawson-Wade, S.A.	43	127	.339	Anosike, Min.	119	154	.773
Bevilaqua, Ind.	26	77	.338	Langhorne, Was.	112	145	.772
Augustus, Min.	36	107	.336	Harding, Was.	82	107	.766
Hoffman, Ind.	26	82	.317	Charles, Ct.	116	152	.763
Milton-Jones, L.A.	26	82	.317	Fowles, Chi.	149	196	.760
Kraayeveld, Chi.	31	98	.316	Gruda, Ct.	98	129	.760
Holt, Tul.	27	86	.314	Zellous, TulInd.	64	85	.753
Johnson, Pho.	30	97	.309	Lyttle, Atl.	87	120	.725
Hodges, S.A.	49	159	.308	Davenport, Ind.	50	69	.725
Castro Marques, Atl.	46	156	.295	Snow, S.A.	64	89	.719
McCoughtry, Atl.	33	126	.262	Little, Sea.	81	114	.711



SEASON IN REVIEW

REGULAR SEASON - WNBA LEADERS (cont'd)

STEALS PER GAME	G	STL	AVG	BLOCKS PER GAME	G	BLK	AVG	MINUTES PER GAMI	G	MIN	AVG
Catchings, Ind.	34	77	2.26	Fowles, Chi.	34	88	2.59	Pondexter, N.Y.	34	1167	34.3
Anosike, Min.	31	62	2.00	Charles, Ct.	34	57	1.68	Langhorne, Was.	34	1158	34.1
McCoughtry, Atl.	34	66	1.94	Sutton-Brown, Ind.	34	55	1.62	Whalen, Min.	33	1110	33.6
Lyttle, Atl.	32	55	1.72	Black, Tul.	34	54	1.59	Hammon, S.A.	32	1075	33.6
Perkins, Chi.	34	56	1.65	Jackson, Sea.	32	38	1.19	Augustus, Min.	25	832	33.3
Little, Sea.	34	55	1.62	De Souza, Atl.	34	40	1.18	Harding, Was.	34	1130	33.2
Mitchell, N.Y.	34	55	1.62	Bonner, Pho.	32	37	1.16	Thompson, L.A.	33	1095	33.2
Prince, Chi.	34	55	1.62	Bales, Atl.	34	39	1.15	Quinn, L.A.	34	1104	32.5
White, Ct.	34	54	1.59	Anosike, Min.	31	32	1.03	Milton-Jones, L.A.	34	1096	32.2
Young, S.A.	34	54	1.59	Brunson, Min.	30	29	0.97	Taurasi, Pho.	31	998	32.2
Robinson, Tul.	34	53	1.56	Catchings, Ind.	34	30	0.88	Fowles, Chi.	34	1087	32.0
Bird, Sea.	33	50	1.52	McWilliams-Frank, N.Y.	34	30	0.88	Young, S.A.	34	1082	31.8
Holdsclaw, AtlS.A.	29	43	1.48	T. Smith, Pho.	34	29	0.85	Catchings, Ind.	34	1068	31.4
Taylor, Pho.	32	47	1.47	Dupree, Pho.	34	28	0.82	Jackson, Sea.	32	993	31.0
Hornbuckle, TulMin	28	41	1.46	Davenport, Ind.	33	27	0.82	Charles, Ct.	34	1054	31.0
Currie, Was.	34	49	1.44	Gruda, Ct.	28	21	0.75	K. Smith, Was.	33	1016	30.8
Bevilaqua, Ind.	34	48	1.41	Wisdom-Hylton, L.A.	32	24	0.75	Cash, Sea.	34	1046	30.8
Whalen, Min.	33	46	1.39	Snow, S.A.	34	25	0.74	McCoughtry, Atl.	34	1044	30.7
Harding, Was.	34	47	1.38	Thompson, L.A.	33	24	0.73	Brunson, Min.	30	915	30.5
McWilliams-Frank, N	34	47	1.38	Robinson, Sea.	30	21	0.70	Bird, Sea.	33	1005	30.5
Montgomery, Ct.	34	47	1.38	McCarville, N.Y.	34	23	0.68	Taylor, Pho.	32	959	30.0
Douglas, Ind.	34	46	1.35	Milton-Jones, L.A.	34	22	0.65	Anosike, Min.	31	928	29.9
McCarville, N.Y.	34	46	1.35	Braxton, TulPho.	35	22	0.63	Douglas, Ind.	34	1014	29.8
Penicheiro, L.A.	32	43	1.34	Lyttle, Atl.	32	20	0.63	Dupree, Pho.	34	1014	29.8
Houston, Min.	34	43	1.26	Little, Sea.	34	21	0.62	McWilliams-Frank, N.Y.	34	994	29.2
January, Ind.	30	37	1.23	McCoughtry, Atl.	34	21	0.62	T. Smith, Pho.	34	992	29.2
Taurasi, Pho.	31	38	1.23	Taurasi, Pho.	31	19	0.61	Lyttle, Atl.	32	930	29.1
Wright, Sea.	34	41	1.21	Houston, Min.	34	20	0.59	Wright, Sea.	34	988	29.1
Brunson, Min.	30	36	1.20	Kraayeveld, Chi.	34	19	0.56	Holdsclaw, AtlS.A.	29	840	29.0
Abrosimova, Sea.	34	40	1.18	Ohlde, PhoTul.	32	17	0.53	Castro Marques, Atl.	34	984	28.9
Hoffman, Ind.	34	40	1.18	Zellous, TulInd.	31	16	0.52	Mitchell, N.Y.	34	978	28.8
Jackson, N.YTul.	34	40	1.18	Cash, Sea.	34	17	0.50	McCarville, N.Y.	34	967	28.4
Thompson, L.A.	33	38	1.15	Griffin, Ct.	34	17	0.50	Montgomery, Ct.	34	940	27.6
Fowles, Chi.	34	39	1.15	Melvin, Was.	34	17	0.50	Perkins, Chi.	34	936	27.5
Hammon, S.A.	32	36	1.13	Hornbuckle, TulMin.	28	13	0.46	Johnson, Pho.	34	928	27.3
Ajavon, Was.	34	38	1.12	Bass, Chi.	34	15	0.44	Penicheiro, L.A.	32	843	26.3
Milton-Jones, L.A.	34	37	1.09	Jones, Ct.	30	13	0.43	Powell, N.Y.	34	895	26.3
Lawson-Wade, S.A.	33	35	1.06	Currie, Was.	34	14	0.41	Currie, Was.	34	891	26.2
Dupree, Pho.	34	35	1.03	Douglas, Ind.	34	13	0.38	Canty, Chi.	34	884	26.0
Quinn, L.A.	34	35	1.03	Hoffman, Ind.	34	13	0.38	Jones, Ct.	30	774	25.8

SEASON IN REVIEW



2010 SINGLE-GAME RECORDS

SINGLE-GAME HIGHS - PLAYERS

Minutes 52, Dupree, PHO vs. SEA, 7/14 (3 OT)

40, (7 times, most recently) Milton-Jones,

LA vs. MIN, 8/20

Field Goals 16, Taurasi, PHO vs. SEA, 7/14 (3 OT)

14, (3 times, most recently) Thompson, LA

vs. PHO, 8/17

FG Attempts 33, Taurasi, PHO vs. SEA, 7/14 (3 OT)

28, McCoughtry, ATL at PHO, 5/28

3-Pt. Field Goals 8, Taurasi, PHO at TUL, 5/25 3-Pt. FG Attempts 14. Hammon, SA at MIN, 8/15

Free Throws 14, Taurasi, PHO at MIN, 7/24 (2 OT)

14, McCoughtry, ATL at IND, 7/16 14, January, IND at WAS, 7/24

.357, Tulsa, at IND, 7/8

FT Attempts 18, Castro Marques, ATL vs. LA, 6/27

Off. Rebounds 12, Lyttle, ATL vs. SEA, 8/10
Def. Rebounds 17. Charles, CT at ATL, 7/7 ((

17, Charles, CT at ATL, 7/7 (OT) 17, Fowles, CHI at NY, 7/11

Rebounds 23, Charles, CT vs. PHO, 6/25

Assists 15, Penicheiro, LA vs. CHI, 8/4
Steals 7, Anosike, MIN vs. CT, 8/3 (OT)

7, Lawson-Wade, SA vs. TUL, 6/11 7, Mitchell, NY vs. WAS, 7/15

Turnovers 11, Taurasi, PHO vs. NY, 7/3 Blocks 8, Charles, CT vs. WAS, 8/8

Points 44, Taurasi, PHO vs. SEA, 7/14 (3 OT)

39, Taurasi, PHO vs. SA, 6/18

SINGLE-GAME HIGHS AND LOWS - TEAMS

Lowest Free Throw Pct.

Field Goals 47, Phoenix, at MIN, 7/24 (2 OT) Off. Rebounds 24, Connecticut, at MIN, 8/3 (OT) 47, Phoenix, vs. MIN, 7/29 23, Seattle, vs. TUL, 8/7

Fewest Field Goals 12, Minnesota, vs. IND, 6/6 Fewest Off. Rebounds 2, Indiana, at CT, 8/15

FG Attempts 100, Seattle, at PHO, 7/14 (3 OT) Def. Rebounds 40, Atlanta, vs. CT, 7/7 (OT) 96, Atlanta, at PHO, 5/28 37, Los Angeles, at MIN, 7/27

Fewest FG Attempts 49, New York, at WAS, 6/12 37, Washington, vs. MIN, 8/13 49, Indiana, at NY, 8/17 Fewest Def. Rebounds 9, Indiana, vs. WAS, 5/15

49, Indiana, at NY, 8/17 Fewest Def. Rebounds 9, Indiana, vs. WAS, 5/15 Field Goal Pct. 632, San Antonio, at TUL, 7/30 Rebounds 57, Seattle, at PHO, 7/14 (3 OT)

Lowest Field Goal Pct. .207, Minnesota, vs. IND, 6/6 57, Seattle, vs. TUL, 8/7 **3-Pt. Field Goals** 16, Phoenix, at TUL, 5/25 Fewest Rebounds 18, Chicago, vs. NY, 6/8

3-Pt. FG Attempts 36, Phoenix, at TUL, 5/25 Assists 30, Phoenix, at TUL, 7/22 3-Pt. FG Pct. .750, Chicago, at CT, 6/22 **30, Phoenix, vs. MIN, 7/29**

Free Throws 35, Chicago, at ATL, 7/3 Fewest Assists 3, Tulsa, vs. WAS, 7/3
Fewest Free Throws 4, Tulsa, at SEA, 7/25 Personal Fouls 34, Minnesota, at IND, 8/22 (OT)

4, Chicago, vs. CT, 8/20 33, Indiana, at MIN, 6/6

FT Attempts 43, Minnesota, vs. PHO, 7/24 (2 OT) Fewest Personal Fouls 10, (3 times, most recently) Los 42, Chicago, at ATL, 7/3 Fewest Personal Fouls 10, (3 times, most recently) Los Angeles, vs. MIN, 8/20

Fewest FT Attempts 4, Tulsa, at SEA, 7/25 Steals 22, San Antonio, vs. TUL, 6/11

Free Throw Pct. 1.000, (15 times, most recently) Los Turnovers 29, Tulsa, at SA, 6/11
Angeles, at SEA, 8/21 Fewest Turnovers 4, Chicago, vs. SA, 7/14



SEASON IN REVIEW

2010 WNBA ATTENDANCE

	НО	ME ATTENDAN	CE	R	OAD ATTENDA	NCE
TEAM	G	ATT	AVG	G	ATT	AVG
Atlanta Dream	17	104,469	6,145	17	137,529	8,090
Chicago Sky	17	72,959	4,292	17	131,424	7,731
Connecticut Sun	17	127,268	7,486	17	132,165	7,774
Indiana Fever	17	140,504	8,265	17	132,016	7,766
Los Angeles Sparks	17	160,951	9,468	17	140,351	8,256
Minnesota Lynx	17	129,582	7,622	17	120,166	7,069
New York Liberty	17	188,173	11,069	17	126,336	7,432
Phoenix Mercury	17	152,686	8,982	17	123,143	7,244
San Antonio Silver Stars	17	136,706	8,042	17	131,176	7,716
Seattle Storm	17	141,472	8,322	17	135,887	7,993
Tulsa Shock	17	81,811	4,812	17	146,110	8,595
Washington Mystics	17	159,065	9,357	17	139,343	8,197
WNBA	204	1,595,646	7,822	204	1,595,646	7,822



2011 MEDIA GUIDE REGORDS



MERCURY HONOR ROLL

WNBA ALL-STAR 1999 (New York) Jennifer Gillom Michele Timms 2000 (Phoenix) Brandy Reed	WNBA SIXTH WOMAN OF THE YEAR 2009
2003 (New York) Adrian Williams 2005 (Connecticut) Diana Taurasi	KIM PERROT SPORTSMANSHIP AWARD 2002 Jennifer Gillom
2006 (New York) Diana Taurasi Cappie Pondexter	BRIDGET PETTIS HUSTLE AWARD 2009 DeWanna Bonner
2007 (Washington) Diana Taurasi Cappie Pondexter Penny Taylor	WNBA ROOKIE OF THE YEAR 2004 Diana Taurasi
2009 (Connecticut) Diana Taurasi Cappie Pondexter	PLAYER OF THE WEEK Anna DeForge August 18, 2003
WNBA MVP	July 5, 2004
2009 Diana Taurasi WNBA FINALS MVP	Candice Dupree July 12, 2010 Jennifer Gillom August 17, 1997 July 12, 1998
2007 Cappie Pondexter 2009	Cappie Pondexter June 12, 2006 July 21, 2008
WNBA SELECT TEAM 2004 (New York)Anna DeForge	July 5, 2009 July 12, 2009 July 18, 2009
ALL-WNBA FIRST TEAM	Brandy Reed June 5, 2000
1998 Jennifer Gillom 2004 Diana Taurasi 2006 Diana Taurasi 2007 Diana Taurasi Penny Taylor 2008 Diana Taurasi	Diana Taurasi August 8, 2005 July 10, 2006 August 14, 2006 May 28, 2007 August 6, 2007 June 9, 2008
2009 Diana Taurasi Cappie Pondexter	June 23, 2008 June 30, 2008 September 8, 2008
2010 Diana Taurasi	August 16, 2009
ALL-WNBA SECOND TEAM	June 14, 2010
1997 Jennifer Gillom	July 26, 2010
2005 Diana Taurasi	August 17, 2007
WNBA ALL-DECADE TEAM 2006	Penny Taylor August 13, 2007

RECORDS



MERCURY TEAM HIGHS AND LOWS

TEAM OFFENSE

SCORING

Highest average, points per game, season

2010 (3,156/34)

2009 (3.156/34) 928

890 2007 (3,025/34)

2008 (3.010/34)

87.1 2006 (2.960/34)

Lowest average, points per game, season

2003 (2.097/34)

64.5 2001 (2064/32)

Most points, game

at Minnesota, July 24, 2010 (2OT)

123 at Tulsa, July 22, 2010

vs. Tulsa, June 12, 2010 116

vs. Sacramento, June 13, 2009 (OT)

112 vs. Charlotte, August 3, 2006

vs. Chicago, June 20, 2008 (OT)

Fewest points, game

45 at Seattle, June 3, 2004

46 at Houston, August 10, 2003

47 at Sacramento, July 29, 2001

at Minnesota, July 3, 1999

Largest margin of victory, game

vs. San Antonio, August 19, 2005 (91-57)

33 at Charlotte, June 22, 2000 (90-57) vs. Seattle, June 7, 2000 (82-49)

vs. Minnesota, July 29, 1999 (79-46)

vs. Utah, June 26, 1998 (96-63)

at Tulsa, July 22, 2010 (123-91) 32

vs. Tulsa, June 12, 2010 (116-84

vs. San Antonio, July 21, 2004 (87-55)

vs. Utah, August 6, 1997 (78-46)

vs. Minnesota, August 8, 2006 (99-68) 31

Largest margin of defeat, game

at Seattle, July 19, 2002 (48-89) 41

at New York, August 14, 2010 (69-107)

33 at New York, June 22, 2008 (72-105)

30 at Atlanta, July 30, 2009 (76-106)

at Minnesota, June 27, 2009 (89-109) at Seattle, July 25, 2003 (53-82)

at Detroit, July 8, 2007

at Seattle, July 3, 2004 (45-72)

at Sacramento, May 20, 2006 (75-108)

25 vs. New York, June 21, 2001 (70-95) at Miami, July 3, 2002 (61-86)

BY HALF

27

Most points, first half

vs. Minnesota, July 29, 2010

67 at Tulsa, July 22, 2010

vs. Tulsa, June 12, 2010 59

at Tulsa, May 25, 2010 58 at Atlanta, July 1, 2008

Fewest points, first half

at Sacramento, July 29, 2001

15 at Cleveland, July 31, 1997

at Utah, July 12, 1997

Largest lead at halftime

vs. San Antonio, August 19, 2005 (53-24)

vs. Washington, August 4, 1998 (48-20)

at Tulsa, July 22, 2010 (67-41) 26

vs. Minnesota, August 8, 2006 23

vs. Minnesota, August 1, 2009

vs. Houston, September 19, 2004 (50-27)

22 at Miami, June 24, 2000 (39-17)

Largest halftime deficit overcome to win game

vs. Utah. August 17, 1997

(trailed 21-35; won 71-63 in OT)

at Sacramento, July 11, 2009 (trailed 42-54; won 107-105) at Washington, June 22, 1999 (trailed 32-44; won 79-76)

at Detroit, July 8, 1998 (trailed 32-44; won 78-76)

Most points, second half

at Sacramento, July 11, 2009

vs. Minnesota, September 3, 2008 63

vs. Houston, May 25, 2007 61

at Chicago, August 18, 2009 60 at Detroit, September 1, 2009

vs. Washington, August 4, 1998

Fewest points, second half

at San Antonio, June 5, 2003

19 at Miami, August 3, 2001

vs. Los Angeles, June 21, 2003

vs. Charlotte, June 12, 2003

BY OUARTER

Most points, quarter

vs. Atlanta. July 19, 2008

at Chicago, August 18, 2009 37

36 at Sacramento, July 11, 2009

at Los Angeles, July 5, 2009

Fewest points, quarter

at Sacramento, May 20, 2006 (second quarter) vs. San Antonio, August 28, 2008 (second quarter)

OVERTIME

Most points, overtime period

vs. Sacramento, June 13, 2009

at Minnesota, July 24, 2010

at Seattle, August 4, 2009

vs. Chicago, June 20, 2008

Fewest points, overtime period

vs. Los Angeles, July 25, 1997

at Washington, August 3, 2003

Largest margin of victory, overtime period

vs. Sacramento, June 13, 2009 (115-104) at Seattle, August 4, 2090 (101-90)

vs. Utah, August 17, 1997 (71-63)



FIELD GOAL PERCENTAGE

Highest field goal percentage, season

2010 (1151/2432) .460 2009 (1128/2454) .446 2000 (803/1800)

Lowest field goal percentage, season

.373 1997 (660/1768)

Highest field goal percentage, game

vs. Seattle, August 3, 2000 (28/44) vs. Charlotte, August 3, 2006 (42/68) 607 vs. Sacramento, July 15, 2009 (37/61) .603 vs. San Antonio, August 6, 2010 (36/63)

Lowest field goal percentage, game

.255 at Sacramento, July 29, 2001 (14/55) at Minnesota, June 22, 2005 (19/72) 270 at Seattle, July 25, 2003 (20/74)

FIFI D GOALS

Most field goals per game, season

33.9 2010 (1151/34) 33.2 2009 (1128/34) 317 2006 (1079/34) 31.4 2008 (1069/34) 31 3 2007 (1063/34)

Fewest field goals per game, season

1997 (660/28) 23.6 2003 (801/34)

Most field goals, game

at Minnesota, July 24, 2010 (2OT) 46 at Tulsa, July 22, 2010 45 vs. Atlanta, July 19, 2008 43 at San Antonio, August 3, 2010 vs. Tulsa, June 6, 2010 vs. Connecticut, July 6, 2007 (2 OT) vs. Atlanta, September 5, 2009 42 at Houston, August 10, 2006 (3OT) vs. Charlotte, August 3, 2006

vs. Minnesota, July 29, 2010

Fewest field goals, game

at Sacramento, July 29, 2001 at Charlotte, August 9, 1997 16 at Seattle, June 3, 2004 at Los Angeles, June 10, 2000 at Minnesota, July 3, 1999

FIELD GOAL ATTEMPTS

Most field goal attempts per game, season

73.1 2008 (2485/34) 2009 (2454/34) 72 2 71.6 2006 (2434/34) 2010 (2432/34) 71 5 71 2 2007 (2419/34)

Fewest field goal attempts per game, season

56.3 2000 (1,800/32)

Most field goal attempts, game

vs. Seattle, July 14, 2010 (3OT) 98 97 vs. Atlanta, July 19, 2008 96 vs. Connecticut, July 6, 2007 (2 OT)

at Houston, August 10, 2006 (3 OT) 94 at Los Angeles, July 15, 2003 (2 OT)

Most field goal attempts, regulation game

vs. Atlanta, July 19, 2008 97 vs. Atlanta, September 5, 2009 23 vs. Detroit. July 18, 2009 vs. Washington, June 20, 2007

Fewest field goal attempts, game

vs. Seattle, August 3, 2000 at Sacramento, August 20, 1997 vs. Minnesota, August 9, 1999

THREE-POINT FIELD GOAL PERCENTAGE

Highest three-point field goal percentage, season

2009 (257/665) 386 .370 2004 (192/519)

Lowest three-point field goal percentage, season

1999 (134/456)

Highest three-point field goal percentage, game

vs. Charlotte, July 13, 2005 (4/5) .778 vs. Houston, June 14, 2003 (7/9)

Lowest three-point field goal percentage, game

.000 Seven times

THREE-POINT FIELD GOALS

Most three-point field goals per game, season

8.3 2007 (283/34) 2006 (265/34)

Fewest three-point field goals per game, season

2002 (100/32) 31

Most three-point field goals, game

at Tulsa, May 25, 2010 15 at Sacramento, August 17, 2007 vs. Minnesota, June 10, 2010

vs. Minnesota, July 22, 2007

Fewest three-point field goals, game

Seven times

THREE-POINT FIELD GOAL ATTEMPTS

Most 3-pt field goal attempts per game, season

23.6 2007 (802/34) 21.2 2006 (722/34)

Fewest 3-pt field goal attempts per game, season

2001 (313/32)

Most three-point field goal attempts, game

36 at Tulsa, May 25, 2010 at Detroit, July 8, 2007 vs. Los Angeles, August 11, 2007

Fewest three-point field goal attempts, game

at Seattle, June 28, 2000 ζ 4 vs. Minnesota, June 23, 2002

RECORDS



FREE THROW PERCENTAGE

Highest free throw percentage, season

2009 (643/752)

.848 2010 (638/752)

.831 2008 (642/773)

2007 (616/754) 785 2006 (537/684)

Lowest free throw percentage, season

.682 2003 (379/556)

Highest free throw percentage, game

1.000 12 times, most recently at San Antonio, August 3, 2010 (12/12)

Lowest free throw percentage, game

vs. Houston, August 14, 2001 (1/6)

vs. Washington, September 17, 2004 (4/11)

vs. Los Angeles, July 7, 1999 (12/25)

.500 vs. Washington, July 7, 2001 (8/16)

vs. San Antonio, May 28, 2003 (6/12)

at Sacramento, June 10, 2005 (6/10)

at New York, June 18, 2005 (4/8)

at Indiana, July 18, 2006 (7/14)

FREE THROWS MADE

Most free throws made per game, season

18.91 2009 (643/34) 18.88 2008 (642/34)

Fewest free throws made per game, season

11.1 2003 (379/34)

Most free throws made, game

vs. Sacramento, August 4, 1997

vs. Los Angeles, July 17, 1999

Fewest free throws made, game

vs. Houston, August 14, 2001

at Washington, July 9, 2002

FREE THROW ATTEMPTS

Most free throw attempts per game, season

23.6 1998 (709/30)

2008 (773/34) 22.7

Fewest free throw attempts per game, season

2003 (556/34)

Most free throw attempts, game

vs. San Antonio, August 22, 2003 47

45 vs. Sacramento, August 4, 1997

Fewest free throw attempts, game

at Washington, July 9, 2002

4 vs. Sacramento, August 17, 1999

REBOUNDS

Most rebounds per game, season

2008 (1226/34) 36.1

35.7 2010 (1215/34)

35.0 2009 (1190/34) 2007 (1152/34)

Fewest rebounds per game, season

2004 (916/34)

27.9 2000 (894/32)

Most rebounds, game

at Minnesota, September 12, 2008

vs. Minnesota, June 17, 2009

vs. Portland, June 4, 2001 (OT)

Fewest rebounds, game

at Seattle, June 3, 2004

at Minnesota, June 27, 2003 18

5 Times

48

OFFENSIVE REBOUNDS

Most offensive rebounds per game, season

11.5 1997 (322/28)

11.0 2008 (375/34)

Fewest offensive rebounds per game, season

2004 (264/34)

Most offensive rebounds, game

at Cleveland, July 31, 1997 22

at New York, June 29, 1997

Fewest offensive rebounds, game

at Connecticut, May 22, 2004

vs. Sacramento, July 15, 2009

DEFENSIVE REBOUNDS

Most defensive rebounds per game, season

27.1 2010 (920/34)

26.7 2009 (643/34) 2007 (873/34) 25.7

25.0 2008 (652/34)

Fewest defensive rebounds per game, season

18 9 2003 (643/34)

Most defensive rebounds, game

at Minnesota, September 12, 2008

at Connecticut, July 28, 2009

vs. Chicago, July 8, 2009

vs. Minnesota, August 8, 2006

Fewest defensive rebounds, game

vs. Charlotte, June 11, 2004

at Minnesota, August 4, 2003 at Seattle, June 3, 2004

at Utah, June 6, 2000

Six Times

ASSISTS

Most assists per game, season

20.2 2010 (686/34)

2007 (683/34)

Fewest assists per game, season

13.3 2002 (427/32)

Most assists, game

vs. Minnesota, July 29, 2010

at Tulsa, July 22, 2010

vs. Tulsa, June 12, 2010

vs. Sacramento, July 15, 2009 at Atlanta, July 1, 2008

Fewest assists, game

at Seattle, July 25, 2003

vs. Minnesota, July 18, 2004

vs. Los Angeles, August 23, 2002 vs. New York, July 5, 2008



PERSONAL FOULS

Most personal fouls per game, season

2008 (794/34) 22.0 2004 (748/34)

Fewest personal fouls per game, season

2007 (658/34)

Most personal fouls, game

at Minnesota, August 1, 2009 35 at Sacramento, June 12, 1999

Fewest personal fouls, game

Three times, most recently at Los Angeles, July 5, 2001

DISOUALIFICATIONS

Most disqualifications per game, season

2004 (13/34)

Fewest disqualifications per game, season

0.03 2002 (1/34)

Most disqualifications, game

at Sacramento, June 12, 1999 3 vs. Indiana, August 18, 2005

2 Six times, most recently at Houston, August 10, 2009 (3OT)

STEALS

Most steals per game, season

1997 (343/28)

Fewest steals per game, season

2009 (225/34) 68 2008 (232/34) 7.0 2010 (237/34)

Most steals, game

20 vs. Utah, August 17, 1997 (OT) 18 at Minnesota, June 27, 2003

Fewest steals, game

at Chicago, August 1, 2006 at Connecticut, June 29, 2008

BLOCKED SHOTS

Most blocked shots per game, season

5.32 2009 (181/34) 5.26 2005 (179/34)

Fewest blocked shots per game, season

2.84 2000 (91/32)

Most blocked shots, game

12 vs. Seattle, July 6, 2005 10 at Minnesota, June 27, 2009 at Los Angeles, August 7, 2007 vs. Detroit, August 16, 2005

Fewest blocked shots, game

Many times, most recently at Connecticut, June 29, 2008

TURNOVERS

Most turnovers per game, season

1997 (475/28) 17.0

Fewest turnovers per game, season

13.0 2006 (442/34)

Most turnovers, game

28 at Minnesota, August 1, 2009 at Houston, June 4, 2005 26 at Indiana, July 18, 2006 at Sacramento, June 10, 2005

Fewest turnovers, game

Four times, most recently at Indiana, June 15, 2007 Three times, most recently vs. Atlanta, September 5, 2009

TEAM MISCELLANEOUS

GAMES WON AND LOST

Highest winning percentage, season

2009 (23-11) 2007 (23-11) .633 1998 (19-11)

Lowest winning percentage, season

.235 2003 (8-26)

Most wins in a season

23 2009 (23-11) 2007 (23-11)

Most consecutive games won

August 1, 2006 - May 19, 2007 8 July 1-18, 2009 July 22-August 2, 2007 August 20, 1997-June 15, 1998 5 July 14, 2001-July 27, 2001

Most consecutive games won, one season

August 1-August 13, 2006 July 1-18, 2009 July 22-August 2, 2007

6

Most consecutive game lost

August 23, 2005-June 2, 2006 July 2-July 29, 2003 July 29, 2001 - August 10, 2001 Many Times

Most consecutive game lost, one season

July 2 -July 29, 2003 July 29, 2001 - August 10, 2001 6 Many times

Most losses in a season

2003 (8-26) 26 21 2002 (11-21)

Highest winning percentage, home games, season

1998 (12-3)

Lowest winning percentage, home games, season

.353 2003 (6-11) .529 2010 (9-8)

.588 2004, 2006, 2008 (10-7)

Most consecutive home games won

July 17-August 17, 1999 August 4, 1997-June 15, 1998

Most consecutive home games lost

June 17-July 19, 2003

ζ Five Times, most recently June 18-July 1, 2010

Highest winning percentage, road games, season

2009 (11-6) .647 2007 (11-6) .563 2000 (9-7)

RECORDS



Lowest winning percentage, road games, season

.063 2002 (1-15)

Most consecutive road games won

July 5-28, 2009 June 24-July 1, 2008 July 25-August 2, 2007 June 13-24, 2000

Most consecutive road games lost

21 July 27, 2002 - August 11, 2002 8 July 31, 2005-June 18, 2006 7 July 21, 2000 - May 31, 2001 6 Four times

OVERTIME GAMES

Most overtime games, season

2009 3 1997, 2003, 2010

Most consecutive overtime games, season

August 10-August 11, 1998

Most overtime games won, season

2009 2 1997, 2006

Most overtime games won, no losses, season

2009 2 2006

2000, 2007, 2008

Most consecutive overtime games won July 9, 2006-September 10, 2009 August 17, 1997-August 10, 1998

Most overtime games lost, season

2001, 2003, 2010

Most overtime games lost, no wins, season

Most consecutive overtime games lost

5/22/10 & 7/14/10 6/4/01 & 7/1/01

Most overtime periods, game

vs. Seattle, July 14, 2010 at Houston, August 10, 2006

TEAM DEFENSE

POINTS

Fewest points allowed per game, season

1997 (1,826/28)

Most points allowed per game, season

93.8 2010 (3188/34) 89.2 2009 (3031/34)

2008 (3009/34)

85.4 2007 (2,904/34)

Fewest points allowed, game

38 vs. Houston, August 14, 2001 at Miami, June 24, 2000 45 vs. Minnesota, July 29, 2002

Most points allowed, game

at Minnesota, July 24, 2010 (2OT) 124 vs. Seattle, July 14, 2010 (3OT) 111 at Seattle, August 4, 2007 111 111 at Detroit, July 8, 2007

Fewest points allowed, first half

vs. Charlotte, August 15, 1999 vs. Minnesota, July 29, 1999

Most points allowed, first half

vs. Atlanta. May 28, 2010 61 at New York, August 14, 2010 at San Antonio, August 15, 2009 at Seattle, July 4, 2007

Fewest points allowed, second half

vs. Seattle August 15, 2003 15 vs. Detroit. August 16, 2005 vs. Seattle, June 7, 2000

Most points allowed, second half

at Detroit, June 8, 2007

Fewest points allowed, quarter

vs. Minnesota, August 8, 2006 (second quarter)

Most points allowed, quarter

at Detroit, June 8, 2007 at Seattle, July 4, 2007 vs. Chicago, June 20, 2008

Fewest points allowed, overtime period

vs. Utah, August 17, 1997 vs. Los Angeles, August 24, 1997 at Washington, August 3, 2003

Most points allowed, overtime period

at Indiana, July 1, 2001 vs. Minnesota, July 24, 2010 vs. San Antonio, June 26, 2004

FIELD GOAL PERCENTAGE

Lowest opponents' field goal percentage, season 2007 (1,022/2,526)

Highest opponents' field goal percentage, season

2010 (1186/2605) 2002 (850/1,870)

Lowest opponents' field goal percentage, game

at Miami, June 24, 2000 (14/62) .226 .236 vs. Houston, August 14, 2001 (13/55)

Highest opponents' field goal percentage, game

619 vs. Detroit, July 26, 2001 at Utah, July 14, 2000

TURNOVERS

Most opponents' turnovers per game, season

1997 (599/28)

Fewest opponents' turnovers per game, season

2010 (445/34) 13.5 2009 (460/34)

Most opponents' turnovers, overtime game

vs. Utah, August 17, 1997 (OT) 30 at New York, August 11, 1998 (OT)

Most opponents' turnovers, regulation game

Four times, most recently vs. Houston, May 25, 2007

Fewest opponents' turnovers, game

at Connecticut, June 29, 2008



MERCURY INDIVIDUAL RECORDS

TENURE

Most Seasons

Diana Taurasi **Penny Taylor** 6 Jennifer Gillom

Lisa Harrison Bridget Pettis

Kavte Christensen 5 Maria Stepanova Michele Timms Adrian Williams

GAMES

Most games, career

Diana Taurasi 229 187 Lisa Harrison Jennifer Gillom

Most consecutive games, career

Bridget Pettis, June 22, 1997-August 14, 2001 Jennifer Gillom, June 22, 1997-July 2, 2000 105 Lisa Harrison, June 24, 2000-July 15, 2003 104

MINUTES

Most minutes, career

7.453 Diana Taurasi 5.489 Jennifer Gillom 4.527 Lisa Harrison

Highest average minutes per game, career (Minimum 100 games)

33.1 Anna DeForge (3348/101) 325

Diana Taurasi (7453/229) 31.9 Cappie Pondexter (4110/129)

Most minutes, season

Anna DeForge, 2004 1.152 Diana Taurasi, 2006 1131 Anna DeForge, 2005

Diana Taurasi, 2004 1130

Highest average minutes per game, season

Michele Timms, 1997 (966/27) 35.8 Anna DeForge, 2005 (1131/33) 343

34.2 Jennifer Gillom, 1999 (1095/32)

Most minutes, game

Candice Dupree, vs. Seattle, July 14, 2010 (3OT) 52

52 Kelly Miller, at Houston, August 10, 2006 (3OT)

Penny Taylor, vs. Seattle, July 14, 2010 (3OT) 51

51 Kristen Rasmussen, at Houston, August 10, 2006 (3OT)

SCORING

Most points, career

Diana Taurasi 4,731 Jennifer Gillom 2.793 Cappie Pondexter 2.483

Most points, season

Diana Taurasi, 2006 Diana Taurasi, 2008 820 702 Diana Taurasi, 2010

Highest average points per game, career (Minimum 100 games)

20.7 Diana Taurasi (4731/229)

19.2 Cappie Pondexter (2483/129) 15.3

Jennifer Gillom (2793/183)

Highest average points per game, season

Diana Taurasi, 2006 (860/34) 253 24.1 Diana Taurasi, 2008 (820/34) 22.6 **Diana Taurasi**, 2010 (702/31)

Most points, game

Diana Taurasi, at Houston, August 10, 2006 (3OT) Diana Taurasi, vs. Seattle, July 14, 2010 (3OT) 44 41 Diana Taurasi, at Houston, July 27, 2006 Diana Taurasi, vs. San Antonio, June 18, 2010 39

Diana Taurasi, vs. Houston, May 25, 2007 37 Diana Taurasi, at Seattle, June 11, 2008

Most games, 30 or more points, career

Diana Taurasi 31 Cappie Pondexter

Penny Taylor

Most games, 20 or more points, career

Diana Taurasi 127 Cappie Pondexter 66 Jennifer Gillom

Most consecutive games 20 or more points

Diana Taurasi, July 22, 2006-May 19, 2007 13

8 Brandy Reed, July 13-28, 2000 Diana Taurasi, June 6-23, 2006

Most consecutive games 10 or more points

Diana Taurasi, July 1, 2009-August 14, 2010 50 Cappie Pondexter, July 25, 2007-July 27, 2008 36

27 Jennifer Gillom, June 29, 1998--June 21, 1999

Diana Taurasi, July 8, 2008-June 25, 2009 Diana Taurasi, August 18, 2005-July 16, 2006

26

RECORDS



FIELD GOAL PERCENTAGE

Highest field goal percentage, career (Minimum 400 field goals)

- .483 **Penny Taylor** (790/1632)
- .466 Lisa Harrison (467/1002) .437 **Diana Taurasi** (1558/3568)

Highest field goal percentage, season

- (Minimum 85 field goals made) .664 Candice Dupree, 2010 (231/348)
- .570 Le'Coe Willingham, 2008 (139/244)
- .533 Le'Coe Willingham, 2009 (136/255)
- .509 **Penny Taylor**, 2010 (173/340)

Highest field goal percentage, game (Minimum 8 field goals made)

- 1.000 **Candice Dupree**, vs. Tulsa, June 12 (9/9)
- .909 Kamila Vodichkova, vs. LA, July 26, 2005 (10/11)
- .900 Maria Stepanova, vs. Detroit, July 26, 2001 (9/10)

Most field goals made, none missed, game

- 9 Candice Dupree, vs. Tulsa, June 12, 2010
- 7 Jen Lacy, vs. Charlotte, August 3, 2006
- 6 Lisa Harrison, at Seattle, May 31, 2001

Most field goals attempted, none made, game

- 12 Tangela Smith, at Washington, June 13, 2007
- 11 Slobodanka Tuvic, at Seattle, July 25, 2003
- 10 Umeki Webb, vs. Utah, August 6, 1997

FIELD GOALS

Most field goals, career

- 1.558 Diana Taurasi
- 1,009 Jennifer Gillom
- 882 Cappie Pondexter

Most field goals, season

- 298 Diana Taurasi, 2006
- 258 Diana Taurasi, 2008
- 236 Cappie Pondexter, 2009

Most field goals, game

- 17 **Diana Taurasi**, at Houston, August 10, 2006 (3OT)
- 16 **Diana Taurasi**, vs. Seattle, July 14, 2010 (3OT)
- 14 **Diana Taurasi**, at Houston, July 27, 2006

FIELD GOAL ATTEMPTS

Most field goal attempts, career

- 3.568 Diana Taurasi
- 2,367 Jennifer Gillom
- 2,023 Cappie Pondexter

Most field goal attempts, season

- 660 Diana Taurasi, 2006
- 579 Diana Taurasi, 2008
- 567 Cappie Pondexter, 2008

Most field goals attempted, game

- 33 **Diana Taurasi**, vs. Seattle, July 14, 2010 (3OT)
 - Diana Taurasi, at Houston, August 10, 2006 (3OT)
- 28 **Diana Taurasi**, at Houston, July 27, 2006

THREE-POINT FIELD GOAL PERCENTAGE

Highest 3-pt field goal percentage, career (Minimum 100 3-pt field goals made)

- .407 **Penny Taylor** (193/474)
- .376 Anna DeForge (178/473)
- .371 Tangela Smith (129/347)
- .367 **Diana Taurasi** (582/1586)

Highest 3-pt FG percentage, season (Minimum 100 3-pt field goals made)

- .452 Tangela Smith, 2009 (42/93)
- .442 **Penny Taylor**, 2010 (46/104)
- .427 **Penny Taylor**, 2004 (41/96)
- .414 **Temeka Johnson**, 2009 (36/87)

Most 3-pt field goals made, none missed, game

- Cappie Pondexter, vs. Los Angeles, July 17, 2008 Shereka Wright, vs. Houston, June 1, 2004 Anna DeForge, vs. Minnesota, August 20, 2003 Jennifer Gillom, at Cleveland, July 2, 1998
- 3 By many

Most 3-pt field goals attempts, none made, game

- 7 Michele Timms, at Houston, August 6, 1998
 - By many

THREE-POINT FIELD GOALS

Most 3-pt field goals made, career

- 582 **Diana Taurasi**
- 193 **Penny Taylor** 178 Anna DeForge
- 167 Cappie Pondexter

Most 3-pt field goals made, season

- 121 Diana Taurasi, 2006
- 95 Diana Taurasi, 2007
- 89 Diana Taurasi, 2008

Most 3-pt field goals made, game

- 8 **Diana Taurasi**, at Tulsa, May 25, 2010
 - Diana Taurasi, at Houston, August 10, 2006 (3OT)
 - Diana Taurasi, vs. Minnesota, June 17, 2009
 - Diana Taurasi, at Seattle, June 11, 2008
 - **Diana Taurasi**, at Sacramento, August 17, 2007
 - Diana Taurasi, at New York, July 9, 2006 (OT)
 - Diana Taurasi, at Los Angeles, June 13, 2006
- 6 By many

Most consecutive 3-pt field goals made

- 11 Michele Timms, August 6, 1997-June 11, 1998
 - Edna Campbell, July 19, 1999-August 7, 1999

Most consecutive games, three-point field goal made

- 55 **Diana Taurasi**, July 22, 2007-June 25, 2009
- 40 **Diana Taurasi**, June 30, 2006-July 17, 2007
- 28 **Diana Taurasi**, May 22-August 13, 2010



RECORDS

THREE-PONT FIELD GOAL ATTEMPTS

Most 3-pt field goal attempts, career

1,586 **Diana Taurasi** 501 Bridget Pettis

485 Cappie Pondexter

Most 3-pt field goal attempts, season

305 **Diana Taurasi**, 2006 259 **Diana Taurasi**, 2007 247 **Diana Taurasi**, 2008

Most 3-pt field goal attempts, game

Diana Taurasi, at Houston, August 10, 2006 (3OT)

Diana Taurasi, at Sacramento, August 17, 2007 Diana Taurasi, vs. Sacramento, August 13, 2006

Diana Taurasi, vs. Washington, July 2, 2006 **Diana Taurasi**, at Tulsa, May 25, 2010

Diana Taurasi, vs. Sacramento, June 13, 2009 (OT) Diana Taurasi, vs. Houston, July 8, 2008 Diana Taurasi, at San Antonio, August 2, 2007

Belinda Snell, vs. Houston, June 24, 2007

FREE THROW PERCENTAGE

Highest free throw percentage, career (Minimum 200 free throws)

.877 **Penny Taylor** (587/669) .849 Cappie Pondexter (552/65)

.849 Cappie Pondexter (552/650) .844 **Diana Taurasi** (1033/1224)

Highest free throw percentage, season (Minimum 100 free throws)

.901 Brandy Reed, 2000 (128/142) .898 Bridget Pettis, 1997 (97/108) .894 **Diana Taurasi**, 2009 (152/170)

Most free throws made, none missed, game

Diana Taurasi, at Minnesota, July 24, 2010 (20T)
Gappie Pondexter, at Sacramento, July 11, 2009

Cappie Pondexter, at Sacramento, July 11, 2009 **Penny Taylor**, vs. Los Angeles, August 11, 2007

12 Cappie Pondexter, vs. Sacramento, June 13, 2009 (OT) Jennifer Gillom, vs. Portland, June 14, 2000 (OT) Kristi Harrower, vs. Los Angeles, July 17, 1999

Most free throw attempts, none made, game

Plenette Pierson, vs. Indiana, July 24, 2004
 Tracy Reid, vs. Detroit, June 13, 2002
 Maria Stepanova, vs. Washington, July 7, 2001
 Marlies Askamp, vs. New York, July 18, 1998
 Michelle Brogan, vs. Cleveland, July 10, 1998
 Kayte Christensen at Seattle, July 19, 2002

Kayte Christensen, at Seattle, July 19, 2002
 Adrian Moises Pinto, vs. Houston, July 11, 2002

FREE THROWS MADE

Most free throws made, career

1,033 **Diana Taurasi** 627 Jennifer Gillom

587 Penny Taylor

Free throws made, season

Diana Taurasi, 2008
 Diana Taurasi, 2010
 Penny Taylor 2007

175 **Penny Taylor**, 2007 170 Cappie Pondexter, 2008

Most free throws made, game

Diana Taurasi, vs. Houston, September 7, 2008
 Cappie Pondexter, vs. Detroit. June 14, 2008

14 **Diana Taurasi**, at Minnesota, July 24, 2010 (20T)

Diana Taurasi, at Houston, July 22, 2008 Penny Taylor, vs. Houston, June 24, 2007

FREE THROW ATTEMPTS

Most free throw attempts, career

1,224 **Diana Taurasi** 826 Jennifer Gillom

669 Penny Taylor

Most free throw attempts, season

247 **Diana Taurasi**, 2008 **Diana Taurasi**, 2010

201 Cappie Pondexter, 2008
 198 **Penny Taylor**, 2007

Most free throw attempts, game

9 Plenette Pierson, vs. Los Angeles, August 8, 2003

Diana Taurasi, vs. Houston, September 7, 2008

17 Cappie Pondexter, vs. Detroit, June 14, 2008

Most consecutive free throws

38 **Penny Taylor**, July 6-August 17, 2010

Tangela Smith, July 8, 2008-July 18, 2009

34 **Penny Taylor**, June 9, 2007 – June 24, 2007

32 **Diana Taurasi**, July 14-27, 2010

REBOUNDS

Most rebounds, career

1,026 **Diana Taurasi** 913 Jennifer Gillom

782 **Penny Taylor** 756 Tangela Smith

Highest average rebounds per game, career (Minimum 100 games)

5.9 Tangela Smith (756/127)

5.0 Jennifer Gillom (913/183) Adrian Williams (639/130)

4.8 **Penny Taylor** (782/162)

. . .

Most rebounds, season 257 Candice Dupree, 2010

252 Adrian Williams, 2003

220 Adrian Williams, 2003 220 Tangela Smith, 2007 Adrian Williams, 2002

Highest average rebounds per game, season (Minimum 20 games or 200 rebounds)

7.6 **Candice Dupree**, 2010 (257/34)

7.4 Adrian Williams, 2003 (252/34)

7.3 Jennifer Gillom, 1998 (219/30)

Most rebounds, game

16 Candice Dupree, at Minnesota, July 24, 2010 (2OT) Adrian Williams, vs. San Antonio, May 28, 2003

Adrian Williams, at Los Angeles, July 15, 2003 (20T) Marlies Askamp, vs. Cleveland, June 19, 1999 Jennifer Gillom, vs. Sacramento, June 14, 1999

RECORDS



Most games, 10+ rebounds, career

- Adrian Williams 14
- 12 Jennifer Gillom Marlies Askamp 11
- Kamila Vodichkova

- Most consecutive games, 10+ rebounds Maria Stepanova, August 6-11, 1999
- Kamila Vodichkova, August 23-27, 2005 3

OFFENSIVE REBOUNDS

Most offensive rebounds, career

- 263 Jennifer Gillom
- **Penny Taylor** 238
- 222 Lisa Harrison

Highest average, offensive rebounds per game, career (Minimum 100 games)

- 17 Maria Stepanova (189/114)
- 15 **Penny Taylor** (238/162)
- 14 Adrian Williams (187/130)

Most offensive rebounds, season

- 92 Marlies Askamp, 1999
- 86 Le'Coe Willingham, 2008
- 75 Candice Dupree, 2010
- 73 Penny Taylor, 2007

Most offensive rebounds, game

- Le'Coe Willingham, at Los Angeles, June 6, 2008 8 Brandy Reed, at Charlotte, June 22, 2000
- 7 Penny Taylor, vs. Minnesota, July 22, 2007 Adrian Williams, vs. San Antonio, May 28, 2003 Marlies Askamp, vs. Los Angeles, July 17, 1999 Marlies Askamp, at Minnesota, July 3, 1999
- 6 By many

DEFENSIVE REBOUNDS

Most defensive rebounds, career

- 877 Diana Taurasi
- 650 Jennifer Gillom 584 Tangela Smith
- **Penny Taylor** 544

Highest average defensive rebounds per game, career (Minimum 100 games)

- Tangela Smith (584/127) 46
- Diana Taurasi (877/229) 38
- Jennifer Gillom (650/183) 36

Most defensive rebounds, season

- Adrian Williams, 2003 184
- 182 Candice Dupree. 2010 166 Tangela Smith, 2007
- Diana Taurasi, 2009 160

Most defensive rebounds, game

- Candice Dupree, at Minnesota, July 24, 2010 (20T) DeWanna Bonner, vs. Atlanta, May 28, 2010 Adrian Williams, vs. Houston, June 14, 2003 Jennifer Gillom, vs. Sacramento, June 14, 1999
- 11 Diana Taurasi, at New York, July 26, 2009 Adrian Williams, at Los Angeles, July 15, 2003 (2OT) Adrian Williams, vs. Los Angeles, August 13, 2002 Jennifer Gillom, at Houston, July 28, 1998

ASSISTS

Most assists, career

- 934 Diana Taurasi
 - Michele Timms 551
 - Cappie Pondexter 527

Highest average assists per game, career (Minimum 100 games)

- Michele Timms (551/116) 4.8
 - 4.1 Diana Taurasi (934/229) Cappie Pondexter (527/129)

Most assists, season

- 171 Cappie Pondexter, 2009
- Penny Taylor, 2010 161
- Temeka Johnson, 2010 160
- 158 Michele Timms, 1998
- Temeka Johnson, 2009 157

Highest avg. assists per game, season

- 5.3 Michele Timms, 1998 (158/30)
- 51 Michele Timms, 1997 (137/27)
- 5.0 Penny Taylor, 2010 (161/32) Michele Timms, 1999 (151/30)

Most assists, game

- Cappie Pondexter, vs. Sacramento, July 15, 2009
- 12 Temeka Johnson, at Atlanta, June 29, 2010 Michelle Cleary, vs. Utah, July 19, 2000
- Diana Taurasi, vs. Chicago, August 1, 2010 Temeka Johnson, vs. Washington, July 1, 2010
- Diana Taurasi, at San Antonio, August 3, 2010 10 Temeka Johnson, vs. Minnesota, June 10, 2010 Kristen Veal, vs. Houston, June 10, 2001 Michele Timms, vs. Sacramento, August 17, 1999

Michele Timms, at Sacramento, June 12, 1999

Most games 10+ assists, career

- Temeka Johnson
- 2 Diana Taurasi
 - Michele Timms
- Cappie Pondexter Michelle Cleary Kristen Veal

PERSONAL FOULS

Most personal fouls, career

- 764 Diana Taurasi
- 564 Jennifer Gillom 491
- Penny Taylor

Most personal fouls, season

- 125 Diana Taurasi, 2008
- 120 Penny Taylor, 2007
- 117 Diana Taurasi, 2004

Most personal fouls, game

By many

DISQUALIFICATIONS

Most disqualifications, career

- Tangela Smith 13
- Diana Taurasi 11
- Kavte Christensen

Most consecutive games without a disqualification, career

- 155 Lisa Harrison, May 31, 2000-August 25, 2005
- 116 Michele Timms, June 22, 1997-August 14, 2001
- Adrian Williams, May 31, 2000-July 24, 2003 105



STEALS

Most steals, career

288 Diana Taurasi **Penny Taylor** 235

205 Jennifer Gillom

Highest average steals per game, career (Minimum 100 games)

Michele Timms (188/116)

1.45 **Penny Taylor** (235/162) 1.42 Anna DeForge (143/101)

Most steals, season

Michele Timms, 1997 71 Umeki Webb, 1997 68

Brandy Reed, 2000 66

Highest average steals per game, season (Min. 20 games or 35 steals)

Michele Timms, 1997 (71/27) 263

Umeki Webb, 1997 (68/28) 2.43

2.06 Brandy Reed, 2000 (66/32)

Most steals, game

Michelle Brogan, at Utah, July 27, 1998

8 Michele Timms, vs. Utah, August 17, 1997 (OT) Michele Timms, at Utah, July 3, 1997

7 Diana Taurasi, vs. Minnesota, August 8, 2006 Brandy Reed, vs. Los Angeles, July 21, 2000 Brandy Reed, at Charlotte, June 22, 2000

BLOCKED SHOTS

Most blocked shots, career

222 Diana Taurasi

184 Maria Stepanova

171 Tangela Smith

Highest averaged blocked shots per game, career (Minimum 100 games)

1.61 Maria Stepanova (184/114)

0.97 Diana Taurasi (222/229)

0.74 Slobodanka Tuvic (78/106)

Most blocked shots, season

64 Maria Stepanova, 2001

62 Maria Stepanova, 1999

57 Tangela Smith, 2009

Highest averaged blocked shots per game, season (Minimum 20 games or 25 blocked shots)

Maria Stepanova, 2005 (38/15)

2.00 Maria Stepanova, 2001 (64/32)

1.94 Maria Stepanova, 1999 (62/32)

Most blocked shots, game

Plenette Pierson, at Los Angeles, June 8, 2005 6 Maria Stepanova, at Detroit, June 26, 1999

5 By many

TURNOVERS

Most turnovers, career

640 Diana Taurasi

425 Jennifer Gillom

371 **Penny Taylor**

Most turnovers, season

112 Diana Taurasi, 2005

110 Diana Taurasi, 2010

93 Cappie Pondexter, 2008

Most turnovers, game

Diana Taurasi, vs. New York, July 3, 2010

Kelly Miller, at Indiana, July 18, 2006 9

Diana Taurasi, at Sacramento, August 23, 2005 8 Candice Dupree, vs. Los Angeles, May 15, 2010

Diana Taurasi, vs. Minnesota, September 3, 2008 Penny Taylor, vs. Houston, August 5, 2005 Plenette Pierson, at Houston, June 4, 2005

Bridget Pettis, at Cleveland, June 28, 1997

RECORDS



OPPONENT TEAM HIGHS & LOWS

OPPONENT TEAM HIGHS

Most Points

at Minnesota, July 24, 2010 (2OT) 124 vs. Seattle, July 14, 2010 (3OT) 111 at Detroit, July 8, 2007

at Seattle, August 4, 2007

at Minnesota, July 24, 2010 (2OT) 124 at Indiana, August 13, 2010

at Houston (3 OT), August 10, 2006

Most Points, First Half

vs. Atlanta, May 28, 2010 65

at New York, August 14, 2010 61

at San Antonio, August 18, 2009

at Seattle, August 4, 2007

59 at Atlanta, July 30, 2009

at Indiana, September 14, 2008 vs. Houston, July 8, 2008

Most Points, Second Half

at Detroit, July 8, 2007

70 vs. Minnesota, September 3, 2008

Most Points, Quarter

Twice, most recently at Seattle, August 4, 2007 (first)

Most Field Goals Made

at Indiana, August 13, 2010 43

42 vs. Indiana, August 8, 2010

at Minnesota, July 24, 2010 (20T)

at Detroit, September 1, 2009 vs. Seattle, July 14, 2010 (3OT)

40 at Atlanta, July 30, 2009

Most Field Goals Attempted

vs. Seattle, July 14, 2010 (3OT) 100

96 vs. Atlanta, May 28, 2010

95 at Minnesota, July 24, 2010 (2OT)

Most Free Throws Made at Sacramento, July 12, 2008

Most Free Throws Attempted

at Sacramento, June 12, 1999

Most 3-Point Field Goals Made

vs. San Antonio, July 11, 2007 vs. Connecticut, July 6, 2007

Most 3-Point Field Goals Attempted

vs. Indiana, July 29, 2007 at Chicago, July 27, 2007

Most Rebounds

vs. Seattle, July 14, 2010 (3OT) 57 at Detroit, July 8, 2007

at Houston, August 10, 2006 (3 OT)

Most Offensive Rebounds

at Chicago, June 26, 2008 at Seattle, June 23, 2008

Most Defensive Rebounds

42 at Detroit, July 8, 2007

Most Assists

vs. New York, June 21, 2001

Most Steals

vs. New York, July 7, 1997

Most Blocked Shots

vs. Los Angeles, July 11, 2001

Most Turnovers

vs. Utah, August 17, 1997

Largest Margin of Victory

at Seattle, July 19, 2002

Highest Field Goal Percentage

vs. Detroit, July 26, 2001

OPPONENT TEAM LOWS

Fewest Points

at Miami, June 24, 2000

Fewest Points, First Half

vs. Charlotte, August 15, 1999

Fewest Points, Second Half

vs. Seattle, August 15, 2003

Fewest Points, Quarter

vs. Minnesota, August 8, 2006 (second)

Fewest Field Goals Made

at San Antonio, July 23, 2005 at Miami, June 24, 2000

Fewest Field Goals Attempted

at Minnesota, August 3, 2003

vs. Charlotte, June 11, 2004

Fewest Free Throws Made

Three times, most recently vs. Seattle, July 6, 2005

Fewest Free Throws Attempted

vs. Seattle, July 6, 2005

vs. Sacramento, July 20, 1998

Fewest Rebounds

at Houston, June 4, 2005

Fewest Offensive Rebounds

at Houston, July 27, 2006

Fewest Defensive Rebounds

at Houston, June 4, 2005

at Charlotte, July 1, 2004

Fewest Assists

vs. Houston, June 24, 1998

Fewest Steals

vs. Chicago, June 7, 2007

vs. Charlotte, May 11, 2004

Fewest Blocked Shots

16 times, most recently at San Antonio, August 3, 2010

Fewest Turnovers

at Connecticut, June 29, 2008

Lowest Field Goal Percentage

at Miami, June 24, 2000 .226



OPPONENT TOP NIGHTS

Points

- 38 Delisha Milton-Jones vs. Los Angeles, July 17, 2008
- Tina Thompson at Houston, August 10, 2006 (3OT)
- Seimone Augustus at Minnesota, July 24, 2010 (20T) Katie Smith vs. Minnesota, August 1, 2001
- Sylvia Fowles at Chicago, August 1, 2010 Lauren Jackson vs. Seattle, May 25, 2006

Field Goals Made

Tina Thompson at Los Angeles, August 17, 2010 Sylvia Fowles vs. Chicago, August 1, 2010 Seimone Augustus at Minnesota, July 24, 2010 (20T) Latasha Byears vs. Sacramento, July 20, 1998

Field Goals Attempted

- Angel McCoughtry vs. Atlanta, May 28, 2010 Mwadi Mabika at Los Angeles, July 15, 2003
- Katie Douglas vs. Indiana, August 8, 2009 Tina Thompson at Houston, August 10, 2006 (3OT)

Free Throws Made

- Tamika Catchings at Indiana, May 24, 2005
- Five times

Free Thows Attempted

19 Yolanda Griffiths at Sacramento, June 12, 1999

3-Point Field Goals Made

Lauren Jackson vs. Seattle, July 14, 2010 (3OT) Shannon Johnson vs. Detroit, June 22, 2007 Stacey Dales at Chicago, July 27, 2007 Shanna Crossley at San Antonio, August 2, 2007

3-Point Field Goals Attempted

13 Four times, most recently Nicole Powell vs. Sacramento, July 15, 2009

Offensive Rebounds

Chastity Melvin at Chicago, June 26, 2008 Tamika Williams vs. Minnesota, June 23, 2002

Defensive Rebounds

- Tina Charles at Connecticut, June 25, 2010
- Margo Dydek at Utah, July 26, 2002

Total Rebounds

- 23 Tina Charles at Connecticut, June 25, 2010
- 19 Janell Burse at Seattle, May 23, 2007
- 18 Yolanda Griffith at Sacramento, August 7, 1999 Yolanda Griffith at Sacramento, June 14, 2001

Assists

- 14 Ticha Penicheiro at Sacramento, May 30, 2003
- Shannon Johnson vs. Houston, July 8, 2008
- Suzie McConnell Serio at Cleveland, July 2, 1998

- Hamchetou Maiga-Ba, vs. Houston, June 24, 2007 Teresa Weatherspoon at New York, August 11, 1998 Ticha Penicheiro at Sacramento, August 6, 2002
- Seven Times, most recently Becky Hammon at New York, June 18, 2005

Blocked Shots

- Margo Dydek vs. Utah, August 8, 1998 Margo Dydek at Utah, August 13, 1999
- Lisa Leslie at Los Angeles, June 8, 2005 Margo Dydek vs. Utah, June 1, 2002 Lisa Leslie at Los Angeles, July 13, 1997 Shameka Christon vs. New York, July 16, 2006

- 55 Sheryl Swoopes at Houston, August 10, 2006 (3OT)
- 50 Sue Bird vs. Seattle, July 14, 2010 (3OT) Nikki Teasley at Los Angeles, July 15, 2003 (2OT

RECORDS



MERCURY YEAR-BY-YEAR LEADERS

GAMES F	PLAYED		FIELD G	OALS MADE	
1997	Several players	28	1997	Jennifer Gillom	163
1998	Several players		1998	Jennifer Gillom	
1999	Several players		1999	Jennifer Gillom	
2000	Several players		2000	Brandy Reed	
2001	Several players		2001	Jennifer Gillom	
2002	Several players		2002	Jennifer Gillom	
2003	Several players		2003	Anna DeForge	
2004	Several players		2004	Diana Taurasi	
2005	Ashley Robinson		2005	Diana Taurasi	
2006	Diana Taurasi/Kristen Rasmuss		2006	Diana Taurasi	
2007	Several Players		2007	Diana Taurasi	
2008	Five Players		2008	Diana Taurasi	
2009	Five Players		2009	Cappie Pondexter	
2010	Dupree/T. Smith/T. Johnson		2010	Candice Dupree	
20.0	Баргос у пошилу пошиот		2010	Canada Dapito	201
TOTAL P				OALS ATTEMPTED	
1997	Jennifer Gillom		1997	Jennifer Gillom	
1998	Jennifer Gillom		1998	Jennifer Gillom	
1999	Jennifer Gillom		1999	Jennifer Gillom	
2000	Brandy Reed		2000	Brandy Reed	
2001	Jennifer Gillom		2001	Jennifer Gillom	
2002	Jennifer Gillom		2002	Jennifer Gillom	
2003	Anna DeForge		2003	Tamicha Jackson	
2004	Diana Taurasi		2004	Diana Taurasi	
2005	Diana Taurasi		2005	Diana Taurasi	
2006	Diana Taurasi		2006	Diana Taurasi	
2007	Diana Taurasi		2007	Diana Taurasi	
2008	Diana Taurasi		2008	Diana Taurasi	
2009	Cappie Pondexter		2009	Cappie Pondexter	
2010	Diana Taurasi	702	2010	Diana Taurasi	497
SCORING	G AVERAGE		FIELD G	OAL PERCENTAGE (Min	imum 85 made)
	G AVERAGE Jennifer Gillom	15.7		OAL PERCENTAGE (Min	
1997	Jennifer Gillom		1997	Toni Foster	468 (94-201)
1997 1998	Jennifer Gillom Jennifer Gillom	20.8	1997 1998	Toni Foster Michelle Griffiths	468 (94-201) 505 (93-184)
1997 1998 1999	Jennifer Gillom Jennifer Gillom Jennifer Gillom	20.8 15.2	1997 1998 1999	Toni Foster Michelle Griffiths Maria Stepanova	468 (94-201) 505 (93-184) 485 (96-198)
1997 1998 1999 2000	Jennifer Gillom Jennifer Gillom Jennifer Gillom Brandy Reed	20.8 15.2 19.0	1997 1998 1999 2000	Toni Foster Michelle Griffiths Maria Stepanova Brandy Reed	468 (94-201) 505 (93-184) 485 (96-198) 507 (231-456)
1997 1998 1999 2000 2001	Jennifer Gillom Jennifer Gillom Jennifer Gillom Brandy Reed Jennifer Gillom	20.8 15.2 19.0 12.3	1997 1998 1999 2000 2001	Toni Foster Michelle Griffiths Maria Stepanova Brandy Reed Maria Stepanova	468 (94-201) 505 (93-184) 485 (96-198) 507 (231-456) 507 (143-282)
1997 1998 1999 2000 2001 2002	Jennifer Gillom Jennifer Gillom Jennifer Gillom Brandy Reed Jennifer Gillom Jennifer Gillom	20.8 15.2 19.0 12.3 15.3	1997 1998 1999 2000 2001 2002	Toni Foster	468 (94-201) 505 (93-184) 485 (96-198) 507 (231-456) 507 (143-282) 496 (120-242)
1997 1998 1999 2000 2001 2002 2003	Jennifer Gillom Jennifer Gillom Jennifer Gillom Brandy Reed Jennifer Gillom Jennifer Gillom Jennifer Gillom Anna DeForge	20.8 15.2 19.0 12.3 15.3	1997 1998 1999 2000 2001 2002 2003	Toni Foster	468 (94-201) 505 (93-184) 485 (96-198) 507 (231-456) 507 (143-282) 496 (120-242) 412 (147-357)
1997 1998 1999 2000 2001 2002	Jennifer Gillom Jennifer Gillom Jennifer Gillom Brandy Reed Jennifer Gillom Jennifer Gillom Jennifer Gillom Anna DeForge. Diana Taurasi	20.8 15.2 19.0 12.3 15.3 11.9	1997 1998 1999 2000 2001 2002	Toni Foster Michelle Griffiths Maria Stepanova Brandy Reed Maria Stepanova Lisa Harrison Anna DeForge Penny Taylor	
1997 1998 1999 2000 2001 2002 2003 2004 2005	Jennifer Gillom Jennifer Gillom Jennifer Gillom Brandy Reed Jennifer Gillom Jennifer Gillom Jennifer Gillom Anna DeForge Diana Taurasi Diana Taurasi	20.8 15.2 19.0 12.3 15.3 11.9 17.0	1997 1998 1999 2000 2001 2002 2003 2004 2005	Toni Foster	
1997 1998 1999 2000 2001 2002 2003 2004 2005 2006	Jennifer Gillom Jennifer Gillom Jennifer Gillom Brandy Reed Jennifer Gillom	20.815.219.012.315.311.917.016.0	1997 1998 1999 2000 2001 2002 2003 2004 2005 2006	Toni Foster	
1997 1998 1999 2000 2001 2002 2003 2004 2005	Jennifer Gillom Jennifer Gillom Jennifer Gillom Brandy Reed Jennifer Gillom Jennifer Gillom Jennifer Gillom Jennifar Gillom Je	20.815.219.012.315.311.917.016.025.3	1997 1998 1999 2000 2001 2002 2003 2004 2005 2006 2007	Toni Foster. Michelle Griffiths Maria Stepanova Brandy Reed Maria Stepanova Lisa Harrison Anna DeForge. Penny Taylor Kamila Vodichkova Diana Taurasi Penny Taylor	
1997 1998 1999 2000 2001 2002 2003 2004 2005 2006 2007 2008	Jennifer Gillom Jennifer Gillom Jennifer Gillom Brandy Reed Jennifer Gillom Je	20.815.219.012.315.311.917.016.025.319.2	1997 1998 1999 2000 2001 2002 2003 2004 2005 2006 2007 2008	Toni Foster. Michelle Griffiths Maria Stepanova Brandy Reed Maria Stepanova Lisa Harrison Anna DeForge. Penny Taylor Kamila Vodichkova Diana Taurasi Penny Taylor Le'Coe Willingham	
1997 1998 1999 2000 2001 2002 2003 2004 2005 2006 2007	Jennifer Gillom Jennifer Gillom Jennifer Gillom Brandy Reed Jennifer Gillom Jennifer Gillom Jennifer Gillom Jennifar Gillom Je	20.815.219.012.315.311.917.016.025.319.224.1	1997 1998 1999 2000 2001 2002 2003 2004 2005 2006 2007	Toni Foster. Michelle Griffiths Maria Stepanova Brandy Reed Maria Stepanova Lisa Harrison Anna DeForge. Penny Taylor Kamila Vodichkova Diana Taurasi Penny Taylor	
1997 1998 1999 2000 2001 2002 2003 2004 2005 2006 2007 2008 2009 2010	Jennifer Gillom Jennifer Gillom Jennifer Gillom Brandy Reed Jennifer Gillom Jennifer Gillom Jennifer Gillom Jennifer Gillom Anna DeForge Diana Taurasi	20.815.219.012.315.311.917.016.025.319.224.1	1997 1998 1999 2000 2001 2002 2003 2004 2005 2006 2007 2008 2009 2010	Toni Foster. Michelle Griffiths Maria Stepanova Brandy Reed Maria Stepanova Lisa Harrison Anna DeForge. Penny Taylor Kamila Vodichkova Diana Taurasi Penny Taylor Le'Coe Willingham Le'Coe Willingham Candice Dupree	
1997 1998 1999 2000 2001 2002 2003 2004 2005 2006 2007 2008 2009 2010	Jennifer Gillom Jennifer Gillom Jennifer Gillom Jennifer Gillom Brandy Reed Jennifer Gillom Jennifer Gillom Jennifer Gillom Anna DeForge Diana Taurasi	20.815.219.012.315.311.917.016.025.319.224.120.422.6	1997 1998 1999 2000 2001 2002 2003 2004 2005 2006 2007 2008 2009 2010	Toni Foster Michelle Griffiths Maria Stepanova Brandy Reed Maria Stepanova Lisa Harrison Anna DeForge. Penny Taylor Kamila Vodichkova Diana Taurasi Penny Taylor Le'Coe Willingham Le'Coe Willingham Candice Dupree. ROWS MADE	
1997 1998 1999 2000 2001 2002 2003 2004 2005 2006 2007 2008 2009 2010	Jennifer Gillom Jennifer Gillom Jennifer Gillom Jennifer Gillom Brandy Reed Jennifer Gillom Jennifer Gillom Anna DeForge Diana Taurasi	20.815.219.012.315.311.917.016.025.319.224.120.422.6	1997 1998 1999 2000 2001 2002 2003 2004 2005 2006 2007 2008 2009 2010 FREE TH	Toni Foster. Michelle Griffiths Maria Stepanova Brandy Reed Maria Stepanova Lisa Harrison Anna DeForge. Penny Taylor Kamila Vodichkova Diana Taurasi Penny Taylor Le'Coe Willingham Le'Coe Willingham Candice Dupree ROWS MADE Bridget Pettis	
1997 1998 1999 2000 2001 2002 2003 2004 2005 2006 2007 2008 2009 2010 MINUTES 1997 1998	Jennifer Gillom Jennifer Gillom Jennifer Gillom Jennifer Gillom Brandy Reed Jennifer Gillom Jennifer Gillom Jennifer Gillom Jennifer Gillom Jennifer Gillom Anna DeForge Diana Taurasi	20.815.219.012.315.311.917.016.025.319.224.120.422.6	1997 1998 1999 2000 2001 2002 2003 2004 2005 2006 2007 2008 2009 2010 FREE TH 1997 1998	Toni Foster. Michelle Griffiths Maria Stepanova Brandy Reed Maria Stepanova Lisa Harrison Anna DeForge. Penny Taylor Kamila Vodichkova Diana Taurasi Penny Taylor Le'Coe Willingham Le'Coe Willingham Candice Dupree IROWS MADE Bridget Pettis Jennifer Gillom	
1997 1998 1999 2000 2001 2002 2003 2004 2005 2006 2007 2008 2009 2010 MINUTE: 1998 1999	Jennifer Gillom Jennifer Gillom Jennifer Gillom Jennifer Gillom Brandy Reed Jennifer Gillom Jennifer Gillom Jennifer Gillom Anna DeForge Diana Taurasi Diane Taurasi		1997 1998 2000 2001 2002 2003 2004 2005 2006 2007 2008 2009 2010 FREE TH 1997 1998	Toni Foster. Michelle Griffiths Maria Stepanova Brandy Reed Maria Stepanova Lisa Harrison Anna DeForge. Penny Taylor Kamila Vodichkova Diana Taurasi Penny Taylor Le'Coe Willingham Le'Coe Willingham Candice Dupree ROWS MADE Bridget Pettis Jennifer Gillom Jennifer Gillom	
1997 1998 1999 2000 2001 2002 2003 2004 2005 2006 2007 2008 2009 2010 MINUTES 1997 1998 1999 2000	Jennifer Gillom Jennifer Gillom Jennifer Gillom Jennifer Gillom Brandy Reed Jennifer Gillom Jennifer Gillom Jennifer Gillom Anna DeForge Diana Taurasi		1997 1998 1999 2000 2001 2002 2003 2004 2005 2006 2007 2008 2009 2010 FREE TH 1997 1998 1999 2000	Toni Foster Michelle Griffiths Maria Stepanova Brandy Reed Maria Stepanova Lisa Harrison Anna DeForge Penny Taylor Kamila Vodichkova Diana Taurasi Penny Taylor Le'Coe Willingham Le'Coe Willingham Le'Coe Willingham Le'Goe Willingham ROWS MADE Bridget Pettis Jennifer Gillom Jennifer Gillom Brandy Reed	
1997 1998 1999 2000 2001 2002 2003 2004 2005 2006 2007 2008 2009 2010 MINUTE: 1997 1998 1998 1999 2000 2001	Jennifer Gillom Jennifer Gillom Jennifer Gillom Jennifer Gillom Brandy Reed Jennifer Gillom Jennifer Gillom Jennifer Gillom Anna DeForge Diana Taurasi Jenifer Gillom Jennifer Gillom Brandy Reed Lisa Harrison	20.815.219.012.315.317.016.025.319.224.120.422.6966962	1997 1998 1999 2000 2001 2002 2003 2004 2005 2006 2007 2008 2009 2010 FREE TH 1997 1998 1999 2000 2000	Toni Foster. Michelle Griffiths Maria Stepanova Brandy Reed Maria Stepanova Lisa Harrison Anna DeForge. Penny Taylor Kamila Vodichkova Diana Taurasi Penny Taylor Le'Coe Willingham Le'Coe Willingham Candice Dupree ROWS MADE Bridget Pettis Jennifer Gillom Jennifer Gillom Brandy Reed Jennifer Gillom	
1997 1998 1999 2000 2001 2002 2003 2004 2005 2006 2007 2008 2009 2010 MINUTE: 1998 1999 2000 2001 2001	Jennifer Gillom Jennifer Gillom Jennifer Gillom Jennifer Gillom Brandy Reed Jennifer Gillom Jennifer Gillom Jennifer Gillom Jennifer Gillom Anna DeForge Diana Taurasi Jennifer Gillom Jennifer Gillom Jennifer Gillom Brandy Reed. Lisa Harrison Lisa Harrison	20.815.219.012.315.311.917016.025.319.224.120.422.69669621,0951,095915	1997 1998 2000 2001 2002 2003 2004 2005 2006 2007 2008 2009 2010 FREE TH 1997 1998 1999 2000 2001 2001	Toni Foster. Michelle Griffiths Maria Stepanova Brandy Reed Maria Stepanova Lisa Harrison Anna DeForge. Penny Taylor Kamila Vodichkova. Diana Taurasi Penny Taylor Le'Coe Willingham Le'Coe Willingham Candice Dupree ROWS MADE Bridget Pettis Jennifer Gillom Brandy Reed Jennifer Gillom Jennifer Gillom Jennifer Gillom Jennifer Gillom Jennifer Gillom	
1997 1998 1999 2000 2001 2002 2003 2004 2005 2007 2008 2009 2010 MINUTES 1997 1998 1999 2000 2001 2002 2003	Jennifer Gillom Jennifer Gillom Jennifer Gillom Jennifer Gillom Brandy Reed Jennifer Gillom Jennifer Gillom Jennifer Gillom Jennifer Gillom Anna DeForge Diana Taurasi Lisa Taurasi Jennifer Gillom		1997 1998 1999 2000 2001 2002 2003 2004 2005 2006 2007 2008 2009 2010 FREE TH 1997 1998 1999 2000 2001 2002 2003	Toni Foster. Michelle Griffiths Maria Stepanova Brandy Reed Maria Stepanova Lisa Harrison Anna DeForge. Penny Taylor Kamila Vodichkova Diana Taurasi Penny Taylor Le'Coe Willingham Le'Coe Willingham Candice Dupree ROWS MADE Bridget Pettis Jennifer Gillom Jennifer Gillom Brandy Reed Jennifer Gillom Plenette Pierson.	
1997 1998 1999 2000 2001 2002 2003 2004 2005 2006 2007 2008 2009 2010 MINUTE: 1997 1998 1999 2000 2001 2002 2003 2004 2009 2010	Jennifer Gillom Jennifer Gillom Jennifer Gillom Jennifer Gillom Brandy Reed Jennifer Gillom Jennifer Gillom Jennifer Gillom Jennifer Gillom Anna DeForge. Diana Taurasi Jennifer Gillom Jennifer Gillom Brandy Reed. Lisa Harrison Lisa Harrison Anna DeForge. Anna DeForge.		1997 1998 1999 2000 2001 2002 2003 2004 2005 2006 2007 2008 2009 2010 FREE TH 1997 1998 1999 2000 2001 2001 2002 2003 2004 2004 2009 2010	Toni Foster Michelle Griffiths Maria Stepanova Brandy Reed Maria Stepanova Lisa Harrison Anna DeForge Penny Taylor Kamila Vodichkova Diana Taurasi Penny Taylor Le'Coe Willingham Le'Coe W	
1997 1998 1999 2000 2001 2002 2003 2004 2005 2006 2007 2008 2009 2010 MINUTE: 1997 1998 1997 1998 1990 2001 2002 2003 2004 2005	Jennifer Gillom Jennifer Gillom Jennifer Gillom Jennifer Gillom Brandy Reed Jennifer Gillom Jennifer Gillom Jennifer Gillom Anna DeForge Diana Taurasi Jennifer Gillom Jennifer Gillom Brandy Reed Lisa Harrison Lisa Harrison Anna DeForge Anna DeForge Anna DeForge		1997 1998 1999 2000 2001 2002 2003 2004 2005 2006 2007 2008 2009 2010 FREE TH 1997 1998 1999 2000 2001 2002 2003 2004 2005	Toni Foster. Michelle Griffiths Maria Stepanova Brandy Reed Maria Stepanova Lisa Harrison Anna DeForge. Penny Taylor Kamila Vodichkova Diana Taurasi Penny Taylor Le'Coe Willingham Le'Coe Willingham Candice Dupree ROWS MADE Bridget Pettis Jennifer Gillom Brandy Reed Jennifer Gillom	
1997 1998 1999 2000 2001 2002 2003 2004 2005 2006 2007 2008 2009 2010 MINUTE: 1998 1999 2000 2001 2002 2003 2004 2005 2006 2010 2010 2010 2010 2010 2010 2010	Jennifer Gillom Jennifer Gillom Jennifer Gillom Jennifer Gillom Brandy Reed Jennifer Gillom Jennifer Gillom Jennifer Gillom Jennifer Gillom Anna DeForge Diana Taurasi Lisa Harrison Jennifer Gillom Jennifer Gill		1997 1998 2000 2001 2002 2003 2004 2005 2006 2007 2008 2009 2010 FREE TH 1997 1999 2000 2001 2002 2003 2004 2005 2006 2007 2008 2009 2010 2010 2010 2010 2010 2010 2010	Toni Foster. Michelle Griffiths Maria Stepanova Brandy Reed Maria Stepanova Lisa Harrison Anna DeForge. Penny Taylor Kamila Vodichkova. Diana Taurasi Penny Taylor Le'Coe Willingham Le'Coe Willingham Candice Dupree ROWS MADE Bridget Pettis Jennifer Gillom	
1997 1998 1999 2000 2001 2002 2003 2004 2005 2006 2007 2008 2009 2010 MINUTES 1998 1999 2000 2001 2002 2003 2004 2005 2006 2007	Jennifer Gillom Jennifer Gillom Jennifer Gillom Jennifer Gillom Brandy Reed Jennifer Gillom Je		1997 1998 1999 2000 2001 2002 2003 2004 2005 2006 2007 2008 2009 2010 FREE TH 1997 1998 2000 2001 2002 2003 2004 2005 2006 2007	Toni Foster. Michelle Griffiths Maria Stepanova Brandy Reed Maria Stepanova Lisa Harrison Anna DeForge. Penny Taylor Kamila Vodichkova Diana Taurasi Penny Taylor Le'Coe Willingham Le'Coe Willingham Candice Dupree ROWS MADE Bridget Pettis Jennifer Gillom Jennifer Gillom Jennifer Gillom Jennifer Gillom Jennifer Gillom Plenette Pierson Diana Taurasi Diana Taurasi Diana Taurasi Penny Taylor	
1997 1998 1999 2000 2001 2002 2003 2004 2005 2006 2007 2008 2009 2010 MINUTE: 1997 1998 1999 2000 2001 2002 2003 2004 2005 2006 2007 2008 2009 2010	Jennifer Gillom Jennifer Gillom Jennifer Gillom Jennifer Gillom Brandy Reed Jennifer Gillom Jennifer Gillom Jennifer Gillom Jennifer Gillom Anna DeForge. Diana Taurasi Dennifer Gillom Jennifer Gillom Brandy Reed. Lisa Harrison Lisa Harrison Anna DeForge. Anna DeForge. Anna DeForge. Diana Taurasi Tangela Smith. Diana Taurasi		1997 1998 1999 2000 2001 2002 2003 2004 2005 2006 2007 2008 2009 2010 FREE TH 1997 1998 1999 2000 2001 2002 2003 2004 2005 2006 2007 2008	Toni Foster Michelle Griffiths Maria Stepanova Brandy Reed Maria Stepanova Lisa Harrison Anna DeForge Penny Taylor Kamila Vodichkova Diana Taurasi Penny Taylor Le'Coe Willingham Le'Coe W	
1997 1998 1999 2000 2001 2002 2003 2004 2005 2006 2007 2008 2009 2010 MINUTES 1998 1999 2000 2001 2002 2003 2004 2005 2006 2007	Jennifer Gillom Jennifer Gillom Jennifer Gillom Jennifer Gillom Brandy Reed Jennifer Gillom Je		1997 1998 1999 2000 2001 2002 2003 2004 2005 2006 2007 2008 2009 2010 FREE TH 1997 1998 2000 2001 2002 2003 2004 2005 2006 2007	Toni Foster. Michelle Griffiths Maria Stepanova Brandy Reed Maria Stepanova Lisa Harrison Anna DeForge. Penny Taylor Kamila Vodichkova Diana Taurasi Penny Taylor Le'Coe Willingham Le'Coe Willingham Candice Dupree ROWS MADE Bridget Pettis Jennifer Gillom Jennifer Gillom Jennifer Gillom Jennifer Gillom Jennifer Gillom Plenette Pierson Diana Taurasi Diana Taurasi Diana Taurasi Penny Taylor	



MERCURY YEAR-BY-YEAR LEADERS

FRFF	THROWS ATTEMPTED		3.DT FI	ELD GOAL PERCENTAGE (M	inimum 20 made)
1997	Jennifer Gillom	121	1997	Michele Timms	
1998	Jennifer Gillom		1998	Jennifer Gillom	
1999	Jennifer Gillom		1999	Edna Campbell	
2000	Brandy Reed		2000	Tonya Edwards	
2000	Jennifer Gillom		2001	Jennifer Gillom	
2001	Jennifer Gillom		2002	Jennifer Gillom	
2002	Plenette Pierson		2002	Anna DeForge	
2003	Diana Taurasi		2003	Penny Taylor	
2004	Diana Taurasi		2005	Penny Taylor	
2005	Diana Taurasi		2005	Diana Taurasi	
2006			2007	Kelly Miller	
2007	Penny Taylor Diana Taurasi		2007	Kelly Miller	
2006			2008	Tangela Smith	
	Diana Taurasi Diana Taurasi				
2010	Didna laurasi	Z1/	2010	Penny Taylor	442 (40-104)
	THROW PERCENTAGE (N		REBOU		
1997	Bridget Pettis		1997	Toni Foster	
1998	Bridget Pettis		1998	Jennifer Gillom	
1999	Marlies Askamp		1999	Marlies Askamp	
2000	Brandy Reed		2000	Brandy Reed	
2001	Lisa Harrison	864 (51-59)	2001	Maria Stepanova	
2002	Lisa Harrison		2002	Adrian Williams	
2003	Edwina Brown		2003	Adrian Williams	
2004	Anna DeForge		2004	Penny Taylor	
2005	Penny Taylor	864 (102-118)	2005	Kamila Vodichkova	
2006	Penny Taylor	864 (57-66)	2006	Diana Taurasi	208
2007	Penny Taylor	884 (175-198)	2007	Tangela Smith	220
2008	Diana Taurasi	870 (215-247)	2008	Le'Coe Willingham	202
2009	Penny Taylor	896 (43-48)	2009	DeWanna Bonner	196
2010	Candice Dupree	936 (73-78)	2010	Candice Dupree	257
THRE	E-POINTERS MADE		REBOU	ND AVERAGE	
		49	REBOU 1997		6.1
THRE 1997 1998	E-POINTERS MADE Michele Timms Bridget Pettis			ND AVERAGE Toni Foster Jennifer Gillom	
1997	Michele Timms Bridget Pettis	35	1997	Toni Foster	7.3
1997 1998	Michele Timms	35 38	1997 1998	Toni Foster Jennifer Gillom Jennifer Gillom	7.3 5.8
1997 1998 1999	Michele Timms Bridget Pettis Edna Campbell	35 38 35	1997 1998 1999	Toni Foster Jennifer Gillom	7.3 5.8 5.8
1997 1998 1999 2000	Michele Timms Bridget Pettis Edna Campbell Tonya Edwards		1997 1998 1999 2000	Toni Foster Jennifer Gillom Jennifer Gillom Brandy Reed	5.8 5.8 5.8
1997 1998 1999 2000 2001 2002	Michele Timms Bridget Pettis Edna Campbell Tonya Edwards Jennifer Gillom Jennifer Gillom		1997 1998 1999 2000 2001	Toni Foster	
1997 1998 1999 2000 2001	Michele Timms		1997 1998 1999 2000 2001 2002	Toni Foster	
1997 1998 1999 2000 2001 2002 2003	Michele Timms Bridget Pettis Edna Campbell Tonya Edwards Jennifer Gillom Jennifer Gillom		1997 1998 1999 2000 2001 2002 2003	Toni Foster	
1997 1998 1999 2000 2001 2002 2003 2004	Michele Timms		1997 1998 1999 2000 2001 2002 2003 2004	Toni Foster	
1997 1998 1999 2000 2001 2002 2003 2004 2005	Michele Timms		1997 1998 1999 2000 2001 2002 2003 2004 2005	Toni Foster Jennifer Gillom Jennifer Gillom Brandy Reed Maria Stepanova Adrian Williams Adrian Williams Penny Taylor Kamila Vodichkova	
1997 1998 1999 2000 2001 2002 2003 2004 2005 2006	Michele Timms		1997 1998 1999 2000 2001 2002 2003 2004 2005 2006	Toni Foster Jennifer Gillom Jennifer Gillom Brandy Reed Maria Stepanova Adrian Williams Penny Taylor. Kamila Vodichkova Kamila Vodichkova	
1997 1998 1999 2000 2001 2002 2003 2004 2005 2006 2007	Michele Timms		1997 1998 1999 2000 2001 2002 2003 2004 2005 2006 2007	Toni Foster. Jennifer Gillom. Jennifer Gillom. Brandy Reed. Maria Stepanova. Adrian Williams. Adrian Williams. Penny Taylor. Kamila Vodichkova Kamila Vodichkova Tangela Smith.	7.3 5.8 5.8 6.3 6.9 7.4 4.8 7.0 6.7 6.5 7.0
1997 1998 1999 2000 2001 2002 2003 2004 2005 2006 2007 2008	Michele Timms		1997 1998 1999 2000 2001 2002 2003 2004 2005 2006 2007 2008	Toni Foster. Jennifer Gillom. Jennifer Gillom. Brandy Reed. Maria Stepanova. Adrian Williams. Adrian Williams. Penny Taylor. Kamila Vodichkova Kamila Vodichkova Tangela Smith.	
1997 1998 1999 2000 2001 2002 2003 2004 2005 2006 2007 2008 2009 2010	Michele Timms		1997 1998 1999 2000 2001 2002 2003 2004 2005 2006 2007 2008 2009 2010	Toni Foster Jennifer Gillom. Jennifer Gillom. Brandy Reed Maria Stepanova Adrian Williams. Adrian Williams. Penny Taylor Kamila Vodichkova Kamila Vodichkova Tangela Smith Tangela Smith DeWanna Bonner Candice Dupree	
1997 1998 1999 2000 2001 2002 2003 2004 2005 2006 2007 2008 2009 2010	Michele Timms		1997 1998 1999 2000 2001 2002 2003 2004 2005 2006 2007 2008 2009 2010	Toni Foster Jennifer Gillom Jennifer Gillom Brandy Reed Maria Stepanova Adrian Williams Adrian Williams Penny Taylor Kamila Vodichkova Kamila Vodichkova Tangela Smith Tangela Smith DeWanna Bonner Candice Dupree	7.3 5.8 5.8 6.3 6.9 7.4 4.8 7.0 6.7 6.5 7.0 5.8 7.6
1997 1998 1999 2000 2001 2002 2003 2004 2005 2006 2007 2008 2009 2010 THRE 1997	Michele Timms		1997 1998 1999 2000 2001 2002 2003 2004 2005 2006 2007 2008 2009 2010	Toni Foster Jennifer Gillom Jennifer Gillom Brandy Reed Maria Stepanova Adrian Williams Adrian Williams Penny Taylor Kamila Vodichkova Kamila Vodichkova Tangela Smith Tangela Smith DeWanna Bonner Candice Dupree Michele Timms	
1997 1998 1999 2000 2001 2002 2003 2004 2005 2006 2007 2008 2009 2010 THRE 1997 1998	Michele Timms		1997 1998 1999 2000 2001 2002 2003 2004 2005 2006 2007 2008 2009 2010	Toni Foster Jennifer Gillom Jennifer Gillom Brandy Reed Maria Stepanova Adrian Williams Penny Taylor Kamila Vodichkova Kamila Vodichkova Tangela Smith Tangela Smith DeWanna Bonner Candice Dupree	
1997 1998 1999 2000 2001 2002 2003 2004 2005 2006 2007 2008 2009 2010 THRE 1997 1998 1999	Michele Timms	35 38 38 35 24 36 61 70 56 121 95 89 79 80 142 123	1997 1998 1999 2000 2001 2002 2003 2004 2005 2006 2007 2008 2009 2010 ASSIST 1997 1998 1999	Toni Foster Jennifer Gillom Jennifer Gillom Brandy Reed Maria Stepanova Adrian Williams Adrian Williams Penny Taylor Kamila Vodichkova Kamila Vodichkova Tangela Smith Tangela Smith DeWanna Bonner Candice Dupree Michele Timms Michele Timms	7.3 5.8 5.8 5.8 6.3 6.9 7.4 4.8 7.0 6.7 6.5 7.0 5.8 7.6 137
1997 1998 1999 2000 2001 2002 2003 2004 2005 2006 2007 2009 2010 THRE 1997 1998 1999 2000	Michele Timms		1997 1998 1999 2000 2001 2002 2003 2004 2005 2006 2007 2008 2009 2010 ASSIST 1997 1998 1999 2000	Toni Foster Jennifer Gillom Jennifer Gillom Brandy Reed Maria Stepanova Adrian Williams Adrian Williams Penny Taylor Kamila Vodichkova Kamila Vodichkova Tangela Smith Tangela Smith DeWanna Bonner Candice Dupree Michele Timms Michele Timms Michele Timms Brandy Reed	7.3 5.8 5.8 6.3 6.9 7.4 4.8 7.0 6.7 6.5 7.0 5.8 7.6 137 158 151 86
1997 1998 1999 2000 2001 2002 2003 2004 2005 2006 2007 2008 2010 THRE 1997 1998 1999 2000 2001	Michele Timms		1997 1998 1999 2000 2001 2002 2003 2004 2005 2006 2007 2008 2009 2010 ASSIST 1997 1998 1999 2000 2001	Toni Foster Jennifer Gillom Jennifer Gillom Brandy Reed Maria Stepanova Adrian Williams Adrian Williams Penny Taylor Kamila Vodichkova Tangela Smith Tangela Smith DeWanna Bonner Candice Dupree S Michele Timms Michele Timms Michele Timms Brandy Reed Kristen Veal	
1997 1998 1999 2000 2001 2002 2003 2004 2005 2006 2007 2008 2009 2010 THRE 1997 1998 1999 2000 2001 2001	Michele Timms		1997 1998 1999 2000 2001 2002 2003 2004 2005 2006 2007 2008 2009 2010 ASSIST 1997 1998 1999 2000 2001 2002	Toni Foster Jennifer Gillom Jennifer Gillom Brandy Reed Maria Stepanova Adrian Williams Adrian Williams Penny Taylor Kamila Vodichkova Kamila Vodichkova Tangela Smith Tangela Smith DeWanna Bonner Candice Dupree S Michele Timms Michele Timms Brandy Reed Kristen Veal Gordana Grubin	7.3 5.8 5.8 6.3 6.9 7.4 4.8 7.0 6.7 6.5 7.0 5.8 7.6 137 158 151 86 125
1997 1998 1999 2000 2001 2002 2002 2005 2006 2007 2008 2010 THRE 1997 1998 1999 2000 2001 2002 2001 2002	Michele Timms	35 38 38 38 35 24 36 61 70 56 121 95 89 79 80 142 123 101 114 70 93	1997 1998 1999 2000 2001 2002 2003 2004 2005 2006 2007 2008 2009 2010 ASSIST 1997 1998 1999 2000 2001 2002 2003	Toni Foster Jennifer Gillom Jennifer Gillom Brandy Reed Maria Stepanova Adrian Williams Adrian Williams Penny Taylor Kamila Vodichkova Kamila Vodichkova Tangela Smith Tangela Smith DeWanna Bonner Candice Dupree S Michele Timms Michele Timms Brandy Reed Kristen Veal Gordana Grubin Tamicha Jackson	7.3 5.8 5.8 6.3 6.9 7.4 4.8 7.0 6.7 6.5 7.0 5.8 7.6 137 158 151 86 125 104
1997 1998 1999 2000 2001 2002 2002 2005 2006 2007 2008 2010 THRE 1997 1998 1999 2000 2001 2001 2002 2003 2004	Michele Timms	35 38 38 38 35 24 36 61 70 56 121 95 89 79 80 142 123 101 114 70 93 148 188	1997 1998 1999 2000 2001 2002 2003 2004 2005 2006 2007 2008 2009 2010 ASSIST: 1997 1998 1999 2000 2001 2002 2003 2004	Toni Foster Jennifer Gillom Jennifer Gillom Brandy Reed Maria Stepanova Adrian Williams Adrian Williams Penny Taylor Kamila Vodichkova Kamila Vodichkova Tangela Smith Tangela Smith DeWanna Bonner Candice Dupree Michele Timms Michele Timms Michele Timms Michele Timms Brandy Reed Kristen Veal Gordana Grubin Tamicha Jackson Diana Taurasi	7.3 5.8 5.8 6.3 6.9 7.4 4.8 7.0 6.7 6.5 7.0 5.8 7.6 137 158 151 86 125 104 146
1997 1998 1999 2000 2001 2002 2003 2004 2005 2006 2007 2008 2009 2010 THRE 1999 2000 2001 2002 2003 2004 2005 2006 2009 2010	Michele Timms	35 38 38 35 38 35 24 36 61 70 56 121 95 89 79 80 142 123 101 114 70 93 148 188	1997 1998 1999 2000 2001 2002 2003 2004 2005 2006 2007 2008 2009 2010 ASSIST: 1997 1998 1999 2000 2001 2002 2003 2004 2005	Toni Foster Jennifer Gillom Jennifer Gillom Brandy Reed Maria Stepanova Adrian Williams Adrian Williams Penny Taylor Kamila Vodichkova Tangela Smith Tangela Smith DeWanna Bonner Candice Dupree S Michele Timms Michele Timms Michele Timms Michele Timms Brandy Reed Kristen Veal Gordana Grubin Tamicha Jackson Diana Taurasi Diana Taurasi	
1997 1998 1999 2000 2001 2002 2003 2004 2005 2006 2007 2008 2010 THRE 1997 1998 1999 2000 2001 2002 2003 2004 2005 2006 2007	Michele Timms	35 38 38 38 35 24 36 61 70 56 121 95 89 79 80 142 123 101 114 70 93 148 188 188 179	1997 1998 1999 2000 2001 2002 2003 2004 2005 2006 2007 2008 2009 2010 ASSIST: 1997 1998 1999 2000 2001 2002 2003 2004 2005 2006	Toni Foster Jennifer Gillom Jennifer Gillom Brandy Reed Maria Stepanova Adrian Williams Adrian Williams Penny Taylor Kamila Vodichkova Kamila Vodichkova Tangela Smith DeWanna Bonner Candice Dupree S Michele Timms Michele Timms Brandy Reed Kristen Veal Gordana Grubin Tamicha Jackson Diana Taurasi Diana Taurasi Diana Taurasi	7.3 5.8 5.8 5.8 6.3 6.9 7.4 4.8 7.0 6.7 6.5 7.0 5.8 7.6 137 158 151 86 125 104 146 132 150 139
1997 1998 1999 2000 2001 2002 2003 2004 2005 2006 2007 2010 THRE 1997 1998 1999 2000 2001 2002 2003 2004 2005 2006 2007 2000 2000 2000 2000 2000 2000	Michele Timms	35 38 38 38 35 24 36 61 70 56 121 95 89 79 80 142 123 100 114 70 93 148 188 188 179 305	1997 1998 1999 2000 2001 2002 2003 2004 2005 2006 2007 2008 2009 2010 ASSIST: 1997 1998 1999 2000 2001 2002 2003 2004 2005 2006 2007	Toni Foster Jennifer Gillom Jennifer Gillom Brandy Reed Maria Stepanova Adrian Williams Adrian Williams Penny Taylor Kamila Vodichkova Kamila Vodichkova Tangela Smith DeWanna Bonner Candice Dupree S Michele Timms Michele Timms Brandy Reed Kristen Veal Gordana Grubin Tamicha Jackson Diana Taurasi Diana Taurasi Diana Taurasi Diana Taurasi Strillom Strillom Jennifer Gillom Jennifer	7.3 5.8 5.8 6.3 6.9 7.4 4.8 7.0 6.7 6.5 7.0 5.8 5.8 151 86 125 104 146 132 150 139
1997 1998 1999 2000 2001 2002 2003 2004 2005 2006 2007 2010 THRE 1999 2000 2001 2002 2003 2004 2005 2006 2007 2008	Michele Timms	35 38 38 38 35 24 36 61 70 56 121 95 89 79 80 142 123 101 114 70 93 148 188 188 179 305 259	1997 1998 1999 2000 2001 2002 2003 2004 2005 2006 2007 2008 2009 2010 ASSIST: 1997 1998 1999 2000 2001 2002 2003 2004 2005 2006 2007 2008	Toni Foster Jennifer Gillom Jennifer Gillom Brandy Reed Maria Stepanova Adrian Williams Adrian Williams Penny Taylor Kamila Vodichkova Tangela Smith Tangela Smith DeWanna Bonner Candice Dupree S Michele Timms Mi	
1997 1998 1999 2000 2001 2002 2003 2004 2005 2006 2007 2010 THRE 1997 1998 1999 2000 2001 2002 2003 2004 2005 2006 2007 2000 2000 2000 2000 2000 2000	Michele Timms	35 38 38 38 35 38 36 61 61 70 56 121 95 89 79 80 142 123 101 114 70 93 148 188 188 179 305 259 247	1997 1998 1999 2000 2001 2002 2003 2004 2005 2006 2007 2008 2009 2010 ASSIST: 1997 1998 1999 2000 2001 2002 2003 2004 2005 2006 2007	Toni Foster Jennifer Gillom Jennifer Gillom Brandy Reed Maria Stepanova Adrian Williams Adrian Williams Penny Taylor Kamila Vodichkova Kamila Vodichkova Tangela Smith DeWanna Bonner Candice Dupree S Michele Timms Michele Timms Brandy Reed Kristen Veal Gordana Grubin Tamicha Jackson Diana Taurasi Diana Taurasi Diana Taurasi Diana Taurasi Strillom Strillom Jennifer Gillom Jennifer	

RECORDS



MERCURY YEAR-BY-YEAR LEADERS

ASSISTS	AVERAGE		STEALS	AVERAGE (Minimum 5 Games)	
1997	Michele Timms	5.1	1997	Michele Timms	
1998	Michele Timms	5.3	1998	Jennifer Gillom	1.67
1999	Michele Timms	5.0	1999	Michele Timms	1.43
2000	Michelle Cleary	3.2	2000	Brandy Reed	2.06
2001	Kristen Veal	4.3	2001	Maria Stepanova	1.34
2002	Gordana Grubin	3.3	2002	Adrian Williams	1.50
2003	Tamicha Jackson	4.3	2003	Adrian Williams	1.68
2004	Diana Taurasi	3.9	2004	Penny Taylor	1.58
2005	Diana Taurasi		2005	Penny Taylor	
2006	Diana Taurasi		2006	Penny Taylor	
2007	Kelly Miller		2007	Penny Taylor	
2008	Cappie Pondexter		2008	Diana Taurasi	
2009	Cappie Pondexter		2009	Penny Taylor	
2010	Penny Taylor		2010	Penny Taylor	
2010	I Cimy Taylor		2010	I Chiny Taylor	17/
PERSON	AL FOULS		TURNO	VERS	
1997	Michele Timms	95	1997	Bridget Pettis	82
1998	Umeki Webb	105	1998	Jennifer Gillom	89
1999	Jennifer Gillom	105	1999	Michele Timms	89
2000	Jennifer Gillom	91	2000	Brandy Reed	90
2001	Maria Stepanova	110	2001	Kristen Veal	82
2002	Jennifer Gillom		2002	Adriana Moises	
2003	Kayte Christensen		2003	Tamicha Jackson	76
2004	Diana Taurasi		2004	Diana Taurasi	
2005	Diana Taurasi		2005	Diana Taurasi	
2006	Jen Lacy		2006	Diana Taurasi	
2007	Penny Taylor		2007	Kelly Miller	
2008	Diana Taurasi		2008	Cappie Pondexter	
2009	Tangela Smith		2009	Cappie Pondexter	
2010	Tangela Smith		2010	Diana Taurasi	
	-				
STEALS	MILLE			D SHOTS	21
1997	Michele Timms		1997	Toni Foster	
1998	Jennifer Gillom		1998	Umeki Webb	
1999	Michele Timms		1999	Maria Stepanova	
2000	Brandy Reed		2000	Jennifer Gillom	
2001	Maria Stepanova		2001	Maria Stepanova	
2002	Adrian Williams		2002	Adrian Williams	
2003	Adrian Williams		2003	Adrian Williams	
2004	Penny Taylor		2004	Slobodanka Tuvic	
2005	Anna DeForge		2005	Maria Stepanova	
2006	Diana Taurasi		2006	Diana Taurasi/Kristen Rasmussen	
2007	Penny Taylor		2007	Tangela Smith	56
2008	Diana Taurasi		2008	Diana Taurasi	46
2009	Diana Taurasi		2009	Tangela Smith	57
2010	Penny Taylor	47	2010	DeWanna Bonner	37



RECORDS

MERCURY YEAR-BY-YEAR STATS

YEAR	G	FG	FGA	PCT	OFF	DEF	TOT	AVG	AST	AVG	STL	BLK	PTS	AVG
1997	28	660	1768	.373	322	599	921	32.9	437	15.6	343	80	1938	69.2
1998	30	787	1856	.424	327	614	941	31.4	543	18.1	288	86	2217	73.9
1999	32	762	1910	.399	343	659	1002	31.3	510	15.9	229	121	2177	68.0
2000	32	803	1800	.446	275	619	894	27.9	465	14.5	285	91	2243	70.1
2001	32	767	1894	.405	300	642	942	29.4	514	16.1	292	138	2064	64.5
2002	32	793	1889	.420	292	626	918	28.7	427	13.3	267	94	2091	65.3
2003	34	801	2095	.382	357	643	1000	29.4	461	13.6	310	111	2097	61.7
2004	34	826	1922	.430	264	652	916	26.9	501	14.7	282	137	2300	67.6
2005	34	826	1994	.414	342	720	1062	31.2	549	16.1	243	179	2361	69.4
2006	34	1079	2434	.443	334	811	1145	33.7	640	18.8	275	127	2960	87.1
2007	34	1063	2419	.439	279	873	1152	33.9	683	20.1	285	159	3025	89.5
2008	34	1069	2485	.430	375	851	1226	36.1	560	16.5	232	156	3010	88.5
2009	34	1128	2454	.460	284	906	1190	35.0	625	18.4	225	181	3156	92.8
2010	34	1151	2432	.473	295	920	1215	35.7	686	20.2	237	148	3192	93.9

OPPONENTS YEAR-BY-YEAR STATS

YEAR	G	FG	FGA	PCT	OFF	DEF	TOT	AVG	AST	AVG	STL	BLK	PTS	AVG
1997	28	670	1622	.413	275	649	924	33.0	408	14.6	243	114	1826	65.2
1998	30	758	1747	.434	298	643	941	31.4	406	13.5	242	96	2025	67.5
1999	32	794	1911	.415	334	678	1012	31.6	494	15.4	234	108	2182	68.2
2000	32	773	1828	.423	334	635	969	30.3	486	15.2	224	91	2102	65.7
2001	32	785	1892	.415	333	698	1031	32.2	524	16.4	283	127	2169	67.8
2002	32	850	1870	.455	309	692	1001	31.3	532	16.6	268	127	2291	71.6
2003	34	834	1867	.447	303	811	1114	32.8	509	15.0	275	147	2270	66.8
2004	34	784	1845	.425	309	711	1020	30.0	456	13.4	226	137	2235	65.7
2005	34	855	1993	.429	319	705	1024	30.1	470	13.8	265	112	2354	69.2
2006	34	1023	2360	.433	408	875	1283	37.7	578	17.0	231	126	2879	84.7
2007	34	1022	2526	.405	445	945	1390	40.9	628	18.5	244	109	2904	85.4
2008	34	1036	2460	.421	440	858	1298	38.2	650	19.1	234	129	3009	88.5
2009	34	1094	2582	.424	421	864	1285	37.8	607	17.9	260	143	3031	89.1
2010	34	1186	2605	.455	397	883	1280	376	729	21.4	303	115	3188	93.8

ALL-TIME RECORDS VS. WNBA TEAMS

TEAM Atlanta Charlotte	W 3 11	L 3	PCT. .500 .579
Chicago	9	1	.900
Cleveland	8	7	.533#
Connecticut	8	7	.533
Detroit	14	10	.583***
Houston	18	24	.429#
Indiana	6	13	.316
Los Angeles	20	32	.385
Miami	2	2	.500#
Minnesota	25	18	.581
New York	12	17	.414
Orlando	3	3	.500*
Portland	6	3	.667#
Sacramento	24	22	.522#
San Antonio	17	13	.567
Seattle	15	25	.375
Tulsa	4	0	1.000
Utah	11	10	.524**
Washington	14	10	.583

[#] Franchise Folded
* Franchise relocated to Connecticut

^{**}Franchise relocated to San Antonio

^{***} Franchise relocated to Tulsa



US AIRWAYS CENTER (FORMERLY AMERICA WEST ARENA) HIGHS

TEAM RECORDS

Mercury Scoring	116	June 12, 2010 vs. Tulsa
Opponent Scoring	111	July 14, 2010 vs. Seattle (3OT)
Mercury Rebounds	48	June 17, 2009 vs. Minnesota June 16, 2006 vs. Connecticut
Opponent Rebounds	57	July 14, 2010 vs. Seattle (3OT)
Mercury Assists	30	July 29, 2010 vs. Minnesota
		July 22, 2010 vs. Tulsa
Opponents Assists	32	June 21, 2001 vs. New York
Mercury Blocks	9	May 28, 2010 vs. Atlanta
		August 21, 2009 vs. Washington August 19, 2007 vs. Sacramento
Opponent Blocks	13	July 11, 2001 vs. Los Angeles
Mercury Steals	20	August 17, 1997 vs. Utah
Opponent Steals	18	July 7, 1997 vs. New York
Mercury FG Percentage	.636 (28-44)	August 3, 2000 vs. Seattle
Opponent FG Percentage	.619 (26-42)	July 26, 2001 vs. Detroit

INDIVIDUAL RECORDS

Mercury Scoring	44	Diana Taurasi, July 14, 2010 vs. Seattle
Opponent Scoring	38	Delisha Milton-Jones, July 17, 2008 vs. Los Angeles
Mercury Rebounds	16	Adrian Williams, May 28, 2003 vs. San Antonio
Opponent Rebounds	18	Yolanda Griffith, June 14, 1999 vs. Sacramento
Mercury Assists	15	Cappie Pondexter, July 15, 2009 vs. Sacramento
Opponents Assists	13	Shannon Johnson, July 8, 2008 vs. Houston
Mercury Blocks	5	Tangela Smith, August 8, 2009 vs. Indiana Diana Taurasi , June 21, 2009 vs. Seattle Diana Taurasi , September 3, 2008 vs. Minnesota LaToya Pringle, June 14, 2008 vs. Detroit Slobodanka Tuvic, September 4, 2004 vs. Seattle Maria Stepanova, August 11, 1999 vs. Detroit
Opponent Blocks	7	Margo Dydek, August 8, 1998 vs. Utah
Mercury Steals	8	Michele Timms, August 17, 1997 vs. Utah
Opponent Steals	7	Hamchetou Maiga-Ba, June 24, 2007 vs. Houston

US AIRWAYS CENTER (FORMERLY AMERICA WEST ARENA) LOWS

TEAM RECORDS

Mercury Scoring	48	June 21, 2003 vs. Los Angeles
Opponent Scoring	38	August 14, 2001 vs. Houston
Mercury Rebounds	19	June 11, 2004 vs. Charlotte July 27, 2002 vs. Sacramento
Opponent Rebounds	19	August 6, 1997 vs. Utah
Mercury Assists	7	July 5, 2008 vs. New York July 18, 2004 vs. Minnesota August 13, 2002 vs. Los Angeles
Opponents Assists	4	June 24, 2998 vs. Houston
Mercury Blocks	0	Three times
Opponent Blocks	0	Twelve times
Mercury Steals	2	August 9, 1999 vs. Minnesota
Opponent Steals	1	Three times
Mercury FG Percentage	.275 (19-69)	August 28, 2008 vs. San Antonio
Opponent FG Percentage	.236 (13-55)	August 14, 2001 vs. Houston



MERCURY MISCELLANEOUS RECORDS

MOST DOUBLE-FIGURE SCORING GAMES

Season: 33 Cappie Pondexter, 2009 Diana Taurasi, 2006 211 Diana Taurasi Career:

Consecutive: 50, **Diana Taurasi**, July 1, 2009-August 14, 2010 29* **Diana Taurasi**, May 15-August 13, 2010

MOST 20-POINT SCORING GAMES

Season: 26 **Diana Taurasi**, 2006, 2008

Career: 127 Diana Taurasi

Consecutive: 13 **Diana Taurasi**, 07/22/2006 to 05/19/2007

8* Brandy Reed, 07/13/2000 to 07/28/2000

*within the same season

MOST 30-POINT SCORING GAMES

Season: 10 Diana Taurasi, 2008 Career: 31 Diana Taurasi

Consecutive: 2 Diana Taurasi (five times) three others (two times each)

MOST DOUBLE-DOUBLES

Season: 7 Candice Dupree, 2010

6 Adrian Williams-Strong, 2003 Maria Stepanova, 1999 Jennifer Gillom, 1998

Career: 12 Jennifer Gillom Adrian Williams-Strong

Consecutive: 4 Maria Stepanova, 08/06/1999 to 08/11/1999

MERCURY CONSECUTIVE GAMES PLAYED STREAKS

GAIVIES	PLATEK	DAIES
154	Bridget Pettis	6/22/97 - 8/14/01
115	Lisa Harrison	6/24/00 - 7/19/03
105	Jennifer Gillom	6/22/97 - 7/2/00

MERCURY CONSECUTIVE GAMES STARTED STREAKS

GAMES	PLAYER	DAIES
105	Jennifer Gillom	6/22/97 - 7/2/00
91	Kelly Miller	6/25/06 - 8/14/08
85	Anna DeForge	6/12/03 - 8/3/05
83	Jennifer Gillom	7/11/00 - 8/7/02
68	Tangela Smith	8/6/09 - 8/22/10
61	Diana Taurasi	7/3/07 - 8/14/08

MERCURY 20-POINT, 10-REBOUND GAMES

PLAYER	POINTS, REBOUNDS	DATE	OPPONENT
Jennifer Gillom	23 points, 10 rebounds	6/29/97	at New York
Jennifer Gillom	24 points, 10 rebounds	7/08/98	at Detroit
Jennifer Gillom	28 points, 10 rebounds	7/10/98	vs. Cleveland
Jennifer Gillom	24 points, 11 rebounds	7/21/98	vs. Houston
Jennifer Gillom	23 points, 13 rebounds	7/28/98	at Houston
Jennifer Gillom	23 points, 10 rebounds	7/31/98	at Los Angeles
Jennifer Gillom	29 points, 15 rebounds	6/14/99	vs. Sacramento
Jennifer Gillom	25 points, 11 rebounds	6/21/99	at Orlando
Brandy Reed	32 points, 13 rebounds	6/22/00	at Charlotte
Brandy Reed	25 points, 10 rebounds	7/13/00	vs. Sacramento
Brandy Reed	21 points, 10 rebounds	7/21/00	vs. Los Angeles
Lisa Harrison	22 points, 10 rebounds	6/26/02	vs. Seattle
Adrian Williams	20 points, 11 rebounds	6/28/03	at Detroit
Penny Taylor	20 points, 10 rebounds	7/18/04	vs. Minnesota
Diana Taurasi	27 points, 11 rebounds	9.03/04	at Houston
Cappie Pondexter	26 points, 10 rebounds	5/31/06	vs. San Antonio
Penny Taylor	21 points, 10 rebounds	6/7/07	vs. Chicago
Penny Taylor	23 points, 10 rebounds	6/22/07	vs. Detroit
Tangela Smith	21 points, 11 rebounds	6/29/08	at Connecticut
Diana Taurasi	33 points, 10 rebounds	6/20/08	vs. Chicago
DeWanna Bonner	21 points, 10 rebounds	6/17/09	vs. Minnesota
Cappie Pondexter	22 points, 11 rebounds	7/1/09	vs. Seattle
Diana Taurasi	22 points, 10 rebounds	7/8/09	vs. Chicago
Diana Taurasi	34 points, 13 rebounds	7/26/09	at New York
DeWanna Bonner	24 points, 12 rebounds	5/22/10	vs. Seattle
Tangela Smith	21 points, 10 rebounds	7/3/10	vs. New York
Candice Dupree	25 points, 12 rebounds	7/6/10	at Los Angeles
Candice Dupree	32 points, 16 rebounds	7/24/10	at Minnesota (20T)
Candice Dupree	24 points, 12 rebounds	8/3/10	at San Antonio
DeWanna Bonner	20 points, 12 rebounds	8/22/10	at San Antonio

PLAYER

RECORDS

OPPONENT



MERCURY MISCELLANEOUS RECORDS (cont'd)

DATE

POINTS, REBOUNDS

OPPONENT 20-POINT, 10-REBOUND GAMES

PLAYER	POINTS, REBOUNDS	DATE	OPPONENT
Latasha Byears	21 points, 17 rebounds	7/21/97	at Sacramento
Janice Braxton	21 points, 10 rebounds	7/28/97	vs. Cleveland
Wendy Palmer	21 points, 10 rebounds	8/17/97	vs. Utah
Lisa Leslie	26 points, 15 rebounds	8/18/97	at Los Angeles
Natalie Williams	20 points, 15 rebounds	6/06/00	at Utah
Tari Phillips	22 points, 10 rebounds	6/28/00	at New York
Natalie Williams	20 points, 14 rebounds	7/19/00	vs. Utah
Lisa Leslie	30 points, 16 rebounds	7/21/00	vs. Los Angeles
Yolanda Griffith	21 points, 17 rebounds	7/22/00	at Sacramento
Lisa Leslie	22 points, 14 rebounds	8/05/00	vs. Los Angeles
Tina Thompson	26 points, 10 rebounds	8/07/00	vs. Houston
			vs. Houston
Tina Thompson	22 points, 10 rebounds	6/10/01	
Lisa Leslie	23 points, 15 rebounds	7/05/01	at Los Angeles
Merlakia Jones	22 points, 11 rebounds	7/13/01	at Cleveland
Yolanda Griffith	25 points, 17 rebounds	7/29/01	at Sacramento
Margo Dydek	21 points, 16 rebounds	7/26/02	at Utah
Lisa Leslie	23 points, 11 rebounds	8/13/02	vs. Los Angeles
Yolanda Griffith	27 points, 11 rebounds	5/22/03	vs. Sacramento
Lauren Jackson			at Seattle
	27 points, 14 rebounds	6/07/03	
Lauren Jackson	23 points, 10 rebounds	6/17/03	vs. Seattle
Lauren Jackson	26 points, 10 rebounds	7/25/03	at Seattle
Lauren Jackson	20 points, 11 rebounds	5/28/04	vs. Seattle
Tamika Williams	22 points, 10 rebounds	6/05/04	at Minnesota
Lisa Leslie	20 points, 14 rebounds	9/08/04	vs. Los Angeles
Lisa Leslie	22 points, 11 rebounds	7/02/05	at Los Angeles
Yolanda Griffith			at Sacramento
	25 points, 10 rebounds	8/23/05	
Cheryl Ford	20 points, 15 rebounds	6/9/06	vs. Detroit
Chamique Holdsclaw	22 points, 12 rebounds	6/13/06	at Los Angeles
Lauren Jackson	28 points, 14 rebounds	6/21/06	at Seattle
Taj McWilliams-Franklin	21 points, 12 rebounds	7/8/06	at Connecticut
Lisa Leslie	30 points, 12 rebounds	7/14/06	vs. Los Angeles
Tina Thompson	37 points, 16 rebounds	8/10/06	at Houston
Katie Feenstra	24 points, 13 rebounds	8/12/06	at San Antonio
Sophia Young			vs. San Antonio
	26 points, 12 rebounds	7/11/07	
Lauren Jackson	33 points, 11 rebounds	7/17/07	vs. Seattle
Sidney Spender	24 points, 12 rebounds	7/20/07	vs. Los Angeles
Lauren Jackson	23 points, 12 rebounds	8/4/07	at Seattle
Janel McCarville	25 points, 11 rebounds	8/9/07	vs. New York
Rebekkah Brunson	24 points, 14 rebounds	8/19/07	vs. Sacramento
Candace Parker	34 points, 12 rebounds	5/17/08	vs. Los Angeles
Lauren Jackson	20 points, 14 rebounds	6/11/08	at Seattle
Candace Dupree	28 points, 12 rebounds	6/20/08	vs. Chicago
Candace Parker	31 points, 10 rebounds	7/6/08	at Los Angeles
Lisa Leslie	25 points, 15 rebounds	7/6/08	at Los Angeles
Candace Parker	23 points, 13 rebounds	7/17/08	vs. Los Angeles
Sophia Young	25 points, 10 rebounds	6/6/09	vs. San Antonio
Nicky Anosike	21 points, 10 rebounds	6/17/09	vs. Minnesota
Candice Dupree	22 points, 12 rebounds	7/8/09	vs. Chicago
Katie Douglas	28 points, 10 rebounds	8/8/09	vs. Indiana
			at Detroit
Cheryl Ford	22 points, 11 rebounds	9/1/09	
Tamika Catchings	27 points, 12 rebounds	9/2/09	at Indiana
Candace Parker	24 points, 14 rebounds	9/13/09	vs. Los Angeles
Candace Parker	24 points, 12 rebounds	5/15/10	vs. Los Angeles
Sancho Lyttle	20 points, 17 rebounds	5/28/10	vs. Atlanta
Erika de Śouza	20 points, 12 rebounds	5/28/10	vs. Atlanta
Candace Parker	26 points, 12 rebounds	6/4/10	vs. Los Angeles
Candace Parker	22 points, 12 rebounds	6/8/10	at Los Angeles
Sophia Young	25 points, 10 rebounds	6/18/10	vs. San Antonio
Tina Charles	24 points, 12 rebounds	6/20/10	vs. Connecticut
Crystal Langhorne	31 points, 10 rebounds	6/27/10	at Washington
Lauren Jackson	31 points, 18 rebounds	7/14/10	vs. Seattle (3OT)
Lauren Jackson	33 points, 11 rebounds	7/27/10	at Seattle
Charde Houston	26 points, 13 rebounds	7/29/10	vs. Minnesota
Tamika Catchings	24 points, 10 rebounds	8/8/10	vs. Indiana
Sylvia Fowles	24 points, 14 rebounds	8/10/10	at Chicago
Sylvia i Ovvics	24 politis, 14 repoullus	0/10/10	at Cilicago
		0.5	



MERCURY MISCELLANEOUS RECORDS (cont'd)

MOST COMBINED POINTS, BOTH CLUBS

11103	COMDINED I OINTS, DOTTI CEODS		
251	Mercury 127, Minnesota 124 (2OT)	at Minnesota	7/24/10
221	Mercury 111, Comets 110	at Houston	8/10/06
220	Mercury 123, Tulsa 97	at Tulsa	7/22/10
	Mercury 111, Sun 109	vs. Connecticut	7/6/07
219	Mercury 115, Sacramento 104 (OT)	vs. Sacramento	6/13/09
218	Seattle 111, Mercury 107 (3OT)	vs. Seattle	7/14/10
217	Mercury 112, Chicago 105	vs. Chicago	6/20/08
213	San Antonio 108, Mercury 105	vs. San Antonio	6/18/10
212	Mercury 107, Sacramento 105	at Sacramento	7/11/09
	Storm 111, Mercury 101	at Seattle	8/4/07
211	Washington 107, Mercury 104	vs. Washington	7/1/10
207	Mystics 106, Mercury 101	vs. Washington	6/20/07
206	Mercury 110, Tulsa 96	at Tulsa	5/25/10
205	Mercury 106, Chicago 99	at Chicago	8/19/09
202	Mercury 110, Minnesota 92	vs. Minnesota	7/29/10
	Monarchs 105, Mercury 97	at Sacramento	7/12/08
200	Mercury 116, Tulsa 84	vs. Tulsa	6/12/10
	Indiana 110, Mercury 90	at Indiana	8/13/10
	Mercury 99, Shock 101	at Detroit	9/1/09

ALL-TIME LOWEST SCORING GAMES

MER	RCURY		OPPONENTS		
45	at Seattle	6/03/04	38	vs. Houston	8/14/01
46	at Houston	8/10/03	44	at Miami	6/24/0
47	at Sacramento	7/29/01	45	vs. Minnesota	7/29/0
	at Minnesota	7/3/99	46	vs. Minnesota	6/22/0
48	at Seattle	7/19/02		vs. Minnesota	7/29/9
	at Houston	8/6/01		vs. Utah	8/6/97
49	at Sacramento	5/30/03	47	vs. Miami	7/4/01
50	at Los Angeles	7/5/01	48	vs. New York	5/31/00
	Ü			vs. Houston	7/10/00

COMBINED. BOTH CLUBS

COIV	IDINED, DUIN CLUBS		
94	Mercury 56, Comets 38	vs. Houston	8/14/01
99	Mercury 51, Liberty 48	vs. New York	5/31/00
101	Mercury 51, Silver Stars 50	vs. San Antonio	5/28/03
102	Sparks 54, Mercury 48 Mercury 57, Lynx 45	vs. Los Angeles vs. Minnesota	6/21/03 7/29/02
103	Lynx 56, Mercury 47 Starzz 52, Mercury 51	at Minnesota at Utah	7/3/99 7/12/97
105	Mercury 56, Lynx 49	vs. Minnesota	8/06/04
107	Mercury 60, Sol 47	vs. Miami	7/4/01
108	Sting 58, Mercury 50 Mercury 60, Comets 48	vs. Charlotte vs. Houston	6/12/03 7/19/99
109	Mercury 59, Shock 51 Mercury 58, Starzz 50	vs. Detroit vs. Utah	8/16/05 7/21/01
110	Sting 59, Mercury 51 Mercury 58, Comets 52 Mercury 56, Storm 54 Monarchs 63, Mercury 47 Comets 62, Mercury 48	vs. Charlotte vs. Houston at Seattle at Sacramento at Houston	6/11/04 7/11/02 7/27/01 7/29/01 8/6/01
111	Mercury 67, Sol 44	at Miami	6/24/00
113	Storm 58, Mercury 55	vs. Seattle	6/22/01

RECORDS



MERCURY MISCELLANEOUS RECORDS (cont'd)

TOP DEF	ENSIVE PERFORMANCES		MERCUR	Y 100-POINT GAN	IES		
38	vs. Houston	8/14/01	SCORE	OPPONENT	DATE	W/L	
44	at Miami	6/24/00	127-124	at Minnesota	07/24/2010	W	20T
45	vs. Minnesota	7/29/02	123-97	at Tulsa	07/22/2010	W	201
46	vs. Minnesota	6/22/04	116-84	vs. Tulsa	06/12/2010	W	
46	vs. Minnesota	7/29/99	115-104	vs. Sacramento	06/13/2009	W	OT
46	vs. Utah	8/06/97	112-105	vs. Chicago	06/20/2008	W	OT
47	vs. Miami	7/04/01	112-84	vs. Charlotte	08/03/2006	W	Oi
48	vs. New York	5/31/00	111-109	vs. Connecticut	07/06/2007	W	20T
48	vs. Houston	7/19/99	111-85	vs. Houston	05/25/2007	W	201
49	vs. San Antonio	7/23/05	111-110	at Houston	08/10/2006	W	3OT
49	vs. Minnesota	8/06/03	110-92	vs. Minnesota	07/29/2010	W	301
49	vs. Seattle	6/07/00	110-96	at Tulsa	05/25/2010	W	
50	vs. San Antonio	5/28/03	110-84	vs. Atlanta	07/19/2008	W	
50	vs. Seattle	8/15/03	107-111	vs. Seattle	07/14/2010	Ľ	3OT
50	vs. New York	7/07/97	107-105	at Sacramento	07/11/2009	W	501
50	vs. Utah	7/21/01	106-90	at Indiana	09/02/2009	W	
51	vs. Detroit	8/16/05	106-99	at Chicago	08/18/2009	W	
52	vs. Washington	7/07/01	106-93	vs. Minnesota	07/22/2007	W	
52	vs. Houston	7/11/02	105-108	vs. San Antonio	06/18/2010	ï	
53	vs. Seattle	6/26/02	104-107	vs. Washington	07/01/2010	Ī	
54	vs. Los Angeles	6/21/03	104-89	at Los Angeles	07/05/2009	W	
54	vs. Charlotte	8/15/99	104-80	vs. Minnesota	06/17/2009	W	
54	vs. Washington	6/15/98	103-87	vs. San Antonio	08/06/2010	W	
54	at Sacramento	8/20/97	103-92	at San Antonio	08/03/2010	W	
54	at Seattle	7/27/01	103-96	vs. Minnesota	09/03/2008	W	
55	vs. Seattle	9/04/04	103-79	at Minnesota	07/25/2007	W	
55	vs. San Antonio	7/21/04	102-81	vs. Connecticut	06/18/2008	W	
55	vs. New York	8/06/99	101-90	at Seattle	08/04/2009	W	OT
55	vs. Minnesota	8/09/99	101-91	at Sacramento	08/17/2007	W	
55	vs. Cleveland	8/14/97	101-111	at Seattle	08/04/2007	L	
55	at Utah	7/03/97	101-106	vs. Washington	06/20/2007	L	
			100-82	vs. Atlanta	09/05/2009	W	
			100-81	vs. Sacramento	07/15/2009	W	
			100-83	vs. Los Angeles	08/11/2007	W	



MERCURY MISCELLANEOUS RECORDS (cont'd)

STREAKS AND EXTREMES

Longest regular season winning streak: 8 8/1/06 to 5/19/07 Longest single season winning streak: 7 8/1/06 to 8/13/06 Longest losing streak: 7 7/2/03 to 7/25/03 7/29/01 to 8/10/01 Longest win streak on road: 4 7/7/09 to 7/28/09 6/24/08 to 6/31/08 7/25/07 to 8/2/07 6/13/00 to 6/24/00 Longest losing streak on road: 21 7/29/01 to 8/11/02 Longest single season winning streak at home: 11 7/12/99 to 8/17/99 Longest losing streak at home: 4 6/17/03 to 7/29/03

ALL-TIME MERCURY LARGEST MARGINS OF VICTORY

(+)	OPPONENT	SCORE	DATE
34	vs. San Antonio	91-57	8/19/05
33	vs. Seattle	82-49	7/07/00
	at Charlotte	90-57	6/22/00
	vs. Minnesota	79-46	7/29/99
	vs. Utah	96-63	6/26/98
32	vs. Tulsa	116-84	6/12/10
	vs. San Antonio	87-55	7/21/04
	vs. Utah	78-46	8/06/97

ALL-TIME MERCURY LARGEST MARGINS OF DEFEAT

(-)	OPPONENT	SCORE	DATE
41	at Seattle	48-89	7/19/02
38	at New York	69-107	8/14/10
33	at New York	72-105	6/22/08
30	at Atlanta	76-106	7/30/09
29	at Minnesota at Detroit at Seattle	80-109 82-111 53-82	6/27/09 7/8/07 7/25/03
27	at Sacramento at Seattle	78-105 45-72	5/20/06 6/03/04
25	at Miami vs. New York	61-86 70-95	7/03/02 6/21/01
24	at Minnesota	51-75	8/02/02
23	at Los Angeles at Houston at Los Angeles	63-86 46-69 50-73	7/02/05 8/10/03 7/05/01
22	vs. Indiana vs. San Antonio at Sacramento	82-104 55-77 59-81	8/8/10 8/28/08 6/14/01
21	at Washington at Los Angeles	56-77 63-84	6/21/05 7/21/99
20	at Indiana at Washington at Sacramento at Charlotte	90-110 62-82 49-69 59-79	8/13/10 8/01/04 5/30/03 8/09/97

RECORDS



MERCURY MISCELLANEOUS RECORDS (cont'd)

ALL-TIME RECORD BY MONTH

	MAY	JUNE	JULY	AUGUST	SEPTEMBER
1997	0-0	2-2	6-6	8-4	0-0
1998	0-0	6-2	6-7	7-2	0-0
1999	0-0	3-5	7-7	5-5	0-0
2000	1-0	8-5	8-5	3-2	0-0
2001	0-2	4-6	7-5	2-6	0-0
2002	0-1	7-4	2-12	2-4	0-0
2003	1-3	2-8	1-8	4-8	0-0
2004	2-1	5-6	5-5	0-1	5-4
2005	1-3	2-7	7-3	6-5	0-0
2006	0-3	6-5	5-8	7-0	0-0
2007	4-1	5-6	8-3	6-1	0-0
2008	0-4	7-3	5-8	0-1	4-2
2009	0-0	6-4	8-2	6-3	3-2
2010	2-2	3-8	6-3	4-6	0-0
Totals	11-20	66-71	81-82	60-48	12-8

ALL-TIME RECORD BY DAY OF THE WEEK

	MON.	TUES.	WED.	THURS.	FRI.	SAT.	SUN.
1997	3-2	1-2	4-1	2-2	1-1	1-3	4-1
1998	5-2	1-3	4-0	2-2	3-1	1-2	3-1
1999	3-4	3-0	1-3	1-2	2-3	3-4	2-1
2000	1-1	4-1	6-1	4-0	2-2	3-4	0-3
2001	0-2	3-0	1-4	2-4	1-5	6-0	0-4
2002	2-2	1-3	2-5	2-0	0-6	1-3	3-2
2003	0-1	1-3	2-4	0-5	2-5	2-7	2-0
2004	0-0	3-1	4-2	3-2	3-4	3-4	1-4
2005	0-0	3-3	5-1	1-4	5-1	1-7	1-2
2007	0-0	5-1	1-4	4-0	5-2	4-2	4-2
2008	0-0	4-4	2-1	2-4	5-0	1-5	2-4
2009	0-0	3-2	6-1	4-1	1-2	7-3	2-2
2010	0-0	4-5	0-1	3-1	2-5	5-2	2-3
Totals	14-14	36-28	38-28	30-27	32-37	38-46	26-29

ALL-TIME RECORD BY CONFERENCE

	WESTERN	EASTERN
1997	9-3	7-9
1998	10-6	9-5
1999	7-13	8-4
2000	11-10	9-2
2001	8-13	5-6
2002	7-14	4-7
2003	5-19	3-7
2004	11-11	6-6
2005	12-10	4-8
2006	8-12	10-4
2007	17-5	6-6
2008	8-12	8-6
2009	13-7	10-4
2010	13-9	2-10
Totals	139-144	91-84



RECORDS

MERCURY MISCELLANEOUS RECORDS (cont'd)

YEARLY STATISTICAL	L RANKINGS
--------------------	------------

OFFENSE	POINTS	FG%	FT%	REBS	ASTS	STLS
1997	4th	8th	1st	3rd	5th	1st
1998	2nd	5th	4th	7th	2nd	3rd
1999	7th	11th	5th	5th	6th	10th
2000	6th	4th	3rd	14th	1st	2nd
2001	10th	9th	13th	13th	5th	3rd
2002	11th	9th	8th	13th	16th	5th
2003	14th	14th	13th	11th	13th	1st
2004	7th	3rd	4th	12th	9th	4th
2005	3rd	9th	4th	5th	5th	2nd
2006	1st	3rd	4th	6th	1st	7th
2007	1st	1st	1st	8th	1st	5th
2008	1st	3rd	1st	4th	5th	13th
2009	1st	1st	1st	5th	1st	12th
2010	1st	1st	1st	4th	1st	12th
DEFENSE	POINTS	FG%	FT%	REBS	ASTS	STLS
1997	1st	T 4th	1st	7th	ASTS 3rd	2nd
1997 1998	1st 3rd	T 4th 9th	1st 7th	7th 3rd	3rd 1st	2nd T 3rd
1997 1998 1999	1st 3rd 5th	T 4th 9th 5th	1st 7th 11th	7th 3rd 9th	3rd 1st 3rd	2nd T 3rd 5th
1997 1998	1st 3rd 5th 4th	T 4th 9th 5th 5th	1st 7th 11th 6th	7th 3rd 9th 10th	3rd 1st 3rd 6th	2nd T 3rd 5th 2nd
1997 1998 1999 2000 2001	1st 3rd 5th 4th 11th	T 4th 9th 5th 5th 11th	1st 7th 11th 6th 15th	7th 3rd 9th 10th 13th	3rd 1st 3rd 6th 13th	2nd T 3rd 5th 2nd 14th
1997 1998 1999 2000 2001 2002	1st 3rd 5th 4th 11th 14th	T 4th 9th 5th 5th 11th 16th	1st 7th 11th 6th 15th 3rd	7th 3rd 9th 10th 13th 12th	3rd 1st 3rd 6th 13th 16th	2nd T 3rd 5th 2nd 14th 12th
1997 1998 1999 2000 2001 2002 2003	1st 3rd 5th 4th 11th 14th 6th	T 4th 9th 5th 5th 11th 16th 13th	1st 7th 11th 6th 15th 3rd 8th	7th 3rd 9th 10th 13th 12th 11th	3rd 1st 3rd 6th 13th 16th 5th	2nd T 3rd 5th 2nd 14th 12th T 12th
1997 1998 1999 2000 2001 2002 2003 2004	1st 3rd 5th 4th 11th 14th 6th 4th	T 4th 9th 5th 5th 11th 16th 13th 7th	1st 7th 11th 6th 15th 3rd 8th 5th	7th 3rd 9th 10th 13th 12th 11th 5th	3rd 1st 3rd 6th 13th 16th 5th	2nd T 3rd 5th 2nd 14th 12th T 12th 1st
1997 1998 1999 2000 2001 2002 2003 2004 2005	1st 3rd 5th 4th 11th 14th 6th 4th 11th	T 4th 9th 5th 5th 11th 16th 13th 7th 8th	1st 7th 11th 6th 15th 3rd 8th 5th 3rd	7th 3rd 9th 10th 13th 11th 11th 5th 6th	3rd 1st 3rd 6th 13th 16th 5th 1st 3rd	2nd T 3rd 5th 2nd 14th 12th T 12th 1st 7th
1997 1998 1999 2000 2001 2002 2003 2004 2005 2006	1st 3rd 5th 4th 11th 14th 6th 4th 11th	T 4th 9th 5th 5th 11th 16th 13th 7th 8th 11th	1st 7th 11th 6th 15th 3rd 8th 5th 3rd 3rd	7th 3rd 9th 10th 13th 12th 11th 5th 6th 14th	3rd 1st 3rd 6th 13th 16th 5th 1st 3rd 11th	2nd T 3rd 5th 2nd 14th 12th T 12th 1st 7th
1997 1998 1999 2000 2001 2002 2003 2004 2005 2006 2007	1st 3rd 5th 4th 11th 14th 6th 4th 11th 13th	T 4th 9th 5th 5th 11th 16th 13th 7th 8th 11th 3rd	1st 7th 11th 6th 15th 3rd 8th 5th 3rd 3rd 11th	7th 3rd 9th 10th 13th 12th 11th 5th 6th 14th	3rd 1st 3rd 6th 13th 16th 5th 1st 3rd 11th	2nd T 3rd 5th 2nd 14th 12th T 12th 1st 7th 1st 2nd
1997 1998 1999 2000 2001 2002 2003 2004 2005 2006	1st 3rd 5th 4th 11th 14th 6th 4th 11th	T 4th 9th 5th 5th 11th 16th 13th 7th 8th 11th	1st 7th 11th 6th 15th 3rd 8th 5th 3rd 3rd	7th 3rd 9th 10th 13th 12th 11th 5th 6th 14th	3rd 1st 3rd 6th 13th 16th 5th 1st 3rd 11th	2nd T 3rd 5th 2nd 14th 12th T 12th 1st 7th

1st

ALL-TIME OVERTIME RESULTS

13th

12th

2009

2010

DATE	OPPONENT	W/L	SCORE	ATTENDANCE
July 25, 1997	vs. Los Angeles	Ĺ	86-83	15,648
August 17, 1997	vs. Utah	W	71-63	14,591
August 24, 1997	vs. Los Angeles	W	73-68	17,747
August 10, 1998	at Cleveland*	W	82-80	13,011
August 11, 1998	at New York	L	79-78	15,524
June 14, 2000	vs. Portland	W	81-80	9,919
June 4, 2001	at Portland	L	71-69	7,041
July 1, 2001	at Indiana	L	86-78	7,459
July 15, 2003	at Los Angeles*	L	80-77	7,145
August 3, 2003	at Washington*	W	70-69	11,052
August 16, 2003	vs. Sacramento	L	65-61	10,203
June 26, 2004	vs. San Antonio	L	80-72	9,597
July 9, 2006	at New York	W	94-88	9,207
August 10, 2006	at Houston**	W	111-110	7,382
July 6, 2007	Connecticut*	W	111-109	7,131
June 20, 2008	vs. Chicago	W	112-105	7,311
June 13, 2009	vs. Sacramento	W	115-104	7,173
July 18, 2009	vs. Detroit	W	97-90	8,288
August 4, 2009	at Seattle	W	101-90	6,728
September 10, 2009	at Seattle	W	92-84	9,089
May 22, 2010	vs. Seattle	L	89-95	10,144
July 14, 2010	vs. Seattle***	L	107-111	13,508
July 24, 2010	at Minnesota**	W	127-124	8,518

6th

10th

*Double overtime **Triple overtime

OVERTIME RECORDS BY SEASON SEASON RECORD

3rd

10th

10th

12th

13th

12th

JEAJUN	KECOKD
1997	2-1
1998	1-1
1999	0-0
2000	1-0
2002	0-0
2003	1-2
2004	0-1
2005	0-0
2006	2-0
2007	1-0
2008	1-0
2009	4-0
2010	1-2
Overall	14-7

RECORDS



MERCURY MISCELLANEOUS RECORDS (cont'd)

ALL-TIME ATTENDANCE

YEAR	HOME TOTAL	AVERAGE	AWAY TOTAL	AVERAGE	OVERALL TOTAL	AVERAGE
1997	191,835	13,703	142,156	10,154	333,991	11,928
1998	206,476	13,765	168,759	11,251	375,235	12,508
1999	195,508	12,219	144,652	9,041	340,160	10,630
2000	162,078	10,130	150,353	9,397	312,431	9,763
2001	136,982	8,561	128,060	8,004	265,042	8,283
2002	139,796	8,737	145,843	9,115	285,641	8,926
2003	144,511	8,501	150,510	8,854	295,021	8,677
2004	129,848	7,638	154,344	9,079	284,192	8,359
2005	124,146	7,302	138,232	8,131	262,378	7,717
2006	127,430	7,495	150,557	8,856	277,987	8,176
2007	131,085	7,711	134,567	7,916	265,652	7,814
2008	144,867	8,522	144,604	8,506	289,471	8,514
2009	144,884	8,523	126,949	7,468	271,833	7,996
2010	152,686	8,982	123,143	7,244	275,829	8,113
TOTALS	2,132,132	9,410	3,755,366	8,787	4,134,861	9,100

ALL-TIME TOP HOME ATTENDANCE NIGHTS

DATE	ATTENDANCE	OPPONENT	W/L	SCORE
August 24, 1997	17,747	Los Angeles	W	73-68 (OT)
August 8, 1998	16,823	Utah	W	68-62
August 12, 1997	16,371	New York	W	77-67
June 22, 1997	16,102	Charlotte	W	76-59
June 25, 1997	15,648	Los Angeles	L	86-83 (OT)
May 15, 2010	14,772	Los Angeles	W	78-77
July 21, 1998	14,705	Houston	L	65-62
July 18, 1998	14,655	New York	L	69-63
August 17, 1997	14,591	Utah	W	71-63 (OT)
May 17, 2008	13,749	Los Angeles	L	94-99
June 6, 2009	13,582	San Antonio	W	90-79



PHOENIX MERCURY ALL-TIME SCORING OFF THE BENCH

POINTS	MINUTES	PLAYER	OPPONENT	DATE
26	34	Plenette Pierson	at Los Angeles	7/15/03 (2OT)
	29	Bridget Pettis	at Minnesota	6/02/01
24	28	DeWanna Bonner	vs. Los Angeles	6/14/10
	33	DeWanna Bonner	vs. Seattle	5/22/10 (3OT)
	26	Penny Taylor	vs. Minnesota	8/8/06
	33	Trisha Fallon	vs. Portland	8/11/01
23	24	Clarissa Davis-Wrightsil	at Washington	6/22/99
22	27	Penny Taylor	at San Antonio	7/28/06
	30	Brandy Reed	at Sacramento	7/22/00
21	20	DeWanna Bonner	vs. Minnesota	6/17/09
	33	Kamila Vodichkova	vs. San Antonio	6/15/05
20	18 33 24 24 27 32	Kara Braxton DeWanna Bonner DeWanna Bonner Plenette Pierson Adriana Moises Kristi Harrower	vs. Minnesota at Minnesota vs. Atlanta vs. Los Angeles vs. Seattle vs. Los Angeles	7/29/10 7/24/10 (2OT) 9/5/09 8/08/03 6/14/02 7/17/99

MERCURY OPPONENTS ALL-TIME SCORING GAMES OFF THE BENCH

POINTS	MINUTES	PLAYER	OPPONENT	DATE
32	26	Monica Wright	at Minnesota	6/1/10
26	26	Charde Houston	vs. Minnesota	7/29/10
25	31 29	Monique Currie Jae Kingi	Washington at Detroit	6/13/07 6/29/01
23	21	Tamicha Jackson	vs. Portland	7/21/02
22	20 33 30 21	Kristi Toliver Chamique Holdsclaw Chamique Holdsclaw Ruthie Bolton	at Chicago vs. Los Angeles at Los Angeles vs. Sacramento	8/18/09 7/14/06 6/13/06 7/27/02
21	27 22 24 26 28 26 31 26	Charde Houston Monica Wright Belinda Snell Tiffany Jackson Shanna Crossley Cathy Joens Ashley Shields Becky Hammon	at Minnesota vs. Minnesota at San Antonio at New York San Antonio Chicago Houston vs. New York	7/24/10 (2OT) 6/10/10 6/23/09 6/22/08 8/2/07 7/27/07 5/25/07 6/21/01
20	27	Amber Holt	at Tulsa	5/25/10
19	25 33 29	Charde Houston Kara Lawson Tamecka Dickson	at Minnesota vs. Sacramento vs. Los Angeles	9/12/08 8/13/06 6/18/04

RECORDS



ALL-TIME OPENING NIGHT RESULTS

DATE	OPPONENT	W/L	SCORE	ATTENDANCE
June 22, 1997	vs. Charlotte	W	76-59	16,102
June 11, 1998	at Sacramento	W	73-70	7,816
June 12, 1999	at Sacramento	L	96-85	11,221
May 31, 2000	vs. New York	W	51-48	10,540
May 30, 2001	vs. Utah	L	81-62	9,057
May 29, 2002	at Houston	L	61-56	7,887
May 22, 2003	vs. Sacramento	L	65-56	9,303
May 20, 2004	vs. Sacramento	L	72-66	10,493
May 21, 2005	vs. Sacramento	L	77-72	10,503
May 20, 2006	at Sacramento	L	105-78	17,317
May 19, 2007	San Antonio	W	81-72	10,401
May 17, 2008	vs. Los Angeles	L	94-99	13,749
June 6, 2009	vs. San Antonio	W	90-79	13,582
May 15, 2010	vs. Los Angeles	W	78-77	14,772

ALL-TIME HOME OPENERS

1997

2010

DATE	OPPONENT	W/L	SCORE	ATTENDANCE
June 22, 1997	vs. Charlotte	W	76-59	16,102
June 14, 1998	vs. Los Angeles	W	70-60	13,057
June 14, 1999	vs. Sacramento	L	74-64	13,228
May 31, 2000	vs. New York	W	51-48	10,540
May 30, 2001	vs. Utah	L	81-62	9,057
June 1, 2002	vs. Utah	W	71-66	9,647
May 22, 2003	vs. Sacramento	L	65-56	9,303
May 20, 2004	vs. Sacramento	L	72-66	10,493
May 21, 2005	vs. Sacramento	L	77-72	10,503
May 25, 2006	vs. Seattle	L	94-81	10,401
May 19, 2007	San Antonio	W	81-72	10,401
May 17, 2008	vs. Los Angeles	L	94-99	13,749
June 6, 2009	vs. San Antonio	W	90-79	13,582
May 15, 2010	vs. Los Angeles	W	78-77	14,772

ALL-TIME OPENING NIGHT STARTING LINEUPS

Tia Jackson, Toni Foster, Jennifer Gillom, Bridget Pettis, Michele Timms

1998	Toni Foster, Umeki Webb, Jennifer Gillom, Bridget Pettis, Michele Timms
1999	Clarissa Davis Wrightsil, Jennifer Gillom, Marlies Askamp, Edna Campbell, Michele Timms
2000	Brandy Reed, Jennifer Gillom, Maria Stepanova, Tonya Edwards, Michele Timms
2001	Lisa Harrison, Jennifer Gillom, Adrian Williams, Bridget Pettis, Kristen Veal
2002	Lisa Harrison, Jennifer Gillom, Adrian Williams, Gordana Grubin, Adriana Moises
2003	Lisa Harrison, Plenette Pierson, Nevirye Yilmaz, Tamicha Jackson, Edwina Brown
2004	Nikki McCray, Penny Taylor , Adrian Williams, Diana Taurasi , Anna DeForge
2005	Gwen Jackson, Shereka Wright, Ashley Robinson, Diana Taurasi , Anna DeForge
2006	Cappie Pondexter, Jennifer Lacy, Kamila Vodichkova, Kelly Miller, Diana Taurasi
2007	Cappie Pondexter, Penny Taylor , Tangela Smith, Diana Taurasi , Kelly Miller
2008	Diana Taurasi, Willnett Crockett, Tangela Smith, Kelly Miller, Cappie Pondexter
2009	Cappie Pondexter, Le'Coe Willingham, Tangela Smith, Diana Taurasi , Temeka Johnson

Penny Taylor, Candice Dupree, Tangela Smith, Diana Taurasi, Temeka Johnson



ALL-TIME SCORING MONTHS

PLAYER	MONTH/YEAR	GAMES	POINTS	AVERAGE
Diana Taurasi	August 2006	7	211	30.1
Cappie Pondexter	May 2008	4	107	26.8
Diana Taurasi	June 2008	10	262	26.2
Diana Taurasi	July 2006	13	328	25.2
Diana Taurasi	August 2008	7	176	25.1
Diana Taurasi	July 2010	9	221	24.6
Diana Taurasi	May 2006	3	70	23.3
Diana Taurasi	May 2004	3	70	23.3
Jennifer Gillom	July 1998	13	301	23.2
Diana Taurasi	May 2010	4	92	23.0
Diana Taurasi	June 2010	10	229	22.9
Diana Taurasi	July 2008	13	298	22.9
Diana Taurasi	June 2006	11	251	22.8
Cappie Pondexter	June 2006	11	248	22.5
Cappie Pondexter	June 2008	10	224	22.4
Candice Dupree	July 2010	9	201	22.3
Diana Taurasi	August 2007	7	155	22.1
Jennifer Gillom	August 1998	9	196	21.8
Diana Taurasi	June 2009	10	211	21.1
Brandy Reed	July 2000	13	274	21.1
Diana Taurasi	August 2009	9	189	21.0
Diana Taurasi	May 2008	4	84	21.0
Diana Taurasi	May 2005	4	82	21.0
Cappie Pondexter	July 2008	11	227	20.6
Penny Taylor	July 2007	11	227	20.6
Cappie Pondexter	June 2009	10	204 143	20.4
Cappie Pondexter Diana Taurasi	August 2007 July 2009	7 8	162	20.4 20.3
Diana Taurasi	August 2010	8	160	20.5
Cappie Pondexter	May 2007	5	99	19.8
Diana Taurasi	June 2007	9	177	19.7
Cappie Pondexter	September 2008	6	117	19.5
Penny Taylor	May 2010	4	77	19.3
Cappie Pondexter	September 2009	5	96	19.2
Diana Taurasi	May 2007	5	96	19.2
Penny Taylor	August 2007	7	133	19.0
Cappie Pondexter	July 2006	il	209	19.0
Cappie Pondexter	July 2009	10	189	18.9
Anna DeForge	May 2005	4	74	18.4
Cappie Pondexter	May 2006	3	55	18.3
Diana Taurasi	September 2004	9	165	18.3
Jennifer Gillom	June 1999	8	145	18.1
Diana Taurasi	June 2005	9	158	17.9
Penny Taylor	July 2010	9	159	17.7
Cappie Pondexter	August 2009	9	159	17.7
Anna DeForge	July 2004	10	176	17.6
Penny Taylor	July 2005	12	210	17.5
Brandy Reed	June 2000	13	226	17.4
Diana Taurasi	September 2009	4	69	17.3
Brandy Reed	August 2000	5	86	17.2
Jennifer Gillom	August 1997	12	206	17.2
Penny Taylor	June 2007	11	187	17.0
Diana Taurasi Diana Taurasi	July 2007	11 10	185 164	16.8 16.4
Diana Taurasi Diana Taurasi	July 2004	10 11	164 179	16.4
Jennifer Gillom	June 2004	11 5	81	16.2
Penny Taylor	August 2000 June 2010	11	177	16.1
Jennifer Gillom	July 2002	14	225	16.1
Cappie Pondexter	August 2006	7	112	16.0
Penny Taylor	August 2006	7	112	16.0
Cappie Pondexter	June 2007	8	127	15.9
Jennifer Gillom	June 1998	8	127	15.9
Diana Taurasi	August 2005	11	170	15.5
Jennifer Gillom	August 2002	5	75	15.0
	-			

RECORDS



ALL-TIME BIGGEST LEADS THAT GOT AWAY

BIGGEST OPPONENT DATE LEAD RESULT 8/20/99 vs. Utah 22 62-70 L 5/22/08 vs. Seattle 21 83-87 L 7/09/04 at Minnesota 20 59-61 L 7/8/06 at Connecticut 19 77-82 L 7/01/01 at Indiana 19 78-86 (OT) L at Seattle 18 7/27/10 85-91 L 7/04/98 at Charlotte 18 66-68 L 17 vs. Washington 7/2/06 78-81 I 17 7/31/05 at Detroit 66-63 L 17 6/21/02 at Houston 59-61 L vs. Detroit 6/22/07 16 84-87 I 16 6/12/99 at Sacramento 85-96 L 16 7/21/98 at Los Angeles 68-70 L 6/18/10 vs. San Antonio 15 105-108 L 15 8/08/03 vs. Los Angeles 64-67 L 6/29/01 at Detroit 15 71-75 L 14 6/29/10 at Atlanta 88-94 L 14 at Seattle 9/15/04 58-73 L 14 6/05/04 at Minnesota 68-76 L 14 8/13/03 vs. Detroit 76-78 L 13 9/17/04 vs. Washington 67-74 L 13 6/05/03 at San Antonio 55-70 L 12 6/25/10 at Connecticut 79-82 I 12 9/13/09 vs. Los Angeles 78-81 L 12 7/22/08 at Houston 92-94 L 6/3/07 at New York 12 82-83 L 7/21/02 vs. Portland 12 75-87 L 6/17/00 vs. Minnesota 12 62-69 L 8/10/10 at Chicago 11 82-91 L 6/8/10 at Los Angeles - 11 91-92 I at Detroit 7/8/07 - 11 82-111 L at Portland 6/04/01 11 69-71 (OT) L vs. Charlotte 6/21/98 11 71-72 L vs. San Antonio 7/15/08 10 87-97 L 9/11/04 vs. Detroit 10 72-80 L 7/22/97 vs. Houston 10 69-77 L

ALL-TIME BIGGEST COMEBACKS

DATE	OPPONENT	BIGGEST DEFICIT	RESULT
6/22/99	at Washington	19	79-76 W
8/27/09	at Los Angeles	18	98-90 W
6/6/08	at Los Angeles	18	85-79 W
8/15/03	vs. Seattle	18	64-50 W
7/24/10	at Minnesota	17	127-124 (2OT) W
5/29/07	vs. Sacramento	17	76-75 W `
6/24/04	vs. New York	17	72-60 W
6/13/02	vs. Detroit	17	70-67 W
7/29/05	at Minnesota	16	69-65 W
8/11/01	vs. Portland	16	73-62 W
7/11/09	at Sacramento	15	107-105 W
7/13/97	at Los Angeles	15	57-56 W
7/8/08	vs. Houston	14	99-94 W
7/6/07	vs. Connecticut	14	111-109 W
7/29/02	vs. Minnesota	14	57-45 W
8/17/97	vs. Utah	14	71-63 W
7/17/08	vs. Los Angeles	13	99-92 W
7/17/07	vs. Seattle	13	89-79 W
8/18/09	at Chicago	12	106-99 W
7/26/09	at New York	12	94-88 W
7/31/07	at Houston	12	76-74 W
6/15/07	at Indiana	12	89-78 W
7/21/01	vs. Utah	12	59-50 W
7/08/98	at Detroit	12	78-76 W
8/3/10	at San Antonio	11	103-92 W
8/1/10	vs. Chicago	11	97-96 W
7/27/07	at Chicago	11	98-96 W
7/26/01	vs. Detroit	11	63-62 W
7/17/99	vs. Los Angeles	11	84-76 W
8/10/98	at Cleveland	11	82-80 (OT) W
6/4/10	vs. Los Angeles	10	90-89 W
9/04/04	vs. Seattle	10	63-55 W
6/16/01	vs. Orlando	10	72-68 W
7/08/00	at Indiana	10	66-65 W
6/13/00	at Portland	10	75-69 W



RECORDS

COACHES AND RECORDS

YEAR	COACH	FINISH	REG. SEASON	PLAYOFFS
1997	Cheryl Miller	1st/West	16-12	0-1
1998	Cheryl Miller	2nd/West	19-11	3-3
1999	Cheryl Miller	T4th/West	15-17	_
2000	Cheryl Miller	4th/West	20-12	0-2
2001	Cynthia Cooper	5th/West	13-19	-
2002	Cynthia Cooper		6-4	
	Linda Sharp	7th/West	5-17	_
2003	John Shumate	7th/West	8-26	-
2004	Carrie Graf	5th/West	17-17	-
2005	Carrie Graf	5th/West	16-18	-
2006	Paul Westhead	T3rd/West	18-16	-
2007	Paul Westhead	1st/West	23-11	7-2
2008	Corey Gaines	7th/West	16-18	-
2009	Corey Gaines	1st/West	23-11	7-4
2010	Corey Gaines	2nd/West	15-19	2-2

MERCURY CUMULATIVE COACHING RECORDS

Coach	Years	Record	Pct.	Playoffs	Pct.
Cheryl Miller	1997-00	70-52	.574	3-6	.333
Cynthia Cooper	2001-02	19-23	.452	_	_
Linda Sharp	2002	5-17	.227	-	_
John Shumate	2003	8-26	.235	-	_
Carrie Graf	2004-05	33-35	.485	_	_
Paul Westhead	2006-07	41-27	.603	7-2	.778
Corey Gaines	2008-10	54-48	.529	9-6	.600



2011 MEDIA GUIDE HISTORY




When Phoenix became one of eight cities (Charlotte, Cleveland, Houston, Los Angeles, New York, Sacramento and Utah) awarded a women's professional basketball team, the organization was not aware of the overwhelming amount of support the team would receive. The city of Phoenix welcomed the women's team with open arms and showed their support by making Phoenix one of the top cities in attendance averaging 13,000 plus fans the first season. The spark was lit when one of the greatest pioneers of women's basketball, **Cheryl Miller**, was named Head Coach/General Manager of the Phoenix Mercury. With the allocation of **Jennifer Gillom** and **Michele Timms**, Miller led the Mercury to a winning record of 16-12, the Western Conference title and a playoff birth.

In the elite draft, two more key players were drafted by the Mercury, **Bridget Pettis** and **Nancy Lieberman-Cline** who added depth to the Mercury roster. The final roster included 10 active players and two developmental players. The Phoenix Mercury played their inaugural game on June 22, 1997 and defeated the Charlotte Sting 79-59 at America West Arena in front of a crowd of 16,102 fans. Gillom stepped it up and took control of the Mercury leading the team in scoring averaging 15.7 ppg for the season and ended the season being tied for fifth in the league in scoring and being named to the All-WNBA second team. Timms led the team in assists (5.1 apg); while, Foster led the team in rebounding (6.1 rpg). Pettis was second on the team in scoring (12.6 ppg) and ranked 12th in the league.

It didn't take long for Phoenix to make their mark in the WNBA. The first ever WNBA player trade was made on July 31, with the Mercury obtaining **Mikiko Hagiwara** from Sacramento for future considerations. Phoenix led the league in forcing their opponents to turn the ball over, with opponents averaging 21.4 turnovers per game. At the same time, the Mercury had the fewest turnovers in the league, averaging 17.0 turnovers per game. The Mercury also led the league in rebounding percentage with .508, as well as holding their opponents to a scoring low, an average of 65.2 points per game. Phoenix was tied with Los Angeles for the most steals in a single game (20) and was second behind Cleveland, for the most offensive rebounds in a single game (22).

There was one team that the Mercury fought against all season, the Los Angeles Sparks. In three meetings, the Mercury went into overtime twice and had a buzzer beater victory once. **Toni Foster** hit the only buzzer beater shot of the season on July 13 at Los Angeles in a 57-56 victory. In the final game of the season on August 24, the Mercury had a sellout crowd for an overtime victory of 73-68 against Los Angeles, which advanced Phoenix into the playoffs.

Phoenix made the playoffs and faced the New York Liberty in the semi-final game (single elimination game). Phoenix fell to New York, 59-41, in front of their home crowd of 16,751 at America West Arena. Gillom and reserve **Marlies Askamp** each posted 9 points and Gillom grabbed 7 rebounds.



1997 (16-12)

ROW ONE: Bridget Pettis, Nancy Lieberman-Cline, Tia Jackson, Umeki Webb, Tara Williams, Michele Timms. ROW TWO: Trainer Carolyn Griffiths, Assistant Coach Steve Smith, Mikiko Hagiwara, Marlies Askamp, Jennifer Gillom, Monique Ambers, Toni Foster, Head Coach Cheryl Miller.



1997 MERCURY FINAL STATISTICS

PLAYER Gillom Pettis Timms Foster Askamp Webb Williams Hagiwara (TOT)	28 28 27 28 28 28 12 26	28 28 27 28 1 17 0	MIN 874 842 966 736 517 775 84 360	FIE FG 163 107 99 94 70 47 16 25	FGA 376 321 295 201 178 158 39 86	ALS PCT .434 .333 .336 .468 .393 .297 .410 .291	3-F FG 20 41 49 1 0 1 5	POINT FGA 65 134 142 6 1 15 11 61		FREI 94 97 79 57 71 46 0	121 108 104 81 93 67 0	PCT .777 .898 .760 .704 .763 .687 	REI OFF 45 36 23 64 66 42 1	DEF 106 71 76 108 80 75 7	1DS TOT 151 107 99 172 146 117 8 23	AST 21 78 137 27 23 68 3 20	PF 93 57 95 77 59 92 9	DQ 0 1 0 1 0 2 0	37 49 71 53 21 68 3 4	58 82 80 53 46 55 4	15 12 3 21 9 8 0 2	PTS 440 352 326 246 211 141 37 76	AVG 15.7 12.6 12.1 8.8 7.5 5.0 3.1 2.9
Hagiwara (PHO) Jackson Lieberman-Cline Ambers Becenti Tuter MERCURY OPPONENTS	12 26 25 19 1 3 28 28	5 6 0 0 0	186 320 279 85 8 3 5675 5675	10 25 25 4 0 0 660 670	39 73 77 9 0 2 1768 1622	.256 .342 .325 .444 .000 .373	8 3 6 0 0 0 134 89	28 8 26 0 0 436 313	.286 .375 .231 .307 .284	5 21 8 6 0 0 484 397	10 25 10 15 0 0 634 589	.500 .840 .800 .400 .763 .674	5 24 6 10 0 0 322 275	9 31 26 10 0 599 649	14 55 32 20 0 0 921 924	10 26 40 4 0 0 4 37	10 31 34 13 0 0 570	0 0 0 0 0 0 0	2 23 15 0 1 0 343 243	7 37 39 7 1 0 475 599	0 8 2 2 0 0 80 114	76 33 74 64 14 0 0 1938 1826	2.8 2.8 2.6 0.7 0.0 69.2 65.2
					AME H							E PER			_							IS	
PLAYER Gillom Pettis Timms Foster Askamp Webb Williams Hagiwara (DHO) Jackson Lieberman-Cline Ambers Becenti Tuter MERCURY OPPONENTS (C=SET, I=TIED	22 22 22 22 22 22 22 22 22 22 22 22 22	12 12 12 157 151 158 14 16 16 16 16 11 12 5	13 9 7 12 10 10 4 3 3 6 5 4 0 0 47	2 7 9 3 4 7 1 2 2 4 5 1 0 0 25 21	ST To 5 6 8 8 6 8 4 2 5 5 6 1 1 1 3 3 2 5 5 0 1 1 0 0 0 2 2 2 2 3 3	2 2 2 3 3 5 2 4 1 0 0 6 1 1 0 0 0 4 7	29 27 24 16 16 9 9 7 11 9 4 0 0 84 86	MIN 31.2 30.1 35.8 26.3 18.5 27.7 7.0 13.8 15.5 11.2 4.5 8.0 1.0 202. 202.	52 55 1 33 8 33 66 55 55 7 44 0 0 15 11 10 0 10 0	4 8 7 1 2 	0.8 2.8 5.1 1.0 0.8 2.4 0.3 0.8 0.8 1.0 1.6 0.2 0.0 0.0 15.6 14.6	1.32 1.75 2.63 1.89 0.75 2.43 0.25 0.15 0.17 0.88 0.60 0.00 1.00 0.100 12.25 8.68	700 2 2 3 3 1 1 1 1	0.0 99 0.0 99 0.0 66 0.0 66 0.0 66 0.0 66 0.0 67 0.0 68 0.0 69 0.0 60 0.0 6	54 .43 .11 .75 .32 .29 .00 .08 .00 .31 .08 .11 .00 .00	PTS 15.7 12.6 12.1 8.8 7.5 5.0 3.1 2.9 2.8 2.8 2.6 0.7 0.0 0.0 69.2 65.2	FG 13 10C 9C 7C 7 7 4C 4C 4C 1C 0C 0C 34 33T	27T 19 18C 12C 12 11 8C 9C 9C 8C 3C 0C 1C 81C 75C	FT 11 11C 6T 7C 11 6 0C 2T 3C 2C 0C 0C 35C 31	15 13(9 8C 14 6T 0C 4C 4C 2C 4C 0C	15 9C 9 12C 15 10C 4C 3C 5C 4C 5C 6C 5C 6C 6C 6C 6C 6C	4C 8 1C 2T 4C 5C 1C 0C 0C	9C 11C 9C 4C 0C 9C 9C 9C 9C 9C 9C 9C 9C 9C 9

Date	Opponent	Score	W/L	Record	Attend.	High Scorer	Opponent High Scorer
6/22	CHARLOTTE	76-59	W	1-0	16,102	Pettis - 17	Stinson - 18
6/24	@Houston	55-70	L	1-1	16,285	Foster - 13	Arcain - 23
6/28	@Cleveland	68-63	W	2-1	5,930	Gillom, Pettis - 14	Edwards - 14
6/29	@New York	57-65	L	2-2	17,780	Gillom - 23	Johnson - 20
7/3	@Utah	77-55	W	3-2	6,718	Gillom - 21	Palmer - 19
7/7	NEW YORK	69-50	W	4-2	13,731	Pettis - 25	Johnson - 11
7/9	HOUSTON	69-64	W	5-2	11,892	Gillom - 20	Cooper - 16
7/12	@Utah	51-52	L	5-3	7,076	Foster - 14	Palmer - 15
7/13	@Los Angeles	57-56	W	6-3	10,494	Timms - 17	Burgess - 12
7/16	SACRAMENTO	84-67	W	7-3	12,636	Gillom - 19	Gordon - 19
7/21	@Sacramento	70-57	W	8-3	5,913	Gillom - 19	Byears - 21
7/22	HOUSTON	69-77	L	8-4	12,581	Timms - 24	Cooper - 32
7/25	LOS ANGELES	83-86 (OT)	L	8-5	15,648	Gillom, Pettis - 17	Leslie - 17
7/28	CLEVELAND	64-76	L	8-6	11,012	Gillom - 19	Nemcova - 22
7/30	@Charlotte	67-68	L	8-7	9,166	Gillom - 16	Bullett - 20
7/31	@Cleveland	67-79	L	8-8	7,014	Askamp, Gillom - 12	Nemcova - 17
8/2	@New York	70-78	L	8-9	14,660	Timms - 20	Witherspoon - 20
8/4	SACRAMENTO	83-60	W	9-9	10,898	Pettis - 23	Bolton-Holifield - 22
8/6	UTAH	78-46	W	10-9	11,694	Timms - 18	Baranova - 16
8/7	@Houston	70-74	L	10-10	10,001	Timms - 24	Cooper - 34
8/9	@Charlotte	59-79	L	10-11	10,139	Pettis - 14	Stinson - 25
8/12	NEW YORK	77-67	W	11-11	16,371	Gillom - 23	Hampton - 14
8/14	CLEVELAND	61-55	W	12-11	11,818	Gillom - 19	Jones - 14
8/17	UTAH	71-63 (OT)	W	13-11	14,591	Gillom - 15	Palmer - 21
8/18	@Los Angeles	66-75	L	13-12	10,496	Gillom - 18	Leslie - 26
8/20	@Sacramento	69-54	W	14-12	10,484	Pettis - 18	Bolton-Holifield - 12
8/22	CHARLOTTE	78-63	W	15-12	15,114	Pettis - 27	Congreaves - 13
8/24	LOS ANGELES	73-68 (OT)	W	16-12	17,747	Gillom - 29	Dixon - 25



The second WNBA season got even hotter for the Phoenix Mercury. With the expansion of the league from 8 to 10 teams (Washington and Detroit) and a longer playoff series, Phoenix took their game all the way to the WNBA finals. Under the guidance of head coach **Cheryl Miller**, the team posted a 19-11 record and a second trip to the playoffs. The Mercury ended the regular season on a positive note posting a 7-2 record for the month of August, with a 4-0 record at home. **Jennifer Gillom** made two buzzer beater shots that not only led Phoenix into overtime victories, but also helped the Mercury advance to the playoffs. In June and July the Mercury posted a winning record of 12-9 with Gillom leading the way in scoring and rebounding. She was also named Player of the Week for the week of July 12th.


The 1998 Phoenix squad featured seven international players. The Mercury drafted the talented 6'8", 19 year old Russian, Maria Stepanova, in the first round (8th pick) of the 1998 draft. Three players were from Australia (Michelle Griffiths, Kristi Harrower, Michele Timms), one from Slovakia (Andrea Kuklova), Germany (Marlies Askamp) and Japan (Mikiko **Hagiwara**). Hagiwara, Kuklova and Stepanova all had traveling interpreters during the season.

Gillom became the second player in WNBA history (behind Cynthia Cooper) to surpass the 1,000 point mark in her career and ended the season with 1,064 points. She finished the season ranked second in the league in scoring, fifth in rebounding, sixth in three-point field goal percentage and tenth in steals. Gillom was named to the All-WNBA first team and led the team in scoring for the second straight season, averaging 20.8 ppg.

Phoenix faced the Cleveland Rockers in the first round of the WNBA playoffs. The Mercury finished the semi-final series with a 2-1 record. The Mercury defeated the Rockers in game one of the semi-finals in front of their home crowd (78-68). Phoenix had a heart breaking loss in game two in Cleveland by one point (67-66). In game three, **Bridget Pettis** led all scorers recording 27 points and 11 rebounds and helped secure the Mercury win (71-60). Gillom led the series against Cleveland averaging 19.7 ppg and 7.3 rpg. The Mercury advanced to the WNBA Finals where they faced the defending World Champion Houston Comets. The Mercury were victorious in game one at America West Arena (54-51). Michele Timms turned up the heat in game two of the Finals at Houston and led the team with 21 points (7-18 FG, 2-8 3-pt FG, 5-5 FT). The two teams went into overtime but the Comets came away with the win (74-69). The Comets won game three (80-71) and walked away with the WNBA Championship title. Gillom led the team in scoring and rebounding in the playoffs, posting an average of 17.0 ppg and 7.8 rpg.

The Mercury had arguably the best bench around the league. Phoenix was 11-2 when their bench scored 20+ points in a game. The bench posted an all-time high 47 points in an 88-59 victory vs. Washington on 8/4. Marlies Askamp led the bench during the season in scoring and rebounding, averaging 5.3 ppg and 3.3 rpg.

The Mercury fans filled the stands and kept Phoenix ranked in the top three in the league for attendance, averaging 13,765.



1998 (19-11)

ROW ONE: Kristi Harrower, Mikiko Hagiwara, Bridget Pettis, Jennifer Gillom, Michele Timms, Michelle Griffiths, Brandy Reed, Andrea Kuklova. **ROW TWO:** Trainer Carolyn Griffiths, Assistant Coach Kathy Anderson, Assistant Coach Ernie Carr, Umeki Webb, Marlies Askamp, Maria Stepanova, Toni Foster, Head Coach Cheryl Miller, Assistant Coach Carrie Graf.



1998 MERCURY FINAL STATISTICS

			FIE	LD GO	ALS	3-P	OINT	FG	FRE	E THR	ows	REE	BOUN	IDS								
PLAYER		S MIN		FGA	PCT	FG			FT	FTA		OFF	DEF	TOT			DQ			BLK	PTS	AVG
Gillom	30 3		228	492	.463	31	82	.378	137	195	.703	62	157	219	42	94	1	50	89	10	624	20.8
Pettis	30 2		113	300	.377	35	123	.285	77	89	.865	34	69	103	62	75	0	29	62	9	338	11.3
Griffiths	30 2		93	184	.505	11	23	.478	78	98	.796	45	88	133	41	48	0	44	52	5	275	9.2
Timms	30 3			223	.318	31	104	.298	34	49	.694	18	56	74	158	76	0	38	69	4	207	6.9
Webb	30 3			161	.366	4	14	.286	39	59	.661	47	69	116	92	105	2	47	41	21	161	5.4
Askamp	26 (49	104	.471	0	0		41	62	.661	36	49	85	12	45	0	12	22	7	139	5.3
Reed	24 (95	.526	2	8	.250	22	31	.710	36	42	78	20	30	0	18	33	7	124	5.2
Foster	16		28	60	.467	0	0		23	30	.767	10	20	30	19	20	0	14	15	5	79	4.9
Kuklova	29			95	.400	1	7	.143	20	36	.556	19	18	37	31	40	0	18	40	4	97	3.3
Stepanova	20 (26	61	.426	0	0		14	22	.636	17	21	38	7	29	0	3	9	11	66	3.3
Jordan	6 (5	8	.625	0	0		5	7	.714	1	4	5	4	4	0	0	1	0	15	2.5
Harrower	30 (19	52	.365	11	32	.344	21	28	.750	2	19	21	52	25	0	15	31	3	70	2.3
Hagiwara	10 (8	21	.381	4	12	.333	2	3	.667	0	2	2	3	4	0	0	5	0	22	2.2
Johnson (TOT)	6 (0	6	.000	0	0		2	4	.500	3	7	10	0	5	0	2	3	0	2	0.3
MERCURY	30	607		1856	.424	130	405	.321	513	709	.724	327	614	941	543	595	3	288	483	86	2217	73.9
OPPONENTS	30	607	758	1747	.434	77	244	.316	432	601	.719	298	643	941	406	664	9	242	581	96	2025	67.5
				AME H		-				ERAG				-				- CAF			ıs	
PLAYER		- SING		AME H		– PTS	MIN			ERAGI AST	E PER STL	GAN TC) B		PTS		 FGA				IS B AST	PTS
Gillom	MII 44	13		ST T	D BL	PTS 36	32.1	N R	EB 7.3	AST 1.4	STL 1.67	TC 3.0	B	33	20.8	13C	FGA 27T		FT/	A REI	AST 4C	36C
Gillom Pettis	MII 44 38	13 8	AST	ST T 5 7 4 6	D BL	PTS 36 23	32.1 28.3	N R	EB 7.3 6.4	AST 1.4 2.1	STL 1.67 0.97	3.0 2.1	B 0.	33 30	20.8 11.3	13C 10	FGA 27T 19C	11C	FT/ 150 13	A REI	AST 4C 7	36C 27
Gillom Pettis Griffiths	MII 44 38 38	13 8 9	AST 4 6 4	ST T 5 7 4 6 9 5	0 BL 2 1 1 2 2	36 23 18	32.1 28.3 26.0	N R	EB 7.3 6.4 1.4	1.4 2.1 1.4	1.67 0.97 1.47	3.0 2.1 1.7	B 0 0. 1 0. 7 0	33 2 30 .17	20.8 11.3 9.2	13C 10 7C	27T 19C 13C	11 11 8C	FT/ 150 13 90	A REI 131 9 9 90	4C 7 4C	36C 27 18C
Gillom Pettis Griffiths Timms	MII 44 38 38 41	13 8 9 7	AST 4 6 4 9	5 7 4 6 9 5 4 6	D BL 2 5 1 5 2 5 2	36 23 18 15	32.1 28.3 26.0 31.1	N R 1 7 3 3 0 4	7.3 6.4 1.4 1.5	1.4 2.1 1.4 5.3	1.67 0.97 1.47 1.27	3.0 2.1 1.7 2.3	D B O O. I O. 7 O	33 2 30 .17 .13	20.8 11.3 9.2 6.9	13C 10 7C 9	27T 19C 13C 18	11 11 8C 6	150 13 90 90	A REI 3 13 1 9 2 9C 3 7T	AST 4C 7 4C 9T	36C 27 18C 24
Gillom Pettis Griffiths Timms Webb	44 38 38 41 45	13 8 9 7 7	4 6 4 9 8	5 7 4 6 9 5 4 6 4 4 4	D BL 2 2 1 2 2 2 3 3	36 23 18 15 15	32.1 28.3 26.0 31.1 28.2	N R 3 3 3 4 2 3	EB 7.3 6.4 1.4 1.5 6.9	1.4 2.1 1.4 5.3 3.1	1.67 0.97 1.47 1.27 1.57	3.0 2.1 1.7 2.3	D B O O. I O. 7 O 3 O 1 O.	33 2 30 .17 .13	20.8 11.3 9.2 6.9 5.4	13C 10 7C 9 7C	27T 19C 13C 18 11C	11 0 11 8C 6 6	FT/ 150 13 90 90 6T	A REI 3131 9 2 9C 2 7T 10	B AST 4C 7 4C 9T 8C	36C 27 18C 24 15C
Gillom Pettis Griffiths Timms Webb Askamp	44 38 38 41 45 24	13 8 9 7 7 11	4 6 4 9 8 2	5 7 4 6 9 5 4 6 4 4 2 4	D BL 2 2 1 2 2 2 3 3	36 23 18 15 15 13	32.1 28.3 26.0 31.1 28.2 12.3	N R 1 7 3 3 0 4 1 2 2 3 3 3	7.3 i.4 i.4 i.5 i.9	1.4 2.1 1.4 5.3 3.1 0.5	1.67 0.97 1.47 1.27 1.57 0.46	3.0 2.1 1.7 2.3 1.4 0.8	D B O O. I O. 7 O 3 O 4 O. 3 O.	33 30 .17 .13 .70 27	20.8 11.3 9.2 6.9 5.4 5.3	13C 10 7C 9 7C 6C	27T 19C 13C 18 11C	110 11 8C 6 6C 8	150 13 90 90 6T	A REI 9 9 9C 7T 10	B AST 4C 7 4C 9T 8C 4	36C 27 18C 24 15C 16
Gillom Pettis Griffiths Timms Webb Askamp Reed	44 38 38 41 45 24	13 8 9 7 7 11 8	4 6 4 9 8 2 4	5 7 4 6 9 5 4 6 4 4 4 4 4 4 4 4 4 4 4 4 4 4 4 4 4	D BL 2 5 1 5 2 7 3 1 1	9TS 36 23 18 15 15 13 13	32.1 28.3 26.0 31.1 28.2 12.3	N R 3 3 3 3 5 3 3 3 3 3 3 3 3 3	7.3 i.4 i.4 i.5 i.9 i.3	1.4 2.1 1.4 5.3 3.1 0.5 0.8	1.67 0.97 1.47 1.27 1.57 0.46 0.75	3.0 2.1 1.7 2.3 1.4 0.8 1.4	B 0 0.1 0.7 0 0.3 0 0.1 0.3 0.1 0.1 0.1 0.1 0.1 0.1 0.1 0.1 0.1 0.1	33 30 .17 .13 .70 27 29	20.8 11.3 9.2 6.9 5.4 5.3 5.2	13C 10 7C 9 7C 6C 6C	27T 19C 13C 18 11C 11 9C	11 11 8C 6 6C 8 5C	9C 6T 110 9C 7C	A REI 9 9 9C 7T 10 11C 8C	B AST 4C 7 4C 9T 8C 4 4C	36C 27 18C 24 15C 16 13C
Gillom Pettis Griffiths Timms Webb Askamp Reed Foster	MII 44 38 38 41 45 24 24	13 8 9 7 7 11 8 5	4 6 4 9 8 2 4 3	5 T T 5 7 4 6 9 5 4 6 4 4 4 4 4 2 4 3 4 2 2 4 3 2 2 2 2 2 2	D BL 2 1 1 2 3 4 1 1 1 2 2	9TS 36 23 18 15 15 13 14	32.1 28.3 26.0 31.1 28.2 12.3 10.6 13.6	N R 1 7 3 3 3 3 3 4 0 4 1 22 3 3 3 3 3 5 1	EB	1.4 2.1 1.4 5.3 3.1 0.5 0.8 1.2	1.67 0.97 1.47 1.27 1.57 0.46 0.75 0.88	3.0 2.1 1.7 2.3 1.4 0.8 1.4	B 0 0.1 0.7 0 0.3 0.1 0.3 0.1 0.1 0.1 0.1 0.1 0.1 0.1 0.1 0.1 0.1	33 2 30 .17 .13 .70 .27 .29 .31	20.8 11.3 9.2 6.9 5.4 5.3 5.2 4.9	13C 10 7C 9 7C 6C 6C 7	27T 19C 13C 18 11C 11 9C 12	110 110 8C 6 6C 8 5C 7	FT/ 150 13 90 90 61 110 70 8	A REI 9 9 9 0 7 7 10 10 11 0 12 12	8 AST 4C 7 4C 9T 8C 4 4C 3T	36C 27 18C 24 15C 16 13C 16
Gillom Pettis Griffiths Timms Webb Askamp Reed Foster Kuklova	MIII 44 38 38 41 45 24 27 24	13 8 9 7 7 11 8 5	AST 4 6 4 9 8 2 4 3 3	5 7 4 6 9 5 4 6 4 4 4 4 4 4 4 4 4 4 4 4 4 4 4 4 4	D BL 2 3 4 1 1 1 2 2 2 2 2 2 4 3 4 1 4 1 2 2 2 2 2	9TS 36 23 18 15 15 13 13 14 10	32.1 28.3 26.0 31.1 28.2 12.3 10.6 13.6	N R 1 7 3 3 3 4 2 2 3 3 3 3 3 5 1 7 1	EB 7.3 6.4 1.4 1.5 6.9 6.3 1.9	AST 1.4 2.1 1.4 5.3 3.1 0.5 0.8 1.2 1.1	1.67 0.97 1.47 1.27 1.57 0.46 0.75 0.88 0.62	3.0 2.1 1.7 2.3 1.4 0.8 1.4	B 0 0.1 0.7 0 0.3 0.1 0.3 0.1 0.3 0.1 0.1 0.1 0.1 0.1 0.1 0.1 0.1 0.1 0.1	33 3 30 .17 .13 .70 .27 .29 .31 .14	20.8 11.3 9.2 6.9 5.4 5.3 5.2 4.9	13C 10 7C 9 7C 6C 6C 7 4C	27T 19C 13C 18 11C 11 9C 12 7C	11 11 11 11 11 11 11 11 11 11 11 11 11	9C 6T 110 9C 8 110	9 131 9 9C 9C 7T 10 11 10 11 8C 12 5C	3 AST 4C 7 4C 9T 8C 4 4C 3T 3C	36C 27 18C 24 15C 16 13C 16 10C
Gillom Pettis Griffiths Timms Webb Askamp Reed Foster Kuklova Stepanova	MIII 44 38 38 41 45 24 27 24 27	13 8 9 7 7 11 8 5 5	AST 4 6 4 9 8 2 4 3 3	5	D BL 2 5 1 5 2 5 2 1 1 1 1 2 2 5 2 2 2 2 2 2	9TS 36 23 18 15 13 13 14 10 15	32.1 28.3 26.0 31.1 28.2 12.3 10.6 13.6 11.7 6.5	N R 1 7 33 3 30 4 1 22 33 33 3 55 1 1 1	EB 7.3 7.4 7.5 7.5 7.5 7.6 7.7 7.7 7.7 7.7 7.7 7.7 7.7 7.7 7.7	AST 1.4 2.1 1.4 5.3 3.1 0.5 0.8 1.2 1.1 0.3	1.67 0.97 1.47 1.27 1.57 0.46 0.75 0.88 0.62 0.15	3.0 2.1 1.7 2.3 1.4 0.8 1.4 0.9	B 0 0.1 0.7 0 0.3 0.1 0.1 0.1 0.1 0.1 0.1 0.1 0.1 0.1 0.1	33 3 30 .17 .13 .70 .27 .29 .31 .14 .55	20.8 11.3 9.2 6.9 5.4 5.3 5.2 4.9 3.3	13C 10 7C 9 7C 6C 6C 7 4C 7C	27T 19C 13C 18 11C 11 9C 12 7C 13C	11 8C 6 6C 8 5C 7 4C 2C	FT/ 150 13 90 90 6T 110 70 8 100 40	9 PC 9C 131 9 9C 110 110 110 110 110 110 110 110 110 11	8 AST 4C 7 4C 9T 8C 4 4C 3T 3C 1C	36C 27 18C 24 15C 16 13C 16 10C 15C
Gillom Pettis Griffiths Timms Webb Askamp Reed Foster Kuklova Stepanova Jordan	MIII 44 38 38 41 45 24 27 24 20 17	13 8 9 7 7 11 8 5 5 8 2	AST 4 6 4 9 8 2 4 3 1 2	51 To 5 7 4 6 6 9 5 4 6 4 4 4 4 4 2 2 4 2 2 2 2 2 2 2 2 0 1 1	D BL 2 3 1 3 2 4 1 1 1 2 2 2 2 0	9 PTS 36 23 18 15 15 13 14 10 15 9	32.1 28.3 26.0 31.1 28.2 12.3 10.6 13.6 11.7 6.5 5.0	N R 1 7 3 3 3 3 4 4 2 2 3 3 3 3 3 5 3 7 1 1 0	EB	AST 1.4 2.1 1.4 5.3 3.1 0.5 0.8 1.2 1.1 0.3 0.7	1.67 0.97 1.47 1.27 1.57 0.46 0.75 0.88 0.62 0.15 0.00	1.7 2.3 1.7 2.3 1.4 0.8 1.4 0.9 1.4 0.5 0.2	D B D 0. I 0. 7 0 3 0 1 0. 3 0. 1 0. 9 0. 1 0. 9 0. 1 0. 2 0.	33 3 30 .17 .13 .70 .27 .29 .31 .14 .55 .00	20.8 11.3 9.2 6.9 5.4 5.3 5.2 4.9 3.3 3.3 2.5	13C 10 7C 9 7C 6C 6C 7 4C 7C 3T	27T 19C 13C 18 11C 11 9C 12 7C 13C 7	11 8C 6 6C 8 5C 7 4C 2C 4	FT/ 150 13 90 90 6T 110 70 8 100 40 8	9 PC 9C 7T 10 11 10 11 10 11 10 11 10 11 10 11 10 11 10 11 10 11 10 11 10 11 10 11 10 11 10 11 10 11 10 11 10 11 10 11 10 11 10 11 10 11 10 11 10 11 10 11 10 11 10 11 10 11 10 11 10 11 10 11 10 11 10 11 10 11 10 11 10 11 10 11 10 11 10 11 10 11 10 11 10 11 10 11 10 11 10 11 10 11 10 11 10 11 10 11 10 11 10 11 10 11 10 11 10 11 10 11 10 11 10 11 10 11 10 11 10 11 10 11 10 11 10 11 10 11 10 11 10 11 10 11 10 11 10 11 10 11 10 11 10 11 10 11 10 11 10 11 10 11 10 11 10 11 10 11 10 11 10 11 10 11 10 11 10 11 10 11 10 11 10 11 10 11 10 11 10 11 10 11 10 11 10 11 10 11 10 11 10 10	B AST 4C 7 4C 9T 8C 4 4C 3T 3C 1C 3	36C 27 18C 24 15C 16 13C 16 10C 15C 9C
Gillom Pettis Griffiths Timms Webb Askamp Reed Foster Kuklova Stepanova Jordan Harrower	MIII 44 38 38 41 45 24 27 24 20 17 20	13 8 9 7 7 11 8 5 5 8 2 4	AST 4 6 4 9 8 2 4 3 3 1 2 7	51 To 5 7 4 6 6 9 5 4 6 4 4 4 4 4 4 4 4 4 4 4 4 4 4 4 4 4	D BL 2 5 1 5 2 5 1 1 7 2 7 7 7 7 7 7 7 7 7 7 7 7 7 7 7 7	9 PTS 36 23 18 15 15 13 13 14 10 15 9 7	32.1 28.3 26.0 31.1 28.2 12.3 10.6 13.6 11.7 6.5 5.0	N R 1 7 33 33 34 40 4 1 22 33 33 33 35 5 3 17 1 1 1 1 1 1 1 1 1 1 1 1 1 1 1 1 1	EB	1.4 2.1 1.4 5.3 3.1 0.5 0.8 1.2 1.1 0.3 0.7 1.7	1.67 0.97 1.47 1.27 1.57 0.46 0.75 0.88 0.62 0.15 0.00 0.50	1.7 2.3 1.4 0.8 1.4 0.9 1.4 0.9 1.4	B 0 0 0 0 0 0 0 0 0 0 0 0 0 0 0 0 0 0 0	33 3 30 .17 .13 .70 .27 .29 .31 .14 .55 .00 .10	20.8 11.3 9.2 6.9 5.4 5.3 5.2 4.9 3.3 3.3 2.5 2.3	13C 10 7C 9 7C 6C 6C 7 4C 7C 3T 3C	27T 19C 13C 18 11C 11 9C 12 7C 13C 7 5C	11 8C 6 6C 8 5C 7 4C 2C 4 4C	FT/ 150 13 90 90 6T 110 70 8 100 40 8	A REI 9 9 9 7 10 11 10 11 10 11 10 12 12 12 12 12 14 16 17 10 10 10 10 10 10 10 10 10 10	3 AST 4 C 7 4 C 9 T 8 C 4 4 C 3 T 3 C 1 C 3 7 C	36C 27 18C 24 15C 16 13C 16 10C 15C 9C 7C
Gillom Pettis Griffiths Timms Webb Askamp Reed Foster Kuklova Stepanova Jordan Harrower Hagiwara	MIII 44 38 38 41 45 24 27 24 20 17 20 15	13 8 9 7 7 11 8 5 5 8 2 4 2	AST 4 6 4 9 8 2 4 3 3 1 2 7 2	51 To 5 7 4 6 6 9 5 4 6 6 4 2 2 2 2 2 2 2 2 2 0 1 2 2 0 2 2 0 1 2 2 0 2 2 0 1 2 2 0 1 2 2 0 1 2 2 0 1 2 2 0 1 2 2 0 1 2 2 0 1 2 2 0 1 2 2 0 1 2 2 0 1 2 2 0 1 2 2 0 1 2 2 0 1 2 2 0 1 2 2 0 1 2 2 0 1 2 2 0 1 2 2 0 1 2 2 0 1 2 2 0 1 2 2 0 1 2 2 0 1 2 2 0 1 2 2 0 1 2 2 0 1 2 2 0 1 2 2 0 1 2 2 0 1 2 2 0 1 2 2 0 1 2 2 0 1 2 2 0 1 2 2 0 1 2 2 0 1 2 2 0 1 2 2 0 1 2 2 0 1 2 2 0 1 2 2 0 1 2 2 0 1 2 2 0 1 2 2 0 1 2 2 0 1 2 2 0 1 2 2 0 1 2 2 0 1 2 2 0 1 2 2 0 1 2 2 0 1 2 2 0 1 2 2 0 1 2 2 0 1 2 2 0 1 2 2 0 1 2 2 0 1 2 2 0 1 2 2 0 1 2 2 0 1 2 2 0 1 2 2 0 1 2 2 0 1 2 2 0 1 2 2 0 1 2 2 0 1 2 2 0 1 2 2 0 1 2 2 0 1 2 2 0 1 2 2 0 1 2 2 0 1 2 2 0 1 2 2 0 1 2 2 0 1 2 2 0 1 2 2 0 1 2 2 0 1 2 2 0 1 2 2 0 1 2 2 0 1 2 2 0 1 2 2 0 1 2 2 0 1 2 2 0 1 2 2 0 1 2 2 0 1 2 2 0 1 2 2 0 1 2 2 0 1 2 2 0 1 2 2 0 1 2 2 0 1 2 2 0 1 2 2 0 1 2 2 0 1 2 2 0 1 2 2 0 1 2 2 0 1 2 2 0 1 2 2 0 1 2 2 0 1 2 2 0 1 2 2 0 1 2 2 0 1 2 2 0 1 2 2 0 1 2 2 0 1 2 2 0 1 2 2 0 1 2 2 0 1 2 2 0 1 2 2 0 1 2 2 0 1 2 2 0 1 2 2 0 1 2 2 0 1 2 2 0 1 2 2 0 1 2 2 0 1 2 2 0 1 2 2 0 1 2 2 0 1 2 2 0 1 2 2 0 1 2 2 0 1 2 2 0 1 2 2 0 1 2 2 0 1 2 2 0 1 2 2 0 1 2 2 0 1 2 2 0 1 2 2 0 1 2 2 0 1 2 2 0 1 2 2 0 1 2 2 0 1 2 2 0 1 2 2 0 1 2 2 0 1 2 2 0 1 2 2 0 1 2 2 0 1 2 2 0 1 2 2 0 1 2 2 0 1 2 2 0 1 2 2 0 1 2 2 0 1 2 2 0 1 2 2 0 1 2 2 0 1 2 2 0 1 2 0 1 2 0 1 2 0 1 2 0 1 2 0 1 2 0 1 2 0 1 2 0 1 2 0 1 2 0 1 2 0 1 2 0 1 2 0 1 2 0 1 2 0 1 2 0 1 2 0 1 2 0 1 2 0 1 2 0 1 2 0 1 2 0 1 2 0 1 2 0 1 2 0 1 2 0 1 2 0 1 2 0 1 2 0 1 2 0 1 2 0 1 2 0 1 2 0 1 2 0 1 2 0 1 2 0 1 2 0 1 2 0 1 2 0 1 2 0 1 2 0 1 2 0 1 2 0 1 2 0 1 2 0 1 2 0 1 2 0 1 2 0 1 2 0 1 2 0 1 2 0 1 2 0 1 2 0 1 2 0 1 2 0 1 2 0 1 2 0 1 2 0 1 2 0 1 2 0 1 2 0 1 2 0 1 2 0 1 2 0 1 2 0 1 2 0 1 2 0 1 2 0 1 2 0 1 2 0 1 2 0 1 2 0 1 2 0 1 2 0 1 2 0 1 2 0 1 2 0 1 2 0 1 2 0 1 2 0 1 2 0 1 2 0 1 2 0 1 2 0 1 2 0 1 2 0 1 2 0 1 2 0 1 2 0 1 2 0 1 2 0 1 2 0 1 2 0 1 2 0 1 2 0 1 2 0 1 2 0 1 2 0 1 2 0 1 2 0 1 2 0 1 2 0 1 2 0 1 2 0 1 2 0 1 2 0 1 2 0 1 2 0 1 2 0 1 2 0 1 2 0 1 2 0 1 2 0 1 2 0 1 2 0 1 2 0 1 2 0 1 2 0 1 2 0 1 2 0 1 2 0 1 2 0 1 2 0 1 2 0 1 2 0 1 2 0 1 2 0	D BL 2 5 1 5 2 5 1 1 1 1 2 2 6 2 1 1 1 1 2 0 1 1 0 1 1 1 1 1 1 1 1 1 1	9 7 8	32.1 28.3 26.0 31.1 28.2 12.3 10.6 13.6 11.7 6.5 5.0 11.8	N R 1 7 33 33 40 42 22 33 35 55 11 1 00 1 00 1 00 1 00 1 00 1 00 1	EB	1.4 2.1 1.4 5.3 3.1 0.5 0.8 1.2 1.1 0.3 0.7 1.7	1.67 0.97 1.47 1.27 1.57 0.46 0.75 0.88 0.62 0.15 0.00 0.50	10 3.0 2.1 1.7 2.3 1.4 0.8 1.4 0.9 1.4 0.5 0.2 1.0	BO 0. 0. 1 0. 7 0 0 3 0 0 1 0. 3 0 0 1 0 0 0 0 1 0 0 0 0 0 0 0 0 0 0 0	33 3 30 .17 .13 .70 .27 .29 .31 .14 .55 .00 .10 .00	20.8 11.3 9.2 6.9 5.4 5.3 5.2 4.9 3.3 3.3 2.5 2.3 2.2	13C 10 7C 9 7C 6C 6C 7 4C 7C 3T 3C 4	27T 19C 18 11C 11 9C 12 7C 13C 7 5C 9	FT 11C 11 8C 6 6C 8 5C 7 4C 2C 4 4C 2T	FT/ 150 13 90 90 6T 110 70 8 100 40 8 40 40	A REI 131 9 19 10 11 10 11 10 11 10 10 10 10	B AST 4C 7 4C 9T 8C 4 4C 3T 3C 1C 3 7C 2T	36C 27 18C 24 15C 16 13C 16 10C 15C 9C 7C 9
Gillom Pettis Griffiths Timms Webb Askamp Reed Foster Kuklova Stepanova Jordan Harrower Hagiwara Johnson (TOT)	MIII 44 38 38 41 45 24 27 24 20 17 20 15	13 8 9 7 7 11 8 5 5 8 2 4 2 4	AST 4 6 4 9 8 2 4 3 3 1 2 7 2 0	51 To 5 7 4 6 6 9 5 4 6 6 4 4 4 4 2 2 2 2 2 2 2 2 2 2 2 2 2	D BL 2 5 1 5 2 5 1 1 7 2 7 7 7 7 8 8 8 8 8 8 8 8 8 8 8 8 8 8	PTS 36 23 18 15 15 13 14 10 15 9 7 8 1	32.1 28.3 26.0 31.1 28.2 12.3 10.6 13.6 11.7 6.5 5.0 11.8 5.9	N R 1 7 7 1 22 33 33 35 11 1 1 1 1 1 1 1 1 1 1 1 1 1 1	EB 7.3 6.4 1.4 1.5 6.9 1.3 1.9 1.3 1.9 1.8 1.7	1.4 2.1 1.4 5.3 3.1 0.5 0.8 1.2 1.1 0.3 0.7 1.7 0.3 0.0	1.67 0.97 1.47 1.27 1.57 0.46 0.75 0.88 0.62 0.15 0.00 0.50 0.00 0.33	10 3.0 2.1 1.7 2.3 1.4 0.8 1.4 0.9 1.4 0.5 0.2 1.0 0.5	D B O O. O O. O O. O O. O O. O O. O O. O	33 3 30 .17 .13 .70 27 29 31 .14 .55 00 .10 00 00	20.8 11.3 9.2 6.9 5.4 5.3 5.2 4.9 3.3 3.3 2.5 2.3 2.2 0.3	13C 10 7C 9 7C 6C 6C 7 4C 7C 3T 3C 4 0C	27T 19C 13C 18 11C 11 9C 12 7C 13C 7 5C 9 3C	FT 11C 11 8C 6 6C 8 5C 7 4C 2C 4 4C 2T 1C	FT/ 150 13 90 6T 110 70 8 100 40 8 40 40 40	PA REI 137 9 9C 7T 10 11(C 11(C 11(C 12(C 12(C 12(C 12(C 12(C	8C 4 4C 3T 3C 1C 3 7 7C 2T 0C	36C 27 18C 24 15C 16 13C 16 10C 15C 9C 7C 9
Gillom Pettis Griffiths Timms Webb Askamp Reed Foster Kuklova Stepanova Jordan Harrower Hagiwara	MIII 44 38 38 41 45 24 27 24 20 17 20 15	13 8 9 7 7 11 8 5 5 8 2 4 2 4 4 2 4	AST 4 6 4 9 8 2 4 3 3 1 2 7 2	51 To 5 7 4 6 6 9 5 4 6 6 4 2 2 2 2 2 2 2 2 2 0 1 2 2 0 2 2 0 1 2 2 0 2 2 0 1 2 2 0 1 2 2 0 1 2 2 0 1 2 2 0 1 2 2 0 1 2 2 0 1 2 2 0 1 2 2 0 1 2 2 0 1 2 2 0 1 2 2 0 1 2 2 0 1 2 2 0 1 2 2 0 1 2 2 0 1 2 2 0 1 2 2 0 1 2 2 0 1 2 2 0 1 2 2 0 1 2 2 0 1 2 2 0 1 2 2 0 1 2 2 0 1 2 2 0 1 2 2 0 1 2 2 0 1 2 2 0 1 2 2 0 1 2 2 0 1 2 2 0 1 2 2 0 1 2 2 0 1 2 2 0 1 2 2 0 1 2 2 0 1 2 2 0 1 2 2 0 1 2 2 0 1 2 2 0 1 2 2 0 1 2 2 0 1 2 2 0 1 2 2 0 1 2 2 0 1 2 2 0 1 2 2 0 1 2 2 0 1 2 2 0 1 2 2 0 1 2 2 0 1 2 2 0 1 2 2 0 1 2 2 0 1 2 2 0 1 2 2 0 1 2 2 0 1 2 2 0 1 2 2 0 1 2 2 0 1 2 2 0 1 2 2 0 1 2 2 0 1 2 2 0 1 2 2 0 1 2 2 0 1 2 2 0 1 2 2 0 1 2 2 0 1 2 2 0 1 2 2 0 1 2 2 0 1 2 2 0 1 2 2 0 1 2 2 0 1 2 2 0 1 2 2 0 1 2 2 0 1 2 2 0 1 2 2 0 1 2 2 0 1 2 2 0 1 2 2 0 1 2 2 0 1 2 2 0 1 2 2 0 1 2 2 0 1 2 2 0 1 2 2 0 1 2 2 0 1 2 2 0 1 2 2 0 1 2 2 0 1 2 2 0 1 2 2 0 1 2 2 0 1 2 2 0 1 2 2 0 1 2 2 0 1 2 2 0 1 2 2 0 1 2 2 0 1 2 2 0 1 2 2 0 1 2 2 0 1 2 2 0 1 2 2 0 1 2 2 0 1 2 2 0 1 2 2 0 1 2 2 0 1 2 2 0 1 2 2 0 1 2 2 0 1 2 2 0 1 2 2 0 1 2 2 0 1 2 2 0 1 2 2 0 1 2 2 0 1 2 2 0 1 2 2 0 1 2 2 0 1 2 2 0 1 2 2 0 1 2 2 0 1 2 2 0 1 2 2 0 1 2 2 0 1 2 2 0 1 2 2 0 1 2 2 0 1 2 2 0 1 2 2 0 1 2 2 0 1 2 2 0 1 2 2 0 1 2 2 0 1 2 2 0 1 2 2 0 1 2 2 0 1 2 2 0 1 2 2 0 1 2 2 0 1 2 2 0 1 2 2 0 1 2 2 0 1 2 2 0 1 2 2 0 1 2 2 0 1 2 2 0 1 2 0 1 2 0 1 2 0 1 2 0 1 2 0 1 2 0 1 2 0 1 2 0 1 2 0 1 2 0 1 2 0 1 2 0 1 2 0 1 2 0 1 2 0 1 2 0 1 2 0 1 2 0 1 2 0 1 2 0 1 2 0 1 2 0 1 2 0 1 2 0 1 2 0 1 2 0 1 2 0 1 2 0 1 2 0 1 2 0 1 2 0 1 2 0 1 2 0 1 2 0 1 2 0 1 2 0 1 2 0 1 2 0 1 2 0 1 2 0 1 2 0 1 2 0 1 2 0 1 2 0 1 2 0 1 2 0 1 2 0 1 2 0 1 2 0 1 2 0 1 2 0 1 2 0 1 2 0 1 2 0 1 2 0 1 2 0 1 2 0 1 2 0 1 2 0 1 2 0 1 2 0 1 2 0 1 2 0 1 2 0 1 2 0 1 2 0 1 2 0 1 2 0 1 2 0 1 2 0 1 2 0 1 2 0 1 2 0 1 2 0 1 2 0 1 2 0 1 2 0 1 2 0 1 2 0 1 2 0 1 2 0 1 2 0 1 2 0 1 2 0 1 2 0 1 2 0 1 2 0 1 2 0 1 2 0 1 2 0 1 2 0 1 2 0 1 2 0 1 2 0 1 2 0 1 2 0 1 2 0 1 2 0 1 2 0 1 2 0 1 2 0 1 2 0 1 2 0 1 2 0 1 2 0 1 2 0 1 2 0 1 2 0 1 2 0 1 2 0 1 2 0 1 2 0 1 2 0 1 2 0 1 2 0 1 2 0 1 2 0 1 2 0 1 2 0 1 2 0 1 2 0 1 2 0 1 2 0 1 2 0 1 2 0 1 2 0 1 2 0	D BL 2 5 1 6 2 6 1 7 1 1 1 2 2 1 1 1 2 2 1 1 1 1 2 1 2 7	9 7 8	32.1 28.3 26.0 31.1 28.2 12.3 10.6 13.6 11.7 6.5 5.0 11.8	N R 1 7 7 1 1 22 33 33 35 31 7 11 1 1 1 1 1 1 1 1 1 1 1 1 1 1 1 1	EB	1.4 2.1 1.4 5.3 3.1 0.5 0.8 1.2 1.1 0.3 0.7 1.7	1.67 0.97 1.47 1.27 1.57 0.46 0.75 0.88 0.62 0.15 0.00 0.50	10 3.0 2.1 1.7 2.3 1.4 0.8 1.4 0.9 1.4 0.5 0.2 1.0	D B O O. O O. O O. O O. O O. O O. O O. O	33 3 30 .17 .13 .70 .27 .29 .31 .14 .55 .00 .10 .00 .00 .87	20.8 11.3 9.2 6.9 5.4 5.3 5.2 4.9 3.3 3.3 2.5 2.5 2.3 2.2 0.3	13C 10 7C 9 7C 6C 6C 7 4C 7C 3T 3C 4	27T 19C 18 11C 11 9C 12 7C 13C 7 5C 9	FT 11C 11 8C 6 6C 8 5C 7 4C 2C 4 4C 2T	FT// 150 150 133 9C 9C 6T 110 7C 8 1000 4C 8 4C 4 2C 45	A REI 9 9C 9C 7T 10 10 11C 11C 12C 8C 8C 8C 9 4C 4C 47	8C 4 4C 3T 3C 1C 3 7C 2T 0C 27C	36C 27 18C 24 15C 16 13C 16 10C 15C 9C 7C 9

	0 52/15011	9/11/12	•	P/ 1171 E			
Date	Opponent	Score	W/L	Record	Attend.	High Scorer	Opponent High Scorer
6/11	@Sacramento	73-70	W	1-0	7,816	Gillom - 20	Bolton-Holifield - 15
6/14	LOS ANGELES	70-60	W	2-0	13,057	Gillom - 20	Leslie - 18
6/15	WASHINGTON	69-54	W	3-0	12,522	Gillom - 19	McCray - 20
6/21	CHARLOTTE	71-72	L	3-1	13,503	Pettis - 20	Reid - 21
6/24	HOUSTON	69-66	W	4-1	12,622	Pettis - 20	Cooper - 27
6/26	UTAH	96-63	W	5-1	13,676	Gillom - 19	Baranova - 12
6/28	@Washington	86-69	W	6-1	15,191	Pettis - 23	Page - 18
6/29	@New York	68-71	L	6-2	12,683	Griffiths - 15	Johnson, Witherspoon - 23
7/2	@Cleveland	76-61	W	7-2	7,990	Gillom - 29	Fijalkowski - 16
7/4	@Charlotte	66-68	L	7-3	8,210	Pettis - 7	Stinson - 19
7/8	@Detroit	78-76	W	8-3	9,276	Gillom - 24	Porter - 18
7/10	CLEVELAND	76-60	W	9-3	13,407	Gillom - 28	Braxton - 13
7/13	LOS ANGELES	72-62	W	10-3	13,071	Gillom - 27	Leslie - 13
7/15	DETROIT	73-60	W	11-3	13,002	Gillom - 17	Hlede - 16
7/18	NEW YORK	63-69	L	11-4	14,655	Griffiths - 14	Witherspoon - 24
7/20	SACRAMENTO	88-67	W	12-4	13,257	Pettis - 18	Byears - 28
7/21	HOUSTON	62-65	L	12-5	14,705	Gillom - 24	Cooper - 23
7/23	@Los Angeles	68-70	L	12-6	7,751	Gillom - 27	Dixon - 23
7/27	@Utah	80-90	L	12-7	8,624	Gillom - 31	Johnson - 15
7/28	@Houston	62-72	L	12-8	16,285	Gillom - 23	Cooper - 27
7/31	@Los Angeles	56-71	L	12-9	9,563	Gillom - 23	Mabika, Leslie - 15
8/4	WASHINGTON	88-59	W	13-9	13,589	Gillom - 21	Burge - 19
8/6	@Houston	64-75	L	13-10	16,285	Gillom - 19	Cooper - 21
8/8	UTAH	68-62	W	14-10	16,823	Pettis - 21	Dydek - 19
8/10	@Cleveland	82-80 (2 OT)	W	15-10	13,011	Gillom - 36	Nemcova - 19
8/11	@New York	78-79 (OT)	L	15-11	15,524	Gillom - 21	Witherspoon - 17
8/14	DETROIT	84-59	W	16-11	14,398	Gillom, Pettis - 23	Brondello - 20
8/16	@Sacramento	85-69	W	17-11	6,788	Gillom - 25	A. Barnes - 24
8/17	@Utah	75-64	W	18-11	13,762	Gillom - 20	Palmer - 16
8/19	SACRAMENTO	71-62	W	19-11	14,189	Gillom - 18	Byears - 18



Whitney Houston sang the national anthem as all the stars came out in New York for the Inaugural WNBA All-Star game at Madison Square Garden. Jennifer Gillom and Michele Timms were selected to play in the inaugural WNBA All-Star game on the Western Conference team on July 14 in New York. With Van Chancellor coaching the Western Conference team, the West defeated the Eastern Conference team, which was coached by Linda Hill-MacDonald, 79-61.


With an overall record of 15-17 and **Cheryl Miller** re-signing a multi-year contract, the Mercury heated things up in the second half of the season. If the season had been decided on second half performance alone, Phoenix would have fared much better than their fourth place Western Conference finish. Based on the last 18 games of the season, the Mercury would have ended the season with an 11-7 record placing themselves in second place in the Western Conference. In the last 18 games the Mercury averaged 68.1 ppg, 39.6 rpg, 16.4 apg and 7.7 spg while in the first half of the season they averaged 67.6 ppg, 32.2 rpg, 15.3 apg and 6.5 spg and a record of 4-10. Phoenix also ended the season holding three WNBA single game records. They had the most field goal attempts (79), the most three-point field goal attempts (29) and the fewest free throw attempts (4). The Mercury won 11 consecutive home games, from 7/17 through 8/17, which set a new franchise record and ranked Phoenix second in the WNBA record books (behind the Houston Comets) for the most consecutive home games won.

Gillom became one of two players in the league to record 1,500 career points (behind Cynthia Cooper) and led the team in scoring for the third straight season (15.2 ppg). Gillom also scored in double figures 82 out of 90 regular season games in the last three seasons. She also recorded her 550th career rebound vs. Utah on 8/20. Gillom became the only Mercury player to have started and played in every game (90 games) in the last three years. Timms was a close second, having not played in three games and not starting in one game.

Maria Stepanova stepped it up off the bench and recorded career-high numbers. Her 62 total blocks landed her ranked second in league for blocks per game (1.94 bpg). She had a streak of at least one blocked shot (41 total blocks) in 18 straight games from 7/17 through 8/20. Her career-high six blocks on 6/26 at Detroit was a Mercury franchise record for the most blocks in a single game. Stepanova recorded four consecutive double-doubles and ended the season with six double-doubles.

With the Mercury bench having so much depth, they outscored their opponents bench 19 out of 32 times and 12 out of 16 times at home. Maria Stepanova led the bench in scoring (7.8 ppg) and rebounding (5.1 rpg).

Once the American Basketball League (ABL) closed its doors, many of those talented players joined the WNBA and heated up the competition. With the competition fierce, America West Arena had no problem packing the house and maintaining Phoenix's top three ranking in the league for attendance.



1999 (15-17)

ROW ONE: Edna Campbell, Kristi Harrower, Bridget Pettis, Jennifer Gillom, Lisa Harrison, Michele Timms, Amanda Wilson. ROW TWO: Head Coach Cheryl Miller, Angela Aycock, Maria Stepanova, Michelle Griffiths, Marlies Askamp, Toni Foster, Assistant Coach Carrie Graf, Trainer Carolyn Griffiths.



1999 MERCURY FINAL STATISTICS

			FIE	LD GO	OALS	3-P	OINT	FG I	FREE TH	ROWS	REB	OUN	DS								
PLAYER	GG			FGA	PCT	FG			FT FTA		OFF	DEF	TOT	AST		DQ		TO	BLK	PTS	AVG
Gillom	32 3			428	.381	18			141 177	.797	53	131	184	54	105	2	37	87	7	485	15.2
Campbell	28 2		95	261	.364	38			40 56	.714	11	42	53	37	53	0	25	48	10	268	9.6
Askamp	30 3		95	197	.482	0			93 114	.816	92	123	215	25	98	1	22	37	18	283	9.4
Davis-Wrightsil	14 9		52 96	120	.433	10		.303	16 24 55 88	.667	15 62	23 102	38	20 24	39	2	12 13	22 43	4	130	9.3 7.8
Stepanova Timms	32 2 30 2		96 68	198 192	.485 .354	1 31			55 88 38 49	.625 .776	62 17	62	164 79	24 151	86 87	1	15 43	45 89	62 7	248 205	7.8 6.8
Harrison	32 2		81	170	.354	1			30 44	.682	47	83	130	52	65	1	23	35	5	193	6.0
Pettis	32 2		65	214	.304	22			29 47	.617	29	30	59	45	57	1	26	30	2	181	5.7
Harrower	32 3		36	99	.364	12			59 73	.808	9	54	63	96	45	0	25	45	4	143	4.5
Foster	10 (7	12	.583	0	0	.213	11 16	.688	4	4	8	1	6	0	0	4	1	25	2.5
Wilson	12 (4	12	.333	1		.200	3 3	1.000	4	2	6	2	3	0	1	2	i	12	1.0
Aycock	8 (Ö	4	.000	Ö		.000	4 4	1.000	0	ī	i	3	5	Ö	2	6	0	4	0.5
Kuklova	5 (13	0	3	.000	0	0	_	0 0		0	0	0	0	2	0	0	1	0	0	0.0
Lange-Harris	1 (3	0	0		0	0		0 0		0	2	2	0	1	0	0	0	0	0	0.0
MERCURY	32	6400	762	1910	.399	134	456 .	.294	519 695	.747	343	659	1002	510	652	8	229	460	121	2177	68.0
OPPONENTS	32	6400	794	1911	.415	119	395	.301	475 637	.746	334	678	1012	494	676	15	234	479	108	2182	68.2
		- SINC	iLE-G	AME H	IGHS	_			AVERA	E PER	GAM	E	_				- CAI	REER	HIGH	IS	
PLAYER				AME H		– PTS	MIN			GE PER STL	GAM TO	E BL		PTS	FG	 FGA	- CAI	REER FT/			PTS
PLAYER Gillom				ST T		PTS 29	MIN 34.2	 I RE 5.8	B AST			- BL 0.2	. K F	PTS 15.2	FG 13				A REI	B AST	36
Gillom Campbell	MIN 40 39	15 6	AST 5 4	ST T 4 6 2	O BL 5 2 5 2	PTS 29 22	34.2 26.8	5.8 1.9	B AST 3 1.7 9 1.3	STL 1.16 0.89	TO 2.7 1.7	0.2 0.3	K F 22 1 36 !	15.2 9.6	13 8C	FGA 27 16C	FT 11 4C	FT/ 15 40	150 60	B AST 5C 4C	36 22C
Gillom Campbell Askamp	MIN 40 39 35	15 6 15	AST 5 4 2	ST T 4 6 2 6 5 3	O BL 5 2 5 2 3 4	29 22 23	34.2 26.8 26.0	5.8 1.9 7.2	B AST 3 1.7 9 1.3 2 0.8	5TL 1.16 0.89 0.73	2.7 1.7 1.2	0.2 0.3 0.6	K F 22 1 36 !	15.2 9.6 9.4	13 8C 7C	27 16C 12C	11 4C 11C	15 40 140	150 60 150	B AST 5C 4C 4	36 22C 23C
Gillom Campbell Askamp Davis-Wrightsil	MIN 40 39 35 30	15 6 15 7	AST 5 4 2 3	ST T 4 6 2 6 5 3	O BL 5 2 5 2 3 4 3 2	29 22 23 23	34.2 26.8 26.0 18.5	5.8 1.9 7.2 2.7	B AST 3 1.7 9 1.3 2 0.8 7 1.4	1.16 0.89 0.73 0.86	2.7 1.7 1.2 1.6	0.2 0.3 0.6 0.2	K F 22 1 36 5 50 5	15.2 9.6 9.4 9.3	13 8C 7C 9C	27 16C 12C 17C	11 4C 11C 4C	15 40 140 70	150 150 60 150 70	B AST 5C 4C 4 4 3 3 C	36 22C 23C 23C
Gillom Campbell Askamp Davis-Wrightsil Stepanova	40 39 35 30 36	15 6 15 7 13	5 4 2 3 3	ST T 4 6 2 6 5 3 2 4	O BL 5 2 5 2 3 4 3 2 4 6	29 22 23 23 19	34.2 26.8 26.0 18.5 17.3	5.8 1.9 7.2 2.7 5.1	B AST 3 1.7 9 1.3 2 0.8 7 1.4 1 0.8	1.16 0.89 0.73 0.86 0.41	2.7 1.7 1.2 1.6 1.3	0.2 0.3 0.6 0.2	K F 22 1 36 ! 50 ! 29 !	15.2 9.6 9.4 9.3 7.8	13 8C 7C 9C 8C	27 16C 12C 17C 15C	11 4C 11C 4C 4C 6C	15 40 140 70 110	150 150 150 150 150 170	B AST 5C 4C 4 3C 3C 3C	36 22C 23C 23C 19C
Gillom Campbell Askamp Davis-Wrightsil Stepanova Timms	MIN 40 39 35 30 36 38	15 6 15 7 13 9	5 4 2 3 3 10	ST T 4 6 5 5 5 5 5 5 6 6 6 6 6 6 6 6 6 6 6 6	O BL 5 2 5 2 3 4 3 2 4 6 7 2	29 22 23 23 19 22	34.2 26.8 26.0 18.5 17.3 26.8	5.8 1.9 7.2 2.7 5.1 2.6	B AST 3 1.7 9 1.3 2 0.8 7 1.4 1 0.8 5 5.0	1.16 0.89 0.73 0.86 0.41 1.43	2.7 1.7 1.2 1.6 1.3 3.0	0.2 0.3 0.6 0.2 1.9 0.2	K F 22 1 36 9 50 9 29 9 23	15.2 9.6 9.4 9.3 7.8 6.8	13 8C 7C 9C 8C 9	27 16C 12C 17C 15C 18	11 4C 11C 4C 6C 6T	15 40 140 70 110 9	A REI 150 2 60 2 150 2 70 2 130 90	B AST 5C 5C 4C 4C 3C 3C 3C 3C 10C	36 22C 23C 23C 19C 24
Gillom Campbell Askamp Davis-Wrightsil Stepanova Timms Harrison	MIN 40 39 35 30 36 38 39	15 6 15 7 13 9	AST 5 4 2 3 3 10 5	ST T 4 6 2 6 5 3 2 4 6 3 3 3	O BL 5 2 5 2 3 4 3 2 4 6 7 2 3 2	29 22 23 23 19 22 21	34.2 26.8 26.0 18.5 17.3 26.8 25.9	5.8 1.9 7.2 2.7 5.1 2.6 4.1	B AST 3 1.7 9 1.3 2 0.8 7 1.4 1 0.8 5 5.0 1 1.6	1.16 0.89 0.73 0.86 0.41 1.43 0.72	1.7 1.7 1.2 1.6 1.3 3.0 1.1	0.2 0.3 0.6 0.2 1.9 0.2	LK F 222 1 36 5 50 5 29 5 94 23 1	15.2 9.6 9.4 9.3 7.8 6.8 6.0	13 8C 7C 9C 8C 9	27 16C 12C 17C 15C 18 12C	11 4C 11C 4C 6C 6T 5C	15 40 140 70 110 9	150 150 150 150 150 70 70 130 90 90	B AST 5 5 4 6 4 6 3 6 3 6 3 6 10 6 5 6 6 6 6 6 6 6 6 6 6 6 6 6 6 6 6 6	36 22C 23C 23C 19C 24 21C
Gillom Campbell Askamp Davis-Wrightsil Stepanova Timms Harrison Pettis	MIN 40 39 35 30 36 38 39 30	15 6 15 7 13 9 9	AST 5 4 2 3 10 5 7	ST T 4 6 2 6 5 3 2 4 6 3 4	O BL 5 2 6 2 7 4 6 6 7 2 7 2 7 1	29 22 23 23 19 22 21 16	34.2 26.8 26.0 18.5 17.3 26.8 25.9 16.9	5.8 1.9 7.2 2.7 5.1 2.6 4.1	B AST 3 1.7 9 1.3 2 0.8 7 1.4 1 0.8 5 5.0 1 1.6 3 1.4	1.16 0.89 0.73 0.86 0.41 1.43 0.72 0.81	10 2.7 1.7 1.2 1.6 1.3 3.0 1.1	0.2 0.3 0.6 0.2 1.9 0.1 0.1	.K F 222 1 36 1 50 1 29 1 94 1 23 1 16 1 06 1	15.2 9.6 9.4 9.3 7.8 6.8 6.0 5.7	13 8C 7C 9C 8C 9 10C	27 16C 12C 17C 15C 18 12C 19	11 4C 11C 4C 6C 6T 5C	15 40 140 70 110 9 60	150 150 150 150 150 150 130 90 90 90	B AST 5C 5C 4C 4 3C 3C 3C 10C 5C 7T	36 22C 23C 23C 19C 24 21C 27
Gillom Campbell Askamp Davis-Wrightsil Stepanova Timms Harrison Pettis Harrower	MIN 40 39 35 30 36 38 39 30 36	15 6 15 7 13 9 9 7 6	AST 5 4 2 3 3 10 5 7 9	ST T 4 6 6 5 5 5 5 5 5 5 5 5 5 5 5 5 5 5 5 5	0 BL 5 2 5 2 3 4 3 2 4 6 7 2 3 2 5 1	29 22 23 23 19 22 21 16 20	34.2 26.8 26.0 18.5 17.3 26.8 25.9 16.9 20.8	5.8 1.9 7.2 2.7 5.1 2.6 4.1 1.8	B AST 3 1.7 9 1.3 2 0.8 7 1.4 1 0.8 6 5.0 1 1.6 3 1.4 0 3.0	1.16 0.89 0.73 0.86 0.41 1.43 0.72 0.81 0.78	10 2.7 1.7 1.2 1.6 1.3 3.0 1.1 0.9 1.4	0.2 0.3 0.6 0.2 1.9 0.2 0.1 0.0	K F 222 1 36 50 50 9 94 94 16 6 13 4	15.2 9.6 9.4 9.3 7.8 6.8 6.0 5.7 4.5	13 8C 7C 9C 8C 9 10C 10 5C	27 16C 12C 17C 15C 18 12C 19 7C	FT 11 4C 11C 4C 6C 6T 5C 11	FT/ 15 40 70 110 9 60 13	150 150 150 150 150 170 130 90 90 90 90	B AST 5C 5C 4C 4 4 3C 3C 3C 3C 10C 5C 7T 9C	36 22C 23C 23C 19C 24 21C 27 20C
Gillom Campbell Askamp Davis-Wrightsil Stepanova Timms Harrison Pettis Harrower Foster	40 39 35 30 36 38 39 30 36	18 REB 15 6 15 7 13 9 9 7 6	AST 5 4 2 3 3 10 5 7 9 1	ST T 4 6 6 5 5 5 5 5 5 5 5 5 5 5 5 5 5 5 5 5	O BL 5 2 5 2 3 4 3 2 4 6 7 2 3 2 5 1 4 1	29 22 23 23 19 22 21 16 20 5	34.2 26.8 26.0 18.5 17.3 26.8 25.9 16.9 20.8 4.2	5.8 1.9 7.2 2.7 5.1 2.6 4.1 1.8 2.0	B AST 3 1.7 9 1.3 2 0.8 7 1.4 1 0.8 5 5.0 1 1.6 3 1.4 0 3.0 3 0.1	1.16 0.89 0.73 0.86 0.41 1.43 0.72 0.81 0.78	10 2.7 1.7 1.2 1.6 1.3 3.0 1.1 0.9 1.4 0.4	0.2 0.3 0.6 0.2 1.9 0.1 0.0 0.1	K F 22 136 150 50 150 29 150 23 16 16 16 16 16 17	15.2 9.6 9.4 9.3 7.8 6.8 6.0 5.7 4.5 2.5	13 8C 7C 9C 8C 9 10C 10 5C 7	27 16C 12C 17C 15C 18 12C 19 7C 12	FT 11 4C 11C 4C 6C 6T 5C 11 12C 7	FT/ 15 40 140 70 110 9 60 13 120 8	A REI 150 60 150 150 70 130 90 90 90 90 90 12	B AST 5C 5C 4C 4 3C 3C 3C 10C 5C 7T 9C 3	36 22C 23C 23C 19C 24 21C 27 20C 16
Gillom Campbell Askamp Davis-Wrightsil Stepanova Timms Harrison Pettis Harrower Foster Wilson	MIN 40 39 35 30 36 38 39 30 36 9	18 REB 15 6 15 7 13 9 9 7 6 2	AST 5 4 2 3 3 10 5 7 9 1 1	ST T 4 6 6 2 6 5 3 2 6 3 4 4 5 3 6 6 1 1	O BL 5 2 5 2 6 2 7 2 8 4 6 7 2 3 1 1 1 1	29 22 23 23 19 22 21 16 20 5 6	34.2 26.8 26.0 18.5 17.3 26.8 25.9 16.9 20.8 4.2 2.8	5.8 1.9 7.2 2.7 5.1 2.6 4.1 1.8 2.0 0.8	B AST 3 1.7 9 1.3 2 0.8 7 1.4 1 0.8 5 5.0 1 1.6 3 1.4 0 3.0 3.0 3.0	1.16 0.89 0.73 0.86 0.41 1.43 0.72 0.81 0.78 0.00 0.08	10 2.7 1.7 1.2 1.6 1.3 3.0 1.1 0.9 1.4 0.4 0.2	0.2 0.3 0.6 0.2 1.9 0.2 0.1 0.0 0.1	K F 22 1 36 1 50 50 1 50 1 50 1 50 1 50 1 50 1 50	15.2 9.6 9.4 9.3 7.8 6.8 6.0 5.7 4.5 2.5	13 8C 7C 9C 8C 9 10C 10 5C 7 2C	27 16C 12C 17C 15C 18 12C 19 7C 12 4C	FT 11 4C 11C 4C 6C 6T 5C 11 12C 7 2C	FT/ 15 40 70 110 9 60 13 120 8	A REI 150 150 150 150 150 150 150 150 150 150	B AST 5C 5C 4C 4 3C 3C 3C 10C 7T 9C 3 1C	36 22C 23C 23C 19C 24 21C 27 20C 16 6C
Gillom Campbell Askamp Davis-Wrightsil Stepanova Timms Harrison Pettis Harrower Foster Wilson Aycock	MIN 40 39 35 30 36 38 39 30 36 9 9 10	18EB 15 6 15 7 13 9 9 7 6 2 1	AST 5 4 2 3 3 10 5 7 9 1 1 1 1	ST T 4 6 6 7 7 7 7 7 7 7 7 7 7 7 7 7 7 7 7 7	O BL 5 2 6 2 8 4 8 2 4 6 7 2 8 2 1 1 1 1 2 0	29 22 23 23 19 22 21 16 20 5 6 4	34.2 26.8 26.0 18.5 17.3 26.8 25.9 16.9 20.8 4.2 2.8 3.8	5.8 1.9 7.2 2.7 5.1 2.6 4.1 1.8 2.0 0.8 0.5	B AST 3 1.7 9 1.3 2 0.8 7 1.4 1 0.8 5 5.0 1 1.6 3 1.4 0 3.0 8 0.1 5 0.2 1 0.4	5TL 1.16 0.89 0.73 0.86 0.41 1.43 0.72 0.81 0.78 0.00 0.08 0.25	10 2.7 1.7 1.2 1.6 1.3 3.0 1.1 0.9 1.4 0.4 0.2 0.8	0.2 0.2 0.2 0.2 1.9 0.2 0.1 0.0 0.1 0.0	K F 222 1 2 2 2 2 2 2 2 2 2 2 2 2 2 2 2 2	15.2 9.6 9.4 9.3 7.8 6.8 6.0 5.7 4.5 2.5 1.0 0.5	13 8C 7C 9C 8C 9 10C 10 5C 7 2C	27 16C 12C 17C 15C 18 12C 19 7C 12 4C 3C	FT 11 4C 11C 4C 6C 6T 5C 11 12C 7 2C 4C	FT/ 15 40 70 110 9 60 13 20 40	A REI 150 150 150 150 170 130 90 90 90 90 12 12 10	B AST 5C 5C 4C 4 3C 3C 3C 10C 7T 7T 9C 3 1 1C 1C	36 22C 23C 23C 19C 24 21C 27 20C 16 6C 4C
Gillom Campbell Askamp Davis-Wrightsil Stepanova Timms Harrison Pettis Harrower Foster Wilson Aycock Kuklova	MIN 40 39 35 30 36 38 39 30 36 9	18EB 15 6 15 7 13 9 7 6 2 1 0	AST 5 4 2 3 3 10 5 7 9 1 1	ST T 4 6 6 7 7 7 7 7 7 7 7 7 7 7 7 7 7 7 7 7	O BL 5 2 5 2 6 2 7 2 4 6 7 2 8 2 1 1 1 1 2 0 1 0	29 22 23 23 19 22 21 16 20 5 6	34.2 26.8 26.0 18.5 17.3 26.8 25.9 16.9 20.8 4.2 2.8	5.8 1.9 7.2 2.7 5.1 2.6 4.1 1.8 2.0 0.8 0.5 0.1	B AST 3 1.7 9 1.3 2 0.8 7 1.4 1 0.8 5 5.0 1 1.6 3 1.4 0 3 3 0.1 0 4 0.2 1 0.4 0 0.0	5TL 1.16 0.89 0.73 0.86 0.41 1.43 0.72 0.81 0.78 0.00 0.08 0.25 0.00	10 2.7 1.7 1.2 1.6 1.3 3.0 1.1 0.9 1.4 0.2 0.8 0.2	0.2 0.2 0.2 0.2 0.2 0.1 0.0 0.1 0.0 0.0 0.0	K F 22 1 2 2 2 2 2 2 2 2 2 2 2 2 2 2 2 2	15.2 9.6 9.4 9.3 7.8 6.8 6.0 5.7 4.5 2.5 1.0 0.5 0.0	13 8C 7C 9C 8C 9 10C 10 5C 7 2C 0C 4	FGA 27 16C 12C 17C 15C 18 12C 19 7C 12 4C 3C 7	FT 11 4C 11C 4C 6C 6T 5C 11 12C 7 2C	FT/ 15 40 140 70 110 9 60 13 120 8 20 40	A REI 150 150 150 150 170 130 90 90 90 90 12 20 10 10	B AST 5C 5C 4C 4 3C 3C 3C 10C 7T 9C 3 1 1C 1C 3	36 22C 23C 23C 19C 24 21C 27 20C 16 6C 4C
Gillom Campbell Askamp Davis-Wrightsil Stepanova Timms Harrison Pettis Harrower Foster Wilson Aycock	MIN 40 39 35 30 36 38 39 30 36 9 9 10 4	18EB 15 6 15 7 13 9 9 7 6 2 1	AST 5 4 2 3 3 10 5 7 9 1 1 0	ST T 4 6 6 7 7 7 7 7 7 7 7 7 7 7 7 7 7 7 7 7	O BL 5 2 6 2 7 2 8 4 6 7 7 2 8 2 6 1 1 1 1 1 2 0 1 0 0 0	29 22 23 23 19 22 21 16 20 5 6 4 0	34.2 26.8 26.0 18.5 17.3 26.8 25.9 16.9 20.8 4.2 2.8 3.8 2.6	5.8 1.9 7.2 2.7 5.1 2.6 4.1 1.8 2.0 0.8 0.1 0.0	B AST 3 1.7 9 1.3 2 0.8 7 1.4 1 0.8 5 5.0 1 1.6 3 1.4 0 3 0.1 1 0.2 1 0.4 0 0.0 0 0.0	5TL 1.16 0.89 0.73 0.86 0.41 1.43 0.72 0.81 0.78 0.00 0.08 0.25	10 2.7 1.7 1.2 1.6 1.3 3.0 1.1 0.9 1.4 0.4 0.2 0.8	0.2 0.3 0.6 0.2 1.9 0.1 0.0 0.1 0.0 0.0 0.0	LK F 222 1 36 9 50 9 94 9 94 9 94 9 96 9 97 9 98 9 98 9 98 9 98 9 98 9 98 9 98	15.2 9.6 9.4 9.3 7.8 6.8 6.0 5.7 4.5 2.5 1.0 0.5	13 8C 7C 9C 8C 9 10C 10 5C 7 2C	27 16C 12C 17C 15C 18 12C 19 7C 12 4C 3C	FT 11 4C 11C 4C 6C 6T 5C 11 12C 7 2C 4C 4	FT/ 15 40 70 110 9 60 13 20 40	150 150 150 150 150 150 170 130 90 90 90 90 12 12 10 10 10 10 10 10 10 10 10 10 10 10 10	B AST 5C 5C 4C 4 3C 3C 3C 10C 7T 9C 3 1 1C 1C 3	36 22C 23C 23C 19C 24 21C 27 20C 16 6C 4C

Date	Opponent	Score	W/L	Record	Attend.	High Scorer	Opponent High Scorer
6/12	@Sacramento	85-96	Ĺ	0-1	11,221	Gillom - 23	Griffith - 31
6/14	SACRAMENTO	64-74	L	0-2	13,228	Gillom - 29	Bolton-Holifield, Holland-Corn - 16
6/19	CLEVELAND	76-67	W	1-2	13,024	Campbell - 21	Edwards, Nemcova - 14
6/21	@Orlando	76-80	L	1-3	7,771	Gillom - 25	Sam, Sales - 20
6/22	@Washington	79-76	W	2-3	11,060	Davis-Wrightsil - 23	McCray - 24
6/24	@Charlotte	72-88	L	2-4	4,514	Gillom - 20	Stinson - 23
6/26	@Detroit	66-60	W	3-4	7,651	Gillom - 17	Canty - 16
6/28	@Cleveland	51-70	L	3-5	9,752	Pettis - 13	Melvin - 15
7/1	@New York	67-83	L	3-6	13,739	Davis-Wrightsil - 20	Johnson - 22
7/3	@Minnesota	47-56	L	3-7	9,560	Gillom - 18	Reed - 14
7/7	LOS ANGELES	61-67	L	3-8	11,366	Gillom - 17	Mabika - 16
7/9	HOUSTON	70-71	L	3-9	12,236	Timms - 22	Swoopes - 18
7/11	@Los Angeles	58-67	L	3-10	6,392	Campbell - 17	Milton - 14
7/12	@Utah	80-66	W	4-10	5,030	Akamp - 23	Williams, Dydek - 22
7/17	LOS ANGELES	84-76	W	5-10	13,483	Gillom, Harrower - 20	Leslie - 21
7/19	HOUSTON	60-48	W	6-10	12,285	Gillom - 18	Cooper - 19
7/21	@Los Angeles	63-84	L	6-11	5,723	Gillom - 18	Leslie - 18
7/23	ORLANDO	73-67	W	7-11	12,226	Harrower - 16	S. Johnson - 22
7/25	WASHINGTON	72-59	W	8-11	11,776	Gillom - 16	McCray - 18
7/27	UTAH	86-73	W	9-11	11,990	Gillom - 21	Goodson - 17
7/29	MINNESOTA	79-46	W	10-11	12,120	Gillom - 22	Reed - 12
7/31	@Houston	70-77	L	10-12	16,285	Campbell - 15	Swoopes - 23
8/2	@Minnesota	56-73	L	10-13	9,374	Askamp - 12	Reed - 17
8/6	NEW YORK	68-55	W	11-13	12,884	Gillom - 15	Robinson - 27
8/7	@Sacramento	60-71	L	11-14	7,590	Stepanova - 19	Holland-Corn - 21
8/9	MINNESOTA	64-55	W	12-14	11,964	Gillom - 15	Edwards - 18
8/11	DETROIT	68-57	W	13-14	11,352	Stepanova - 16	Porter - 14
8/13	@Utah	64-67	L	13-15	7,493	Stepanova - 17	Dydek - 17
8/15	CHARLOTTE	65-54	W	14-15	11,868	Harrison - 21	Staley - 16
8/17	SACRAMENTO	71-59	W	15-15	11,328	Gillom - 28	Smith - 20
8/18	@Houston	60-70	L	15-16	11,497	Gillom - 14	Swoopes - 24
8/20	UTAH	62-70	L	15-17	12,378	Gillom, Stepanova - 17	Goodson - 22



Phoenix hosted the second annual WNBA All-Star Game on July 17, and **Brandy Reed** represented the Mercury on the Western Conference team that bested the East, 73-61.

The Mercury finished the season with a franchise-best 20-12 record and their third playoff berth in four seasons.

At the start of the season, the Mercury put together a franchise-record four-game road winning streak (6/13-6/24), and the team continued its winning ways by tying a franchise record with four consecutive overall wins from July 7-13. In August, the Mercury shot a scorching WNBA-record 63.6 percent from the field vs. the Seattle Storm.

Phoenix also secured a mention in the record books by holding the Miami Sol to a 2000 WNBA season-low and Mercury franchise-low 44 points, while limiting the Sol to a franchise-low 22.6 percent from the field.

Despite the injuries the team faced, many Mercury players excelled individually as well. Reed finished the season ranked third in the league and first on the team in scoring (19.0 ppg), while **Jennifer Gillom** (12.5 ppg) had the second-best scoring average for Phoenix. Reed (5.8 rpg) and **Michelle Griffiths** (4.0 rpg) were the top Mercury rebounders. The Mercury accomplished these milestones in spite of the numerous injuries to key players. **Michelle Cleary, Maria Stepanova** and **Michele Timms** all suffered season-ending knee injuries, while Gillom and Griffiths each missed time due to sprained ankles. To compensate for these injuries, Phoenix signed guards **Dena Head** and **Nicole Kubik** mid-season.

The 2000 season was one which saw Reed return to Phoenix through a trade after spending one season in Minnesota, and finish the year ranked third in the WNBA in free throw percentage, third in scoring, fifth in steals and tied for 15th in rebounding. Also, Michelle Cleary set a new franchise record for individual assists in a game with 12 assists on 7/19 vs. Utah, and Tonya Edwards was nominated for the second annual American Express Small Business Services WNBA Entrepreneurial Award. Edwards has a snack vending business out of Columbus, Ohio. In addition, Gillom set a new career high and also tied the Mercury's all-time record for most free throws in a game by shooting 12-12 from the line on 6/14 vs. Portland, and **Lisa Harrison** finished second in the league with a 1.36 steals-to-turnovers ratio. "The Sparkplug" Bridget Pettis kept her streak alive of consecutive games played with 122. Finally, rookie Adrain Williams was one of only two Mercury players (Reed is the other) to record a double-double this season.

Phoenix's impressive finish led the team to the playoffs for the third time in its four-year existence. In the First Round of the 2000 Playoffs, the Mercury faced the league's top team, the Los Angeles Sparks, and fought hard, but lost both games to their Western Conference foe.

The WNBA welcomed four new teams (Indiana Fever, Miami Sol, Portland Fire and Seattle Storm) to the league and the Mercury won all nine games against the 2000 expansion teams.

The 2000 season also featured the 2000 Olympics in Sydney, Australia. Four Mercury players joined their national teams in Sydney for the Games. **Trisha Fallon**, Michelle Griffiths and Michele Timms suited up for the host Australian National Team, and won a silver medal, and Maria Stepanova played for the Russian National Team.



2000 (20-12)

ROW ONE: Tonya Edwards, Michelle Cleary, Lisa Harrison, Jennifer Gillom, Adrain Williams, Bridget Pettis, Michele Timms.

ROW TWO: Assistant Coach Linda Sharp, Assistant Coach Tom Lewis, Mactabene Amachree, Michelle Griffiths, Maria Stepanova, Rankica Sarenac, Brandy Reed, Amanda Wilson, Head Coach Cheryl Miller, Assistant Coach Vonn Read, Trainer Carolyn Griffiths.

2000 MERCURY FINAL STATISTICS

PLAYER Reed Gillom Edwards Criffiths Harrison Pettis Stepanova Timms Sarenac Williams Cleary Head (TOT) Head(PHO) Kubik (PHO) Wilson MERCURY OPPONENTS	G GS MIN 32 30 1090 30 30 826 32 32 926 28 23 725 31 20 750 32 6 583 15 1 170 8 8 176 20 0 142 28 2 351 24 7 509 17 1 149 17 1 149 17 1 149 4 0 19 4 0 19 4 0 19 32 6425 32 6425	231 456 .507 139 316 .440 112 298 .376 70 137 .511 81 154 .526 60 168 .357 24 .54 .444 111 30 .323 14 .523 29 .72 .403 18 .22 .364 8 .22 .364 8 .22 .364 8 .22 .364 1 3 .333 1 3 .333 0 1 .000 1803 1800 .446	3-POINT FG FG FGA PCT 18 43 .419 19 69 .275 35 114 .307 8 12 .667 20 75 .267 0 0 — 4 17 .255 1 1 1.000 0 0 — 10 30 .333 1 7 .143 1 7 .143 0 1 .000 0 1 .000 0 0 — 124 394 .315 135 416 .325	128 142 90 79 106 74: 79 101 78: 10 63 79 .79: 14 63 79 .79: 14 9 61 .80: 9 15 .60: 17 27 .63: 20 38 .52: 10 16 .62: 10 16 .62: 10 16 .62: 10 4 4 1.00: 10 4 4 1.00: 10 4 4 1.00: 10 4 4 1.00: 10 4 4 1.00: 11 4 1.00: 12 4 5.00: 13 5 6 1.77:	OFF DEF TOT	AST PF DQ 86 52 0 0 45 91 1 58 80 0 0 49 88 2 2 1 66 62 0 1 66 42 0 1 67 1 7 0 1 5 17 0 0 2 4 0 0 1 5 13 2 2 4 0 0 1 4 6 698 8	2 STL TO BLK PTS AVG 66 90 21 608 19.0 21 59 29 376 12.5 36 63 9 338 10.6 30 36 6 211 7.5 30 22 4 200 6.5 31 39 4 189 5 3.8 15 18 2 30 3.8 15 18 2 30 3.8 16 21 7.5 2 9 57 3.8 15 18 2 30 3.8 16 21 6.5 17 6 4 3.2 14 29 4 78 2.8 34 14 2 57 2.4 4 11 0 27 1.6 4 11 0 27 1.6 4 11 0 27 1.6 6 1.5 0 3 0 6 1.5 0 3 0 6 1.5 0 3 0 6 1.5 0 3 0 6 1.5 0 3 0 2 0.7 285 429 91 2243 70.1 224 531 91 2102 65.7
PLAYER Reed Gillom Edwards Griffiths Harrison Pettis Stepanova Timms Sarenac Williams Cleary Head (TOT) Head (PHO) Kubik (TOT) Kubik (PHO) Wilson MERCURY OPPONENTS (C=Set/T=Tied th	MIN REB 40 13 44 9 39 5 38 9 30 7 26 8 32 4 22 10 37 6 23 3 8 2 4 1 225 40 225 43	ILE-CAME HIGHS AST ST TO B 8 7 7 3 5 3 5 3 5 3 5 5 4 4 4 2 1 1 1 4 2 1 3 0 4 1 3 0 4 1 3 0 4 1 3 0 4 1 3 0 4 1 3 0 4 1 3 0 1 0 0 1 0 1 0 1 0 1 0 1 0 1 0 22 14 21 6 22 16 26 6	. PTS MIN 1 32 34.1 28 27.5 19 28.9 18 25.9 22 24.2 22 18.2 9 11.3 11 22.0 15 7.1 12 12.5 12 21.2 6 8.8 6 8.8 4 4.8 4 4.8 2 3.0 90 200.8 2		10	TS FG FG/S0 13C 23 13C 23 13C 23 13C 23 13C 23 13C 27 15 27 10 12 19 10 19 10 19 18 8 15 18 9 18 18 9 18 18 9 18 18 6 8 16 8 17 8 18 15 18 6 8 18 15 18 6 8 18 15 18 6 8 18 15 18 6 8 18 15 18 16 8 18 16 8 18 17 18 18 18 18 18 18 18 18 18 18 18 18 18 18 18 18 18 18 18 18 18 18 18 18 18 18 18 1	11C 12T 13T 8C 32C 12C 15 15 5T 36 9 10 8 8 25 9C 9T 9T 4T 18T 12C 13C 9T 5 22C 11 13 9 7 27 6 11 13 9 7 27 6 11 13 3 19 6 9 9 10 24 7C 8C 8C 3C 15C 4C 6C 10C 3C 12C 3C 4C 6C 10C 3C 12C 3C 4C 6C 12C 12C 3C 4C 6C 12C 12C 3C 4C 4C 4C 4C 4C 4C 4

Date	Opponent	Score	W/L	Record	Attend.	High Scorer	Opponent High Scorer
5/31	NEW YORK	51-48	Ŵ	1-0	10,540	Reed-22	Johnson-14
6/3	@Houston	80- 62	W	2-0	12,385	Reed-32	Swoopes-31
6/6	@Utah	61-76	L	2-1	4,520	Edwards-13, Reed-13	Williams-20
6/7	SEATTLE	82- 49	W	3-1	9,509	Reed-24	Vodichkova-12
6/10	@Los Angeles	57- 76	L	3-2	6,349	Timms-11	Milton-17
6/13	@Portland	75-69	W	4-2	7,738	Reed-23	Witherspoon-19
6/14	PORTLAND	81-80(O	T) W	5-2	9,919	Gillom-28	Witherspoon-22
6/17	MINNESOTA	62- 69	Ĺ	5-3	10,498	Reed-22	Smith-26
6/20	@Minnesota	74- 55	W	6-3	6,461	Pettis-22	Lennox-14
6/22	@Charlotte	90- 57	W	7-3	8,425	Reed-32	Stinson-20
6/24	@Miami	67- 44	W	8-3	8,005	Edwards-12	Flores-8
6/25	@Cleveland	61-64	L	8-4	6,707	Reed-19	Brown-13, Nemcova-13, Melvin-13
6/28	@New York	69-82	L	8-5	13,054	Griffiths-17	Phillips-22
6/30	@Washington	66- 57	W	9-5	16,485	Reed-25	McCray-19
7/2	@Houston	58- 69	L	9-6	13,865	Edwards-14	Cooper-20, Swoopes-20
7/6	DETROIT	81- 69	W	10-6	10,497	Reed-22	das Neves-12
7/8	@Indiana	66- 65	W	11-6	11,659	Sarenac-15	Grubin-18, Maxwell-18
7/11	MINNESOTA	64- 54	W	12-6	9,675	Harrison-22	Smith-24
7/13	SACRAMENTO	72- 64	W	13-6	9,747	Reed-25	Holland-Corn-19
7/14	@Utah	84- 87	L	13-7	6,984	Reed-25	Hlede-20
7/19	UTAH	86- 76	W	14-7	9,327	Reed-31	Williams-20
7/21	LOS ANGELES	68- 74	L	14-8	11,053	Reed-21	Leslie-30
7/22	@Sacramento	60- 61	L	14-9	9,480	Reed-22	Griffith-21
7/24	CLEVELAND	67- 57	W	15-9	9,327	Reed-31	Wauters-14
7/26	INDIANA	79- 65	W	16-9	9,487	Reed-24	Wolters-18
7/28	@Seattle	65- 55	W	17-9	8,767	Reed-25	Campbell-14
7/30	SACRAMENTO	63- 70	L	17-10	11,337	Gillom-23	Griffith-16
8/1	ORLANDO	84- 77	W	18-10	9,564	Gillom-28	A. Johnson-24
8/3	SEATTLE	85- 63	W	19-10	9,439	Edwards-15, Harrison-15	Barnes-17
8/5	LOS ANGELES	63- 77	L	19-11	11,390	Reed-25	Leslie-22
8/7	HOUSTON	54- 71	L	19-12	10,770	Reed-21	Thompson-26
8/9	@Portland	68- 60	W	20-12	9,469	Reed-18	Nygaard-14



The 2001 season marked the fifth anniversary of the Phoenix Mercury and the WNBA. One of eight inaugural members of the league, the Mercury has seen the league raise the level of competition and expand to 16 teams over the years. Phoenix boasts and 83-71 overall record and captured a Western Conference title in 1997 and a trip to the WNBA finals in 1998.

On January 8, 2001, the Phoenix Mercury named **Cynthia Cooper** the second head coach in franchise history. Cooper, winner of four straight WNBA titles with the Houston Comets and two-time league MVP, took over for Cheryl Miller, who resigned following the 2000 season. Cooper guided the Mercury to a 13-19 record and a fifth-place finish in the Western Conference.

As a team, the Mercury enjoyed the longest winning streak in franchise history from July 14-27, where they won five games in a row This included two game-winning shots by fifth-year veteran **Jennifer Gillom**, who hit buzzer-beaters to defeat Detroit and Seattle during that streak. Another highlight saw all five starters score in double figures for the first time in Mercury history as Phoenix downed Minnesota on 7/14/01. Eight different players led the team in scoring throughout the year while ten different players led in rebounds.

Individually, Maria Stepanova (.507) and Trisha Fallon (.490) ranked among league leaders in field goal percentage while point guards **Kristen Veal** (4.3) and **Michele Timms** (4.1) finished fifth and sixth, respectively, among assist leaders. Veal also ranked first among WNBA rookies in the assist category. Lisa Harrison ranked eighth among WNBA free throw shooters with a .864 percentage.

Three of the original Mercury members, continued to make headlines in 2001. **Bridget Pettis** saw action in all 32 games in 2001, extending her streak to 154 games played over five seasons in the WNBA. She joins a select group of just six players who have appeared in every game in WNBA history. Jennifer Gillom notched her 2,000th career point on 6/10/01, becoming only the third player in WNBA history to reach this milestone. Michele Timms capped off her professional career and the 2001 season on 'Michele Timms Night' by hitting a three pointer with 7.5 seconds left in the 56-38 victory over Houston on 8/14/01.

Off the court, the Mercury continued their strong showing in the community with various appearances and programs. Mercury players volunteered their time at events such as spaghetti dinners, hospital visits, book drives, kid's clinics and Boys and Girls Club visits. For the month of July, Michele Timms was named the WNBA's Hometown Hero, honoring a player who donates time and energy to their local community. A \$5,000 check was presented in her name to the Mary Cobb 'Building Dream' Foundation, a program created by Cynthia Cooper that raises funds for breast cancer patients.



2001 (13-19)

ROW ONE: Adriana Moises, Bridget Pettis, Jennifer Gillom, Ilona Korstine, Kristen Veal, Michele Timms. ROW TWO: Equipment Manager Val Turik, Trainer Carolyn Griffiths, Head Coach Cynthia Cooper, Lisa Harrison, Slobodanka Tuvic, Maria Stepanova, Trisha Fallon, Adrian Williams, Jaynetta Saunders, Assistant Coach Carrie Graf, Assistant Coach Eric Cooper.





2001 MERCURY FINAL STATISTICS

				FIE	LD G	DALS	3-P	POINT	FG	FREE T	HROWS	R	EBOU	NDS								
PLAYER	G	GS	MIN	FG	FGA		FG		PCT	FT F	ra Pct	OF	F DEF		AST	PF	DQ	STL	TO	BLK	PTS	AVG
Gillom	32	32	858	150	355	.423	24		.343		6 .740	36		127	35	91	1	31	71	19	395	12.3
Stepanova	32	31	815	143	282	.507	0		.000		8 .615	66		201	41	110	3	43	50	64	334	10.4
Fallon	31	16	841	127	259	.490	15		.405		5 .815	35		77	33	43	0	35	47	12	322	10.4
Harrison	32	32	915	96	223	.430	3	9	.333		9 .864	39		139	52	58	0	39	49	1	246	7.7
Moises Pinto	7	0	123	14	36	.389	4	12	.333	9 1		4	12	16	17	11	0	6	16	0	41	5.9
Pettis	32	1	497	53	159	.333	20	63	.317		6 .821	30		60	50	47	1	28	38	4	172	5.4
Timms	21	18	408	38	110	.345	14	46	.304	8 1		11	34	45	87	42	0	21	42	2	98	4.7
Veal	29	14	658	35	125	.280	14	50	.280		2 .762	14		60	125	58	0	33	82	4	116	4.0
Williams	25	1	375	38	113	.336	0	0	_	20 2	8 .714	21	54	75	11	43	0	15	34	5	96	3.8
Reed	1	0	13	1	8	.125	0	0		1	1 1.000		3	3	0	0	0	0	0	0	3	3.0
Saunders	28	6	253	25	77	.325	1	3	.333		5 .680	13		40	7	28	0	10	14	8	68	2.4
Tuvic	30	0	325	13	42	.310	0	0			9 .475	18	45	63	17	49	0	16	28	17	54	1.8
Korstine	12	0	75	7_	25	.280	1		.333	6	7 .857	-6	5	11	5	4	0	3	9	0	21	1.8
MERCURY	32		6450	767	1894	.405	101		.323		37 .731	300		942		625	6	292	519	138	2064	64.5
OPPONENTS	32		6450	785	1892	.415	137	391	.350	462 5	34 .791	333	698	1031	524	603	4	283	517	127	2169	67.8
		_	SINGL	F-GA	MF H	IGHS -			_	– AVFR	AGF PF	R GAI	MF				_	– CA	RFFI	S HIGH	S	
PLAYER	MIN		SINGL B AST			IGHS - BL P1		MIN		– AVER B AST	AGE PE STL		ME BLK	PTS	F	G F	 GA	– CA FT	REEI FTA	R HIGH REB		PTS
PLAYER Gillom	MIN 41		B AST				S	MIN 26.8	N REI	B AST					F0 13							PTS 36
Gillom		l RE	B AST	ST	TO	BL P1	'S		N REI 3 4.0	B AST	STL	TO	BLK	PTS		3 2	GΑ	FT	FTA	REB	AST	
	41	I RE	B AST	ST 4	TO 7	BL P1 3 2	'S 5 0	26.8	N REI 3 4.0 5 6.3	B AST 1.1 1.3	STL 0.97	TO 2.2	BLK 0.59	PTS 12.3	13	3 2	GA	FT 12	FTA 15	REB 15	AST 5	36
Gillom Stepanova	41 39	I RE	B AST 1 4 1 5 7 3	ST 4 5	TO 7 4	BL P1 3 2 5 2	' S 5 0 4	26.8 25.5	N REI 3 4.0 5 6.3 1 2.5	B AST 1.1 5 1.3 6 1.1	STL 0.97 1.34	TO 2.2 1.6	BLK 0.59 2.00	PTS 12.3 10.4	13	3 2 C 1 C 1	GA 27 7C	12 6 8C 12	15 11 9C 13	15 13 7C 9T	5 5C 4 5	36 20C
Gillom Stepanova Fallon	41 39 42	1 RE 1 1 7	B AST 1 4 1 5 7 3	ST 4 5 4	TO 7 4 5	BL P1 3 2 5 2 2 2	5 0 4 5	26.8 25.5 27.1	N REI 3 4.0 5 6.3 1 2.5 6 4.3	B AST 1.1 3 1.3 5 1.1 5 1.6	0.97 1.34 1.13	TO 2.2 1.6 1.5	0.59 2.00 0.39	PTS 12.3 10.4 10.4	13 90 80	3 1 2 1 2 1 0 1	GA 27 7C 5C	FT 12 6 8C	15 11 9C	15 13 7C	5 5C 4	36 20C 24C
Gillom Stepanova Fallon Harrison	41 39 42 42	1 RE	EB AST 1 4 1 5 7 3 9 4 5 5	ST 4 5 4 3	TO 7 4 5 5	BL P1 3 2 5 2 2 2 1 1	'S 5 0 4 5 3	26.8 25.5 27.1 28.6	N REI 3 4.0 5 6.3 1 2.5 6 4.3 6 2.3	B AST 1.1 1.3 1.3 1.1 1.6 1.6 2.4	0.97 1.34 1.13 1.22	TO 2.2 1.6 1.5 1.5	BLK 0.59 2.00 0.39 0.03	PTS 12.3 10.4 10.4 7.7	13 90 80 10	3 2 2 1 2 1 2 1 2 1 2 1	GA 27 7C 5C 5C	12 6 8C 12	15 11 9C 13	15 13 7C 9T	5 5C 4 5	36 20C 24C 22
Gillom Stepanova Fallon Harrison Moises Pinto Pettis Timms	41 39 42 42 22 29 31	1 RE	EB AST 1 4 1 5 7 3 9 4 5 5 8 5 7	5 4 5 4 3 2	7 4 5 5 4	BL P1 3 2 5 2 2 2 1 1: 0 1: 1 2: 1 1:	5 5 0 4 5 3 6 4	26.8 25.5 27.1 28.6 17.6 15.5	N REI 3 4.0 5 6.3 1 2.5 6 4.3 6 2.3 1.9 1 2.1	B AST 1.1 1.3 1.3 1.1 1.6 1.6 1.6 1.6 4.1	0.97 1.34 1.13 1.22 0.86 0.88 1.00	TO 2.2 1.6 1.5 1.5 2.3 1.2 2.0	BLK 0.59 2.00 0.39 0.03 0.00 0.13 0.10	PTS 12.3 10.4 10.4 7.7 5.9 5.4 4.7	13 90 80 10 40 10	3 2 1 1 1 1 1 1 1 1 1 1 1 1 1 1 1 1 1 1	GA 27 7C 5C 5C 9C 19	FT 12 6 8C 12 3C 11 6	15 11 9C 13 4C 13 9	15 13 7C 9T 5C 9	5 5C 4 5 5C 7	36 20C 24C 22 13C 27 24
Gillom Stepanova Fallon Harrison Moises Pinto Pettis Timms Veal	41 39 42 42 22 29 31 36	1 RE	EB AST 1 4 1 5 7 3 9 4 5 5 8 5 7 6 10	ST 4 5 4 3 2 3	7 4 5 5 4 4	BL P1 3 2 5 2 2 2 1 1: 0 1: 1 2:	5 5 0 4 5 3 6 4	26.8 25.5 27.1 28.6 17.6 15.5 19.4 22.7	N REI 3 4.0 5 6.3 1 2.5 6 4.3 6 2.3 6 1.9 4 2.1 7 2.1	B AST 1.1 1.3 1.1 1.6 1.6 1.6 2.4 1.6 4.1 4.3	0.97 1.34 1.13 1.22 0.86 0.88 1.00 1.14	TO 2.2 1.6 1.5 1.5 2.3 1.2	BLK 0.59 2.00 0.39 0.03 0.00 0.13 0.10 0.14	PTS 12.3 10.4 10.4 7.7 5.9 5.4 4.7 4.0	13 90 80 10 40	3 2 1 1 1 1 1 1 1 1 1 1 1 1 1 1 1 1 1 1	GA 27 7C 5C 5C 9C 19	12 6 8C 12 3C 11 6 4C	15 11 9C 13 4C 13 9 6C	15 13 7C 9T 5C 9	5 5C 4 5 5C 7 10 10C	36 20C 24C 22 13C 27 24 16C
Gillom Stepanova Fallon Harrison Moises Pinto Pettis Timms Veal Williams	41 39 42 42 22 29 31 36 27	1 RE	EB AST 1 4 1 5 7 3 9 4 5 5 8 5 7 6 10 7 2	\$T 4 5 4 3 2 3 4 5 3	7 4 5 5 4 4 7 6 4	BL P1 3 2 5 2 2 2 1 1: 0 1: 1 2: 1 1: 3 1: 1 1:	5 0 4 5 3 6 4 6 2	26.8 25.5 27.1 28.6 17.6 15.5 19.4 22.7 15.0	N REI 3 4.0 5 6.3 6 2.5 6 4.3 6 2.3 7 2.1 7 2.1 7 2.1 3.0	B AST 1.1 1.3 1.1 1.6 1.6 2.4 1.6 4.1 4.3 0.4	0.97 1.34 1.13 1.22 0.86 0.88 1.00 1.14 0.60	10 2.2 1.6 1.5 1.5 2.3 1.2 2.0 2.8 1.4	BLK 0.59 2.00 0.39 0.03 0.00 0.13 0.10 0.14 0.20	PTS 12.3 10.4 10.4 7.7 5.9 5.4 4.7 4.0 3.8	13 90 80 10 40 10 9 60 60	3 2 1 1 1 1 1 1 1 1 1 1 1 1 1 1 1 1 1 1	GA 27 7C 5C 5C 9C 19 18 9C 2C	12 6 8C 12 3C 11 6 4C 8C	15 11 9C 13 4C 13 9 6C 8C	REB 15 13 7C 9T 5C 9 9 6C 10	AST 5 5C 4 5 5C 7 10 10C 3	36 20C 24C 22 13C 27 24 16C 12T
Gillom Stepanova Fallon Harrison Moises Pinto Pettis Timms Veal Williams Reed	41 39 42 42 22 29 31 36 27 13	1 RE	EB AST 1 4 1 5 7 3 9 4 5 5 8 5 7 7 6 10 7 2	\$T 4 5 4 3 2 3 4 5 3 0	7 4 5 5 4 4 7 6 4 0	BL P1 3 2 5 2 2 2 1 1 0 1 1 2 1 1 3 1 1 1 3 1 0 3	5 5 0 4 5 5 6 4 6 6 2	26.8 25.5 27.1 28.6 17.6 15.5 19.4 22.7 15.0	N REI 3 4.05 6.35 6.36 6.36 6.36 6.36 7.36 1.97 2.11 7.21 7.30 7.30 7.30 7.30 7.30 7.30 7.30 7.30 7.30 7.30 7.30 7.30 7.30 7.30 7.30 7.30 7.30 7.30 7.30 7.30 7.30 7.30 7.30 7.30 7.30 7.30 7.30 7.30 7.30 7.30 7.30 7.30 7.30 7.30 7.30 7.30 7.30 7.30 7.30 7.30 7.30 7.30 7.30 7.30 7.30 7.30 7.30 7.30 7.30 7.30 7.30 7.30 7.30 7.30 7.30 7.30 7.30 7.30 7.30 7.30 7.30 7.30 7.30 7.30 7.30 7.30 7.30 7.30 7.30 7.30 7.30 7.30 7.30 7.30 7.30 7.30 7.30 7.30 7.30 7.30 7.30 7.30 7.30 7.30 7.30 7.30 7.30 7.30 7.30 7.30 7.30 7.30 7.30 7.30 7.30 7.30 7.30 7.30 7.30 7.30 7.30 7.30 7.30 7.30 7.30 7.30 7.30 7.30 7.30 7.30 7.30 7.30 7.30 7.30 7.30 7.30 7.30 7.30 7.30 7.30 7.30 7.30 7.30 7.30 7.30 7.30 7.30 7.30 7.30 7.30 7.30 7.30 7.30 7.30 7.30 7.30 7.30 7.30 7.30 7.30 7.30 7.30 7.30 7.30 7.30 7.30 7.30 7.30 7.30 7.30 7.30 7.30 7.30 7.30 7.30 7.30 7.30 7.30 7.30 7.30 7.30 7.30 7.30 7.30 7.30 7.30 7.30 7.30 7.30 7.30 7.30 7.30 7.30 7.30 7.30 7.30 7.30 7.30 7.30 7.30 7.30 7.30 7.30 7.30 7.30 7.30 7.30 7.30 7.30 7.30 7.30 7.30 7.30 7.30 7.30 7.30 7.30 7.30 7.30 7.30 7.30 7.30 7.30 7.30 7.30 7.30 7.30 7.30 7.30 7.30 7.30 7.30 7.30 7.30 7.30 7.30 7.30 7.30 7.30 7.30 7.30 7.30 7.30 7.30 7.30 7.30 7.30 7.30 7.30 7.30 7.30 7.30 7.30 7.30 7.30 7.30 7.30 7.30 7.30 7.30 7.30 7.30 7.30 7.30 7.30 7.30 7.30 7.30 7.30 7.30 7.30 7.30 7.30 7.30 7.30 7.30 7.30 7.30 7.30 7.30 7.30 7.30 7.30 7.30 7.30 7.30 7.30 7.30 7.30 7.30 7.30 7.30 7.30 7.30 7.30 7.30 7.30 7.30 7.30 7.30 7.30 7.30 7.30 7.30 7.30 7.30 7.30 7.30 7.30 7.30 7.30 7.30 7.30 7.30 7.30 7.30 7.30 7.30 7.30 7.30 7.30 7.30 7.30 7.30 7.30 7.30 7.30 7.30 7.30 7.30 7.30 7.30 7.30 7.30 7.30 7.30 7.30 7.30 7.30 7.30 7.30 7.30 7.30 7.30 7.30 7.30 7.30 7.30 7.30 7.3	B AST 1.1 1.3 1.3 1.1 1.6 1.6 2.4 1.6 4.1 4.3 0.4 0.0	0.97 1.34 1.13 1.22 0.86 0.88 1.00 1.14 0.60 0.00	10 2.2 1.6 1.5 1.5 2.3 1.2 2.0 2.8 1.4 0.0	BLK 0.59 2.00 0.39 0.03 0.00 0.13 0.10 0.14 0.20 0.00	PTS 12.3 10.4 10.4 7.7 5.9 5.4 4.7 4.0 3.8 3.0	12 90 80 10 40 10 9 60 60	3 2 1 1 1 1 1 1 1 1 1 1 1 1 1 1 1 1 1 1	GA 27 7C 5C 5C 9C 19 18 9C 2C	FT 12 6 8C 12 3C 11 6 4C 8C 11	15 11 9C 13 4C 13 9 6C 8C 12	REB 15 13 7C 9T 5C 9 9 6C 10	5 5C 4 5 5C 7 10 10C 3 8	36 20C 24C 22 13C 27 24 16C 12T 32
Gillom Stepanova Fallon Harrison Moises Pinto Pettis Timms Veal Williams Reed Saunders	41 39 42 42 22 29 31 36 27 13 26	1 RE	B AST 1 4 1 5 7 3 4 5 5 5 8 5 7 10 7 2 0 2	ST 4 5 4 3 2 3 4 5 3 0 2	7 4 5 5 4 4 7 6 4 0 2	BL P1 3 2 5 2 2 2 1 1 0 1 1 2 1 1 3 1 1 1 3 1 1 1 2 1 2 1 1 1 3 1 1 1 2 1 3 1 1 1 2 1 3 1 1 1 1 1 1 1 1 1 1 1 1 1 1 1 1 1 1	5 5 0 4 5 3 6 6 4 6 6 2	26.8 25.5 27.1 28.6 17.6 15.5 19.4 22.7 15.0 9.0	N REI 3 4.0 5 6.3 6 2.5 6 2.3 6 2.3 6 2.3 7 2.1 7 2.1 7 2.1 7 3.0 9 3.0 1.4	B AST 1.1 1.3 1.3 1.1 1.6 1.6 1.6 1.6 1.6 1.6 1.6	5TL 0.97 1.34 1.13 1.22 0.86 0.88 1.00 1.14 0.60 0.00 0.36	10 2.2 1.6 1.5 1.5 2.3 1.2 2.0 2.8 1.4 0.0 0.5	BLK 0.59 2.00 0.39 0.03 0.00 0.13 0.10 0.14 0.20 0.00 0.29	PTS 12.3 10.4 10.4 7.7 5.9 5.4 4.7 4.0 3.8 3.0 2.4	12 90 80 10 40 10 9 60 6	3 2 1 1 1 1 1 1 1 1 1 1 1 1 1 1 1 1 1 1	GA 27 7C 5C 5C 9C 19 18 9C 2C 23	FT 12 6 8C 12 3C 11 6 4C 8C 11 5C	15 11 9C 13 4C 13 9 6C 8C 12 6C	REB 15 13 7C 9T 5C 9 9 6C 10 13 9C	AST 5 5C 4 5 5C 7 10 10C 3 8 2C	36 20C 24C 22 13C 27 24 16C 12T 32 12C
Gillom Stepanova Fallon Harrison Moises Pinto Pettis Timms Veal Williams Reed Saunders Tuvic	41 39 42 42 22 29 31 36 27 13 26 28	1 RE 1 1 7 9 8 8 8 8 8 8 8 8 8 8 9 7 7 3 3 9 7 7 7 7 7 7 7 7 7 7 7 7 7 7	B AST 1 4 1 5 7 3 4 4 5 5 5 8 5 7 10 7 2 0 0 9 2 7 3	5T 4 5 4 3 2 3 4 5 3 0 2 3	7 4 5 5 4 4 7 6 4 0 2 4	BL P1 3 2 5 2 2 2 1 1! 0 1! 1 2 1 1. 0 3 1 1. 0 3 2 1: 3 8	5 5 0 4 4 5 3 6 4 6 6 2	26.8 25.5 27.1 28.6 17.6 15.5 19.4 22.7 15.0 9.0	N REI 3 4.0 5 6.3 6 2.5 6 2.3 6 2.3 6 2.3 7 2.1 7 2.1 7 2.1 7 3.0 9 3.0 1.4 8 2.1	B AST 1.1 3.5 1.3 3.5 1.1 3.5 3.6 1.1 3.6 3.7 3.7 3.7 3.7 3.7 3.7 3.7 3.7 3.7 3.7	5TL 0.97 1.34 1.13 1.22 0.86 0.88 1.00 1.14 0.60 0.00 0.36 0.53	TO 2.2 1.6 1.5 1.5 2.3 1.2 2.0 2.8 1.4 0.0 0.5 0.9	BLK 0.59 2.00 0.39 0.03 0.00 0.13 0.10 0.14 0.20 0.00 0.29 0.57	PTS 12.3 10.4 10.4 7.7 5.9 5.4 4.7 4.0 3.8 3.0 2.4 1.8	13 90 80 10 40 9 60 6 6 13	3 2 10 11 10 11 10 10 10 10 10 10 10 10 10	GA 27 7C 5C 5C 5C 9C 19 18 9C 22 23 9C	FT 12 6 8C 12 3C 11 6 4C 8C 11 5C 4C	15 11 9C 13 4C 13 9 6C 8C 12 6C 10C	REB 15 13 7C 9T 5C 9 6C 10 13 9C 7C	AST 5 5C 4 5 5C 7 10 10C 3 8 2C 3C	36 20C 24C 22 13C 27 24 16C 12T 32 12C 8C
Gillom Stepanova Fallon Harrison Moises Pinto Pettis Timms Veal Williams Reed Saunders Tuvic Korstine	41 39 42 42 22 29 31 36 27 13 26 28 21	1 RE 1 1 7 9 9 9 9 9 9 9 9 9 9 9 9 9 9 9 9 9	EB AST 1	5T 4 5 4 3 2 3 4 5 3 0 2 3 3	7 4 5 5 4 4 7 6 4 0 2 4 2	BL P1 3 2 2 2 2 1 1 1 1 1 1 1 1 1 1 1 1 1 1 1	5 0 4 5 5 5 6 4 5 5 5 5 5 5 5 5 5 5 5 5 5 5	26.8 25.5 27.1 28.6 17.6 15.5 19.4 22.7 15.0 9.0 10.8 6.3	N REI 3 4.0 6.3 6.3 6.3 6.3 6.3 6.3 6.3 6.3	B AST 1.1 3.1.3 3.1.1 3.1.1 3.1.1 3.1.1 3.1.1 3.1.1 3.1.1 3.1.1 3.1.1 3.1.1 3.1.1 3.1.1 3.1.1 3.1.1 3.1.1 3.1.1 3.1.1 3.1.1 3.1 3	\$TL 0.97 1.34 1.13 1.22 0.86 0.88 1.00 1.14 0.60 0.00 0.36 0.53 0.25	TO 2.2 1.6 1.5 1.5 2.3 1.2 2.0 2.8 1.4 0.0 0.5 0.9 0.8	BLK 0.59 2.00 0.39 0.03 0.00 0.13 0.10 0.14 0.20 0.00 0.29 0.57 0.00	PTS 12.3 10.4 10.4 7.7 5.9 5.4 4.7 4.0 3.8 3.0 2.4 1.8 1.8	13 90 80 10 40 10 9 60 6 6 13 40 30	3 2 1 1 1 1 1 1 1 1 1 1 1 1 1 1 1 1 1 1	GA 27 7C 5C 5C 5C 9C 19 18 9C 22C 23 9C 6C	12 6 8C 12 3C 11 6 4C 8C 11 5C 4C 3C	15 11 9C 13 4C 13 9 6C 8C 12 6C 10C 4C	REB 15 13 7C 9T 5C 9 6C 10 13 9C 7C 2C	AST 5 5 5 C 4 5 5 C 7 10 10 C 3 8 2 C 3 C 3 C	36 20C 24C 22 13C 27 24 16C 12T 32 12C 8C 6C
Gillom Stepanova Fallon Harrison Moises Pinto Pettis Timms Veal Williams Reed Saunders Tuvic	41 39 42 42 22 29 31 36 27 13 26 28	1 1 1 1 1 1 1 1 1 1 1 1 1 1 1 1 1 1 1	B AST 1 4 1 5 7 3 9 4 6 5 8 5 7 7 6 10 7 2 8 0 9 2 7 3 8 24	5T 4 5 4 3 2 3 4 5 3 0 2 3	7 4 5 5 4 4 7 6 4 0 2 4	BL P1 3 2 5 2 2 2 1 1! 0 1! 1 2 1 1. 0 3 1 1. 0 3 2 1: 3 8	5 5 6 4 5 6 6 7 8 8 9	26.8 25.5 27.1 28.6 17.6 15.5 19.4 22.7 15.0 9.0	N REI 3 4.0 5 6.3 5 6.3 6 2.5 6 2.3 6 2.3 6 2.3 7 2.1 7 2.1 7 2.1 9 3.0 9 3.0 9 3.0 9 3.0 9 3.0 9 4.0 9 5.0 9 6.3 9 6.3 9 6.3 9 6.3 9 6.3 9 7 2.1 9 7	B AST 1.1 1.3 1.3 1.6 1.6 1.6 1.6 1.6 1.6 1.6 1.6	STL 0.97 1.34 1.13 1.22 0.86 0.88 1.00 1.14 0.60 0.00 0.36 0.53 0.25 9.13	TO 2.2 1.6 1.5 1.5 2.3 1.2 2.0 2.8 1.4 0.0 0.5 0.9 0.8 16.2	BLK 0.59 2.00 0.39 0.03 0.00 0.13 0.10 0.14 0.20 0.00 0.29 0.57	PTS 12.3 10.4 10.4 7.7 5.9 5.4 4.7 4.0 3.8 3.0 2.4 1.8	13 90 80 10 40 9 60 6 6 13	30 10 10 10 10 10 10 10 10 10 10 10 10 10	GA 27 7C 5C 5C 5C 9C 19 18 9C 22 23 9C	FT 12 6 8C 12 3C 11 6 4C 8C 11 5C 4C	15 11 9C 13 4C 13 9 6C 8C 12 6C 10C	REB 15 13 7C 9T 5C 9 6C 10 13 9C 7C	AST 5 5C 4 5 5C 7 10 10C 3 8 2C 3C	36 20C 24C 22 13C 27 24 16C 12T 32 12C 8C

(C=Set/T=Tied this season)

Date	0	W/L	Team/	Ilama	Road	Total	High Scoring	High Rebounds	High Assists	Opponent	Attendance
May 30	Opponent UTAH	VV/L	Opp 62-81	Home 0-1	0-0	0-1	Edwards-15	Stepanova-7	Cleary-3	Scoring Goodson-16	9.057
May 30	@Seattle	L	70-83	0-1	0-1	0-2	Edwards/Harrison-14	Pettis-8	Veal-5	Jackson-21	7,567
Jun 2	@Minnesota	W	89-80	0-1	1-1	1-2	Pettis-26	Harrison-7	Cleary-6	Smith-22	10,040
Jun 4	@Portland	i i	69-71(OT)	0-1	1-2	1-3	Gillom-14	Gillom-11	Veal-5	Witherspoon-22	7,041
Jun 5	CHARLOTTE	W	76-69	1-1	1-2	2-3	Fallon-18	Stepanova-8	Veal-7	Stinson-21	7,008
Jun 10	HOUSTON	Ľ	58-60	1-2	1-2	2-4	Gillom-15	Harrison/Stepanova-6	Veal-10	Thompson-22	8.883
Jun 12	SACRAMENTO	W	78-64	2-2	1-2	3-4	Gillom-24	Tuvic/Stepanova-7	Veal-9	Griffith-17	7,113
Jun 14	@Sacramento	ï	59-81	2-2	1-3	3-5	Harrison-13	Stepanova-5	Veal-5	Griffith-15	5,611
Jun 16	ORLANDO	W	72-68	3-2	1-3	4-5	Harrison-15	Williams-6	Veal-8	Sales-14	8,323
Jun 21	NFW YORK	ï	70-95	3-3	1-3	4-6	Pettis/Williams-12	Williams-7	Veal-3	Phillips-23	8,638
Jun 22	SEATTLE.	ī	55-58	3-4	1-3	4-7	Fallon-12	Stepanova-6	Timms-5	Jackson-17	7,123
Jun 29	@Detroit	Ī	71-75	3-4	1-4	4-8	Gillom-25	Gillom-9	Timms-5	Kingi-25	6,716
Jul 1	@Indiana	- 1	78-86(OT)	3-4	1-5	4-9	Fallon-18	Stepanova-9	Timms-7	R. Williams-21	7.459
Jul 4	MIAMI	W	60-47	4-4	1-5	5-9	Veal-16	Gillom/Stepanova-5	Veal-4	Baranova-12	6,680
Jul 5	@Los Angeles	L	50-73	4-4	1-6	5-10	Williams-12	Fallon/Stepanova-5	Korstine/Timms-3	Leslie-23	6,591
Jul 7	WASHINGTON	W	66-52	5-4	1-6	6-10	Fallon-16	Stepanova-9	Timms-6	McCray-10	7,463
Jul 11	LOS ANGELES	L	61-75	5-5	1-6	6-11	Gillom-15	Gillom/Timms-6	Veal-7	Figgs-16	7,649
Jul 13	@Cleveland	L	61-69	5-5	1-7	6-12	Stepanova-13	Timms-6	Timms-7	Jones-22	7,564
Jul 14	@Minnesota	W	80-67	5-5	2-7	7-12	Stepanova-19	Stepanova-9	Timms-5	Smith-27	6,373
Jul 19	PORTLAND	W	60-58	6-5	2-7	8-12	Gillom-18	Stepanova-10	Timms/Veal-4	Folkl-12	8,232
Jul 21	UTAH	W	59-50	7-5	2-7	9-12	Gillom-18	Saunders-9	Stepanova-5	Ferdinand-19	8,378
Jul 26	DETROIT	W	63-62	8-5	2-7	10-12	Stepanova-20	Gillom/Stepanova-5	Timms-5	Ndiaye-Diatta-23	8,508
Jul 27	@Seattle	W	56-54	8-5	3-7	11-12	Stepanova-11	Stepanova-9	Gillom-4	Randall-19	5,278
Jul 29	@Sacramento	L	47-63	8-5	3-8	11-13	Fallon-18	Stepanova-8	Timms/Tuvic-3	Griffith-25	7,768
Aug 1	MINNESOTA	L	63-68	8-6	3-8	11-14	Gillom/Stepanova-15	Tuvic-6	Timms/Veal-5	Smith-36	8,927
Aug 3	@Miami	L	61-72	8-6	3-9	11-15	Gillom-25	Moises Pinto-5	Tied with-2	Sam-25	9,011
Aug 5	@Orlando	L	69-78	8-6	3-10	11-16	Fallon-17	Gillom-7	Veal-7	S. Johnson-25	6,334
Aug 6	@Houston	L	48-62	8-6	3-11	11-17	Fallon-12	Stepanova-11	Moises/Veal-3	Arcain-18	13,310
Aug 8	@Los Angeles	L	67-79	8-6	3-12	11-18	Fallon-15	Gillom-6	Timms-6	Leslie-24	10,086
Aug 10	@Utah	L	57-69	8-6	3-13	11-19	Gillom-10	Stepanova/Tuvic-5	Timms-4	Goodson-15	11,311
Aug 11	PORTLAND	W	73-62	9-6	3-13	12-19	Fallon-24	Gillom-8	Gillom/Fallon-3	Stiles-18	10,823
Aug 14	HOUSTON	W	56-38	10-6	3-13	13-19	Fallon-14	Fallon/Harrison-7	Veal/Timms-4	Arcain-13	14.177



The 2002 season marked the sixth year for both the WNBA and one of its original eight teams, the Phoenix Mercury. In six seasons, Phoenix owns an overall record of 94-92. The "Mighty Mercury" won the Western Conference Title in 1997 and earned a trip to the WNBA Finals in 1998.

2002 could only be described as a frustrating year for the Mercury. In the first few days of training camp, the club learned that 6'8" Russian center **Maria Stepanova** would miss the season due to pregnancy. Rebounding from the loss of Stepanova, the team came out of the gate quickly, winning four out of the first five games. Soon after the hot start, things began to change. On June 26. Head Coach **Cynthia Cooper** resigned from her position to spend more time with her family and Assistant Coach **Linda Sharp** was named Interim Coach for the remainder of the season. When Cooper left, the team held a 6-4 record. The Mercury responded by winning their first game under Sharp, knocking off the Seattle Storm 62-53. After a home loss to the defending champion LA Sparks, the team embarked on a five-game road swing.

The road would prove to be a thorn in the Mercury's side all season, as they endured a 15-game losing streak on the road. The team finally earned a win in Portland on August 11, the last road game of the year, beating the Fire 73-70 to finish the season 1-15 away from America West Arena.

On August 7, the Mercury honored an original member of the team by retiring **Michele Timms'** jersey. "Timmsy's" #7 was sent to the rafters in front of 10,286 Mercury fans, the largest crowd of the season. After the halftime ceremony, the X-Factor was treated to a 59-57 Mercury victory.

The 2002 Mercury finished with a record of 11-21, missing the playoffs for the second consecutive season. On October 23, 2002, the Mercury announced the hiring of **John Shumate** as the club's third head coach in franchise history. Shumate joined the Mercury with a wealth of basketball knowledge having played in the NBA for several seasons before joining the Toronto Raptors coaching staff as an assistant and then the Phoenix Suns scouting staff.



2002 (11-21)

ROW ONE: Adriana Moises, Gordana Grubin, Lisa Harrison, Jennifer Gillom, Tracy Reid, Jaynetta Saunders, Susanna Bonfiglio, Kristen Veal. ROW TWO: Equipment Manager Jay Gaspar, Trainer Carolyn Griffiths, Kayte Christensen, Oksana Zakaluzhnaya, Assistant Coach Eric Cooper, Head Coach Linda Sharp, Assistant Coach Michele Timms, Slobodanka Tuvic, Adrian Williams, Video Coordinator Ron Dubois, Assistant Equipment Manager Michelle McCloskey.



2002 MERCURY FINAL STATISTICS

				FIE	LD GO		3-P	OINT	FG	FREE 1	HROW	S R	EBOU	NDS								
PLAYER	G	GS	MIN	FG	FGA				PCT	FT F	TA PC		F DEF	TOT	AST	PF	DQ	STL	TO	BLK	PTS	AVG
Gillom	31	31	874	166	400	.415	36		.387		131 .802			116	37	90	0	29	61	21	473	15.3
Grubin	32	31	859	114	297	.384	29		.315		79 .759			64	104	59	0	36	58	3	317	9.9
Harrison	32	28	899	120	242	.496	2		.333		23 .870			126	40	62	0	31	45	3	262	8.2
Reed	5	4	85	15	41	.366	0		.000		11 .727		3	4	4	8	0	2	8	3	38	7.6
Williams	32	30	878	79	169	.467	0	0	_		60 .700			220	35	88	0	48	63	29	200	6.3
Moises Pinto	32	4	619	63	164	.384	19		.288		.800		45	60	79	53	0	30	72	3	193	6.0
Bonfiglio	22	6	306	43	89	.483	0		.000		25 .760			37	23	35	0	12	18	0	105	4.8
Reid	24	12	421	48	117	.410	0		.000		28 .607			77	14	29	0	22	36	2	113	4.7
Christensen	30	2	413	48	95	.505	0		.000		35 .686			80	15	73	1	24	32	13	120	4.0
Saunders	27	1	302	39	103	.379	0		.000		32 .656			38	23	23	0	9	20	4	99	3.7
Tuvic	26	1	320	30	77	.390	1		.167		32 .781	11	52	63	11	53	0	9	31	9	86	3.3
Veal	23	10	361	24	79	.304	13	47	.277	10	13 .769		21	27	41	41	0	14	42	2	71	3.1
Zakaluzhnaya(TOT)	8	0	47	3	9	.333	0	0	-	2	4 .500		3	3	0	7	0	0	4	1	8	1.0
Zakaluzhnaya(PHO)	5	0	7	2	6	333	0	0	-	2	4 .500		3	3	0	4	0	0	4	0	6	1.2
MERCURY	32		6400	793	1889		100	328 .	.305	405 5	38 .753			918	427	623	1	267	501	94	2091	65.3
OPPONENTS	32		6400	850	1870		155	388 .	.399		08 .717		9 692	1001	532	600	6	268	491	127	2291	71.6
		S	INGLE-	CAMI	F HIGI	-15				AVFRA (GE PER	GAME						CAR	?FFR	HIGHS		
DI 41/ED														-								-
PLAYER	MIN	RE	B AST	ST	TO	BL P1		MIN	l RE	B AST	STL	TO	BLK	PTS	FC		GΑ	FT	FTA	REB	AST	PTS
Gillom	38	I RE	B AST	ST 3	TO	BL P1	6	28.2	1 RE	B AST 7 1.2	STL 0.94	TO 2.0	0.68	15.3	13	5 2	7	FT 12	FTA 5	REB 15	5	36
Gillom Grubin	38 38	I RE	B AST	3 5	TO 6 4	BL P1 3 2 1 2	6	28.2 26.8	3.7 3.7 3.7	B AS1 7 1.2 0 3.3	0.94 1.13	TO 2.0 1.8	0.68	15.3 9.9	13	5 2 Γ 1	.7 19	FT 12 9	FTA 5 10	REB 15 7T	5 8C	36 23T
Gillom Grubin Harrison	38 38 40	I RE	B AST 3 4 8 2 3	3 5 3	TO 6 4 5	BL P1 3 2 1 2 1 2	6 3 2	28.2 26.8 28.1	RE 3.7	B AST 7 1.2 0 3.3 9 1.3	0.94 1.13 0.97	2.0 1.8 1.4	0.68 0.09 0.09	15.3 9.9 8.2	13 81 10	5 2 [1 T 1	17 19 15	FT 12 9 12	5 10 13	15 7T 12C	5 8C 5	36 23T 22T
Gillom Grubin Harrison Reed	38 38 40 30	1 RE 7 1:	8 4 8 2 3 1	3 5 3 2	TO 6 4 5 4	BL P1 3 2 1 2 1 2 2 2	6 3 2 0	28.2 26.8 28.1 17.0	3.5 3.5 3.9 0.8	B AST 7 1.2 0 3.3 9 1.3 8 0.8	0.94 1.13 0.97 0.40	2.0 1.8 1.4 1.6	0.68 0.09 0.09 0.60	15.3 9.9 8.2 7.6	13 87 10 13	7 1 T 1	17 19 15	FT 12 9 12 11	5 10 13 12	15 7T 12C 13	5 8C 5	36 23T 22T 32
Gillom Grubin Harrison Reed Williams	38 38 40 30 37	1 RE 7 1: 1 1-	B AST 8 4 7 8 2 3 1 4 4	3 5 3 2 4	TO 6 4 5 4 5	BL P1 3 2 1 2 1 2 2 2 5 1:	6 3 2 0 5	28.2 26.8 28.1 17.0 27.4	3.3 3.3 3.9 0.8 6.9	B AST 7 1.2 0 3.3 9 1.3 8 0.8 9 1.1	0.94 1.13 0.97 0.40 1.50	2.0 1.8 1.4 1.6 2.0	0.68 0.09 0.09 0.60 0.91	15.3 9.9 8.2 7.6 6.3	13 81 10 13 70	T 1	17 19 15 13	12 9 12 11 8	5 10 13 12 8	15 7T 12C 13 14C	5 8C 5 8 4C	36 23T 22T 32 15C
Gillom Grubin Harrison Reed Williams Moises Pinto	38 38 40 30 37 31	1 RE 7 1: 1: 14 7	B AST 8 4 7 8 2 3 1 4 4 4 7 6	3 5 3 2 4 5	TO 6 4 5 4 5 6	BL P1 3 2 1 2 1 2 2 2 5 1: 1 2:	6 3 2 0 5	28.2 26.8 28.1 17.0 27.4 19.3	1 RE 2 3.7 3.9 0.8 6.9	B AST 7 1.2 0 3.3 9 1.3 8 0.8 9 1.1 9 2.5	0.94 1.13 0.97 0.40 1.50 0.94	2.0 1.8 1.4 1.6 2.0 2.3	0.68 0.09 0.09 0.60 0.91 0.09	15.3 9.9 8.2 7.6 6.3 6.0	13 81 10 13 70 60	5 2	17 19 15 13 12	12 9 12 11 8 6C	5 10 13 12 8 7C	15 7T 12C 13 14C 7C	5 8C 5 8 4C 6C	36 23T 22T 32 15C 20C
Gillom Grubin Harrison Reed Williams Moises Pinto Bonfiglio	38 38 40 30 37 31 27	1 RE 8 7 1: 1: 1- 7	*B AST 8 4 8 8 2 3 1 4 4 4 6 5	5 3 5 2 4 5 3	TO 6 4 5 4 5 6 4 5	BL P1 3 2 1 2 1 2 2 2 5 1: 1 2: 0 1:	6 3 2 0 5 0 2	28.2 26.8 28.1 17.0 27.4 19.3 13.9	RE 2 3.7 3.9 0.8 6.9 1.9	B AS1 7 1.2 0 3.3 9 1.3 8 0.8 9 1.1 9 2.5 7 1.0	0.94 1.13 0.97 0.40 1.50 0.94 0.55	1.8 1.4 1.6 2.0 2.3 0.8	0.68 0.09 0.09 0.60 0.91 0.09 0.00	15.3 9.9 8.2 7.6 6.3 6.0 4.8	13 81 10 13 70 60 50	7 1 1 1 1 1 1 1 1 1 1 1 1 1 1 1 1 1 1 1	17 19 15 12 12 0C	12 9 12 11 8 6C 4C	5 10 13 12 8 7C 4C	15 7T 12C 13 14C 7C 5C	5 8C 5 8 4C 6C 3C	36 23T 22T 32 15C 20C 12C
Gillom Grubin Harrison Reed Williams Moises Pinto Bonfiglio Reid	38 38 40 30 37 31 27 33	1 RE 7 1: 1- 1- 7	*B AST 8 4 8 8 2 3 1 4 4 4 6 3 7 2	5T 3 5 3 2 4 5 3 3	TO 6 4 5 4 5 6 4 5 6 4 5	BL P1 3 2 1 2 1 2 2 2 5 1 1 2 0 1 1 1	6 3 2 0 5 0 5 0 2	28.2 26.8 28.1 17.0 27.4 19.3 13.9 17.5	RE 2.3.3.8 2.0.3.9 0.8 6.9 1.5 1.5 1.5 3.2	B AS1 7 1.2 0 3.3 9 1.3 8 0.8 9 1.1 9 2.5 7 1.0 0.6	0.94 1.13 0.97 0.40 1.50 0.94 0.55 0.92	1.8 1.4 1.6 2.0 2.3 0.8 1.5	0.68 0.09 0.09 0.60 0.91 0.09 0.00	15.3 9.9 8.2 7.6 6.3 6.0 4.8 4.7	13 81 10 13 70 60 50	7 1 1 1 1 1 1 1 1 1 1 1 1 1 1 1 1 1 1 1	17 19 15 12 12 10 10 16	12 9 12 11 8 6C 4C 11	5 10 13 12 8 7C 4C 16	15 7T 12C 13 14C 7C 5C 12	5 8C 5 8 4C 6C 3C 4	36 23T 22T 32 15C 20C 12C 22
Gillom Grubin Harrison Reed Williams Moises Pinto Bonfiglio Reid Christensen	38 38 40 30 37 31 27 33 22	1 RE 8 7 1: 1- 1- 7 8	B AST 8 4 8 2 3 1 4 4 6 6 6 3 7 2 8 2	3 5 3 2 4 5 3 3 3	TO 6 4 5 4 5 6 4 5 6 3	BL P1 3 2 1 2 2 2 5 1: 1 2: 0 1: 1 1: 3 1	6 3 2 0 5 0 2 6 1	28.2 26.8 28.1 17.0 27.4 19.3 13.9 17.5 13.8	RE 3.5 3.5 2.6 3.5 6.5 6.5 1.5 1.7 3.2 2.5 2.5 2.5 2.5 2.5 2.5 2.5 2.5 2.5 2	B AS1 7 1.2 0 3.3 9 1.3 8 0.8 9 1.1 9 2.5 7 1.0 2 0.6 7 0.5	0.94 1.13 0.97 0.40 1.50 0.94 0.55 0.92 0.80	1.0 2.0 1.8 1.4 1.6 2.0 2.3 0.8 1.5 1.1	0.68 0.09 0.09 0.60 0.91 0.09 0.00 0.08 0.43	15.3 9.9 8.2 7.6 6.3 6.0 4.8 4.7 4.0	13 81 10 13 70 60 50	7 1 1 1 1 1 1 1 1 1 1 1 1 1 1 1 1 1 1 1	17 19 15 12 12 10 16 16 16	12 9 12 11 8 6C 4C 11 5C	5 10 13 12 8 7C 4C 16 5C	REB 15 7T 12C 13 14C 7C 5C 12 8C	5 8C 5 8 4C 6C 3C 4 2C	36 23T 22T 32 15C 20C 12C 22 11C
Gillom Grubin Harrison Reed Williams Moises Pinto Bonfiglio Reid Christensen Saunders	38 38 40 30 37 31 27 33 22 30	1 RE 57 11: 14: 77 88	B AST 8 4 8 2 3 1 4 4 4 6 6 6 3 2 2 3	3 5 3 2 4 5 3 3 2 2	TO 6 4 5 4 5 6 4 5 3 3	BL P1 3 2 1 2 1 2 2 2 5 1: 1 2 0 1: 1 1: 3 1 3 1:	6 3 2 0 5 0 5 0 2 6 1	28.2 26.8 28.1 17.0 27.4 19.3 13.9 17.5 13.8 11.2	RE 3.3.3.3.3.3.3.3.3.3.3.3.3.3.3.3.3.3.3.	B AST 7 1.2 10 3.3 13 0.8 13 0.8 13 0.8 10 2.5 10 2.5 10 0.6 10 0.5 11 0.9	0.94 1.13 0.97 0.40 1.50 0.94 0.55 0.92 0.80 0.33	2.0 1.8 1.4 1.6 2.0 2.3 0.8 1.5 1.1 0.7	0.68 0.09 0.09 0.60 0.91 0.09 0.00 0.08 0.43 0.15	15.3 9.9 8.2 7.6 6.3 6.0 4.8 4.7 4.0 3.7	13 81 10 13 70 60 50 10	7 1 1 1 1 1 1 1 1 1 1 1 1 1 1 1 1 1 1 1	17 19 15 12 12 10 16 16 16 16 16 17	12 9 12 11 8 6C 4C 11 5C 4C	5 10 13 12 8 7C 4C 16 5C 6C	15 7T 12C 13 14C 7C 5C 12 8C 6C	5 8C 5 8 4C 6C 3C 4 2C 3C	36 23T 22T 32 15C 20C 12C 22 11C 12C
Gillom Grubin Harrison Reed Williams Moises Pinto Bonfiglio Reid Christensen Saunders Tuvic	38 38 40 30 37 31 27 33 22 30 26	1 RE 27 11: 14: 77 8: 6: 8:	B AST 8 4 8 2 3 1 4 4 4 6 3 7 2 8 3 8 2 8 3 9 3 9 4 9 5 9 6 9 7 9 8 9 9 9 9 9 9 9 9 9 9 9 9 9 9 9 9	5 3 5 3 2 4 5 3 3 2 4	TO 6 4 5 4 5 6 4 5 3 6	BL P1 3 2 1 2 2 2 5 1: 1 2: 0 1: 1 1: 3 1: 3 1: 2 1	6 3 2 0 5 0 5 0 2 6 1 1	28.2 26.8 28.1 17.0 27.4 19.3 13.9 17.5 13.8 11.2	RE 2 3.5 2.0 3.9 0.8 6.9 1.5 1.7 3.2 3.2 3.2 3.2 3.2 3.2 3.2 3.2 3.2 3.2	B AS1 7 1.2 0 3.3 9 1.3 9 1.3 9 2.5 7 1.0 0 2.5 7 0.6 1 0.9 1 0.9 1 0.9	0.94 1.13 0.97 0.40 1.50 0.94 0.55 0.92 0.80 0.33 0.35	2.0 1.8 1.4 1.6 2.0 2.3 0.8 1.5 1.1 0.7 1.2	0.68 0.09 0.09 0.60 0.91 0.09 0.00 0.08 0.43 0.15 0.35	15.3 9.9 8.2 7.6 6.3 6.0 4.8 4.7 4.0 3.7 3.3	13 81 10' 13 70 60 50 10 50 50	T 1 1 1 1 1 1 1 1 1 1 1 1 1 1 1 1 1 1 1	17 19 15 12 12 10 10 16 16 11 11	12 9 12 11 8 6C 4C 11 5C 4C 6C	5 10 13 12 8 7C 4C 16 5C 6C 10	15 7T 12C 13 14C 7C 5C 12 8C 6C 8C	5 8C 5 8 4C 6C 3C 4 2C 3C 3C 3	36 23T 22T 32 15C 20C 12C 22 11C 12C 11C
Gillom Grubin Harrison Reed Williams Moises Pinto Bonfiglio Reid Christensen Saunders Tuvic Veal	38 38 40 30 37 31 27 33 22 30 26 31	1 RE 77 11: 14: 77 8: 8: 8:	B AST 4 8 8 2 3 1 1 4 4 4 6 6 3 2 2 3 3 8 2 7	3 5 3 2 4 5 3 3 2 4 5 5	TO 6 4 5 4 5 6 4 5 3 3 6 6	BL P1 3 2 1 2 2 2 5 1 1 2 0 1 1 1 3 1 3 1 1 3 1 1 9	6 3 2 0 5 0 5 0 2 6 1 1	28.2 26.8 28.1 17.0 27.4 19.3 13.9 17.5 13.8 11.2 12.3	RE 3.5.3.3.3.3.3.3.3.3.3.3.3.3.3.3.3.3.3.3	B AS1 7 1.2 0 3.3 9 1.3 8 0.8 9 1.1 1.0 9 2.5 7 1.0 2 0.6 7 0.5 1 0.9 1 0.4 2 1.8	0.94 1.13 0.97 0.40 1.50 0.94 0.55 0.92 0.80 0.33 0.35 0.61	2.0 1.8 1.4 1.6 2.0 2.3 0.8 1.5 1.1 0.7 1.2 1.8	0.68 0.09 0.09 0.60 0.91 0.09 0.00 0.08 0.43 0.15 0.35	15.3 9.9 8.2 7.6 6.3 6.0 4.8 4.7 4.0 3.7 3.3 3.1	13 81 10' 13 70 60 50 10 50 40 66	7 1 1 1 1 1 1 1 1 1 1 1 1 1 1 1 1 1 1 1	17 19 15 12 12 10 16 16 16 11 11 11	12 9 12 11 8 6C 4C 11 5C 4C 6C 4C	5 10 13 12 8 7C 4C 16 5C 6C 10 6	15 7T 12C 13 14C 7C 5C 12 8C 6C 8C 6	5 8C 5 8 4C 6C 3C 4 2C 3C 3 10	36 23T 22T 32 15C 20C 12C 22 11C 12C 11C 16
Gillom Grubin Harrison Reed Williams Moises Pinto Bonfiglio Reid Christensen Saunders Tuvic Veal Zakaluzhnaya (TOT)	38 38 40 30 37 31 27 33 22 30 26 31 10	1 RE 7 1: 1- 1- 7 5 7 8 8 8 8	B AST	3 5 3 2 4 5 3 3 2 4 5 0	TO 6 4 5 4 5 6 4 5 3 3 6 6 2	BL P1 3 2 1 2 2 2 5 1 1 2 0 1 1 1 3 1 3 1 1 3 1 3 1 3 1 3 1 3 1 3 1	6 3 3 2 0 5 0 0 2 6 1 1 1	28.2 26.8 28.1 17.0 27.4 19.3 13.9 17.5 13.8 11.2 12.3 15.7 5.9	RE 3.5.3.3.3.3.3.3.3.3.3.3.3.3.3.3.3.3.3.3	B AST 1.2 1.2 1.3 1.3 1.3 1.3 1.3 1.3 1.3 1.3 1.3 1.3	\$TL 0.94 1.13 0.97 0.40 1.50 0.94 0.55 0.92 0.80 0.33 0.35 0.61 0.00	10 2.0 1.8 1.4 1.6 2.0 2.3 0.8 1.5 1.1 0.7 1.2 1.8 0.5	0.68 0.09 0.09 0.60 0.91 0.09 0.00 0.43 0.15 0.35 0.09 0.13	15.3 9.9 8.2 7.6 6.3 6.0 4.8 4.7 4.0 3.7 3.3 3.1 1.0	13 81 10' 13 70 60 50 10 50 50	7 1 1 1 1 1 1 1 1 1 1 1 1 1 1 1 1 1 1 1	17 19 15 12 12 10 10 16 16 11 11	12 9 12 11 8 6C 4C 11 5C 4C 6C	5 10 13 12 8 7C 4C 16 5C 6C 10	15 7T 12C 13 14C 7C 5C 12 8C 6C 8C	5 8C 5 8 4C 6C 3C 4 2C 3C 3C 3	36 23T 22T 32 15C 20C 12C 22 11C 12C 11C
Gillom Grubin Harrison Reed Williams Moises Pinto Bonfiglio Reid Christensen Saunders Tuvic Veal Zakaluzhnaya (TOT) Zakaluzhnaya (PHO)	38 38 40 30 37 31 27 33 22 30 26 31 10 10	11:10 RE	B AST 8 2 3 1 4 4 4 4 6 6 3 2 2 3 3 3 2 2 4 7 0 0	3 5 3 2 4 5 3 3 2 4 5 0 0	TO 6 4 5 4 5 6 4 5 6 4 5 6 6 2 2 2	BL P1 3 2 1 2 2 2 5 1 1 2 0 1 1 1 3 1 3 1 1 3 1 3 1 3 1 3 1 3 1 3 1	6 3 3 2 0 5 0 0 2 6 1 1 2 1	28.2 26.8 28.1 17.0 27.4 19.3 13.9 17.5 13.8 11.2 12.3 15.7 5.9 7.4	RE 3333333333.	B AST 1.2 1.2 1.3 1.3 1.3 1.3 1.3 1.3 1.3 1.3 1.3 1.3	0.94 1.13 0.97 0.40 1.50 0.94 0.55 0.92 0.80 0.33 0.35 0.61 0.00 0.00	2.0 1.8 1.4 1.6 2.0 2.3 0.8 1.5 1.1 0.7 1.2 1.8 0.5 0.8	0.68 0.09 0.09 0.60 0.91 0.09 0.00 0.08 0.43 0.15 0.35 0.09	15.3 9.9 8.2 7.6 6.3 6.0 4.8 4.7 4.0 3.7 3.3 3.1 1.0 1.2	13 81 10 13 70 60 50 10 50 40 6	3 2 1 1 T 1 3 2 10 10 10 10 10 10 10 10	17 19 15 13 12 10 10 10 10 11 10 10 10 10 10 10	12 9 12 11 8 6C 4C 11 5C 4C 6C 4 4	5 10 13 12 8 7C 4C 16 5C 6C 10 6 4	15 7T 12C 13 14C 7C 5C 12 8C 6C 8C 6	5 8C 5 8 4C 6C 3C 4 2C 3C 3C 10	36 23T 22T 32 15C 20C 12C 22 11C 12C 11C 16 15
Gillom Grubin Grubin Harrison Reed Williams Moises Pinto Bonfiglio Reid Christensen Saunders Tuvic Veal Zakaluzhnaya (101) Zakaluzhnaya (1940) MERCURY	38 38 40 30 37 31 27 33 22 30 26 31 10 10 200	8 7 7 11: 1 1 1 1 1 1 1 1 1 1 1 1 1 1 1 1	B AST 8 4 2 3 1 4 4 6 3 7 2 8 2 8 2 9 7 1 0 1 19	5T 3 5 3 2 4 5 3 3 2 4 5 0 0 12	TO 6 4 5 4 5 6 4 5 3 6 6 2 2 23	BL P1 3 2 1 2 2 2 2 2 5 1 1 2 2 0 1 1 1 1 1 3 1 1 3 1 1 3 3 1 1 3 3 1 1 3 3 8 8 8 8	6 3 2 0 5 0 5 0 2 6 1 1 2 1	28.2 26.8 28.1 17.0 27.4 19.3 13.9 17.5 13.8 11.2 12.3 15.7 5.9 7.4	RE 3333333333.	B AS1 7 1.2 1.2 1.2 1.3 1.3 1.3 1.3 1.3 1.3 1.3 1.3 1.3 1.3	STL 0.94 1.13 0.97 0.40 1.50 0.94 0.55 0.92 0.80 0.33 0.35 0.61 0.00 0.00 8.34	2.0 1.8 1.4 1.6 2.0 2.3 0.8 1.5 1.1 0.7 1.2 1.8 0.5 0.8 15.7	0.68 0.09 0.09 0.60 0.91 0.09 0.00 0.08 0.43 0.15 0.35 0.09 0.13 0.00 2.94	15.3 9.9 8.2 7.6 6.3 6.0 4.8 4.7 4.0 3.7 3.3 3.1 1.0 1.2 65.3	13 81 10 13 70 60 50 10 50 40 66	2 2 2 2 2 2 2 2 2 2 2 2 2 2 2 2 2 2 2	27 19 15 13 12 10 10 10 10 11 10 10 10 10 10 10 10 10	FT 12 9 12 11 8 6C 4C 11 5C 4C 6C 4 4	5 10 13 12 8 7C 4C 16 5C 6C 10 6 4	15 7T 12C 13 14C 7C 5C 12 8C 6C 8C 6 7	5 8C 5 8 4C 6C 3C 4 2C 3C 3 10 1	36 23T 22T 32 15C 20C 12C 22 11C 12C 11C 16 15
Gillom Grubin Harrison Reed Williams Moises Pinto Bonfiglio Reid Christensen Saunders Tuvic Veal Zakaluzhnaya (TOT) Zakaluzhnaya (PHO)	38 40 30 37 31 27 33 22 30 26 31 10 10 200 200	8 7 7 11: 1 1 1 1 1 1 1 1 1 1 1 1 1 1 1 1	B AST 8 4 2 3 1 4 4 6 3 7 2 8 2 8 2 9 7 1 0 1 19	3 5 3 2 4 5 3 3 2 4 5 0 0	TO 6 4 5 4 5 6 4 5 6 4 5 6 6 2 2 2	BL P1 3 2 1 2 2 2 5 1 1 2 0 1 1 1 3 1 3 1 1 3 1 3 1 3 1 3 1 3 1 3 1	6 3 2 0 5 0 5 0 2 6 1 1 2 1	28.2 26.8 28.1 17.0 27.4 19.3 13.9 17.5 13.8 11.2 12.3 15.7 5.9 7.4	RE 3 3 3 3 3 3 3 3.	B AS1 7 1.2 1.2 1.2 1.3 1.3 1.3 1.3 1.3 1.3 1.3 1.3 1.3 1.3	STL 0.94 1.13 0.97 0.40 1.50 0.94 0.55 0.92 0.80 0.33 0.35 0.61 0.00 0.00 8.34	2.0 1.8 1.4 1.6 2.0 2.3 0.8 1.5 1.1 0.7 1.2 1.8 0.5 0.8	0.68 0.09 0.09 0.60 0.91 0.09 0.00 0.08 0.43 0.15 0.35 0.09	15.3 9.9 8.2 7.6 6.3 6.0 4.8 4.7 4.0 3.7 3.3 3.1 1.0 1.2	13 81 10 13 70 60 50 10 50 40 6	2 2 2 2 2 2 2 2 2 2 2 2 2 2 2 2 2 2 2	17 19 15 13 12 10 10 10 10 11 10 10 10 10 10 10	12 9 12 11 8 6C 4C 11 5C 4C 6C 4 4	5 10 13 12 8 7C 4C 16 5C 6C 10 6 4	15 7T 12C 13 14C 7C 5C 12 8C 6C 8C 6	5 8C 5 8 4C 6C 3C 4 2C 3C 3C 10	36 23T 22T 32 15C 20C 12C 22 11C 12C 11C 16 15

(C=Set/I=Tied this season)

			leam/				High	High	High	Opponent	
Date	Opponent	W/L	Opp	Home	Road	Total	Scoring	Rebounds	Assists	Scoring	Attendance
May 29	@Houston	Ĺ	56-61	0-0	0-1	0-1	Grubin-17	Harrison-7	Grubin-3	Swoopes-20	7,887
Jun 1	UTAH	W	71-66	1-0	0-1	1-1	Reid-16	Williams-10	Grubin-5	Goodson-18	9,647
Jun 3	WASHINGTON	W	71-65	2-0	0-1	2-1	Grubin-15	Williams-11	Grubin-7	Dales-Schuman-15	7,984
Jun 9	CHARLOTTE	W	80-77	3-0	0-1	3-1	Reed-20	Reid-7	Grubin-6	Stinson-24	7,875
Jun 13	DETROIT	W	70-67	4-0	0-1	4-1	Gillom-15	Williams-12	Grubin-7	Palmer-20	7,358
Jun 14	SEATTLE	L	82-90	4-1	0-1	4-2	Gillom-25	Williams-7	Grubin-6	Jackson-23	8,237
Jun 18	SACRAMENTO	W	78-63	5-1	0-1	5-2	Gillom-17	Gillom-7	Gillom-4	Holland-Corn-19	7,199
Jun 21	@Houston	L	59-61	5-1	0-2	5-3	Grubin-15	Harrison-12	Grubin-8	Swoopes-27	10,460
Jun 23	MINNESOTA	W	70-61	6-1	0-2	6-3	Harrison-14	Williams-9	Grubin-3	Williams-19	7,623
Jun 25	@Los Angeles	L	66-89	6-1	0-3	6-4	Grubin-10	Tuvic-7	Veal-7	Mabika-20	9,698
Jun 26	SEATTLE	W	62-53	7-1	0-3	7-4	Harrison-22	Williams-12	Grubin-5	Jackson-13	7,836
Jun 28	LOS ANGELES	L	72-84	7-2	0-3	7-5	Grubin-23	Grubin-Harrison-7	Grubin-5	Leslie-18	8,596
Jul 1	@Charlotte	L	68-90	7-2	0-4	7-6	Gillom-16	Tied with-4	Moises-6	Edwards-14	6,114
Jul 3	@Miami	L	61-86	7-2	0-5	7-7	Gillom-12	Christensen-8	Gillom-Grubin-Reid-2	Lennox-16	5,932
Jul 6	@Orlando	L	70-72	7-2	0-6	7-8	Grubin-23	Gillom-5	Gillom-Grubin-4	Douglas-19	8,140
Jul 8	@New York	L	71- 77	7-2	0-7	7-9	Gillom-25	Grubin-Reid-Williams-5	Grubin-5	Whitmore-28	15,629
Jul 9	@Washington	L	54-68	7-2	0-8	7-10	Gillom-26	Williams-7	Saunders-3	Dales-Schuman-16	15,217
Jul 11	HOUSTON	W	58- 52	8-2	0-8	8-10	Gillom-14	Williams-8	Grubin-4	Swoopes-20	8,495
Jul 13	@Utah	L	66-75	8-2	0-9	8-11	Gillom-14	Williams-9	Grubin-3	Williams-22	7,886
Jul 17	@Portland	L	61-73	8-2	0-10	8-12	Grubin-21	Reid-7	Grubin-5	Walker-17	7,231
Jul 19	@Seattle	L	48-89	8-2	0-11	8-13	Grubin-10	Saunders-Reid-4	Moises-Veal-3	Jackson-22	6,759
Jul 21	PORTLAND	L	75-87	8-3	0-11	8-14	Gillom-26	Williams-9	Moises-Grubin-5	Jackson-19	8,694
Jul 26	@Utah	L	61- 74	8-3	0-12	8-15	Gillom-17	Williams-10	Veal-5	Dydek-21	8,230
Jul 27	SACRAMENTO	L	64-79	8-4	0-12	8-16	Christensen-10	Williams-4	Veal-3	Griffith-22	9,344
Jul 29	MINNESOTA	W	57-45	9-4	0-12	9-16	Saunders-Williams-12	Williams-10	Moises-5	Abrosimova-13	9,177
Jul 31	INDIANA	L	56-58	9-5	0-12	9-17	Gillom-15	Harrison-6	Moises-5	Catchings-22	10,100
Aug 2	@Minnesota	L	51-75	9-5	0-13	9-18	Gillom-12	Williams-7	Saunders-Williams-3	Smith-22	12,544
Aug 4	@Detroit	L	75- 91	9-5	0-14	9-19	Gillom-20	Gillom-6	Gillom-Moises-3	Cash-14	6,977
Aug 6	@Sacramento	L	70-73	9-5	0-15	9-20	Gillom-22	Williams-7	Moises-4	Penicheiro-21	6,591
Aug 7	CLEVELAND	W	59- 57	10-5	0-15	10-20	Gillom-15	Williams-8	Moises-3	Wauters-16	10,286
Aug 11	@Portland	W	73-70	10-5	1-15	11-20	Grubin-17	Williams-Tuvic-8	Moises-Williams-Veal-3	Walker-10	10,548
Aug 13	LOS ANGELES	L	56-63	10-6	1-15	11-21	Williams-12	Williams-14	Williams-3	Leslie-23	11,347



The 2003 season marked the seventh anniversary for the WNBA, and one of it's charter franchises, the Phoenix Mercury. Under the direction of first-year head coach John Shumate, the 2003 Mercury finished the season with an 8-26 record. Although not the season they had hoped for, the record was certainly not indicative of the effort put forth both on and off the court by the Mercury.

The Mercury had the fourth pick in the 2003 Draft, the club's highest draft pick to date, and selected 6'2" forward **Plenette Pierson** from Texas Tech. The Mercury also added veteran leadership at the point guard position by selecting **Tamicha Jackson** in the WNBA's Dispersal Draft. After all their preseason moves, the Mercury found themselves with one of the youngest rosters in the WNBA.

With a new coach in place, and just four players returning from the 2002 squad, the 2003 Mercury spent the majority of the season trying to implement a new defensive style, as well as iell together as a team during the short 34-game season. Not an easy task for such a young squad.

On July 2, 2002 veteran forward Adrian Williams was named to the 2003 WNBA All-Star Team, the first Mercury player to be named to an All-Star Team since 2000. Williams joins Michele Timms, Jennifer Gillom and Brandy Reed as representatives of Phoenix in the All-Star Game. In her All-Star debut, the 6'4" Williams saw 19 minutes of action en route to nine points, six rebounds and two steals as the West defeated the East 84-75.

Signed by the Mercury as a free agent in April, Anna DeForge quickly stepped up as the Mercury's on-court leader. Returning to the league after a two-year absence, DeForge finished the season as the Mercury's leading scorer (11.9 ppg) and finished among the league's top ten in three-point shooting (.412). A strong candidate for the WNBA's Most Improved Player Award, DeForge led the Mercury in scoring on 14 occasions.

While the Mercury managed eight victories on the season, the club lost 17 games by nine points or less and eight games by less than five points. On July 15, the Mercury battled the two-time defending champion Los Angeles Sparks to double-overtime before falling one point shy of the victory. Phoenix would see another double-overtime contest August 3 at Washington, this time emerging victorious in the extra sessions.

Off the court, the Mercury continued their strong support within the community by making numerous appearances through team and league programs. Mercury players volunteered their time to assist Valley children in the WNBA's Read to Achieve Program and also visited numerous schools, YMCAs and other venues for basketball clinics and camps. For her offseason dedication to the community, forward Kayte Christensen won the WNBA's Community Assist Award in May for all of her efforts across the Valley.



2003 (8-26)

ROW ONE: Edniesha Curry, Anna DeForge, Edwina Brown, Lisa Harrison, Tamicha Jackson, Tamara Moore, Gergana Slavtcheva. ROW TWO: Director of Communications Tami Nealy, Equipment Manager Jay Gaspar, Adrian Williams, Kayte Christensen, Assistant Coach Carrie Graf, Head Coach John Shumate, Assistant Coach Gary Kloppenburg, Slobodanka Tuvic, Plenette Pierson, Sonja Mallory, Trainer Carolyn Griffiths, Staff Assistant Adam Goldberg, General Manager Seth Sulka.



2003 MERCURY FINAL STATISTICS

				FIE	LD GO		3-P	OINT	FG	FREE T	HROWS	R	EBOU									
PLAYER	G		MIN	FG	FGA	PCT			PCT		TA PCT	OF		TOT	AST	PF		STL	TO	BLK	PTS	AVG
DeForge	34		1065	147	357	.412	61		.412		9 .725	32		105	72	61	0	51	53	12	405	11.9
Williams	34		985	141	351	.402	0		.000		.612	68		252	31	95	1	57	73	19	334	9.8
Jackson	34		958	124	361	.343	35		354		.810	24		82	146	62	0	52	76	4	300	8.8
Tuvic	17	14	365	45	116	.388	0		.000		6 .804	31		67	12	61	2	10	32	15	127	7.5
Christensen	30		659	78	161	.484	0	0			3 .602	61		126	16	104	4	25	39	16	206	6.9
Pierson	33		602	67	177	.379	0		.000		01 .634	37		80	22	87	I	19	42	13	198	6.0
Harrison	33		838	74	179	.413	0		.000		.686	42		118	36	58	0	29	34	6	183	5.5
Castro Marques	16	0	178	25	71	.352	8		296		8 .611	6		12	9	11	0	6	10	1	69	4.3
Brown	34	6	524 176	41	152	.270	0		.000		4 .818 9 .842	29		71 28	62	44 14	0	30 9	47	7 6	118 54	3.5
Moore (TOT) Moore (PHO)	26	0	110	19 11	42 26	.452 .423	0		.000		9 .842 3 .846	3		28 19	12 8	9	0	5	16 10	4	33	2.1 3.0
Mallory	11 6	0	44	4	26 9	.444	0	0 .	.000		3 .846 2 1.000		6	10	0	7	0	5 1	6	4	10	5.0 1.7
Curry	20	0	205	13	35	.371	5		.227		2 1.000 3 .667	1	10	11	24	25	0	9	15	0	33	1.7
Ivanyi	4	0	34	3	8	.375	0		.000		.007	2	2	4	24	4	0	0	2	1	6	1.5
Pavlickova	8	0	29	3	7	.429	0	0	.000		0	1	3	4	1	1	0	1	2	0	6	0.8
Slavtcheva	2	0	12	0	2	.000	0		.000		0	0		0	i	2	0	0	1	0	0	0.0
MERCURY	34		5925	801	2095		116		332		56 .682	35			461	664	8	310	479	111	2097	61.7
OPPONENTS	34		5925	834	1867	447	136		367		26 .744	30		1114	509	667	4	275	610		2270	
0	٠.							•				-			505		•			HIGHS		
			NGLE-0							AVERAG								et/T=	Tied	this sea	ason)	
PLAYER	MIN				TO	BL PT		MIN	RE	B AST	STL	TO	BLK	PTS	F	GÈ	GA	FΤ	FTA	REB	AST	PTS
DeForge	43	REI 9	AST 7	ST 4	TO 5	BL PT	1	31.3	3.1	AST 2.1	STL 1.50	TO 1.6	BLK 0.35	11.9	9	GŘ C2	GA 4C	FT 7C	FTA 8C	REB 9C	AST 7T	24C
DeForge Williams	43 46	9 16	7 3	ST 4 5	TO 5 4	BL PT 2 24 3 20	1	31.3 29.0	3.1 7.4	2.1 0.9	STL 1.50 1.68	1.6 2.1	BLK 0.35 0.56	11.9 9.8	91	G È C 2 C 1	GA 4C 8C	FT 7C 8	8C 8T	9C 16C	AST 7T 4	24C 20C
DeForge Williams Jackson	43 46 36	9 16 6	7 3 9	ST 4 5 6	TO 5 4 5	BL PT 2 24 3 20 1 20	1	31.3 29.0 28.2	3.1 7.4 2.4	2.1 0.9 4.3	1.50 1.68 1.53	1.6 2.1 2.2	0.35 0.56 0.12	11.9 9.8 8.8	9i 9i 9	G È C 2 C 1 T 2	GA 4C 8C 1C	FT 7C 8	8C 8T 10	9C 16C 7	7T 4 9C	24C 20C 21
DeForge Williams Jackson Tuvic	43 46 36 30	9 16 6 7	7 3 9 4	ST 4 5 6 2	5 4 5 4	BL PT 2 24 3 20 1 20 3 17	1)	31.3 29.0 28.2 21.5	3.1 7.4 2.4 3.9	2.1 0.9 4.3 0.7	1.50 1.68 1.53 0.59	1.6 2.1 2.2 1.9	0.35 0.56 0.12 0.88	11.9 9.8 8.8 7.5	9i 9i 9i 5i	G È C 2 C 1 T 2 C 1	GA 4C 8C 1C 1T	FT 7C 8 8 7C	8C 8T 10 10	9C 16C 7 8	7T 4 9C 4C	24C 20C 21 17C
DeForge Williams Jackson Tuvic Christensen	43 46 36 30 36	9 16 6 7 12	7 3 9 4 2	ST 4 5 6 2 3	5 4 5 4 4	BL PT 2 24 3 20 1 20 3 17 3 16	1	31.3 29.0 28.2 21.5 22.0	3.1 7.4 2.4 3.9 4.2	2.1 0.9 4.3 0.7 0.5	1.50 1.68 1.53 0.59 0.83	1.6 2.1 2.2 1.9 1.3	0.35 0.56 0.12 0.88 0.53	11.9 9.8 8.8 7.5 6.9	91 91 95 61	G F C 2 C 1 T 2 C 1 C 9	GA 4C 8C 1C 1T	FT 7C 8 8 7C 10C	8C 8T 10 10 16C	9C 16C 7 8 12C	7T 4 9C 4C 2T	24C 20C 21 17C 16C
DeForge Williams Jackson Tuvic Christensen Pierson	43 46 36 30 36 34	9 16 6 7 12 6	7 3 9 4 2 5	ST 4 5 6 2 3 3	5 4 5 4 4 4 3	BL PT 2 24 3 20 1 20 3 17 3 16 2 26	1	31.3 29.0 28.2 21.5 22.0 18.2	3.1 7.4 2.4 3.9 4.2 2.4	2.1 0.9 4.3 0.7 0.5 0.7	1.50 1.68 1.53 0.59 0.83 0.58	1.6 2.1 2.2 1.9 1.3 1.3	0.35 0.56 0.12 0.88 0.53 0.39	11.9 9.8 8.8 7.5 6.9 6.0	9i 9i 9i 5i 6i 11	G F C 2 C 1 T 2 C 1 C 9	4C 8C 1C 1T 9C 7C	FT 7C 8 8 7C 10C 12C	8C 8T 10 10 16C 19C	9C 16C 7 8 12C 6C	7T 4 9C 4C 2T 5C	24C 20C 21 17C 16C 26C
DeForge Williams Jackson Tuvic Christensen Pierson Harrison	43 46 36 30 36 34 38	9 16 6 7 12 6 8	7 3 9 4 2 5 3	ST 4 5 6 2 3 3 3	5 4 5 4 4 4 3 4	BL PT 2 24 3 20 1 20 3 17 3 16 2 26 1 16	1	31.3 29.0 28.2 21.5 22.0 18.2 25.4	3.1 7.4 2.4 3.9 4.2 2.4 3.6	2.1 0.9 4.3 0.7 0.5 0.7 1.1	1.50 1.68 1.53 0.59 0.83 0.58 0.88	1.6 2.1 2.2 1.9 1.3 1.3	0.35 0.56 0.12 0.88 0.53 0.39 0.18	11.9 9.8 8.8 7.5 6.9 6.0 5.5	9) 9) 5) 6) 11	G F C 2 C 1 T 2 C 1 C 1	4C 8C 1C 1T 9C 7C	7C 8 8 7C 10C 12C 12	8C 8T 10 10 16C 19C 13	9C 16C 7 8 12C 6C 12	7T 4 9C 4C 2T 5C 5	24C 20C 21 17C 16C 26C 22
DeForge Williams Jackson Tuvic Christensen Pierson Harrison Castro Marques	43 46 36 30 36 34 38 21	9 16 6 7 12 6 8 2	7 3 9 4 2 5 3 2	5 6 2 3 3 2	5 4 5 4 4 3 4 2	BL PT 2 22 3 20 1 20 3 17 3 16 2 26 1 16 1 12	1	31.3 29.0 28.2 21.5 22.0 18.2 25.4 11.1	3.1 7.4 2.4 3.9 4.2 2.4 3.6 0.8	2.1 0.9 4.3 0.7 0.5 0.7 1.1 0.6	1.50 1.68 1.53 0.59 0.83 0.58 0.88 0.38	1.6 2.1 2.2 1.9 1.3 1.3 1.0 0.6	0.35 0.56 0.12 0.88 0.53 0.39 0.18 0.06	11.9 9.8 8.8 7.5 6.9 6.0 5.5 4.3	9) 9) 5) 6) 11 10 5)	G F C 2 C 1 T 2 C 1 C 1 C 1 C 1	4C 8C 1C 1T 9C 7C 15	7C 8 8 7C 10C 12C 12 3T	8C 8T 10 10 16C 19C 13 6C	9C 16C 7 8 12C 6C 12 4	AST 7T 4 9C 4C 2T 5C 5 2T	24C 20C 21 17C 16C 26C 22 12C
DeForge Williams Jackson Tuvic Christensen Pierson Harrison Castro Marques Brown	43 46 36 30 36 34 38 21 34	9 16 6 7 12 6 8 2 7	7 3 9 4 2 5 3 2 7	5 6 2 3 3 2 3	TO 5 4 5 4 4 4 2 4	BL PT 2 24 3 20 1 20 3 17 3 16 2 26 1 16 1 12 1 15	1	31.3 29.0 28.2 21.5 22.0 18.2 25.4 11.1 15.4	3.1 7.4 2.4 3.9 4.2 2.4 3.6 0.8 2.1	2.1 0.9 4.3 0.7 0.5 0.7 1.1 0.6 1.8	1.50 1.68 1.53 0.59 0.83 0.58 0.88 0.38 0.88	1.6 2.1 2.2 1.9 1.3 1.3 1.0 0.6 1.4	0.35 0.56 0.12 0.88 0.53 0.39 0.18 0.06 0.21	11.9 9.8 8.8 7.5 6.9 6.0 5.5 4.3 3.5	9) 9) 5) 6) 11 10 5)	G F C 2 C 1 T 2 C 1 C 9 C 1 O C	4C 8C 1C 1T 9C 7C 15 11 4C	7C 8 8 7C 10C 12C 12 3T 9	8C 8T 10 16C 19C 13 6C 9	9C 16C 7 8 12C 6C 12 4 9	AST 7T 4 9C 4C 2T 5C 5 2T 8	24C 20C 21 17C 16C 26C 22 12C 19
DeForge Williams Jackson Tuvic Christensen Pierson Harrison Castro Marques Brown Moore (TOT)	43 46 36 30 36 34 38 21 34 18	9 16 6 7 12 6 8 2 7 6	7 3 9 4 2 5 3 2 7 2	5T 4 5 6 2 3 3 2 3 2	TO 5 4 5 4 4 3 4 2 4 3	BL PT 2 24 3 20 1 20 3 17 3 16 2 26 1 16 1 12 1 15 1 8	1	31.3 29.0 28.2 21.5 22.0 18.2 25.4 11.1 15.4 6.8	3.1 7.4 2.4 3.9 4.2 2.4 3.6 0.8 2.1 1.1	B AST 2.1 0.9 4.3 0.7 0.5 0.5 1.0 1.1 0.6 1.8 0.5	1.50 1.68 1.53 0.59 0.83 0.58 0.88 0.38 0.38	1.6 2.1 2.2 1.9 1.3 1.3 1.0 0.6 1.4 0.6	0.35 0.56 0.12 0.88 0.53 0.39 0.18 0.06 0.21 0.23	11.9 9.8 8.8 7.5 6.9 6.0 5.5 4.3 3.5 2.1	9) 9) 5) 6) 11 10 5)	G F C 2 C 1 T 2 C 1 C 9 C 1 O C	4C 8C 1C 1T 9C 7C 15	7C 8 8 7C 10C 12C 12 3T	8C 8T 10 10 16C 19C 13 6C	9C 16C 7 8 12C 6C 12 4	AST 7T 4 9C 4C 2T 5C 5 2T	24C 20C 21 17C 16C 26C 22 12C
DeForge Williams Jackson Tuvic Christensen Pierson Harrison Castro Marques Brown Moore (TOT) Moore (PHO)	43 46 36 30 36 34 38 21 34 18	9 16 6 7 12 6 8 2 7 6	7 3 9 4 2 5 3 2 7 2 2	5T 4 5 6 2 3 3 2 2 2 2	TO 5 4 5 4 4 3 4 2 4 3 3	BL PT 2 24 3 20 1 20 3 17 3 16 2 26 1 16 1 12 1 15 1 8	1	31.3 29.0 28.2 21.5 22.0 18.2 25.4 11.1 15.4 6.8 10.0	3.1 7.4 2.4 3.9 4.2 2.4 3.6 0.8 2.1 1.1	B AST 2.1 0.9 4.3 0.7 2.0.5 1.0.7 1.1 0.6 1.8 0.5 0.7	5TL 1.50 1.68 1.53 0.59 0.83 0.58 0.88 0.38 0.38 0.35 0.45	1.6 2.1 2.2 1.9 1.3 1.3 1.0 0.6 1.4 0.6 0.9	0.35 0.56 0.12 0.88 0.53 0.39 0.18 0.06 0.21 0.23 0.36	11.9 9.8 8.8 7.5 6.9 6.0 5.5 4.3 3.5 2.1 3.0	99 99 56 61 11 10 57	G F C 2 C 1 T 2 C 1 C 1 O C 1	4C 8C 1C 1T 9C 7C 15 11 4C	7C 8 8 7C 10C 12C 12 3T 9 8	8C 8T 10 10 16C 19C 13 6C 9 8	9C 16C 7 8 12C 6C 12 4 9	AST 7T 4 9C 4C 2T 5C 5 2T 8 7	24C 20C 21 17C 16C 26C 22 12C 19 22
DeForge Williams Jackson Turvic Christensen Pierson Harrison Castro Marques Brown Moore (TOT) Moore (PHO) Mallory	43 46 36 30 36 34 38 21 34 18 18 22	9 16 6 7 12 6 8 2 7 6 4	7 3 9 4 2 5 3 2 7 2 2 0	5T 4 5 6 2 3 3 2 2 2 1	5 4 5 4 4 3 4 2 4 3 3 3 3	BL PT 2 24 3 20 1 20 3 17 3 16 2 26 1 16 1 12 1 18 1 8 3 4	1	31.3 29.0 28.2 21.5 22.0 18.2 25.4 11.1 15.4 6.8 10.0 7.3	3.1 7.4 2.4 3.9 4.2 2.4 3.6 0.8 2.1 1.1 1.7	B AST 2.1 0.9 4.3 0.7 2.0.5 0.7 1.1 0.6 1.8 0.5 0.7 0.7	5TL 1.50 1.68 1.53 0.59 0.83 0.58 0.88 0.38 0.38 0.45 0.45	1.6 2.1 2.2 1.9 1.3 1.3 1.0 0.6 1.4 0.6 0.9 1.0	0.35 0.56 0.12 0.88 0.53 0.39 0.18 0.06 0.21 0.23 0.36 0.67	11.9 9.8 8.8 7.5 6.9 6.0 5.5 4.3 3.5 2.1 3.0 1.7	99 99 59 60 111 10 59 7	G F C 2 C 1 T 2 C 1 C 1 C 1 C 1	4C 8C 1C 1T 9C 7C 15 11 4C 13	7C 8 8 7C 10C 12C 12 3T 9 8	8C 8T 10 10 16C 19C 13 6C 9 8	9C 16C 7 8 12C 6C 12 4 9 7	AST 7T 4 9C 4C 2T 5C 5 2T 8 7	24C 20C 21 17C 16C 26C 22 12C 19 22
DeForge Williams Jackson Tuvic Christensen Pierson Harrison Castro Marques Brown Moore (TOT) Moore (PHO) Mallory Curry	43 46 36 30 36 34 38 21 34 18 18 22 19	9 16 6 7 12 6 8 2 7 6 6 4 2	7 3 9 4 2 5 3 2 7 2 2 0 3	5T 4 5 6 2 3 3 3 2 2 2 1 4	5 4 5 4 4 3 4 2 4 3 3 3 3 3 3	BL PT 2 24 3 20 1 20 3 17 3 16 2 26 1 16 1 12 1 18 1 8 3 4 0 8	1	31.3 29.0 28.2 21.5 22.0 18.2 25.4 11.1 15.4 6.8 10.0 7.3 10.3	3.1 7.4 2.4 3.9 4.2 2.4 3.6 0.8 2.1 1.1 1.7 0.6	B AST 2.1 0.9 4.3 0.7 0.5 0.7 1.1 0.6 1.8 0.5 0.7 0.7 0.0 0.5	5TL 1.50 1.68 1.53 0.59 0.83 0.58 0.88 0.38 0.35 0.45 0.17 0.45	1.6 2.1 2.2 1.9 1.3 1.3 1.0 0.6 1.4 0.6 0.9 1.0 0.8	BLK 0.35 0.56 0.12 0.88 0.53 0.39 0.18 0.06 0.21 0.23 0.36 0.67 0.00	11.9 9.8 8.8 7.5 6.9 6.0 5.5 4.3 3.5 2.1 3.0 1.7	99 99 59 60 111 10 59 7 7	G F 2 2 2 2 2 2 2 2 2 2 2 2 2 2 2 2 2 2	GA 4C 8C 11C 11T 9C 7C 115 111 4C 13	7C 8 8 7C 10C 12C 12 3T 9 8 2C 2C	8C 8T 10 16C 19C 13 6C 9 8	9C 16C 7 8 12C 6C 12 4 9 7	AST 7T 4 9C 4C 2T 5C 5 2T 8 7	24C 20C 21 17C 16C 26C 22 12C 19 22
DeForge Williams Jackson Tuvic Christensen Pierson Harrison Castro Marques Brown Moore (TOT) Moore (PHO) Mallory Curry Ivanyi	43 46 36 30 36 34 38 21 34 18 18 22 19	9 16 6 7 12 6 8 2 7 6 4	7 3 9 4 2 5 3 2 7 2 2 0 3 1	5T 4 5 6 2 3 3 2 2 2 1 4 0	TO 5 4 5 4 4 3 4 2 4 3 3 3 3 2	BL PT 2 24 3 20 1 20 3 17 3 16 2 26 1 16 1 12 1 18 1 8 3 4 0 8 1 22	1	31.3 29.0 28.2 21.5 22.0 18.2 25.4 11.1 15.4 6.8 10.0 7.3 10.3 8.5	3.11 7.4 2.4 3.9 4.2 2.4 3.6 0.8 2.1 1.1 1.7 1.7 0.6 1.0	B AST 2.1 0.9 4.3 0.7 0.5 0.7 1.1 0.6 1.8 0.5 0.7 0.7 0.0 0.5	5TL 1.50 1.68 1.53 0.59 0.83 0.58 0.38 0.38 0.38 0.35 0.45 0.17 0.45 0.00	1.6 2.1 2.2 1.9 1.3 1.3 1.0 0.6 1.4 0.6 0.9 1.0 0.8 0.5	BLK 0.35 0.56 0.12 0.88 0.53 0.39 0.18 0.06 0.21 0.23 0.36 0.67 0.00 0.25	11.9 9.8 8.8 7.5 6.9 6.0 5.5 4.3 3.5 2.1 3.0 1.7 1.7	99 99 56 66 111 16 57 7 7	G F 2 2 2 2 2 2 2 2 2 2 2 2 2 2 2 2 2 2	GA 4C 8C 11C 11T 9C 7C 15 11 4C 13	7C 8 8 7C 10C 12C 12 3T 9 8 2C 2C 4	8C 8T 10 16C 19C 13 6C 9 8 2C 3C 5	9C 16C 7 8 12C 6C 12 4 9 7	AST 7T 4 9C 4C 2T 5C 5 2T 8 7	24C 20C 21 17C 16C 26C 22 12C 19 22 4C 8C 9
DeForge Williams Jackson Tuvic Christensen Pierson Harrison Castro Marques Brown Moore (TOT) Moore (PHO) Mallory Curry Ivanyi Pavlickova	43 46 36 30 36 34 38 21 34 18 18 22 19 10 8	9 16 6 7 12 6 8 2 7 6 6 4 2 3 1	7 3 9 4 2 5 3 2 7 2 2 0 3 1 1	5T 4 5 6 2 3 3 2 2 2 1 4 0 1	5 4 5 4 4 3 4 2 4 3 3 3 3 3 3	BL PT 2 24 3 20 1 20 3 17 3 16 2 26 1 16 1 12 1 18 1 8 3 4 0 8 1 2 0 2	1	31.3 29.0 28.2 21.5 22.0 18.2 25.4 11.1 15.4 6.8 10.0 7.3 10.3 8.5 3.6	3.11 7.4 2.4 3.9 4.2 2.4 3.6 0.8 2.1 1.1 1.7 1.7 0.6 1.0	B AST 2.1 0.9 4.3 0.7 0.5 0.7 1.1 0.6 1.8 0.5 0.7 0.0 0.0 0.0 0.0 0.0 0.0 0.0 0.0 0.0	5TL 1.50 1.68 1.53 0.59 0.83 0.58 0.88 0.38 0.35 0.45 0.17 0.45 0.00 0.13	1.6 2.1 2.2 1.9 1.3 1.3 1.0 0.6 1.4 0.6 0.9 1.0 0.8 0.5 0.3	BLK 0.35 0.56 0.12 0.88 0.53 0.39 0.18 0.06 0.21 0.23 0.36 0.67 0.00 0.25 0.00	11.9 9.8 8.8 7.5 6.9 6.0 5.5 4.3 3.5 2.1 3.0 1.7 1.7 1.5 0.8	99 99 56 66 11 16 57 7 7 29 31	G F 22 2 2 2 2 2 2 2 2 2 2 2 2 2 2 2 2 2	GA 4C 8C 11T 9C 7C 15 111 4C 13 4C 5C 9	7C 8 8 7C 10C 12C 12 3T 9 8 2C 2C 4 1	8C 8T 10 10 16C 19C 13 6C 9 8 2C 3C 5 2	9C 16C 7 8 12C 6C 12 4 9 7 4C 2C 7 2	AST 7T 4 9C 4C 2T 5C 5 2T 8 7 0C 3C 7 1T	24C 20C 21 17C 16C 26C 22 12C 19 22 4C 8C 9 2C
DeForge Williams Jackson Tuvic Christensen Pierson Harrison Castro Marques Brown Moore (TOT) Moore (PHO) Mallory Curry Ivanyi	43 46 36 30 36 34 38 21 34 18 18 22 19	9 16 6 7 12 6 8 2 7 6 6 4 2 3 1	7 3 9 4 2 5 3 2 7 2 2 0 3 1	5T 4 5 6 2 3 3 2 2 2 1 4 0	5 4 5 4 4 3 4 2 4 4 3 3 3 3 2 1	BL PT 2 24 3 20 1 20 3 17 3 16 2 26 1 16 1 12 1 18 1 8 3 4 0 8 1 22		31.3 29.0 28.2 21.5 22.0 18.2 25.4 11.1 15.4 6.8 10.0 7.3 10.3 8.5	3.1 7.4 2.4 3.9 4.2 2.4 3.6 0.8 2.1 1.7 1.7 0.6 1.0 0.5	B AST 2.1 0.9 4.3 0.7 0.5 0.5 1.1 8 0.6 1.8 0.5 0.7 0.7 0.0 0.7 0.0 0.7	1.50 1.68 1.53 0.59 0.83 0.58 0.88 0.38 0.38 0.45 0.45 0.00 0.13	1.6 2.1 2.2 1.9 1.3 1.3 1.0 0.6 1.4 0.6 0.9 1.0 0.8 0.5	BLK 0.35 0.56 0.12 0.88 0.53 0.39 0.18 0.06 0.21 0.23 0.36 0.67 0.00 0.25	11.9 9.8 8.8 7.5 6.9 6.0 5.5 4.3 3.5 2.1 3.0 1.7 1.7	99 99 56 66 111 16 57 7 7	G F 22 2 2 2 2 2 2 2 2 2 2 2 2 2 2 2 2 2	GA 4C 8C 11C 11T 9C 7C 15 11 4C 13	7C 8 8 7C 10C 12C 12 3T 9 8 2C 2C 4	8C 8T 10 16C 19C 13 6C 9 8 2C 3C 5	9C 16C 7 8 12C 6C 12 4 9 7	AST 7T 4 9C 4C 2T 5C 5 2T 8 7	24C 20C 21 17C 16C 26C 22 12C 19 22 4C 8C 9
DeForge Williams Jackson Tuvic Christensen Pierson Harrison Castro Marques Brown Moore (TOT)	43 46 36 30 36 34 38 21 34 18	9 16 6 7 12 6 8 2 7 6	7 3 9 4 2 5 3 2 7 2	5T 4 5 6 2 3 3 2 3 2	TO 5 4 5 4 4 3 4 2 4 3	BL PT 2 24 3 20 1 20 3 17 3 16 2 26 1 16 1 12 1 15 1 8	1	31.3 29.0 28.2 21.5 22.0 18.2 25.4 11.1 15.4 6.8	3.1 7.4 2.4 3.9 4.2 2.4 3.6 0.8 2.1 1.1	B AST 2.1 0.9 4.3 0.7 0.5 0.5 1.0 1.1 0.6 1.8 0.5	1.50 1.68 1.53 0.59 0.83 0.58 0.88 0.38 0.38	1.6 2.1 2.2 1.9 1.3 1.3 1.0 0.6 1.4 0.6	0.35 0.56 0.12 0.88 0.53 0.39 0.18 0.06 0.21 0.23	11.9 9.8 8.8 7.5 6.9 6.0 5.5 4.3 3.5 2.1	9) 9) 5) 6) 11 10 5)	G F C 2 C 1 T 2 C 1 C 9 C 1 O C	4C 8C 1C 1T 9C 7C 15 11 4C	7C 8 8 7C 10C 12C 12 3T 9	8C 8T 10 16C 19C 13 6C 9	9C 16C 7 8 12C 6C 12 4 9	AST 7T 4 9C 4C 2T 5C 5 2T 8	24C 20C 21 17C 16C 26C 22 12C 19

Date	Opponent	W/L	Team/ Opp	Home	Road	Total	High Scoring	High Rebounds	High Assists	Opponent Scoring	Attendance
May 22	SACRAMENTO	VV/L	56 - 65	0-1	0-0	0-1	Brown-15	Christensen-7	Brown-4	Griffith-27	9,303
May 24	HOUSTON	i	62 - 69	0-2	0-0	0-	DeForge-12	Harrison-8	Brown-Jackson-3	Swoopes-23	8.758
May 28	SAN ANTONIO	W	51 - 50	1-2	0-0	1-2	Williams-14	Williams-16	lackson-6	Ferdinand-15	6.840
May 30	@Sacramento	ï	49 - 69	1-2	0-1	1-3	Pierson-13	Williams-8	Jackson-6	Griffith-22	17,317
Jun 3	@Houston	ī	51 - 66	1-2	0-2	1-4	lackson-Pierson-9	Williams-6	Brown-Dalev-Jackson-3	Arcain-Thompson-14	6,639
Jun 5	@San Antonio	ī	55 - 70	1-2	0-3	1-5	Williams-18	Williams-9	lackson-4	Ferdinand-22	8,774
Jun 7	@Seattle	ī	57 - 66	1-2	0-4	1-6	DeForge-16	lackson-Williams-6	lackson-7	lackson-27	6,549
Jun 12	CHARLOTTE	ī	50 - 58	1-3	0-4	1-7	Christensen-DeForge-10	Williams-8	Jackson-4	Stinson-19	6,464
Jun 14	HOUSTON	W	76- 61	2-3	0-4	2-7	Jackson-18	Williams-14	Jackson-8	Arcain-15	7,260
Jun 17	SFATTLE	ï	60-61	2-4	0-4	2-8	DeForge-22	Williams-10	Brown-5	lackson-23	8,950
Jun 21	LOS ANGELES	ī	48- 54	2-5	0-4	2-9	Williams-14	Christensen-9	Jackson-7	Leslie-17	7,964
Jun 25	@New York	ī	64- 70	2-5	0-5	2-10	Williams-14	Williams-10	Jackson-6	Johnson-19	10,021
Jun 27	@Minnesota	ī	59 - 67	2-5	0-6	2-11	Jackson-18	Williams-5	Jackson-4	Smith-18	6,237
Jun 28	@Detroit	W	68 - 65	2-5	1-6	3-11	Williams-20	Williams-11	lackson-9	Nolan-14	6,928
Jul 2	@Indiana	ï	68 - 79	2-5	1-7	3-12	Williams-18	DeForge-6	Jackson-Pierson-5	Catchings-26	6,195
Jul 5	@San Antonio	Ī	70 - 81	2-5	1-8	3-13	DeForge-14	Williams-9	lackson-3	Ferdinand-16	9,370
Jul 10	CLEVELAND	Ī	67 - 68	2-6	1-8	3-14	DeForge-15	Christensen-Williams-7	DeForge-3	Thomas-20	8,420
Jul 15	@Los Angeles	Ĺ	77 - 80(2OT)		1-9	3-15	Pierson-26	Williams-15	Brown-7	Mabika-26	7,145
Jul 19	CONNECTICUT	L	67-75	2-7	1-9	3-16	DeForge-18	Williams-7	DeForge-Jackson-4	Douglas-16	7.602
Jul 24	@Los Angeles	L	65 - 82	2-7	1-10	3-17	Harrison-Pierson-12	Williams-9	Jackson-4	Milton-Teaslev-16	9,859
Jul 25	@Seattle	L	53 - 82	2-7	1-11	3-18	Jackson-13	Williams-8	Tuvic-2	Jackson-26	6,753
Jul 29	NEW YORK	W	66- 59	3-7	1-11	4-18	Tuvic-17	Williams-9	Tuvic-4	Johnson-17	8,811
Aug 1	@Cleveland	L	56-73	3-7	1-12	4-19	Christensen-Harrison-12	Christensen-8	Curry-3	Taylor-33	8,131
Aug 3	@Washington	W	70 - 69(2OT)	3-7	2-12	5-19	DeForge-14	Christensen-12	Jackson-6	Penn-13	11,052
Aug 4	@Minnesota	L	56 - 61	3-7	2-13	5-20	Jackson-Harrison-14	Harrison-5	Jackson-4	Sam-18	5,223
Aug 6	MINNESOTA	W	56 - 49	4-7	2-13	6-20	DeForge-15	DeForge-Williams-7	DeForge-4	Williams-12	8,282
Aug 8	LOS ANGELES	L	64 - 67	4-8	2-13	6-21	Pierson-20	Williams-6	Jackson-4	Teasley-16	9,219
Aug 10	@Houston	L	46 - 69	4-8	2-14	6-22	Pierson-Tuvic-8	Tuvic-5	Jackson-Williams-3	Thompson-21	8,535
Aug 13	DETROIT	L	76- 78	4-9	2-14	6-23	DeForge-21	Williams-8	Jackson-7	Nolan-20	7,132
Aug 15	SEATTLE	W	64-50	5-9	2-14	7-23	Jackson-20	Brown-Tuvic-6	DeForge-4	Bird-Jackson-14	9,423
Aug 16	SACRAMENTO	L	61-65(OT)	5-10	2-14	7-24	DeForge-15	DeForge-9	DeForge-7	Griffith-16	10,203
Aug 20	MINNESOTA	L	66-69	5-11	2-14	7-25	DeForge-18	Harrison-8	Brown-5	Burse-Smith-16	9,757
Aug 22	SAN ANTONIO	W	89-62	6-11	2-14	8-25	DeForge-24	Williams-6	Jackson-8	Dydek-22	10,123
Aug 23	@Sacramento	L	54-61	6-11	2-15	8-26	DeForge-14	Williams-7	Jackson-4	Griffith-15	15.782



The 2004 season marked a new era in Mercury history with a new coach, new owners and the number one pick in both the draft and the dispersal draft. While the Mercury fell a game short of making the playoffs, the Mercury more than doubled their win total from the previous season and established themselves as an improved team and contender for the upcoming seasons.

In February 2004, as the WNBA entered its eighth season, the Phoenix Mercury became the first team in WNBA history to have individual owners invest in the team as **Anne Mariucci** and **Kathy Munro** paid 1 million for an initial 10 percent stake in the Mercury.

Two months later, the Phoenix Mercury announced the hiring of **Carrie Graf** as their head coach. Graf was no stranger to the Mercury, having spent four seasons as an assistant coach with the Mercury (1998, 1999, 2001 and 2003). Graf became the fifth head coach in Mercury history and led the Mercury to a 17-17 record in her first season.

Joining Graff on the sidelines was former Minnesota Lynx head coach **Brian Agler** and a familiar face in the Mercury organization, former guard/forward **Lisa Harrison** who retired in the offseason.

On April 17, 2004, history was made as the Mercury selected UCONN sensation **Diana Taurasi** with the first pick. Mercury joined **Penny Taylor** who was selected first overall in the dispersal draft.

With a new coach and new players, the Mercury started the season slow, falling to 8-12 after a home loss to Minnesota on July 19. However, after acquiring **Gwen Jackson** from the San Antonio Silver Stars for 2003 All-Star **Adrian Williams**, the Mercury went on to win eight of their next nine games.

The Mercury and the rest of the WNBA took a break from action during the month of August to let their players compete in the 2004 Olympics in Greece. The Mercury sent two players to the Olympics. Taurasi represented the United States and forward Taylor represented Australia. The two met face to face in the gold medal game, where the United States prevailed 73-63 and took home the gold medal. Taurasi scored eight points in that game and Taylor led Australia with 16 points in that game.

The Mercury returned to action on September 1, and won their first four games and improved to 16-13, but the Mercury dropped their next four games and fell one game short of making the playoffs.

Individually, the 2004 season was led by three players, Taurasi, Taylor and veteran guard **Anna DeForge**. The trio scored 1,500 of the Mercury's 2,300 points, or 65 percent of the team's offense (Taurasi 578, DeForge 488 and Taylor 434).

Taurasi became the first player in WNBA history to start her career with three consecutive 20+ point games. She went on to average 17.0 ppg and won the Rookie of the Year award and also was named to the All-WNBA First Team. DeForge finished the season averaging 14.4 points a game and was named to the WNBA select team that played the US Olympic team before they traveled to Greece. She also was named WNBA Player of the Week for the week of July 5.

Off the court, the Mercury continued their strong showing in the community with various appearances and team and league programs. Mercury players volunteered their time to assist Valley children in the WNBA's Read to Achieve and Mind, Body, Spirit programs and also visited numerous schools, YMCAs and other venues for basketball clinics and camps.



2004 (17-17)

Back Row left to right: Brian Agler, Carrier Graf, Lisa Harrison, Plenette Pierson, Kayte Christenson, Ashley Robinson, Lindsay Taylor, Slobodanka Tuvic, Gwen Jackson, Seth Sulka, Carolyn Griffiths
Front Row left to right: Shereka Wright, Tamara Moore, Penny Taylor, Diana Taurasi, Anna DeForge, Jae Cross. Nikki McCray

CARFER HIGHS



2004 MERCURY FINAL STATISTICS

				FIE	LD GC)ALS	3-P	OIN	r FG	FREE	THR	ows	REI	BOU	NDS								
PLAYER	G	GS	MIN	FG	FGA	PCT	FG	FGA	PCT	FT	FTA	PCT	OFF	DEF	TOT	AST	PF	DQ	STL	TO	BLK	PTS	AVG
Taurasi	34	34	1130	209	503	.416	62	188	.330	98	129	.760	28	121	149	132	117	4	43	90	25	578	17.0
DeForge	34	34	1152	165	396	.417	70	181	.387	88	102	.863	23	100	123	107	51	0	51	68	8	488	14.4
P. Taylor	33	33	1076	150	310	.484	41	96	.427	93	108	.861	51	109	160	82	108	1	52	81	14	434	13.2
Pierson	31	25	803	112	253	.443	0	3	.000	66	109	.606	46	85	131	26	102	4	26	49	17	290	9.4
Williams	11	8	145	27	60	.450	0	0		11	14	.786	10	11	21	5	16	0	11	15	5	65	5.9
Jackson (TOT)	33	4	426	46	93	.495	1	6	.167	24	32	.750	31	50	81	15	34	0	6	15	4	17	3.5
Jackson (PHO)	14	0	136	23	45	.511	1	5	.200	9	11	.818	11	16	27	4	11	0	3	4	1	56	4.0
Tuvic	33	26	691	37	99	.374	0	- 1	.000	17	24	.708	25	98	123	32	115	2	25	41	37	91	2.8
Moore	32	0	387	27	61	.443	3	10	.300	25	29	.862	7	21	28	53	46	0	26	34	9	82	2.6
McCray	27	9	371	30	67	.448	5	- 1	.455	4	7	.571	10	19	29	13	35	0	7	18	0	69	2.6
Wright	24	0	243	13	42	.310	6	13	.462	25	32	.781	17	10	27	8	19	0	3	15	1	57	2.4
Christensen	32	1	407	19	49	.388	0	0		12	19	.632	27	42	69	23	89	2	21	26	7	50	1.6
Cross (TOT)	18	0	143	6	18	.333	3	7	.429	8	11	.727	5	9	14	13	11	0	5	9	2	23	1.3
Cross (PHO)	13	0	128	6	18	.333	3	7	.429	5	7	.714	5	8	13	12	10	0	5	7	2	20	1.5
Robinson	19	0	130	7	14	.500	0	- 1	.000	3	7	.429	4	9	13	2	22	0	8	4	10	17	.0.9
L. Taylor	5	0	26	1	5	.200	1	3	.333	0	0		0	3	3	2	7	0	1	1	1	3	0.6
MERCURY	34		6825	826	1922	.430	192	519	.370	456	598	.763	264	652	916	501	748	13	282	464	137	2300	67.6
OPPONENTS	34		6825	784	1845	.425	133	348	.382	534	724	.738	309	711	1020	456	660	0	226	536	137	2235	65.7

																	CAR	CCK N	IUNS		
		SIN	GLE-C	AMI	E HIC	HS			AV	ERAG	E PER	GAME				(C=S	et/T=	Tied t	his sea	son)	
PLAYER	MIN	REB	AST	ST	TO	BL	PTS	MIN	REB	AST	STL	TO	BLK	PTS	FG	ÈGΑ	ĒΤ	FTA	REB	AST	PTS
Taurasi	42	11	8	3	6	4	29	33.2	4.4	3.9	1.26	2.6	0.74	17.0	11C	24C	11 C	13C	11 C	8C	29C
DeForge	40	8	7	5	6	2	31	33.9	3.6	3.1	1.50	2.0	0.24	14.4	11C	25C	8C	9C	9	7T	31C
P. Taylor	41	10	6	5	6	2	25	32.6	4.8	2.5	1.58	2.5	0.42	13.2	11	23	11	13	11	6T	33
Pierson	38	10	4	2	5	2	24	25.9	4.2	0.8	0.84	1.6	0.55	9.4	11T	20C	12	19	10C	5	26
Williams	29	7	1	2	4	1	14	13.2	1.9	0.5	1.00	1.4	0.45	5.9	9	18	8	8	16	4	20
Jackson (TOT)	37	9	3	2	2	1	17	12.9	2.5	0.5	0.18	0.5	0.12	3.5	7	20	6C	8	14	3T	17C
Jackson (PHO)	17	6	1	2	2	1	12	9.7	1.9	0.3	0.21	0.3	0.07	4.0							
Tuvic	38	9	4	3	3	5	9	20.9	3.7	1.0	0.76	1.2	1.12	2.8	5	11	7	10	9C	4T	17
Moore	29	3	4	3	5	2	9	12.1	0.9	1.7	0.81	1.1	0.28	2.6	7	13	8	8	7	7	22
McCray	28	4	3	2	2	0	10	13.7	1.1	0.5	0.26	0.7	0.00	2.6	- 11	23	12	16	9	9	30
Wright	25	4	2	1	3	1	16	10.1	1.1	0.3	0.13	0.6	0.04	2.4	5C	7C	5C	8C	4C	2C	16C
Christensen	24	7	4	3	4	2	5	12.7	2.2	0.7	0.66	0.8	0.22	1.6	6	9	10	16	12	4C	16
Cross (TOT)	21	3	3	1	1	1	7	7.9	0.8	0.7	0.28	0.5	0.11	1.3	7	16	8	10	8	6	25
Cross (PHO)	21	3	3	1	1	1	7	9.8	1.0	0.9	0.38	0.5	0.15	1.5							
Robinson	17	3	1	2	1	2	4	6.8	0.7	0.1	0.42	0.2	0.53	0.9	2C	2C	1C	2C	3C	1C	4C
L. Taylor	18	2	2	1	1	1	3	5.2	0.6	0.4	0.20	0.2	0.20	0.6	1C	2C	0C	0C	2C	2C	3C
MERCURY	225	40	23	16	22	9	87	200.7	26.9	14.7	8.29	13.6	4.03	67.6	36C	93	35	47	48	27	96
OPPONENTS	225	39	21	14	22	9	82	200.7	30.0	13.4	6.65	15.8	4.03	65.7	39	78	34	48	49	32	96

			Team/				High	High	High	Opponent	
Date	Opponent	W/L	Орр	Home	Road	Total	Scoring	Rebounds	Assists	Scoring	Attendance
May 20	SACRAMENTO	1	66 - 72	0-1	0-0	0-1	Taurasi-22	P. Taylor-5	DeForge/Taurasi-3	Griffith-17	10.493
May 22	@Connecticut	W	65- 58	0-1	1-0	1-1	Taurasi-26	DeForge/P. Taylor-7	DeForge-6	McWilliams-Frank-1	9,341
May 28	SEATTLE	W	84- 76	1-1	1-0	2-1	DeForge-24	P. Taylor-8	Taurasi-5	Bird-22	5,368
Jun 1	HOUSTON	W	73- 63	2-1	1-0	3-1	DeForge/P. Taylor-16	Taurasi-5	Taurasi-6	Thompson-19	5,147
							Wright-16				-,
Jun 3	@Seattle	L	45-72	2-1	1-1	3-2	DeForge-12	Williams-7	DeForge-5	Lennox-17	7,668
Jun 5	@Minnesota	L	68-76	2-1	1-2	3-3	Pierson-15	Pierson-5	DeForge-7	Williams-22	6,321
Jun 9	CONNECTICUT	W	75- 59	3-1	1-2	4-3	Taurasi-17	Pierson-10	DeForge/Taurasi-5	Sales-23	6,241
Jun 11	CHARLOTTE	L	51- 59	3-2	1-2	4-4	Taurasi-20	Pierson-5	Moore/Taurasi/P. Taylor-2	Sutton-Brown-18	6,914
Jun 18	LOS ANGELES	L	74-76	3-3	1-2	4-5	Taurasi-25	Pierson-8	Moore-4	Dixon-19	9,022
Jun 22	MINNESOTA	W	69-46	4-3	1-2	5-5	Taurasi-18	P. Tavlor-7	Moore-4	Havden-10	6,292
Jun 24	NEW YORK	W	72-60	5-3	1-2	6-5	DeForge-26	Tuvic-9	Taurasi-5	Hammon-20	7,975
Jun 26	SAN ANTONIO	L	72-80(OT)	5-4	1-2	6-6	P. Taylor-25	Christensen/Taurasi/Tuvic-4	Taurasi/P. Taylor-4	Johnson/Thomas-14	9,597
Jun 27	@Sacramento	L	57-63	5-4	1-3	6-7	Taurasi-16	P. Taylor-7	Moore-4	Lawson-13	7,453
Jun 29	@San Antonio	W	77-65	5-4	2-3	7-7	DeForge-26	Tuvic-8	Moore/Taurasi-4	Goodson/Johnson-14	8,924
Jul 1	@Charlotte	W	71-59	5-4	3-3	8-7	Taurasi-29	Taurasi/Tuvic-7	Taurasi-8	Feaster-15	6,683
Jul 3	@Indiana	L	60-61	5-4	3-4	8-8	DeForge-18	Tuvic-8	DeForge-4	Catchings-19	8,917
Jul 7	@Los Angeles	L	71-73	5-4	3-5	8-9	Taurasi-25	P. Taylor-6	Pierson-4	Mabika-14	11,140
Jul 9	@Minnesota	L	59-61	5-4	3-6	8-10	DeForge-25	Tuvic-9	DeForge-4	Smith-10	6,030
Jul 11	@New York	L	69-77	5-4	3-7	8-11	DeForge-31	Pierson/Taurasi-7	Taurasi-5	Johnson-17	12,976
Jul 18	MINNESOTA	L	60-63	5-5	3-7	8-12	P. Taylor-20	P. Taylor-10	P. Taylor-3	Smith-33	6,567
Jul 21	SAN ANTONIO	W	87-55	6-5	3-7	9-12	Pierson-20	P. Taylor-9	Taurasi-4	Bibrzycka/Goodson-12	6,904
Jul 22	@Sacramento	W	71-69	6-5	4-7	10-12	Taurasi-22	Taurasi-8	P. Taylor-6	Penicheiro-15	7,021
Jul 24	INDIANA	W	71-56	7-5	4-7	11-12	DeForge-21	DeForge-7	Taurasi-5	Catchings-15	8,966
Jul 30	@San Antonio	W	68- 59	7-5	5-7	12-12	DeForge-23	P. Taylor-7	Moore/P. Taylor-3	Thomas-17	8,861
Aug 1	@Washington	L	62-82	7-5	5-8	12-13	P. Taylor-16	DeForge/Jackson-4	Cross/Moore-3	Melvin-17	15,093
Sep 1	@Detroit	W	63-58	7-5	6-8	13-13	DeForge/Pierson-16	P. Taylor-10	P. Taylor-3	Nolan-20	8,733
Sep 3	@Houston	W	70-60	7-5	7-8	14-13	Taurasi-27	Taurasi-11	Taurasi-5	Swoopes-18	10,429
Sep 4	SEATTLE	W	63- 55	8-5	7-8	15-13	P. Taylor/Taurasi-18	Tuvic-9	Taurasi-7	Bird/Vodichkova-12	8,887
Sep 8	LOS ANGELES	W	72-58	9-5	7-8	16-13	Taurasi-21	Taurasi-6	Taurasi-8	Leslie-20	6,062
Sep 11	DETROIT	L	72-80	9-6	7-8	16-14	P. Taylor-23	Pierson-8	DeForge/P. Taylor-3	Nolan-16	8,116
Sep 14	@Los Angeles	L	60-73	9-6	7-9	16-15	DeForge/P. Taylor-12	P. Taylor-7	DeForge-5	Leslie-31	10,899
Sep 15	@Seattle	L	58-73	9-6	7-10	16-16	Taurasi-20	Christensen-7	Taurasi-4	Jackson-25	7,855
Sep 17	WASHINGTON	L	67-74	9-7	7-10	16-17	Taurasi-25	DeForge/P. Taylor/Taurasi-6	Taurasi-5	Beard-23	8,328
Sep 19	HOUSTON	W	78- 64	10-7	7-10	17-17	DeForge/Pierson-24	Taurasi-7	Taurasi-6	Thompson-17	8,969



The story of the 2005 Phoenix Mercury was one of peaks and valleys that left the team headed in the right direction for 2006, hungry for the postseason play that barely escaped its grasp for the second straight year.

Shorthanded to begin the season, the Mercury opened the 2005 campaign with a 3-10 record. Phoenix played the first several weeks of the season without what would become three-fifths of their starting line-up: **Penny Taylor, Kamila Vodichkova** and **Maria Stepanova**, who would all join the team at various points during the season. Stepanova, the final piece of the puzzle, returned to the club for the first time since the 2001 season, and helped to trigger one of the largest inseason turnarounds in WNBA history.


The 3-10 Mercury went 11-4 once Maria joined the squad, improbably climbing back into the hunt in the West. At one point from June 15 to August 25, Phoenix won eight straight home contests with the West. However, for the second straight season, Phoenix lost four of the team's pivotal final six games and was beaten out of the final Western Conference playoff spot.

In the process, though, Phoenix played an entertaining brand of basketball, especially at America West Arena. The Mercury scored 70+ points in 14 of the team's final 20 games after doing it just three times in the first 14. The Mercury were 11-6 when reaching the 70-point plateau, including 10-3 at home. Phoenix was also 15-4 when holding the opponent under 70 (1-14 when failing to do so).

It was a season of honors for Mercury guard and league icon **Diana Taurasi**. Taurasi became just the second player in Mercury history to reach 1,000 career points in just her second season in the league, joining **Jennifer Gillom**. Taurasi made her first trip to the All-Star game, becoming the first Mercury player to be voted-in as a starter since Michele Timms in 1999. Hosted by the Connecticut Sun, Taurasi was no doubt a crowd favorite, returning to the state of her collegiate glory. In addition, the 6-foot guard was named the WNBA's Player of the Week for the first time in her career for the week of August 1, 2005, after leading the team to a 2-0 record against conference foes in the playoff hunt, and nearly recording a triple-double on August 5th against Houston. Taurasi finished the season fourth in the league in scoring (16.0), fifth in assists (4.5) and scored 20 or more points seven different times, including a career-high 31 point effort in the season finale in Seattle.

It was a season of firsts for Phoenix against the rival Los Angeles Sparks. The Mercury won the season series (2-1) for the first time in franchise history, and won at Staples Center for the first ever. Phoenix enters the 2006 season having won three of the last four meetings against Los Angeles after losing the previous 18.

The Mercury hopes to capitalize on this, other momentum and renewed confidence, and return to the playoffs in their tenth-anniversary season.



2005 (16-18)

Back Row left to right: Seth Sulka, Carolyn Griffiths, Carrie Graf, Lisa Harrison, Sandora Irvin, Kamila Vodichkova, Maria Stepanova, Ashley Robinson, Gwen Jackson, Julie Brase, Michelle Timms and Denise Romero

Front Row left to right: Angelina Williams, Anna DeForge, Diana Taurasi, Penny Taylor, Shereka Wright, Belinda Snell and Niele Ivey

CARFER HIGHS



2005 MERCURY FINAL STATISTICS

				FIE	LD GC	ALS	3-P	OINT	FG.	FRE	E THI	ROWS	RE	BOU	NDS								
PLAYER	G	GS	MIN	FG	FGA	PCT	FG	FGA	PCT	FT	FTA	PCT	OFF	DEF	TOT	AST	PF	DQ	STL	TO	BLK	PTS	AVG
Taurasi, Diana	33	33	1089	175	427	.410	56	179	.313	121	151	.801	22	116	138	150	111	2	38	112	28	527	16.0
Taylor, Penny	29	29	852	121	261	.464	38	94	.404	102	118	.864	38	82	120	94	86	2	38	77	11	382	13.2
DeForge, Anna	33	33	1131	142	364	.390	47	144	.326	102	120	.850	31	83	114	80	66	0	41	81	7	433	13.1
Vodichkova, K.	28	25	821	127	257	.494	3	7	.429	48	72	.667	60	136	196	63	86	2	28	58	22	305	10.9
Wright, Shereka	25	5	346	24	59	.407	11	35	.314	35	52	.673	18	32	50	23	13	0	14	28	3	94	3.8
Irvin, Sandora	12	0	122	14	44	.318	4	8	.500	12	15	.800	16	18	34	5	20	0	5	2	6	44	3.7
Snell, Belinda	20	0	226	19	55	.345	11	37	.297	16	18	.889	19	17	36	18	31	0	7	11	1	65	3.3
Robinson, A.	34	15	659	42	129	.326	0	- 1	0	19	38	.500	48	70	118	31	108	3	20	38	34	103	3.0
Jackson, Gwen	11	2	121	13	26	.500	2	4	.500	3	6	.500	8	15	23	3	12	0	0	10	3	31	2.8
Williams, A.	16	0	149	15	50	.300	4	18	.222	6	7	.857	9	14	23	9	17	0	4	11	7	40	2.5
Ivey, Niele	14	0	152	8	24	.333	2	10	.200	6	6	1.00	3	7	10	20	17	0	6	6	0	24	1.7
Ivey, Niele (TOT)	26	0	254	13	47	.277	5	22	.227	7	7	1.00	8	14	22	30	31	0	12	11	0	38	1.5
Harrison, Lisa	27	2	297	15	34	.441	0	1	0	11	14	.786	13	26	39	10	33	0	5	12	1	41	1.5
TEAM TOTALS	34	-	6800	826	1994	.414	178	539	.330	531	693	.766	342	720	1062	549	697	1	243	517	179	2361	69.4
OPPONENTS	34	-	6800	855	1993	.429	121	332	.364	523	720	.726	319	705	1024	470	672	0	265	483	112	2354	69.2

		SIN	GLE-C	AMI	E HIC	iHS			A۱	ERAGI	E PER	GAME				(C=S	et/T=	Tied t	his sea	son)		
PLAYER	MIN	REB	AST	ST	TO	BL	PTS	MIN	REB	AST	STL	TO	BLK	PTS	FG	FGA	FT	FTA	REB	AST	PTS	
Taurasi, Diana	40	9	8	4	9	3	31	33.0	4.2	4.5	1.2	3.4	8.0	16.0	11	25	11	16	- 11	8	31	
Taylor, Penny	40	9	7	4	8	2	31	29.4	4.1	3.2	1.3	2.7	0.4	13.2	11	16	11	13	- 11	7	33	
DeForge, Anna	40	7	9	5	5	2	20	34.3	3.5	2.4	1.2	2.5	0.2	13.1	11	25	8	10	9	9	31	
Vodichkova, K.	38	14	4	3	5	3	24	29.3	7.0	2.3	1.0	2.1	8.0	10.9	10	16	9	10	14	4	24	
Wright, Shereka	32	7	3	2	4	2	17	13.8	2.0	0.9	0.6	1.1	0.1	3.8	5	10	8	10	7	3	17	
Irvin, Sandora	25	7	2	2	2	4	13	10.2	2.8	0.4	0.4	0.2	0.5	3.7	6	10	6	6	7	2	13	
Snell, Belinda	27	6	3	2	3	1	16	11.3	1.8	0.9	0.4	0.6	0.1	3.3	5	8	4	4	6	3	16	
Robinson, A.	35	9	4	3	6	5	10	19.4	3.5	0.9	0.6	1.1	1.0	3.0	4	- 11	6	8	9	4	10	
Jackson, Gwen	18	6	2	0	3	1	6	11.0	2.1	0.3	0	0.9	0.3	2.8	7	20	6	8	14	3	17	
Williams, A.	22	4	3	2	3	4	11	9.3	1.4	0.6	0.3	0.7	0.4	2.5	3	8	5	6	4	3	- 11	
Ivey, Niele	31	4	5	3	2	0	7	10.9	0.7	1.4	0.4	0.4	0	1.7	5	9	6	6	6	7	14	
Ivey, Niele (TOT)	31	4	5	3	2	0	7	9.8	0.8	1.2	0.5	0.4	0	1.5	5	9	6	6	6	7	14	
Harrison, Lisa	27	6	2	2	4	1	8	11.0	1.4	0.4	0.2	0.4	0	1.5	10	15	12	13	12	5	22	
TEAM	200	41	23	13	28	12	91	200.0	31.2	16.1	7.1	15.2	5.3	69.4								
ODDONIENT																						

Team/ High High High Opponent	
Date Opponent W/L Opp Home Road Total Scoring Rebounds Assists Scoring	Attendance
May 21 SAČRAMENTO L 72-77 0-1 0-0 0-1 Taurasi/DeForge-20 Robinson-8 Taurasi-3 Powell/Walker-	
May 24 @Indiana L 76-83 0-1 0-1 0-2 Taurasi-24 DeForge-7 Taurasi-5 Catchings-28	6597
May 26 @Charlotte W 68-58 0-1 1-1 1-2 DeForge-20 Taurasi/Pierson-5 Taurasi-7 Smith-21	4049
May 28 @Connecticut L 68-85 0-1 1-2 1-3 DeForge-20 Pierson-11 DeForge-9 McWilliams-Fra	
Jun 2 SEATTLE L 67-78 0-2 1-2 1-4 Taurasi-27 Jackson-6 Taurasi-5 Burse-21	7132
Jun 4 @Houston L 57-59 0-2 1-3 1-5 DeForge-20 Robinson-9 Taylor-5 Canty-15	7439
Jun 8 @Los Angeles W 66-63 0-2 2-3 2-5 Taurasi-26 Pierson/Vodichkova-7 Taurasi-5 Holdsdaw-25	7585
Jun 10 @Sacramento L 61-73 0-2 2-4 2-6 Taylor-25 Taylor-8 DeForge-6 Griffith-16	7524
Jun 15 SAN ANTONIO W 76-62 1-2 2-4 3-6 Vodichkova-21 Taylor-9 Taylor-6 Feenstra-15	9184
Jun 18 @New York L 54-65 1-2 2-5 3-7 Vodichkova-14 Vodichkova-7 Taurasi-4 Wauters-19	12428
Jun 21 @Washington L 56-77 1-2 2-6 3-8 DeForge-18 Vodichkova-11 Taurasi-5 Beard-19	10980
Jun 22 @Minnesota L 59-75 1-2 2-7 3-9 Taurasi-14 Robinson-6 Taurasi-5 Ohlde-14	4817
Jun 25 CONNECTICUT L 69-77 1-3 2-7 3-10 Taurasi-28 Wright-7 4 Tied with-3 Sales-22	8091
Jul 2 @Los Angeles L 63-86 1-3 2-8 3-11 Vodichkova-16 Vodichkova-6 Taurasi-7 Leslie-22	8832
Jul 5 @San Antonio W 76-69 1-3 3-8 4-11 Taylor-21 Vodichkova-14 Taurasi-8 Palmer/Daniel-	17 6836
Jul 6 SEATTLE W 73-61 2-3 3-8 5-11 Taylor-17 Stepanova-10 Taylor-5 Lennox-17	6919
Jul 13 CHARLOTTE W 82-62 3-3 3-8 6-11 DéForge-19 Stepanova-7 Taurasi-8 Perkins-21	6063
Jul 15 WASHINGTON W 77-66 4-3 3-8 7-11 Taylor-31 Taylor/Stepanova-7 Taylor-7 Beard-16	6116
Jul 21 NEW YORK L 70-80 4-4 3-8 7-12 Taylor-20 Taurasi/Vodichkova-8 Taurasi-6 Hammon-21	6431
Jul 23 @San Antonio W 66-49 4-4 4-8 8-12 Taylor-22 Vodichkova-12 Taylor-5 Feenstra-12	9098
Jul 26 LOS ANGELES W 77-60 5-4 4-8 9-12 Vodichkova-24 3 Tied with-6 Taurasi-6 Holdsdaw-16	8249
Jul 29 @Minnesota W 69-65 5-4 5-8 10-12 Taylor-20 Vodichkova-10 Vodichkova-4 Abrosimova-20	
Jul 31 @Detroit L 63-66 5-4 5-9 10-13 DeForge-20 Vodichkova-8 Taurasi-7 Braxton-16	11130
Aug 3 MINNESOTA W 70-64 6-4 5-9 11-13 Stepanova-18 Vodichkova-8 Taylor-4 Abrosimova-19	
Aug 5 HOUSTON W 80-75 7-4 5-9 12-13 Taurasi-27 Taurasi-9 Taurasi-8 Thompson/Sw	
Aug 12 SACRAMENTO W 76-62 8-4 5-9 13-13 Taylor-23 Stepanova-7 DeForge-5 Powell-20	7512
Aug 14 INDIANA L 56-62 8-5 5-9 13-14 DeForge-18 Vodichkova-7 Tauras-Taylor-4 Williams-15	6279
Aug 16 DETROIT W 58-51 9-5 5-9 14-14 DeForge/Stepanova-14 Vodichkova-7 Taylor-5 Smith-11	6239
Aug 18 @Houston L 66-77 9-5 5-10 14-15 Vodichkova-16 Vodichkova-7 Taylor-6 Thompson-20	5665
Aug 19 SAN ANTONIO W 91-57 10-5 5-10 15-15 Taurasi-16 3 Tied with-6 Taurasi-7 Ely-13	6994
Aug 21 MINNESOTA W 83-69 11-5 5-10 16-15 Taurasi-17 Invin-6 3 Tied with-4 Ohlde/Abrosin	
Aug 23 @Sacramento L 70-76 11-5 5-11 16-16 Taurasi-19 Vodichkova-10 Taurasi-5 Griffith-25	8982
Aug 25 HOUSTON L 72-80 11-6 5-11 16-17 Taurasi-19 Vodichkova-11 Taurasi-8 Thompson-18	8528
Aug 27 (@Seattle L 74-85 11-6 5-12 16-18 Taurasi-31 Vodichkova-10 Taurasi-6 Bird-20	11206



As the heat rose in the desert during the 2006 WNBA season, league and franchise records were toppled by the high-powered offense of the 10th anniversary Phoenix Mercury and its dominant backcourt of **Diana Taurasi** and rookie **Cappie Pondexter**.

The Mercury entered 2006 with just four returning players, newly built for the run-and-gun style of first-year head coach **Paul Westhead**. Joining All-Star Taurasi was collegiate standout Pondexter, who the Mercury selected with the second overall pick in the draft, a selection that helped the Phoenix assemble one of the most prolific scoring duos in league history. Guard **Kelly Miller** was brought in via trade to help push the tempo and **Penny Taylor** joined the team late.

With high expectations to begin the season, the young Mercury, still adapting to a new system and players, were humbled in a 27-point season-opening loss to the defending champion Sacramento Monarchs. Phoenix would drop its first four games of the season. Despite being slowed by foul trouble in the season-opening loss, the rookie made herself at home in the league quickly. Pondexter scored 30 points in back-to-back games (the fourth and fifth overall games of her career) to become the third player all-time to accomplish the feat. It was a sign of things to come for the Mercury and its powerful offense.

In Pondexter's second 30-point effort on June 6 against Sacramento, Mercury All-Star Diana Taurasi posted her first 30-point game of the year, the first time in league history teammates scored 30 or more in the same game. Pondexter, named to the All-Rookie team at the season's conclusion, garnered one Player of the Week honor (June 5-11) while All-WNBA First Team member Taurasi won two (July 3-9, August 7-13).

Taurasi captured the attention of the entire league with the most productive offensive season in WNBA history. Dee now holds the league records for scoring average (25.3), points in a season (860) and points in a single game (47). She took ahold of league records for field goals made and attempted in a season and three-point field goals made and attempted in both a season and a game. Taurasi tied former Comets guard Cynthia Cooper's WNBA record with eight 30-point games in 2006 and joined current Shock guard Katie Smith as the only players to score 40 or more points multiple times in a single season. She scored 30 or more in back-to-back games twice, joining Cooper as the only players ever to do so.

Taurasi and Pondexter helped the Mercury find its mojo and become the most powerful offense in league history, averaging a WNBA-record 87.1 points per game, reaching triple digits twice, including a franchise-record 112-point explosion on August 3 vs. Charlotte.

Clicking on all cylinders, the Mercury closed the season by winning a franchise-record seven consecutive games, posting a perfect 7-0 August and finishing the season 18-16. It marked the Mercury's first winning season since 2000 and gave Phoenix the same record as three playoff teams, but unfortunately the club missed a postseason berth for the third consecutive season by the narrowest of margins. Missing the playoffs automatically qualified the Mercury for the draft lottery, where, despite a 2.5 percent chance (25 out of 1000), Phoenix won the No. 1 pick in the 2007 WNBA Draft.

The Mercury is rising in Phoenix and the future is bright.



2006 (18-16)

Back Row left to right: Equipment Manager Denise Romero, Trainer Tamara Poole,
Assistant Coach Julie Brase-Hairgrove, Head Coach Paul Westhead, Kamila Vodichkova, Kristen Rasmussen,
Kayte Christensen, Jen Lacy, Sandora Irvin, Assistant Coach Corey Gaines, Assistant Coach Bridget Pettis,
General Manager Seth Sulka and Strength Coach Justin Walters

Front Row left to right: Kelly Miller, Ann Strother, Diana Taurasi, Crystal Smith, Jen Derevjanik, Cappie Pondexter, Belinda Snell and Penny Taylor

CARFER HIGHS



2006 MERCURY FINAL STATISTICS

				FIE	LD GO	DALS	3-	POIN	T FG	FRE	E TH	ROWS	RE	BOUN	IDS								
PLAYER	G	GS	MIN	FG	FGA	PCT	FG	FGA	PCT	FT	FTA	PCT	OFF	DEF	TOT	AST	PF	DQ	STL	TO	BLK	PTS	AVG
Taurasi, Diana	34	34	1152	298	660	0.452	121	305	0.397	143	183	0.781	25	97	122	139	100	0	42	79	27	860	25.3
Pondexter, Cappie	32	32	1068	219	495	0.442	47	126	0.373	139	163	0.853	37	70	107	98	84	0	37	45	4	624	19.5
Taylor, Penny	20	8	533	98	220	0.445	24	65	0.369	57	66	0.864	32	81	113	51	57	0	29	29	9	277	13.9
Miller, Kelly	27	24	812	109	259	0.421	30	79	0.380	48	62	0.774	41	103	144	94	74	0	28	73	6	296	11.0
Vodichkova, Kamila	28	27	737	111	250	0.444	0	7	0	50	65	0.769	46	141	187	41	89	0	28	53	19	272	9.7
Jackson, Tamicha	3	2	54	10	28	0.357	0	3	0	4	6	0.667	1	3	4	7	7	0	6	4	1	24	8.0
Lacy, Jennifer	33	3	506	61	128	0.477	0	4	0	40	58	0.690	42	60	102	14	102	0	12	45	12	162	4.9
Rasmussen, Kristen	34	32	907	64	125	0.512	6	14	0.429	12	20	0.600	72	136	208	72	98	0	28	33	27	146	4.3
Snell, Belinda	30	0	250	35	90	0.389	20	63	0.317	10	10	1.000	11	28	39	19	28	0	15	17	3	100	3.3
Derevjanik, Jennifer	31	8	460	38	75	0.507	4	15	0.267	16	26	0.615	11	46	57	68	42	0	23	25	7	96	3.1
Smith, Crystal	23	0	209	21	47	0.447	7	19	0.368	11	12	0.917	4	18	22	22	24	0	17	18	0	60	2.6
Strother, Ann	8	0	39	6	14	0.429	4	10	0.400	0	0	0	2	3	5	2	3	0	1	0	2	16	2.0
Stevenson, Mandisa	2	0	18	1	5	0.200	1	1	1.000	0	0	0	1	1	2	0	3	0	1	2	1	3	1.5
Pettis, Bridget	11	0	68	5	19	0.263	1	8	0.125	3	6	0.500	5	4	9	10	11	0	3	2	0	14	1.3
Irvin, Sandora	7	0	38	2	13	0.154	0	3	0	3	5	0.600	2	8	10	1	5	0	2	3	8	7	1.0
Christensen, Kayte	11	0	53	1	6	0.167	0	0	0	1	2	0.500	2	12	14	2	14	0	3	5	1	3	0.3
Christensen, Kayte(TOT)	17	0	141	9	22	0.409	0	0	0	3	4	0.750	11	22	33	6	35	0	3	16	1	21	1.2
TEAM TOTALS OPPONENTS	34 34	1	6900 6900	1079 1023	2434 2360	0.443 0.433	265 203	722 618	0.367 0.328	537 630	684 852		334 408	811 875	1145 1283	640 578	741 669	9 3	275 231	442 537	127 126	2960 2879	87.1 84.7

																		LLIN II			
		SINGL	LE-GA	ME	HIGH	15			AV	ERAGI	E PER	GAME				(C=S	et/T=	Tied t	nis sea	ison)	
PLAYER	MIN	REB	AST	ST	TO	BL	PTS	MIN	REB	AST	STL	TO	BLK	PTS	FG	FGA	FT	FTA	REB	AST	PTS
TAURASI, DIANA	44	9	9	7	6	4	47	33.4	3.6	4.1	1.2	2.3	0.8	25.3	17	33	11	16	11	9	47
Pondexter, Cappie	38	10	6	4	3	1	35	33.6	3.3	3.1	1.2	1.4	0.1	19.5	13	23	10	11	10	6	35
Taylor, Penny	48	9	7	4	3	4	24	26.7	5.7	2.6	1.5	1.5	0.5	13.9	11	22	11	13	11	7	33
Miller, Kelly	52	12	7	3	9	1	22	30.1	5.3	3.5	1.0	2.7	0.2	11.0	8	15	6	8	12	7	23
Vodichkova, Kamila	35	14	5	4	5	3	19	25.8	6.7	1.5	1.0	1.9	0.7	9.7	10	16	9	10	14	5	24
Lacy, Jennifer	26	8	2	1	4	2	16	15.7	3.1	0.4	0.4	1.4	0.4	4.9	7	9	4	7	8	2	16
Rasmussen, Kristen	52	14	6	4	5	3	13	26.3	6.1	2.1	0.8	1.0	0.8	4.3	8	11	11	12	14	6	19
Snell, Belinda	21	5	3	3	3	1	14	8.6	1.3	0.6	0.5	0.6	0.1	3.3	5	10	4	4	6	3	16
Derevjanik, Jennifer	32	7	5	3	3	2	13	15.4	1.8	2.2	0.7	0.8	0.2	3.1	5	7	2	4	7	5	13
Smith, Crystal	25	3	5	3	2	0	8	8.6	1.0	1.0	0.7	0.8	0	2.6	3	7	4	4	3	5	8
Strother, Ann	17	2	2	1	0	1	12	4.9	0.6	0.3	0.1	0	0.3	2.0	4	6	0	0	2	2	12
Irvin, Sandora	11	3	1	1	1	3	5	5.4	1.4	0.1	0.3	0.4	1.1	1.0	6	10	6	6	7	2	13
Christensen, Kayte	23	6	2	1	4	1	6	4.8	1.3	0.2	0.3	0.5	0.1	0.3	6	9	10	16	12	4	16
Christensen, Kayte (TOT)	23	6	2	1	4	1	6	8.2	1.9	0.4	0.2	0.9	0.1	1.2	6	9	10	16	12	4	16
TEAM	275	46	28	14	26	8	112	202.9	33.7	18.8	8.1	13.0	3.7	87.1							
OPPONENT	275	55	26	17	23	9	110	202.9	37.7	17.0	6.8	15.8	3.7	84.7							

Date	Opponent	W/L	Team/ Opp	Home	Road	Total	High Scoring	High Rebounds	High Assists	Opponent Scoring	Attendance
May 20	@Sacramento	VV/L	78-105	0-0	()-1	0-1	Taurasi/Jackson-14	Pettis-5	Pettis-6	Buescher-18	17317
May 25	SEATTLE	ī	81-94	0-1	0-1	0-2	Taurasi-28	Vodichkova-5	Taurasi-4	lackson-35	10401
May 31	SAN ANTONIO	ī	76-82	0-2	0-1	0-3	Taurasi-28	Pondexter-10	Rasmussen-3	Wecker-18	5091
Jun 2	@Seattle	ī	87-97	0-2	0-2	0-4	Pondexter-30	Derevianik-7	Taurasi-6	Jackson-27	7753
Jun 6	SACRAMENTO	W	90-76	1-2	0-2	1-4	Pondexter/Taurasi-30	Vodichkova-14	3 Tied with-4	Griffith-21	7121
Jun 9	DETROIT	W	93-79	2-2	0-2	2-4	Pondexter-27	Vodichkova-9	Taurasi-8	Ford-20	6157
Jun 13	@Los Angeles	Ľ	84-98	2-2	0-3	2-5	Taurasi-32	Vodichkova-9	Smith-5	Leslie-26	6770
Jun 16	CONNECTICUT	W	91-86	3-2	0-3	3-5	Taurasi-35	Rasmussen-14	Pondexter-6	Douglas-27	6378
Jun 18	@Minnesota	ï	82-94	3-2	0-4	3-6	Taurasi-23	Vodichkova-8	Derevjanik-4	Augustus-32	5596
Jun 21	@Seattle	W	87-80	3-2	1-4	4-6	Pondexter-27	Vodichkova-8	Pondexter/Rasmussen-4	Jackson-28	7536
Jun 23	INDIANA	ï	73-83	3-3	1-4	4-7	Taurasi-21	Vodichkova-8	Taurasi/Vodichkova-3	Whitmore-26	5968
Jun 25	CHICAGO	W	90-77	4-3	1-4	5-7	Pondexter-23	Vodichkova-9	Miller-7	Dupree-15	6124
Jun 28	MINNESOTA	W	81-78	5-3	1-4	6-7	Pondexter-19	Rasmussen/Vodichkova-8	Taurasi-5	Augustus-24	11661
Jun 30	@Los Angeles	Ĺ	83-85	5-3	1-5	6-8	Pondexter-21	Miller-12	Miller-4	Holdsclaw-18	8626
Jul 2	WASHINGTON	L	78-81	5-4	1-5	6-9	Pondexter-25	Rasmussen-7	Miller-5	Melvin-20	6847
Jul 6	@Detroit	W	91-76	5-4	2-5	7-9	Pondexter-35	Vodichkova-8	Miller-6	Nolan-15	9832
Jul 8	@Connecticut	L	77-82	5-4	2-6	7-10	Taurasi-25	Miller-10	Miller-6	Douglas-22	9341
Jul 9	@New York	W	94-88(OT)	5-4	3-6	8-10	Taurasi-36	Taurasi-9	Taurasi-5	Hammon-24	9207
Jul 14	LOS ANGELES	L	85-95	5-5	3-6	8-11	Taurasi-34	Taurasi-7	3 Tied with-3	Leslie-30	8616
Jul 16	NEW YORK	W	80-70	6-5	3-6	9-11	Taurasi-29	Vodichkova-11	3 Tied with-3	Christon-18	6727
Jul 18	@Indiana	L	65-71	6-5	3-7	9-12	Taylor-18	Vodichkova-8	Taurasi-5	Catchings-17	7807
Jul 19	@Washington	W	96-83	6-5	4-7	10-12	Taylor/Miller-22	Miller-8	Taylor-6	Beard-23	15103
Jul 22	@Charlotte	W	78-74	6-5	5-7	11-12	Taurasi-27	Rasmussen-12	Pondexter/Taurasi-4	Smith-25	6179
Jul 25	SEATTLE	L	85-91	6-6	5-7	11-13	Taurasi-27	Miller-8	Taurasi-5	Bird-25	7164
Jul 27	@Houston	L	95-98	6-6	5-8	11-14	Taurasi-41	Rasmussen-13	Pondexter-4	Staley-21	7167
Jul 28	@San Antonio	L	96-98	6-6	5-9	11-15	Pondexter-27	Rasmussen-13	Derevjanik/Taurasi-5	Johnson-25	9088
Jul 30	HOUSTON	L	80-82	6-7	5-9	11-16	Taurasi-24	Taylor-8	Pondexter-6	Staley-17	7755
Aug 1	@Chicago	W	90-70	6-7	6-9	12-16	Taurasi-29	Vodichkova-11	Miller-6	Lovelace-14	5219
Aug 3	CHARLOTTE	W	112-84	7-7	6-9	13-16	Taurasi-25	Taylor-7	Miller-6	Currie-19	7078
Aug 5	LOS ANGELES	W	96-80	8-7	6-9	14-16	Taurasi-34	Rasmussen-6	Taurasi-7	Johnson-17	7952
Aug 8	MINNESOTA	W	99-68	9-7	6-9	15-16	Taylor-24	Taylor-9	Taylor-7	Augustus-19	8240
Aug 10	@Houston	W	111-110(3OT)	9-7	7-9	16-16	Taurasi-47	Rasmussen-10	Taurasi-9	Thompson-37	7382
Aug 12	@San Antonio	W	95-93	9-7	8-9	17-16	Taurasi-26	Rasmussen-9	Miller/Rasmussen-6	Johnson-28	10634
Aug 13	SACRAMENTO	W	81-71	10-7	8-9	18-16	Taurasi-29	3 Tied with-6	4 Tied with-3	Lawson-19	8150



The 2007 WNBA season saw a unique start. Despite a 2.5 percent chance (25 out of 1,000), Phoenix won the lottery for the No. 1 pick in the WNBA Draft. With this pick, General Manager **Ann Meyers Drysdale** made the groundbreaking decision to trade the draft rights to No. 1 pick Lindsey Harding to Minnesota for veteran post player Tangela Smith. The Mercury had closed out the 2006 season on a franchiserecord seven game win-streak, and with the addition of Smith along with the return of its dominant backcourt of **Diana Taurasi** and rookie Cappie Pondexter, the team looked to pick up where they left off with the fast-paced offense of Head Coach Paul Westhead.

Phoenix started the season off that way with an opening day victory at home versus the conference rival San Antonio Silver Stars on May 19, 2007 in front of an electric home crowd, the "X-Factor", of over 10,000 fans. Phoenix would see continued early success, finishing the month of May with a 4-1 record. Taurasi scored a Mercury season-high 37 points on May 25 as Phoenix defeated Houston, 111-85, tied for the third-highest point-scoring game by one team in WNBA history.

The 2007 Mercury shattered league scoring records for the second consecutive season, averaging a league-high 89.0 points per game. Phoenix became just the second team in WNBA history to lead the league in scoring in back-to-back seasons, joining the 2001 and 2002 Los Angeles Sparks, who won back-to-back WNBA Championships. The squad also increased their all-time number of 100-point games from two to 12, all of which have come under coach Westhead.

The offensive guru became the second-winningest coach in franchise history, passing Carrie Graf. In his two seasons with the club, Westhead compiled a 41-27 record and a .603 winning percentage, the highest in franchise history. Westhead also owns the best 68-game record in team history and was the fastest Mercury coach to 40 wins.

After back-to-back home losses on June 20 to Washington and June 22 to Detroit dropped the Mercury to .500 at 7-7, Phoenix won sixteen of its last twenty games and turned the season around. Through those final 20 games Penny Taylor, a strong candidate for 2007 WNBA MVP, caught fire and averaged 20.8 points per game to end the season. Taylor also scored at least 25 points in four consecutive games (all victories) from June 30-July 6, tying the WNBA record for consecutive games of 25 or more points.

Phoenix would finish the season with a franchise-record 23 victories and finish a franchise-record 12 games over .500. Entering the 2007 season, no Mercury team had ever been 10 games above .500.

The Mighty Mercury entered the 2007 Playoffs as the No. 1 seed in the Western Conference. The team ended the longest postseason drought in WNBA history, clinching a playoff berth for the first time since the 2000 season on August 17. The Mercury would face 2007 WNBA MVP Lauren Jackson and the Seattle Storm in the first round.

In Game One of the series, the Mercury won their first postseason game in almost nine years as they defeated the Storm 101-84. In Game Two, Phoenix jumped out to an early 27-14 lead at the end of the first quarter and never looked back. "The Storm was over" as Phoenix ended Seattle's playoff run, winning the series 2-0. Cappie Pondexter led the team in the series, scoring 23.0 points per game. Phoenix now faced the powerhouse San Antonio Silver Stars in the Western Conference Finals.

Game One against the Silver Stars was a different story, with the two teams tied, 20-20, at the end of the first period. The rest of the game was much the same, with **Becky Hammon** hitting a three-pointer to tie the game at 100. On the inbound, Pondexter was fouled and sent to the charity stripe, where she hit both shots to go up 1-0 in the series. The Mercury trailed, 47-42, at halftime in Game Two. Late in the game, Phoenix used a 12-2 run to go up, 96-86, in the last minute. The Mercury went on to defeat the Silver Stars, and won the series 2-0. Phoenix advanced to the WNBA Finals where they would face the Eastern Conference juggernaut Detroit Shock.

Game One of the Finals was a true nail-biter, with the Mercury trailing by just four points in the waning minutes of the game. Phoenix was unable to overcome the deficit and fell, 100-108. Game Two was all Mercury as they enjoyed a 48-23 halftime lead. Diana Taurasi led the Mercury to victory with a playoff career-high 30 points, and Phoenix evened the series at 1-1 heading back to the Valley of the Sun. The Mercury

(continued on next page)



WNBA CHAMPIONS 2007 (23-11)

Back Row left to right: Assistant Coach Julie-Brase Hairgrove, Head Coach Paul Westhead, Olympia Scott, Teana Miller, Kelly Schumacher, Tangela Smith, Assistant Coach Bridgett Pettis and Assistant Coach Corey Gaines Front Row left to right: Belinda Snell, Jen Derevjanik, Kelly Miller, Cappie Pondexter, Diana Taurasi, Penny Taylor, Kelly Mazzante and Jen Lacy

MEDIA GUIDE 2011

HISTORY

43C 96C 39 94

35 34 47 48



112

struggled from the floor in Game Three and were defeated 83-88. It was now a must-win situation for Phoenix, who needed to win Game Four at home in order to force a fifth in Detroit. As the lead went back-and-forth in the closing minutes of Game Four, Deanna Nolan hit a jump shot to go up, 76-75. Pondexter, the eventual WNBA Finals MVP, came back and hit a close bank shot with 21.7 seconds to go, and the Mercury defeated the Shock, 77-76. Game Five belonged to the Mighty Mercury, who got out to an early 30-17 lead, shooting 73.3% from the field in the first quarter. The Mercury never trailed as they went on to win 108-92. For the first time in WNBA history a champion was crowned on the road. For the sixth time in the 11-year league history, the WNBA scoring champion went on to become the eventual WNBA champion. The Sun shines brightly in the Land of the Mighty Mercury.

2007 MERCURY FINAL STATISTICS

				FIE	LD GO	DALS	3-	POIN'	T FG	FRE	E THE	ROWS	RI	BOUN	IDS								
PLAYER	G	GS	MIN	FG	FGA	PCT	FG	FGA	PCT	FT	FTA	PCT	OFF	DEF	TOT	AST	PF	DQ	STL	TO	BLK	PTS	AVG
Taurasi	32	32	1025	206	468	.440	95	259	.367	106	127	.835	18	117	135	137	106	1	45	84	34	613	19.2
Taylor	34	34	1010	198	397	.499	34	90	.378	175	198	.884	73	141	214	98	120	2	51	77	22	605	17.8
Pondexter	31	31	966	193	448	.431	36	108	.333	110	135	.815	15	97	112	123	59	0	29	69	8	532	17.2
Ta. Smith	34	34	1072	165	399	.414	20	61	.328	78	99	.788	54	166	220	44	101	1	40	56	56	428	12.6
K. Miller	34	34	1040	115	240	.479	27	70	.386	64	82	.780	47	121	168	156	94	1	42	86	5	321	9.4
Mazzante	34	3	488	64	165	.388	39	114	.342	15	15	1.000	11	45	56	38	28	0	26	20	2	182	5.4
Schumacher	34	0	543	57	125	.456	3	7	.429	34	46	.739	29	118	147	12	66	0	17	34	25	151	4.4
Snell	30	2	343	37	106	.349	26	79	.329	7	- 11	.636	12	34	46	44	31	0	20	18	4	107	3.6
Lacy	20	0	94	12	29	.414	1	3	.333	10	18	.556	10	9	19	2	26	0	3	10	0	35	1.8
Moises	4	0	31	2	5	.400	1	1	1.000	2	2	1.000	3	4	7	3	2	0	3	10	0	7	1.8
Derevjanik	23	0	200	13	30	.433	1	10	.100	9	11	.818	5	18	23	24	18	0	6	16	1	36	1.6
Scott '	8	0	32	1	7	.143	0	0	_	6	8	.750	2	2	4	2	6	0	3	3	1	8	1.0
T. Miller	2	0	5	0	0	_	0	0	_	0	2	.000	0	1	1	0	1	0	0	0	1	0	0.0
MERCURY	34	-	6850	1063	2419	.439	283	802	.353	616	754	.817	279	873	1152	683	658	5	285	486	159	3025	89.0
OPPONENTS	34	-	6850	1022	2526	.405	290	762	.381	570	716	.796	445	945	1390	628	684	5	244	595	109	2904	85.4
		INCL	E-GAM	r IIIc	116				AVERA	CE D	ED C				CAD	rrn i	ucu	c /c	C-4/	г_т:	44	season	`
PLAYER				T TO		PTS	МІ	N RI					BLK	PTS					FTA	REB		PTS	,
Taurasi	43	9		66	DL A	37	32.						1.06	19.2	- 1		33 33	11	16	11	9T	47	
Taylor	36	11	-	6 5	4	32	29.						0.65	17.8	13			14C	15C	11T	8C	33	
Pondexter	40	7		3 7	1	31	31.						0.26	17.0	1		3T	10	11	10	9C	35	
Ta. Smith	43	12	-	4 6	5	24	31.						1.65	12.6	i		23	11	12	13	5	28	
K. Miller	36	11		4 7	2	17	30.						0.15	9.4	1		15	7C	90	12	9C	23	
Mazzante	34	7	-	4 4	1	15	14.						0.15	5.4			14	3T	4	9	6	18	
Schumacher	25	10	3	7 7	z z	14	16.						0.74	4.4			18	11	12	12	3T	22	
Snell	37	7		2 3	1	17	11.						0.13	3.6	6		5C	4	4	7C	5C	17C	
Lacy	12	4	1 .	2 3	1	8	4.7						0.00	1.8	0		9	4	7	8	2	16	
Moises	10	7	1 .	2 4	0	3	7.8						0.00	1.8	ė		9	6	7	7	6	20	
	21	5		2 4	1	J 7	8.7						0.00	1.6			1U 7	4C	4T	7	5T	13	
Derevjanik Scott	9	2	1	2 3	1	4	4.0						0.13	1.0	1	-	<i>1</i> 17	4C 9	14	17	21	31	
T. Miller	3	1	0	0 0	1	0	2.5						0.13	0.0			9	7	8	7	2	12	

18.5

201.5 33.9 20.1 8.38 14.3 4.68 89.0

201.5

2007 SEASON GAME-BY-GAME

250 45 55 27 27 15 22 27 10 111

MERCURY

OPPONENTS

Date	Opponent	W/L	Team/Opp		Road	Total	High Scoring	High Rebounds	High Assists	Opponent Scoring	Attendance
May 19	SAN ANTONIO	W	81- 72	1-0	0-0	1-0	Taurasi-20	Taurasi-6	Pondexter-7	Hammon-15	10,401
May 23	@Seattle	L	87-100	1-0	0-1	1-1	Pondexter-31	K. Miller-7	Pondexter/K. Miller-5	Jackson-31	6,833
May 25	HOUSTON	W	111- 85	2-0	0-1	2-1	Taurasi-37	Ta. Smith-9	K. Miller-5	Thompson-32	8,001
May 29	SACRAMENTO	W	76- 75	3-0	0-1	3-1	Pondexter-23	Schumacher-6	Pondexter-5	Brunson-16	7,026
May 31	@San Antonio	W	97- 85	3-0	1-1	4-1	Ta. Smith-22	Schumacher-10	Taurasi-6	Hammon-25	5,247
Jun 2	@Connecticut	L	67- 76	3-0	1-2	4-2	Ta. Smith-18	Taylor-11	K. Miller-6	Jones-24	8,811
Jun 3	@New York	L	82-83	3-0	1-3	4-3	Pondexter-19	Mázzante/K. Miller-7	Taurasi-6	Moore-22	8,535
Jun 5	MINNESOTA	L	85- 90	3-1	1-3	4-4	Ta. Smith-24	Taylor-9	Taylor-6	Augustus-22	6,378
Jun 7	CHICAGO	W	80-66	4-1	1-3	5-4	Taurasi-22	Taylor-10	Pondexter-4	Melvin-15	6,161
Jun 9	@Sacramento	W	74- 70	4-1	2-3	6-4	Taurasi-26	Taylor-7	Taurasi-8	Brunson-17	6,956
Jun 13	@Washington	L	69-86	4-1	2-4	6-5	Taurasi-28	Schumacher-9	Pondexter-5	Currie-25	6,838
Jun 15	@Indiana	W	89- 78	4-1	3-4	7-5	Pondexter-22	K. Miller-11	K. Miller-8	Catchings/Sutton/Brown-17	6,579
Jun 20	WASHINGTON	L	101-106	4-2	3-4	7-6	Taurasi-25	Ta, Smith/Taylor-7	K. Miller-9	Beard-29	6.047
Jun 22	DETROIT	L	84- 87	4-3	3-4	7-7	Taylor-23	Taylor-10	Taurasi-8	Johnson-23	6.614
Jun 24	HOUSTON	W	90- 85	5-3	3-4	8-7	Taylor-30	Taylor-9	K. Miller-5	Smith-18	6.033
Jun 30	@Houston	W	92-75	5-3	4-4	9-7	Taylor-26	Taylor-6	K. Miller-9	Hodges-17	8,939
Jul 3	@Minnesota	W	95- 79	5-3	5-4	10-7	Taylor-26	Ta, Smith-8	Taurasi-9	Augustus-16	7,949
Jul 6	CONNECTICUT	W	111-109(2OT	6-3	5-4	11-7	Taylor-30	Ta. Smith/Taurasi-8	Taurasi-9	Jones/Sales-22	7,131
Jul 8	@Detroit	- 1	82-111	6-3	5-5	11-8	Ta, Smith-16	Ta. Smith-6	Derevianik-5	K. Smith-20	9.156
Jul 11	SAN ANTONIO	Ĺ	77- 87	6-4	5-5	11-9	Taurasi-27	Taylor-11	K. Miller/Ta, Smith/Taurasi-3	Young-26	13,569
Jul 17	SEATTLE	W	89- 79	7-4	5-5	12-9	Taylor-32	Ta, Smith-11	K. Miller-6	Jackson-33	7,804
Jul 20	LOS ANGELES	Ĺ	77- 87	7-5	5-5	12-10	Pondexter-23	Ta. Smith-8	K. Miller-5	Spencer-24	6,362
Jul 22	MINNESOTA	W	106- 93	8-5	5-5	13-10	Taylor-28	Taylor-9	Pondexter/K. Miller-9	Augustus-23	6,602
Jul 25	@Minnesota	W	103- 79	8-5	6-5	14-10	Taylor-30	Taylor-8	K. Miller-8	Augustus/Stansbury-13	13,004
Jul 27	@Chicago	W	98- 96	8-5	7-5	15-10	Taurasi-26	Ta. Smith-8	Pondexter-7	Dales-23	4,053
Jul 29	INDIANA	W	80- 75	9-5	7-5	16-10	Pondexter-21	Ta. Smith-12	K. Miller-5	White-25	7,495
Jul 31	@Houston	W	76- 74	9-5	8-5	17-10	Taurasi-19	Ta. Smith-8	Taylor-6	Snow-21	8,084
Aug 2	@San Antonio	W	84- 79	9-5	9-5	18-10	Taurasi-24	Pondexter-7	Taylor-8	Crossley-21	6,914
Aug 4	@Seattle	ï	101-111	9-5	9-6	18-11	Taurasi-28	Ta. Smith/Taylor-8	Taylor/Taurasi/Snell-3	Lennox-25	7,759
Aug 7	@Los Angeles	W	96- 93	9-5	10-6	19-11	Taylor-23	Schumacher-10	Pondexter-9	Brown/McWilliams-Frank-18	10,079
Aug 9	NEW YORK	W	97- 86	10-5	10-6	20-11	Taylor-31	Ta. Smith-8	Taurasi-5	Christon/McCarville-25	6,971
Aug 11	LOS ANGELES	W	100-83	11-5	10-6	21-11	Taylor-28	K. Miller/Schumacher-8	Taurasi-8	Spencer-18	9,555
Aug 17	@Sacramento	W	101-91	11-5	11-6	22-11	Taurasi-32	Ta. Smith-7	Pondexter-6	Brunson-17	8,831
Aug 19	SACRAMENTO	W	87- 73	12-5	11-6	23-11	Taurasi-24	Tied with-5	Pondexter/Taurasi-3	Brunson-24	8,935



Phoenix kicked off its 12th season with Championship Saturday, where at the Mercury's home opener on May 17, 2008, the team received its 2007 championship rings while a banner was raised to commemorate the city's first WNBA championship. The 13,749 fans at US Airways Center marked the second-highest home opener attendance in franchise history, second only to the Mercury's inaugural game on June 22, 1997. The season concluded with overall increases in attendance, television ratings, and website traffic.

Behind first-year head coach Corey Gaines, the Mercury started the season 0-4. However, Phoenix turned it around by winning eight of its next 11 games to improve to 8-7 on July 1. That stretch included a five-game East Coast road trip on which Phoenix went 4-1.

The Mercury continued its high-scoring ways in 2008, becoming the first team in WNBA history to lead the league in scoring in three consecutive seasons. The club averaged 88.5 points per game and missed setting a WNBA record in scoring for the third-straight season by just a half-point. Phoenix recorded back-to-back 100-point games for the third time in franchise history, defeating the Connecticut Sun 102-81 on June 18 and the Chicago Sky 112-105 on June 20, the third highest-scoring game in WNBA history. The Mercury's 112 points matched the club's franchise record for points in a game as well.

Phoenix brought in a few new faces to help with rebounding and post scoring, an area the team looked to improve in 2008. Veteran post Barbara Farris was signed, as well as Le'Coe Willingham, who finished the season with the league's highest field goal percentage. The Mercury selected North Carolina's LaToya Pringle with the 13th overall pick in the 2008 WNBA Draft. Pringle became the first rookie in WNBA history to record five blocks in consecutive games, doing so on June 11 and 14.

The WNBA took a month-long hiatus in 2008 while the Olympic Games took place in Beijing, China. At that point, the Mercury owned a 12-15 record. Phoenix was one of just two teams in the league to have two players represent USA in the Olympics. Phoenix All-Stars Diana Taurasi and Cappie Pondexter helped the U.S. Olympic Women's Basketball Team to an undefeated 8-0 record and gold medal in the games, the second gold medal for Taurasi and first for Pondexter.

After a loss to San Antonio in the first game back from the break on August 28, the Mercury went on a three-game win streak from September 3-7. Phoenix went 4-3 after the month-long break, and finished 16-18 on the season, barely missing the postseason. Taurasi and Pondexter finished as the league's top two scorers, averaging 24.1 and 21.2 points per game, respectively. It was the first time in league history that teammates have finished a season No. 1 and 2 in scoring. Taurasi was named the 2008 WNBA Peak Performer in scoring after leading the league in scoring for the second time in her career (2006).

With the fifth overall pick in the 2009 WNBA draft and behind the fast-paced offense of coach Gaines, the Mercury look to return to the Western Conference playoffs in 2009.



2008 (16-18)

Back Row left to right: Basketball Communications Manager Eric Barkyoumb, Athletic Trainer Tamara Poole, General Manager Ann Meyers Drysdale, Head Coach Corey Gaines, Barbara Farris, LaToya Pringle, Tangela Smith, Olympia Scott, Brooke Smith, Assistant Coach Julie Hairgrove, Assistant Coach Bridget Pettis, Strength and Conditioning Coach Ben Hadley, Equipment Manager Tiffany Yallup. Front Row left to right: Kelly Miller, Allie Quigley, Le'Coe Willingham, Diana Taurasi, Cappie Pondexter, Kelly Mazzante, Jen Derevjanik, Yuko Oga



2008 MERCURY FINAL STATISTICS

				HE	LD GC	IALS	3-	POIN	l FG	FKE	E IHI		KE	ROUN	צעו								
PLAYER	G	GS	MIN	FG	FGA	PCT	FG	FGA	PCT	FT	FTA	PCT	OFF	DEF	TOT	AST	PF	DQ	STL	TO	BLK	PTS	AVG
Taurasi	34	34	1083	258	579	.446	89	247	.360	215	247	.870	26	146	172	121	125	2	46	83	46	820	24.1
Pondexter	32	32	1002	234	567	.413	41	131	.313	170	201	.846	26	93	119	135	82	1	38	93	5	679	21.2
T. Smith	25	25	722	111	266	.417	16	46	.348	39	45	.867	50	126	176	28	98	3	28	41	29	277	11.1
Willingham	34	27	834	139	244	.570	5	27	.185	60	81	.741	86	116	202	29	116	2	22	46	7	343	10.1
K. Miller	34	34	945	107	262	.408	20	52	.385	49	58	.845	50	98	148	135	66	0	22	84	4	283	8.3
Mazzante	34	2	641	68	205	.332	56	169	.331	5	6	.833	15	51	66	38	44	0	24	18	2	197	5.8
Pringle	29	7	377	43	96	.448	0	0		42	51	.824	52	50	102	9	71	0	10	27	44	128	4.4
B. Smith	10	0	134	16	28	.571	0	0		9	13	.692	10	26	36	9	29	0	2	9	3	41	4.1
Farris	34	8	553	44	93	.473	0	0		30	43	.698	38	92	130	8	87	0	20	35	4	118	3.5
Scott	6	0	69	8	22	.364	0	0		0	0		2	17	19	3	23	1	1	6	6	16	2.7
Oga	23	0	180	20	57	.351	0	10	.000	16	17	.941	5	12	17	14	13	1	7	22	0	56	2.4
Quigley	14	0	100	13	39	.333	2	11	.182	1	2	.500	6	5	11	4	9	0	6	6	1	29	2.1
Crockett	5	1	41	3	8	.375	0	0		3	5	.600	4	7	11	0	14	1	4	1	1	9	1.8
Derevjanik	17	0	145	5	19	.263	1	8	.125	3	4	.750	5	12	17	27	17	0	2	10	4	14	0.8
MERĆURY	34	-	6825	1069	2485	.430	230	701	.328	642	773	.831	375	851	1226	560	794	11	232	489	156	3010	88.5
OPPONENTS	34	-	6825	1036	2460	.421	243	695	.350	694	932	.745	440	858	1298	650	717	2	234	500	129	3009	88.5

																	CAK	сск п	IUDS		
	!	SINGL	LE-GA	ME	HIG	HS			A۱	ERAG	E PER	GAME	E			(C=S	et/T=	Tied t	his sea	son)	
PLAYER	MIN	REB	AST	ST	TO	BL	PTS	MIN	REB	AST	STL	TO	BLK	PTS	FG	ÈGΑ	FΤ	FTA	REB	AST	PTS
Taurasi	38	10	9	3	8	5	37	31.9	5.1	3.6	1.35	2.4	1.35	24.1	17	33	17C	18C	11	9T	47
Pondexter	39	9	8	4	7	1	33	31.3	3.7	4.2	1.19	2.9	0.16	21.2	13T	27C	15C	17C	10	9	35
T. Smith	36	12	3	3	7	5	21	28.9	7.0	1.1	1.12	1.6	1.16	11.1	14	23	11	12	13	5	28
Willingham	32	12	3	2	4	1	17	24.5	5.9	0.9	0.65	1.4	0.21	10.1	7C	12C	6T	8T	12C	3T	17C
K. Miller	35	9	8	3	5	1	20	27.8	4.4	4.0	0.65	2.5	0.12	8.3	8	17C	8C	9	12	9	23
Mazzante	27	6	4	3	2	1	15	18.9	1.9	1.1	0.71	0.5	0.06	5.8	7	14	3	4	9	6	18
Pringle	24	8	2	3	3	5	14	13.0	3.5	0.3	0.34	0.9	1.52	4.4	4C	10C	10C	10C	8C	2C	14C
B. Smith	24	9	2	1	3	2	9	13.4	3.6	0.9	0.20	0.9	0.30	4.1	4C	6C	3C	5C	9C	2C	9C
Farris	32	8	2	2	3	1	11	16.3	3.8	0.2	0.59	1.0	0.12	3.5	8	13	8	10	12	5	20
Scott	15	6	1	1	2	2	6	11.5	3.2	0.5	0.17	1.0	1.00	2.7	11	17	9	14	17	5	31
Oga	17	3	4	1	3	0	8	7.8	0.7	0.6	0.30	1.0	0.00	2.4	4C	5C	3C	3C	3C	4C	8C
Quigley	24	5	3	3	2	1	11	7.1	0.8	0.3	0.43	0.4	0.07	2.1	5C	9C	1C	2C	5C	3C	11C
Crockett	15	4	0	2	1	1	7	8.2	2.2	0.0	0.80	0.2	0.20	1.8	3C	4C	1C	2C	4C	0C	7C
Derevjanik	16	4	4	1	3	2	4	8.5	1.0	1.6	0.12	0.6	0.24	0.8	5	7	4	4	7	5	13
MERCURY											6.82	14.4	4.59	88.5	45C	97C	35	47	49C	29C	112T
OPPONENTS										19.1	6.88	14.7	3.79	88.5	40C	94	39C	48	55	32	111

Date	Opponent	W/L	Team/Opp	Home	Road	Total	High Scoring	High Rebounds	High Assists	Opponent Scoring	Attendance
May 17	LOS ANGELES	L	94- 99	0-1	0-0	0-1	Pondexter-32	T. Smith-7	Pondexter-7	Parker-34	13,749
May 20	@San Antonio	L	76-81	0-1	0-1	0-2	Pondexter-23	K. Miller/T. Smith-6	Pondexter/K. Miller/Taurasi-4	Young-25	9,103
May 22	SEATTLE	L	83-87	0-2	0-1	0-3	Taurasi-23	Willingham/T. Smith-8	K. Miller-7	Jackson-30	7,059
May 31	@Minnesota	L	83- 94	0-2	0-2	0-4	Pondexter-31	T. Smith-10	K. Miller-4	Augustus-22	6,914
Jun 3	WASHINGTON	W	98- 93	1-2	0-2	1-4	Taurasi-29	T. Smith-9	K. Miller-5	Beard-33	7,561
Jun 6	@Los Angeles	W	85- 79	1-2	1-2	2-4	Taurasi-29	Willingham-12	Pondexter/K. Miller-4	Parker-19	13,142
Jun 11	@Seattle	L	77- 83	1-2	1-3	2-5	Taurasi-37	Pringle-7	Pondexter-7	Jackson-20	7,483
Jun 14	DETROIT	L	79-89	1-3	1-3	2-6	Pondexter-28	Willingham-10	Pondexter-5	Humphrey-28	7,696
Jun 18	CONNECTICUT	W	102-81	2-3	1-3	3-6	Taurasi-32	Pondexter-9	K. Miller-8	Jones-18	4,478
Jun 20	CHICAGO	W	112-105(OT)	3-3	1-3	4-6	Taurasi-33	Taurasi-10	K. Miller-6	Perkins-30	7,311
Jun 22	@New York	L	72-105	3-3	1-4	4-7	Taurasi-21	T. Smith-9	Mazzante-4	Jackson-21	8,688
Jun 24	@Washington	W	98-90	3-3	2-4	5-7	Taurasi-31	Taurasi-8	Taurasi-6	McWilliams-Frank-3	6,662
Jun 26	@Chicago	W	89- 79	3-3	3-4	6-7	K. Miller-17	T. Smith-12	Taurasi-9	Melvin-19	3,103
Jun 29	@Connecticut	W	87-80	3-3	4-4	7-7	Taurasi-25	T. Smith-11	Pondexter-8	Jones-16	9,518
Jul 1	@Atlanta	W	97- 79	3-3	5-4	8-7	Taurasi-28	Willingham-9	K. Miller-8	Lennox-18	9,795
Jul 5	NEW YORK	L	83-93	3-4	5-4	8-8	Taurasi-25	T. Smith-8	K. Miller-3	Christon-25	6,481
Jul 6	@Los Angeles	L	80- 91	3-4	5-5	8-9	CP/KM-14	Willingham-9	Pondexter-5	Parker-31	10,004
Jul 8	HOUSTON	W	99- 94	4-4	5-5	9-9	Taurasi-30	Willingham/T. Smith-6	Taurasi-6	Thompson-23	15,499
Jul 10	@Seattle	L	78-89	4-4	5-6	9-10	Pondexter-20	Willingham-7	Pondexter-5	Jackson-25	10,454
Jul 12	@Sacramento	L	97-105	4-4	5-7	9-11	Pondexter-33	T. Smith-8	Pondexter-8	Newton-18	7,044
Jul 15	SAN ANTONIO	L	87- 97	4-5	5-7	9-12	CP/DT-23	T. Smith-8	Pondexter-7	Young-26	6,451
Jul 17	LOS ANGELES	W	99- 92	5-5	5-7	10-12	Pondexter-27	Taurasi-8	Taurasi-6	Milton-Jones-38	7,981
Jul 19	ATLANTA	W	110-84	6-5	5-7	11-12	Taurasi-21	Pondexter/T. Smith-7	K. Miller-7	Latta-18	7,913
Jul 22	@Houston	L	92- 94	6-5	5-8	11-13	Taurasi-31	Taurasi-7	Pondexter-4	Thompson-19	6,134
Jul 24	@Sacramento	L	74-83	6-5	5-9	11-14	Pondexter-23	Willingham/Taurasi-7	K. Miller/Oga-4	Brunson-18	11,946
Jul 25	SEATTLE	W	94-80	7-5	5-9	12-14	Taurasi-31	Taurasi-9	Pondexter/K. Miller-4	Griffith-17	8,323
Jul 27	INDIANA	L	84-88	7-6	5-9	12-15	Taurasi-25	Willingham-8	K. Miller-5	Catchings-25	7,924
Aug 28	SAN ANTONIO	L	55-77	7-7	5-9	12-16	Taurasi-13	Taurasi-10	K. Miller-5	Young-18	7,931
Sep 3	MINNESOTA	W	103-96	8-7	5-9	13-16	Taurasi-32	Pondexter/Taurasi-7	Pondexter-6	Augustus-27	7,722
Sep 5	SACRAMENTO	W	81-69	9-7	5-9	14-16	Taurasi-26	Farris/Taurasi-8	K. Miller-7	Lawson-19	10,527
Sep 7	HOUSTON	W	99- 74	10-7	5-9	15-16	Taurasi-33	K. Miller-9	K. Miller-6	Williams-17	10,261
Sep 9	@Detroit	L	78-89	10-7	5-10	15-17	Pondexter-23	K. Miller/Taurasi-5	Pondexter/Taurasi-5	Nolan-18	7,495
Sep 12	@Minnesota	W	96-87	10-7	6-10	16-17	Taurasi-31	Willingham-9	K. Miller-6	Harding-20	8,343
Sep 14	@Indiana	L	89-103	10-7	6-11	16-18	Pondexter-23	B. Smith-9	Oga/Taurasi-3	Sutton-Brown-26	8,776



The 2009 WNBA season began the way the Mercury had hoped in a few ways. First, the Mercury selected Auburn guard/forward DeWanna **Bonner** with the fifth overall pick in the 2009 WNBA Draft. The Mercury would later state that the club would've selected her had they owned the first overall selection. General Manager Ann Meyers Drysdale made a number of moves in the offseason to bring in players like Temeka Johnson and Nicole Ohlde to surround the team's core with talented role players. Pair these offseason transactions with the opportunity to take advantage of a full training camp and preseason complete with stars Diana Taurasi and Cappie Pondexter, and the Mercury was prepared for a championship-caliber 2009 campaign.

Phoenix started off with a league-best 5-1 record through its first six games. That start included four 90-point games and a 115-104 overtime victory over the Sacramento Monarchs at US Airways Center on June 13. The Mercury's 115 points marked the most points scored in a single game (non-regulation) in WNBA history. Behind second-year Head Coach Corey Gaines, the Mercury won 14 of its first 19 games, marking the team's best 19-game start in franchise history. The Mercury lost consecutive games just once in 2009 on June 21 and 23. After those two losses, Phoenix won 18 of its last 26 games overall.

On July 17, 2009, the Mercury announced the return of one of the world's highest-profile players, Penny Taylor, to its lineup. Taylor had been a pivotal contributor to the club's championship success in 2007, and after her absence from the team for the 2008 WNBA season, the Mercury felt she was the missing piece needed for another championship run.

Diana Taurasi continued to make her mark on the franchise and WNBA in 2009. On Aug. 8 vs. Indiana, Taurasi became the franchise's all-time leader in games played, giving her the top spot on the club's lists for tenure, games and minutes played, scoring, field goals made, defensive rebounds and blocks. On Sept. 5, 2009, Taurasi became the fastest player in WNBA history to record 4,000 career points. DT3 eclipsed the milestone in 197 games, 12 games faster than any other player in WNBA history.

In 2009, the Mercury not only led the league in scoring for an unprecedented fourth-straight season, but set a new WNBA record for scoring average for the third time in four seasons with its blistering 92.8 points per game. The Mercury reached the century mark nine times in 2009, more than any other team in the league has in their respective franchise history. Phoenix also became the first franchise in WNBA history to lead the league in scoring, field goal percentage and free throw percentage in multiple seasons, joining the 2007 Mercury and 2000 Houston Comets. From the charity stripe, the 2009 Mercury shot an astonishing 85.5 percent, better than any team in the history of the WNBA or NBA.

Head Coach Corey Gaines guided the Mercury to a franchise-record tying 23-11 mark, earning the top overall seed in the 2009 WNBA Playoffs and home court advantage throughout. After narrowly missing the postseason in his first season as head coach in 2008, Phoenix became the first team in the WNBA to clinch a playoff berth in 2009.

The Mercury took on the San Antonio Silver Stars in the Western Conference Semifinals. In Game One of the best-of-three series at AT&T Center on Sept. 17, Phoenix fell 91-92 to the Silver Stars despite a 13-point fourth quarter from Penny Taylor. Heading back to Phoenix facing elimination, the Mercury handed the Silver Stars a 106-78 loss at US Airways Center on Sept. 19, thanks to 16 points and 13 rebounds in just 22 minutes from first-round draft pick and 2009 WNBA Sixth Woman of the Year DeWanna Bonner. Despite trailing after three quarters in Game Three on Sept. 21, Phoenix outscored San Antonio 34-23 in the final period to earn a 100-92 victory and advance to the Western Conference Finals.

On deck for the Mercury in the Western Conference Finals were the Los Angeles Sparks. In Game One, played at UCLA's Pauley Pavilion, the Mercury's three-point prowess helped the club earn a 103-94 victory to take a 1-0 lead in the best-of-three series heading back to Phoenix. Game Two was a different story, with the Mercury trailing from start to finish and suffering a low-scoring, 76-87 defeat, forcing another decisive Game Three. With a trip to the WNBA Finals on the line in Game Three on Sept. 26, the Mercury held the Sparks to just seven first quarter points and enjoyed a 15-point lead at the end of the first half. In Lisa Leslie's last WNBA game before retiring, Phoenix's defense scored 21 points off of 16 Los Ángeles turnovers and held 2008 MVP Candace Parker to just six points, earning an 85-74 victory and the club's second WNBA Finals appearance in three seasons.

The Mercury faced the Eastern Conference's most elite team, the Indiana Fever, in the WNBA Finals. Game One at US Airways Center on Sept. 29 will not soon be forgotten. Tied 105-105 going into overtime, the Mercury trailed (115-116) with just 1:40 remaining before Cappie Pondexter, the 2007 WNBA Finals MVP, scored five-straight to push the game out of reach and secure a 120-116 victory in the highest-scoring game in WNBA



WNBA CHAMPIONS 2009 (23-11)

Back Row left to right: President/COO Jay Parry, Basketball Communications Manager Eric Barkyoumb, Head Trainer Tamara Poole, Head Coach Corey Gaines, Assistant Coach Bridget Pettis, DeWanna Bonner, Brooke Smith, Tangela Smith, Nicole Ohlde, Assistant Coach Julie Hairgrove, General Manager Ann Meyers Drysdale, Senior Marketing Director Amber Cox, PR/CR Manager Lesley Factor

Front Row left to right: Equipment Manager Denise Romero, Le'Coe Willingham, Ketia Swanier, Diana Taurasi, Cappie Pondexter, Kelly Mazzante, Temeka Johnson, Penny Taylor, Strength and Conditioning Coach Ben Hadley

MEDIA GUIDE 2011

HISTORY

CADEED MICHO



history. In Game Two, Phoenix struggled from the field and lost Penny Taylor midgame due to injury, suffering an 84-93 defeat to even the series heading to Indiana for Games Three and Four. The Mercury was dealt a one-point (85-86) loss in a controversial Game Three at Conseco Fieldhouse and faced elimination going into Game Four on Oct. 7. With their backs against the wall, Phoenix evened the series, earning a 90-77 victory in Game Four and bringing the series back to the Valley of the Sun for a winner-take-all Game Five. On Oct. 9, in front of a sold-out US Airways Center crowd of 17,313 (the largest postseason attendance in Mercury history), the Mercury and Fever gave fans their money's worth. Tied 80-80 with less than five minutes remaining, Phoenix outscored Indiana 14-6 the rest of the way to seal a 94-86 victory and hoist the club's second WNBA championship trophy in three years.

The Mercury, with two championship trophies in-hand and a world-class core of players and coaches, looks to continue its championship success in 2010.

2009 MERCURY FINAL STATISTICS

				FIE	LD GC	IALS	3.	POIN	T FG	FRE	E THI	ROWS	RE	BOUN	IDS								
PLAYER	G	GS	MIN	FG	FGA	PCT	FG	FGA	PCT	FT	FTA	PCT	OFF	DEF	TOT	AST	PF	DQ	STL	TO	BLK	PTS	AVG
Taurasi	31	31	976	200	434	.461	79	194	.407	152	170	.894	18	160	178	109	95	0	36	82	43	631	20.4
Pondexter	34	34	1075	236	513	.460	43	120	.358	133	151	.881	32	112	144	171	99	0	31	86	12	648	19.1
Bonner	34	0	724	127	278	.457	2	13	.154	125	154	.812	70	126	196	13	70	0	23	34	25	381	11.2
Taylor	14	1	283	50	108	.463	10	25	.400	43	48	.896	12	22	34	32	32	0	18	31	2	153	10.9
Willingham	34	34	713	136	255	.533	- 1	8	.125	67	79	.848	64	79	143	35	91	0	22	46	9	340	10.0
T. Smith	34	34	920	137	304	.451	42	93	.452	20	23	.870	35	148	183	27	107	4	34	37	57	336	9.9
Johnson	34	34	901	125	281	.445	36	87	.414	42	50	.840	8	112	120	157	79	1	29	76	4	328	9.6
Ohlde	21	0	311	38	71	.535	0	0	-	33	46	.717	19	40	59	6	55	- 1	5	29	20	109	5.2
Mazzante	31	2	433	36	99	.364	31	88	.352	3	3	1.000	7	33	40	17	42	0	10	10	3	106	3.4
Swanier	33	0	388	33	88	.375	11	33	.333	16	18	.889	7	46	53	54	34	0	15	46	3	93	2.8
Quigley	6	0	32	3	8	.375	2	4	.500	2	2	1.000	1	4	5	1	6	0	0	5	0	10	1.7
B. Smith	21	0	144	7	15	.467	0	0	-	7	8	.875	11	24	35	3	30	0	2	7	3	21	1.0
MERCURY	34	-	6900	1128	2454	.460	257	665	.386	643	752	.855	284	906	1190	625	740	6	225	500	181	3156	92.8
OPPONENTS	34	-	6900	1094	2582	.424	205	608	.337	638	851	.750	421	864	1285	607	671	2	260	460	143	3031	89.1

																	CAR	EEK H	IGHS		
		SING	E-GA	ME	HIGH	HS			A۱	ERAG	E PER	GAMI	E			(C=S	et/T=	Tied t	his sea	ison)	
PLAYER	MIN	REB	AST	ST	TO	BL	PTS	MIN	REB	AST	STL	TO	BLK	PTS	FG	ÈGΑ	ĒΤ	FTA	REB	AST	PTS
Taurasi	39	13	7	5	6	5	34	31.5	5.7	3.5	1.16	2.6	1.39	20.4	17	33	17	18	13C	9	47
Pondexter	41	11	15	3	7	2	29	31.6	4.2	5.0	0.91	2.5	0.35	19.1	13	27	15	17	11 C	15C	35
Bonner	30	11	2	3	3	3	21	21.3	5.8	0.4	0.68	1.0	0.74	11.2	7C	14C	9C	11C	11 C	2C	21 C
Taylor	26	5	4	3	4	1	18	20.2	2.4	2.3	1.29	2.2	0.14	10.9	13	23	14	15	11	8	33
Willingham	33	7	5	3	5	2	26	21.0	4.2	1.0	0.65	1.4	0.26	10.0	11C	17C	7C	8	12	5C	26C
T. Smith	34	13	3	3	4	5	23	27.1	5.4	0.8	1.00	1.1	1.68	9.9	14	23	11	12	13T	5	28
Johnson	33	7	9	3	6	2	18	26.5	3.5	4.6	0.85	2.2	0.12	9.6	9	18	6	8	8	11	21
Ohlde	25	7	1	2	4	2	11	14.8	2.8	0.3	0.24	1.4	0.95	5.2	9	18	13	15	14	8	25
Mazzante	32	3	3	2	1	1	14	14.0	1.3	0.5	0.32	0.3	0.10	3.4	7	14	3T	4	9	6	18
Swanier	18	5	6	2	5	1	13	11.8	1.6	1.6	0.45	1.4	0.09	2.8	4C	9	4	4	5C	6C	13C
Quigley	9	2	1	0	2	0	3	5.3	0.8	0.2	0.00	0.8	0.00	1.7	5	9	2C	2T	5	3	11
B. Smith	17	6	1	1	3	1	4	6.9	1.7	0.1	0.10	0.3	0.14	1.0	4	6	3	5	9	2	9
MERCURY	225	48	29	14	28	10	115	202.9	35.0	18.4	6.62	14.7	5.32	92.8	45	97	35	47	49	29T	115C
OPPONENTS	225	49	28	13	24	9	109	202.9	37.8	17.9	7.65	13.5	4.21	89.1	42C	94	39	48	55	32	111

Date	Opponent	W/L	Team/Opp	Home	Road	Total	High Scoring	High Rebounds	High Assists	Opponent Scoring	Attendance
Jun 6	SÁÑ ANTONIO	W	90-79	1-0	0-0	1-0	Taurasi-25	Bonner-11	Johnson-9	Young-25	13,582
Jun 10	NEW YORK	W	91-84	2-0	0-0	2-0	Pondexter-26	Tied with-5	Johnson/Taurasi-5	Carson-18	5,080
Jun 12	@Sacramento	L	71-90	2-0	0-1	2-1	Bonner-13	Bonner-5	Pondexter-4	Powell-19	6,438
Jun 13	SACRAMENTO	W	115-104(ot)	3-0	0-1	3-1	Taurasi-31	T. Smith-7	Johnson-8	Powell-28	7,173
Jun 17	MINNESOTA	W	104-80	4-0	0-1	4-1	Taurasi-28	Bonner-10	Pondexter-9	Anosike/Houston-21	6,524
Jun 19	LOS ANGELES	W	89-80	5-0	0-1	5-1	Pondexter-21	T. Smith-8	Johnson-7	Lennox-16	8,255
Jun 21	SEATTLE	L	84-93	5-1	0-1	5-2	Taurasi-25	Pondexter-5	Pondexter-6	Jackson-25	6.181
Jun 23	@San Antonio	L	87-91	5-1	0-2	5-3	Pondexter-26	Taurasi-8	Johnson-5	Snell-21	6.692
Jun 25	@Washington	W	93-87	5-1	1-2	6-3	Pondexter-24	Bonner/T. Smith/Taurasi-8	Johnson-6	Beard-21	9.808
Jun 27	@Minnesota	ï	80-109	5-1	1-3	6-4	DB/CP-19	Taurasi-8	CP/KS-3	Hodges/Wiggins-22	5,911
Jul 1	SEATTLE	W	93-81	6-1	1-3	7-4	CP/DT-22	Pondexter-11	Pondexter-8	Cash/Jackson-17	6,341
Jul 5	@Los Angeles	W	104-89	6-1	2-3	8-4	Pondexter-21	Bonner-10	Taurasi-6	Lennox/Thompson-17	9,872
Jul 8	CHICAGO	W	90-70	7-1	2-3	9-4	Taurasi-22	T. Smith-13	Pondexter-6	Dupree-22	5,597
Jul 11	@Sacramento	W	107-105	7-1	3-3	10-4	Pondexter-23	Bonner/Taurasi-8	Pondexter-8	Powell-23	7,798
Jul 15	SACRAMENTO	W	100-81	8-1	3-3	11-4	Taurasi-22	Johnson-6	Pondexter-15	Powell-23	11,590
Jul 18	DETROIT	W	97-90(on	9-1	3-3	12-4	Pondexter-26	Pondexter/Willingham-7	Pondexter-8	Smith-21	8,288
Jul 22	MINNESOTA	Ĺ	86-99	9-2	3-3	12-5	Pondexter-28	Bonner-10	Johnson-6	Anosike-21	7,360
Jul 26	@New York	W	94-88	9-2	4-3	13-5	Taurasi-34	Taurasi-13	Johnson-7	Christon-21	11,211
Jul 28	@Connecticut	W	95-80	9-2	5-3	14-5	Pondexter-29	T. Smith/Taurasi-9	Johnson-7	Jekabsone-Zogota-1	7,739
Jul 30	@Atlanta	ï	76-106	9-2	5-4	14-6	T. Smith-15	Taurasi-7	Swanier-5	McCoughtry-17	7,827
Aug 1	@Minnesota	W	87-74	9-2	6-4	15-6	Taurasi-20	T. Smith-7	Willingham-5	Hollingsworth-17	6,631
Aug 4	@Seattle	W	101-90ron	9-2	7-4	16-6	Taurasi-19	Pondexter/T, Smith-8	Johnson-7	Wright-25	6,728
Aug 8	INDIANA	ï	83-90	9-3	7-4	16-7	Taurasi-16	Bonner/Taurasi-5	Swanier-6	Douglas-28	9,867
Aug 13	SAN ANTONIO	W	95-83	10-3	7-4	17-7	Taurasi-29	Bonner/Taurasi-6	Taurasi-6	Young-29	6,522
Aug 15	@San Antonio	ï	89-106	10-3	7-5	17-8	Taurasi-21	Bonner-5	TJ/CP-4	Young-25	8,933
Aug 18	@Chicago	W	106-99	10-3	8-5	18-8	Taurasi-27	Bonner-10	Taurasi-7	Elv-26	1
Aug 21	WASHINGTON	ï	81-91	10-4	8-5	18-9	Taurasi-16	Bonner-7	Pondexter-6	Langhorne-19	9,155
Aug 27	@Los Angeles	W	98-90	10-4	9-5	19-9	Pondexter-26	Bonner-9	TJ/CP-6	Leslie-23	9,586
Aug 29	CONNECTICUT	W	95-84	11-4	9-5	20-9	Taurasi-21	Taurasi-9	Taurasi-5	Jekabsone-Zogota-2	9,977
Sep 1	@Detroit	ï	99-101	11-4	9-6	20-10	Pondexter-25	T. Smith/Willingham7	Taurasi-6	Ford-22	5,239
Sep 2	@Indiana	W	106-90	11-4	10-6	21-10	Pondexter-25	Ohlde-7	Johnson-6	Catchings-27	7,446
Sep 5	ATLANTA	W	100-82	12-4	10-6	22-10	Bonner-20	Bonner-7	Taurasi-7	de Souza-23	10,424
Sep 10	@Seattle	W	92-84(on	12-4	11-6	23-10	Taurasi-22	Taurasi-8	Pondexter-8	Wright-24	9.089
Sep 13	LOS ANGELES	ï	78-81	12-5	11-6	23-11	Johnson-14	Willingham-7	Taylor-4	Parker-24	12.968



MONIQUE AMBERS - 42

6'4" - FORWARD - 169 LBS. - BIRTHDATE: DECEMBER 21, 1970 - ARIZONA STATE '93

WNBA REGULAR SEASON STATS

				FIE	LD GO	ALS	FREE	THR	OWS	RE	BOU	NDS						AV	ERAGI	ES
SEA	TEAM	G	MIN	FGM	FGA	PCT	FTM	FTA	PCT	OR	DR	TOT	AST	STL	BLK	TO	PTS	RPG	APG	PPG
1997	PHOENIX	19	85	4	9	.444	6	15	.400	10	10	20	4	0	2	7	14	1.1	0.2	0.7
	TOTALS	19	85	4	9	.444	6	15	.400	10	10	20	4	0	2	7	14	1.1	0.2	0.7
THRE	F-POINT FIE	ID (COALS	1997	0-0 (000)														

MARLIES ASKAMP - 14

6'5" - FORWARD - 198 LBS. - BIRTHDATE: AUGUST 7, 1970 - GERMANY

WNBA REGULAR SEASON STATS

				FIE	LD GO	ALS	FREE	THR	ows	RE	BOUN	NDS						AVI	ERAGE	ES
SEA	TEAM	G	MIN	FGM	FGA	PCT	FTM	FTA	PCT	OR	DR	TOT	AST	STL	BLK	TO	PTS	RPG	APG	PPG
1997	PHOENIX	28	517	70	178	.393	71	93	.763	66	80	146	23	21	9	46	211	5.2	8.0	7.5
1998	PHOENIX	26	319	49	104	.471	41	62	.661	36	49	85	12	12	7	22	139	3.3	0.5	5.3
1999	PHOENIX	30	781	95	197	.482	93	114	.816	92	123	215	25	22	18	37	283	7.2	8.0	9.4
	TOTALS	84	1617	214	479	.447	205	269	.762	194	252	446	60	55	34	105	633	5.0	0.7	7.5
THRE	E-POINT FIE	LD (GOALS:	1997,	0-1 (.000);	1998, 0	0.) 0-	00); 19	999, 0)-2 (.0	00). TO	OTAL,	0-3 (.0	000)					

WNBA POSTSEASON STATS

				FIE	LD GO	ALS	FREE	THR	ows	RE	BOUN	NDS						AV	ERAGE	ES
SEA	TEAM	G	MIN	FGM	FGA	PCT	FTM	FTA	PCT	OR	DR	TOT	AST	STL	BLK	TO	PTS	RPG	APG	PPG
1997	PHOENIX	1	19	2	6	.333	5	5	1.00	1	1	2	1	0	1	0	9	2.0	1.0	9.0
1998	PHOENIX	5	36	4	10	.400	1	4	.250	3	9	12	1	0	1	3	9	2.4	0.2	1.8
	TOTALS	6	55	6	16	.375	6	9	.667	4	10	14	2	0	2	3	18	2.3	0.3	3.0
THRE	E-POINT FIE	LD (GOALS	: 1997,	0-0 (.000);	1998, 0	0.) 0-	00). TO	OTAL,	0-0 (.000)								

ANGELA AYCOCK - 23

6'2" - GUARD/FORWARD - 170 LBS. - BIRTHDATE: FEBRUARY 28, 1973 - KANSAS '95

WNBA REGULAR SEASON STATS

				FIE	LD GO	ALS	FREE	THR	ows	RE	BOUN	IDS						AVI	ERAGE	ES
SEA	TEAM	G	MIN	FGM	FGA	PCT	FTM	FTA	PCT	OR	DR	TOT	AST	STL	BLK	TO	PTS	RPG	APG	PPG
1999	PHOENIX	8	30	0	4	.000	4	4	1.00	0	1	1	3	2	0	6	4	0.1	0.4	0.5
	TOTALS	8	30	0	4	.000	4	4	1.00	0	1	1	3	2	0	6	4	0.1	0.4	0.5
THRE	E-POINT FIE	LD (GOALS:	: 1999,	0-3 (.000)														

QUACY BARNES - 42

6'5" - CENTER - 185 LBS. - BIRTHDATE: SEPTEMBER 26, 1976 - INDIANA '98

				FIE	LD GO	ALS	FREE	THR	ows	RE	BOUN	NDS						AVI	ERAGI	ES
SEA	TEAM	G	MIN	FGM	FGA	PCT	FTM	FTA	PCT	OR	DR	TOT	AST	STL	BLK	TO	PTS	RPG	APG	PPG
1998	SACRAMENTO	17	90	6	15	.400	4	11	.364	5	3	8	2	1	6	9	16	0.5	0.1	0.9
2000	SEATTLE	31	705	89	213	.418	30	56	.536	27	57	84	33	19	33	62	209	2.7	1.1	6.7
2001	SEATTLE	20	229	23	59	.390	21	27	.778	14	20	34	11	9	6	16	68	1.7	0.7	3.4
2002	PHOENIX	2	13	0	7	.000	3	4	.750	0	1	1	0	1	2	0	3	0.5	0.0	1.5
	TOTALS	70	1039	118	294	.401	58	98	.592	46	81	127	46	30	47	87	296	1.8	0.7	4.2
THREE	E-POINT FIE	LD (GOALS:	1998,	0-0 (.000); 2	2000, 1	1-9 (.1	11); 20	01, 1-	1 (1.0	00); 20	02, 0-0	00.)	0); TO	TALS	2-10 (.200)		



RYNELDI BECENTI - 4

5'6" - GUARD - 140 LBS. - BIRTHDATE: AUGUST 11, 1971 - ARIZONA STATE '93

WNBA REGULAR SEASON STATS

				FIE	LD GO	ALS	FREE THROWS FTM FTA PCT			RE	BOUN	NDS						AV	ERAGI	ES
SEA	TEAM	G	MIN	FGM	FGA	PCT	FTM	FTA	PCT	OR	DR	TOT	AST	STL	BLK	TO	PTS	RPG	APG	PPG
1997	PHOENIX	1	8	0	0	.000	0	0	.000	0	0	0	0	1	0	1	0	0.0	0.8	0.0
	TOTALS	1	8	0	0	.000	0	0	.000	0	0	0	0	1	0	1	0	0.0	8.0	0.0

THREE-POINT FIELD GOALS: 1997, 0-0 (.000)

SUSANNA BONFIGLIO - 53

5'8" - GUARD - 145 LBS. - BIRTHDATE: SEPTEMBER 8, 1974 - ITALY

WNBA REGULAR SEASON STATS

				FIE	LD GO	ALS	FREE	THR	ows	RE	BOUN	NDS						AVI	ERAGI	ES
SEA	TEAM	G	MIN	FGM	FGA	PCT	FTM	FTA	PCT	OR	DR	TOT	AST	STL	BLK	TO	PTS	RPG	APG	PPG
2002	PHOENIX	22	306	43	89	.483	19	25	.760	16	21	37	23	35	0	18	105	1.7	1.0	4.8
	TOTALS	22	306	43	89	.483	19	25	.760	16	21	37	23	35	0	18	105	1.7	1.0	4.8
THRE	E-POINT FIE	LD (GOALS:	: 2002,	, 0-6 (.000).	TOTAL,	0-6 (.000)											

EDWINA BROWN - 24

5'9" - GUARD - 163 LBS. - BIRTHDATE: JULY 1, 1978 - UNIVERSITY OF TEXAS '00

WNBA REGULAR SEASON STATS

				FIE	LD GO	ALS	FREE THROWS			RE	BOUN	NDS						AVI	ERAGE	ES
SEA	TEAM	G	MIN	FGM	FGA	PCT	FTM	FTA	PCT	OR	DR	TOT	AST	STL	BLK	TO	PTS	RPG	APG	PPG
2000	DETROIT	32	619	60	168	.357	67	80	.838	36	52	88	72	24	5	68	188	2.8	2.3	5.9
2001	DETROIT	32	800	85	232	.366	47	60	.783	31	70	101	87	33	7	68	237	3.2	2.7	7.4
2002	DETROIT	28	549	43	131	.328	23	32	.719	28	53	81	59	25	7	60	115	2.9	2.1	4.1
2003	PHOENIX	34	524	41	152	.270	36	44	.818	29	42	71	62	30	7	47	118	2.1	1.8	3.5
	TOTALS	126	24932	229-6	83.33	5173-2	216.800	124-	217	341	280	115	26	243	658	2.7	2.2	5.2		

THREE-POINT FIELD GOAL: 2000, 1-4 (.250); 2001, 20-53 (.377); 2002, 6-12 (.500); 2003, 0-3 (.000); TOTAL, 27-68 (.397)

EDNA CAMPBELL - 12

5'8" - GUARD - 150 LBS. - BIRTHDATE: NOVEMBER 26, 1968 - TEXAS '91

				FIE	LD GO	ALS	FREE	THR	ows	RE	BOUN	NDS						AV	ERAGI	ES
SEA	TEAM	G	MIN	FGM	FGA	PCT	FTM	FTA	PCT	OR	DR	TOT	AST	STL	BLK	TO	PTS	RPG	APG	PPG
1999	PHOENIX	28	750	95	261	.364	40	56	.714	11	42	53	37	25	10	48	268	1.9	1.3	9.6
	TOTALS	28	750	95	261	.364	40	56	.714	11	42	53	37	25	10	48	268	1.9	1.3	9.6
THREE	E POINT FIE	LD (GOAL:	1999,	38-101	(.376)														



MICHELLE CLEARY - 4

5'6" - GUARD - 126 LBS. - BIRTHDATE: JULY 16, 1974 - AUSTRALIA

WNBA REGULAR SEASON STATS

				FIE	LD GO	ALS	FREE	THR	ows	RE	BOU	NDS						AV	ERAGI	ES
SEA	TEAM	G	MIN	FGM	FGA	PCT	FTM	FTA	PCT	OR	DR	TOT	AST	STL	BLK	TO	PTS	RPG	APG	PPG
2000	PHOENIX	24	509	14	45	.311	19	27	.704	12	25	37	77	34	2	14	57	1.5	3.2	2.4
2001	PHOENIX	4	49	0	3	.000	2	2	1.00	2	1	3	9	2	0	3	2	0.8	2.3	0.5
	TOTALS	28	558	14	48	.292	21	29	.724	14	26	40	86	36	2	17	59	1.4	3.1	3.0
THRE	E-POINT FIE	LD (GOALS	2000	, 10-30	(.333)); 2001	, 0-2	(.000);	TOTA	LS, 1	0-32 (313)							

KAYTE CHRISTENSEN - 20

6'3" - GUARD 170 LBS. - BIRTHDATE: NOVEMBER 16, 1980 - UCSB '02

WNBA REGULAR SEASON STATS

				FIE	LD GO	ALS	FREE	THR	OWS	RE	BOUN	NDS						AV	ERAGI	ES
SEA	TEAM	G	MIN	FGM	FGA	PCT	FTM	FTA	PCT	OR	DR	TOT	AST	STL	BLK	TO	PTS	RPG	APG	PPG
2002	PHOENIX	30	413	48	95	.505	24	35	.686	39	41	80	15	24	13	32	120	2.7	0.5	4.0
2003	PHOENIX	30	659	78	161	.484	50	83	.602	61	65	126	16	24	25	39	206	4.2	0.5	6.9
2004	PHOENIX	32	407	19	49	.388	12	19	.632	27	42	69	23	21	7	26	50	2.2	0.7	1.6
2005	PHOENIX	11	108	7	15	.467	4	7	.571	9	13	22	7	7	5	10	18	2.0	0.6	1.6
	TOTALS	103	1587	152	320	.475	90	144	.625	136	161	297	61	77	41	107	394	2.9	0.6	3.8
THREE	E-POINT FIE	LD (GOALS:	: 2002	, 0-1 (.000);	TOTALS	5: 0-1	(.000)											

WILLNETT CROCKETT - 4

6'2" - FORWARD - 215 LBS - BIRTHDATE: JULY 5, 1984 - CONNECTICUT '06

WNBA REGULAR SEASON STATS

				FIE	LD G	DALS	3-	PT F.	G.'S	FRE	E TH	ROWS	5	REBC	DUNE)S		MI	SCEI	LLAN	EOU	IS		SCO	RING
YEAR	TEAM	G	MIN	FG	FGA	PCT	FG	FGA	PCT	FT	FTA	PCT	OFF	DEF	TOT	RPG	AST	APG	PF	DQ	STL	TO E	BLK	PTS	PPG
2008	PHOENIX	5	41	3	8	.375	0	0	_	3	5	.600	4	7	11	2.2	0	0.0	14	1	4	1	1	9	1.8
	TOTALS	5	41	3	8	.375	0	0	-	3	5	.600	4	7	11	2.2	0	0.0	14	1	4	1	1	9	1.8

JAY CROSS - 6

5'8" - GUARD 150 LBS. - BIRTHDATE: JANUARY 20, 1976 - AUSTRALIA

				FIE	LD GC	ALS	FREE	THR	ows	RE	BOU	NDS						AVI	ERAGI	S
SEA	TEAM	G	MIN	FGM	FGA	PCT	FTM	FTA	PCT	OR	DR	TOT	AST	STL	BLK	TO	PTS	RPG	APG	PPG
2001	DETROIT	29	625	55	142	.387	26	36	.722	20	43	63	74	31	8	53	169	2.2	2.6	5.8
2004	PHOENIX	13	128	6	18	.333	5	7	.714	5	8	13	12	5	2	7	20	1.0	0.9	1.5
2004	DET/PHX	18	143	6	18	.333	8	11	.727	5	9	14	13	5	2	9	23	0.8	0.7	1.3
	TOTALS	47	768	61	160	.381	34	-47	.723	25	52	77	87	36	10	62	192	1.6	1.9	4.1
THRE	E-POINT FIE	ELD (GOALS	: 2001,	33-8	3 (.375)); 2004	l, 6-18	(.333)). TOT	ALS,	39-106	(.368)						



GRACE DALEY - 11

5'6" GUARD 147 LBS. - BIRTHDATE: JUNE 26, 1978

TULANE '00

WNBA REGULAR SEASON STATS

			FIE	D GO	ALS	FREE	THR	ows	RE	BOUN	NDS						AVI	ERAGI	ES
SEA TEAM	G	MIN	FGM	FGA	PCT	FTM	FTA	PCT	OR	DR	TOT	AST	STL	BLK	TO	PTS	RPG	APG	PPG
2000 MINNESOTA 3	30	577	57	147	.388	42	65	.646	32	40	72	57	12	0	50	173	2.4	1.9	5.8
2001 NEW YORK	15	66	10	21	.476	5	9	.556	3	5	8	10	8	1	7	25	0.5	0.7	1.7
2002 HOUSTON 2	23	185	16	37	.432	29	47	.617	13	10	23	16	3	1	17	63	1.0	0.7	2.7
2003 PHOENIX	3	28	1	5	.200	0	0	.000	1	1	2	3	0	1	3	2	0.7	1.0	0.7
TOTALS	71	856	84	210	.400	76	121	.628	49	56	105	86	23	3	77	263	1.5	1.2	3.7
THREE-POINT FIELD) (OALS:	2000,	17-56	(.304)	; 2001	, 0-5	(.000);	2002	, 2-8	(.250);	2003,	0-2 (.000).	TOTA	ALS, 19-	71 (.26	(8)	

WNBA POSTSEASON STATS

			FIE	LD GO	ALS	FREE THROWS FTM FTA PCT			RE	BOU	NDS						AV	ERAGE	ES
SEA TEAM	G	MIN	FGM	FGA	PCT	FTM	FTA	PCT	OR	DR	TOT	AST	STL	BLK	TO	PTS	RPG	APG	PPG
2001 NEW YORK	1	1	0	0	.000	0	0	.000	0	0	0	0	0	0	1	0	0.0	0.0	0.0
2002 HOUSTON	1	7	0	2	.000	2	2	1.00	2	0	2	0	0	0	1	2	2.0	0.0	2.0
TOTALS	2	8	0	2	.000	2	2	1.00	2	0	2	0	0	0	2	2	2.0	0.0	2.0
THREE-POINT FIEL	D (COALS	2001	0-0 (000).	2002 ()-0 (n	00) T	TAI	0-0	(000)								

CLARISSA DAVIS-WRIGHTSIL - 24

6'1" - FORWARD - 165 LBS. - BIRTHDATE: MAY 6, 1967 - TEXAS '89

WNBA REGULAR SEASON STATS

				FIE	LD GO	ALS	FREE	THR	OWS	RE	BOU	NDS						AVI	ERAGI	ES
SEA	TEAM	G	MIN	FGM	FGA	PCT	FTM	FTA	PCT	OR	DR	TOT	AST	STL	BLK	TO	PTS	RPG	APG	PPG
1999	PHOENIX	14	259	52	120	.433	16	24	.667	15	23	38	20	12	4	22	130	2.7	1.4	9.3
	TOTALS	14	259	52	120	.433	16	24	.667	15	23	38	20	12	4	22	130	2.7	1.4	9.3
THRE	F-POINT FIF	ID (GOALS	1999	10-33	(303)														

ANNA DEFORGE - 30

5'10" - GUARD 160 LBS. - BIRTHDATE: APRIL 14, 1976 - NEBRASKA '98

				FIE	LD GO	ALS	FREE	THR	ows	RE	BOUN	IDS						AVI	ERAGI	ES
SEA	TEAM	G	MIN	FGM	FGA	PCT	FTM	FTA	PCT	OR	DR	TOT	AST	STL	BLK	TO	PTS	RPG	APG	PPG
2000	DETROIT	27	433	51	126	.405	25	32	.781	9	38	47	47	27	4	33	145	1.7	1.7	5.4
2003	PHOENIX	34	1065	147	357	.412	50	69	.725	32	73	105	72	51	12	53	405	3.1	2.1	11.9
2004	PHOENIX	34	1152	165	396	.417	88	102	.863	23	100	123	107	51	8	68	488	3.6	3.1	14.4
2005	PHOENIX	33	1131	142	364	.390	102	120	.850	31	83	114	80	41	7	81	433	3.5	2.4	13.1
	TOTALS	128	3781	505	1243	.406	265	323	.820	95	294	398	306	170	31	235	1471	3.0	2.3	11.5
THREE	E-POINT FIE	LD C	OALS:	2000,	18-56	(.321);	2003,	61-148	(.412)	200	4, 70-	181 (.3	87); 20	05, 4	7-144	(.326)); TOTA	LS, 196	-529 ((.371)

AVEDACES



ALL-TIME ROSTER

JEN DEREVJANIK - 24

5'10" - GUARD - 140 LBS - BIRTHDATE: MARCH 29, 1982 - GEORGE MASON '04

WNBA REGULAR SEASON STATS

				FIE	LD G(DALS	3-	PT F.	G.'S	FRE	: TH	ROWS	,	REBO	UND	S		MI	SCEL	.Lan	IEOU	IS		SCO	RING
YEAR	TEAM	G	MIN	FG	FGA	PCT	FG	FGA	PCT	FT	FTA	PCT	OFF	DEF	TOT	RPG	AST	APG	PF	DQ	STL	TO	BLK	PTS	PPG
2004	CONN.	23	140	7	26	.269	3	12	.250	2	2	1.000	1	8	9	0.4	14	0.6	20	0	8	10	0	19	8.0
2005	CONN.	34	359	8	22	.364	1	7	.143	7	16	.438	10	20	30	0.9	40	1.2	47	0	11	26	2	24	0.7
2006	PHOENIX	31	467	38	75	.507	4	15	.267	16	26	.615	11	46	57	1.8	68	2.2	42	0	23	25	7	96	3.1
2007	PHOENIX	23	200	13	30	.433	1	10	.100	9	11	.818	5	18	23	1.0	24	1.0	18	0	6	16	1	36	1.6
2008	PHOENIX	17	145	5	19	.263	1	8	.125	3	4	.750	5	12	17	1.0	27	1.6	17	0	2	10	4	14	0.8
	TOTALS	128	1311	71	172	.413	10	52	.192	37	59	.627	32	104	136	1.1	173	1.4	144	0	50	87	14	189	1.5

WNBA POSTSEASON STATS

				FIE	LD G	OALS	3-	PT F.	G.'S	FREE	: TH	ROWS	,	REBO	UNE	os		MI	SCE	LLAN	IEOL	IS		SCO	RING
YEAR	TEAM	G	MIN	FG	FGA	PCT	FG	FGA	PCT	FT	FTA	PCT	OFF	DEF	TOT	RPG	AST	APG	PF	DQ	STL	TO	BLK	PTS	PPG
2004	CONN.	1	1	0	0	_	0	0	_	0	0	_	0	0	0	0.0	0	0.0	0	0	0	0	0	0	0.0
2005	CONN.	8	82	2	5	.400	0	1	.000	2	4	.500	1	3	4	0.5	14	1.8	4	0	5	6	0	6	0.8
2007	PHOENIX	1	2	0	0	_	0	0	_	0	0	_	0	0	0	0.0	0	0.0	0	0	0	0	0	0	0.0
	TOTALS	10	85	2	5	.400	0	1	.000	2	4	.500	1	3	4	0.4	14	1.4	4	0	5	6	0	6	0.6

WNBA FINALS STATS

				FIE	LD G	DALS	3-	PT F.	G.'S	FRE	E TH	ROWS	5	REBC	UNE)S		MI	SCE	LLAN	EOU	IS		SCO	RING
YEAR	TEAM	G	MIN	FG	FGA	PCT	FG	FGA	PCT	FT	FTA	PCT	OFF	DEF	TOT	RPG	AST	APG	PF	DQ	STL	TO	BLK	PTS	PPG
2005	CONN.	4	56	2	4	.500	0	1	.000	2	4	.500	0	2	2	0.5	5	1.3	2	0	4	5	0	6	1.5
2007	PHOENIX	1	2	0	0	_	0	0	_	0	0	_	0	0	0	0.0	0	0.0	0	0	0	0	0	0	0.0
	TOTALS	5	58	2	4	.500	0	1	.000	2	4	.500	0	2	2	0.4	5	1.0	2	0	4	5	0	6	1.2

TONYA EDWARDS - 13

5'10" - GUARD - 160 LBS. - BIRTHDATE: MARCH 13, 1968 - TENNESSEE '90

WNBA REGULAR SEASON STATS

			FIE	LD GC	ALS	FREE	THR	OWS	RE	BOU	NDS						AVI	ERAGI	ES
SEA	TEAM G	MIN	FGM	FGA	PCT	FTM	FTA	PCT	OR	DR	TOT	AST	STL	BLK	TO	PTS	RPG	APG	PPG
1999	MINNESOTA 32	1,031	165	462	.357	79	98	.806	15	97	112	84	27	13	68	475	3.5	2.6	14.8
2000	PHOENIX 32	926	112	298	.376	79	101	.782	19	57	76	58	36	9	63	338	2.4	1.8	10.6
2001	PHX-CHAR 32	580	60	171	.351	64	84	.762	16	46	62	48	19	7	62	194	1.9	1.5	6.1
	TOTALS 96	2,537	337	931	.362	222	283	.785	50	200	250	190	82	29	193	1,007	2.6	2.0	10.5
THRE	E-POINT FIELD	GOALS	: 1999	, 66-19	92 (.34	4); 200	0, 35	-114 (.3	307);	2001,	10-36	(.278)	; TOTA	ALS 11	1-342	(.325)			

WNBA POSTSEASON STATS

				FIE	LD GO	ALS	FREE	: THR	ows	RE	BOU	NDS						AV	ERAG	ES
SEA	TEAM	G	MIN	FGM	FGA	PCT	FTM	FTA	PCT	OR	DR	TOT	AST	STL	BLK	TO	PTS	RPG	APG	PPG
2000	PHOENIX	2	61	5	20	.250	4	6	.667	1	5	6	5	4	0	2	17	30	2.5	8.5
	TOTALS	2	61	5	20	.250	4	6	.667	1	5	6	5	4	0	2	17	30	2.5	8.5

THREE-POINT FIELD GOALS: 2000, 3-13 (.231)

EIELD COALS

WNBA ALL-STAR STATS

				FIL	עט עט	MLJ	LVE	· IIIIN	UVVS	N.L	DOUI	נעוי						AV	LIVAU	LJ
SEA 1	TEAM	G	MIN	FGM	FGA	PCT	FTM	FTA	PCT	OR	DR	TOT	AST	STL	BLK	TO	PTS	RPG	APG	PPG
1999	WEST	1	15	3-8	.375	0	0	.000	0	1	1	1	0	0	2	7	1.0	1.0	7.0	
	TOTALS	1	15	3	8	.375	0	0	.000	0	1	1	1	0	0	2	7	1.0	1.0	7.0

THREE-POINT FIELD GOALS: 1999, 1-4 (.250)



TRISHA FALLON - 9

6'5" - CENTER - 185 LBS. - BIRTHDATE: SEPTEMBER 26, 1976 - INDIANA '98

WNBA REGULAR SEASON STATS

				FIE	LD GO	ALS	FREE	THR	ows	RE	BOUN	NDS						AVI	ERAGI	ES
SEA	TEAM	G	MIN	FGM	FGA	PCT	FTM	FTA	PCT	OR	DR	TOT	AST	STL	BLK	TO	PTS	RPG	APG	PPG
1999	MINNESOTA	26	281	24	80	.300	23	31	.742	9	13	22	22	11	6	16	77	0.8	0.8	3.0
2000	PHOENIX	DI	D NOT	PLAY																
2001	PHOENIX	31	841	127	259	.490	53	65	.815	35	42	77	33	35	12	47	322	2.5	1.1	10.4
2002	PHOENIX	DI	D NOT	PLAY																
	TOTALS	57	1122	151	339	.445	76	96	.792	44	55	99	55	46	18	63	399	1.7	1.0	7.0
THRE	E-POINT FIE	LD (GOALS:	1999,	6-17	(.353);	2001,	15-37	(.405);	TOT	ALS, 2	21-54 (.389)							

BARBARA FARRIS - 54

6'3" - FORWARD/CENTER - 195 LBS - BIRTHDATE: SEPTEMBER 10, 1976 - TULANE '98

WNBA REGULAR SEASON STATS

				FIE	LD G	OALS	3-	PT F.	G.'S	FREE	: TH	ROWS		REBO	UND	S		MI	SCEL	LAN.	IEOL	IS		SCO	≀ING
YEAR	TEAM	G	MIN	FG	FGA	PCT	FG	FGA	PCT	FT	FTA	PCT	OFF	DEF	TOT	RPG	AST	APG	PF	DQ	STL	TO	BLK	PTS	PPG
2000	DETROIT	14	130	15	30	.500	0	1	.000	15	27	.556	16	16	32	2.3	2	0.1	30	0	6	14	1	45	3.2
2001	DETROIT	31	559	46	98	.469	0	0	_	37	58	.638	41	68	109	3.5	16	0.5	68	1	7	30	5	129	4.2
2002	DETROIT	32	564	49	117	.419	0	1	.000	45	61	.738	29	65	94	2.9	16	0.5	62	0	12	38	9	143	4.5
2003	DETROIT	34	522	43	99	.434	0	0	_	41	63	.651	29	53	82	2.4	23	0.7	62	0	10	41	4	127	3.7
2004	DETROIT	26	422	41	80	.513	0	0	_	36	54	.667	28	33	61	2.3	7	0.3	46	0	8	26	2	118	4.5
2005	DETROIT	34	444	25	73	.342	0	0	_	33	54	.611	31	53	84	2.5	19	0.6	55	0	8	43	1	83	2.4
2006	NEW YORK	34	944	95	221	.430	0	3	.000	71	98	.724	56	122	178	5.2	51	1.5	105	1	21	65	5	261	7.7
2007	NEW YORK	(28	237	20	58	.345	0	0	_	13	16	.813	16	27	43	1.5	13	0.5	32	0	6	19	1	53	1.9
2008	PHOENIX	34	553	44	93	.473	0	0	_	30	43	.698	38	92	130	3.8	8	0.2	87	0	20	35	4	118	3.5
	TOTALS	267	4374	378	869	435	0	5	000	321	474	677	284	529	813	3.0	155	0.6	547	2	98	311	32	1077	4.0

WNBA POSTSEASON STATS

				FIE	LD G	OALS	3-	PT F.	G.'S	FRE	: TH	ROWS		REBC	UND	S		MI	SCEL	LAN	EOU	S		SCO	RING
YEAR	TEAM	G	MIN	FG	FGA	PCT	FG	FGA	PCT	FT	FTA	PCT	OFF	DEF	TOT	RPG	AST	APG	PF	DQ	STL	TO I	BLK	PTS	PPG
2003	DETROIT	8	133	10	25	.400	0	1	.000	11	17	.647	8	12	20	2.5	4	0.5	14	0	1	10	0	31	3.9
2004	DETROIT	3	78	6	17	.353	0	0	_	6	8	.750	8	7	15	5.0	2	0.7	5	0	1	5	0	18	6.0
2005	DETROIT	2	12	0	1	.000	0	0	_	0	0	_	0	1	1	0.5	0	0.0	0	0	0	0	0	0	0.0
2007	NEW YORK	3	12	3	5	.600	0	0	_	0	0	_	0	0	0	0.0	0	0.0	3	0	0	2	0	6	2.0
	TOTALS	16	235	19	48	.396	0	1	.000	17	25	.680	16	20	36	2.3	6	0.4	22	0	2	17	0	55	3.4

WNBA FINALS STATS

				FIE	LD G	OALS	3-	3-PT F.G.'S F G FGA PCT			E THRO	WS	- 1	REBC	DUNI	os		MI	SCE	LLAN	EOU	IS		SCO	RING
YEAR	TEAM	G	MIN	FG	FGA	PCT	FG	FGA	PCT	FT	FTA PO	CT	0FF	DEF	TOT	RPG	AST	APG	PF	DQ	STL	TO	BLK	PTS	PPG
2003	DETROIT	3	42	2	7	.286	0	0	_	4	4 1.00	00	2	5	7	2.3	3	1.0	4	0	0	5	0	8	2.7
	TOTALS	3	42	2	7	.286	0	0	-	4	4 1.00	00	2	5	7	2.3	3	1.0	4	0	0	5	0	8	2.7



TONI FOSTER - 0

6'1" - FORWARD/CENTER - 175 LBS. - BIRTHDATE: OCTOBER 16, 1971 - IOWA '92

WNBA REGULAR SEASON STATS

				FIE	LD GO	ALS	FREE	THR	ows	RE	BOUN	IDS						AV	ERAGI	ES
SEA	TEAM	G	MIN	FGM	FGA	PCT	FTM	FTA	PCT	OR	DR	TOT	AST	STL	BLK	TO	PTS	RPG	APG	PPG
1997	PHOENIX	28	736	94	201	.468	57	81	.704	64	108	172	27	53	21	53	246	6.1	1.0	8.8
1998	PHOENIX	16	218	28	60	.467	23	30	.767	10	20	30	19	14	5	15	79	1.9	1.2	4.9
1999	PHOENIX	10	42	7	12	.583	11	16	.688	4	4	8	1	0	1	4	25	0.8	0.1	2.5
	TOTALS	54	996	129	273	.473	91	127	.717	78	132	210	47	67	27	72	350	3.9	0.9	6.5
THREE	E-POINT FIE	LD (GOALS	: 1997,	1-6 (.167); 1	998, 0	0.)	00); 19	99, 0	0.)	00); TO	OTAL 1	-6 (.16	57)					

WNBA POSTSEASON STATS

				FIE	LD GO	ALS	FREE	THR	ows	RE	BOU	NDS						AVI	ERAGI	ES
SEA	TEAM	G	MIN	FGM	FGA	PCT	FTM	FTA	PCT	OR	DR	TOT	AST	STL	BLK	TO	PTS	RPG	APG	PPG
1997	PHOENIX	1	29	3	9	.333	1	2	.500	2	3	5	1	3	0	1	7	5.0	1.0	7.0
1998	PHOENIX	6	50	3	10	.300	4	4	1.0	3	5	8	5	4	0	2	10	1.3	1.0	1.7
	TOTALS	7	79	6	19	.316	5	6	.833	5	8	13	6	7	0	3	17	1.9	0.9	1.4
THRE	E-D∪INIT FIE	ID (COALS	1007	0-0 (000)-	1000 (n_n (n	nn). Tr	ΥΔΙ	n_n	(000)								

JENNIFER GILLOM - 22

6'3" - GUARD - 180 LBS. - BIRTHDATE: JUNE 13, 1964 - MISSISSIPPI '86

WNBA REGULAR SEASON STATS

				FIELD GO	ALS	FREE THE	ROWS	REBOUND	S						-AV	ERA	GES-
SEA	TEAM	G	MIN	FGM-FGA	PCT	FTM-FTA	PCT	OR-DR	TOT	AST	STL	BLK	TO	PTS	RPG	APG	PPG
1997	PHOENIX	28	874	163-376	.434	94-121	.777	45-106	151	21	37	15	58	440	5.4	8.0	15.7
1998	PHOENIX	30	962	228-492	.463	137-195	.703	62-157	219	42	50	10	89	624	7.3	1.7	20.8
1999	99 PHOENIX 32 1095 163-428 .381 141-177 .797 53-131 184 54 37 7 87 485 5.8 1.7 15.2																
2000	PHOENIX	30	826	139-316	.440	79-106	.745	31-85	116	45	21	29	59	376	3.9	1.5	12.5
2001	PHOENIX	32	858	150-355	.423	71-96	.740	36-91	127	35	31	19	71	395	4.0	1.1	12.3
2002	PHOENIX	31	874	166-400	.415	105-131	.802	36-80	116	37	29	21	61	473	3.7	1.2	15.3
	TOTALS	183	5489	1009-2367	.426	627-826	.759	263-650	913	234	205	101	425	2793	5.0	1.3	15.3
THREE	IREE-POINT FIELD GOALS: 1997, 20-65 (308); 1998, 31-82 (.378); 1999, 18-72 (.250); 2000, 19-69 (.275); 2001, 24-70 (.343); 2002, 36-																

93 (387). TOTALS, 148-451 (.328).

WNBA POSTSEASON STATS

				FIELD G	OALS	FREE TH	ROWS	REBOUND	S						-A\	/ERA	GES-
SEA	TEAM	G	MIN	FGM-FG/	A PCT	FTM-FT/	A PCT	OR-DR	TOT	AST	STL	BLK	TO	PTS	RPG	APG	PPG
1997	PHOENIX	1	31	4-11	.364	0-0	.000	2-5	7	1	2	0	2	9	7.0	1.0	9.0
1998	PHOENIX	6	214	36-95	.379	22-26	.846	8-39	47	2	8	7	17	102	7.8	0.3	17.0
1999	PHOENIX	2	64	10-20	.500	5-10	.500	1-3	4	2	1	5	4	26	2.0	1.0	13.0
	TOTALS	9	309	50-136	.368	27-36	.750	11-47	58	5	11	12	23	137	6.4	0.6	15.2

Three-Point Field Goals: 1997, 1-3 (.333); 1998, 8-16 (.500); 2000, 1-5 (.200); Totals, 10-24 (.417).

WNBA ALL-STAR STATS

				FIELD (OALS	FREE TH	IROWS	REBOUND	S						-AV	/ERAC	GES-
SEA	TEAM	G	MIN	FGM-FG	A PCT	FTM-FT	A PCT	OR-DR	TOT	AST	STL	BLK	TO	PTS	RPG	APG	PPG
1999	WEST	1	18	2-6	.333	2-2	1.000	0-5	5	1	1	0	0	6	5.0	1.0	6.0
	TOTALS	1	18	2-6	.333	2-2	1.000	0-5	5	1	1	0	0	6	5.0	1.0	6.0
THREE-POINT FIELD GOALS: 1999, 0-1 (.000)																	



ALL-TIME ROSTER

MICHELLE GRIFFITHS - 12

6'1" - FORWARD/CENTER - 175 LBS. - BIRTHDATE: FEBRUARY 8, 1973 - AUSTRALIA

WNBA REGULAR SEASON STATS

				FIE	LD GO	ALS	FREE	THR	ows	RE	BOU	NDS						AV	ERAGE	ES
SEA	TEAM	G	MIN	FGM	FGA	PCT	FTM	FTA	PCT	OR	DR	TOT	AST	STL	BLK	TO	PTS	RPG	APG	PPG
1998	PHOENIX	30	779	93	184	.505	78	98	.796	45	88	133	41	44	5	52	275	4.4	1.4	9.2
1999	PHOENIX	DID	NOT F	PLAY D	UE TO	O PREC	SNANC	Υ												
2000	PHOENIX	28	725	70	137	.511	63	79	.797	40	71	111	49	30	6	36	211	4.0	1.8	7.5
	TOTALS	58	1,504	163	321	.508	141	177	.797	85	159	244	90	74	11	88	486	4.2	1.6	8.4
THREE	-POINT FIF	ID (OALS:	1998	11-27	(478)	2000	8-25	(320)	TOT	TAI S	19-48	(396)							

WNBA POSTSEASON STATS

				FIE	LD GO	ALS	FREE	THR	ows	RE	BOU	NDS						AV	ERAG	ES
SEA	TEAM	G	MIN	FGM	FGA	PCT	FTM	FTA	PCT	OR	DR	TOT	AST	STL	BLK	TO	PTS	RPG	APG	PPG
1998	PHOENIX	6	171	28	56	.500	13	20	.650	14	25	39	14	4	2	10	74	6.5	2.3	12.3
2000	PHOENIX	2	52	5	13	.385	11	14	.786	0	9	9	1	1	1	3	22	4.5	0.5	11.0
	TOTALS	8	223	33	69	.478	24	34	.706	14	34	48	15	5	3	13	96	6.0	1.9	12.0
THRE	E-POINT FIE	LD (GOALS	: 1998,	5-11	(.455);	2000,	14 (.2	250); T	OTAL	S, 6 1	5 (.400))							

GORDANA GRUBIN - 6

5'8" - GUARD - 165 LBS. - BIRTHDATE: AUGUST 20, 1972 - YUGOSLAVIA

WNBA REGULAR SEASON STATS

				FIE	LD GO	ALS	FREE	THR	OWS	RE	BOUN	NDS						AVI	ERAGI	ES
SEA	TEAM	G	MIN	FGM	FGA	PCT	FTM	FTA	PCT	OR	DR	TOT	AST	STL	BLK	TO	PTS	RPG	APG	PPG
1999	LA	32	708	96	238	.403	52	68	.765	18	54	72	90	24	2	53	284	2.3	2.8	8.9
2000	INDIANA	29	720	90	239	.377	31	40	.775	20	56	76	63	31	0	60	239	2.6	2.2	8.2
2001	INDIANA	27	481	62	167	.371	29	39	.744	19	30	49	33	7	0	34	170	18	1.2	6.3
2002	PHOENIX	32	859	114	297	.384	60	79	759	16	48	64	104	36	3	58	317	2.0	3.3	9.9
	TOTALS	120	2,768	362-9	41.38	5172-	226.76	173-1	88261	290	98	5	205	1,010	2.2	2.4	8.4			
THREE	E-POINT FIE	LD (GOALS:	2002,	0-6 (.000).	TOTAL,	0-6 (.000)											

WNBA POSTSEASON STATS

				FIE	LD GO	ALS	FREE	THR	ows	RE	BOU	NDS						AVI	ERAGE	ES
SEA	TEAM	G	MIN	FGM	FGA	PCT	FTM	FTA	PCT	OR	DR	TOT	AST	STL	BLK	TO	PTS	RPG	APG	PPG
1999	LA	4	119	13	37	.351	1	2	.500	3	9	12	23	5	0	8	31	3.0	5.8	7.8
	TOTALS	4	119	13	37	.351	1	2	.500	3	9	12	23	5	0	8	31	3.0	5.8	7.8
THRF	F-POINT FIF	ID (GOALS	1999	4-6 (667)	TOTAL	3 4-6	(667)											



MIKIKO HAGIWARA - 24

5'9" - GUARD - 160 LBS. - BIRTHDATE: APRIL 27, 1970 - JAPAN

WNBA REGULAR SEASON STATS

				FIE	LD GO	ALS	FREE	THR	ows	RE	BOUN	NDS						AVI	ERAGE	ES
SEA	TEAM	G	MIN	FGM	FGA	PCT	FTM	FTA	PCT	OR	DR	TOT	AST	STL	BLK	TO	PTS	RPG	APG	PPG
1997	SACRAMENTO	0 12	186	10	39	.256	5	10	.500	5	9	14	10	2	0	7	33	1.2	0.8	2.8
1997	PHOENIX	14	174	15	47	.319	4	6	.667	2	7	9	10	2	2	9	43	0.6	0.7	3.1
1998	PHOENIX	10	59	8	21	.381	2	3	.667	0	2	2	3	0	0	5	22	0.2	0.3	2.2
	TOTALS	36	419	33	107	.308	11	19	.579	7	18	25	23	4	2	21	98	0.7	0.6	2.7

THREE-POINT FIELD GOALS: 1997, 8-28 (.256) (SAC), 9-33 (.273) (PHO); 1998, 4-12 (.333)

WNBA POSTSEASON STATS

				FIE	LD GO	IALS	FREE	: IHK	ows	RE	ROUL	NDS						AVI	ERAGI	25
SEA	TEAM	G	MIN	FGM	FGA	PCT	FTM	FTA	PCT	OR	DR	TOT	AST	STL	BLK	TO	PTS	RPG	APG	PPG
1997	PHOENIX	1	11	1	2	.500	0	0	.000	0	0	0	0	0	1	3	2	0.0	0.0	2.0
	TOTALS	1	11	1	2	.500	0	0	.000	0	0	0	0	0	1	3	2	0.0	0.0	2.0
THRE	E-POINT FIE	LD (GOALS:	: 1997,	0-1 (.000)														

KRISTI HARROWER - 4

5'4" - GUARD - 139 LBS. - BIRTHDATE: MARCH 4, 1975 - AUSTRALIA

WNBA REGULAR SEASON STATS

				FIE	LD GO	ALS	FREE	THR	ows	RE	BOU	NDS						AV	ERAGI	ES
SEA	TEAM	G	MIN	FGM	FGA	PCT	FTM	FTA	PCT	OR	DR	TOT	AST	STL	BLK	TO	PTS	RPG	APG	PPG
1998	PHOENIX	30	355	19	52	.365	21	28	.750	2	19	21	52	15	3	31	70	0.7	1.7	2.3
1999	PHOENIX	32	666	36	99	.364	59	73	.808	9	54	63	96	25	4	45	143	2.0	3.0	4.7
	TOTALS	62	1021	55	151	.364	80	101	.792	11	73	84	148	40	7	76	213	1.4	2.4	3.4
THRF	F-POINT FIF	ID (GOALS:	1998	11-32	(.344)	: 1999	. 12-4	3 (.279): TC	TAL 2	3-75 (.307)							

WNBA POSTSEASON STATS

				FIE	LD GO	ALS	FREE	THR	ows	RE	BOU	NDS						AV	ERAG	ES
SEA	TEAM	G	MIN	FGM	FGA	PCT	FTM	FTA	PCT	OR	DR	TOT	AST	STL	BLK	TO	PTS	RPG	APG	PPG
1998	PHOENIX	6	78	12	20	.600	0	0	.000	1	5	6	7	5	1	4	27	1.0	1.2	4.5
	TOTALS	6	78	12	20	.600	0	0	.000	1	5	6	7	5	1	4	27	1.0	1.2	45
THRF	F-POINT FIF	ID (GOALS	1998	3-7 (429)														

LISA HARRISON - 24

TOTALS: 14-41 (341)

6'0" - GUARD - 167 LBS. - BIRTHDATE: JANUARY 2, 1971 - TENNESSEE '93

	FIELD GOALS FREE THROWS REBOUNDS AVERAGES FA TEAM G MIN FGM FGA PCT FTM FTA PCT OR DR TOT AST STL BLK TO PTS RPG APG PPG																			
SEA	TEAM	G	MIN	FGM	FGA	PCT	FTM	FTA	PCT	OR	DR	TOT	AST	STL	BLK	TO	PTS	RPG	APG	PPG
1999	PHOENIX	32	821	81	171	.474	30	44	.682	47	83	130	53	23	5	35	193	4.1	1.7	6.0
2000	PHOENIX	31	750	81	154	.526	30	37	.811	38	83	121	36	30	4	22	200	3.9	1.2	6.5
2001	PHOENIX	32	915	96	223	.430	51	59	.864	39	100	139	52	39	1	49	246	4.3	1.3	7.7
2002	PHOENIX	32	899	120	242	.496	20	23	.870	43	83	126	40	31	3	45	262	3.9	1.3	8.2
2003	PHOENIX	33	838	74	179	.413	35	51	.686	42	76	118	36	29	6	34	183	5.5	3.6	1.1
2004	PHOENIX	DNI	P -ASSIS	STANT	COA	CH														
2005	PHOENIX	27	297	15	34	.441	11	14	.786	13	26	39	10	5	1	12	41	1.4	0.4	1.5
	TOTALS	187	4527	467	1002	.466	177	228	.776	222	451	673	226	157	20	197	1125	3.9	1.6	6.0
THREE	E-POINT FIE	LD (GOALS:	1999,	1-10	(.100);	2000,	8-12 ((.750);	2001,	3-9	(.333);	2002,	2-6 (.	333);	2003,	0-3 (.0	000); 20	005, 0	-1 (.000);



ALL-TIME ROSTER

DENA HEAD - 5

5'10" - GUARD - 175 LBS. - BIRTHDATE: AUGUST 16, 1970 - TENNESSEE '92

WNBA REGULAR SEASON STATS

				FIE	LD GO	ALS	FREE	FREE THROWS			BOUN	NDS						AV	ERAG	ES
SEA	TEAM	G	MIN	FGM	FGA	PCT	FTM	FTA	PCT	OR	DR	TOT	AST	STL	BLK	TO	PTS	RPG	APG	PPG
1997	UTAH	27	471	53	136	.390	38	45	.844	22	41	63	46	14	8	61	154	2.3	1.7	5.7
1998	UTAH	30	467	36	85	.424	23	33	.697	14	38	52	37	30	0	44	108	1.7	1.2	3.6
2000	PHOENIX	17	149	8	22	.364	10	16	.625	5	13	18	15	4	0	11	27	1.1	0.9	1.6
	TOTALS	70	1,087	97	243	.399	71	94	.755	41	92	133	98	48	8	116	289	1.8	1.3	3.9
THREE-POINT FIELD GOALS: 1997, 10-32 (.313); 1998, 13-27 (.481); 2000, 1-7 (.143); TOTALS, 24-66 (.364)																				

WNBA POSTSEASON STATS

					FIE	LD GO	ALS	FREE	FREE THROWS			BOUN	NDS						AVI	ERAGE	ES
	SEA	TEAM	G	MIN	FGM	FGA	PCT	FTM	FTA	PCT	OR	DR	TOT	AST	STL	BLK	TO	PTS	RPG	APG	PPG
	2000	PHOENIX	1	6	0	3	.000	0	0	.000	2	0	2	1	1	1	1	0	2.0	1.0	0.0
		TOTALS	1	6	0	3	.000	0	0	.000	2	0	2	1	1	1	1	0	2.0	1.0	0.0
THREE-POINT FIELD GOALS: 2000. 0-1 (.000)																					

E.C. HILL - 4

5'7" - GUARD - 173 LBS. - BIRTHDATE: JULY 6, 1971 - NORTHERN ILLINOIS '94

WNBA REGULAR SEASON STATS

				FIE	LD GO	ALS	FREE	REE THROWS			REBOUNDS							AV	ERAG	ES
SEA	TEAM	G	MIN	FGM	FGA	PCT	FTM	FTA	PCT	OR	DR	TOT	AST	STL	BLK	TO	PTS	RPG	APG	PPG.
2000	CHARLOTTE	26	213	16	56	.286	2	5	.400	8	15	23	14	5	1	25	39	0.9	0.5	1.5
2001	PHOENIX	3	8	0	1	.000	0	0	.000	0	0	0	1	1	0	0	0	0.0	0.3	0.0
	TOTALS	29	221	16	57	.281	2	5	.400	8	15	23	15	6	1	25	39	0.8	0.5	1.3
THREE-POINT FIELD GOALS: 2000, 5-22 (.227); 2001, 0-0 (.000); TOTALS, 5-22 (.227)																				

SANDORA IRVIN - 25

6'3" - FORWARD - 185 - FEBRUARY 23, 1982 - TEXAS CHRISTIAN '05

WNBA REGULAR SEASON STATS

		REBOUNDS PER GAME														
YEAR	TEAM	G	GS	MPG	FG%	3 P %	FT%	OFF	DEF	RPG	APG	SPG	BPG	TO	PF	PPG
2005	PHOENIX	12	0	10.2	.318	.500	.800	1.3	1.5	2.8	0.4	0.42	0.50	0.17	1.67	3.7
2006	PHOENIX	7	0	5.4	.154	.000	.600	0.3	1.1	1.4	0.1	0.29	1.14	0.43	0.71	1.0
	TOTALS	19	0	8.4	.281	.364	.750	1.0	1.4	2.3	0.3	0.37	0.74	0.26	1.32	2.7

DALMA IVANYI - 6

5'10" - GUARD 135 LBS. - BIRTHDATE: MARCH 18, 1976 - FLORIDA INTERNATIONAL '99

				FIE	LD GO	ALS	FREE	FREE THROWS			BOUN	NDS						AVI	ERAGI	ES
SEA	TEAM	G	MIN	FGM	FGA	PCT	FTM	FTA	PCT	OR	DR	TOT	AST	STL	BLK	TO	PTS	RPG	APG	PPG
1999	UTAH	14	67	4	12	.333	3	4	.750	3	2	5	7	4	0	11	11	0.4	0.5	8.0
2000	UTAH	27	489	30	96	.313	21	28	.750	12	42	54	63	25	3	50	93	2.0	2.3	3.4
2003	PHOENIX	4	34	3	8	.375	0	0	.000	2	2	4	2	0	1	2	6	1.0	0.5	1.5
	TOTALS	45	590	37	116	.319	24	32	.750	17	46	63	72	29	4	63	110	1.4	1.6	2.4
THREE-POINT FIELD GOALS: 1999, 0-4 (.000); 2000, 12-43 (.279); 2003, 0-2 (.000). TOTALS, 12-45 (.267)																				



NIELE IVEY - 11

5'7" - GUARD 149 LBS. - BIRTHDATE: - NOTRE DAME '01

WNBA REGULAR SEASON STATS

				FIE	LD GO	ALS	FREE	THR	ows	RE	BOUN	NDS						AVI	ERAGE	S
SEA	TEAM	G	MIN	FGM	FGA	PCT	FTM	FTA	PCT	OR	DR	TOT	AST	STL	BLK	TO	PTS	RPG	APG	PPG
2001	INDIANA	32	708	38	102	.373	14	15	.933	16	39	55	70	33	5	35	115	1.7	2.2	3.6
2002	INDIANA	31	439	25	71	.352	17	21	.810	6	22	28	39	16	3	22	86	0.9	1.3	2.8
2003	INDIANA	27	651	45	116	.388	12	17	.706	5	27	32	71	29	7	28	135	1.2	2.6	5.0
2004	INDIANA	15	179	11	37	.297	4	6	.667	2	8	10	18	20	3	6	34	0.7	1.2	2.3
2005	DETROIT	12	102	5	23	.390	1	1	1.000	5	7	12	10	32	0	5	14	1.0	8.0	1.2
2005	PHOENIX	14	152	8	24	.494	6	6	1.000	3	7	10	20	28	0	6	17	0.7	1.4	1.7
	TOTALS	131	2231	132	373	.354	54	66	.818	37	110	147	228	145	18	102	401	1.1	1.7	3.1
THREE	E-DOINT FIE	In (COALS	2001	25-70	(357)	วกกว	10_5	n / 390	n. 50	NZ Z	Z_Q/ (zαz). 1	2004	8-24	(333)	. 2005	5-22 (227).	

TOTALS: 90-250 (.360)

GWEN JACKSON - 23

6'2" - GUARD 182 LBS. - BIRTHDATE: OCTOBER 23, 1980 - TENNESSEE '03

WNBA REGULAR SEASON STATS

REBOUNDS

SEA	TEAM	G	GS	MIN	FG	FGA	PCT	3FG	3FGA	PCT	FT	FTA	PCT	OFF	DEF TOT	AST	PF	STL	TO	BLK	PTS	AVG
2003	SAN ANTONIO	33	26	975	114	286	.399	5	30	.167	56	88	.636	86	119 205	20	85	15	46	17	289	8.8
2004	SAN ANTONIO) 19	4	290	23	48	.479	0	1	.000	15	21	.714	20	34 54	11	23	3	1	3	61	3.2
2004	PHOENIX	14	0	136	23	45	.511	1	5	.200	9	11	.818	11	16 27	4	11	3	4	1	56	4.0
2005	PHOENIX	11	2	121	13	26	500	2	4	.500	3	6	.500	8	15 23	3	12	0	10	3	31	2.8
	TOTALS	77	32	1522	173	405	.343	8	40	.200	82	125	.714	125	184 309	38	131	21	71	24	437	5.7

TAMICHA JACKSON - 35

5'6" - GUARD - 120 - APRIL 22, 1978 - LOUISIANA TECH '00

WNBA REGULAR SEASON STATS

							REBOU	NDS PER	R GAME							
TEAM	G	GS	MPG	FG%	3 P %	FT%	OFF	DEF	RPG	APG	SPG	BPG	TO	PF	PPG	
DETROIT	17	0	15.7	.387	.250	.743	0.5	1.0	1.5	2.1	1.29	0.00	1.24	1.76	6.8	
PORTLAND	32	1	15.5	.325	.154	.696	0.3	1.1	1.4	1.6	0.88	0.00	1.41	1.09	4.1	
PORTLAND	32	10	21.6	.419	.316	.697	0.6	1.2	1.8	3.0	1.72	0.03	2.00	1.84	9.8	
PHOENIX	34	34	28.2	.343	.354	.810	0.7	1.7	2.4	4.3	1.53	0.12	2.24	1.82	8.8	
WASH	25	12	16.2	.422	.400	.688	0.3	1.2	1.5	1.8	0.80	0.04	1.12	0.84	5.4	
WASH	8	0	8.3	.154	.111	.000	0.1	0.6	8.0	1.3	0.63	0.00	0.50	0.63	1.1	
PHOENIX	3	2	18.0	.357	.000	.667	0.3	1.0	1.3	2.3	2.00	0.33	1.33	2.33	8.0	
TOTALS	151	59	19.5	.370	.297	.710	0.5	1.2	1.7	2.6	1.25	0.05	1.60	1.45	6.8	
	PORTLAND PORTLAND PHOENIX WASH WASH PHOENIX	DETROIT 17 PORTLAND 32 PORTLAND 32 PHOENIX 34 WASH 25 WASH 8 PHOENIX 3	DETROIT 17 0 PORTLAND 32 1 PORTLAND 32 10 PHOENIX 34 34 WASH 25 12 WASH 8 0 PHOENIX 3 2	DETROIT 17 0 15.7 PORTLAND 32 1 15.5 PORTLAND 32 10 21.6 PHOENIX 34 34 28.2 WASH 25 12 16.2 WASH 8 0 8.3 PHOENIX 3 2 18.0	DETROIT 17 0 15.7 .387 PORTLAND 32 1 15.5 .325 PORTLAND 32 10 21.6 .419 PHOENIX 34 34 28.2 .343 WASH 25 12 16.2 .422 WASH 8 0 8.3 .154 PHOENIX 3 2 18.0 .357	DETROIT 17 0 15.7 .387 .250 PORTLAND 32 1 15.5 .325 .154 PORTLAND 32 10 21.6 .419 .316 PHOENIX 34 34 28.2 .343 .354 WASH 25 12 16.2 .422 .400 WASH 8 0 8.3 .154 .111 PHOENIX 3 2 18.0 .357 .000	DETROIT 17 0 15.7 .387 .250 .743 PORTLAND 32 1 15.5 .325 .154 .696 PORTLAND 32 10 21.6 .419 .316 .697 PHOENIX 34 34 28.2 .343 .354 .810 WASH 25 12 16.2 .422 .400 .688 WASH 8 0 8.3 .154 .111 .000 PHOENIX 3 2 18.0 .357 .000 .667	TEAM G GS MPG FG% 3P% FT% OFF DETROIT 17 0 15.7 .387 .250 .743 0.5 PORTLAND 32 1 15.5 .325 .154 .696 0.3 PORTLAND 32 10 21.6 .419 .316 .697 0.6 PHOENIX 34 34 28.2 .343 .354 .810 0.7 WASH 25 12 16.2 .422 .400 .688 0.3 WASH 8 0 8.3 .154 .111 .000 0.1 PHOENIX 3 2 18.0 .357 .000 .667 0.3	TEAM G GS MPG FG% 3P% FT% OFF DEF DETROIT 17 0 15.7 .387 .250 .743 0.5 1.0 PORTLAND 32 1 15.5 .325 .154 .696 0.3 1.1 PORTLAND 32 10 21.6 .419 .316 .697 0.6 1.2 PHOENIX 34 34 28.2 .343 .354 .810 0.7 1.7 WASH 25 12 16.2 .422 .400 .688 0.3 1.2 WASH 8 0 8.3 1.54 .111 .000 0.1 0.6 PHOENIX 3 2 18.0 .357 .000 .667 0.3 1.0	DETROIT 17 0 15.7 387 250 .743 0.5 1.0 1.5 PORTLAND 32 1 15.5 325 .154 .696 0.3 1.1 1.4 PORTLAND 32 10 21.6 .419 .316 .697 0.6 1.2 1.8 PHOENIX 34 34 28.2 .343 .354 .810 0.7 1.7 2.4 WASH 25 12 16.2 .422 .400 .688 0.3 1.2 1.5 WASH 8 0 8.3 1.54 .111 .000 0.1 0.6 0.8 PHOENIX 3 2 18.0 .357 .000 .667 0.3 1.0 1.3	TEAM G GS MPG FG% 3P% FT% OFF DEF RPG APG DETROIT 17 0 15.7 .387 .250 .743 0.5 1.0 1.5 2.1 PORTLAND 32 1 15.5 .325 .154 .696 0.3 1.1 1.4 1.6 PORTLAND 32 10 21.6 .419 .316 .697 0.6 1.2 1.8 3.0 PHOENIX 34 34 28.2 .343 .354 .810 0.7 1.7 2.4 4.3 WASH 25 12 16.2 .422 .400 .688 0.3 1.2 1.5 1.8 WASH 8 0 8.3 1.54 .111 .000 0.1 0.6 0.8 1.3 PHOENIX 3 2 18.0 .357 .000 .667 0.3 1.0 1.3 2.3	TEAM G GS MPG FGW 3PW FTW OFF DEF RPG APG SPG DETROIT 17 0 15.7 .387 .250 .743 0.5 1.0 1.5 2.1 1.29 PORTLAND 2 1 15.5 .325 .154 .696 0.3 1.1 1.4 1.6 0.88 PORTLAND 2 10 2.16 .419 .316 .697 0.6 1.2 1.8 3.0 1.72 PHOENIX 3 34 28.2 .343 .354 .810 0.7 1.7 2.4 4.3 1.53 WASH 25 12 16.2 .422 .400 .688 0.3 1.2 1.5 1.8 0.80 WASH 8 0 8.3 .154 .111 .000 0.1 0.6 0.8 1.3 0.63 PHOENIX 3 2 18.0 .357	TEAM G GS MPG FG% 3P% FT% OFF DEF RPG APG SPG BPG DETROIT 17 0 15.7 .387 .250 .743 0.5 1.0 1.5 2.1 1.29 .00 PORTLAND 3.2 1 15.5 .325 .154 .696 0.3 1.1 1.4 1.6 0.88 .00 PORTLAND 3.2 10 21.6 .419 .316 .697 0.6 1.2 1.8 3.0 1.72 .03 PHOENIX 3.4 34 28.2 .343 .354 .810 0.7 1.7 2.4 4.3 1.53 0.12 WASH 25 12 16.2 .422 .400 .688 0.3 1.2 1.5 1.8 0.80 0.0 WASH 8 0 8.3 .154 .111 .000 0.1 0.6 0.8 1.3 0.63 </td <td>TEAM G GS MPG FG% 3P% FT% OFF DEF RPG APG SPG BPG 10 DETROIT 17 0 15.7 .387 .250 .743 0.5 1.0 1.5 1.2 1.29 0.00 1.24 PORTLAND 32 1 15.5 .325 .154 .696 0.3 1.1 1.4 1.6 0.88 0.00 1.41 PORTLAND 32 10 21.6 .419 .316 .697 0.6 1.2 1.8 3.0 1.72 0.03 2.00 PHOENIX 3 34 28.2 .343 .354 .810 0.7 1.7 2.4 4.3 1.53 0.12 2.24 WASH 25 12 16.2 .422 .400 .688 0.3 1.2 1.5 1.8 0.80 0.04 .12 WASH 8 0 8.3 1.54 1.11<</td> <td>TEAM G GS MPG FGW 3PW FTW OFF DEF RPG APG SPG BPG TO PP DETROIT 17 0 15.7 .387 .250 .743 0.5 1.0 1.5 2.1 1.29 0.00 1.24 1.76 PORTLAND 3.2 1 15.5 .325 .154 .696 0.3 1.1 1.4 1.6 0.88 0.00 1.41 1.09 PORTLAND 2 10 21.6 .419 .316 .697 0.6 1.2 1.8 3.0 1.72 0.03 2.00 1.84 PHOENIX 3 34 28.2 .343 .354 .810 0.7 1.7 2.4 4.3 1.53 0.12 2.24 1.82 WASH 25 12 16.2 .422 .400 .688 0.3 1.2 1.5 1.8 0.80 0.00 0.63 1.4 <</td> <td>TEAM G GS MPG FGW 39% FTW OFF DEF RPG APG SPG TO PF PPG DETROIT 17 0 15.7 .387 .250 .743 0.5 1.0 1.5 2.1 12.9 1.00 1.24 1.76 6.8 PORTLAND 2 1 15.5 .325 .154 .696 0.3 1.1 1.4 1.6 0.88 0.0 1.41 1.09 4.1 PORTLAND 2 10 21.6 .419 .316 .697 0.6 1.2 1.8 3.0 1.72 0.0 2.0 1.84 9.8 PHOENIX 3 34 28.2 .343 .354 .810 0.7 1.7 2.4 4.3 1.53 0.2 2.24 1.82 .88 WASH 25 12 16.2 .422 .400 .688 0.3 1.2 1.5 1.8 .80</td>	TEAM G GS MPG FG% 3P% FT% OFF DEF RPG APG SPG BPG 10 DETROIT 17 0 15.7 .387 .250 .743 0.5 1.0 1.5 1.2 1.29 0.00 1.24 PORTLAND 32 1 15.5 .325 .154 .696 0.3 1.1 1.4 1.6 0.88 0.00 1.41 PORTLAND 32 10 21.6 .419 .316 .697 0.6 1.2 1.8 3.0 1.72 0.03 2.00 PHOENIX 3 34 28.2 .343 .354 .810 0.7 1.7 2.4 4.3 1.53 0.12 2.24 WASH 25 12 16.2 .422 .400 .688 0.3 1.2 1.5 1.8 0.80 0.04 .12 WASH 8 0 8.3 1.54 1.11<	TEAM G GS MPG FGW 3PW FTW OFF DEF RPG APG SPG BPG TO PP DETROIT 17 0 15.7 .387 .250 .743 0.5 1.0 1.5 2.1 1.29 0.00 1.24 1.76 PORTLAND 3.2 1 15.5 .325 .154 .696 0.3 1.1 1.4 1.6 0.88 0.00 1.41 1.09 PORTLAND 2 10 21.6 .419 .316 .697 0.6 1.2 1.8 3.0 1.72 0.03 2.00 1.84 PHOENIX 3 34 28.2 .343 .354 .810 0.7 1.7 2.4 4.3 1.53 0.12 2.24 1.82 WASH 25 12 16.2 .422 .400 .688 0.3 1.2 1.5 1.8 0.80 0.00 0.63 1.4 <	TEAM G GS MPG FGW 39% FTW OFF DEF RPG APG SPG TO PF PPG DETROIT 17 0 15.7 .387 .250 .743 0.5 1.0 1.5 2.1 12.9 1.00 1.24 1.76 6.8 PORTLAND 2 1 15.5 .325 .154 .696 0.3 1.1 1.4 1.6 0.88 0.0 1.41 1.09 4.1 PORTLAND 2 10 21.6 .419 .316 .697 0.6 1.2 1.8 3.0 1.72 0.0 2.0 1.84 9.8 PHOENIX 3 34 28.2 .343 .354 .810 0.7 1.7 2.4 4.3 1.53 0.2 2.24 1.82 .88 WASH 25 12 16.2 .422 .400 .688 0.3 1.2 1.5 1.8 .80

TIA JACKSON - 3

6'0" - FORWARD - 148 LBS. - BIRTHDATE: APRIL 21, 1972 - IOWA '95

WNBA REGULAR SEASON STATS

				FIE	LD GC	ALS	FREE THROWS			RE	BOU	NDS						AV	ERAG	ES
SEA	TEAM	G	MIN	FGM	FGA	PCT	FTM	FTA	PCT	OR	DR	TOT	AST	STL	BLK	TO	PTS	RPG	APG	PPG
1997	PHOENIX	26	320	25	73	.342	21	25	.840	24	31	55	26	23	8	37	74	2.1	1.0	2.8
	TOTALS	26	320	25	73	.342	21	25	.840	24	31	55	26	23	8	37	74	2.1	1.0	2.8

THREE-POINT FIELD GOALS: 1997, 3-8 (.375)



ALL-TIME ROSTER

PAULINE JORDAN - 11

6'3" - FORWARD/CENTER - 205 LBS. - BIRTHDATE: APRIL 27, 1968 - UNLV '90

WNBA REGULAR SEASON STATS

				FIE	LD GO	ALS	FREE	THR	ows	RE	Bour	NDS						AV	eragi	ES
SEA	TEAM	G	MIN	FGM	FGA	PCT	FTM	FTA	PCT	OR	DR	TOT	AST	STL	BLK	TO	PTS	RPG	APG	PPG
1998	PHOENIX	6	30	5	8	.625	5	7	.714	1	4	5	4	0	0	1	15	0.8	0.6	2.5
	TOTALS	6	30	5	8	.625	5	7	.714	1	4	5	4	0	0	1	15	8.0	0.6	2.5

THREE-POINT FIELD GOALS: 1998, 0-0 (.000)

ILONA KORSTINE - 10

6'0" - FORWARD - 160 LBS. - BIRTHDATE: MAY 30, 1980 - RUSSIA

WNBA REGULAR SEASON STATS

				FIE	LD GO	ALS	FREE THROWS FTM FTA PCT			RE	BOUN	NDS						AV	ERAGE	:S
SEA	TEAM	G	MIN	FGM	FGA	PCT	FTM	FTA	PCT	OR	DR	TOT	AST	STL	BLK	TO	PTS	RPG	APG	PPG
2001	PHOENIX	12	75	7	25	.280	6	7	.857	6	5	11	5	3	0	9	21	0.9	0.4	1.8
	TOTALS	12	75	7	25	.280	6	7	.857	6	5	11	5	3	0	9	21	0.9	0.4	1.8
THRE	E-POINT FIE	LD (GOALS	: 2001,	1-3 (.333)														

NICOLE KUBIK - 10

5'9" - GUARD - 145 LBS. - BIRTHDATE: MARCH 1, 1978 - NEBRASKA '00

WNBA REGULAR SEASON STATS

				FIE	LD GO	ALS	FREE	THR	ows	RE	BOU	NDS						AV	ERAGE	ES
SEA	TEAM	G	MIN	FGM	FGA	PCT	FTM	FTA	PCT	OR	DR	TOT	AST	STL	BLK	TO	PTS	RPG	APG	PPG
2000	PHOENIX	4	19	1	3	.333	4	4	1.00	0	2	2	2	0	0	3	6	0.5	0.5	1.5
2001	PHOENIX	3	21	1	4	.250	0	0	.000	0	2	2	5	4	0	3	2	0.7	1.7	0.7
	TOTALS	7	40	2	7	.286	4	4	1.00	0	4	4	7	4	0	6	8	0.6	1.0	1.1
THRE	E-POINT FIE	LD (GOALS	: 2000	, 0-1 (.000); 2	2001, 0	-1 (.0	00); T0	OTALS	6, 0-2	(.000)								

WNBA POSTSEASON STATS

				FIE	LD GO	ALS	FREE THROWS FTM FTA PCT			RE	BOU	NDS						AV	ERAG	ES
SEA	TEAM	G	MIN	FGM	FGA	PCT	FTM	FTA	PCT	OR	DR	TOT	AST	STL	BLK	TO	PTS	RPG	APG	PPG
2000	PHOENIX	2	5	0	2	.000	2	2	1.00	0	0	0	0	0	0	1	2	0.0	0.0	1.0
	TOTALS	2	5	0	2	.000	2	2	1.00	0	0	0	0	0	0	1	2	0.0	0.0	1.0
THRE	E-POINT FIE	LD (GOALS	2000	, 0-0 (.000)														

ANDREA KUKLOVA - 15

6'0" - GUARD/FORWARD - 150 LBS. - BIRTHDATE: - JULY 16, 1971 - SLOVAKIA

WNBA REGULAR SEASON STATS

				FIE	LD GO	ALS	FREE	THR	ows	RE	Boul	NDS						AVI	ERAGI	ES
SEA	TEAM	G	MIN	FGM	FGA	PCT	FTM	FTA	PCT	OR	DR	TOT	AST	STL	BLK	TO	PTS	RPG	APG	PPG
1998	PHOENIX	29	340	38	95	.400	20	36	.556	19	18	37	31	18	4	40	97	1.3	1.1	3.3
1999	PHOENIX	5	13	0	3	.000	0	0	.000	0	0	0	0	0	0	1	0	0.0	0.0	0.0
	TOTALS	34	353	38	98	.388	20	36	.556	19	18	37	31	18	4	41	97	1.1	0.9	2.9

THREE-POINT FIELD GOALS: 1998, 1-7 (.143); 1999, 0-0 (.000); TOTAL, 1-7 (.143)

WNBA POSTSEASON STATS

				FIE	LD GO	ALS	FREE	OWS	RE	BOUN	NDS						AV	ERAGE	ES	
SEA	TEAM	G	MIN	FGM	FGA	PCT	FTM	FTA	PCT	OR	DR	TOT	AST	STL	BLK	TO	PTS	RPG	APG	PPG
1998	PHOENIX	1	11	1	2	.500	0	0	.000	0	0	0	0	0	1	3	2	0.0	0.0	2.0
	TOTALS	1	11	1	2	.500	0	0	.000	0	0	0	0	0	1	3	2	0.0	0.0	2.0

THREE-POINT FIELD GOALS: 1998, 0-1 (.000)



JENNIFER LACY - 21

6'3" - FORWARD - 175 LBS - BIRTHDATE: MARCH 21, 1983 - PEPPERDINE '05

WNBA REGULAR SEASON STATS

				FIE	LD GO	ALS	FREE	ows	RE	BOU	NDS						AV	ERAGI	ES	
SEA	TEAM	G	MIN	FGM	FGA	PCT	FTM	FTA	PCT	OR	DR	TOT	AST	STL	BLK	TO	PTS	RPG	APG	PPG
2006	PHOENIX	33	504	61	128	.477	40	58	.690	42	60	102	14	12	12	45	162	3.1	0.4	4.9
2007	PHOENIX	20	94	12	29	.414	10	18	.556	10	9	19	2	3	0	10	35	1.0	0.1	1.8
	TOTALS	53	598	73	157	.465	50	76	.658	52	69	121	16	15	12	55	197	2.3	0.3	3.7

WNBA POSTSEASON STATS

				FIE	LD GO	ALS	FREE	ows	RE	BOU	NDS						AV	ERAGI	ES	
SEA	TEAM	G	MIN	FGM	FGA	PCT	FTM	FTA	PCT	OR	DR	TOT	AST	STL	BLK	TO	PTS	RPG	APG	PPG
2007	PHOENIX	1	3	1	2	.500	0	2	.000	0	0	0	0	0	0	0	2	0.0	0.0	2.0
	TOTALS	1	3	1	2	.500	0	2	.000	0	0	0	0	0	0	0	2	0.0	0.0	2.0
THRE	E-POINT FIE	LD (GOALS	: 2006	. (0-4)	.000: 2	2007. ((1-3).	333: T	JATC	. (1-7	.143								

MERLELYNN LANGE-HARRIS - 23

6'6" - CENTER - 250 LBS. - BIRTHDATE: APRIL 28, 1969 - UNLV '92

WNBA REGULAR SEASON STATS

				FIE	LD GO	ALS	FREE THROWS FTM FTA PCT			RE	Bour	NDS						AVI	ERAGE	ES
SEA	TEAM	G	MIN	FGM	FGA	PCT	FTM	FTA	PCT	OR	DR	TOT	AST	STL	BLK	TO	PTS	RPG	APG	PPG
1999	PHOENIX	1	3	0	0	.000	0	0	.000	0	2	2	0	0	0	0	0	2.0	0.0	0.0
	TOTALS	1	3	0	0	.000	0	0	.000	0	2	2	0	0	0	0	0	2.0	0.0	0.0
THRE	E-POINT FIE	LD (GOALS:	: 1999,	0-0 (.000)														

NANCY LIEBERMAN-CLINE - 10

5'10" - GUARD - 150 LBS. - BIRTHDATE: JULY 1, 1958 - OLD DOMINION '80

WNBA REGULAR SEASON STATS

				FIE	LD GO	ALS	FREE	FREE THROWS FTM FTA PCT O			BOU	NDS						AV	ERAGI	ES
SEA	TEAM	G	MIN	FGM	FGA	PCT	FTM	FTA	PCT	OR	DR	TOT	AST	STL	BLK	TO	PTS	RPG	APG	PPG
1997	PHOENIX	25	279	25	77	.325	8	10	.800	6	26	32	40	15	2	39	64	1.3	1.6	2.6
	TOTALS	25	279	25	77	.325	8	10	.800	6	26	32	40	15	2	39	64	1.3	1.6	2.6
THRF	F-POINT FIF	ID (GOALS	: 1997.	6-26	(.231)														

WNBA POSTSEASON STATS

				FIE	LD GO	ALS	FREE	THR	ows	RE	BOUN	NDS						AV	ERAGI	ES
SEA	TEAM	G	MIN	FGM	FGA	PCT	FTM	FTA	PCT	OR	DR	TOT	AST	STL	BLK	TO	PTS	RPG	APG	PPG
1997	PHOENIX	1	1	0	0	.000	0	0	.000	0	0	0	0	0	0	1	0	0.0	0.0	0.0
	TOTALS	1	1	0	0	.000	0	0	.000	0	0	0	0	0	0	1	0	0.0	0.0	0.0
THRE	F-POINT FIE	ID (COALS	1997	0-0 (000)														

·

PAT LUCKEY - 28

6'1" - FORWARD - 173 LBS. - BIRTHDATE: MAY 14, 1975 - HOUSTON '96

				FIE	LD GO	ALS	FREE	FREE THROWS FTM FTA PCT			BOUN	NDS						AVE	ERAGE	ES
SEA	TEAM	G	MIN	FGM	FGA	PCT	FTM	FTA	PCT	OR	DR	TOT	AST	STL	BLK	TO	PTS	RPG	APG	PPG
2001	PHOENIX	1	8	0	1	.000	0	0	.000	0	1	1	1	0	1	0	0	1.0	1.0	0.0
	TOTALS	1	8	0	1	.000	0	0	.000	0	1	1	1	0	1	0	0	1.0	1.0	0.0
THRE	E-POINT FIE	LD (GOALS	: 2001,	0-0 (.000)														



ALL-TIME ROSTER

SHEA MAHONEY - 30

6'2" - FORWARD - 178 LBS. - BIRTHDATE: JULY 3, 1977 - WESTERN KENTUCKY '99

WNBA REGULAR SEASON STATS

				FIE	LD GO	ALS	FREE	ows	RE	BOU	NDS						AV	ERAGI	ES	
SEA	TEAM	G	MIN	FGM	FGA	PCT	FTM	FTA	PCT	OR	DR	TOT	AST	STL	BLK	TO	PTS	RPG	APG	PPG
2000	NEW YOR	K15	158	11	-38	.289	4	8	.500	10	20	30	4	2	1	5	27	2.0	0.3	1.8
2002	PHOENIX	3	13	2	3	.667	1	1	1.00	2	2	4	1	0	0	1	5	1.3	0.3	1.7
2002 PHOENIX 3 13 2 3 .667 1 1 1.00 2 2 4 1 0 0 1 5 1.3 TOTALS 18 171 13 41 .317 5 9 .556 12 22 34 5 2 1 6 32 1.5															1.9	0.3	1.8			
THRE	E-POINT FIE	ELD (GOALS	2000	, 1-5 (.200);	2002, (0.) 1-0	000); T	CLATC	S, 1-6	(.167)								

KELLY MAZZANTE - 33

5'11" - GUARD - 157 LBS - BIRTHDATE: FEBRUARY 2, 1982 - PENN STATE '04

WNBA REGULAR SEASON STATS

		FIELD G	OALS	3-PT F.	G.'S	FREE	THROV	IS	REBO	DUND)S		MI	SCEL	LAN.	IEOU	IS		SCO	RING
YEAR TEAM G	MIN	FG FGA	PCT				FTA PC	OF	DEF	TOT	RPG	AST	APG	PF	DQ	STL	TO I	BLK	PTS	PPG
2004 CHARLOTTE 34	339	31 92	.337	13 52	.250	4	6 .66	9	24	33	1.0	9	0.3	22	0	7	20	2	79	2.3
2005 CHARLOTTE 27	226	21 72	.292	14 46	.304	8	10 .800	14	17	31	1.1	7	0.3	9	0	9	7	0	64	2.4
2006 CHARLOTTE 34	721	105 277	.379	64 167	.383	28	33 .848	3 23	76	99	2.9	64	1.9	37	0	47	48	6	302	8.9
2007 PHOENIX 34	488	64 165	.388	39 114	.342	15	15 1.000) 11	45	56	1.6	38	1.1	28	0	26	20	2	182	5.4
2008 PHOENIX 34	641	68 205	.332	56 169	.331	5	6 .833	15	51	66	1.9	38	1.1	44	0	24	18	2	197	5.8
2009 PHOENIX 31	433	36 99	.364	31 88	.352	3	3 1.000	7	33	40	1.3	17	0.5	42	0	10	10	3	106	3.4
TOTALS 104 3	20/17	725 010	757	217 676	7/11	67	77 967	70	2/16	725	17	177	0.0	102	•	127	127	16	070	лο

WNBA POSTSEASON STATS

				FIE	LD G	OALS	3-	3-PT F.G.'S FI			E THI	ROWS	.	REBC	UND	os		MI	SCE	LLAN	IEOL	IS	SCO	RING
YEAR	TEAM	G	MIN	FG	FGA	PCT	FG	FGA	PCT	FT	FTA	PCT	OFF	DEF	TOT	RPG	AST	APG	PF	DQ	STL	BLK	PTS	PPG
2007	PHOENIX	9	131	19	45	.422	18	42	.429	2	2 1	1.000	7	11	18	2.0	6	0.7	9	0	4	0	58	6.4
2009	PHOENIX	4	14	0	2	.000	0	1	.000	0	0		0	2	2	0.5	0	0.0	0	0	0	0	0	0.0
	TOTALS	13	145	19	47	.404	18	43	.419	2	21	.000	7	13	20	1.5	6	0.5	9	0	4	0	58	4.5

WNBA FINALS STATS

				FIE	LD G	OALS	3-	PT F.	G.'S	FREE	: TH	ROWS	5	REBO	UNI	os		MI	SCE	LLAN	EOL	IS	SCO	RING
YEAR	TEAM	G	MIN	FG	FGA	PCT	FG	FGA	PCT	FT	FTA	PCT	OFF	DEF	TOT	RPG	AST	APG	PF	DQ	STL	BLK	PTS	PPG
2007	PHOENIX	5	72	11	26	.423	11	25	.440	0	0		4	4	8	1.6	3	0.6	7	0	3	0	33	6.6
2009	PHOENIX	2	4	0	0		0	0		0	0		0	0	0	0.0	0	0.0	0	0	0	0	0	0.0
	TOTALS	7	75	11	26	.423	11	25	.440	0	0		4	4	8	1.1	3	0.4	7	0	3	0	33	4.7

NIKKI MCCRAY - 15

5'11" - FORWARD 155 LBS. - BIRTHDATE: DECEMBER 17, 1971 - TENNESSEE '95

				FIE	LD GO	ALS	FREE	FREE THROWS			BOU	NDS						AV	ERAGI	ES
SEA	TEAM	G	MIN	FGM	FGA	PCT	FTM	FTA	PCT	OR	DR	TOT	AST	STL	BLK	TO	PTS	RPG	APG	PPG
2004	PHOENIX	27	371	30	67	.448	4	7	.571	10	19	29	13	7	0	18	69	1.1	0.5	2.6
	TOTALS		27	371	30	67	.448	4-7	.571	10	9	29	13	7	0	18	69	1.1	0.5	2.6
THREE	E-POINT FIE	LD (GOALS:	: 2004	. 5-11	(.455).	TOTAL	S. 5-1	11 (.45	5).										



KELLY MILLER - 2

5'10" - GUARD - 140 LBS - BIRTHDATE: SEPTEMBER 6, 1978 - GEORGIA '01

WNBA REGULAR SEASON STATS

	FIELD GOALS 3-PT F.G.					G.'S	FREE	: TH	ROWS	.	REBO	UND	S		MI	SCEL	LAN	IEOL	IS		SCO	RING		
YEAR	TEAM	G MIN	l FG	FGA	PCT	FG	FGA	PCT	FT	FTA	PCT	OFF	DEF	TOT	RPG	AST	APG	PF	DQ	STL	TO	BLK	PTS	PPG
2001	CHARLOTTE 2	26 225	22	57	.386	7	19	.368	4	5	.800	11	17	28	1.1	14	0.5	14	0	9	9	0	55	2.1
2002	CHARLOTTE 3	52 554	79	177	.446	24	51	.471	29	38	.763	31	37	68	2.1	49	1.5	39	0	22	27	1	211	6.6
2003	CHARLOTTE 3	54 523	68	167	.407	22	52	.423	31	40	.775	20	33	53	1.6	47	1.4	44	0	18	35	2	189	5.6
2004	INDIANA 3	4 109	5 126	326	.387	46	112	.411	50	57	.877	28	80	108	3.2	106	3.1	81	3	37	74	5	348	10.2
2005	INDIANA 3	4 105	7 122	278	.439	37	114	.325	67	79	.848	26	60	86	2.5	81	2.4	81	1	40	53	2	348	10.2
2006	PHOENIX 2	27 814	109	259	.421	30	79	.380	48	62	.774	41	103	144	5.3	94	3.5	74	0	28	73	6	296	11.0
2007	PHOENIX 3	4 104) 115	240	.479	27	70	.386	64	82	.780	47	121	168	4.9	156	4.6	94	1	42	86	5	321	9.4
2008	PHOENIX 3	4 945	107	262	.408	20	52	.385	49	58	.845	50	98	148	4.4	135	4.0	66	0	22	84	4	283	8.3
	TOTALS 2	55 625	5 749	1766	424	213	549	388	342	421	812	254	549	803	3.1	682	27	493	5	218	441	25	2051	8 0

WNBA POSTSEASON STATS

	FIELD GOALS	3-PT F.G.'S FREE THR	OWS REBOUNDS	MISCELLANEOUS	SCORING
YEAR TEAM G MIN	FG FGA PCT	FG FGA PCT FT FTA I	CT OFF DEF TOT RPG	AST APG PF DQ STL TO BLK	PTS PPG
2001 CHARLOTTE 2 8	0 2 .000	0 0 - 0 2 .	0.0 0 0 0 0.0	0 0.0 0 0 0 0 0	0.0
2002 CHARLOTTE 2 13	2 4 .500	1 1 1.000 0 0	- 0 2 2 1.0	0 0.0 3 0 0 1 0	5 2.5
2003 CHARLOTTE 2 23	4 10 .400	0 2 .000 0 0	- 0 1 1 0.5	2 1.0 2 0 0 1 0	8 4.0
2005 CHARLOTTE 4 155	12 39 .308	9 17 .529 7 10 .	700 0 7 7 1.8	10 2.5 13 0 5 5 0	40 10.0
2007 PHOENIX 9 297	35 77 .455	8 26 .308 27 33 .	818 19 29 48 5.3	32 3.6 18 0 12 18 1	105 11.7
TOTALS 19 496	53 132 .402	18 46 .391 34 45 .7	56 19 39 58 3.1	44 2.3 36 0 17 25 1	158 8.3

WNBA FINALS STATS

				FIE	LD G	OALS	3-	PT F.	G.'S	FRE	E TH	ROWS	.	REBC	UND	S		MI	SCE	.LAN	EOU	S		SCO	RING
YEAR	TEAM	G	MIN	FG	FGA	PCT	FG	FGA	PCT	FT	FTA	PCT	OFF	DEF	TOT	RPG	AST	APG	PF	DQ	STL	TO I	BLK	PTS	PPG
2001	CHARLOTTE	1	3	0	2	.000	0	0	_	0	0	_	0	0	0	0.0	0	0.0	0	0	0	0	0	0	0.0
2007	PHOENIX	5	166	18	47	.383	3	16	.188	15	19	.789	12	20	32	6.4	20	4.0	8	0	8	9	1	54	10.8
	TOTALS	6	169	18	49	.367	3	16	.188	15	19	.789	12	20	32	5.3	20	3.3	8	0	8	9	1	54	9.0

ADRIANA MOISES-PINTO - 4

5'6" GUARD 140 LBS. - BIRTHDATE: DECEMBER 16, 1978 - BRAZIL

				FIE	LD GO	ALS	FREE	THRO	ows	RE	BOU	NDS						AVI	ERAGE	ES
SEA	TEAM	G	MIN	FGM	FGA	PCT	FTM	FTA	PCT	OR	DR	TOT	AST	STL	BLK	TO	PTS	RPG	APG	PPG
2001	PHOENIX	7	123	14	36	.389	9	12	.750	4	12	16	17	6	0	16	41	2.3	2.4	5.9
2002	PHOENIX	32	619	63	164	.384	48	60	.800	15	45	60	79	30	3	72	193	1.9	2.5	6.0
	TOTALS	29	642	77-20	0.385	57-72	.792	19-57	76	96	36	3	88	234	1.9	25	6.0			
THREE	E-POINT FIE	LD (GOALS	: 2001,	4-12	(.333);	2002,	19-66	(.288)	. TOT	ALS,	23-78 ((.295)							

ALL-TIME ROSTER

NICOLE OHLDE - 30

6'5" - FORWARD/CENTER - 187 LBS - BIRTHDATE: MARCH 13, 1982 - KANSAS STATE '04

WNBA REGULAR SEASON STATS

								ŀ	KFROON	DS		MIS	CELLAN	FOUS		CORING
YEAR	TEAM	G	GS	MPG	FG%	3 P %	FT%	OFF	DEF	RPG	APG	SPG	BPG	TO	PF	PPG
2004	MINNESOTA	34	34	29.9	.442	.000	.706	2.4	3.3	5.7	1.8	0.47	1.32	2.18	3.03	11.7
2005	MINNESOTA	34	34	30.5	.455	.000	.817	1.9	3.9	5.7	2.3	0.62	0.65	2.47	2.71	11.2
2006	MINNESOTA	34	34	25.6	.453	.000	.664	1.8	3.8	5.6	1.6	0.59	0.74	2.18	2.91	9.6
2007	MINNESOTA	34	34	27.1	.374	_	.845	2.0	4.1	6.1	1.6	0.50	0.59	2.41	3.74	11.5
2008	MINNESOTA	34	34	16.4	.453	_	.785	1.3	2.0	3.3	1.3	0.29	0.65	1.47	2.59	5.8
2009	PHOENIX	21	0	14.8	.535	_	.717	0.9	1.9	2.8	0.3	0.24	0.95	1.38	2.62	5.2
2010	PHOTUL.	32	9	16.4	.443	_	.689	0.7	1.9	2.6	8.0	0.34	0.53	1.28	2.09	4.8
	TOTALS	223	179	23.5	.437	.000	.755	1.6	3.0	4.7	1.5	0.45	0.77	1.95	2.83	8.8

WNBA POSTSEASON STATS

								F	REBOUNI	DS		MIS	CELLAN	EOUS		SCORING
YEAR	TEAM	G	GS	MPG	FG%	3 P %	FT%	OFF	DEF	RPG	APG	SPG	BPG	TO	PF	PPG
2004	MINNESOTA	2	2	37.0	.478	_	.600	2.0	3.0	5.0	4.5	0.50	0.00	3.00	2.50	14.0
2009	PHOENIX	11	0	13.6	.636	_	.200	0.8	1.9	2.7	0.4	0.36	0.27	0.91	1.91	2.6
	TOTALS	13	2	17 2	556	_	467	10	21	3.1	10	0.38	0.23	123	2 00	44

WNBA FINALS STATS

							F	REBOUN	DS		MIS	CELLAN	IEOUS		SCORING
YEAR TEAM	G	GS	MPG	FG%	3 P %	FT%	OFF	DEF	RPG	APG	SPG	BPG	TO	PF	PPG
2009 PHOENIX	5	0	11.4	.556	_	.500	0.0	1.4	1.4	0.0	0.00	0.20	0.40	1.60	2.2
TOTALS	5	0	11.4	.556	-	.500	0.0	1.4	1.4	0.0	0.00	0.20	0.40	1.60	2.2

YUKO OGA - 1

5'7" - GUARD - 135 LBS. - BIRTHDATE: OCTOBER 17, 1982 - JAPAN

WNBA REGULAR SEASON STATS

		FIE	LD G	OALS	3-	·PT F.	G.'S	FRE	TH	ROWS	5	REBO	UND	os		MI	SCE	LLAN	EOU	IS		SCOI	RING
YEAR TEAM	G MIN	FG	FGA	PCT	FG	FGA	PCT	FT	FTA	PCT	OFF	DEF	TOT	RPG	AST	APG	PF	DQ	STL	TO I	BLK	PTS	PPG
2008 PHOENIX 2	180	20	57	.351	0	10	.000	16	17	.941	5	12	17	0.7	14	0.6	13	1	7	22	0	56	2.4
TOTALS 2	3 180	20	57	.351	0	10	.000	16	17	.941	5	12	17	0.7	14	0.6	13	1	7	22	0	56	2.4

MICHAELA PAVLICKOVA- 45

6'3" - FORWARD - 175 LBS. - BIRTHDATE: NOVEMBER 27, 1977 - DENVER '01

				FIE	LD GO	ALS	FREE	THR	ows	RE	BOU	NDS						AV	ERAG	ES
SEA	TEAM	G	MIN	FGM	FGA	PCT	FTM	FTA	PCT	OR	DR	TOT	AST	STL	BLK	TO	PTS	RPG	APG	PPG
2003	PHOENIX	8	29	3	7	.429	0	0	.000	1	3	4	1	1	0	2	6	0.5	0.1	8.0
	TOTALS	8	29	3	7	.429	0	0	.000	1	3	4	1	1	0	2	6	0.5	0.1	8.0
THRE	E-POINT FIE	LD (GOALS	: 2003	, 0-0 ((.000)														



BRIDGET PETTIS - 32

5'9" - GUARD - 150 - JANUARY 1, 1979 - FLORIDA '93

WNBA REGULAR SEASON STATS

DEPOLINDS DED CAME

								KFROO	MD2 LEI	GAIVIE							
YEAR	TEAM	G	GS	MPG	FG%	3 P %	FT%	OFF	DEF	RPG	APG	SPG	BPG	TO	PF	PPG	
1997	PHOENIX	28	28	30.1	.333	.306	.898	1.3	2.5	3.8	2.8	1.75	0.43	2.93	2.04	12.6	
1998	PHOENIX	30	28	28.3	.377	.285	.865	1.1	2.3	3.4	2.1	0.97	0.30	2.07	2.50	11.3	
1999	PHOENIX	32	8	16.9	.304	.224	.617	0.9	0.9	1.8	1.4	0.81	0.06	0.94	1.78	5.7	
2000	PHOENIX	32	6	18.2	.357	.267	.803	0.6	1.3	1.9	1.4	0.97	0.13	1.22	1.94	5.9	
2001	PHOENIX	32	1	15.5	.333	.317	.821	0.9	0.9	1.9	1.6	0.88	0.13	1.19	1.47	5.4	
2002	INDIANA	32	0	11.7	.355	.209	.718	0.5	0.7	1.2	0.5	0.25	0.00	0.75	0.69	3.5	
2003	INDIANA	31	0	4.8	.288	.222	.765	0.2	0.5	0.6	0.3	0.13	0.03	0.26	0.55	1.6	
2006	PHOENIX	11	0	6.2	.263	.125	.500	0.4	0.4	8.0	0.9	0.27	0.00	0.18	1.00	1.3	
	TOTALS	228	71	17.1	.340	.270	.809	0.8	1.2	2.0	1.4	0.78	0.14	1.25	1.53	6.2	

PLENETTE PIERSON - 54

6'2" - GUARD 170 LBS. - BIRTHDATE: AUGUST 31, 1981 - TEXAS TECH '03

				FIE	LD GO	ALS	FREE	THR	OWS	RE	BOU	NDS						AVI	ERAGI	S
SEA	TEAM	G	MIN	FGM	FGA	PCT	FTM	FTA	PCT	OR	DR	TOT	AST	STL	BLK	TO	PTS	RPG	APG	PPG
2003	PHOENIX	33	602	67	177	.379	64	101	.634	37	43	80	22	19	13	42	198	2.4	0.7	6.0
2004	PHOENIX	31	803	112	253	.443	66	109	.606	46	85	131	26	26	17	49	290	4.2	8.0	9.4
2005	PHOENIX	12	318	36	105	.343	20	29	.690	19	40	59	13	10	13	32	92	4.9	1.1	7.7
2005	DETROIT	23	444	55	126	.437	67	96	.698	27	35	62	21	14	6	42	178	2.7	0.9	7.7
	TOTALS	99	2167	270	661	.408	217	335	.648	129	203	332	82	69	49	165	758	3.4	8.0	7.7
THRF	F-POINT FIF	ID (GOALS:	2003	0-2 ((000)	2004 ()-3 ((000) · 2	005 1	1-2 (500) T	OTALS	1-7	(143)					



CAPPIE PONDEXTER - 23

5'8" - GUARD - 161 LBS - BIRTHDATE: JANUARY 7, 1983 - RUTGERS '06

WNBA REGULAR SEASON STATS

	FIELD GOALS	3-PT F.G.'S	FREE THROWS REB	BOUNDS	MISCELLANEOUS	SCORING
YEAR TEAM G MIN	FG FGA PCT	FG FGA PCT	FT FTA PCT OFF DE	F TOT RPG AS	ST APG PF DQ STL TO BLK	PTS PPG
2006 PHOENIX 32 1067	219 495 .442	47 126 .373	139 163 .853 37 70) 107 3.3 98	8 3.1 84 3 37 45 4	624 19.5
2007 PHOENIX 31 966	193 448 .431	36 108 .333	110 135 .815 15 97	7 112 3.6 12	23 4.0 59 0 29 69 8	532 17.2
2008 PHOENIX 32 1002	234 567 .413	41 131 .313	170 201 .846 26 93	3 119 3.7 13	55 4.2 82 1 38 93 5	679 21.2
2009 PHOENIX 34 1075	236 513 .460	43 120 .358	133 151 .881 32 112	2 144 4.2 17	71 5.0 99 0 31 86 12	648 19.1
TOTALS 129 4110	8822023.436	167 485 .344	552650.849 110 37	2 482 3.7 52	27 4.1 324 4 135 293 29	248319.2

WNBA POSTSEASON STATS

		FIELD GOALS	3-PT F.G.'S	FREE THROWS REE	BOUNDS	MISCELLANEOUS	SCORING
YEAR TEAM G	MIN	FG FGA PCT	FG FGA PCT	FT FTA PCT OFF DE	F TOT RPG	AST APG PF DQ STL BLK	PTS PPG
2007 PHOENIX 9	300	74 160 .463	12 38 .316	55 63 .873 11 32	2 43 4.8	52 5.8 14 0 11 1	215 23.9
2009 PHOENIX 11	340	76 164 .463	9 36 .250	39 44 .886 11 29	9 40 3.6	39 3.5 26 0 13 0	200 18.2
TOTALS 20	640	150 324 .463	21 74 .284	94 107.879 22 61	1 83 4.2	91 4.6 40 0 24 1	415 20.8

WNBA FINALS STATS

				FIE	LD G	DALS	3-	PT F.	G.'S	FRE	E TH	ROWS	.	REBC	UNE	S		MI	SCE	LLAN	EOU	JS	SCORING
YEAR	TEAM	G	MIN	FG	FGA	PCT	FG	FGA	PCT	FT	FTA	PCT	OFF	DEF	TOT	RPG	AST	APG	PF	DQ	STL	BLK	PTS PPG
2007	PHOENIX	5	168	40	94	.426	5	22	.227	25	30	.833	6	10	16	3.2	28	5.6	9	0	6	0	110 22.0
2009	PHOENIX	5	167	42	87	.483	5	17	.294	15	17	.882	9	12	21	4.2	24	4.8	12	0	6	0	104 20.8
	TOTALS	10	335	82	181	.453	10	39	.256	40	47	.851	15	22	37	3.7	52	5.2	21	0	12	0	214 21.4

WNBA ALL-STAR STATS

				FIE	LD G	OALS	3-	PT F.	G.'S	FREE	THI	ROWS		REBO	UNE	os		MI	SCE	LLAN	IEOL	IS	SCO	RING
YEAR	TEAM	G	MIN	FG	FGA	PCT	FG	FGA	PCT	FT	FTA	PCT	0FF	DEF	TOT	RPG	AST	APG	PF	DQ	STL	BLK	PTS	PPG
2006	PHOENIX	1	16	2	8	.250	0	2	.000	0	0		1	1	2	2.0	4	4.0	1	0	1	0	4	4.0
2007	PHOENIX	1	16	5	12	.417	2	6	.333	0	0		0	1	1	1.0	2	2.0	1	0	2	1	12	12.0
2009	PHOENIX	1	18	3	10	.300	3	6	.500	0	0		3	6	9	9.0	6	6.0	2	0	1	0	9	9.0
	TOTALS	3	50	10	30	.333	5	14	.357	0	0		4	8	12	4.0	12	4.0	4	0	4	1	25	8.3

LATOYA PRINGLE

6'3" - FORWARD/CENTER - 162 LBS - BIRTHDATE: SEPTEMBER 11, 1986 - NORTH CAROLINA '08

WNBA REGULAR SEASON STATS

				FIE	LD G	UALS	3-	PI I.	G. S	FKE	E IH	KOWS	•	KFRC	צעאטנ			IVII	2CF	LAN.	FOU	2		SCO	KING
YI	EAR TEAM	G	MIN	FG	FGA	PCT	FG	FGA	PCT	FT	FTA	PCT	OFF	DEF	TOT R	PG	AST	APG	PF	DQ	STL	TO	BLK	PTS	PPG
20	008 PHOENIX	29	377	43	96	.448	0	0	_	42	51	.824	52	50	102 3	.5	9	0.3	71	0	10	27	44	128	4.4
	TOTALS	29	377	43	96	.448	0	0	_	42	51	.824	52	50	102 3	.5	9	0.3	71	0	10	27	44	128	4.4

ALLIE QUIGLEY - 14

5'10" - GUARD - 147 LBS. - BIRTHDATE: JUNE 20, 1986 - DEPAUL '08

			FIE	LD G	OALS	3-	S-PT F.G.'S FF S FGA PCT F			E TH	ROWS	.	REBO	UND	S		MI	SCE	LLAN	EOU	IS		SCO	RING
YEAR TEAM	G	MIN	FG	FGA	PCT	FG	FGA	PCT	FT	FTA	PCT	OFF	DEF	TOT	RPG	AST	APG	PF	DQ	STL	TO	BLK	PTS	PPG
2008 PHOENIX	14	100	13	39	.333	2	11	.182	1	2	.500	6	5	11	0.8	4	0.3	9	0	6	6	1	29	2.1
2009 PHOENIX	6	32	3	8	.375	2	4	.500	2	2	1.000	1	4	5	8.0	1	0.2	6	0	0	5	0	10	1.7
TOTALS	20	132	16	47	.340	4	15	.267	3	4	.750	7	9	16	0.8	5	0.3	15	0	6	11	1	39	2.0



ALL-TIME ROSTERFELICIA RAGLAND - 34

5'7" GUARD 133 LBS. - BIRTHDATE: FEBRUARY 3, 1980 - OREGON STATE '02

WNBA REGULAR SEASON STATS

				FIE	LD GO	ALS	FREE	THR	OWS	RE	BOU	NDS						AV	ERAGI	ES
SEA	TEAM	G	MIN	FGM	FGA	PCT	FTM	FTA	PCT	OR	DR	TOT	AST	STL	BLK	TO	PTS	RPG	APG	PPG
2002	SEATTLE	31	432	48	125	.384	23	28	.821	27	21	48	23	27	1	29	141	1.5	0.7	4.5
2003	PHOENIX	3	39	1	12	083	2	2	1.00	0	2	2	2	2	1	3	5	0.7	0.7	1.7
	TOTALS	34	471	49	137	.358	25	30	.833	27	23	50	25	29	2	32	146	1.5	0.7	4.3
THRE	F-POINT FIF	ID (GOALS	. 2002	22-5	5 (400). 200	3 1-5	(200)	TOT	ALS 2	73-60 (383)							

KRISTEN RASMUSSEN - 52

6'2" - FORWARD - 172 - NOVEMBER 1, 1978 - MICHIGAN STATE '00

WNBA REGULAR SEASON STATS

		REBOUNDS PER GAME														
YEAR	TEAM	G	GS	MPG	FG%	3 P %	FT%	OFF	DEF	RPG	APG	SPG	BPG	TO	PF	PPG
2000	UTAH-MIA	26	7	17.8	.350	.286	.844	1.7	2.0	3.8	1.1	0.96	0.54	1.15	1.88	4.8
2001	MIAMI	28	3	14.9	.360	.250	.750	1.2	2.0	3.1	0.6	0.39	0.50	1.11	1.71	2.7
2002	MIAMI	31	5	21.7	.552	.429	.848	1.3	2.5	3.8	1.3	0.58	0.52	1.19	2.03	5.5
2003	INDIANA	33	25	24.7	.470	.467	.795	1.3	2.2	3.5	1.9	0.73	0.45	1.45	1.97	6.8
2004	INDIANA	33	4	21.0	.415	.370	.789	1.2	2.2	3.4	1.4	0.64	0.42	1.06	1.55	4.6
2005	HOU-CHAR	27	19	20.4	.480	.389	.733	1.0	2.0	3.0	0.9	0.52	0.59	0.74	2.37	4.7
2006	PHOENIX	34	32	26.7	.512	.429	.600	2.1	4.0	6.1	2.1	0.82	0.79	0.97	2.88	4.3
	TOTALS	212	95	21.3	.455	.391	.791	1.4	2.4	3.9	1.4	0.67	0.55	1.10	2.07	4.8

BRANDY REED - 23

6'1" - FORWARD 160 LBS. - BIRTHDATE: FEBRUARY 17, 1977 - SOUTHERN MISSISSIPPI '96

WNBA REGULAR SEASON STATS

				FIE	LD GO	ALS	FREE	THR	ows	RE	BOUN	IDS						AV	ERAG	ES
SEA	TEAM	G	MIN	FGM	FGA	PCT	FTM	FTA	PCT	OR	DR	TOT	AST	STL	BLK	TO	PTS	RPG	APG	PPG
1998	PHOENIX	24	254	50	95	.526	22	31	.710	36	42	78	20	18	7	33	124	3.3	8.0	5.2
1999	MINNESOTA	25	757	168	366	.459	53	70	.757	55	96	151	64	29	17	63	402	6.0	2.6	16.1
2000	PHOENIX	32	1,090	231	456	.507	128	142	.901	59	128	187	86	66	21	90	608	5.8	2.7	19.0
2001	PHOENIX	1	13	1	8	.125	1	1	1.00	0	3	3	0	0	0	0	3	3.0	0.0	3.0
2002	PHOENIX	5	85	15	41	.366	8	11	.727	1	3	4	4	2	3	8	38	0.8	8.0	7.6
	TOTALS	87	2199	465	966	.481	212	255	.831	151	272	423	174	115	48	194	1175	4.9	2.0	13.5

THREE-POINT FIELD GOALS: 1998, 2-8 (.250); 1999, 13-38 (.342); 2000, 18-43 (.419); 2001, 0-0 (.000); 2002, 0-5 (.000); TOTALS, 33-94 (.351)

WNBA POSTSEASON STATS

				FIE	LD GO)ALS	FREE	FREE THROWS		RE	BOU	NDS						AVI	eragi	ES
SEA	TEAM	G	MIN	FGM	FGA	PCT	FTM	FTA	PCT	OR	DR	TOT	AST	STL	BLK	TO	PTS	RPG	APG	PPG
1998	PHOENIX	6	62	9	25	.360	2	2	1.00	7	10	17	5	2	1	6	20	2.8	1.0	3.3
2000	PHOENIX	2	73	12	22	.545	3	4	.750	2	5	7	8	0	1	5	28	3.5	4.0	14.0
	TOTALS	8	135	21	47	447	5	6	833	9	15	24	13	2	2	11	48	3.0	16	6.0

THREE-POINT FIELD GOALS: 1998, 0-1 (.000); 2000, 1-4 (.250); TOTALS, 1-5 (.200)

WNBA ALL-STAR STATS

				FIE	LD GC	OALS	FREE	FREE THROWS			BOU	NDS						AVI	ERAGE	ES
SEA	TEAM	G	MIN	FGM	FGA	PCT	FTM	FTA	PCT	OR	DR	TOT	AST	STL	BLK	TO	PTS	RPG	APG	PPG
2000	WEST	1	14	1	11	.091	1	2	.500	0	4	4	0	2	0	3	3	4.0	0.0	3.0
	TOTALS	1	14	1	11	.091	1	2	.500	0	4	4	0	2	0	3	3	4.0	0.0	3.0

THREE-POINT FIELD GOALS: 2000, 0-2 (.000)



TRACY REID - 00

5'11" - FORWARD 150 LBS. - BIRTHDATE: NOVEMBER 1, 1976 - NORTH CAROLINA '98

WNBA REGULAR SEASON STATS

				FIE	LD GO	ALS	FREE	THR	ows	RE	BOUN	IDS						AV	ERAGI	ES
SEA	TEAM	G	MIN	FGM	FGA	PCT	FTM	FTA	PCT	OR	DR	TOT	AST	STL	BLK	TO	PTS	RPG	APG	PPG
1998	CHARLOTTE	30	966	151	310	.487	111	181	.613	60	97	157	46	40	12	71	413	5.2	1.5	13.8
1999	CHARLOTTE	10	154	21	49	.429	6	14	.429	7	16	23	9	1	2	17	48	2.3	0.9	4.8
2000	CHARLOTTE	29	620	86	180	.478	39	72	.542	45	55	100	29	14	9	51	211	6.8	1.0	7.3
2001	MIAMI	21	278	32	63	.508	16	26	.615	10	27	37	13	15	5	25	80	1.8	0.6	3.8
2002	PHOENIX	24	421	48	117	.410	17	28	.607	33	44	77	14	22	2	36	113	3.2	0.6	4.7
	TOTALS	114	2439	338	719	.470	189	321	.589	155	239	394	111	92	30	200	865	3.5	1.0	7.6
THRE	E-POINT FIE	ELD (GOALS:	1998,	0-2 (.000);	1999, 0	0.) 1-(00); 20	000, 0	-2 (.0	000); 2	001, 0-	00.)	00); 20	002, 0	-1 (.00	0)		
TOTA	15 0-6 (000))																		

WNBA POSTSEASON STATS

				FIE	LD GO	ALS	FREE	ows	RE	BOU	NDS						AV	ERAGI	ES	
SEA	TEAM	G	MIN	FGM	FGA	PCT	FTM	FTA	PCT	OR	DR	TOT	AST	STL	BLK	TO	PTS	RPG	APG	PPG
1998	CHARLOTTE	2	74	14	25	.560	4	11	.364	5	5	10	0	2	1	5	32	5.0	0.0	16.0
1999	CHARLOTTE	3	7	1	2	.500	0	0	.000	1	0	1	0	1	0	1	2	0.3	0.0	0.2
	TOTALS	5	81	15	27	.556	4	11	.364	6	5	11	0	3	1	6	34	2.2	0.0	6.8
THRF	F-POINT FIF	ID (GOALS	: 1998.	0-0 (.000):	1999. (0.) (.0	00): T0	NATC	5. 0-0	(.000)								

ASHLEY ROBINSON-43

6'4" - CENTER 180 LBS. - BIRTHDATE: AUGUST 12, 1980 - TENNESSEE '04

WNBA REGULAR SEASON STATS

					FIE	LD GO	ALS	FREE	THR	ows	RE	Bour	NDS						AVI	ERAGE	:S
SE	Α	TEAM	G	MIN	FGM	FGA	PCT	FTM	FTA	PCT	OR	DR	TOT	AST	STL	BLK	TO	PTS	RPG	APG	PPG
20	04	PHOENIX	19	130	7	14	.500	3	7	.429	4	9	13	2	8	10	4	17	0.7	0.1	0.9
20	05	PHOENIX	34	659	42	129	.326	19	38	.500	48	70	118	31	20	20	38	108	3.5	0.9	3.0
		TOTALS	53	789	49-14	3.343	22-45	.489	52-79	131	33	28	30	42	125	2.1	0.5	2.0			
TH	IRFF	-POINT FIF	ID (GOALS	: 2004	. 0-1 (.000): 3	2005. ()-1 (.0	000). T	OTAL:	0-2 ((000.)								

RANKICA SARENAC - 11

6'5" - CENTER - 222 LBS. - BIRTHDATE: JUNE 27, 1974 - BOSNIA

				FIE	LD GC	DALS	FREE	: THR	ows	RE	BOU	NDS						AV	eragi	ES
SEA	TEAM	G	MIN	FGM	FGA	PCT	FTM	FTA	PCT	OR	DR	TOT	AST	STL	BLK	TO	PTS	RPG	APG	PPG
2000	PHOENIX	20	142	23	44	.523	17	27	.630	11	19	30	8	0	1	17	64	1.5	0.4	3.2
	TOTALS	20	142	23	44	.523	17	27	.630	11	19	30	8	0	1	17	64	1.5	0.4	3.2
THRE	E-POINT FIE	LD (GOALS	: 2000	, 1-1 (1.00)														



JAYNETTA SAUNDERS - 21

5'11" - GUARD - 145 LBS. - BIRTHDATE: AUGUST 21, 1979 - TEXAS A&M '01

WNBA REGULAR SEASON STATS

				FIE	LD GO	ALS	FREE	THR	ows	RE	BOUN	NDS						AV	ERAGI	ES
SEA	TEAM	G	MIN	FGM	FGA	PCT	FTM	FTA	PCT	OR	DR	TOT	AST	STL	BLK	TO	PTS	RPG	APG	PPG
2001	PHOENIX	28	253	25	77	.325	17	25	.680	13	27	40	7	10	8	14	68	1.4	0.3	2.4
2002	PHOENIX	27	302	39	103	.379	21	32	.379	10	28	38	23	9	4	20	99	1.4	0.9	3.7
	TOTALS	55	555	64	180	.356	38	57	.667	23	55	78	30	19	12	34	167	1.4	0.5	3.0
THRE	E-POINT FIE	LD (GOALS	: 2001,	1-3 (.333); 2	2002, 0	-4 (.0	00). TO	OTALS	, 1-7	(.143)								

KELLY SCHUMACHER - 11

6'5" - CENTER - 183 LBS. - BIRTHDATE: OCTOBER 14, 1977 - CONNECTICUT '01

WNBA REGULAR SEASON STATS

				FIE	LD GO	ALS	FREE	E THR	ows	RE	BOUN	NDS						AV	ERAG	ES
SEA	TEAM	G	MIN	FGM	FGA	PCT	FTM	FTA	PCT	OR	DR	TOT	AST	STL	BLK	TO	PTS	RPG	APG	PPG
2001	INDIANA	28	380	46	93	.495	17	20	.850	23	47	70	10	5	29	21	112	2.5	0.4	4.0
2002	INDIANA	31	352	45	89	.506	18	26	.692	18	41	59	13	7	23	21	108	1.9	0.4	3.5
2003	INDIANA	34	480	81	169	.479	23	27	.852	40	59	99	20	7	24	32	189	2.9	0.6	5.6
2004	INDIANA	32	601	92	196	.469	35	45	.778	36	68	104	25	10	31	52	224	3.3	8.0	7.0
2005	INDIANA	34	516	58	138	.420	17	21	.810	26	42	68	14	10	24	33	135	2.0	0.4	4.0
2006	NEW YORK	21	539	58	141	.411	45	63	.714	38	78	116	23	3	25	35	163	5.5	1.1	7.8
2007	PHOENIX	34	543	57	125	.456	34	46	.739	29	118	147	12	17	25	34	151	4.3	0.4	4.4
	TOTALS	214	3,410	437	951	.460	189	248	.762	210	453	663	117	59	181	228	1.082	3.1	0.5	5.0

WNBA POSTSEASON STATS

				FIE	LD GO	ALS	FREE THROWS FTM FTA PCT		RE	BOU	NDS						AV	ERAG	ES	
SEA	TEAM	G	MIN	FGM	FGA	PCT	FTM	FTA	PCT	OR	DR	TOT	AST	STL	BLK	TO	PTS	RPG	APG	PPG
2002	INDIANA	3	52	13	20	.650	4	8	.500	6	3	9	3	0	2	2	32	3.0	1.0	10.7
2005	INDIANA	4	42	9	19	.474	2	2	1.000	7	1	8	2	2	4	0	20	2.0	0.5	5.0
2007	PHOENIX	9	118	5	31	.161	1	2	.500	15	14	29	3	4	8	5	11	3.2	.3	1.2
	TOTALS	16	212	27	70	.386	7	12	.583	28	18	46	8	6	14	7	63	2.9	.5	3.0
2007		16	212	27	70	.386	7	12	.583	28	18	46	8	6	14	7	63	2.9	.5	

THREE-POINT FIELD GOALS: 2001, (3-5) .666; 2002, (0-1) .000; 2003, (4-9) .444; 2004, (5-13) .385; 2005, (2-11) .182; 2006, (2-8) .250; 2007, (3-7) .429; TOTAL, (19-54) .352



OLYMPIA SCOTT

6'2" - FORWARD/CENTER - 175 LBS - BIRTHDATE: AUGUST 5, 1976 - STANFORD '98

WNBA REGULAR SEASON STATS

				FIE	LD G	DALS	3-	PT F.	G.'S	FREE	THI	ROWS	•	REBO	UND	IS		MI	SCEL	Lan	NEOU	IS		SCOF	RING
YEAR	TEAM	G	MIN	FG	FGA	PCT	FG	FGA	PCT	FT	FTA	PCT	OFF	DEF	TOT	RPG	AST	APG	PF	DQ	STL	TO I	BLK	PTS	PPG
1998	UTAH	29	466	58	135	.430	1	5	.200	37	65	.569	37	48	85	2.9	22	0.8	78	2	24	49	10	154	5.3
1999	UTAH-DE	T. 12	88	9	28	.321	0	0	_	7	12	.583	8	12	20	1.7	5	0.4	21	0	1	8	3	25	2.1
2000	DETROIT	28	369	37	89	.416	0	2	.000	26	40	.650	28	52	80	2.9	28	1.0	83	2	12	45	10	100	3.6
2001	INDIANA	32	775	99	217	.456	0	2	.000	82	111	.739	52	109	161	5.0	40	1.3	108	1	22	72	12	280	8.8
2002	INDIANA	31	975	113	232	.487	0	4	.000	66	82	.805	80	131	211	6.8	52	1.7	127	2	38	69	13	292	9.4
2004	CHARLOTT	E 34	398	27	67	.403	0	1	.000	19	32	.594	28	37	65	1.9	10	0.3	78	0	9	36	13	73	2.1
2005	SACRAMENT	018	170	14	39	.359	0	0	_	10	20	.500	17	16	33	1.8	5	0.3	27	0	4	22	2	38	2.1
2006	INDIANA	21	155	23	53	.434	0	1	.000	4	8	.500	8	25	33	1.6	7	0.3	29	0	7	15	2	50	2.4
2007	PHOENIX	8	32	1	7	.143	0	0	_	6	8	.750	2	2	4	0.5	2	0.3	6	0	3	3	1	8	1.0
2008	PHOENIX	6	69	8	22	.364	0	0	_	0	0	_	2	17	19	3.2	3	0.5	23	1	1	6	6	16	2.7
	TOTALS	219	3496	389	889	.438	1	15	.067	257	378	.680	262	449	711	3.2	174	8.0	580	8	121	325	72	1036	4.7

WNBA POSTSEASON STATS

				FIE	LD G	OALS	3-	PT F	.G.'S	FRE	E TH	IROWS	,	REBO	DUNE)5		MI	SCEI	.LAN	IEOL	IS		SCO	RING
YEAR	TEAM	G	MIN	FG	FGA	PCT	FG	FGA	PCT	FT	FT/	A PCT	OFF	DEF	TOT	RPG	AST	APG	PF	DQ	STL	TO	BLK	PTS	PPG
2002	INDIANA	3	99	8	16	.500	0	0	_	5	5	1.000	7	17	24	8.0	5	1.7	11	0	1	14	1	21	7.0
2005	SACRAMENTO	7	38	4	8	.500	0	0	_	1	2	.500	2	5	7	1.0	5	0.7	8	0	0	3	1	9	1.3
2006	INDIANA	2	26	5	9	.556	0	1	.000	0	0	_	3	2	5	2.5	0	0.0	5	0	1	3	0	10	5.0
2007	PHOENIX	1	2	0	1	.000	0	0	_	0	0	_	0	0	0	0.0	0	0.0	0	0	0	0	0	0	0.0
	TOTALS	17	166	17	7.1	EOO	•	1	000	6	7	057	12	24	76	20	10	0	2/	^	2	20	2	40	7 1

WNBA FINALS STATS

				FIE	LD G	DALS	3-	PT F.	G.'S	FRE	E TH	ROWS	;	REBO	UNE	S		MI	SCE	LLAN	EOU	IS		SCO	RING
YEAR	TEAM	G	MIN	FG	FGA	PCT	FG	FGA	PCT	FT	FTA	PCT	OFF	DEF	TOT	RPG	AST	APG	PF	DQ	STL	TO	BLK	PTS	PPG
2005	SACRAMENTO	3 (7	2	4	.500	0	0	_	0	0	_	1	1	2	0.7	0	0.0	0	0	0	0	0	4	1.3
2007	PHOENIX	1	2	0	1	.000	0	0	_	0	0	_	0	0	0	0.0	0	0.0	0	0	0	0	0	0	0.0
	TOTALS	4	9	2	5	.400	0	0	-	0	0	-	1	1	2	0.5	0	0.0	0	0	0	0	0	4	1.0

CHARMIN SMITH - 2

5'10" - GUARD - 145 LBS. - BIRTHDATE: MAY 2, 1975 - STANFORD '97

			FIE	LD GO	ALS	FRE	: THR	ows	RE	Bour	IDS						AVI	ERAGE	S
SEA TEAM	G	MIN	FGM	FGA	PCT	FTM	FTA	PCT	OR	DR	TOT	AST	STL	BLK	TO	PTS	RPG	APG	PPG
1999 MINNESOTA	13	56	1	9	.111	8	10	.800	2	7	9	2	1	0	5	10	0.7	0.2	8.0
2000 SEATTLE	32	516	16	56	.286	10	18	.556	14	33	47	53	16	3	32	52	1.5	1.7	1.6
2001 SEATTLE	32	589	17	63	.270	13	21	.619	18	37	55	39	17	1	26	58	1.7	1.2	1.8
2003 PHOENIX	4	17	0	2	.000	0	0	.000	1	3	4	1	0	0	0	0	1.0	0.3	0.0
TOTALS	81	1,178	34	130	.262	31	49	.633	35	80	115	95	34	4	63	120	1.4	1.2	1.5
THREE-POINT FIE	LD (GOALS:	1999,	0-4 (.000);	2000,	10-32	(.313);	2001,	11-3	3 (.289); 200	3, 0-2	(.000). TO	TALS, 2	1-76 (276)	



TANGELA SMITH - 50

6'3" - FORWARD/CENTER - 158 LBS - BIRTHDATE: APRIL 1, 1977 - IOWA '98

WNBA REG	ULAR	SEASON	STATS
----------	------	--------	-------

								F	REBOUNI	DS		MIS	CELLAN	EOUS		SCORING
YEAR	TEAM	G	GS	MPG	FG%	3 P %	FT%	OFF	DEF	RPG	APG	SPG	BPG	TO	PF	PPG
1998	SACRAMENTO	28	10	25.3	.405	.357	.741	1.6	3.0	4.6	1.1	0.61	1.64	1.64	2.79	9.7
1999	SACRAMENTO	31	3	20.4	.443	.500	.653	1.5	2.4	3.8	0.5	0.84	1.23	1.23	2.32	8.3
2000	SACRAMENTO	32	32	28.9	.474	_	.783	1.9	3.7	5.6	1.3	0.94	2.00	1.88	3.34	12.1
2001	SACRAMENTO	32	32	28.5	.420	.000	.729	1.5	4.1	5.6	1.3	1.06	1.72	2.06	3.31	11.2
2002	SACRAMENTO	32	32	33.2	.423	.357	.851	1.8	4.1	5.9	1.3	0.84	1.44	1.84	3.94	14.7
2003	SACRAMENTO	34	34	29.0	.440	.265	.707	1.8	3.7	5.5	1.5	1.26	0.94	1.65	3.03	12.6
2004	SACRAMENTO	34	33	26.7	.411	.172	.804	1.4	2.7	4.1	1.5	1.12	0.74	1.56	2.53	11.2
2005	CHARLOTTE	31	31	34.3	.417	.000	.798	1.5	3.8	5.2	1.3	1.65	1.03	2.71	3.39	13.6
2006	CHARLOTTE	34	34	28.6	.421	.365	.744	1.4	3.9	5.3	1.5	1.21	0.85	2.06	2.94	13.1
2007	PHOENIX	34	34	31.5	.414	.328	.788	1.6	4.9	6.5	1.3	1.18	1.65	1.65	2.97	12.6
2008	PHOENIX	25	25	28.9	.417	.348	.867	2.0	5.0	7.0	1.1	1.12	1.16	1.64	3.92	11.1
2009	PHOENIX	34	34	27.1	.451	.452	.870	1.0	4.4	5.4	8.0	1.00	1.68	1.09	3.15	9.9
2010	PHOENIX	34	34	29.2	.395	.347	.750	1.0	4.2	5.2	0.9	0.68	0.85	1.09	3.41	9.2
	TOTALS	415	368	28.6	.426	.345	.772	1.5	3.8	5.3	1.2	1.04	1.30	1.69	3.14	11.5

WNBA POSTSEASON STATS

								R	EBOUN	DS		MIS	CELLAN	EOUS	9	CORING
YEAR	TEAM	G	GS	MPG	FG%	3 P %	FT%	OFF	DEF	RPG	APG	SPG	BPG	TO	PF	PPG
1999	SACRAMENTO	1	1	38.0	.375	_	.333	1.0	1.0	2.0	0.0	3.00	1.00	1.00	4.00	14.0
2000	SACRAMENTO	2	2	29.5	.409	_	.750	0.0	4.0	4.0	0.5	1.00	0.50	1.00	2.50	10.5
2001	SACRAMENTO	5	5	32.8	.383	_	.818	1.6	3.2	4.8	1.6	1.00	1.00	0.80	3.20	11.0
2003	SACRAMENTO	6	6	29.3	.397	.333	.700	1.5	6.2	7.7	1.8	0.83	0.50	1.83	2.83	12.8
2004	SACRAMENTO	6	6	30.8	.442	.222	.773	1.8	3.3	5.2	1.3	1.50	2.00	1.83	2.83	15.8
2007	PHOENIX	9	9	31.8	.407	.484	.800	1.8	6.0	7.8	1.7	1.00	1.78	1.44	3.56	11.7
2009	PHOENIX	11	11	26.4	.526	.526	.750	1.3	4.5	5.8	8.0	1.36	0.82	0.64	3.45	9.9
2010	PHOENIX	4	4	32.2	.483	.353	.750	1.5	5.0	6.5	2.3	0.50	1.25	1.25	4.00	9.3
	TOTALS	44	44	30.2	.433	.436	.737	1.5	4.7	6.2	1.4	1.14	1.18	1.23	3.30	11.7

WNBA FINALS STATS

							1	KEROON	บร		MIZ	CELLAN	FO02		SCOKING
YEAR TEAM	G	GS	MPG	FG%	3 P %	FT%	OFF	DEF	RPG	APG	SPG	BPG	TO	PF	PPG
2007 PHOENIX	5	5	31.6	.440	.409	.692	1.4	5.4	6.8	1.4	1.20	2.00	1.40	4.00	12.4
2009 PHOENIX	5	5	29.5	.488	.524	1.000	1.4	5.4	6.8	8.0	1.60	1.20	0.80	3.20	10.6
TOTALS	10	10	30.6	.462	.465	.733	1.4	5.4	6.8	1.1	1.40	1.60	1.10	3.60	11.5

WNBA ALL-STAR STATS

							F	REBOUNI	DS		MIS	CELLAN	IEOUS		SCORING
YEAR TEAM	G	GS	MPG	FG%	3 P %	FT%	OFF	DEF	RPG	APG	SPG	BPG	TO	PF	PPG
2006 CHARLOTTE	1	0	13.3	.000	.000	1.000	1.0	3.0	4.0	1.0	0.00	0.00	0.00	2.00	2.0
TOTALS	1	0	13.3	.000	.000	1.000	1.0	3.0	4.0	1.0	0.00	0.00	0.00	2.00	2.0



BELINDA SNELL

5'11" - FORWARD - 170 LBS - BIRTHDATE: JANUARY 10, 1981 - VICTORIA, AUSTRALIA

WNBA REGULAR SEASON STATS

	FIELD GOALS	3-PT F.G.'S FREE THRO\	VS REBOUNDS	MISCELLANEOUS	SCORING
YEAR TEAM G MIN	FG FGA PCT	FG FGA PCT FT FTA PC	T OFF DEF TOT RPG	AST APG PF DQ STL TO BLK	PTS PPG
2005 PHOENIX 20 227	19 55 .345	11 37 .297 16 18 .88	9 19 17 36 1.8	18 0.9 31 0 7 11 1	65 3.3
2006 PHOENIX 30 250	35 90 .389	20 63 .317 10 10 1.00	0 11 28 39 1.3	19 0.6 28 0 15 17 3	100 3.3
2007 PHOENIX 30 343	37 106 .349	26 79 .329 7 11 .63	6 12 34 46 1.5	44 1.5 31 0 20 18 4	107 3.6
TOTALS 80 820	91 251 363	57 179 318 33 39 84	6 42 79 121 15	81 10 90 0 42 46 8	272 3 4

WNBA POSTSEASON STATS

				FIE	LD G	OALS	3-	·PT F.	G.'S	FRE	E TH	ROWS	5	REBO	UND	S		MI	SCE	LLAN	EOU	S		SCO	RING
YEAR	TEAM	G	MIN	FG	FGA	PCT	FG	FGA	PCT	FT	FTA	PCT	OFF	DEF	TOT	RPG	AST	APG	PF	DQ	STL	TO	BLK	PTS	PPG
2007	PHOENIX	8	52	4	23	.174	4	18	.222	1	2	.500	6	3	9	1.1	7	0.9	9	0	1	2	0	13	1.6
	TOTALS	8	52	4	23	.174	4	18	.222	1	2	.500	6	3	9	1.1	7	0.9	9	0	1	2	0	13	1.6

WNBA FINALS STATS

				FIE	LD G	OALS	3.	·PT F.	G.'S	FRE	E TH	ROWS	;	REBO	UNE)S		MI	SCE	LLAN	EOU	IS		SCO	RING
YEAR	TEAM	G	MIN	FG	FGA	PCT	FG	FGA	PCT	FT	FTA	PCT	OFF	DEF	TOT	RPG	AST	APG	PF	DQ	STL	TO	BLK	PTS	PPG
2007	PHOENIX	4	30	3	12	.250	3	11	.273	0	0	_	5	0	5	1.3	5	1.3	6	0	1	1	0	9	2.3
	TOTALS	4	30	3	12	.250	3	11	.273	0	0	-	5	0	5	1.3	5	1.3	6	0	1	1	0	9	2.3

MARIA STEPANOVA - 8

6'8" - CENTER 187 LBS. - BIRTHDATE: FEBRUARY 23, 1979 - RUSSIA

WNBA REGULAR SEASON STATS

				FIE	LD GO	ALS	FREE	: IHK(JWS	KE	ROUI	NDS						AVI	ERAGI	:5
SEA	TEAM	G	MIN	FGM	FGA	PCT	FTM	FTA	PCT	OR	DR	TOT	AST	STL	BLK	TO	PTS	RPG	APG	PPG
1998	PHOENIX	20	130	26	61	.426	14	22	.636	17	21	38	7	3	11	9	66	1.9	0.3	3.3
1999	PHOENIX	32	554	96	198	.485	55	88	.625	62	102	164	24	13	62	43	248	5.1	0.8	7.8
2000	PHOENIX	15	170	24	54	.444	9	15	.600	15	33	48	8	4	9	22	57	3.2	0.5	3.8
2001	PHOENIX	32	815	143	282	.507	48	78	.615	66	135	201	41	43	64	50	334	6.3	1.3	10.4
2005	PHOENIX	15	409	68	144	.472	26	40	.650	29	51	80	23	20	38	22	162	5.3	1.5	10.8
	TOTALS	114	2,078	57	739	.483	152	243	.626	189	342	531	103	83	184	146	867	4.7	0.9	7.6
Three-	Point Field	Goal	s: 1998	: 0-0	(.000)	: 1999.	1-1 (1.	.00): 2	2000. 0)-O (.C	000):	2001. (0-2 (.00	00): 20	005. 0	-0 (.0	000) To	tals. 1-3	(.333	3).

WNBA POSTSEASON STATS

				FIE	LD GC	ALS	FREE	E THR	ows	RE	BOUN	NDS						AV	ERAGI	ES
SEA	TEAM	G	MIN	FGM	FGA	PCT	FTM	FTA	PCT	OR	DR	TOT	AST	STL	BLK	TO	PTS	RPG	APG	PPG
1998	PHOENIX	4	22	5	11	.455	1	2	.500	3	3	6	1	1	1	1	11	1.5	0.3	2.8
	TOTALS	4	22	5	11	.455	1	2	.500	3	3	6	1	1	1	1	11	1.5	0.3	2.8
THRE	E-DOINT FIE	ID (COALS	1000	0-0 ((000														

ANN STROTHER - 43

6'3" - GUARD/FORWARD - 162 - DECEMBER 11, 1983 - CONNECTICUT '06

		REBOUNDS PER GAME G GS MPG FG% 3P% FT% OFF DEF RPG APG SPG BPG TO PF PI														
YEAR	TEAM	G	GS	MPG	FG%	3 P %	FT%	OFF	DEF	RPG	APG	SPG	BPG	TO	PF	PPG
2006	PHOENIX	8	0	4.9	.429	.400	.000	0.2	0.4	0.6	0.3	0.13	0.25	0.00	0.38	2.0
	TOTALS	8	0	4.9	.429	.400	.000	0.2	0.4	0.6	0.3	0.13	0.25	0.00	0.38	2.0



STACEY THOMAS-9

5'10" - FORWARD - 154 LBS. - BIRTHDATE: AUGUST 29, 1978 - MICHIGAN '00

WNBA REGULAR SEASON STATS

				FIE	D GO	ALS	FREE	THR	ows	RE	BOUN	DS						AVI	RAGI	S
SEA	TEAM	G	MIN	FGM	FGA	PCT	FTM	FTA	PCT	OR	DR	TOT	AST	STL	BLK	TO	PTS	RPG	APG	PPG
2000	PORTLAND	32	863	58	163	.356	44	74	.595	48	78	126	101	54	15	68	163	3.9	3.2	5.1
2001	PORTLAND	32	413	22	60	.367	15	35	.429	31	39	70	41	30	10	40	59	2.2	1.3	1.8
2002	PORTLAND	32	621	51	148	.345	31	61	.508	34	60	94	67	42	12	36	143	2.9	2.1	4.5
2003	PHOENIX	19	187	15	46	.326	10	16	.625	10	17	27	10	11	8	10	46	1.4	0.5	2.4
	TOTALS	115	2,084	146	417	.350	100	186	.538	123	194	317	219	137	45	154	411	2.8	1.9	3.6
THRE	E-POINT FIE	LD (GOALS:	2000,	3-12	(.250);	2001,	0-7 (.	000);	2002,	10-39	(.256)	; 2003	6, 6-22	(.27	3). TC	TALS,	19-80 (.	238).	

LINDSAY TAYLOR - 44

6'0" - CENTER - 200 LBS. - BIRTHDATE: MAY 21, 1981 - UCSB '04

WNBA REGULAR SEASON STATS

				FIE	LD GO	ALS	FREE THROWS FTM FTA PCT		RE	BOU	NDS						AVI	eragi	ES	
SEA	TEAM	G	MIN	FGM	FGA	PCT	FTM	FTA	PCT	OR	DR	TOT	AST	STL	BLK	TO	PTS	RPG	APG	PPG
1997	PHOENIX	3	3	0	2	.000	0	0	.000	0	0	0	0	0	0	0	0	0.0	0.0	0.0
	TOTALS	3	3	0	2	.000	0	0	.000	0	0	0	0	0	0	0	0	0.0	0.0	0.0
THR	FF-POINT FIF	ID (GOALS	1997	0-0 ((000														

MICHELE TIMMS - 7

5'7" - GUARD - 132 LBS. - BIRTHDATE: JUNE 28, 1965 - AUSTRALIA

WNBA REGULAR SEASON STATS

				FIE	LD GO	ALS	FREE	THR	ows	RE	BOUN	NDS						AVI	ERAGE	ES	
SEA	TEAM	G	MIN	FGM	FGA	PCT	FTM	FTA	PCT	OR	DR	TOT	AST	STL	BLK	TO	PTS	RPG	APG	PPG	
1997	PHOENIX	27	966	99	295	.336	79	104	.760	23	76	99	137	71	3	80	326	3.7	5.1	12.1	
1998	PHOENIX	30	934	71	223	.318	34	49	.694	18	56	74	158	38	4	69	207	2.5	5.3	6.9	
1999	PHOENIX	30	804	68	192	954	38	49	.776	17	62	79	151	43	7	89	205	2.6	5.0	6.8	
2000	PHOENIX	8	176	11	30	.367	4	4	1.00	2	14	16	18	15	2	18	30	2.0	2.3	3.8	
2001	PHOENIX	21	408	38	110	.345	8	10	.800	11	34	45	87	21	2	42	98	2.1	4.1	4.7	
	TOTALS	116	3,288	287	850	.338	163	216	.755	71	242	313	551	188	18	298	866	2.7	4.8	7.5	
THREE	E-POINT FIE	LD (GOALS:	1997,	49-14	12 (.34	5); 199	8, 31-	104 (.2	98);	1999,	31-89	(.348)	; 2000), 4-17	(.23	5); 200	1, 14-46	5 (.30	4); TO	TAL

۹LS, 129-398 (.324)

WNBA POSTSEASON STATS

				FIE	LD GO	ALS	FREE THROWS FTM FTA PCT			RE	BOU	NDS						AV	ERAG	ES
SEA	TEAM	G	MIN	FGM	FGA	PCT	FTM	FTA	PCT	OR	DR	TOT	AST	STL	BLK	TO	PTS	RPG	APG	PPG
1997	PHOENIX	1	40	1	11	.091	3	5	.600	1	3	4	1	4	0	2	5	4.0	1.0	5.0
1998	PHOENIX	6	208	19	54	.352	10	10	1.00	2	18	20	31	5	0	21	54	3.3	5.2	9.0
	TOTALS	7	248	20	65	.308	13	15	.867	3	21	24	32	9	0	23	59	3.4	4.6	8.4
THRE	F-POINT FIF	ID (GOALS	1997	0-2 (000).	1998 6	-22 (273).	TOTAI	S 6-	24 (25	0)							

WNBA ALL STAR STATS

				FIE	LD GO	ALS	FREE THROWS FTM FTA PCT			RE	BOU	NDS						AV	ERAG	ES
SEA	TEAM	G	MIN	FGM	FGA	PCT	FTM	FTA	PCT	OR	DR	TOT	AST	STL	BLK	TO	PTS	RPG	APG	PPG
1999	WEST	1	18	1	1	1.00	0	0	.000	0	4	4	4	1	0	3	3	4.0	4.0	3.0
	TOTALS	1	18	1	1	1.00	0	0	.000	0	4	4	4	1	0	3	3	4.0	4.0	3.0

THREE-POINT FIELD GOALS: 1999, 1-1 (1.00)



ALL-TIME ROSTER

MOLLY TUTER - 24

6'0" - GUARD - 145 LBS. - BIRTHDATE: AUGUST 25, 1975 - ARIZONA STATE '97

WNBA REGULAR SEASON STATS

				FIE	LD GO	ALS	FREE	THR	ows	RE	BOUN	NDS						AVI	ERAGI	ES
SEA	TEAM	G	MIN	FGM	FGA	PCT	FTM	FTA	PCT	OR	DR	TOT	AST	STL	BLK	TO	PTS	RPG	APG	PPG
1997	PHOENIX	3	3	0	2	.000	0	0	.000	0	0	0	0	0	0	0	0	0.0	0.0	0.0
	TOTALS	3	3	0	2	.000	0	0	.000	0	0	0	0	0	0	0	0	0.0	0.0	0.0

THREE-POINT FIELD GOALS: 1997, 0-0 (.000)

KRISTEN VEAL - 5

5'11" - GUARD - 150 LBS. - BIRTHDATE: JULY 24, 1981 - AUSTRALIA

WNBA REGULAR SEASON STATS

				FIELD G	OALS	FREE TH	ROWS	REBOUND	S						-A\	/ERA	GES-
SEA	TEAM	G	MIN	FGM-FG/	\ PCT	FTM-FT/	A PCT	OR-DR	TOT	AST	STL	BLK	TO	PTS	RPG	APG	PPG
2001	PHOENIX	29	658	35-125	.280	32-42	.762	14-46	60	125	33	4	82	116	2.1	4.3	4.0
2002	PHOENIX	23	361	24-79	.304	10-13	.769	6-21	27	41	14	2	42	71	1.2	1.8	3.1
	TOTALS	52	1019	59-204	.289	42-55	.764	20-67	87	166	47	6	124	187	1.7	3.2	3.6
THREE	-POINT FIEL	D GC	DALS: 20	001, 14-50	(.280);	2002, 13-4	47 (.27	7). TOTALS, 2	27-97 (.278).							

KAMILA VODICHKOVA - 9

6'4" - CENTER - 190 - DECEMBER 19, 1972 - CZECH REPUBLIC

WNBA REGULAR SEASON STATS

								REBOU	NDS PER	R GAME						
YEAR	TEAM	G	GS	MPG	FG%	3 P %	FT%	OFF	DEF	RPG	APG	SPG	BPG	TO	PF	PPG
2000	SEATTLE	23	19	21.3	.398	.200	.769	1.2	3.0	4.2	1.0	0.57	0.52	2.48	2.74	8.7
2001	SEATTLE	29	4	14.0	.418	.400	.864	0.9	1.6	2.4	8.0	0.55	0.24	1.17	1.93	5.2
2002	SEATTLE	32	30	25.5	.465	.342	.806	1.9	3.6	5.5	1.5	1.13	0.56	1.72	3.00	9.2
2003	SEATTLE	28	27	25.3	.474	.000	.812	2.0	3.1	5.1	1.1	0.71	0.75	1.89	3.61	10.1
2004	SEATTLE	34	34	25.7	.390	.500	.778	1.9	3.0	4.9	1.6	0.94	0.35	2.15	3.24	8.0
2005	PHOENIX	28	25	29.3	.494	.429	.667	2.1	4.9	7.0	2.3	1.00	0.79	2.07	3.07	10.9
2006	PHOENIX	28	27	26.3	.444	.000	.769	1.6	5.0	6.7	1.5	1.00	0.68	1.89	3.18	9.7
	TOTALS	202	166	24.0	.444	.298	.778	1.7	3.5	5.1	1.4	0.86	0.55	1.90	2.98	8.8

UMEKI WEBB - 21

5'10" - GUARD - 162 LBS. - BIRTHDATE: JUNE 26, 1975 - N.C. STATE '97

WNBA REGULAR SEASON STATS

				FIE	LD GO	ALS	FREE THROWS FTM FTA PCT			RE	BOU	NDS						AV	ERAGE	ES
SEA	TEAM	G	MIN	FGM	FGA	PCT	FTM	FTA	PCT	OR	DR	TOT	AST	STL	BLK	TO	PTS	RPG	APG	PPG
1997	PHOENIX	28	775	47	158	.297	46	67	.687	42	75	117	68	68	8	55	141	4.2	2.4	5.0
1998	PHOENIX	30	846	59	161	.366	39	59	.661	47	69	116	92	47	21	41	161	3.9	3.1	5.4
	TOTALS	58	1621	106	319	.332	85	126	.675	89	144	233	160	115	29	96	302	4.0	2.8	5.2

THREE-POINT FIELD GOALS: 1997, 1-15 (.067); 1998, 4-14 (.286); TOTALS, 5-29 (.172)

WNBA POSTSEASON STATS

				FIE	LD GO	ALS	FREE THROWS FTM FTA PCT			RE	BOU	NDS						AV	ERAGI	ES
SEA	TEAM	G	MIN	FGM	FGA	PCT	FTM	FTA	PCT	OR	DR	TOT	AST	STL	BLK	TO	PTS	RPG	APG	PPG
1997	PHOENIX	1	33	2	9	.222	1	2	.500	3	3	6	2	0	0	1	5	6.0	2.0	5.0
1998	PHOENIX	6	15	6	21	.286	2	5	.600	6	9	15	18	1	2	9	16	2.5	3.0	2.7
	TOTALS	7	48	8	30	.267	3	7	.429	9	12	21	20	1	2	10	21	3.0	2.9	3.0

THREE-POINT FIELD GOALS: 1997, 0-0 (.000); 1998, 1-5 (.200); TOTALS, 1-5 (.200)



ADRIAN WILLIAMS - 33

6'4" - CENTER - 182 LBS. - BIRTHDATE: FEBRUARY 15, 1977 - USC '99

WNBA REGULAR SEASON STATS

				FIE	LD GO	ALS	FREE	THR	ows	RE	BOUN	IDS						AV	ERAGI	ES
SEA	TEAM	G	MIN	FGM	FGA	PCT	FTM	FTA	PCT	OR	DR	TOT	AST	STL	BLK	TO	PTS	RPG	APG	PPG
2000	PHOENIX	28	351	29	72	.403	20	38	.526	24	47	71	16	14	4	29	78	2.5	0.6	2.8
2001	PHOENIX	25	375	38	113	.336	20	28	.714	21	54	75	11	15	5	34	96	3.0	0.4	4.1
2002	PHOENIX	32	878	79	169	.467	42	60	.700	64	156	220	35	48	29	63	200	6.9	1.1	6.3
2003	PHOENIX	34	985	141	351	.402	52	85	.612	68	184	252	31	57	19	73	334	7.4	0.9	9.8
2004	PHOENIX	11	145	27	60	.450	11	14	.786	10	11	21	5	11	5	15	65	1.9	0.5	5.9
	TOTALS	130	2,734	314	765	.410	145	225	.644	187	452	639	98	145	62	214	773	4.9	8.0	5.9

THREE-POINT FIELD GOALS: THREE-POINT FIELD GOALS: 2000, 0-0 (.000); 2001, 0-0 (.000); 2002 0-0 (.000); 2003 0-1 (.000); 2004 0-0 (.000). TOTAL: 0-1 (.000).

WNBA POSTSEASON STATS

				FIE	LD GO	ALS	FREE	THR	OWS	RE	BOUN	NDS						AV	ERAG	ES
SEA	TEAM	G	MIN	FGM	FGA	PCT	FTM	FTA	PCT	OR	DR	TOT	AST	STL	BLK	TO	PTS	RPG	APG	PPG
2000	PHOENIX	2	30	2	4	.500	1	2	.500	1	3	4	1	0	2	1	5	2.0	0.5	2.5
	TOTALS	2	30	2	4	.500	1	2	.500	1	3	4	1	0	2	1	5	2.0	0.5	2.5
THREE	F-POINT FIF	ID (GOALS	2000.	0-0 (.	000).														

ANGELINA WILLIAMS - 33

6'0" - FORWARD - 150 - JULY 21, 1983 - ILLINOIS '05

WNBA REGULAR SEASON STATS

								KFROO	ND2 LFI	(GAME						
YEAR	TEAM	G	GS	MPG	FG%	3 P %	FT%	OFF	DEF	RPG	APG	SPG	BPG	TO	PF	PPG
2005	PHOENIX	16	0	9.3	.300	.222	.857	0.6	0.9	1.4	0.6	0.25	0.44	0.69	1.06	2.5
2006	DETROIT	21	0	6.3	.326	.250	.647	0.1	0.5	0.6	0.6	0.33	0.29	0.71	0.43	2.0
	TOTALS	37	0	7.6	.312	.231	.708	0.3	0.6	1.0	0.6	0.30	0.35	0.70	0.70	2.2

TARA WILLIAMS - 31

5'11" - GUARD - 170 LBS. - BIRTHDATE: JULY 23, 1974 - AUBURN '97

WNBA REGULAR SEASON STATS

				FIE	LD GO	ALS	FREE	THR	ows	RE	BOU	NDS						AV	ERAG	ES
SEA	TEAM	G	MIN	FGM	FGA	PCT	FTM	FTA	PCT	OR	DR	TOT	AST	STL	BLK	TO	PTS	RPG	APG	PPG
1997	PHOENIX	12	84	16	39	.410	0	0	.000	1	7	8	3	3	0	4	37	1.3	1.6	3.1
	TOTALS	12	84	16	39	.410	0	0	.000	1	7	8	3	3	0	4	37	1.3	1.6	3.1
THRF	-POINT FIF	ID (GOALS	1997	5-11	(.455)														

WNBA POSTSEASON STATS

				FIE	LD GC	OALS	FREE	THR	ows	RE	BOU	NDS						AVI	ERAGE	ES
SEA	TEAM	G	MIN	FGM	FGA	PCT	FTM	FTA	PCT	OR	DR	TOT	AST	STL	BLK	TO	PTS	RPG	APG	PPG
1997	PHOENIX	1	1	0	0	.000	0	0	.000	0	0	0	0	0	0	0	0	0.0	0.0	0.0
	TOTALS	1	1	0	0	.000	0	0	.000	0	0	0	0	0	0	0	0	0.0	0.0	0.0

THREE-POINT FIELD GOALS: 1997, 0-0 (.000)



ALL-TIME ROSTER

LE'COE WILLINGHAM - 43

6'0" - FORWARD - 204 LBS. - BIRTHDATE: FEBRUARY 10, 1981 - AUBURN '04

WNBA REGULAR SEASON STATS

				FIE	LD G(OALS	3-	3-PT F.G.'S F			: TH	ROWS	5	REBC	DUND)S		MI	SCE	LLAN	NEOL	IS		SCOR	RING
YEAR	R TEAM	G	MIN	FG	FGA	PCT	FG	FGA	PCT	FT	FTA	PCT	OFF	DEF	TOT	RPG	AST	APG	PF	DQ	STL	TO	BLK	PTS	PPG
2004	PHOENIX	23	175	24	38	.632	0	1	.000	20	26	.769	22	21	43	1.9	7	0.3	16	0	8	12	2	68	3.0
2005	PHOENIX	18	91	7	17	.412	0	0		10	20	.500	10	7	17	0.9	3	0.2	16	0	2	14	0	24	1.3
2006	PHOENIX	29	209	25	53	.472	6	10	.600	7	13	.538	20	35	55	1.9	17	0.6	23	0	5	15	0	63	2.2
2007	PHOENIX	28	320	20	52	.385	0	4	.000	18	25	.720	27	50	77	2.8	11	0.4	44	0	8	19	6	58	2.1
2008	PHOENIX	34	834	139	244	.570	5	27	.185	60	81	.741	86	116	202	5.9	29	0.9	116	2	22	46	7	343	10.1
2009	PHOENIX	34	713	136	255	.533	1	8	.125	67	79	.848	64	79	143	4.2	35	1.0	91	0	22	46	9	340	10.0
	TOTALS	166	2342	351	659	.533	12	50	.240	182	244	.746	229	308	537	3.2	102	0.6	306	2	67	152	24	896	5.4

WNBA POSTSEASON STATS

				FIE	LD G	OALS	3-	3-PT F.G.'S			E TH	IROWS		REBC	UND	S		MI	SCEL	LAN	IEOU	IS	SCOI	RING
YEAR	TEAM	G	MIN	FG	FGA	PCT	FG	FGA	PCT	FT	FT/	PCT	0FF	DEF	TOT	RPG	AST	APG	PF	DQ	STL	BLK	PTS	PPG
2004	CONN.	8	60	7	18	.389	0	0		3	4	.750	8	11	19	2.4	1	0.1	4	0	0	1	17	2.1
2005	CONN.	3	10	0	2	.000	0	0		2	2	1.000	0	1	1	0.3	0	0.0	0	0	0	1	2	0.7
2006	CONN.	3	10	2	5	.400	1	1	1.000	0	0		3	1	4	1.3	0	0.0	0	0	0	1	5	1.7
2007	CONN.	3	41	6	8	.750	1	1	1.000	3	3	1.000	5	5	10	3.3	2	0.7	5	0	0	1	16	5.3
2009	PHOENIX	11	254	35	65	.538	0	1	.000	20	24	.833	21	27	48	4.4	10	0.9	26	0	4	5	90	8.2
	TOTALS	28	375	50	98	.510	2	3	.667	28	33	.848	37	45	82	2.9	13	0.5	35	0	4	9	130	4.6

WNBA FINALS STATS

				FIE	LD G	OALS	3-	3-PT F.G.'S F			E THROWS	,	REBO	UND	IS		MI	SCEL	LAN.	IEOU	S	SCO	RING
YEAR	TEAM	G	MIN	FG	FGA	PCT	FG	FGA	PCT	FT	FTA PCT	OFF	DEF	TOT	RPG	AST	APG	PF	DQ	STL	BLK	PTS	PPG
2004	CONN.	3	26	3	9	.333	0	0		1	1 1.000	4	6	10	3.3	0	0.0	0	0	0	0	7	2.3
2005	CONN.	2	9	0	2	.000	0	0		2	2 1.000	0	1	1	0.5	0	0.0	0	0	0	0	2	1.0
2009	PHOENIX	5	130	15	31	.484	0	0		9	10 .900	11	15	26	5.2	5	1.0	13	0	2	4	39	7.8
	TOTALS	10	165	18	42	.429	0	0		12	13 .923	15	22	37	3.7	5	0.5	13	0	2	4	48	4.8

AMANDA WILSON - 30

6'0" - FORWARD - 160 LBS. - BIRTHDATE: FEBRUARY 6, 1977 - LOUISIANA TECH '99

WNBA REGULAR SEASON STATS

				FIE	LD GO	ALS	FREE	THR	ows	RE	BOUN	NDS						AVI	ERAGI	ES
SEA	TEAM	G	MIN	FGM	FGA	PCT	FTM	FTA	PCT	OR	DR	TOT	AST	STL	BLK	TO	PTS	RPG	APG	PPG
1999	PHOENIX	12	34	4	12	.333	3	3	1.00	4	2	6	2	1	1	1	12	0.5	0.2	1.0
2000	PHOENIX	3	9	0	1	.000	2	4	.500	0	1	1	1	0	0	0	2	0.3	0.3	0.7
	TOTALS	15	43	4	13	.308	5	7	.714	4	3	7	3	1	1	1	14	0.5	0.2	0.9
THRE	F-POINT FIE	ID (COALS	1999	1-5 (200).	מחחת ר	n-n (r	00) · T	ΩΤΔΙ 9	1-5	(200)								

SHEREKA WRIGHT - 50

5'10" - FORWARD - 155 - SEPTEMBER 21, 1981 - PURDUE '04

WNBA REGULAR SEASON STATS

DEPOLINDS DED CAME

		REDOUNDS PER GAME														
YEAR	TEAM	G	GS	MPG	FG%	3 P %	FT%	OFF	DEF	RPG	APG	SPG	BPG	TO	PF	PPG
2004	PHOENIX	24	0	10.1	.310	.462	.781	0.7	0.4	1.1	0.3	0.13	0.04	0.63	0.79	2.4
2005	PHOENIX	25	5	13.8	.407	.314	.673	0.7	1.3	2.0	0.9	0.56	0.12	1.12	0.52	3.8
	TOTALS	49	5	12.0	.366	.354	.714	0.7	0.9	1.6	0.6	0.35	0.08	0.88	0.65	3.1



NEVRIYE YILMAZ - 42

6'4" - CENTER - 190 LBS. - BIRTHDATE: JUNE 16, 1980 - TURKEY

WNBA REGULAR SEASON STATS

				FIE	LD GO	ALS	FREE	THR	ows	RE	BOUN	NDS						AV	ERAGI	ES
SEA	TEAM	G	MIN	FGM	FGA	PCT	FTM	FTA	PCT	OR	DR	TOT	AST	STL	BLK	TO	PTS	RPG	APG	PPG
2002	PHOENIX	5	34	7	15	.467	0	2	.000	3	0	3	2	0	0	4	14	0.6	0.4	2.8
	TOTALS	5	34	7	15	.467	0	2	.000	3	0	3	2	0	0	4	14	0.6	0.4	2.8
THRE	E-POINT FIE	LD (GOALS:	200	3, 0-0	(.000).														

OKSANA ZAKALUZHNAYA - 13

6'6" - CENTER 174 LBS. - BIRTHDATE: DECEMBER 18, 1977 - RUSSIA

				FIE	LD GC	ALS	FREE	THR	OWS	RE	BOU	NDS						AV	ERAGI	ES
SEA	TEAM	G	MIN	FGM	FGA	PCT	FTM	FTA	PCT	OR	DR	TOT	AST	STL	BLK	TO	PTS	RPG	APG	PPG
2000	DETROIT	23	258	38	73	.521	10	11	.909	15	31	46	2	5	13	19	89	2.0	0.1	3.9
2001	DETROIT	DIE	NOT	PLAY																
2002	DET/PHX	8	47	3	9	.333	2	4	.500	0	3	3	0	0	1	4	8	0.4	0.0	1.0
	TOTALS	31	305	41	82	.500	12	15	.800	15	34	49	2	5	14	23	97	1.6	0.0	3.1
THRE	THREE-POINT FIELD GOALS: 2000, 3-7 (.429); 2002, 0-0 (.000); TOTALS, 3-7 (.429)																			

HISTORY



1997 MERCURY TRANSACTIONS

Activity Center

Becky Tibbets

June 20

Waived guard Ryneldi Becenti and guard

199 <i>1</i> IVI	EKCUKI IKANSACIIUNS		
October 30,	, 1996: Phoenix was one of eight cities	June 21	Start of regular season
	(Charlotte, Cleveland, Houston, Los Angeles, New York, Sacramento and Utah) selected to have a WNBA charter team	June 22	Inaugural WNBA regular season game Phoenix Mercury vs. Charlotte Sting at America West Arena
January 22	Forward/Center Jennifer Gillom and guard Michele Timms allocated to the Phoenix Mercury	July 5	Activated guard Molly Tuter from developmental squad
January 27		July 22	Waived guard Molly Tuter; Signed guard Ryneldi Becenti to active roster
,	WNBA team names and logos announced	July 28	Signed forward Desma Thomas to developmental squad
February 27	7 WNBA Elite Draft – selected guard Bridget Pettis (1st round, 7th overall) and Guard Nancy Lieberman-Cline (2nd round, 15th overall)	July 31	The first ever WNBA trade; Acquired forward Mikiko Hagiwara from Sacramento for future considerations; Waived guard Ryneldi Becenti
April 28 WNBA Draft — Forward/	First WNBA Pre-Draft camp held in Orlando WNBA Draft — Forward/Center Toni Foster (1st round, 8th overall), Forward Tia Jackson	August 4	Re-signed guard Ryneldi Becenti to develop- mental squad; Waived forward Melissa Gurile
	(2nd round, 9th overall), guard Umeki Webb (3rd round, 24th overall), forward Monique Ambers (4th round,25th overall)	August 7	Activated guard Tara Williams; Placed guard Nancy Lieberman-Cline on Injured List
April 30	Phoenix Mercury open tryouts	August 13	Activated guard Nancy Lieberman-Cline; Placed forward Monique Ambers on Injured
May 10	Announced the signing of Assistant Coach Steve Smith	A	List
May 21	The inaugural eight WNBA uniforms	August 17	Jennifer Gillom named WNBA Player of the Week
	unveiled in New York	August 24	End of regular season
May 22	Final roster allocations – Forward Marlies Askamp, guard Tara Williams (roster finalized with a maximum 10 active players and 2 developmental players)	August 28	1997 WNBA Playoffs - Semi-final Game Phoenix Mercury vs. New York Liberty at America West Arena (single game elimination)
May 28	Start of training camp	August 30	Jennifer Gillom named as a center on the
June 14	Pre-season game Phoenix Mercury vs. Los Angeles Sparks at Arizona State University		All-WNBA Second Team



February 7	Michele Timms was paired with Phoenix	June 11	Start of regular season				
	Suns guard Steve Nash for a 2-Ball Competition during the NBA All-Star weekend in New York	June 20	Activated center Marlies Askamp; Placed center Maria Stepanova on Injured List				
February 18	WNBA Expansion Draft - Lost guard Tara Williams to the Detroit Shock	June 24	Activated guard Mikiko Hagiwara; Placed forward/center Toni Foster on the Injured List				
March 17	Phoenix Mercury open tryouts	June 28	Activated center Maria Stepanova; Placed				
March 1	Announced the signing of Assistant Coach Carrie Graf		forward Brandy Reed on the Injured List				
April 27	Announced the signing of Assistant Coach Kathy Anderson	July 6	Acquired center Tiffani Johnson from Sacramento in exchange for forward/center Pauline Jordan				
April 29	WNBA Draft — (roster changed from 10 active players to 11 active players and	July 8	Activated forward Brandy Reed; Waived center Tiffani Johnson				
	developmental players eliminated). Drafted center Maria Stepanova (1st	July 12	Jennifer Gillom named WNBA Player of the Week				
	round, 8th overall), guard/forward Andrea Kuklova (2nd round,18th overall), forward Brandy Reed (3rd round, 28th overall), guard/forward Karen Wilkins	July 27	Activated forward/center Toni Foster; Placed guard Mikiko Hagiwara on the Injured List				
	(4th round, 38th overall)	July 31	Waived guard Mikiko Hagiwara				
May 12	Start of training camp	August 19	End of regular season				
May 17	Waived guard/forward Tonya Sampson	Aug. 22-25	1998 WNBA Playoffs - Semifinal Series				
May 29	Waived forward Monique Ambers		Phoenix Mercury vs. Cleveland Rockers (best of three series)				
May 30	Waived guard/forward Karen Wilkins	August 27	Jennifer Gillom named as a center on the				
June 4 June 8	Waived guard/forward Tawona Alhaleem		All-WNBA First Team				
Julie o	Waived guard Laura Baker, guard Odile Santaniello and guard Desma Thomas	August 27	1998 WNBA Finals				
June 10	Waived guard Dena Evans and forward Tia Jackson; Placed guard Mikiko Hagiwara and center Marlies Askamp on the Injured List	Sept 1	Phoenix Mercury vs. Houston Comets (best of three series)				

HISTORY



February 4	Announced the signing of Assistant Coach Howie Landa	July 14	Inaugural WNBA All-Star Game in New York, Center Jennifer Gillom and guard Michele
April 6	Lost forward Brandy Reed to Minnesota in the 1999 Expansion Draft		Timms represented the Mercury on the Western Conference team
May 5	Drafted guard Edna Campbell (1st round, 10th overall), forward, Clarissa Davis-	July 17	Waived forward Clarissa Davis-Wrightsil and guard/forward Andrea Kuklova
	Wrightsil (2nd round, 22nd overall), forward Lisa Harrison (3rd round, 34th overall) and	July 19	Signed forward Angela Aycock and forward/center Toni Foster
	forward Amanda Wilson (4th round, 46th overall)	July 27	Re-signed Cheryl Miller to a multi-year contract
May 14	Start of training camp, Signed center Jenny Crouse and center MerleLynn Lange-Harris	August 20	End of regular season
May 25	Signed forward Trisha Stafford	October 27	Acquired forward Adia Barnes, guard Tonya
May 26	Signed forward/center Eva Antonikova		Edwards, guard/forward Trisha Fallon from Minnesota in exchange for center Marlies
June 2	Waived forward Trisha Stafford and forward/center Eva Antonikova		Askamp, guard Angela Aycock and guard Kristi Harrower
June 7	Waived center Jenny Crouse	Nov. 3	Phoenix selected to host the 2000 WNBA All-
June 8	Waived guard Umeki Webb	Dec. 15	Star Game on July 17 at America West Arena Lost guard Edna Campbell and
June 9	Waived forward/center Toni Foster	Dec. 15	forward/center Toni Foster to Seattle in the
June 10	1999 regular season roster finalized		WNBA Expansion Draft
June 12	Start of regular season		
June 20	Waived forward/center MerleLynn Lange-Harris		
July 7	Cheryl Miller underwent successful surgery to repair a ruptured achilles tendon in her right leg. Assistant coaches Carrie Graf and Howie Landa handled the coaching duties for the Mercury game vs. the Los Angeles Sparks		





January 18	Mercury schedule announced	June 9	Waived guard Nieves Anula				
February 18	3 Acquired forward Brandy Reed from	June 19	Signed guard Dena Head				
	Minnesota in exchange for Mercury's first round draft selection (5th overall) in 2000 WNBA Draft	June 19	Waived forward Mactabene Amachree; Placed center Rankica Sarenac on the Injured List with right Achilles tendonitis				
February 26	5 2000 WNBA All-Star logo unveiled at Mercury Madness	July 4	Guard Michele Timms underwent surgery to repair her left knee				
March 9	Signed Assistant Coaches Tom Lewis and Linda Sharp	July 5	Placed guard Michele Timms on the Injured List following surgery to her left knee;				
April 1	Signed Assistant Coach Vonn Read		Activated center Rankica Sarenac				
April 25	2000 WNBA Draft - Selected forward/center Adrian Williams (2nd round, 21st overall),	July 8	Center Maria Stepanova underwent surgery to repair a torn meniscus in her right knee				
	forward Tauja Catchings (3rd round, 37th overall) and Shantia Owens (4th round, 53rd overall)	July 17	Cheryl Miller underwent surgery to repair her left knee. Assistant Coaches Tom Lewis and Vonn Read handled the coaching duties				
April 25	Acquired fourth-round draft pick in 2001 WNBA Draft from Miami in exchange for		while Miller recovered. Phoenix was 1-2 without Miller on the sidelines				
	Shantia Owens (4th round, 53rd overall)	July 19	Activated forward Amanda Wilson; Placed				
May 3	Start of training camp		center Maria Stepanova on the Injured List following right knee surgery				
May 5	Waived guard Jennifer Crow Waived forward Susan Blauser	July 27	Guard Michelle Cleary underwent surgery to				
May 8 May 15	Waived guard Holly Rilinger	,	repair a torn meniscus in her right knee				
May 28	Suspended forward Mactabene Amachree and guard/forward Trisha Fallon	July 30	Signed guard Nicole Kubik; Placed guard Michelle Cleary on the Injured List following right knee surgery				
May 28	Placed forward Amanda Wilson on the	August 9	End of regular season				
	Injured List with MCL right knee and guard Nieves Anula on the Injured List with right knee tendonitis	August 11	2000 WNBA Playoffs — First Round Phoenix Mercury vs. Los Angeles Sparks (best-of- three series)				
May 28	Waived forwards Adia Barnes and Stacy Hansmeyer	Dec. 1	Cheryl Miller steps down as head coach				
May 29	Start of regular season						
June 5	Brandy Reed named WNBA Player of the Week						

HISTORY



January 8	Announced the hiring of Head Coach Cynthia Cooper	June 2	Activated center Slobodanka Tuvic from the suspended list
February 16	5 Signed Assistant Coaches Carrie Graf and Eric Cooper	June 5	Waived guard Michelle Cleary; Signed guard Nicole Kubik
April 20	Drafted guard Kristen Veal (1st round, 13th overall), forward Ilona Korstine (2nd	June 5	Placed forward Adrian Williams on the Injured List; Activated forward Pat Luckey
	round, 29th overall), forward Tere Williams (3rd round, 45th overall), center Carolyn Moos (4th round, 53rd overall) and guard Megan Franza (4th round, 61st	June 16	Placed forward Pat Luckey on the Injured List with a strained left hamstring; Waived guard Nicole Kubik
April 27	overall) Signed free agents center Elena	June 16	Activated guard Michele Timms and forward Adrian Williams from the Injured
71p111 27	Kravchenko, center Fatou Kine N'Diaye,	1 22	List
	forward Pat Luckey and center Slobodanka Tuvic	June 22	Placed forward Brandy Reed on the suspended list for the remainder of the season
May 7	Waived guard Megan Franza	June 22	Traded guard Tonya Edwards to Charlotte
May 8	Signed free agent guards LaCresha Flannigan and Monet Sykes		in exchange for a 2002 second round draft pick
May 11	Waived guards LaCresha Flannigan and Monet Sykes	June 22	Activated forward Ilona Korstine from the suspended list
May 27	Placed forward Ilona Korstine, center Fatou Kine N'Diaye and center Slobodanka Tuvic on the suspended list	June 29	Placed forward Ilona Korstine on the Injured List with right knee tendonitis
May 27	Traded 2002 second round draft pick to	June 29	Waived forward Pat Luckey and signed guard EC Hill
	Cleveland in exchange for guard Jaynetta Saunders	July 5	Waived guard EC Hill; Activated forward Ilona Korstine from the Injured List
May 27	Placed guard Michele Timms and forward Pat Luckey on the Injured List	August 3	Placed guard Michele Timms on the Injured List; Activated guard Adriana
May 27	Waived center Elena Kravchenko, guard Nicole Kubik, center Carolyn Moos,		Moises-Pinto
	forward Amanda Wilson and forward Tere Williams	August 8	Placed guard Kristen Veal on the Injured List; Activated guard Michele Timms
May 30	Start of regular season	August 14	Placed forward Ilona Korstine on the
May 31	Placed forward Brandy Reed on the	August 14	Injured List; Activated guard Kristen Veal
	suspended list for conduct detrimental to the team	August 14	End of regular season



Placed guard Kristen Veal (knee injuries) and center Quacy Barnes (strained lower

back) on Injured List

2002 N	MERCURY TRANSACTIONS					
March 4	Traded 8th overall in the 2002 draft to	May 29	Start of regular season			
	Cleveland in exchange for forward Pollyana Johns-Kimbrough and the 15th overall to the Miami Sol in exchange for forward Tracy Reid and the 13th overall in	June 7	Waived center Quacy Barnes; Placed center Maria Stepanova (pregnant) on the Injured List			
	the 2002 draft; Traded guard Bridget Pettis and the 13th overall in the 2002	June 9	Waived forward Shea Mahoney; Activated center Slobodanka Tuvic			
	draft to the Indiana Fever for guard Gordana Grubin	June 18	Placed forward Brandy Reed on the suspended list; Activated guard Kristen Veal			
April 26	2002 WNBA Draft - Selected forward Tootie Shaw (2nd round, 25th overall), Kayte Christensen (3rd round, 40th overall), and forward Amba Kongolo (4th	June 25	Placed forward Tracy Reid on Injured List with a right ankle sprain; Signed center Quacy Barnes			
April 29	round, 56th overall) Signed free agent forward Shea Mahoney, guard Tiffany Moss, guard Kenya Larkin, guard Susanna Bonfiglio, guard Monet Sykes, and guard Gulsah Akkaya	June 26	Announced the resignation of Cynthia Cooper and named Linda Sharp as interim head coach			
		July 1	Placed center Quacy Barnes on the Injured List with a strained lower back; Activated forward Tracy Reid			
May 1 May 3	Waived guards Tiffany Moss and Monet Sykes Traded 2003 fourth round draft overall to	July 17	Waived center Quacy Barnes; Placed guard Susanna Bonfiglio on the Injured List; Signed center Oksana Zakaluzhnaya			
ividy 5	Detroit in exchange for guard Claudia das Neves	July 25	Placed forward Tracy Reid on the Injured List with a sore right knee; Activated			
May 5	Traded guard Claudia das Neves to Miami in exchange for 2003 third round draft		guard Susanna Bonfiglio			
May 6	pick Waived guard Kenya Larkin and forward	July 31	Placed guard Susanna Bonfiglio on the Injured List following dental surgery; Activated forward Tracy Reid			
, -	Amba Kongolo; Signed free agent forward Marianna Balleggi and guard Milli Martinez	August 7	Activated guard Susanna Bonfiglio; Placed center Oksana Zakaluzhnaya on the Injured List for the remainder of the			
May 14	Waived forwards Gulsah Akkaya and Tootie Shaw	August 13	season with a strained lower back End of regular season			
May 23	Waived guard Milli Martinez; Signed free agent center Quacy Barnes	nagast 15	End of regular season			
May 24	Waived forward Marianna Balleggi and placed centers Maria Stepanova and Slobodanka Tuvic on the suspended list;					

HISTORY



2003 11	ILICORI IRANSACIIONS		
April 24 April 25	Selected guard Tamicha Jackson with the fourth pick in the WNBA Dispersal Draft 2003 WNBA Draft — Selected forward Plenette Pierson (1st round, 4th overall), forward Petra Ujhelyi (2nd round, 16th overall), guard Telisha Quarles (3rd round, 31st overall) and guard Marion Jones (3rd round, 33rd overall)	June 9	Waived guard Grace Daley; Activated guard Felicia Ragland from the Injured List; Waived guard Felicia Ragland; Signed center Slobodanka Tuvic to a free agent contract; Placed center Slobodanka Tuvic on the Injured List with a right foot stress fracture; Activated guard Iziane Castro-Marques Signed free agent guard Charmin Smith;
April 27	Signed forward Lisa Harrison, forward Adrian Williams, guard Jaynetta Saunders, guard Kristen Veal, forward Tracy Reid, forward Plenette Pierson and guard Tamicha Jackson to free agent contracts	June 28	Placed center Nevriye Yilmaz on the Injured List with a sore lower back Placed forward Michaela Pavlickova on the Injured List with a sore lower back; Activated center Slobodanka Tuvic
April 20	Traded forward Petra Ujhelyi and guard Telisha Quarles to Detroit in exchange for guard Edwina Brown and forward Lenae Williams	July 2	Waived guard Charmin Smith; Placed forward Michaela Pavlickova on the suspended list; Placed center Slobodanka Tuvic on the Injured List with a right foot stress fracture; Signed free agent guard
April 29	Start of training camp		Edniesha Curry and center Sonja Mallory
April 30	Signed free agent guard Edniesha Curry, guard Anna DeForge,guard Iziane Castro- Marques, forward Elizabeth Pickney and	July 2	Forward Adrian Williams named to WNBA All-Star Team in New York City
M . 7	forward Jerica Watson	July 12	Fifth Annual WNBA All-Star Game at Madison Square Garden in New York City
May 3	Waived forward Elizabeth Pickney and signed guard Gergana Slavtcheva and center Nevriye Yilmaz	July 15	Waived center Nevriye Yilmaz; Placed center Sonja Mallory on the Injured List with a
May 6	Signed guard Grace Daley to a free agent contract		sprained right knee; Activated center Slobodanka Tuvic; Signed free agent guard Gergana Slavtcheva; Placed guard Gergana
May 5	Waived forward Jerica Watson		Slavtcheva on the Injured List with right
May 20	Signed free agent guard Dalma Ivanyi		elbow tendonitis
May 21	Waived forward Lenae Williams, guard Jaynetta Saunders and guard Edniesha	July 31	Traded guard Stacey Thomas to Detroit in exchange for guard Tamara Moore
	Curry; Placed guard Grace Daley and guard Iziane Castro Marques on the Injured list	August 6	Placed forward Kayte Christensen on the Injured List with a dislocated left index
May 22	Start of regular season		finger; Placed guard Iziane Castro-Marques
May 24	Waived guard Gergana Slavtcheva; Signed free agent guard Felicia Ragland		on the injured list with a sprained right knee; Activated guard Gergana Slavtcheva; Activated center Sonja Mallory
May 27	Waived forward Tracy Reid; Signed free agent guard Stacey Thomas	August 15	Activated forward Kayte Christensen; Placed
June 2	Waived guard Dalma Ivanyi; Signed free agent forward Michaela Pavlickova; Activated		guard Gergana Slavtcheva on the Injured List with right elbow tendonitis
	guard Grace Daley from the Injured List	August 22	End of regular season
June 3	Placed guard Felicia Ragland on the Injured List		





May 3	Released G Sheila Lambert, released C Sonja Mallory	July 8	Activated F/C Adrian Williams from the injured list, placed C Lindsay Taylor on					
May 4	Signed F Penny Gaylor		injured list with a strained right Achilles Tendon, signed G Jae Cross, placed					
May 6	Released G Edneisha Curry		G Jae Cross on the injured list with					
May 15	Released F Linda Frohlich, released G		right knee tendonitis					
	Erika Valek	July 18	Activated G Jae Cross from the injured					
May 19	Waived G Iziane Castro Marques, waived G Tonya Edwards, placed C Sahley		list, placed F/C Adrian Williams on the injured list with strained right knee					
	Robinson on injured reserve with left knee tendonitis, placed G Edwina Brown on injured reserve with a ruptured left Achilles tendon	July 19	Acquired F Gwen Jackson from the San Antonio Silver Stars in exchange for F/C Adrian Williams, placed G Nikki McCray on the injured list with tendonitis in					
June 7	Activated C Ashley Robinson from injured		both knees					
	reserve, placed C Lindsay Taylor on injured reserve with a strained right Achilles tendon	August 1	Activated G Nikki McCray from the injured list, placed F/C Kayte Christensen on the injured list with a sore lower back					
June 26	Placed F/C Adrian Williams on injured reserved with a strained right knee, activate C Lindsay Taylor from the injured list	Sept. 1	Placed F Shereka Wright on the injured list with a right ankle sprain, activated F/C Kayte Christensen from the injured list					
July 5	Released G Edwina Brown							

HISTORY



2005 l	MERCURY TRANSACTIONS						
Feb. 11	Signed forward DeMya Walker to an offer	June 29	Signed center Maria Stepanova.				
	sheet. As a restricted free agent, the Sacramento Monarchs matched and retained her rights.		Traded forward Plenette Pierson to the Detroit Shock for Andrea Draft Pick.				
March 6	Signed center Kamila Vodichkova as a		Waived Andrea Stinson.				
Marciro	restricted free agent. The Seattle Storm did not match the contract offer.	July 1	Activated forward Sandora Irvin from the injured list.				
March 10	Signed Belinda Snell as a free agent.		Placed forward Kayte Christensen on the injured list with a sore lower back.				
April 4	Signed Rita Williams and Latoya Turner.	July 7	Waived forward Kayte Christensen.				
April 16	Drafted forward Sandora Irvin (3rd overall), forward Angelina Williams (18th overall) and	July 15	Placed guard Belinda Snell on the injured list with a sore lower back. Signed guard Niele Ivey to a seven-day				
	guard Jamie Carey.						
April 24	Signed Tamara Moore, Jae Cross and Maria Villaroel.		contract.				
April 28	Waived Jamie Carey and Latoya Turner.	July 22	Signed guard Niele Ivey to a second seven- day contract.				
May 3	Waived Maria Villarroell.	July 26	Activated guard Belinda Snell from the injured				
May 19	Waived guard Jae Cross, guard Tamara Moore, guard Rita Williams and center	July 20	list.				
	Lindsay Taylor.		Placed forward Shereka Wright on the injured list with a sprained left wrist.				
May 20	Added Lisa Harrison.	July 29	Signed guard Niele Ivey to a third seven-day				
June 2	Activated forward Penny Taylor from the suspended list.	,	contract.				
	Placed forward Angelina Williams on the injured list.	Aug. 12	Activated guard Shereka Wright from the injured list.				
June 8	Activated forward Kamila Vodichkova from the suspended list.		Placed guard Angelina Williams on the injured list with left foot plantar fasciitis.				
	Placed forward Sandora Irvin on the injured list.		Signed guard Niele Ivey to a fourth seven-day contract.				
June 18	Activated forward Angelina Williams from the	Aug.18	Activated Angelina Williams from the injured				
June 10	injured list.		list.				
	Placed guard Belinda Snell on the injured list with a sore lower back.		Forward/center Maria Stepanova was placed on the suspended list.				
June 25	Activated guard Belinda Snell from the injured list.	Oct. 11	Named Paul Westhead the fifth head coach in team history				
	Placed forward Gwen Jackson on the injured list with a sprained left knee.	Nov. 16	Forward Ashley Robinson selected in expansion draft by Chicago Sky				



2006 MERCURY TRANSACTIONS

Feb. 4	Signed and traded guard Anna DeForge to the Indiana Fever for guard Kelly Miller	June 1	Waived Tamicha Jacksonsigned Jen Derevjanik	
March 2	Signed Kristen Rasmussen	June 12	Cappie Pondexter named WNBA Player of the	
April 5	Drafted Cappie Pondexter and Crystal Smith		Week (Jun. 5-11)	
	acquired the draft rights to Ann Strother	June 15	Waived Mandisa Stevensonsigned Kayte	
April 12	Signed Constance Jinks and Tera Bjorklund		Christensen	
April 13	Signed Mandisa Stevenson	June 29	Bridget Pettis retired and joined Mercury	
April 19	Signed Jennifer Lacy		coaching staffactivated Penny Taylor from suspended list	
April 20	Signed Bridget Pettis	July 8	Diana Taurasi and Cappie Pondexter named	
May 24	Waived Gwen Jacksonsigned Tamicha Jacksonsigned LaToya Davis	,	Western conference reserves in 2006 WNBA All-Star Game presented by Vonage	
May 1	Waived LaToya Davis	Aug. 9	Announced Kamila Vodichkova will miss the	
May 2	Waived Constance Jinks		remainder of the season with a torn ACL and	
May 3	Signed Amber Hall	C 12	MCL in her right knee	
May 5	Waived Tera Bjorklund	Sept. 12	Named Hall of Famer Ann Meyers Drysdale the third general manager in team history	
May 13	Waived Amber Hallsigned Andrea Gardner			
May 18	Waived Shereka Wrighttraded Angelina Williams to Detroit for two third-round picks in 2007			

Lindsey Harding

2007 N	MERCURY TRANSACTIONS		
Jan. 8	Selected Kelly Mazzante with the fifth overall pick in the Charlotte dispersal draft	April 5	Waived Kamila Vodichkova
E.L.E		April 25	Waived Michelle Campbell and Jocelyn Penn
Feb. 5	Re-signed Jen Derevjanik and Jen Lacy	April 26	Waived Charity Egenti and Yolanda Jones
Feb. 15	Re-signed Kelly Miller	April 30	Waived Natalie Nakase
Feb. 21	Traded Sandora Irvin to the San Antonio Silver Stars for a 2008 second-round pick	May 10	Waived Chloe Kerr and Carrie Moore
March 2	Announced that Kamila Vodichkova will miss	May 14	Waived Chrissy Givens
IVIdICII Z	the 2007 season due to pregnancy	May 17	Waived Tyresa Smith, Leah Rush and Mandisa Stevenson
March 7	Acquired Olympia Scott from the Indiana Fever for Ann Strother	May 18	Waived Crystal Smith and Sandy Kim
March 8	Re-signed Penny Taylor	June 21	Waived Adriana Moises
March 20	Re-signed Adriana Moises Pinto	July 5	Signed Teana Miller to a seven-day contract
April 2	Acquired Kelly Schumacher from the New York Liberty for a 2008 second-round pick	July 15	Signed Teana Miller for the remainder of the season
April 4	Acquired Tangela Smith from the Minnesota Lynx for the draft rights to No. 1 overall pick	Nov. 7	Named Corey Gaines Head Coach



Feb. 8	Re-signed Teana McKiver (formerly Miller)	April 30	Waived Keke Tardy and Teiosha George
Feb. 15	Re-signed Kelly Miller	May 5	Waived Jaysie Chambers
Feb. 21	Re-signed Kelly Mazzante	May 6	Waived Kristen Newlin and Marscilla Packer
March 7	Re-signed Jen Derevjanik	May 7	Traded Leilani Mitchell to New York for 2009
March 10	Signed Le'Coe Willingham		third round pick
March 11	Re-signed Tangela Smith	May 11	Signed Allie Quigley
March 14	Signed Barbara Farris	May 12	Waived Dominique Carter
March 20	Re-signed Diana Taurasi	May 14	Waived LaQuita Owens
April 9	Selected La Toya Pringle with the	May 15	Waived Amy Lewis
	No. 13 overall pick (first round) of the	May 16	Waived Teana McKiver
	2008 WNBA Draft	June 15	Waived Willnett Crockett
	Selected Leilani Mitchell with the No. 25 overall pick (second round) of the 2008 WNBA Draft	August 6	Signed Olympia Scott for remainder of 2008 season
	Selected Marscilla Packer with the No. 41 overall pick (third round) of the 2008 WNBA Draft		

2009	MERCURY TRANSACTIONS		
Jan. 21	Signed Alison Bales	April 20	Signed Laurie Koehn and waived Kim Smith.
Jan. 30	Acquired Nicole Ohlde from Minnesota in		Renounced the rights to Sequoia Holmes
	exchange for Kelly Miller and LaToya Pringle	May 13	Waived Jessica Adair
March 2		May 18	Signed Murriel Page
	from Sacramento in exchange for Barbara FarrisWaived A'Ouonesia Franklin	May 31	Waived Murriel Page
Manala		June 2	Waived Yuko Oga
March 26 Acquired Temeka Johnson from Los Angeles in exchange for a 2010 first-round draft pick	June 3	Waived Alison Bales, Sha Brooks and Laurie Koehn, Claimed Ketia Swanier off	
April 9	Selected DeWanna Bonner with the fifth over- all pick (first round) of the 2009 WNBA Draft		waivers from Connecticut
April 0	Selected Sha Brooks (31st overall) and Jessica	July 14	Waived Allie Quigley
Adair (34th ov	Adair (34th overall) in the third round of the	July 17	Signed Penny Taylor
	2009 WNBA Draft	Dec. 8, '08	Selected Sequoia Holmes with the fifth pick in the dispersal draft of Houston Comets players





Feb. 26

2010 MERCURY TRANSACTIONS

Signed Ashley Paris

March 10	Signed Lenae Williams	April 16	Re-signed Temeka Johnson and Penny Taylor
March 30 Acquired Candice Dupree from Chicago in a			to multi-year deals
	three-team trade that sent Cappie Pondexter	May 3	Waived Tyra Grant
and Kelly Mazzante to New York.	May 11	Waived Nyeshia Stevenson and Ashley Paris	
April 5	Signed Yuko Oga	May 12	Waived Yuko Oga and Lenae Williams
April 8 Signed Sequoia Holmes Drafted Tyra Grant (24th overall) and Nyeshia Stevenson (36th overall) in the second and third rounds, respectively, of the 2010 WNBA draft.	July 23	Acquired Kara Braxton from Tulsa in exchange for Nicole Ohlde and a 2011 first round pick.	
	respectively, of the 2010 WNBA draft.	August 20	Signed Kara Braxton to a contract extension.

April 10 Signed Taylor Lilley

August 23 Signed Diana Taurasi to a contract extension.

1. Kristen Veal

2. Ilona Korstine

3. Tere Williams

4. Carolyn Moos

5. Megan Franza

HISTORY



MERCURY DRAFT PICKS

1997 Player Allocations - January 22 1. Jennifer Gillom 2. Michele Timms	College University of Mississippi Australia		
1997 Elite Draft - February 27 1. Bridget Pettis 2. Nancy Lieberman-Cline	College Florida Old Dominion	Rd. 1 2	Pick 7 15
1997 Draft - April 27 1. Toni Foster 2. Tia Jackson 3. Umeki Webb 4. Monique Ambers	College lowa lowa North Carolina State Arizona State	Rd. 1 2 3 4	Pick 8 9 24 25
1997 Final Allocations - May 22 1. Marlies Askamp 2. Tara Williams	College Germany Auburn		
1998 Draft - April 29 1. Maria Stepanova 2. Andrea Kuklova 3. Brandy Reed 4. Karen Wilkins	College Russia Slovakia Southern Mississippi Howard	Rd. 1 2 3 4	Pick 8 18 28 38
1999 Draft - May 4 1. Edna Campbell 2. Clarissa Davis-Wrightsil 3. Lisa Harrison 4. Amanda Wilson	College Texas Texas Tennessee Louisiana Tech	Rd. 1 2 3 4	Pick 10 22 34 46
2000 Draft - April 25 1. Adrian Williams 2. Tauja Catchings 3. Shantia Owens* * Traded to the Miami Sol in exchange for M	College USC Illinois Kentucky Niami's fourth round draft pick i	Rd. 2 3 4 n 2001 WNBA	Pick 21 37 53 Draft.
2001 Draft - April 20	College	Rd.	Pick

Australia

Stanford

Virginia Tech

Washington

Russia

1

2

3

4

13

29

45

53

61



MERCURY DRAFT PICKS (CONTINUED)

2002 Draft - April 19 1. Tootie Shaw 2. Kayte Christensen 3. Amba Kongolo	College Wichita State UCSB N. Carolina Central	Rd. 2 3 4	Pick 25 40 56
2003 WNBA Dispersal Draft – April 24 1. Tamicha Jackson	College Louisiana Tech	Rd.	Pick 4
2003 Draft – April 25 1. Plenette Pierson 2. Petra Ujhelyi 3. Telisha Quarles 4. Marion Jones	College Texas Tech South Carolina Virginia North Carolina	Rd. 1 2 3 3	Pick 4 16 31 33
2004 WNBA Dispersal Draft – January 6 1. Penny Taylor	College Australia	Rd.	Pick 1
2004 WNBA Draft - April 17 1. Diana Taurasi 2. Chandi Jones 3. Ashley Robinson 4. Maria Villarroel 2005 WNBA Draft - April 16	College Connecticut Houston Tennessee Oklahoma College	Rd. 1 2 3 Rd.	Pick 1 8 14 27 Pick
Sandora Irvin Angelina Williams Jamie Carey	Texas Christian Illinois Texas	1 2 3	3 18 31
2006 WNBA Draft - April 16 1. Cappie Pondexter 2. Liz Shimek** 3. Mistie Williams** 4. Crystal Smith **Draft rights traded to the Houston Comets for	College Rutgers Michigan State Duke Iowa or 15th overall pick Ann Strother	Rd. 1 2 2 3	Pick 2 18 21 32
2007 WNBA Draft - April 4 1. Lindsey Harding** 2. Tyresa Smith 3. Leah Rush 4. Chrissy Givens 5. Emily Westerberg **Praft rights traded to the Minnesota Lynx for	College Duke Delaware Oklahoma Middle Tennessee Arizona State Tangela Smith	Rd. 1 2 3 3 3	Pick 1 18 28 31 37

HISTORY



MERCURY DRAFT PICKS (CONTINUED)

2008 WNBA Draft - April 9	College	Rd.	Pick
1. LaToya Pringle	North Carolina	1	13
2. Leilani Mitchell	Utah	2	25
3. Marscilla Packer	Ohio State	3	41
2009 WNBA Draft - April 9	College	Rd.	Pick
1. DeWanna Bonner	Auburn	1	5
2. Sha Brooks	Florida	3	31
3. Jessica Adair	George Washington	3	34
2010 WNBA Draft - April 8	College	Rd.	Pick
1. Tyra Grant	Penn State	2	24
2. Nyeshia Stevenson	Oklahoma	3	36
2011 WNBA Draft - April 11	College	Rd.	Pick
Brittany Spears	Colorado	2	19
2. Tahnee Robinson**	Nevada	3	31

^{2.} Tahnee Robinson** Nevada 3 31
**Traded to the Connecticut Sun in exchange for Connecticut's third round pick in the 2012 WNBA Draft



WNBA HISTORY

League:

Women's National Basketball Association

League Office:

645 Fifth Ave; New York, NY 10022; (212) 688-WNBA (9622)

WNBA Teams:

EASTERN CONFERENCE

Atlanta Dream Chicago Sky Connecticut Sun Indiana Fever New York Liberty Washington Mystics

WESTERN CONFERENCE

Los Angeles Sparks Minnesota Lynx Phoenix Mercury San Antonio Silver Stars Seattle Storm Tulsa Shock

History:

On April 24, 1996, women's basketball announced "We Got Next" as the NBA Board of Governors approved the concept of a Women's National Basketball Association (WNBA) to begin play in June 1997.

Since that day in 1996, there have been many firsts for the WNBA: Val Ackerman — the first president of the WNBA Sheryl Swoopes — the first player signed to the WNBA

Cynthia Cooper -- the league's first Most Valuable Player

Houston Comets -- the first WNBA Champions

Lisa Leslie – the first WNBA player to dunk (7/30/02 vs. Miami) Lauren Jackson – the first international player to win MVP (2007)

Candace Parker – the first rookie to earn the league's MVP honor (2008)

Sylvia Fowles - the first goaltending call (6/3/2008 vs. LA)

The inaugural WNBA season tipped off on June 21, 1997, with the New York Liberty taking on the Los Angeles Sparks at the Great Western Forum in Inglewood, Calif. A crowd of 14,284 watched as Sparks guard Penny Toler scored the first basket in WNBA history. The Liberty defeated the Sparks, 67-57.

A Growing Game:

The influence of the WNBA can be seen in the explosive growth of organized women's basketball over the past 14 seasons. An estimated 100 million women play basketball worldwide, and the league reflects this trend, featuring 20 international players from 13 countries and territories at the end of the 2010 season. Female AAU youth basketball participation has increased 277 percent since 1991 (from 28,840 to 108,758 players). Female high school basketball participation has increased 17 percent since 1991 (from 387,802 to 456,967 players). And female NCAA basketball participation has increased 43 percent since 1991 (from 10,551 to 15,096 players).

Kev Personnel:

Laurel Richie – President
Renee Brown – Chief of Basketball Operations and Player Relations
Christine Godleski – Chief Operating Officer
Jamin Dershowitz – General Counsel
Dee Kantner – Supervisor of Officials
Hilary Shaev – Vice President, Marketing





Key Players:

Top veterans: Seimone Augustus (Lynx), Alana Beard (Mystics), Sue Bird (Storm), Swin Cash (Storm), Iziane Castro Marques (Dream), Tamika Catchings (Fever), Katie Douglas (Fever), Candice Dupree (Mercury), Sylvia Fowles (Sky), Becky Hammon (Silver Stars), Lauren Jackson (Storm), Asjha Jones (Sun), Crystal Langhorne (Mystics), Kara Lawson (Sun), Angel McCoughtry (Dream), Candace Parker (Sparks), Cappie Pondexter (Liberty), Sheryl Swoopes (Shock), Diana Taurasi (Mercury), Tina Thompson (Sparks), Lindsay Whalen (Lynx), Sophia Young (Silver Stars).

Rising young stars: Tina Charles (Sun), Epiphanny Prince (Sky), Monica Wright (Lynx), Jayne Appel (Silver Stars), Leilani Mitchell (Liberty), DeWanna Bonner (Mercury), Essence Carson (Liberty), Lindsey Harding (Dream), Renee Montgomery (Sun), Candice Wiggins (Lynx)

Key Stats:

Ball size: 28.5" (high school and NCAA women's) 3-point line: 20'6 1/4" (International) Length of game: Four 10-minute quarters

All-Star Game:

The San Antonio Silver Stars and the AT&T Center will host the 2011 WNBA All-Star Game in San Antonio on Saturday, July 23, 2011.

In place of the All-Star Game last season, the league hosted a special event, "WNBA vs. USA Basketball: The Stars at the Sun" at Mohegan Sun Arena in Uncasville Conn. on July 10, 2010. The event showcased the world's best female basketball players under one roof and helped the USA Basketball Women's National Team prepare for the upcoming FIBA World Championship that fall. The USAB squad, featuring 10 WNBA players and one collegian, defeated a team of WNBA stars 99-72. Sylvia Fowles of the Chicago Sky and playing for USAB, earned game MVP honors. University of Connecticut's Geno Auriemma coached the U.S. squad while Seattle Storm Head Coach Brian Agler led the WNBA team.

The first WNBA All-Star Game was held in New York at Madison Square Garden in 1999. The Garden also hosted the event in 2003 and in 2006. Washington's Verizon Center (2002, 2007) is the other venue to host the game multiple times. Other All-Star Games were played in Phoenix (2000), Orlando (2001) and at the Mohegan Sun Arena in Uncasville, Conn. (2009). Due to the Olympics, no All-Star Game was held in 2004 and 2008, although Radio City Music Hall in New York City was the site of an exhibition game on August 5, 2004, as the U.S. National Team, comprised mainly of WNBA greats, faced a squad of WNBA All-Stars in "WNBA vs. USA Basketball: The Game at Radio City"

Inspiring Coach:

The Inspiring Coach Award is an annual honor introduced in 2007 to recognize coaches who have positively influenced athletes across numerous levels and whose achievements leave an indelible mark on sports as a whole. The University of Connecticut's Geno Auriemma earned the honor in 2010 for his profound impact on female athletes and his demonstrated commitment, passion, and dedication to work, family, and community. Previous winners include Pat Summit, Kay Yow, and Jody Conradt.

Inspiring Women:

The Inspiring Woman Award is an annual honor that celebrates an individual who, on a daily basis, demonstrates her ability to inspire others through her commitment, passion and dedication to work, family, and community. Past honorees include U.S. Ambassador to the United Nations Susan Rice (2010), Emmy-award winning journalist Cokie Roberts (2009), Good Morning America's Robin Roberts (2008), Secretary of State Condoleezza Rice (2007), and the WNBA All-Decade Team (2006).

Dawn Staley Award:

The Dawn Staley Community Leadership Award was announced in 2006 and is now presented annually to the player who best exemplifies the characteristics of a leader in the community and reflects Staley's contagious leadership, spirit, charitable efforts and love for the game. Winners include Chamique Holdsclaw (2009), Tamika Raymond (2008), and Tamika Catchings (2007). A member of the WNBA's All-Decade Team, Staley, who retired following the 2006 season, established herself as one of the greatest ambassadors in women's basketball history, while also demonstrating outstanding leadership qualities as a coach on the collegiate level and as a philanthropist and humanitarian.

MEDIA GUIDE 2011



Marketing:

The WNBA maintains marketing, promotional, and media partnerships with a variety of top companies, each with varying levels of activation and integration in league operations.

Marketing and Promotional Partners: adidas, American Express, Bacardi, BBVA, CieAura, Coca-Cola, EA, Gatorade, General Mills/Wheaties, Hayworth, HP, InterContinental Hotels Group (IHG) Hotels, Jamba Juice, NewTek, Nike, Panasonic, Pepperidge Farm, Russell Athletic, Sanofi Aventis, Sanofi Pasteur, Spalding, T-Mobile

Media Partners: USA Today, Parenting Group, Essence, Heart & Soul

The WNBA's marketing partners utilize the league to support women's sports and reach its strong fanbase of women, families, and young girls through advertising in WNBA nationally televised games, national promotions, player endorsements, and special events.

The WNBA has an extensive, highly integrated relationship with adidas. The sporting goods and apparel giant not only serves as the official outfitter of the WNBA - having unveiled new uniforms across the league in 2007 and again in 2011 - but also served as the presenter of the WNBA Draft since 2007. In 2008 adidas became the first-ever presenting partner of the WNBA's entire postseason, including both the playoffs and Finals.

Five WNBA teams have entered the league's Marquee Partnership program, which includes multiyear deals featuring branded sponsorship of game jerseys - the Phoenix Mercury partnering with LifeLock, the Los Angeles Sparks with Farmers Insurance Group, the Seattle Storm with Microsoft search engine Bing, the New York Liberty with Foxwoods Resort Casino, and the Washington Mystics with Inova Health System.

Attendance/TV Ratings:

The WNBA concluded the 2010 regular season with its fourth consecutive year of increased attendance. Postseason attendance increased for the third consecutive year, finishing up 36 percent over 2009.

For Games 2 and 3 of the 2010 WNBA Finals presented by adidas, average viewership on ESPN2 jumped 15 percent from 2009 and 79 percent from 2008.

The WNBA has one of the top five Facebook fanbases among sports leagues, with more than 318,000 fans (www.Facebook.com/wnba).

The WNBA's broadcast coverage in 2010 included more than 30 live national telecasts of regular-season and postseason contests on ESPN2 and ABC, and another 40-plus games on NBA TV, as well as games streamed on ESPN360.com.

The WNBA's broadcast coverage in 2011 will include 70 high-definition regular-season, playoff, and Finals games on ESPN2, ABC and NBA TV. In addition, all WNBA games are available online via WNBA LiveAccess unless: (a) They are televised on ABC or ESPN2 – in which case they stream live on ESPN3.com and are later archived to WNBA.com, or (b) They are televised at the same time a game is televised on ABC or ESPN2 - in which case they stream live on ESPN3.com and are later archived to WNBA.com.

In July 2007, the WNBA signed a new, eight-year TV deal with ESPN that tipped off in 2009 and runs through 2016, the WNBA's 20th season. The agreement, which calls for ABC, ESPN, and ESPN2 to telecast WNBA games, includes rights fees, a first for any women's pro team sports league in the U.S.

Global Reach:

Now in its second decade, the WNBA has a wide impact on overseas markets. In 2010, for the fourth straight year, WNBA games and programming reached a record 203 countries in 32 languages, surpassing the previous total of 198 countries. In addition, for the fifth consecutive year, fans around the globe are able to view WNBA action via live Webcasts on WNBA.com.

At the conclusion of the 2010 regular season, WNBA rosters featured 20 international players from 13 countries and territories. Among the league's international contingent were the league's MVP, Seattle Storm forward/center Lauren Jackson (Australia), the Indiana Fever's Tammy Sutton-Brown (Canada), the San Antonio Silver Stars' Sophia Young (St. Vincent), and the Los Angeles Sparks' Ticha Penicheiro (Portugal). They will be joined in 2011 by Tulsa's Elizabeth Cambage (Australia), whom the Shock selected with the No. 2 overall pick in the 2011 Draft.

WNBA Draft:

The 2011 WNBA Draft presented by adidas took place on April 11 at ESPN headquarters in Bristol, Conn. It marked the first professional sports league draft held on the ESPN campus. The Minnesota Lynx selected University of Connecticut's Maya Moore as the top overall pick. The Tulsa Shock selected Elizabeth Cambage second, the Chicago Sky tabbed Courtney Vandersloot third, the Lynx chose Amber Harris fourth, and the Los Angeles Sparks took Jantel Lavender fifth to round out the first five selections.

HISTORY



Ownership:

Six WNBA teams now fall under the independent ownership model: the Atlanta Dream, Chicago Sky, Connecticut Sun, Los Angeles Sparks, Seattle Storm, and Tulsa Shock.

With the announcement on Oct. 20, 2009 that the Detroit Shock would relocate to Tulsa, Okla., Tulsa Pro Hoops L.L.C. began play in 2010. Force 10 Hoops, L.L.C., the entity owned by Seattle businesswomen and civic leaders Anne Levinson, Ginny Gilder, Lisa Brummel, and Dawn Trudeau, purchased the Seattle Storm on Feb. 28, 2008. In October, 2009, Kathy Betty purchased the Atlanta Dream. In addition, the Los Angeles Sparks opened the 2007 season with new ownership after Kathy Goodman and Carla Christofferson, two long-time season ticket holders, bought the Sparks on Dec. 7, 2006. They joined Michael Alter's Chicago Sky, and the Mohegan Tribe's Connecticut Sun as independently owned WNBA franchises.

Entering the 2011 season, 10 women serve as owners of WNBA teams: Dr. Sheila Johnson (Washington Mystics); Kathy Goodman and Carla Christofferson (Los Angeles Sparks); Kathy Betty, Mary Brock, and Kelly Loeffler (Atlanta); and Dawn Trudeau, Ginny Gilder, and Lisa Brummel (Seattle Storm). A 10th, musical artist Michelle Williams, formerly of "Destiny's Child," is a minority owner of the Chicago Sky.

Dr. Sheila Johnson, a co-founder of Black Entertainment Television, became the WNBA's first African-American female owner on May 24, 2005 when she joined Ted Leonsis' Lincoln Holdings LLC, which in turn purchased the Washington Mystics from Washington Wizards' owner Abe Pollin.

Key Highlights:

In 2010, Tina Thompson of the Los Angeles Sparks became the all-time scoring leader with 6,413 points, surpassing her former teammate, Lisa Leslie (6,263) who retired following the 2009 season.

Tina Charles won the 2010 WNBA Rookie of the Year award after averaging 15.5 ppg, 11.7 rpg, and 1.7 bpg, while also setting league records for most total rebounds (398) and doubles-doubles (22) in a single season.

Lauren Jackson won the 2010 WNBA MVP presented by Kia Motors award and also took home 2010 WNBA Finals MVP honors. Lisa Leslie of the Los Angeles Sparks became the first – and only – WNBA player to capture the regular-season, All-Star, and Finals MVP awards during the same season (2001).

Jackson also became the third player to earn WNBA MVP honors three times (2003, 2007, 2010), joining the Sparks' Lisa Leslie (2001, 2004, 2006) and the Houston Comets' Sheryl Swoopes (2000, 2002, 2005). Houston's Cynthia Cooper earned the award twice (1997, 1998). The others to capture MVP honors are the Sacramento Monarchs' Yolanda Griffith (1999), the Sparks' Candace Parker (2008, when she became the first rookie in league history to earn the award), and the Phoenix Mercury's Diana Taurasi (2009).

Candace Parker became the first WNBA player to win Rookie of the Year and Most Valuable Player in the same season (2008). The first selection in the 2008 WNBA Draft, she earned both honors after leading the league in double-doubles and rebounds per game, while also ranking second in blocks per game and fourth in points per game.

Lauren Jackson became the WNBA's youngest (26 years, 77 days) and fastest (209 games) to score her 4,000th career point on July 27, 2007. Diana Taurasi subsequently surpassed Jackson as the fastest to 4,000 points in terms of fewest games played when she reached the milestone on July 27, 2009 in just 197 games.

Taurasi rewrote the WNBA scoring records in 2006 when she led the league with 25.3 points per contest, became the first WNBA player to top 800 points in a single season (860), and the single-season mark for three-point field-goals (121) and the single-game mark for points (47, a number later equaled by the Storm's Lauren Jackson in 2007).

Sheryl Swoopes, who earned MVP and Defensive Player of the Year honors in 2000 and 2002, made WNBA history with the league's first triple-double (14 points, 15 rebounds, 10 assists) vs. the Detroit Shock on July 27, 1999.

Lisa Leslie became the first player to dunk in a WNBA game when she did so on July 30, 2002 vs. the Miami Sol. Candace Parker, also of the Sparks, was the second, throwing down a dunk vs. the Indiana Fever on June 22, 2008.

WNBA Cares:

Through the WNBA Cares initiative, the league is deeply committed to creating programs that improve the quality of life for all people, with a special emphasis on promoting a healthy lifestyle and positive body image, breast health awareness, youth and family development, and education. WNBA teams and players donate countless dollars and hours each year through league programs including Breast Health Awareness, WNBA Green Week, Go Red For Women, WNBA Fit, and Read to Achieve.

MEDIA GUIDE 2011



WNBA TIMELINE

April 24, 1996	Women's basketball announces "We Got Next" as the NBA Board of Governors approves the concept of a WNBA.
August 7, 1996	Val Ackerman is named first president of the WNBA.
October 23, 1996	Houston Comets forward Sheryl Swoopes becomes the first player signed by the WNBA.
October 30, 1996	WNBA announces eight teams to compete in the inaugural season – Charlotte, Cleveland, Houston, Los Angeles, New York, Phoenix, Sacramento and Utah.
January 22, 1997	The league's first 16 players are allocated to teams, an elite group comprised of Olympians and collegiate stars.
April 19, 1997	WNBA and Spalding introduce the league's official orange-and-oatmeal game ball during WNBA Pre-Draft Camp at Disney's Wide World of Sports complex in Orlando.
April 28, 1997	Tina Thompson is the first No. 1 draft pick, selected by the Houston Comets in the inaugural WNBA Draft.
June 21, 1997	The New York Liberty and the Los Angeles Sparks tip-off the first WNBA game at the Great Western Forum in Los Angeles. Sparks guard Penny Toler scores the league's first basket at 19:01. New York wins 67-57.
June 23, 1997	Utah Starzz becomes first team to pass the 100-point mark in a 102-89 victory over the Los Angeles Sparks.
July 2, 1997	New York Liberty center Rebecca Lobo wins her 100th consecutive personal victory when the Liberty defeat the Houston Comets 70-67. Winning streak comprises Lobo's 35-0 senior season at the University of Connecticut, 60-0 as member of U.S. Olympic Team and 5-0 as a member of the Liberty. The streak ends at 102.
August 30, 1997	The Houston Comets become the first WNBA Champions, employing the unstoppable Cynthia Cooper and a suffocating defense for a 65-51 victory over the New York Liberty at The Summit.
October 1, 1997	The WNBA announces that franchises in Detroit and Washington will join the fold as expansion teams for the 1998 season.
April 22, 1998	The league announces the addition of expansion teams in Orlando and Minnesota for the 1999 season, bringing the total number of teams to 12.
June 19, 1998	Los Angeles Sparks center Lisa Leslie sets a WNBA record by pulling down 21 rebounds in the Sparks' victory over the New York Liberty.
June 21, 1998	Lisa Leslie notches her seventh-straight double-double, setting a WNBA record.
July 18, 1998	Houston's Cynthia Cooper becomes the first player to reach 1,000 points during Comets' 75-44 rout of the Sacramento Monarchs.
July 29, 1998	Sacramento Monarchs guard Ticha Penicheiro dishes out 16 assists in a 75-67 loss vs. the Cleveland Rockers to set a WNBA record.
August 29, 1998	In Game 2 of the WNBA Finals, the Houston Comets, trailing the Phoenix Mercury 1-0 in the best-of-three series, erases a 12-point deficit in the final 7:24 to force overtime. Houston wins the series and claims its second of four titles.
April 29, 1999	The WNBA and WNBPA reaches final accord as the league's first Collective Bargaining Agreement is signed.
June 7, 1999	WNBA announces the addition of four expansion teams for the 2000 season – Indiana, Miami, Portland and Seattle. The WNBA family now includes 16 teams.
June 29, 1999	The Sacramento Monarchs and the Minnesota Lynx combine for a WNBA-record 21 three-pointers (10 by Sacramento, 11 by Minnesota) in the Monarchs' 86-72 victory over the Lynx.
July 14, 1999	Whitney Houston sings the National Anthem in front of an electrified crowd on hand at Madison Square Garden to witness the Inaugural WNBA All-Star Game. The West defeats the East 79-61 and Lisa Leslie is named MVP.
July 27, 1999	Sheryl Swoopes records the WNBA's first triple-double with 15 points, 14 rebounds and 10 assists in an 85-46 win over Detroit at the Compaq Center.
September 4, 1999	New York Liberty guard Teresa Weatherspoon nails a shot from beyond the midcourt line with 2.4 seconds remaining to give the Liberty a 68-67 victory over the Houston Comets in Game 2 of the WNBA Finals. The shot sends the series to a decisive Game 3, which the Comets win to claim their third straight WNBA title.
June 7, 2000	Cleveland Rockers forward Eva Nemcova ends her record-streak of 66 consecutive free throws with a miss against Orlando. Nemcova did not miss from the foul line from June 14, 1999 to June 5, 2000.
July 17, 2000	The West defeats the East 73-61 at the 2000 WNBA All-Star Game, hosted by the Phoenix Mercury at America West Arena. Houston's Tina Thompson captures MVP honors.
August 25, 2000	Cleveland Rockers guard Suzie McConnell Serio is named the recipient of the first Kim Perrot Sportsmanship Award presented by American General, named in honor of Houston's Kim Perrot, who died of cancer in 1999.



August 26, 2000	Cynthia Cooper turns in a dutch performance to earn her fourth WNBA Finals MVP as the Houston Comets claim fourth straight title by defeating the New York Liberty. In Game 1 at Madison Square Garden, Cooper converts a crucial three-point play with 25.4 seconds remaining to push the Comets' lead to five. In Game 2, she scores six of her 25 points in overtime and nine of Houston's final 18 points. It marks Cooper's last appearance in the WNBA Finals. She retires as the WNBA's all-time scoring leader.
June 2, 2001	Houston's Van Chancellor becomes first WNBA coach to record 100 victories as the Comets defeat the Detroit Shock 74-73.
June 7, 2001	Utah Starzz center Margo Dydek records the WNBA's second triple-double, setting a league record for blocked shots in the process as her 12 points, 11 rebounds and 10 blocks leads Utah to an 82-79 win over Orlando.
July 3, 2001	Washington and Seattle battle through quadruple overtime – the longest game in WNBA history – before the Mystics edge the Storm 72-69.
July 7, 2001	Minnesota Lynx guard Katie Smith sets the WNBA single-game scoring record with a 46-point performance, including six three-pointers, in a 100-95 overtime loss to Los Angeles.
July 14, 2001	The West wins the 2001 WNBA All-Star Game in Orlando, defeating the East 80-72. Lisa Leslie earns her second All-Star MVP award.
July 30, 2001	Lisa Leslie scores her 2,538th point to become the WNBA's career scoring leader, surpassing Cynthia Cooper.
August 10, 2001	Katie Smith scores 22 points in Minnesota's 65-51 win over Seattle to break the WNBA single-season scoring record of 686 points set by Cynthia Cooper in 1999.
August 11, 2001	Los Angeles becomes the first team to go undefeated at home for an entire season, finishing 16-0 at the STAPLES Center.
August 27, 2001	The Charlotte Sting, after dropping the opener of the Eastern Conference Finals at home, go into Madison Square Garden and take both games against the Liberty to derail New York's hopes of making a third consecutive trip to the WNBA Finals. Charlotte advances to the Finals after a 1-10 season start.
September 1, 2001	The Los Angeles Sparks claim their first WNBA Championship to give the city of Los Angeles a sweep of professional basketball titles in 2001. Lisa Leslie becomes the first WNBA player to capture all three MVP awards in the same season, joining NBA greats Shaquille O'Neal, Michael Jordan and Willis Reed as the only pro hoopsters to accomplish this feat.
	Sparks coach Michael Cooper becomes the first person to claim NBA and WNBA titles, having won five championships as a player with the Lakers.
September 1, 2001	The WNBA welcomes its 10 millionth fan prior to Game 2 of the WNBA Finals at the STAPLES Center.
November 13, 2001	The Seattle Storm win the first pick in the 2002 WNBA Draft in the inaugural WNBA Draft Lottery.
June 4, 2002	Katie Smith becomes the WNBA's all-time career leader for three-pointers (233), surpassing Cynthia Cooper (232).
June 5, 2002	Teresa Weatherspoon becomes the first WNBA player to record 1,000 assists during the Liberty's 60-59 victory over the Detroit Shock at Madison Square Garden.
June 8, 2002	The Orlando Miracle and the Cleveland Rockers square off for the longest game in WNBA history. The Miracle claims a 103-99 victory in the 2:57 contest that spans three overtime periods.
June 22, 2002	Utah Starzz forward Natalie Williams records the first 20/20 performance in WNBA history when she scores 22 points and grabs 20 rebounds in Utah's 77-61 win over the Sacramento Monarchs at ARCO Arena.
July 15, 2002	The West earns its fourth straight victory in the 2002 WNBA All-Star Game in Washington, D.C., edging the East 81-76. Lisa Leslie takes All-Star MVP honors for the second straight year and third time in her career.
July 22, 2002	Lisa Leslie becomes the first WNBA player to record 3,000 points during the Sparks' 92-84 victory over Orlando at the STAPLES Center. Leslie records 24 points and 21 rebounds (tying the league record she set on 6/19/98) in the victory.
July 30, 2002	Lisa Leslie becomes the first WNBA player to dunk in a game when she throws down a one-handed breakaway layup with 4:44 remaining in the first half in Los Angeles' 82-73 loss to Miami at the STAPLES Center.
August 9, 2002	Margo Dydek becomes the first WNBA player to record 500 career blocks.
August 15, 2002	Washington Mystics forward Chamique Holdsclaw becomes the first player to lead the league in both scoring (19.9 ppg) and rebounding (11.6 rpg) in a single season.
August 29, 2002	Los Angeles Sparks rookie guard Nikki Teasley nails the game-winning shot in the waning seconds of Game 2 of the WNBA Finals to give the Sparks their second consecutive WNBA Championship, defeating the New York Liberty.
	Lisa Leslie earns WNBA Finals MVP honors for the second straight year.
October 8, 2002	The NBA Board of Governors votes to restructure the WNBA to allow individual team ownership, to allow teams to be owned by non-NBA owners and to be located in non-NBA markets.
October 21, 2002	The WNBA announces that the Miracle will be relocated from Orlando to a city to be designated by the WNBA.
Navambar 27, 2002	The Minmi Heat arganization electe not to accume aumorphia of the Col

November 27, 2002 The Miami Heat organization elects not to assume ownership of the Sol.



MEDIA GUIDE 2011

D 5 2002	TI MAIDA
December 5, 2002	The WNBA announces that the Utah Starzz will relocate to San Antonio for the 2003 season.
December 30, 2002	The Portland Trailblazers organization elects not to assume ownership of the Fire.
January 10, 2003	San Antonio announces "Silver Stars" as its official team name.
January 28, 2003	The Connecticut Sun join the WNBA for 2003, as the Mohegan Tribe of Indians become the first non-NBA owner in league history. The Orlando Miracle become the Connecticut Sun.
April 24, 2003	The WNBA holds the second annual Draft Lottery and a Dispersal Draft to disseminate players from the Miami Sol and Portland Fire. The Cleveland Rockers win the lottery, while the Detroit Shock make Ruth Riley, formerly of the Sol, the first selection in the Dispersal Draft.
April 25, 2003	At 3 a.m., the WNBA and the WNBAPA sign the league's second Collective Bargaining Agreement. The agreement is for four years, with a league option for a fifth, and gives WNBA players the first free agency rights in the history of women's professional team sports.
April 25, 2003	The league holds the 2003 WNBA Draft, and Cleveland takes Mississippi State's LaToya Thomas as the first overall pick.
May 23, 2003	Chamique Holdsdaw breaks the WNBA record for rebounds in a game grabbing 24 in the Washington Mystics season- opening win over the Charlotte Sting. She also added 22 points and become the first WNBA player to record two 20- point, 20-rebound performances in a career.
June 7, 2003	Seattle Storm center Lauren Jackson becomes the youngest player in WNBA history to reach the 1,000 point milestone at age 22.
June 10, 2003	Minnesota's Katie Smith becomes the first WNBA player to record 300 three-point field goals in her career.
July 12, 2003	The West captures its fifth straight WNBA All-Star victory at New York's Madison Square Garden by defeating the East All-Stars 84-75, while Los Angeles's Nikki Teasley earns MVP honors.
August 25, 2003	Nikki Teasley finishes the year averaging 11.5 points, 6.3 assists, and 5.1 rebounds becoming the first player in WNBA history to average more than ten points, five assists, and five rebounds in a season.
September 14, 2003	Seattle's Lauren Jackson becomes the first international player to win the WNBA's Most Valuable Player award.
September 16, 2003	The Detroit Shock win their first WNBA title against the Los Angeles Sparks in front of a sell-out crowd and record attendance of 22,076.
	Detroit's Ruth Riley records a career high 27 points in Game Three and earns the series MVP.
September 23, 2003	Rebecca Lobo, one of three original WNBA players, (together with Sheryl Swoopes and Lisa Leslie) signed by the league, retires after a seven-year career.
December 3, 2003	The Phoenix Mercury win the first pick in the WNBA Draft in the 2004 WNBA Draft Lottery.
December 17, 2003	The Board of Governors announces three rules changes. The three-point line moves from 19' 9" to 20' 61/4", and the lane is widened from 12' to the NBA width of 16'. The 30-second shot clock resets to 20 seconds (as opposed to 30 seconds under the previous rule) when a defensive foul or other defensive violation occurs with less than 20 seconds remaining on the shot clock.
January 6, 2004	The WNBA holds a Dispersal Draft to disseminate the players from the Cleveland Rockers. The Phoenix Mercury select forward Penny Taylor with the first overall selection.
April 17, 2004	The league holds the 2004 WNBA Draft, and Phoenix takes the University of Connecticut's Diana Taurasi as the #1 overall pick.
June 17, 2004	Ticha Penicheiro passes Teresa Weatherspoon to take over the number one spot in career assists.
July 29, 2004	Lisa Leslie scores her 4,000th career point and becomes the first WNBA player to reach the milestone.
August 2-31, 2004	The WNBA stops play to give players the opportunity to compete in the 2004 Olympic Games in Athens, Greece.
August 5, 2004	USA Basketball defeats the WNBA All-Stars 74-58 as the two teams face-off in the historic game at Radio City Music Hall in New York City. The game was a send off for the US Women's National Team as they prepared to compete in the 2004 Olympic Games in Athens.
September 10, 2004	Lisa Leslie records the WNBA's third triple-double, tying Margo Dydek's record for blocked shots in the process as her 29 points, 15 rebounds and 10 blocked shots leads Los Angeles to an 81-63 victory over the Detroit Shock.
October 12, 2004	The Seattle Storm win their first WNBA title against the Connecticut Sun before a sell-out crowd of 17,072. For the first time in WNBA history, all three games of the WNBA Finals were sell-outs.
	Seattle guard Betty Lennox averaged 22.3 points for the three games on her way to earning the series MVP.
December 1, 2004	The Charlotte Sting beat the odds to win the first pick in the 2005 WNBA Draft in the fourth annual WNBA Draft Lottery. Charlotte had only a 9.7 percent chance of capturing the first pick.

February 15, 2005

HISTORY



NBA Commissioner David Stern announces that the WNBA will be expanding to Chicago for the 2006 season. The February 8, 2005 Chicago Sky becomes the second WNBA team to be owned and run by an entity outside of the NBA. In 2003, the

> Connecticut Sun became the first independently owned and operated WNBA team. Donna Orender is appointed by David Stern as the second president of the WNBA.

April 16, 2005 The league holds the 2005 WNBA Draft, and Charlotte takes the University of Minnesota center Janel McCarville as the

#1 overall pick.

Sheila Johnson, co-founder of Black Entertainment Television, becomes the WNBA's first African-American female owner May 24, 2005

when she joined Ted Leonsis' Lincoln Holdings LLC, which in turn purchased the Washington Mystics from Washington

Wizards' owner Abe Pollin.

Katie Smith becomes the first woman in U.S. basketball history to score 5,000 points in her professional career (WNBA July 13, 2005

and ABL).

August 18, 2005 Anne Donovan becomes the first female WNBA coach – and fourth overall in the league – to win 100 games.

September 18, 2005 Sheryl Swoopes becomes the first three-time WNBA Most Valuable Player in league history.

September 20, 2005 The Sacramento Monarchs clinch the 2005 WNBA Championship, bringing the city of Sacramento their first basketball

October 24, 2005 The Minnesota Lynx beat the odds to win the first pick in the 2006 WNBA Draft in the fifth annual WNBA Draft Lottery.

Minnesota had only a 16.7 percent chance of capturing the first pick.

February 1, 2006 The WNBA announces the 2006 WNBA Draft and Pre-Draft Camp will be held in Boston, site of the NCAA Women's Final Four. The WNBA events will conclude a week-long celebration of women's basketball emanating from Boston.

April 5, 2006 The league holds the 2006 WNBA Draft, and Minnesota takes the Louisiana State University's Seimone Augustus as the

#1 overall pick.

The WNBA All-Decade Team is selected by fans, a panel of national and WNBA-market media and the league's current June 13, 2006

> players and coaches. The team is comprised of the 10 best and most influential players from its first 10 years of play. Players named are: Sue Bird, Tamika Catchings, Cynthia Cooper, Yolanda Griffith, Lauren Jackson, Lisa Leslie, Katie Smith, Dawn Staley, Sheryl Swoopes and Tina Thompson. Van Chancellor, who led the Houston Comets to consecutive WNBA

championships in the league's first four seasons, was named the WNBA's Coach of Decade.

July 12, 2006 The 2006 WNBA All-Star Game takes place at New York City's Madison Square Garden. Four rookies – Seimone Augustus,

Cappie Pondexter, Sophia Young and Candice Dupree – are named All-Stars. The East squad, led by All-Star MVP Katie Douglas of the Connecticut Sun, earns its first-ever victory with a 98-82 decision. Off the court, the inaugural All-Star Salute: Celebrating Inspiration Luncheon is a key highlight of the festivities as former Secretary of State Madeleine Albright

is the keynote speaker.

June 23, 2006 In a game against the San Antonio, Los Angeles Sparks center Lisa Leslie scores the 5,000th point in her WNBA career

and becomes the first player in WNBA history to reach that milestone.

August 10, 2006 Diana Taurasi scores a WNBA single-game record 47 points in a triple-overtime game against Houston. Taurasi would

also finish the 2006 season with new WNBA records for most points in a single-season (860) and highest scoring average

in a single season (25.3).

August 30, 2006 As part of the League's 10th Anniversary season, the WNBA Greatest Moment presented by AOL.com is unveiled during

Game 1 of the 2006 WNBA Finals. Fans, who were able to log on to www.aol.com/wnba, voted Teresa Weatherspoon's half-court, buzzer-beater – a shot that propelled the New York Liberty to victory in Game 2 of the 1999 WNBA Finals and on to a deciding Game 3 against the Houston Comets - as their favorite moment in the WNBA's 10-year history.

Lisa Leslie of the Los Angeles Sparks is named MVP for the third time in her career after having also earned the honor September 3, 2006

in 2001 and 2004. Leslie joined the Houston Comets' Sheryl Swoopes as the only players in WNBA history to capture

MVP honors three times.

September 9, 2006 The 2006 WNBA Finals see the Detroit Shock earn their second league championship when they topped the Sacramento Monarchs in the first WNBA Finals match up ever to reach a fifth and deciding game. The historic game featured a sellout

crowd of 19,671 at Joe Louis Arena in Detroit, the second highest Finals crowd in WNBA history. Detroit's Deanna Nolan

is named Finals MVP.

October 26, 2006 The Phoenix Mercury wins the sixth annual Draft Lottery and earns the top pick in the 2007 WNBA Draft. It marks the

first time that the team whose odds of winning the top pick were mathematically the smallest actually came away with the #1 pick.

November 7, 2006 The WNBA announces the creation of the Dawn Staley Community Leadership Award. The award will be presented to the player who best exemplifies the characteristics of a leader in the community and will reflect Staley's contagious

leadership, spirit, charitable efforts and love for the game.

The WNBA Board of Governors approves the sale of the Los Angeles Sparks to an investment group led by Katherine December 7, 2006

E. Goodman and Carla J. Christofferson.



MEDIA GUIDE 2011

December 13, 2006 The Charlotte Bobcats Organization announces that it will no longer operate the Charlotte Sting. The WNBA holds a Dispersal Draft to disseminate the players from the Charlotte Sting. The Chicago Sky select guard January 8, 2007 Monique Currie with the first overall selection. Rule changes are announced for the 2007 season and include the following: the backcourt rule requires offensive teams January 30, 2007 to bring the ball across the mid-court line within eight seconds rather than 10 seconds; the timeout rule requires that officials grant requests for a timeout (full or 20-second) by a player in the game or the head coach; and the teams will now be able to designate 11 active players and up to two inactive players on playoff rosters, with the ability to activate any inactive players on a game-by-game basis. January 31, 2007 The WNBA Board of Governors approves the sale of the Houston Comets to Hilton Koch/Hilton Acquisitions, LLC. Electronic Arts announces that six WNBA players are featured in a new videogame NBA STREET Homecourt. Sue Bird, February 16, 2007 Tamika Catchings, Lauren Jackson, Lisa Leslie, Sheryl Swoopes and Diana Taurasi are the first female professional athletes to ever be featured and go head-to-head with their male counterparts in a videogame. March 31, 2007 Former University of Texas Head Coach Jody Conradt becomes the inaugural recipient of the WNBA Inspiring Coach Award. April 4, 2007 The 2007 WNBA Draft presented by adidas takes place in Cleveland, marking the second straight year that the draft was held immediately following the NCAA Women's Division I Championship Game and conducted in the same city as the Final Four. The Phoenix Mercury make Lindsey Harding the top overall pick before trading her to the Minnesota Lynx in exchange for Tangela Smith. The fast-paced draft earned a place in league history when Jessica Davenport, the second overall pick, was subsequently traded from San Antonio to New York in exchange for all-star guard Becky Hammon and a future selection. It marked the first time in WNBA history that the top two picks were traded on Draft Day. The 2007 WNBA All-Star Game, the league's eighth such contest, is played in front of a sellout audience on July 15 at the July 15, 2007 Verizon Center in Washington, D.C. A crowd of 19,487 fans witnessed the East defeat the West, 103-99, as Cheryl Ford of the Detroit Shock clinched the MVP honors. A key highlight of the All-Star festivities in 2007 was the second annual All-Star Salute: Inspiring Women Luncheon, featuring keynote speaker and Secretary of State Dr. Condoleezza Rice. Signaling a major milestone in its second decade, the WNBA reaches an eight-year agreement with ESPN to have ABC, July 15, 2007 ESPN and ESPN2 televise games through the 2016 season. The agreement was announced in conjunction with the 2007 WNBA All-Star Game by Donna Orender, WNBA President, and John Skipper, ESPN Executive Vice President, Content. The agreement extends the WNBA's relationship with ESPN, which began with the league's inaugural season in 1997, to 20 seasons. July 24, 2007 Seattle's Lauren Jackson scores 47 points in a 97-96 overtime loss to the Washington Mystics, tying Diana Taurasi for the WNBA record for most points in a single game. Lauren Jackson scores her 4,000th career point during a 89-75 win over the Indiana Fever, becoming the youngest and July 27, 2007 fastest player in league history to reach the milestone, Jackson reaches the milestone in 209 games. September 5, 2007 Lauren Jackson is named MVP of the league for the second time in her career after having also earned the honor in 2003. Jackson led the WNBA in scoring, rebounding and double-doubles and was also named the WNBA's Player of the Week on five occasions. Jackson joined Lisa Leslie, Sheryl Swoopes and Cynthia Cooper as the only players in WNBA history to capture multiple MVP honors. September 16, 2007 The 2007 WNBA Finals see the Phoenix Mercury win their first-ever championship behind the play of Diana Taurasi. Penny Taylor and Cappie Pondexter, who was named Finals MVP. The Mercury capped the most exciting WNBA season ever by defeating the defending champion Detroit Shock in five games. It marked the first time that a the WNBA Championship has been won on the road, and Mercury head coach Paul Westhead became the first head coach to win both a WNBA title and an NBA title (1980, Los Angeles Lakers). Total attendance for the 2007 WNBA Finals between the Phoenix Mercury and the Detroit Shock was 74,178, establishing a new all-time WNBA Finals record. In addition, Game 5's crowd of 22,076 at The Palace of Auburn Hills tied the all-time, single-game attendance record for the WNBA Finals (also set on Sept. 16 2003 of the 2003 WNBA Finals, Los Angeles at Detroit). October 17, 2007 WNBA President Donna Orender announces that the City of Atlanta was awarded a WNBA expansion team for the 2008 season. The new team will be owned and operated by Atlanta businessman J. Ronald Terwilliger. The Los Angeles Sparks win the seventh annual Draft Lottery and earned the top pick in the 2008 WNBA Draft. The October 23, 2007 Sparks won the lottery for the first time in franchise history, after tying the Minnesota Lynx for fewest wins in 2007. January 23, 2008 The Atlanta expansion franchise unveils their team name, logo and colors. The Atlanta Dream's color scheme will consist of sky blue and red. January 28, 2008 The WNBA and the WNBAPA sign the league's third collective bargaining agreement covering six seasons, commencing with the 2008 season and continuing through 2013.

HISTORY



January 29, 2008 Rule changes are announced for the 2008 season and include the following: the inbounding rule will permit a player

to pass the ball anywhere (frontcourt or backcourt) on the court during the final minute of the fourth period and the final minute of any overtime period; players not occupying lane spaces shall now remain behind the three-point line (above the free-throw line extended) during free-throws; and instant-replay rules will now require automatic video reviews by the officiating crew in the case of flagrant fouls that result in ejections and other player altercations.

February 6, 2008 The WNBA holds an Expansion Draft to build the inaugural roster of the Atlanta Dream. The Dream selected one player from each team, including Betty Lennox, Katie Feenstra, Erika DeSouza and Kristin Haynie. The Dream also orchestrated

trades for Iziane Castro Marques and Ivory Latta.

February 28, 2008 Force 10 Hoops, L.L.C., the entity owned by Seattle businesswomen and civic leaders Anne Levinson, Ginny Gilder, Lisa

Brummel and Dawn Trudeau, purchases the Seattle Storm. Seven WNBA teams now fall under the independent ownership model: the Atlanta Dream, Chicago Sky, Connecticut Sun, Houston Comets, Los Angeles Sparks, Seattle Storm and Washington Mystics.

and washington wystics.

April 4, 2008 North Carolina State Head Coach Kay Yow is honored with the WNBA's Inspiring Coach Award during the Women's Final

Four activities in Tampa, Florida.

April 9, 2008 The 2008 WNBA Draft presented by adidas takes place in Tampa, marking the third year that the draft was held

immediately following the NCAA Women's Division I Championship Game and conducted in the same city as the Final Four. Candace Parker, Sylvia Fowles and Candice Wiggins were selected as the top three overall picks.

May 17, 2008 Candace Parker of the Los Angeles Sparks nearly posts a triple-double in her pro debut on vs. Phoenix. She had 34 points,

12 rebounds and 8 assists. Her 34 points broke the record for a rookie in a debut game.

May 29, 2008 On May 29 in a double-overtime loss at Indiana, Candace Parker becomes the first player in WNBA history to record a 5x5, which is total of five or more in five different categories. Parker had 16 points, 16 rebounds, six blocks, five assists

and five steals.

June 6, 2008 Tina Thompson of the Houston Comets becomes just the second player in WNBA history to reach the 5,000 point

milestone, joining Lisa Leslie.

June 22& 24, 2008 Candace Parker dunks in back-to-back games, joining Lisa Leslie as the only players to have dunked in a WNBA game.

June 28, 2008 Lisa Leslie of the Los Angeles Sparks becomes the first WNBA player to record 3,000 career rebounds.

July 30, 2008 Robin Roberts, co-anchor of ABC News' Good Morning America, is honored as the recipient of the 2008 WNBA Inspiration Award. Roberts is the keynote speaker at the WNBA Inspiring Women Luncheon in San Francisco, an event

that also honored the U.S. Olympic Women's Basketball Team and served as a final send-off to the Beijing for the

Olympic Games.

July 28-Aug. 27, 2008 The WNBA stops play to give players the opportunity to compete in the 2008 Olympic Games in Beijing, China. The U.S. Olympic Women's Basketball Team defeated Australia in the gold medal game, while Russia defeated China for the

U.S. Olympic Women's Basketball Team defeated Australia in the gold medal game, while Russia defeated China for the bronze. The United States has now won four consecutive Olympic gold medals.

August 31, 2008 Katie Smith of the Detroit Shock reaches the 5,000 career point milestone, joining Lisa Leslie and Tina Thompson.

September 5, 2008 Ticha Penicheiro of the Sacramento Monarchs becomes the first player in WNBA history to record 2,000 career assists.

October 3, 2008 Los Angeles Sparks forward Candace Parker is named the Hanns-G 'Go Beyond' Rookie of the Year as well as the WNBA Most Valuable Player presented by T-Mobile. It marks the first time a rookie won both awards in the same year. The top

Most Valuable Player presented by T-Mobile. It marks the first time a rookie won both awards in the same year. The top overall pick in the 2008 WNBA Draft, Parker capped a season in which she also earned All-WNBA First Team honors, two Hanns-G 'Go Beyond' Rookie of the Month Awards (May and July), one Player of the Week Award (Aug. 31) and

the Peak Performer Rebounding Award.

October 5, 2008 The 2008 WNBA Finals see the Detroit Shock sweep the San Antonio Silver Stars in three games. The Shock earned their

third championship in six years. Detroit's Katie Smith was named Finals MVP.

December 2, 2008 The League announces that the Houston Comets, an original member of the WNBA, would suspend operations.

December 9, 2008 The WNBA holds a Dispersal Draft of the Houston Comets players. Teams drafted in inverse order of their regular-season

finish in 2008.

The Atlanta Dream selected Sancho Lyttle with the first pick, the Washington Mystics chose Matee Ajavon with the second

selection and the Chicago Sky took Mistie Williams with the third pick.

December 9, 2008 The Atlanta Dream win the eighth annual WNBA Draft Lottery and earned the top pick in the 2009 WNBA Draft. The winning team had 420 chances out of 1,000 to receive the first overall selection. The lottery went exactly according to

odds for the first time in WNBA history.

February 5, 2009 The WNBA Board of Governors votes to allow the expanded use of instant replay by game officials. The two modifications will allow referees to use instant replay 1.) to determine at any point during a game whether a field goal was correctly

will allow reterees to use instant replay 1.) to determine at any point during a game whether a field goal was correctly scored as a two- or three-point field goal, and, for the purposes of awarding the correct number of free throws, whether a shooter was fouled while taking a two- or three-point attempt and 2.) when the game clock malfunctions during a play concluding with no time remaining on the clock (0:00) at the end of any quarter or purpose.

concluding with no time remaining on the clock (0:00) at the end of any quarter or overtime period.



MEDIA GUIDE 2011

April 7, 2009	University of Tennessee head coach Pat Summit is named the recipient of the WNBA's Inspiring Coach Award.
April 9, 2009	The 2009 WNBA Draft presented by adidas takes place at the NBA Entertainment studios in Secaucus, NJ. Angel McCoughtry, Marissa Coleman and Kristi Toliver were selected as the top three overall picks.
May 13, 2009	WNBA LiveAccess, a new feature on WNBA.com that provides fans with free access to more than 200 live game Webcasts, is launched and allows fans around the world to access live game Webcasts on individual team Web sites.
June 1, 2009	The Phoenix Mercury announces a groundbreaking marquee partnership with LifeLock to launch the first-ever branded jersey in WNBA or NBA history. The LifeLock name will appear on the front of Phoenix Mercury player jerseys and on warm-up suits through the 2011 season.
June 5, 2009	The Los Angeles Sparks reach an agreement with the Farmer's Insurance Group of Companies to become the second team to secure a marquee partnership and wear branded jerseys. The Farmer's Insurance Group of Companies name and logo will appear on player jerseys.
June 14, 2009	Tamika Raymond is named the recipient of the 2009 Dawn Staley Community Leadership Award.
July 17, 2009	Sue Bird of the Seattle Storm reaches the 3,000-point plateau, becoming just the third player in league history to score 3,000 points and hand out 1,000 career assists. (Shannon Johnson and Vickie Johnson)
July 29, 2009	Cokie Roberts, political commentator for ABC News, senior news analyst for NPR News, and bestselling author, is honored as the recipient of the 2009 WNBA Inspiration Award. Roberts served as the keynote speaker at the WNBA Inspiring Women Luncheon in Chicago.
August 10, 2009	Lisa Leslie of the Los Angeles Sparks becomes the first player in WNBA history to record 6,000 career points.
August 15, 2009	Lauren Jackson of the Seattle Storm scores her 5,000th point against the Atlanta Dream, becoming the youngest and fastest player in league history to reach the milestone. Jackson joins Lisa Leslie, Tina Thompson and Katie Smith as the WNBA'S 5,000 point scorers.
September 5, 200	Diana Taurasi of the Phoenix Mercury scores her 4,000th point, eclipsing Lauren Jackson as the youngest and fastest player in league history to reach the milestone. Taurasi accomplishes the feat in 197 games.
September 26, 20	Usa Leslie tallies 22 points and 9 rebounds in the final game of her WNBA career as the Los Angeles Sparks are defeated by the Phoenix Mercury in the Western Conference Finals. Leslie had previously announced that 2009 would be her final season, and retires as the all-time WNBA leader in points (6,263) and rebounds (3,307).
September 29, 20	09 The Mercury's Diana Taurasi wins the WNBA Most Valuable Player Award presented by Kia Motors, marking the first MVP honor of her professional career. Taurasi tallied 20.4 points per game and recorded 20+ points in 20 games in 2009.
October 9, 2009	The Phoenix Mercury defeats the Indiana Fever to clinch the WNBA Championship for the second time in three years. Finals MVP Diana Taurasi, Cappie Pondexter and Penny Taylor led the Mercury and held off a late rally by the tenacious Indiana Fever for a 94-86 victory in the deciding Game 5. The 2009 WNBA Finals also featured three sellouts plus the highest total attendance figure (82,018) in WNBA Finals history. Overall, average attendance for the 2009 WNBA Playoffs increased 18.5% over 2008 (9,979 vs. 8,420).
October 20, 2009	The Detroit Shock relocates to Tulsa, Oklahoma under the ownership of Bill Cameron, David Box and Tulsa Pro Hoops, LLC. Nolan Richardson is named the team's general manager and head coach.
October 29, 2009	Kathy Betty becomes managing partner of the Atlanta Dream after the investment group Dream Too, LLC purchases the team from Terwilliger.
November 5, 200	9 The Minnesota Lynx win the ninth annual WNBA Draft Lottery and earned the top pick in the 2010 WNBA Draft. Minnesota had 428 chances out of 1,000 to receive the first overall selection by virtue of owning New York's combinations (261) in addition to its own (167).
November 20, 20	O9 The Maloof Family announces that they will no longer operate the Sacramento Monarchs.
December 4, 200	The WNBA Competition Committee and Board of Governors approves the expanded use of instant replay by game officials in the following situations: 1.) To determine at any point during the game whether a 24-second shot clock violation occurred prior to the release of a successful field goal attempt or prior to a foul being committed and 2.) To determine during the last minute of regulation play and the last minute of any overtime period which player last touched the ball prior to it going out-of-bounds or whether the ball was last touched simultaneously by two opponents.
December 14, 200	The WNBA holds a Dispersal Draft of the Sacramento Monarchs players. The New York Liberty selected Nicole Powell with the first pick while the Minnesota Lynx chose Rebekkah Brunson second and the Connecticut Sun took DeMya Walker with the third selection. The Chicago Sky selected Courtney Paris and the San Antonio Silver Stars took Laura Harper to round out the top five picks. Teams drafted in inverse order of their regular-season finish in 2009.
January 23, 2010	The Tulsa franchise, with new ownership that brought the team from its former home in Detroit, announces it will keep the name "Shock," and unveils a new logo and color scheme featuring black, red and gold.
April 8, 2010	The 2010 WNBA Draft presented by adidas takes place at the NBA Entertainment studios in Secaucus, NJ. Tina Charles, Monica Wright, Kelsey Griffin, Epiphanny Prince and Jayne Appel, respectively, were the top five selections.

May 15, 2010

August 8, 2010



The newly relocated Shock – complete with new ownership, a new head coach in Nolan Richardson, new colors and a

Tina Thompson surpasses Lisa Leslie's WNBA career scoring mark of 6,263, making her the highest scoring player in

new logo - tip-off their first game in Tulsa, Oklahoma.



7 tagast 0, 2010	league history.
August 13, 2010	Phoenix's Tangela Smith plays in her 411th career game, breaking Vickie Johnson's previous record for most career games played.
August 15, 2010	In a game against Indiana, rookie Tina Charles of the Connecticut Sun sets WNBA single-season records for most double-doubles and total rebounds in a single season.
September 7, 2010	Atlanta's Angel McCoughtry scores a WNBA Playoffs record 42 points in Game Two of the Eastern Conference Finals, a 105-93 victory over the New York Liberty. In that same game, New York's Cappie Pondexter tallies 36 points. Their combined total of 78 points set a WNBA record for most total points by two players in the same post-season game.
September 16, 2010	The Seattle Storm won the 2010 WNBA championship by defeating the Atlanta Dream 87-84 in Game 3 of the WNBA Finals in Atlanta's Philips Arena. The Storm swept the Dream 3-0 in the best-of-five series and Seattle center Lauren Jackson, the league's regular season MVP, was named MVP of The Finals. It is the Storm's second championship and first since 2004.
December 3, 2010	Donna Orender steps down as WNBA President to launch her own marketing, media and strategy company.
February 28, 2011	As part of WNBA Live - Manchester 2011 – a new, multiyear partnership between the Manchester (Eng.) City Council and the NBA, WNBA and USA Basketball – it is announced that the Atlanta Dream will participate in the first WNBA game to be played in Europe. The game is set for May 29, 2011 vs. Standard Life Team GB (Great Britain's national team) at Manchester Evening News Arena. The partnership will promote women in sport and encourage participation in team sports.
March 3, 2011	At a press conference at the AT&T Center in San Antonio, the WNBA announces that the Silver Stars will host the 2011 All-Star Game for the first time in franchise history. The contest, set for Saturday, July 23, is to be the second WNBA All-Star Game played in a Western Conference venue and the first since the 2000 game was held in Phoenix.
March 8, 2011	In honor of Women's History Month and International Women's Day, the WNBA officially announced plans to celebrate its 15th season. Among those would be the selection of the Top 15 Players and the Top 15 Moments in league history. Key among other planned celebrations would be a nationally televised game (ESPN2) in which the New York Liberty would visit the Los Angeles Sparks on June 21, fifteen years to the date of the league's inaugural game in 1997 featuring those same two teams.
March 28, 2011	Sheryl Swoopes, 40, returns to the WNBA, signing to play with the Tulsa Shock after a two-year hiatus. An inaugural member of the WNBA and a member of the league's All-Decade Team selected in 2006, Swoopes resume includes four WNBA championships as a member of the Houston Comets (1997-2000), three league MVP awards (2000, 2002, 2005) and three Defensive Player of the Year honors (2000, 2002, 2003).
April 7, 2011	The Washington Mystics sign a marquee partnership with Inova Health System, becoming the fifth WNBA team to have such a partnership. Players will wear Inova Hospital System's name and logo on the front of their home and away jerseys during the 2011 WNBA season.
April 7, 2011	The WNBA and partner adidas unveiled new uniforms for all 12 teams featuring Revolution 30 technology and women's basketball specific TECHFIT base layers.
April 11, 2011	The WNBA becomes the first professional sports league to conduct its annual Draft at ESPN headquarters in Bristol, Conn. The Minnesota Lynx made Maya Moore the top overall selection of the 2011 WNBA Draft presented by adidas. Australian native Elizabeth Cambage, selected second by the Tulsa Shock, and Courtney Vandersloot, tapped third by the Chicago Sky, rounded out the top three picks.
April 21, 2011	Laurel J. Richie, a veteran of more than three decades in consumer marketing, corporate branding, public relations and corporate management, is appointed President of the WNBA, NBA Commissioner David Stern announced. Laurel leaves her post as Senior Vice President and Chief Marketing Officer for Girl Scouts of the USA to join the WNBA.



2011 MEDIA GUIDE PLAYOFFS



ALL-TIME PLAYOFF RESULTS

1007 WNRA	SEMIFINALS VS.	NEW VODE	IIREDTV
199/ VVINDA	SEIVIITIINALS VS.	MENN TORK	LIDERII

NO.	W-L	DATE	SITE	PHO/OPP	SERIES	HIGH SCORER	HIGH REB.	SCORER	ATTENDANCE
1.	L	8/28	AWA	41-59	0-1	Askamp/Gillom 9	Gillom 7	Lobo 16	16,751

1998 WNBA SEMIFINALS VS. CLEVELAND ROCKERS

NO.	W-L	DATE	SITE	PHO/OPP	SERIES	PHOENIX HIGH SCORER	PHOENIX HIGH REB.	OPP. HIGH SCORER	ATTENDANCE
1.	W	8/22	AWA	78-68	1-0	Gillom 21	Gillom 5	Fijalkowski 20	11,631
2.	L	8/24	Gund	66-67	1-1	Gillom 27	Gillom 10	Edwards 18	10,465
3.	W	8/25	Gund	71-60	2-1	Pettis 27	Pettis 11	Fiialkowski 17	8.420

1998 WNBA FINALS VS. HOUSTON COMETS

NO.	W-L	DATE	SITE	PHO/OPP	SERIES	PHOENIX HIGH SCORER	HIGH REB.	SCORER	ATTENDANCE
1.	W	8/27	AWA	54-51	1-0	Gillom 15	Griffiths 12	Cooper 29	13,634
2.	L	8/29	Compaq	69-74 (OT)	1-1	Timms 21	Gillom 9	Cooper 27	16,285
3.	L	9/01	Compaq	71-80	1-2	Griffiths 24	Gillom 6	Cooper 23	16,285

2000 WNBA FIRST ROUND VS. LOS ANGELES SPARKS

NO.	W-L	DATE	SITE	PHO/OPP	SERIES	PHOENIX HIGH SCORER	PHOENIX HIGH REB.	OPP. HIGH SCORER	ATTENDANCE
1.	L	8/11	AWA	71-86	0-1	Reed 17	Harrison 9	Leslie 20	6,167
2.	L	8/13	LA	76-101	0-2	Gillom/Harrison 16	Griffiths 6	Leslie 29	9,811

2007 WNBA CONFERENCE SEMIFINALS VS. SEATTLE STORM

NO.	W-L	DATE	SITE	PHO/OPP	SERIES	PHOENIX HIGH SCORER	PHOENIX HIGH REB.	OPP. HIGH SCORER	ATTENDANCE
1.	W	8/24	Key	101-84	1-0	Taylor/Taurasi 22	Smith 10	Lennox 23	8,833
2.	W	8/26	USAC	95-89	2-0	Pondexter 25	Smith 8	Jackson 22	7,428

2007 WNBA CONFERENCE FINALS VS. SAN ANTONIO SILVER STARS

NO.	W-L	DATE	SITE	PHO/OPP	SERIES	PHOENIX HIGH SCORER	HIGH REB.	HIGH SCORER	ATTENDANCE
1.	W	8/30	AT&T	102-100	1-0	Pondexter 26	Taylor 14	Hammon 32	14,592
2.	W	9/1	USAC	98-92	2-0	Pondexter 33	Smith 12	Young 19	8,106

2007 WNBA FINALS VS. DETROIT SHOCK

NO.	W-L	DATE	SITE	PHO/OPP	SERIES	PHOENIX HIGH SCORER	PHOENIX HIGH REB.	OPP. HIGH SCORER	ATTENDANCE
1.	L	9/5	Det	100-108	0-1	Taylor 32	Taylor 7	Pierson 26	10,513
2.	W	9/8	Det.	98-70	1-1	Taurasi 30	Smith 10	Nolan 12	16,752
3.	L	9/11	USAC	83-88	1-2	Taurasi 22	Taylor 9	Smith 22	12,024
4.	W	9/13	USAC	77-76	2-2	Pondexter 26	Taylor 9	Pierson 23	12,813
5.	W	9/16	Det.	108-92	3-2	Taylor 30	Taurasi 7	Nolan 27	22,076

PLAYOFFS W



ALL-TIME PLAYOFF RESULTS (cont'd)

2009 WNBA CONFERENCE SEMIFINALS VS. SAN ANTONIO SILVER STARS

NO.	W-L	DATE	SITE	PHO/OPP	SERIES	PHOENIX HIGH SCORER	PHOENIX HIGH REB.	OPP. HIGH SCORER	ATTENDANCE
1.	L	9/17	AT&T	91-92	0-1	Taylor 18	Taurasi 7	Young 24	5,721
2.	W	9/19	USAC	106-78	1-1	Taurasi 24	Bonner 13	Young 19	7,267
3.	W	9/21	USAC	100-92	2-1	Taurasi 30	T. Smith 8	Hammon 29	6,896

2009 WNBA CONFERENCE FINALS VS. LOS ANGELES SPARKS

NO.	W-L	DATE	SITE	PHO/OPP	SERIES	PHOENIX HIGH SCORER	PHOENIX HIGH REB.	OPP. HIGH SCORER	ATTENDANCE
1.	W	9/23	UCLA	103-94	1-0	Taurasi 28	T. Smith 6	Parker 28	6,389
2.	L	9/25	USAC	76-87	1-1	Taurasi 25	Pondexter 7	Parker 24	7,6268
3.	W	9/26	USAC	85-74	2-1	Taurasi 21	Taurasi 7	Leslie 22	7,226

2009 WNBA FINALS VS. INDIANA FEVER

NO.	W-L	DATE	SITE	PHO/OPP	SERIES	PHOENIX HIGH SCORER	PHOENIX HIGH REB.	OPP. HIGH SCORER	ATTENDANCE
1.	W	9/29	USAC	120-116 (OT)	1-0	Taylor/Pondexter 23	Taurasi 9	Douglas 30	11,617
2.	L	10/1	USAC	84-93	1-1	Taurasi 20	Taurasi 7	Catchings 19	16,758
3.	L	10/4	Conseco	85-86	1-2	Pondexter 23	T. Smith 10	Hoffman 18	18,165
4.	W	10/7	Conseco	90-77	2-2	Pondexter 22	Willingham 8	Catchings 24	18,165
5.	W	10/9	USAC	94-86	3-2	Taurasi 26	T. Smith 8	Sutton-Brown 22	17,313

2010 WNBA CONFERENCE SEMIFINALS VS. SAN ANTONIO SILVER STARS

NO.	W-L	DATE	SITE	PHO/OPP	SERIES	HIGH SCORER	HIGH REB.	SCORER	ATTENDANCE
1.	W	8/26	USAC	106-93	1-0	Dupree 32	Dupree 8	Hammon 19	8,927
2.	W	8/28	AT&T	92-73	2-0	Taurasi 23	Dupree 11	Hammon 21	6,763

2010 WNBA CONFERENCE FINALS VS. SEATTLE STORM

NO.	W-L	DATE	SITE	PHO/OPP	SERIES	PHOENIX HIGH SCORER	PHOENIX HIGH REB.	OPP. HIGH SCORER	ATTENDANCE
1.	L	9/2	Key	74-82	0-1	Taylor 16	Dupree 11	Jackson 23	9,686
2	- 1	9/5	LISAC	88-91	0-2	Taurasi 28	T Smith 7	Cash 23	9.010



PHOENIX/NEW YORK 1997 SEMI-FINALS

In the inaugural WNBA season, the Phoenix Mercury made it all the way to the WNBA playoffs. With eight teams in the league and four in each conference, only four teams would advance to the playoffs. The East was made up of Charlotte, Cleveland, New York and Houston, while the West was made up of Phoenix, Los Angeles, Sacramento and Utah. The playoff series included two rounds of single elimination games. Phoenix faced New York in their first playoff appearance in front of a sold out crowd at America West Arena on 8/28. The closest the Mercury came to the lead was in the first half when they were down by one point (8-7). Phoenix fought a losing battle as they went on a 6-0 run late in the second half, but it wasn't enough momentum to keep the Mercury alive. Phoenix only came within five points the second half as New York defeated Phoenix 59-41. Phoenix was led by the efforts of Jennifer Gillom scoring nine points and grabbing seven rebounds while Marlies Askamp added nine points, New York went on to meet Houston in the WNBA Finals. The Comets defeated the Liberty, 65-51, at the Compag Center on 8/30.

SEMI-FINALS (PHOENIX O, NEW YORK 1)

DATE	OPPONENT	SCORE	W-L	MERCURY HIGH PTS	MERCURY HIGH REBS	OPPONENT HIGH PTS	OPPONENT HIGH REBS
8/28/97	vs. New York	41-59	L	Askamp 9 Gillom 9	Gillom 7	Lobo 16	Hampton 14

(1-0) NEW YO	ORK LI	BERT	Υ 1	997 I	PLAYOFFS	/ SE	MIFINAL	S											
PLAYER	G-GS	MIN	FG-FGA	PCT	3FG-FGA	PCT	FT-FTA	PCT	OFF	DEF	TOT	AST	PF-DQ	STL	TO.	BLK	PTS	AVG	н
Lobo	1-1	34	6-13	.462	0-2	.000	4-8	.500	4	5	9	4	5-0	0	4	3	16	16.0	16
Hampton	1-1	35	4-6	.667	0-0		6-6	1.000	2	12	14	1	1-0	0	1	1	14	14.0	14
Johnson	1-1	34	5-10	.500	0-0		1-2	.500	0	7	7	2	1-0	1	1	1	11	11.0	11
Witherspoon	1-1	36	3-10	.300	1-1	1.000	0-0		1	6	7	2	3-0	3	3	2	7	7.0	7
Weatherspoon	1-1	40	3-4	.750	0-0		0-0		0	1	1	5	2-0	0	7	0	6	6.0	6
Trice	1-0	5	1-1	1.000	0-0		1-1	1.000	0	1	1	0	3-0	1	1	0	3	3.0	3
Wicks	1-0	6	1-3	.333	0-0		0-0		0	2	2	1	2-0	0	2	1	2	2.0	2
Ford	1-0	10	0-3	.000	0-1	.000	0-0		0	0	0	0	2-0	2	0	0	0	0.0	0
LIBERTY	1	200	23-50	.460	1-4	.250	12-17	.706	7	34	41	15	19-0	7	19	8	59	59.0	59
OPPONENTS	1	200	15-67	.224	1-11	.091	10-14	.714	14	18	32	9	17-0	11	13	3	41	41.0	41

(0-1) PHOENIX MERCURY 1997 PLAYOFFS / SEMIFINALS

PLAYER	G-GS	MIN	FG-FGA	PCT	3FG-FGA	PCT	FT-FTA	PCT	OFF	DEF	TOT	AST	PF-DQ	STL	TO	BLK	PTS	AVG	н
Askamp	1-0	19	2-6	.333	0-0		5-5	1.000	1	1	2	1	3-0	0	0	1	9	9.0	9
Gillom	1-1	31	4-11	.364	1-3	.333	0-0		2	5	7	1	2-0	2	2	0	9	9.0	9
Foster	1-1	29	3-9	.333	0-0		1-2	.500	2	3	5	1	2-0	3	1	0	7	7.0	7
Timms	1-1	40	1-11	.091	0-2	.000	3-5	.600	1	3	4	1	5-0	4	2	0	5	5.0	5
Webb	1-1	33	2-9	.222	0-0		1-2	.500	3	3	6	2	4-0	0	1	0	5	5.0	5
Pettis	1-1	27	2-15	.133	0-5	.000	0-0		3	3	6	2	1-0	2	2	0	4	4.0	4
Hagiwara	1-0	11	1-2	.500	0-1	.000	0-0		0	0	0	0	0-0	0	3	1	2	2.0	2
Jackson	1-0	8	0-4	.000	0-0		0-0		2	0	2	1	0-0	0	0	0	0	0.0	0
Lieberman-Clin	e 1-0	1	0-0		0-0		0-0		0	0	0	0	0-0	0	0	1	0	0.0	0
Williams	1-0	1	0-0		0-0		0-0		0	0	0	0	0-0	0	0	0	0	0.0	0
MERCURY	1	200	15-67	.224	1-11	.091	10-14	.714	14	18	32	9	17-0	11	13	3	41	41.0	41
OPPONENTS	1	200	23-50	.460	1-4	.250	12-17	.706	7	34	41	15	19-0	7	19	8	59	59.0	59

PLAYOFFS

.818 38 59 97 50 59-0 26 45 6 195 65.0 68

.833 30 66 96 57 60-1 25 42 5 215 71.7 78



1998 PLAYOFFS

PHOENIX/CLEVELAND 1998 SEMI-FINALS

The WNBA playoffs changed for the better in 1998. The same rules applied from the 1997 season, with four teams with the best records advancing, but the series changed from two rounds of single elimination games to two rounds of the best of three series. For the second year, Phoenix made it into the post season. In front of their home crowd, the Mercury posted a 78-68 victory over the Rockers in Game One on 8/22. Phoenix dominated the second half, with Jennifer Gillom posting 13 points. Phoenix then traveled to Cleveland on 8/24 for Game Two of the series. The Mercury came out strong in the first half but the Rockers slowly took the lead. Phoenix had a one-point advantage and a minute left to play when Merlakia Jones of Cleveland hit a lay-up for 67-66 win. Gillom hit 19 of her 27 points in the second half but it was not enough to give the Mercury the victory. The series was tied at one game a piece and the Mercury needed a win to advance to the WNBA Finals. Game Three was a battle at Cleveland on 8/25. The first half was a war with neither team being ahead by more than seven points at a time. The high energy from Bridget Pettis in the first half carried over into the second half as the Mercury dominated and won, 71-60. Pettis ended the game with 27 points, 14 points in the first half, and 11 rebounds, helping Phoenix get to the WNBA Finals. Gillom led the Mercury in the Cleveland series posting 19.7 ppg and 7.3 rpg in three games. The Mercury won the semi-final series, 2-1 and advanced themselves to the WNBA Finals, where they would face their season rivals, the Houston Comets.

SEMI-FINAL (PHOENIX 2, CLEVELAND 1)

DATE	OPPONENT	SCORE	W-L	MERCURY HIGH PTS	MERCURY HIGH REBS	OPPONENT HIGH PTS	OPPONENT HIGH REBS
8/22/98	vs. Cleveland	78-68	W	Gillom 21	Gillom 5 Reed 5	Fijalkowski 20	Fijalkowski 9
8/24/98 8/25/98	at Cleveland at Cleveland	66-67 71-60	L W	Gillom 27 Pettis 27	Gillom 10 Pettis 11	Edwards 18 Fijalkowski 17	Braxton 10 Fijalkowski 11

(1-2) CLEVELA	(1-2) CLEVELAND ROCKERS					1998 PLAYOFFS / SEMIFINALS													
PLAYER	G-GS	MIN	FG-FGA	PCT	3FG-FGA	PCT	FT-FTA	PCT	OFF	DEF	TOT	AST	PF-DQ	STL	TO	BLK	PTS	AVG	н
Fijalkowski	3-3	107	17-40	.425	0-1	.000	19-22	.864	6	21	27	4	13-0	2	5	2	53	17.7	20
Braxton	3-3	83	10-26	.385	0-1	.000	12-14	.857	9	10	19	6	9-0	2	7	0	32	10.7	18
Edwards	3-3	95	12-33	.364	1-6	.167	4-7	.571	4	6	10	10	5-0	6	8	0	29	9.7	18
Jones	3-0	65	11-24	.458	1-2	.500	4-4	1.000	5	7	12	1	7-0	0	3	0	27	9.0	10
Nemcova	3-3	92	9-28	.321	1-5	.200	2-2	1.000	4	5	9	14	10-0	2	8	2	21	7.0	9
McConnell Serio	3-3	99	7-14	.500	3-7	.429	2-3	.667	3	4	7	15	9-0	8	9	1	19	6.3	8
Scott	3-0	26	4-12	.333	0-0		1-1	1.000	3	4	7	0	4-0	0	0	1	9	3.0	5
Brown	3-0	21	2-6	.333	0-0		1-2	.500	3	0	3	0	2-0	5	5	0	5	1.7	3
Johnson	2-0	12	0-3	.000	0-2	.000	0-0		1	2	3	0	0-0	1	0	0	0	0.0	0

250 45-55

40-48

(2-1) PHOEN	NIX MERCURY	1998 PLAYOFFS /	/ SEMIFINAL	S		
DI AVED	G-GS MIN EG-E	CA DCT 3EC-ECA I	DCT ET-ETA	DCT	OFF DEF TOT ACT DE DO CTI TO RIK DTC AVC. HI	

6-24

13-32 406

600 72-186 387

600 81-182 .445

ROCKERS

OPPONENTS

3

PLAYEK	G-G2	INIIN	FG-FGA	PCI	3FG-FGA	PCI	FI-FIA	PCI	OFF	DEF	101	ASI	Ի -ԽQ	SIL	10	BLK	PIS	AVG	ш	
Gillom	3-3	105	22-48	.458	5-8	.625	10-11	.909	3	19	22	1	12-0	4	9	1	59	19.7	27	
Pettis	3-3	97	18-35	.514	2-8	.250	13-14	.929	7	7	14	9	4-0	6	5	1	51	17.0	27	
Griffiths	3-3	72	14-28	.500	3-5	.600	4-6	.667	7	8	15	8	7-0	1	4	1	35	11.7	14	
Timms	3-3	99	7-20	.350	3-7	.429	5-5	1.000	0	6	6	17	9-0	4	8	0	22	7.3	16	
Reed	3-0	45	8-19	.421	0-1	.000	2-2	1.000	5	10	15	3	5-0	1	4	0	18	6.0	8	
Stepanova	1-0	9	3-5	.600	0-0		0-0		1	1	2	1	6-1	1	0	1	6	6.0	6	
Askamp	3-0	29	4-9	.444	0-0		1-4	.250	3	7	10	1	5-0	0	2	0	9	3.0	6	
Foster	3-0	25	1-5	.200	0-0		4-4	1.000	2	2	4	0	3-0	4	2	0	6	2.0	6	
Webb	3-3	93	2-8	.250	0-2	.000	1-2	.500	2	4	6	12	9-0	1	7	1	5	1.7	2	
Harrower	3-0	22	2-4	.500	0-1	.000	0-0		0	2	2	5	0-0	2	1	0	4	1.3	4	
Kuklova	1-0	4	0-1	.000	0-0		0-0		0	0	0	0	0-0	1	0	0	0	0.0	0	
MERCURY	3	600	81-182	.445	13-32	.406	40-48	.833	30	66	96	57	60-1	25	42	5	215	71.7	78	
OPPONENTS	3	600	72-186	.387	6-24	.250	45-55	.818	38	59	97	50	59-0	26	45	6	195	65.0	68	



PHOENIX/HOUSTON 1998 WNBA FINALS

Head Coach Cheryl Miller led her team to the WNBA Finals where they met Houston in a best of three game series. In Game One of the Finals, in front of a packed America West Arena, Phoenix defeated Houston 54-51 on 8/27. With two minutes left to play, a lay-up by Jennifer Gillom and a free throw by Michelle Griffiths, secured the Mercury win. The Mercury then traveled to Houston for what would be a battle till the end. Phoenix dominated Game Two on 8/29, until Houston went on an 11-0 run with two minutes left to play. Michele Timms was fired up as she led the Mercury with 21 points, 12 of which came in the first half. Then with under a minute left to play, Cynthia Cooper kept Houston alive with a jump shot, which sent the game into overtime (66-66). The Mercury fought to stay on top but Gillom's three points were the only numbers they posted in overtime. The Mercury fell 74-69 in overtime. With the series tied at one a piece, Phoenix had to defeat Houston at a sold out Compaq Center on 9/1 to capture the WNBA title. The battle continued in Game Three as Phoenix and Houston traded baskets for the first five minutes but the Mercury ended the first half down by six. Phoenix jumped out in the second half with an 11-2 run to take over the lead but could not hold on till the end, losing 80-71. Gillom led the Mercury in the Finals, scoring 14.3 ppg and rebounding 7.7 rpg in three games.

FINALS (PHOENIX 1, HOUSTON 2)

DATE	OPPONENT	SCORE	W-L	MERCURY HIGH PTS	MERCURY HIGH REBS	OPPONENT HIGH PTS	OPPONENT HIGH REBS
8/27/98	vs. Houston	54-51	W	Gillom 15	Griffiths 12	Cooper 29	Swoopes 11
8/29/98	at Houston	69-74 (OT)	L	Timms 21	Gillom 9	Cooper 27	Swoopes 13
9/1/98	at Houston	71-80	L	Griffiths 24	Gillom 6	Cooper 23	Thompson 6

(= 1, 110 001 011 0011 101 101 101 101 101	(2-1) HOUSTON COMETS	1998 PLAYOFFS /	FINALS
--------------------------------------------	------	------------------	-----------------	--------

PLAYER	G-GS	MIN	FG-FGA	PCI	3FG-FGA	PCI	FI-FIA	PCI	OFF	DEF	101	ASI	PF-DQ	SIL	10	BLK	PIS	AVG	н	
Cooper	3-3	123	27-62	.435	4-14	.286	21-27	.778	2	6	8	13	6-0	5	11	3	79	26.3	29	
Swoopes	3-3	117	13-37	.351	2-9	.222	10-11	.909	4	25	29	17	3-0	6	10	5	38	12.7	16	
Thompson	3-3	109	13-31	.419	4-11	.364	4-4	1.000	8	14	22	1	12-0	5	3	1	34	11.3	18	
Lamb	3-3	65	10-16	.625	0-0		0-0		3	8	11	0	10-0	1	3	3	20	6.7	12	
Perrot	3-3	109	6-24	.250	3-9	.333	3-6	.500	4	8	12	14	4-0	4	9	0	18	6.0	13	
Arcain	3-0	68	6-11	.545	0-0		0-0		1	6	7	3	5-0	2	1	1	12	4.0	6	
Moore	3-0	27	2-3	.667	0-0		0-1	.000	1	0	1	0	5-0	3	1	0	4	1.3	2	
Jackson	2-0	7	0-0		0-0		0-0		0	2	2	0	0-0	0	0	0	0	0.0	0	
COMETS	3	625	77-184	.418	13-43	.302	38-49	.776	23	69	92	48	45-0	26	39	13	205	68.3	80	
OPPONENTS	3	625	75-187	.401	13-41	.317	31-44	.705	28	70	98	43	56-1	19	42	14	194	64.7	71	

(1-2) PHOENIX MERCURY 1998 PLAYOFFS / FINALS

G-G5	MIN	FG-FGA	PCI	3FG-FGA	PCI	FI-FIA	PCI	OFF	DEF	101	ASI	PF-DQ	21r	10	BLK	PIS	AVG	н
3-3	109	14-47	.298	3-8	.375	12-15	.800	5	20	25	1	6-0	4	8	6	43	14.3	20
3-3	99	14-28	.500	2-6	.333	9-14	.643	7	17	24	6	7-0	3	6	1	39	13.0	24
3-3	109	12-34	.353	3-15	.200	5-5	1.000	2	12	14	14	11-1	1	13	0	32	10.7	21
3-3	86	12-25	.480	0-2	.000	2-5	.400	3	5	8	4	7-0	5	6	1	26	8.7	13
3-0	56	10-16	.625	3-6	.500	0-0		1	3	4	2	4-0	3	3	1	23	7.7	12
3-3	65	4-13	.308	1-3	.333	2-3	.667	4	5	9	6	14-0	0	2	1	11	3.7	7
3-0	39	4-6	.667	1-1	1.000	0-0		1	1	2	3	2-0	2	0	2	9	3.0	7
3-0	13	2-6	.333	0-0		1-2	.500	2	2	4	0	2-0	0	1	0	5	1.7	3
3-0	25	2-5	.400	0-0		0-0		1	3	4	5	1-0	0	0	0	4	1.3	2
3-0	17	1-6	.167	0-0		0-0		2	0	2	2	1-0	1	2	1	2	0.7	2
2-0	7	0-1	.000	0-0		0-0		0	2	2	0	1-0	0	1	1	0	0.0	0
3	625	75-187	.401	13-41	.317	31-44	.705	28	70	98	43	56-1	19	42	14	194	64.7	71
3	625	77-184	.418	13-43	.302	38-49	.776	23	69	92	48	45-0	26	39	13	205	68.3	80
	3-3 3-3 3-3 3-0 3-3 3-0 3-0 3-0 3-0 2-0	3-3 109 3-3 99 3-3 109 3-3 86 3-0 56 3-3 65 3-0 39 3-0 13 3-0 25 3-0 17 2-0 7 3 625	3-3 109 14-47 3-3 99 14-28 3-3 109 12-34 3-3 86 12-25 3-0 56 10-16 3-3 65 4-13 3-0 39 4-6 3-0 13 2-6 3-0 13 2-6 3-0 25 2-5 3-0 17 1-6 2-0 7 0-1 3 625 75-187	3.3 109 14-47 .298 3-3 99 14-28 .500 3-3 109 12-34 .353 3-3 86 12-25 .480 3-0 56 10-16 .625 3-3 65 4-13 .308 3-0 39 4-6 .667 3-0 13 2-6 .333 3-0 25 2-5 .400 3-0 17 1-6 .167 2-0 7 0-1 .000 3 625 75-187 .401	3-3 109 14-47 .298 3-8 3-3 99 14-28 .500 .2-6 3-3 109 12-34 .353 3-15 3-3 86 12-25 .480 0-2 3-0 56 10-16 .625 .3-6 3-3 65 4-13 .308 1-3 3-0 39 4-6 .667 1-1 3-0 13 2-6 .333 0-0 3-0 13 2-6 .400 0-0 3-0 17 1-6 .167 0-0 2-0 7 0-1 .000 0-0 3 625 75-187 .401 13-41	3-3 109 14-47 298 3-8 .375 3-3 99 14-28 .500 2-6 .333 3-3 109 12-34 .353 3-15 .200 3-3 86 12-25 .480 0-2 .000 3-0 56 10-16 .625 3-6 .500 3-3 65 4-13 .308 1-3 .333 3-0 39 4-6 .667 1-1 1.000 3-0 13 2-6 .333 0-0 3-0 25 2-5 .400 0-0 3-0 17 1-6 .167 0-0 3-0 7 0-1 .000 0-0 3-0 17 1-6 .167 0-0 3-0 25 2-5 .400 0-0 3-0 17 1-6 .167 0-0	3-3 109 14-47 .298 3-8 .375 12-15 3-3 99 14-28 .500 2-6 .333 9-14 3-3 109 12-34 .353 3-15 .200 5-5 3-3 86 12-25 .480 0-2 .000 2-5 3-0 56 10-16 .625 3-6 .500 0-0 3-3 65 4-13 .308 1-3 .333 2-3 3-0 39 4-6 .667 1-1 1.000 0-0 3-0 13 2-6 .333 0-0 1-2 3-0 25 2-5 .400 0-0 0-0 3-0 13 2-6 .333 0-0 1-2 3-0 25 2-5 .400 0-0 0-0 3-0 17 1-6 .167 0-0 0-0 2-0	3-3 109 14-47 298 3-8 3.75 12-15 .800 3-3 99 14-28 .500 2-6 333 9-14 .643 3-3 109 12-34 .353 3-15 .200 5-5 1.000 3-3 86 12-25 .480 0-2 .000 2-5 .400 3-0 56 10-16 .625 3-6 .500 0-0 3-3 65 4-13 .308 1-3 .333 2-3 .667 3-0 39 4-6 .667 1-1 1.000 0-0 3-0 13 2-6 .333 0-0 1-2 .500 3-0 25 2-5 .400 0-0 0-0 3-0 17 1-6 .167 0-0 0-0 3-0 17 1-6 .167 0-0 0-0 </td <td>3-3 109 14-47 .298 3-8 .375 12-15 .800 5 3-3 99 14-28 .500 2-6 .333 9-14 .643 7 3-3 109 12-34 .353 3-15 .200 5-5 1.000 2 3-3 86 12-25 .480 0-2 .000 2-5 .400 3 3-0 56 10-16 .625 3-6 .500 0-0 1 3-0 39 4-6 .667 1-1 1.000 0-0 1 3-0 39 4-6 .667 1-1 1.000 0-0 1 3-0 13 2-6 .333 0-0 1-2 .500 2 3-0 12 2-5 .400 0-0 1-2 .00 2 3-0 17 1-6 .167 0-0 0-0 <</td> <td>3-3 109 14-47 .298 3-8 .375 12-15 .800 5 20 3-3 99 14-28 .500 2-6 .333 9-14 .643 7 17 3-3 109 12-34 .353 3-15 .200 5-5 1.000 2 12 3-3 86 12-25 .480 0-2 .000 2-5 .400 3 5 3-0 56 10-16 .625 3-6 .500 0-0 1 3 3-3 65 4-13 .308 1-3 .333 2-3 .667 4 5 3-0 39 4-6 .667 1-1 1.000 0-0 1 1 1 3-0 13 2-6 .333 0-0 1-2 .500 2 2 3-0 12 2-5 .400 0-0 0-0 1</td> <td>3-3 109 14-47 .298 3-8 .375 12-15 .800 5 20 25 3-3 99 14-28 .500 2-6 .333 9-14 .643 7 17 24 3-3 109 12-34 .353 3-15 .200 5-5 1.000 2 12 14 3-3 86 12-25 .480 0-2 .000 2-5 .400 3 5 8 3-0 56 10-16 .625 3-6 .500 0-0 — 1 3 4 3-3 65 4-13 .308 1-3 .333 2-3 .667 4 5 9 3-0 39 4-6 .667 1-1 1.000 0-0 — 1 1 1 2 3-0 13 2-6 .333 0-0 — 1-2 .500 2 2 4 3-0 <td< td=""><td>3-3 109 14-47 .298 3-8 .375 12-15 .800 5 20 25 1 3-3 99 14-28 .500 2-6 .333 9-14 .643 7 17 24 6 3-3 109 12-34 .353 3-15 .200 5-5 1.000 2 12 14 14 3-3 86 12-25 .480 0-2 .000 2-5 .400 3 5 8 4 3-0 56 10-16 .625 3-6 .500 0-0 1 3 4 2 3-3 65 4-13 .308 1-3 .333 2-3 .667 4 5 9 6 3-0 39 4-6 .667 1-1 1.000 0-0 1 1 2 3 3-0 13 2-6 .333 0-0 1-2</td><td>3-3 109 14-47 .298 3-8 .375 12-15 .800 5 20 25 1 6-0 3-3 99 14-28 .500 2-6 .333 9-14 .643 7 17 24 6 7-0 3-3 109 12-34 .353 3-15 .200 5-5 1.000 2 12 14 14 11-1 3-3 86 12-25 .480 0-2 .000 2-5 .400 3 5 8 4 7-0 3-0 56 10-16 .625 3-6 .500 0-0 — 1 3 4 2 4-0 3-3 65 4-13 .308 1-3 .333 2-3 .667 4 5 9 6 14-0 3-0 39 4-6 .667 1-1 1.000 0-0 — 1 1 2 3 2-0 <td< td=""><td>3-3 109 14-47 .298 3-8 .375 12-15 .800 5 20 25 1 6-0 4 3-3 99 14-28 .500 2-6 .333 9-14 .643 7 17 24 6 7-0 3 3-3 109 12-34 .353 3-15 .200 5-5 1.000 2 12 14 14 11-1 1 3-3 86 12-25 .480 0-2 .000 2-5 .400 3 5 8 4 7-0 5 3-0 56 10-16 .625 3-6 .500 0-0 1 3 4 2 4-0 3 3-3 65 4-13 .308 1-3 .333 2-3 .667 4 5 9 6 14-0 0 3-0 39 4-6 .667 1-1 1.000 0-0 -</td><td>3-3 109 14-47 .298 3-8 .375 12-15 .800 5 20 25 1 6-0 4 8 3-3 99 14-28 .500 2-6 .333 9-14 .643 7 17 24 6 7-0 3 6 3-3 109 12-34 .353 3-15 .200 5-5 1.000 2 12 14 14 11-1 1 13 3-3 86 12-25 .480 0-2 .000 2-5 .400 3 5 8 4 7-0 5 6 3-0 56 10-16 .625 3-6 .500 0-0 1 3 4 2 4-0 3 3 3-3 65 4-13 .308 1-3 .333 2-3 .667 4 5 9 6 14-0 0 2 3-0 13 2-6</td><td>3-3 109 14-47 .298 3-8 .375 12-15 .800 5 20 25 1 6-0 4 8 6 3-3 9-14 .643 7 17 24 6 7-0 3 6 1 3-3 99 14-28 .500 2-6 .333 9-14 .643 7 17 24 6 7-0 3 6 1 3-3 109 12-34 .353 3-15 .200 5-5 1.000 2 12 14 14 11-1 1 13 0 3-0 86 12-25 .480 0-2 .000 2-5 .400 3 5 8 4 7-0 5 6 1 3-0 56 1-13 .308 1-3 .333 2-3 .667 4 5 9 6 14-0 0 2 1 3-0 33 2-6 <td< td=""><td>3-3 109 14-47 .298 3-8 .375 12-15 .800 5 20 25 1 6-0 4 8 6 43 3-3 99 14-28 .500 2-6 .333 9-14 .643 7 17 24 6 7-0 3 6 1 39 3-3 109 12-34 .353 3-15 .200 5-5 1.000 2 12 14 14 11-1 1 13 0 32 3-3 86 12-25 .480 0-2 .000 2-5 .400 3 5 8 4 7-0 5 6 1 26 3-0 56 10-16 .625 3-6 .500 0-0 1 3 4 2 4-0 3 3 1 23 3-3 65 4-13 .308 1-3 .333 2-3 .667 4</td><td>3-3 99 14-28 .500 2-6 .333 9-14 .643 7 17 24 6 7-0 3 6 1 39 13.0 3-3 109 12-34 .353 3-15 .200 5-5 1.000 2 12 14 14 11-1 1 13 0 32 10.7 3-3 86 12-25 .480 0-2 .000 2-5 .400 3 5 8 4 7-0 5 6 1 26 8.7 3-0 56 10-16 .625 3-6 .500 0-0 1 3 4 2 4-0 3 3 1 23 77 3-3 65 4-13 .308 1-3 .333 2-3 .667 4 5 9 6 14-0 0 2 1 11 3.7 3-0 39 4-6 .667 <td< td=""></td<></td></td<></td></td<></td></td<></td>	3-3 109 14-47 .298 3-8 .375 12-15 .800 5 3-3 99 14-28 .500 2-6 .333 9-14 .643 7 3-3 109 12-34 .353 3-15 .200 5-5 1.000 2 3-3 86 12-25 .480 0-2 .000 2-5 .400 3 3-0 56 10-16 .625 3-6 .500 0-0 1 3-0 39 4-6 .667 1-1 1.000 0-0 1 3-0 39 4-6 .667 1-1 1.000 0-0 1 3-0 13 2-6 .333 0-0 1-2 .500 2 3-0 12 2-5 .400 0-0 1-2 .00 2 3-0 17 1-6 .167 0-0 0-0 <	3-3 109 14-47 .298 3-8 .375 12-15 .800 5 20 3-3 99 14-28 .500 2-6 .333 9-14 .643 7 17 3-3 109 12-34 .353 3-15 .200 5-5 1.000 2 12 3-3 86 12-25 .480 0-2 .000 2-5 .400 3 5 3-0 56 10-16 .625 3-6 .500 0-0 1 3 3-3 65 4-13 .308 1-3 .333 2-3 .667 4 5 3-0 39 4-6 .667 1-1 1.000 0-0 1 1 1 3-0 13 2-6 .333 0-0 1-2 .500 2 2 3-0 12 2-5 .400 0-0 0-0 1	3-3 109 14-47 .298 3-8 .375 12-15 .800 5 20 25 3-3 99 14-28 .500 2-6 .333 9-14 .643 7 17 24 3-3 109 12-34 .353 3-15 .200 5-5 1.000 2 12 14 3-3 86 12-25 .480 0-2 .000 2-5 .400 3 5 8 3-0 56 10-16 .625 3-6 .500 0-0 — 1 3 4 3-3 65 4-13 .308 1-3 .333 2-3 .667 4 5 9 3-0 39 4-6 .667 1-1 1.000 0-0 — 1 1 1 2 3-0 13 2-6 .333 0-0 — 1-2 .500 2 2 4 3-0 <td< td=""><td>3-3 109 14-47 .298 3-8 .375 12-15 .800 5 20 25 1 3-3 99 14-28 .500 2-6 .333 9-14 .643 7 17 24 6 3-3 109 12-34 .353 3-15 .200 5-5 1.000 2 12 14 14 3-3 86 12-25 .480 0-2 .000 2-5 .400 3 5 8 4 3-0 56 10-16 .625 3-6 .500 0-0 1 3 4 2 3-3 65 4-13 .308 1-3 .333 2-3 .667 4 5 9 6 3-0 39 4-6 .667 1-1 1.000 0-0 1 1 2 3 3-0 13 2-6 .333 0-0 1-2</td><td>3-3 109 14-47 .298 3-8 .375 12-15 .800 5 20 25 1 6-0 3-3 99 14-28 .500 2-6 .333 9-14 .643 7 17 24 6 7-0 3-3 109 12-34 .353 3-15 .200 5-5 1.000 2 12 14 14 11-1 3-3 86 12-25 .480 0-2 .000 2-5 .400 3 5 8 4 7-0 3-0 56 10-16 .625 3-6 .500 0-0 — 1 3 4 2 4-0 3-3 65 4-13 .308 1-3 .333 2-3 .667 4 5 9 6 14-0 3-0 39 4-6 .667 1-1 1.000 0-0 — 1 1 2 3 2-0 <td< td=""><td>3-3 109 14-47 .298 3-8 .375 12-15 .800 5 20 25 1 6-0 4 3-3 99 14-28 .500 2-6 .333 9-14 .643 7 17 24 6 7-0 3 3-3 109 12-34 .353 3-15 .200 5-5 1.000 2 12 14 14 11-1 1 3-3 86 12-25 .480 0-2 .000 2-5 .400 3 5 8 4 7-0 5 3-0 56 10-16 .625 3-6 .500 0-0 1 3 4 2 4-0 3 3-3 65 4-13 .308 1-3 .333 2-3 .667 4 5 9 6 14-0 0 3-0 39 4-6 .667 1-1 1.000 0-0 -</td><td>3-3 109 14-47 .298 3-8 .375 12-15 .800 5 20 25 1 6-0 4 8 3-3 99 14-28 .500 2-6 .333 9-14 .643 7 17 24 6 7-0 3 6 3-3 109 12-34 .353 3-15 .200 5-5 1.000 2 12 14 14 11-1 1 13 3-3 86 12-25 .480 0-2 .000 2-5 .400 3 5 8 4 7-0 5 6 3-0 56 10-16 .625 3-6 .500 0-0 1 3 4 2 4-0 3 3 3-3 65 4-13 .308 1-3 .333 2-3 .667 4 5 9 6 14-0 0 2 3-0 13 2-6</td><td>3-3 109 14-47 .298 3-8 .375 12-15 .800 5 20 25 1 6-0 4 8 6 3-3 9-14 .643 7 17 24 6 7-0 3 6 1 3-3 99 14-28 .500 2-6 .333 9-14 .643 7 17 24 6 7-0 3 6 1 3-3 109 12-34 .353 3-15 .200 5-5 1.000 2 12 14 14 11-1 1 13 0 3-0 86 12-25 .480 0-2 .000 2-5 .400 3 5 8 4 7-0 5 6 1 3-0 56 1-13 .308 1-3 .333 2-3 .667 4 5 9 6 14-0 0 2 1 3-0 33 2-6 <td< td=""><td>3-3 109 14-47 .298 3-8 .375 12-15 .800 5 20 25 1 6-0 4 8 6 43 3-3 99 14-28 .500 2-6 .333 9-14 .643 7 17 24 6 7-0 3 6 1 39 3-3 109 12-34 .353 3-15 .200 5-5 1.000 2 12 14 14 11-1 1 13 0 32 3-3 86 12-25 .480 0-2 .000 2-5 .400 3 5 8 4 7-0 5 6 1 26 3-0 56 10-16 .625 3-6 .500 0-0 1 3 4 2 4-0 3 3 1 23 3-3 65 4-13 .308 1-3 .333 2-3 .667 4</td><td>3-3 99 14-28 .500 2-6 .333 9-14 .643 7 17 24 6 7-0 3 6 1 39 13.0 3-3 109 12-34 .353 3-15 .200 5-5 1.000 2 12 14 14 11-1 1 13 0 32 10.7 3-3 86 12-25 .480 0-2 .000 2-5 .400 3 5 8 4 7-0 5 6 1 26 8.7 3-0 56 10-16 .625 3-6 .500 0-0 1 3 4 2 4-0 3 3 1 23 77 3-3 65 4-13 .308 1-3 .333 2-3 .667 4 5 9 6 14-0 0 2 1 11 3.7 3-0 39 4-6 .667 <td< td=""></td<></td></td<></td></td<></td></td<>	3-3 109 14-47 .298 3-8 .375 12-15 .800 5 20 25 1 3-3 99 14-28 .500 2-6 .333 9-14 .643 7 17 24 6 3-3 109 12-34 .353 3-15 .200 5-5 1.000 2 12 14 14 3-3 86 12-25 .480 0-2 .000 2-5 .400 3 5 8 4 3-0 56 10-16 .625 3-6 .500 0-0 1 3 4 2 3-3 65 4-13 .308 1-3 .333 2-3 .667 4 5 9 6 3-0 39 4-6 .667 1-1 1.000 0-0 1 1 2 3 3-0 13 2-6 .333 0-0 1-2	3-3 109 14-47 .298 3-8 .375 12-15 .800 5 20 25 1 6-0 3-3 99 14-28 .500 2-6 .333 9-14 .643 7 17 24 6 7-0 3-3 109 12-34 .353 3-15 .200 5-5 1.000 2 12 14 14 11-1 3-3 86 12-25 .480 0-2 .000 2-5 .400 3 5 8 4 7-0 3-0 56 10-16 .625 3-6 .500 0-0 — 1 3 4 2 4-0 3-3 65 4-13 .308 1-3 .333 2-3 .667 4 5 9 6 14-0 3-0 39 4-6 .667 1-1 1.000 0-0 — 1 1 2 3 2-0 <td< td=""><td>3-3 109 14-47 .298 3-8 .375 12-15 .800 5 20 25 1 6-0 4 3-3 99 14-28 .500 2-6 .333 9-14 .643 7 17 24 6 7-0 3 3-3 109 12-34 .353 3-15 .200 5-5 1.000 2 12 14 14 11-1 1 3-3 86 12-25 .480 0-2 .000 2-5 .400 3 5 8 4 7-0 5 3-0 56 10-16 .625 3-6 .500 0-0 1 3 4 2 4-0 3 3-3 65 4-13 .308 1-3 .333 2-3 .667 4 5 9 6 14-0 0 3-0 39 4-6 .667 1-1 1.000 0-0 -</td><td>3-3 109 14-47 .298 3-8 .375 12-15 .800 5 20 25 1 6-0 4 8 3-3 99 14-28 .500 2-6 .333 9-14 .643 7 17 24 6 7-0 3 6 3-3 109 12-34 .353 3-15 .200 5-5 1.000 2 12 14 14 11-1 1 13 3-3 86 12-25 .480 0-2 .000 2-5 .400 3 5 8 4 7-0 5 6 3-0 56 10-16 .625 3-6 .500 0-0 1 3 4 2 4-0 3 3 3-3 65 4-13 .308 1-3 .333 2-3 .667 4 5 9 6 14-0 0 2 3-0 13 2-6</td><td>3-3 109 14-47 .298 3-8 .375 12-15 .800 5 20 25 1 6-0 4 8 6 3-3 9-14 .643 7 17 24 6 7-0 3 6 1 3-3 99 14-28 .500 2-6 .333 9-14 .643 7 17 24 6 7-0 3 6 1 3-3 109 12-34 .353 3-15 .200 5-5 1.000 2 12 14 14 11-1 1 13 0 3-0 86 12-25 .480 0-2 .000 2-5 .400 3 5 8 4 7-0 5 6 1 3-0 56 1-13 .308 1-3 .333 2-3 .667 4 5 9 6 14-0 0 2 1 3-0 33 2-6 <td< td=""><td>3-3 109 14-47 .298 3-8 .375 12-15 .800 5 20 25 1 6-0 4 8 6 43 3-3 99 14-28 .500 2-6 .333 9-14 .643 7 17 24 6 7-0 3 6 1 39 3-3 109 12-34 .353 3-15 .200 5-5 1.000 2 12 14 14 11-1 1 13 0 32 3-3 86 12-25 .480 0-2 .000 2-5 .400 3 5 8 4 7-0 5 6 1 26 3-0 56 10-16 .625 3-6 .500 0-0 1 3 4 2 4-0 3 3 1 23 3-3 65 4-13 .308 1-3 .333 2-3 .667 4</td><td>3-3 99 14-28 .500 2-6 .333 9-14 .643 7 17 24 6 7-0 3 6 1 39 13.0 3-3 109 12-34 .353 3-15 .200 5-5 1.000 2 12 14 14 11-1 1 13 0 32 10.7 3-3 86 12-25 .480 0-2 .000 2-5 .400 3 5 8 4 7-0 5 6 1 26 8.7 3-0 56 10-16 .625 3-6 .500 0-0 1 3 4 2 4-0 3 3 1 23 77 3-3 65 4-13 .308 1-3 .333 2-3 .667 4 5 9 6 14-0 0 2 1 11 3.7 3-0 39 4-6 .667 <td< td=""></td<></td></td<></td></td<>	3-3 109 14-47 .298 3-8 .375 12-15 .800 5 20 25 1 6-0 4 3-3 99 14-28 .500 2-6 .333 9-14 .643 7 17 24 6 7-0 3 3-3 109 12-34 .353 3-15 .200 5-5 1.000 2 12 14 14 11-1 1 3-3 86 12-25 .480 0-2 .000 2-5 .400 3 5 8 4 7-0 5 3-0 56 10-16 .625 3-6 .500 0-0 1 3 4 2 4-0 3 3-3 65 4-13 .308 1-3 .333 2-3 .667 4 5 9 6 14-0 0 3-0 39 4-6 .667 1-1 1.000 0-0 -	3-3 109 14-47 .298 3-8 .375 12-15 .800 5 20 25 1 6-0 4 8 3-3 99 14-28 .500 2-6 .333 9-14 .643 7 17 24 6 7-0 3 6 3-3 109 12-34 .353 3-15 .200 5-5 1.000 2 12 14 14 11-1 1 13 3-3 86 12-25 .480 0-2 .000 2-5 .400 3 5 8 4 7-0 5 6 3-0 56 10-16 .625 3-6 .500 0-0 1 3 4 2 4-0 3 3 3-3 65 4-13 .308 1-3 .333 2-3 .667 4 5 9 6 14-0 0 2 3-0 13 2-6	3-3 109 14-47 .298 3-8 .375 12-15 .800 5 20 25 1 6-0 4 8 6 3-3 9-14 .643 7 17 24 6 7-0 3 6 1 3-3 99 14-28 .500 2-6 .333 9-14 .643 7 17 24 6 7-0 3 6 1 3-3 109 12-34 .353 3-15 .200 5-5 1.000 2 12 14 14 11-1 1 13 0 3-0 86 12-25 .480 0-2 .000 2-5 .400 3 5 8 4 7-0 5 6 1 3-0 56 1-13 .308 1-3 .333 2-3 .667 4 5 9 6 14-0 0 2 1 3-0 33 2-6 <td< td=""><td>3-3 109 14-47 .298 3-8 .375 12-15 .800 5 20 25 1 6-0 4 8 6 43 3-3 99 14-28 .500 2-6 .333 9-14 .643 7 17 24 6 7-0 3 6 1 39 3-3 109 12-34 .353 3-15 .200 5-5 1.000 2 12 14 14 11-1 1 13 0 32 3-3 86 12-25 .480 0-2 .000 2-5 .400 3 5 8 4 7-0 5 6 1 26 3-0 56 10-16 .625 3-6 .500 0-0 1 3 4 2 4-0 3 3 1 23 3-3 65 4-13 .308 1-3 .333 2-3 .667 4</td><td>3-3 99 14-28 .500 2-6 .333 9-14 .643 7 17 24 6 7-0 3 6 1 39 13.0 3-3 109 12-34 .353 3-15 .200 5-5 1.000 2 12 14 14 11-1 1 13 0 32 10.7 3-3 86 12-25 .480 0-2 .000 2-5 .400 3 5 8 4 7-0 5 6 1 26 8.7 3-0 56 10-16 .625 3-6 .500 0-0 1 3 4 2 4-0 3 3 1 23 77 3-3 65 4-13 .308 1-3 .333 2-3 .667 4 5 9 6 14-0 0 2 1 11 3.7 3-0 39 4-6 .667 <td< td=""></td<></td></td<>	3-3 109 14-47 .298 3-8 .375 12-15 .800 5 20 25 1 6-0 4 8 6 43 3-3 99 14-28 .500 2-6 .333 9-14 .643 7 17 24 6 7-0 3 6 1 39 3-3 109 12-34 .353 3-15 .200 5-5 1.000 2 12 14 14 11-1 1 13 0 32 3-3 86 12-25 .480 0-2 .000 2-5 .400 3 5 8 4 7-0 5 6 1 26 3-0 56 10-16 .625 3-6 .500 0-0 1 3 4 2 4-0 3 3 1 23 3-3 65 4-13 .308 1-3 .333 2-3 .667 4	3-3 99 14-28 .500 2-6 .333 9-14 .643 7 17 24 6 7-0 3 6 1 39 13.0 3-3 109 12-34 .353 3-15 .200 5-5 1.000 2 12 14 14 11-1 1 13 0 32 10.7 3-3 86 12-25 .480 0-2 .000 2-5 .400 3 5 8 4 7-0 5 6 1 26 8.7 3-0 56 10-16 .625 3-6 .500 0-0 1 3 4 2 4-0 3 3 1 23 77 3-3 65 4-13 .308 1-3 .333 2-3 .667 4 5 9 6 14-0 0 2 1 11 3.7 3-0 39 4-6 .667 <td< td=""></td<>

PLAYOFFS



2000 PLAYOFFS

PHOENIX/LOS ANGELES 2000 FIRST ROUND

Phoenix made it to the post-season for the third time in four years and for the first time since the 1998 season. With the addition of four expansion teams in 2000, the playoffs featured the top four teams in each conference and three rounds of best-of-three game series. Phoenix entered the First Round as the fourth seed in the Western Conference and faced the top team in the league, the Los Angeles Sparks. The Sparks dominated the first game, never trailing, and building its biggest lead to 23 en route to an 86-71 victory at America West Arena. Lisa Leslie led LA. with 20 points and 11 rebounds as the Sparks shot .515 from the field. Brandy Reed paced Phoenix with 17 points and was one of five Mercury players who scored in double figures. In the second game, the Sparks came out even stronger, shooting .557 from the field, including .640 in the second half, as they topped the Mercury 101-76 in Los Angeles. Phoenix led 10-8 at the 16-23 mark in the first half, but LA. took the lead and never relinquished it as they swept the Mercury and advanced to the Western Conference Semi-Finals. Leslie again led the Sparks with 29 points, on 12-of-17 shooting, and 8 rebounds, and Mwadi Mabika added 15 points and 8 boards.

FIRST ROUND (PHOENIX 0, LOS ANGELES 2)

DATE	OPPONENT	SCORE	W-L	MERCURY HIGH PTS	MERCURY HIGH REBS	OPPONENT HIGH PTS	OPPONENT HIGH REBS
8/11/00	vs. Los Angeles	71-86	L	Reed 17	Harrison 9	Leslie 20	Leslie 11
8/13/00	at Los Angeles	76-101	L	Gillom 16	Griffiths 6	Leslie 29	Leslie 8
				Harrison 16			Mabika 8

(2-0) LOS AN	GELES	SPAF	RKS	2000	PLAYOF	FS / F	IRST RO	UND											
PLAYER	G-GS	MIN	FG-FGA	PCT	3FG-FGA	PCT	FT-FTA	PCT	OFF	DEF	TOT	AST	PF-DQ	STL	TO.	BLK	PTS	AVG	н
Leslie	2-2	66	20-32	0.625	0-1	0.000	9-12	0.750	3	16	19	1	8-0	1	4	2	49	24	29
Mabika	2-2	62	11-21	0.524	7-13	0.538	1-2	0.500	4	9	13	2	5-0	0	2	1	30	15	15
Milton	2-2	68	11-19	0.579	0-0	0.000	8-10	0.800	4	5	9	7	5-0	2	4	2	30	15	19
Dixon	2-2	60	11-22	0.500	3-3	1.000	3-4	0.750	3	5	8	12	6-0	2	3	0	28	14	14
Figgs	2-2	50	5-10	0.500	2-3	0.667	4-4	1.000	0	6	6	10	4-0	1	4	0	16	8	9
Machanguana	2-0	32	4-7	0.571	0-0	0.000	4-6	0.667	5	1	6	0	6-0	1	1	1	12	6	10
McCrimmon	2-0	30	3-7	0.429	1-1	1.000	3-4	0.750	1	3	4	7	2-0	1	3	0	10	5	7
Feaster	2-0	22	2-7	0.286	1-5	0.200	2-2	1.000	2	5	7	2	6-0	2	1	0	7	3	7
Frett	2-0	3	1-1	1.000	0-0	0.000	3-4	0.750	0	0	0	0	0-0	0	0	0	5	2	5
Grgin	2-0	5	0-1	0.000	0-1	0.000	0-2	0.000	0	2	2	1	0-0	1	1	0	0	0	0
Sauer	1-0	2	0-0	0.000	0-0	0.000	0-0	0.000	0	1	1	0	1-0	0	0	0	0	0	0
SPARKS	2-10	400	68-127	0.535	14-27	0.519	37-50	0.740	22	53	91	42	43-0	11	23	6	187	93	101
OPPONENTS	2-10	400	53-119	0.445	11-40	0.275	30-42	0.714	12	36	59	34	45-0	11	23	10	147	73	76

(0-2) PHOEN	IIX MERCURY	2000 PLAYOFFS / F	IRST ROUN	D	
PLAYER	G-GS MIN FG-F	GA PCT 3FG-FGA PC	r ft-fta	PCT	OFF DEF TOT AST PF-DO STL TO BLK PTS AVG HI

LEVIEW	0-03	141114	10-107	i rei .	ים ו-ם וכ	1101	11-11/	rci	OII	PLI	101	וכח	ri-bQ	JIL		DLIN		AVU	
Reed	2-2	73	12-22	0.545	1-4	0.250	3-4	0.750	2	5	7	8	5-0	0	5	1	28	14	17
Gillom	2-2	64	10-20	0.500	1-5	0.200	5-10	0.500	1	3	4	2	10-0	1	4	5	26	13	16
Harrison	2-2	68	12-17	0.706	0-2	0.000	2-2	1.000	4	7	11	10	5-0	3	3	0	26	13	16
Griffiths	2-2	52	5-13	0.385	1-4	0.250	11-14	0.786	0	9	9	1	5-0	1	3	1	22	11	13
Pettis	2-0	41	7-18	0.389	5-11	0.455	2-2	1.000	1	4	5	6	7-0	1	3	0	21	10	14
Edwards	2-2	61	5-20	0.250	3-13	0.231	4-6	0.667	1	5	6	5	8-0	4	2	0	17	8	12
Williams	2-0	30	2-4	0.500	0-0	0.000	1-2	0.500	1	3	4	1	3-0	0	1	2	5	2	3
Kubik	2-0	5	0-2	0.000	0-0	0.000	2-2	1.000	0	0	0	0	2-0	0	1	0	2	1	2
Head	1-0	6	0-3	0.000	0-1	0.000	0-0	0.000	2	0	2	1	0-0	1	1	1	0	0	0
Wilson	0-0	0	0-0	0.000	0-0	0.000	0-0	0.000	0	0	0	0	0-0	0	0	0	0	0	0
Sarenac	0-0	0	0-0	0.000	0-0	0.000	0-0	0.000	0	0	0	0	0-0	0	0	0	0	0	0
MERCURY	2-10	400	53-119	0.445	11-40	0.275	30-42	0.714	12	36	59	34	45-0	11	23	10	147	73	76
OPPONENTS	2-10	400	68-127	0.535	14-27	0.519	37-50	0.740	22	53	91	42	43-0	11	23	6	187	93	101



PHOENIX/SEATTLE 2007 FIRST ROUND

Phoenix ended the longest postseason drought in WNBA history and made the playoffs for the first time since the 2000 season. Entering the postseason as the No. 1 seed in the Western Conference, Phoenix went up against the Seattle Storm in a best-of-three series. In Game One of the series at Key Arena, the Mighty Mercury won their first postseason game in almost nine years as they defeated the Storm, 101-84. Penny Taylor and Diana Taurasi both contributed a team-high 22 points as Phoenix turned 18 Seattle turnovers into 32 points. In Game Two in front of a home crowd at US Airways Center, the Mercury jumped ahead to an early 27-14 lead at the end of the first quarter. In the second and third quarters the two teams traded baskets, but in the fourth quarter the Storm outscored the Mercury, 26-19. The fourth quarter push was not enough, however, as the Mercury won, 95-89. The Storm was over as the Mercury ended Seattle's playoff run, winning the series 2-0. Cappie Pondexter led the team in the series, scoring 23.0 points per game. Phoenix would advance to the Western Conference Semi-Finals where they would face the San Antonio Silver Stars.

FIRST ROUND (PHOENIX 2, SEATTLE 0)

NO.	W-L	DATE	PHO/OPP	SITE	SERIES	MERCURY HIGH PTS	MERCURY HIGH REBS	OPPONENT HIGH PTS	OPPONENT HIGH REBS
1	W	8/24	101-84	Key	1-0	Taylor 22 Taurasi 22	Smith 10	Lennox 23	Jackson 9
2	W	8/26	95-89	USAC	2-0	Pondexter 25	Smith 8	Jackson 22	Jackson 14

(0-2) SEATTLE	STO	RM	2007 P	LAYO	FFS / FIR	ST RO	UND												
PLAYER	G-GS	MIN	FG-FGA	PCT	3FG-FGA	PCT	FT-FTA	PCT	OFF	DEF	TOT	AST	PF-DQ	STL	TO	BLK	PTS	AVG	н
Jackson	2-2	68	13-23	.565	3-10	.300	9-9	1.000	4	19	23	1	9-0	2	5	3	38	19.0	22
Lennox	2-2	62	13-36	.361	5-13	.385	5-5	1.000	5	8	13	4	9-1	2	4	0	36	18.0	23
Bird	2-2	71	11-24	.458	7-12	.583	4-4	1.000	0	4	4	10	4-0	4	6	0	33	16.5	21
Castro Marques	2-2	51	8-20	.400	4-13	.308	0-0	_	0	4	4	4	6-0	0	4	1	20	10.0	16
Wright	2-0	42	7-15	.467	0-2	.000	4-4	1.000	5	0	5	5	6-0	1	6	1	18	9.0	12
Palmer	2-0	27	8-16	.500	1-2	.500	0-1	.000	4	4	8	0	6-0	0	2	1	17	8.5	9
Robinson	2-2	52	4-11	.364	0-0	_	0-0	_	4	12	16	6	4-0	2	3	5	8	4.0	6
Gearlds	2-0	23	1-2	.500	1-1	1.000	0-0	_	1	2	3	3	2-0	1	1	0	3	1.5	3
Ndiaye-Diatta	1-0	4	0-1	.000	0-0	_	0-0	_	0	0	0	0	0-0	1	1	0	0	0.0	0
STORM	2	400	65-148	.439	21-53	.396	22-23	.957	23	53	76	33	46-1	13	32	11	173	86.5	89

400 65-150 .433 27-65 .415 39-44 .886 21 48 69 43 23-0 14 18 7 196 98.0 101

(2-0) PHOENIX MERCURY 2007 PLAYOFFS / FIRST ROUND

MERCURY

PLAYER	G-GS	MIN	FG-FGA	PCT	3FG-FG/	A PCT	FT-FTA	PCT	OFF	DEF	TOT	AST	PF-DQ	STL	.TO	BLK	PTS	AVG	н
Pondexter	2-2	65	15-32	.469	2-9	.222	14-14	1.000	2	8	10	10	0-0	4	3	0	46	23.0	25
Taurasi	2-2	64	15-32	.469	8-21	.381	4-6	.667	0	5	5	9	4-0	2	1	1	42	21.0	22
Taylor	2-2	65	13-25	.520	4-7	.571	10-10	1.000	3	8	11	11	6-0	4	6	0	40	20.0	22
K. Miller	2-2	70	9-15	.600	5-8	.625	3-4	.750	4	6	10	6	3-0	1	2	0	26	13.0	16
Ta. Smith	2-2	64	6-22	.273	3-6	.500	4-4	1.000	6	12	18	4	4-0	2	3	3	19	9.5	13
Mazzante	2-0	25	5-8	.625	4-7	.571	2-2	1.000	2	5	7	0	1-0	0	0	0	16	8.0	11
Snell	2-0	16	1-10	.100	1-7	.143	1-2	.500	1	3	4	1	3-0	0	0	0	4	2.0	4
Schumacher	2-0	31	1-6	.167	0-0	_	1-2	.500	3	1	4	2	2-0	1	3	3	3	1.5	2
MERCURY	2	400	65-150	.433	27-65	.415	39-44	.886	21	48	69	43	23-0	14	18	7	196	98.0	101
STORM	2	400	65-148	.439	21-53	.396	22-23	.957	23	53	76	33	46-1	13	32	11	173	86.5	89

PLAYOFFS



2007 PLAYOFFS

PHOENIX/SAN ANTONIO 2007 WESTERN CONFERENCE FINALS

The Mercury headed to San Antonio for Game One of a best-of-three series at the AT&T Center. The Mercury and Silver Stars traded baskets in the first quarter and were tied, 20-20 at the quarter break. At halftime Phoenix was up, 50-47 thanks to Diana Taurasi's 13 first-half points. With two seconds left in the fourth quarter, however, Becky Hammon hit a three-pointer to tie the game at 100. As the Mercury in-bounded the ball, Shanna Crossley fouled Cappie Pondexter, sending her to the free throw line. Pondexter hit both free throws, and the Mercury went on to win a true nail-biter, 102-100. Pondexter's team-high 26 points were crucial in a game which saw the lead change 14 times. The battle continued in Game Two in front of an electric Mercury home crowd. Although Pondexter contributed 16 first-half points, the Mercury trailed, 47-42 at halftime. Tied at 84 with 2:26 left in the final quarter, Phoenix used a 12-2 run to go up, 96-86 in the last minute. The Mercury went on to defeat the Silver Stars, 98-92 and won the series, 2-0. Pondexter's 33 points were a 2007 Mercury Playoff high. Phoenix advanced to the WNBA Finals for the first time since 1998, where they would face the Eastern Conference powerhouse Detroit Shock.

WESTERN CONFERENCE FINALS (PHOENIX 2, SAN ANTONIO 0)

NO.	W-L	DATE	PHO/OPP	SITE	SERIES	MERCURY HIGH PTS	MERCURY HIGH REBS	OPPONENT HIGH PTS	OPPONENT HIGH REBS
1	W	8/30	102-100	AT&T	1-0	Pondexter 26	Taylor 14	Hammon 32	Young 18
2	W	9/1	98-92	USAC	2-0	Pondexter 33	Smith 12	Young 19	Young/Riley 10

(0-2) SAN AN	ITONI	O SILV	/ER STAI	RS	2007 PL	AYOFF	S / CON	FEREN	ICE F	INA	LS								
PLAYER	G-GS	MIN	FG-FGA	PCT	3FG-FG/	\ PCT	FT-FTA	PCT	OFF	DEF	TOT	AST	PF-DQ	STL	.TO	BLK	PTS	AVG	н
Hammon	2-2	75	17-46	.370	9-25	.360	3-4	.750	3	5	8	12	7-1	2	6	0	46	23.0	32
Young	2-2	73	16-33	.485	0-0	_	11-12	.917	13	15	28	4	6-0	1	3	1	43	21.5	24
Crossley	2-0	27	8-16	.500	7-14	.500	3-3	1.000	0	1	1	2	5-0	0	2	0	26	13.0	20
Darling	2-2	43	7-14	.500	5-9	.556	0-0	_	2	3	5	9	4-0	4	4	0	19	9.5	13
Riley	2-2	54	9-18	.500	1-2	.500	0-0	_	2	10	12	9	7-0	1	2	5	19	9.5	13
Johnson	2-2	67	7-22	.318	3-7	.429	1-2	.500	3	9	12	5	6-0	2	1	0	18	9.0	9
Little	2-0	34	3-6	.500	0-0	_	5-8	.625	1	2	3	3	0-0	0	1	3	11	5.5	6
Ferdinand-Han	ris 2-0	27	3-9	.333	0-2	.000	4-4	1.000	3	2	5	3	2-0	3	2	0	10	5.0	6
SILVER STAR	S 2	400	70-164	.427	25-59	.424	27-33	.818	27	47	74	47	37-1	13	22	9	192	96.0	100
MERCURY	2	400	70-144	.486	19-40	.475	41-47	.872	20	59	79	41	37-0	14	27	12	200	100.0	102

(2-0) PHOENIX MERCURY 2007 PLAYOFFS / CONFERENCE FINALS

PLAYER	G-GS	MIN	FG-FGA	PCT	3FG-FG/	\ PCT	FT-FTA	PCT	OFF	DEF	TOT	AST	PF-DO	STL	TO	BLK	PTS	AVG	н
Pondexter	2-2	67	19-34	.559	5-7	.714	16-19	.842	3	14	17	14	5-0	1	7	1		29.5	
Taylor	2-2	72	15-30	.500	2-3	.667	9-11	.818	5	16	21	7	7-0	3	5	6	41	20.5	23
Taurasi	2-2	72	14-24	.583	6-15	.400	4-4	1.000	1	3	4	6	6-0	4	3	0	38	19.0	20
K. Miller	2-2	62	8-15	.533	0-2	.000	9-10	.900	3	3	6	6	7-0	3	7	0	25	12.5	15
Ta. Smith	2-2	64	9-19	.474	3-3	1.000	3-3	1.000	3	15	18	4	8-0	1	3	3	24	12.0	17
Mazzante	2-0	34	3-11	.273	3-10	.300	0-0	_	1	2	3	3	1-0	1	1	0	9	4.5	9
Schumacher	2-0	24	2-10	.200	0-0	_	0-0	_	4	6	10	0	3-0	1	0	2	4	2.0	2
Snell	2-0	5	0-1	.000	0-0	-	0-0	_	0	0	0	1	0-0	0	1	0	0	0.0	0
MERCURY	2	400	70-144	.486	19-40	.475	41-47	.872	20	59	79	41	37-0	14	27	12	200	100.0	102
SILVER STARS	S 2	400	70-164	.427	25-59	.424	27-33	.818	27	47	74	47	37-1	13	22	9	192	96.0	100



PHOENIX/DETROIT 2007 WNBA FINALS

Head Coach Paul Westhead led his team to the WNBA Finals where they met Detroit in a best-of-five series. In Game One at the Palace of Auburn Hills the Mercury trailed, 35-41 at halftime. With three minutes to go in regulation, Phoenix trailed by just four points. The Mercury was forced to foul in the final minutes and could not overcome the deficit. Josing 100-108, Kara Braxton led the Shock in rebounds with 12 as Detroit outrebounded Phoenix, 48-30. Penny Taylor tied a WNBA Finals record for most points in a game with her game-high 32 points. Game Two at the Palace was a different story. The Mercury enjoyed a 48-32 halftime lead as the Shock struggled from the field. Phoenix recorded team playoff highs in both three-point field goals attempted and made, going 16-of-44 from behind the arc, while Detroit shot a meager 3-of-20 from three-point range. Diana Taurasi led the way with a playoff career-high 30 points as the Mercury won, 98-70, evening the series at 1-1. The two teams headed back to Phoenix for Game Three at US Airways Center. The Mercury trailed, 45-50 at the half and struggled from the field, shooting 16.1% from behind the arc. Diana Taurasi led the Mercury with 22 points and six rebounds, as the Mercury fell, 88-83. It was now a must-win situation for Phoenix, who would now have to win the next two games against the Shock. Game four at US Airways Center saw another close game, with both teams neck-and-neck late in the game. As both teams exchanged baskets in the closing minutes, Deanna Nolan hit a jump shot to go up, 76-75. Cappie Pondexter came back and hit a close bank shot with 21.7 seconds to go, sealing a 77-76 Mercury win. Pondexter led the team with a game-high 26 points. Game Five at the Palace of Auburn Hills saw a charged-up Mercury squad. Out to an early 30-17 first-quarter lead, Phoenix shot 73.3% from the field in the opening period, a WNBA Finals record for highest field goal percentage in a quarter by one team. The Mercury never trailed as Phoenix went on to win, 108-92, becoming the first team ever to win a WNBA Championship on the road.

WNBA FINALS (PHOENIX 3, DETROIT 2)

NO.	W-L	DATE	PHO/OPP	SITE	SERIES	MERCURY HIGH PTS	MERCURY HIGH REBS	OPPONENT HIGH PTS	OPPONENT HIGH REBS
1	L	9/5	100-108	Det	0-1	Taylor 32	Taylor 7	Pierson 26	Braxton 12
2	W	9/8	98-70	Det.	1-1	Taurasi 30	Smith 10	Nolan 12	Braxton 9
3	L	9/11	83-88	USAC	1-2	Taurasi 22	Taylor 9	Smith 22	Ford 13
4	W	9/13	77-76	USAC	2-2	Pondexter 26	Taylor 9	Pierson 23	Ford 14
5	W	9/16	108-92	Det.	3-2	Taylor 30	Taurasi 7	Nolan 27	Smith 6

(2-3) DETRO	IT SHOCK	2007 PLAYOFF	S / WNBA F	INALS			
DI AVED	C-CS MIN	I EC.ECA DCT 7E	C-ECA DCT	ET_ETA	DCT	OFF DEE TOT ACTDE DO CTI TO BLK DTC AVC	ш

PLATER	G-G3	PILITAL	ru-rua	PCI	aru-ru <i>r</i>	IPCI	FI-FIA	PCI	OFF	DEL	101	ASI	Pr-DQ	SIL	. IU	DLN	PIS	AVG	пі
Nolan	5-5	184	30-69	.435	8-23	.348	19-21	.905	5	30	35	18	16-0	4	9	3	87	17.4	27
K. Smith	5-5	181	25-60	.417	17-38	.447	14-18	.778	3	15	18	18	15-1	4	6	1	81	16.2	22
Pierson	5-0	112	27-52	.519	0-0	_	17-20	.850	13	14	27	6	18-1	2	14	5	71	14.2	26
Cash	5-5	105	17-41	.415	0-2	.000	9-11	.818	6	10	16	8	12-0	3	11	0	43	8.6	13
Braxton	5-0	75	16-38	.421	0-0	_	9-11	.818	15	19	34	4	8-0	0	11	3	41	8.2	19
Johnson	5-1	118	13-35	.371	9-22	.409	3-5	.600	5	10	15	19	10-0	3	10	2	38	7.6	13
Feenstra	5-3	61	15-25	.600	0-0	_	5-7	.714	7	11	18	1	5-0	1	7	3	35	7.0	10
Ford	4-3	82	7-24	.292	0-1	.000	5-14	.357	12	24	36	2	12-0	2	8	1	19	4.8	5
Walker	2-0	6	1-2	.500	0-0	_	2-3	.667	0	4	4	1	1-0	0	0	0	4	2.0	4
Latta	5-0	28	2-10	.200	2-8	.250	3-4	.750	0	3	3	2	3-0	2	1	0	9	1.8	4
Powell	5-3	49	1-4	.250	0-0	_	4-4	1.000	2	2	4	7	5-0	4	4	0	6	1.2	2
T. Smith	1-0	0	0-0	_	0-0	_	0-0	_	0	0	0	0	0-0	0	0	0	0	0.0	0
SHOCK	5	1000	154-360	.428	36-94	.383	90-118	.763	68	142	210	86	105-2	25	82	18	434	86.8	108
MERCURY	5	1000	156-375	.416	51-152	.336	103-127	.811	63	116	179	92	105-1	42	56	24	466	93.2	108

(3-2) PHOENIX MERCURY 2007 PLAYOFFS / WNBA FINALS

PLAYER	G-GS	MIN	FG-FGA	PCT	3FG-FGA	PCT	FT-FTA	PCT	OFF	DEF	TOT	AST	PF-DQ	STL	TO	BLK	PTS	AVG	н
Pondexter	5-5	168	40-94	.426	5-22	.227	25-30	.833	6	10	16	28	9-0	6	7	0	110	22.0	27
Taurasi	5-5	163	35-71	.493	18-46	.391	11-16	.688	5	25	30	12	21-1	7	14	6	99	19.8	30
Taylor	5-5	173	24-57	.421	2-10	.200	43-47	.915	16	23	39	16	20-0	9	14	4	93	18.6	32
Ta. Smith	5-5	158	22-50	.440	9-22	.409	9-13	.692	7	27	34	7	20-0	6	7	10	62	12.4	18
K. Miller	5-5	166	18-47	.383	3-16	.188	15-19	.789	12	20	32	20	8-0	8	9	1	54	10.8	13
Mazzante	5-0	72	11-26	.423	11-25	.440	0-0	_	4	4	8	3	7-0	3	0	0	33	6.6	12
Snell	4-0	30	3-12	.250	3-11	.273	0-0	_	5	0	5	5	6-0	1	1	0	9	2.3	6
Lacy	1-0	3	1-2	.500	0-0	_	0-2	.000	0	0	0	0	2-0	0	0	0	2	2.0	2
Schumacher	5-0	64	2-15	.133	0-0	_	0-0	_	8	7	15	1	12-0	2	2	3	4	0.8	2
Derevjanik	1-0	2	0-0	_	0-0	_	0-0	_	0	0	0	0	0-0	0	0	0	0	0.0	0
Scott	1-0	2	0-1	.000	0-0	_	0-0	_	0	0	0	0	0-0	0	0	0	0	0.0	0
MERCURY	5	1000	156-375	.416	51-152	.336	103-127	.811	63	116	179	92	105-1	42	56	24	466	93.2	108
SHOCK	5	1000	154-360	.428	36-94	.383	90-118	.763	68	142	210	86	105-2	25	82	18	434	86.8	108

PLAYOFFS



2007 PLAYOFFS FINAL STATISTICS

(7-2) PHOENIX MERCURY 2007 PLAYOFFS / ALL ROUNDS COMBINED

PLAYER	G-GS	MIN	FG-FGA	PCT	3FG-FGA	PCT	FT-FTA	PCT	OFF	DEF	TOT	AST	PF-DQ	STL	.TO	BLK	PTS	AVG	НІ
Pondexter	9-9	300	74-160	.463	12-38	.316	55-63	.873	11	32	43	52	14-0	11	17	1	215	23.9	33
Taurasi	9-9	299	64-127	.504	32-82	.390	19-26	.731	6	33	39	27	31-1	13	18	7	179	19.9	30
Taylor	9-9	311	52-112	.464	8-20	.400	62-68	.912	24	47	71	34	33-0	16	25	10	174	19.3	32
K. Miller	9-9	297	35-77	.455	8-26	.308	27-33	.818	19	29	48	32	18-0	12	18	1	105	11.7	16
Ta. Smith	9-9	286	37-91	.407	15-31	.484	16-20	.800	16	54	70	15	32-0	9	13	16	105	11.7	18
Mazzante	9-0	131	19-45	.422	18-42	.429	2-2	1.000	7	11	18	6	9-0	4	1	0	58	6.4	12
Lacy	1-0	3	1-2	.500	0-0	_	0-2	.000	0	0	0	0	2-0	0	0	0	2	2.0	2
Snell	8-0	52	4-23	.174	4-18	.222	1-2	.500	6	3	9	7	9-0	1	2	0	13	1.6	6
Schumacher	9-0	118	5-31	.161	0-0	_	1-2	.500	15	14	29	3	17-0	4	5	8	11	1.2	2
Derevjanik	1-0	2	0-0	_	0-0	-	0-0	_	0	0	0	0	0-0	0	0	0	0	0.0	0
Scott	1-0	2	0-1	.000	0-0	_	0-0	_	0	0	0	0	0-0	0	0	0	0	0.0	0
TEAM	9	1800	291-669	.435	97-257	.377	183-218	.839	104	223	327	176	165-1	70	101	43	862	95.8	108
OPPONENTS	9	1800	289-672	.430	82-206	.398	139-174	.799	118	242	360	166	188-4	51	136	38	799	88.8	108



PHOENIX/SAN ANTONIO 2009 WESTERN CONFERENCE SEMIFINALS

The Mercury entered the 2009 postseason as the No. 1 overall seed and faced the San Antonio Silver Stars in the best-of-three Western Conference Semifinals. In Game One at AT&T Center on Sep. 17, Phoenix fell 91-92 in a nail-biter. Facing elimination heading back to Phoenix, the Mercury retaliated, showing its offensive prowess defeating the Silver Stars in a 28-point landslide (106-78) thanks to a franchise postseason record 63.9 percent field goal shooting. Rookie sensation and WNBA Sixth Woman of the Year DeWanna Bonner poured in 16 points and 13 rebounds in just 22 minutes of play as the Phoenix bench outscored their San Antonio counterparts 44-13. In a decisive Game Three at US Airways Center two days later, Phoenix trailed going into the fourth quarter (66-69), but outscored San Antonio 34-25 in the final period to take a 100-92 come-from-behind victory and advance to the Western Conference Finals where they'd face the Los Angeles Sparks.

WESTERN CONFERENCE SEMIFINALS (PHOENIX 2, SAN ANTONIO 1)

NO.	W-L	DATE	PHO/OPP	SITE	SERIES	MERCURY HIGH PTS	MERCURY HIGH REBS	OPPONENT HIGH PTS	OPPONENT HIGH REBS
1	L	9/17	91-92	AT&T	0-1	Taylor 18	Taurasi 7	Young 24	Wauters 11
2	W	9/19	106-78	USAC	1-1	Taurasi 24	Bonner 13	Young 19	Wauters 5
3	W	9/21	100-92	USAC	2-1	Taurasi 30	T. Smith 8	Hammon 29	Young 8

(2-1) PHOENI	X MERCURY	2009 PLAYOFFS	/ WESTERN C	ONFERENCE	: SEMIFINALS

PLAYER	G-GS	MIN	FG-FGA	PCT	3FG-FGA	PCT	FT-FTA	PCT	OFF	DEF	TOT	AST	PF-DQ	STL	TO	BLK	PTS	AVG	н
Taurasi	3-3	94	26-46	.565	8-19	.421	9-9	1.000	4	14	18	16	6-0	3	10	4	69	23.0	30
Pondexter	3-3	84	17-39	.436	3-8	.375	13-14	.929	1	5	6	5	5-0	3	4	0	50	16.7	18
Taylor	3-0	66	14-22	.636	4-8	.500	11-11	1.000	2	10	12	13	8-0	1	3	2	43	14.3	18
Bonner	3-0	63	17-32	.531	0-1	.000	8-10	.800	10	15	25	2	4-0	1	3	1	42	14.0	16
T. Smith	3-3	67	10-17	.588	4-8	.500	4-6	.667	5	13	18	2	9-0	0	1	2	28	9.3	16
Johnson	3-3	73	10-18	.556	2-6	.333	0-0		0	5	5	10	7-0	2	3	0	22	7.3	11
Willingham	3-3	46	8-14	.571	0-0		2-2	1.000	4	3	7	2	5-0	1	1	1	18	6.0	10
Ohlde	3-0	53	7-8	.875	0-0		0-2	.000	6	9	15	4	5-0	2	4	0	14	4.7	8
B. Smith	1-0	6	2-2	1.000	0-0		0-0		0	0	0	0	1-0	1	0	0	4	4.0	4
Swanier	3-0	39	3-12	.250	1-4	.250	0-0		1	3	4	5	4-0	1	3	0	7	2.3	3
Mazzante	1-0	9	0-2	.000	0-1	.000	0-0		0	2	2	0	0-0	0	1	0	0	0.0	0
MERCURY	3	600	114-212	.538	22-55	.400	47-54	.870	33	79	112	59	54-0	15	35	10	297	99.0	106
SILVER STARS	3	600	96-208	.462	27-59	.458	43-56	.768	27	53	80	49	49-0	22	29	7	262	87.3	92

(1-2) SAN ANTONIO SILVER STARS 2009 PLAYOFFS / WESTERN CONFERENCE SEMIFINALS

PLATER	u-u 3	IAILIA	ru-ruA	PCI	Jru-ru <i>r</i>	rci	LI-LIW	PCI	OFF	DEL	101	M31	Pr-DQ	SIL	10	DLK	ris	AVU	ш	
Young	3-3	96	22-48	.458	1-2	.500	13-19	.684	6	10	16	6	9-0	6	5	2	58	19.3	24	
Hammon	3-3	101	19-41	.463	8-21	.381	9-10	.900	0	8	8	6	4-0	5	7	0	55	18.3	29	
Johnson	3-3	90	18-25	.720	5-7	.714	5-6	.833	3	6	9	14	6-0	5	3	0	46	15.3	24	
Lawson-Wade	3-3	75	12-18	.667	8-13	.615	0-0		4	5	9	6	6-0	2	3	0	32	10.7	16	
Wauters	3-3	82	14-36	.389	0-0		4-5	.800	8	15	23	10	7-0	0	4	0	32	10.7	12	
Crossley	3-0	31	5-15	.333	5-10	.500	2-2	1.000	0	1	1	0	3-0	0	2	0	17	5.7	11	
Riley	3-0	44	4-8	.500	0-0		4-6	.667	4	3	7	1	7-0	1	1	4	12	4.0	7	
Frazee	1-0	7	0-1	.000	0-0		2-2	1.000	0	0	0	0	0-0	0	0	0	2	2.0	2	
Darling	3-0	34	1-5	.200	0-0		2-4	.500	1	3	4	3	4-0	1	1	0	4	1.3	2	
Perperoglou	3-0	33	1-9	.111	0-4	.000	2-2	1.000	1	0	1	2	3-0	2	2	1	4	1.3	2	
Snell	1-0	7	0-2	.000	0-2	.000	0-0		0	2	2	1	0-0	0	0	0	0	0.0	0	
SILVER STARS	3	600	96-208	.462	27-59	.458	43-56	.768	27	53	80	49	49-0	22	29	7	262	87.3	92	
MERCURY	3	600	114-212	.538	22-55	.400	47-54	.870	33	79	112	59	54-0	15	35	10	297	99.0	106	

G.GS MIN FG.FGA DCT 3FG.FGA DCT FT.FTA DCT OFF DFF TOT AST DF.DO STI TO RIK DTS AVG. HI

PLAYOFFS

MERCURY

OPPONENT



OPPONENT

255 85.0

264 88.0 103

94

16

2009 PLAYOFFS

Wisdom-Hylton 1-0

SPARKS

MERCURY

2 0-0

600 91-217 .419

600 91-208 .438

3

0-0

16-50 .320

27-73 .370 55-67

0-0

57-76

0 0 0 1 0-0 0 0 0 0 0.0 0

.750 40 83 123 48 54-2 15 41

.821 19 64 83 53 74-2

PHOENIX/LOS ANGELES 2009 WESTERN CONFERENCE FINALS

The Mercury advanced to the Western Conference Finals where they faced the Los Angeles Sparks led by the WNBA's all-time leading scorer, Lisa Leslie. Game One was played at Pauley Pavilion in Los Angeles on Sept. 23, where Phoenix stole a 103-94 victory behind Diana Taurasi's 28 points. Game Two at US Airways Center on Sept. 25 saw the Mercury struggle offensively, managing just 76 points on 39.7 percent shooting and losing 76-87, pushing the series to a third game. Game Three (the next day) was also a low-scoring contest by the Mercury's record-setting offensive standards, but Phoenix held Los Angeles to just 25 first-half points on 24.1 percent shooting and stifled 2008 WNBA MVP Candace Parker, holding her to just six points on the night, earning an 85-74 victory and a trip to the WNBA Finals to face the East's top-seeded team, the Indiana Fever.

WESTERN CONFERENCE FINALS (PHOENIX 2, LOS ANGELES 1)

MERCURY

NO.	W-L	DATE	E	PHO/OF	P	SITE	SERIE	S	HIGH				GH R			PPO IGH	NEN I PTS		GH RI	
1	W	9/23		103-94		UCLA	1-0		Taurasi	28		T. S	mith	6	Pa	ırker	28	Pa	rker 10	,
2	L	9/25		76-87		USAC	1-1		Taurasi	25		Poi	ndexte	er 7	Pa	ırker	24	Pa	rker 18	
3	W	9/26		85-74		USAC	2-1		Taurasi	21		Tau	ırasi 7	,	Le	slie 2	22	Th	ompso	n 11
(2-1)	PHOEN	IIX MEI	RCUR	Y 200)9 PL	AYOFFS /	WES	TERN CO	ONFER	ENC	E FIN	ALS								
PLAY	ER	G-GS	MIN	FG-FGA	PCT	3FG-FGA	PCT	FT-FTA	PCT	OFF	DEF	тот	AST	PF-DQ	STL	TO	BLK	PTS	AVG	н
Tauras	si	3-3	92	24-50	.480	11-25	.440	15-16	.938	1	12	13	12	15-2	2	6	2	74	24.7	28
Ponde	exter	3-3	90	17-38	.447	1-11	.091	11-13	.846	1	12	13	10	9-0	4	8	0	46	15.3	19
Taylor		3-0	73	11-32	.344	5-14	.357	9-13	.692	3	7	10	11	5-0	0	3	0	36	12.0	18
Willing	gham	3-3	78	12-20	.600	0-1	.000	9-12	.750	6	9	15	3	8-0	1	4	0	33	11.0	17
T. Smi	ith	3-3	76	10-18	.556	5-9	.556	3-4	.750	2	10	12	3	13-0	7	2	1	28	9.3	14
Bonne	er	3-0	47	6-12	.500	0-0		6-6	1.000	0	6	6	0	3-0	2	1	0	18	6.0	8
Johns	on	3-3	78	6-25	.240	3-9	.333	2-2	1.000	2	1	3	9	7-0	3	2	1	17	5.7	9
Swani	er	3-0	25	3-8	.375	2-4	.500	0-0		1	2	3	5	6-0	1	2	0	8	2.7	5
Ohlde	,	3-0	40	2-5	.400	0-0		0-1	.000	3	5	8	0	8-0	2	4	2	4	1.3	2
Mazza	ante	1-0	1	0-0		0-0		0-0		0	0	0	0	0-0	0	0	0	0	0.0	0
MER	CURY	3	600	91-208	.438	27-73	.370	55-67	.821	19	64	83	53	74-2	22	32	6	264	88.0	103
SPAR	KS	3	600	91-217	.419	16-50	.320	57-76	.750	40	83	123	48	54-2	15	41	16	255	85.0	94
٠,	LOS AN					PLAYOFFS	,													
PLAY		G-GS	MIN	FG-FGA		3FG-FGA	PCT	FT-FTA		OFF	DEF	TOT	AST	PF-DQ	STL	TO	BLK	PTS	AVG	НІ
Leslie		3-3	102	26-48	.542			9-20	.450	9	14	23	7	12-1	3	6	6	61	20.3	22
Parker	r	3-3	102	21-37	.568	0-1	.000	16-20	.800	11	26	37	6	15-1	1	4	5	58	19.3	28
Thom	pson	3-3	110	15-43	.349	7-17	.412	12-12	1.000	9	16	25	9	6-0	1	8	3	49	16.3	25
Lenno	X	3-0	73	12-33	.364	6-16	.375	10-10	1.000	2	8	10	5	4-0	1	7	0	40	13.3	19
Miltor	n-Jones	3-3	91	11-31	.355	2-7	.286	4-8	.500	7	10	17	8	7-0	4	6	1	28	9.3	11
Quinr	1	3-3	78	3-15	.200	0-5	.000	4-4	1.000	1	7	8	9	6-0	4	9	1	10	3.3	8
Ferdir	nand-Hai	rris 2-0	14	1-4	.250	1-2	.500	2-2	1.000	1	1	2	0	2-0	1	0	0	5	2.5	5
Harro	wer	2-0	18	2-3	.667	0-0		0-0		0	0	0	3	0-0	0	0	0	4	2.0	2
Bobbi	tt	2-0	8	0-3	.000	0-2	.000	0-0		0	1	1	0	2-0	0	0	0	0	0.0	0
Hayde	en	1-0	2	0-0		0-0		0-0		0	0	0	0	0-0	0	0	0	0	0.0	0



DI AVER

PHOENIX/INDIANA 2009 WNBA FINALS

Behind second-year Head Coach Corey Gaines, the Mercury advanced to the WNBA Finals for the second time in three seasons, where it faced the Eastern Conference's most elite team, the Indiana Fever. Game One of the best-of-five series would not soon be forgotten, as the two teams battled in an overtime thriller. After four quarters, the game was knotted at 105-105 heading into the extra period. There, the Mercury trailed (115-116) with just 1:40 remaining before Cappie Pondexter scored five-straight points to push the game out of the Fever's reach. Phoenix earned a 1-0 series lead, defeating Indiana 120-116 at US Airways Center in the highest-scoring WNBA game to date. The Mercury suffered an 84-93 loss in Game Two due in part to poor field goal shooting and the loss of Penny Taylor, who suffered an injury to the face and mouth, and now faced a two-game trip to Indiana with the series tied 1-1. Phoenix dropped a controversial Game Three, 85-86, and faced elimination heading back to the Valley of the Sun for a "win or go home" Game Four. The Mercury displayed its prolific shooting at US Airways Center on Oct. 7, winning the long-ball battle (10-2) and shooting better from three-point range than Indiana shot overall (41.7-40.8). Holding MVP candidate Katie Douglas to just seven points (2-of-14 shooting), the Mercury earned a 90-77 victory to force a decisive Game Five. Two days later, in front of a sold-out US Airways Center crowd of 17,313 (the largest postseason attendance in Phoenix history), Game 5 was tied (80-80) with just 4:29 left in regulation. From then on, Phoenix outscored Indiana 14-6, sealing a 94-86 victory and the Valley's second WNBA title in three years.

WNBA FINALS (PHOENIX 3, INDIANA 2)

NO.	W-L	DATE	PHO/OPP	SITE	SERIES	MERCURY HIGH PTS	MERCURY HIGH REBS	OPPONENT HIGH PTS	OPPONENT HIGH REBS
1	W	9/29	120-116 (OT)	USAC	1-0	CP/PT 23	Taurasi 9	Douglas 30	Hoffman 8
2	L	10/1	84-93	USAC	1-1	Taurasi 20	Taurasi 7	Catchings 19	Catchings 9
3	L	10/4	85-86	Conseco	1-2	Pondexter 23	T. Smith 10	Hoffman 18	Catchings 12
4	W	10/7	90-77	Conseco	2-2	Pondexter 22	Willingham 8	Catchings 24	Catchings 12
5	W	10/9	94-86	USAC	3-2	Taurasi 26	T. Smith 8	T. S-B 22	Catchings 9

G-GS MIN FG-FGA PCT 3FG-FGA PCT FT-FTA PCT OFF DEF TOT AST PF-DO STL TO BLK PTS AVG HI

(3-2)	PHOENIX MERCURY	2009 PLAYOFFS	/ WNBA FINALS

ILMILK	0 03	141114	10100		31010		111111		011	PLI	101	7731	II DQ	J.L		DLIN		A	•••
Pondexter	5-5	167	42-87	.483	5-17	.294	15-17	.882	9	12	21	24	12-0	6	4	0	104	20.8	24
Taurasi	5-5	175	32-86	.372	12-41	.293	26-31	.839	4	30	34	14	20-0	3	17	8	102	20.4	26
Taylor	5-0	126	24-39	.615	6-9	.667	24-27	.889	5	11	16	13	10-0	3	6	0	78	15.6	23
T. Smith	5-5	148	20-41	.488	11-21	.524	2-2	1.000	7	27	34	4	16-0	8	4	6	53	10.6	16
Johnson	5-5	116	14-33	.424	8-12	.667	8-10	.800	2	11	13	15	13-0	3	12	1	44	8.8	14
Willingham	5-5	130	15-31	.484	0-0		9-10	.900	11	15	26	5	13-0	2	9	4	39	7.8	17
Bonner	5-0	75	11-25	.440	0-0		15-19	.789	7	9	16	1	6-0	2	3	5	37	7.4	15
Ohlde	5-0	57	5-9	.556	0-0		1-2	.500	0	7	7	0	8-0	0	2	1	11	2.2	6
Swanier	3-0	27	2-7	.286	1-3	.333	0-0		0	2	2	3	0-0	0	2	0	5	1.7	5
Mazzante	2-0	4	0-0		0-0		0-0		0	0	0	0	0-0	0	0	0	0	0.0	0
MERCURY	5	1025	165-358	.461	43-103	.417	100-118	.847	45	124	169	79	98-0	27	61	25	473	94.6	120
FEVER	5	1025	170-363	.468	32-93	.344	86-110	.782	40	125	165	89	111-2	35	61	28	458	91.6	116

(2-3) INDIANA FEVER 2009 PLAYOFFS / WNBA FINALS

` '					,														
PLAYER	G-GS	MIN	FG-FGA	PCT	3FG-FGA	PCT	FT-FTA	PCT	OFF	DEF	TOT	AST	PF-DQ	STL	TO	BLK	PTS	AVG	Н
Hoffman	5-5	155	33-52	.635	5-10	.500	11-13	.846	3	24	27	2	22-0	3	10	3	82	16.4	27
Catchings	5-5	177	30-66	.455	4-16	.250	17-22	.773	7	41	48	33	18-1	16	14	8	81	16.2	24
Douglas	5-5	187	27-73	.370	10-35	.286	15-16	.938	9	15	24	25	9-0	5	8	3	79	15.8	30
Sutton-Brown	5-5	150	30-62	.484	0-0		16-25	.640	7	19	26	2	12-0	3	14	4	76	15.2	22
January	5-0	120	18-41	.439	9-19	.474	15-19	.789	3	6	9	16	13-0	1	4	0	60	12.0	17
Davenport	4-0	36	13-21	.619	0-0		5-7	.714	1	5	6	3	5-0	0	1	7	31	7.8	18
Bevilaqua	5-5	103	9-21	.429	4-12	.333	4-4	1.000	1	7	8	8	12-0	3	5	1	26	5.2	14
Moore	5-0	60	5-15	.333	0-0		3-4	.750	7	4	11	0	15-1	4	0	2	13	2.6	5
Dixon	5-0	28	4-11	.364	0-1	.000	0-0		2	2	4	0	3-0	0	0	0	8	1.6	4
Wirth	2-0	8	1-1	1.000	0-0		0-0		0	2	2	0	1-0	0	1	0	2	1.0	2
Murphy	1-0	1	0-0		0-0		0-0		0	0	0	0	1-0	0	0	0	0	0.0	0
FEVER	5	1025	170-363	.468	32-93	.344	86-110	.782	40	125	165	89	111-2	35	61	28	458	91.6	116
MERCURY	5	1025	165-358	.461	43-103	.417	100-118	.847	45	124	169	79	98-0	27	61	25	473	94.6	120

PLAYOFFS



2009 PLAYOFFS FINAL STATISTICS

(7-4) PHOENIX MERCURY 20	009 PLAYOFFS / ALL	. ROUNDS COMBINED
--------------------------	--------------------	-------------------

PLAYER	G-GS	MIN	FG-FGA	PCI	3FG-FGA	PCI	FI-FIA	PCI	OFF	DEF	101	ASI	PF-DQ	SIL	10	BLK	PIS	AVG	н
Taurasi	11-11	362	82-182	.451	31-85	.365	50-56	.893	9	56	65	42	41-2	8	33	14	245	22.3	30
Pondexter	11-11	340	76-164	.463	9-36	.250	39-44	.886	11	29	40	39	26-0	13	16	0	200	18.2	24
Taylor	11-0	265	49-93	.527	15-31	.484	44-51	.863	10	28	38	37	23-0	4	12	2	157	14.3	23
T. Smith	11-11	290	40-76	.526	20-38	.526	9-12	.750	14	50	64	9	38-0	15	7	9	109	9.9	16
Bonner	11-0	186	34-69	.493	0-1	.000	29-35	.829	17	30	47	3	13-0	5	7	6	97	8.8	16
Willingham	11-11	254	35-65	.538	0-1	.000	20-24	.833	21	27	48	10	26-0	4	14	5	90	8.2	17
Johnson	11-11	267	30-76	.395	13-27	.481	10-12	.833	4	17	21	34	27-0	8	17	2	83	7.5	14
B. Smith	1-0	6	2-2	1.000	0-0		0-0		0	0	0	0	1-0	1	0	0	4	4.0	4
Ohlde	11-0	150	14-22	.636	0-0		1-5	.200	9	21	30	4	21-0	4	10	3	29	2.6	8
Swanier	9-0	91	8-27	.296	4-11	.364	0-0		2	7	9	13	10-0	2	7	0	20	2.2	5
Mazzante	4-0	14	0-2	.000	0-1	.000	0-0		0	2	2	0	0-0	0	1	0	0	0.0	0
MERCURY	11	2225	370-778	.476	92-231	.398	202-239	.845	97	267	364	191	226-2	64	128	41	1034	94.0	120
OPPONENTS	11	2225	357-788	.453	75-202	.371	186-242	.769	107	261	368	186	214-4	72	131	51	975	88.6	116



PHOENIX/SAN ANTONIO 2010 WESTERN CONFERENCE SEMIFINALS

Despite a 15-19 regular season record, the Mercury captured the No. 2 seed in the West and faced the San Antonio Silver Stars in the Conference Semifinals for the second consecutive season. Unlike the 2009 playoffs, however, Phoenix opened the series at home thanks to a new playoff format. Feeding off the home crowd in her first career postseason, fifth-year veteran Candice Dupree dropped in a game-high 32 points setting a WNBA record for points scored in a playoff debut. The performance paced the Mercury to a 106-93 Game One victory. In San Antonio for Game Two, Dupree continued her torrid pace with 19 points and 11 rebounds joining four starters in double figures, led by Diana Taurasi's game-high 23. The Mercury never trailed in the contest and cruised to a convincing 92-73 win to clinch the series and advance to the Conference Finals vs. top-seeded Seattle.

WESTERN CONFERENCE SEMIFINALS (PHOENIX 2, SAN ANTONIO 0)

NO.	W-L	DATE	PHO/OPP	SITE	SERIES	MERCURY HIGH PTS	MERCURY HIGH REBS	OPPONENT HIGH PTS	OPPONENT HIGH REBS
1	W	8/26	106-93	USAC	1-0	Dupree 32	Dupree 8	Hammon 19	Young 9
2	W	8/28	92-73	AT&T	2-0	Taurasi 23	Dupree 11	Hammon 21	Young 9

(2-0) PHOFNI	(2-0) PHOENIX MERCURY 2010 PLAYOFFS / WESTERN CONFERENCE SEMIFINALS																		
PLAYER					3FG-FG/								PF-DQ	STL	то	BLK	PTS	AVG	н
Dupree	2-2	64	20-30	.667	0-0	_	11-12	.917	4	15	19	2	8-0	4	1	2	51	25.5	32
Taurasi	2-2	58	15-25	.600	5-9	.556	2-2	1.000	2	7	9	13	6-0	3	5	0	37	18.5	23
Taylor	2-2	59	11-20	.550	0-4	.000	10-10	1.000	3	8	11	19	2-0	4	6	0	32	16.0	20
T. Smith	2-2	60	10-17	.588	3-9	.333	0-0	_	3	12	15	6	7-0	2	2	2	23	11.5	16
Braxton	2-0	26	9-15	.600	1-1	1.000	1-2	.500	3	2	5	1	3-0	0	4	1	20	10.0	14
Bonner	2-0	48	8-14	.571	2-2	1.000	0-0	_	2	6	8	2	8-0	2	2	5	18	9.0	9
Johnson	2-2	60	5-18	.278	1-5	.200	0-0	_	1	6	7	14	3-0	1	4	0	11	5.5	6
Lilley	2-0	6	1-3	.333	0-1	.000	0-0	_	0	1	1	1	0-0	0	0	0	2	1.0	2
B. Smith	2-0	9	1-2	.500	0-0	_	0-0	_	0	1	1	0	1-0	0	0	0	2	1.0	2
Swanier	2-0	9	1-3	.333	0-0	_	0-0	_	0	0	0	0	1-0	0	0	0	2	1.0	2
Holmes	1-0	1	0-0	_	0-0	_	0-0	_	0	0	0	0	0-0	0	0	0	0	0.0	0
MERCURY	2	400	81-147	.551	12-31	.387	24-26	.923	18	58	76	58	39-0	16	26	10	198	99.0	106
SILVER STARS	5 2	400	56-133	.421	16-35	.457	38-47	.809	17	42	59	37	30-0	12	29	5	166	83.0	93

(0-2) SAN ANTONIO SILVER STARS 2010 PLAYOFFS / WESTERN CONFERENCE SEMIFINALS PLAYER G GS MIN FG-FGA 3FG-FGA FT-FTA OFF DEF TOT AST STL **BLK** TO PF PTS Becky Hammon 2 2 74 11-28 7-18 11-11 1 7 40 6 11 1 0 8 3 Sophia Young 2 2 66 13-32 0-0 5-9 4 14 18 5 2 1 7 6 31 Edwige Lawson-Wade 2 2 25 57 7-13 5-8 6-6 0 3 3 8 Roneeka Hodges 2 2 57 3-7 0-0 2 21 9-17 1 3 3 ζ Ruth Riley 2 5-11 5-5 Michelle Snow 2 2 5-15 38 0-0 4-6 4 4 8 4 2 14 Jayne Appel 2 0 24 4-8 0-0 3-4 2 5 7 3 11 Ashley Battle 2 0 34 1-5 1-2 3-4 1 5 6 4 1 Λ 6 Helen Darling 2 0 14 1-2 0-0 0-0 0 1 2 Crystal Kelly 1 0 6 0-2 0-01-2 2 0 2 0 0 0 SILVER STARS 17 42 2 0 400 56-133 16-35 38-47 59 37 12 5 29 30 166 MERCURY 2 0 81-147 12-31 24-26 198

PLAYOFFS



2010 PLAYOFFS

PHOENIX/SEATTLE 2010 WESTERN CONFERENCE FINALS

The Mercury advanced to the Western Conference Finals for the third time in four seasons and faced top-seeded Seattle, which defeated Phoenix in each of five meetings during the regular season. Featuring the league's best record at 28-6 and a healthy WNBA MVP Lauren Jackson, the Storm posed a formidable challenge. In a defensive slugfest that saw neither team shoot better than 39% from the field, the Mercury suffered an eight point loss in Seattle in Game One. Candice Dupree once again filled up the stat sheet with her second straight double-double scoring 15 points and grabbing 11 rebounds. Back home for Game Two and facing elimination, the Mercury was poised to force a game three extending its lead to as many as 19 points in the second half and 13 with 5:35 remaining. However, the Storm closed the game on a 21-5 run including a game-winning three-pointer from Sue Bird with 2.8 seconds left ending Phoenix's season.

WESTERN CONFERENCE FINALS (PHOENIX 0, SEATTLE 2)

NO.	W-L	DATE	PHO/OPP	SITE	SERIES	MERCURY HIGH PTS	MERCURY HIGH REBS	OPPONENT HIGH PTS	OPPONENT HIGH REBS
1	L	9/2	74-82	Key	0-1	Taylor 16	Dupree 11	Jackson 23	Jackson 17
2	L	9/5	88-91	USAC	0-2	Taurasi 28	T. Smith 7	Cash 23	Cash 8 Jackson 8 Little 8

(0-2) PHOENIX MERCURY	2010 PLAYOFFS	/ WESTERN CONFERENCE FINALS

PLAYER	G-GS	MIN	FG-FGA	PCT	3FG-FGA	PCT	FT-FTA	PCT	OFF	DEF	TOT	AST	PF-DQ	STL	TO	BLK	PTS	AVG	Н
Taurasi	2-2	66	11-30	.367	8-15	.533	7-9	.778	1	11	12	2	8-1	4	11	3	37	18.5	28
Dupree	2-2	64	14-24	.583	0-0		4-4	1.000	6	8	14	3	5-0	2	1	1	32	16.0	17
Johnson	2-2	62	11-27	.407	3-7	.429	2-2	1.000	1	7	8	19	7-0	3	4	0	27	13.5	15
Taylor	2-2	68	7-18	.389	5-5	1.000	5-7	.714	2	6	8	8	4-0	4	3	2	24	12.0	16
Braxton	2-0	27	7-12	.583	0-0		2-5	.400	1	4	5	2	4-0	1	3	0	16	8.0	10
T. Smith	2-2	69	4-12	.333	3-8	.375	3-4	.750	3	8	11	3	9-0	0	3	3	14	7.0	10
Bonner	2-0	44	3-10	.300	1-2	.500	5-6	.833	1	4	5	0	6-0	1	1	2	12	6.0	8
MERCURY	2	400	57-133	.429	20-37	.541	28-37	.757	15	48	63	37	43-1	15	26	11	162	81.0	88
STORM	2	400	59-138	.428	18-51	.353	37-53	.698	24	54	78	35	40-0	15	28	6	173	86.5	91

(2-0) SEATTLE STORM 2010 PLAYOFFS / WESTERN CONFERENCE FINALS

PLAYER	G-GS	MIN	FG-FGA	PCI	3FG-FG/	A PCI	FI-FIA	PCI	OFF	DEF	101	AST	PF-DQ	SIL	10	BLK	PIS	AVG
Jackson, L	2-2	71	14-30	0.467	4-12	0.333	11-13	0.846	6	19	25	0	5-0	1	5	2	43	21.5
Cash, S	2-2	61	10-24	0.417	3-9	0.333	8-9	0.889	5	5	10	7	6-0	4	6	0	31	15.5
Bird, S	2-2	75	8-24	0.333	4-14	0.286	3-4	0.750	0	11	11	18	5-0	3	2	2	23	11.5
Wright, T	2-2	61	8-21	0.381	2-7	0.286	5-8	0.625	0	4	4	7	8-0	1	4	0	23	11.5
Little, C	2-2	61	8-17	0.471	0-0	0.000	3-6	0.500	4	9	13	3	5-0	3	3	0	19	9.5
Abrosimova, S	2-0	33	6-13	0.462	4-7	0.571	3-7	0.429	3	2	5	0	4-0	1	4	0	19	9.5
Willingham, L	2-0	27	4-7	0.571	1-1	1.000	4-6	0.667	5	3	8	0	6-0	0	1	0	13	6.5
Vesela, J	1-0	12	1-2	0.500	0-1	0.000	0-0	0.000	1	1	2	0	1-0	2	1	2	2	2.0
STORM	2-10	400	59-138	0.428	18-51	0.353	37-53	0.698	24	54	96	35	40-0	15	28	6	173	86.5
MERCURY	2-10	400	57-133	0.429	20-37	0.541	28-37	0.757	15	48	84	37	43-1	15	26	11	162	81.0



2010 PLAYOFFS FINAL STATISTICS

PLAYER	G-GS	MIN	FG-FGA	PCI	3FG-FGA	PCI	FI-FIA	PCI	OFF	DEF	101	ASI	PF-DQ	SIL	10	RLK	PIS	AVG	н
Dupree	4-4	129	34-54	.630	0-0		15-16	.938	10	23	33	5	13-0	6	2	3	83	20.8	32
Taurasi	4-4	125	26-55	.473	13-24	.542	9-11	.818	3	18	21	15	14-1	7	16	3	74	18.5	28
Taylor	4-4	127	18-38	.474	5-9	.556	15-17	.882	5	14	19	27	6-0	8	9	2	56	14.0	20
Johnson	4-4	121	16-45	.356	4-12	.333	2-2	1.000	2	13	15	33	10-0	4	8	0	38	9.5	15
T. Smith	4-4	129	14-29	.483	6-17	.353	3-4	.750	6	20	26	9	16-0	2	5	5	37	9.3	16
Braxton	4-0	53	16-27	.593	1-1	1.000	3-7	.429	4	6	10	3	7-0	1	7	1	36	9.0	14
Bonner	4-0	91	11-24	.458	3-4	.750	5-6	.833	3	10	13	2	14-0	3	3	7	30	7.5	9
Lilley	2-0	6	1-3	.333	0-1	.000	0-0		0	1	1	1	0-0	0	0	0	2	1.0	2
B. Smith	2-0	9	1-2	.500	0-0		0-0		0	1	1	0	1-0	0	0	0	2	1.0	2
Swanier	2-0	9	1-3	.333	0-0		0-0		0	0	0	0	1-0	0	0	0	2	1.0	2
Holmes	1-0	1	0-0		0-0		0-0		0	0	0	0	0-0	0	0	0	0	0.0	0
TEAM	4	800	138-280	.493	32-68	.471	52-63	.825	33	106	139	95	82-1	31	52	21	360	90.0	106
OPPONENTS	4	800	115-271	.424	34-86	.395	75-100	.750	41	96	137	72	70-0	27	57	11	339	84.8	93

PLAYOFFS



MERCURY INDIVIDUAL CAREER PLAYOFF LEADERS

GAMES PLAYED		THREE POINT FIELD GO	AIS ATTEMPTED
Diana Taurasi	24	Diana Taurasi	191
Penny Taylor	24	Tangela Smith	86
Tangela Smith	24	Cappie Pondexter	74
Cappie Pondexter	20	Penny Taylor	60
Temeka Johnson	15	THREE-POINT FIELD GO	AL DEDCENTACE
DeWanna Bonner	15		
Kelly Mazzante	13	Tangela Smith	.477 (41-86)
Nicole Ohlde	11	Temeka Johnson	.436 (17-39)
Le'Coe Willingham	11	Penny Taylor	.467 (28-60)
		Kelly Mazzante	.419 (18-43)
MINUTES PLAYED		Jennifer Gillom	.417 (10-24)
Diana Taurasi	785	Michelle Griffiths	.400 (6-15)
Tangela Smith	705	FREE TUROUS MARE	
Penny Taylor	703	FREE THROWS MADE	
Cappie Pondexter	640	Penny Taylor	121
Temeka Johnson	388	Cappie Pondexter	94
Jennifer Gillom	309	Diana Taurasi	78
		DeWanna Bonner	34
POINTS		Tangela Smith	28
Diana Taurasi	498	_	
Cappie Pondexter	415	FREE THROWS ATTEMP	ΓED
Penny Taylor	387	Penny Taylor	136
Tangela Smith	251	Cappie Pondexter	107
Jennifer Gillom	137	Diana Taurasi	93
Jerminer Gillotti	137	DeWanna Bonner	41
SCORING AVERAGE		Tangela Smith	36
Diana Taurasi	20.8	Jennifer Gillom	36
Candice Dupree	20.8	Jernine. Gillerii	50
Cappie Pondexter	20.8	FREE THROW PERCENTA	\GE
Penny Taylor	16.1	Penny Taylor	.890 (121-136)
Jennifer Gillom	15.2	Cappie Pondexter	.879 (94-107)
	15.2	• •	(,
FIELD GOALS MADE		REBOUNDS	
Diana Taurasi	172	Tangela Smith	160
Cappie Pondexter	150	Penny Taylor	128
Penny Taylor	119	Diana Taurasi	125
Tangela Smith	91	Cappie Pondexter	83
Le'Coe Willingham	50	DeWanna Bonner	60
Jennifer Gillom	50		
Jerminer Gillotti	30	ASSISTS	
FIELD GOALS ATTEMPTI	D	Penny Taylor	98
Diana Taurasi	364	Cappie Pondexter	91
Cappie Pondexter	324	Diana Taurasi	84
Penny Taylor	243	Temeka Johnson	67
Tangela Smith	196	Tangela Smith	33
Jennifer Gillom	136	Kelly Miller	32
Jennilei Gillom	130	Michele Timms	32
FIELD GOAL PERCENTAG	GE	marcie minis	02
Lisa Harrison	.706 (12-17)	STEALS	
Nicole Ohlde	.636 (14-22)	Diana Taurasi	28
Candice Dupree	.603 (34-54)	Penny Taylor	28
· ·		Tangela Smith	26
Brandy Reed	.545 (12-22)	Cappie Pondexter	24
Le'Coe Willingham	.538 (35-65)	Bridget Pettis	14
THREE-POINT FIELD GO	ALS MADE	Temeka Johnson	12
Diana Taurasi	76	Kelly Miller	12
	• •	Kelly IVIIIIei	IΖ
Tangela Smith	41	BLOCKED SHOTS	
Penny Taylor	28	Tangela Smith	30
Cappie Pondexter	21	Diana Taurasi	24
Kelly Mazzante	18		14
Temeka Johnson	17	Penny Taylor	
		DeWanna Bonner	13

Jennifer Gillom

12



MERCURY INDIVIDUAL PLAYOFF RECORDS

MOST POINTS		MOST THREE-POINT FIELD GOALS ATTEMPTED, NONE
	. SAN 9/1/07	MADE
• •	. IND 9/29/09	ONE GAME: 6 Tangela Smith vs. DET 9/11/07
• •	DET 9/5/07	ONE HALF: 4 Temeka Johnson at SAN 8/28/10
2. cappie i onacide. ut	3/3/07	4 Cappie Pondexter vs. LAS 9/25/09
MOST FIELD GOALS MADE		4 Cappie Pondexter vs. DET 9/11/07
	. SAN 8/26/10	4 Bridget Pettis vs. NY 8/28/97
!	. SAN 9/1/07	1 Bridget 1 cttl3
	. SAN 8/26/10	MOST REBOUNDS
	. SAN 9/19/09	ONE GAME: 14 Penny Taylor at SAN 8/30/07
	., ., .,	ONE HALF: 10 DeWanna Bonner vs. SAN 9/19/09
MOST FIELD GOALS ATTEMPTED		
ONE GAME: 28 Cappie Pondexter at	DET 9/5/07	MOST OFFENSIVE REBOUNDS
ONE HALF: 15 Cappie Pondexter at	DET 9/5/07	ONE GAME: 6 Tangela Smith vs. DET 9/11/07
		ONE HALF: 6 Tangela Smith vs. DET 9/11/07
MOST FIELD GOALS ATTEMPTED, NO	NE MISSED	, ,
ONE GAME:	-	MOST DEFENSIVE REBOUNDS
ONE HALF: 4 Tangela Smith at	SAN 8/28/10	ONE GAME: 11 Tangela Smith vs. SAN 9/1/07
		ONE HALF: 7 Tangela Smith at IND 10/4/09
MOST FIELD GOALS ATTEMPTED, NO	NE MADE	7 Tangela Smith vs. SAN 9/1/07
ONE GAME: 6 Temeka Johnson vs	. LAS 9/25/09	
ONE HALF: 7 Diana Taurasi at	SEA 9/2/10	MOST ASSISTS
		ONE GAME: 12 Penny Taylor at SAN 8/28/10
MOST FREE THROWS MADE		10 Diana Taurasi vs. SAN 8/26/10
ONE GAME: 18 Penny Taylor at	DET 9/16/07	10 Cappie Pondexter at DET 9/16/07
ONE HALF: 10 Penny Taylor at	DET 9/16/07	ONE HALF: 7 Penny Taylor at SAN 8/28/10
10 Cappie Pondexter vs	. SAN 8/30/07	
		MOST STEALS
MOST FREE THROWS MADE, NONE N	MISSED	ONE GAME: 5 Penny Taylor vs. IND 10/9/09
	DET 9/16/07	5 Tangela Smith at LAS 9/23/09
ONE HALF: 10 Penny Taylor at	DET 9/16/07	ONE HALF: 4 Tangela Smith at LAS 9/23/09
MOST FREE THROWS ATTEMPTED		MOST BLOCKED SHOTS
1 1	DET 9/16/07	ONE GAME: 4 DeWanna Bonner vs. SAN 8/26/10
ONE HALF: 12 Cappie Pondexter at	SAN 8/30/07	4 Diana Taurasi vs. IND 10/1/09
		4 Tangela Smith vs. DET 9/11/07
MOST THREE-POINT FIELD GOALS M		4 Penny Taylor vs. SAN 9/1/07
	s. SEA 9/5/10	4 Jennifer Gillom at LAS 8/13/00
	DET 9/8/07	ONE HALF: 4 Diana Taurasi vs. IND 10/1/09
ONE HALF: 5 Diana Taurasi at	DET 9/8/07	4 Tangela Smith vs. DET 9/11/07
MOST THREE-POINT FIELD GOALS AT	TTEMPTED	MOST TURNOVERS
	DET 9/8/07	
	DET 9/8/07	ONE GAME: 6 Diana Taurasi vs. SAN 8/26/10 6 Diana Taurasi at SAN 9/17/09
ONETIALE. O DIGITA TAUTASI AL	טבו אַסןטו	ONE HALF: 5 Diana Taurasi at SAN 9/17/09
		STAFFTIMELY 2 DIGHT LIGHTED BY 11/03
		MOST MINUTES PLAYED
		ONE GAME: 42 Michele Timms at HOU (OT) 8/29





MERCURY TEAM PLAYOFF RECORDS

MOST POINTS	SCORED			MOST REBOU	NDS		
ONE GAME:	120	vs. Indiana	9/29/09	ONE GAME:	47	vs. Detroit	9/11/07
FIRST HALF:	64	vs. San Antonio	9/19/09	ONE HALF:	25	vs. San Antonio	9/19/09
SECOND HALF:	65	at Detroit	9/5/07		25	at Detroit	9/8/07
MOST FIELD G					SIVE REBOUNDS		
ONE GAME:	46	vs. San Antonio	9/19/09	ONE GAME:	18	vs. Detroit	9/11/07
ONE HALF:	27	vs. San Antonio	9/19/09	ONE HALF:	13	vs. Detroit	9/11/07
MOST FIELD G	OALS ATTEMPTE	ED .		MOST DEFENS	SIVE REBOUNDS		
ONE GAME:	84	at Detroit	9/8/07	ONE GAME:	33	at San Antonio	8/28/10
ONE HALF:	46	at Detroit	9/8/07	ONE HALF:	19	at San Antonio	8/28/10
					_		
	GOAL PERCEN		- / /	MOST ASSIST			
ONE GAME:	.639 (46-72)	vs. San Antonio	9/19/09	ONE GAME:	33	vs. San Antonio	8/26/10
ONE HALF:	.750 (27-36)	vs. San Antonio	9/19/09	ONE HALF:	18	vs. San Antonio	8/26/10
MOST FREE TH	ROWS MADE			MOST PERSOI	NAL FOULS		
ONE GAME:	32	vs. Indiana	9/29/09	ONE GAME:	32	at Detroit	9/5/07
ONE HALF:	21	vs. Indiana	9/29/09	ONE HALF:	21	at Detroit	9/5/07
MOST EDEE TH	ROWS ATTEMP	TEN		MOST STEALS			
ONE GAME:	38	vs. Indiana	9/29/09	ONE GAME:	11	vs. Detroit	9/13/07
ONE GAMIL.	38	vs. Detroit	9/11/07	OIVE GAVIL.	11	at Detroit	9/5/07
ONE HALF:	25	vs. Indian	9/29/09		11	at Seattle	8/24/07
ONE TIME!	23	vs. malan	3/23/03		11	vs. New York	8/28/97
HIGHEST FREE	THROW PERCE	NTAGE (min. 10 at	tempts)	ONE HALF:	7	at Seattle	8/24/07
ONE GAME:	1.000 (11-11)	at San Antonio	8/28/10	01121111211	7	at Detroit	9/5/07
	1.000 (11-11)	at Seattle	8/24/07		,	at Betton	5/5/01
	1.000 (16-16)	vs. Cleveland	8/22/98	MOST BLOCK	ED SHOTS		
ONE HALF:	1.000 (14-14)	vs. Indiana	10/9/09	ONE GAME:	9	vs. Indiana	10/1/09
	1.000 (15-15)	vs. Cleveland	8/22/98	ONE HALF:	6	at Detroit	9/5/07
MOST TUDES D	OINT FIELD GO	ALC MADE		MOST TURNO	VEDC		
ONE GAME:	16	at Detroit	0/0/07	MOST TURNO ONE GAME:	19	at Cleveland	0/24/00
ONE HALF:	10	at Detroit	9/8/07 9/8/07	ONE GAME. ONE HALF:	14	at Cleveland at Cleveland	8/24/98
ONE HALF.	10	at Detroit	9/0/07	ONE HALF.	14	at Clevelatiu	8/24/98
MOST THREE-P	OINT FIELD GO	ALS ATTEMPTED					
ONE GAME:	44	at Detroit	9/8/07				
ONE HALF:	26	at Detroit	9/8/07				
HIGHEST THRE	E-POINT FIFI D	GOAL PERCENTAC	GE .				
ONE GAME:	.600 (9-15)	at Seattle	9/2/10				
ONE HALF:	.833 (5-6)	at Seattle	9/2/10				



MERCURY TEAM LOW PLAYOFF RECORDS

FEWEST POIN	JTS 2TI			FEWEST REB	OUNDS		
ONE GAME:	41	vs. New York	8/28/97	ONE GAME:	22	at Los Angeles	8/13/00
ONE HALF:	18	vs. New York	8/28/97	ONE HALF:	9	at Los Angeles	8/13/00
ONL HALL.	10	V3. INCW TOTA	0/20/37	ONE HALL.	9	at Los Aligeres	0/15/00
FEWEST FIELD	D GOALS MAI	DE		FEWEST ASS	ISTS		
ONE GAME:	15	vs. New York	8/28/97	ONE GAME:	9	vs. New York	8/28/97
ONE HALF:	7	vs. New York	8/28/97	ONE HALF:	4	vs. Detroit	9/11/07
					4	vs. Los Angeles	8/11/00
FEWEST FIELD	D GOALS ATT	EMPTED			4	vs. New York	8/28/97
ONE GAME:	55	at Cleveland	8/28/97				
ONE HALF:	24	at Los Angeles	8/13/00	FEWEST PER	SONAL FOU	LS	
				ONE GAME:	11	at Seattle	8/24/07
LOWEST FIEL	D GOAL PERG	CENTAGE		ONE HALF:	5	vs. Seattle	8/26/07
ONE GAME:	.224 (15-67)	vs. New York	8/28/97		5	at Seattle	8/24/07
ONE HALF:	.189 (7-37)	vs. New York	8/25/97				
				FEWEST STE	ALS		
FEWEST FREE	THROWS MA	ADE		ONE GAME:	3	vs. Indiana	10/9/09
ONE GAME:	5	vs. San Antonio	9/19/09		3	vs. Seattle	8/26/07
ONE HALF:	1	vs. San Antonio	9/19/09		3	at Houston	9/1/98
	1	vs. Cleveland	8/24/98	ONE HALF:	1	vs. Indiana	10/9/09
					1	at San Antonio	9/17/09
FEWEST FREE	THROWS AT	TEMPTED			1	vs. San Antonio	8/30/07
ONE GAME:	5	vs. San Antonio	9/19/09		1	vs. Seattle	8/26/07
ONE HALF:	1	vs. San Antonio	9/19/09		1	vs. Los Angeles	8/11/00
LOWEST FREI	TUDOW DE	CENTACE		FEWEST BLO	cvc		
ONE GAME:	.636 (7-11)	vs. Houston	8/27/98	ONE GAME:	1	vs. Los Angeles	9/25/09
ONE HALF:	.333 (2-6)	at Cleveland	8/25/98	ONL GAIVIL.	1	at Detroit	9/16/07
ONE TIALIT.	.555 (2-0)	at Cicvelana	0/23/30		1	vs. Cleveland	8/22/98
EEWEST TUD	EE DOINT EIE	LD GOALS MADE		ONE HALE:	0	at San Antonio	8/28/10
ONE GAME:	1	vs. New York	8/28/97	ONE HALL.	0	vs. Los Angeles	9/25/09
ONE HALF:	0	Six Times	0/20/37		0	vs. San Antonio	9/21/09
ONE TIALIT.	U	JIX TITTICS			0	at Detroit	9/16/07
FEWEST THR	FF-POINT FIF	LD GOALS ATTEMP	TED		0	vs. Cleveland	8/22/98
ONE GAME:	9	at Cleveland	8/24/98		U	vs. Cicvelaria	0/22/30
ONE HALF:	3	at Cleveland	8/25/98	FEWEST TUR	NOVERS		
ONE TIMEL.	3	vs. New York	8/28/97	ONE GAME:	8	at Seattle	8/24/07
	3	V3. IVEW TOTK	0/20/37	ONE GAINE.	8	at Cleveland	8/25/98
LOWEST THR	FF-POINT FIF	LD GOAL PERCENT	ΔGF	ONE HALF:	2	at Cleveland	8/25/98
ONE GAME:	.091 (1-11)	vs. New York	8/28/97	ONE TIMEL.	_	at cicvciana	0/25/50
ONE HALF:	.000 (0-10)	at Indiana	10/4/09				
01121111211	.000 (0-8)	vs. Los Angeles	8/11/00				
	.000 (0-4)	at Houston	9/1/98				
	.000 (0-3)	at Cleveland	8/25/98				
	.000 (0-5)	vs. Cleveland	8/22/98				
	.000 (0-3)	vs. New York	8/28/97				
	.555 (0.5)	.sc loik	9/20/3/				



OPPONENT INDIVIDUAL PLAYOFF RECORDS

MOST POIN	ITS				MOST THRE	E-PO	INT FIELD GOALS ATTE	MPTED, N	ONE MISSED
ONE GAME:	32	Becky Hammon	at SAN	8/30/07	ONE GAME:	7	Mwadi Mabika	vs. LAS	8/11/00
ONE HALF:	25	Becky Hammon	at SAN	8/30/07		7	Cynthia Cooper	vs. HOU	8/27/98
					ONE HALF:	4	Mwadi Mabika	vs. LAS	8/11/00
MOST FIELD	G0	ALS MADE				4	Cynthia Cooper	vs. HOU	8/27/98
ONE GAME:	12	Ebony Hoffman	vs. IND	9/29/09					
	12	Katie Douglas	vs. IND	9/29/09	MOST THRE	E-PO	INT FIELD GOALS ATT	EMPTED, I	NONE MADE
	12	Becky Hammon	at SAN	8/30/07	ONE GAME:	4	Brianna January	at IND	10/7/09
	12	Lisa Leslie	at LAS	8/13/00		4	Sheryl Swoopes	vs. HOU	8/29/98
ONE HALF:	9	Becky Hammon	at SAN	8/30/07		4	Kim Perrot	vs. HOU	8/27/98
					ONE HALF:	4	Lauren Jackson	at SEA	9/2/10
MOST FIELD	G0	ALS ATTEMPTED				4	Deanna Nolan	at DET	9/8/07
ONE GAME:	28	Becky Hammon	at SAN	8/30/07		4	Katie Smith	at DET	9/5/07
ONE HALF:	18	Becky Hammon	at SAN	8/30/07					
					MOST REBO	OUNI	os		
MOST FIELD	G0	ALS ATTEMPTED, NO	NE MISSED)	ONE GAME:	18	Candace Parker	vs. LAS	9/25/09
ONE GAME:	2	Tamecka Dixon	at IND	10/4/09		18	Sophia Young	at SAN	8/30/07
	2	Monica Lamb	at HOU	9/1/98	ONE HALF:	12	Lauren Jackson	at SEA	9/2/10
						12	Candace Parker	vs. LAS	9/25/09
MOST FIELD	G0	ALS ATTEMPTED, NO	NE MADE			12	Sophia Young	at SAN	8/30/07
ONE GAME:	4	Three Times							
ONE HALF:	6	Katie Douglas	at IND	10/7/09	MOST OFFE	NSI	E REBOUNDS		
					ONE GAME:	8	Sophia Young	at SAN	8/30/07
MOST FREE	THR	OWS MADE			ONE HALF:	7	Sophia Young	at SAN	8/30/07
ONE GAME:	12	Katie Smith	at DET	9/5/07					
ONE HALF:	12	Katie Smith	at DET	9/5/07	MOST DEFE	NSI\	E REBOUNDS		
					ONE GAME:	13	Candace Parker	vs. LAS	9/25/09
MOST FREE	THR	OWS ATTEMPTED			ONE HALF:	9	Lauren Jackson	at SEA	9/2/10
ONE GAME:	16	Katie Smith	at DET	9/5/07		9	Candace Parker	vs. LAS	9/25/09
ONE HALF:	16	Katie Smith	at DET	9/5/07					
					MOST ASSI	STS			
MOST FREE	THR	OWS MADE, NONE N	IISSED		ONE GAME:	11	Tamika Catchings	vs. IND	10/1/09
ONE GAME:	8	Becky Hammon	vs. SAN	8/26/10	ONE HALF:	7	Sue Bird	at SEA	9/2/10
	8	Betty Lennox	vs. LAS	9/26/09					
	8	Plenette Pierson	at DET	9/5/07	MOST STEA	LS			
ONE HALF:	6	Edwige Lawson-Wade		8/26/10	ONE GAME:	5	Tamika Catchings	vs. IND	10/9/09
	6	Tina Thompson	vs. LAS	9/26/09	ONE HALF:	4	Suzie McConnel Serio	at CLE	8/25/98
	6	Betty Lennox	vs. LAS	9/26/09					
	6	Plenette Pierson	at DET	9/5/07	MOST BLOO	CKED	SHOTS		
					ONE GAME:	4	Ashley Robinson	at SEA	8/24/07
MOST THRE	E-PC	DINT FIELD GOALS MA	ADE		ONE HALF:	3	Ruth Riley	vs. SAN	9/17/09
ONE GAME:	7	Becky Hammon	at SAN	8/30/07		3	Deanna Nolan	vs. DET	9/13/07
ONE HALF:	6	Becky Hammon	at SAN	8/30/07					
					MOST TURN	NOVE			
		OINT FIELD GOALS AT			ONE GAME:	7	Teresa Witherspoon	vs. NY	8/28/97
ONE GAME:	16	Becky Hammon	at SAN	8/30/07	ONE HALF:	5	Sheryl Swoopes	at HOU	8/29/98
ONE HALF:	10	Becky Hammon	at SAN	8/30/07					



OPPONENT TEAM PLAYOFF RECORDS

MOST POINTS	CCORER			MOST TURE	DOINT FIFT						
MOST POINTS		In diama	0/20/00			GOALS ATTEMPT					
ONE GAME:	116 (OT)	vs. Indiana at Detroit	9/29/09	ONE GAME: ONE HALE:	31 17	at San Antonio at San Antonio	8/30/07				
ONELIALE	108		9/5/07	ONE HALF:			8/30/07				
ONE HALF:	67	at Detroit	9/5/07		17	at Seattle	8/24/07				
MOST FIELD (GOALS MADE			HIGHEST THE	REE-POINT FI	ELD GOAL PERCE	NTAGE				
ONE GAME:	45 (OT)	vs. Indiana	9/29/09	ONE GAME:	.625 (10-16)) vs. San Antonio	8/26/10				
	37	at Los Angeles	9/23/09	ONE HALF:	.667 (6-9)	vs. San Antonio	8/26/10				
ONE HALF:	25 (OT)	vs. Indiana	9/29/09		.667 (8-12)	vs. San Antonio	9/21/09				
	21	vs. Detroit	9/11/07		.667 (4-6)	at Houston	9/1/98				
	21	at Detroit	9/5/07								
	21	vs. Seattle	8/26/07	MOST REBOU	INDS						
				ONE GAME:	50	at Detroit	9/8/07				
MOST FIELD (GOALS ATTE	MPTED		ONE HALF:	28	at Detroit	9/5/07				
ONE GAME:	85	vs. San Antonio	9/1/07								
ONE HALF:	44	vs. Los Angeles	9/25/09	MOST OFFEN	SIVE REBOU	NDS					
	44	vs. San Antonio	9/1/07	ONE GAME:	21	at Cleveland	8/24/98				
	44	vs. Seattle	8/26/07	ONE HALF:	16	at Cleveland	8/24/98				
HIGHEST FIEL	D GOAL PER	CENTAGE		MOST DEFENSIVE REBOUNDS							
ONE GAME:	.557 (34-61) at Los Angeles	8/13/00	ONE GAME:	34	vs. New York	8/28/97				
ONE HALF:	.640 (16-25) at Los Angeles	8/13/00	ONE HALF:	21	at Detroit	9/5/07				
MOST FREE TI	UDOWS MAR	NE .		MOST ASSIST	·c						
ONE GAME:	35	at Detroit	9/5/07	ONE GAME:	2 5	at San Antonio	8/30/07				
ONE GAME.	23	at Los Angeles	8/13/00	ONE GAIVIE.	13	at San Antonio	8/28/10				
ONL HALL.	23	at Los Angeles	6/15/00	ONL HALL.	13 (OT)	vs. Indiana	9/29/09				
MOST FREE TI	HDOWS ATTI	EMPTED			13 (01)	vs. Detroit	9/11/07				
ONE GAME:	42	at Detroit	9/5/07		13	at San Antonio	8/30/07				
ONE GAME.	28	at Los Angeles	8/13/00		13	at Los Angeles	8/13/00				
ONE TIMEL.	20	dt E037lifele3	0/15/00		15	dt E037lifele3	0/15/00				
HIGHEST FREI				MOST PERSO							
ONE GAME:	1.000 (11-1	,	8/24/07	ONE GAME:	30 (OT)	vs. Indiana	9/29/09				
ONE HALF:	. ,	vs. Los Angeles	9/25/09		30	vs. Seattle	8/24/07				
	1.000 (7-7)		8/24/07	ONE HALF:	17	vs. Seattle	8/24/07				
	1.000 (4-4)		8/24/07								
	1.000 (3-3)	at Houston	9/1/98	MOST STEALS							
				ONE GAME:	11	vs. Cleveland	8/22/98				
		GOALS MADE	- / /	ONE HALF:	7	at Cleveland	8/24/98				
ONE GAME:	13	vs. San Antonio	9/21/09		_						
	13	vs. Detroit	9/16/07	MOST BLOCK	-		10/:/				
	13	at San Antonio	8/30/07	ONE GAME:	9	at Indiana	10/4/09				
ONELIALE	13	at Seattle	8/24/07	ONE HALF:	6	at Indiana	10/4/09				
ONE HALF:	8	vs. San Antonio	9/21/09	HOST TURNS	WED.C						
	8	vs. San Antonio	9/1/07	MOST TURNO		M V I	0/00/00				
	8	at Seattle	8/24/07	ONE GAME:	19	vs. New York	8/28/97				
				ONE HALF:	12	vs. New York	8/28/97				

ONE HALF: 0

ONE GAME: 4

ONE GAME: .111

ONE HALF:

ONE HALF:

0

0

FEWEST THREE-POINT FIELD GOALS ATTEMPTED

LOWEST THREE-POINT FIELD GOAL PERCENTAGE

.000 (0-6) at Houston

.000 (0-7) vs. Houston

.000 (0-2) vs. New York



OPPONENT TEAM LOW PLAYOFF RECORDS

at Houston

vs. Houston

vs. New York

vs. New York

at Indiana

8/29/98

8/27/98

8/28/97

8/28/97

10/7/09

8/29/98

8/27/98

8/28/97

vs. New York (1st, 2nd) 8/28/97

0							
FEWEST POIN	NTS			FEWEST REB	OUNDS		
ONE GAME:	51	vs. Houston	8/27/98	ONE GAME:	20	vs. San Antonio	9/19/09
ONE HALF:	22	vs. Houston	8/27/98	ONE HALF:	9	vs. San Antonio	9/19/09
FEWEST FIEL	D GOALS MAD	E		FEWEST ASS	ISTS		
ONE GAME:	21	vs. Houston	8/27/98	ONE GAME:	10	at Indiana	10/7/09
ONE HALF:	7	vs. Los Angeles	9/26/09		10	vs. Los Angeles	9/26/09
				ONE HALF:	3	at Indiana	10/7/09
FEWEST FIEL	D GOALS ATTE	MPTED			3	vs. Los Angeles	9/26/09
ONE GAME:	50	vs. New York	8/28/97				
ONE HALF:	24	vs. New York	8/28/97	FEWEST PER	SONAL FOULS		
				ONE GAME:	12	at Houston	9/1/98
LOWEST FIEL	D GOAL PERC	ENTAGE		ONE HALF:	4	at Los Angeles	9/23/09
ONE GAME:	.323 (21-65)	vs. Houston	8/27/98		4	vs. San Antonio	9/19/09
ONE HALF:	.241 (7-29)	vs. Los Angeles	9/26/09				
				FEWEST STE	ALS		
FEWEST FREE	E THROWS MA	DE		ONE GAME:	2	at Detroit	9/8/07
ONE GAME:	6	vs. Houston	8/27/98	ONE HALF:	0	at Detroit	9/8/07
ONE HALF:	1	at Los Angeles	8/13/00				
				FEWEST BLO	CKS		
FEWEST FREE	E THROWS ATT	TEMPTED		ONE GAME:	1	Six Times	
ONE GAME:	8	vs. Houston	8/27/98	ONE HALF:	0	10 Times	
ONE HALF:	2	vs. Houston	8/27/98				
				FEWEST TUR	NOVERS		
LOWEST FRE	E THROW PER	CENTAGE		ONE GAME:	8	vs. San Antonio	9/19/09
ONE GAME:	.650 (13-20)	at Detroit	9/8/07		8	at San Antonio	9/17/09
ONE HALF:	.200 (1-5)	at Los Angeles	8/13/00		8	vs. Los Angeles	8/11/00
				ONE HALF:	2	at San Antonio	8/30/07
	EE-POINT FIEL	D GOALS MADE					
ONE GAME:	1	vs. New York	8/28/97				



2011 MEDIA GUIDE OPPONENTS



WNBA TEAM PR CONTACTS

EASTERN CONFERENCE

ATLANTA DREAM

PR Contact: **TONYA ALLEYNE**Email: tonya.alleyne@atlantadream.net
678-510-7397 (office)
404-693-5181 (cell)
Additional PR Contact: Sprague Paynter
Email: sprague.paynter@atlantadream.net

678-510-7396 (office) 404-561-0421 (cell)

CHICAGO SKY

PR Contact: WILL STEINBERG Email: wsteinberg@chicagosky.net 312-994-5984 (office) 847-840-4867 (cell) Additional PR Contact: Michelle Henstock Email: mhenstock@chicagosky.net 312-994-5981 (office) 606-776-1122 (cell)

CONNECTICUT SUN

PR Contact: BILL TAVARES
Email: btavares@connecticutsun.com
860-862-4073 (office)
860-961-0240 (cell)
Additional PR Contact: Jen Hildebrand
Email: jhildebrand@connecticutsun.com
860-862-4087 (office)

860-961-2245 (cell) **INDIANA FEVER**

317-253-3446 (home)

PR Contact: **KEVIN MESSENGER** Email: kmessenger@pacers.com 317-917-2844 (office) 317-370-3437 (cell) Additional PR Contact: Tim Edwards Email: tedwards@pacers.com 317-917-2853 (office)

NEW YORK LIBERTY

PR Contact: **STACEY ESCUDERO** Email: stacey.escudero@thegarden.com 212-465-5902 (office) 917-572-2534 (cell)

WASHINGTON MYSTICS

PR Contact: **KETSIA COLIMON** Email: Kcolimon@monumentalsports.com 202-527-7535 (office) 571-235-6305 (cell)

WESTERN CONFERENCE

LOS ANGELES SPARKS

888 S. Figueroa St.
Suite 104
Los Angeles, CA 90017
PR Contact: **BEN ALKALY**Fmail: balkaly@la-sparks.com
213-929-1313 (office)
213-929-1325 (office fax)
310-430-8134 (cell)
Additional PR Contact: Patrick Hayes
Email: phayes@la-sparks.com
(213) 929-1024 (office)

MINNESOTA LYNX

PR Contact: **AARON SEEHUSEN** Email: seehusen@lynxbasketball.com 612-673-1602 (office) 763-350-5550 (cell) Additional PR Contact: Alex King Email: king@lynxbasketball.com

PHOENIX MERCURY

PR Contact: **BRET BURCHARD**Email: bburchard@phoenixmercury.com
602-514-8305(office)
602-904-3751 (cell)
Additional PR Contact: Lesley Factor
Email: ffactor@phoenixmercury.com
602-514-8370 (office)
480-225-5335 (cell)

SAN ANTONIO SILVER STARS

PR Contact: LINDSEY CAMPBELL 210-444-5738 (office) 210-998-9000 (cell) Email: Icampbell@attcenter.com PR Contact: Stacey Mitch Email: smitch@attcenter.com 210-444-5604 (office) 210-259-6996 (cell)

SEATTLE STORM

PR Contact: **CARRIE KRUEGER**206-272-2706 (office)
Email: ckrueger@stormbasketball.com
PR Contact: Susan Reid
206-272-2706 (office)
858-864-2090 (cell)
Email: sreid@stormbasketball.com

TULSA SHOCK

PR Contact: **PARDEEP TOOR** Email: PToor@tulsashock.net 918-949-9726 (office) 312-576-1120 (cell)

OPPONENTS



WNBA PR CONTACTS LEAGUE OFFICE

WNBA COMMUNICATIONS

RON HOWARD

Director, WNBA Communications 645 Fifth Avenue, 14th Floor New York, NY 10022 Email: rhoward@nba.com 212-407-8641 (office) 212-407-8044 (office fax) 201-293-1068 (cell)

DINA SKOKOS

Director, WNBA Communications 645 Fifth Avenue, 14th Floor New York, NY 10022 Email: dskokos@nba.com 212-407-8840 (office) 212-407-8044 (office fax) 201-682-9443 (cell)

SAMANTHA TAGER

Coordinator, WNBA Communications 645 Fifth Avenue, 14th Floor New York, NY 10022 Email: stager@nba.com 212-407-8358 (office) 212-407-8044 (office fax) 914-882-1474 (cell)

BRYAN LAM

WNBA Communications 645 Fifth Avenue, 14th Floor New York, NY 10022 Email: blam@nba.com 212-407-8679 (office) 212-407-8044 (office fax) 510-685-1088 (cell)

INGRAM CARPENTER

Associate, WNBA Communications 645 Fifth Avenue, 14th Floor New York, NY 10022 Email: scarpenter@nba.com 212-407-8417 (office) 212-407-8044 (office fax) 864-640-0550 (cell)

WNBA.COM

FRANK DELLA FEMINA

Editor, WNBA.com 450 Harmon Meadow Boulevard Secaucus, NJ 07094 Email: fdellafemina@nba.com 201-974-6581 (office) 732-857-6382 (cell)

COMMUNITY RELATIONS

NANCY LAROCHE

Manager, WNBA Community Relations 645 Fifth Avenue New York, NY 10022 Email: nlaroche@nba.com 212-407-8336 (office) 516-521-9969 (cell)



ATLANTA DREAM

225 Peachtree Street NE, Suite 2400

Atlanta, GA 30303 Phone: 877-977-7729 Fax: 678-510-7489

Conference: Eastern

Arena: Philips Arena (10,160)

TV: FOX Sports South and SportSouth

Team Mascot: Star

Primary Colors: Dream Blue and Red Website: www.AtlantaDream.net

Facebook: www.facebook.com/atlantadream Twitter: www.twitter.com/AtlantaDream

2011 vs. Dream: June 24 at Atlanta

August 11 at Phoenix

2010 Finish: 19-15, fourth in the Eastern Conference **2010 Playoffs:** Lost to Seattle (0-3) in the WNBA Finals

DIRECTORY

Ownership	Dream Too LLC *
President & COO	Toby Wyman
Head Coach & General Manager	Marynell Meadors
Assistant Coach	
Assistant Coach	Fred Williams
Director of Basketball Operations	Sue Panek
Athletic Trainer	
Director of Community & Public Relations	Sprague Paynter
Director of Broadcasting & New Media	Tonya Alleyne

MERCURY VS. DREAM 2010 (0-2)

DATE	SITE	SCORE	MERCURY HIGH SCORER	DREAM HIGH SCORER
May 28	Phoenix	Mercury 93, Dream 96	Taurasi – 30	McCoughtry - 28
June 29	Atlanta	Mercury 88, Dream 94	Taylor 31	McCoughtry - 18

ALL-TIME SERIES RESULTS

Mercury vs. Dream at Phoenix	2-1
Mercury vs. Dream at Atlanta	1-2
Mercury vs. Dream Overall	3-3

OPPONENTS



2010 SEASON SERIES (0-2) PHOENIX MERCURY VS. ATLANTA

				FIE	LD G	OALS			IT FG	FRE	E TH	IROWS	REI	BOUL	NDS									
PLAYER	G	GS	MIN	FG	FGA	PCT	FG	FG/	PCT	FT	FTA	PCT	OFF	DEF	TOT	AST	PF	DQ	STL	TO	BLK	PTS	AVG	н
Taurasi	1	1	34	8	22	.364	2	7	.286	12	13	.923	0	5	5	1	3	0	0	1	2	30	30.0	30
Taylor	2	2	77	16	32	.500	2	7	.286	15	16	.938	1	7	8	12	4	0	6	5	2	49	24.5	31
Bonner	2	1	64	11	23	.478	4	6	.667	4	6	.667	5	17	22	6	5	0	2	6	6	30	15.0	17
Braxton (TOT)	1	1	21	7	19	.368	0	0	_	1	2	.500	1	3	4	1	4	0	2	2	1	15	15.0	15
Johnson	2	2	67	10	23	.435	0	6	.000	3	4	.750	1	5	6	16	8	0	2	5	0	23	11.5	12
Dupree	2	2	51	9	20	.450	0	0	_	4	4	1.000	4	9	13	1	7	0	3	3	0	22	11.0	12
T. Smith	2	2	66	7	16	.438	2	9	.222	1	2	.500	2	6	8	1	10	0	4	4	2	17	8.5	9
Ohlde	2	0	19	4	5	.800	0	0	_	0	0	-	0	3	3	1	4	0	0	1	2	8	4.0	6
Swanier	2	0	13	1	2	.500	0	1	.000	0	0	-	0	2	2	2	1	0	0	4	0	2	1.0	2
Holmes	1	0	3	0	1	.000	0	1	.000	0	0	-	0	0	0	0	2	0	1	2	0	0	0.0	0
Lilley	1	0	3	0	0	_	0	0	_	0	0	_	0	0	0	0	0	0	1	0	0	0	0.0	0
B. Smith	1	0	3	0	0	_	0	0	_	0	0	_	0	0	0	0	1	0	0	0	0	0	0.0	0
MERCURY	2		400	66	144	.458	10	37	.270	39	45	.867	13	54	67	40	45	0	19	33	14	181	90.5	93
DREAM	2		400	70	168	.417	9	29	.310	41	56	.732	34	56	90	47	35	0	19	29	10	190	95.0	96

2010 SEASON SERIES (2-0) ATLANTA DREAM VS. PHOENIX

				FIE	LD G	OALS	3-I	NIOS	IT FG	FRE	E TH	IROWS	REI	BOU	NDS									
PLAYER	G	GS	MIN	FG	FGA	PCT	FG	FG/	PCT	FT	FTA	PCT	OFF	DEF	TOT	AST	PF	DQ	STL	TO	BLK	PTS	AVG	н
McCoughtry	2	2	61	17	40	.425	3	7	.429	9	13	.692	3	5	8	7	6	0	3	6	2	46	23.0	28
Lyttle	2	2	55	11	26	.423	0	0	_	9	14	.643	10	10	20	5	3	0	2	1	2	31	15.5	20
de Souza	2	2	41	13	23	.565	0	0	_	2	2	1.000	5	9	14	1	5	0	1	3	1	28	14.0	20
K. Miller	2	0	45	5	13	.385	4	8	.500	5	5	1.000	3	8	11	10	4	0	3	4	1	19	9.5	10
Castro Marques	2	2	50	7	27	.259	1	10	.100	3	4	.750	0	3	3	4	3	0	5	7	0	18	9.0	10
Leuchanka	2	0	31	5	9	.556	0	0	_	5	6	.833	5	8	13	2	4	0	0	2	1	15	7.5	13
Bales	2	0	34	6	11	.545	0	0	_	2	4	.500	4	7	11	0	3	0	2	1	3	14	7.0	12
Price	2	0	45	4	11	.364	0	0	_	6	8	.750	4	5	9	10	4	0	2	1	0	14	7.0	13
Lehning	2	2	35	2	5	.400	1	3	.333	0	0	_	0	1	1	7	3	0	1	3	0	5	2.5	5
C. Miller	1	0	4	0	3	.000	0	1	.000	0	0	-	0	0	0	1	0	0	0	1	0	0	0.0	0
DREAM	2		400	70	168	.417	9	29	.310	41	56	.732	34	56	90	47	35	0	19	29	10	190	95.0	96
MERCURY	2		400	66	144	.458	10	37	.270	39	45	.867	13	54	67	40	45	0	19	33	14	181	90.5	93

SERIES FACTS

Mercury largest margin of victory	26 at Phoenix	(110-84, July 19, 2008)
Mercury highest point total	110 at Phoenix	(110-84, July 19, 2008)
Mercury lowest point total	76 at Atlanta	(76-106, July 30, 2009)
Mercury last win at home	September 5, 2009	(100-82)
Mercury last loss at home	May 28, 2010	(93-96)
Mercury last win on the road	July 1, 2008	(97-79)
Mercury last loss on the road	June 29, 2010	(88-94)
Dream largest margin of victory	30 at Atlanta	(76-106, July 30, 2009
Dream highest point total	106 at Atlanta	(76-106, July 30, 2009)
Dream lowest point total	79 at Atlanta	(97-79, July 1, 2008)

ALL-TIME SERIES HISTORY VS. ATLANTA DREAM

DATE	SITE	SCORE	W/L
7/1/08	ATL	97-79	W
7/19/08	PHX	110-84	W
7/30/09	ATL	76-106	L
8/5/09	PHX	100-82	W
5/28/10	PHX	93-96	L
6/29/10	ATL	88-94	L



CHICAGO SKY

Address: 20 W. Kinzie St, Suite 1200

Chicago, IL 60654 Tel: 312-828-9550 Fax: 312-828-9979

Ticket Information: 866-SKY-WNBA

Arena: Allstate Arena 7,000 (expanded to 18,500)

Conference: Eastern

Website: www.chicagosky.net

TV: CN 100

Team Mascot: Sky Guy

Colors: Light Blue, Yellow and White

2011 vs. Sky: June 25 at Chicago

July 1 at Phoenix

2010 Finish: 14-20, sixth in the Eastern Conference

2010 Playoffs: Did Not Qualify

DIRECTORY

Principal Owner	Michael Alter
Chairman/Minority Owner	Margaret Stender
President/CEO	Adam Fox
General Manager/Head Coach	Pokey Chatman
Chief Financial Officer	
Vice President of Operations	Michelle Henstock
Assistant Coach	Jeff House
Assistant Coach	Christie Sides
Head Athletic Trainer	Michelle Kania
Director of Basketball Operations/Head Strength and Conditioning Coach	Ann Crosby
Director of Media Relations	Will Steinberg

MERCURY VS. SKY 2010 (1-1)

DAIL	SHE	SCORE	MEKCURY HIGH SCOKEK	2KY HIGH 2COKE
August 1	Phoenix	Mercury 97, Sky 96	Taurasi – 35	Fowles - 35
August 10	Chicago	Mercury 82, Sky 91	Taurasi – 28	Fowles - 24

ALL-TIME SERIES RESULTS

Mercury vs. Sky at Phoenix	5-0
Mercury vs. Sky at Chicago	4-1
Mercury vs. Sky Overall	9-1

OPPONENTS



2010 SEASON SERIES (1-1) PHOENIX MERCURY VS. CHICAGO

				FIE	LD G	OALS	3-l	POIN	IT FG	FRE	E TH	ROWS	REI	BOUL	NDS									
PLAYER	G	GS	MIN	FG	FGA	PCT	FG	FGA	PCT	FT	FTA	PCT	OFF	DEF	TOT	AST	PF	DQ	STL	TO	BLK	PTS	AVG	н
Taurasi	2	2	71	21	38	.553	8	13	.615	13	13	1.000	2	8	10	16	10	0	3	10	2	63	31.5	35
Dupree	2	2	66	13	17	.765	0	0	_	6	6	1.000	2	7	9	1	7	0	1	5	2	32	16.0	19
T. Smith	2	2	67	10	24	.417	5	12	.417	0	0	_	1	12	13	1	6	0	1	3	2	25	12.5	13
Taylor	2	2	59	7	19	.368	2	5	.400	9	9	1.000	1	8	9	13	4	0	3	8	0	25	12.5	14
Johnson	2	2	65	4	12	.333	1	3	.333	4	6	.667	3	8	11	11	6	0	1	6	1	13	6.5	7
Bonner	1	0	22	2	5	.400	0	1	.000	2	2	1.000	3	3	6	0	2	0	1	2	1	6	6.0	6
Braxton (TOT)	3	1	50	9	21	.429	0	0	_	0	0	-	7	10	17	1	9	0	1	3	3	18	6.0	8
Braxton (PHO)	2	0	25	5	12	.417	0	0	_	0	0	_	3	5	8	1	4	0	1	1	1	10	5.0	6
Swanier	2	0	11	2	5	.400	1	2	.500	0	0	_	0	1	1	2	1	0	0	0	0	5	2.5	3
Lilley	1	0	14	0	2	.000	0	1	.000	0	0	-	0	0	0	0	0	0	1	0	0	0	0.0	0
MERCURY	2		400	64	134	.478	17	37	.459	34	36	.944	15	52	67	45	40	0	12	36	9	179	89.5	97
SKY	2		400	72	152	.474	13	34	.382	30	47	.638	26	54	80	45	39	0	22	25	8	187	93.5	96

2010 SEASON SERIES (1-1) CHICAGO SKY VS. PHOENIX

FIELD GOALS 3-POINT FG FREE TH							ROWS	REI	BOUL	NDS														
PLAYER	G	GS	MIN	FG	FGA	PCT	FG	FGA	PCT	FT	FTA	PCT	OFF	DEF	TOT	AST	PF	DQ	STL	TO	BLK	PTS	AVG	н
Fowles	2	2	64	24	37	.649	0	0	_	11	15	.733	5	17	22	4	2	0	5	0	3	59	29.5	35
Prince	2	0	49	13	25	.520	1	5	.200	3	4	.750	3	7	10	9	6	0	2	3	0	30	15.0	16
Perkins	2	2	44	10	22	.455	5	9	.556	0	0	-	3	3	6	3	5	0	2	2	0	25	12.5	23
Thorn	2	0	38	5	14	.357	3	10	.300	3	3	1.000	2	4	6	9	1	0	3	7	0	16	8.0	9
Canty	2	2	48	6	13	.462	0	1	.000	3	10	.300	3	4	7	7	6	0	4	6	0	15	7.5	10
Murphy (TOT)	2	0	24	5	12	.417	3	6	.500	0	0	-	0	2	2	1	5	0	2	2	0	13	6.5	9
Murphy (CHI)	2	0	24	5	12	.417	3	6	.500	0	0	-	0	2	2	1	5	0	2	2	0	13	6.5	9
Young	2	2	37	4	14	.286	0	1	.000	5	8	.625	5	5	10	6	6	0	3	3	1	13	6.5	10
Bass	2	2	49	4	8	.500	0	0	_	2	3	.667	5	4	9	5	5	0	1	1	2	10	5.0	8
Kraayeveld	2	0	31	1	7	.143	1	2	.500	2	2	1.000	0	5	5	1	0	0	0	0	2	5	2.5	3
Thomas	2	0	16	0	0	-	0	0	_	1	2	.500	0	3	3	0	3	0	0	1	0	1	0.5	1
SKY	2		400	72	152	.474	13	34	.382	30	47	.638	26	54	80	45	39	0	22	25	8	187	93.5	96
MERCURY	2		400	64	134	.478	17	37	.459	34	36	.944	15	52	67	45	40	0	12	36	9	179	89.5	97

SERIES FACTS

Mercury largest margin of victory
Mercury highest point total
Mercury lowest point total
Mercury last win at home
Mercury last win at home
Mercury last win on the road
Mercury last loss on the road
Sky largest margin of victory
Sky highest point total
Sky lowest point total

20 twice 112 at Phoenix 80 at Phoenix August 1, 2010

August 18, 2009 August 10, 2010 9 at Chicago 105 at Phoenix 66 at Phoenix most recently at Phoenix (90-70, 7/8/2009)

(112-105 (OT), 6/20/2008) (80-66, 6/7/2007)

(97-96) (106-99)

(82-91) (82-91, 8/10/2010) (112-105 (OT), 6/20/2008) (80-66, 6/7/2007)

ALL-TIME SERIES HISTORY VS. CHICAGO SKY

DATE	SITE	SCORE	W/L
6/25/06	PHX	90-77	Ŵ
8/1/06	CHI	90-70	W
6/7/07	PHX	80-66	W
7/27/07	CHI	98-96	W
6/20/08	PHX	112-105 (OT)	W
6/26/08	CHI	89-79	W
7/8/09	PHX	90-70	W
8/18/09	CHI	106-99	W
8/1/10	PHX	97-94	W
8/10/10	CHI	82-91	L



CONNECTICUT SUN

BUSINESS OFFICE

1 Mohegan Sun Blvd. • Uncasville, CT 06382 Tel: 860-862-4000 • Fax: 860-862-4010

TRAINING FACILITY

Charles B. Luce Fieldhouse Connecticut College 270 Mohegan Ave. • New London, CT 06320 Tel: 860-447-1911

2011 vs. Sun: August 7 at Phoenix

August 26 at Connecticut

2010 Finish: 17-17, fifth in the Eastern Conference

2010 Playoffs: Did Not Qualify



DIRECTORY

DIRECTORY	
Owner	
Chief Executive Officer/Governor	
Chief Operating Officer/Alternate Governor	Jeffrey Hartmann
Alternate Governor	Raymond Pineault
Vice President and General Manager	Christopher Sienko
Head Coach	Mike Thibault
Assistant Coach	Scott Hawk
Assistant Coach	Bernadette Mattox
Head Athletic Trainer	Jeremy Norman
Strength and Conditioning Coach	Joanna Hopkins
Video Coordinator	
Director of Business Operations	Dave Martinelli
Media Relations Manager	
Game Operations Manager	Brennan Galloway
Sales Manager	Annmarie Gengo
Account Executive	Matt Edwards
Account Executive	Katie Berube
Account Executive	Louis Nuzzo, Jr.
Account Executive	Lauren Plante
Account Executive	Ebony Belcher
Publicist	
Administrative Assistant	Bill Tinnel
Team Physician	Diana Heiman, MD
Team Physician	Ammar Anbari, MD
Director of Box Office Operations	April Paris
Event Production Supervisor	
Radio Play-by-Play	Bob Heussler
TV Play-by-Play	TBD
TV Color Analyst	TBD

MERCURY VS. SUN 2010 (0-2)

DATESITESCOREMERCURY HIGH SCORERSUN HIGH SCORERJune 20PhoenixMercury 94, Sun 96Taurasi – 24Charles – 24June 25ConnecticutMercury 79, Sun 82Taurasi – 26Charles – 19

ALL-TIME SERIES RESULTS

Mercury vs. Miracle/Sun at Phoenix 8-3 Mercury vs. Miracle/Sun at Orl./Conn. 3-7 Mercury vs. Miracle/Sun Overall 11-10



2010 SEASON SERIES (0-2) PHOENIX MERCURY VS. CONNECTICUT

				FIE	LD G	OALS	3-l	NIO	IT FG	FRE	E TH	ROWS	REI	BOU	NDS									
PLAYER	G	GS	MIN	FG	FGA	PCT	FG	FG/	PCT	FT	FTA	PCT	OFF	DEF	TOT	AST	PF	DQ	STL	TO	BLK	PTS	AVG	н
Taurasi	2	2	71	13	38	.342	4	13	.308	20	22	.909	0	11	11	9	6	0	5	4	1	50	25.0	26
Taylor	2	2	69	13	27	.481	3	7	.429	9	10	.900	3	10	13	7	8	0	0	5	2	38	19.0	23
Bonner	2	0	45	7	15	.467	2	5	.400	12	15	.800	4	12	16	2	2	0	0	0	0	28	14.0	14
Dupree	2	2	58	11	15	.733	0	1	.000	2	2	1.000	1	11	12	5	6	0	0	4	0	24	12.0	16
Braxton (TOT)	1	0	18	3	7	.429	0	0	-	3	4	.750	1	0	1	0	3	0	0	3	2	9	9.0	9
Johnson	2	2	64	5	18	.278	1	9	.111	1	2	.500	0	7	7	5	5	0	1	5	1	12	6.0	8
T. Smith	2	2	45	4	13	.308	1	7	.143	1	2	.500	2	7	9	3	8	0	0	2	1	10	5.0	7
Ohlde	2	0	35	3	8	.375	0	0	-	2	2	1.000	2	6	8	1	5	0	0	0	1	8	4.0	8
Swanier	2	0	9	1	2	.500	0	0	-	1	2	.500	0	1	1	0	1	0	0	2	0	3	1.5	2
Lilley	1	0	6	0	1	.000	0	1	.000	0	0	-	0	0	0	0	0	0	0	0	0	0	0.0	0
MERCURY	2		400	57	137	.416	11	43	.256	48	57	.842	12	65	77	32	41	0	6	23	6	173	86.5	94
SUN	2		400	65	154	.422	16	37	.432	32	47	.681	26	64	90	42	40	0	14	19	3	178	89.0	96

2010 SEASON SERIES (2-0) CONNECTICUT SUN VS. PHOENIX

PLAYER	G	GS	MIN			OALS PCT			T FG PCT			ROWS PCT		BOU! DEF		AST	PF	DQ	STL	то	BLK	PTS	AVG	н
Charles	2	2	68	16	29	.552	0	0	_	11	15	.733	11	24	35	3	7	0	3	2	1	43	21.5	24
Gruda	2	2	62	14	24	.583	1	2	.500	9	17	.529	5	7	12	5	4	0	0	1	1	38	19.0	21
Montgomery	2	1	46	9	22	.409	5	12	.417	0	0	-	2	1	3	10	4	0	3	3	0	23	11.5	19
Jekabsone-Zogota	2	2	46	7	23	.304	4	12	.333	2	2	1.000	1	4	5	4	5	0	0	1	1	20	10.0	11
Jones	2	2	53	7	22	.318	0	0	_	2	2	1.000	2	7	9	8	6	0	3	5	0	16	8.0	8
Lawson	2	1	39	4	10	.400	3	6	.500	5	5	1.000	0	3	3	6	2	0	0	0	0	16	8.0	10
White	2	0	40	3	8	.375	2	4	.500	3	4	.750	0	4	4	2	7	0	4	4	0	11	5.5	6
Griffin	2	0	28	3	6	.500	1	1	1.000	0	0	-	3	9	12	2	2	0	1	1	0	7	3.5	5
Walker	2	0	17	2	10	.200	0	0	_	0	2	.000	2	5	7	2	3	0	0	1	0	4	2.0	2
SUN	2		400	65	154	.422	16	37	.432	32	47	.681	26	64	90	42	40	0	14	19	3	178	89.0	96
MERCURY	2		400	57	137	.416	11	43	.256	48	57	.842	12	65	77	32	41	0	6	23	6	173	86.5	94

SERIES FACTS

Mercury largest margin of victory	21 at Phoenix	(102-81, 6/18/2008)
Mercury highest point total	111 at Phoenix	(111-109 (2OT), 7/6/2007)
Mercury lowest point total	65 at Connecticut	(65-58, 5/20/2004)
Mercury last win at home	August 29, 2009	(95-84)
Mercury last loss at home	June 20, 2010	(94-96)
Mercury last win on the road	July 28, 2009	(95-80)
Mercury last loss on the road	June 25, 2010	(79-82)
Mir./Sun largest margin of victory	17 at Connecticut	(85-68, 5/28/2005)
Mir./Sun highest point total	96 at Phoenix	(94-96, 6/20/2010)
Mir./Sun lowest point total	58 at Connecticut	(65-58, 5/22/2004)

ALL-TIME SERIES HISTORY VS. ORLANDO MIRACLE/CONNECTICUT SUN

DATE	SITE	SCORE	W/L	DATE	SITE	SCORE	W/L
6/21/99	ORL	76-80	Ĺ	6/16/06	PHX	91-86	W
7/23/99	PHX	73-67	W	7/8/06	CON	77-82	L
8/1/00	PHX	84-77	W	6/2/07	CON	67-76	L
6/16/01	PHX	72-68	W	7/6/07	PHX	111-109 (20T)	W
8/5/01	ORL	69-78	L	6/18/08	PHX	102-81	W
7/6/02	ORL	70-72	L	6/29/08	CON	87-80	W
7/19/03	PHX	67-75	L	7/28/09	CON	95-80	W
5/22/04	CON	65-58	W	8/29/09	PHX	95-84	W
6/9/04	PHX	75-59	W	6/20/10	PHX	94-96	L
5/28/05	CON	68-85	L	6/25/10	CON	79-82	L
6/25/05	PHX	69-77	L				



INDIANA FEVER

125 S. Pennsylvania Street Indianapolis, Ind. 46204 Tel: 317-917-2500

Tel: 317-917-2500 Fax: 317-917-2799

Ticket Information: 317-917-2500

Single Game Ticket Information: 877-WNBA-TIX

Website: www.FeverBasketball.com

Conference: Eastern

Arena: Conseco Fieldhouse (9,643 | 18,165 with balcony)

Radio: 1070 The Fan TV: FOX Sports Indiana

Colors: Blue (PMS 282), Red (PMS 186), Gold (PMS 116)

2011 vs. Fever: June 19 at Phoenix

June 28 at Indiana

2010 Finish: 21-13, third in the Eastern Conference

Chief Executive Officer, PS&E......Herbert Simon

2010 Playoffs: Lost to New York (1-2) in Eastern Conference Semifinals

DIRECTORYOwner, Chairman and

President, PS&E	Jim Morris
President, Pacers Basketball	Larry Bird
Chief Operating Officer, PS&E	Rick Fuson
General Manager/Basketball Operations	David Morway
Chief Operating Officer &	
General Manager, Fever Basketball	
Senior VP/Chief Financial Officer	Kevin Bower
Senior VP/Marketing	Larry Mago
BASKETBALL OPERATIONS	
Head Coach	Lin Dunn
Assistant Coach	
Assistant Coach	Stephanie White
Athletic Trainer	Craig Stull
Strength Coach	Emily Novitsky
Equipment Manager	Brittany Hollingsworth
Video Coordinator	Hansen Wong
NBA/WNBA Operations Coordinator	Ashley Floyd

Team PhysicianDavid Harsha, M.D.
Team Orthopedists.....Stephen Kollias, M.D., Scott A. Lintner, M.D.

RUSINESS MARKETING & SALES OPERATIONS

BUSINESS, MARKETING & SALES OPERATIONS	
Vice President of Business OperationsJulie Gra	ue
Vice President of Corporate PartnershipsTerry Tiern	on
Vice President of Ticket Sales & ServicesDionna Wide	der
Director of Game Operations/Fan DevelopmentDean Heavila	nd
Director of Inside Sales and Fever Ticket SalesTI	BD
Director of Media RelationsKevin Messen	ger
Assoc. Director of Game Operations/	
Fan DevelopmentDoug Morg	
Assoc. Director of PromotionsKaren Atkes	on
Manager of Community Relations and Special ProjectsRoberta Courtris	ght
Corporate Partnerships	3
Service CoordinatorsSarah Baird, Emily Cornforth, Heather Elr	od
Senior Fever Ticket Services CoordinatorDarla Jo Parl	ker
Senior Fever Ticket Sales &	
Service ConsultantsSamantha Hicks, Carly Ven	ick
Fever Sales & Service ConsultantsLynn Miller, Ashlee Folso	om
Fever Group Event SpecialistJackie Magnus	
Fever Account Executives	er,
Caitlin Madden, Shira Am	
Public Information AssistantTim Edwar	rds

MERCURY VS. FEVER 2010 (0-2)

DATESCOREMERCURY HIGH SCORERFEVER HIGH SCORERAugust 8PhoenixMercury 82, Fever 104Taurasi – 21Douglas – 28August 13IndianaMercury 90, Fever 110Johnston – 23Catchings – 29

ALL-TIME SERIES RESULTS

Mercury vs. Fever at Phoenix 3-6 Mercury vs. Fever at Indiana 3-7 Mercury vs. Fever Overall 6-13



2010 SEASON SERIES (0-2) PHOENIX MERCURY VS. INDIANA

				FIE	LD G	OALS	3-I	POIN	IT FG	FRE	E TH	ROWS	RE	BOUI	NDS									
PLAYER	G	GS	MIN	FG	FGA	PCT	FG	FG/	PCT	FT	FTA	PCT	OFF	DEF	TOT	AST	PF	DQ	STL	TO	BLK	PTS	AVG	н
Taurasi	2	2	65	11	32	.344	4	13	.308	17	19	.895	2	7	9	11	8	0	0	6	0	43	21.5	22
Dupree	2	2	63	18	23	.783	0	0	_	3	3	1.000	5	3	8	3	2	0	2	4	3	39	19.5	20
Johnson	2	2	59	11	21	.524	4	8	.500	3	4	.750	0	4	4	5	3	0	2	4	0	29	14.5	23
Braxton (TOT)	4	2	77	19	37	.514	1	1	1.000	5	8	.625	9	12	21	5	9	0	7	7	0	44	11.0	13
Braxton (PHO)	2	0	38	10	16	.625	0	0	_	4	6	.667	6	4	10	1	6	0	2	2	0	24	12.0	13
Taylor	2	2	58	9	18	.500	1	4	.250	2	2	1.000	3	8	11	7	4	0	2	5	1	21	10.5	11
T. Smith	2	2	57	3	13	.231	2	6	.333	1	2	.500	1	4	5	4	6	0	0	1	0	9	4.5	9
Bonner	1	0	13	1	5	.200	0	1	.000	1	1	1.000	0	1	1	1	1	0	0	1	0	3	3.0	3
Swanier	2	0	20	2	8	.250	0	2	.000	0	0	-	0	2	2	2	2	0	1	2	0	4	2.0	2
Holmes	2	0	4	0	1	.000	0	0	_	0	0	-	0	0	0	0	0	0	1	1	0	0	0.0	0
Lilley	2	0	19	0	2	.000	0	1	.000	0	0	-	0	2	2	1	2	0	0	0	0	0	0.0	0
B. Smith	2	0	3	0	0	_	0	0	_	0	0	-	0	0	0	0	0	0	0	0	1	0	0.0	0
MERCURY	2		400	65	139	.468	11	35	.314	31	37	.838	17	35	52	35	34	0	10	26	5	172	86.0	90
FEVER	2		400	85	147	.578	15	38	.395	29	40	.725	19	52	71	48	35	0	16	24	7	214	107.0	110

2010 SEASON SERIES (2-0) INDIANA FEVER VS. PHOENIX

PLAYER	G	GS	MIN			OALS PCT			T FG PCT			ROWS PCT		BOU! DEF	NDS TOT	AST	PF	DQ	STL	то	BLK	PTS	AVG	н
Catchings	2	2	63	19	31	.613	6	10	.600	9	11	.818	3	14	17	10	4	0	1	5	0	53	26.5	29
Douglas	2	2	58	18	30	.600	5	12	.417	6	8	.750	3	10	13	11	3	0	3	0	2	47	23.5	28
Sutton-Brown	2	2	52	14	23	.609	0	1	.000	5	6	.833	2	1	3	5	5	0	3	3	4	33	16.5	18
Davenport	2	0	38	8	12	.667	0	1	.000	7	13	.538	3	10	13	2	3	0	0	1	0	23	11.5	15
January	2	0	41	7	9	.778	1	3	.333	0	0	-	1	3	4	11	7	0	5	5	1	15	7.5	13
Hoffman	2	2	42	7	14	.500	0	2	.000	0	0	-	2	5	7	3	5	0	2	1	0	14	7.0	10
Morris	2	0	13	3	7	.429	2	4	.500	0	0	-	1	0	1	0	3	0	1	1	0	8	4.0	5
Bevilaqua	2	2	41	3	7	.429	1	4	.250	0	0	-	2	5	7	2	3	0	1	2	0	7	3.5	4
Moore	2	0	26	3	6	.500	0	0	_	0	0	-	2	3	5	1	1	0	0	2	0	6	3.0	4
Zellous (TOT)	3	0	35	3	11	.273	0	2	.000	2	2	1.000	0	1	1	4	2	0	0	2	0	8	2.7	4
Zellous (IND)	2	0	25	2	5	.400	0	0	_	2	2	1.000	0	1	1	3	1	0	0	2	0	6	3.0	4
Cheek	1	0	2	1	3	.333	0	1	.000	0	0	-	0	0	0	0	0	0	0	0	0	2	2.0	2
FEVER	2		400	85	147	.578	15	38	.395	29	40	.725	19	52	71	48	35	0	16	24	7	214	107.0	110
MERCURY	2		400	65	139	.468	11	35	.314	31	37	.838	17	35	52	35	34	0	10	26	5	172	86.0	90

SERIES FACTS

Mercury largest margin of victory 16 at Phoenix (106-90, 9/2/2009) Mercury highest point total 106 at Indiana (106-90, 9/2/2009)

Mercury lowest point total 56 twice most recently at Phoenix (56-62, 8/14/2005)

Mercury lowest points.

Mercury last win at home
 Mercury last win at home
 July 29, 2007
 (80-75)

 Mercury last loss at home
 August 8, 2010
 (81-104)

 Mercury last win on the road
 September 2, 2009
 (106-90)

 Mercury last loss on the road
 August 13, 2010
 (90-110)

22 at Phoenix (82-104, 8/8/2010) 110 at Indiana (90-110, 8/8/2010) 56 at Phoenix (71-56,) 7/24/2004 Fever largest margin of victory Fever highest point total Fever lowest point total 56 at Phoenix (71-56,) 7/24/2004)

ALL-TIME SERIES HISTORY VS. INDIANA FEVER

DATE	SITE	SCORE	W/L	DATE	SITE	SCORE	W/L
7/8/00	IND	66-65	W	7/18/06	IND	65-71	Ĺ
7/26/00	PHX	79-65	W	6/15/07	IND	89-78	W
7/1/01	IND	78-86 (OT)	L	7/29/07	PHX	80-75	W
7/31/02	PHX	56-58	L	7/27/08	PHX	84-88	L
7/2/03	IND	68-79	L	9/14/08	IND	89-103	L
7/3/04	IND	60-61	L	8/8/09	PHX	83-90	L
7/24/04	PHX	71-56	W	9/2/09	IND	106-90	W
5/24/05	IND	76-83	L	8/8/10	PHX	82-104	L
8/14/05	PHX	56-62	L	8/13/10	IND	90-110	L
6/23/06	PHX	73-83	L				



LOS ANGELES SPARKS

Los Angeles Sparks 865 S. Figueroa Street, Suite 104 Los Angeles, CA 90017

Tel: 213-929-1300 Fax: 213-929-1325

Sparks Ticket Information: 877-44-SPARKS

Team Mascot: Sparky

Colors: Purple, Yellow and Teal TV: Fox Sports Prime Ticket Website: LASparks.com Staples Center 19,079



July 5 at Phoenix

August 12 at Los Angeles
September 3 at Phoenix

2010 Finish: 13-21, fourth in the Western Conference

2010 Playoffs: Lost to Seattle (0-2) in Western Conference Semi Finals



DIRECTORY

Owner	Carla Christofferson
Owner	Kathy Goodman
President	Mike Levy
President	Penny Toler
Vice President, Marketing Partnerships	Diana İmhoff
Head Coach	Jennifer Gillom
Assistant Coach	Sandy Brondello
Assistant Coach	loe Bryant
Equipment Manager	Thomas Archie
Athletic Trainer	Courtney Watson
Athletic Trainer	Michael McIntyre
Executive Assistant / Office Manager	Angela Bryant
Director Communications	Ren Alkaly
Coordinator, Media Relations	Patrick Hayes

MERCURY VS. SPARKS 2010 (4-1)

DATE	SITE	SCORE	MERCURY HIGH SCORER	SPARKS HIGH SCORER
May 15	Phoenix	Mercury 78, Sparks 77	Dupree – 17	Parker – 24
June 4	Phoenix	Mercury 90, Sparks 89	Bonner – 24	Parker – 26
June 8	Los Angeles	Mercury 91, Sparks 92	Taurasi – 21	Parker – 22
July 6	Los Angeles	Mercury 98, Sparks 89	Taurasi – 30	Milton-Jones – 20
August 17	Los Angeles	Mercury 90, Sparks 84	Braxton – 16	Thompson – 33

ALL-TIME SERIES RESULTS

Mercury vs. Sparks at Phoenix 12-14
Mercury vs. Sparks at Los Angeles 8-18
Mercury vs. Sparks Overall 20-32



2010 SEASON SERIES (4-1) PHOENIX MERCURY VS. LOS ANGELES

					LD G				T FG			ROWS		BOU										
PLAYER	G	GS	MIN	FG	FGA	PCT	FG	FGA	PCT	FT	FTA	PCT	OFF	DEF	TOT	AST	PF	DQ	STL	TO	BLK	PTS	AVG	н
Taurasi	5	5	161	29	72	.403	11	34	.324	31	32	.969	1	21	22	21	17	0	5	16	3	100	20.0	30
Dupree	5	5	152	31	55	.564	0	0	_	15	16	.938	15	29	44	3	17	0	1	16	7	77	15.4	25
Taylor	5	5	156	25	50	.500	6	16	.375	13	15	.867	4	21	25	23	10	0	11	15	0	69	13.8	17
Bonner	5	0	122	24	45	.533	3	8	.375	14	18	.778	11	13	24	5	8	0	7	7	3	65	13.0	24
T. Smith	5	5	172	18	49	.367	8	27	.296	8	10	.800	4	27	31	9	13	0	3	7	4	52	10.4	18
Johnson	5	5	142	21	52	.404	4	12	.333	4	5	.800	2	20	22	25	11	0	7	9	2	50	10.0	16
Braxton (TOT)	3	2	52	13	28	.464	0	0	_	2	3	.667	8	13	21	5	8	0	2	11	2	28	9.3	16
Braxton (PHO)	1	0	17	7	13	.538	0	0	_	2	3	.667	3	4	7	1	2	0	0	0	1	16	16.0	16
Lilley	2	0	13	2	3	.667	2	3	.667	0	0	-	0	3	3	4	2	0	2	0	0	6	3.0	6
Swanier	4	0	33	3	5	.600	0	2	.000	1	2	.500	0	4	4	2	3	0	2	3	0	7	1.8	5
Ohlde	3	0	19	1	4	.250	0	0	_	2	4	.500	0	1	1	0	4	0	0	1	0	4	1.3	3
B. Smith	2	0	10	0	1	.000	0	0	_	1	2	.500	0	1	1	1	1	0	0	0	0	1	0.5	1
Holmes	1	0	2	0	2	.000	0	0	_	0	0	-	0	0	0	0	1	0	0	0	0	0	0.0	0
MERCURY	5		1000	161	351	.459	34	102	.333	91	107	.850	40	144	184	94	89	0	38	75	20	447	89.4	98
SPARKS	5		1000	163	386	.422	40	126	.317	65	81	.802	46	131	177	100	98	1	43	62	14	431	86.2	92

2010 SEASON SERIES (1-4) LOS ANGELES SPARKS VS. PHOENIX

				FIE	LD G	OALS	3-	POIN	T FG	FRE	E TH	ROWS	RE	BOUI	NDS									
PLAYER	G	GS	MIN	FG	FGA	PCT	FG	FGA	PCT	FT	FTA	PCT	OFF	DEF	TOT	AST	PF	DQ	STL	TO	BLK	PTS	AVG	н
Parker	3	3	105	29	61	.475	0	1	.000	14	19	.737	6	30	36	5	8	0	4	11	6	72	24.0	26
Milton-Jones	5	5	184	32	72	.444	5	16	.313	15	17	.882	8	23	31	16	18	0	6	10	3	84	16.8	20
Thompson	5	5	157	27	66	.409	10	31	.323	0	0	-	9	20	29	13	21	1	5	11	1	64	12.8	33
Quinn	5	5	151	22	48	.458	6	17	.353	1	4	.250	4	9	13	16	8	0	5	6	2	51	10.2	18
Lennox	3	0	46	10	23	.435	7	20	.350	3	4	.750	2	8	10	8	8	0	1	4	0	30	10.0	16
Toliver	5	1	98	16	34	.471	6	18	.333	4	5	.800	5	7	12	6	12	0	3	3	0	42	8.4	16
Ferdinand-Harris	5	2	68	10	35	.286	1	5	.200	8	10	.800	5	8	13	4	7	0	3	1	0	29	5.8	21
Riley	5	0	49	6	21	.286	4	14	.286	12	13	.923	0	3	3	8	5	0	7	3	0	28	5.6	16
Wisdom-Hylton	5	0	52	8	16	.500	0	1	.000	4	5	.800	6	7	13	0	7	0	3	1	2	20	4.0	9
Penicheiro	5	4	86	3	9	.333	1	3	.333	4	4	1.000	1	16	17	24	3	0	5	8	0	11	2.2	5
Mokango	3	0	3	0	1	.000	0	0	_	0	0	-	0	0	0	0	1	0	0	0	0	0	0.0	0
Stansbury	1	0	2	0	0	-	0	0	_	0	0	-	0	0	0	0	0	0	1	2	0	0	0.0	0
SPARKS	5		1000	163	386	.422	40	126	.317	65	81	.802	46	131	177	100	98	1	43	62	14	431	86.2	92
MERCURY	5		1000	161	351	.459	34	102	.333	91	107	.850	40	144	184	94	89	0	38	75	20	447	89.4	98

SERIES FACTS

Mercury last expense margin of victory
Mercury highest point total
Mercury lowest point total
Mercury last win at home
Mercury last win at home
Mercury last win at home
Mercury last win on the read
Mercury last win at home
Mer

 Mercury last loss at home
 September 13, 2009
 (78-81)

 Mercury last win on the road
 August 17, 2010
 (90-84)

 Mercury last loss on the road
 June 8, 2010
 (91-92)

Sparks largest margin of victory 23, three times most recently at Los Angeles (63-86, 7/2/2005)
Sparks highest point total 99 at Phoenix (94-99, 5/17/2008)

Sparks lowest point total 54 at Phoenix (54-48, 6/21/2003)

ALL-TIME SERIES HISTORY VS. LOS ANGELES SPARKS

DATE SITE	SCORE	W/L	DATE	SITE	SCORE	W/L	DATE	SITE	SCORE	W/L	DATE	SITE	SCORE	W/L
7/13/97 LA	57-56	W	7/21/00	PHX	68-74	L	7/7/04	LA	71-73	L	5/17/0	B PHX	94-99	L
7/25/97 PHX	83-86 (OT)	L	8/5/00	PHX	63-77	L	9/8/04	PHX	72-58	W	6/6/08	LA	85-79	W
8/18/97 LA	66-75	L	7/5/01	LA	50-73	L	9/14/04	I LA	60-73	L	7/6/08	LA	80-91	L
8/24/97 PHX	73-68 (OT)	W	7/11/01	PHX	61-75	L	6/8/05	LA	66-63	W	7/17/0	B PHX	99-92	W
6/14/98 PHX	70-60	W	8/8/01	LA	67-79	L	7/2/05	LA	63-86	L	6/19/0	9 PHX	89-80	W
7/13/98 PHX	72-62	W	6/25/02	LA	66-89	L	7/26/0	5 PHX	77-60	W	7/5/09	LA	104-89	W
7/23/98 LA	68-70	L	6/28/02	PHX	72-84	L	6/13/06	5 LA	84-98	L	8/27/0	9 LA	98-90	W
7/31/98 LA	56-71	L	8/13/02	PHX	56-63	L	6/30/0	6 LA	83-85	L	9/13/0	9 PHX	78-81	L
7/7/99 PHX	61-67	L	6/21/03	PHX	48-54	L	7/14/06	PHX	85-95	L	5/15/10) PHX	78-77	W
7/11/99 LA	58-67	L	7/15/03	LA	77-80 (OT)	L	8/5/06	PHX	96-80	W	6/4/10	PHX	90-89	W
7/17/99 PHX	84-76	W	7/24/03	LA	65-82	L	7/20/07	7 PHX	77-87	L	6/8/10	LA	91-92	L
7/21/99 LA	63-84	L	8/8/03	PHX	64-67	L	8/7/07	LA	96-93	W	7/6/10	LA	98-89	W
6/10/00 LA	57-76	L	6/18/04	PHX	74-76	L	8/11/07	PHX	100-83	W	8/17/10) LA	90-84	W



MINNESOTA LYNX

Address: 600 First Avenue North

Minneapolis, MN 55403 Tel: 612-673-1600 Fax: 612-673-8407

Ticket Information: 612-673-8400 Radio: KLCI 106.1 FM (BOB 106)

TV: Fox Sports North Conference: Western

Arena: Target Center (Capacity - 9,181) Website: www.lvnxbasketball.com

Team Mascot: Prowl

Colors: Blue (PMS 647), Green (PMS 348), Silver (PMS 877), Light Blue (PMS 659), Red (Pantone Warm Red)

2011 vs. Lynx: July 13 at Minnesota

July 20 at Phoenix August 2 at Minnesota August 9 at Phoenix September 11 at Phoenix

2010 Finish: 13-21, tied for fourth in the Western Conference

2010 Playoffs: Did Not Qualify

DIRECTORY

Owner	Glen Taylor
Chief Executive Officer	Rob Moor
President	Chris Wright
Chief Operating Officer	Conrad Smith

RASKETRALL OPERATIONS

BASKETBALL OPERATIONS	
Executive Vice President	Roger Griffith
Head Coach	Cheryl Reeve (13-21)
Assistant Coaches	
Manager of Basketball Operations and Video	Katie Alsdurf
Head Athletic Trainer	Chuck Barta
Associate Athletic Trainer and Head Strength and Conditioning Coach	Keith Uzpen
Vice President, Team Medical Services	Dr. Sheldon Burns
Orthopaedic Surgeon	Dr. David Fischer

OTHER

Public Relations Manager......Aaron Seehusen

MERCURY VS. LYNX 2010 (3-1)

DATE	SITE	SCORE	MERCURY HIGH SCORER	LYNX HIGH SCORER
June 1	Minnesota	Mercury 82, Lynx 92	Taurasi – 21	Wright – 32
June 10	Phoenix	Mercury 99, Lynx 88	Taurasi – 31	Wright – 21
July 24	Minnesota	Mercury 127, Lynx 124 (2OT)	Dupree – 32	Augustus – 36
July 29	Phoenix	Mercury 110, Lynx 92	Taylor – 22	Houston – 26

ALL-TIME SERIES RESULTS

Mercury vs. Lynx at Phoenix 16-6 Mercury vs. Lynx at Minnesota 9-12 Mercury vs. Lynx Overall 25-18



2010 SEASON SERIES (3-1) PHOENIX MERCURY VS. MINNESOTA

FIELD GOALS 3-POINT FG FREE THRO																								
PLAYER	G	GS	MIN	FG	FGA	PCT	FG	FGA	PCT	FT	FTA	PCT	OFF	DEF	TOT	AST	PF	DQ	STL	TO	BLK	PTS	AVG	н
Taurasi	4	4	136	29	69	.420	11	32	.344	30	32	.938	1	21	22	21	15	0	5	18	4	99	24.8	31
Taylor	4	4	123	30	59	.508	4	15	.267	17	18	.944	4	10	14	19	17	1	10	9	1	81	20.3	24
Dupree	4	4	129	34	45	.756	0	0	_	6	8	.750	10	31	41	8	6	0	4	6	5	74	18.5	32
T. Smith	4	4	134	18	39	.462	8	21	.381	2	2	1.000	5	19	24	1	16	1	2	4	5	46	11.5	13
Johnson	4	4	113	15	34	.441	5	13	.385	7	8	.875	5	9	14	32	10	0	3	2	0	42	10.5	14
Bonner	4	0	100	17	34	.500	1	4	.250	5	6	.833	8	13	21	3	8	0	3	1	7	40	10.0	20
Braxton (TOT)	7	5	125	30	51	.588	0	1	.000	5	10	.500	9	24	33	7	20	0	9	26	7	65	9.3	20
Braxton (PHO)	2	0	34	12	16	.750	0	0	_	3	5	.600	3	5	8	3	7	0	2	8	1	27	13.5	20
Lilley	3	0	23	1	5	.200	1	4	.250	0	0	-	1	3	4	0	2	0	0	3	0	3	1.0	3
Ohlde	2	0	19	1	3	.333	0	0	-	0	0	-	1	2	3	1	3	0	0	3	0	2	1.0	2
Swanier	3	0	25	1	3	.333	1	2	.500	0	0	-	1	1	2	5	4	0	1	5	0	3	1.0	3
Holmes	2	0	6	0	0	-	0	0	_	1	2	.500	0	2	2	0	0	0	0	1	0	1	0.5	1
B. Smith	2	0	8	0	1	.000	0	0	-	0	0	-	0	3	3	0	1	0	0	0	0	0	0.0	0
MERCURY	4		850	158	308	.513	31	91	.341	71	81	.877	39	119	158	93	89	2	30	61	23	418	104.5	127
LYNX	4		850	139	315	.441	33	81	.407	85	118	.720	47	97	144	73	82	2	34	54	16	396	99.0	124

2010 SEASON SERIES (1-3) MINNESOTA LYNX VS. PHOENIX

FIELD GOALS 3-POINT FG FREE THRO									ROWS	S REBOUNDS														
PLAYER	G	GS	MIN	FG	FGA	PCT	FG	FGA	PCT	FT	FTA	PCT	OFF	DEF	TOT	AST	PF	DQ	STL	TO	BLK	PTS	AVG	н
Wright	4	2	109	33	61	.541	11	20	.550	13	14	.929	3	5	8	7	12	0	4	5	2	90	22.5	32
Augustus	3	3	99	25	54	.463	6	20	.300	6	9	.667	1	8	9	3	7	0	1	4	2	62	20.7	36
Brunson	4	4	140	25	52	.481	0	0	_	12	21	.571	19	31	50	6	10	0	8	8	3	62	15.5	19
Houston	4	0	74	22	47	.468	6	12	.500	6	9	.667	4	14	18	6	4	0	2	9	2	56	14.0	26
Wiggins	2	1	45	8	17	.471	7	13	.538	4	4	1.000	2	3	5	4	4	0	4	4	0	27	13.5	19
Anosike	4	4	123	11	31	.355	0	0	_	23	29	.793	6	13	19	11	15	1	6	9	3	45	11.3	17
Whalen	4	4	118	7	20	.350	2	5	.400	17	21	.810	6	9	15	25	16	1	6	5	1	33	8.3	13
Hornbuckle (TOT	3 (2	62	4	12	.333	1	6	.167	3	4	.750	5	8	13	11	7	0	1	4	4	12	4.0	5
Hornbuckle (MIN	l) 1	0	21	1	4	.250	0	2	.000	1	2	.500	2	1	3	2	3	0	1	0	2	3	3.0	3
Martinez	1	0	10	0	4	.000	0	2	.000	2	2	1.000	0	1	1	0	1	0	0	0	0	2	2.0	2
Maiga-Ba	4	1	57	3	11	.273	0	0	_	1	6	.167	1	7	8	4	3	0	1	4	1	7	1.8	2
McCants	3	1	36	2	11	.182	1	7	.143	0	0	-	1	2	3	5	5	0	1	2	0	5	1.7	5
Hollingsworth	3	0	16	2	3	.667	0	0	_	0	1	.000	2	3	5	0	2	0	0	2	0	4	1.3	2
LYNX	4		850	139	315	.441	33	81	.407	85	118	.720	47	97	144	73	82	2	34	54	16	396	99.0	124
MERCURY	4		850	158	308	.513	31	91	.341	71	81	.877	39	119	158	93	89	2	30	61	23	418	104.5	127

SERIES FACTS

Mercury largest margin of victory Mercury highest point total Mercury lowest point total Mercury last win at home Mercury last loss at home Mercury last win on the road Mercury last loss on the road Lynx largest margin of victory Lynx highest point total Lynx lowest point total

33 at Phoenix 127 at Minnesota 47 at Minnesota July 29, 2010 July 22, 2009 July 24, 2010

June 1, 2010 29 at Minnesota 124 at Minnesota 46 twice

(79-46, 7/29/1999) (127-124 2OT, 7/24/2010) (47-56, 7/3/1999) (110-92)

(86-99)(127-124 2OT) (82-92) (80-109, 6/27/2009) (127-124 2OT, 7/24/2010)

most recently at Phoenix (69-46, 6/22/2004)

ALL-TIME SERIES HISTORY VS. MINNESOTA LYNX

DATE SITE	SCORE	W/L	DATE SITE	SCORE	W/L	DATE SITE	SCORE W/L	DATE SITE	SCORE V	N/L
7/3/99 MIN	47-56	L	7/29/02 PHX	57-45	W	7/29/05 MIN	69-65 W	9/3/08 PHX	103-96	W
7/29/99 PHX	79-46	W	8/2/02 MIN	51-75	L	8/3/05 PHX	70-64 W	9/12/08 MIN	96-87	W
8/2/99 MIN	56-73	L	6/27/03 MIN	59-67	L	8/21/05 PHX	83-69 W	6/17/09 PHX	104-90	W
8/9/99 PHX	64-55	W	8/4/03 MIN	56-61	L	6/18/06 MIN	82-94 L	6/27/09 MIN	80-109	L
6/17/00 PHX	62-69	L	8/6/03 PHX	56-49	W	6/28/06 PHX	81-78 W	7/22/09 PHX	86-99	L
6/20/00 MIN	74-55	W	8/20/03 PHX	66-69	L	8/8/06 PHX	99-68 W	8/1/09 MIN	87-74	W
7/11/00 PHX	64-54	W	6/5/04 MIN	68-76	L	6/5/07 PHX	85-90 L	6/1/10 MIN	82-92	L
6/2/01 MIN	89-80	W	6/22/04 PHX	69-46	W	7/3/07 MIN	95-79 W	6/10/10 PHX	99-88	W
7/14/01 MIN	80-67	W	7/9/04 MIN	59-61	L	7/22/07 PHX	106-93 W	7/24/10 MIN 1	127-124 (20T)	W
8/1/01 PHX	63-68	L	7/18/04 PHX	60-63	L	7/25/07 MIN	103-79 W	7/29/10 PHX	110-92	W
6/23/02 PHX	70-61	W	6/22/05 MIN	59-75	L	5/31/08 MIN	83-94 L			



NEW YORK LIBERTY

Two Pennsylvania Plaza, 14th Floor

New York, NY 10121 Tel: 212-564-9622 Fax: 212-465-6250

Arena: Prudential Center (18,500) Address: 165 Mulberry Street

Newark, NJ 07102 Tel: 973-757-6500

Ticket Information: 212-465-6766

TV: MSG Network

Website: www.nyliberty.com Conference: Eastern Team Mascot: Maddie

Colors: Blue, Seafoam Green, Orange and Black

2011 vs. Liberty: July 30 at New York

August 23 at Phoenix

2010 Finish: 22-12, first in the Eastern Conference

2010 Playoffs: Defeated Indiana (2-1) in Eastern Conference Semi Finals Lost to Atlanta (0-2) in Western Conference Finals

DIRECTORY

Executive Chairman, Madison Square Garden	Jim Dolan
President & CEO, Madison Square Garden	
President, MSG Sports	
Executive Vice President, Business Development & Operations, MSG Sports	Casey Coffman
Executive Vice President, Revenue Performance, MSG Sports	Greg Economou
Executive Vice President, MSG Sports	Joel Fisher
Executive Vice President, Marketing & Sales, MSG Sports	Howard Jacobs

BASKETBALL OPERATIONS

BASKETBALL OPERATIONS	
Head Coach & General Manager	John Whisenant
Assistant General Manager	
Assistant Coaches	
Head Athletic Trainer	Lisa White
Strength and Conditioning Coach	Kevin Duffy
Equipment Manager	
Director, Player Care	
Team Physician	Dr. Jo Hannafin
Team Physician	Dr. Marci Goolsby
•	•

OTHER

Vice President, Marketing & Operations	.Kristin Bernert
Vice President, Public Relations, MSG SportsS	tacey Escudero

MERCURY VS. LIBERTY 2010 (1-1)

DATESITESCOREMERCURY HIGH SCORERLIBERTY HIGH SCORERJuly 3PhoenixMercury 97, Liberty 82Dupree – 24Pondexter – 21August 14New YorkMercury 69, Liberty 107Bonner – 20Pondexter – 28

ALL-TIME SERIES RESULTS

Mercury vs. Liberty at Phoenix 10-4
Mercury vs. Liberty at New York 2-13
Mercury vs. Liberty Overall 12-17

OPPONENTS



2010 SEASON SERIES (1-1) PHOENIX MERCURY VS. NEW YORK

						OALS			T FG			ROWS		BOU										
PLAYER	G	GS	MIN	FG	FGA	PCT	FG	FGA	PCT	FT	FTA	PCT	OFF	DEF	TOT	AST	PF	DQ	STL	TO	BLK	PTS	AVG	н
Dupree	2	2	64	13	21	.619	0	0	_	8	8	1.000	6	11	17	3	4	0	3	4	0	34	17.0	24
Taylor	1	1	34	5	11	.455	2	3	.667	5	6	.833	1	4	5	4	4	0	1	1	0	17	17.0	17
Bonner	2	1	57	9	21	.429	2	3	.667	8	9	.889	3	9	12	0	3	0	3	5	1	28	14.0	20
T. Smith	2	2	53	9	19	.474	6	11	.545	3	4	.750	4	11	15	1	5	0	0	2	0	27	13.5	21
Taurasi	2	2	57	7	19	.368	1	6	.167	10	12	.833	1	5	6	7	6	0	3	13	1	25	12.5	20
Braxton (TOT)	2	1	39	6	14	.429	0	0	_	6	12	.500	4	7	11	3	2	0	3	7	1	18	9.0	11
Braxton (PHO)	1	0	22	3	8	.375	0	0	_	5	10	.500	4	4	8	1	2	0	1	2	0	11	11.0	11
Johnson	2	2	47	6	21	.286	0	4	.000	6	6	1.000	1	4	5	8	7	0	1	5	0	18	9.0	14
Swanier	2	0	23	2	8	.250	1	3	.333	1	2	.500	0	2	2	3	0	0	1	4	0	6	3.0	3
Holmes	1	0	19	0	5	.000	0	2	.000	0	0	-	2	0	2	0	2	0	1	1	0	0	0.0	0
Lilley	1	0	7	0	0	-	0	0	_	0	0	-	0	0	0	0	2	0	0	1	0	0	0.0	0
Ohlde	1	0	9	0	1	.000	0	0	_	0	1	.000	0	0	0	0	4	0	0	0	0	0	0.0	0
B. Smith	1	0	6	0	0	-	0	0	_	0	0	-	0	1	1	0	0	0	0	0	0	0	0.0	0
MERCURY	2		400	54	134	.403	12	32	.375	46	58	.793	22	51	73	27	39	0	14	38	2	166	83.0	97
LIBERTY	2		400	68	150	.453	15	44	.341	38	44	.864	21	53	74	45	45	0	25	26	5	189	94.5	107

2010 SEASON SERIES (1-1) NEW YORK LIBERTY VS. PHOENIX

				FIE	LD G	OALS	3-I	POIN	T FG	FRE	E TH	ROWS		BOUL										
PLAYER	G	GS	MIN	FG	FGA	PCT	FG	FGA	PCT	FT	FTA	PCT	OFF	DEF	TOT	AST	PF	DQ	STL	TO	BLK	PTS	AVG	н
Pondexter	2	2	46	16	26	.615	6	11	.545	11	12	.917	2	6	8	8	4	0	4	2	0	49	24.5	28
Pierson (TOT)	3	0	60	15	32	.469	0	1	.000	11	12	.917	1	15	16	5	9	0	6	6	0	41	13.7	18
Pierson (NY)	2	0	50	11	26	.423	0	1	.000	8	9	.889	1	14	15	4	6	0	6	4	0	30	15.0	18
Powell	2	2	49	9	19	.474	7	14	.500	1	1	1.000	0	5	5	3	3	0	4	3	0	26	13.0	23
McCarville	2	2	46	7	14	.500	0	1	.000	7	8	.875	7	5	12	7	3	0	0	4	2	21	10.5	11
McWilliams-Frank	2	2	33	6	11	.545	0	1	.000	5	5	1.000	3	5	8	2	7	0	2	3	1	17	8.5	13
Greene	2	0	33	7	14	.500	1	2	.500	0	0	-	0	2	2	2	6	0	2	2	0	15	7.5	11
Vaughn	2	0	32	6	11	.545	0	0	_	3	5	.600	3	6	9	0	4	0	0	3	0	15	7.5	8
Carson	2	0	23	3	10	.300	1	3	.333	1	2	.500	3	5	8	1	1	0	1	1	2	8	4.0	8
Spencer	2	0	25	3	7	.429	0	2	.000	0	0	-	0	1	1	1	3	0	0	1	0	6	3.0	4
Blue	2	0	16	0	2	.000	0	1	.000	2	2	1.000	1	1	2	7	4	0	2	1	0	2	1.0	2
Mitchell	2	2	49	0	10	.000	0	8	.000	0	0	-	1	3	4	10	4	0	4	1	0	0	0.0	0
LIBERTY	2		400	68	150	.453	15	44	.341	38	44	.864	21	53	74	45	45	0	25	26	5	189	94.5	107
MERCURY	2		400	54	134	.403	12	32	.375	46	58	.793	22	51	73	27	39	0	14	38	2	166	83.0	97

SERIES FACTS

Mercury largest margin of victory	19 at Phoenix	(69-50, 7/7/1997)
Mercury highest point total	97 at Phoenix	(97-86, 8/9/2007)
Mercury lowest point total	51 at Phoenix	(51-48, 5/31/2000)
Mercury last win at home	July 3, 2010	(97-82)
Mercury last loss at home	July 5, 2008	(83-93)
Mercury last win on the road	July 26, 2009	(94-88)
Mercury last loss on the road	August 14, 2010	(69-107, 8/14/2010)
Liberty largest margin of victory	38 at New York	(69-107, 8/14/2010)
Liberty highest point total	107 at New York	(69-107, 8/14/2010)
Liberty lowest point total	48 at Phoenix	(51-48, 5/31/2000)

ALL-TIME SERIES HISTORY VS. NEW YORK LIBERTY

DATE	SITE	SCORE	W/L	DATE	SITE	SCORE	W/L	DATE	SITE	SCORE	W/L
6/29/97	NY	57-65	Ĺ	6/28/00	NY	69-82	Ĺ	7/16/06	PHX	80-70	W
7/7/97	PHX	69-50	W	6/21/01	PHX	70-95	L	6/3/07	NY	82-83	L
8/2/97	NY	70-78	L	7/8/02	NY	71-77	L	8/9/07	PHX	97-86	W
8/12/97	PHX	77-67	W	6/25/03	NY	64-70	L	6/22/08	NY	72-105	L
6/29/98	NY	68-71	L	7/29/03	PHX	66-59	W	7/5/08	PHX	83-93	L
7/18/98	PHX	63-69	L	6/24/04	PHX	72-60	W	6/10/09	PHX	91-84	W
8/11/98	NY	78-79 (OT)	L	7/11/04	NY	69-77	L	7/26/09	NY	94-88	W
7/1/99	NY	67-83	L	6/18/05	NY	54-65	L	7/3/10	PHX	97-82	W
8/6/99	PHX	68-55	W	7/21/05	PHX	70-80	L	8/14/10	NY	69-107	L
5/31/00	PHX	51-48	W	7/9/06	NY	94-88 (OT)	W				



SAN ANTONIO SILVER STARS

One AT&T Center San Antonio, TX 78219 Tel: 210-444-5000 Fax: 210-444-5699

Ticket Information: 210-444-5090 Website: www.SASilverStars.com Arena: AT&T Center (9,839) Radio: Ticket 760 AM TV: FOX Sports Southwest

2011 vs. Silver Stars: June 17 at Phoenix

June 21 at San Antonio July 28 at San Antonio August 20 at Phoenix September 1 at San Antonio

2010 Finish: 14-20, third in the Western Conference

Lost to Phoenix (0-2) in Western Conference Semifinals 2010 Playoffs:



DIRECTORY

ADMINISTRATION

Ownership	Spurs Sports & Entertainment
Chairman & CEO	Peter Holt
President of Business Operations	Rick Pych
President of Sports Franchises/Spurs	GMR.C. Buford
Executive Vice President of	
Corporate Partnership & Broadcastin	ngLawrence Payne
Senior Vice President of Sales & Ma	rketingFrank Miceli
Senior Vice President of Finance &	
Corporate Administration	Lori Warren
Vice President of Sales	Joe Clark
Vice President of Corporate Commu	
& Public Affairs	Leo Gomez
Vice President and General Manage	
of the AT&T Center	John Sparks
Executive Director of Silver and Blac	
Give Back & Community Service	
Director of Business Operations, Wi	NBARussell J. Warren
Silver Stars Administrative Assistant.	Starla Scrivner

BASKETBALL OPERATIONS

DAISHET DAILE OF ENGINEERS	
General Manager/Head CoachDan Hugh	es
Assistant CoachVickie Johnson	on
Head Athletic TrainerLaTonya Holl	ey
Team PhysiciansRichard Steff en, M.I	D.,
Paul Saenz, D.O., Timothy S. Palomera, M.	D.
Coordinator of Video and Athletic Performance Chrissy Stragish	er
Equipment ManagerWill Gro	ve
Baksetball Operations ManagerMelissa Martin	ez
Public Relations ManagerLindsey Campb	ell
Basketball InternsAmie Bradley, Tim Spring	er

BUSINESS OPERATIONS	
Game Operations Manager	Evan Maxwell
Ticket Manager	Jason Dawbin
Talent Resources Manager	Sonia Davies
Business Operations Manager	Josh White
Ticket Sales Manager	Matt Kalister
WNBA Sales Representatives	Janeen Johnson, Alma Lara, Sandy Vasquez, Trustin Volesky
Marketing Manager	Steven Rohall
Senior Franchise Service Coordina	torKassie Smilev

MERCURY VS. SILVER STARS 2010 (2-2)

DAIL	SHE	SCORE	MERCURY HIGH SCORER	SILVER STARS HIGH S
June 18	Phoenix	Mercury 105, Silver Stars 108	Taurasi – 39	Young – 25
August 3	San Antonio	Mercury 103, Silver Stars 92	Dupree – 24	Young – 24
August 6	Phoenix	Mercury 103, Silver Stars 87	T. Smith/Taylor – 18	Hammon – 21
August 22	San Antonio	Mercury 82, Silver Stars 83	Bonner – 20	Hammon – 30

ALL-TIME SERIES RESULTS

Mercury vs. Starzz/Silver Stars at Phoenix	17-8
Mercury vs. Starzz/Silver Stars at Utah/San Antonio	11-15
Mercury vs. Starzz/Silver Stars Overall	28-23

OPPONENTS



2010 SEASON SERIES (2-2) PHOENIX MERCURY VS. SAN ANTONIO

FIELD GOALS								3-POINT FG FREE THROWS							NDS									
PLAYER	G	GS	MIN	FG	FGA	PCT	FG	FGA	PCT	FT	FTA	PCT	OFF	DEF	TOT	AST	PF	DQ	STL	TO	BLK	PTS	AVG	н
Taurasi	3	3	95	22	47	.468	8	20	.400	21	24	.875	2	10	12	23	11	0	8	13	1	73	24.3	39
Taylor	3	3	75	23	32	.719	5	7	.714	4	6	.667	1	7	8	16	8	0	4	4	0	55	18.3	22
Dupree	4	4	110	26	38	.684	0	0	-	5	6	.833	-11	22	33	5	5	0	4	6	3	57	14.3	24
Bonner	4	1	110	15	33	.455	2	6	.333	17	17	1.000	7	21	28	4	8	0	2	4	4	49	12.3	20
Braxton (TOT)	6	2	96	25	45	.556	0	1	.000	20	24	.833	6	22	28	7	17	0	2	13	2	70	11.7	17
Braxton (PHO)	3	0	43	10	19	.526	0	0	_	13	15	.867	4	7	11	3	7	0	1	7	0	33	11.0	17
T. Smith	4	4	108	15	35	.429	7	19	.368	2	4	.500	3	11	14	4	12	0	4	2	4	39	9.8	18
Johnson	4	4	101	15	31	.484	2	8	.250	6	7	.857	3	10	13	15	6	0	6	4	0	38	9.5	17
Lilley	3	1	47	5	15	.333	3	11	.273	2	2	1.000	2	2	4	3	6	0	1	4	1	15	5.0	12
Holmes	2	0	26	3	8	.375	0	2	.000	2	2	1.000	0	4	4	- 1	2	0	1	1	0	8	4.0	8
Swanier	4	0	44	6	11	.545	2	4	.500	2	3	.667	2	3	5	7	4	0	0	5	0	16	4.0	16
B. Smith	3	0	34	4	5	.800	0	0	_	0	0	-	2	7	9	- 1	6	1	0	1	0	8	2.7	8
Ohlde	1	0	7	1	3	.333	0	0	_	0	0	-	1	2	3	0	0	0	0	0	0	2	2.0	2
MERCURY	4		800	145	277	.523	29	77	.377	74	86	.860	38	106	144	82	75	1	31	54	13	393	98.3	105
SILVER STARS	54		800	138	273	.505	31	74	.419	63	89	.708	33	87	120	89	73	0	30	51	8	370	92.5	108

2010 SEASON SERIES (2-2) SAN ANTONIO SILVER STARS VS. PHOENIX

				FIE	LD G	OALS	3-I	OIN	T FG	FRE	E TH	ROWS	RE	BOU	NDS									
PLAYER	G	GS	MIN	FG	FGA	PCT	FG	FG/	PCT	FT	FTA	PCT	OFF	DEF	TOT	AST	PF	DQ	STL	TO	BLK	PTS	AVG	н
Hammon	4	4	139	27	48	.563	15	26	.577	16	17	.941	2	9	11	27	5	0	6	16	2	85	21.3	30
Young	4	4	129	30	53	.566	0	1	.000	19	28	.679	7	22	29	11	14	0	9	6	2	79	19.8	25
Holdsclaw (TOT)	3	3	82	24	40	.600	4	4	1.000	7	7	1.000	10	12	22	9	7	0	1	8	0	59	19.7	21
Holdsclaw (SA)	3	3	82	24	40	.600	4	4	1.000	7	7	1.000	10	12	22	9	7	0	1	8	0	59	19.7	21
Snow	4	4	100	24	41	.585	0	0	-	10	15	.667	7	18	25	9	8	0	6	7	1	58	14.5	22
Lawson-Wade	4	2	82	9	23	.391	6	18	.333	3	4	.750	1	1	2	9	9	0	1	2	0	27	6.8	10
Frazee	1	0	12	1	4	.250	0	1	.000	3	4	.750	1	1	2	0	2	0	0	0	0	5	5.0	5
Hodges	4	3	107	7	31	.226	5	18	.278	0	0	_	1	15	16	12	3	0	3	1	1	19	4.8	8
Battle	1	0	10	2	5	.400	0	3	.000	0	0	_	0	1	1	0	4	0	0	0	0	4	4.0	4
Quigley (TOT)	1	0	7	1	2	.500	1	2	.500	1	2	.500	0	0	0	0	1	0	0	0	0	4	4.0	4
Quigley (SA)	1	0	7	1	2	.500	1	2	.500	1	2	.500	0	0	0	0	1	0	0	0	0	4	4.0	4
Kelly	3	0	27	5	7	.714	0	0	-	1	2	.500	0	0	0	1	2	0	0	2	0	11	3.7	6
Riley	4	0	38	5	7	.714	0	0	-	1	2	.500	0	3	3	6	6	0	0	3	2	11	2.8	6
Appel	3	0	31	3	8	.375	0	0	-	1	6	.167	4	4	8	1	7	0	2	2	0	7	2.3	4
Darling	4	0	36	0	4	.000	0	1	.000	1	2	.500	0	1	1	4	5	0	2	2	0	1	0.3	1
SILVER STARS	\$4		800	138	273	.505	31	74	.419	63	89	.708	33	87	120	89	73	0	30	51	8	370	92.5	108
MERCURY	4		800	145	277	.523	29	77	.377	74	86	.860	38	106	144	82	75	1	31	54	13	393	98.3	105

SERIES FACTS

34 at Phoenix (91-57, 8/19/2005) Mercury largest margin of victory Mercury highest point total 105 at Phoenix (105-108, 6/18/2010) Mercury lowest point total 51 twice, most recently at Phoenix (51-50, 5/28/2003) August 6, 2010 Mercury last win at home (103-87)June 18, 2010 Mercury last loss at home (105-108) Mercury last win on the road August 3, 2010 (103-92)Mercury last loss on the road August 22, 2010 (82-83)Starzz/Silver Stars largest margin of victory 22 at Phoenix (55-77, 8/28/2008) Starzz/Silver Stars highest point total 108 at Phoenix (105-108, 6/18/2010) Starzz/Silver Stars lowest point total 46 at Phoenix (78-46, 8/6/1997)

ALL-TIME SERIES HISTORY VS. UTAH STARZZ/SAN ANTONIO SILVER STARS

DATE SITE	SCORE	W/L	DATE	SITE	SCORE	W/L	ı	DATE	SITE	SCORE	W/L	DATE	SITE	SCORE	W/L
7/3/97 UTH	77-55	W	7/14/00		84-87	,- L		6/29/04		77-65	W		SAN	84-79	W
7/12/97 UTH	51-52	L	7/19/00	PHX	86-76	W		7/21/04	PHX	87-55	W	5/20/08	SAN	76-81	L
8/6/97 PHX	78-46	W	5/30/01	PHX	62-81	L		7/30/04	SAN	68-59	W	7/15/08	PHX	87-97	L
8/17/97 PHX	71-63 (OT)	W	7/21/01	PHX	59-50	W		6/15/05	PHX	76-62	W	8/28/08	PHX	55-77	L
6/26/98 PHX	96-63	W	8/10/01	UTH	57-69	L		7/5/05	SAN	76-69	W	6/6/09	PHX	90-79	W
7/27/98 UTH	80-90	L	6/1/02	PHX	71-66	W		7/23/05	SAN	66-49	W	6/23/09	SAN	87-91	L
8/8/98 PHX	68-62	W	7/13/02	UTH	66-75	L		8/19/05	PHX	91-57	W	8/13/09	PHX	95-83	W
8/17/98 UTH	75-64	W	7/26/02	UTH	61-74	L		5/31/06	PHX	76-82	L	8/15/09	SAN	89-106	L
7/12/99 UTH	80-66	W	5/28/03	PHX	51-50	W		7/28/06	SAN	96-98	L	6/18/10	PHX	105-108	L
7/27/99 PHX	86-73	W	6/5/03	SAN	55-70	L		8/12/06	SAN	95-93	W	8/3/10	SAN	103-92	W
8/13/99 UTH	64-67	L	7/5/03	SAN	70-81	L		5/19/07	PHX	81-72	W	8/6/10	PHX	103-87	W
8/20/99 PHX	62-70	L	8/22/03	PHX	89-62	W		5/31/07	SAN	97-85	W	8/22/10	SAN	82-83	L
6/6/00 UTH	61-76	L	6/26/04	PHX	72-80 (OT)	L		7/11/07	PHX	77-87	L				



SEATTLE STORM

STORM OFFICE ADDRESS Seattle Storm 3421 Thorndyke Ave. W.

Seattle, WA 98119

STORM TRAINING FACILITY Royal Brougham Pavilion, Seattle Pacific University 3414 Third Ave W

Seattle, WA 98119 Tel: 206-217-WNBA (9622)

Home Court: KeyArena (Storm Capacity: 9,686)

Team Colors: Storm Green, Storm Gold, Storm Red and Storm Bronze

Television: KONG 6/16, Universal Sports Network

Radio: KPTK AM 1090

Website: www.StormBasketball.com PA Announcer: Matt Pitman Play-By-Play Announcer: Dick Fain Game Analyst: Adia Barnes

Home Game Times: 12 p.m., 2 p.m., 6 p.m., 7 p.m.

Single-Game Ticket Prices: \$14, \$19, \$28, \$34, \$46, \$49, \$55

Storm Ticket Information: 206-217-WNBA (9622) or 1-877-WNBA-TIX (9622-849)

2011 vs. Storm: June 4 at Seattle

July 26 at Phoenix August 16 at Phoenix September 9 at Seattle

2010 Finish: 20-14, second in the Western Conference

2010 Playoffs: Lost to Los Angeles (1-2) in Western Conference Semifinals

DIRECTORY

ADMINISTRATION

Ownership	Force 10 Hoops LLC
Chairperson	Dawn Trudeau
Chief Executive Officer	Karen Bryant
Director of Finance and Human	ResourcesTricia McLean
Executive Assistant	Jeanne Lamon

STORM BASKETBALL OPERATIONS

OTHER

Director of Communications	Carrie Krueger
Media Relations Manager	Susan Reid

MERCURY VS. STORM 2010 (0-5)

DATE	SITE	SCORE	MERCURY HIGH SCORER	STORM HIGH SCORER
May 22	Phoenix	Mercury 89, Storm 95 (OT)	Bonner – 24	Jackson – 25
June 6	Seattle	Mercury 74, Storm 97	Bonner/Lilley – 12	Jackson – 16
July 14	Phoenix	Mercury 107, Storm 111 (30T)	Taurasi – 44	Jackson – 31
July 27	Seattle	Mercury 85, Storm 91	Taurasi – 27	Jackson – 33
August 20	Phoenix	Mercury 73, Storm 78	Braxton – 15	Cash - 13

ALL-TIME SERIES RESULTS

Mercury vs. Storm at Phoenix	10-11
Mercury vs. Storm at Seattle	5-14
Mercury vs. Storm Overall	15-25



2010 SEASON SERIES (0-5) PHOENIX MERCURY VS. SEATTLE

				FIE	LD G	DALS	3-1	POIN	T FG	FRE	E TH	ROWS	RE	BOUN	NDS									
PLAYER	G	GS	MIN	FG	FGA	PCT	FG	FGA	PCT	FT	FTA	PCT	OFF	DEF	TOT	AST	PF	DQ	STL	TO	BLK	PTS	AVG	н
Taurasi	4	4	146	31	78	.397	10	34	.294	23	28	.821	0	14	14	14	15	0	4	19	2	95	23.8	44
Bonner	5	1	150	26	53	.491	5	12	.417	19	25	.760	11	23	34	8	8	0	0	7	9	76	15.2	24
Dupree	5	5	145	24	41	.585	0	0	_	10	10	1.000	8	25	33	5	12	0	3	8	2	58	11.6	18
Braxton (TOT)	3	0	53	11	21	.524	0	0	-	8	10	.800	5	5	10	6	9	0	1	10	2	30	10.0	15
Braxton (PHO)	2	0	45	9	19	.474	0	0	_	5	6	.833	5	5	10	6	8	0	1	7	2	23	11.5	15
Lilley	3	0	44	8	15	.533	4	11	.364	8	9	.889	0	2	2	3	2	0	4	6	0	28	9.3	14
Johnson	5	5	123	18	44	.409	6	18	.333	2	2	1.000	1	13	14	11	13	0	3	14	3	44	8.8	15
Taylor	5	5	147	12	32	.375	7	16	.438	11	14	.786	5	14	19	24	11	0	2	9	1	42	8.4	16
B. Smith	2	0	34	7	7	1.000	0	0	_	1	1	1.000	0	6	6	1	3	0	1	1	3	15	7.5	10
T. Smith	5	5	133	9	31	.290	3	13	.231	4	4	1.000	6	20	26	1	22	2	5	5	5	25	5.0	9
Holmes	2	0	36	1	10	.100	0	2	.000	6	8	.750	6	2	8	3	1	0	1	2	0	8	4.0	6
Swanier	5	0	59	4	20	.200	1	4	.250	0	0	_	2	9	11	6	1	0	2	5	0	9	1.8	5
Ohlde	3	0	37	1	7	.143	0	0	-	3	6	.500	2	2	4	2	6	0	1	3	1	5	1.7	5
MERCURY	5	1100	150	357	.420	36	110	.327	92	113	.814	46	135	181	84	102	2	27	86	28	428	85.6	107	
STORM	5	1100	179	413	.433	32	98	.327	82	107	.766	79	145	224	115	107	0	55	65	19	472	94.4	111	

2010 SEASON SERIES (5-0) SEATTLE STORM VS. PHOENIX

				FIE	LD G	DALS			I FG	FKE	E IH	KOWS	KEI	BUUI	VD2									
PLAYER	G	GS	MIN	FG	FGA	PCT	FG	FGA	PCT	FT	FTA	PCT	OFF	DEF	TOT	AST	PF	DQ	STL	TO	BLK	PTS	AVG	н
Jackson	5	5	156	39	87	.448	7	20	.350	26	31	.839	23	25	48	7	14	0	5	2	5	111	22.2	33
Cash	5	5	166	25	68	.368	6	16	.375	15	20	.750	8	24	32	14	17	0	3	13	2	71	14.2	18
Wright	5	5	165	29	61	.475	4	10	.400	9	10	.900	7	17	24	21	16	0	9	11	2	71	14.2	20
Little	5	5	146	23	48	.479	1	3	.333	12	16	.750	12	15	27	10	13	0	12	8	7	59	11.8	16
Bird	5	5	169	23	58	.397	6	24	.250	6	6	1.000	3	26	29	39	12	0	11	8	0	58	11.6	16
Abrosimova	5	0	100	12	42	.286	5	16	.313	3	6	.500	6	15	21	15	9	0	11	9	0	32	6.4	9
Willingham	5	0	66	10	20	.500	0	2	.000	10	14	.714	13	8	21	2	13	0	1	3	0	30	6.0	8
Vesela	5	0	65	13	14	.929	1	1	1.000	1	2	.500	2	8	10	3	2	0	0	3	2	28	5.6	12
Bishop	3	0	22	2	6	.333	1	4	.250	0	2	.000	3	0	3	1	3	0	0	3	0	5	1.7	5
Lacey	3	0	12	1	2	.500	1	2	.500	0	0	-	0	0	0	1	1	0	3	1	0	3	1.0	3
Robinson	4	0	34	2	7	.286	0	0	_	0	0	_	2	7	9	2	7	0	0	0	1	4	1.0	4
STORM	5	1100	179	413	.433	32	98	.327	82	107	.766	79	145	224	115	107	0	55	65	19	472	94.4	111	
MERCURY	5	1100	150	357	.420	36	110	.327	92	113	.814	46	135	181	84	102	2	27	86	28	428	85.6	107	

SERIES FACTS

Mercury largest margin of victory 33 at Phoenix (82-49, 6/7/2000) Mercury highest point total 107 at Phoenix (107-111 (3OT), 7/14/2010) Mercury lowest point total 45 at Seattle (45-72, 6/3/2004) Mercury last win at home July 1, 2009 (93-81) Mercury last loss at home August 20, 2010 (73-78)Mercury last win on the road September 10, 2009 (92-84 (OT)) Mercury last loss on the road July 27, 2010 (85-91)Storm largest margin of victory 41 at Seattle (89-48, 7/19/2002) Storm highest point total 111 twice most recently at Phoenix (107-111 (3OT), 7/14/2010) 49 at Phoenix Storm lowest point total (49-82, 6/7/2000)

ALL-TIME SERIES HISTORY VS. SEATTLE STORM

DATE	SITE	SCORE	W/L	DATE	SITE	SCORE	W/L	DATE	SITE	SCORE	W/L
6/7/00	PHX	82-49	W	6/3/04	SEA	45-72	Ĺ	6/11/08	SEA	77-83	L
7/28/00	SEA	65-55	W	9/4/04	PHX	63-55	W	7/10/08	SEA	78-89	L
8/3/00	PHX	85-63	W	9/15/04	SEA	58-73	L	7/25/08	PHX	94-80	W
5/31/01	SEA	70-83	L	6/2/05	PHX	67-78	L	6/21/09	PHX	84-93	L
6/22/01	PHX	55-58	L	7/6/05	PHX	73-61	W	7/1/09	PHX	93-81	W
7/27/01	SEA	56-54	W	8/27/05	SEA	74-85	L	8/4/09	SEA	101-90 (OT)	W
6/14/02	PHX	82-90	L	5/25/06	PHX	81-94	L	9/10/09	SEA	92-84 (OT)	W
6/26/02	PHX	62-53	W	6/2/06	SEA	87-97	L	5/22/10	PHX	89-95 (OT)	L
7/19/02	SEA	48-89	L	6/21/06	SEA	87-80	W	6/6/10	SEA	79-97	L
6/7/03	SEA	57-66	L	7/25/06	PHX	85-91	L	7/14/10	PHX	107-111 (30T)	L
6/17/03	PHX	60-61	L	5/23/07	SEA	87-100	L	7/27/10	SEA	85-91	L
7/25/03	SEA	53-82	L	7/17/07	PHX	89-79	W	8/20/10	PHX	73-78	L
8/15/03	PHX	64-50	W	8/4/07	SEA	101-111	L				
5/28/04	PHX	84-76	W	5/22/08	PHX	83-87	L				



TULSA SHOCK

Williams Center Tower One One West Third Street Suite 1100 Tulsa, OK 74103

Tulsa, OK 74103 Tel: 918-949-9700

2011 vs. Shock: July 8 at Tulsa

July 10 at Phoenix August 30 at Tulsa September 8 at Phoenix

2010 Finish: 6-28, sixth in the Western Conference

2010 Playoffs: Did Not Qualify



DIRECTORY

President	Steve Swetoha
General Manager	Nolan Richardson
Head Coach	Nolan Richardson
Assistant Coach	
Assistant Coach/Director of Player Personnel	Teresa Edwards
Head Athletic Trainer	
Public/Community Relations Manager	Pardeep Toor
Head Athletic Trainer Public/Community Relations Manager	

MERCURY VS. SHOCK 2010 (4-0)

DATE	SITE	SCORE	MERCURY HIGH SCORER	SHOCK HIGH SCORER
May 25	Tulsa	Mercury 110, Shock 96	Taurasi – 35	Holt – 20
June 12	Phoenix	Mercury 116, Shock 84	Dupree/Tuarasi – 18	Crossley – 17
July 17	Phoenix	Mercury 97, Shock 88	Taylor – 29	Robinson – 15
July 22	Tulsa	Mercury 123, Shock 91	Taurasi – 26	Braxton – 18

ALL-TIME SERIES RESULTS

Mercury vs. Shock at Phoenix 11-4
Mercury vs. Shock at Detroit 7-6
Mercury vs. Shock Overall 18-10



2010 SEASON SERIES (4-0) PHOENIX MERCURY VS. DETROIT

FIELD GOALS 3-POINT FG FREE TH								ROWS	RE	BOUI	NDS													
PLAYER	G	GS	MIN	FG	FGA	PCT	FG	FGA	PCT	FT	FTA	PCT	OFF	DEF	TOT	AST	PF	DQ	STL	TO	BLK	PTS	AVG	н
Taurasi	4	4	112	31	57	.544	17	32	.531	16	17	.941	3	14	17	17	13	0	4	7	3	95	23.8	35
Taylor	4	4	104	25	43	.581	12	20	.600	20	21	.952	8	14	22	25	7	0	4	10	2	82	20.5	29
Dupree	4	4	108	36	46	.783	0	0	_	9	9	1.000	8	21	29	9	11	0	12	6	5	81	20.3	26
T. Smith	4	4	102	16	43	.372	6	17	.353	4	4	1.000	4	17	21	4	11	1	1	4	5	42	10.5	15
Bonner	4	0	84	10	30	.333	0	4	.000	13	15	.867	12	12	24	8	11	0	2	3	6	33	8.3	11
Swanier	4	0	63	10	22	.455	3	8	.375	6	12	.500	0	7	7	18	1	0	4	8	0	29	7.3	17
B. Smith	2	0	24	5	8	.625	0	0	_	4	4	1.000	4	2	6	1	3	0	0	1	0	14	7.0	8
Lilley	3	0	39	7	14	.500	4	10	.400	0	0	_	0	3	3	2	2	0	1	1	0	18	6.0	14
Johnson	4	4	92	9	24	.375	5	11	.455	0	0	_	1	7	8	19	9	0	5	11	0	23	5.8	11
Ohlde	4	0	50	9	16	.563	0	0	_	3	5	.600	0	14	14	5	6	0	2	6	3	21	5.3	11
Holmes	3	0	21	3	11	.273	0	4	.000	2	3	.667	0	4	4	2	8	0	1	1	0	8	2.7	6
MERCURY	4		800	161	314	.513	47	106	.443	77	90	.856	40	115	155	110	82	1	36	58	24	446	111.5	123
SHOCK	4		800	135	310	.435	26	74	.351	63	86	.733	48	93	141	86	82	0	30	66	20	359	89.8	96

2010 SEASON SERIES (0-4) DETROIT SHOCK VS. PHOENIX

						OALS			T FG			ROWS		BOUI										
PLAYER	G	GS	MIN	FG	FGA	PCT	FG	FGA	PCT	FT	FTA	PCT	OFF	DEF	TOT	AST	PF	DQ	STL	TO	BLK	PTS	AVG	н
Holt	4	0	85	18	33	.545	2	8	.250	16	17	.941	5	6	11	5	9	0	3	0	1	54	13.5	20
Braxton	4	2	56	23	37	.622	0	1	.000	5	8	.625	4	12	16	9	8	0	5	9	2	51	12.8	18
Crossley	4	3	85	16	38	.421	11	22	.500	2	3	.667	1	4	5	12	4	0	2	6	0	45	11.3	17
Pierson	1	0	10	4	6	.667	0	0	_	3	3	1.000	0	1	1	1	3	0	0	2	0	11	11.0	11
Latta	2	2	64	7	22	.318	4	10	.400	3	4	.750	0	2	2	10	4	0	1	5	0	21	10.5	11
Robinson	4	4	86	16	45	.356	2	11	.182	8	9	.889	5	3	8	5	10	0	6	7	1	42	10.5	15
J. Lacy	3	1	65	11	24	.458	1	6	.167	6	8	.750	2	9	11	3	12	0	0	7	3	29	9.7	11
Black	4	4	106	16	34	.471	0	0	_	4	14	.286	11	22	33	4	8	0	3	8	9	36	9.0	12
Brown	3	0	55	7	15	.467	5	8	.625	3	4	.750	1	7	8	12	5	0	1	2	0	22	7.3	10
Jackson (TOT)	2	2	53	4	18	.222	0	0	_	6	6	1.000	8	7	15	4	3	0	3	3	1	14	7.0	8
Jackson (TUL)	2	2	53	4	18	.222	0	0	_	6	6	1.000	8	7	15	4	3	0	3	3	1	14	7.0	8
N. Lacy	2	0	45	5	12	.417	0	0	_	1	2	.500	2	8	10	8	7	0	2	5	0	11	5.5	9
Hornbuckle	2	2	41	3	8	.375	1	4	.250	2	2	1.000	3	7	10	9	4	0	0	4	2	9	4.5	5
Thompson	1	0	8	0	2	.000	0	0	_	3	4	.750	0	2	2	1	0	0	1	0	0	3	3.0	3
Jones	4	0	33	4	10	.400	0	2	.000	1	2	.500	6	3	9	2	4	0	3	4	1	9	2.3	4
Zellous	1	0	10	1	6	.167	0	2	.000	0	0	-	0	0	0	1	1	0	0	0	0	2	2.0	2
McCants (TOT)	3	1	36	2	11	.182	1	7	.143	0	0	-	1	2	3	5	5	0	1	2	0	5	1.7	5
SHOCK	4		800	135	310	.435	26	74	.351	63	86	.733	48	93	141	86	82	0	30	66	20	359	89.8	96
MERCURY	4		800	161	314	.513	47	106	.443	77	90	.856	40	115	155	110	82	1	36	58	24	446	111.5	123

SERIES FACTS

Mercury largest margin of victory	32 at Tulsa	(123-91, 7/22/2010)
Mercury highest point total	123 at Tulsa	(123-91, 7/22/2010)
Mercury lowest point total	58 at Phoenix	(58-51, 8/16/2005)
Mercury last win at home	July 17, 2010	(97-88)
Mercury last loss at home	June 14, 2008	(79-89)
Mercury last win on the road	July 22, 2010	(123-91)
Mercury last loss on the road	September 1, 2009	(99-101)
Shock largest margin of victory	29 at Detroit	(82-111, 7/8/2007)
Shock highest point total	111 at Detroit	(111-82, 7/8/2007)
Shock lowest point total	51 at Phoenix	(58-51, 8/16/2005)

ALL-TIME SERIES HISTORY VS. DETROIT/TULSA SHOCK

DATE	SITE	SCORE	W/L	DATE	SITE	SCORE	W/L	DATE	SITE	SCORE	W/L
7/8/98	DET	78-76	W	6/28/03	DET	68-65	W	6/14/08	PHX	79-89	L
7/15/98	B PHX	73-60	W	8/13/03	PHX	76-78	L	9/9/08	DET	78-89	L
8/14/98	B PHX	84-59	W	9/1/04	DET	63-58	W	7/18/09	PHX	97-90 (OT)	W
6/26/99	9 DET	66-60	W	9/11/04	PHX	72-80	L	8/1/09	DET	99-101	L
8/11/99) PHX	68-57	W	7/31/05	DET	63-66	L	5/25/10	TUL	110-96	W
7/6/00	PHX	81-69	W	8/16/05	PHX	58-51	W	6/12/10	PHX	116-84	W
6/29/01	I DET	71-75	L	6/9/06	PHX	93-79	W	7/17/10	PHX	97-88	W
7/26/01	i PHX	63-62	W	7/6/06	DET	91-76	W	7/22/10	TUL	123-91	W
6/13/02	2 PHX	70-67	W	6/22/07	PHX	84-87	L				
8/4/02	DET	75-91	L	7/8/07	DET	82-111	L				



WASHINGTON MYSTICS

601 F Street NW Washington, DC 20004 Tel: 202-628-3200 Fax: 202-661-5111

Ticket Information: 1-877-DC-HOOP1 Arena: Verizon Center (10,152) Colors: Red, Navy, Silver and White

TV: www.washingtonmystics.com & Comcast SportsNet



2011 vs. Mystics: July 15 at Phoenix

August 28 at Washington

2010 Finish: 22-12, second in the Eastern Conference

2010 Playoffs: Lost to Washington (0-2) in Eastern Conference Semifinals

DIRECTORY

Owner	Monumental Sports and Entertainment
Head Coach and General Manager	
Assistant Coaches	
Athletic Trainer	Navin Hettiarachchi
Director of Corporate and Mystics Communication	Ketsia Colimon

MERCURY VS. MYSTICS 2010 (0-2)

DATE	SITE	SCORE	MERCURY HIGH SCORER	MYSTICS HIGH SCORER
June 27	Washington	Mercury 85, Mystics 95	Taurasi – 18	Langhorne – 31
July 1	Phoenix	Mercury 104. Mystics 107	Dupree/Taylor – 23	K. Smith – 25

ALL-TIME SERIES RESULTS

Mercury vs. Mystics at Phoenix 7-5
Mercury vs. Mystics at Washington 7-5
Mercury vs. Mystics Overall 14-10

OPPONENTS



2010 SEASON SERIES (0-2) PHOENIX MERCURY VS. WASHINGTON

				FIE	LD G	OALS			IT FG			ROWS		BOUL										
PLAYER	G	GS	MIN	FG	FGA	PCT	FG	FG/	PCT	FT	FTA	PCT	OFF	DEF	TOT	AST	PF	DQ	STL	TO	BLK	PTS	AVG	н
Dupree	2	2	69	16	27	.593	0	0	_	5	6	.833	5	13	18	2	7	0	2	3	1	37	18.5	23
Taylor	2	2	57	8	17	.471	2	4	.500	12	14	.857	1	6	7	11	11	1	4	5	0	30	15.0	23
Taurasi	2	2	49	10	25	.400	4	10	.400	5	5	1.000	0	4	4	6	6	0	1	3	0	29	14.5	18
Bonner	2	0	47	10	20	.500	0	3	.000	5	5	1.000	3	5	8	3	2	0	2	5	0	25	12.5	16
T. Smith	2	2	55	9	17	.529	3	5	.600	1	2	.500	1	10	11	1	7	1	3	3	1	22	11.0	17
Johnson	2	2	55	8	17	.471	2	5	.400	3	5	.600	2	2	4	13	6	0	1	4	0	21	10.5	15
Swanier	2	0	22	4	6	.667	3	3	1.000	0	0	-	0	1	1	6	3	0	0	3	1	11	5.5	9
Ohlde	2	0	25	3	5	.600	0	0	_	4	5	.800	1	0	1	0	0	0	0	1	1	10	5.0	6
Holmes	1	0	3	1	1	1.000	0	0	_	0	0	-	0	0	0	0	0	0	0	1	0	2	2.0	2
B. Smith	1	0	7	1	1	1.000	0	0	_	0	0	-	0	3	3	0	1	0	0	0	0	2	2.0	2
Braxton (TOT)	1	0	6	0	3	.000	0	0	_	0	0	-	1	0	1	1	2	0	1	2	0	0	0.0	0
Lilley	1	0	12	0	1	.000	0	1	.000	0	0	-	0	0	0	2	0	0	1	1	0	0	0.0	0
MERCURY	2		400	70	137	.511	14	31	.452	35	42	.833	13	44	57	44	43	2	14	29	4	189	94.5	104
MYSTICS	2		400	72	137	.526	15	35	.429	43	54	.796	18	51	69	39	37	0	15	24	5	202	101.0	107

2010 SEASON SERIES (2-0) WASHINGTON MYSTICS VS. PHOENIX FIFLD GOALS 3-POINT FG FRFF THROWS REPOLINDS

				FIE	ւս ս	UALS	3-1	'UIN	II FG	FKE	6 11	KUWS	KE	SUUI	כעוי									
PLAYER	G	GS	MIN	FG	FGA	PCT	FG	FGA	PCT	FT	FTA	PCT	OFF	DEF	TOT	AST	PF	DQ	STL	TO	BLK	PTS	AVG	н
Langhorne	2	2	73	20	28	.714	0	0	_	12	14	.857	7	12	19	5	3	0	3	4	0	52	26.0	31
Harding	2	2	71	13	21	.619	0	2	.000	11	14	.786	2	4	6	8	6	0	6	3	0	37	18.5	24
K. Smith	2	2	65	9	18	.500	6	13	.462	8	8	1.000	1	4	5	10	3	0	1	2	0	32	16.0	25
Currie	2	2	48	9	20	.450	5	9	.556	5	5	1.000	3	5	8	4	9	0	2	6	1	28	14.0	18
Sanford	2	2	35	8	17	.471	0	0	_	5	9	.556	3	6	9	2	4	0	1	2	0	21	10.5	12
Coleman	2	0	34	6	10	.600	4	7	.571	1	2	.500	0	5	5	4	5	0	0	0	2	17	8.5	12
Melvin	2	0	39	6	15	.400	0	0	_	0	0	_	2	9	11	1	6	0	1	3	1	12	6.0	6
Ajavon	2	0	27	1	6	.167	0	2	.000	1	2	.500	0	4	4	4	1	0	1	2	1	3	1.5	3
Houts	2	0	8	0	2	.000	0	2	.000	0	0	_	0	2	2	1	0	0	0	0	0	0	0.0	0
MYSTICS	2		400	72	137	.526	15	35	.429	43	54	.796	18	51	69	39	37	0	15	24	5	202	101.0	107
MERCURY	2		400	70	137	.511	14	31	.452	35	42	.833	13	44	57	44	43	2	14	29	4	189	94.5	104

SERIES FACTS

Mercury largest margin of victory 29 at Phoenix Mercury highest point total 104 at Phoenix Mercury lowest point total 54 at Washington Mercury last win at home
Mercury last win on the road
Mercury last loss on the road
Mystics largest margin of victory

34 at Washington

June 3, 2008
Jule 25, 2009
June 25, 2009
June 27, 2010

All Washington Mystics highest point total 107 at Phoenix Mystics lowest point total 52 at Phoenix (52-66, 7/7/2001)

(88-59, 8/4/1998) (104-107, 7/1/2010) (54-68, 7/9/2002) (98-93) (104-107) (93-87) (85-95) (56-77, 6/21/2005) (104-107, 7/1/2010)

ALL-TIME SERIES HISTORY VS. WASHINGTON MYSTICS

SITE	SCORE	W/L	DATE	SITE	SCORE	W/L	DATE	SITE	SCORE	W/L
PHX	69-54	W	7/9/02	WSH	54-68	L	6/13/07	WAS	69-86	L
WSH	86-69	W	8/3/03	WSH	70-69 (20T)	W	6/20/07	PHX	101-106	L
PHX	88-59	W	8/1/04	WSH	62-82	L	6/3/08	PHX	98-93	W
WSH	79-76	W	9/17/04	PHX	67-74	L	6/24/08	WAS	98-90	W
PHX	72-59	W	6/21/05	WAS	56-77	L	6/25/09	WAS	93-87	W
WSH	66-57	W	7/15/05	PHX	77-66	W	8/21/09	PHX	81-91	L
PHX	66-52	W	7/2/06	PHX	78-81	L	6/27/10	WAS	85-95	L
PHX	71-65	W	7/19/06	WAS	96-83	W	7/1/10	PHX	104-107	L
	PHX WSH PHX WSH PHX WSH PHX	PHX 69-54 WSH 86-69 PHX 88-59 WSH 79-76 PHX 72-59 WSH 66-57 PHX 66-52	PHX 69-54 W WSH 86-69 W PHX 88-59 W WSH 79-76 W PHX 72-59 W WSH 66-57 W PHX 66-52 W	PHX 69-54 W 7/9/02 WSH 86-69 W 8/3/03 PHX 88-59 W 8/1/04 WSH 79-76 W 9/17/04 PHX 72-59 W 6/21/05 WSH 66-57 W 7/15/05 PHX 66-52 W 7/2/06	PHX 69-54 W 7/9/02 WSH WSH 86-69 W 8/3/03 WSH PHX 88-59 W 8/1/04 WSH WSH 79-76 W 9/17/04 PHX PHX 72-59 W 6/21/05 WAS WSH 66-57 W 7/15/05 PHX PHX 66-52 W 7/2/06 PHX	PHX 69-54 W 7/9/02 WSH 54-68 WSH 86-69 W 8/3/03 WSH 70-69 (20T) PHX 88-59 W 8/1/04 WSH 62-82 WSH 79-76 W 9/17/04 PHX 67-74 PHX 72-59 W 6/21/05 WAS 56-77 WSH 66-57 W 7/15/05 PHX 77-66 PHX 66-52 W 7/2/06 PHX 78-81	PHX 69-54 W 7/9/02 WSH 54-68 L WSH 86-69 W 8/3/03 WSH 70-69 (20T) W PHX 88-59 W 8/1/04 WSH 62-82 L WSH 79-76 W 9/17/04 PHX 67-74 L PHX 72-59 W 6/21/05 WAS 56-77 L WSH 66-57 W 7/15/05 PHX 77-66 W PHX 66-52 W 7/2/06 PHX 78-81 L	PHX 69-54 W 7/9/02 WSH 54-68 L 6/13/07 WSH 86-69 W 8/3/03 WSH 70-69 (20T) W 6/20/07 PHX 88-59 W 8/1/04 WSH 62-82 L 6/3/08 WSH 79-76 W 9/17/04 PHX 67-74 L 6/24/08 PHX 72-59 W 6/21/05 WAS 56-77 L 6/25/09 WSH 66-57 W 7/15/05 PHX 77-66 W 8/21/09 PHX 66-52 W 7/2/06 PHX 78-81 L 6/27/10	PHX 69-54 W 7/9/02 WSH 54-68 L 6/3/07 WAS WSH 86-69 W 8/3/03 WSH 70-69 (20T) W 6/20/07 PHX PHX 88-59 W 8/1/04 WSH 62-82 L 6/3/08 PHX WSH 79-76 W 9/17/04 PHX 67-74 L 6/24/08 WAS PHX 72-59 W 6/21/05 WAS 56-77 L 6/25/09 WAS WSH 66-57 W 7/15/05 PHX 77-66 W 8/21/09 PHX PHX 66-52 W 7/2/06 PHX 78-81 L 6/27/10 WAS	PHX 69-54 W 7/9/02 WSH 54-68 L 6/13/07 WAS 69-86 WSH 86-69 W 8/3/03 WSH 70-69 (20T) W 6/20/07 PHX 101-106 PHX 88-59 W 8/1/04 WSH 62-82 L 6/3/08 PHX 98-93 WSH 79-76 W 9/17/04 PHX 67-74 L 6/24/08 WAS 98-90 PHX 72-59 W 6/21/05 WAS 56-77 L 6/25/09 WAS 93-87 WSH 66-57 W 7/15/05 PHX 77-66 W 8/21/09 PHX 81-91 PHX 66-52 W 7/2/06 PHX 78-81 L 6/27/10 WAS 85-95



2011 MEDIA GUIDE COMMUNITY RELATIONS







WNBA Cares League & Marketing Programs Overview

Through WNBA Cares, our teams, players and partners are deeply committed to creating programs that improve the quality of life for all people, with a special emphasis on education, youth and family development and health and wellness.



NBA/WNBA FIT

The NBA/WNBA FIT platform is the league's comprehensive health and wellness program that encourages physical activity and healthy living for children and families through grassroots programs and events, and products related to health, fitness, nutrition and self-esteem. In cooperation with well-established health and wellness organizations, NBA/WNBA FIT informs, educates and engages children and families in healthy living practices.



WNBA GREEN

The WNBA is committed to a long-term environmental plan through the implementation of sustainable business practices and procedures that decrease the league's carbon footprint and contribute to a clean, healthy environment. The WNBA Greening Initiative is an innovative program designed to reduce the environmental impact of the league's operations and events.



BREAST HEALTH AWARENESS

The WNBA Breast Health Awareness program has focused on generating awareness and educating women about breast cancer in addition to raising funds for the initiative.



WNBA READ TO ACHIEVE

The Read to Achieve campaign is a program that values reading and on-line literacy and encourages families and adults to read regularly with young children. The program includes special reading time-outs, the donation of books and literacy materials to schools and community based organizations.

COMMUNITY RELATIONS





DRIBBLE TO STOP DIABETES

Launched in January 2011, the 'Dribble to Stop Diabetes' campaign raises awareness of the American Diabetes Association's "Stop Diabetes" movement and addresses an important piece of diabetes care and prevention – physical fitness. The program will be aimed at using the simple and fun activity of dribbling a basketball as a way to promote healthy, active lifestyles and diabetes awareness, prevention and management during in-arena team nights.



VACCINES FOR TEENS

Launched in February 2009, Vaccines for Teens is a national multimedia campaign designed to educate teens and their parents about the importance of vaccination against meningitis, flu and pertussis. Press events are hosted by WNBA teams and joined by the Society of Adolescent Health and Medicine, sanofi pasteur and the NBA league office (including NBA Legend Bob Lanier). WNBA Legend Lisa Leslie is a campaign spokesperson.



JAMBA JUICE

In partnership with Jamba Juice, WNBA FIT will highlight both companies' commitment to promoting fitness/healthy nutrition through joint promotional activities with WNBA teams.



COKE LIVE POSITIVELY CLINICS

In partnership with Coke, WNBA Cares will host five (5) WNBA FIT Live Positively Clinics in priority markets. These fitness clinics will be led by Players or Legends, for more than 75 youth.



COMMUNITY RELATIONS

Phoenix Mercury Community Relations

Community outreach has been a cornerstone for the Phoenix Mercury since the franchise was started in 1997. The club works to create opportunities and serve as ambassadors for all girls and women in sports.

Throughout the season, the Phoenix Mercury partners with many Valley non-profits such as Habitat for Humanity Valley of the Sun, Florence Crittenton, Valley of the Sun United Way, Salvation Army, Susan G. Komen for the Cure Phoenix, Boys and Girls Clubs, Arizona Humane Society and numerous local schools.



In 2010, more than 4,000 girls and their families attended Mercury games as part of the Score for Kids program. Score for Kids is an avenue for women and men to support the Mercury by sending families to Phoenix Mercury games. The goal of the program is to build confidence and self-esteem in the girls who attend, exposing them to Mercury players and giving them positive role models to emulate.

2010 also marked the Mercury's third year of the Adopt-a-Team program. The Adopt-a-Team is a mentorship program in which a Title I high school girls' basketball team is selected to take part in year-round basketball and life skills lessons as well as attend Phoenix Mercury games. The program seeks to increase confidence, prepare students for life after high school graduation and encourage healthy living. The team also receives new equipment, uniforms and more. In 2011, the Mercury will adopt its fourth high school.

The Mercury also surpassed the team's annual giving mark for breast health awareness when the team hosted its first live auction following the Mercury's Rock the Pink game on August 8, 2010. The Mercury's starting five, plus **Kara Braxton** donated their uniforms for the auction and all the uniforms sold for more than \$2,000 each. Two-time WNBA Champion **Diana Taurasi** auctioned her game-worn uniform for \$12,500. The total raised from the event was more than \$37,000.

COMMUNITY RELATIONS



US Airways Center

From its planning inception in 1988 and eventual opening in June of 1992, US Airways Center (formerly America West Arena, as of January 6, 2006) was the benchmark for other cities and other sports facilities. Its design boasted innovations that had not been seen in arenas of its day including multi-story suite levels, attached premium parking facilities and integrated team practice facility. Both public and private critics saw US Airways Center as a catalytic project capable of stimulating urban growth.

In its first full year of operation, the arena received every award a new venue of its kind was afforded, including Best New Concert Venue by Performance Magazine and Best NBA Facility by acclaim of those who know best, the players themselves.

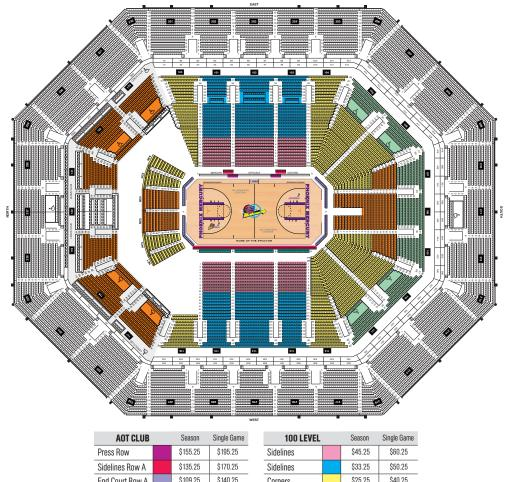
Through the course of the 90's, new facilities around the country followed the example of US Airways Center and new projects sprung up in nearly all the major western state metropolitan areas: Denver, Portland, Seattle, Salt Lake City and in 1999, Los Angeles and Dallas with dramatic new STAPLES Center and American Airlines Center. Technology changed, entertainment options proliferated and the city's emerging new downtown continued to evolve in positive ways.

The US Airways Center has completed a major \$70 million expansion and improvement project. Gone is the block exterior, replaced with soaring glass walls. The outdoor ticket office is now enclosed inside the 14,000 square foot Casino Arizona Pavilion, serving as a grand entrance highlighted by a 12 x 20 foot video wall. On the east side, the Bud Light Paseo is a flexible outdoor entertainment venue covered by a football field-length canopy featuring state-of-the-art sound and video projection systems, as well as the stylish Bud Light bar area and facilities that double as television studio facilities for Suns telecasts and a performance stage for music events. Other improvements include new technology installed in the bowl including a 900-foot LED ribbon, a center-hung scoreboard with HDTV screens, a new sound system, a new Courtside Club, Lexus Club and Verve Energy Lounge nightclub, and the Suns' Jungle, a 7,000 square foot family friendly active home to the Phoenix Suns Gorilla. As street level the US Airways Center now features a Starbucks, an expanded Team Shop and the Toyota Club.





2011 Mercury Seating Chart



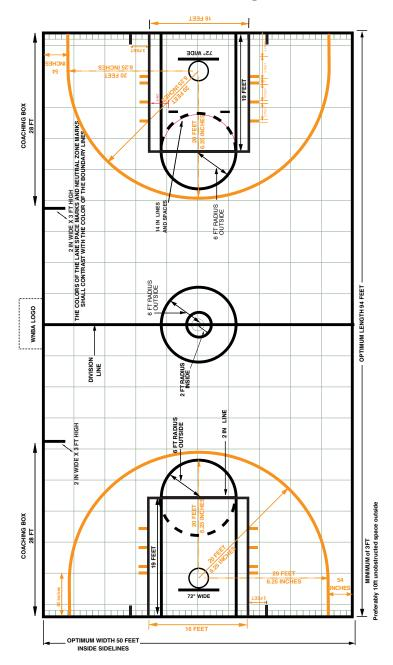
AOT CLUB	Season	Single Game				
Press Row	\$155.25	\$195.25				
Sidelines Row A	\$135.25	\$170.25				
End Court Row A	\$109.25	\$140.25				
Sidelines Row B	\$88.25	\$120.25				

& Wheelchair Accessible *Price does not include a \$4.75 facility fee

100 LEVEL	Season	Single Game				
Sidelines		\$45.25	\$60.25			
Sidelines		\$33.25	\$50.25			
Corners		\$25.25	\$40.25			
Ends		\$17.25	\$24.25			
Corners/Ends		\$10.00	\$10.00			



Official Court Diagram





THURS

THURS

SAT

FRI

SUN

@ SAN ANTONIO

LOS ANGELES

@ SEATTLE

MINNESOTA

TULSA

9

5:00PM

7:00PM

7:00PM

7:00PM

3:00PM FSAZ PLUS

PHOENIXMERCURY.COM · 602.252.WNBA