2011 INDIANA FEVER MEDIA GUIDE SIX CONSECUTIVE WNBA PLAYOFF APPEARANCES









There is a MedCheck IN YOUR NEIGHBORHOOD.

Open every day, evenings and weekends, affordable medical care for minor illness or injury for adults and children at a lower cost than that of an emergency room visit. Introducing our *new* Web*Ahead* online appointment scheduling using a smartphone or any internet connected computer. This new, free online scheduling service speeds up registration so you can avoid wait times for your urgent care visit.

Choose from one of six locations to get in and out quicker.

Try it at MedCheckWebAhead.com.



Your world. Our watch.

TABLE OF CONTENTS

INTRODUCTION	
2011 Indiana Fever Schedule	
Quick Facts	
Media Information	
Conseco Fieldhouse	
Welcome to Indianapolis	
2011 Indiana Fever Roster	10
FEVER FRONT OFFICE	11-30
PS&E Staff Directory	
PS&E Owner/Chairman & CEO Herbert Simon	
Fever COO/General Manager Kelly Krauskopf	
PS&E Executive Staff	
Fever Staff	
Game Entertainment – Freddy Fever & Inferno	
Fever Broadcasters	
Fever In The Community	24-27
Pacers Foundation, Inc.	21 27
WNBA In The Community	29
MEET THE FEVER	31-70
Head Coach Lin Dunn	
Fever Coaching Staff	
Shannon Bobbitt	
Tamika Catchings	
Jessica Davenport	
Katie Douglas	44-47
Shyra Ely	48-49
Briann January	
Jessica Moore	52-53
Jené Morris	
Abi Olajuwon	
Erin Phillips	
Jeanette Pohlen	
Tangela Smith	61-63
Tammy Sutton-Brown	64-66
Shavonte Zellous	67-68
VEAD IN DEVIEW	, o 70
YEAR IN REVIEW	
Record Breakdown	
2010 Day-by-Day Results	/1
REGULAR SEASON RECORDS7	3-102
Annual Won-Loss Records	74
All-Time Coaches	
Attendance Figures	
Annual Statistical Leaders	76
All-Time Series with WNBA Teams	77
Fever Team Records	78-83
Fever Individual Records	
Miscellaneous Individual Records	
Fever Rookie Records	93-94
Fever Top Scoring Performances & Double-Doubles	
Opponent Team Records9	8-100
Opponent Individual Records	101
Opponent Top Scoring Performances & Double-Doubles	102

PLATOFF HISTORY AND RECORDS103-110	
All-Time Playoff Summary, Coaching & Attendance Records 104	
All-Time Playoff Results	
Fever Team Playoff Records106-110	
Fever Individual Playoff Records110-114	
Fever & Opponent Top Scorers & Double-Doubles 115	
Opponent Single-Game Playoff Records 116-118	
FRANCHISE HISTORY119-152	
Great Dates In Franchise History	
Draft History	
Annual Statistics & Results (2000-09)	
All-Time Roster	
Honor Roll	
THE WNBA 153-184	
Atlanta Dream	
Chicago Sky	
Connecticut Sun	
Los Angeles Sparks160-161	
Minnesota Lynx	
New York Liberty	
Phoenix Mercury166-167	
San Antonio Silver Stars	
Seattle Storm	
Tulsa Shock	
Washington Mystics	
History of the WNBA	
2010 WNBA Recap	
WNBA Court Diagram	

PLAYOFF HISTORY AND RECORDS

All WNBA and team insignia depicted in this publication are the property of WNBA Enterprises, LLC., and the respective teams and may not be reproduced for commercial purposes without the prior written consent of WNBA Enterprises, LLC. The information contained in this publication was compiled by the Indiana Fever and is provided as a courtesy to our fans and the press and may be used only



103-118

for personal or editorial purposes. Any commercial use of this information is prohibited without the prior written consent of the Indiana Fever.

WRITTEN BY:

David Benner, Tim Edwards, Kevin Messenger and ICVA

EDITED BY:

Tim Edwards, Cole McKeel, Kevin Messenger, Lauren Nelson and Shelby Pritchett.

PHOTOS:

Frank McGrath and Jessica Hoffman, Pacers Sports & Entertainment; Ron Hoskins, NBAE/Getty Images; Indianapolis Convention & Visitors Association We're 15 for 35 from the desk, 10 for 40 from the copier and 3 for 12 from the water cooler.

We'll stick to reporting.



www.nuvo.net



QUICK FACTS

	2011 PRESEASON SCHEDULE				
MAY			Opponent	Time	TV
Tue		at	Minnesota	1:00 p.m.	
	(at	Gangelh	off Arena, Conc	ordia University)	
Tue	e. 31		Minnesota	7:00 p.m.	
				•	
	201	1 REGI	JLAR SEASO	N SCHEDULE	
JUNE			Opponent	Time	TV
Sat	. 4		Chicago	7:00 p.m.	FSI
Fri.	10		New York	7:00 p.m.	
Sat		at	New York	7:00 p.m.	
Tue			Tulsa	7:00 p.m.	ESPN2
Fri.		at	Seattle	10:00 p.m.	LOI IVE
Sui		at	Phoenix	6:00 p.m.	
Tue		at	Washington	7:00 p.m.	
Sat		at	Connecticut	7:00 p.m.	
Sui		at	Minnesota	7:00 p.m.	FSI
Tue		aı	Phoenix	7:00 p.m.	1 31
Tut	5. 20		FILLELIIX	7.00 p.111.	
JULY					
Tue	e. 5		Seattle	7,00 n m	FSI
Sat				7:00 p.m.	FSI
Sai We			Washington	7:00 p.m.	
			Connecticut	1:00 p.m.	
Fri.			Minnesota	7:00 p.m.	
Sui		at	Connecticut	5:00 p.m.	
Tue		at	Atlanta	12:00 p.m.	F01
Thu			Chicago	7:00 p.m.	FSI
Thu		at	Connecticut	7:30 p.m.	
Fri.		at	Washington	7:00 p.m.	
Sui	n. 31		Los Angeles	6:00 p.m.	

AUGU					
Fri.	-	at	Tulsa	8:00 p.m.	
Su		at	Chicago	6:00 p.m.	
Tue			San Antonio	7:00 p.m.	
Sat			New York	7:00 p.m.	
Tue		at	San Antonio	8:00 p.m.	
Thu		at	Los Angeles	10:30 p.m.	
Sui			Washington	6:00 p.m.	FSI
Sat	. 27		Atlanta	7:00 p.m.	FSI
Tue	e. 30	at	Atlanta	7:30 p.m.	
SEPTE	MBER				
Fri.	2	at	Connecticut	7:30 p.m.	
Sui	า. 4	at	Chicago	6:00 p.m.	
We	d. 7		Washington	7:00 p.m.	
Fri.	9	at	New York	7:00 p.m.	
Sui	n. 11		Atlanta	5:00 p.m.	FSI
	_	_			

2011 PRESEASON SCHEDULE

All times are ET

Times are subject to change

All games broadcast live on 1070 The Fan

A webcast of <u>all</u> games is available via WNBA *LiveAccess* on FeverBasketball.com and WNBA.com. Check websites to confirm live viewing schedule.

For season or group ticket information, call (317) 917-2500.

ADDRESS

INDIANA FEVER 125 S. Pennsylvania Street Indianapolis, Ind. 46204 Tel: (317) 917-2500

Fax: (317) 917-2799

MISCELLANEOUS

Season Ticket Information: (317) 917-2500 Single-Game Ticket Information: (877) WNBA-TIX

Website: FeverBasketball.com
Conference: Fastern

Arena: Conseco Fieldhouse (9,643 WNBA | 18,165 NBA)

Radio: 1070 The Fan (WFNI-AM)

TV: FOX Sports Indiana

Team Colors: Blue (PMS 282), Red (PMS 186), Gold (PMS 123)









MEDIA INFORMATION

IMPORTANT PHONE NUMBERS

Kevin Messenger	(317) 917-2844 (w); (317) 536-5214 (h); (317) 370-3437 (c); kmessenger@pacers.com
Tim Edwards	(317) 917-2853 (w); tedwards@pacers.com
Pacers Sports & Entertainment	
	(317) 917-2799
Press Room	(317) 917-2966
Press Room FAX machine	(317) 917-2969 2970

CREDENTIALS MUST BE VISIBLE AT ALL TIMES.

All media with access to restricted areas will be required to produce a photo ID, and all bags and equipment will be subject to inspection.

CREDENTIALS

Seating at Conseco Fieldhouse's press tables is restricted to accredited working media representatives. Non-working media will be seated in reserved seat areas when seats are available.

Single-game credentials must be requested no later than noon the day before the game (Friday noon for Sunday games).

You may request credentials by faxing, on your company's letterhead, to the Fever's Media Relations Department at (317) 917-2799, or by writing, on your company's letterhead, to the Fever's Media Relations Department, 125 S. Pennsylvania Street, Indianapolis, IN 46204.

Credentials are good for admittance to Conseco Fieldhouse, the Bill York Media Room and home and visiting locker rooms.

Pre-arranged credentials may be picked up before the game at the media entrance.

MEDIA MEMBERS HOLDING FEVER SEASON CREDENTIALS MUST NOTIFY THE FEVER'S MEDIA RELATIONS DEPARTMENT IF PLANNING TO COVER A GAME IN ORDER TO RESERVE SEATING.

AUTOGRAPHS

SEEKING AUTOGRAPHS OR SOUVENIR ITEMS FROM PLAYERS OR COACHES IS STRICTLY PROHIBITED AND SUBJECT TO FORFEITURE OF CREDENTIAL.

MEDIA ENTRANCE

The media entrance is located at the southeast corner of Conseco Fieldhouse, off of Delaware Street. Only media members who hold Indiana Fever or WNBA media credentials will be admitted through this entrance.

BILL YORK MEDIA ROOM

Located on the Event Level of Conseco Fieldhouse in the southeast corner. It is accessible by elevator or stairs near the Media Entrance.

The Fever must limit media room usage to members of the media only when valid Fever or WNBA media credentials are presented. It is impossible to accommodate family members, friends, guests or others.

The professional intent of the room is to provide a meeting and working place for the media and game personnel. Any abuse of the media room and/or media privileges will cause forfeiture of your credential.

SERVICES

Complete statistics, along with pregame notes, lineups, information regarding injuries and other pertinent facts will be furnished by the Fever's Media Relations Department.

Play-by-play and halftime boxscores will be delivered directly to the press table. Complete final boxscores, play-by-plays and postgame quotes and notes will be available following the game in the media room.

 $\ensuremath{\mathsf{FAX}}$ - The Indiana Fever will provide one fax machine for use in the media room.

Wireless Internet access is available in the media room and the seating bowl. Please contact a member of the Fever media staff for password access.

PRESS ROW

Your cooperation is asked in maintaining a working atmosphere at press row. Smoking is prohibited in Conseco Fieldhouse.

LOCKER ROOMS

Both the Fever and visitors' locker rooms will be open to the media for 30 minutes, beginning 90 minutes before tipoff. For example, the locker rooms will be open from 5:30 p.m. to 6:00 p.m. for a 7:00 p.m. tip.

Both locker rooms will be open for 30 minutes following the game. Players will remain in uniform for the media availability period.

Cell phone use by media is prohibited inside team dressing

MEDIA GUIDELINES

PHOTOGRAPHY GUIDELINES

Only those photographers on assignment will be allowed space on the floor and their photo credentials must be worn prominently at all times

Space permitting, other photographers will be allowed on the floor.

Credentials are good for admittance to Conseco Fieldhouse, Bill York Media Room and the designated photographer areas on The Fieldhouse floor. Only television photographers doing postgame interviews will have access to locker room areas.

Photographers are allowed only within the designated photographers' area at each end of the court. As necessary, spaces will be assigned by the Fever's Media Relations Department.

All photographers and camera operators must stay at least four feet behind the baseline at all times. In the event it is not physically possible to achieve this in certain arenas, an appropriate standard will be determined by the Fever's Media Relations Department and the WNBA.

Photographers must remain stationary and seated at all times, except during guarter breaks and halftime.

Photographers are not permitted on the court at any time during the game.

No food or drink is allowed on the playing floor.

Photographers cannot photograph from public walkways or vomitories

If space is available, photographers may request to photograph from the media seating in the stands.

When placing tape on the playing floor, authorization must be received by a member of the Pacers Sports & Entertainment Media Relations Department or Facilities Division.

PHOTOGRAPHER'S EQUIPMENT

Photographers located on the baseline or sideline will be permitted only one standard size "Domke" bag, which must be placed behind the photographer during the game. Equipment not needed during the game must be stored off the court. One additional camera can be stored either beside or directly behind the photographer.

Each photographer will be permitted one monopod - NO TRIPODS - at courtside. No stand-alone remotes or seats other than "lawn-type" photographer seats will be permitted.

All film should be unpacked before the game and all trash should be properly disposed of by the photographer.

RUBBER LENS SHADES

In order to reduce the risk of injury to players, rubber lens shades are required for all still photographers, broadcasters, news and entertainment video and film crews who are authorized to shoot WNBA game action.

Any additional light sources or sun guns must either be removed or covered with bubble wrap.

Rubber lens covers are available by contacting:

Robert's Distributors, Inc. 255 S. Meridian Street Indianapolis, IN 46225 (317) 636-5524 / (800) 726-5544 FAX: (317) 636-5793 The only exception to this policy will be for those photographers utilizing telephoto lenses (i.e. 300 and 400 mm lenses) when such lenses are used to shoot game action at the opposite end of the court. These lenses must be stored behind the photographer when the action is in the near side of the court.

PHOTOGRAPHY IN LOCKER ROOMS

No still photography is permitted in either teams' locker room.

CLOTHING

All photographers must leave any outerwear (i.e. coats, hats, etc.) in the Bill York Media Room during game action.

TV NEWS CREWS

Credential requests must be received by noon the day of the game.

News crews are restricted to crowd interviews in the Indiana University Health Entry Pavilion, Balcony and Main Concourse. Interviews are not allowed in the vomitories on any level of Conseco Fieldhouse. News crews are not allowed on the FedEx Level or Krieg DeVault Club Level, unless accompanied by a member of the Fever's Media Relations Department. In order to enter a Suite, each news crew must have permission from the individual Suite Holder to enter their respective Suite. Once permission is granted, the news crew must inform a member of the Fever's Media Relations Department, and then will be accompanied into the suite by a member of the Fever's Media Relations Department.

During game action, news crews must shoot crowd reaction from designated areas. Check with the Fever's Media Relations Department for locations. No interviews will be allowed within the seating bowl once game action begins.

INTERNATIONAL MEDIA

All international media (affiliations distributed outside of the U.S.) requests are handled by the NBA International PR Department. Any international media member interested in covering an Indiana Fever regular season game must first submit a request in writing to the WNBA/NBA. Please do not contact the Fever individually.

All credential requests must be received at least three business days prior to the first games requested.

Photo identification will be required when picking up confirmed credentials at the Media Entrance.

Requests may be FAXED to the attention of:

NBA International

FAX: (212) 407-8044

Additional information on international media policies may be obtained by contacting the NBA International PR Department at (212) 407-8000.

CONSECO FIELDHOUSE

With 750,000 square feet and 18,165 seats, this is a fairly new house that is, remarkably, in just its 11th year, an old home.

Conseco Fieldhouse, opened Nov. 6, 1999, when the Indiana Pacers hosted the Boston Celtics, is a step into the future while taking a walk back into history. It's big, yet comfortable. It has all the modern appliances, yet there's that favorite old picture on the wall. It is a building that is unique in today's sports society because the extra effort was made to make it that way. In other words, if you have a religion, you must build the appropriate cathedral.

In Indiana, basketball is religion. Conseco Fieldhouse is a cathedral. That's why the home of the Indiana Pacers and Indiana Fever is unique.

"We wanted this building to have a kind of special feeling to it, that when people came into it they felt part of the tradition that the building is for," said former Pacers Sports & Entertainment CEO & President Donnie Walsh, who was

instrumental in the Fiedlhouse becoming a reality. "I think this is a pure basketball arena that reflects the game itself and the roots of the game."

Ground was broken on July 22, 1997 on the \$183 million multipurpose facility and while there were blueprints, a scale model and dreams, it was hard for anyone at the time to fathom what would evolve. But what has risen 14 stories into the Indianapolis skyline is a fit perfect for the city, the state, the game of basketball at any level and the various events a facility of this type would host.

"There are so many features that make it one-of-a-kind," said Fieldhouse design firm. "The most obvious feature is the two huge glass curtain walls facing east and west that mark the beginning of an incredible architectural promenade as you are approaching downtown on the highway and see the lit-up glass set against the Indianapolis skyline. No other arena in the world can claim this. I'm sure it will be copied many times over."

That's the view from the outside. Inside, the unique look and feel of Conseco Fieldhouse takes over. The Clarian Health Entry Pavilion is a vast gathering place that funnels fans to the Grand Staircase. As patrons make their way up the staircase, their view takes them to their first look at the seating bowl (another unique feature) or to large memorabilia cases on each side of the entrance to the Fieldhouse seating bowl.

From there, no matter which direction one takes, it's a nostalgic look. From the signage, to the concession stands, to the sponsor pavilions, to the bathrooms, to the one-of-a-kind Practice Court, to the light fixtures, to the scoreboard, Conseco Fieldhouse is unique, distinct and, as Pacers' great Reggie Miller described, "Unbelievable. Absolutely unbelievable. Far beyond my expectations"

Conseco Fieldhouse has suites (69), club seats (2,400) and state-of-the-art amenities. But it has a look and feel unlike any other indoor facility.

This unique feel has brought many comparisons and compliments to Conseco Fieldhouse. The *USA Today* calls the Fieldhouse "A Cathedral to Basketball" and *Amusement Business Magazine* refers to Conseco Fieldhouse as "The Camden Yards of Basketball." NBC's Bob Costas said Conseco Fieldhouse "is winning raves all around the league, many think it's the best building in the NBA."



A 2006 survey by the *Sports Business Journal* ranked Conseco Fieldhouse as the No. 1 venue in the NBA. An informal ranking in the *Orange County Register*, in 2008, echoed the same rating.

In addition to hosting major boxing events (Vernon Forrest vs. Sugar Shane Mosley, 7/21/02; Roy Jones Jr. vs. Richard Hall, 5/13/00) and the Indiana Pacers and Fever, the Fieldhouse has hosted visits from Pavarotti, Bill Cosby, Bruce Springsteen, Elton John and Billy Joel, Bob Seger, George Strait & Reba McIntire, The Boston Pops, John Mellencamp, Paul McCartney, Tim McGraw & Faith Hill, The Dixie Chicks, NSync, AC/DC, Britney Spears, Carrie Underwood, Crosby Stills, Nash & Young, Kid Rock, U2, Hannah Montana, Disney On Ice and Dancing With The Stars. It has also played host to the 2002 FIBA World Basketball Championships, the 2004 FINA World Short Course Swimming Championships the United States Gymnastics and Championships. In April 2011, it played host to the NCAA Women's Final Four. Through 2012, it is the annual host of the Big Ten Conference men's and women's basketball tournaments, and a gathering point for the National FFA Convention - the nation's largest annual youth gathering.

Additionally, Conseco Fieldhouse has been cited for its compliance and exceeding of ADA (Americans with Disabilities Act) requirements.



Conseco Fieldhouse was the host site of the 2011 NCAA Women's Final Four, welcoming Connecticut, Stanford, Notre Dame and Texas A&M to Indianapolis. Texas A&M defeated Notre Dame to earn its first national championship.

CONSECO FIELDHOUSE

OUICK FACTS

- · Ground breaking was on July 22, 1997.
- Approximately 300,000 cubic yards of dirt were removed from the construction site.
- The world's largest crane was brought in to install tresses on top of building. The crane was so large it was disassembled before being brought into the structure and reassembled on the ground level once inside the structure.
- FIELDHOUSE

- · Was the first retro-styled facility in the NBA.
- · Main Concourse width ranges from 24 to 60 feet.
- 69 luxury suites available for sale and two hospitality suites available for rent.
- · FedEx Level Suites are 16 rows from courtside seating.
- Approximately five trips around the Main Concourse equal a mile.
- · Four main stairwells with approximately 1,014 steps.
- · Assisted listening devices available for events as well as sign language interpreters
- · Concierge on staff at all events to assist with guest needs
- · Heating ducts under plazas melt ice during cold weather
- The ice that is used for hockey takes approximately eight hours to make. (Pipes under the floor are filled with a substance that freezes
 the floor to approximately 12-15 degrees.)

ADDITIONAL FACTS AND FIGURES

Owner:	
Architect:	
	Pacers Sports & Entertainment
	\$183 million
	10,103 (idi baskebali) 6.2
	750,000
	1,800 pieces totaling 660 tons; 6,500 linear feet
	550,000
	600,000
	38.000 miles
Lights:	8,917
Stereo Amplifiers:	
Roof:	
Workers to build:	
Concession stands:	
Restrooms:	
	7
	3
	approximately 148' from Event Level
Main Scoreboard:	
Seat size:	
	Conseco
	5 (Bud Light, Indianapolis Motor Speedway, <i>The Indianapolis Star</i> , Maker's Mark, Indiana University Health)
	Court:
6,870 dimple	es (hand carved and painted by one man); makes one revolution per minute and rotates at a 22 degree incline;
	powered by a 1/4 HP motor; constructed out of steel and wrapped with fiberglass

CONSECO FIELDHOUSE



2011 SEATING & TICKET PRICING



TICKET INFORMATION

Prices include 6 percent Marion County Admissions Tax and are subject to availability.

Individual tickets for all Fever home games can be purchased at the Conseco Fieldhouse Box Office, all Ticketmaster locations including the Internet (Ticketmaster.com, ConsecoFieldhouse.com or FeverBasketball.com), or by phone at 1-877-WNBA-TIX, in addition to select statewide Marsh stores and Home Court II in Circle Centre Mall. Also, Ticketmaster offers TicketFast – the opportunity to print tickets from your own computer. It is available through Ticketmaster.com.

Special group rates for Fever games and other events at Conseco Fieldhouse are available by calling the offices of Pacers Sports & Entertainment at (317) 917-2500. Fans may also visit the Fever's Web site – FeverBasketball.com – for ticket information.

Tickets for Legends presented by Bright House Networks are by membership only and includes Fever and Indiana Pacers season tickets. For information on season tickets, call Pacers Sports & Entertainment.

WELCOME TO INDIANAPOLIS

What's to love about Indianapolis? Plenty.

There are big-time professional and college sports, led by the NBA Indiana Pacers, the WNBA Indiana Fever and past NFL Super Bowl champion Indianapolis Colts.

There is the world-famous Indianapolis Motor Speedway, home to the world's two largest single-day sporting events (the Indianapolis 500 and the Allstate 400 at the Brickyard) as well as Indianapolis Red Bull Moto GP motorcycle race. The Speedway's Hall of Fame Museum is a year-round attraction.

There is the city's renowned reputation as an amateur sports capital, serving as home to the National Collegiate Athletic Association, four national sports governing bodies, NCAA

Men's and Women's Final Fours, the Big Ten Men's and Women's Basketball Tournaments and numerous regional, national and international championships.

It boasts three of the finest sports venues in the world: Conseco Fieldhouse (home to the Pacers and Fever), Lucas Oil Stadium (home to the Colts) and Victory Field (home to the Triple-A Indianapolis Indians), not to mention historic Hinkle Fieldhouse on the campus of Butler University. Just a short walk from the NCAA offices and NCAA Hall of Champions are another pair of world-class venues downtown, on the campus of Indiana University-Purdue University Indianapolis (IUPUI). The IUPUI Natatorium has been a frequent host to U.S. Olympic Trials, and the Michael Carroll Track & Field Stadium is a frequent host of Olympic Trials events and the USA Outdoor Track & Field Championships.

Indy is home to six unique "cultural districts," each bustling with its own distinct flavor, flair and mix of pubs, restaurants, shops, arts and attractions.

Then there is a world-class urban park, White River State Park, with five major attractions within steps of each other. Stroll from the Indianapolis Zoo to the Indiana State Museum to the NCAA Hall of Champions to the Eiteljorg Museum of American Indians and Western Art to the Medal of Honor Winners Memorial. In the summertime, you can also catch a concert performed by renowned recording artists at The Lawn or a baseball game at Victory Field.

White River State Park also serves as the portal to the enchanting Central Canal, an ideal place to walk, jog or ride its one-and-a-half-mile length on a pedal boat or gondola.

The park is just one of 50 major attractions located within Indy's deliberately designed downtown that places dozens of hotels, more than 200 restaurants, shopping (including the 100 stores and shops of Circle Centre mall), cultural attractions and sports venues such as Conseco Fieldhouse and Lucas Oil Stadium within a few blocks. Even better, most are connected by city's system of enclosed skywalks.

Just a short distance from downtown, the Children's Museum of Indianapolis, the world's largest, beckons to the young and young of heart. Nearby is the Indianapolis Museum of Art, which houses one of the largest general collections in the United States.



Other major attractions ring the city, including the delightful Conner Prairie, a living history museum that instantly transports visitors to 19th century Indiana; Traders Point Creamery, an organic farm featuring award-winning dairy products, or the enchanting village of Zionsville.

But as much as there is to love about Indiana's capital city, it's only getting better.

The 63,000-seat Lucas Oil Stadium opened in August 2008. Featuring a retractable roof, this multi-function stadium is not just home to the Colts, but the 2010 NCAA Men's Final Four, the 2011 Big Ten Football Championship Game, the 2012 Super Bowl, music competitions, conventions, trade shows and concerts.

The new \$1 billion Weir Cook Terminal also has opened at Indianapolis International Airport. It is the first terminal to be constructed post-9/11 and features state-of-the-art security and convenience.

Recently completed is a complex of four hotel properties known as Marriott Place. The complex, adjacent to White River State Park and the Indiana Convention Center, includes 1,600 rooms and brings to 4,700 rooms (most in the country) connected to a convention center complex.

Also under construction and scheduled to be completed in 2011 is Indy's "Cultural Trail." The landscaped trail will link the city's six cultural districts with biking and pedestrian pathways that will feature public art.

Whatever your pleasure – nightlife, museums, sports, music, arts, dining, shopping – it can be found in Indianapolis, all contained in a remarkable package of ease and convenience.

Go to www.visitindy.com for information, events, contests, hotel deals and podcasts.

2011 INDIANA FEVER MEDIA GUIDE

2011 INDIANA FEVER ROSTER

NO	PLAYER	POS	HT	WT	BIRTHDATE	SCHOOL/YEAR	WNBA YEARS
0	Shannon Bobbitt	G	5-2	130	12/06/1985	Tennessee '08	2
24	Tamika Catchings	F	6-1	167	07/21/1979	Tennessee '01	10
50	Jessica Davenport	С	6-5	215	06/24/1985	Ohio State '07	4
23	Katie Douglas	G-F	6-0	165	05/07/1979	Purdue '01	10
43	Shyra Ely	F	6-2	182	08/09/1983	Tennessee '05	5
20	Briann January	G	5-8	144	01/11/1987	Arizona State '09	2
31	Jessica Moore	С	6-3	175	07/09/1982	Connecticut '05	6
10	Jené Morris	G	5-9	146	07/21/1987	San Diego State '10	1
34	Abi Olajuwon	С	6-4	236	07/06/1988	Oklahoma '10	1
13	Erin Phillips	G	5-8	165	05/19/1985	Australia	3
32	Jeanette Pohlen	G	6-0	179	05/02/1989	Stanford '11	R
5	Tangela Smith	F-C	6-3	158	04/01/1977	Iowa '98	13
8	Tammy Sutton-Brown	С	6-4	199	01/27/1978	Rutgers '01	10
1	Shavonte Zellous	G	5-10	155	08/28/1986	Pittsburgh '09	2

HEAD COACH: Lin Dunn, Tennessee-Martin '69

ASSISTANT COACH: Gary Kloppenburg, UC San Diego '81

ASSISTANT COACH: Stephanie White, Purdue '99 ATHLETIC TRAINER: Craig Stull, Indianapolis '05

STRENGTH & CONDITIONING COACH: Emily Novitsky, Slippery Rock '09 EQUIPMENT/OPERATIONS COORDINATOR: Brittany Hollingsworth, Indiana '11

NUMERICAL ROSTER

0 Shannon Bobbitt

1 Shavonte Zellous

5 Tangela Smith

8 Tammy Sutton-Brown

10 Jené Morris

13 Erin Phillips

20 Briann January

23 Katie Douglas

24 Tamika Catchings

31 Jessica Moore

32 Jeanette Pohlen

34 Abi Olaiuwon

43 Shyra Ely

50 Jessica Davenport

PRONUNCIATION GUIDE

TAMIKA Catchings – tuh-MEE-kuh

Shyra <u>ELY</u> – EE-ly

CONSECO Fieldhouse - con-SEE-co

BRIANN January - bree-ON


JENÉ Morris – juh-NAY

Abi <u>OLAJUWON</u> – oh-LAHJ-oo-wahn

Jeanette POHLEN - POH-lun

SHAVONTE ZELLOUS - shuh-VON-tay ZELL-us

FRONT OFFICE



Community



PACERS SPORTS & ENTERTAINMENT



Pacers.com

Pacers Sports & Entertainment (PS&E) is the corporate identity exemplified by the Indiana Pacers, Indiana Fever, Conseco Fieldhouse and the Pacers Foundation, Inc. Its team of inspired and dedicated employees promises to deliver quality entertainment and unparalleled service.

One Conseco Court 125 S. Pennsylvania Street Indianapolis, Ind. 46204

PacersFoundation.org

Main Business Number: (317) 917-2500

ConsecoFieldhouse.com

FeverBasketball.com

STAFF DIRECTORY

EXECUTIVE		FINANCE		
Owner, Chairman and Chief Executive Officer	Herbert Simon	Chief Financial Officer	Kevin Bower	
President of Basketball Operations	Larry Bird	FINANCE		
President	Jim Morris	Vice President/Controller		
Chief Operating Officer		Manager/Accounting/Assistant Controller		
Administrative Assistants	Susy Fischer	Manager/Accounts Payable	Theresa Walsh	
	Brenda Lawson	Financial Analyst	Brenda Thomas	
		Finance and Accounting Assistant		
PACERS BASKETI	BALL	Office Manager/Travel Specialist		
General Manager		Receptionist	Janice Hinkle	
Head Coach		HUMAN RESOURCES		
Assistant Coaches		Vice President/Human Resources		
Walter		Director/Human Resources/Payroll	Angela Lee	
Advance Scout		Human Resources Coordinator	Nancy Doyle	
Director/Player Development		MANAGEMENT INFORMATION SYSTEMS		
Director/Scouting		Vice President/Information Technology		
Director/International Scouting		Manager/Information Technology		
Director/Basketball Operations		Senior Information Technology Technician		
Director/Basketball Administration		Helpdesk Administrator/Administrative Assistant	Jennifer Kennedy	
ScoutsKevin Mackey, Car				
Li		MARKETING		
Pacers/Fever Basketball Operations Coordinator		Sr. Vice President/Marketing	Larry Mago	
Video Coordinator		Administrative Assistant		
Assistant Video Coordinator		COMMUNITY RELATIONS		
Head Physical Therapist/Athletic Trainer		Director/Community Relations		
Physical Therapist/Assistant Athletic Trainer		Associate Director/Camps & Clinics/Alumni Relations		
Head Strength Coach/Assistant Athletic Trainer		Community Services Coordinator		
Massage Therapist		CORPORATE/PUBLIC RELATIONS/COMMUNITY RE		
Equipment Manager	Josh Conder	Vice President/Corporate/Public & Community Relations		
Team Physician/Team Orthopedist	Tim Hupfer, M.D.	Director Indiana Pacers Media Relations		
Team Internist	Steve Samuels, M.D.	Director Corporate Communications		
Team Cardiologist		Director/Community Relations		
Team Dentist		Associate Director/Camps & Clinics/Alumni Relations		
Team Ophthalmologist	John Abrams, M.D.	Community Relations Manager		
Physical Therapist Consultant	Dan Dyrek	Public Information Manager		
PLÁYER RELÁTIONS	,	Public Information Assistant	Tim Édwards	
Vice President/Player Relations	Clark Kellogg	Team PhotographerFrank McG	irath, Jessica Hoffman	
Director/Team Security	John Gray	Statistics Crew Director, Pacers	Bill York	
Director/Player Relations	Heather Denton	Statistics Crew Director, Fever	Dana Whitehead	
Administrative Assistant		Statistics Crew, PacersBob Bernath, Bill Be	evan, Randy Fishman,	
FEVER BASKETBALL CO	DDODATION	Ed Hruskocy, Tom Rietmann, Elliott Segal, Ed		
		Statistics Crew, Fever		
Chief Operating Officer/General Manager		Scott Fishman, David George, Marie k		
Head Coach				
Assistant Coaches		Media Room Attendants, PacersKevi		
Vice President/Business Operations & Sales				
Director/Media Relations		COMMUNICATIONS	, Dana TTIMOROGA	
Community Relations and Special Projects Manag		Vice President/Communications	Ouinn Buckner	
Pacers/Fever Basketball Operations Coordinator				
Video Coordinator				

From her first position as a ballkid to her current job in the front office, Ashley Floyd has been with the Fever since its inaugural year.

Equipment Manager Brittany Hollingsworth Strength and Conditioning Coach..... Emily Novitsky Rehabilitation and Medical Consultant Holly Heitzman Team OrthopedistStephen Kollias, M.D., Scott A. Lintner, M.D.

PACERS SPORTS & ENTERTAINMENT

STAFF DIRECTORY

ENTERTAINMENT
Vice President/Entertainment Jamie Berns
Director/Broadcast Engineering
Director/Game Operations and Fan Development
Associate Director/Game Operations and Fan DevelopmentDoug Morgan
Associate Director/Promotions
Manager/Game Operations and Fan Development
Dance Teams Coordinator/ChoreographerMichelle Duggan
Senior Producer/Editor
Producers/Editors
Brian Rogat, Matthew Scott
Game Operations Assistant
Administrative Assistant
Radio Announcers, Pacers
Television Announcers, Pacers
Clark Kellogg, Stacy Paetz
Radio/Television Announcers, Fever Debbie Antonelli, Chris Denari,
Radio/Television Announcers, Fever
PA Announcer, Pacers & Fever
MARKETING AND STRATEGIC PLANNING
Senior Director/MarketingRob Laycock
Associate Director/Creative ServicesJeff Johnson
Senior Web Manager
Ticket Systems Manager
Digital Marketing Manager Matthew Cooper
SALES
Corporate Partnerships Vice President/Corporate PartnershipsTerry Tiernon
Corporate Partnerships Services ManagerJanae' Swan
Corporate Partnerships Business Manager
Emily Cornforth, Heather Elrod
Fever Corporate Partnership Sales Executive
Corporate Partnership Sales Executives Michael Lake, Chris Melby,
Administrative Assistant
Ticket Sales & Services
Interim Director/Ticket Sales & ServicesDionna Widder
Director/Ticket Services
Director/Season Ticket Sales/Inside Sales
Director/Suite Sales & Services
Inside Sales Manager Jason McGuinness
Fever/Inside Sales Manager Carly Venick
Ticket Manager Brenda Smith
Sales Manager Troy Brokl
Sales Manager Troy Brokl Suite Sales Manager Mike White
Sales Manager
Sales Manager
Sales Manager Troy Brokl Suite Sales Manager Mike White Suite Services Managers Stephanie Baboock, Bethanie Smite Senior Ticket Services Coordinator Colleen Goddard Ticket Services Coordinators Eric Flatt,
Sales Manager
Sales Manager Troy Brokl Sulle Sales Manager Mike White Sulle Services Managers Stephanie Babcock, Belthanie Smith Senior Ticket Services Coordinator Colleen Goddard Ticket Services Coordinators Eric Flatt, Amber Matthews, Brian Stutzman Ticket Sales Events Coordinator Stephen Staker
Sales Manager
Sales Manager
Sales Manager Troy Brokl Sulle Sales Manager Mike White Sulle Services Managers Stephanie Babcock, Belthanie Smith Senior Ticket Services Coordinator Colleen Goddard Ticket Services Coordinators Eric Flatt, Amber Matthews, Brian Stutzman Ticket Sales Events Coordinator Stephen Slaker Premium Sales Consultant Edmound Etzy Senior Fever Sales Consultant Samantha Hicks Pacers Sales Consultant. Andrew Boehner, Lauren Hyde, Kyle Krol,
Sales Manager
Sales Manager
Sales Manager Troy Brokl Sulte Sales Manager Mikle White Sulte Services Managers Stephanie Babcock, Belthanie Smith Senior Ticket Services Coordinator Colleen Goddard Ticket Services Coordinators Eric Flatt, Amber Matthews, Brian Stutzman Ticket Sales Events Coordinator Stephen Slaker Premium Sales Consultant Edmound Etzy Senior Fever Sales Consultant Samantha Hicks Pacers Sales Consultants Andrew Boehner, Lauren Hyde, Kyle Krol, Alex Krows, Alex Montagano, Jason Rost Fever Sales Consultants Shira Amos Lynn Miller Senior Group Events Specialist Alyssa Greco
Sales Manager
Sales Manager
Sales Manager Troy Brokl Sulle Sales Manager Mike White Sulle Services Managers Stephanie Babcock, Bethanie Smith Senior Ticket Services Coordinator Colleen Goddard Ticket Services Coordinators Eric Flatt, Amber Matthews, Brian Stutzman Ticket Sales Events Coordinator Stephen Slaker Premium Sales Consultant Edmound Elzy Senior Fever Sales Consultant Edmound Elzy Senior Fever Sales Consultant Samantha Hicks Pacers Sales Consultants Alex Krows, Alex Montagano, Jason Rost Fever Sales Consultants Shira Amos, Lynn Miller Senior Group Events Specialist Alyssa Greco Pacers Group Event Specialist Sam Elmore, Hannah Guess, Steve Reltan Fever Group Event Specialist Sam Elmore, Hannah Guess, Steve Reltan Fever Group Event Specialist Sam Elmore, Hannah Guess, Steve Reltan Fever Account Executives Jesse Cacy, Bretta McDaniel, Jack Schmitz
Sales Manager Troy Brokl Sulle Sales Manager Mike White Sulle Services Managers Stephanie Babcock, Belthanie Smith Senior Ticket Services Coordinator Colleen Goddard Ticket Services Coordinators Eric Flatt, Amber Matthews, Brian Stutzman Ticket Sales Events Coordinator Stephen Staker Premium Sales Consultant Edmound Elzy Senior Fever Sales Consultant. Samantha Hilota Senior Fever Sales Consultants. Andrew Boehner, Lauren Hyde, Kyle Krol, Alex Krows, Alex Montagano, Jason Rost Fever Sales Consultants Shira Amos, Lynn Miller Senior Group Event Specialist Alyssa Greco Pacers Group Event Specialists Sam Elmore, Hannah Guess, Steve Reitan Fever Group Event Specialist Nathan Burger Fever Account Executives Jesse Cacy, Bretta McDaniel, Jack Schmitz Account Executives Michael Glaser
Sales Manager Troy Brokl Sulle Sales Manager Mike White Sulle Services Managers Stephanie Babcock, Bethanie Smith Senior Ticket Services Coordinator Colleen Goddard Ticket Services Coordinators Eric Flatt, Amber Matthews, Brian Stutzman Ticket Sales Events Coordinator Stephen Slaker Premium Sales Consultant Edmound Elzy Senior Fever Sales Consultant Edmound Elzy Senior Fever Sales Consultant Samantha Hicks Pacers Sales Consultants Alex Krows, Alex Montagano, Jason Rost Fever Sales Consultants Shira Amos, Lynn Miller Senior Group Events Specialist Alyssa Greco Pacers Group Event Specialist Sam Elmore, Hannah Guess, Steve Reltan Fever Group Event Specialist Sam Elmore, Hannah Guess, Steve Reltan Fever Group Event Specialist Sam Elmore, Hannah Guess, Steve Reltan Fever Account Executives Jesse Cacy, Bretta McDaniel, Jack Schmitz

FACILITIES

FACILITIES
Administrative Assistant/Facilities Office Manager
Administrative/Scheduling AssistantKim Case ADMINISTRATION
Vice President/Facilities Administration
Director/Box OfficePaul Congress
Box Office Manager Tricia Brown
Box Office Coordinator
Box Office Ticket SellersJulie Clark, Scott Dunblazier, Ursurla Harvey OPERATIONS/EVENT PRODUCTION
Vice President/Production & OperationsTom Rutledge
Associate Director/Event Production
Production Manager
Stage Foreman
Houseman Michael Wecht
Central Plant Manager Bob Taft Central Plant Coordinator Charles Miles
Utility Carpenter
Shift Engineers, Central Plant
Housekeeping/Conversion ManagerSteve Zimmerman
ConversionRodney Jenkins
Housekeeping Supervisor
Utility Setup Terrie Burkes, Brian Hixon, Kevin Ligon,
SERVICESAaron Hixon
Vice President/Facility Services and MerchandisingRich Kapp
Director/Building Safety and Security
Director/Merchandising
Guest Relations ManagerB.J. Brown
General Merchandise ManagerMark Lippott
Associate Merchandise Manager
Assistant Retail Manager
Guest Relations Coordinator

CONTRACTED SERVICES

CONTINUE LED CEN	
Live Nation Director/Booking	Marty Bechtold
ESG Security	
IST Management Services	Dustin Pugh, Kelli Steward
The Levy Restaurants/Director of Operations	Jerry Adams
The Levy Restaurants/Executive Chef	David Harvie
Virginia Avenue Garage/Parking Manager	Jeff Allsup

2011 INDIANA FEVER MEDIA GUIDE

OWNERSHIP

HERBERT SIMON OWNER/CHAIRMAN & CEO



Herbert Simon is Chairman Emeritus of Simon Property Group, Inc., which owns or has an interest in more than 385 retail properties worldwide. Born in Brooklyn, N.Y., along with brothers Melvin and Fred, and raised in the Bronx, Mr. Simon earned his bachelor's degree at City College of New York.

Mr. Simon, who with his late brother Melvin, purchased the Pacers in 1983, to ensure the team would stay in Indianapolis, also serves as Co-Chairman of Melvin Simon & Associates, Inc. which, prior to the formation of Simon Property Group, was the largest shopping center developer and manager in the nation and is still a privately owned company.

Mr. Simon, together with Melvin, has led the company to a leadership position within the industry since 1960 that it continues to maintain today. Some of the "breakthrough" retail projects that have drawn worldwide industry

and media attention under Simon leadership include The Forum Shops at Caesars in Las Vegas, Nev., The Fashion Centre at Pentagon in the Washington, D.C. metro area and Circle Centre in Indianapolis, Ind., one of the key components in the revitalization of the city's downtown. Another key component for downtown is Conseco Fieldhouse, the Pacers' home which Mr. Simon helped lead the effort to build and is widely regarded as one of the best. if not the best, indoor arenas in the world.

A firm supporter of professional, environmental and community groups, Mr. Simon has served on the Boards of numerous organizations and served a term as Chairman of the NBA Board of Governors.

Mr. Simon is married and has seven children.

PACERS SPORTS & ENTERTAINMENT

KELLY KRAUSKOPF CHIEF OPERATING OFFICER AND GENERAL MANAGER



Kelly Krauskopf is in her 12th season as the Indiana Fever's Chief Operating Officer and her eighth as the team's General Manager. The highest-ranking female sports administrator in Indianapolis, she has been the Fever's chief executive since the franchise was founded in 1999.

Since the team was established, Krauskopf has been the guiding force of the Fever from building the team

roster to building a fan base for Indiana's WNBA franchise. In her role with the Fever, Krauskopf oversees all aspects of the team's operation.

Since moving to Indianapolis and beginning the task of building a WNBA franchise, Krauskopf has engineered numerous player moves enabling the Fever to improve the team and complete its finest season in 2009. The Fever carried the best record in the WNBA throughout the regular season en route to the club's first regular season conference title and its fifth consecutive playoff appearance. The 2009 campaign eclipsed the Fever's previous best seasons with identical 21-13 records in 2005, 2006 and 2007. Krauskopf guided the franchise to six playoff berths in its first 10 seasons. A seventh playoff berth, and a sixth consecutive, was added in 2010.

The Krauskopf-built Fever is the most stable the franchise has ever been, led by a solid core of returning starters that include All-Stars Tamika Catchings, Katie Douglas and Tammy Sutton-Brown.

Annually one of the league's most active GMs, Krauskopf's key trades and free agent acquisitions have re-tooled the Fever roster.

Besides a February 2008 deal to land hometown star Douglas, other moves in recent years resulted in the signing of current veterans Tangela Smith and Erin Phillips. Past moves included veteran centers Natalie Williams and Yolanda Griffith, and former point guard Kelly Miller. A midseason move during the 2002 campaign brought veteran guard Coquese Washington to the Fever to ignite a late run to the franchise's first appearance in the WNBA Playoffs.

The cornerstone of the franchise was solidified by the draft selection of Catchings in the 2001 WNBA Draft. The third overall selection in the 2001 Draft and a 2004 and 2008 U.S. Olympian, Catchings was named Rookie of the Year in 2002 and Defensive Player of the Year in 2005, 2006, 2009 and 2010. She is a six-time WNBA All-Star and an eight-time All-WNBA selection who has finished in the top five in MVP balloting eight times.

Krauskopf also serves on USA Basketball's Women's Senior National Team Committee, helping to select from WNBA players to develop U.S. National Team rosters. Krauskopf has been a committee member since 2000, helping select the gold-medal winning roster for the 2004 Summer Olympics in Athens, and again for Beijing in 2008.

Krauskopf has been in the forefront of the development of the WNBA. In September 1996, she was named the WNBA's first Director of Basketball Operations. In that role, she was involved in all phases of the league's start-up operation and initiatives. She also developed the league's first set of playing rules, officiating policies, scheduling and other league standards, while working daily with WNBA team general managers and operations personnel.

Before joining the WNBA, Krauskopf was the Managing Director of League Development for Media Sports Partnership, Limited in Dallas, Tex. From 1990 to 1994, she was Assistant Commissioner for the Southwest Conference. In addition to overseeing league marketing, she was the chief administrator for all eight women's sports programs in the conference. She served from 1986 to 1990 as Texas A&M's Assistant Athletic Director for Women's Sports/Marketing.

Krauskopf has served on committees for the Women's Sports Foundation, the Women's Basketball Coaches Association, Citizenship for Sports Alliance, and Texas A&M's Lettermen's Association Board of Directors. She currently serves on the Indiana Sports Corporation Presidents Council.

Recently, she was part of the Local Organizing Committee that hosted the 2011 NCAA Women's Final Four at Conseco Fieldhouse where she proudly watched her alma mater win its first national championship in women's basketball.

A 1983 graduate of Texas A&M University with a bachelor of arts degree in journalism, she was a three-year letterwinner in basketball for the Lady Aggies after transferring from Stephen F. Austin University where she played her freshman year under legendary coach Sue Gunter.

PACERS SPORTS & ENTERTAINMENT EXECUTIVE STAFF

JIM MORRIS PRESIDENT



Jim Morris is in his fourth year with Pacers Sports & Entertainment, his third as the franchise's president.

Morris joined PS&E in 2007 as a Special Advisor to then CEO/President Donnie Walsh and was named President, April 16, 2008. Prior to joining the Pacers, Morris has had a career that has been successful, both professionally

and philanthropically. A graduate of Indiana University with a master's degree from Butler University, Morris has spent much of his life in Indianapolis in a variety of key positions. He started with American Fletcher National Bank in 1965 after graduating from IU and from 1967-73 served under former Mayor Richard G. Lugar as chief of staff. He then went to the Lilly Endowment, serving as its president from 1984-88 and from 1989-2002, he was the chairman and chief executive officer for IWC Resources Corporation and Indianapolis Water Company.

Before joining PS&E, Morris was the executive director for five years for the United Nations World Food Programme (WFP) where he oversaw the world's largest humanitarian agency. That rewarding position took him to many oppressed parts of the world as he worked on behalf of the hungry poor, particularly children.

Morris has received many honors, including 16 honorary degrees, throughout his life in recognition for service, particularly in the city of Indianapolis. He has also served on numerous boards and committees – including the chairman of the Indiana University Board of Trustees, treasurer of the United States Olympic Committee and a member of the Board of Governors of the American Red Cross – devoting countless hours to various causes. His interests reflect this: community development, core city revitalization; enhancing opportunities for young people, especially those at-risk; developing world issues; building a sense of community; fund-raising; philanthropy; and the independent sector.

Morris is married to Jackie and they have three children and seven grandchildren.

LARRY BIRD PRESIDENT OF BASKETBALL OPERATIONS



As a player, Larry Bird was driven to win. As a coach, he was driven to win. Now in his role as the Indiana Pacers' President of Basketball Operations, Bird's steering wheel remains firmly in place.

When Bird took the helm full time in the spring of 2008 after Donnie Walsh left for the New York Knicks, change was

in the air. It started with the June, 2008, NBA draft when Bird orchestrated two trades that brought in seven new players and has continued through the draft, free agency and trades, including the summer of 2010 trade that brought point guard Darren Collison from New Orleans to the Pacers. The Pacers have missed the playoffs four straight years – after a run of nine straight and 16 of 17 years in the postseason – and the highly competitive Bird wanted a return . . . and more. In 2011, the Pacers did return to the playoffs, an important first step.

"The first goal is to get back in the playoffs and you do that by getting a core of players to build around," said Bird. "We've got

good, young players and an All-Star in Danny Granger who should all get better. It will take time, I know it's going to be tough. I think I know how to do most of it. Hopefully, we can get back to the NBA Finals again. That's our goal. Right now, it's not to win a championship, but to get to the Finals and give ourselves an opportunity to win."

Bird certainly knows how to win with a resume to back it up. The Hoosier basketball legend (he was born in West Baden, Ind., 12/1/1956) was an Indiana All-Star after playing at Springs Valley High School. He played collegiately at Indiana State and in his senior year, led the Sycamores to an undefeated season and the NCAA championship game before losing to Magic Johnson and Michigan State. That season, Bird was the College Player of the Year. His storied success led to him being named one of Indiana's 50 Greatest Basketball Players in 1999.

Then, in 13 seasons as a professional with Boston, he was named the NBA's 1980 Rookie of the Year; was a 12-time NBA All-Star; three-time NBA MVP; helped lead the Celtics to three world championships, winning two NBA Finals MVP awards; won an Olympic gold medal in 1992 as part of the United States "Dream Team"; was named one of the NBA's 50 Greatest Players in 1996; and was inducted into the Naismith Basketball Hall of Fame in 1998. This summer, Bird entered the Hall of Fame again as the 1992 "Dream Team" was inducted.

After his playing career, Bird's next challenge was coaching and he succeeded at that as well. In three seasons with the Pacers, he led them to a 147-67 record, winning Coach of the Year honors in 1998 and leading the team to its first-ever NBA Finals appearance in 2000. The Pacers reached the Conference Finals in all three of his seasons, winning two Central Division championships and in 1998, Bird earned Eastern Conference All-Star coaching honors. He returned to the franchise July 11, 2003, in his current role, driven to win again. "I'm in this to win championships and that's the bottom line."

In his role with the Pacers, Bird oversees the basketball operations of the franchise, from the coaches to budgeting to player personnel to scouting to contract negotiations to the training staff

Walsh, the former Pacers CEO/President said, "I think this is going to be the beginning of a new era in Pacers basketball. I think he is the perfect person to be here in Indiana, to take this team forward for the long haul. It has always been my dream, that when I gave up my job, that there's a guy in place who can take this franchise and keep it at a very high level. And I think Larry can do that."

Added Bird, "This is my home state, this is the place I wanted to do it. I just want to win basketball games. I want to help the Pacers get to the places they've never been before."

From the day he stepped into the front office, Bird seemed to have an impact. Together with Walsh, they decided in the summer of 2003 to not have Coach Isiah Thomas return for the final year of his contract. They tapped Rick Carlisle to replace Thomas. Carlisle, a former assistant with Bird when he was coach of the Pacers, had led Detroit to two 50-win seasons, two Central Division championships and earned a Coach of the Year honor in 2002 before being fired by the Pistons. He was Bird's obvious, and first, choice to step in. It was his first major move.

The result was a milestone season for the Pacers in 2003-04. They set franchise records for victories (61), winning percentage (.744), road victories in their NBA history (27) and won the Central Division Championship. They also reached the Eastern Conference Finals before bowing to eventual World Champion Detroit, four games to two. In 2004-05, the Pacers returned to the playoffs and reached the Eastern Conference Semifinals. They had a 44-38 record despite a season where they lost players for

PACERS SPORTS & ENTERTAINMENT EXECUTIVE STAFF

309 games due to injury or illness and another 126 due to suspension.

Then in 2005-06, the Pacers finished with a 41-41 record, despite having 236 games lost due to injury. Still, they made the playoffs again.

Despite setbacks since then, the Pacers didn't step back, they have looked ahead. That's Bird's way.

Stepping into a situation and making the most of it isn't new to Bird. In his first year as coach, he took over a veteran team that had missed the playoffs the previous season. For the third time in the previous five seasons, the Pacers reached Game 7 of the Eastern Conference Finals, this time extending the World Champion Chicago Bulls. Coming into the playoffs, the Pacers not only made the NBA pay attention, they made franchise history at the time. They had 58 victories, the most since joining the NBA in 1976; their .707 winning percentage was the best in the Pacers' history, including their storied ABA days; they were 26-15 on the road, a franchise NBA best, and had the best road record of any Eastern Conference team. The Pacers amazingly didn't lose two straight games in the regular season after December 10, and through the All-Star break, the Pacers had the best record in the East, thus earning Bird All-Star coaching honors.

The next season, the Pacers won the Central Division and reached the Eastern Conference Finals. In 2000, there was another Central Division championship and the trip to the NBA Finals.

Bird then, as he promised at the beginning, stepped away from coaching after three seasons. Three years later, Walsh called again and Bird came back home again to Indiana.

Bird is married to Dinah. He has three children, Corrie, Connor and Mariah. He is an avid golfer and outdoorsman, while enjoying country music and auto racing.

RICK FUSON CHIEF OPERATING OFFICER



Since joining the Pacers' organization in 1984, Rick Fuson has been influential in shaping events within Market Square Arena, Conseco Fieldhouse and many other events elsewhere in Indianapolis.

A graduate of Indiana University and a life-long resident of Indianapolis, he joined the staff of Market Square Arena in 1984 as director of special events and

was promoted the following year to vice president. Fuson helped oversee the Pacers' move to Conseco Fieldhouse in September 2000. He was promoted to Executive Senior Vice President of Pacers Sports & Entertainment in November 2001. Rick was named Chief Operating Officer in April 2008. In his current role, Fuson is responsible for operation of all aspects of the business and facilities elements of Pacers Sports & Entertainment.

Through the years, Fuson has been active in pursuing major events for Conseco Fieldhouse and the City of Indianapolis. In the past, he was a member of the Executive Committee for the 1991 World Gymnastics Championships and served as chairman for the opening ceremonies. He was co-chairman of special events for the 1991, 1997 and 2000 NCAA Final Four, served on the Local Organizing Committee for the 2006 and 2010 NCAA Final Fours as well as the 2011 NCAA Women's Final Four, hosted at Conseco Fieldhouse. He produced the opening ceremonies of the 2001 World Police & Fire Games and the closing ceremonies of the Pan American Games in 1987. Fuson also served on the Local

Organizing Committee for the 2002, 2004, 2006, 2008-2011 Big Ten Basketball Championships, 2002 FIBA World Basketball Championships, and 2004 FINA World Swimming Championship. He is currently serving on the 2012 Super Bowl Committee.

Throughout his career, he has received such honors as Recipient of the Indianapolis Ambassadors 1988 Community Service Award, Indianapolis Business Journal's "Who's Who in Hospitality", "Who's Who in Sports" and "Forty Under Forty." He has also been active with the Indianapolis Fellowship of Christian Athletes, the 1985 NBA All-Star weekend, the grand opening of the Indianapolis Zoo in 1988, the White River Park State Games and Indianapolis Downtown Space 2010.

Fuson is a professional member of the International Association of Assembly Managers. He currently serves on the Board of Directors for Indianapolis Downtown, Inc. and Greater Indianapolis Chamber of Commerce. He also is a member of the executive committee of the Indiana Sports Corporation and Pacers Foundation.

Rick has three children and one grandchild: Amy, Emily, Matthew & Jackson.

DAVID MORWAY GENERAL MANAGER



David Morway just completed his 12th season with the Pacers and his third as the team's General Manager.

Morway joined the franchise in February, 1999. He previously was the Senior Vice President of Basketball Operations and was responsible for the day-to-day operation and administration of the Basketball Division. As General Manager, he retains those duties and will

also oversee salary cap issues and assist Basketball President Larry Bird in personnel decisions.

"I'm very happy to have David by my side," said Bird. "This newly-expanded role maximizes David's skills and experience and I'm confident we have the knowledge and resources to get the Pacers to the level we expect, our owners expect and our fans expect."

Morway has a vast sports background. He served as Assistant to the President for the San Diego Padres from 1985-88, where he was involved in contract analysis and negotiation. He also designed and implemented programs in player relations, team employee assistance and customer relations.

From 1988-95, Morway started and was President of Professional Excellence Sports, Inc. (Pro Ex), a sports management firm. Morway represented more than 75 clients, including David Benoit, Ed Gray, former Pacers' player Micheal Williams, as well as Junior Seau, Darren Woodson, Chris Naeole and Tony Clark.

Pro Ex was incorporated into DSM International in 1995 and Morway remained with the company until 1998. A 1982 graduate of the University of Arizona, Morway also has a law degree from the University of San Diego. He is married to Karen and they have two sons, Robbie and Michael.

PACERS SPORTS & ENTERTAINMENT EXECUTIVE STAFF

KEVIN BOWER SR. VICE PRESIDENT. FINANCE/CHIEF FINANCIAL OFFICER



Kevin Bower is in his ninth year with Pacers Sports & Entertainment as the organization's Senior Vice President of Finance and Chief Financial Officer.

Bower came to PS&E in January 2002 from Jarden Corporation, a publicly traded manufacturer and distributor of niche consumer products and a variety of other materials based products including injection molded and thermoformed

plastic parts, zinc strip and fabricated parts including coin blanks. He spent nine years at Jarden and most recently served as Senior Vice President and Chief Financial Officer.

Bower started his career in 1980 with Schneider & Shuster, a locally-based public accounting firm in Denver, Colo. After five years in Denver he returned to Indiana where he continued his career in public accounting with Price Waterhouse.

Bower, 52, was born in Fort Wayne, Ind., and grew up in South Bend, Ind. He attended Bentley University in Waltham, Mass., on a basketball scholarship and graduated with a BS in accounting. He is married to Maureen and they have three children, Erin, Megan and Kevin.

Bower is a member of the American Institute of Certified Public Accountants and the Indiana CPA Society. He is on the Boards of Pacers Foundation, the St.Vincent Foundation and the Rotary Club of Indianapolis. In his spare time, he enjoys reading, golf and traveling.

PACERS SPORTS & ENTERTAINMENT VICE PRESIDENTS



MATT ALBRECHT FINANCE



JAMIE BERNS ENTERTAINMENT



QUINN BUCKNERCOMMUNICATIONS



JULIE GRAUE FEVER BUSINESS OPERATIONS



HARRY JAMES
FACILITIES
ADMINISTRATION



RICH KAPP FACILITY SERVICES AND MERCHANDISING



CLARK KELLOGG PLAYER RELATIONS



KEVIN NAYLOR INFORMATION TECHNOLOGY



TOM RUTLEDGE OPERATIONS



GREG SCHENKEL CORPORATE & PUBLIC RELATIONS



TERRY TIERNON

CORPORATE
PARTNERSHIPS



DONNA WILKINSON HUMAN RESOURCES

FEVER BASKETBALL CORPORATION

JULIE GRAUE VICE PRESIDENT OF BUSINESS OPERATIONS



Beginning her 10th season with the Indiana Fever, Julie Graue has managed business operations for the franchise since 2005. She was promoted to Vice President for Business Operations following the 2006 season. Graue manages the day-to-day management of all Fever business matters including ticket sales, sponsorship sales, promotions and community relations.

She also provides oversight on Fever marketing efforts.

In 2001, she joined the Fever organization as a sales manager. She managed sales accounts, ticket pricing and the development of ticket packages for all individual and corporate accounts, She oversaw all Fever sales campaigns and ticket-related events, and was named director of Fever ticket sales in October 2004.

She came to the organization after a 12-year stint with Ambassadair Travel Club. She served in a variety of roles including her capacity as advertising sales manager for the airline's in-flight magazine, Journey Magazine, before she joined the Fever. During her tenure with Ambassadair, she also managed tour operations and helped in the development of new tours and products.

Graue is a 1989 graduate of Ball State University where she completed her undergraduate degree in public relations. Born and raised in Greensburg, Ind., she has been an active participant in sports all of her life – taking part in basketball, volleyball, softball, track and tennis.

Graue married her husband Geoff in November 2003, and the couple has a daughter, Sierra (5). A resident of Noblesville, Ind., she is an active member of Woman's Life Chapter 611 and serves on the committee for the Women Like Us tea and speaker series. She also is a volunteer mentor for the Common Goal Task Force, an initiative of the Greater Indianapolis Chamber of Commerce to help raise high school graduation rates in Marion County.

KEVIN MESSENGER MEDIA RELATIONS DIRECTOR



Kevin Messenger is in his ninth year as the Fever's director of media relations, responsible for all duties related to the team's publicity, media operations and public information. He also serves as a PR contact for Conseco Fieldhouse events including concerts, ice shows, circus and rodeo events, and high school and college sports events.

A native of Denver, Colo., he attended the University of the Pacific in Stockton, Calif., before embarking on a career which included collegiate stints at UNLV, Indiana State, Pacific and Maryland. Most recently, he worked with the Maryland football and women's basketball teams in 1999 and 2000 before directing media efforts for three seasons with the Terrapins' nationally prominent men's basketball program.

While at Maryland, he worked in a media market comprising the Baltimore and Washington, D.C. metro areas - the largest media concentration of its kind among U.S. colleges. He twice attended the Final Four with the Terrapins' basketball team while working daily with local, regional and national media outlets.

A college sports information director dating to his college years in California, Messenger has worked with baseball, basketball, football, golf, soccer, water polo and volleyball teams during his career. He boasts distinction as having been a part of three NCAA championship teams - 1985 and 1986 Pacific women's volleyball, and 2002 Maryland men's basketball.

This is his second career stop in Indianapolis, having spent three years in Indy from 1995 to 1998, working with U.S. Water Polo and a professional indoor soccer franchise before making a return to college athletics.

Messenger received a bachelor's degree in communications from UOP in 1987. His professional career began as an assistant sports information director at UNLV in summer of 1987. He was hired as the SID at Indiana State University in 1989, and made a return to his alma mater for a four-year stint as SID from 1991-95.

FEVER BASKETBALL CORPORATION

ROBERTA COURTRIGHT COMMUNITY RELATIONS & SPECIAL PROJECTS MANAGER



Entering her fifth season with the Fever, Roberta Courtright handles all day-to-day community efforts as the team's manager of community relations and special projects.

Courtright joined the Indiana franchise after two years with the Detroit Pistons and Detroit Shock, where she served a community relations internship in 2005 before acting as the Pistons'

community relations auction manager during most of the 2006-07 NBA season.

A graduate of Aquinas College in her hometown of Grand Rapids, Mich., she was a member of the Aquinas softball team in 2001-02, and traveled with the U.S. Coast-to-Coast Softball Team,

representing the United States in an international softball tournament in the Netherlands and Belgium. She graduated from Aquinas while majoring in business administration/sports management, and receiving a minor in coaching.

She also coached the Grand Rapids Christian High School softball team for four years, the same school from which she graduated and played softball. She served as a basketball statistician and volunteered with a variety of community programs when she was a student, and participated in an exchange student program by spending two weeks in Japan during 2000.

Courtright has been an active participant in the Big Brothers Big Sisters program since 2002.



ASHLEY FLOYD Administrative Assistant



BRITTANY HOLLINGSWORTH Equipment Manager



TIM EDWARDS Public Information Assistant



HANSEN WONG Video Coordinator



JENNY BRENNAN Assistant Trainer

GAME ENTERTAINMENT



FREDDY FEVER

The friendliest Fever fan of them all!

During Fever games, it's easy to pick out Fever fans of all shapes and sizes, but no one has the shape and size of the Fever's team mascot, Freddy Fever.

One of the top mascots in the WNBA, Freddy can be seen throughout Conseco Fieldhouse before, during and after Fever games. The lovable and huggable character is a fan favorite among children and adults. Freddy does it all – from dancing, riding goofy scooters, aggravating officials, performing hysterical skits and much more. He keeps fans laughing from tipoff to the final buzzer.

Freddy certainly has the ability to tickle anyone's funny bone, but there's also a softer and lovable side to him. Freddy loves the Fever's fans and enjoys interacting with fans on a one-on-one basis and in groups. Freddy is often involved in numerous charitable efforts throughout the Indianapolis community. His schedule is hectic year round, but he wouldn't have it any other way.

In addition to being at every Fever game, Freddy is also available for birthday parties, corporate events and other similar-type events. For more information about Freddy, or to book the biggest Fever fan for your next event, call (317) 917-2500.

INFERNO DANCE TEAM

Since the Indiana Fever hit the hardwood in the summer of 2000, the Fever Inferno has been right by the team's side. This exciting, energetic and enthusiastic group of young males and females has evolved into one of the WNBA's best hip-hop dance squads!

Coordinated and choreographed by former Pacemate Michelle Duggan, the Inferno is made up of a diverse group of young dancers that provide energetic entertainment during timeouts of Fever home games. Explosive tumbling and high-energy hip-hop dance routines are performed during every Fever home game. These youngsters are definitely fan favorites. Watch them once and you're hooked on their energy.

Along with performing at Fever home games, the Inferno makes appearances throughout the spring and summer months. The dance team joins the Fever players, coaches and front office staff on various community events.

For more information on the Inferno, or to schedule an appearance at your next event, call (317) 917-2500.



2011 Inferno Dance Team – Front row (I to r): Alexis Mitchell, Caitlyn Piccirillo, Walesska Lopez-Pagan, Jameshia Taylor, Jes Berns, Kiara Williams, Callie Barnett. 2nd row (I to r): I'Mon Robinson, Daajsha Means, Jordan Whitacre, Abby Learned, Shelise Stewart, Ella Spoerle, Devonia Holland. 3rd row (I to r): Daniel Portis, Eric Blythe, Michael Humphrey, Keenan Hutchinson. 4th row (I to r): Eric Lewis, Brian Hackett, Taylor Gray, Kingsley Reyes, Devin Solomon.

A former member of the Pacemates, Michelle Duggan is in her fourth year as director and choreographer for the Inferno.

FEVER BROADCASTERS

CHRIS DENARI RADIO AND TELEVISION PLAY-BY-PLAY



Chris Denari enters his 12th season as the Fever's radio and television playby-play announcer after being named the Voice of the Fever on April 28, 2000. He has called the action in virtually every game in Fever history.

Involved in broadcasting sports in Indianapolis for 27 years, Denari was named the Indiana Sportswriters and Sportscasters Association 2004

Broadcaster of the Year.

Denari also serves as the television play-by-play announcer for the NBA's Indiana Pacers, which he has done for the past five seasons. He most recently was the Sports Director at WXIN-TV Fox 59 in Indianapolis. With his move to Pacers' TV, he ended his 17-year association as the radio play-by-play voice of Butler University basketball. He called five of Butler's recent NCAA Tournament appearances, including the Bulldogs' first trip to the Sweet Sixteen in 2003.

He is a member of the Indianapolis Motor Speedway Radio Network and has also been a member of the Indianapolis Colts Radio Network. He also previously worked for Pacers' TV as a locker room reporter and was the television play-by-play voice for the Indiana High School Athletic Association's state championship events.

A 1979 graduate of Westfield (Ind.) High School, he played basketball for his father, Bob. He graduated from Wabash College in 1983, and was a member of the Little Giants' 1982 NCAA Division III National Championship basketball team.

Denari also serves on the board of directors for Special Olympics Indiana and as a spokesman for the Hamilton County Humane Society He was recently named to the inaugural class of the Westfield High School Distinguished Alumni Hall of Fame.

Denari and his wife, Terry, live in Carmel, Ind., with their sons Evan, Wilson and Max.

DEBBIE ANTONELLI TELEVISION ANALYST



Debbie Antonelli is in her 10th season with the Fever broadcast team after spending four seasons as a Charlotte Sting broadcaster. She joins play-by-play announcer Chris Denari as the color analyst for each of the team's local television broadcasts.

Antonelli worked as an NBA analyst for select Charlotte Bobcats games last season, and she formerly covered

WNBA games for three seasons on the Oxygen Network.

Antonelli's television resume includes: lead television analyst for the Atlantic Coast Conference, Big XII Conference, Southeastern Conference and CBS College Sports' coverage of women's basketball. Beginning in 2007-08, she teamed with the Women's Basketball Coaches Association (WBCA) and broadcast partner Beth Mowins to produce a 30-minute weekly podcast called "Shootaround with Beth and Debble," dedicated to women's college basketball.

Antonelli has worked NCAA tournament games for ESPN and has worked as the radio analyst for the national syndication of the CBS/NCAA Radio Network for the past 15 NCAA Women's Final Fours. She worked as a sideline reporter for CBS Sports during the 2000 Men's NCAA Tournament, and for the past 10 years, she has been a part of CBS Sports' women's basketball tripleheader coverage each January.

Before joining the broadcast team in Charlotte, Antonelli served as a FOX Sports Net national television analyst during the American Basketball League's first three seasons and was the analyst for the ABL's Columbus Quest regional television package.

Prior to her broadcasting career, Antonelli spent four years as the Director of Marketing for the University of Kentucky, and four more in a similar capacity at Ohio State University. She spent five years as the television analyst for the Ohio State women's basketball team and prior to that, she spent three years as the TV analyst for the Dayton Flyers men's basketball team.

Antonelli was a three-year starter at guard for North Carolina State where she helped guide the Wolfpack to four NCAA tournament appearances and two Sweet 16 appearances. The Cary, N.C., native graduated with a double major in business management and economics. She went on to earn her master's degree in sports administration from Ohio University, where she also served as the graduate assistant women's basketball coach.

Antonelli, her husband, Frank and their three sons, Joey, Frankie and Patrick reside in Mt. Pleasant, S.C.

KEVIN LEE RADIO PLAY-BY-PLAY



Kevin Lee is in his 12th season covering the Fever and his 16th season as the host of the Pacers radio network where he handles pregame, halftime and postgame shows.

In addition to handling radio play-byplay duties during all Fever TV games, he is the sideline reporter for the Indianapolis Colts radio network, and a pit reporter for the Indianapolis Motor

Speedway Radio Network and Versus, covering the IndyCar Series and Indy Lights. Lee also hosts a weekly racing show on 1070 The Fan.

Lee has called play-by-play for the Indiana High School Athletic Association Radio Network and has served as a television and radio announcer for Ball State University sports.

Lee, a graduate of Indianapolis' Ben Davis High School and Ball State University, lives with his wife Stacey, and their children Jackson and Savannah, in Avon.

CORE PURPOSE

At Pacers Sports & Entertainment, our Core Purpose is Winning Championships & Serving Community.

MISSION

Our mission is to promote the development and well being of youth and families within our community through Fever Cares, with a particular focus on Education, Service & Health. We support this mission by providing the practical tools necessary to enrich the lives of our community and develop and implement resourceful and valuable programs that contribute directly to our Core Purpose.

VALUES

We will support our Core Purpose and Mission by focusing on four core values: Teamwork, Commitment, Pride and Respect.

GOALS AND OBJECTIVES

To support our Core Purpose and Mission, Pacers Sports & Entertainment's goals and objectives include:

- 1. Stimulate love of learning and reading in young people by providing them with access to books & technology.
- 2. Engage in community partnerships to continue to bring public awareness to the value of education & literacy.
- 3. Support the efforts of those in our community who serve the needs of others and increase youth participation in community service activities.
- 4. Increase ways to recognize those involved in community service activities and develop a community where the passion for serving is turned into action.
 - 5. Promote wellness & fitness as a way of life.
 - 6. Target and address issues facing today's youth.

Questions on how to become involved with your favorite Fever activity may be directed to Roberta Courtright, Fever Community Relations & Special Projects Manager, at rcourtright@feverbasketball.com, or by calling (317) 917-2500.

EDUCATION

READ TO ACHIEVE

Read to Achieve serves as the NBAWNBA's and its teams' primary community activity and harnesses all of professional basketball's best assets to impact one of the most pressing issues our society faces. The program promotes the value of reading and online literacy while



encouraging families and adults to read regularly with young

The goals of this initiative are to build a lifelong love of reading in young people by providing greater access to books and technology; encourage and engage members of the NBAWNBA family including current & former players, league and team personnel, coaches and parents to participate in the program as a Volunteer Reading Coach and to use all of the NBAWNBA assets to create ongoing public awareness of this initiative through courtside signage, PSA's, NBA.com and WNBA.com TV presence and events around the league.

At the local level, the Indiana Fever Read to Achieve Program is composed of Monthly Reading Time-Outs during the WNBA season and a Read to Achieve Tip Off.

Reading Time-Outs

As a component of the Read to Achieve Program, the Indiana Fever presents reading timeouts throughout the WNBA season. (May – August). Special guest readers include members of the Indiana Fever, Freddy Fever and the Fever Inferno. Guest readers read students selected children's stories from large oversized

books. Students participating in the Fever reading timeouts have the opportunity to win Fever prizes including books, autographed items and game tickets! Each visit is approximately one hour in length.

Read To Achieve Tipoff

A component of the Read to Achieve Program, the Indiana Pacers and Indiana Fever host a Read to Achieve Tip-off prior to the each team's season.

The Fever tip-off the season with a large Read to Achieve Tipoff event, events such as Reading Pep-Rallies at a local school and events held at The Children's Museum of Indianapolis.

Each child in attendance receives a book, Fever items, a ticket to the Fever home opener and the opportunity to win Fever autographed memorabilia.

Bounce Back To School

A component of the Read to Achieve Program, the Indiana Fever Bounce Back to School Attendance Program was created to both recognize and maintain good attendance practices in our young fans throughout the state of Indiana.

Simply by attending classes on the first day of the school's 2011-12 academic year, students qualify to participate in the program and will receive (1) a complimentary ticket to an upcoming Fever game at Conseco Fieldhouse, (2) special in-game recognition of schools with participating students and (3) additional lower level tickets at a discounted rate for parents, friends and family.



Indiana Fever Choices for Champions: Put Up Your Defense Against Bullying event will take place August 25 at 9:30 a.m.

PROLIANCE ENERGY BACKPACK ATTACK

A component of the Read to Achieve Program, the Indiana Fever & Proliance Energy helps support the Backpack Attack. Since 1999, Backpack Attack has collected more than 2.1 million school supplies for children in the Indianapolis Public Schools (IPS) as well as other schools in Marion, Boone, Hancock and Hendricks counties.

The Indiana Fever and Proliance Energy teams up to host this event at the Fever game before school begins. Fans donate school supply items, and in return receive a FREE Pepsi product. In addition, employees of each organization host internal collections to help support the effort.

FEVER READING AND LEARNING CENTER

As part of the Indiana Fever Education Initiative, the Fever, WNBA and Toyota sponsored a Fever Reading and Learning Center renovation for the 2009 WNBA Finals as part of the Toyota Project Rebound Program.

The Fever Reading and Learning Center provides books and technological resources to kids at the Boys and Girls Club of Indianapolis Lilly Unit to implement the WNBA's national reading initiative, Read to Achieve, at the local level. This center also provides a fun place to learn and do homework.

Toyota Project Rebound

Now in its third season, Toyota Project Rebound is a community initiative established by the NBA and Toyota. To date the program has created over 50 hands-on community service projects all hosted by NBA, WNBA and D-League teams, which include court refurbishments, the creation of Learn & Play Centers,

and other Legacy Projects providing youth safe places to live, learn or play. The Toyota Project Rebound contest (formerly Court of Dreams) will be the 7th season for this ticket-based incentive program for local community groups.

IPS VALUES FOR LIFE CELEBRATION

In partnership with Indianapolis Public Schools, the Pacers and Fever host the IPS Values for Life Celebration at Conseco Fieldhouse.

The purpose of this celebration is to recognize & encourage the over 8,000 students who demonstrate Indianapolis Public Schools Four Core Values of Excellence, Scholarship, Respect and Courage.

The 2011 celebration included appearances from Dr. Eugene White, Superintendent of Public Schools, Pacers COO Rick Fuson, Indianapolis Mayor Greg Ballard, Pacers players Dahntay Jones, A.J. Price, Lance Stephenson and Fever player Shyra Ely. Students were welcomed to Conseco Fieldhouse by 100 Best Buy volunteers cheering their success and music from the Northwest vs. Arlington High School drumlines. In addition, students were treated to a variety of entertainment from Boomer's Dunk Show, Radio Disney and the Chicago Boyz! All students in attendance received an IPS Values for Life T-shirt and tickets to an Indiana Fever game.

SERVICE

WELL DUNN AWARD

As part of Pacers Sports & Entertainment's Citizenship Initiative the Indiana Fever and head coach Lin Dunn recognize Indiana citizens who have done well in the community at five of the Fever home games through the Well Dunn Award presented by Harrison College. Everyday Indiana citizens make an overwhelming impact on the lives of others and make lasting contributions to our community and our state.

Each award recipient receives four tickets to a Fever home game, where they are recognized during a special on-court presentation. In addition, each recipient also receives a special memento and commemorative photo.

KROGER BALL EXCHANGE

As part of the Kroger Ball Exchange, each Fever home game the Indiana Fever and Kroger allow 11 children to receive an autographed basketball from an Indiana Fever player during the player introductions. In addition, each child receives a Kroger Ball Exchange t-shirt.



FEVER FRIENDS

In partnership with Big Brothers Big Sisters of Central Indiana, the Fever match young boys and girls with an adult mentor to attend Fever games throughout the season. Through this program, Fever players interact with kids and serve as role models. Fever Friends, which started during the inaugural Fever season, partnered exclusively with Big Sisters of Indiana prior to 2003. Since the Big Brothers and Big Sisters programs merged, the Fever began hosting boys and girls.

GO GREEN

As part of the Pacers Sports & Entertainment Citizenship Initiative and WNBA Go Green Initiative, the Fever hold a Go Green Night to raise awareness and educate fans about making greener decisions. Conseco Fieldhouse, Indiana Pacers, Indiana Fever and the Pacers Foundation are leading by examples being committed to making greener decisions.

The WNBA is committed to a long-term environmental plan through the implementation of sustainable business practices and procedures that decrease the league's carbon footprint and contribute to a clean, healthy environment.

The 2011 WNBA Go Green game will be held on Saturday, June 25 against Connecticut at 7:00 p.m.

SEASON OF GIVING

As part of the Pacers Sports & Entertainment's Citizenship Initiative, the Indiana Pacers and Indiana Fever celebrate a "Season of Giving" during the year with a variety of community outreach efforts throughout the month to give back to the community that has given so much to us.

The 2010-11 Season of Giving included events such as the "Come to Our House" Thanksgiving Dinner, Children's Hospital Visits, Catch the Holiday Fever and Shop with a Pacer.

CATCH THE HOLIDAY FEVER CHRISTMAS PROGRAM

The Catch the Holiday Fever Christmas Program, presented by Pacers Sports & Entertainment and Tamika Catchings' Catch The Stars Foundation culminates in a special Christmas party prior to a Pacers game in December. Approximately 100 children from families selected by the United Christmas Services of United Way of Central Indiana are sponsored by PS&E and Catch the Stars Foundation. At the Christmas Party the children open their gifts, receive goodie bags and special visits from Indiana Fever star Tamika Catchings and, of course, Santa Claus! Each family is a guest of the Pacers home game.

CHILDREN'S HOSPITAL VISITS

As part of the Pacers Sports & Entertainment Community Spirit Initiative, members of the Indiana Pacers team, Indian Fever and coaching staff, including mascots Boomer and Bowser, along with members of the Indiana Pacemates, visit area children's hospitals to help lift the spirits of those children and their families.

Hospital visits include the Peyton Manning Children's Hospital at St. Vincent, Riley Children's Hospital, Community Hospital North and Methodist Children's Hospital.

In 2009 the Indiana Pacers once again teamed up with Cheryl & Co. for the hospital visits, where each patient received a Boomer or Bowser plush doll, as well as a Pacers t-shirt and the opportunity to take a photo or get an autograph from their favorite player or Pacemate. In addition, Cheryl & Co. provided a special batch of cookies to the children at each hospital.

PLAYERS IN THE COMMUNITY

The WNBA connects with fans of all ages through extensive community outreach. As the league marks the 15th season of the WNBA, the players continue to be recognized for their commitment and dedication to fans in cities across America. The WNBA has three primary community initiatives: WNBA Fit, Read to Achieve and Breast Health Awareness. In addition to these initiatives, the WNBA honors players who are active in their communities with the WNBA Community Assist Award presented four times a year.

COMMUNITY ASSIST AWARDS

Indiana is fortunate to have had a number of outstanding female role models on the Fever roster that make unbelievable efforts to give back to the fans and the community.

The Fever has consistently had players win the Community Assist Awards. Tamika Catchings has been an off-season recipient as well as a five-time winner of in-season awards. Other

past winners include Katie Douglas, Niele Ivey, Nikki McCray, Kelly Schumacher and Natalie Williams. In all, Fever players have garnered WNBA Community Assist Awards on 12 occasions.

Catchings won the inaugural Dawn Staley Community Leadership Award in 2007 for her work around Indiana and with her own Catch the Stars Foundation. The award signifies a WNBA player who is an excellent personal role model to younger children.



PS&E COMMUNITY SERVICE DAYS

This program is meant to emphasize one of the Core Purposes of PS&E - Serving Community by organizing four days per year when we "Outreach Together" as a company.

This program builds upon the work of the Community Relations Department and the Pacers Foundation. It allows employees to contribute in a real and consistent way to our community and brings the company together in a positive way to help others within our community

Since its inception in 2008, the staff of PS&E has contributed to organizations that include Creston Middle School, Danville Middle School, IPS #27, Triton Central Elementary & Middle School, Gleaners Food Bank, Second Helpings, Wheeler Mission, the Julian Center, Fay Biccard Glick Neighborhood Center and the Catch the Stars Foundation.

DONATIONS

As part of Pacers Sports & Entertainment's Citizenship initiative, the Indiana Pacers and Indiana Fever provide donations to events & fundraisers for non-profit organizations. Donation requests for an Indiana Fever item can be made at www.fevermvp.com/donate.

COMMUNITY TICKET BLOCKS

Kids love going to a professional sports event. For many of our kids, at risk or not, they might never get a chance to see the Pacers or Fever in action. A night out with a chaperone and a group of friends lets them see on-court athletic achievement. And it might just turn out to be instructive about the benefits of determination and perseverance.

All we know is that the kids have fun and laugh and let us into their lives for a night. And for us, that's a good start.

Our Community Ticket Block Program is open to all non-profit organizations. To request complimentary tickets through this program, you must provide your Tax ID #. Each season you must resubmit an online application form. Ticket donation requests can be made at www.fevermvp.com/tickets.

HEALTH

GET FEVER FIT

As part of PS&E's Health Initiative and WNBA Fit program the Get Fever Fit program presented by Kroger holds monthly Get Fever Fit clinics throughout the WNBA season. In these clinics, Fever coaches, players and/or Fever staff teach proper exercise techniques, show how being active can be fun with basketball drills and teach about healthy living styles including eating and exercise habits. These clinics are normally about one hour in length and vary in amount of children depending on gym size.

WNRA Fi

The WNBA will embrace its responsibility as the preeminent women's professional sports league with powerful role models to continue to deliver important messages and program related to the areas of health, fitness, nutrition and self esteem. WNBA Fit encourages teens and women of all ages to learn more about their bodies and the importance of physical fitness.

BREAST HEALTH AWARENESS

As part of PS&E's Health Initiative and WNBA Breast Health Awareness Initiative, the Indiana Fever hosts a special Breast Health Awareness Night presented by Community Health Network at a select Fever game.

During this special game, the Fever concentrates on bringing awareness to breast cancer. In conjunction with this promotion, the Fever conducts a health fair in Conseco Fieldhouse where several organizations distribute educational materials about breast cancer. Pink ribbons and other giveaways are distributed, and breast cancer survivors are recognized during the pregame ball exchange.

The WNBA Breast Health Awareness program focuses on generating awareness and educating women about breast cancer in addition to raising funds for the initiate. More than \$2 million was raised by the WNBA, its players and teams to help fight breast cancer through Breast Health Awareness programs.

The 2011 Fever Breast Health Awareness Game presented by Community Health Network will be held on Saturday, August 13 vs. New York at 7:00 p.m. Pink jerseys will be worn by the Fever players and auctioned off after the game in a live auction to raise money for the Community Breast Health Fund.

HEART HEALTHY NIGHT

As part of PS&E's Health Initiative, the Indiana Fever hosts Heart Healthy Night presented by Community Health Network at a select Fever game.

Heart Healthy Night encourages women to learn more about heart health, and raises awareness of the risks of heart disease in women.

A cardiologist from The Indiana Heart Hospital conducts a pregame seminar about heart health, and a Heart Health Fair is offered on the Main Concourse where fans can have their blood pressure tested among other screenings and public information opportunities.

The 2010 Heart Healthy Night Game presented by Community Health Network will be held on Friday, June 10 vs. New York at 7:00 p.m.

CHOICES FOR CHAMPIONS

The Indiana Fever Choices for Champions program returns for a third season. On August 25, the Fever will welcome local celebrities and community programs, along with Fever players, to talk about making healthy choices in life. Main topics will include bullying, building healthy relationships, "it's ok to be different," and Internet safety.

Those interested in the program may contact a Fever representative at (317) 917-2528.

FEVER FOR RESPECT

The Indiana Fever and Choose Respect have joined forces to implement Fever for Respect within middle school curriculums. Choose Respect is an initiative that encourages young men and women to make every effort in forming healthy and respectful relationships with one another. It is founded on the research maintained by the Center for Disease Control and Prevention (CDC). These relationships are especially important as young people get older and begin dating. Since 2007, the CDC has worked with the WNBA to promote this initiative to young fans. The Fever also works locally with INCASA to bring the "choose respect" message to Indiana youth.

PACERS YOUTH BASKETBALL

The Pacers Youth Basketball program is a community-wide initiative of the Indiana Pacers, the Indiana Fever and Pacers Sports & Entertainment which solidifies PS&E as a leader in supporting youth basketball in Indiana. With a vision toward the future, it is geared primarily toward youth ages 4 to 18. The program provides a long-term commitment to help provide structure, organization and teamwork to youth programs by offering a direct association with the local pro basketball team; lending playing and coaching expertise with 1-on-1 interaction; and providing an easier and enhanced opportunity to participate in Pacers and Fever events.

PACERS FOUNDATION, INC.

Behind every statistic is a story about a kid, at-risk of going under, who needs help.

From abuse to obesity to drugs, Indiana's kids face tremendous obstacles. That is why the Pacers Foundation gets involved early and often. We fund programs that teach kids how to make winning life choices

Pacers Foundation has contributed millions of dollars in contributions, community partnerships, scholarships and tickets to Pacers and Fever games.

But there is still a lot of work to be done. We need your help to assist our needlest communities and give Indiana's at-risk kids a winning shot in life.



We give communities the power to change by partnering with community-based organizations and corporations. These partnerships enable us to leverage your donations for greater impact.

Pacers Foundation partnered with the Greater Indianapolis Chamber of Commerce to support Common

Goal, a program designed to raise the Marion County high school graduation rate to 80 percent by 2012. The Pacers Foundation contributed \$500,000 toward this effort. When achieved, Marion County public schools will be among the top-performing urban schools in the nation

SCHOLARSHIPS

Scholarships help our communities. By focusing on kids who show promise in community service and academics, we are able to turn kids into future leaders. Their positive decisions have brought them this far. But they still need encouragement. And we provide that with two exceptional scholarships.

Be Outstanding: Team Up Scholarship presented by Veolia Water

In conjunction with corporate sponsorship, we recognize Indiana high school seniors for their outstanding service to the community.

Be an Achiever: Linda Craig Memorial Scholarship presented by St. Vincent Sports Medicine

Awarded to deserving undergraduate students enrolled in an Indiana college or university. We target students majoring in medicine or a related discipline who have completed at least four semesters.

BE A PART OF THE SOLUTION

We are not a traditional corporate foundation, supported solely by our corporate parent. We strongly believe that helping Indiana's youth make winning life choices requires all of us in the community to do our part. Therefore, we invite you to join us in this effort by making a financial contribution to Pacers Foundation and/or volunteering your time to help the non-profits we fund. In our view, the community's greatest challenges necessitate the community's best solutions. Join us and be part of the solution.

INDIANA FEVER BOWLING TOURNAMENT

Members of the Fever team and coaching staff serve up strikes at an annual bowling tournament which benefits the Be YOUnique Fund. Fever sponsors, season ticket holders and fans are treated to a night of bowling fun, pizza a silent auction and autographs from the Fever team and other celebrities.

The 2010 tournament raised nearly \$13,000 for the Be YOUnique Fund of the Pacers Foundation.

The 2011 event will be conducted August 3 at 6:30 p.m. at Pinheads in Fishers.





WNBA IN THE COMMUNITY

Through WNBA Cares, the WNBA is deeply committed to creating programs that improve the quality of life for all people, with a special emphasis on education, youth and family development and health and wellness.

NBA/WNBA FIT

The NBA/WNBA FIT platform is the league's comprehensive health and wellness program that encourages physical activity and healthy living for children and families through



grassroots programs and events. products related to health, fitness, nutrition and self-esteem. cooperation with well-

established health and wellness organizations, NBA/WNBA FIT informs, educates and engages children and families in healthy living practices.



DRIBBLE TO STOP DIABETES

Launched in January 2011, the 'Dribble to Stop Diabetes' campaign raises awareness of the American Diabetes Association's "Stop Diabetes" movement and addresses an

important piece of diabetes care and prevention physical fitness. The program will be aimed at using

the simple and



fun activity of dribbling a basketball as a way to promote healthy, active lifestyles and diabetes awareness, prevention and management during in-arena team nights.

WNBA GREEN

The WNBA is committed to a longterm environmental plan through the implementation of sustainable business practices and procedures that decrease the league's carbon footprint and contribute to a clean, healthy



environment. The WNBA Greening Initiative is an innovative program designed to reduce the environmental impact of the league's operations and events.

BREAST HEALTH AWARENESS

The WNBA Breast Health Awareness program has focused on generating awareness and educating women about breast cancer in addition to raising funds for the initiative.



WNBA READ TO ACHIEVE

The Read to Achieve campaign is a program that values reading and on-line literacy and encourages families and adults to read regularly with young children. The program includes special



reading time-outs, the donation of books and literacy materials to schools and community based organizations.

VACCINES FOR TEENS

Launched in February 2009, Vaccines for Teens is a national multimedia campaign designed to educate teens and their parents importance of



vaccination against meningitis, flu and pertussis. Press events are hosted by WNBA teams and joined by the Society of Adolescent Health and Medicine, sanofi pasteur and the NBA league office (including NBA Legend Bob Lanier). WNBA Legend Lisa Leslie is a campaign spokesperson.

JAMBA JUICE

In partnership with Jamba Juice, WNBA FIT will highlight both companies' commitment to promoting fitness/healthy promotional nutrition through joint activities with WNRA teams



COKE LIVE POSITIVELY CLINICS

In partnership with Coke, WNBA Cares will host five WNBA FIT Live Positively Clinics in priority markets. These fitness clinics will be led by Players or

Legends, for more than 75 youth.



The WNBA Breast Health Awareness initiative is celebrated each year by the Fever with a game to raise funds for cancer research.

MEET THE FEVER



Community



HEAD COACH LIN DUNN



The fourth head coach in Indiana Fever history, Lin Dunn is regarded as one of the most successful women's basketball coaches in history. Well-chronicled as one of the nation's foremost pioneers of women's basketball and one of its most prominent coaches and leaders, she has been a proven winner at both the college and pro levels, evidenced by three hall of fame inductions in 2010.

Dunn's coaching career preceded the passing of Title IX legislation in the 1970s. Her storied career includes trips to the NCAA Final Four and the WNBA Finals. A native of Dresden, Tenn., she was named to the Tennessee Sports Hall of Fame on Feb. 19, 2010. She was inducted into the Indiana Basketball Hall of Fame on April 24, 2010. She was inducted into her alma mater's athletics hall of fame at UT-Martin on Oct. 16, 2010.

A longtime college coach and former general manager and head coach of the Seattle Storm, Dunn returned to her position as head coach when she was named to guide the Fever on Dec. 12, 2007. Then the owner of 525 wins as a college and professional coach, Dunn shed the assistant title she had worn the previous four seasons in Indiana in order to return to the head coaching ranks

After three seasons as head coach of the Fever, she now boasts 585 college and pro wins and back-to-back visits to the WNBA Playoffs. She entered the 2009 playoffs as coach of the East's top seeded team, eventually guiding the Fever to her first-ever appearance in a WNBA Finals championship series.

She was the runner-up in balloting for the WNBA's 2009 coach of the year award. After a summer with the WNBA's best record from June through August, and a franchise-record 22 regular season wins, Dunn brought Indiana within minutes of the championship that has eluded her through nine WNBA seasons since 2000.

Dunn built what became a championship team in Seattle and appeared in three WNBA Playoffs as a Fever assistant. The 2008 WNBA Playoffs, however, were her first as a WNBA head coach. Her second WNBA playoff stint culminated in one of the league's most watched and most dramatic Finals series as Dunn's Fever fell to the Phoenix Mercury in a decisive fifth game.

Dunn's coaching resume includes four decades of coaching at the highest levels – the past 10 years in the professional ranks, between stints in Portland, Seattle and Indiana. Prior to her four seasons as a Fever assistant, Dunn served as head coach and general manager of the Seattle Storm, operating the city's expansion franchise from 1999 to 2002.

Dunn served in a scouting capacity for the Fever and former coach Nell Fortner during the 2003 season, and was added to the Fever staff in 2004 – allowing her to remain close to her Tennessee roots. She completed four seasons as an assistant coach with the Fever, the final three which saw Indiana match its franchise record with identical 21-13 records.

Before joining the Fever, Dunn built the Storm by drafting eventual league MVP Lauren Jackson and 2002 NCAA Player of the Year Sue Bird. In her final year with the Storm, 2002, she guided Seattle to a 17-15 record and the club's first appearance in the WNBA Playoffs. Dunn was runner-up as the WNBA's Coach of the Year.

It was with the Storm, at Conseco Fieldhouse coincidentally, that she recorded her 500th coaching victory, when Seattle defeated the Fever, 74-71 in overtime, on June 4, 2001.

Dunn's first assignment in professional basketball came with a midseason phone call to take over the coaching reigns of the American Basketball League's Portland Power during its inaugural campaign in 1996-97. She won her first game on the same night she was introduced as the head coach. A year later, Dunn led the Power on a worst-to-first run that culminated with a 27-17 record and a Western Conference championship. The remarkable turnaround earned Dunn the ABL Coach of the Year honor while guiding such stars as DeLisha Milton-Jones, Sonja Henning, Elaine Powell and former Fever center and two-time ABL MVP Natalle Williams. Portland was in first place at 9-4 when the ABL ceased operations two days before Christmas in 1998.

Her tenure in Portland not only continued the coaching success she has achieved at every level of her career, but also enhanced her profile off the court. In the fledgling league that preceded the WNBA, Dunn's charisma helped the Power to achieve the largest marketing revenue in the ABL and its second-highest attendance.

She is perhaps best known as the architect of the Purdue University women's basketball program, guiding the Boilermakers for nine seasons (1988-96) and collecting three Big Ten conference titles. She led the Old Gold-and-Black to seven NCAA Tournaments, four Sweet Sixteen appearances and a trip to the Final Four in 1994. In nine years at Purdue, she earned a 206-68 (.752) record and catapulted the school among the elite women's basketball programs in the country. She still is the program's winningest coach.

Dunn coached and recruited three Kodak All-Americans, three Big Ten Players of the Year and two Big Ten Athletes of the Year. Future WNBA stars that emerged from her tenure at Purdue were Summer Erb, Ukari Figgs, Stacey Lovelace, Michelle VanGorp and former Fever star Stephanie White.

Since her collegiate coaching career began at Austin Peay in 1970, she put together a remarkable 25-year record that includes a .635 career winning percentage at four schools (447-257). She left three of those schools – Purdue, Miami and Austin Peay – as the winningest coach in program history.

On the national level, she served on USA Basketball staffs for the 1992 Olympics and 1990 gold medal-winning World Championship and Goodwill Games teams. She was head coach of the 1995 bronze medal-winning USA Jones Cup team, and also served for eight years on the USA Basketball Team selection committee.

Prior to arriving in West Lafayette, she coached at Miami, Fla., from 1979-87. She posted a 149-119 (.556) record through eight seasons and was the first coach to award a scholarship to a women's basketball player. One of the last players she recruited, Frances Savage, was a Kodak All-American in 1992. She was named the Florida Coach of the Year in 1980-81.

After building a program at Austin Peay for five years, Dunn spent one season at Mississippi before taking the Miami job. She led the Rebels to a 25-15 record and a 12th-place finish at the AIAW National Tournament. Her club ended three-time national champion Delta State's 56-game winning streak and was named the Mississippi Coach of the Year.

Dunn also has earned induction into the athletic halls of fame at both Miami and Austin Peay. She served as chair of the Kodak All-America Selection Committee from 1982-88 and was president of the Women's Basketball Coaches Association in 1984-85.

Dunn earned a B.S. degree in health, physical education and English from Tennessee-Martin. A year later, she received an M.S. degree in physical education from Tennessee-Knoxville.

HEAD COACH LIN DUNN

DUNN'S CARFER FILE

COLLEGIATE	COACHING HISTORY	
YEAR	TEAM	POSITION
1970-71	Austin Peay (3-6)	Head Coach
1971-72	Austin Peay (6-4)	Head Coach
	Austin Peay (19-9)	Head Coach
	Austin Peay (19-10)	Head Coach
	Austin Peay (11-10)	Head Coach
	Austin Peay (9-16)	Head Coach
	Mississippi (25-15)	Head Coach
1978-79	Miami (10-13)	Head Coach
	Miami (18-16)	Head Coach
1980-81	Miami (24-15)	Head Coach
	Miami (19-10)	Head Coach
	Miami (14-13)	Head Coach
1983-84	Miami (19-12)	Head Coach
1984-85		Head Coach
1985-86	Miami (9-18)	Head Coach
	Miami (15-15)	Head Coach
1987-88	Purdue (21-10)	Head Coach
	Purdue (24-6)	Head Coach
1989-90	Purdue (23-7)	Head Coach
	Purdue (26-3)	Head Coach
	Purdue (23-7)	Head Coach
1992-93	Purdue (16-11)	Head Coach
	Purdue (29-5)	Head Coach
	Purdue (24-8)	Head Coach
1995-96	Purdue (20-11)	Head Coach

Record at Austin Peay – 67-55, .549 (six seasons) Record at Mississippi – 25-15, .625 (one season) Record at Miami (Fla.) – 149-119, .556 (nine seasons) Record at Purdue – 206-68, .752 (nine seasons) Career Collegiate Record – 447-257, .635 (25 seasons)

ABL & WNBA COACHING HISTORY

VEAR	TEAM	DOCUTION
YEAR	TEAM	POSITION
1996-97	.ABL Portland Power (9-9)	Head Coach
1997-98	.ABL Portland Power (27-17)	Head Coach
1998-99	ABL Portland Power (9-4)	Head Coach
2000	Seattle Storm (6-26)	Head Coach/GM
2001	Seattle Storm (10-22)	Head Coach/GM
2002	Seattle Storm (17-15)	Head Coach/GM
2004	Indiana Fever (15-19)	Assistant Coach
2005	Indiana Fever (21-13)	Assistant Coach
2006	Indiana Fever (21-13)	Assistant Coach
2007	Indiana Fever (21-13)	Assistant Coach
2008	Indiana Fever (17-17)	Head Coach
2009	Indiana Fever (22-12)	Head Coach
2010	.Indiana Fever (21-13)	Head Coach

Record at ABL Portland – 45-30, .600 (three seasons) Record at WNBA Seattle – 33-63, .344 (three seasons) Record at WNBA Indiana – 60-42, .588 (three seasons) Career WNBA Record – 93-105, .470 (five seasons) Career Pro Record – 138-135, .506 (nine seasons)

Overall College and Pro Coaching Record - 585-392, .598

USA BASKETBALL/INTERNATIONAL HIGHLIGHTS

- Bronze medal in 1992 Olympic Games in Barcelona (assistant coach)
- · Gold medal in 1990 World Championships (assistant coach)
- Gold medal in 1990 Goodwill Games (assistant coach)
- · Bronze medal in 1995 as head coach of the Jones Cup team

HONORS & ACHIEVEMENTS

- UT-Martin Athletics Hall of Fame, 2010
- Indiana Basketball Hall of Fame, 2010
- · Tennessee Sports Hall of Fame, 2010
- · Runner-up, WNBA Coach of the Year, 2009
- Runner-up, WNBA Coach of the Year, 2002
- · ABL Coach of the Year, 1998
- · ABL All-Star Game, 1998 assistant coach
- · Big Ten Conference Coach of the Year, 1989, 1991
- · Lafayette (Ind.) Woman of Achievement Award, 1990
- · Florida Coach of the Year, 1981
- · Mississippi Coach of the Year, 1978
- President of Women's Basketball Coaches Assoc., 1984-85
- Chair of Kodak All-America Selection Committee, 1982-88
- University of Miami Athletic Hall of Fame, 2003
- Austin Peay State University Athletic Hall of Fame, 1982

PERSONAL

Education: B.S. in health, physical education and English, University of Tennessee-Martin, 1969; M.S. in physical education, University of Tennessee-Knoxville, 1970

High School: Dresden HS Hometown: Dresden, Tenn. Born: 5/10/47 in Nashville, Tenn.

FEVER COACHING STAFF

GARY KLOPPENBURG ASSISTANT COACH



Gary Kloppenburg enters his fourth season as a Fever assistant coach. He was re-united with Lin Dunn, with whom he served for three seasons on the staff of the Seattle Storm from 2000-02, when he joined the Fever staff in 2008. Since his arrival, he has helped Indiana to three straight playoff appearances while remaining one of the WNBA's top defensive units.

Regarded for his expertise on the defensive end of the floor, Kloppenburg was previously on the staff of the NBA's Charlotte Bobcats where he served with Bernie Bickerstaff for three seasons. He was hired by Bickerstaff when the Bobcats were founded in 2004 – continuing a family bond established when Bickerstaff was in college, and strengthened when Gary's father Bob coached in the NBA with Bickerstaff in Seattle and Denver.

Kloppenburg has coached at virtually every level of college and professional basketball, ranging from his beginnings at a California community college and intertwined with jobs in the NBA, WNBA, Continental Basketball Association and internationally.

Prior to joining the Bobcats' staff as an assistant coach and advance scout, he was an assistant with the WNBA's Phoenix Mercury for one season after three years with Dunn in Seattle. He worked for the NBA's Toronto Raptors from 1997-99 after two seasons as an assistant coach and assistant director of player personnel in the CBA – first with the Rockford Lightning and then for the Quad City Thunder. Kloppenburg was the interim head coach for four games in 1999-00 with Rockford where he coached former NBA star Farl Bovkins.

In the summer of 1999, he was head coach for Panteras de Miranda of the Venezuelan Professional League, and he has conducted basketball clinics in Greece, Belgium, Iceland and Japan.

After graduating from UC San Diego in 1981, his coaching career began at Lassen Community College (Calif.) where he had successful stints as head coach with both the men's and women's teams. He guided the women's team for five seasons before taking over the men's program for six.

Also fluent in Spanish, Kloppenburg was born Jan. 6, 1953, and has three children – Sonja, Ian and Carlotta.

STEPHANIE WHITE ASSISTANT COACH



Stephanie White is in her first season as an assistant coach for the Indiana Fever. White, one of the original Fever players in 2000 and a member of the Fever's All-Decade Team announced in 2009, has coached in the college and pro ranks since 2003. She retired from the WNBA following the 2004 season.

White's hiring marks the first time the Fever has hired an assistant coach with

pro playing experience. White is re-united with Fever Head Coach Lin Dunn, the former Purdue coach who recruited White to the West Lafayette campus. White shares assistant coaching duties with Gary Kloppenburg who is in his fourth year with the Fever.

Most recently, White spent four seasons as an assistant coach with the Chicago Sky after previous stints as a college assistant at Ball State, Kansas State and Toledo. White also has parlayed her playing and coaching into a broadcasting career with the Big Ten Network and ESPN. She appears regularly on BTN's women's basketball studio show and provides game analysis for both networks.

"I am very pleased to have Stephanie back with our franchise," said Chief Operating Officer and General Manager Kelly Krauskopf, who executed a 1999 trade for White prior to the team's inaugural season. "I think she is one of the brightest young coaches in women's basketball. I knew that her high basketball IQ would transfer into coaching from her playing career. She will be a terrific addition to our staff."

"Stephanie is someone who is more than just a coach," said Dunn. "What makes her so very valuable is that she's not only had college and pro coaching experience, but she's a former player. She has been a winner all her life and she will make a very

immediate and positive impact on our franchise. I am sure our Fever fans will be excited to welcome her back into the Fever family!"

After leading Purdue to a national championship in 1999 and being drafted by the Charlotte Sting, White was eventually acquired by the Fever in a draft-day trade in December 1999 to lead her hometown team into its first season of existence. A former Indiana Miss Basketball and a Purdue All-American, White played four pro seasons with the Fever where she was a teammate of current Fever star Tamika Catchings.

She played five pro seasons between 1999-04, capping her career with the Fever for whom she was annually one of the club's top playmakers, 3-point artists and free throw shooters. She still ranks prominently among franchise leaders in games played, minutes, 3-pointers, assists, steals, 3-point percentage and free throw percentage. Her 93 percent free throw shooting in 2003 remains a Fever record.

White's legacy as a prep and college star made her one of the state's most popular figures even before she donned a Fever uniform. Beginning with a prep career at nearby Seeger Memorial High School, White set early standards for basketball excellence while becoming an Indiana icon. She averaged 36.9 points and 13.1 rebounds per game while being named the 1995 national high school player of the year. She led Seeger to a 92-7 record over four seasons and finished her prep career with an Indiana record 2.869 points.

She took her game to Purdue and averaged double-figure scoring for the Boilermakers in four straight seasons. As a senior she averaged 20.2 points and 4.5 assists per game while earning the 1999 Wade Trophy as the national college player of the year. She led Purdue to its first NCAA title and finished second in school history in points and assists. She has since been inducted into the Purdue Athletics Hall of Fame.

FEVER COACHING STAFF

CRAIG STULL ATHLETIC TRAINER



In his fourth year with the Fever franchise, Craig Stull is in his third season as the team's head athletic trainer.

An athletic trainer with St.Vincent Sports Performance, Stull was the Fever's assistant trainer in 2008 and has assisted with Indiana Pacers training duties during the winter. He served as an intern with the Indiana Pacers for two

seasons from 2003-05, and again during the 2008-09 NBA season.

A 2005 graduate of the University of Indianapolis where he received a dual degree in athletic training and exercise science, he has his master's degree in rehabilitation science from the California University of Pennsylvania, which he completed in 2009. He received the Pursuit of Excellence Scholarship from the National Academy of Sports Medicine to pursue the degree.

The 28-year-old Stull is an avid fan of the Chicago Cubs. He resides in Brownsburg with his wife Trina and 9-month old son Owen.

EMILY NOVITSKY STRENGTH COACH & PERFORMANCE SPECIALIST



Beginning her first season with the Indiana Fever is strength coach Emily Novitsky.

A performance specialist contracted with St.Vincent Sports Performance, Novitsky is responsible for the Fever players' overall strength, conditioning, flexibility and nutrition. She also represents St.Vincent while working with the USA Diving National Team and the

Indiana Ice (USHL) who are both based in Indianapolis.

She has served a variety of youth and professional teams, including the Robert Morris University men's hockey team with whom she worked in 2009-10 prior to arriving in Indianapolis.

Novitsky hails from Pittsburgh, Pa., and played softball at Slippery Rock University. She earned a bachelor's degree from Slippery Rock in 2009 and received a master's degree in human performance from the California University of Pennsylvania, in 2010.

Novitsky is a certified member of the National Strength and Conditioning Association, the National Academy of Sports Medicine and the American Red Cross.

#0 SHANNON BOBBITT



Position: Guard WNBA Years: 2 Height: 5-2 Weight: 130

Born: Dec. 6, 1985 in New York,

N.Y

High School: Murray Burgtraum

(New York, N.Y.)

College: Tennessee '08

Drafted: By Los Angeles, second round, 2008 WNBA Draft (15th

overall)

Acquired: Signed as a free agent,

2/14/10

Third-year point guard Shannon Bobbitt joins the Fever camp after two years with the Los Angeles Sparks.

PRO - WNBA

2009: In training camp with the L.A. Sparks, she made one preseason appearance before being waived. She had four assists, two steals, two rebounds and six points in a preseason game against San Antonio, 5/8.

2009: She played in all but one game, starting three of the 33 and averaging 2.2 points, 1.4 assists and 10.7 minutes per game. She scored in double figures once with 10 points on 4-of-6 shooting with a pair of 3-pointers in 17 minutes against the Washington Mystics, 7/11. The game with Washington was one of two in which she made a season-best two 3-pt FG. She was also 2-3 from beyond the arc on her way to eight points against Seattle, 6/26.

2008: As a rookie she played in 26 games for the L.A. Sparks, including 17 as a starter. She averaged better than four points a game (4.1 ppg) and led the team with 3.5 assists per game which ranked 16th best in the WNBA.

PLAYOFFS

2009: She made appearances in three of the Sparks' six postseason games, totaling nine scoreless (0-4 FG) minutes with one rehound

2008: A starter in all six of Los Angeles's playoff games, she averaged 4.5 points and 3.0 assists in 21.2 minutes per game.

PRO - OVERSEAS

2010-11: Beginning the season with Raanana Hertezilya in Israel, she averaged 14.4 points, 5.2 rebounds, 4.0 assists and 2.8 steals in five games. She scored 10+ points in four of those games, including a high of 22, 11/1. She moved onto play 14 games for Elitzur Maclaren Holon, averaging 16.9 points, 3.9 rebounds, 1.3 steals and 4.9 assists, which ranked third in the league. She scored 20+ points in each of her first three games for Elitzur Holon, averaging 23.7 points in those three contests. She contributed a season-high 26 points in a loss to Ramat Hen, 12/13.

2009-10: She began the season with Maccabi Ramat Hen, where in 11 games she averaged 11.8 points, 3.2 rebounds, 3.5 assists and 2.4 steals. Released in December, she signed with CCC Polkowice in Poland's PLKK. In the Polish League, she averaged 10.5 points, 3.6 assists, 1.3 steals and 2.3 rebounds in 12 games.

2008-09: Playing overseas for the first time as a pro, she averaged 13.2 points, 6.1 assists and 1.85 steals in 20 games for Botasspor in Adana, Turkey.

COLLEGE

After two seasons at Trinity Valley Community College, Bobbitt transferred to the University of Tennessee where she helped the Vols to back-to-back national championships.

2007-08: As a senior, she was second on the team in both scoring (9.9 ppg) and assists (3.3 apg). She scored 20+ points three times as a senior, including a career-best 27 points vs. Oklahoma, 11/15. She led the Lady Vols with her 20 points at South Carolina, 1/13, and then tallied 22 points vs. Florida. Her 78 3-pt field goals not only topped the Lady Vols for the season, but were the third most in a single season by a Tennessee player. She dealt 10+ assists once, handing out a career-best 13 vs. Gonzaga, 12/16. She averaged 1.66 steals per game and had at least one theft 20 times in 38 games.

2006-07: She was named to the NCAA Final Four All-Tournament team after averaging 9.5 points and 3.5 steals in the final two games of the season. She was also named to the Dayton Regional All-Tournament team after pouring in 14 points on perfect shooting from beyond the arc (3-3) against Ole Miss and scoring in double figures (11) for the third straight game against Marist in the Sweet 16. She drilled six 3-pt FG at Alabama to tie for the second most in a game in program history.

JUNIOR COLLEGE

In 2006 as a freshman, she led the Trinity Valley Cardinals to the NJCAA National Tournament and the 2006 Region XIV Championship with a 30-2 record overall and 18-0 mark in conference play. For her efforts, she was named the 2006 Women's Basketball Coaches Association (WBCA) Junior/Community College Player of the Year, and she also earned Kodak All-America honors. During her sophomore season, she handed out 211 assists to rank third in the nation (7.53 apg) and broke the 22-year old school record at Trinity Valley for her career in that category. While averaging 16.4 ppg, she ranked 27th in the nation in free throw percentage, knocking down 82.5 percent of her attempts (85-103). She ranked 28th in the nation with 91 steals (3.25).

PERSONAL

A native of Manhattan, she attended Murry Bergtraum High School in New York, where she helped to lead her team to two straight PSAL and State Federation titles. She averaged 13 points and eight assists per game as a prepster. She also starred at St. Raymond's before transferring to MBHS. As a sophomore at St. Raymond's, she was ranked as the second best player in the city behind former Tennessee teammate Nicky Anosike, who attended

Bobbitt teamed with Candace Parker in winning two NCAA titles at Tennessee, then played with her again in Los Angeles.

#0 SHANNON BOBBITT

St. Peter's. As a junior, she was a member of the Murry Bergtraum Lady Blazer squad that finished 30-0 and lay claim as the national high school champions. During her senior season, MBHS was 29-1 and finished third in the nation. She was named second-team all-state as a junior and first-team all-state as a senior. She was named to the NIKE Top 100 list, an adidas All-American and a finalist for the 2004 McDonald's All-America team. Shannon received her associate degree and graduated from Trinity Valley in June 2006, and majored in psychology at Tennessee. She has aspirations of some day becoming a nurse. While at Tennessee,

her long range basketball goal was to become the Most Valuable Player in the WNBA. She has never patterned her game after any one player, but takes bits and pieces from a number of players to form her own style. She lives by the motto, "play as if God is my only audience." She enjoys shopping and she lists hearing the crowd cheer "when I do a dribble move and score" as her biggest thrill in sports. Her seven siblings include: Anthony Jr., Tyrone, Stevie, Eugene, Shareese, Christopher and the late Jennifer. Her full name is Shannon Denise Bobbitt.

BOBBITT'S STATISTICS REGULAR SEASON

YR/TEAM	G-GS	MIN	FGM-A	PCT	3FGM-A	PCT	FTM-A	PCT	OR	DR	TR	AVG	AST	PF-DQ	ST	TO	BKS	PTS	AVG
2008 LA	26-17	552	35-127	.276	20-71	.282	16-22	.727	16	48	64	2.5	90	40-0	25	63	1	106	4.1
2009 LA	33-3	353	26-85	.306	8-37	.216	11-13	.846	11	22	33	1.0	46	34-0	15	28	1	71	2.2
WNRA (2)	59-20	905	61-212	.288	28-108	259	27-35	771	27	70	97	1.6	136	74-0	40	91	2	177	3.0

PLAYOFFS

YR/TEAM	G-GS	MIN	FGM-A	PCT	3FGM-A	PCT	FTM-A	PCT	OR	DR	TR	AVG	AST	PF-DQ	ST	TO	BKS	PTS	AVG
2008 LA	6-6	127	10-40	.250	6-19	.316	1-4	.250	3	6	9	1.5	18	19-0	5	8	0	27	4.5
2009 LA	3-0	11	0-4	.000	0-2	.000	0-0	.000	0	1	1	0.3	0	3-0	0	1	0	0	0.0
WNBA (2)	9-6	138	10-44	.227	6-21	.286	1-4	.250	3	7	10	1.1	18	22-0	5	9	0	27	3.0

BOBBITT'S CAREER HIGHS

Regular Seaso	on
MIN:	44, at MIN, 7/27/08
FGM:	4, at IND, 5/29/08
	vs. PHO, 7/6/08
	at WAS, 7/11/09
FGA:	12, vs. PHO, 7/6/08
	vs. SA, 7/14/08
	3, vs. PHO, 7/6/08
	at DET, 7/22/08
	8, vs. PHO, 7/6/08
	4, vs. DET, 6/11/08
	6, vs. SA, 8/30/08
	3, vs. MIN, 7/3/08
	vs. SA, 7/14/08
	5, at WAS, 7/11/09
	6, vs. MIN, 7/3/08
	at DET, 7/22/08
	10, at MIN, 7/27/08
	at HOU, 9/6/08
ST:	4, vs. MIN, 9/11/09
BKS:	1, vs. CHI, 6/18/08
	at NY, 7/9/09
PTS:	11, vs. PHO, 7/6/08

Playoffs

26, at SA, 9/27/08
3, at SEA, 9/23/08
12, at SA, 9/27/08
2, at SA, 9/27/08
6, at SA, 9/27/08
1, at SEA, 9/23/08
4, at SEA, 9/23/08
2, at SEA, 9/23/08
3, vs. SEA, 9/19/08
3, vs. SEA, 9/19/08
at SEA, 9/23/08
5, vs. SA, 9/25/08
2, at SEA, 9/23/08
at SA, 9/27/08
0
8, at SEA, 9/23/08



Position: Forward WNBA Years: 10 Height: 6-1 Weight: 167

Born: July 21, 1979 in Stratford,

New Jersey

High School: Duncanville (Duncanville, Texas)

College: Tennessee '01

Drafted: By Indiana, first round, 2001 WNBA Draft (3rd overall)

Indiana's "do-everything" forward returns for her 11th season in the WNBA after registering perhaps her finest year as a pro and earning an unprecedented fourth WNBA Defensive Player of the Year Award in 2010...Catchings led the Fever in points per game, rebounds, assists and steals in each of her first six active pro seasons and again in 2010 - no other WNBA player has led her team in as many categories in even one of those seasons...named the WNBA's Defensive Player of the Year in 2005, 2006, 2009 and 2010 ... second in WNBA MVP balloting the past two seasons, she has finished among the top three in balloting for the WNBA MVP Award in five of her nine active pro seasons...she has finished among the top five in MVP balloting in 8 of 9 active seasons, asserting herself as one of the world's premier players...she has scored in 279 of 280 games played in her pro career...she is a six-time WNBA All-Star and eight-time All-WNBA recipient...she has earned WNBA Player of the Week honors 14 times, third in WNBA history.

She has averaged 16.7 points, 7.6 rebounds, 3.7 assists and 2.5 steals per game during her career...she is the only player in WNBA history to rank among Top 25 all-time leaders in points (4,665, 8th), rebounds (2,134, 8th), assists (1,032, 10th), steals (708, 2nd) and blocks (248, 14th)...she also ranks among WNBA career leaders in free throws made (1,290, 4th) and 3-point field goals made (421, 9th)...she averages more steals per game (2.53) than any player in WNBA history with more than two seasons...among all-time steals leaders, she trails just Ticha Penicheiro (728) to begin the 2011 season...Catchings owns four of the top five single-season steals figures in league history and in 2009 finished just one shy of Teresa Weatherspoon's league record of 100 in a season (94 in 2006; 94 in 2002; 90 in 2005; 99 in 2009)...a member of the WNBA's 10th Anniversary All-Decade Team, awarded in 2006, she is the only player in WNBA history to ever rank in the league's top 10 in scoring, rebounding, assists, steals and blocked shots in the same season...Catchings, though, has done it twice - in 2002 and 2006...she has posted double-doubles in nearly one-fourth of her professional games (68-of-280).

Catchings is a two-time Olympic gold medalist for the United States, medaling at the 2004 Olympics in Athens, Greece, and again in 2008 in Beijing, China...she also helped the United States to a goal medal in the 2010 World Championships in Czech Republic...off the court, Catchings is one of the country's most highly-regarded citizenathletes...within the past year, she was voted a Top 5 Finalist for the United Nations NGO Positive Peace Award and one of ten "Dream Team for Public Service" finalists for the Jefferson Award for outstanding service by an athlete...she was invited to President George W. Bush's State of the Union Address in 2004 and was named a finalist for the 2006 Wooden Citizenship Cup, presented annually to the nation's top professional athlete who exhibits outstanding community service...she was the 2008 female recipient of the Rotary Club of Tulsa Henry P. Iba Citizen-Athlete Award...she was the first recipient of the WNBA's Dawn Staley Leadership Award, presented in 2008 to the player who best exemplifies the characteristics of a leader in the community and reflects Staley's leadership, spirit, charitable efforts and

love for the game...Catchings is the current president of the WNBA Players Association.

PRO - WNBA

2010: The WNBA's MVP runner-up for a second straight season, Catchings posted perhaps the finest year of her career... an 18.2-point scoring average was her best since 2003 and her 48.4 percent shooting clip easily the best of her career...she shot a career-high 44.8 percent from the 3-point stripe and led the WNBA in steals (77) for the fourth time...she recorded a season-high 30 points during a 95-93 win over eventual East champion Atlanta, 8/6...she posted eight double-doubles in 34 games and twice was named the Eastern Conference Player of the Week...in addition to being named to the All-WNBA First Team and WNBA All-Defensive Team, she received the league's Kim Perrot Sportsmanship Award...Catchings represented the USA in the Stars at the Sun midseason classic featuring stars of the WNBA against the USA Basketball National Team, preparing for the World Championships.

2009: The WNBA's MVP runner-up started in all 34 games...she averaged 15.1 points, 7.2 rebounds, 3.1 assists and 2.9 steals per game...Catchings won her third WNBA Defensive Player of the Year award and was only one steal from tying the WNBA record for most steals in a season (100)...she was also named to the All-WNBA First Team and the WNBA All-Defensive Team...along with teammate Katie Douglas, Catchings was an All-Star starter...Catchings was named Eastern Conference Player of the Week for the week ending on 6/28...she led the team in rebounds, steals and assists, and was second on team in scoring...Catchings shot a career-high .873 from the free-throw line...she ranked first in the WNBA in free throws made...she was sixth in the WNBA with seven double-doubles...Catchings had six steals in a game five different times.

2008: In an abbreviated season due to injury and rehabilitation, Catchings started 17 games in 25 appearances...she averaged 13.3 points and 6.3 rebounds per game...she scored in double-digits in 17 of 25 appearances, and scored 20 points or more in five out of six games during the final stretch of the regular season...she posted identical double-doubles (20 points, 10 rebounds) in back-to-back games at Detroit, 9/5, and Atlanta, 9/8, to open the month of September...despite a shortened season, she still was named to the WNBA All-Defensive Team for the fourth straight season...her 1.96 steals per game was fifth in the league...Catchings shot a career-best 43.2 percent from behind the arc in 2008, second-best on the team and fourth in the WNBA.

2007: Catchings averaged 16.6 points, 9.0 rebounds, 4.7 assists and 3.1 steals per game while starting in all 21 of her appearances...she was having perhaps the best season of her career, including career-high averages in rebounds and assists before she injured her left foot (partially torn plantar fascia) vs. Detroit, 7/20...she missed the final 13 games of the regular season...the Fever was 5-8 in her absence...she was named All-WNBA second team and was a first-team selection to the WNBA All-Defensive team for the third straight season...she posted a season-high 26 points to go with 14 rebounds in

a win at Detroit, 6/16...she had a season-high 15 rebounds one night earlier against Phoenix, 6/15...she had 22 points, 13 rebounds and six assists to go with two steals in 37 minutes vs. Chicago, 7/18...the game vs. the Sky represented her seventh double-double of the season and the 50th of her career...despite missing 13 games, she led the WNBA in steals for a third consecutive season.

2006: Catchings averaged 16.3 ppg and 7.5 rpg, to go with a league-leading 2.94 spg to earn her second consecutive Defensive Player of the Year Award...she earned First Team All-WNBA honors, and was named at midseason to the WNBA's 10th Anniversary All-Decade Team...she was the leading vote-getter for the WNBA All-Star Game, but was unable to play due to a heel injury...she scored a season-high 30 points, snared nine rebounds with three assists and three steals in an overtime win at New York, 6/13...in the same game, she broke a 78-78 tie on a jump shot with just one tenth of a second left in overtime...Catchings was named the WNBA Player of the Week for the ninth time in her career, as she was honored for the week ending 7/30...she scored 20+ points nine times and scored in double figures in all but four games, including each of the last 17...her 165 FT and 204 FTA both were second in the WNBA...she topped the league in steals with 94, which tied her own mark for the second-highest figure in WNBA history...she helped the Fever to a total of 355 steals, the highest figure by a team in WNBA history...she missed two games early in the season (at Houston, 5/31, and at Minnesota, 6/2) due to a sprained right arch they were the first games she had missed in her WNBA career.

2005: Catchings started all 34 games and led the Fever to the Eastern Conference Finals, averaging 14.7 ppg, 7.8 rpg, 4.2 apg and 2.6 spg...she was named the WNBA's Defensive Player of the Year and a member of the WNBA All-Defensive First Team...she led the league with 90 steals while no other player in the WNBA had more than 67 thefts...she finished with a club record 143 assists in 2005...she had a season-best eight steals against Connecticut, 7/13...it was the most steals by any player in the WNBA in 2005...she tied a Fever record with three consecutive double-doubles, 7/26-7/31, and fell one rebound short of her fourth in a row vs. Seattle, 8/4...she led the WNBA with 193 free throws attempted and ranked second in the league with 152 free throws made...she set team single-game records for free throws made and attempted, shooting 15-17 vs. Phoenix, 5/24...she scored 20+ points a team-high 10 times, including a season-best 28 points vs. Phoenix, 5/24...she was named the WNBA Player of the Week three times, being so honored for the weeks ending 6/19, 7/17 and 8/21...she led the Fever in points, rebounds and assists in the same game 10 times...she set a franchise record with 10 offensive rebounds vs. Charlotte, 8/20...that was the most offensive rebounds by any player in the WNBA in 2005 and was two short of the league record.

2004: Highlighted by her gold medal appearance in the Olympics in August, Catchings appeared in all 34 games for the Fever and started in 33, missing a start only against San Antonio, 9/10, after sustaining a toe injury in practice...the missed start snapped a string of 96 consecutive starts dating to the opening game of 2002...she was named second team All-WNBA after leading the Fever in points (16.7), rebounds (7.3), assists (3.4), steals (2.0) and blocks (1.1)...she finished fifth in the WNBA in scoring, fourth in rebounds and fourth in steals per game...she recorded five double-doubles and scored in double figures in all but three games...she saved her best game for the season finale at Connecticut, 9/19, by scoring 30 points with nine rebounds, four assists and four steals...she shot 10-12 at the free throw line, and tallied 21 points in the second half...she was twice named the WNBA's Player of the Week for the weeks ending 6/7 and 6/21.

2003: For the second straight season, Catchings was the runner-up in balloting for the league's MVP and Defensive Player of the Year Awards...she was named First Team All-WNBA and was the leading scorer (17 points) in the WNBA All-Star Game, 7/14...she started and scored in all 34 games averaging 19.7 ppg, including an average of 22.0 ppg during July and 20.0 ppg during August...she twice matched her own franchise record by scoring 204 points in four consecutive games...she had 10 games with double-figure points and rebounds...she matched a career scoring high with 32 points, and

added a game-high 14 rebounds, in the Fever's first-ever win at Madison Square Garden, 8/22...she had 25 points and a career-high 16 rebounds in a double-overtime win at Connecticut, 6/26...she outdueled Chamique Holdsclaw and led the Fever to a pair of dramatic road wins at Washington, just five days apart in July...after scoring 29 points on 7/24, she added 30 points during a 92-91 overtime game, 7/29...Catchings' spinning baseline floater off the glass as time expired overshadowed Holdsclaw's apparent game-winning basket just seconds earlier, 7/29...she led the WNBA with 35.6 mpg...she finished second in the WNBA in steals and third in scoring.

2002: The WNBA Rookie of the Year, she was runner-up in voting for the league's MVP and Defensive Player of the Year Awards...she became the first Fever player ever to be named to the All-WNBA First Team...she ranked in the WNBA's top 10 in points, rebounds, assists, steals and blocks...in addition to being the only player in the WNBA to lead her team in points, rebounds and assists, she led the Fever in steals, blocked shots, minutes played and 3-pt FG...she led the team in scoring 21 times, rebounding 23 times and in assists 16 times...she led the WNBA in steals (2.94 spg)...she tied a WNBA record with nine steals against Minnesota, 7/26...she was the first Fever player to score 30+ points, scoring a team-record and career-high 32 points vs. New York, 6/8...she matched that total against Orlando, 8/7...she grabbed a season-high 15 rebounds against Charlotte, 8/3...she ranked second in the league in 3-pt FG with 76...her 193 attempts from long range led the league...she set a WNBA record by hitting all six of her 3-pt FG at Orlando, 7/3...those six 3-pt FG set a franchise record and tied the most by any player in the WNBA in 2002...she logged just 11 minutes after being elbowed in the nose by Miami's Ruth Riley, 7/12...that elbow resulted in a broken nose, but she did not miss any games and was one of two Fever players to start all 32 games...the first Fever player to start a WNBA All-Star Game, she scored a team-high 12 points with nine rebounds, one assist, one steal and four blocked shots...those blocked shots tied the All-Star Game record.

2001: She did not play due to a torn anterior cruciate ligament in her right knee suffered during her senior season at Tennessee...she tore cartilage (medial meniscus) in her right knee during the Fever's practice in Houston, 7/5, and underwent surgery, 7/9.

PLAYOFFS

Catchings owns career playoff averages of 17.5 ppg, 9.7 rpg, 4.0 apg and 2.3 spg...she averages a double-double in one out of every two playoff games...in 31 career playoff games, she has posted 17 double-doubles including 6 in 13 games the past two seasons...she has appeared in every playoff game in Fever history.

2010: Catchings averaged 18.7 points and 8.7 rebounds in a threegame series against New York...she led the club with 18 points and six assists in a Game 1 loss at N.Y., 8/26...she led the Fever with 17 points and 13 rebounds in a Game 2 win at Conseco Fieldhouse...she scored 21 points in a decisive Game 3 defeat.

2009: Catchings started in all 10 games, averaging 17.2 points, 10.4 rebounds, 5.4 assists, 3.3 steals and 1.4 blocks per game...among WNBA playoffs leaders, she ranked first in assists and steals per game, second in rebounds per game and fifth in blocks per game...Catchings had a WNBA leading five double-doubles in the postseason...in two games in the Eastern Conference Semifinals, Catchings averaged 25 points per game...in her first WNBA Finals appearance, Catchings averaged 16.2 points in five games with an eye-popping 9.6 rebounds, 6.6 assists, 3.2 steals and 1.6 blocks per game....Catchings had one of her best games of the postseason against Washington, 9/19, in Game 2 of the Eastern Conference Semifinals, registering 24 points, 16 rebounds, five assists, four steals and a playoff career-high four blocks...in Game 2 of Eastern Conference Finals against Detroit, 9/25, she had a playoff career-high six steals...she fell one rebound short of a triple-double in Game 2 of the WNBA Finals at Phoenix, 10/1, finishing with 19 points, a playoff career-high 11 assists, nine rebounds and two steals...Catchings was first on the team in scoring, rebounding, assists, steals and blocks during the postseason.

2008: In three games of the conference semifinals against Detroit, Catchings averaged 20.3 points, 7.7 rebounds, 6.0 assists and a steal per game. She posted 27 points in an overtime road win in Game 2.

2007: Playing for the first time since a mid-season injury, Catchings posted four consecutive double-doubles to lead the Fever into the Eastern Conference Finals...in Game 1, she played 46 minutes while scoring 14 points with 20 rebounds and seven assists in a triple-overtime loss at Connecticut, 8/23...it was the second-best rebounding figure in WNBA Playoffs history...she followed with 15 points, 13 rebounds and six assists in Game 2, 8/25, and 30 points and 13 boards in a decisive Game 3 overtime victory, 8/27...bringing the Fever back from a WNBA Playoffs-record 22-point deficit, she made 16 of 17 free throw attempts in Game 3, for the second-most free throws made in playoff history...in Game 1 of the Eastern Finals, she posted 22 points and 11 boards in a win over Detroit, 8/31...near halftime of Game 3, she crumpled to the floor with a right Achilles tear.

2006: She averaged 14.0 ppg and 6.0 rpg in a two-game series against Detroit, despite spending most of the second half of Game 2, 8/19, in the training room with a concussion.

2005: Catchings paced the Fever with 17.3 ppg and 9.3 rpg...she had a season playoff-high 21 points and played 44 out of 45 minutes in an overtime loss at Connecticut which closed the series...her 3-pt FG with 18.6 seconds left in regulation, sent the game into overtime.

2002: In three games against New York, she averaged 20.3 ppg, 10.7 rpg and 2.3 apg...in the series opener, she shot 11-of-19 overall with four 3-pointers for 29 points...she collected 11 rebounds and handed out four assists with three steals...she scored 20 points and grabbed a postseason-high 14 rebounds in Game 2 at New York. 8/18.

PRO - OVERSEAS

2010-11: Catchings averaged 13.0 points and 6.7 rebounds while playing 11 games for Galatasaray and helping the club to the Turkish Finals against four-time champion Fenerbahce.

2009-10: Catchings played for Galatasaray in the Turkish League alongside Fever teammate Katie Douglas.

2008-09: Catchings led her team in Poland (Lotos Gdynia) to the Polish League title by averaging 14.7 ppg (fifth in PLKK)...she was named PLKK Player of the Year by Eurobasket.com.

2006-07: Catchings played for Woori Bank Hansae of the WKBL (Korea) and finished her season with a scoring average of 28.1 ppg.

2005-06: Catchings split her time between Russia and Korea...she competed for Spartak Moscow in November and December...in January, she resumed her position with Woori Bank Hansae of the Women's Korean Basketball League...she returned to Spartak Moscow in late March during the club's participation in the EuroCup playoffs.

2003: A week after ending her WNBA regular season, Catchings returned to Korea to help Woori Bank Hansae to a summer title in the WKBL...she scored 23 points with 25 rebounds and eight assists in the final game as Woori Bank won the championship series, 3-1.

2002-03: Following her rookle season in the WNBA and her parlicipation with Team USA in the FIBA World Basketball Championship for Women, Catchings led the Woorl Bank Hansae to a 14-6 record and the regular-season title in the WKBL...in Korea, she averaged 24.3 ppg, 9.9 rpg and 3.5 spg...she was named the All-Star Game MVP and led the league in points and steals.

INTERNATIONAL

2010: Catchings helped the U.S. to a gold medal in the FIBA World Championships, conducted in Czech Republic...averaging 19.3 minutes per game, Catchings averaged 8.8 points and 2.8 rebounds in the tournament.

2008: In her second Olympics with Team USA, Catchings appeared in all eight games of the Olympic Tournament and claimed her second Olympic gold medal...Catchings led the U.S. with 14 steals in the tournament, while averaging 6.8 points and 4.4 rebounds per game...she shot 72.4 percent from the floor to lead the U.S.

2006-07: Catchings led the U.S. in points (12.8), rebounds (9.0) and steals (3.8) during the Senior Women's National Team's 2007-08 training camp four-game tour in Italy...she was second on the team with 1.5 apq.

2006: Catchings was a starter for the United States while earning a bronze medal at the 2006 FIBA World Championship for Women conducted in Sao Paulo, Brazil...the team finished 8-1 in the tournament, falling to Russia in a semifinal game and downing Brazil for the bronze medal...Catchings finished the tournament averaging 7.0 ppg and 6.9 rpg...her 18 steals led the U.S.

2004: Catchings won her first Olympic gold medal while starting every game for the United States in Athens, Greece...sixth on the team in scoring (6.9 ppg), Catchings was solid in multiple categories for the U.S. – first in minutes (24.8), steals (2.8) and free throw percentage (.833) and third in rebounds (5.4)...Catchings posted 11 points and a game-high five steals in a semifinal win over Russia, 8/27...she had one point, five boards, a block and two steals in the gold medal-win over Australia, 8/28...she finished with an Olympic-high 14 points against Spain, 8/20.

2002: Following the 2002 WNBA season, she helped lead the U.S. National Team to a gold medal in the FIBA World Championship for Women held in China...in the World Championship, she averaged 10.0 ppg and was second on the squad with 5.7 rpg...she was the team's top outside threat, nailing a team-high 13 3-pt FG in nine games, shooting 48 percent beyond the arc.

COLLEGE

2000-01: She led her team in scoring (15.1 ppg) and rebounding (8.6 rpg) before suffering a season-ending torn right ACL (17th game of the season)...she led Tennessee to a 16-1 record and a No. 2 national ranking before the injury...she was a Kodak All-America recipient for the fourth consecutive season, then one of only four women ever to be named four times...she became just the second member of the Lady Vols to score 2,000+ points and grab 1,000 rebounds...she finished her college career ranked third in the school's history in points (2,113) and rebounds (1,004) and second in steals (311) and blocked shots (140)...she posted 33 career double-doubles...she graduated with honors a semester ahead of her class with a bachelor's degree in sport management, 12/00...a 2001 Academic All-SEC honoree, she earned a perfect 4.0 GPA during her final undergraduate semester.

1999-00: She was a consensus All-American and received merous honors following her junior season, including the Naismith National Player of the Year Award while guiding the Lady Vols to the NCAA Championship game for the second time in her four college seasons...she received an ESPY Award as the 2000 College Player of the Year...she scored double figures 32 times and grabbed double-digit rebounds 11 times while recording nine double-doubles...she led her team in scoring (15.7), rebounding (7.9) and steals (2.5).

1998-99: She was named to the Kodak All-America Team for the second time...she also was named to The Associated Press All-America Team, as well as Sports Illustrated, The Sporting News and Women's Basketball Journal All-America Teams...she was a member of the SEC's All-Academic Team...starting all 34 games, she scored double-figure 29 times and recorded eight double-doubles...she was second on the team in scoring (16.6), rebounding (7.3) and assists (95)...she led the team in steals (88)...she scored a career-high 38 points in 27 minutes against Florida in the SEC Tournament, just two points shy of the SEC Tournament record.

1997-98: She joined Holdsclaw as the second member of the Lady Vols to be honored as a Kodak All-American as a freshman...she celebrated her first SEC title with spots on the All-Tournament, All-SEC and All-Freshman Teams...she was selected as Freshman of the Year by the U.S. Basketball Writers Association, The Sporting News and the SEC coaches...she was named to the All-Final Four Team, as her team won the national championship...she scored double figures 36 times, grabbed double-digit rebounds nine times and recorded nine double-doubles...she scored a school freshman record 711 points and tallied a Tennessee freshman record 35 points against DePaul.

PERSONAL

Her nicknames are Mik, Mika or Catch...she earned a master's degree in sports studies at the University of Tennessee, completing commencement exercises, 5/6/05...she attended Duncanville High

School in Duncanville, Texas...she considers her family as the only role models she'll ever need...while in the seventh grade, she decided to pursue a career in basketball...she is an avid poetry writer and lists her favorite author as E. Lynn Harris...she wears No. 24 because her father, Harvey, who played in the NBA, wore 42, her brother wore 21, which is half of 42 and her sister Tauja (who played at the University of Illinois) wore 12, which is opposite of 21 and half of 24... Tauja was a standout college player at Illinois and was drafted in the Third round (#37 overall) by the Phoenix Mercury in the 2000 WNBA Draft...if she could play against any NBA player it would be Alonzo Mourning, because "I have always admired him. He has definitely shown the heart and determination of a true champion"...within the past year, she was voted a Top 5 Finalist for the United Nations NGO Positive Peace Award and one of ten "Dream Team for Public Service" finalists for the Jefferson Award for outstanding service by an athlete...she earned honorable recognition in January 2004 when President George W. Bush extended a personal invitation to the State of the Union Address at the U.S. Capitol, where she spent the evening with Laura Bush and other honored guests...she joined the Philadelphia Eagles' Donovan McNabb and the Atlanta Braves' John Smoltz as finalists for the 2006 Wooden Citizenship Cup which is presented annually to college and professional athletes for exhibiting outstanding community service...in October 2007, she was honored alongside former Indianapolis Colts Head Coach Tony Dungy as a recipient of the Major Taylor Award, which annually recognizes top African-American coaches, athletes and administrators for outstanding community service...she was the 2008 female recipient of the Rotary Club of Tulsa Henry P. Iba Citizen-Athlete Award...she was the 2009 recipient of the Rev. Charles Williams Award, presented annually to recognize individuals who have distinguished themselves through direct service to youth in the Indianapolis community...born with a hearing disability, she wore a hearing aid as a young girl...in 2000, she was honored with the Reynolds Society Achievement Award by the world-famous Massachusetts Eye and Ear Infirmary in Boston...that annual award is given to an individual who has overcome hearing, vision or voice loss and who has distinguished themselves and provided inspiration to others...Catchings launched the Catch the Stars Foundation, Inc. in 12/04 to assist disadvantaged youth in helping to achieve their dreams...a public reception was held to unveil the foundation at the NCAA Hall of Champions, 3/11/05...in February 2011. the Foundation announced a partnership with the University of Tennessee School of Education, Health and Human Services to assist at-risk high school students in Knoxville, Tenn. ... she conducts fitness clinics and basketball camps at numerous locations nationally...fitness clinics are conducted in November each year, with canned food items being the only cost of admission...those canned food items are annually donated to Gleaners Food Bank of Indiana, prior to Thanksgiving...Catchings has also been an annual participant and sponsor of the Indiana Pacers' annual Thanksgiving dinner to feed the area's less fortunate...current programs for her foundation include a college scholarship program for Indianapolis high school scholarathletes; the Catch the Stars Youth Holiday Basketball Camp; Catch on to Fitness Clinics; Catchings Corner (donated Fever game tickets) and S.T.A.R.S. (Sisters Teaching and Reaching Sisters)...for more information on the foundation, contact catchthestars24@aol.com or visit the Web site www catchin24 com

CATCHINGS' STATISTICS REGULAR SEASON

YR/TEAM	G-GS	MIN	FGM-A	PCT	3FGM-A	PCT	FTM-A	PCT	OR	DR	TR	AVG	AST	PF-DQ	ST	то	BKS	PTS	AVG
2001 IND	did n	ot play,	injured list																
2002 IND	32-32	1167	184-439	.419	76-193	.394	150-184	.815	92	184	276	8.6	118	105-2	94	82	43	594	18.6
2003 IND	34-34	1210	221-512	.432	74-191	.387	155-183	.847	82	190	272	8.0	114	122-2	72	102	35	671	19.7
2004 IND	34-33	1149	180-468	.385	56-167	.335	152-178	.854	79	170	249	7.3	115	90-2	67	77	38	568	16.7
2005 IND	34-34	1174	157-410	.383	35-123	.285	152-193	.788	69	195	264	7.8	143	96-1	90	91	16	501	14.7
2006 IND	32-32	1071	162-398	.407	32-107	.299	165-204	.809	68	172	240	7.5	119	90-0	94	79	35	521	16.3
2007 IND	21-21	678	108-259	.417	23-74	.311	109-133	.820	54	135	189	9.0	98	64-0	66	62	22	348	16.6
2008 IND	25-17	694	101-258	.391	38-88	.432	92-115	.800	48	109	157	6.3	83	74-1	49	61	11	332	13.3
2009 IND	34-34	1083	157-407	.386	40-122	.328	158-181	.873	86	159	245	7.2	107	92-0	99	88	18	512	15.1
2010 IND	34-34	1068	207-428	.484	47-105	.448	157-185	.849	57	185	242	7.1	135	93-3	77	93	30	618	18.2
WNBA (10)	280-271	9295	1477-3579	.413	421-1170	.360	1290-1556	.829	635	1499	2134	7.6	1032	826-11	708	735	248	4665	16.7

PLAYOFFS

YR/TEAM	G-GS	MIN	FGM-A	PCT	3FGM-A	PCT	FTM-A	PCT	OR	DR	TR	AVG	AST	PF-DQ	ST	TO	BKS	PTS	AVG
2002 IND	3-3	103	22-45	.489	8-21	.381	9-11	.818	12	20	32	10.7	7	7-0	4	11	1	61	20.3
2005 IND	4-4	146	21-59	.356	5-12	.417	22-28	.786	13	24	37	9.3	9	13-1	8	11	1	69	17.3
2006 IND	2-2	62	10-31	.323	4-8	.500	4-6	.667	2	10	12	6.0	7	8-0	2	6	1	28	14.0
2007 IND	6-6	196	27-73	.370	5-19	.263	36-41	.878	12	54	66	11.0	19	15-0	13	10	3	95	15.8
2008 IND	3-3	113	15-34	.441	3-11	.273	28-30	.933	3	20	23	7.7	18	12-0	3	11	2	61	20.3
2009 IND	10-10	357	56-122	.459	9-36	.250	51-60	.850	24	80	104	10.4	54	34-1	33	34	14	172	17.2
2010 IND	3-3	107	19-46	.413	5-14	.357	13-16	.813	5	21	26	8.7	9	7-0	9	3	2	56	18.7
WNRA (7)	31-31	1084	170-410	.415	39-121	.322	163-192	849	71	229	300	97	123	96-2	72	86	24	542	17.5

CATCHINGS' CAREER HIGHS

Regular Season

rrogulai oc	acon
MIN:	45, at CON, 20T, 6/26/03
	at WAS, 2от, 6/18/05
FGM:	13, vs. ORL, 8/7/02
FGA:	24, at HOU, 7/31/04
3-Pt FGM:	6, at ORL, от, 7/3/02
3-Pt FGA:	12, at WAS, 8/6/02
FTM:	15, vs. PHO, 5/24/05
FTA:	17, vs. PHO, 5/24/05
OR:	10, vs. CHA, 8/20/05
DR:	13, at WAS, 20T, 6/18/05
	vs. DET, от, 6/15/05
TR:	16, at CON, 2от, 6/26/03
	vs. DET, 6/29/06
	vs. CHA, 8/20/05

AS1:	11, VS. CHI, //8/0/
ST:	9, vs. MIN, 7/26/02
BKS:	5, vs. CHA, 6/18/06
PTS:	32, vs. NY, 6/8/02
	vs. ORL, 8/7/02
	at NY, 8/22/03

Playoffs

MIN:	.46:40, at CON, 30T, 8/23/07
FGM:	11, vs. PHO, 10/7/09
	vs. NY, 8/16/02
FGA:	19, vs. NY, 8/16/02
	vs. NY, 9/1/05
3-pt FGM:	4, vs. NY, 8/16/02

3-pt FGA:	8, VS. NY, 8/16/02
	at NY, 8/20/02
	vs. DET, 8/31/07
FTM: 16	, vs. CON, ot, 8/27/07
FTA:17	, vs. CON, ot, 8/27/07
	6, at DET, 9/23/09
	at NY, 8/18/02
	vs. NY, 9/1/05
DR:18	, at CON, 30T, 8/23/07
TR:20	, at CON, 30T, 8/23/07
	11, at PHO, 10/1/09
ST:	6, vs. DET, 9/25/09
BKS:4	, vs. WAS, ot, 9/19/09
PTS:30	, vs. CON, ot, 8/27/07

0 vc NV 0/14/02

The Catch The Stars Foundation began a collaborative partnership with the University of Tennessee in February 2011.

#50 JESSICA DAVENPORT



Position: Center WNBA Years: 4 Height: 6-5 Weight: 215

Born: June 24, 1985 in Columbus,

Ohio

High School: Independence

(Columbus, Ohio)

College: Ohio State '07

Drafted: By San Antonio, first round, 2007 WNBA Draft (2nd

overall)

Acquired: Signed as a free agent,

6/17/09

Beginning her third Fever season and fifth WNBA season, Davenport has established herself as a fixture in the Indiana frontcourt...the No. 2 pick in the 2007 WNBA Draft, Davenport was signed by the Fever as a free agent four games into the 2009 regular season after being waived by the New York Liberty...the first Ohio State player ever to don a Fever uniform, she joins Katie Douglas as former players of the year in the Big Ten Conference...after seeing limited minutes during the 2009 regular season, she sparked Indiana in the WNBA Finals by scoring in double figures twice, including a career-high 18 points in the deciding Game 5.

PRO - WNBA

2010: Typically the Fever's first post player off the bench, Davenport saw action in 33 of 34 games, averaging 7.4 points in 14.2 minutes of action...she posted a franchise-record 57.1 percent shooting clip (96-of-168) and 0.82 blocks per game...she set another franchise record on 8-of-8 shooting while scoring a career-high 18 points at Connecticut, 6/11...she set a new career high with 12 rebounds at Atlanta, 8/1.

2009: Davenport, who was signed after a season-ending injury to Yolanda Griffith, played in 26 games...she averaged 2.8 points, 1.5 rebounds and 0.54 blocks...Davenport posted the team's highest field goal percentage while shooting 52.7 percent from the field...she ranked third in the WNBA in blocks per 40 minutes with 3.09...she was second on the team in blocks per game...had season-high 13 points twice, at San Antonio, 7/23, and at Connecticut, 9/13.

2008: After missing the first 19 games due to a tibial stress fracture she suffered while playing in France, Davenport saw action in 14 of the Liberty's final 15 games...she scored 10+ points in three straight starts from 9/9 to 9/12, the first such streak in her career...she tied a career-high with 15 points vs. San Antonio, 9/9...in that game against the Silver Stars, she added nine rebounds and two assists...she led the Liberty with 12 points and six rebounds in a 74-59 loss to the Fever, 9/11...her six rebounds against the Fever included a career-high four offensive rebounds...she led the Liberty to its final win of 2008 with the first double-double of her brief career, scoring 10 points and grabbing a career-best 10 rebounds in a 69-62 win over Chicago, 9/12.

2007: The second overall pick in the 2007 WNBA Draft by San Antonio, her rights were acquired on the night of the draft, along with the Silver Stars' 2008 first round draft pick, by New York in exchange for Becky Hammon and the Liberty's 2007 second round draft pick...as a rookie, she played in 33 of 34 games and started 13...she averaged 5.3 points and 2.7 rebounds per game...she shot 81.8 percent from the foul line (54-of-66), ranking second on the team...she was third among all WNBA rookies that had at least 40 attempts from the foul line...having shot 61-of-137 from the floor (.445), she led all WNBA rookies in field goal percentage...she led all rookies in blocked shots with 29 and ranked 16th in the WNBA with an average of 0.88 bpg...in just the third game of her career, she rejected a career-high four shots at Minnesota, 6/1, which tied the most blocks by any New York player during the season...she scored a career-high 15 points vs. Phoenix, 6/3, and scored 10+ points a total of five times.

PLAYOFFS

2010: Davenport averaged 7.0 points and 5.3 rebounds in the Eastern Conference Semifinals against New York...she was second on the team with 16 rebounds in three games, including a team-high eight boards in Game 1.

2009: Davenport played in nine games for the Fever, averaging 4.1 points, 1.2 rebounds and 0.89 blocks per game...she led the team with 56 percent shooting from the floor...Davenport was third on the team in blocks...in Game 5 of the WNBA Finals at Phoenix, 10/9, she had a playoff career-high 18 points on 8-for-11 shooting, along with two blocks...in Game 2 of the WNBA Finals at Phoenix on 10/1, she had 10 points and a playoff career-best three blocks.

2008: She played in four of the Liberty's six postseason games, scoring 10 points with five rebounds, a steal and a blocked shot in 25 minutes...in New York's two-point loss in Game 3 of the Eastern Conference Finals, 9/28, she scored a postseason careerhigh five points.

2007: She played in two games of a three-game series with Detroit, scoring three points and adding three boards...all three of her rebounds came in the opening game of the series, 8/24.

#50 JESSICA DAVENPORT

PRO - OVERSEAS

2010-11: The leading scorer (17.7ppg) and rebounder (8.9rpg) for Vologda-Chevakata in Russia, Davenport was third in the Russian PBL in scoring, second in rebounding.

2009-10: Davenport played overseas in Harbin City, China.

2008-09: A member of the Turkish League's All-Defensive unit, she averaged a league-leading 1.7 bpg for Tarsus Belediyesi...in 8 Turkish League appearances, she also averaged 12.7 ppg and 9.0 rpg.

2007-08: Playing professionally overseas for the first time, she averaged 15.8 ppg in 25 games for Challes-les-Eaux Basket in France...she ranked second in the LFB with an average of 16.1 ppg in 17 appearances...she was also second in the LFB in blocked shots with an average of 1.1 bpg...in eight Eurocup games, she averaged 15.1 ppg, 9.1 rpg and 1.5 spg.

COLLEGE

Ohio State's first three-time WBCA/Kodak and Associated Press All-American, she was also the Big Ten's first three-time Player of the Year...a three-time finalist for Wade Trophy and two-time finalist for Wooden Award, she was named the 2006 Ohio State Athlete of the Year...With USA Basketball, she helped the U.S. junior team win the World University Games in 2006 and was a member of the U.S. Senior National Team that won gold at the

2006 Opals World Challenge in Australia...she is the only player in Big Ten history to record 2,000 points, 1,000 rebounds and 300 blocked shots in a career...she played in a school-record 130 games...she was only the second Buckeye to register more than 2,300 career points, finishing with 2,303 career points, which rates fifth all-time in Big Ten history...she is second in school history behind Katie Smith, who tallied 2,578 points...she tied Courtney Coleman (2000-03) for the top Ohio State career field goal percentage at .604 (875-of-1448), and she graduated as the school's career leader with 875 FGM...she scored in double digits in 83 of her last 84 games...she recorded a total of 384 blocks and ended her Buckeye run as the Big Ten's all-time leader, ranking seventh in NCAA history...she finished her career with 1,093 rebounds, then second in OSU history.

PERSONAL

Born and raised in Columbus, Ohio, she has two sisters, Joan and Shannon...having earned her undergraduate degree in consumer affairs, she plans to pursue a career in marketing after her playing days are over and would like to design a clothing line for tall women...after her sophomore season at OSU, she listed former New York Liberty teammate Janel McCarville as the best player she had ever faced in college...she lists Shaquille O'Neal as her favorite basketball player.

DAVENPORT'S STATISTICS REGULAR SEASON

YR/TEAM	G-GS	MIN	FGM-A	PCT	3FGM-A	PCT	FTM-A	PCT	OR	DR	TR	AVG	AST	PF-DQ	ST	TO	BKS	PTS	AVG
2007 NY	33-13	382	61-137	.445	0-1	.000	54-66	.818	22	66	88	2.7	9	65-0	7	44	29	176	5.3
2008 NY	14-3	154	28-59	.475	0-0		9-15	.600	12	28	40	2.9	4	27-0	4	18	10	65	4.6
2009 IND	26-0	181	29-55	.527	0-0		14-20	.700	15	25	40	1.5	6	38-0	7	21	14	72	2.8
2010 IND	33-0	469	96-168	.571	1-7	.143	50-69	.725	27	66	93	2.8	15	65-0	14	40	27	243	7.4
WNBA (4)	106-16	1186	214-419	.511	1-8	.125	127-170	.747	76	185	261	2.5	34	195-0	32	123	80	556	5.2

PLAYOFFS

YR/TEAM	G-GS	MIN	FGM-A	PCT	3FGM-A	PCT	FTM-A	PCT	OR	DR	TR	AVG	AST	PF-DQ	ST	TO	BKS	PTS	AVG
2007 NY	2-0	10	0-2	.000	0-0		3-4	.750	1	2	3	1.5	0	3-0	0	3	0	3	1.5
2008 NY	4-0	25	4-10	.400	0-0		2-4	.500	0	5	5	1.3	0	4-0	1	2	1	10	2.5
2009 IND	9-0	55	14-25	.560	0-0		9-11	.818	1	10	11	1.2	3	9-0	2	3	8	37	4.1
2010 IND	3-0	46	9-17	.529	0-0		3-3	1.000	6	10	16	5.3	0	5-0	2	4	4	21	7.0
WNBA (4)	18-0	136	27-54	.500	0-0		17-22	.773	8	27	35	1.9	3	21-0	5	12	13	71	3.9

Plavoffs

DAVENPORT'S CAREER HIGHS

Regular Seasor	1
MIN:	26, at ATL, 8/1/10
FGM:	. 8, at CON, 6/11/10
FGA:	. 12, at IND, 9/11/08
3-pt FGM:	1, vs. SA, 6/3/10
3-pt FGA:	1, six times
(most recer	nt vs. WAS, 7/30/10)
FTM:	6, vs. ATL, 8/6/10
	at CHI, 8/14/07
	9, vs. PHO, 8/13/10
OR:	6, at ATL, 8/1/10
DR:	8, at CHI, 9/12/08
TR:	12, at ATL, 8/1/10
AST:	. 3, at WAS, 7/24/10
ST:	2, five times
(most re	ecent at ATL, 8/1/10)
BKS:	4, at MIN, 6/1/07
PTS:	18, at CON, 6/11/10

MIN:	17:58, vs. NY, 8/29/10
FGM:	8, at PHO, 10/9/09
FGA:	11, at PHO, 10/9/09
3-pt FGM:	0
	0
FTM:	4, vs. DET, 9/25/09
FTA:	4, vs. DET, 8/24/07
	vs. DET, 9/25/09
	at PHO, 10/1/09
OR:	4, at NY, 8/26/10
DR:	6, vs. NY, 8/29/10
TR:	
	vs. NY, 8/29/10
AST:	1, at PHO, 10/1/09
	vs. PHO, 10/4/09
	at PHO, 10/9/09
ST:	2, vs. DET, 9/25/09
	3, vs. NY, 8/29/10
	at PHO, 10/1/09

PTS:......18, at PHO, 10/9/09



Position: Guard/Forward

WNBA Years: 10 Height: 6-0

Weight: 165

Born: May 7, 1979 in Indianapolis,

ndiana

High School: Perry Meridian

(Indianapolis, Indiana)

College: Purdue '01

Drafted: By Orlando, first round, 2001 WNBA Draft (10th overall) **Acquired:** From Connecticut, 2/19/08, in exchange for Tamika

Whitmore, Indiana's 2008 firstround draft pick and rights to

Jessica Foley.

A three-time WNBA All-Star, four-time All-WNBA selection and a four-time member of the WNBA's All-Defensive Team, Katie Douglas begins her fourth summer in her hometown of Indianapolis...in just her first three seasons with the Fever, she has become one of seven 1,000-point scorers in franchise history...she already is the second-leading scorer in Fever history and ranks second to Tamika Catchings in most shooting categories...Douglas is a well-rounded guard who can pass, shoot, defend and handle the ball...she is capable of playing both guard spots...her lanky build makes her a tough matchup for opposing guards...she is adept at stepping into passing lanes for steals...one of the league's premier defenders and eighth in WNBA history with 497 steals, she joins Fever teammates Tamika Catchings (2nd) and Tangela Smith (14th) among the WNBA's career steals leaders...she ranks fifth in WNBA history with 510 career 3-point field goals...she ranks 15th in WNBA history with 4,108 points...she still holds the Connecticut single-season franchise record for made 3-pointers (73).

PRO - WNBA

2010: A 34-game starter, Douglas joined Tamika Catchings as the only Fever players with over 1,000 minutes (1,014)...she was second on the club with 13.7 points, 3.3 assists and 1.35 stals per game while leading Indiana with 68 3-pointers...Douglas earned All-WNBA second-team recognition in addition to making the WNBA All-Defensive squad...while representing the Fever in the USA vs. WNBA: Stars at the Sun midseason classic, Douglas became the first Indiana player to win an All-Star skills competition by winning the 3-point shooting contest...she posted a season-high 29 points in a road loss at Seattle, 6/25...she became the first player in league history with 500 steals and 500 3-point field goals when she hit her 500th 3-pointer against Atlanta, 8/6.

2009: Douglas started in 31 games, averaged 17.6 points, 3.9 rebounds, 2.7 assists and 1.81 steals per game... the Fever's leading scorer overall and the league's top scorer after the All-Star Break, she finished third in WNBA MVP balloting...along with Tamika Catchings, Douglas was named an All-Star starter for the East...Douglas was named to the All-WNBA Second Team...she became the first Fever player to win Eastern Conference Player of the Week honors in consecutive weeks, on 7/26 and 8/9...during that two-week, five-game span, Douglas averaged 26.8 points and 5.8 rebounds per game...included in those games was a careerhigh 34 points against Washington on 7/28, when she was 9-for-19 from the field and shot a career-high 15-for-16 from the free-throw line...her 34-point night was a franchise-record for most points scored in game...Douglas recorded her only double-double of the season at Phoenix, 8/8, when she had 28 points, 10 rebounds and five assists...at New York, 6/26, Douglas scored 28 points, including a franchise-record 26 points in the second half, almost single-handedly helping the Fever overcome a 17-point deficit...she was sixth in the WNBA in points per game...she led the Fever in scoring for a second consecutive year, was second on the team in free throw percentage and third on the team in assists and steals per game.

2008: Douglas became the first Fever player since 2001, besides Tamika Catchings, to lead the club in points per game (15.6)...she led the Fever in points (516), assists (106), 3-point field goals (57) and minutes (1,134) and was second on the club in steals (53)...she posted averages of 4.1 rebounds, 3.2 assists and 1.6 steals per game...her 57 3-pointers ranked ninth in the WNBA...she opened her first season in Indiana by scoring 20+ points in each of her first four games - 24 vs. Washington, 5/17; 26 at Detroit, 5/21; 23 at Connecticut, 5/27; and 25 in a 2OT win vs. Los Angeles, 5/29...she was named the WNBA's Eastern Conference Player of the Week for her opening week performance, becoming the first player besides Catchings ever to earn the league's weekly honor...she scored 20+ points in five of her first six games in a Fever uniform, and 11 times overall...in 46 minutes during a double OT win over the Sparks, she posted 27 field goal attempts and a career-high five steals...Douglas paced the Fever in assists 14 times...she was the only Fever player to lead the team in points, rebounds and assists during the same game in 2008, posting 16 points, a season-high eight rebounds and five assists against New York, 6/18.

2007: Douglas put together an MVP-caliber season while set a Connecticut Sun franchise scoring record (17 ppg) for the second straight season...she posted career-high averages in points, rebounds (4.6) and assists (3.7), and ranked among WNBA leaders in steals (5th), scoring (9th) and assists (12th)...she scored a team-record 577 points, making 207 field goals, the second-best single-season total in team history...her 68 3-point field goals were also the second-highest total in team history...Douglas shattered her previous season high for assists with 125, and set new season highs for total rebounds (158), defensive rebounds (109), offensive rebounds (49) and total minutes (1,133)...she scored a career-high 30 points at Indiana (6/22)...twice she made a career-high 11 made field goals, and she tied her career high with five 3-pointers at Los Angeles, 7/7...she had a career-high 11 made free throws against Indiana, 6/29, and a career-high eight assists at San Antonio, 5/23...Douglas achieved significant career milestones with 2,500 points (8/4 vs. Indiana) and 500 assists (7/20 vs. Seattle), and reached double-figure scoring in 28 games...she scored at least 20 points in 12 games, the most ever in one season by a Sun player...she led the Sun in scoring 15 times, and in assists 11 times...appearing in her second All-Star Game, she earned First

Team All-WNBA honors and was on the All-Defensive First Team for a third straight year.

2006: Douglas emerged as Connecticut's go-to player during a breakout season...she led the Sun in scoring 14 times while setting franchise records for made 3-pointers (73) and scoring average (16.4 ppg)...she scored in double figures in 17 straight games, the longest streak ever by a Sun player, and had 29 double-figure scoring games overall...she finished seventh in the league in scoring average and scored her 2,000th career point in a win at Indiana (8/9)...her then-career high 525 points was the third-best single-season total in franchise history...she matched her former career-high for points in a game twice, scoring 28 at Minnesota (5/23) and Washington (7/25)...she posted new career bests for made free throws (94) and free throw attempts (112), and a new career-high in steals, 62, was the fourth-best total in team history...Douglas was named MVP of the WNBA All Star game, and became the first player in franchise history to be named to the All-WNBA First Team...she was named to the 2006 WNBA All-Defensive Team...she finished third in MVP voting, second in Defensive Player of the Year voting and third in Most Improved Player voting...she sat out the last two games of the season.

2005: Douglas established a new career high in assists (94) for the fourth straight season...she was fourth on the team in scoring (11.0 ppg.), third in rebounding (130), second in assists and steals...she scored in double figures 20 times...she finished 11th in the league in steals per game (1.50) and was named to the WNBA All-Defensive First Team...Douglas missed the game at Phoenix, 6/25, because of illness.

2004: Douglas started all 34 games and set new personal highs in numerous categories, including points (364), assists (90), steals (50), defensive rebounds (99), assist average (2.6) and steals per game (1.47)...she had a career-high seven assists against Los Angeles, 5/27...and tied a career-high with six 3-pointers against Houston, 5/25...she reached double figures in scoring 18 times and surpassed 1,000 points and 400 rebounds in her career.

2003: Douglas averaged 12.0 points and 3.8 rebounds while playing in 28 games...she made 11-of-15 field goals and scored a season-high 28 points at Washington, 8/23...she averaged 19.6 points during the three-game win streak to end the regular season, making 58.8 percent of her shots from the field in that span...she made 6-of-9 3-pointers against Indiana, 6/26, including one with one second remaining in regulation to send the game into overtime...she was second in the league in steals-per-turnover ratio (1.11 pg) and seventh in assist-to-turnover ratio (2.00).

2002: She started 30 of 32 games while averaging 8.5 points per contest...Douglas ranked fourth in the WNBA in free throw percentage (.866) and tied for fourth in the league in steals per turnover ratio (1.17)...she played a then career-high 40 minutes and notched the first double-double of her career by scoring 15 points and grabbing a season-high 12 rebounds at Indiana, 8/7...she netted a season-high 19 points vs. Phoenix, 7/6...she grabbed a game-high 10 rebounds in her first career start at Miami, 6/4.

2001: Douglas finished her rookie season second among rookies in steals (1.68 spg), seventh in assists (2.2 apg), ninth in points (7.0 ppg) and 14th in rebounding (2.8 rpg).

PLAYOFFS

Douglas has started in all 43 playoff games in which she has appeared, and she has made playoff appearances in eight of her 10 pro seasons.

2010: In a three-game Eastern Conference Semifinals series against New York, Douglas averaged 11.7 points and 3.0 rebounds per game...she paced the Fever with 10 assists in the series...she led Indiana with 24 points in a deciding Game 3 loss...all three 3-pointers in the series came in Game 3.

2009: Douglas started in all 10 games of the postseason, averaging 15.5 points, 4.0 assists, 3.5 rebounds and 1.4 steals per game...in what was the highest scoring game in WNBA history, she scored a playoff career-high 30 points during Game 1 of the WNBA Finals, at Phoenix, 9/29...in Game 3 of the Finals, 10/4, Douglas had a playoff career-best seven assists in a win over Phoenix...in Game 5 of the Finals, 10/9, she had a playoff career-high nine rebounds...Douglas scored in double-figures in nine of 10 playoff games.

2008: Douglas started all three games of the Eastern Conference Semifinals against Detroit, averaging 7.3 points, 2.3 rebounds and 2.3 assists during the series.

2007: Douglas averaged 17.3 ppg in three playoff games...she set a WNBA and Sun playoff record with eight steals in Game 1 against Indiana, 8/23...she also set a new league and franchise record with four steals in the first quarter of that game and tied the WNBA and Sun playoff record of five steals in a half in the first...she set a new Sun playoff record with 12 three-point field goal attempts in that game...Douglast led the Sun with a playoff career-high 27 points in a Game 3 overtime loss at Indiana, 8/27.

2006: Douglas averaged 12.0 ppg...she had 17 points on 7-for-13 shooting in Game 1 at Washington, 8/18, and led the team in scoring with 16 points in a decisive Game 2 win over the Mystics...she sustained a non-displaced hairline fracture in he mystic ot in Game 2 of the Eastern Conference Semifinals against Washington...she sat out Game 1 of the Eastern Conference Finals against Detroit due to the injury.

2005: Douglas reached double figures in six of eight playoff games including 15 points, seven rebounds and four assists in Game 4 of WNBA Finals at Sacramento...she had 12 points and eight rebounds in Game 1 of the Eastern Conference semifinals at Detroit...she played a postseason career-high 41 minutes in Game 2 of WNBA Finals.

2004: She posted 18 points against Seattle, 10/8, during the WNBA Final, and dished six assists against Washington, 9/29...she had 14 points, four rebounds and four assists in Eastern Conference clincher against New York, 10/3.

2003: Douglas averaged 7.2 points in four games during the 2003 WNBA Eastern Conference Playoffs...she had 13 points, two assists and two rebounds as the Sun eliminated the Sting at Charlotte, 8/30.

PRO - OVERSEAS

2010-11: Douglas played for Spanish power Ros Casares where she averaged 13.8 points per game...she was named a Eurobasket.com All-EuroLeague second-team performer while leading Ros Casares to the Spanish League finals.

2009-10: Douglas played for Galatasaray in Istanbul, Turkey.

2008-09: Playing in 11 Euroleague games for CSKA Moscow, she averaged 12.7 ppg, 3.7 rpg, 1.3 apg and 1.6 spg...in 18 Superleague games, she averaged 12.0 ppg, 3.0 rpg, 2.2 apg and 1.9 spg (7th in league).

2007-08: Playing for Ros Casares Valencia in Spain, she averaged 11.9 ppg and 4.0 rpg in 23 regular season contests...she shot nearly 61 percent from the floor (88-145, .606) and 37 percent (25-68) from 3-pt range.

2004-05 to 2006-07: Douglas spent three winters with TEO Vilnius in Lithuania, where she teamed with Fever forward Ebony Hoffman in 2006-07...she led the FIBA EuroLeague in scoring during the 2005-06 season and was the league's leading votegetter in the inaugural FIBA EuroLeague Women All-Star Game in 2005-06.

2002-03 to 2003-04: She played in Greece for two seasons, competing for Ana Liosia Basketball (2002-03) and S.U. Glyfada Esperides Kyklos (2003-04).

INTERNATIONAL

2007-08: Douglas was a member of the U.S. National Team and narrowly missed landing a spot on the 2008 U.S. Olympic Team...she aided the 2007-08 USA Basketball Senior National Team to a 4-0 slate during its 2007 Tour of Italy, averaging 8.0 in the two games she competed...she was named to the 2007-08 USA Basketball Women's Senior National Team on March 6,

1999: Douglas was a member of the 1999 USA World University Games Team that brought home the silver medal with a 4-2 record in Palma de Mallorca, Spain...she started three of five games played and averaged team-highs of 17.7 ppg. and 2.4 apg. to go with 3.8 rpg.

1998: She was a member of the 1998 USA Select Team that posted a 7-1 record in contests against national teams from Spain, Poland and Puerto Rico, and averaged 4.1 ppg. and 3.4 rpg.

COLLEGE

Douglas helped Purdue to an NCAA championship as a sophomore in 1999...it was the first NCAA title in Boilermaker history...a three-year starter for the Boilermakers, she was a two-time First Team All-American by Kodak/WBCA and the U.S. Basketball Writers Association (2000, 2001)...she was an Associated Press First Team All-American in 2001...Douglas paced Purdue to the national title game twice, winning it in 1999...named the 2001 Big Ten Player of the Year as a senior, she left the West Lafayette campus as the only player in Purdue

history to rank in the top 10 in points (fourth with 1,965 points), rebounds (ninth with 727 rebounds), assists (third with 526 assists) and steals (first with 327)...during the 2001 NCAA Tournament, she averaged 19.2 ppg, 5.7 rpg, 4.5 apg and 3.3 spg...she was named to the 1999 and 2001 NCAA Women's Final Four All-Tournament Teams...she was awarded the 2001 Silver Basketball Award by the Chicago Tribune for being the Most Valuable Player in the Big Ten Conference...she also was the first athlete to receive the Jim Valvano Comeback Player of the Year Award in 2001...a recipient of the 2001 Big Ten Suzy Favor Award, she was also an Academic All-American and Academic All-District selection as a junior and senior...she was honored by her school as the recipient of the 2001 Mackey Award, Varsity Walk Award and the Purdue Athlete of the Year (2000 and 2001)...Douglas led Purdue in scoring her senior (15.5 ppg) and junior (20.4 ppg) seasons...she received the 2000 Purdue-Indiana Barn Burner Trophy MVP Award.

PERSONAL

Her full name is Kathryn Elizabeth Douglas...she goes by the nickname KT...born in Indianapolis, she is a graduate of Perry Meridian High School where she was runner-up as Indiana Miss Basketball in 1997...she has an older sister, Kim Rastrelli, and two older brothers, Brian and Scott...she married Vasilis Giapalakis in September 2005, in Greece...she was named one of ESPN.com's Top 25 Women's College Basketball Players of the Past 25 Years...she was one of five Purdue players who had their jersey retired during Purdue's inaugural ceremony at the beginning of the 2003 season...her favorite on-court moment is throwing the ball in the air after winning the 1999 NCAA Championship... she was elected into the Purdue Intercollegiate Athletics Hall of Fame in April 2009...she was a communications major at Purdue...she is an enthusiastic supporter of the WNBA's Breast Health Awareness initiative and Race for the Cure...she lists winning the 2001 Jim Valvano Award as her proudest achievement...a fantasy job would be to work in the FBI...she hates scary movies, but loves shopping and is an active user of all the latest gadgets...her favorite cuisines include Greek, Italian and Middle Eastern...her favorite U.S. city, besides Indianapolis, of course, is New York...her favorite city in the world is Athens...a favorite vacation spot is Maui...she wears No. 23 with the Fever, changing from her former No. 32 at Purdue and with the Connecticut Sun, because the jersey was already occupied by Ebony Hoffman...she originally wore No. 23 in high school in honor of her favorite baseball player, Ryne Sandberg.

DOUGLAS' STATISTICS REGULAR SEASON

YR/TEAM	G-GS	MIN	FGM-A	PCT	3FGM-A	PCT	FTM-A	PCT	OR	DR	TR	AVG	AST	PF-DQ	ST	TO	BKS	PTS	AVG
2001 ORL	22-0	439	51-141	.362	18-57	.316	34-47	.723	16	35	51	2.3	39	34-0	37	44	7	154	7.0
2002 ORL	32-30	830	92-205	.449	29-79	.367	58-67	.866	41	94	135	4.2	53	66-1	49	42	13	271	8.5
2003 CON	28-27	843	120-274	.438	47-123	.382	49-68	.721	33	73	106	3.8	56	38-0	31	28	11	336	12.0
2004 CON	34-34	1120	125-321	.389	53-153	.346	61-77	.792	33	99	132	3.9	90	73-0	50	52	13	364	10.7
2005 CON	32-32	998	119-288	.413	31-110	.282	82-106	.774	45	85	130	4.1	94	57-0	48	54	4	351	11.0
2006 CON	32-32	1003	179-404	.443	73-173	.422	94-112	.839	38	83	121	3.8	79	48-0	62	73	4	525	16.4
2007 CON	34-34	1133	207-484	.428	68-201	.338	95-122	.779	49	109	158	4.6	125	67-0	65	95	10	577	17.0
2008 IND	33-33	1134	170-458	.371	57-176	.324	119-149	.799	41	94	135	4.1	106	54-0	53	100	11	516	15.6
2009 IND	31-31	1003	188-459	.410	66-189	.349	105-122	.861	24	96	120	3.9	85	45-0	56	75	7	547	17.6
2010 IND	34-34	1014	170-379	.449	68-174	.391	59-71	.831	26	91	117	3.4	111	55-0	46	67	13	467	13.7
WNBA (10)	312-287	9517	1421-3413	.416	510-1435	.355	756-941	.803	346	859	1205	3.9	838	537-1	497	630	93	4108	13.2

PLAYOFFS

YR/TEAM	G-GS	MIN	FGM-A	PCT	3FGM-A	PCT	FTM-A	PCT	OR	DR	TR	AVG	AST	PF-DQ	ST	TO	BKS	PTS	AVG
2003 CON	4-4	126	10-30	.333	3-12	.250	6-7	.857	2	8	10	2.5	12	9-0	3	1	1	29	7.3
2004 CON	8-8	268	23-66	.348	11-37	.297	25-27	.926	9	23	32	4.0	22	19-0	10	16	0	82	10.3
2005 CON	8-8	278	31-67	.463	15-38	.395	19-29	.655	12	25	37	4.6	18	17-0	11	8	1	96	12.0
2006 CON	4-4	124	18-45	.400	8-27	.296	4-5	.800	6	9	15	3.8	10	1-0	4	11	1	48	12.0
2007 CON	3-3	114	18-52	.346	8-28	.286	8-9	.889	6	10	16	5.3	10	7-0	10	15	0	52	17.3
2008 IND	3-3	93	7-22	.318	1-8	.125	7-10	.700	1	6	7	2.3	7	7-0	4	10	2	22	7.3
2009 IND	10-10	361	51-141	.362	18-58	.310	35-43	.814	14	21	35	3.5	40	14-0	14	19	6	155	15.5
2010 IND	3-3	95	11-24	.458	3-9	.333	10-12	.833	3	6	9	3.0	10	8-0	4	3	1	35	11.7
WNBA (8)	43-43	1459	169-447	.378	67-217	.309	114-142	.803	53	108	161	3.7	129	82-0	60	83	12	519	12.1

DOUGLAS' CAREER HIGHS Regular Season

Regular Season
MIN: 47:08, at ATL, 2ot, 6/6/09
FGM: 11, five times
(most recent: at PHO, 8/8/10)
FGA:27, vs. L.A., 20t, 5/29/08
at NY, ot, 6/26/09
3-pt FGM:6, vs. IND, 20t, 6/26/03
vs. HOU, 5/25/04
at PHO, 8/8/09
3-pt FGA: 11, vs. SAC, 7/28/06
at CON, 5/27/08
FTM:15, vs. WAS, 7/28/09
FTA:16, vs. WAS, 7/28/09
OR: 6, at IND, 8/7/02
at SAC, 6/24/05
DR: 8, vs. PHO, 7/6/02
TR: 12, at IND, 8/7/02
AST: 8, at SAN, 5/23/07
vs. CHI, 7/15/09
ST:
(most recent: at L.A., 6/22/08)
BKS:3, at PHO, 7/19/03
vs. MIN, 7/23/03
vs. MIN, 7/26/08
PTS:34, vs. WAS, 7/28/09

Playoffs

Playoffs	
MIN: 47:4	4, vs. IND, 3ot, 8/23/07
FGM:	12, at PHO, ot, 9/29/09
	1, vs. IND, 3ot, 8/23/07
	at PHO, ot, 9/29/09
	5, at IND, ot, 8/27/07
	2, vs. IND, 3ot, 8/23/07
0 pt 1 0/1 1.	at IND, ot, 8/27/07
ETM:	7 vs. WAS, ot, 9/19/09
	7 at PHO, 10/1/09
	8, vs. IND, 9/10/05
	8, vs. WAS, ot, 9/19/09
	vs. DET, 9/25/09
	at PHO, 10/1/09
	5, vs. PHO, 10/4/09
	5, five times
	ecent: at PHO, 10/1/09)
	8, at DET, 8/31/05
	vs. IND, 3ot, 8/23/07
AST:	9, at PHO, 10/9/09
ST:	8, vs. IND, 3ot, 8/23/07
BKS:	2, at DET, 9/23/09
	at PHO, 10/1/09
	30, at PHO, ot, 9/29/09

#43 SHYRA ELY



Position: Forward WNBA Years: 5 Height: 6-2 Weight: 182

Born: August 9, 1983 in

Indianapolis, Ind. **High School:** Ben Davis (Indianapolis, Indiana)

College: Tennessee '05

Drafted: By San Antonio, second round, 2005 WNBA Draft (14th

overall)

Acquired: Signed as a free agent,

2/4/11

Named Indiana's Miss Basketball in 2001, Shyra Ely returns to her hometown where she resumes her WNBA career following a ruptured right patellar tendon injury sustained in China during the 2009-10 winter...she sat out the 2010 WNBA season but played overseas in Turkey last winter...she inked a free agent contract with the Fever in February...Ely is an athletic and versatile forward who can backup either Tamika Catchings or Katie Douglas...while in Chicago, she played for former Sky and now Fever assistant coach Stephanie White.

PRO - WNBA

2010: Ely missed the 2010 season due to injury.

2009: One of five Sky players to see action in all 34 games, Ely averaged a career-high 6.8 points and 2.6 rebounds in 14.6 minutes per game...she started nine games and scored at least eight points in seven of those, including five games in double figures...she made 23 3-pt field goals on the season...in a start against Phoenix, 8/18, she had her best game as a pro, scoring 26 points on 11-of-18 shooting overall, 3-of-4 beyond the arc and a free throw...she tied a career-high with eight rebounds at Detroit, 9/6...at Detroit, 9/6, she led the Sky in points (18), rebounds (8) and assists (3).

2008: Playing in all 34 games for the Seattle Storm, she averaged 3.3 points, 2.6 rebounds and 11.4 minutes a game...she scored in double figures twice, including a then-career-high 16 points in the finale vs. Los Angeles, 9/16...she made two 3-pt FG in that game against the Sparks, her first with multiple 3-pt FG since having hit two against the Fever in August 2006...in her only other game in double figures, she had 10 points at Phoenix, 7/25.

2007: In 29 appearances, she averaged less than 10 minutes a game (9.7 mpg) and career-lows of 2.2 points and 1.3 rebounds per game...in a stretch of four games in late June and early July, she averaged 7.5 ppg and shot 10-of-19 from the floor...in that span, she tallied a season-high 11 points vs. Chicago, 6/26, her only game in double figures that season.

2006: Including a start against the Fever, 5/23, she played in just 12 of 34 games, missing 18 with a fractured left foot...for the season, she averaged 3.4 points and 2.6 rebounds in 11.3 minutes per game...she tallied a season-high nine points in a season-high 20 minutes off the bench at Washington, 8/8, and claimed a season-best five rebounds in the finale vs. Phoenix, 8/12...playing in front of family and friends at Conseco Fieldhouse, she canned 2-of-3 3-pt FG for her six points in 17 minutes against the Fever...those were her only 3-pt FG of the season.

2005: Drafted by the San Antonio Silver Stars in the second round (14th pick overall) of the 2005 WNBA Draft, she appeared in 31 games with 11 starts...she averaged 4.5 points and 2.0 rebounds in 16.5 minutes per game...she ranked fifth among rookies in minutes per game with 16.5, sixth in scoring with 4.5 ppg and ninth in rebounding with 2.0 rpg...she was one of only four rookies in 2005 to rank among rookie leaders in scoring, rebounding and assists...she scored in double figures five times, including a high of 13 points at Phoenix, 8/19...she posted back-to-back double-digit scoring games with 11 points vs. Minnesota, 7/26, and 12 points vs. Washington, 7/28.

PLAYOFFS

2008: Ely played in two of Seattle's three games vs. Los Angeles. She had a pair of fouls in two total minutes.

PRO - OVERSEAS

2010-11: In January 2011, she signed with Tarsus in Turkey's TKBL, where she averaged 10.0 points, 6.1 rebounds and 23.0 minutes per game in 15 appearances...after scoring 10+ points in just two of her first eight games, she tallied double digits in five straight games, including a season-high 19 points in games vs. Alanya Beledeyesi, 2/20, and Burhaniye Beledeyesi, 3/5...before signing with Tarsus, she played 12 games for the Jiangsu Phoenix of the Chinese Basketball Association...in China, she averaged 15.8 points, 2.0 steals and 10.8 rebounds per game.

2009-10: She played 16 games for the Jiangsu Phoenix, averaging 18.1 points, 7.7 rebounds and 1.6 steals per game before rupturing her right patellar tendon.

2008-09: She played 10 EuroCup games for K.V. Imperial AEL Limassol in Cyprus, where she averaged 14.4 points, 8.1 rebounds and 1.7 steals per game...she scored in double figures in nine of those 10 games and scored 20+ points twice...she tallied a season-high 22 points vs. Gospic from Croatia, 11/5.

2007-08: A mid-season signee with AZS KK Jelena Gorin in Poland's PLKK, she averaged 19.8 points, 9.0 rebounds and 2.7 steals per game.

2006-07: In a total of 20 games split evenly between two different teams in Israel, she averaged 15.6 points, 10.1 rebounds and 1.7 steals per game...after being released by Elizur Ramla in October 2006, she signed with Raanana Herzeliya.

2005-06: She began the season with Raanana Herzeliya in Israel before being released and signing with Woori Bank Hansae in South Korea's WKBL.

#43 SHYRA ELY

COLLEGE

2004-05: An All-SEC First Team selection and the SEC Tournament MVP, she averaged 14.0 points, 6.8 rebounds and 1.6 assists per game as a senior at Tennessee...she was also named to the NCAA Tournament All-Regional Team...upon her completing her college career, her 1,673 career points ranked ninth on the Lady Vols all-time scoring list and her 940 career rebounds were sixth best in Tennessee history...she finished her career at Tennessee having played 139 games with 96 starts, tallying 12.0 points, 6.7 rebounds and 1.4 assists per game.

2003-04: A Kodak All-American and an AP All-American Third Team selection, she was named to the All-SEC First Team after averaging a career-high 14.5 points, 8.0 rebounds and 1.5 assists per game.

2002-03: She played in 36 games, including eight starts...while coming off the bench for most of the season, she averaged 9.8 ppg and a team best 6.6 rpg...she turned in 19 games of double-figure scoring to go along with four double-doubles...she was named to the 2003 NCAA Mideast Regional All-Tournament Team and was selected as a third team All-America by the Women's Basketball News Service.

2001-02: She played in 33 games, starting 22...she became a rare Lady Vol rookie starter as she tossed in 16 points vs.

Chattanooga in her Orange and White debut...she tallied 16 games in double-figures and grabbed 10+ rebounds twice...for the season, she averaged 9.3 points and 5.4 rebounds while logging 21 minutes per contest...she led UT in scoring six times and in rebounding 10 times...she earned a spot on the NCAA All-Midwest Regional team.

PERSONAL

Having starred at Indianapolis's Ben Davis High School, she is the seventh native Hoosier to wear a Fever uniform, and the third to be from Indianapolis...her full name is Shyra Quontae Ely and she has three siblings, Cheryll, Shy-Quon II, and Shyron-Quonel ...she has a degree in retail and consumer science and started her own fashion consulting company, "Styles by Ms. Ely"...in addition to being named Indiana's Miss Basketball as a senior at Ben Davis, she was named the 2001 Naismith Prep Player of the Year and the USA Today National Player of the Year...she lists he favorite performer as Michael Jackson...she enjoys shopping, hanging out with her friends and eating in her spare time.

ELY'S STATISTICS REGULAR SEASON

YR/TEA	M G-GS	MIN	FGM-A	PCT	3FGM-A	PCT	FTM-A	PCT	OR	DR	TR	AVG	AST	PF-DQ	ST	TO	BKS	PTS	AVG
2005 SA	31-11	528	50-132	.379	9-31	.290	30-39	.769	11	51	62	2.0	27	42-0	7	33	4	139	4.5
2006 SA	12-1	141	12-44	.273	2-9	.222	15-26	.577	5	26	31	2.6	10	17-0	12	13	0	41	3.4
2007 SE	A 29-0	282	20-62	.323	5-15	.333	20-31	.645	10	29	39	1.3	11	28-0	8	19	1	65	2.2
2008 SE	A 34-1	389	47-115	.409	4-11	.364	15-24	.625	30	60	90	2.6	16	56-0	12	29	5	113	3.3
2009 CH	II 34-9	497	84-201	.418	23-60	.383	41-51	.804	22	66	88	2.6	20	55-0	12	36	8	232	6.8
WNBA (5) 140-22	1837	213-554	.384	43-126	341	121-171	708	78	232	310	22	84	198-0	41	130	18	590	42

PLAYOFFS

YR/TEAM	G-GS	MIN	FGM-A	PCT	3FGM-A	PCT	FTM-A	PCT	OR	DR	TR	AVG	AST	PF-DQ	ST	TO	BKS	PTS	AVG
2008 SEA	2-0	2	0-0		0-0		0-0		0	0	0	0.0	0	2-0	0	0	0	0	0.0

ELY'S CAREER HIGHS

Regu	lar	Season
------	-----	--------

MIN: 38, at HOU, 7/30/05
FGM: 11, vs. PHO, 8/18/09
FGA:18, vs. PHO, 8/18/09
3-pt FGM: 3, vs. LA, 7/29/09
vs. PHO, 8/18/09
3-pt FGA:4, at PHO, 8/19/05
FTM: 5, vs. SAC, 8/3/05
vs. PHO, 6/11/08
at DET, 9/6/09
FTA: 8, vs. SAC, 8/3/05
OR:4, vs. PHO, 6/11/08
DR: 6, at HOU, 7/30/05
vs. ATL, 9/12/08
at LA, 9/14/08
TR: 8, at HOU, 7/30/05
vs. ATL, 9/12/08
at LA, 9/14/08
at DET, 9/6/09
AST: 3, five times
(most recent: at DET, 9/6/09)
ST:
(most recent: vs. WAS, 9/4/09)

BKS:	. 3, vs.	PHO,	8/18/09
PTS:	26, vs.	PHO,	8/18/09

Playoffs

i layon 3	
MIN:2, vs. LA, 9/21/08	3
FGM:0)
FGA:)
3-pt FGM:)
3-pt FGA:)
FTM:)
FTA:	
OR:	
DR:	
TR:)
AST:)
ST:	
BKS:)
PTS:)

#20 BRIANN JANUARY



Position: Guard WNBA Years: 2 Heiaht: 5-8 Weight: 144

Born: January 11, 1987 in Spokane, Washington

High School: Lewis and Clark

(Spokane, Washington)

College: Arizona State '09 Drafted: By Indiana, first round. 2009 WNBA Draft (6th overall)

the club to a 7-4 regular season mark upon her arrival...she was named all-league honorable mention.

2009-10: January played with Tarsus in the Turkish League.

Indiana's third-year point guard was heralded during her rookie campaign as being one of the best steals of the 2009 WNBA Draft ...chosen by Indiana with the sixth overall selection, she exhibited court savvy, maturity, strong defensive skills and a good shooting touch...some of her best games came during the Fever's 2009 run to the WNBA Finals, evidenced by playoff averages of 10.6 points and 3.0 assists per game...she is regarded as the club's point guard of the future and should be a top candidate for starting duty in 2011.

PRO-WNBA

2010: January appeared in 30 games with seven starts...initially thrust into the starting lineup for the Fever's first two games, she served mostly as a spot starter and top backup to veteran point guard Tully Bevilaqua...she averaged 7.4 points, 2.0 rebounds and 3.1 assists for the season...her top game featured season highs of 19 points and eight assists, while hitting 14 of 15 free throws at Washington, 7/24...she had a second game with eight assists at Phoenix, 8/8...she posted nine games with doublefigure scoring.

2009: Indiana's first-round pick started four of 33 games in which she appeared...she averaged 6.9 points, 2.3 assists, 1.9 rebounds and 1.09 steals per game...a season-high 17 points against Detroit, 8/15, included 7-for-8 from the free-throw line...in four games between 9/2 to 9/8, January averaged 13.8 points per game...she had nine double-figure games and had a season-high six assists in three different games...among WNBA rookie rankings, January was second in assists and steals, fifth in free throw percentage and seventh in scoring and minutes per game.

PLAYOFFS

2010: In three games against New York, she averaged 6.7 points and 2.0 assists per game.

2009: As a rookie, January appeared in all ten Fever playoff games...January averaged 10.6 points, 3.0 assists and 2.4 rebounds per game...she scored in double figures in five of 10 playoff games, including 16 or more points on three occasions...she led the team in 3-point percentage and was second on the team in free throw percentage...January averaged 12 points a game in the WNBA Finals...in Game 3 of the WNBA Finals against Phoenix, 10/4, she had a playoff-high 17 points...in Game 1 of the WNBA Finals at Phoenix, 9/29, she had 11 points to go along with seven assists.

PRO-OVERSEAS

2010-11: She joined Ranana Hertzeliya of the Israeli League at mid-season and helped the club to the semifinal round of the playoffs...she averaged 14.5 points and 5.5 assists while sparking

The 2008 and 2009 Pac-10 Defensive Player of the Year, she was a First Team All-Pac 10 selection in 2009 and an honorable mention All-America pick as a junior and senior...she ended her career as Arizona State's all-time leader in assists (538) and free throw percentage (.830)...she was also among the Sun Devils' alltime leaders in steals (second, 272), free throws (second, 401), 3point field goal percentage (fourth, .399), 3-point field goals (fifth, 132) and scoring (seventh, 1,317 points)...in 2008-09, she set the school's single-season record for 3-pt field goals (65)...she is the only player in school history to lead the team in steals and assists four straight years.

2008-09: Ranked second in the nation in 3-point FG pct. (.469) and 12th in assist-to-turnover ratio (2.1-to-1), January led the Pac-10 in assists (4.7), 3-point FG percentage (.469) and assist-toturnover ratio...she was second in steals (2.3) and fourth in FT pct. (.840)...she averaged 13.8 points, 5.8 assists and 1.5 steals in ASU's four NCAA Tournament games...she scored a career-best 25 points and tied a school record with seven 3-pointers in ASU's 73-59 win at UC Davis, 12/3...she nearly posted a double-double with 10 points, nine assists and two steals in ASU's NCAA firstround win over Georgia...she matched her scoring high in an NCAA Tournament game with 22 points to go along with five assists, two steals and a block in ASU's 84-69 win over Texas A&M in the Trenton Regional semifinal, 3/29

2007-08: She was selected an All-Pac-10 All-Academic Honorable Mention...she finished the season ranked first in the Pac-10 in free throw percentage (.864) and steals (2.18) while ranking third in assists (4.39), fifth in assist-to-turnover ratio and 15th in scoring (11.3)...she scored in double figures 23 times, including a 22-point performance against Texas, 12/22... she averaged 13.8 points while connecting on 55.2 percent of her shots (16-29), including 54.5 percent from beyond the arc (6-of-11), and 85 percent of her free throws (17-of-20) in ASU's four Pac-10 and NCAA Tournament contests.

2006-07: An honorable mention All-Pac-10 selection, she finished third in the league in steals (2.1), fourth in assists (4.0), fourth in assist-to-turnover ratio (1.67-to-1) and sixth in free throw percentage (81.7)...she also earned Pac-10 Honorable Mention Academic honors...a starter in 34 games, she led ASU in assists and steals and was second in scoring (10.2) and free throw percentage...in the postseason, she averaged 14.0 ppg while connecting on 26-of-28 FGs (.929) and 10-of-19 3-pt FGs (.526) in the Pac-10 and NCAA Tournaments...she posted season-best

January scored in double digits in 5 of 10 playoff games in 2009, and averaged 12 points per game in the WNBA Finals.

#20 BRIANN JANUARY

numbers in points (22) and steals (6) in ASU's 80-69 win over UCLA, 2/18.

2005-06: She was named to the Pac-10's All-Freshman Team after a season in which she led ASU in assists (86) and steals (46)...her 86 assists represented the second-highest total ever for a Sun Devil freshman...she had one or zero turnovers 13 times...she turned in an outstanding effort in ASU's 62-59 upset of No. 11 Stanford, 2/16, leading the team with a season-best 13 points to go with six assists and four steals.

PERSONAL

Full name is Briann Jolie January...she majored in Education and Society at ASU...her father Barry is a karate instructor and her mother, Sally, is a teacher...she has a younger sister, Kiara (19)...Briann holds a black belt in karate...a 2005 graduate of

Lewis and Clark High School in Spokane, Wash., she earned first-team all-state honors from both the AP and the Seattle Times as a senior...she earned WBCA High School All-America honors in 2005, in addition to being a four-time, first-team All-Greater Spokane League honoree...she led Lewis and Clark to a 25-3 record and an appearance in the state semifinals as a senior, averaging 13 points a game in her final season...she was named the team MVP in each of her four seasons...she was named the team MVP in each of her four seasons...she was named the team MVP in each of her four seasons...she was named the team MVP in each of her four seasons...she letterwinner in both basketball and track and field, she captained the basketball team all four seasons and served as a team captain in track and field as a senior...she won the state high jump title in 2004, with her personal best in the high jump being 5'8"...she played club basketball for the Spokane Stars.

JANUARY'S STATISTICS REGULAR SEASON

YR/TEAM	G-GS	MIN	FGM-A	PCT	3FGM-A	PCT	FTM-A	PCT	OR	DR	TR	AVG	AST	PF-DQ	ST	TO	BKS	PTS	AVG
2009 IND	33-4	683	64-192	.333	25-87	.287	74-87	.851	23	40	63	1.9	77	78-1	36	57	3	227	6.9
2010 IND	30-7	657	65-175	.371	21-59	.356	71-86	.826	20	39	59	2.0	94	75-0	37	68	4	222	7.4
WNBA (2)	63-11	1340	129-367	.351	46-146	.315	145-173	.838	43	79	122	1.9	171	153-1	73	125	7	449	7.1

PLAYOFFS

YR/TEAM	G-GS	MIN	FGM-A	PCT	3FGM-A	PCT	FTM-A	PCT	OR	DR	TR	AVG	AST	PF-DQ	ST	TO	BKS	PTS	AVG
2009 IND	10-0	228	30-78	.385	12-29	.414	34-40	.850	7	17	24	2.4	30	23-0	4	13	0	106	10.6
2010 IND	3-0	59	5-16	.313	1-5	.200	9-10	.900	1	3	4	1.3	6	6-0	1	8	0	20	6.7
WNBA (2)	13-0	287	35-94	.372	13-34	.382	43-50	.860	8	20	28	2.2	36	29-0	5	21	0	126	9.7

JANUARY'S CAREER HIGHS

Regular Season

Regulai Seasi	UII
MIN:	42, at DET, ot, 9/4/09
FGM:	6, vs. PHO, 8/13/10
FGA:	13, at DET, ot, 9/4/09
3-pt FGM:	3, vs. CHI, 7/27/10
	vs. LA, 7/22/10
	vs. WAS, 9/6/09
	8, at DET, ot, 9/4/09
FTM:	14, at WAS, 7/24/10
FTA:	15, at WAS, 7/24/10
OR:	3, vs. WAS, 7/30/10
	vs. ATL, 6/19/10
DR:	4, vs. TUL, 7/8/10
TR:	6, vs. TUL, 7/8/10
	8, at PHO, 8/8/10
	at WAS, 7/24/10
	3, four times
	ecent: at PHO, 8/8/10)
	1, five times
	ent: vs. PHO, 8/13/10)
	19, at WAS, 7/24/10

Playoffs

i layon 3
MIN: 27:10, at PHO, ot, 9/29/09
FGM:5, at PHO, 10/1/09
vs. PHO, 10/4/09
FGA:10, at PHO, ot, 9/29/09
3-pt FGM:3, at PHO, 10/1/09
vs. PHO, 10/4/09
3-pt FGA:4, six times
(most recent: vs. PHO, 10/7/09)
FTM:
FTA:
vs. PHO, 10/7/09
OR:2, vs. WAS, ot, 9/19/09
DR:4, at DET, 9/23/09
TR:5, 15 DET, 9/23/09
AST:7, at PHO, ot, 9/29/09
ST:2, at WAS, 9/17/09
BKS:0
PTS: 17. vs. PHO. 10/4/09

#31 JESSICA MOORE



Position: Center WNBA Years: 6 Height: 6-3

Weight: 175

Born: July 9, 1982 in Fairbanks,

Alaska

High School: Colony (Palmer,

Alaska)

College: Connecticut '05 **Drafted:** By Charlotte, second round, 2005 WNBA Draft (24th

overall)

Acquired: Signed as a free agent,

6/11/09

Signed by the Fever as a free agent three games into the 2009 regular season, Moore begins her third year with Indiana...she has started 61 games in her pro career and has been a key reserve for the Fever through two playoff seasons...beginning her seventh year in the WNBA, she played four seasons with the Sparks after helping the University of Connecticut to three consecutive national championships (2002 to 2004).

PRO - WNBA

2010: Moore played in 33 games without a start...averaging 13.1 minutes per game, she scored 3.1 points and contributed 2.1 rebounds per contest...her lone double-figure scoring game was a 10-point effort in a win at Chicago, 6/27.

2009: Signed after the third game of the season, Moore started in nine of 31 games...she averaged 4.8 points and 3.1 rebounds per game...Moore had a career-high 19 points, including a career-best 7-of-8 from the free-throw line and season-high eight rebounds at Phoenix, 8/8...during the eight-game span when Moore started for injured Tammy Sutton-Brown, she averaged 9.1 points and 4.5 rebounds per game...she was second on the team shooting a career-best 47.1 percent from the field...Moore also had career bests in points, rebounds and minutes per game.

2008: Moore started two games out of 28 played...she averaged 1.4 points and 1.6 rebounds in 11.0 minutes per game.

2007: She started 17 of 29 games played and posted a career scoring high of 13 points against Houston, 8/19...she averaged 4.2 points, 3.0 rebounds and 0.6 assists in 15.2 minutes per game.

2006: Moore was a 33-game starter while appearing in every game for the Sparks...she averaged career highs of 4.3 points and 19.3 minutes per game...she played a career-high in minutes in a single game with 37 vs. Phoenix, 8/5...she posted a career high with four steals against San Antonio, 5/25.

2005: Moore played 21 games in her rookie season, split between Charlotte (6) and Los Angeles (15)...she made her Sparks debut on July 16 vs. Seattle...she was a second-round draft pick of the Charlotte Sting.

PLAYOFFS

2010: She appeared in all three games of the Eastern Conference Semifinals, though totaled 16 minutes, two rebounds, an assist and a steal.

2009: Moore made her third appearance in the WNBA Playoffs and first for the Indiana Fever...she appeared in all 10 games and

averaged 2.8 points and 1.9 rebounds per game...in Game 4 of the WNBA Finals against Phoenix, 10/7, she had a playoff-high seven points, with four rebounds, in nine minutes.

2006: Moore started all five L.A. games in the 2006 WNBA Playoffs and averaged 4.8 points while shooting 50 percent from the field...her high scoring game was eight points during a career playoff-high 28 minutes in a Western Conference semifinal game vs. Seattle, 8/22.

2005: She appeared in five playoff games in 2008, averaging 1.3 points and 0.8 rebounds.

PRO - OVERSEAS

2009: Moore played for Spartak SP in St. Petersburg, Russia.

COLLEGE

Moore played college basketball at the University of Connecticut where she averaged 8.4 points and 5.8 rebounds while shooting 58.4 percent from the field. She was an important member of three NCAA championship teams in 2002, 2003, and 2004. Over the course of her career in Connecticut, Moore saw action in every game (145) and finished with a record of 132-13. She finished ranked third all time in field goal percentage at UConn (.584). After suffering an ACL tear in her left knee during the 2004 national championship game with UConn, Moore returned as a senior to average 8.4 points and 6.3 rebounds. She was a 2005 All-Big East honorable mention pick, a member of the 2005 Big East All-Tournament team, a 2004 NCAA All-Final Four selection and named to both the 2003 NCAA Tournament East Regional All-Tournament Team and Big East All-Tournament

PERSONAL

A native of Alaska, Moore played her high school basketball at Colony High School in Palmer, Alaska. She earned the Gatorade Alaska Player of the Year twice while also playing varsity volleyball. She was also a member of the 2001 USA Basketball Women's Junior World Championship Team. With a degree in communication science, Moore would like to pursue a career in politics in addition to basketball. The person she would most like to have a conversation with is President Barack Obama.

#31 JESSICA MOORE

MOORE'S STATISTICS REGULAR SEASON

YR/TEAM	G-GS	MIN	FGM-A	PCT	3FGM-A	PCT	FTM-A	PCT	OR	DR	TR	AVG	AST	PF-DQ	ST	TO	BKS	PTS	AVG
2005 CHAL	A 21-0	158	5-11	.455	0-0	.000	1-2	.500	5	8	13	0.6	3	30-1	4	9	0	11	0.5
2006 LA	34-33	663	59-136	.434	0-2	.000	29-38	.763	35	63	98	2.9	24	79-1	22	28	9	147	4.3
2007 LA	29-17	440	48-121	.397	0-0	.000	27-42	.643	36	52	88	3.0	18	64-1	6	33	6	123	4.2
2008 LA	28-2	309	14-43	.326	0-0	.000	11-16	.688	17	28	45	1.6	17	48-0	4	17	5	39	1.4
2009 IND	31-9	613	57-121	.471	0-1	.000	34-46	.739	40	56	96	3.1	14	85-0	19	32	6	148	4.8
2010 IND	33-0	431	38-89	.427	0-1	.000	25-30	.833	29	40	69	2.1	14	60-0	6	30	4	101	3.1
WNBA (6)	176-61	2614	221-521	.424	0-4	.000	127-174	.730	162	247	409	2.3	90	366-3	61	149	30	569	3.2

PLAYOFFS

YR/TEAM	G-GS	MIN	FGM-A	PCT	3FGM-A	PCT	FTM-A	PCT	OR	DR	TR	AVG	AST	PF-DQ	ST	TO	BKS	PTS	AVG
2006 LA	5-5	89	11-22	.500	0-0	.000	2-2	1.000	5	11	16	3.2	5	14-0	2	3	0	24	4.8
2008 LA	6-0	52	3-9	.333	0-0	.000	2-2	1.000	0	5	5	8.0	3	8-0	0	3	0	8	1.3
2009 IND	10-0	120	8-24	.333	0-0	.000	6-8	.750	9	8	17	1.7	3	24-1	5	3	2	22	2.2
2010 IND	3-0	16	0-1	.000	0-0	.000	0-0	.000	1	1	2	0.7	1	3-0	1	0	1	0	0.0
WNBA (4)	24-5	277	22-56	.393	0-0	.000	10-12	.833	15	25	40	1.7	12	49-1	8	9	3	54	2.3

MOORE'S CAREER HIGHS REGULAR SEASON

MIN:	38, vs. CON, 7/30/09
FGM:	6, at PHO, 8/8/09
FGA:	11, at PHO, 8/5/06
	at WAS, 8/2/09
3-pt FGM:	0
3-pt FGA:	1, at DET, 7/21/06
	at WAS, 8/16/07
	at SA, 7/23/09
FTM:	7, at PHO, 8/8/09
FTA:	8, at PHO, 8/8/09
OR:	6, at PHO, 8/8/09
DR:	7, vs. MIN, 8/13/06
TR:	9, vs. MIN, 8/13/06
	9, at CON, 7/24/08
AST:	3, five times
(most re	cent: vs. SEA, 9/14/08)
ST:	4, at SA, 5/25/06
BKS:	2, six times
(most	recent: at NY, 8/17/10)
PTS:	19, at PHO, 8/10/09

PLAYOFFS

LAIGHIS	
MIN	28, vs. SEA, 8/22/06
	. 3, vs. SEA, 8/20/06
	vs. SEA, 8/22/06
	vs. SAC, 8/25/06
	. 9, vs. SEA, 8/22/06
	0
3-Pt FGA	0
	2, four times
(most rece	nt: vs. PHO, 10/7/09)
FTA	2. six times
(most rece	nt: vs. PHO, 10/7/09)
	. 2, vs. SEA, 8/22/06
	at PHO, 10/1/09
	vs. PHO, 10/7/09
	4, at SAC, 8/24/06
	. 5, vs. SEA, 8/22/06
	at SAC, 8/24/06
AST	2, at SEA, 8/18/06
	vs. SEA, 8/20/06
	at SEA, 9/21/08
	, at PHO, ot, 9/29/09
	1, at PHO, 10/1/09
	vs. PHO, 10/4/09
	at NY, 8/26/10
P15	. 8, vs. SEA, 8/22/06

#10 JENÉ MORRIS



Position: Guard WNBA Years: 1 Height: 5-9

Weight: 146

Born: July 21, 1987 in San

Francisco, Calif.

High School: The Urban School

(San Francisco, Calif.)

College: San Diego State '10 Drafted: By Indiana, first round, 2010 WNBA Draft (11th overall)

Second-year shooting guard Jené Morris saw limited duty as a rookie, but hopes for greater playing time as a WNBA sophomore.

PRO - WNBA

2009: Morris appeared in 25 games as a rookie...she averaged 7.8 minutes per contest, with 2.9 points per game...she made 14 3-pointers and twice scored in double figures, netting 14 points at Seattle, 6/25, and 12 against Chicago, 5/23.

PLAYOFFS

2009: She received two minutes in Game 1 of the Eastern Conference Semifinals against New York.

PRO - OVERSEAS

2009: Morris played briefly for CCC-Polkowice in Poland before signing in Israel with Raanana Hertzilya...she flourished in Israel with a 16.9-point scoring average while teaming for an All-Fever backcourt beside Briann January.

COLLEGE

Though she only played three seasons at San Diego State, she is the league's all-time leader in steals with 293...she established a school record for steals in a season for the second year in a row with 101 as a senior (she had 100 as a junior)...she was named first team All-Mountain West Conference in each of her final two seasons, as well as to the league's first team All-Defense unit in both her junior and senior seasons...she finished her career ranked third in school history in career points (1,499)...her career scoring highs included 35 vs. DePaul in the 2009 NCAA Tournament and 32 at Texas in the 2010 NCAA Tournament...she scored in double-figures in 75 of 95 career outings and had three or more steals 60 times...she is third in SDSU history in career 3point field goals made (154) and attempted (446)...she finished her career by averaging 24.2 ppg and 3.2 spg in five NCAA Tournament games...she became just the third player in SDSU history to earn All-America honors.

2009-10: Morris ranked second in the Mountain West Conference with 16.4 points per game...she scored in double-figures in 26 of 31 games, with ten 20-point outings...she logged her fifth career 30-point scoring game vs. Notre Dame, posting 26 of her 32 points in the second half and shooting 12-of-25 mark from the field...she was also 4-of-8 from beyond the arc and a perfect 4-of-4 at the line with six steals in 36 minutes vs. the Irish... she matched a career best with seven boards at Wyoming...her 12 steals in three games set a MWC Tournament record.

2008-09: Third in the league and first on the team in scoring average with 16.1 points per outing, she had eight games with 20+ points and three with 30 or more...she led the squad in scoring 1 times, tallying double-figures in 24 games...she led the MWC for the second year in a row in steals with 3.3 per game, ranking seventh in the nation...she scored 34 points against lowa State on 12-of-24 shooting and five 3-pointers...she earned MWC player of the week honors after registering a career-best eight steals, a season high eight assists, seven rebounds and a game-high 26 points in a win over LMU...she garnered MWC all-tourney honors after recording a team-best 27 points with four steals in a win over UNLV, followed by 22 points in the title game vs. Utah.

2007-08: A second team All-Mountain West selection, she was named team MVP and co-best defensive player...she started all 31 games and led the team in scoring with 14.1 points per game...she also led the team in 3-pt field goals (46) and steals (92)...she ranked first in the conference and 27th nationally in steals per game (2.97)...she scored a season-high 35 points at UNLV, making seven consecutive three-point attempts.

2006-07: She missed the season after a transfer from Cal.

2005-06: As a freshman at California, she started 21 of 27 games, helping the Golden Bears to their first NCAA Tournament appearance since 1993 and an 18-12 overall record...she averaged 8.7 points and 2.3 rebounds per game while leading the squad in steals with 62 (2.30 spg)...she had nine steals in one game...she ranked third in the Pac-10 in steals...she also had 68 assists, 26 3-pt field goals and averaged over 31 minutes to earn honorable mention Pac-10 All-Freshman Team honors.

INTERNATIONAL

Morris was invited to the 2006 U.S. Under-20 National Team Trials.

PERSONAL

Jené Nicole Morris is the daughter of Nikitia Hardwick and has a younger brother...she majored in communications at San Diego State...she was a two-time first team all-state by Cal-Hi Sports and received all-league honors in all of her four seasons at The Urban School in San Francisco...she was named the San Francisco Chronicle Regional Player of the Year and second-team All-Metro as a junior (2004) and senior (2005)...she averaged 23.2 points, 5.4 steals and 4.6 assists per game her senior campaign under coach Jackie Zink...she led the Blues to a 31-2 record and a trip to the NorCal semifinals as a junior in 2003-04, contributing 21.6 points, 9.3 assists, and 9.0 steals per game.

Morris' 35 points against DePaul in the 2009 NCAA Tournament was a tournament record by an Aztecs player.

SIX CONSECUTIVE WNBA PLAYOFF APPEARANCES

#10 JENÉ MORRIS

MORRIS' STATISTICS REGULAR SEASON

YR/TEAM G-GS MIN FGM-A PCT 3FGM-A PCT FTM-A PCT OR DR TR AVG AST PF-DQ ST TO BKS PTS AVG 2010 IND 25-0 196 28-66 .424 14-38 .368 2-3 .667 3 11 14 0.6 12 28-0 8 17 2 72 2.9

PLAYOFFS

MORRIS' CAREER HIGHS REGULAR SEASON

NEGOLAN SEASON
MIN:21, vs. TUL, 7/8/10
FGM:5, vs. CHI, 5/23/10
FGA:6, vs. CHI, 5/23/10
vs. SAN, 6/3/10
vs. TUL, 7/8/10
3-pt FGM:2, vs. CHI, 5/23/10
3-pt FGA:4, vs. TUL, 7/8/10
FTM:2, at MIN, 6/6/10
FTA:2, at MIN, 6/6/10
OR:
vs. TUL, 7/8/10
DR:3, at SEA, 6/25/10
TR: 3, at SEA, 6/25/10
vs. TUL, 7/8/10
AST:3, vs. CHI, 5/23/10
vs. TUL, 7/8/10
ST:2, at TUL, 5/29/10
BKS:1, at MIN, 6/6/10
PTS: 14, at SEA, 6/25/10

PLAYOFFS

MIN2:12, at NY, 8/26	/10
FGM	. 0
FGA	. 0
3-Pt FGM	. 0
3-Pt FGA	. 0
FTM	0
FTA	0
OR	. 0
DR	0
TR	0
AST	. 0
ST	0
BKS	0
PTS	. 0

#34 ABI OLAJUWON



Position: Center WNBA Years: 1 Height: 6-4 Weight: 236

Born: July 6, 1988 in Houston,

Texas

High School: The Marlborough School (Los Angeles, California)

College: Oklahoma '10

Drafted: By Chicago, third round, 2010 WNBA Draft (28th overall) **Acquired:** Signed as a free agent,

3/11/10

After playing six games as a rookie in Chicago, Olajuwon was signed by the Fever prior to 2011 training camp. The daughter of NBA legend Hakeem Olajuwon, she helped lead the Sooners to the NCAA Final Four in 2009 and 2010.

PRO - WNBA

2010: A third-round draft pick of the Chicago Sky, she made six appearances in the 2010 regular season and totaled six points (3-of-6 FG)...in her best outing, she had two points with three rebounds against Tulsa, 6/5.

PRO-OVERSEAS

2010-11: After being let go by the Sky, she signed with SEAT Lami Ved Gyor in Hungary's Division A...she played in 22 games between EuroCup and the Hungarian league, averaging 12.7 points, 7.7 rebounds and 19.5 minutes per game...she had a total of six double-doubles and scored 20+ points seven times with a high of 27 in a EuroCup game vs. AD Vagos, 12/2...also in a EuroCup game, she claimed a season-high 15 rebounds vs. Saarlouis, 11/25...after leaving Hungary in December, she returned to Europe in March and helped lead Satu Mare in Romania to that league's finals by averaging 8.5 points, 4.5 rebounds and 13.3 minutes per game in 11 outings...she scored in double figures six times in those 11 qames, with a high of 19.

COLLEGE

2009-10: After having dropped more than 30 pounds in the offseason to improve her physical fitness for her senior season, started all 38 games at center for the University of Oklahoma, averaging 10.6 points and 7.3 rebounds per game...she led the team by shooting 50.6 percent from the field...she averaged 13.2 points and 8.2 rebounds, while shooting 65 percent from the field and 71 percent from the free throw line during the team's Final Four run...she had six double-doubles, including two in the first and second rounds of the NCAA Tournament...she scored a career-high 25 points in 23 minutes against Cal State Fullerton,

12/30...she recorded a career-high 14 rebounds, twice, against Nebraska, 2/24, and Notre Dame, 3/28...she blocked three shots in three games, including against Stanford in the national semifinal game.

2008-09: She played in 27 games as a reserve center, averaging 6.0 minutes, 1.4 points and 2.2 rebounds per game...she scored a season-high seven points in 12 minutes vs. Cal State Bakersfield, 12/12...she grabbed a season-high 12 rebounds against North Carolina Central, 1/4...she totaled four blocks and seven steals on the season.

2007-08: She played in 19 games, averaging 6.3 minutes, 1.9 points and 3.2 rebounds...she made 8-9 (.889) free throw attempts...she topped all OU players in rebounds per minute played and recorded her first double-double with a career-best 12 points and 12 rebounds in 18 minutes vs. Central Arkansas, 12/20.

2006-07: She saw limited action in 17 games as reserve, averaging 2.2 points and 3.9 minutes per game...she scored a season-high four points on three occasions and scored two points in her collegiate debut vs. DePaul, 11/12.

INTERNATIONAL

Playing alongside fellow Oklahoma signee Amanda Thompson, Olajuwon competed in the 2005 USA Basketball Youth Development Festival, averaging 3.0 points and 3.0 rebounds for the USA Blue squad, which won the gold medal.

PERSONAL

The daughter of Lita Richardson and NBA Hall of Famer Hakeem Olajuwon, she graduated from Oklahoma with a degree in broadcast journalism...a McDonald's All-American and three-time All-State selection in California, she led The Marlborough School to state championships in 2003, 2004 and 2005...as a senior, she averaged 15.9 ppg and 15.4 rpg...in her junior season, she averaged 15.9 ppg and 14.4 rpg.

SIX CONSECUTIVE WNBA PLAYOFF APPEARANCES

#34 ABI OLAJUWON

OLAJUWON'S STATISTICS REGULAR SEASON

YR/TEAM G-GS MIN FGM-A PCT 3FGM-A PCT 5TM-A PCT 0-0 R DR TR AVG AST PF-DQ ST TO BKS PTS AVG 2010 CHI 6-0 30 3-6 5.00 0-0 --- 0-0 --- 3 1 4 0.7 0 3-0 1 2 0 6 1.0

OLAJUWON'S CAREER HIGHS

REGULAR SE	EASON
------------	-------

MIN	7:27, at NY, 5/16/10
FGM	1, at NY, 5/16/10
	vs. TUL, 6/5/10
	vs. NY, 6/8/10
	3, vs. TUL, 6/5/10
3-pt FGM	0
3-pt FGA	0
	0
FTA	0
OR	3, vs. TUL, 6/5/10
	1, at NY, 5/16/10
TR	3, vs. TUL, 6/5/10
AST	0
	1, vs. NY, 6/8/10
BLK	0
PTS	2, at NY, 5/16/10
	vs. TUL, 6/5/10
	vs. NY, 6/8/10

#13 ERIN PHILLIPS



Position: Guard WNBA Years: 3 Height: 5-8 Weight: 165

Born: May 19, 1985 in Carlton,

Victoria, Australia

High School: Seaton (Adelaide,

South Australia, Australia)

College: Did not attend

Drafted: By Connecticut, second round, 2005 WNBA Draft (21st

overall)

Acquired: From Seattle, along with a 3rd-round draft pick in 2012, in a three-team trade in which the Fever sent a 2nd-round draft pick to Seattle and a 3rd-round draft pick to Washington, 4/29/11

Acquired by a three-team trade in late April, Phillips joins the Fever to bolster an already deep backcourt...seasoned by three years with Connecticut and world competition in the Olympics and World Championships, she will challenge for a starting spot and is capable of playing either guard position...effectively replacing another Australian point guard on the Fever roster, Tully Bevilaqua, Phillips is regarded as an Aussie who is younger and slightly taller, stronger and more athletic than her Opals teammate...after three seasons with the Connecticut Sun, Phillips signed a free agent deal with Seattle on February 9, prior to the trade with Indiana...Indiana fans will revel in the fact that she has always been a Reggie Miller fan, complete with a framed jersey on her wall in Australia!

PRO - WNBA

2010: Phillips trained in Australia with the Australian National Team

2009: She played in 32 of 34 games with Connecticut, starting 18, and tied for the team lead with a career-high 43 steals...including 10 of the first 14 games of the season, she scored in double figures 11 times and equaled a career-best with 19 points at Detroit, 7/5...her 8.1-point scoring average was her best in four WNBA seasons...she corralled 103 rebounds (3.2 rpg), also her best in a single season and she was second on the team with 66 assists...Phillips had a season-high six rebounds four times and collected at least four rebounds 14 times...her six boards vs. Atlanta, 6/14, included a career-best four offensive rebounds...she claimed multiple steals in 12 games...she had a career-best five steals vs. Los Angeles, 7/14, and had four thefts against Atlanta, 6/14...including the season finale vs. Indiana, 9/13, she had a career-high seven assists twice...her steals-to-turnover ratio of 1:1 was tied for eighth in the WNBA.

2008: After training with the Australian National Team, and leading it to a silver medal in the 2008 Olympics in Beijing, she returned to the Connecticut Sun for the final eight games of the WNBA regular season, averaging 5.3 ppg on 13-of-28 shooting overall (.464), 6-of-12 3-point shooting and 9-of-11 (.818) at the free throw stripe...she had 18 points, a career-high eight rebounds and no turnovers in the season finale vs. Washington, 9/13.

2007: She sat out the entire 2007 WNBA season while rehabilitating from a torn ACL in her right knee sustained during a collision with Tully Bevilaqua, in a game between her Adelaide Lightning and the Canberra Capitals, 1/20.

2006: One of only three Connecticut players to appear in every game, she started 13 after Nykesha Sales was forced out of the lineup with a sore Achilles tendon...Phillips averaged 5.4 points, 2.4 assists and 2.1 rebounds in 18.4 minutes per game...she was fourth on the team with 29 steals and tied for second with 80

assists...including a career-high 19 points vs. Washington, she scored in double figures four times in the final 11 games...her 19 points against the Mystics featured a career-high four 3-pt FG and a career-best seven attempts from long distance...though she averaged just over two assists a game, she had four or more assists eight times, with a high of six vs. Chicago, 7/20.

PLAYOFFS

2008: She played in all three of the Sun's first round games vs. New York, totaling nine points, two rebounds, five assists and just one turnover in 36 total minutes...her six points in Game 1 came on a pair of 3-pointers.

2006: She appeared in all five of the Sun's games, starting once and averaging 6.6 points and 1.4 assists...she started in place of the injured Katie Douglas in Game 1 of the Eastern Conference Finals in Detroit...in that game, she established postseason highs in points (13), field goals made (4), 3-pt FG (3), assists (3) and steals (2)...she tied for second on the team with seven 3-pt FG during the postseason and she shot 53.8 percent from long distance during the playoffs.

PRO - OVERSEAS

2010-11: A starter in 29 games for Wisla Can-Pack in Krakow, Poland, she helped lead the team to the best regular season record (22-2) and a PLKK Championship by averaging 12.9 points, 4.6 rebounds, 3.9 assists and 2.4 steals per game...she was fourth in the PLKK in assists and ranked second in the league in steals.

2009-10: The third-leading scorer for Lotos Gdynia in Poland, she averaged 10.9 points and shot better than 44 percent (.441) from 3-pt range in 30 games...she was also third on the team in rebounds (5.3 rpg), assists (3.4 apg) and steals (1.6 spg).

2008-09: Before leaving the team in December, she averaged 11.6 points, 4.5 rebounds, 5.6 assists and a league-best 2.9 spg in 10 games for Ramat Hasharon Electra in Israel.

2007-08: Playing for Adelaide in Australia's WNBL, she averaged 14.6 points, 3.3 assists, 5.4 rebounds and 1.4 steals per game in 20 appearances.

2006-07: She was named to the WNBL All-Star Five for the third consecutive year in 2006-07 and also received the 2006-07 Good Hands Award...she was named WNBL Player of the Month for November 2006.

2005-06: She was named the team's MVP after leading Adelaide in points (15.7 ppg), steals (1.3 spg) and assists...her 4.9 assists per game not only led the team, but were tops in the WNBL...she was fifth in the league in scoring, eighth in rebounding and ninth in steals.

#13 ERIN PHILLIPS

2004-05: Playing with Adelaide, she scored a career-high 40 points which was the fourth-highest total in Adelaide Lightning franchise history.

INTERNATIONAL

2010: In Australia's run to a fifth place finish in the FIBA World Championships in the Czech Republic, Phillips averaged 4.1 points, 2.7 rebounds and 1.3 assists per game...she tied for third on the team with eight steals.

2008: A member of the silver-medal winning Australian team at the 2008 Olympics in Beijing, she accumulated 11 points, nine rebounds and two assists in six appearances in which she averaged 5.3 minutes a game.

2006: She won a gold medal with the Australian National Team at the 2006 FIBA World Championships in Sao Paulo, Brazil...making appearances in seven of the team's eight games, she totaled 16 points, 10 rebounds, nine assists and three steals in 59 minutes.

PERSONAL

Her full name is Erin Victoria Phillips and she has two sisters, Rachel and Amy...she has two nieces, Ashlee and Chloe, and a nephew, Ky...her biggest thrill outside basketball was becoming an aunty...she lists her sports hero as her father, Greg, a former professional Australian Rules Football star who was listed among the 22 greatest players in the 130-year history of the Port Adelaide club during a ceremony in June of 2000...she lists "Wedding Crashers" and "Kill Bill" as her favorite movies...her favorite food is mom's cooking and sushi...she would like to become a boundary commentator for Australian Rules Football someday...she loves animals, music, playing the guitar, surfing and being at the beach.

PHILLIPS' STATISTICS REGULAR SEASON

YR/TEAM	G-GS	MIN	FGM-A	PCT	3FGM-A	PCT	FTM-A	PCT	OR	DR	TR	AVG	AST	PF-DQ	ST	TO	BKS	PTS	AVG
2006 CON	34-13	626	57-145	.393	24-70	.343	44-50	.880	20	53	73	2.1	80	38-0	29	38	2	182	5.4
2007 CON	did n	ot play,	injured																
2008 CON	8-0	86	13-28	.464	6-12	.500	9-11	.818	9	8	17	2.1	3	7-0	4	6	1	41	5.1
2009 CON	32-18	740	86-225	.382	34-116	.293	52-64	.813	30	73	103	3.2	66	52-0	43	43	3	258	8.1
2010 CON	did n	ot play,	training wi	th Aust	ralian Natio	nal Tea	ım												
WNBA (3)	74-31	1452	156-398	.392	64-198	.323	105-125	.840	59	134	193	2.6	149	97-0	76	87	6	481	6.5

PLAYOFFS

YR/TEAM	G-GS	MIN	FGM-A	PCT	3FGM-A	PCT	FTM-A	PCT	OR	DR	TR	AVG	AST	PF-DQ	ST	TO	BKS	PTS	AVG
2006 CON	5-1	102	10-22	.455	7-13	.538	6-8	.750	1	6	7	1.4	7	10-0	4	6	1	33	6.6
2008 CON	3-0	36	3-11	.273	3-6	.500	0-0	.000	0	2	2	0.7	5	0-0	0	1	1	9	3.0
WNBA (2)	8-1	138	13-33	.394	10-19	.526	6-8	.750	1	8	9	1.1	12	10-0	4	7	2	42	5.3

PHILLIPS' CAREER HIGHS

REGULAR SE	ASUN
MIN:	32, at WAS, 8/14/09
FGM:	6, vs. WAS, 7/25/06
	vs. ATL, 6/27/09
	at DET, 7/5/09
	12, at NY, 6/7/09
	at DET, 7/5/09
	4, vs. WAS, 7/25/06
	vs. ATL, 6/27/09
	at DET, 7/5/09
	7, vs. WAS, 7/25/06
	at DET, 7/5/09
	at IND, 7/30/09
	5, vs. NY, 5/20/06
	vs. WAS, 9/13/08
	7, vs. WAS, 9/13/08
	4, vs. ATL, 6/14/09
	4, vs. ATE, 0/14/07 6, at NY, 8/21/09
	8, vs. WAS, 9/13/08
	7, vs. SAC, 7/22/09
	vs. IND, 9/13/09
	5, vs. LA, 7/14/09
	1, six times
	cent: vs. IND, 9/13/09)
P15:	19, vs. WAS, 7/25/06

PLAYOFFS

MIN:	39, at DET, 8/24/06
	4, at DET, 8/24/06
	9, at DET, 8/24/06
	3, at DET, 8/24/06
	6, at DET, 8/24/06
	2, vs. WAS, 8/20/06
	at DET, 8/24/06
	vs. DET, 8/26/06
	3, at DET, 8/24/06
	1, vs. DET, 8/27/06
	2, at WAS, 8/18/06
	at DET, 8/24/06
	2, at WAS, 8/18/06
	at DET, 8/24/06
	vs. DET, 8/27/06
	3, at DET, 8/24/06
	2, at DET, 8/24/06
	1, at WAS, 8/18
	13, at DET, 8/24/06

#32 JEANETTE POHLEN



Position: Guard WNBA Years: R Height: 6-0

Weight: 179

Born: May 2, 1989 in Downey,

Calif.

An Associated Press first-team All-American and the Pac-10

Player of the Year, Jeanette Pohlen begins her first pro season as

the Fever's top draft pick...she guided Stanford to the NCAA Final

Four where it lost in the national semifinal game to eventual

champion Texas A&M...Pohlen and Stanford reached the Final

Four in four consecutive seasons..."The sky's the limit," said Lin

Dunn about her top rookie...Pohlen set 3-point shooting records at

Stanford, in addition to her point guard duties.

High School: Brea Olinda (Brea,

California)

College: Stanford '11

Drafted: By Indiana, first round, 2011 WNBA Draft (9th overall)

she was one of three Stanford players to start all 38 games...she averaged 10.7 points, 3.84 assists and led the team by playing 31.9 minutes a game...she scored in double figures 23 times in 38 appearances and scored a season-high 21 points in a win over Arizona. 3/5.

2007-08: Named Pac-10 All-Freshman honorable mention, she saw action in all 39 games during the season and averaged 4.6 points with 2.9 rebounds per game while shooting 43.0 percent from the field...she opened her college career by scoring 15 points in a win over Yale. 11/9.

COLLEGE

2010-11: Named the Pac-10 Player of the Year, she averaged career highs of 14.5 ppg and 4.75 apg while shooting 41.7 percent from 3-pt range...she broke Stanford's single-season record for 3pt FG made with 96 and became the 32nd player in Stanford history to score 1,000 career points against Fresno State, 12/21...she finished her career with 1,453 points, 16th on Stanford's career list...she was named to the Associated Press All-America First Team and was also named to the John R. Wooden and USBWA All-America Teams...she was named Pac-10 Player of the Week on January 3...she passed out a careerhigh 12 assists to go with 21 points against USC...she scored 20 or more points on five occasions, including a career-best 31 points on 8-of-15 FG with five 3-pointers and 10-of-10 FTs vs. Connecticut, 12/30...in her best game of the 2011 NCAA tournament, she scored 17 points with five assists in the West Regional final vs. Gonzaga, 3/28.

2009-10: A starter in 36 of the 37 games she played as a junior, she averaged 9.3 points and 4.64 assists per game and was named to the All-Pac-10 First Team...she had a streak of 92 straight games played and 53 straight starts snapped when she missed a game against Washington, 1/16, due to a sprained right ankle...she posted a double-double with 15 points and a careerhigh-tying 10 assists at Old Dominion...she scored a season-best 26 points vs. Oregon, 2/16...she scored a game-winning layup as time expired in Sacramento Regional Final win against Xavier...she scored 11 points in the NCAA Championship game vs. Connecticut.

2008-09: Named to All-Pac-10 Second Team...she earned a spot on the All-West Regional team during the NCAA Tournament...named the Pac-10 Player of the Week on March 9,

INTERNATIONAL

A member of the gold medal-winning U.S. team in the 2009 World University Games in Belgrade, Serbia, Pohlen started six of the seven games...she averaged 5.0 points and 3.0 assists as part of a team-high 23.0 minutes per game.

PERSONAL

Born in Downey, Calif, she has an uncle that played football at Notre Dame...her great-uncle, Neil, is in the Texas A&M Basketball Hall of Fame...her grandfather and great grandfather both played basketball at Purdue...she has two older brothers, John and Tom...when she is finished playing basketball, she aspires to be a sports broadcaster...in addition to being named the Gatorade Player of the Year in California as a high school senior, she was also the state's Ms. Basketball...she was named to California's All-State team in each of her four years...a McDonald's All-American, she also received similar awards from EA Sports, Max Preps, Parade, SLAM and the WBCA...she was named a high school All-American as a junior by Scout Magazine...while being named All-CIF DIIA Southern Section Player (or Co-Player), of the Year in 2005 through 2007, she was also named the Orange County Player of the Year each of those seasons...for her efforts in the classroom, she was a four-time Century League Scholar-Athlete...a four-year letterwinner and two-time captain at Brea Olinda High School in Brea, Calif., she holds school records for career points (2,196) and rebounds (1,140)...she also holds five school single-season records as well as a pair of single-game records.

POHLEN'S COLLEGE STATISTICS AT STANFORD

YEAR	G-GS	MIN	FGM-A	PCT	3FGM-A	PCT	FTM-A	PCT	OR	DR	TR	AVG	PF-DQ	AST	TO	BKS	STL	PTS	AVG
2007-08	39-0	754	68-158	.430	18- 67	.269	24-29	.828			113	2.9	55-0	76	57	8	26	178	4.6
2008-09	38-38	1212	135-335	.403	83-222	.374	54-79	.684			143	3.8	52-0	146	85	15	45	407	10.7
2009-10	37-36	1180	120-312	.385	71-192	.370	34-38	.895			108	2.9	53-1	167	82	17	44	345	9.3
2010-11	36-36	1209	176-404	.436	96-230	.417	75-84	.893			115	3.2	50-2	171	111	12	45	523	14.5
CAREER	150-110	4355	499-1209	.413	268-711	.377	187-230	.813			479	3.2	210-3	560	335	52	160	1453	9.7

#5 TANGELA SMITH



Position: Forward-Center

WNBA Years: 13 Height: 6-3 Weight: 158

Born: April 1, 1978 in Chicago, Ill. **High School:** George Washington

(Chicago, Illinois)

College: Iowa '98

Drafted: By Sacramento, second round, 1998 WNBA Draft (12th

overall)

Acquired: Signed as a free agent,

2/2/11

Tangela Smith enters her 14th WNBA season and first with the Fever, as one of the league's all-time leaders in both scoring and rebounding...Smith signed a multi-year deal with the Fever on February 2, bringing her within a 3-hour drive of her hometown of Chicago...she has played more games, 415, than any other player in the 15-year history of the league...she broke the league mark for games played last August at Conseco Fieldhouse...she has played in every game in nine of the past 11 seasons...she begins the 2011 season fifth on the all-time career scoring list with 4,773 points and sixth all-time with 2,216 rebounds...she ranks fourth in WNBA history in blocks and 14th in steals...she needs just 44 field goals to become the fourth player in WNBA history with 2,000 in her career and she needs just five offensive rebounds to be the ninth player in league history with 600 in her career...in 2009, she was the first player in history to finish among the league's top three in both blocked shots (3rd, 1.68 bpg) and 3-pt FG percentage (1st, .452)...a four-year Big Ten Conference star out of Iowa, Smith joins a Fever roster that includes three other former Big Ten Players of the Year - Jessica Davenport, Katie Douglas and assistant coach Stephanie White.

PRO - WNBA

2010: Fifth on the Mercury with an average of 9.2 points per game, she scored in double figures 13 times, including 10 of the final 19 contests...in July, she had a season-high string of three straight games with 10+ points, including her 15 points vs. Tulsa, 7/17...she celebrated the Fourth of July a day early with some fireworks of her own, scoring a season-best 21 points vs. New York, 7/3...in that game, she tied a career-high with five 3-pt FG on seven attempts...she also had a season-high 10 rebounds against the Liberty, giving her a first double-double of the season...she also had a double-double with 12 points and 10 boards at Chicago, 8/10...including 4 3-pointers, she shot 7-of-8 from the floor and tied for the team lead with 18 points vs. San Antonio, 8/6...that was the only time she led Phoenix in scoring during the season...for the season, she averaged 5.2 rebounds a game, third best on the team, and was second best on the Mercury with 29 blocked shots...her appearance against the Fever at Conseco Fieldhouse, 8/13, was the 411th game of her career, moving her ahead of Vickie Johnson into first on the WNBA's alltime career games played list.

2009: After missing the last nine games of 2008 due to knee surgery, she started all 34 games in 2009, averaging 9.9 points and 5.4 rebounds per game...she shot a career-high 87.0 percent (20-of-23) from the free throw line and hit 36-straight free throws from July 8, 2008 to July 18, 2009, setting a Mercury franchise record for consecutive free throws made...she also shot a careerbest 45.2 percent from 3-pt land, leading the WNBA in 3-pt FG accuracy...ranked third in WNBA in blocks per game (1.68), she was the third player in WNBA history to rank in the top five of both 3-pt shooting and blocked shots in the same season...she is the only player in history to be among the top three in both categories in the same season...she led Phoenix in blocks a team-high 21 times...she scored a season-high 23 points vs. Minnesota, 7/22, and tallied 20 points at Sacramento, 7/11...she led Phoenix in rebounding nine times and her season-high 13 boards vs. Chicago, 7/8, tied her most ever in the WNBA.

2008: She started all 25 games she played before undergoing season-ending arthroscopic knee surgery on Aug. 12, 2008...she recorded her 4,000th career point at Atlanta, 7/1, and was the seventh player in league history to reach this milestone...averaging in double figures for a ninth consecutive season, she was third on the team with 11.1 points per game...she led the team in rebounding a team-high 13 times, while leading it in blocks nine times and minutes eight times...she recorded a season-high five blocks on at Sacramento, 7/24.

2007: After being selected by Minnesota in the Charlotte dispersal draft, her rights were acquired by the Phoenix Mercury in a draft-day blockbuster, 4/4, in exchange for the rights to the number one overall pick in the college draft (Lindsey Harding)...one of three Mercury starters to start every game in 2007, she averaged 12.6 points and a career-high 6.5 rebounds that led the team...she averaged a team-leading 1.65 blocks per game which ranked fourth in the WNBA.

2006: A starter in all 34 games for the Charlotte Sting, she averaged 13.1 points, 5.3 rebounds and 1.5 assists in 28.6 minutes per game...she shot 42.1 percent from the field, 74.4 percent from the free throw line and 36.5 percent from three-point range...she scored a season-high 25 points twice and had three double-doubles...she blocked a team-leading 29 shots.

#5 TANGELA SMITH

2005: In her first season in Charlotte, she started and played in 31 games...she had a string of 224 games played snapped by a bruised left knee that kept her out of the last three games of the season...she led the team in scoring and minutes, averaging 13.6 points and 34.3 minutes along with 5.2 rebounds, 1.3 assists, 1.65 steals and 1.03 blocks per game...she ranked among league leaders in minutes (seventh), steals (ninth), blocks, (12th), points (14th) and free throw percentage (19th)...she recorded one double-double and finished with five 20+ point games.

2004: Starting all 34 games for the second straight season, she averaged 11.2 points, 4.1 rebounds, 1.5 assists, 1.1 steals and 26.7 minutes per games...she scored in double figures in 21 of 34 games for Sacramento...she was traded to Charlotte at the conclusion of the season along with a second-round draft pick in exchange for Nicole Powell, Olympia Scott and Erin Buescher.

2003: Having started all 34 games for the Monarchs, she averaged 12.6 points, 5.5 rebounds, 1.5 assists, 1.3 steals, 0.9 blocks and 28.9 minutes per game...she scored in double figures in 26 of 34 games and recorded two double-doubles...she scored her 2,000th career point against Cleveland, 7/15.

2002: Smith averaged 14.7 points, 5.9 rebounds, 1.3 assists, 1.4 blocks and 33.2 minutes per game in 32 starts...she finished the season ranked fifth in the WNBA with 1.4 blocks per game and fourth in the league with 46 total blocks...she finished fourth in voting for Most Improved Player of the Year Award.

2001: In 32 starts, she averaged 11.2 points, 5.6 rebounds, 1.4 assists, 1.1 steals and 1.7 blocks in 28.5 minutes per game...she ranked seventh in WNBA in blocked shots...she recorded two

2000: A candidate for the WNBA's Most Improved Player Award, Smith averaged 12.1 points, 5.6 rebounds, 1.3 assists, a team-high 2.0 blocks and 28.9 minutes per game...she started all 32 games and ended the season ranked third in the WNBA in blocks.

1999: She saw action in 31 games and averaged 8.3 points, 3.8 rebounds and 1.2 blocks in 20.4 minutes per game...she started the last three games for an injured Yolanda Griffith and averaged 20.0 points, 9.0 rebounds and 1.33 blocks per game over that span...she finished the season ranked eighth in the WNBA in blocks...she scored in double figures 11 times and posted one double-double, the second of her career.

1998: In her rookie campaign, Smith averaged 9.7 points, 4.6 rebounds and 1.6 blocks per game...her blocks per game ranked third best in the league...she appeared in 28 games, including 10 starts and scored in double figures 10 times with 20 or more points twice...she had one double-double...she enjoyed a stretch in late July and early August in which she averaged 16.4 points and 5.9 rebounds per game over an eight-game span as a starter.

PLAYOFFS

Tangela Smith has advanced to the WNBA Playoffs in eight different seasons with the Monarchs and Mercury, owning career playoff marks of 11.7 points and 6.2 rebounds per game...she has started all 44 playoff games that she has played, and won a pair of championship rings with Phoenix...she has reached the conference finals in six different seasons.

2010: Smith and the Mercury swept San Antonio in two games before losing to Seattle in two games in the Western Conference Finals...she averaged 9.3 points and 6.5 rebounds in four games.

2009: Smith and the Mercury won the WNBA title for the second time in three seasons, beating Indiana in a five-game series...Smith had 11 3-pointers in the series including a pair of fourth quarter 3s in the deciding Game 5 that broke an 80-80 tie and gave Phoenix its final lead...in an 11-game postseason that included wins over San Antonio and Los Angeles, Smith averaged 9.9 points and 5.8 rebounds...she averaged 10.6 points and 6.8 rebounds in the WNBA Finals.

2007: Phoenix won its first title in franchise history with Smith averaging 11.1 points and 7.8 rebounds in a nine-game postseason...she had a season playoff high 18 points, plus 10 rebounds, in Game 2 of the WNBA Finals at Detroit.

2004: Smith helped Sacramento to the Western Conference Finals for the third time in four seasons...her playoff scoring average of 15.8 points was the best of her career as the Monarchs beat LA in three games before falling 2-1 to Seattle...she scored a playoffs career high with 24 points in Game 1 of the conference finals against the Storm.

2003: Averaging 12.8 points and a career playoffs high with 7.7 rebounds per game, Smith helped the Monarchs to the Western Conference Finals against Los Angeles...her season playoff scoring high was 17 points in Game 1 of a semifinal series against Houston...Sacramento beat Houston in three games before falling to LA in three games.

2001: Smith and the Monarchs captured their first playoff series by sweeping Utah 2-0 in the Western Conference Semifinals...Smith scored 17 points in a Game 1 win...including three games in the conference finals against Los Angeles, Smith posted five-game averages of 11.0 points and 5.8 rebounds.

2000: Sacramento fell to Houston in a two-game semifinal series...Smith had 13 points in Game 1.

1999: Sacramento fell to L.A. in a one-game playoff with Smith contributing 14 points and a pair of rebounds.

PRO - OVERSEAS

In her pro career overseas she has played in Italy, Israel, Turkey, China, Poland, Russia and Korea...in 2001, she helped lead Botasspor to the championship of Turkey's TKBL...she also won league championships in Korea (2001-02) with the Shinsegae Coolcat and in China (2008-09) with Liaoning Hengye...in 2010-11, she averaged 4.9 points and 3.3 rebounds per game in 15 appearances for CCC Polkowice, helping to lead her team to a runner-up finish in Poland's PLKK.

INTERNATIONAL

Between her junior and senior seasons at Iowa, she competed for the United States in the 1997 R. William Jones Cup competition in Taiwan, averaging 8.0 points and shooting 54.8 percent from the floor for a team that finished 6-1 and won a silver medal...her teammates on that squad included former Fever player Monica Maxwell and current Indiana assistant coach Stephanie White...selected to tryout for the 2004 USA Basketball Women's Olympic team, she participated in the team's undefeated (16-0) exhibition schedule...she made six appearances, averaging 8.2 points and shooting nearly 70 percent (.697) from the floor.

COLLEGE

An All-Big Ten First Team selection in three straight seasons, she averaged 13.7 points, 7.4 rebounds and 2.0 blocks per game, while shooting 51.0 percent from the field in 116 games played during a four-year career at lowa...she ranked third all-time at lowa in career rebounds (859) and seventh in career scoring (1,598)...she still holds Hawkeye records for blocks in a game (7), season (73) and career (235)...she was named the Big Ten Player of the Year as a senior in 1998 after leading lowa in scoring (19.9) ppg), rebounds (8.4 rpg), blocked shots (1.8 bpg) and field goal percentage (.559)...she poured in a career-high 37 points against Richmond, 12/7/97...as a junior, she averaged 17.3 points and 8.0 rebounds per game ... as a sophomore, she averaged 13.6 points 7.0 rebounds per game...lowa won conference championships in 1996 and 1998, with a tournament title in 1997.

#5 TANGELA SMITH

PERSONAL

Her full name is Tangela Nicole Smith...she loves to read and enjoys listening to music, going to the movies, bowling and spending time with friends and family...she lists her favorite athletes as David Robinson (who she met meet at the 2009 All-Star Weekend in Phoenix) and Kevin Garnett...she majored in

cultural studies and sports and leisure with a minor in business administration at lowa...she has a dog named Jade...she was born on April Fools Day, and often gets teased about it by family and friends...her nickname is Tan, Tangie or Tang (Pronounced TAN I)

SMITH'S STATISTICS REGULAR SEASON

YR/TEAM	G-GS	MIN	FGM-A	PCT	3FGM-A	PCT	FTM-A	PCT	OR	DR	TR	AVG	AST	PF-DQ	ST	TO	BKS	PTS	AVG
1998 SAC	28-10	707	113-279	.405	5-14	.357	40-54	.741	45	84	129	4.6	31	78-	17	46	46	271	9.7
1999 SAC	31-3	632	104-235	.443	1-2	.500	47-72	.653	46	73	119	3.8	17	72-	26	38	38	256	8.3
2000 SAC	32-32	925	176-371	.474	0-0	.000	36-46	.783	61	117	178	5.6	43	107-	30	60	64	388	12.1
2001 SAC	32-32	912	148-352	.420	0-2	.000	62-85	.729	48	131	179	5.6	41	106-	34	66	55	358	11.2
2002 SAC	32-32	1063	184-435	.423	15-42	.357	86-101	.851	56	132	188	5.9	40	126-	27	59	46	469	14.7
2003 SAC	34-34	986	188-427	.440	13-49	.265	41-58	.707	61	126	187	5.5	52	103-	43	56	32	430	12.6
2004 SAC	34-33	908	165-401	.411	5-29	.172	45-56	.804	46	92	138	4.1	50	86-	38	53	25	380	11.2
2005 CHA	31-31	1063	169-405	.417	0-7	.000	83-104	.798	45	117	162	5.2	41	105-	51	84	32	421	13.6
2006 CHA	34-34	971	178-423	.421	31-85	.365	58-78	.744	48	132	180	5.3	50	100-	41	70	29	445	13.1
2007 PHO	34-34	1072	165-399	.414	20-61	.328	78-99	.788	54	166	220	6.5	44	101-	40	56	56	428	12.6
2008 PHO	25-25	722	111-266	.417	16-46	.348	39-45	.867	50	126	176	7.0	28	98-	28	41	29	277	11.1
2009 PHO	34-34	920	137-304	.451	42-93	.452	20-23	.870	35	148	183	5.4	27	107-	34	37	57	336	9.9
2010 PHO	34-34	992	118-299	.395	51-147	.347	27-36	.750	33	144	177	5.2	30	116-	23	37	29	314	9.2
WNBA (14)	415-368	11874	1956-4596	.426	199-577	.345	662-857	.772	628	1588	2216	5.3	494	1305-	432	703	538	4773	11.5

PLAYOFFS

YR/TEAM	G-GS	MIN	FGM-A	PCT	3FGM-A	PCT	FTM-A	PCT	OR	DR	TR	AVG	AST	PF-DQ	ST	TO	BKS	PTS	AVG
1999 SAC	1-1	38	6-16	.375	0-0	.000	2-6	.333	1	1	2	2.0	0	4-0	3	1	1	14	14.0
2000 SAC	2-2	59	9-22	.409	0-0	.000	3-4	.750	0	8	8	4.0	1	5-0	2	2	1	21	10.5
2001 SAC	5-5	164	23-60	.383	0-0	.000	9-11	.818	8	16	24	4.8	8	16-0	5	4	5	55	11.0
2003 SAC	6-6	176	29-73	.397	5-15	.333	14-20	.700	9	37	46	7.7	11	17-0	5	11	3	77	12.8
2004 SAC	6-6	185	38-86	.442	2-9	.222	17-22	.773	11	20	31	5.2	8	17-0	9	11	12	95	15.8
2007 PHO	9-9	286	37-91	.407	15-31	.484	16-20	.800	16	54	70	7.8	15	32-0	9	13	16	105	11.7
2009 PHO	11-11	290	40-76	.526	20-38	.526	9-12	.750	14	50	64	5.8	9	38-0	15	7	9	109	9.9
2010 PHO	4-4	129	14-29	.483	6-17	.353	3-4	.750	6	20	26	6.5	9	16-0	2	5	5	37	9.3
WNBA (8)	44-44	1327	196-453	.433	48-110	.436	73-99	.737	65	206	271	6.2	61	145-0	50	54	52	513	11.7

SMITH'S CAREER HIGHS

REGULAR SE	EASON
MIN:	46, vs. DET, 8/6/05
FGM:	14, vs. UTA, 8/14/99
FGA:	23, at DET, 7/31/98
	vs. UTA, 8/14/99
	at HOU, 7/2/05
	5, vs. MIN, 7/22/09
	vs. NY, 7/3/10
	9, vs. LA, 6/4/10
	11, at DET, 8/9/05
	12, vs. UTA, 7/12/01
	at DET, 8/9/05
	6, vs. ORL, 7/21/02
	vs. SA, 7/10/03
	11, vs. UTA, 8/1/02
	13, at WAS, 6/5/01
	vs. ORL, 7/21/02
	vs. CHI, 7/8/09
	5, at ORL, 6/5/00
	at WAS, 6/18/03
	6, at SAC, 7/26/05
	6, vs. SEA, 8/9/00
	28, vs. UTA, 8/14/99
1 10	20, vs. UTA, 0/14/77

PLAYOFFS

MIN:	38, at LA, 8/24/99
	10, vs. SEA, 10/1/04
FGA:	18, at LA, 9/26/04
	vs. SEA, 10/1/04
3-pt FGM:	4, at DET, 9/8/07
	at IND, 10/4/09
	7, vs. SEA, 9/5/10
	7, vs. SAC, 8/29/03
FTA:	10, vs. SAC, 8/29/03
OR:	6, vs. DET, 9/11/07
DR:	11, vs. SA, 9/1/07
	12, vs. SA, 9/1/07
	vs. DET, 9/11/07
AST:	5, vs. SA, 8/26/10
ST:	5, at LA, 9/23/09
	4, vs. SEA, 10/1/04
	vs. DET, 9/11/07
PTS:	24, vs. SEA, 10/1/04

#8 TAMMY SUTTON-BROWN



Position: Center WNBA Years: 10 Height: 6-4 Weight: 199

Born: January 27, 1978 in Markham, Ontario, Canada

High School: Markham District (Markham, Ontario, Canada)

College: Rutgers '01

Drafted: By Charlotte, second round, 2001 WNBA Draft (18th

overall)

Acquired: Signed as a free agent,

3/23/07

One of three returning Fever starters from the 2010 Fever playoff squad, Sutton-Brown enters the 2011 season as one of the league's most athletic and accomplished centers...she was selected to her second All-Star Game in 2007 and ranks among the league's all-time leaders in rebounds (16th, 1,811) and blocks (5th, 487)...she has averaged 10.5 points and 5.7 rebounds in four full seasons with Indiana...before joining the Fever, she spent her entire WNBA career in Charlotte, where she averaged 9.5 points, 5.6 rebounds and 1.49 blocks while shooting 48.5 percent from the field...she has started all but 16 out of 321 games in her career...she scored the 2,000th point of her WNBA career in 2007, and became one of six players in league history with 2,000 career points and 300 career blocked shots...reaching the 400-block plateau in 2009, Sutton-Brown became the fifth player in WNBA history with 3,000 points, 1,500 rebounds and 400 blocks (Margo Dydek, Lisa Leslie, Lauren Jackson, Katie Smith) in 2010...she is one of six players to eclipse 1,000 career points in a Fever uniform.

PRO - WNBA

2010: Sutton-Brown started in all 34 games, averaging 8.1 points, 5.1 rebounds and 1.6 blocks per contest...she scored a season-high 18 points in consecutive games of a West Coast road trip, at Phoenix, 8/8 and at Los Angeles, 8/10...she had 10 games with double-figure scoring...she posted a season-high 10 rebounds in a win at Chicago, 7/6...she tied a career high with 10 free throws made in an overtime loss to Minnesota, 8/22.

2009: Sutton-Brown started in 25 of 27 games, averaging 9.9 points, 5.9 rebounds and 1.5 blocks per game...she won Eastern Conference Player of the Week honors for the week of 6/29-7/5, averaging 18 points, 11.5 rebounds and 3.0 blocks...against Connecticut, 7/2, she had 14 points and season-highs of 14 rebounds and five blocks...she scored a season-high 22 points on two occasions – vs. Atlanta, 7/5, and vs. Chicago, 7/15...she tied Ebony Hoffman for second on the team in double-doubles with three...she was third on the team in field goal percentage...Sutton-Brown was fifth in the WNBA in blocks per game.

2008: Sutton-Brown averaged 11.8 points, 6.3 rebounds and 1.7 blocks per game while starting all 33 games in which she appeared...she scored in double figures 20 times with three games of 20 points or more...she eclipsed her previous career high with 23 points in a 30T loss at New York, 6/26...she later established a new career scoring high with 26 points on the final day of the regular season against Phoenix, 9/14...she posted a career-high 15 rebounds in the 30T game at New York, 6/26, and had five double-doubles overall...she set a new single-season franchise record with 57 blocked shots.

2007: Sutton-Brown finished the season averaging 12.0 points, 5.4 rebounds and 1.4 blocks per game...she started 33 of 34 games and was selected to the WNBA All-Star Game for the first time in her career...she had multiple steals nine times in 2007...through the first 18 games of the season, she was the league's best shooter from the field, having made 56.4 percent of her shots...she finished ninth in the league with a mark of 48.5 percent...she scored 10+ points in 22 of 30 games, more than any other player on the team...she was fifth in the league with an average of 1.40 bpg...she had three or more blocked shots seven times...she played, but did not start in the Fever's opening game only because of a return from Turkey one day earlier.

2006: Sutton-Brown averaged 11.2 ppg along with a team-best 5.9 rpg and 1.83 bpg, while shooting. 488 percent from the field in 30 games...she finished the season ranked second in the WNBA in blocked shots...she rejected two or more shots 18 times...she blocked a season-high five shots against Indiana, 6/9...she tied her career high with 22 points on 8-14 FG vs. Minnesota, 7/25...she led the team in scoring on seven occasions and finished with 19 games in double-figures...she posted six straight games in double-figures from 7/14 to 7/22...she recorded three double-doubles...she grabbed the 1,000th rebound of her career vs. Sacramento, 7/1...she collected a season-high 12 rebounds at Detroit, 7/19...she missed two games with a right knee bruise and two games due to lower back spasms.

2005: She averaged 9.4 ppg, 5.3 rpg and 1.09 bpg while shooting 50.9 percent from the field...she led the team and finished ranked among WNBA league leaders in field goal percentage (sixth), blocks (11th) and rebounds (19th)...she recorded her 200th career block at San Antonio, 6/2, becoming the 10th woman in WNBA history to reach that plateau...she played a career-high 40 minutes vs. New York, 8/12.

2004: She averaged 9.6 ppg, 6.2 rpg and 2.09 bpg and finished the season second in the league in blocks and 12th in rebounds...she grabbed a career-high 13 rebounds and recorded her 1,000th career point vs. Indiana, 6/26...she tied her career high with 22 points vs. Connecticut, 9/15...she posted a career-high and franchise-high six blocked shots vs. the Fever, 7/28...her 71 blocked shots set a single-season franchise record.

2003: She averaged 8.4 ppg, 5.9 rpg and 25.4 mpg...she led the team in scoring three times and in rebounding 16 times.

2002: She was named to the Eastern Conference All-Star Team...she set career highs with 22 points and 10 FGM vs. Orlando, 7/17...she finished the season ranked fourth in the WNBA with a mark of 53.1 percent from the field and she was 15th in the WNBA with 6.0 rpg.

#8 TAMMY SUTTON-BROWN

2001: As a rookie, she played in 29 of 32 games, starting the last 21...the Sting was 17-4 with her in the starting lineup...she ranked third among WNBA rookies with a field goal percentage of .490 and was third with 1.34 bpg, third with 4.4 rpg and tied for 10th with 6.8 ppg...she ranked 10th overall in the WNBA in blocked shots...she became the second Canadian to play in the WNBA (Charlotte's Kelly Boucher, 1998)...in her second start of the season, 6/29, she posted her first career double-double with then-career highs of 20 points and 10 rebounds.

PLAYOFFS

Starting 33 of 34 career postseason games, she has averaged 9.9 points, 4.6 rebounds and 1.4 blocked shots per game...her career scoring high in the playoffs was a 22-point effort in the deciding fifth game of the 2009 WNBA Finals...she has twice reached the WNBA Finals (with Charlotte in 2001 and Indiana in 2009), and has made seven appearances in the playoffs overall.

2010: In a three-game series with the New York Liberty, Sutton-Brown averaged 9.7 points and 4.3 rebounds...she had 10 points in a Game 1 loss, followed by 14 in a Game 2 win.

2009: Sutton-Brown made her third straight WNBA Playoffs appearance with Indiana...she started all 10 games and averaged 9.9 points, 4.6 rebounds and 1.4 blocks per game...she was third on the team in field goal percentage and matched Tamika Catchings for the Fever lead with 14 blocks...Sutton-Brown was fifth among WNBA playoff leaders in blocks per game...in Game 5 of the WNBA Finals at Phoenix, 10/9, she had a career playoff-high 22 points on 8-of-13 shooting...she averaged 15.2 points and 5.2 rebounds in the WNBA Finals...she scored in double figures in 8 of 10 playoff games.

2008: Sutton-Brown averaged 14.7 points and 5.3 rebounds during a three-game playoff series with Detroit...it was the highest playoff scoring average of her career...she posted a career playoff high 19 points in an overtime win in Game 2 of the series, 9/21, then scored a Fever-high 20 points in a Game 3 loss, 9/23...she made 20-of-21 free throws in the series.

2007: Sutton-Brown averaged 7.0 ppg and 4.7 rpg during a playoff run that ended in the Eastern Conference Finals...she posted career playoff highs in virtually every category, including a 17-point, 10-rebound double-double in Game 3 of the Eastern Finals at Detroit, 9/3...her six blocked shots against the Shock, 8/31, was one shy of the WNBA Playoffs record.

2003: She appeared in both of Charlotte's postseason games vs. Connecticut, one as a starter and one off the bench...in those two games, she totaled four points and six rebounds in 32 minutes.

2002: In two games, she totaled 15 points and 12 rebounds...she shot 7-14 from the floor.

2001: Helping lead the Sting to their first-ever appearance in the WNBA Finals, she started all eight playoff games and averaged 7.5 ppg and 3.3 rpg...in Game 2 of the WNBA Finals, she was the only Charlotte player to score in double figures with 12 points on 5-9 FG and 2-3 FT...she also blocked four shots in that game, which is tied for second most in WNBA Finals history...in Game 3 of the first-round series with Cleveland, she was 6-6 from the floor.

PRO - OVERSEAS

2010-11: Sutton-Brown played the final half of the Turkish season with Fenerbahce, helping her club to a fifth consecutive Turkish League crown.

2009-10: Sutton-Brown completed her fourth straight season with Fenerbahce in the Turkish League.

2008-09: She led Fenerbahce to the Turkish League's best record (17-3) and a third consecutive TBBL championship by averaging 12.5 ppg and 6.0 rpg in 24 regular season games...she was fifth in the Turkish League with an average of 1.2 blocks per game...in 15 Euroleague games, she averaged 13.8 ppg, 6.0 rpg and 1.1 bpg while shooting 55.9 percent from the floor and 73.8 percent from the foul line.

2007-08: Playing for Fenerbahce in Istanbul, Turkey, she averaged 14.8 points, 8.3 rebounds and 1.4 blocked shots per game in 18 appearances...she shot better than 56 percent (.565) from the field and nearly 70 percent (.698) from the foul line while helping Fenerbahce to a second straight Turkish title.

2006-07: In 16 EuroLeague contests, Sutton-Brown averaged 11.9 ppg and paced Fenerbahce in Turkey with 7.4 rpg...in its first season in EuroLeague competition, Fenerbahce battled EuroLeague runner-up Ros Casares to overtime in a best-of-three deciding game, but was eliminated by the Spanish power just one game from the EuroLeague Final Four...Fenerbahce finished the TBBL regular season with a 20-2 record and eventually won the TBBL championship.

2005-06: Playing for Dynamo Moscow, she averaged 9.1 ppg, 6.0 rpg and 1.3 bpg in 33 Russian Superleague games...in 14 EuroLeague games, she averaged 9.4 ppg, 7.4 rpg, 1.0 spg and was second in the league with an average of 1.9 bpg.

2004-05: She played for VBM-SGAU Samara in the Russian Superleague, where she averaged 7.1 ppg, 4.1 rpg and 1.5 bpg in nine league games...in EuroLeague competition, she averaged 1.6 ppg, 2.4 rpg, 2.4 spg and 1.0 bpg in seven outings...she also played one EuroCup game for USK Blex Praha of the Czech Republic, scoring 10 points with five rebounds, two assists, three steals and three blocked shots.

2003-04: She played for the Kumho Life Falcons in the Women's Korean Basketball League in Korea.

2002-03: She played for VBM-SGAU Samara in the Russian Superleague.

2001-02: She played for Kumho Life Falcons of the WKBL.

INTERNATIONAL

A member of the 2000 Canadian Olympic team, she averaged 10.3 ppg and 7.3 rpg in Sydney in 2004...she also played with the Canadian Junior National Team in high school.

COLLEGE

A member of the first Scarlet Knights team (1999-00) ever to reach the NCAA Women's Final Four, she ranks third in Rutgers' history with a .574 field goal percentage, fourth with 148 blocked shots and tied for first with 130 games played...she finished her college career ranked eighth on Rutgers career charts with 304 free throws made, 12th with 685 rebounds and 16th with 1,246 points.

1999-00: As a senior, she was named to the All-Big East Third Team after leading the Scarlet Knights in scoring (12.0 ppg), field goal percentage and blocks...she ranked third on the team in rebounds while advancing to the Final Four.

1998-99: Named Rutgers' Most Improved Player for the third straight season, she led the team in field goal percentage (.517) and blocks and ranked third in scoring (9.2 ppg) and rebounding (5.1) as a junior...she was named to the Big East All-Tournament Team after scoring 39 points and grabbing 17 rebounds in three games.

#8 TAMMY SUTTON-BROWN

1997-98: As a sophomore, she shot over 67 percent (.673) from the floor and ranked second in the Big East in field goal percentage; setting a school single-season field goal percentage record in the process...she was named Big East Player of the Week twice and at the end of the season was named to the All-Big East Third Team.

1996-97: As a freshman, she led the team in field goal percentage (.541) and blocks and was the team's third-leading rebounder (4.9 rpg).

PERSONAL

Sutton-Brown is the daughter of Jean and Monroe Sutton-Brown...she operates a charitable foundation in her hometown near Toronto and conducts basketball clinics each fall...she intends to introduce a children's book in late August 2011 entitled,

"The Adventures of Cree and Scooter"...she launched a Day of Pampering during Christmas 2008 in which she offered a massage, spa and other women's pampering opportunities for ladies at a shelter for battered women...she conducted a similar opportunity for local women in Indianapolis in Summer 2009, and held a second annual event in Toronto last December...she was honored with the Harry Jerome Award for Athlete of the Year during her prep career...she led Markham District High School to the regional championship all four years of high school and provincial silver medals in 1992 and 1993...she lists her favorite movie as "The Shawshank Redemption" and her favorite TV show as "The Fresh Prince of Bel-Air"...she lists her favorite food as ribs and her favorite athlete as Serena Williams.

SUTTON-BROWN'S STATISTICS REGULAR SEASON

YR/TEAM	G-GS	MIN	FGM-A	PCT	3FGM-A	PCT	FTM-A	PCT	OR	DR	TR	AVG	AST	PF-DQ	ST	TO	BKS	PTS	AVG
2001 CHA	29-21	602	72-147	.490	0-0	.000	52-72	.722	51	78	129	4.5	11	84-1	21	40	39	196	6.8
2002 CHA	32-29	885	129-243	.531	0-0	.000	124-174	.713	76	115	191	6.0	15	125-3	29	49	36	382	11.9
2003 CHA	34-33	864	98-233	.421	0-0	.000	90-131	.687	73	128	201	5.9	15	132-2	19	59	50	286	8.4
2004 CHA	34-34	970	106-224	.473	0-0	.000	113-162	.698	63	148	211	6.2	15	111-1	31	71	71	325	9.6
2005 CHA	34-33	887	111-218	.509	0-0	.000	96-141	.681	64	115	179	5.3	14	138-5	30	69	37	318	9.4
2006 CHA	30-30	802	118-242	.488	0-0	.000	99-155	.639	70	106	176	5.9	20	105-2	26	71	55	335	11.2
2007 IND	34-33	860	149-307	.485	0-0	.000	111-155	.716	66	118	184	5.4	30	115-1	35	85	47	409	12.0
2008 IND	33-33	956	143-289	.495	0-1	.000	103-153	.673	63	145	208	6.3	17	113-2	20	69	57	389	11.8
2009 IND	27-25	680	95-204	.466	0-0	.000	76-102	.745	44	114	158	5.9	23	76-2	15	49	40	266	9.9
2010 IND	34-34	875	103-229	.450	0-1	.000	70-99	.707	69	105	174	5.1	29	90-0	33	55	55	276	8.1
WNBA (10)	321-305	8381	1124-2336	.481	0-2	.000	934-1344	.695	639	1172	1811	5.6	189	1089-19	259	617	487	3182	9.9

PLAYOFFS

YR/TEAM	G-GS	MIN	FGM-A	PCT	3FGM-A	PCT	FTM-A	PCT	OR	DR	TR	AVG	AST	PF-DQ	ST	TO	BKS	PTS	AVG
2001 CHA	8-8	167	25-46	.543	0-0	.000	10-14	.714	10	16	26	3.3	4	25-0	1	8	11	60	7.5
2002 CHA	2-2	56	7-14	.500	0-0	.000	1-6	.167	4	8	12	6.0	0	6-0	1	7	1	15	7.5
2003 CHA	2-1	32	2-7	.286	0-0	.000	0-0	.000	1	5	6	3.0	0	5-0	0	2	3	4	2.0
2007 IND	6-6	123	15-43	.349	0-0	.000	12-21	.571	7	21	28	4.7	4	15-0	1	8	12	42	7.0
2008 IND	3-3	93	12-31	.387	0-0	.000	20-21	.952	6	10	16	5.3	1	12-0	1	6	4	44	14.7
2009 IND	10-10	311	56-106	.528	0-0	.000	31-45	.689	15	41	56	5.6	5	30-0	9	30	14	143	14.3
2010 IND	3-3	90	10-21	.476	0-0	.000	9-11	.818	5	8	13	4.3	1	7-0	4	8	2	29	9.7
WNBA (7)	34-33	872	127-268	.474	0-0	.000	83-118	.703	48	109	157	4.6	15	100-0	17	69	47	337	9.9

SUTTON-BROWN'S CAREER HIGHS

REGULAR SEA	ASON
MIN:50	0, at NY, 3ot, 6/26/08
FGM:	10, vs. ORL, 7/17/02
	at NY, 3ot, 6/26/08
FGA:	16, vs. NY, 8/12/05
3-pt FGM:	0
3-pt FGA:	1, at WAS, 9/2/08
	10, five times
(most recent:	vs. MIN, ot, 8/22/10)
FTA:	.12, vs. IND, 7/23/05
	at PHO, 7/29/07
	at ATL, 6/13/08
	vs. PHO, 9/14/08
OR:	7, at WAS, 7/15/04
DR:	.12, vs. IND, 6/26/04
	vs. CON, 7/2/09
TR:	15, vs. NY, 6/26/08
AST:	5, at CON, 6/29/07
	vs. PHO, 8/13/10

ST:	4, vs. CON, 8/27/05
BKS:	6, at IND, 7/28/04
	at WAS, 7/8/08
PTS:	26, vs. PHO, 9/14/08

PLAYOFFS
MIN: 37:31, at PHO, ot, 9/29/09
FGM: 8, at PHO, ot, 9/29/09
at PHO, 10/9/09
FGA: 17, at PHO, ot, 9/29/09
3-pt FGM:0
3-pt FGA:0
FTM:13, at DET, ot, 9/21/08
FTA:14, at DET, ot, 9/21/08
OR:
(most recent: at PHO, ot, 9/29/09)
DR:7, at DET, 9/3/07
at PHO, 10/1/09
TR:10, at DET, 9/3/07

ACT.	2. vs. DET. 9/25/09
ST:	2, vs. DET, 9/25/09
	at NY, 8/26/10
	vs. NY, 8/29/10
BKS:	6, vs. DET, 8/31/07
PTS:	22, at PHO, 10/9/09

Sutton-Brown has turned into an author, too. She will introduce a children's book in late August 2011.

#1 SHAVONTE ZELLOUS



Position: Guard WNBA Years: 2 Height: 5-10 Weight: 155

Born: August 28, 1986 in Orlando,

Fla.

High School: Jones (Orlando,

Fla.)

College: Pittsburgh '09

Drafted: By Detroit, first round, 2009 WNBA Draft (11th overall) **Acquired:** From Tulsa, 5/27/10, in

exchange for a 2011 second-

round draft pick

Beginning her second year in Indiana, Zellous was acquired in a May 27, 2010 trade with the Tulsa Shock...she is an athletic shooting guard with an uncanny ability to get to the free throw line...in her rookie season with Detroit in 2009, Zellous made 155 free throws, second in the WNBA to the Fever's Tamika Catchings (158).

PRO - WNBA

2010: Zellous played four games with the Tulsa Shock before being traded to Indiana...with the Fever, she appeared in 27 games without a start...she logged 15.5 minutes per game with the Fever, averaging 5.9 points and 2.1 rebounds...her first game with the Fever came against the Shock, ironically, in Tulsa just one day after the trade occurred...in her next three games with the Fever, she netted 10, 23 and 10 points...her season scoring high was 23 against New York, 6/5, in a game that included 10 free throws out of 12 attempts...she scored 16 points against Tulsa, 7/8...she posted season highs of six rebounds and six assists at Connecticut. 8/15.

2009: A member of the WNBA's All-Rookie First Team, she averaged 11.9 ppg for the Detroit Shock and was second in the league with 155 free throws made, behind Tamika Catchings...she started the season's first four games, averaging 7.5 ppg...she then scored in double figures in 23 of the last 30 games and averaged 12.5 ppg in those outings, all off the bench...she scored a seasonhigh 25 points vs. Atlanta, 6/26, and in that game set a franchise record with 17 free throws made...her 19 free throw attempts against the Dream tied for second most in a single game in Shock history...she scored 10+ points in 13 straight games from August 9 to September 9...she scored 20+ points four times, including 20 points in the season finale at Chicago, 9/12...she made at least 10 free throws four times...in her first game off the bench, she scored 13 points against the Fever, 6/21, including a pair of 3pointers...she averaged 2.0 apg for the season, but handed out nearly three-and-a-half assists a game over the season's final 10 games...she averaged 3.4 apg in that span with at least four assists on five occasions...she had a season-best five assists three times, all of which came in the season's last 10 contests...she was fifth on the team with 27 steals, which was tops among Shock reserves and third-best among all WNBA rookies behind Angel McCoughtry and Briann January.

PLAYOFFS

2010: Zellous averaged 4.0 points per game during a three-game conference semifinal series against the New York Liberty.

2009: Zellous helped spark Detroit to the Eastern Conference Finals with a playoff average of 15.6 points per game...her playoff high of 23 points came in Game 1 of the East Finals in Detroit where she hit 10-of-11 free throws.

PRO - OVERSEAS

2010-11: Zellous began the winter playing with TTT-Riga in Latvia, but after 10 games and elimination from EuroLeague competition, she signed with Electra Ramat in Israel...she averaged 15.3 points, 5.8 rebounds and 3.0 assists with TTT-Riga; and 12.3 points, 7.8 rebounds and 4.7 assists with Eletra Ramat.

2009-10: Playing for Besiktas in Istanbul, Turkey, she averaged 15.3 points, 6.0 rebounds, 3.6 assists and 1.2 steals per game in 21 Turkish League games...she tallied 20 or more points four times with a season-best 26 points against Mersin, 4/22...she recorded two double-doubles, including 19 points and a season-high 11 rebounds vs. Ceyhan Bid, 12/13...she notched 14 points and 10 rebounds vs. TED Kayseri, 1/31...she played in six EuroCup games for Besiktas, averaging 17.0 points, 5.0 points and 4.2 assists per game...she scored 20+ points twice, including 22 points vs. Chevakata, 12/3, and 21 points in the team's EuroCup opener vs. Chevakata, 11/12.

COLLEGE

An All-Big East First Team honoree in each of her last three seasons at Pittsburgh, she was named the Big East's Most Improved Player in 2007...she was selected to the NCAA Spokane Region All-Tournament Team in 2008...she averaged 22.6 points, 5.7 rebounds, 2.9 assists and 1.1 steals per game as a senior in 2008-09, ranking first on the team and sixth in the nation in scoring...she scored her 2,000th career point against Notre Dame, 2/3/09, becoming just the third player in Pitt women's history and just the fifth Pitt player ever to reach that milestone...she was also just the 13th player in Big East history to have scored 2,000 points.

PERSONAL

The daughter of Tangela Allen, she has one younger brother...she graduated prior to her senior season at Pittsburgh with a bachelor of science degree in administration of justice and pursued a second degree while completing her eligibility.

#1 SHAVONTE ZELLOUS

ZELLOUS' STATISTICS REGULAR SEASON

YR/TEAM	G-GS	MIN	FGM-A	PCT	3FGM-A	PCT	FTM-A	PCT	OR	DR	TR	AVG	AST	PF-DQ	ST	TO	BKS	PTS	AVG
2009 DET	34-4	802	118-297	.397	15-49	.306	155-181	.856	25	81	106	3.1	62	111-3	27	77	17	406	11.9
2010 TUL-INE	31-1	485	52-161	.323	8-35	.229	64-85	.753	15	44	59	1.9	45	62-0	14	35	16	176	5.7
WNBA (2)	65-5	1287	170-458	.371	23-84	.274	219-266	.823	40	125	165	2.5	107	173-3	41	112	33	582	9.0

PLAYOFFS

YR/TEAM	G-GS	MIN	FGM-A	PCT	3FGM-A	PCT	FTM-A	PCT	OR	DR	TR	AVG	AST	PF-DQ	ST	TO	BKS	PTS	AVG
2009 DET	5-0	145	24-68	.353	7-17	.412	23-27	.852	8	17	25	5.0	14	15-0	6	7	3	78	15.6
2010 IND	3-0	31	3-5	.600	0-1	.000	6-7	.857	1	1	2	0.7	2	3-0	0	2	1	12	4.0
WNBA (2)	8-0	176	27-73	.370	7-18	.389	29-34	.853	9	18	27	3.4	16	18-0	6	9	4	90	11.3

ZELLOUS' CAREER HIGHS REGULAR SEASON

REGULAR SEASON
MIN: 37, at CHI, 89/12/09
FGM:8, vs. CHI, 8/9/09
FGA: 20, at CHI, 9/12/09
3-pt FGM:
(most recent: vs. MIN, ot, 8/22/10)
3-pt FGA: 5, five times
(most recent: at MIN, 5/23/10)
FTM: 17, at ATL, 6/26/09
FTA: 19, at ATL, 6/26/09
OR:4, vs. SAC, 6/28/09
DR:7, vs. WAS, 6/10/09
TR:7, vs. WAS, 6/10/09
vs. NY, 9/10/09
AST:6, at CON, 8/15/10
ST: 3, at ATL, 6/26/09
at NY, 7/2/09
at IND, 8/25/09
BKS:3, vs. TUL, 7/8/10
vs. MIN, ot, 8/22/10
PTS:25, at ATL, 6/26/09

PLAYOFFS

FGM: 6, at ATL, 9/18/09 vs. IND, 9/23/09 FGA: 20, at IND, 9/25/09 FGA: 20, at IND, 9/25/09 3-pt FGM: 2, vs. ATL, 9/16/09 at IND, 9/25/09 3-pt FGA: 7, at IND, 9/25/09 FTM: 10, vs. IND, 9/23/09 FTA: 11, vs. IND, 9/23/09 OR: 5, at ATL, 9/18/09 DR: 5, at ATL, 9/18/09 TR: 9, at IND, 9/23/09 ST: 3, at ATL, 9/18/09 BKS: 1 at ATL, 9/18/09 ws. IND, 9/23/09 vs. IND, 9/23/09 at IND, 9/23/09 PTS: 23, vs. IND, 9/23/09	MIN:	32, vs. IND, 9/23/09
vs. IND, 9/23/09 at IND, 9/25/09 3-pt FGM: 20, at IND, 9/25/09 3-pt FGA: 7, at IND, 9/25/09 3-pt FGA: 7, at IND, 9/25/09 FTM: 10, vs. IND, 9/23/09 FTA: 11, vs. IND, 9/23/09 OR: 5, at IND, 9/25/09 DR: 5, at ATL, 9/18/09 TR: 9, at IND, 9/23/09 OS: 1, vs. IND, 9/23/09 DR: 5, at ATL, 9/18/09 TR: 9, at IND, 9/23/09 BKS: 1, at ATL, 9/18/09 US: 1, vs. IND, 9/23/09 BKS: 1, at ATL, 9/18/09 US: IND, 9/23/09 AST: 3, at ATL, 9/18/09 AST: 1, at IND, 9/23/09 AST: 1, at IND, 9/25/09 AST: 1, at IND, 9/25/09		
at IND, 9/25/09 FGA: 20, at IND, 9/25/09 3-pt FGM: 2, vs. ATL, 9/16/09 at IND, 9/25/09 3-pt FGA: 7, at IND, 9/25/09 FTM: 10, vs. IND, 9/23/09 FTA: 11, vs. IND, 9/23/09 OR: 5, at IND, 9/25/09 DR: 5, at ATL, 9/18/09 TR: 9, at IND, 9/25/09 AST: 5, vs. IND, 9/23/09 ST: 3, at ATL, 9/18/09 BKS: 1 at ATL, 9/18/09 vs. IND, 9/23/09 at IND, 9/23/09 at IND, 9/25/09		vs. IND, 9/23/09
FGA:		at IND, 9/25/09
3-pt FGA: 7, at IND, 9/25/09 FTM: 10, vs. IND, 9/23/09 FTA: 11, vs. IND, 9/23/09 OR: 5, at IND, 9/25/09 DR: 5, at ATL, 9/18/09 TR: 9, at IND, 9/25/09 AST: 5, vs. IND, 9/23/09 ST: 3, at ATL, 9/18/09 BKS: 1 at ATL, 9/18/09 vs. IND, 9/23/09 at IND, 9/25/09 at IND, 9/25/09	3-pt FGM:	.2, vs. ATL, 9/16/09
FTM: 10, vs. IND, 9/23/09 FTA: 11, vs. IND, 9/23/09 OR: 5, at IND, 9/25/09 DR: 5, at ATL, 9/18/09 TR: 9, at IND, 9/25/09 AST: 5, vs. IND, 9/23/09 ST: 3, at ATL, 9/18/09 BKS: 1 at ATL, 9/18/09 vs. IND, 9/23/09		at IND, 9/25/09
FTM: 10, vs. IND, 9/23/09 FTA: 11, vs. IND, 9/23/09 OR: 5, at IND, 9/25/09 DR: 5, at ATL, 9/18/09 TR: 9, at IND, 9/25/09 AST: 5, vs. IND, 9/23/09 ST: 3, at ATL, 9/18/09 BKS: 1 at ATL, 9/18/09 vs. IND, 9/23/09	3-pt FGA:	7, at IND, 9/25/09
OR: 5, at IND, 9/25/09 DR: 5, at ATL, 9/18/09 TR: 9, at IND, 9/25/09 AST: 5, vs. IND, 9/23/09 ST: 3, at ATL, 9/18/09 BKS: 1 at ATL, 9/18/09 vs. IND, 9/23/09 at IND, 9/25/09		
DR: 5, at ATL, 9/18/09 TR: 9, at IND, 9/25/09 AST: 5, vs. IND, 9/23/09 ST: 3, at ATL, 9/18/09 BKS: 1 at ATL, 9/18/09 vs. IND, 9/23/09 at IND, 9/25/09	FTA:	11, vs. IND, 9/23/09
TR: 9, at IND, 9/25/09 AST: 5, vs. IND, 9/23/09 ST: 3, at ATL, 9/18/09 BKS: 1 at ATL, 9/18/09 vs. IND, 9/23/09at IND, 9/25/09	OR:	5, at IND, 9/25/09
AST:	DR:	5, at ATL, 9/18/09
ST:3, at ATL, 9/18/09 BKS:1 at ATL, 9/18/09 vs. IND, 9/23/09 at IND, 9/25/09	TR:	9, at IND, 9/25/09
BKS:	AST:	. 5, vs. IND, 9/23/09
vs. IND, 9/23/09 at IND, 9/25/09	ST:	3, at ATL, 9/18/09
at IND, 9/25/09	BKS:	1 at ATL, 9/18/09
		vs. IND, 9/23/09
PTS:23, vs. IND, 9/23/09		at IND, 9/25/09
	PTS:	23, vs. IND, 9/23/09

YEAR IN REVIEW



Community



RECORD BREAKDOWN



2010 Indiana Fever

Seated (I to r): Tully Bevilaqua, Shavonte Zellous, Operations Coordinator Allison Hawkins, Assistant Coach Carlos Knox, Head Coach Lin Dunn, Assistant Coach Gary Kloppenburg, Trainer Craig Stull, Briann January, Jené Morris. Standing (I to r): Tamika Catchings, Joy Cheek, Tammy Sutton-Brown, Jessica Davenport, Jessica Moore, Ebony Hoffman, Katie Douglas, Strength Coach Brandon Johnson.

		,		Ü	•
	RECORD	HOME	ROAD	OT	By FG% OVERALL HOME ROAD
All Games	21-13	12-5	9-8	2-1	-44% 9-12 6-5 3-7
Eastern	13-9	7-4	6-5	2-0	45-49% 5-0 2-0 3-0
Western	8-4	5-1	3-3	0-1	50-54% 5-1 3-0 2-1
					55-59% 2-0 1-0 1-0
By Month	WON	LOST			+60% 0-0 0-0 0-0
May	2	3			
June	7	3			HEAD COACH RECORD PERCENTAGE
July	7	2			Lin Dunn 21-13 .618
August	5	5			
					OVERALL STREAKS
	70+	<70			Longest Win: 5
Offense	19-7	2-6			Longest Loss: 3
Defense	12-11	9-2			Last Win: 8/15 at CON, 79-66
					Last Loss: 8/22 vs. MIN, 79-83 or
	.500+	<.500			
vs. Opponent	10-9	11-3			HOME STREAKS
					Longest Win: 7
At Start Of	OVERALL	HOME	ROAD		Longest Loss: 2
2nd Quarter					Last Win: 8/13 vs. PHO, 110-90
- Ahead:	14-6	9-3	5-3		Last Loss: 8/22 vs. MIN, 79-83 or
- Behind:	5-7	2-2	3-5		
- Tied:	2-0	1-0	1-0		ROAD STREAKS
3rd					Longest Win: 3
- Ahead:	18-5	10-3	8-2		Longest Loss: 2
- Behind:	3-8	2-2	1-6		Last Win: 8/15 at CON, 79-66
- Tied:	0-0	0-0	0-0		Last Loss: 8/20 at SA, 61-75
4th					
- Ahead:	19-7	12-3	7-4		HOME ATTENDANCE
- Behind:	2-5	0-2	2-3		17 Games
- Tied:	0-1	0-0	0-1		140,504 Total
					8,265 Average
					10,076 High
					,o, o
MARGINS 1	2 3 4 5	<u>6</u> 7		10 11 12	13 14 15 16 17 18 19 20 21 22 23 24 25 26 2
Won By:	1 2 1 2	3 2	1 '		1 2 1 2

Indiana won seven straight home games between May 23 and July 8 last season, ending with a 100-72 win over Tulsa.

Lost By:

SIX CONSECUTIVE WNBA PLAYOFF APPEARANCES

2010 DAY-BY-DAY RESULTS

Date	Opponent	Re	esult		Home	Road	Total	High Scoring	High Rebounds	High Assists	Atten.
MAY											
15	WASHINGTON	L	65- 72		0-1	0-0	0-1	Catchings-12 Sutton-Brown-12	Sutton-Brown-6	January-5	9,752
16	at Atlanta	L	62-66		0-1	0-1	0-2	Catchings-18	Sutton-Brown-9	Douglas-6	7,337
22	at Chicago	W	92-86	ОТ	0-1	1-1	1-2	Catchings-28	Murphy-10	Douglas-6 Murphy-6	6,477
23 29	CHICAGO at Tulsa	W L	69- 61 74- 79		1-1 1-1	1-1 1-2	2-2 2-3	Murphy-16 Catchings-15	Murphy-9 Catchings-10	Douglas-4 Catchings-7	7,665 4,005
JUNE											
3	SAN ANTONIO	W	79- 57		2-1	1-2	3-3	Douglas-22	Catchings-7	Catchings-3 Bevilaqua-3 Zellous-3	7,574
5 6	NEW YORK at Minnesota	W	78- 73 89- 51		3-1 3-1	1-2 2-2	4-3 5-3	Zellous-23 Catchings-27	Sutton-Brown-8 Murphy-8	Catchings-9 Bevilaqua-2 Moore-2 Zellous-2	8,090 6,444
11	at Connecticut	L	77-86		3-1	2-3	5-4	Davenport-18	Catchings-8	Douglas-5	7,603
13	CONNECTICUT	W	77- 67		4-1	2-3	6-4	Douglas-20	Catchings-13	Douglas-3	7,302
17 19	SEATTLE ATLANTA	W	72- 65 94- 91		5-1 6-1	2-3 2-3	7-4 8-4	Douglas-15 Catchings-17 Douglas-17	Sutton-Brown-7 Catchings-7	Douglas-4 Catchings-6	7,520 8,187
25 27	at Seattle at Chicago	L W	81- 85 70- 64		6-1 6-1	2-4 3-4	8-5 9-5	Douglas-29 Hoffman-13	Catchings-5 Catchings-6	Catchings-5 Catchings-4 Douglas-4	9,083 4,051
29	at Washington	L	65- 68		6-1	3-5	9-6	Catchings-17	Catchings-4 Hoffman-4 Douglas-4	Douglas-5	8,464
JULY	101:	144	FO F4			4.5	10 (0.111.47	0 11 0 40		0.700
6 8	at Chicago TULSA	W	58- 51 100-72		6-1 7-1	4-5 4-5	10-6 11-6	Catchings-16 Catchings-24	Sutton-Brown-10 Sutton-Brown-7	January-5 January-6	3,732 7,077
14	CONNECTICUT	Ľ	68- 77		7-2	4-5	11-7	Catchings-22	Catchings-9	Bevilaqua-3 January-3	10,076
16	ATLANTA	W	89- 70		8-2	4-5	12-7	Catchings-23	Catchings-11	Catchings-4 Douglas-4 January-4	7,532
18	at New York	W	84-81	OT	8-2	5-5	13-7	Catchings-22	Catchings-10	Catchings-7	9,508
22 24	LOS ANGELES at Washington	W	76- 57 78- 73		9-2 9-2	5-5 6-5	14-7 15-7	Hoffman-16 January-19	Hoffman-8 Sutton-Brown-5 Catchings-5	Catchings-6 January-8	7,898 9,786
27	CHICAGO	W	78- 74		10-2	6-5	16-7	Catchings-16	Catchings 3	Catchings-6	6,853
30	WASHINGTON	L	73- 77		10-3	6-5	16-8	Catchings-16 Douglas-16	Tied with-4	Catchings-7	8,207
AUGUST											
1	at Atlanta NEW YORK	L	74- 90 72- 82		10-3 10-4	6-6 6-6	16-9 16-10	Catchings-24 Catchings-19	Davenport-12 Catchings-6	January-4 Douglas-2 January-2	6,270 7,540
6	ATLANTA	W	95- 93		11-4	6-6	17-10	Catchings-30	Catchings-8	Douglas-5	9,214
8	at Phoenix	W	104-82		11-4	7-6	18-10	Douglas-28	Catchings-10	January-8	10,995
10	at Los Angeles	W	82-76		11-4	8-6	19-10	Sutton-Brown-18	Catchings-11	Bevilaqua-6	10,586
13 15	PHOENIX at Connecticut	W	110-90 79- 66		12-4 12-4	8-6 9-6	20-10 21-10	Catchings-29 Catchings-26	Catchings-7 Catchings-7	Catchings-6 Catchings-7	10,002 7,915
17	at New York	L	57- 78		12-4	9-7	21-11	Catchings-25	Catchings-5 Sutton-Brown-5	Catchings-3	8,953
20 22	at San Antonio MINNESOTA	L L	61- 75 79- 83	ОТ	12-4 12-5	9-8 9-8	21-12 21-13	Catchings-15 Catchings-17	Catchings-7 Catchings-14	Catchings-4 January-7	10,807 10,015
Factors	Conforance Comifinals										
26 29	Conference Semifinals at New York NEW YORK	L W	73- 85 75- 67		0-0 1-0	0-1 0-1	0-1 1-1	Catchings-18 Catchings-17	Davenport-8 Catchings-13	Catchings-6 Douglas-5	14,624 7,535
SEPTEM	BFR										
Sep1	at New York	L	74- 77		1-0	0-2	1-2	Douglas-24	Catchings-6	Douglas-4	16,682

The Fever's longest win streak in 2010 was a 5-game tear which put the Fever in first place with a week left in the regular season.

2010 FINAL STATISTICS

REGULAR SEASON (21-13)


ILLOOLI III OI	_,,,	J14 (2	,																				
				FIE	LD GO	2 ΙΔα	3.1	POINT	FG	FR	FF TH	ROWS	RF	BOUN	ıns								
PLAYER	G	GS	MIN	FG	FGA		FG.	FGA		FT	FTA	PCT	OFF	DEF	TOT	AST	PF	DC	STL	TO	BLK	PTS	AVG
Catchings	34	34	1068	207	428	.484	47	105	.448	157	185	.849	57	185	242	135	93	3	77	93	30	618	18.2
Douglas	34	34	1014	170	379	.449	68	174	.391	59	71	.831	26	91	117	111	55	0	46	67	13	467	13.7
Sutton-Brown	34	34	875	103	229	.450	0	1	.000	70	99	.707	69	105	174	29	90	0	33	55	55	276	8.1
Hoffman	34	33	815	106	267	.397	26	82	.317	34	40	.850	44	100	144	43	91	1	40	53	13	272	8.0
January	30	7	657	65	175	.371	21	59	.356	71	86	.826	20	39	59	94	75	0	37	68	4	222	7.4
Davenport	33	0	469	96	168	.571	1	7	.143	50	69	.725	27	66	93	15	65	0	14	40	27	243	7.4
Zellous	27	0	418	47	130	.362	7	25	.280	59	79	.747	14	42	56	35	55	0	12	33	16	160	5.9
Murphy	15	1	221	28	80	.350	5	19	.263	16	28	.571	20	41	61	23	20	0	8	18	2	77	5.1
Bevilaqua	34	27	659	46	120	.383	26	77	.338	14	24	.583	18	55	73	54	64	0	48	40	4	132	3.9
Moore	33	0	431	38	89	.427	0	1	.000	25	30	.833	29	40	69	14	60	0	6	30	4	101	3.1
Morris	25	0	196	28	66	.424	14	38	.368	2	3	.667	3	11	14	12	28	0	8	17	2	72	2.9
Cheek	7	0	34	5	12	.417	1	3	.333	4	4	1.000	0	3	3	1	7	0	0	5	0	15	2.1
Quigley	3	0	18	2	4	.500	0	0	.000	2	2	1.000	0	1	1	1	2	0	2	3	1	6	2.0
FEVER	34	-	6875	941	2147	.438	216	591	.365	563	720	.782	327	779	1106	567	705	4	331	551	171	2661	78.3
OPPONENTS	34	-	6875	885	2128	.416	181	547	.331	567	716	.792	339	783	1122	497	687	3	282	603	120	2518	74.1
			SINGL									E PER							HIGHS				
PLAYER	MIN	RE							MIN	REB	AST	STL	TO	BLK	PTS			FGA					PTS
Catchings	38	14		6		3	30		31.4	7.1	4.0	2.26	2.7	0.88	18.2		13	24	15	17		11	32
Douglas	38	8		3		1	29		29.8	3.4	3.3	1.35	2.0	0.38	13.7		11T	27	15	16	12	8	34
Sutton-Brown	34	10		3		4	18		25.7	5.1	0.9	0.97	1.6	1.62	8.1		10	16	10T	12	15	5T	26
Hoffman	36	10		4		2	17		24.0	4.2	1.3	1.18	1.6	0.38	8.0		11	19	9	9	14	6	26
January	34	6		3		1	19		21.9	2.0	3.1	1.23	2.3	0.13	7.4		6C	13	14C	15C			19C
Davenport	26	12		2		3	18		14.2	2.8	0.5	0.42	1.2	0.82	7.4		8C	12	6T				18C
Zellous	33	6		2		3	23		15.5	2.1	1.3	0.44	1.2	0.59	5.9		8	20	17	19		6C	25
Murphy	36	10		2		1	20		14.7	4.1	1.5	0.53	1.2	0.13	5.1		7	15	5T	6T			20C
Bevilaqua	31	5		5		1	13		19.4	2.1	1.6	1.41	1.2	0.12	3.9		7	13	9	12	8	8	19
Moore	22	4		1	3	2	10		13.1	2.1	0.4	0.18	0.9	0.12	3.1		6	11	7	8	9	3T	19
Morris	21	3	3	3		1	14	ļ	7.8	0.6	0.5	0.32	0.7	0.08	2.9		5C	8C	2C	2C			14C
		- 1	1	0	2	0	7		4.9	0.4	0.1	0.00	0.7	0.00	2.1		2C	3C	2C	2C	1C		7C
Cheek	10	- 1							6.0	0.3	0.3	0.67	1.0	0.33	2.0		5	9	2T	2T	5	3	11
Quigley	8	1		2		1	4																
Quigley FEVER	8 225		1 26	16	5 26	14	11		202.2		16.7	9.74	16.2	5.03	78.3		43C	86	34	40C	50		10C
Quigley	8	1	1 26	16	5 26	14	11			32.5	16.7 14.6	9.74 8.29	16.2 17.7	5.03 3.53	78.3 74.1		43C 41	86 86	34 40	40C 54	50 50		10C 111
Quigley FEVER	8 225	1	1 26	16	5 26	14	11		202.2	32.5													
Quigley FEVER OPPONENTS	8 225 225	1 44 44	1 26 1 24	16	5 26	14	11		202.2	32.5													
Quigley FEVER	8 225 225	1 44 44	1 26 1 24	16	5 26	14	11		202.2	32.5													
Quigley FEVER OPPONENTS	8 225 225	1 44 44	1 26 1 24	16	5 26	14	11 93		202.2 202.2	32.5 33.0	14.6		17.7		74.1								

				FIE	LD GC	DALS	3-1	POINT	FG	FR	EE TH	ROWS	RE	BOUN	IDS								
PLAYER	G	GS	MIN	FG	FGA	PCT	FG	FGA	PCT	FT	FTA	PCT	OFF	DEF	TOT	AST	PF	DQ	STL	TO	BLK	PTS	AVG
Catchings	3	3	107	19	46	.413	5	14	.357	13	16	.813	5	21	26	9	7	0	9	3	2	56	18.7
Douglas	3	3	95	11	24	.458	3	9	.333	10	12	.833	3	6	9	10	8	0	4	3	1	35	11.7
Hoffman	3	3	89	12	36	.333	2	6	.333	7	8	.875	5	9	14	4	10	0	3	3	3	33	11.0
Sutton-Brown	3	3	90	10	21	.476	0	0	.000	9	11	.818	5	8	13	1	7	0	4	8	2	29	9.7
Davenport	3	0	46	9	17	.529	0	0	.000	3	3	1.000	6	10	16	0	5	0	2	4	4	21	7.0
January	3	0	59	5	16	.313	1	5	.200	9	10	.900	1	3	4	6	6	0	1	8	0	20	6.7
Bevilaqua	3	3	66	6	14	.429	4	9	.444	0	0	.000	0	2	2	4	5	0	2	5	0	16	5.3
Zellous	3	0	31	3	5	.600	0	1	.000	6	7	.857	1	1	2	2	3	0	0	2	1	12	4.0
Moore	3	0	16	0	1	.000	0	0	.000	0	0	.000	1	1	2	1	3	0	1	0	1	0	0.0
Morris	1	0	2	0	0	.000	0	0	.000	0	0	.000	0	0	0	0	0	0	0	0	0	0	0.0
TEAM	3	-	600	75	180	.417	15	44	.341	57	67	.851	27	61	88	37	54	0	26	38	14	222	74.0
OPPONENTS	3	-	600	88	201	.438	17	47	.362	36	43	.837	36	66	102	44	58	0	16	45	8	229	76.3
	SINGLE-GAME HIGHS								ΑV	ERAG	E PER	GAME				CAR	EER H	IGHS (C=SE1	. T=TII	ED)		

		SII	NGLE-	JAIVIE	пібпа	•			A۷	EKAG	EPER	GAIVIE	-		C	AKEEK	пісп	o (U=3)	CI, I=	HED)	
PLAYER	MIN	REB	AST	ST	TO	BL	PTS	MIN	REB	AST	STL	TO	BLK	PTS	F	FGA	FT	FTA	REB	AST	PTS
Catchings	36	13	6	4	2	2	21	35.7	8.7	3.0	3.00	1.0	0.67	18.7	11	19	16	17	20	11	30
Douglas	34	4	5	2	1	1	24	31.7	3.0	3.3	1.33	1.0	0.33	11.7	12	21	7	8	8	9	30
Hoffman	31	7	2	1	2	2	13	29.7	4.7	1.3	1.00	1.0	1.00	11.0	12	16	4	5	12	2T	27
Sutton-Brown	31	6	1	2	3	1	14	30.0	4.3	0.3	1.33	2.7	0.67	9.7	8	17	13	14	10	2	22
Davenport	18	8	0	1	2	3	10	15.3	5.3	0.0	0.67	1.3	1.33	7.0	8	11	4	4	8C	1	18
January	24	3	3	1	3	0	9	19.7	1.3	2.0	0.33	2.7	0.00	6.7	5	10	8	8	5	7	17
Bevilaqua	23	1	2	1	2	0	8	22.0	0.7	1.3	0.67	1.7	0.00	5.3	4	10	5	6	7	5	14
Zellous	11	2	1	0	1	1	7	10.3	0.7	0.7	0.00	0.7	0.33	4.0	6	20	10	11	9	5	23
Moore	8	1	1	1	0	1	0	5.3	0.7	0.3	0.33	0.0	0.33	0.0	3	9	2	2	5	2	8
Morris	2	0	0	0	0	0	0	2.0	0.0	0.0	0.00	0.0	0.00	0.0	00	OC.	0C	0C	0C	0C	0C
TEAM	200	41	13	9	13	5	75	200.0	29.3	12.3	8.67	12.7	4.67	74.0	4	88	34	38	52	24	116
OPPONENTS	200	39	21	7	16	3	85	200.0	34.0	14.7	5.33	15.0	2.67	76.3	38	95	32	40	48	27	120

The Seattle Storm (7 years) is the only WNBA team with a longer active playoff streak than the Indiana Fever (6 years).

REGULAR SEASON RECORDS





2011 INDIANA FEVER MEDIA GUIDE

TEAM AND COACHING RECORDS

ANNUA	L WON	I/LOSS REC	ORD																
YEAR	CO	ACH			PCT.	HO	ME RO	AD	PF	P/		PLAY(OFFS	FINISH					
2000	Ann	e Donovan		9-23	.281	5-1	1 4-1	12	2213	229	0			Seventh	, East				
2001	Nell	Fortner	1	0-22	.312	7-	-9 3-	13	2153	224	9			Sixth, E	ast				
2002	Nell	Fortner	1	6-16	.500	10-	-6 6-	10	2097	212	9	1-2	.333	Fourth,	East (Confe	rence	Semifi	inals)
2003	Nell	Fortner	1	6-18	.471	11-	-6 5-1	12	2337	232	1			T-Fifth,	East				
2004	Bria	n Winters	1	5-19	.441	10-	-7 5-1	12	2198	224	5			Sixth, E	ast				
2005	Bria	n Winters	2	1-13	.618	14-	-3 7-	10	2170	213	3	2-2	.500	Second	East	(Confe	erence	e Final	s)
2006	Bria	n Winters	2	1-13	.618	12-	-5 9-	8	2435	231	6	0-2	.000	Third, E	ast (C	onfere	ence S	Semifin	als)
2007	Bria	n Winters	2	1-13	.618	12-	-5 9-	8	2480	237	0	3-3	.500	Second	East	(Confe	erence	e Final	s)
2008	Lin	Dunn	1	7-17	.500	11-	-6 6-	11	2473	245	7	1-2	.333	Fourth,	East (Confe	rence	Semifi	inals)
2009	Lin	Dunn	2	2-12	.647	14-	-3 8-	9	2606	250	1	6-4	.600	First, Ea	st (WI	NBA F	inals)		
2010		Dunn			.618	12-	-5 9-	8	2661	251		1-2	.333	Third, E	ast (C	onfere	nce S	Semifin	als)
TOTALS	3		189	-179	.514	118-6	6 71-	113		-	1	4-17	.452						
OFFENS		M STATISTI	CS																
YEAR	G	FG-A	PCT	3F	G-A	PCT	FT-A	PCT	OR	DR	TR	AVG	Α	PF-D	ST	TO	BS	PTS	AVG
2000	32	796-1838	.433		-521	.370	428-569	.752	285	647	932	29.1	501	642-9	271	518	126	2213	69.2
2001	32	762-1822	.418	157	446	.352	472-591	.799	286	649	935	29.2	458	600-5	242	491	118	2153	67.3
2002	32	731-1825	.401	180	-543	.331	455-580	.784	315	633	948	29.6	447	559-6	268	438	100	2097	65.5
2003	34	839-2011	.417	210	-600	.350	449-563	.798	334	654	988	29.1	539	668-5	299	474	121	2337	68.7
2004	34	791-2011	.393	166	-481	.345	450-580	.776	396	705	1101	32.4	555	639-12	261	486	134	2198	64.6
2005	34	784-1958	.400	150	-468	.321	452-595	.760	341	671	1012	29.8	493	668-6	336	477	95	2170	63.8
2006	34	873-2144	.407	171	-551	.310	518-676	.766	339	755	1094	32.2	501	606-3	354	528	93	2435	71.6
2007	34	907-2167	.419	188	-546	.344	478-617	.775	341	812	1153	33.9	511	646-5	308	589	136	2480	72.9
2008	34	876-2179	.402	226	-662	.341	495-656	.755	349	778	1127	33.1	500	727-6	324	585	165	2473	72.7
2009	34	890-2212	.402	213	-637	.334	613-746	.822	342	780	1122	33.0	527	692-6	373	531	117	2606	76.6
2010	34	941-2147	.438	216	-591	.365	563-720	.782	327	779	1106	32.5	567	705-4	331	551	171	2661	78.3
DEFENS	SE																		
Year	G	FG-A	Pct			Pct	FT-A	Pct	OR	DR	TR	Avg	Α	PF-D	ST	TO		PTS	AVG
2000	32	839-1868				.304	503-669			633	954	29.8	528	612-5	267	476		2290	71.6
2001	32	853-1899	.449			.357	412-583			660	966	30.2	585	616-6	256	466		2249	70.3
2002	32	804-1817				.349	359-503			644		29.1	507	647-9				2129	66.5
2003	34	837-1908			421	.373	490-638			677	986	29.0	570	631-4	227		170		68.3
2004	34	804-1865	.431	121	-352	.344	516-695	.742	281	688	969	28.5	514	603-1				2245	66.0
2005	34	775-1798				.335	460-642			711	990	29.1	435	644-2	234			2133	62.7
2006	34	883-2043			-444		413-559				1061	31.2	507	685-8	259			2316	68.1
2007	34	881-2192				.327	450-608				1164	34.2	475	663-7	280	610		2370	69.7
2008	34	891-2127			-415	.325	540-706				1171	34.4	477	659-2	294	608		2457	72.3
2009	34	909-2118				.319	529-692				1167	34.3	498	700-8	271	638		2501	73.6
2010	34	885-2128	.416	181	-547	.331	567-716	.792	339	783	1122	33.0	497	687-3	282	603	120	2518	74.1
HEAD	ОДСН	ES RECOR	ns																
IILAD (JOHOII	LO ILLUUIK	55				OVERA	ALL		PLA'	YOFFS	5							
COAC	าม		VE	ADC	CE	NCONC		N/ I	DCT		\\\ I		DCT						

			OVERALL	PL	.AYOFFS	
COACH	YEARS	SEASONS	W-L	PCT.	W-L	PCT.
Anne Donovan	2000	1	9-23	.281		
Nell Fortner	2001-03	3	42-56	.429	1-2	.333
Brian Winters	2004-07	4	78-58	.573	5-7	.417
Lin Dunn	2008 to present	3	60-42	.574	7-6	.538
TOTALS	·	11	189-179	.514	14-17	.452

ASSISTANT COACHES

 Lin Dunn
 2004-07

 Gary Kloppenburg
 2008 to present

 Jim Lewis
 2008-09

 Julie Plank
 2000-07

 Shelley Patterson
 2000-03

From 2004-06, the Fever had identical records of 21-13, establishing a franchise record for wins. That mark was broken in 2009.

ATTENDANCE

ANNUAL ATTENDANCE FIGURES

AIVIVO	TL AIIL	NUMINOL I IOUN	LJ							
	HOME	HOME	HOME	WNBA	AWAY	AWAY	AWAY	TOTAL	TOTAL	TOTAL
YEAR	GAMES	ATTENDANCE	AVG (HIGH)	RANK	GAMES	ATTENDANCE	AVG (HIGH)	GAMES	ATTENDANCE	AVG
2000	16	180,270	11,267 (13,178)	4th	16	149,332	9,333 (19,093)	32	329,602	10,300
2001	16	138,922	8,683 (15,198)	8th	16	144,491	9,031 (16,050)	32	283,413	8,857
2002	16	134,945	8,434 (15,488)	9th	16	134,245	8,390 (14,986)	32	269,190	8,412
2003	17	141,778	8,340 (18,345)	8th	17	138,002	8,118 (15,424)	34	279,780	8,229
2004	17	129,018	7,589 (9,656)	10th	17	148,092	8,711 (14,956)	34	277,110	8,150
2005	17	142,494	8,382 (9,823)	7th	17	129,590	7,622 (11,903)	34	272,084	8,002
2006	17	122,468	7,204 (9,312)	10th	17	119,719	7,042 (12,947)	34	242,187	7,123
2007	17	122,855	7,227 (10,542)	11th	17	133,915	7,877 (13,320)	34	256,770	7,552
2008	17	130,941	7,702 (10,533)	10th	17	134,243	7,897 (19,393)	34	265,184	7,800
2009	17	134,964	7,939 (10,050)	6th	17	134,265	7,898 (11,595)	34	269,229	7,919
2010	17	140,504	8,265 (10,076)	6th	17	132,016	7,766 (10,995)	34	272,520	8,015

LARGEST ATTENDANCE FIGURES

SEASON TOTAL

180,270 in 2000 142,494 in 2005

SEASON AVERAGE

11,267 in 2000 (16 games) 8,683 in 2001 (16 games)

LARGEST HOME ATTENDANCE

18,345 vs. Washington, 5/31/03

15.488 vs. Miami, 8/11/02

15,198 vs. Detroit, 8/12/01

13,178 vs. New York, 6/23/00

13,093 vs. Cleveland, 8/23/03

13,014 vs. Detroit, 6/1/02

12,671 vs. Charlotte, 7/22/00

12,575 vs. Orlando, 6/2/00

12,213 vs. Detroit, 8/7/00 12,060 vs. Portland, 7/3/00

LARGEST AWAY ATTENDANCE

*19,393 at New York, 7/19/08

19,093 at Washington, 7/20/00

16,050 at New York, 6/2/01

16,021 at Washington, 7/22/01

15,424 at New York, 8/20/03

14,986 at Washington, 8/6/02

14,970 at Washington, 6/7/02 14,956 at Washington, 7/1/04

13,791 at New York, 7/9/01

13,560 at Minnesota, 9/3/04

13,461 at Washington, 7/29/03

* Liberty Outdoor Classic (Arthur Ashe Stadium)



2011 INDIANA FEVER MEDIA GUIDE

ANNUAL STATISTICAL LEADERS

POINTS P	ER GAME (MIN 300 POINTS)	TP	AVG	REBOUND:	S PER GAME	REB	AVG
2010	Tamika Catchings	618	18.2	2010	Tamika Catchings	242	7.1
2009	Katie Douglas	547	17.6	2009	Tamika Catchings	245	7.2
2008	Katie Douglas	516	15.6	2008	Ebony Hoffman	258	7.8
2007	Tamika Catchings	348	16.6	2007	Tamika Catchings	189	9.0
2006	Tamika Catchings	521	16.3	2006	Tamika Catchings	240	7.5
2005	Tamika Catchings Tamika Catchings	501	14.7	2005		264	7.8
					Tamika Catchings		
2004	Tamika Catchings	568	16.7	2004	Tamika Catchings	249	7.3
2003	Tamika Catchings	671	19.7	2003	Tamika Catchings	272	8.0
2002	Tamika Catchings	594	18.6	2002	Tamika Catchings	276	8.6
2001	Rita Williams	380	11.9	2001	Olympia Scott	161	5.0
2000	Kara Wolters	370	11.9	2000	Kara Wolters	164	5.3
DOME			****	4001070		***	****
POINTS	T " 0	TP	AVG	ASSISTS	T " 0	AST	AVG
2010	Tamika Catchings	618	18.2	2010	Tamika Catchings	135	4.0
2009	Katie Douglas	547	17.6	2009	Tamika Catchings	107	3.1
2008	Katie Douglas	516	15.6	2008	Katie Douglas	106	3.2
2007	Tammy Sutton-Brown	409	12.0	2007	Tamika Catchings	98	4.7
2006	Tamika Whitmore	528	15.5	2006	Tamika Catchings	119	3.7
2005	Tamika Catchings	501	14.7	2005	Tamika Catchings	143	4.2
2004	Tamika Catchings	568	16.7	2004	Tamika Catchings	115	3.4
2003	Tamika Catchings	671	19.7	2003	Tamika Catchings	114	3.4
2002	Tamika Catchings	594	18.6	2002	Tamika Catchings	118	3.7
2001	Rita Williams	380	11.9	2001	Rita Williams	114	3.6
2000	Kara Wolters	370	11.9	2000	Rita Williams	101	3.2
2000	Raia Wollers	370	11.7	2000	rata williams	101	3.2
EG PERCE	ENTAGE (MIN 45 FGA)	PCT	FG-FGA	BLOCKED	STOHS	BKS	AVG
2010	Jessica Davenport	.571	96-168	2010	Tammy Sutton-Brown	55	1.6
2009	Jessica Davenport	.527	29-55	2009	Tammy Sutton-Brown	40	1.5
2009	Tammy Sutton-Brown	.495	143-289	2009	Tammy Sutton-Brown	57	1.7
						47	
2007	Tammy Sutton-Brown	.485	149-307	2007	Tammy Sutton-Brown		1.4
2006	Tamika Whitmore	.457	199-435	2006	Tamika Catchings	35	1.1
2005	Jurgita Streimikyte	.461	82-178	2005	Kelly Schumacher	24	0.7
2004	Kelly Schumacher	.469	92-196	2004	Tamika Catchings	38	1.1
2003	Natalie Williams	.485	176-363	2003	Tamika Catchings	35	1.0
2002	Kelly Schumacher	.506	45-89	2002	Tamika Catchings	43	1.3
2001	Jurgita Streimikyte	.472	99-207	2001	Kelly Schumacher	29	1.0
2000	Kara Wolters	.561	148-264	2000	Kara Wolters	49	1.6
3-PT FG P	ERCENTAGE (MIN 20 3-PT FGA)	PCT	FG-FGA	STEALS		STL	AVG
2010	Tamika Catchings	.448	47-105	2010	Tamika Catchings	77	2.3
2009	Katie Douglas	.349	66-189	2009	Tamika Catchings	99	2.9
2008	Ebony Hoffman	.456	26-57	2008	Tully Bevilaqua	59	2.0
2007	Anna DeForge	.410	43-105	2007	Tamika Catchings	66	3.1
2006	Tamika Whitmore	.395	15-38	2006	Tamika Catchings	94	2.9
2005	Tully Bevilagua	.379	44-116	2005	Tamika Catchings	90	2.6
2004	Kelly Miller	.411	46-112	2004	Tamika Catchings	67	2.0
2003	Niele Ivey	.393	33-84	2003	Tamika Catchings	72	2.1
2003	Tamika Catchings	.394	76-193	2003	Tamika Catchings Tamika Catchings	94	2.9
2002	Nadine Malcolm	.411	23-56	2002	Rita Williams	74 72	2.9
2001				2000	Rita Williams	76	2.3
2000	Monica Maxwell	.397	62-156	2000	KILA WIIIIAIIIS	70	2.4
ET DEDCE	NTAGE (MIN 45 FTA)	PCT	FT-FTA				
2010	Tamika Catchings	.849	157-185				
2009	Ebony Hoffman	.896	69-77				
2008	Tan White	.850	51-60				
2007	Tan White	.841	53-63				
2006	Tamika Whitmore	.821	115-140				
2005	Kelly Miller	.848	67-79				
2004	Kelly Miller	.877	50-57				
2003	Stephanie White	.938	45-48				
2002	Nikki McCray	.816	84-103				
2001	Nadine Malcolm	.871	56-62				
2000	Monica Maxwell	.862	50-58				

Kara Wolters, Rita Williams, Tamika Catchings and Katie Douglas are the only players ever to lead the Fever in points per game.

FEVER VS. WNBA - ALL-TIME SERIES

ALL-TIME REGULAR-SEASON SERIES VS. EASTERN CONFERENCE

					MAR	GINS	IND	PTS	OPF	PTS
TEAM	2010	OVERALL	HOME	ROAD	HI	LO	HI	LO	HI	LO
Atlanta	3-2	8-4	6-1	2-3	+19	-16	95	62	93	66
Charlotte	-	12-12	10-2	2-10	+21	-30	92	37	85	46
Chicago	5-0	16-4	9-1	7-3	+29	-8	92	58	86	51
Cleveland	-	5-8	3-4	2-4	+13	-24	87	53	86	46
a-Connecticut	2-2	15-24	8-12	7-12	+29	-26	94	55	95	46
Detroit **	-	18-18	12-5	6-13	+31	-37	85	40	111	54
Miami	-	3-6	2-3	1-3	+21	-6	80	52	72	54
New York	2-2	24-15	14-5	10-10	+33	-21	96	53	102	44
Washington	1-3	25-14	13-6	12-8	+27	-21	92	48	91	42
All-Time vs. East	13-9	126-105	77-39	49-66						

VS. WESTERN CONFERENCE

					MAR	GINS	IND	PTS	OPF	PTS
TEAM	2010	OVERALL	HOME	ROAD	HI	LO	HI	LO	HI	LO
Houston	-	5-12	4-4	1-7	+25	-26	84	45	93	56
Los Angeles	2-0	7-12	5-4	2-8	+19	-31	83	51	82	56
Minnesota	1-1	11-9	6-4	5-5	+38	-22	91	45	96	51
Phoenix	2-0	13-6	7-3	6-3	+22	-16	110	56	106	56
Portland	-	2-2	0-2	2-0	+18	-4	81	64	72	58
Sacramento	-	7-10	6-2	1-8	+15	-21	79	50	82	50
b-San Antonio	1-1	9-11	5-5	4-6	+34	-19	81	53	84	47
Seattle	1-1	8-12	7-3	1-9	+28	-27	90	51	89	45
c-Tulsa **	1-1	1-1	1-0	0-1	+28	-5	100	74	79	72
All-Time vs. West	8-4	63-74	41-27	22-47						
All-Time Overall		189-179	118-66	71-113						

a-formerly Orlando Miracle, 1999-02

MONTH-BY-MONTH

						EASTERN	WESTERN	
YEAR	MAY	JUNE	JULY	AUGUST	SEPTEMBER	CONFERENCE	CONFERENCE	OVERALL
2000		3-10	4-9	2-4		7-14	2-9	9-23
2001	0-1	4-8	4-8	2-5		7-14	3-8	10-22
2002		6-8	5-7	5-1		12-9	4-7	16-16
2003	1-1	6-5	6-4	3-8		12-12	4-6	16-18
2004	1-2	7-4	4-9	0-0	3-4	8-12	7-7	15-19
2005	3-1	5-4	6-4	7-4		14-6	7-7	21-13
2006	4-1	8-4	5-5	4-3		12-8	9-5	21-13
2007	3-0	7-4	7-6	4-3		12-8	9-5	21-13
2008	3-2	4-6	5-6	1-1	4-2	12-8	5-9	17-17
2009		6-2	8-2	6-4	2-4	17-5	5-7	22-12
2010	2-3	7-3	7-2	5-5		13-9	8-4	21-13
TOTALS	17-11	63-58	61-62	39-38	9-10	126-105	63-74	189-179
	.607	.521	.495	.506	.474	.545	.460	.514

b-formerly Utah Starzz, 1997-02

c-formerly Detroit Shock, 1997-09

^{**} Detroit/Tulsa franchise records are split between Eastern and Western Conferences

RECORDS AND STREAKS	Most Consecutive Losses
All-Time Record	10, 6/18/00 to 7/8/00
189-179 (.514)	6, 7/20/07 to 7/29/07
Home: 118-66 (.641)	6, 7/19/04 to 7/31/04
Road: 71-113 (.386)	6, 8/2/03 to 8/12/03
Playoffs: 14-17 (.452)	Most Consecutive Home Losses
Home: 10-4 (.714)	8, 6/10/00 to 7/8/00
Road: 4-13 (.235)	4, 7/16/08 to 8/28/08
Overtime: 3-3 (.500)	4, 7/26/03 to 8/12/03
Overtime: 12-14 (.462)	4, 7/10/02 to 7/19/02
Home: 5-4 (.556)	Most Consecutive Road Losses
Road: 7-10 (.412)	7, 7/1/04 to 7/31/04
Most Wins, Season	6, 6/21/02 to 7/30/02
22 in 2009	Most Home Wins, Season
21 in 2010	14 in 2009
21 in 2007	14 in 2005
21 in 2006	12 in 2010
21 in 2005	12 in 2007
Fewest Wins, Season	12 in 2006
9 in 2000	Best Home Percentage, Season
10 in 2001	.824 in 2009 (14-3)
Most Losses, Season	.824 in 2005 (14-3)
23 in 2000	.706 in 2010 (12-5)
22 in 2001	.706 in 2007 (12-5)
19 in 2004	.706 in 2006 (12-5)
Fewest Losses, Season	Worst Home Percentage, Season
12 in 2009	.313 in 2000 (5-11)
13 in 2010	Most Road Wins, Season 9 in 2010
13 in 2007	
13 in 2006	9 in 2007
13 in 2005	9 in 2006
Best Percentage, Season	8 in 2009
.647 in 2009 (22-12)	7 in 2005
.618 in 2010 (21-13)	Best Road Percentage, Season
.618 in 2007 (21-13)	.529 in 2010 (9-8)
.618 in 2006 (21-13)	.529 in 2007 (9-8)
.618 in 2005 (21-13)	.529 in 2006 (9-8)
.500 in 2008 (17-17)	.471 in 2009 (8-9)
.500 in 2002 (16-16)	.412 in 2005 (7-10)
Worst Percentage, Season	Worst Road Percentage, Season
.281 in 2000 (9-23)	.188 in 2001 (3-13)
.312 in 2001 (10-22)	Best Month by Percentage
Most Consecutive Wins	1.000 in May 2007 (3-0)
11, 6/9/09 to 7/17/09	.833 in August 2002 (5-1)
6, 7/1/07 to 7/18/07	.800 in July 2009 (8-2)
5, 8/6/10 to 8/15/10	.800 in May 2006 (4-1)
5, 7/16/10 to 7/27/10	.778 in July 2010 (7-2)
5, 7/28/09 to 8/8/09	.750 in June 2009 (6-2)
4, five times (last: 5/19/07 to 6/3/07)	.750 in May 2005 (3-1)
Most Consecutive Home Wins, Overall	Worst Month by Percentage
13, 6/9/09 to 8/27/09	.000 in May 2001 (0-1)
13, 7/22/02 to 7/10/03	.231 in June 2000 (3-10)
7, 5/23/10 to 7/8/10	Most Overtime Games, Season
7, 5/20/06 to 6/29/06	4 in 2009
6, 5/19/07 to 6/13/07	3 in 2010, 2008, 2005, 2001
6, 5/22/05 to 6/24/05	Fewest Overtime Games, Season
Most Consecutive Home Wins, Season	1 in 2000, 2002
13, 6/9/09 to 8/27/09	Most Overtime Wins, Season
8, 5/31/03 to 7/10/03	2 in 2010, 2009, 2006, 2003
7, 5/23/10 to 7/8/10	Most Overtime Losses, Season
7, 5/20/06 to 6/29/06	2 in 2009, 2008, 2005, 2004, 2001
6, 5/19/07 to 6/13/07	Most Overtime Periods, Game
6, 5/22/05 to 6/24/05	3, Indiana at New York, 6/26/08 (Lost, 96-102; 92-92; 88-88; 72-72)
5, 6/18/08 to 7/12/08	2, Indiana at Atlanta, 6/6/09 (Lost, 86-87; 79-79; 71-71)
5, 7/22/02 to 8/11/02	2, Los Angeles at Indiana, 5/29/08 (Won, 82-78; 69-69; 65-65)
Most Consecutive Road Wins	2, Indiana at Chicago, 8/7/07 (Won, 75-70; 64-64; 59-59)
3, 6/19/09 to 7/10/09	2, Indiana at Washington, 6/18/05 (Lost, 78-88; 73-73, 64-64)
3, 6/8/07 to 6/24/07	2, Indiana at Houston, 5/29/05 (Lost, 78-86; 67-67; 63-63)
J, U/0/U/ (U U/24/U/	
	2, Indiana at Connecticut, 6/26/03 (Won, 94-90; 80-80; 73-73)

The Fever set franchise records in 2009 with an 11-game win streak overall and a 13-game streak at Conseco Fieldhouse.

HIGHEST AVERAGE PPG

SEASON

78.3 (2661 points) in 2010

76.6 (2606) in 2009

72.9 (2480) in 2007

72.7 (2473) in 2008

71.6 (2435) in 2006

69.2 (2213) in 2000

LOWEST AVERAGE PPG

SEASON

63.8 (2170 points) in 2005

64.6 (2198) in 2004

MOST POINTS SCORED

SEASON

2661 (78.3 per game) in 2010

2606 (76.6) in 2009 2480 (72.9) in 2007

2473 (72.7) in 2008

2435 (71.6) in 2006

2337 (68.7) in 2003

GAME

110 vs. Phoenix, 8/13/10

104 vs. Phoenix, 8/8/10

103 vs. Phoenix, 9/14/08

100 vs. Tulsa, 7/8/10

96 at New York, 30T, 6/26/08

94 vs. Connecticut, ot, 7/30/09

94 at Connecticut, 20T, 6/26/03 92 vs. Charlotte, ot, 6/18/06

92 at Washington, ot, 7/29/03

91 at Minnesota, 8/13/09

91 vs. New York, 5/30/06

HALF

59 at Portland (2nd), 6/20/02

57 vs. Phoenix (1st), 9/14/08 56 vs. Phoenix (2nd), 8/13/10

56 vs. Tulsa (1st), 7/8/10

55 vs. Atlanta (1st), 6/19/10

55 at Washington (2nd), 8/2/09

54 vs. Phoenix (1st), 8/13/10

54 at Chicago (1st), 7/10/09

53 at Phoenix (1st), 8/8/10

51 at Minnesota (1st), 6/6/10 51 at Phoenix (2nd), 8/8/10

51 vs. New York (1st), 5/30/06 51 vs. Detroit (1st), 6/9/04

OUARTER

35 vs. Tulsa (2nd), 7/8/10

33 at Phoenix (2nd), 8/8/10

33 at Chicago (1st), 7/10/09

32 vs. New York (2nd), 5/30/06

31 at Phoenix (1st), 8/8/09

31 at Phoenix (1st), 7/27/08

31 at Washington (4th), 6/27/06

31 vs. Chicago (1st), 6/21/06

OVERTIME

18 vs. Phoenix, ot. 7/1/01

16 at New York (1st), 3ot, 6/26/08

15 at New York, ot, 6/13/06

14 at Chicago, ot, 5/22/10

14 at New York, ot. 6/26/09

14 at Connecticut (2nd), 20T, 6/26/03

FEWEST POINTS SCORED

SEASON

2097 (65.5 ppg) in 2002

2153 (67.3) in 2001

GAME

37 at Charlotte, 6/26/04

40 at Detroit 8/25/05

41 at Charlotte, 5/28/04

45 at Minnesota, 7/19/05 45 vs. Houston, 6/5/02

HAI F

12 at Charlotte (2nd), 5/28/04

17 at Detroit (2nd), 8/25/05

17 at Charlotte (2nd), 6/26/04

OUARTER

4 at Atlanta (4th), 5/16/10

5 at Los Angeles (2nd), 7/7/06

6 at New York (2nd), 8/17/10

6 at Chicago (3rd), 7/6/10

6 at Washington (2nd), 7/31/07

6 at Washington (2nd), 6/27/06 7 at New York (1st), 6/26/09

7 at Sacramento (1st), 6/25/06

OVERTIME

2 vs. San Antonio, ot. 7/24/07

2 vs. Seattle, or, 6/4/01

4 at New York (3rd), 3oT, 6/26/08

4 at New York (2nd), 3or, 6/26/08 4 vs. Los Angeles (1st), 2ot, 5/29/08

4 at Houston (1st), 2ot, 5/29/05

LARGEST LEAD GAME

+38 at Minnesota (89-51), 6/6/10

+34 vs. San Antonio (81-47), 7/23/03

+33 at New York (77-44), 8/8/06 +31 vs. Detroit (85-54), 7/6/03

+29 at Chicago (83-54), 7/10/09

+29 at Connecticut (75-46), 5/27/08

+28 vs. Seattle (90-62), 6/13/07

+27 vs. Washington (69-42), 9/4/04

HALF

+31 at Chicago (54-23, 1st), 7/10/09

+26 vs. Chicago (47-21, 1st), 6/21/06

+25 vs. San Antonio (45-20, 2nd), 7/23/03

+25 vs. New York (46-21, 1st), 6/7/03

QUARTER

+25 vs. Seattle (29-4, 2nd), 6/13/07

+25 vs. Chicago (31-6, 1st), 6/21/06

+19 vs. Tulsa (35-16, 2nd), 7/8/10 +18 at Phoenix (30-12, 4th), 8/8/10

+18 vs. Detroit (28-10, 4th), 6/21/09

+17 at Connecticut (19-12, 4th), 8/15/10

+17 at Connecticut (28-11, 1st), 5/27/08

+17 vs. Houston (25-8, 1st), 6/6/07

+16, four times

ANY TIME OF GAME

+38 at Minnesota (89-51, 0:19, 4th), 6/6/10

+38 vs. San Antonio (81-43, 1:23, 2nd), 7/23/03

+37 at New York (66-29, 6:22, 4th), 8/8/06

+37 vs. Detroit (81-44, 4:56, 2nd), 7/6/03

+36 vs. Tulsa (85-49, 9:33, 4th), 7/8/10 +34 at Chicago (70-36, 8:56, 4th), 7/10/09

+32 vs. Washington (62-30, 6:05, 2nd), 9/4/04

LARGEST LEAD, OVERTIME GAME

9 vs. Connecticut (94-85), 7/30/09

8 vs. Phoenix (86-78), 7/1/01

7 vs. Charlotte (92-85), 6/18/06

LARGEST DEFICIT

GAME

- -37 at Detroit (111-74), 6/18/00
- -31 at Los Angeles (82-51), 7/19/04
- -30 at Charlotte (80-50), 8/20/03
- -26 vs. Connecticut (84-58), 8/28/08
- -26 at Houston (93-67), 6/24/00

HALF

- -35 at Detroit (66-31, 2nd), 6/18/00
- -31 at Charlotte (50-19, 2nd), 8/20/03
- -29 vs. Connecticut (54-25, 1st), 8/28/08
- -28 at Houston (54-26, 1st), 7/6/01

OUARTER

- -20 vs. Connecticut (30-10, 2nd), 8/28/08
- -17 at San Antonio (27-10, 1st), 7/23/09
- -16 at Chicago (22-6, 3rd), 7/6/10
- -16 at New York (28-12, 2nd), 6/5/07
- -15 vs. Minnesota (34-19, 1st), 6/7/09
- -15 vs. Sacramento (31-16, 1st), 6/24/08 -15 at Charlotte (24-9, 2nd), 7/15/06
- -15 at Los Angeles (20-5, 2nd), 7/7/06

ANY TIME OF GAME

- -41 at Detroit (111-70, 1:05, 2nd), 6/18/00
- -35 vs. Connecticut (60-25, 9:01, 3rd), 8/28/08
- -35 at Seattle (70-35, 4:26, 3rd), 7/27/07
- -33 at Seattle (76-43, 2:18, 2nd), 6/10/03
- -32 at San Antonio (75-43, 7:34, 4th), 7/23/09
- -32 at Houston (78-46, 6:36, 2nd), 7/6/01
- -31 vs. Minnesota (94-63, 5:05, 4th), 6/7/09

BEST COMEBACKS

BY FEVER

- 19 (11:49 1st half, trailed 26-7) vs. Phoenix, 7/1/01 (Won, 86-78, ot) 18 (8:30 2nd guarter, trailed 34-16) vs. Sacramento, 6/24/08 (Won, 78-
- 18 (12:53 1st half, trailed 22-4) vs. New York, 7/10/03 (Won, 76-69) 17 (2:34 3rd guarter, trailed 50-33) at New York, 6/26/09 (Won, 82-81,
- 17 (6:53, 3rd quarter, trailed 54-37) vs. Detroit, 6/21/09 (Won, 82-70) 17 (17:31 2nd half, trailed 39-22) at Miami, 6/1/00 (Won, 57-54)

BY OPPONENTS

- 23 (4:41 1st half, led 41-18) vs. Detroit, 6/9/04 (Lost, 83-79) 19 (0:55.6, 2nd guarter, led 37-18) vs. Los Angeles, 5/29/08 (Won, 82-
- 18 (8:08 1st half, led 29-11) at Houston, 5/29/05 (Lost, 86-78, 20T) 18 (12:27 2nd half, led 55-37) at New York, 6/30/00 (Lost, 72-70)

LARGEST SWING IN POINTS [FROM DOUBLE-DIGIT DEFICIT]

- 38 (8:58 2nd guarter, trailed 27-13; 1:09 4th guarter, led 80-56) vs. Detroit, 8/15/09 (Won 82-59)
- 38 (6:57 1st half, trailed 30-17; 1:01 2nd half, led 81-56) at Washington, 7/2/00 (Won, 81-58)
- 32 (6:53, 3rd quarter, trailed 54-37; 1:58, 4th quarter, led 77-62) vs. Detroit, 6/21/09 (Won, 82-70)
- 28 (8:30, 2nd quarter, trailed 34-16; 0:44.2, 4th quarter, led 74-64) vs. Sacramento, 6/24/08 (Won, 78-73)

BY OPPONENTS

- 43 (8:30 1st half, led 24-11; 0:00 2nd half, trailed 80-50) at Charlotte, 8/20/03 (Lost, 80-50)
- 28 (8:08 1st half, led 29-11; 2:48 2nd ot, trailed 77-67) at Houston, 5/29/05 (Lost 86-78, 2ot)
- 27 (4:41 1st half, led 41-18; 0:25 2nd half, trailed 79-75) vs. Detroit, 6/9/04 (Lost 83-79)

MOST FG MADE

SEASON

941 in 2010 907 in 2007

890 in 2009

876 in 2008 873 in 2006

GAME

- 43 vs. Phoenix. 8/13/10
- 42 at Phoenix, 8/8/10
- 38 vs. Tulsa, 7/8/10
- 36 vs. Chicago, 7/15/09
- 36 at New York, 30T, 6/26/08
- 36 at Connecticut, 8/11/06
- 35 at Chicago, 7/10/09 35 vs. Seattle, 6/13/07
- 35 at Minnesota, 6/2/06

FEWEST FG MADE

SEASON

731 in 2002 762 in 2001

GAME

9 at Charlotte, 6/26/04 13 vs. Houston, 6/5/02

15 vs. Detroit. 5/20/06

MOST FG ATTEMPTED

SEASON

2212 in 2009 2179 in 2008

2167 in 2007

2147 in 2010

2144 in 2006

GAME

86 vs. Los Angeles, 20T, 5/29/08

83 at New York, 30T, 6/26/08 81 at Detroit, or, 9/4/09

78 at San Antonio 7/23/09

78 vs. Phoenix. 6/15/07

77 at Atlanta, 20T, 6/6/09

77 vs. Minnesota, ot, 7/24/08

77 at Phoenix, 7/29/07

FEWEST FG ATTEMPTED

SEASON 1822 in 2001

1825 in 2002

GAME

- 43 at Detroit, 8/25/05
- 44 vs. Sacramento, 7/25/06
- 44 at Portland, 6/20/02
- 44 vs. New York, 6/8/02
- 44 at Detroit, 6/2/02

HIGHEST FG PERCENTAGE

SEASON

- .438 (941-2147) in 2010
- .433 (796-1838) in 2000 .419 (907-2167) in 2007
- .418 (762-1822) in 2001

GAME

- .583 at Phoenix (42-72), 8/8/10
- .573 vs. Phoenix (43-75), 8/13/10
- .549 at Sacramento (28-51), 6/14/03
- .545 vs. Detroit (30-55), 6/21/09
- .545 vs. Sacramento (24-44), 7/25/06
- .544 at Portland (31-57), 7/28/00
- .544 vs. Cleveland (31-57), 8/4/00

LOWEST FG PERCENTAGE

SEASON

.393 (791-2011) in 2004 .400 (784-1958) in 2005

.401 (731-1825) in 2002

GAME

.188 at Charlotte (9-48), 6/26/04

.217 vs. Houston (13-60), 6/5/02

.263 vs. Detroit (15-57), 5/20/06

.266 at Detroit (17-64), 8/9/02

.271 at Charlotte (16-59), 5/28/04

MOST 3-POINT FG MADE

SEASON

226 in 2008

216 in 2010

213 in 2009

210 in 2003

193 in 2000

GAME

13 at Phoenix, 7/27/08

13 at Washington, ot, 7/29/03

12 at New York, 30T, 6/26/08

11, five times (last: at Phoenix, 8/8/09)

FEWEST 3-POINT FG MADE

SEASON

150 in 2005

157 in 2001

GAME

0 vs. Houston, 7/16/06 0 at Houston, 5/31/06

0 vs. Detroit, 7/15/05

1, six times

MOST 3-POINT FG ATTEMPTED

SEASON

662 in 2008

637 in 2009

600 in 2003 591 in 2010

551 in 2006

GAME

32 at Phoenix, 7/29/07

30 at Phoenix, 7/27/08

30 at Washington, ot. 7/29/03

29 vs. Connecticut. 7/14/10

29 at New York, ot, 6/26/09

28, five times (last: at Detroit, or, 8/15/09)

FEWEST 3-POINT FG ATTEMPTED

SEASON

446 in 2001

468 in 2005

GAME

5 at Charlotte, 7/23/05

5 vs. Phoenix, 5/24/05

6 at Connecticut, 8/23/05

6 at Miami. 6/1/00

HIGHEST 3-POINT FG PERCENTAGE

SEASON

.370 (193-521) in 2000

.365 (216-591) in 2010

.352 (157-446) in 2001

.350 (210-600) in 2003

.345 (166-481) in 2004

GAME

.643 at Connecticut (9-14), 8/11/06

.643 vs. New York (9-14), 5/30/06

.636 vs. Detroit (7-11), 8/12/01

.625 vs. Miami (5-8), 6/5/00

.615 at Connecticut (8-13), ot, 7/6/04

LOWEST 3-POINT FG PERCENTAGE

SEASON

.310 (171-551) in 2006 .321 (150-468) in 2005

GAME

.000 vs. Detroit (0-15), 7/15/05 .000 at Houston (0-13), 5/31/06

.000 vs. Houston (0-7), 7/16/06 .077 at San Antonio (1-13), 5/23/06

.077 at Charlotte (1-13), 8/20/03

MOST FT MADE

SEASON

613 in 2009

563 in 2010

518 in 2006

495 in 2008

478 in 2007 472 in 2001

GAME

34 vs. Phoenix, ot, 7/1/01

33 vs. Detroit, 5/20/06

31 vs. Connecticut, or. 7/30/09

31 vs. Washington, 6/3/07 31 at Portland, 6/20/02

CONSECUTIVE

33, 7/29/03 to 8/3/03 (last 7 at Washington, 7/29; 15-15 at Detroit, 8/2;

11-11 at Connecticut, 8/3)

32. 6/15/08 to 6/22/08 (last 5 vs. San Antonio, 6/15: 16-16 vs. New York, 6/18; 10-10 at Seattle, 6/20; first 1 at Los Angeles, 6/22)

FEWEST FT MADE

SEASON

428 in 2000

449 in 2003

GAME

1 at Houston, 7/8/03

2 at Seattle, 7/22/04

2 at New York, 7/20/03

3, five times

MOST FT ATTEMPTED

SEASON

746 in 2009

720 in 2010

676 in 2006

656 in 2008

617 in 2007 GAME

40 vs. Minnesota, ot, 8/22/10

39 vs. Detroit, 5/20/06

39 vs. Phoenix, ot, 7/1/01

38 vs. Phoenix, 9/2/09 38 vs. Miami, 6/5/00

FEWEST FT ATTEMPTED

SEASON 563 in 2003 569 in 2000

GAME

2 at Houston, 7/8/03 3 at New York, 7/20/03 4 at Los Angeles, 6/12/03 4 vs. New York, 6/10/00

HIGHEST FT PERCENTAGE

SEASON

.822 (613-746) in 2009 .799 (472-591) in 2001 .798 (449-563) in 2003

GAME

MINIMUM 10 FTA

1.000 vs. New York (16-16), 6/18/08 1.000 at Detroit (15-15), 8/2/03 1.000 vs. Detroit (14-14), 7/16/03 1.000 at Washington (14-14), 7/20/00 1.000 at Detroit (12-12), 8/9/02 1.000 at Connecticut (11-11), 8/3/03 1.000 at Utah (11-11), 8/4/01 1.000 at Seattle (10-10), 6/20/08 1.000 at Detroit (10-10), 8/1/06

.947 vs. Houston (18-19), 5/31/01 LOWEST FT PERCENTAGE

.955 at Phoenix (21-22), 8/14/05 .955 vs. Minnesota (21-22), 7/8/04

SEASON

.752 (428-569) in 2000 .755 (495-656) in 2008 .760 (452-595) in 2005

GAME

286 at Seattle (2-7), 7/22/04 .300 at New York (3-10), 7/31/05 .462 at Connecticut (6-13), 5/27/08 .462 at Minnesota (6-13), 8/6/00

MOST REBOUNDS

SEASON 1153 in 2007

1127 in 2008 1122 in 2009 1106 in 2010 1101 in 2004

GAME 50 at Detroit, ot, 9/4/09

48 vs. Los Angeles, 20T, 5/29/08 48 at Connecticut, 5/27/08 46 vs. Phoenix, 6/15/07 44 vs. Minnesota, ot, 8/22/10

44 at Chicago, 20T, 8/7/07

44 at Chicago, 5/26/06

43. five times

FEWEST REBOUNDS

SEASON 932 in 2000 935 in 2001

GAME 15 at Detroit. 8/25/05 17 vs. Minnesota, 7/26/02

18 at Cleveland, 7/15/00

19 at Detroit, 6/23/01

MOST OFFENSIVE REBOUNDS

SEASON

396 in 2004 349 in 2008

342 in 2009 341 in 2007

341 in 2005

GAME

21 vs. Charlotte, 8/20/05 19 at Detroit, or, 9/4/09

19 vs. San Antonio, 9/10/04 19 at Washington, 7/1/04

18 vs. Connecticut, 7/14/10

18 at Connecticut, ot, 7/6/04 18 vs. Phoenix, 7/3/04

FEWEST OFFENSIVE REBOUNDS

SEASON 285 in 2000

286 in 2001

GAME

1 at Detroit, 6/23/01

1 at Portland, 7/28/00

2 at Connecticut, 8/15/10 3 at Minnesota, 6/6/10

3 vs. Seattle, 7/18/08

3 at Detroit, 8/25/05

4. five times

MOST DEFENSIVE REBOUNDS

812 in 2007 780 in 2009

779 in 2010

778 in 2008

755 in 2006

GAME

36 vs. Minnesota, ot, 8/22/10

35 vs. Tulsa. 7/8/10

34 at Connecticut, 8/15/10 34 vs. Connecticut, 7/2/09

34 at Connecticut, 5/27/08

34 vs. San Antonio, 7/23/03

33, four times (last: at Los Angeles, 8/10/10)

FEWEST DEFENSIVE REBOUNDS

SEASON 633 in 2002

647 in 2000

GAME

9 vs. Washington, 5/15/10

10 vs. Washington, 7/30/10

11 at Detroit, 9/5/08

11 vs. Washington, 8/12/03

12, five times (last: at Detroit, 8/25/05)

LARGEST REBOUND MARGIN GAME

+22 at Connecticut (43-21), ot, 7/6/04 +22 vs. Orlando (43-21), 6/3/00

+19 vs. New York (42-23), 6/10/07

+19 at San Antonio (36-17), 6/1/04

+17 at Phoenix (43-26), 8/8/09

+17 vs. Seattle (41-24), 6/13/07

+16 vs. San Antonio (43-27), 7/23/03

LARGEST REBOUND DEFICIT

GAME

-23 vs. Washington (44-21), 7/30/10 -18 at Atlanta (50-32), 20T, 6/6/09

-17 at Detroit (44-27), 6/16/06

-17 at Detroit (32-15), 8/25/05

-17 at Los Angeles (41-24), 6/12/03

MOST ASSISTS

SEASON

567 in 2010

555 in 2004

539 in 2003

527 in 2009

511 in 2007

GAME

27 vs. Detroit, 7/16/04

26 at Connecticut, 8/15/10

26 vs. Chicago, 7/15/09 26 at Chicago, 7/10/09

26 vs. Washington, 9/4/04

26 at Washington, ot, 7/29/03

25 vs. Washington, 8/12/03

FEWEST ASSISTS

SEASON

447 in 2002

458 in 2001

GAME

1 at San Antonio, 8/20/10

5 at Charlotte, 6/26/04 5 at Detroit, 8/2/03

o at Detroit, 6/2/03

5 at Miami, 6/5/01

6, three times (last: at New York, 8/8/06)

MOST STEALS

SEASON

373 in 2009

354 in 2006

336 in 2005

331 in 2010

324 in 2008

GAME

21 vs. San Antonio, 8/5/06

20 vs. Detroit. 7/6/03

19 vs. Connecticut, 7/13/05

FEWEST STEALS

SEASON

242 in 2001

261 in 2004

GAME

0 at New York, 6/2/01

1 at Connecticut, 8/4/07

MOST BLOCKED SHOTS

SEASON

171 in 2010

165 in 2008

136 in 2007

134 in 2004

126 in 2000

GAME

15 vs. Los Angeles, 20T, 5/29/08

14 at Minnesota, 6/6/10

12 vs. Tulsa, 7/8/10

10 vs. San Antonio, 7/24/07

10 at Utah, 7/29/00

FEWEST BLOCKED SHOTS

SEASON

93 in 2006

97 in 2005

MOST PERSONAL FOULS

SEASON

727 in 2008

705 in 2010

692 in 2009 668 in 2005

668 in 2003

GAME

GAIVIE

39 at Detroit, 6/18/00

35 at Houston, 20T, 5/29/05

33, three times (last: at Minnesota, 6/6/10)

FEWEST PERSONAL FOULS

SEASON

559 in 2002

600 in 2001 GAME

5 vs. New York, 8/27/05

8 vs. New York, 6/10/07

9 vs. Detroit, 6/1/02

10, seven times

MOST DISQUALIFICATIONS

SEASON

12 in 2004 9 in 2000

9 111 2000

GAME

3 at New York (Deanna Jackson, Kelly Miller, Natalie Williams), or, 9/16/04

2 at New York (Tamika Catchings, Ebony Hoffman), 30T, 6/26/08

2 at Detroit (Ebony Hoffman, Tamika Whitmore), 8/11/07

2 at Washington (Tan White, Natalie Williams), 20T, 6/18/05 2 at Connecticut (Deanna Jackson, Kelly Miller), 9/19/04

2 vs. Connecticut (Tamika Catchings, Natalie Williams), 8/25/03

2 at Detroit (Danielle McCulley, Rita Williams), 6/18/00

FEWEST DISQUALIFICATIONS

SEASON

3 in 2006

4 in 2010

5 in 2007, 2003, 2001

MOST TURNOVERS

SEASON

589 in 2007

585 in 2008 551 in 2010

531 in 2009

GAME

29 vs. Washington, 6/3/07

27 at Detroit, 5/21/08 27 at Detroit, 6/18/00

26 at Atlanta, 5/16/10

26 at Houston, 6/28/08

26 vs. Los Angeles, 20T, 5/29/08

FEWEST TURNOVERS

SEASON

438 in 2002 474 in 2003

GAME

5 vs. Utah, 7/10/02

7 vs. Washington, 8/12/03

7 vs. Sacramento, 6/28/02

SEASONS PLAYED CAREER

- 10 Tamika Catchings, 2001 to present
 - 7 Ebony Hoffman, 2004-10
- Tully Bevilagua, 2005-10
- 5 Kelly Schumacher, 2001-05
- 4 Tammy Sutton-Brown, 2007 to present
- Niele Ivey, 2001-04
- Stephanie White, 2000-01, 2003-04
- 4 Tan White, 2005-08

GAMES PLAYED

CAREER

- Tamika Catchings, 2001 to present 280
- 232 Ebony Hoffman, 2004-10
- 197 Tully Bevilagua, 2005-10
- 159 Kelly Schumacher, 2001-05
- 135 Tan White, 2004-08
- 128 Tammy Sutton-Brown, 2007 to present
- 112 Stephanie White, 2000-04
- Niele Ivey, 2001-04 105
- 102 Natalie Williams, 2003-05
 - 98 Katie Douglas, 2008 to present

CONSECUTIVE

- 138 Tamika Catchings, 6/1/02 to 5/30/06
- 116 Tully Bevilagua, 6/15/05 to 7/19/08
- Tan White, 5/22/06 to 6/22/08 114
- 102 Natalie Williams, 5/29/03 to 8/27/05
- QΩ Ebony Hoffman, 8/25/05 to 8/30/08
- 81 Tamika Catchings, 7/19/08 to present
- 76 Tully Bevilaqua, 8/28/08 to 8/22/10
- 73 Ebony Hoffman, 9/5/08 to 8/22/10 68 Anna DeForge, 5/20/06 to 8/19/07
- 68 Deanna Jackson, 5/21/04 to 8/27/05
- 68 Kelly Miller, 5/21/04 to 8/27/05
- Tamika Whitmore, 5/20/06 to 8/19/07

SEASON

- 34 Tully Bevilagua, 2006-07, 2009-10
- 34 Tamika Catchings, 2003-05, 2009-10
- Anna DeForge, 2006-07 34
- Katie Douglas, 2010
- 34 Ebony Hoffman, 2006-07, 2009-10
- 34 Deanna Jackson, 2004-05 Kelly Miller, 2004-05
- 34 Nikki McCray, 2003
- 34 Kelly Schumacher, 2003, 2005
- 34 K.B. Sharp, 2007
- 34 Jurgita Streimikyte, 2005 34
- Tammy Sutton-Brown, 2007, 2010 34
- Tan White, 2005-07
- 34 Tamika Whitmore, 2006-07
- Natalie Williams, 2003-05

GAMES STARTED

CAREER

- 271 Tamika Catchings, 2001 to present 188 Tully Bevilagua, 2005-10
- 156 Ebony Hoffman, 2004-10
- 125 Tammy Sutton-Brown, 2007 to present
- 102 Natalie Williams, 2003-05
- 98 Katie Douglas, 2008 to present
- Niele Ivey, 2001-04
- 68 Anna DeForge, 2006-07
- 68 Kelly Miller, 2003-05
- 67 Tamika Whitmore, 2006-07

CONSECUTIVE

- Tully Bevilagua, 6/15/06 to 7/19/08 116
- 102 Natalie Williams, 5/29/03 to 8/27/05
- Tamika Catchings, 6/1/02 to 9/4/04 96
- Tamika Catchings, 7/19/08 to present
- Anna DeForge, 5/20/06 to 8/19/07
- 68 Kelly Miller, 5/21/04 to 8/27/05
- 61 Olympia Scott, 6/4/01 to 8/11/02

SEASON

- Tully Bevilaqua, 2006-07 34
- Tamika Catchings, 2003, 2005, 2009-10 34
- 34 Anna DeForge, 2006-07
- 34 Katie Douglas, 2010
- 34 Ebony Hoffman, 2009
- 34 Kelly Miller, 2004-05
- 34 Tammy Sutton-Brown, 2010
- Tamika Whitmore, 2006
- 34 Natalie Williams, 2003-05

MINUTES PLAYED

CARFFR

- 9295 Tamika Catchings, 2001 to present
- 5177 Tully Bevilaqua, 2005-10
- 5102 Ebony Hoffman, 2004-10
- 3371 Tammy Sutton-Brown, 2007 to present
- 3170 Tan White, 2005-08
- 3151 Katie Douglas, 2008 to present
- 2814 Natalie Williams, 2003-05
- 2540 Rita Williams, 2000-02
- 2329 Kelly Schumacher, 2001-05 2166 Stephanie White, 2000-04

SEASON

- 1210 Tamika Catchings, 2003
- 1174 Tamika Catchings, 2005
- 1167 Tamika Catchings, 2002
- 1149 Tamika Catchings, 2004 1134 Katie Douglas, 2008
- 1096 Kelly Miller, 2004
- 1084 Tamika Catchings, 2009
- 1071 Tamika Catchings, 2006
- 1068 Tamika Catchings, 2010 1058 Nikki McCray, 2002

GAME

- 50 Tammy Sutton-Brown at New York, 30T, 6/26/08
- 47 Katie Douglas at Atlanta, 20T, 6/6/09
- Tully Bevilagua at New York, 3ot, 6/26/08
- 46 Katie Douglas at New York, 30T, 6/26/08 46
- Katie Douglas vs. Los Angeles, 20T, 5/29/08 46 Tan White vs. Los Angeles, 20T, 5/29/08
- 45 Tamika Catchings at Washington, 20T, 6/18/05
- 45 Tamika Catchings at Washington, ot, 7/29/03
- Tamika Catchings at Connecticut, 20T, 6/26/03 45
- 45 Rita Williams vs. Phoenix, ot, 7/1/01

POINTS

CAREER

- 4665 Tamika Catchings, 2001 to present
- 1530 Katie Douglas, 2008 to present
- 1494 Ebony Hoffman, 2004-10
- 1340 Tammy Sutton-Brown, 2007 to present
- 1240 Tan White, 2005-08
- 1113 Tully Bevilagua, 2005-10 1057 Natalie Williams, 2003-05
- 898 Tamika Whitmore, 2006-07 852 Rita Williams, 2000-02
- 768 Kelly Schumacher, 2001-05

SEASON		MOST FO	MADE
671	Tamika Catchings, 2003	CAREER	
618	Tamika Catchings, 2010	1477	Tamika Catchings, 2001 to present
594	Tamika Catchings, 2002	581	Ebony Hoffman, 2004-10
568	Tamika Catchings, 2004	528	Katie Douglas, 2008 to present
547	Katie Douglas, 2009	490	Tammy Sutton-Brown, 2007 to present
528	Tamika Whitmore, 2006	453	Tan White, 2005-08
521	Tamika Catchings, 2006	412	Natalie Williams, 2003-05
516	Katie Douglas, 2008	383	Tully Bevilaqua, 2005-10
512	Tamika Catchings, 2009	338	Tamika Whitmore, 2006-07
501	Tamika Catchings, 2005	322	Kelly Schumacher, 2001-05
GAME		266	Rita Williams, 2000-02
34	Katie Douglas vs. Washington, 7/28/09	SEASON	
32	Katie Douglas vs. Connecticut, 7/30/09	221	Tamika Catchings, 2003
32	Tamika Catchings at New York, 8/22/03	207	Tamika Catchings, 2010
32	Tamika Catchings vs. Orlando, 8/7/02	199	Tamika Whitmore, 2006
32	Tamika Catchings vs. New York, 6/8/02	188	Katie Douglas, 2009
31	Tamika Catchings vs. New York, 7/10/03	184	Tamika Catchings, 2002
31	Olympia Scott vs. Utah, 7/10/02	180	Tamika Catchings, 2004
30	Tamika Catchings vs. Atlanta, 8/6/10	176	Natalie Williams, 2003
30	Tamika Catchings at New York, ot, 6/13/06	170	Katie Douglas, 2010
30	Tamika Catchings at Connecticut, 9/19/04	170	Katie Douglas, 2008
30	Tamika Catchings at Washington, 7/29/03	162	Tamika Catchings, 2006
30	Nikki McCray at Portland, 6/20/02	GAME	5
HALF		13	Tamika Catchings vs. Orlando, 8/7/02
26	Katie Douglas at New York (2nd), ot, 6/26/09	12	Tamika Catchings vs. Los Angeles, 7/22/06
24	Katie Douglas vs. Washington, 7/28/09		5
22	Tamika Catchings vs. Phoenix (2nd), 5/24/05	MOST FO	ATTEMPTED
22	Tamika Catchings vs. Orlando (1st), 8/7/02	CAREER	
21	Tamika Catchings at Connecticut (2nd), 9/19/04	3579	Tamika Catchings, 2001 to present
20	Anna DeForge vs. Connecticut (1st), 8/15/07	1418	Ebony Hoffman, 2004-10
20	Alicia Thompson vs. Orlando (1st), 6/3/00	1296	Katie Douglas, 2008 to present
20	Nikki McCray at Portland (2nd), 6/20/02	1235	Tan White, 2005-08
QUARTE		1029	Tammy Sutton-Brown, 2007 to present
16	Tan White vs. Washington (2nd), 6/3/07	956	Tully Bevilagua, 2005-10
15	Tamika Catchings vs. Tulsa (2nd), 7/8/10	904	Natalie Williams, 2003-05
15	Katie Douglas vs. Washington (3rd), 7/28/09	770	Tamika Whitmore, 2006-07
14	Anna DeForge vs. Connecticut (1st), 8/15/07	702	Rita Williams, 2000-02
13	six times (last: Tamika Catchings vs. Phoenix (2nd), 9/2/09)	685	Kelly Schumacher, 2001-05
OVERTIN		SEASON	,
11	Tan White vs. Los Angeles (2nd), 2ot, 5/29/08	512	Tamika Catchings, 2003
9	Tamika Catchings at New York, ot, 7/18/10	468	Tamika Catchings, 2004
8	Tamika Catchings at Chicago, ot, 5/22/10	459	Katie Douglas, 2009
8	Tamika Catchings at New York, ot, 6/13/06	458	Katie Douglas, 2008
•	Tanina Saturngs at 11611 Toniq 517 6/10/00	439	Tamika Catchings, 2002
HIGHEST	SCORING AVERAGE	435	Tamika Whitmore, 2006
CAREER	SOSILITO TVEICTOE	428	Tamika Catchings, 2010
	12 SEASONS	410	Tamika Catchings, 2005
16.7	Tamika Catchings, 2001 to present	407	Tamika Catchings, 2009
15.6	Katie Douglas, 2008 to present	398	Tamika Catchings, 2006
13.0	Tamika Whitmore, 2006-07	GAME	Tarrika Catchings, 2000
10.5	Tammy Sutton-Brown, 2007 to present	27	Katie Douglas at Phoenix, 8/8/09
10.5		27	
10.4	Natalie Williams, 2003-05	27	Katie Douglas at New York, ot, 6/26/09
	Kelly Miller, 2004-05 Rita Williams, 2000-02	21 24	Katie Douglas vs. Los Angeles, 20T, 5/29/08
10.1	Rita Williams, 2000-02		Tamika Catchings at Houston, 7/31/04
SEASON 19.7		23 22	Tamika Whitmore vs. San Antonio, 8/5/06
	Tamika Catchings, 2003	22	Tamika Catchings at Detroit, 8/9/02
18.6	Tamika Catchings, 2002		

Within a span of three days (July 28 and 30, 2009), Katie Douglas broke and tied the Fever's former single-game scoring mark.

18.2 Tamika Catchings, 2010
17.6 Katie Douglas, 2009
16.7 Tamika Catchings, 2004
16.6 Tamika Catchings, 2007
16.3 Tamika Catchings, 2006
15.6 Katie Douglas, 2008
15.5 Tamika Whitmore, 2006

	INDIANA FEVER I	NDIVID	UAL RECORDS
FG PERO	CENTAGE	3-POINT	FG ATTEMPTED
CAREER		CAREER	
	1 2 YEARS AND 90 FGA	1170	Tamika Catchings 2001 to present
.561	Jessica Davenport (125-223), 2009 to present	584	Tully Bevilaqua, 2005-10
.476	Tammy Sutton-Brown (490-1029), 2007 to present	539	Katie Douglas, 2008 to present
.470	Kelly Schumacher (322-685), 2001-05	416	Tan White, 2005-08
.468	Olympia Scott (235-502), 2001-02, 2006	307	Rita Williams, 2000-02
.457	Alicia Thompson (246-538), 2000-02	250	Stephanie White, 2000-04
.456	Natalie Williams (412-904), 2003-05	243	Ebony Hoffman, 2004-10
.450	Jessica Moore (95-210), 2009 to present	232	Anna DeForge, 2006-07
.452		232	
.432	Jurgita Streimikyte (227-502), 2000-01, 2005	226	Niele Ivey, 2001-04
	Kristen Rasmussen (150-335), 2003-04	SEASON	Kelly Miller, 2004-05
.439	Tamika Whitmore (338-770), 2006-07		
SEASON		193	Tamika Catchings, 2002
MINIMUN		191	Tamika Catchings, 2003
.571	Jessica Davenport (96-168), 2010	189	Katie Douglas, 2009
.561	Kara Wolters (148-264), 2000	176	Katie Douglas, 2008
.527	Jessica Davenport (29-55), 2009	174	Katie Douglas, 2010
.514	Alicia Thompson (131-255), 2000	167	Tamika Catchings, 2004
.506	Kelly Schumacher (45-89), 2002	156	Monica Maxwell, 2000
.495	Tammy Sutton-Brown (143-289), 2008	131	Rita Williams, 2000
.495	Kelly Schumacher (46-93), 2001	127	Tan White, 2007
.487	Olympia Scott (113-232), 2002	127	Anna DeForge, 2006
.485	Tammy Sutton-Brown (149-307), 2007	GAME	Ÿ
.485	Natalie Williams (176-363), 2003	13	Katie Douglas at New York, ot, 6/26/09
GAME	,	12	Tamika Catchings at Washington, 8/6/02
MINIMUN	16 FGA	11	five times (last: Katie Douglas at Phoenix, 8/8/09)
1.000	Jessica Davenport (8-8) at Connecticut, 6/11/10	• • • • • • • • • • • • • • • • • • • •	into timos (lasti riatio Boaglas at i riosimi, sicio)
1.000	Natalie Williams (7-7) at Washington, 9/1/04	3-POINT	FG PERCENTAGE
1.000	Kara Wolters (7-7) at Portland, 7/28/00	CAREER	
.909	Tammy Sutton-Brown (10-11) vs. Chicago, 7/15/09		M 2 YEARS AND 70 FGA
.875	Natalie Williams (7-8) at New York, or, 9/16/04	.392	Anna DeForge (91-232), 2006-07
.075	Tratalic Williams (7-0) at thew Tork, 01, 7/10/04	.375	Alicia Thompson (42-112), 2000-02
2 DOINT	FG MADE	.373	Niele Ivey (85-228), 2001-04
CAREER		.368	
			Stephanie White (92-250), 2000-04
421	Tamika Catchings, 2001 to present	.367	Kelly Miller (83-226), 2004-05
203	Tully Bevilaqua, 2005-10	.363	Monica Maxwell (74-204), 2000-02
191	Katie Douglas, 2008 to present	.361	Nadine Malcolm (35-97), 2001-02
126	Tan White, 2005-08	.360	Tamika Catchings (421-1170), 2001 to present
107	Rita Williams, 2000-02	.360	Coretta Brown (58-161), 2003-05
92	Stephanie White, 2000-04	.354	Katie Douglas (191-539), 2008 to present
91	Anna DeForge, 2006-07	.350	Ebony Hoffman (85-243), 2004-10
85	Ebony Hoffman, 2004-10	.348	Tully Bevilaqua (203-584), 2005-10
85	Niele Ivey, 2001-04	SEASON	
83	Kelly Miller, 2004-05	MINIMUN	Л 35 FGA
SEASON		.456	Ebony Hoffman (26-57), 2008
76	Tamika Catchings, 2002	.450	Alicia Thompson (18-40), 2000
74	Tamika Catchings, 2003	.448	Tamika Catchings (47-105), 2010
68	Katie Douglas, 2010	.432	Tamika Catchings (38-88), 2008
66	Katie Douglas, 2009	.413	Ebony Hoffman (19-46), 2009
62		411	
	Monica Maxwell, 2000	.411	Kelly Willer (40-112), 2004
57	Monica Maxwell, 2000 Katie Douglas, 2008		Kelly Miller (46-112), 2004 Nadine Malcolm (23-46), 2001
57 56	Katie Douglas, 2008	.411	Nadine Malcolm (23-46), 2001
56	Katie Douglas, 2008 Tamika Catchings, 2004	.411 .410	Nadine Malcolm (23-46), 2001 Anna DeForge (43-105), 2007
	Katie Douglas, 2008	.411	Nadine Malcolm (23-46), 2001

48 47 GAME

- Tamika Catchings at New York, 8/17/10
- 6 Katie Douglas at Phoenix, 8/8/09

Tamika Catchings, 2010

- Tamika Catchings at Orlando, οτ, 7/3/02
 17 times (last time: Katie Douglas vs. Atlanta, 7/17/09)
- Tamika Catchings (6-7) at New York, 8/17/10 .833 Coretta Brown (5-6) at Connecticut, 20T, 6/26/03

Tamika Catchings (6-6) at Orlando, ot, 7/3/02

Tamika Catchings (5-5) at Phoenix, 7/27/08

Tully Bevilaqua (5-5) vs. Connecticut, 7/5/08

Anna DeForge (4-4) vs. New York, 5/30/06

Niele Ivey (4-4) vs. Washington, 5/31/03

Nadine Malcolm (4-4) at New York, 7/9/01

Alicia Thompson (4-4) vs. Miami, 7/28/01

At Phoenix on Aug. 8, 2009, Katie Douglas matched Tamika Catchings' six-year mark with six 3-point baskets in one game.

1.000

1.000

1.000

1.000

1.000

1.000

1.000

.857

MINIMUM 4 FGA

GAME

MOST	FT	MADE	

CAREER

- Tamika Catchings, 2001 to present 1290
- 360 Tammy Sutton-Brown, 2007 to present
- Katie Douglas, 2008 to present
- 247 Ebony Hoffman, 2008 to present
- 233 Natalie Williams, 2003-05
- Rita Williams, 2000-02 213 211 Tan White, 2005-08
- 186
- Tamika Whitmore, 2006-07
- 182 Stephanie White, 2000-04
- 152 Olympia Scott, 2001-02, 2006

SEASON

- Tamika Catchings, 2006 165
- Tamika Catchings, 2009 158
- 157 Tamika Catchings, 2010
- 155 Tamika Catchings, 2003
- 152 Tamika Catchings, 2005
- Tamika Catchings, 2004 152 Tamika Catchings, 2002
- 150 119 Katie Douglas, 2008
- Tamika Whitmore, 2006 115
- 111 Tammy Sutton-Brown, 2007

GAME

- 15 Katie Douglas vs. Washington, 7/28/09
- 15 Tamika Catchings vs. Phoenix, 5/24/05
- 14 Briann January at Washington, 7/24/10
- Tamika Catchings at Washington, 7/21/09 14
- 14 Tamika Catchings at Detroit, 6/16/07
- Tamika Catchings vs. New York, 6/8/02
- Tamika Catchings vs. Connecticut, ot, 7/30/09
- 13 Rita Williams vs. Phoenix, ot, 7/1/01

CONSECUTIVE

- Tamika Catchings, 6/5/10 to 6/17/10 (8-8 vs. New York, 33 6/5/10; 10-10 at Minnesota, 6/6/10; 4-4 at Connecticut, 6/11/10; 8-8 vs. Connecticut, 6/13/10; 3-3 vs. Seattle, 6/17/10)
- Tamika Catchings, 6/12/09 to 6/27/09 (9-9 vs. Los Angeles, 6/12: 6-6 at Detroit, 6/19: 6-6 vs. Detroit, 6/21: 7-7 at New York, ot. 6/26: first 3 vs. New York, 6/27)
- Nikki McCray, 7/6/02 to 8/3/02 (last 2 vs. Washington, 7/6; 0-0 vs. Cleveland, 7/8; 2-2 vs. Utah, 7/10; 3-3 vs. Miami, 7/12; 0-0 vs. Los Angeles, 7/17; 4-4 vs. New York, 7/19; 6-6 vs. Charlotte, 7/22; 2-2 vs. Minnesota, 7/26; 0-0 at Los Angeles, 7/28; 2-2 at Sacramento, 7/30; 2-2 at Phoenix, 7/31: 6-6 vs. Charlotte, 8/3)
- Rita Williams, 6/23/01 to 7/1/01 (last 5 at Detroit, 6/23: 8-8 vs. Portland, 6/27; 6-6 vs. Charlotte, 6/29; first 8 vs. Phoenix, 7/1)
- Tamika Catchings, 6/29/04 to 7/6/04 (last 5 at Detroit, 6/29): 10-10 at Washington, 7/1; 8-8 vs. Phoenix, 7/3; first 1 at Connecticut, 7/6)
- Ebony Hoffman, 7/28/09 to 8/29/09 (last 2 vs. Washington, 7/28; 2-2 vs. Connecticut, 7/30; 3-3 at Washington, 8/2; 0-0 vs. Chicago, 8/5; 2-2 at Phoenix, 8/8; 0-0 at Los Angeles, 8/10; 9-9 at Minnesota, 8/13; 0-0 vs. Detroit, 8/15; 0-0 at Sacramento, 8/20; 0-0 at Seattle, 8/22; 2-2 vs. San Antonio, 8/27; first 2 vs. Sacramento, 8/29)

MOST FT ATTEMPTED

CAREER

- 1556 Tamika Catchings, 2001 to present
- 509 Tammy Sutton-Brown, 2007 to present
- Katie Douglas, 2008 to present
- 334 Natalie Williams, 2003-05
- 296 Ebony Hoffman, 2004-10 Rita Williams, 2000-02 272
- 260 Tan White, 2005-08
- 233 Tamika Whitmore, 2006-07
- Tully Bevilagua, 2005-10 223 Stephanie White, 2000-04
- SEASON

204 Tamika Catchings, 2006

- 193 Tamika Catchings, 2005
- 185 Tamika Catchings, 2010
- 184 Tamika Catchings, 2002
- 183 Tamika Catchings, 2003
- 181 Tamika Catchings, 2009
- 178 Tamika Catchings, 2004 155 Tammy Sutton-Brown, 2007
- 153 Tammy Sutton-Brown, 2008
- 149 Katie Douglas, 2008

GAME

- 17 Tamika Catchings vs. Phoenix, 5/24/05
- Katie Douglas vs. Washington, 7/28/09
- 16 Tamika Catchings at Detroit, 6/16/07
- Tamika Catchings vs. New York, 6/8/02 16
- 15 Briann January at Washington, 7/24/10
- 14 eight times (last time: Tamika Catchings vs. Connecticut, ot, 7/30/09)

FT PERCENTAGE

CAREER

MINIMUM 2 SEASONS AND 90 FTA

- .860 Kelly Miller (117-136), 2004-05 847
- Anna DeForge (83-98), 2006-07 838 Briann January (145-173), 2009 to present
- Ebony Hoffman (247-296), 2004-10 834
- Tamika Catchings (1290-1556), 2001 to present 829
- .828 Nadine Malcolm (82-99), 2001-02
- 827 Katie Douglas (283-342), 2008 to present Nikki McCray (104-127), 2002-03 819
- 816 Stephanie White (182-223), 2000-04
- 812 Tan White (211-260), 2005-08

SEASON

MINIMUM 45 FTA

- .938 Stephanie White (45-48), 2003
- .896 Ebony Hoffman (69-77), 2009
- .877 Kelly Miller (50-57), 2004
- .873 Tamika Catchings (158-181), 2009
- .871 Nadine Malcolm (56-62), 2001
- .862 Monica Maxwell (50-58), 2000
- .861 Katie Douglas (105-122), 2009
- .854 Tamika Catchings (152-178), 2004
- .851 Briann January (74-87), 2009
- .850 Tan White (51-60), 2008

GAME MINIMUM 10 FTA

- 1.000 Tamika Catchings (14-14) at Washington, 7/21/09
- 1.000 Tamika Catchings (12-12) at Detroit, 6/2/02
- 1.000 Tamika Catchings (11-11) vs. Minnesota, 7/8/04
- 1.000 Tamika Catchings (10-10) at Connecticut, 8/15/10
- 1.000 Tamika Catchings (10-10) at Minnesota, 6/6/10
- 1.000 Tamika Catchings (10-10) vs. Phoenix, 9/14/08
- 1.000 Katie Douglas (10-10) vs. Chicago, 7/12/08
- 1.000 Tamika Catchings (10-10) at Washington, 7/1/04
- .938 Katie Douglas (15-16) vs. Washington, 7/28/09 .933
- Briann January (14-15) at Washington, 7/24/10 .929 Tamika Catchings (13-14) vs. Connecticut, ot, 7/30/09
- .929 Rita Williams (13-14) vs. Phoenix, ot, 7/1/01
- .923 Tamika Catchings (12-13) vs. Charlotte, 6/17/03

MOST FT ATTEMPTS, NONE MADE

GAME

- 5 La'Tangela Atkinson at Houston, 5/31/06
- Ales Santos de Oliveira at Detroit, 6/18/00

REBOUNDS

CARFFR

- 2134 Tamika Catchings, 2001 to present
- 1115 Ebony Hoffman, 2004-10
- 724 Tammy Sutton-Brown, 2007 to present
- 676 Natalie Williams, 2003-05
- 435 Tully Bevilagua, 2005-10
- 405 Olympia Scott, 2001-02, 2006
- 400 Kelly Schumacher, 2002-05
- 372 Katie Douglas, 2008 to present
- 335 Tamika Whitmore, 2006-07
- 323 Tan White, 2005-08

SEASON

- 276 Tamika Catchings, 2002
- 272 Tamika Catchings, 2003
- 264 Tamika Catchings, 2005
- Ebony Hoffman, 2008 258
- 255 Natalie Williams, 2003
- 249 Tamika Catchings, 2004
- 245 Tamika Catchings, 2009
- 242 Tamika Catchings, 2010 240 Tamika Catchings, 2006
- 235 Natalie Williams, 2004

GAME

- 17 Natalie Williams vs. Charlotte, 8/16/03
- 17 Olympia Scott vs. Houston, 6/5/02
- 16 Tamika Catchings vs. Charlotte, 8/20/05
- 16 Tamika Catchings vs. Detroit, ot, 6/15/05
- 16 Tamika Catchings at Connecticut, 20T, 6/26/03

MOST GAMES, 10+ REBOUNDS CAREER

- 71 Tamika Catchings, 2001 to present
- 19 Ebony Hoffman, 2004-10
- 19 Natalie Williams, 2003-05
- Tammy Sutton-Brown, 2007 to present
- 8 Olympia Scott, 2001-02, 2006

SEASON

- 12 Tamika Catchings, 2002
- 10 Ebony Hoffman, 2008
- 10 Tamika Catchings, 2003
- Tamika Catchings, 2007
- Tamika Catchings, 2005 Natalie Williams, 2003
- Tamika Catchings, 2010
- Tamika Catchings, 2009

HIGHEST REBOUNDING AVERAGE CARFFR

MINIMUM 2 YEARS

- 7.6 Tamika Catchings, 2001 to present
- 6.6 Natalie Williams, 2003-05
- 5.7 Tammy Sutton-Brown, 2007 to present
- 4.9 Tamika Whitmore, 2006-07
- 4.8 Ebony Hoffman, 2004-10
- 4.8 Olympia Scott, 2001-02, 2006

SEASON

- 9.0 Tamika Catchings, 2007
- 8.6 Tamika Catchings, 2002
- 8.0 Tamika Catchings, 2003
- Ebony Hoffman, 2008 7.8
- 7.8 Tamika Catchings, 2005
- Tamika Catchings, 2006 7.5
- 7.5 Natalie Williams, 2003
- 7.3 Tamika Catchings, 2004
- 7.2 Tamika Catchings, 2009

OFFENSIVE REBOUNDS

CAREER

- 635 Tamika Catchings, 2001 to present
- 375 Ebony Hoffman, 2004-10
- Natalie Williams, 2003-05 276
- 242 Tammy Sutton-Brown, 2007 to present
- 143 Kelly Schumacher, 2001-05
- 140 Olympia Scott. 2001-02, 2006
- 107 Jurgita Streimikyte, 2000-01; 2005
- 103 Tan White, 2005-08
- 98 Tamika Whitmore, 2006-07
- 94 Deanna Jackson, 2004-05

SEASON

- 109 Natalie Williams, 2003
- 94 Ebony Hoffman, 2008
- 93 Natalie Williams, 2004
- 92 Tamika Catchings, 2002 86 Tamika Catchings, 2009
- Tamika Catchings, 2003 82
- 80 Olympia Scott, 2002
- 79 Tamika Catchings, 2004
- Natalie Williams, 2005 74
- 73 Ebony Hoffman, 2006

GAME

- 10 Tamika Catchings vs. Charlotte, 8/20/05
- Tamika Catchings vs. Phoenix, 7/3/04
- Tamika Catchings vs. Washington, 8/12/03
- Olympia Scott vs. Houston, 6/5/02

DEFENS CAREER	IVE REBOUNDS	HIGHEST CAREER	ASSISTS PER GAME AVERAGE
1499	Tamika Catchings, 2001 to present	MINIMUM	12 YEARS
740	Ebony Hoffman, 2004-10	3.69	Tamika Catchings, 2001 to present
482	Tammy Sutton-Brown, 2006 to present	3.10	Coquese Washington, 2002-03
400	Natalie Williams, 2003-05	3.08	Katie Douglas, 2008 to present
356	Tully Bevilaqua, 2005-10	3.07	Rita Williams, 2000-02
281	Katie Douglas, 2008 to present	2.75	Kelly Miller, 2004-05
265	Olympia Scott, 2001-02, 2006	2.71	Briann January, 2009 to present
257	Kelly Schumacher, 2001-05	2.37	Tully Bevilaqua, 2005-10
237	Tamika Whitmore, 2006-07	2.00	Stephanie White, 2000-04
220	Tan White, 2005-08	SEASON	
SEASON		4.67	Tamika Catchings, 2007
195	Tamika Catchings, 2005	4.21	Tamika Catchings, 2005
190	Tamika Catchings, 2003	3.97	Tamika Catchings, 2010
185	Tamika Catchings, 2010	3.72	Tamika Catchings, 2006
184	Tamika Catchings, 2002	3.68	Tamika Catchings, 2002
172	Tamika Catchings, 2006	3.56	Rita Williams, 2001
170	Tamika Catchings, 2004		
164	Ebony Hoffman, 2008		AMES, 10+ ASSISTS
159	Tamika Catchings, 2009	CAREER	
146	Natalie Williams, 2003	2	Tamika Catchings, 2001 to present
145	Tammy Sutton-Brown, 2008	2	Coquese Washington, 2002-03
GAME		1	Stephanie White, 2000-04
13	Tamika Catchings vs. Detroit, 6/29/06	1	Rita Williams, 2000-02
13	Tamika Catchings at Washington, 20T, 6/18/05	SEASON	
12	Tammy Sutton-Brown vs. Connecticut, 7/2/09	1	Tamika Catchings, 2007
12	Tamika Whitmore vs. Washington, 7/31/07	1	Stephanie White, 2004
12	Tamika Catchings vs. Detroit, 5/20/06	1	Tamika Catchings, 2003
		1	Coquese Washington, 2003
ASSISTS		1	Coquese Washington, 2002
CAREER		1	Rita Williams, 2001
1032	Tamika Catchings, 2001 to present		
467	Tully Bevilaqua, 2005-10	STEALS	
302	Katie Douglas, 2008 to present	CAREER	
265	Ebony Hoffman, 2004-10	708	Tamika Catchings, 2001 to present
258	Rita Williams, 2000-02	356	Tully Bevilaqua, 2005-10
251	Tan White, 2005-08	238	Ebony Hoffman, 2004-10
225	Stephanie White, 2000-04	169	Rita Williams, 2000-02
198	Niele Ivey, 2001-04	155	Katie Douglas, 2008 to present
187	Kelly Miller, 2004-05	134	Tan White, 2005-08
171	Briann January, 2009 to present	118	Natalie Williams, 2003-05
SEASON		115	Stephanie White, 2000-04
143	Tamika Catchings, 2005	103	Tammy Sutton-Brown, 2007 to present
135	Tamika Catchings, 2010	82	Jurgita Streimikyte, 2000-01, 2005
119	Tamika Catchings, 2006	82	Niele Ivey, 2001-04
118	Tamika Catchings, 2002	SEASON	
115	Tamika Catchings, 2004	99	Tamika Catchings, 2009
114	Tamika Catchings, 2003	94	Tamika Catchings, 2006
114	Rita Williams, 2001	94	Tamika Catchings, 2002
111	Katie Douglas, 2010	90	Tamika Catchings, 2005
107	Tamika Catchings, 2009	77	Tamika Catchings, 2010
106	Katie Douglas, 2008	76	Rita Williams, 2000
106	Kelly Miller, 2004	72	Tamika Catchings, 2003
GAME		72	Rita Williams, 2001
11	Tamika Catchings vs. Chicago, 7/8/07	71	Tully Bevilaqua, 2006
11	Coquese Washington vs. Orlando, 8/7/02	67	Tamika Catchings, 2004
10	Ctanhania White va Havatan 7/14/04	GAME	
	Stephanie White vs. Houston, 7/14/04		
10	Tamika Catchings at Cleveland, 8/10/03	9	Tamika Catchings vs. Minnesota, 7/26/02
10 10	Tamika Catchings at Cleveland, 8/10/03 Coquese Washington at Washington, 7/24/03	9 8	Tamika Catchings vs. Connecticut, 7/13/05
10	Tamika Catchings at Cleveland, 8/10/03	9	

Tamika Catchings holds 4 of the top 5 single-season steals totals in WNBA history – 99 (2009), 94 (2006), 94 (2002) and 90 (2005).

HIGHEST STEALS PER GAME AVERAGE CARFFR

MINIMUM 2 YEARS

- 2.53 Tamika Catchings, 2001 to present
- 2.01 Rita Williams, 2000-02
- 1.81 Tully Bevilagua, 2005-10
- 1.58 Katie Douglas, 2008 to present
- Coquese Washington, 2002-03 1.19
- 1.16 Briann January, 2009 to present 1.16 Natalie Williams, 2003-05

SEASON

- Tamika Catchings, 2007 3.14
- 2.94 Tamika Catchings, 2006
- 2.94 Tamika Catchings, 2002
- Tamika Catchings, 2009 2.91 2.65 Tamika Catchings, 2005
- 2.38 Rita Williams, 2000

BLOCKED SHOTS

CAREER

- Tamika Catchings, 2001 to present 248
- 199 Tammy Sutton-Brown, 2007 to present
- 131 Kelly Schumacher, 2001-05
- 100 Ebony Hoffman, 2004-10
- 56 Natalie Williams, 2003-05
- 53 Jurgita Streimikyte, 2000-01, 2005
- 49 Kara Wolters, 2000
- Jessica Davenport, 2009 to present 41
- 38 Tan White, 2005-08

SEASON

- 57 Tammy Sutton-Brown, 2008
- 55 Tammy Sutton-Brown, 2010
- Kara Wolters, 2000 49 Tammy Sutton-Brown, 2007
- 47 43 Tamika Catchings, 2002
- 40 Tammy Sutton-Brown, 2009
- 38 Tamika Catchings, 2004

GAME

- Tammy Sutton-Brown at Washington, 7/8/08 6
- Tammy Sutton-Brown vs. Connecticut, 7/2/09
- Tamika Catchings vs. Charlotte, ot, 6/18/06 Natalie Williams vs. Charlotte, 6/17/03 5
- Kara Wolters vs. Cleveland, 8/4/00
- 5 Kara Wolters vs. Portland, 7/3/00

PERSONAL FOULS

CAREER

- 826 Tamika Catchings, 2001 to present
- 601 Ebony Hoffman, 2004-10
- Tully Bevilagua, 2005-10 442
- 394 Tammy Sutton-Brown, 2007 to present
- Natalie Williams, 2003-05 365
- Tan White, 2005-08 287
- 279 Kelly Schumacher, 2001-05 Olympia Scott, 2001-02, 2006
- 264
- 223 Jurgita Streimikyte, 2000-01, 2005
- 189 Stephanie White, 2000-04

SEASON

- 138 Natalie Williams, 2003
- 127 Olympia Scott, 2002
- 122 Natalie Williams, 2004
- Tamika Catchings, 2003
- 121 Ebony Hoffman, 2008

DISQUALIFICATIONS

CAREER

- 11 Tamika Catchings, 2001 to present
- Ebony Hoffman, 2004-10
- Natalie Williams, 2003-05
- 5 Tammy Sutton-Brown, 2007 to present
- 4 Tan White, 2005-08
- 4 Alicia Thompson, 2000-02

SEASON

- Alicia Thompson, 2000 4
- 3 seven times (last: Tamika Catchings, 2010)

TURNOVERS

CAREER

- 735 Tamika Catchings, 2001 to present
- 378 Ebony Hoffman, 2004-10 302
- Tan White, 2005-08
- 281 Tully Bevilaqua, 2005-10
- 258 Tammy Sutton-Brown, 2006 to present
- 242 Katie Douglas, 2008 to present
- Rita Williams, 2000-02 198
- 191 Natalie Williams, 2003-05
- 178 Tamika Whitmore, 2006-07 150 Kelly Schumacher, 2001-05

SEASON

- 102 Tamika Catchings, 2003
- Tan White, 2007 100
- 100 Rita Williams, 2001
- 99 Katie Douglas, 2008
- 94 Tamika Whitmore, 2006

GAME

- Natalie Williams at Detroit, 6/24/03
- Rita Williams vs. Sacramento, 6/21/00 8
- 8 Tamika Catchings at Portland, 6/20/02
- Rita Williams at Cleveland, 7/27/01
- 12 times (last: Shavonte Zellous vs. Minnesota, ot, 8/22/10

INDIANA FEVER MISCELLANEOUS RECORDS

MOST CONSECUTIVE GAMES SCORING CAREER

- 227 Tamika Catchings, 6/1/02 to 7/21/09
- 98 Katie Douglas, 5/17/08 to present
- Ebony Hoffman, 8/17/07 to 5/29/10
- 68 Tamika Whitmore, 5/20/06 to 8/19/07
- 68 Kelly Miller, 5/21/04 to 8/27/05
- 65 Rita Williams, 6/1/00 to 6/1/02
- 61 Tan White, 7/9/06 to 6/22/08
- 57 Tammy Sutton-Brown, 5/21/08 to 9/8/09
- 54 Natalie Williams, 7/10/03 to 5/29/05
- 52 Tamika Catchings, 7/28/09 to present

SEASON

34 13 times (last: Tamika Catchings, Katie Douglas, Tammy Sutton-Brown, 2010)

MOST GAMES, 30+ POINTS

CAREER

- 8 Tamika Catchings, 2001 to present
- 2 Katie Douglas, 2008 to present
- Nikki McCray, 2002-03 1
- Olympia Scott, 2001-02 1

SEASON

- 3 Tamika Catchings, 2003
- 2 Katie Douglas, 2009
- 2 Tamika Catchings, 2002

CONSECUTIVE GAMES, 30+ POINTS

2 Katie Douglas, 7/28/09 to 7/30/09

MOST GAMES, 20+ POINTS CAREER

- 93 Tamika Catchings, 2001 to present
- 29 Katie Douglas, 2008 to present
- Tamika Whitmore, 2006-07
- Tammy Sutton-Brown, 2007 to present
- Tan White, 2005-08
- 5 Rita Williams, 2000-02
- Ebony Hoffman, 2004-10
- Natalie Williams, 2003-05
- 4 Nikki McCray, 2002-03

SEASON

- 19 Tamika Catchings, 2003
- 17 Tamika Catchings, 2002
- 12 Tamika Catchings, 2010
- 12 Katie Douglas, 2009
- 11 Katie Douglas, 2008
- 10 Tamika Whitmore, 2006
- Tamika Catchings, 2005 10
- Tamika Catchings, 2006
- Tamika Catchings, 2009
- Tamika Catchings, 2007
- Tamika Catchings, 2004

CONSECUTIVE GAMES, 20+ POINTS

- Tamika Catchings, 7/8/10 to 7/18/10
- Tamika Catchings, 8/30/08 to 9/8/08
- Katie Douglas, 5/17/08 to 5/29/08
- Tamika Catchings, 8/7/03 to 8/12/03
- Tamika Catchings, 7/24/03 to 8/2/03
- Tamika Catchings, 8/6/02 to 8/11/02
- Tamika Catchings, 8/27/09 to 9/2/09
- Katie Douglas, 7/28/09 to 8/2/09
- Tamika Catchings, 7/8/03 to 7/16/03

THREE PLAYERS, 20+ POINTS, SAME GAME

Tammy Sutton-Brown (26), Katie Douglas (24) and Ebony Hoffman (20), vs. Phoenix, 9/14/08

Tamika Catchings (23), Katie Douglas (21) and Tammy Sutton-Brown (21), vs. Atlanta, 8/30/08

TWO PLAYERS, 20+ POINTS, SAME GAME

Katie Douglas (28) and Tamika Catchings (24) at Phoenix, 8/8/10 Tamika Catchings (22) and Katie Douglas (21) at New York, ot, 7/18/10 Tamika Catchings (23) and Katie Douglas (20) vs. Atlanta, 7/16/10

Tamika Catchings (28) and Shay Murphy (20) at Chicago, 5/22/10 Katie Douglas (24) and Tamika Catchings (22), vs. Sacramento, 8/29/09

Katie Douglas (32) and Tamika Catchings (23), vs. Connecticut, ot, 7/30/09

Katie Douglas (28) and Tamika Catchings (24), at New York, ot, 6/26/09

Tammy Sutton-Brown (26), Katie Douglas (24) and Ebony Hoffman (20), vs. Phoenix, 9/14/08

Tan White (24) and Tamika Catchings (20), at Atlanta, 9/8/08 Tamika Catchings (23), Katie Douglas (21) and Tammy Sutton-Brown (21), vs. Atlanta, 8/30/08

Ebony Hoffman (26) and Tammy Sutton-Brown (23), at New York, 30T, 6/26/08

Ebony Hoffman (23) and Katie Douglas (20), vs. Sacramento, 6/24/08 Katie Douglas (25) and Tan White (20), vs. Los Angeles, 5/29/08 Tamika Catchings (23) and Tammy Sutton-Brown (20), at Houston, 7/10/07

Tammy Sutton-Brown (22) and Tamika Whitmore (22), vs. New York, 6/10/07

Tamika Whitmore (26) and Tamika Catchings (20), at Phoenix, 6/23/06 Tamika Whitmore (29) and Tamika Catchings (27), vs. Charlotte, ot,

Tan White (25) and Tamika Whitmore (22), vs. New York, 5/30/06 Tamika Catchings (20) and Tan White (20), vs. Detroit, or, 6/15/05 Tamika Catchings (24) and Kelly Miller (20), at Connecticut, ot, 7/6/04 Tamika Catchings (20) and Natalie Williams (20), vs. Connecticut,

Tamika Catchings (30) and Natalie Williams (21), at Washington, ot,

Tamika Catchings (26) and Natalie Williams (23), vs. Phoenix, 7/2/03 Coretta Brown (26) and Tamika Catchings (25), at Connecticut, 20T, 6/26/03

Coretta Brown (22) and Tamika Catchings (21), vs. Connecticut, 6/20/03

Nikki McCray (30) and Tamika Catchings (22), at Portland, 6/20/02 Tamika Catchings (20) and Nikki McCray (20), at Orlando, 6/11/02 Tamika Catchings (27) and Nikki McCray (21), at Detroit, 6/2/02

CONSECUTIVE GAMES, 10+ POINTS CAREER

- Tamika Catchings, 6/24/03 to 6/25/04 37
- 31 Tamika Catchings, 7/28/09 to 6/25/10 26
- Tamika Catchings, 7/9/06 to 6/16/07 20
- Tamika Catchings, 6/29/10 to present
- Tamika Catchings, 7/26/05 to 5/26/06 17 17 Natalie Williams, 7/23/03 to 5/23/04
- 15 Katie Douglas, 9/14/08 to 7/19/09
- 15 Tamika Catchings, 6/7/02 to 7/10/02

SEASON

- 25 Tamika Catchings, 6/24/03 to 8/25/03
- 20 Tamika Catchings, 6/29/10 to 8/22/10
- Tamika Catchings, 7/28/09 to 9/13/09
- Tamika Catchings, 7/9/06 to 8/13/06
- 15 Natalie Williams, 7/23/03 to 8/25/03 15 Tamika Catchings, 6/7/02 to 7/10/02
- 14 Katie Douglas, 6/6/09 to 7/19/09
- 14 Tamika Catchings, 7/26/05 to 8/27/05

INDIANA FEVER MISCELLANEOUS RECORDS

SIX PLAYERS, 10+ POINTS, SAME GAME

- Tamika Catchings (16), Anna DeForge (14), Sheri Sam (14), Tammy Sutton-Brown (13), Tan White (11) and Tully Bevilaqua (10), vs. Chicago, 7/8/07
- Alicia Thompson (18), Stephanie White (16), Kara Wolters (13), Gordana Grubin (11), Monica Maxwell (11) and Rita Williams (10), vs. Cleveland, 8/4/00

FIVE PLAYERS, 10+ POINTS, SAME GAME

- Tamika Catchings (29), Katie Douglas (19), Tammy Sutton-Brown (15), Briann January (13) and Ebony Hoffman (10), vs. Phoenix, 8/13/10
- Tamika Catchings (30), Tammy Sutton-Brown (17), Katie Douglas (14), Shavonte Zellous (11) and Jessica Davenport (10), vs. Atlanta, 8/6/10
- Ebony Hoffman (16), Jessica Davenport (13), Katie Douglas (13), Tamika Catchings (11) and Briann January (11), vs. Los Angeles, 7/22/10
- Tamika Catchings (17), Katie Douglas (17), Tammy Sutton-Brown (16), Ebony Hoffman (12) and Jessica Davenport (10), vs. Atlanta, 6/19/10
- Tamika Catchings (15), Katie Douglas (14), Ebony Hoffman (12), Tully Bevilaqua (10) and Tammy Sutton-Brown (10), at Detroit, 6/19/09
- Katie Douglas (22), Tully Bevilaqua (18), Tamika Catchings (15), Tammy Sutton-Brown (15) and Briann January (10), at Atlanta, 20T, 6/6/09
- Tamika Catchings (25), Tammy Sutton-Brown (17), Tan White (17), Ebony Hoffman (14) and Katie Douglas (10), at Phoenix, 7/27/08
- Tamika Catchings (17), Ebony Hoffman (17), Tan White (14), Tammy Sutton-Brown (13) and Katie Douglas (11), vs. Minnesota, 7/24/08
- Katie Douglas (18), Tammy Sutton-Brown (18), Tully Bevilaqua (17), Tamika Catchings (11) and Ebony Hoffman (11), vs. Connecticut, 7/5/08
- Anna DeForge (16), Tamika Whitmore (15), Tully Bevilaqua (13), Tan White (11) and Tammy Sutton-Brown (10), at Chicago, 2ot, 8/10/07
- Tan White (17), Tamika Whitmore (16), Tamika Catchings (12), Tammy Sutton-Brown (11) and Anna DeForge (10), vs. Minnesota, 5/19/07
- Tamika Whitmore (26), Anna DeForge (18), La'Tangela Atkinson (15), Ebony Hoffman (12) and Tully Bevilaqua (11), at Minnesota,
- Tan White (14), Tamika Catchings (11), Anna DeForge (10), Linda Fröhlich (10) and Tamika Whitmore (10), at Chicago, 5/26/06
- Tamika Catchings (16), Kelly Schumacher (15), Natalie Williams (11), Deanna Jackson (10) and Kelly Miller (10), vs. Seattle, 9/13/04
- Tamika Catchings (15), Niele Ivey (14), Stephanie White (13), Natalie Williams (12) and Kelly Schumacher (10), vs. Washington, 5/31/03
- Olympia Scott (15), Rita Williams (14), Gordan Grubin (10), Kelly Schumacher (10) and Stephanie White (10), at Detroit, 6/23/01
- Rita Williams (15), Danielle McCulley (12), Nadine Malcolm (11), Olympia Scott (11) and Alicia Thompson (10), vs. Houston, 5/31/01
- Kara Wolters (24), Monica Maxwell (15), Stephanie White (15), Alicia Thompson (12) and Rita Williams (10), vs. Miami, 6/5/00
- Rita Williams (17), Monica Maxwell (13), Stephanie White (13), Kara Wolters (12) and Alicia Thompson (11), at Washington, 7/12/00
- Rita Williams (16), Kara Wolters (16), Stephanie White (13), Gordana Grubin (11) and Alicia Thompson (11), at Minnesota, 8/6/00

NO PLAYERS, 10+ POINTS, SAME GAME

vs. Connecticut, 8/28/08 at Los Angeles, 7/9/04

TRIPLE-DOUBLES

None

DOUBLE-DOUBLES

CAREER

- 68 Tamika Catchings, 2001 to present
- 15 Natalie Williams, 2003-05
- 10 Tammy Sutton-Brown, 2007 to present
- 9 Ebony Hoffman, 2004-10
- 6 Olympia Scott, 2001-02
- 3 Kara Wolters, 2000

SEASON

- 12 Tamika Catchings, 2002
- 11 Tamika Catchings, 2003
- 9 Tamika Catchings, 2005
- 9 Natalie Williams, 20038 Tamika Catchings, 2010
- 7 Tamika Catchings, 2009
- 7 Tamika Catchings, 2007
- 6 Tamika Catchings, 2006
- 5 Tammy Sutton-Brown, 2008
- 5 Tamika Catchings, 2004
- 5 Natalie Williams, 2004

CONSECUTIVE DOUBLE-DOUBLES

- 3 Tamika Catchings, 6/13/07 to 6/16/07
- 3 Tamika Catchings, 7/26/05 to 7/31/05
- 3 Natalie Williams, 6/20/03 to 6/24/03
- 3 Tamika Catchings, 8/6/02 to 8/9/02
- 2 14 times (last time: Tamika Catchings, 8/8/10 to 8/10/10)

TWO PLAYERS, DOUBLE-DOUBLES IN SAME GAME

- Tamika Catchings (24 points, 11 rebounds) and Ebony Hoffman (17 points, 14 rebounds), at New York, ot, 6/26/09
- Tammy Sutton-Brown (19 points, 11 rebounds) and Ebony Hoffman (10 points, 10 rebounds), at Minnesota, 9/9/08
- Tan White (20 points, 10 rebounds) and Ebony Hoffman (10 points, 11 rebounds), vs. Los Angeles, 5/29/08
- Tamika Catchings (16 points, 14 rebounds) and Ebony Hoffman (13 points, 13 rebounds) vs. Detroit, 5/20/06
 Tamika Catchings (18 points, 16 rebounds) and Natalie Williams (11
- points, 10 rebounds), vs. Charlotte, 8/20/05 Tamika Catchings (20 points, 13 rebounds) and Natalie Williams (14
- points, 10 rebounds), vs. Houston, 8/7/03
- Natalie Williams (24 points, 11 rebounds) and Tamika Catchings (11 points, 10 rebounds), at Sacramento, 6/14/03
- Tamika Catchings (32 points, 12 rebounds) and Coquese Washington (10 points, 11 assists), vs. Orlando, 8/7/02
- Tamika Catchings (28 points, 10 rebounds) and Olympia Scott (15 points, 10 rebounds), at Washington, 8/6/02

INDIANA FEVER ROOKIE RECORDS

GAMES PLAYED

- Tan White, 2005 34
- 33 Briann January, 2009
- La'Tangela Atkinson, 2006
- Tamika Catchings, 2002
- 32 Niele Ivey, 2001
- 30 Ebony Hoffman, 2004
- Coretta Brown, 2003 30

MINUTES PLAYED

SEASON

- Tamika Catchings, 2002 1167
- 708 Niele Ivey, 2001
- 693 Tan White, 2005
- 683 Briann January, 2009

GAME

- 42 Briann January at Detroit, ot, 9/4/09
- Tamika Catchings at Orlando, ot, 7/3/02 41
- 41 Niele Ivey vs. Seattle, or, 6/4/01
- Coretta Brown at Connecticut, 20T, 6/26/03

POINTS

SEASON

- 50/ Tamika Catchings, 2002
- 257 Nadine Malcolm, 2001
- 242 Tan White, 2005
- 227 Briann January, 2009

GAME

- 32 Tamika Catchings, vs. Orlando, 8/7/02
- 32 Tamika Catchings vs. New York, 6/8/02
- Tamika Catchings at Washington, 8/6/02 28
- 27 Tamika Catchings at Detroit, 6/2/02
- 26 Tan White at Seattle, 6/4/05
- Coretta Brown at Connecticut, 20T, 6/26/03

MOST CONSECUTIVE GAMES SCORING

- Tamika Catchings, 6/1/02 to 8/13/02 32
- 30 Tan White, 5/22/05 to 8/18/05
- Briann January, 7/2/09 to 9/13/09

TIMES SCORING 30+ POINTS

2 Tamika Catchings, 2002

TIMES SCORING 20+ POINTS

- 17 Tamika Catchings, 2002
- Coretta Brown, 2003 3
- 2 Tan White, 2005

CONSECUTIVE 20-POINT SCORING GAMES

- Tamika Catchings, 8/6/02 to 8/11/02
- Coretta Brown, 6/20/03 to 6/21/03

MOST CONSECUTIVE GAMES SCORING 10+ POINTS

- 15 Tamika Catchings, 6/7/02 to 7/10/02
- Briann January, 9/2/09 to 9/8/09
- Coretta Brown, 6/14/03 to 6/21/03
- Nadine Malcolm, 6/1/01 to 6/16/01

DOUBLE-DOUBLES

12 Tamika Catchings, 2002

CONSECUTIVE DOUBLE-DOUBLES

2 Tamika Catchings, 8/6/02 to 8/9/02

SCORING AVERAGE

- 18.6 Tamika Catchings, 2002
- 8.3 Nadine Malcolm, 2001
- 7.1 Tan White, 2005
- 6.9 Briann January, 2009

MOST FG MADE

SEASON

- 18/ Tamika Catchings, 2002
- 90 Nadine Malcolm, 2001
- 85 Tan White, 2005

GAME

13 Tamika Catchings vs. Orlando, 8/7/02

MOST FG ATTEMPTED

SEASON

- 439 Tamika Catchings, 2002
- 254 Tan White, 2005

GAME

Tamika Catchings at Detroit, 8/9/02

FG PERCENTAGE

SEASON

MINIMUM 45 FGA

- .495 Kelly Schumacher (46-93), 2001
- 437 La'Tangela Atkinson (38-87), 2006

CAME

MINIMUM 5 FGA

- 1 000 Khadijah Whittington (5-5) vs. New York, 9/11/08
- Nadine Malcolm (8-10) vs. Minnesota, 6/16/01 800
- .800 Alison Bales (4-5) at Seattle, 7/27/07
- .800 La'Tangela Atkinson (4-5) at New York, 8/8/06

3-POINT FG MADE

SEASON

- 76 Tamika Catchings, 2002
- Coretta Brown, 2003 36

GAME

- Tamika Catchings at Orlando, ot, 7/3/02 6
- Tan White at Seattle, 6/4/05
- Coretta Brown at Connecticut, 20T, 6/26/03
- Tamika Catchings, five times

3-POINT FG ATTEMPTED

SEASON

- 193 Tamika Catchings, 2002
 - 100 Coretta Brown, 2003

GAME

- Tamika Catchings at Washington, 8/6/02
- 10 Coretta Brown at Charlotte, 5/29/03

3-POINT FG PERCENTAGE

SEASON

MINIMUM 20 FGA

- Nadine Malcolm (23-46), 2001 .411
- Jené Morris (14-38), 2010 .368
- .360 Coretta Brown (36-100), 2003

GAME

MINIMUM 4 FGA

- 1.000 Tamika Catchings (6-6) at Orlando, ot, 7/3/02
- Nadine Malcolm (4-4) at New York, 7/9/01 1.000
- Coretta Brown (5-6) at Connecticut, 20T, 6/26/03 .833
 - Jené Morris (4-5) at Seattle, 6/25/10

MOST FT MADE SEASON

- 150 Tamika Catchings, 2002
- 7.1 Briann January, 2009 56 Nadine Malcolm, 2001
- GAME
 - 14 Tamika Catchings vs. New York, 6/8/02
 - 11 Tan White vs. Detroit, ot, 6/15/05

INDIANA FEVER ROOKIE RECORDS

MOST FT ATTEMPTED

SEASON

184 Tamika Catchings, 2002

87 Briann January, 2009

63 Danielle McCulley, 2000

GAME

Tamika Catchings vs. New York, 6/8/02 16

FT PERCENTAGE

SEASON

MINIMUM 45 FTA

.871 Nadine Malcolm (56-62), 2001

.851 Briann January (74-87), 2009

Tamika Catchings (150-184), 2002

.810 Tan White (47-58), 2005

GAME

MINIMUM 6 FTA

1.000 Tan White (6-6) at Houston, 20T, 5/29/05

1.000 Tamika Catchings (12-12) at Detroit, 6/2/02

Tamika Catchings (6-6) vs. Utah, 7/10/02 1.000 1.000 Tamika Catchings (6-6) at Orlando, 6/11/02

1.000 Nadine Malcolm (6-6) at Miami, 6/5/01

REBOUNDS

SEASON

276 Tamika Catchings, 2002

91 Nadine Malcolm, 2001

87 Ebony Hoffman, 2004

GAME

Tamika Catchings vs. Charlotte, 8/3/02

MOST GAMES, 10+ REBOUNDS

12 Tamika Catchings, 2002

HIGHEST REBOUNDING AVERAGE

8.6 Tamika Catchings, 2002

2.9 Ebony Hoffman, 2004

29 Nadine Malcolm, 2001

ASSISTS

SEASON

118 Tamika Catchings, 2002

77 Briann January, 2009

70 Niele Ivey, 2001

GAME

Tamika Catchings, four times

HIGHEST ASSISTS PER GAME AVERAGE

3.7 Tamika Catchings, 2002

2.3 Briann January, 2009

Niele Ivey, 2001 2.2

STEALS

SEASON

94 Tamika Catchings, 2002 36

Briann January, 2009

33 Niele Ivey, 2001

Tan White, 2005 30 GAME

Tamika Catchings vs. Minnesota, 7/26/02

BLOCKED SHOTS

SEASON

43 Tamika Catchings, 2002

29 Kelly Schumacher, 2001

GAME

Khadijah Whittington vs. Washington, 5/17/08

4 Tamika Catchings vs. Miami, 8/11/02

Kelly Schumacher vs. Detroit, 6/22/01

FEVER TOP SCORING PERFORMANCES

PLAYER	FG-A	FT-A	TP
Katie Douglas vs. Washington, 7/28/09	9-19	15-16	34
Katie Douglas vs. Connecticut, 7/30/09	10-21	10-12	32
Tamika Catchings at New York, 8/22/03	11-20	6-6	32
Tamika Catchings vs. Orlando, 8/7/02	13-20	1-1	32
Tamika Catchings vs. New York, 6/8/02	7-15	14-16	32
Tamika Catchings vs. New York, 7/10/03	11-20	4-6	31
Olympia Scott vs. Utah, 7/10/02	11-17	9-11	31
Tamika Catchings vs. Atlanta, 8/6/10	10-20	10-11	30
Tamika Catchings at New York, 6/13/06	10-19	7-10	30
Tamika Catchings at Connecticut, 9/19/04	9-15	10-12	30
Tamika Catchings at Washington, 7/29/03	9-21 11-13	7-7 6-7	30 30
Nikki McCray at Portland, 6/20/02	10-16	5-5	29
Tamika Catchings vs. Phoenix, 8/13/10 Katie Douqlas at Seattle, 6/25/10	9-14	8-10	29
Anna DeForge vs. Connecticut, 8/15/07	11-19	2-2	29
Tamika Whitmore vs. Charlotte, 6/18/06	10-16	8-8	29
Tamika Catchings at Washington, 7/24/03	9-13	7-8	29
Tamika Catchings vs. Charlotte, 6/17/03	8-17	12-13	29
Monica Maxwell vs. Los Angeles, 6/28/00	9-18	7-8	29
Katie Douglas at Phoenix, 8/8/10	11-17	3-3	28
Tamika Catchings at Chicago, 5/22/10	11-17	5-8	28
Katie Douglas at Phoenix, 8/8/09	8-27	6-6	28
Tamika Catchings at Washington, 7/21/09	6-15	14-14	28
Katie Douglas at New York, 6/26/09	11-27	1-1	28
Tamika Catchings vs. Phoenix, 5/24/05	6-13	15-17	28
Tamika Catchings at Washington, 8/6/02	10-20	3-5	28
Tamika Catchings at Minnesota, 6/6/10	7-9	10-10	27
Tamika Catchings vs. Phoenix, 9/2/09	9-18	6-7	27
Tamika Catchings vs. Los Angeles, 7/22/06 Tamika Catchings vs. Charlotte, 6/18/06	12-20 9-16	3-6 5-6	27 27
Tamika Catchings vs. Charlotte, 0/10/00 Tamika Catchings at Detroit, 6/2/02	7-10	12-12	27
Tamika Catchings at Detroit, 0/2/02 Tamika Catchings at Connecticut, 8/15/10	7-10	10-10	26
Tammy Sutton-Brown vs. Phoenix, 9/14/08	9-13	8-12	26
Tamika Catchings at Washington, 9/2/08	8-17	6-8	26
Ebony Hoffman at New York, 6/26/08	11-19	1-1	26
Katie Douglas at Detroit, 5/21/08	7-11	9-9	26
Tamika Whitmore at Chicago, 7/21/07	11-16	3-3	26
Tamika Catchings at Detroit, 6/16/07	5-10	14-16	26
Tamika Whitmore vs. San Antonio, 8/5/06	11-23	2-5	26
Anna DeForge at Los Angeles, 7/7/06	11-17	0-0	26
Tamika Whitmore at Phoenix, 6/23/06	10-17	6-6	26
Tamika Catchings vs. Washington, 6/7/06	8-15	8-8	26
Tamika Whitmore at Minnesota, 6/2/06	11-19	3-3	26
Tamika Catchings vs. Houston, 7/7/05	10-17 10-19	5-5 1-1	26 26
Tan White at Seattle, 6/4/05 Tamika Catchings vs. Phoenix, 7/2/03	7-18	9-11	26 26
Coretta Brown at Connecticut, 6/26/03	8-12	5-6	26
Tamika Catchings at New York, 8/17/10	8-12	3-4	25
Katie Douglas at Chicago, 9/10/09	8-17	6-6	25
Katie Douglas vs. Atlanta, 7/17/09	9-19	2-2	25
Katie Douglas vs. Chicago, 7/12/08	7-17	10-10	25
Tamika Catchings at Phoenix, 6/27/08	7-11	6-9	25
Katie Douglas vs. Los Angeles, 5/29/08	9-27	5-7	25
Tan White at Phoenix, 7/29/07	9-18	2-2	25
Tan White vs. New York, 5/30/06	10-15	2-2	25
Tamika Catchings vs. New York, 6/19/04	8-16	5-5	25
Tamika Catchings at Connecticut, 6/26/03	9-21	5-7	25
Nadine Malcolm vs. Minnesota, 6/16/01	8-10	7-8	25

Only four Fever players have ever scored 30 points in a game – Katie Douglas, Tamika Catchings, Olympia Scott and Nikki McCray.

FEVER DOUBLE-DOUBLE PERFORMANCES

2010

Tamika Catchings vs. Minnesota, 8/22/10 (17 points, 14 rebounds)
Tamika Catchings at Los Angeles, 8/10/10 (11 points, 11 rebounds)
Tamika Catchings at Phoenix, 8/8/10 (24 points, 10 rebounds)
Tamika Catchings vs. Chicago, 7/27/10 (16 points, 10 rebounds)
Tamika Catchings at New York, 7/18/10 (22 points, 10 rebounds)
Tamika Catchings vs. Atlanta, 7/16/10 (23 points, 11 rebounds)
Tamika Catchings vs. Connecticut, 6/13/10 (18 points, 13 rebounds)
Tamika Catchings at Tulsa, 5/29/10 (15 points, 10 rebounds)

2009

Tamika Catchings at Chicago, 9/10/09 (16 points, 10 rebounds)
Tamika Catchings at New York, 9/8/09 (17 points, 10 rebounds)
Tamiky Sutton-Brown vs. Washington, 9/6/09 (13 points, 11 rebounds)
Tamika Catchings at Detroit, 9/4/09 (14 points, 13 rebounds)
Tamika Catchings vs. Phoenix, 9/2/09 (27 points, 12 rebounds)
Ebony Hoffman at Minnesota, 8/13/09 (24 points, 10 rebounds)
Ebony Hoffman vs. Washington, 7/28/09 (10 points, 10 rebounds)
Tamika Catchings at Washington, 7/28/09 (10 points, 10 rebounds)
Tamika Catchings at Washington, 7/21/09 (28 points, 10 rebounds)
Tamika Catchings vs. New York, 6/27/09 (13 points, 11 rebounds)
Tamika Catchings at New York, 6/26/09 (17 points, 11 rebounds)
Ebony Hoffman at New York, 6/26/09 (17 points, 14 rebounds)
Tammy Sutton-Brown vs. Seattle, 6/9/09 (17 points, 14 rebounds)

2008

Ebony Hoffman at Minnesota, 9/9/08 (10 points, 10 rebounds)
Tammy Sutton-Brown at Minnesota, 9/9/08 (19 points, 11 rebounds)
Tamika Catchings at Atlanta, 9/8/08 (20 points, 10 rebounds)
Tamika Catchings at Detroit, 9/5/08 (20 points, 10 rebounds)
Tammy Sutton-Brown at Chicago, 7/22/08 (14 points, 10 rebounds)
Tammy Sutton-Brown vs. Chicago, 7/2/08 (11 points, 12 rebounds)
Tammy Sutton-Brown at New York, 6/26/08 (23 points, 13 rebounds)
Ebony Hoffman vs. Sacramento, 6/24/08 (23 points, 13 rebounds)
Tammy Sutton-Brown at Atlanta, 6/13/08 (16 points, 10 rebounds)
Tammy Sutton-Brown at Atlanta, 6/13/08 (16 points, 10 rebounds)
Tam White vs. Los Angeles, 5/29/08 (20 points, 11 rebounds)
Ebony Hoffman vs. Los Angeles, 5/29/08 (10 points, 11 rebounds)

2007

Tammy Sutton-Brown vs. Connecticut, 8/15/07 (19 points, 10 rebounds)
Tamika Whitmore vs. Washington, 7/31/07 (17 points, 15 rebounds)
Tamika Catchings vs. Chicago, 7/18/07 (22 points, 13 rebounds)
*Tamika Catchings vs. Chicago, 7/18/07 (16 points, 11 rebounds)
Tamika Catchings at Los Angeles, 7/5/07 (17 points, 11 rebounds)
Tamika Catchings at Detroit, 6/16/07 (26 points, 14 rebounds)
Tamika Catchings vs. Phoenix, 6/15/07 (17 points, 15 rebounds)
Tamika Catchings vs. Seattle, 6/13/07 (14 points, 10 rebounds)
Tamika Catchings vs. Seattle, 6/13/07 (14 points, 13 rebounds)
Tamika Catchings at Washington, 6/8/07 (24 points, 12 rebounds)

2006

Tamika Catchings vs. Connecticut, 8/9/06 (14 points, 12 rebounds)
Tamika Catchings vs. Houston, 7/16/06 (11 points, 10 rebounds)
Tamika Catchings vs. Detroit, 6/29/06 (17 points, 13 rebounds)
Tamika Catchings vs. Charlotte, 6/18/06 (27 points, 13 rebounds)
Tamika Catchings vs. Washington, 6/7/06 (26 points, 11 rebounds)
Tamika Catchings vs. Detroit, 5/20/06 (16 points, 14 rebounds)
Ebony Hoffman vs. Detroit, 5/20/06 (13 points, 13 rebounds)

2005

Tamika Catchings vs. Charlotte, 8/20/05 (18 points, 16 rebounds)
Natalie Williams vs. Charlotte, 8/20/05 (17 points, 10 rebounds)
Tamika Catchings vs. Connecticut, 8/6/05 (17 points, 13 rebounds)
Tamika Catchings at New York, 7/31/05 (10 points, 10 rebounds)
Tamika Catchings vs. Washington, 7/29/05 (22 points, 11 rebounds)
Tamika Catchings at Connecticut, 7/26/05 (13 points, 10 rebounds)
Tamika Catchings at Minnesola, 7/19/05 (12 points, 11 rebounds)
Tamika Catchings vs. Detroit, 7/15/05 (20 points, 14 rebounds)
Tamika Catchings at Washington, 6/18/05 (20 points, 15 rebounds)
Tamika Catchings vs. Detroit, 6/15/05 (20 points, 16 rebounds)

2004

Tamika Catchings at Minnesota, 9/3/04 (12 points, 10 rebounds)
Natalie Williams at Washington, 9/1/04 (16 points, 12 rebounds)
Tamika Catchings at Houston, 7/31/04 (16 points, 12 rebounds)
Tamika Catchings at Seattle, 7/22/04 (15 points, 10 rebounds)
*Stephanie White vs. Houston, 7/14/04 (11 points, 10 assists)
Natalie Williams at Connecticut, 7/6/04 (16 points, 15 rebounds)
Tamika Catchings vs. Phoenix, 7/3/04 (19 points, 13 rebounds)
Natalie Williams at Charlotte, 6/26/04 (11 points, 11 rebounds)
Tamika Catchings vs. New York, 6/19/04 (25 points, 12 rebounds)
Natalie Williams at New York, 6/11/04 (10 points, 10 rebounds)
Deanna Jackson vs. Washington, 5/23/04 (14 points, 12 rebounds)
Natalie Williams vs. New York, 5/21/04 (11 points, 12 rebounds)

<u> 2003</u>

Natalie Williams vs. Connecticut, 8/25/03 (20 points, 10 rebounds) Natalie Williams vs. Cleveland, 8/23/03 (15 points, 11 rebounds) Tamika Catchings at New York, 8/22/03 (32 points, 14 rebounds) Natalie Williams vs. Charlotte, 8/16/03 (15 points, 17 rebounds) Tamika Catchings vs. Washington, 8/12/03 (20 points, 15 rebounds) * Tamika Catchings at Cleveland, 8/10/03 (21 points, 10 assists) Tamika Catchings vs. Houston, 8/7/03 (20 points, 13 rebounds) Natalie Williams vs. Houston, 8/7/03 (14 points, 10 rebounds) Tamika Catchings at Connecticut, 8/3/03 (14 points, 11 rebounds) Natalie Williams at Washington, 7/29/03 (21 points, 13 rebounds) Tamika Catchings vs. Detroit, 7/16/03 (22 points, 13 rebounds) Tamika Catchings at Cleveland, 6/29/03 (19 points, 10 rebounds) Tamika Catchings at Connecticut, 6/26/03 (25 points, 16 rebounds) Natalie Williams at Detroit, 6/24/03 (14 points, 11 rebounds) Natalie Williams at Minnesota, 6/21/03 (12 points, 10 rebounds) Natalie Williams vs. Connecticut, 6/20/03 (18 points, 11 rebounds) Tamika Catchings vs. Charlotte, 6/17/03 (29 points, 10 rebounds) Natalie Williams at Sacramento, 6/14/03 (24 points, 11 rebounds) Tamika Catchings at Sacramento, 6/14/03 (11 points, 10 rebounds) Tamika Catchings vs. Washington, 5/31/03 (15 points, 11 rebounds)

FEVER DOUBLE-DOUBLE PERFORMANCES

2002

Tamika Catchings at Detroit, 8/9/02 (21 points, 12 rebounds) Tamika Catchings vs. Orlando, 8/7/02 (32 points, 12 rebounds) Coquese Washington vs. Orlando, 8/7/02 (10 points, 11 assists) Tamika Catchings at Washington, 8/6/02 (28 points, 10 rebounds) Olympia Scott at Washington, 8/6/02 (15 points, 10 rebounds) Tamika Catchings vs. Charlotte, 8/3/02 (14 points, 15 rebounds) Tamika Catchings at Sacramento, 7/30/02 (24 points, 11 rebounds) Tamika Catchings vs. New York, 7/19/02 (21 points, 12 rebounds) Olympia Scott vs. Los Angeles, 7/17/02 (12 points, 10 rebounds) Olympia Scott vs. Miami, 7/12/02 (14 points, 11 rebounds) Tamika Catchings vs. Cleveland, 7/8/02 (24 points, 10 rebounds) Tamika Catchings vs. Sacramento, 6/28/02 (21 points, 12 rebounds) Tamika Catchings at Utah, 6/18/02 (14 points, 11 rebounds) Tamika Catchings vs. New York, 6/8/02 (32 points, 14 rebounds) Tamika Catchings at Washington, 6/7/02 (15 points, 11 rebounds) Tamika Catchings vs. Detroit, 6/1/02 (23 points, 13 rebounds)

2001

* Rita Williams vs. Detroit, 8/12/01 (20 points, 10 assists)
Jurgita Streimikyte vs. Utah, 7/18/01 (12 points, 11 rebounds)
Angie Braziel at Houston, 7/6/01 (10 points, 10 rebounds)
Olympia Scott vs. Detroit, 6/22/01 (14 points, 10 rebounds)
Olympia Scott vs. Minnesota, 6/16/01 (13 points, 10 rebounds)
Olympia Scott at Minnesota, 6/12/01 (12 points, 10 rebounds)
Monica Maxwell vs. Seattle, 6/4/01 (11 points, 12 rebounds)

2000

Kara Wolters vs. Detroit, 8/7/00 (14 points, 10 rebounds)
Monica Maxwell vs. Charlotte, 7/22/00 (18 points, 10 rebounds)
Kara Wolters at Houston, 6/24/00 (16 points, 10 rebounds)
Kara Wolters at Houston, 6/24/00 (18 points, 10 rebounds)
Alicia Thompson vs. Orlando, 6/3/00 (22 points, 15 rebounds)

^{*} indicates double-double in points and assists

OPPONENT TEAM RECORDS

MOST POINTS SCORED

SEASON

2518 (74.1 per game) in 2010

2501 (73.6) in 2009 2457 (72.3) in 2008

GAME

111 at Detroit, 6/18/00

106 vs. Phoenix, 9/2/09

102 at New York, 3ot, 6/26/08

96 vs. Minnesota, 6/7/09

95 at Connecticut, 9/13/09

93 at Houston, 6/24/00

93 vs. Atlanta, 8/6/10

92 at Minnesota, 6/2/06

HALF

66 at Detroit (2nd), 6/18/00

60 vs. Minnesota (1st), 6/7/09

55 at Connecticut (2nd), 9/13/09

55 vs. Phoenix (1st), 9/2/09

55 vs. Washington (2nd), 8/12/03 OUARTER

34 vs. Minnesota (1st), 6/7/09

32 vs. Phoenix (3rd), 9/2/09 31 vs. Sacramento (1st), 6/24/08

31 vs. Connecticut (4th), 6/22/07

OVERTIME

19 at Houston (2nd), 2ot, 5/29/05

17 at New York, ot. 9/16/04

16 at New York (1st), 3ot, 6/26/08

HIGHEST SCORING AVERAGE **SEASON**

74.1 (2518 points) in 2010

73.9 (2501) in 2009

72.3 (2457) in 2008

FEWEST POINTS SCORED SEASON

2129 (66.5 per game) in 2002 2133 (62.7) in 2005

GAME

42 vs. Washington, 9/4/04 44 at New York, 8/8/06

45 vs. Washington, 7/6/02

45 vs. Seattle, 7/14/00

HALF

14 at Washington (1st), 7/8/08

17 at San Antonio (1st), 5/23/06

19 vs. Washington (2nd), 9/4/04

19 at Cleveland (2nd), 8/13/02

19 at Detroit (2nd), 8/9/02

QUARTER

4 vs. Seattle (2nd), 6/13/07

5 at New York (3rd), 8/8/06

5 at San Antonio (2nd), 5/23/06

OVERTIME

1 vs. Connecticut, ot. 7/30/09

4 at New York (2nd), 3oT, 6/26/08

4 vs. Los Angeles (1st), 2ot, 5/29/08

4 vs. Detroit, or, 6/15/05

4 at Houston (1st), 2ot, 5/29/05

LOWEST SCORING AVERAGE SEASON

62.7 (2133 points) in 2005

66.0 (2245) in 2004

MOST FG MADE

SEASON

909 in 2009

891 in 2008 885 in 2010

GAME

41 vs. Phoenix, 9/2/09

36 vs. Phoenix, 8/13/10

36 vs. Minnesota, 6/7/09

36 at Los Angeles, 8/6/01

FEWEST FG MADE

SEASON

775 in 2005 804 in 2004

804 in 2002

GAME

12 at Minnesota, 6/6/10

15 at Charlotte, 7/23/05

16, five times

MOST FG ATTEMPTED

SEASON 2192 in 2007

2128 in 2010

2127 in 2008

GAME

86 vs. Los Angeles, 20T, 5/29/08

85 vs. Minnesota, 8/22/10

85 at New York, 30T, 6/26/08 82 at Chicago, 20T, 8/7/07

FEWEST FG ATTEMPTED

SEASON

1798 in 2005

1817 in 2002 **GAME**

41 vs. Charlotte, 8/20/05

43, three times (last vs. San Antonio, 7/21/05)

HIGHEST FG PERCENTAGE

SEASON

.4492 (853-1899) in 2001

.4491 (839-1868) in 2000

GAME

.6316 vs. Minnesota (36-57), 6/7/09

.6153 at New York (32-52), 6/5/07 .6042 vs. Utah (29-48), 7/10/02

LOWEST FG PERCENTAGE

SEASON

.4019 (881-2192) in 2007

.4159 (885-2128) in 2010 .4189 (891-2127) in 2008

GAME

.207 at Minnesota (12-58), 6/6/10

.242 vs. San Antonio (16-66), 7/23/03

.262 at Connecticut (17-65), 5/27/08

MOST 3-POINT FG MADE

SEASON 181 in 2010

162 in 2002

158 in 2007

GAME

12 vs. New York, 8/3/10 12 at Connecticut, 20T, 6/26/03

10, seven times (last: at New York, ot, 7/18/10)

In just the eighth game in Fever history – June 18, 2000 – Detroit scored an opponent-record 111 points against Indiana.

OPPONENT TEAM RECORDS

FEWEST 3-POINT FG MADE

SEASON

109 in 2000 121 in 2004

MOST 3-POINT FG ATTEMPTED

SEASON

547 in 2010

483 in 2009 483 in 2007

GAME

28 at Connecticut, 6/11/10 27 at New York, ot, 7/18/10

27 vs. Connecticut, от, 7/30/09

27 at Connecticut, 2от, 6/26/03

26 vs. Detroit, 6/1/02

FEWEST 3-POINT FG ATTEMPTED

SEASON

352 in 2004 358 in 2000

GAME

2 at Detroit, 7/17/05

3 vs. San Antonio, 9/10/04

3 at Washington, 7/1/04

3 vs. Utah, 7/18/01

HIGHEST 3-POINT FG PERCENTAGE

SEASON

.373 (157-421) in 2003 .357 (131-367) in 2001

.344 (121-352) in 2004

GAME

.857 at Connecticut (6-7), 7/26/05

.833 at Washington (5-6), ot, 7/29/03

LOWEST 3-POINT FG PERCENTAGE

SEASON

.304 (109-358) in 2000

.309 (137-444) in 2006

MOST 3-POINT FG ATTEMPTS, NONE MADE

9 vs. Cleveland (0-9), 8/23/03

8 at Detroit (0-8), 5/21/08

7 vs. San Antonio (0-7), ot, 7/24/07

MOST FT MADE

SEASON

567 in 2010

540 in 2008

529 in 2009

GAME

40 at Detroit, 6/18/00

35 at Connecticut, 9/19/04

FEWEST FT MADE

SEASON

359 in 2002

412 in 2001

413 in 2006

GAME

2 vs. Connecticut, 8/15/07

2 vs. New York. 8/27/05

MOST FT ATTEMPTED

SEASON

716 in 2010

706 in 2008

695 in 2004

GAME

54 at Detroit. 6/18/00

43 at Connecticut, 9/19/04

FEWEST FT ATTEMPTED

SEASON

503 in 2002 559 in 2006

GAME

2 vs. Connecticut, 8/15/07

4 vs. New York, 8/27/05

HIGHEST FT PERCENTAGE

SEASON

.792 (567-716) in 2010

.768 (490-638) in 2003 .765 (540-706) in 2008

GAME

1.000 at San Antonio (13-13), 6/1/04 1.000 at New York (10-10), 8/17/10

1.000 vs. New York (6-6), 6/10/05

1.000 vs. Connecticut (2-2), 8/15/07

.957 at Chicago, ot. 5/22/10 .947 vs. New York (18-19), 6/7/03

LOWEST FT PERCENTAGE

SEASON

.707 (412-583) in 2001

.714 (359-503) in 2002

GAME

.357 vs. Tulsa (5-14), 7/8/10

.385 vs. Portland (5-13), 6/27/01

.400 vs. Minnesota (4-10), 7/26/02

MOST REBOUNDS

SEASON 1171 in 2008

1167 in 2009

1164 in 2007

GAME

50 at Atlanta, 20T, 6/6/09

48 at Chicago, 20T, 8/7/07

47 vs. Sacramento, 8/5/07

FEWEST REBOUNDS

SEASON 932 in 2002

954 in 2000

GAME

17 at San Antonio, 6/1/04

18 at Seattle, 6/21/02

MOST OFFENSIVE REBOUNDS

SEASON 369 in 2007

339 in 2010 338 in 2008

GAME

24 vs. Washington, 9/6/09

21 vs. Detroit, 5/31/08

20 vs. Chicago, 6/21/06

20 at Miami, 6/1/00

OPPONENT TEAM RECORDS

FEWEST OFFENSIVE REBOUNDS

SEASON

279 in 2005 281 in 2004

GAME

1 at New York, 6/5/07

1 vs. Los Angeles, 7/22/06 2 vs. Charlotte, 6/5/04

2 at Houston, 7/8/03

MOST DEFENSIVE REBOUNDS

SEASON

849 in 2009

833 in 2008

795 in 2007 **GAME**

38 at Atlanta, 20T, 6/6/09

37 vs. Los Angeles, 20T, 5/29/08

36 at Los Angeles, 6/22/08

FEWEST DEFENSIVE REBOUNDS **SEASON**

633 in 2000

644 in 2002

GAME

10 vs. Washington, 9/4/04 11 vs. New York, 7/19/02

MOST ASSISTS **SEASON**

585 in 2001

570 in 2002 **GAME**

29 at Connecticut, 9/13/09

29 at Los Angeles, 8/6/01

28 at Minnesota, 6/2/06

FEWEST ASSISTS

SEASON 435 in 2005

475 in 2007

477 in 2008

GAME

5 vs. Washington, 7/31/07

5 at New York, 8/8/06 5 at San Antonio, 8/11/05

5 at Charlotte, 6/26/04

7, seven times (last: vs. Washington, 5/15/10)

MOST STEALS

SEASON

294 in 2008 282 in 2010

280 in 2007

GAME

20 at Detroit, 6/18/00

17 vs. New York. 6/10/07

16 vs. New York, 7/19/02

16 at Washington, 7/20/00

16 vs. Sacramento, 6/21/00

FEWEST STEALS

SEASON

226 in 2002

227 in 2003 **GAME**

0 at Detroit, 8/11/07

1 at Detroit, 6/16/06

1 vs. Utah, 7/10/02

MOST BLOCKED SHOTS

SEASON

170 in 2003

162 in 2004

GAME

12 vs. Los Angeles, 20T, 5/29/08

11 vs. Seattle, 9/13/04

10. six times (last: at Atlanta, 5/16/10)

FEWEST BLOCKED SHOTS

SEASON

75 in 2000

105 in 2006

MOST PERSONAL FOULS

SEASON

700 in 2009

687 in 2010 685 in 2006

GAME

34 vs. Minnesota, ot, 8/22/10

34 vs. Washington, 6/3/07

34 vs. Detroit, 5/20/06

32 vs. Phoenix, ot, 7/1/01

FEWEST PERSONAL FOULS

SEASON

603 in 2004 612 in 2000

GAME

8 at New York, 9/8/09

10 at Chicago, 7/10/09 10 at Los Angeles, 8/4/01

10 at New York, 7/20/03

MOST DISQUALIFICATIONS

SEASON

9 in 2002 8 in 2009

8 in 2006

FEWEST DISQUALIFICATIONS

SEASON

1 in 2004

2 in 2008

2 in 2005

MOST TURNOVERS

SEASON

638 in 2009 617 in 2006

610 in 2007

GAME

28 at Seattle, 7/9/06

27 at Atlanta, 20T, 6/6/09

27 vs. San Antonio, 8/5/06

26, five times (last: vs. Washington, 5/15/10)

FEWEST TURNOVERS

SEASON

466 in 2004 466 in 2001

GAME

5 at Miami, 6/30/02

6 vs. Phoenix, 6/15/07

6 at Sacramento, 8/3/01

OPPONENT INDIVIDUAL RECORDS

MOST POINTS

- Cappie Pondexter, at New York, ot. 7/18/10
- Chamique Holdsclaw, at Washington, 7/24/03 3/
- Lindsey Harding, vs. Washington, 7/30/10 33
- Nykeska Sales, vs. Connecticut, 8/15/07
- Deanna Nolan, vs. Detroit, or, 6/15/05 32
- 31 Angel McCoughtry, vs. Atlanta, 8/6/10
- 31 Janel McCarville, at New York, 30T, 6/26/08
- 31 Seimone Augustus, at Minnesota, 6/2/06
- Sheryl Swoopes, at Houston, 20T, 5/29/05 31
- Tina Thompson, at Houston, 7/31/04 31
- Katie Douglas, vs. Connecticut, 6/22/07
- Chamigue Holdsclaw, at Washington, 7/20/00
- 30 Tari Phillips, at New York, 6/30/00

MOST FG MADE

- 14 Cappie Pondexter, at New York, ot, 7/18/10
- Janel McCarvile, at New York, 30T, 6/26/08) 13
- Nykesha Sales, vs. Connecticut, 8/15/07 13
- Chasity Melvin, at Chicago, 20T, 8/7/07 Seimone Augustus, at Minnesota, 6/2/06 13
- 13 Tari Phillips, at New York, 6/30/00

MOST FG ATTEMPTED

- Seimone Augustus, at Minnesota, 6/2/06
- 23 Tina Thompson, at Los Angeles, 8/10/10
- Seimone Augustus, vs. Minnesota, 7/24/08 23
- 23 Lisa Leslie, vs. Los Angeles, 20T, 5/29/08
- 23 Sheryl Swoopes, at Houston, 20T, 5/29/05

HIGHEST FG PERCENTAGE

MINIMUM 6 FGA

- 1.000 Michelle Snow (9-9), at Houston, 20T, 5/29/05
- LaToya Thomas (10-11), at Cleveland, 6/29/03 909
- .889 Deanna Nolan (8-9), at Detroit, 9/5/08
- 875 Plenette Pierson (7-8), vs. Phoenix, 5/24/05
- .875 Dawn Staley (7-8), at Charlotte, 8/20/03

MOST 3-POINT FG MADE

- 6 Nicole Powell, vs. New York, 8/3/10
- 6 Katie Douglas, at Connecticut, 20T, 6/26/03
- Crystal Robinson, at New York, 6/25/02
- 10 times (last by Leilani Mitchell and Cappie Pondexter, at

New York, ot, 7/18/10

MOST 3-POINT FG ATTEMPTED

- 10 Renee Montgomery, at Connecticut, 6/11/10 Diana Taurasi, at Phoenix, 7/27/08
- 10 Diana Taurasi, at Phoenix, 6/23/06
- Deanna Nolan, vs. Detroit, 6/1/02 10
- Katie Smith, vs. Minnesota, 6/16/01
- Shannon Johnson, vs. Orlando, 7/13/01

HIGHEST 3-POINT FG PERCENTAGE MINIMUM 4 FGA

- Lindsay Whalen (4-4), at Connecticut, 7/26/05 1.000
- 1.000 Tina Thompson (4-4), at Houston, 7/31/04
- Nicole Powell (6-7), vs. New York, 8/3/10
- .833 Leilani Mitchell (5-6), at New York, ot, 7/18/10
- .833 Shanna Crossley (5-6), vs. San Antonio, 8/27/09
- .833 Tina Thompson (5-6), vs. Houston, 6/7/08

MOST FT MADE

- 14 Angel McCoughtry, vs. Atlanta, 7/16/10
- Chamique Holdsclaw, at Washington, 7/24/03 13
- Angel McCoughtry, vs. Atlanta, 8/6/10
- 11 seven times (last by Betty Lennox, at Atlanta, 9/8/08)

MOST FT ATTEMPTED

- Angel McCoughtry, vs. Atlanta, 7/16/10
- Angel McCoughtry, vs. Atlanta, 8/6/10 Chamique Holdsclaw, at Washington, 7/1/04 16
- Tina Thompson, at Houston, 7/31/04
- 14 Lisa Leslie, vs. Los Angeles, 7/17/02
- HIGHEST FT PERCENTAGE

MINIMUM 10 FTA

- 1 000 Chamique Holdsclaw (13-13), at Washington, 7/24/03
- Lauren Jackson (11-11), at Seattle, 6/4/05 1 000
- 1.000 Angel McCoughtry (10-10), at Atlanta, 8/1/10
- 1.000 Sancho Lyttle (10-10), vs. Atlanta, 6/19/10
- 1.000 Katie Smith (10-10), vs. Detroit, 7/20/07

MOST REBOUNDS

- 20 Sancho Lyttle, vs. Atlanta, 6/19/10
- Candice Dupree, at Chicago, 20T, 8/7/07 20
- 18 Sylvia Fowles, at Chicago, 7/6/10
- 18 Cheryl Ford, at Detroit, 6/16/06
- Sylvia Fowles, at Chicago, 6/27/10 17 17 Erika DeSouza, at Atlanta, 20T, 6/6/09
- Nicky Anosike, at Minnesota, 8/13/09
- Candace Parker, vs. Los Angeles, 20T, 5/29/08 16
- Yolanda Griffith, vs. Sacramento, 6/21/00

MOST OFFENSIVE REBOUNDS

- 8 Tai McWilliams-Franklin, vs. Connecticut, 8/9/06
- Natalie Williams, at Utah, 7/29/00
- Erika DeSouza, vs. Atlanta, 7/17/09
- Yolanda Griffith, vs. Sacramento, 6/21/00

MOST DEFENSIVE REBOUNDS

- 16 Sancho Lyttle, vs. Atlanta, 6/19/10
- Sylvia Fowles, at Chicago, 7/6/10 14 Ann Wauters, vs. San Antonio, 8/27/09
- Candace Parker, vs. Los Angeles, 20T, 5/29/08
- 14 Candice Dupree, at Chicago, 20T, 8/7/07
- Sylvia Fowles, at Chicago, 6/27/10 13
- Nicky Anosike, at Minnesota, 8/13/09 13
- 16 times (last by Erika DeSouza, at Atlanta, 20T, 6/6/09) 12

MOST ASSISTS

- Ticha Penicheiro, at Sacramento, 7/30/02 13
- 12 Teresa Weatherspoon, at New York, 6/30/00

MOST STEALS

- 8 Chamique Holdsclaw, at Washington, 7/20/00
- Sancho Lyttle, at Houston, 6/28/08
- Lisa Leslie, vs. Los Angeles, 6/25/04 6
- Deanna Nolan, vs. Detroit, 6/9/04
- Stacey Thomas, vs. Portland, 7/3/00

MOST BLOCKED SHOTS

- Tina Charles, at Connecticut, 6/11/10 6
- Alison Bales, at Atlanta, 5/16/10 6
- 6 Candace Parker, vs. Los Angeles, 20T, 5/29/08
- Tammy Sutton-Brown, vs. Charlotte, 7/28/04
- 6 Lisa Leslie, at Los Angeles, 7/19/04
- Margo Dydek, at Utah, 7/29/00
- 5 11 times (last by Tangela Smith, at Phoenix, 8/8/09)

MOST TURNOVERS

- 9 Kelly Miller, vs. Phoenix, 7/18/06
- 8 five times

OPPONENT TOP SCORING & DOUBLE-DOUBLE PERFORMANCES

TOP SCORING PERFORMANCES

FG-A	FT-A	TP
14-21	7-8	40
10-16	13-13	34
11-18	9-9	33
13-22	2-2	32
11-21	9-9	32
9-17	12-16	31
13-22	5-6	31
13-24	4-5	31
11-23	8-12	31
8-17	11-14	31
10-18	6-7	30
12-18	6-8	30
13-19	3-4	30
	14-21 10-16 11-18 13-22 11-21 9-17 13-22 13-24 11-23 8-17 10-18 12-18	14-21 7-8 10-16 13-13 11-18 9-9 13-22 2-2 11-21 9-9 9-17 12-16 13-22 5-6 13-24 4-5 11-23 8-12 8-17 11-14 10-18 6-7 12-18 6-8

DOUBLE-DOUBLE PERFORMANCES

2010

Erika DeSouza, at Atlanta, 5/16/10 (14 points, 11 rebounds) Sylvia Fowles, at Chicago, 5/22/10 (22 points, 12 rebounds) Rebekkah Brunson, at Minnesota, 6/6/10 (10 points, 12 rebounds) Tina Charles, at Connecticut, 6/11/10 (12 points, 12 rebounds) Sancho Lyttle, vs. Atlanta, 6/19/10 (20 points, 20 rebounds) Sylvia Fowles, at Chicago, 6/27/10 (11 points, 17 rebounds) Crystal Langhorne, at Washington, 6/29/10 (14 points, 10 rebounds) Sylvia Fowles, at Chicago (26 points, 18 rebounds) Crystal Langhorne, at Washington, 7/24/10 (15 points, 13 rebounds) Janel McCarville, vs. New York, 8/3/10 (11 points, 10 rebounds) Tina Thompson, at Los Angeles, 8/10/10 (21 points, 13 rebounds) Tina Charles, at Connecticut, 8/15/10 (18 points, 13 rebounds) Taj McWilliams-Franklin, at New York, 8/17/10 (14 points, 10 rebounds)

Nicole Powell, vs. Sacramento, 8/29/09 (19 points, 11 rebounds) Ann Wauters, vs. San Antonio, 8/27/09 (18 points, 14 rebounds) Rebekkah Brunson, at Sacramento, 8/20/09 (16 points, 10 rebounds) Nicole Powell, at Sacramento, 8/20/09 (14 points, 10 rebounds) Nicky Anosike, at Minnesota, 8/13/09 (14 points, 16 rebounds) Lisa Leslie, at Los Angeles, 8/10/09 (21 points, 11 rebounds) Candice Dupree, vs. Chicago, 8/5/09 (19 points, 13 rebounds) Sandrine Gruda, vs. Connecticut, 7/30/09 (19 points, 10 rebounds) Erika DeSouza, vs. Atlanta, 7/17/09 (23 points, 14 rebounds) Candice Dupree, vs. Chicago, 7/15/09 (17 points, 10 rebounds) Lisa Leslie, vs. Los Angeles, 6/12/09 (21 points, 13 rebounds) Erika DeSouza, at Atlanta, 6/6/09 (16 points, 17 rebounds)

Rebekkah Brunson, at Sacramento, 7/26/08 (15 points, 10 rebounds) Nicky Anosike, vs. Minnesota, 7/24/08 (11 points, 10 rebounds) Jia Perkins, at Chicago, 7/22/08 (13 points, 10 rebounds) Candice Dupree, vs. Chciago, 7/2/08 (20 points, 13 rebounds) Sancho Lyttle, at Houston, 6/28/08 (15 points, 10 rebounds) Candace Parker, at Los Angeles, 6/22/08 (10 points, 10 rebounds) Ann Wauters, vs. San Antonio, 6/15/08 (19 points, 10 rebounds) Candace Parker, vs. Los Angeles, 5/29/08 (16 points, 16 rebounds) Nakia Sanford, vs. Washington, 5/17/08 (14 points, 11 rebounds)

Deanna Nolan, at Detroit, 8/11/07 (26 points, 10 rebounds) Chasity Melvin, at Chicago, 8/7/07 (26 points, 10 rebounds) Tangela Smith, at Phoenix, 7/29707 (18 points, 12 rebounds) Lauren Jackson, at Seattle, 7/27/07 (27 points, 10 rebounds) Nakia Sanford, at Washington, 7/1/07 (15 points, 10 rebounds) DeLisha Milton-Jones, at Washington, 7/1/07 (10 points, 14 rebounds) Margo Dydek, vs. Connecticut, 6/22/07 (10 points, 10 rebounds) Katie Feenstra, at Detroit, 6/16/07 (14 points, 11 rebounds)

Taj McWilliams-Fran, vs. Connecticut, 8/9/06 (14 points, 14 rebounds) Mistie Wiliams, vs. Houston, 7/16/06 (11 points, 12 rebounds) Lisa Leslie, at Los Angleles, 7/7/06 (22 points, 15 rebounds) Lindsay Whalen, vs. Connecticut, 7/1/06 (10 points, 10 rebounds) Alana Beard, at Washington, 6/27/06 (24 points, 10 rebounds) Cheryl Ford, at Detroit, 6/16/06 (15 points, 18 rebounds) Tangela Smith, at Charlotte, 6/9/06 (16 points, 11 rebounds) Nicole Ohlde, at Minnesota, 6/2/06 (13 points, 14 rebounds) Sophia Young, at San Antonio, 5/23/06 (12 points, 10 rebounds)

Cheryl Ford, at Detroit, 8/25/05 (14 points, 10 rebounds) Chasity Melvin, vs. Washington, 8/18/05 (20 points, 10 rebounds) Lisa Leslie, at Los Angeles, 8/13/05, (15 points, 11 rebounds) Taj McWilliams-Fran, vs. Connecticut, 8/6/05 (14 points, 12 rebounds) Lauren Jackson, at Seattle, 6/4/05 (24 points, 15 rebounds) Janell Burse, at Seattle, 6/4/05 (15 points, 10 rebounds)

Tina Thompson, at Houston, 7/31/04 (31 points, 10 rebounds) Lisa Leslie, at Los Angeles, 7/19/04 (23 points, 10 rebounds) Lindsay Whalen, at Connecticut, 7/6/04 (16 points, 10 assists) Taj McWilliams-Franklin, vs. Connecticut, 6/22/04 (18 points, 14 rehounds)

Yolanda Griffity, vs. Sacramento, 6/16/04 (17 points, 13 rebounds) Chamique Holdsclaw, vs. Washington, 5/23/04 (17 points, 10 rebounds) Elena Baranova, vs. New York, 5/21/04 (10 points, 11 rebounds)

2003

Chamigue Holdsclaw, at Washington, 7/29/03 (28 points, 15 rebounds) Elena Baranova, vs. New York, 7/10/03 (12 points, 12 rebounds) Cheryl Ford, vs. Detroit, 7/6/03 (10 points, 10 rebounds) Simone Edwards, vs. Seattle, 6/28/03 (14 points, 11 rebounds)

- Sue Bird, vs. Seattle, 6/28/03 (11 points, 11 assists)
- Shannon Johnson, vs. Connecticut, 6/20/03 (16 points, 10 assists) * Ticha Penicheiro, at Sacramento, 6/14/03 (16 points, 10 assists) Lisa Leslie, at Los Angeles, 6/12/03 (21 points, 13 rebounds) Chamique Holdsclaw, vs. Washington, 5/31/03 (17 points, 12 rebounds)

2002

Penny Taylor, at Cleveland, 8/13/02 (22 points, 10 rebounds) Katie Douglas, vs. Orlando, 8/7/02 (15 points, 12 rebounds) Svetlana Abrosimova, vs. Minnesota, 7/26/02 (11 points, 11 rebounds) Lisa Leslie, vs. Los Angeles, 7/17/02 (14 points, 14 rebounds) Mwadi Mabika, vs. Los Angeles, 7/17/02 (27 points, 10 rebounds) Sheri Sam, vs. Miami, 7/12/02 (15 points, 10 rebounds) Margo Dydek, vs. Utah, 7/10/02 (16 points, 11 rebounds) Margo Dydek, at Utah, 6/18/02 (12 points, 12 rebounds)

Lisa Leslie, at Los Angeles, 8/6/01 (23 points, 13 rebounds) Natalie Williams, at Utah, 8/4/01 (10 points, 10 rebounds) Tari Phillips, at New York, 7/9/01 (20 points, 14 rebounds) Tari Phillips, vs. New York, 7/8/01 (24 points, 13 rebounds) Dawn Staley, vs. Charlotte, 6/29/01 (10 points, 10 assists) Tammy Sutton-Brown, vs. Charlotte, 6/29/01 (20 points, 10 rebounds) Tari Phillips, at New York, 6/2/01 (21 points, 12 rebounds)


2000

Chamique Holdsclaw, vs. Washington, 8/3/00 (22 points, 11 rebounds) Natalie Williams, at Utah, 7/29/00 (22 points, 15 rebounds) Tari Phillips, at New York, 6/30/00 (30 points, 12 rebounds) Lisa Leslie, vs. Los Angeles, 6/28/00 (13 points, 13 rebounds) Yolanda Griffith, vs. Sacramento, 6/21/00 (16 points, 16 rebounds) Shannon Johnson, vs. Orlando, 6/3/00 (16 points, 10 assists) Marlies Askamp, at Miami, 6/1/00 (13 points, 10 rebounds)

Sancho Lyttle's 20-point, 20-rebound double-double on June 19, 2010 was the first 20-20 effort ever recorded against the Fever.

^{*} indicates double-double in points and assists

PLAYOFF HISTORY & RECORDS



Community



2011 INDIANA FEVER MEDIA GUIDE

PLAYOFF HISTORY AND RECORDS

ALL-TIME PLAYOFF SHMMARY

All-Time Record:	.14-17
Home Record:	.10-4
Road Record:	.4-13
Most Playoff Wins, One Year:	.6 (2009), 3 (2007)
Most Playoff Losses, One Year:	.4 (2009), 3 (2007)
Most Consecutive Series Won:	.2 (2009)
Most Consecutive Games Won, Overall:	.3 (8/25/07 to 8/31/07)
Most Consecutive Games Won, One Series:	.2 (2005 ESF, 2007 ESF, 2009 ESF, 2009 EF, 2009 Finals)
Most Consecutive Series Lost:	.2 (2005-06, 2007-08)
Most Consecutive Games Lost, Overall:	.4 (9/8/05 to 8/23/07)
Most Consecutive Games Lost, One Series:	.2 (2002 ESF, 2005 EF, 2006 ESF, 2007 EF, 2009 Finals)

COACHING RECORDS

HEAD COACH	YEARS	APPEARANCES	GMS	W-L	PCT.
Nell Fortner	2001-03	1	3	1-2	.333
Brian Winters	2004-07	3	12	5-7	.417
Lin Dunn	2008 to present	3	16	8-8	.500
TOTALS		7	31	14-17	.452

ATTENDANCE RECORDS

LARGEST	SEASON	TOTAL

132,594 in 2009 (10 games) 50,213 in 2007 (6 games) 38,841 in 2010 (3 games) 33,657 in 2002 (3 games) LARGEST SEASON AVERAGE

13,259 in 2009 (10 games) 12,947 in 2010 (3 games) 11,219 in 2002 (3 games) 8,369 in 2007 (6 games) 8,045 in 2006 (2 games) 8,042 in 2008 (3 games)

LARGEST HOME ATTENDANCE

18,165 vs. Phoenix, 10/7/09 18,165 vs. Phoenix, 10/4/09 18.165 vs. Detroit. 9/26/09 10,198 vs. New York, 8/16/02 9,655 vs. Washington, 9/19/09 9.623 vs. Detroit. 8/31/07 9,210 vs. Detroit, 9/25/09 8,777 vs. Connecticut, 9/10/05 7,613 vs. Detroit, 9/19/08 7535 vs. New York, 8/29/10 7,298 vs. Connecticut, 8/25/07 7,261 vs. Detroit, 8/17/06 6,012 vs. Connecticut, 8/27/07

LARGEST AWAY ATTENDANCE

17,313 at Phoenix, 10/9/09 16,758 at Phoenix, 10/1/09 16,682 at New York, 9/1/10 14,624 at New York, 8/26/10 12,471 at New York, 8/20/02 11,617 at Phoenix, 9/29/09 10,988 at New York, 8/18/02 10,153 at Detroit, 9/2/03 9,856 at Detroit, 8/3/03 8,830 at Detroit, 8/19/06 8,296 at Detroit, 9/23/08 8,219 at Detroit, 9/21/08 7,729 at New York, 8/30/05

GAME-BY-GAME RESULTS

200)2 WNRA	FASTFI	RN CONFERE	NCE SEM	IFINALS vs. NEW YORK	LIBERTY			
	Date	Site	Result	Series	IND Points	IND Rebounds	IND Assists	OPP Points	Attend.
1	8/16/02		W, 73-55	1-0	Catchings 29	Richardson 14	McCray 5	Whitmore 18	10.198
2	8/18/02		L, 65-84	1-1	Catchings 20	Catchings 14	Washington 5	Whitmore 24	10,988
3	8/20/02		L, 60-75	1-2	McCray 14	Richardson 9	Washington 7	Johnson 19	12,471
			_,						,
200)5 wnba	EASTE	RN CONFERE	NCE SEM	IFINALS vs. NEW YORK	LIBERTY			
	Date	Site	Result	Series	IND Points	IND Rebounds	IND Assists	OPP Points	Attend.
1	8/30/05	at NY	W, 63-51	1-0	Catchings 19	Catchings 12	Miller 3	Johnson 17	7,729
2	9/1/05	at IND	W, 58-50	2-0	Catchings 19	Catchings 12	Streimikyte 4	Hammon 14	5,085
200)5 wnba	EASTE	RN CONFERE	NCE FINA	LS vs. CONNECTICUT	SUN			
Gm	Date	Site	Result	Series	IND Points	IND Rebounds	IND Assists	OPP Points	Attend.
1	9/8/05	at IND	L, 68-73	0-1	Miller 14	Catchings 8	Bevilaqua 4	McW-Franklin 24	8,777
2	9/10/05	at CON	L, 67-77 (ot)	0-2	Catchings 21	Williams 11	Catchings 5	McW-Franklin 15	7,588
	. ,								
					IFINALS vs. DETROIT S			0000	
	Date	Site	Result	Series	IND Points	IND Rebounds	IND Assists	OPP Points	Attend.
1	8/17/06		L, 56-68	0-1	Catchings 17	Atkinson 11	Catchings 5	Nolan 18	7,261
2	8/19/06	at DE I	L, 83-98	0-2	Whitmore 41	Whitmore 10	DeForge 3	Ford 23	8,830
200	1 7 WNDA	EACTE	ON CONEEDE	NICE SEMI	IFINALS vs. CONNECTI	CLIT CLIN			
	Date	Site	Result	Series	IND Points	IND Rebounds	IND Assists	OPP Points	Attend.
1	8/23/07		L, 88-93 (3ot)		DeForge 31	Catchings 20	Catchings 7	Sales 25	7,271
2	8/25/07		W, 78-59	1-1	DeForge 26	Catchings 13	White/Whitmore 4	Douglas 11	7,271
3	8/27/07		W, 93-88 (ot)		Catchings 30	Catchings 13	Catchings 6	Douglas 27	6,012
					LS vs. DETROIT SHOC		Odtermigs 0	Douglas 27	0,012
	Date	Site	Result	Series	IND Points	IND Rebounds	IND Assists	OPP Points	Attend.
1	8/31/07		W, 75-65	1-0	Catchings 22	Catchings 11	Bevilagua 4	Pierson 19	9,623
2	9/2/07	at DET	L, 63-77	1-1	DeForge 13	three with 4	Whitmore 4	Nolan 24	10,153
3	9/3/07	at DE L	I 65-81	1-2	Suffon-Brown 17	Sam/Suffon-Brown 10	Sam Whitmore 4	IVOIAN 3U	9 856
3	9/3/07	at DE1	L, 65-81	1-2	Sutton-Brown 17	Sam/Sutton-Brown 10	Sam, Whitmore 4	Nolan 30	9,856
							Sam, Whitmore 4	NOIAN 30	9,856
200					IFINALS vs. DETROIT S IND Points		IND Assists	OPP Points	9,856 Attend.
200)8 wnba	EASTEI	RN CONFERE	NCE SEMI	IFINALS vs. DETROIT S	HOCK			
200 Gm)8 WNBA Date	EASTEI	RN CONFERE Result	NCE SEMI Series 0-1	IFINALS vs. DETROIT S IND Points	HOCK IND Rebounds	IND Assists	OPP Points	Attend.
200 Gm	08 WNBA Date 9/17/09	EASTER Site at WAS at DET	RN CONFERE Result L, 72-81	NCE SEMI Series 0-1	IFINALS vs. DETROIT S IND Points Catchings/Hoffman 19	HOCK IND Rebounds Sutton-Brown 6	IND Assists Catchings 7	OPP Points Nolan 22	Attend. 7,613
200 Gm 1 2 3	Date 9/17/09 9/23/08	Site Site at WAS at DET at DET	RN CONFERE Result L, 72-81 W, 89-82 (ot) L, 61-80	NCE SEMI Series 0-1 1-1 1-2	IFINALS vs. DETROIT S IND Points Catchings/Hoffman 19 Catchings 27 Sutton-Brown 20	HOCK IND Rebounds Sutton-Brown 6 Hoffman 12 Hoffman 10	IND Assists Catchings 7 Bevilaqua 5	OPP Points Nolan 22 Nolan/Pierson 16	Attend. 7,613 8,219
200 Gm 1 2 3	08 WNBA Date 9/17/09 9/21/08 9/23/08	Site at WAS at DET at DET	RN CONFERE Result L, 72-81 W, 89-82 (ot) L, 61-80	NCE SEMI Series 0-1 1-1 1-2 NCE SEMI	IFINALS vs. DETROIT S IND Points Catchings/Hoffman 19 Catchings 27 Sutton-Brown 20 IFINALS vs. WASHING1	HOCK IND Rebounds Sutton-Brown 6 Hoffman 12 Hoffman 10	IND Assists Catchings 7 Bevilaqua 5 Catchings 8	OPP Points Nolan 22 Nolan/Pierson 16 Nolan 21	Attend. 7,613 8,219 8,296
200 Gm 1 2 3 200 Gm	08 WNBA Date 9/17/09 9/21/08 9/23/08 09 WNBA Date	Site at WAS at DET at DET	RN CONFERE Result L, 72-81 W, 89-82 (ot) L, 61-80 RN CONFERE Result	NCE SEMI Series 0-1 1-1 1-2 NCE SEMI Series	IFINALS vs. DETROIT S IND Points Catchings/Hoffman 19 Catchings 27 Sutton-Brown 20 IFINALS vs. WASHINGT IND Points	HOCK IND Rebounds Sutton-Brown 6 Hoffman 12 Hoffman 10 ON MYSTICS IND Rebounds	IND Assists Catchings 7 Bevilaqua 5 Catchings 8	OPP Points Nolan 22 Nolan/Pierson 16 Nolan 21 OPP Points	Attend. 7,613 8,219 8,296 Attend.
200 Gm 1 2 3 200 Gm 1	08 WNBA Date 9/17/09 9/21/08 9/23/08 09 WNBA Date 9/17/09	Site at WAS at DET at DET EASTER Site +at WAS	RN CONFERE Result L, 72-81 W, 89-82 (ot) L, 61-80 RN CONFERE Result G W, 88-79	NCE SEMI Series 0-1 1-1 1-2 NCE SEMI Series 1-0	IFINALS vs. DETROIT S IND Points Catchings/Hoffman 19 Catchings 27 Sutton-Brown 20 IFINALS vs. WASHINGT IND Points Catchings 26	HOCK IND Rebounds Sutton-Brown 6 Hoffman 12 Hoffman 10 TON MYSTICS IND Rebounds Catchings 12	IND Assists Catchings 7 Bevilaqua 5 Catchings 8 IND Assists three with 3	OPP Points Nolan 22 Nolan/Pierson 16 Nolan 21 OPP Points Langhorne 18	Attend. 7,613 8,219 8,296 Attend. 6,332
200 Gm 1 2 3 200 Gm 1 2	Date 9/17/09 9/23/08 9/23/08 9/9 WNBA Date 9/17/09 9/19/09	A EASTER Site at WAS at DET at DET A EASTER Site +at WAS at IND	RN CONFERE Result L, 72-81 W, 89-82 (ot) L, 61-80 RN CONFERE Result 5 W, 88-79 W, 81-74 (ot)	NCE SEMI Series 0-1 1-1 1-2 NCE SEMI Series 1-0 2-0	IFINALS vs. DETROIT S IND Points Catchings/Hoffman 19 Catchings 27 Sutton-Brown 20 IFINALS vs. WASHING1 IND Points Catchings 26 Catchings 24	HOCK IND Rebounds Sutton-Brown 6 Hoffman 12 Hoffman 10 ON MYSTICS IND Rebounds Catchings 12 Catchings 16	IND Assists Catchings 7 Bevilaqua 5 Catchings 8	OPP Points Nolan 22 Nolan/Pierson 16 Nolan 21 OPP Points	Attend. 7,613 8,219 8,296 Attend.
200 Gm 1 2 3 200 Gm 1 2 2 200	08 WNBA Date 9/17/09 9/23/08 9/23/08 09 WNBA Date 9/17/09 9/19/09 09 WNBA	EASTEI Site at WAS at DET at DET EASTEI Site +at WAS at IND	RN CONFERE Result L, 72-81 W, 89-82 (ot) L, 61-80 RN CONFERE Result 5 W, 88-79 W, 81-74 (ot)	NCE SEMI Series 0-1 1-1 1-2 NCE SEMI Series 1-0 2-0 NCE FINA	IFINALS vs. DETROIT S IND Points Catchings/Hoffman 19 Catchings 27 Sutton-Brown 20 IFINALS vs. WASHING1 IND Points Catchings 26 Catchings 24 LS vs. DETROIT SHOC	HOCK IND Rebounds Sutton-Brown 6 Hoffman 12 Hoffman 10 ON MYSTICS IND Rebounds Catchings 12 Catchings 16	IND Assists Catchings 7 Bevilaqua 5 Catchings 8 IND Assists three with 3	OPP Points Nolan 22 Nolan/Pierson 16 Nolan 21 OPP Points Langhorne 18 Langhorne 15	Attend. 7,613 8,219 8,296 Attend. 6,332
200 Gm 1 2 3 200 Gm 1 2 200 Gm	D8 WNBA Date 9/17/09 9/21/08 9/23/08 09 WNBA Date 9/17/09 9/19/09 09 WNBA Date	EASTEI Site at WAS at DET at DET EASTEI Site +at WAS at IND EASTEI Site	RN CONFERE Result L, 72-81 W, 89-82 (ot) L, 61-80 RN CONFERE Result G W, 88-79 W, 81-74 (ot) RN CONFERE Result	NCE SEMI Series 0-1 1-1 1-2 NCE SEMI Series 1-0 2-0 NCE FINA Series	IFINALS vs. DETROIT S IND Points Catchings/Hoffman 19 Catchings 27 Sutton-Brown 20 IFINALS vs. WASHINGT IND Points Catchings 26 Catchings 24 LS vs. DETROIT SHOC IND Points	HOCK IND Rebounds Sutton-Brown 6 Hoffman 12 Hoffman 10 ON MYSTICS IND Rebounds Catchings 12 Catchings 16 K IND Rebounds	IND Assists Catchings 7 Bevilaqua 5 Catchings 8 IND Assists three with 3 Catchings/Douglas 5 IND Assists	OPP Points Nolan 22 Nolan/Pierson 16 Nolan 21 OPP Points Langhorne 18 Langhorne 15 OPP Points	Attend. 7,613 8,219 8,296 Attend. 6,332 9,655 Attend.
200 Gm 1 2 3 200 Gm 1 2 200 Gm 1	08 WNBA Date 9/17/09 9/21/08 9/23/08 09 WNBA Date 9/17/09 9/19/09 09 WNBA Date 9/23/09	A EASTEI Site at WAS at DET at DET A EASTEI Site +at WAS at IND A EASTEI Site at DET	RN CONFERE Result L, 72-81 W, 89-82 (ot) L, 61-80 RN CONFERE Result 6 W, 88-79 W, 81-74 (ot) RN CONFERE Result L, 56-72	NCE SEMI Series 0-1 1-1 1-2 NCE SEMI Series 1-0 2-0 NCE FINA Series 0-1	IFINALS vs. DETROIT S IND Points Catchings/Hoffman 19 Catchings 27 Sutton-Brown 20 IFINALS vs. WASHING1 IND Points Catchings 26 Catchings 24 LS vs. DETROIT SHOC IND Points Douglas 16	HOCK IND Rebounds Sutton-Brown 6 Hoffman 12 Hoffman 10 FON MYSTICS IND Rebounds Catchings 12 Catchings 16 K IND Rebounds Catchings 16 K IND Rebounds Catchings 11	IND Assists Catchings 7 Bevilaqua 5 Catchings 8 IND Assists three with 3 Catchings/Douglas 5 IND Assists Bevilaqua/Douglas 5	OPP Points Nolan 22 Nolan/Pierson 16 Nolan 21 OPP Points Langhorne 18 Langhorne 15 OPP Points Zellous 23	Attend. 7,613 8,219 8,296 Attend. 6,332 9,655 Attend. 7,214
200 Gm 1 2 3 200 Gm 1 2 200 Gm 1 2	08 WNBA Date 9/17/09 9/21/08 9/23/08 09 WNBA Date 9/17/09 9/19/09 09 WNBA Date 9/23/09 9/25/09	A EASTER Site at WAS at DET at DET A EASTER Site +at WAS at IND A EASTER Site at DET at DET at DET	RN CONFERE Result L, 72-81 W, 89-82 (ot) L, 61-80 RN CONFERE Result 5 W, 88-79 W, 81-74 (ot) RN CONFERE Result L, 56-72 W, 79-75	NCE SEMI Series 0-1 1-1 1-2 NCE SEMI Series 1-0 2-0 NCE FINA Series 0-1 1-1	IFINALS vs. DETROIT S IND Points Catchings/Hoffman 19 Catchings 27 Sutton-Brown 20 IFINALS vs. WASHINGT IND Points Catchings 26 Catchings 24 LS vs. DETROIT SHOC IND Points Douglas 16 Catchings 22	HOCK IND Rebounds Sutton-Brown 6 Hoffman 12 Hoffman 10 FON MYSTICS IND Rebounds Catchings 12 Catchings 16 K IND Rebounds Catchings 11 Catchings 11 Catchings 9	IND Assists Catchings 7 Bevilaqua 5 Catchings 8 IND Assists three with 3 Catchings/Douglas 5 IND Assists Bevilaqua/Douglas 5 Catchings 5	OPP Points Nolan 22 Nolan/Pierson 16 Nolan 21 OPP Points Langhorne 18 Langhorne 15 OPP Points Zellous 23 Nolan 23	Attend. 7,613 8,219 8,296 Attend. 6,332 9,655 Attend. 7,214 9,210
200 Gm 1 2 3 200 Gm 1 2 200 Gm 1 2 3	08 WNBA Date 9/17/09 9/21/08 9/23/08 09 WNBA Date 9/17/09 9/19/09 09 WNBA Date 9/23/09 9/25/09 9/26/09	EASTER Site at WAS at DET at DET LEASTER Site +at WAS at IND EASTER Site at DET at IND at IND	RN CONFERE Result L, 72-81 W, 89-82 (ot) L, 61-80 RN CONFERE Result 5 W, 88-79 W, 81-74 (ot) RN CONFERE Result L, 56-72 W, 79-75 W, 72-67	NCE SEMI Series 0-1 11 12 NCE SEMI Series 1-0 2-0 NCE FINA Series 0-1 1-1 2-1	IFINALS vs. DETROIT S IND Points Catchings/Hoffman 19 Catchings 27 Sutton-Brown 20 IFINALS vs. WASHING1 IND Points Catchings 26 Catchings 24 LS vs. DETROIT SHOC IND Points Douglas 16 Catchings 22 Sutton-Brown 17	HOCK IND Rebounds Sutton-Brown 6 Hoffman 12 Hoffman 10 FON MYSTICS IND Rebounds Catchings 12 Catchings 16 K IND Rebounds Catchings 16 K IND Rebounds Catchings 11	IND Assists Catchings 7 Bevilaqua 5 Catchings 8 IND Assists three with 3 Catchings/Douglas 5 IND Assists Bevilaqua/Douglas 5	OPP Points Nolan 22 Nolan/Pierson 16 Nolan 21 OPP Points Langhorne 18 Langhorne 15 OPP Points Zellous 23	Attend. 7,613 8,219 8,296 Attend. 6,332 9,655 Attend. 7,214
200 Gm 1 2 3 200 Gm 1 2 200 Gm 1 2 3	08 WNBA Date 9/17/09 9/21/08 9/23/08 09 WNBA Date 9/17/09 9/19/09 09 WNBA Date 9/12/09 9/23/09 9/25/09 9/26/09 09 WNBA	EASTER Site at WAS at DET at DET LEASTER Site at IND LEASTER Site at DET at IND at IND at IND	RN CONFERE Result L, 72-81 W, 89-82 (ot) L, 61-80 RN CONFERE Result 5 W, 88-79 W, 81-74 (ot) RN CONFERE Result L, 56-72 W, 79-75	NCE SEMI Series 0-1 11 12 NCE SEMI Series 1-0 2-0 NCE FINA Series 0-1 1-1 2-1	IFINALS vs. DETROIT S IND Points Catchings/Hoffman 19 Catchings 27 Sutton-Brown 20 IFINALS vs. WASHING1 IND Points Catchings 26 Catchings 24 LS vs. DETROIT SHOC IND Points Douglas 16 Catchings 22 Sutton-Brown 17 IV	HOCK IND Rebounds Sutton-Brown 6 Hoffman 12 Hoffman 10 FON MYSTICS IND Rebounds Catchings 12 Catchings 16 K IND Rebounds Catchings 17 Catchings 9 Catchings 8	IND Assists Catchings 7 Bevilaqua 5 Catchings 8 IND Assists three with 3 Catchings/Douglas 5 IND Assists Bevilaqua/Douglas 5 Catchings 5	OPP Points Nolan 22 Nolan/Pierson 16 Nolan 21 OPP Points Langhorne 18 Langhorne 15 OPP Points Zellous 23 Nolan 23 Nolan 16	Attend. 7,613 8,219 8,296 Attend. 6,332 9,655 Attend. 7,214 9,210 18,165
200 Gm 1 2 3 200 Gm 1 2 200 Gm 1 2 3 200 Gm	08 WNBA Date 9/17/09 9/21/08 9/23/08 09 WNBA Date 9/17/09 9/19/09 09 WNBA Date 9/23/09 9/25/09 9/26/09 09 WNBA Date	EASTER Site at WAS at DET at DET Site +at WAS at IND A EASTER Site at DET at IND at IND at IND at IND Site	RN CONFERE Result L, 72-81 W, 89-82 (ot) L, 61-80 RN CONFERE Result 6 W, 88-79 W, 81-74 (ot) RN CONFERE Result L, 56-72 W, 79-75 W, 72-67 vx. PHOENIX Result	NCE SEMI Series 0-1 1-1 1-2 NCE SEMI Series 1-0 2-0 NCE FINA Series 0-1 1-1 2-1 MERCUR Series	IFINALS vs. DETROIT S IND Points Catchings/Hoffman 19 Catchings 27 Sutton-Brown 20 IFINALS vs. WASHING1 IND Points Catchings 26 Catchings 24 LS vs. DETROIT SHOC IND Points Douglas 16 Catchings 22 Sutton-Brown 17 IV IND Points	HOCK IND Rebounds Sutton-Brown 6 Hoffman 12 Hoffman 10 ON MYSTICS IND Rebounds Catchings 12 Catchings 16 K IND Rebounds Catchings 11 Catchings 9 Catchings 8 IND Rebounds	IND Assists Catchings 7 Bevilaqua 5 Catchings 8 IND Assists three with 3 Catchings/Douglas 5 IND Assists Bevilaqua/Douglas 5 Catchings 5 Catchings 5 IND Assists	OPP Points Nolan 22 Nolan/Pierson 16 Nolan 21 OPP Points Langhorne 18 Langhorne 15 OPP Points Zellous 23 Nolan 23 Nolan 16 OPP Points	Attend. 7,613 8,219 8,296 Attend. 6,332 9,655 Attend. 7,214 9,210 18,165 Attend.
200 Gm 1 2 3 200 Gm 1 2 200 Gm 1 2 3 200 Gm	08 WNBA Date 9/17/09 9/23/08 09 WNBA Date 9/17/09 9/19/09 09 WNBA Date 9/23/09 9/25/09 9/26/09 09 WNBA Date	EASTER Site at WAS at DET at DET at DET EASTER Site at IND	RN CONFERE Result L, 72-81 W, 89-82 (ot) L, 61-80 RN CONFERE Result 6 W, 88-79 W, 81-74 (ot) RN CONFERE Result L, 56-72 W, 79-75 W, 72-67 vs. PHOENIX Result L, 116-120 (o	NCE SEMI Series 0-1 1-1 1-2 NCE SEMI Series 1-0 2-0 NCE FINA Series 0-1 1-1 2-1 MERCUR Series t) 0-1	IFINALS vs. DETROIT S IND Points Catchings/Hoffman 19 Catchings 27 Sutton-Brown 20 IFINALS vs. WASHINGT IND Points Catchings 26 Catchings 26 Catchings 24 LS vs. DETROIT SHOC IND Points Douglas 16 Catchings 22 Sutton-Brown 17 VY IND Points Douglas 30	HOCK IND Rebounds Sutton-Brown 6 Hoffman 12 Hoffman 10 FON MYSTICS IND Rebounds Catchings 12 Catchings 16 K IND Rebounds Catchings 11 Catchings 9 Catchings 8 IND Rebounds Hoffman 8	IND Assists Catchings 7 Bevilaqua 5 Catchings 8 IND Assists three with 3 Catchings/Douglas 5 IND Assists Bevilaqua/Douglas 5 Catchings 5 Catchings 5 Catchings 5 IND Assists January 7	OPP Points Nolan 22 Nolan/Pierson 16 Nolan 21 OPP Points Langhorne 18 Langhorne 15 OPP Points Zellous 23 Nolan 23 Nolan 16 OPP Points Pondexter/Taylor 23	Attend. 7,613 8,219 8,296 Attend. 6,332 9,655 Attend. 7,214 9,210 18,165 Attend. 11,617
200 Gm 1 2 3 200 Gm 1 2 200 Gm 1 2 3 200 Gm 1 2 2 00 Gm 1 2 3 200 Gm 1 2 3 200 Gm 1 2 3 200 Gm 1 2 3	08 WNBA Date 9/17/09 9/23/08 9/23/08 09 WNBA Date 9/17/09 9/19/09 09 WNBA Date 9/23/09 9/25/09 9/26/09 09 WNBA Date 9/29/09 10/1/09	EASTER Site at WAS at DET at DET EASTER Site +at WAS at IND EASTER Site at DET at IND at IND at IND at IND at IND at IND at IND at IND at IND at DET	RN CONFERE Result L, 72-81 W, 89-82 (ot) L, 61-80 RN CONFERE Result 5 W, 88-79 W, 81-74 (ot) RN CONFERE Result L, 56-72 W, 79-75 W, 72-67 vs. PHOENIX Result L, 116-120 (o W, 93-84	NCE SEMI Series 0-1 1-1 1-2 NCE SEMI Series 1-0 2-0 NCE FINA Series 0-1 1-1 2-1 MERCUR Series t) 0-1 1-1 1-2-1 1-2-1 1-1-2-1 1-1-2-1 1-1-1-1-	IFINALS vs. DETROIT S IND Points Catchings 27 Sutton-Brown 20 IFINALS vs. WASHINGT IND Points Catchings 26 Catchings 26 Catchings 24 LS vs. DETROIT SHOC IND Points Douglas 16 Catchings 22 Sutton-Brown 17 YY IND Points Douglas 30 Catchings 30 Catchings 19	HOCK IND Rebounds Sutton-Brown 6 Hoffman 12 Hoffman 10 FON MYSTICS IND Rebounds Catchings 12 Catchings 16 K IND Rebounds Catchings 11 Catchings 11 Catchings 9 Catchings 8 IND Rebounds Hoffman 8 Catchings 9	IND Assists Catchings 7 Bevilaqua 5 Catchings 8 IND Assists three with 3 Catchings/Douglas 5 IND Assists Bevilaqua/Douglas 5 Catchings 5 Catchings 5 Catchings 5 IND Assists January 7 Catchings 11	OPP Points Nolan 22 Nolan/Pierson 16 Nolan 21 OPP Points Langhorne 15 OPP Points Zellous 23 Nolan 23 Nolan 16 OPP Points Pondexter/Taylor 23 Taurasi 20	Attend. 7,613 8,219 8,296 Attend. 6,332 9,655 Attend. 7,214 9,210 18,165 Attend. 11,617 16,758
2000 Gm 1 2 3 2000 Gm 1 2 2000 Gm 1 2 3 2000 Gm 1 2 3 2000 Gm 1 2 3 2000 Gm 1 2 3 2 3 2 3 2 3 2 3 2 3 3 2 3 3 3 3 3	08 WNBA Date 9/17/09 9/23/08 9/23/08 09 WNBA Date 9/17/09 9/19/09 09 WNBA Date 9/23/09 9/25/09 9/26/09 09 WNBA Date 9/29/09 10/1/09	EASTER Site at WAS at DET at DET EASTER Site +at WAS at IND EASTER Site at DET FINALS SITE at IND FINALS SITE at PHO at IND at IND at PHO at IND at IND	RN CONFERE Result L, 72-81 W, 89-82 (ot) L, 61-80 RN CONFERE Result 5 W, 88-79 W, 81-74 (ot) RN CONFERE Result L, 56-72 W, 79-75 W, 72-67 vs. PHOENIX Result L, 116-120 (o W, 93-84 W, 86-85	NCE SEMI Series 0-1 1-1 1-2 NCE SEMI Series 1-0 2-0 NCE FINA Series 0-1 1-1 2-1 MERCUR Series t) 0-1 1-1 2-1	IFINALS vs. DETROIT S IND Points Catchings/Hoffman 19 Catchings 27 Sutton-Brown 20 IFINALS vs. WASHING1 IND Points Catchings 26 Catchings 24 LS vs. DETROIT SHOC IND Points Douglas 16 Catchings 22 Sutton-Brown 17 IV IND Points Douglas 30 Catchings 19 Hoffman 18	HOCK IND Rebounds Sutton-Brown 6 Hoffman 12 Hoffman 10 FON MYSTICS IND Rebounds Catchings 12 Catchings 16 K IND Rebounds Catchings 9 Catchings 9 Catchings 8 IND Rebounds Hoffman 8 Catchings 9	IND Assists Catchings 7 Bevilaqua 5 Catchings 8 IND Assists three with 3 Catchings/Douglas 5 IND Assists Bevilaqua/Douglas 5 Catchings 5 Catchings 5 IND Assists January 7 Catchings 11 Catchings 11 Catchings/Douglas 7	OPP Points Nolan 22 Nolan/Pierson 16 Nolan 21 OPP Points Langhorne 18 Langhorne 15 OPP Points Zellous 23 Nolan 23 Nolan 23 Nolan 16 OPP Points Pondexter/Taylor 23 Taurasi 20 Pondexter 23	Attend. 7,613 8,219 8,296 Attend. 6,332 9,655 Attend. 7,214 9,210 18,165 Attend. 11,617 16,758 18,165
200 Gm 1 2 3 200 Gm 1 2 2 200 Gm 1 2 3 200 Gm 1 2 3 4 4	08 WNBA Date 9/17/09 9/23/08 09 WNBA Date 9/17/09 9/19/09 09 WNBA Date 9/23/09 9/26/09 09 WNBA Date 9/29/09 10/4/09 10/7/09	EASTEI Site at WAS at DET at DET LEASTEI Site at IND LEASTEI Site at IND LEIND FINALS Site at PHO at IND at IND out IND at IND	RN CONFERE Result L, 72-81 W, 89-82 (ot) L, 61-80 RN CONFERE Result 6 W, 88-79 W, 81-74 (ot) RN CONFERE Result L, 56-72 W, 79-75 W, 72-67 vx. PHOENIX Result L, 116-120 (o W, 93-84 W, 86-85 L, 77-90	NCE SEMI Series 0-1 1-1 1-2 NCE SEMI Series 1-0 2-0 NCE FINA Series 0-1 1-1 2-1 MERCUR Series t) 0-1 1-1 2-1 2-1	IFINALS vs. DETROIT S IND Points Catchings/Hoffman 19 Catchings 27 Sutton-Brown 20 IFINALS vs. WASHING1 IND Points Catchings 26 Catchings 24 LLS vs. DETROIT SHOC IND Points Douglas 16 Catchings 22 Sutton-Brown 17 IV IND Points Douglas 30 Catchings 19 Hoffman 18 Catchings 24	HOCK IND Rebounds Sutton-Brown 6 Hoffman 12 Hoffman 10 FON MYSTICS IND Rebounds Catchings 12 Catchings 16 K IND Rebounds Catchings 11 Catchings 9 Catchings 8 IND Rebounds Hoffman 8 Catchings 9 Catchings 9 Catchings 9 Catchings 9 Catchings 12 Catchings 12 Catchings 12 Catchings 12	IND Assists Catchings 7 Bevilaqua 5 Catchings 8 IND Assists three with 3 Catchings/Douglas 5 IND Assists Bevilaqua/Douglas 5 Catchings 5 Catchings 5 Catchings 5 IND Assists January 7 Catchings 11 Catchings/Douglas 7 Catchings/Douglas 4	OPP Points Noian 22 Noian/Pierson 16 Noian 21 OPP Points Langhorne 18 Langhorne 15 OPP Points Zellous 23 Noian 23 Noian 16 OPP Points Pondexter/Taylor 23 Taurasi 20 Pondexter 23 Pondexter 23	Attend. 7,613 8,219 8,296 Attend. 6,332 9,655 Attend. 7,214 9,210 18,165 Attend. 11,617 16,758 18,165
2000 Gm 1 2 3 2000 Gm 1 2 2000 Gm 1 2 3 2000 Gm 1 2 3 2000 Gm 1 2 3 2000 Gm 1 2 3 2 3 2 3 2 3 2 3 2 3 3 2 3 3 3 3 3	08 WNBA Date 9/17/09 9/23/08 9/23/08 09 WNBA Date 9/17/09 9/19/09 09 WNBA Date 9/23/09 9/25/09 9/26/09 09 WNBA Date 9/29/09 10/1/09	EASTEI Site at WAS at DET at DET LEASTEI Site at IND LEASTEI Site at IND LEIND FINALS Site at PHO at IND at IND out IND at IND	RN CONFERE Result L, 72-81 W, 89-82 (ot) L, 61-80 RN CONFERE Result 5 W, 88-79 W, 81-74 (ot) RN CONFERE Result L, 56-72 W, 79-75 W, 72-67 vs. PHOENIX Result L, 116-120 (o W, 93-84 W, 86-85	NCE SEMI Series 0-1 1-1 1-2 NCE SEMI Series 1-0 2-0 NCE FINA Series 0-1 1-1 2-1 MERCUR Series t) 0-1 1-1 2-1	IFINALS vs. DETROIT S IND Points Catchings/Hoffman 19 Catchings 27 Sutton-Brown 20 IFINALS vs. WASHING1 IND Points Catchings 26 Catchings 24 LS vs. DETROIT SHOC IND Points Douglas 16 Catchings 22 Sutton-Brown 17 IV IND Points Douglas 30 Catchings 19 Hoffman 18	HOCK IND Rebounds Sutton-Brown 6 Hoffman 12 Hoffman 10 FON MYSTICS IND Rebounds Catchings 12 Catchings 16 K IND Rebounds Catchings 9 Catchings 9 Catchings 8 IND Rebounds Hoffman 8 Catchings 9	IND Assists Catchings 7 Bevilaqua 5 Catchings 8 IND Assists three with 3 Catchings/Douglas 5 IND Assists Bevilaqua/Douglas 5 Catchings 5 Catchings 5 IND Assists January 7 Catchings 11 Catchings 11 Catchings/Douglas 7	OPP Points Nolan 22 Nolan/Pierson 16 Nolan 21 OPP Points Langhorne 18 Langhorne 15 OPP Points Zellous 23 Nolan 23 Nolan 23 Nolan 16 OPP Points Pondexter/Taylor 23 Taurasi 20 Pondexter 23	Attend. 7,613 8,219 8,296 Attend. 6,332 9,655 Attend. 7,214 9,210 18,165 Attend. 11,617 16,758 18,165
200 Gm 1 2 3 200 Gm 1 2 200 Gm 1 2 3 200 Gm 1 2 3 4 5 5	08 WNBA Date 9/17/09 9/23/08 9/23/08 09 WNBA Date 9/17/09 9/19/09 9/25/09 9/25/09 9/25/09 9/26/09 10/1/09 10/4/09 10/9/09	EASTEI Site at WAS at DET at DET LEASTEI Site +at WAS at IND LEASTEI Site at DET at IND at IND at IND at IND at PHO at IND at IN	RN CONFERE Result L, 72-81 W, 89-82 (ot) L, 61-80 RN CONFERE Result 5 W, 88-79 W, 81-74 (ot) RN CONFERE Result L, 56-72 W, 79-75 W, 72-67 vs. PHOENIX Result L, 116-120 (o W, 93-84 W, 86-85 L, 77-90 L, 86-94	NCE SEMI Series 0-1 1-1 1-2 NCE SEMI Series 1-0 2-0 NCE FINA Series 0-1 1-1 2-1 MERCUR Series t) 0-1 2-1 2-1 2-2 3-1 2-2 3-1 3-1 3-1 3-1 3-1 3-1 3-1 3-1 3-1 3-1	IFINALS vs. DETROIT S IND Points Catchings 27 Sutton-Brown 20 IFINALS vs. WASHINGT IND Points Catchings 26 Catchings 26 Catchings 24 LS vs. DETROIT SHOC IND Points Douglas 16 Catchings 22 Sutton-Brown 17 YY IND Points Douglas 30 Catchings 19 Hoffman 18 Catchings 24 Sutton-Brown 22	HOCK IND Rebounds Sutton-Brown 6 Hoffman 12 Hoffman 10 FON MYSTICS IND Rebounds Catchings 12 Catchings 16 K IND Rebounds Catchings 9 Catchings 8 IND Rebounds Hoffman 8 Catchings 9 Catchings 12 Catchings 9	IND Assists Catchings 7 Bevilaqua 5 Catchings 8 IND Assists three with 3 Catchings/Douglas 5 IND Assists Bevilaqua/Douglas 5 Catchings 5 Catchings 5 Catchings 5 IND Assists January 7 Catchings 11 Catchings/Douglas 7 Catchings/Douglas 4	OPP Points Noian 22 Noian/Pierson 16 Noian 21 OPP Points Langhorne 18 Langhorne 15 OPP Points Zellous 23 Noian 23 Noian 16 OPP Points Pondexter/Taylor 23 Taurasi 20 Pondexter 23 Pondexter 23	Attend. 7,613 8,219 8,296 Attend. 6,332 9,655 Attend. 7,214 9,210 18,165 Attend. 11,617 16,758 18,165
200 Gm 1 2 3 3 200 Gm 1 2 200 Gm 1 2 200 Gm 1 2 3 200 Gm 1 2 3 4 5 5 201	08 WNBA Date 9/17/09 9/23/08 9/23/08 09 WNBA Date 9/17/09 9/19/09 09 WNBA Date 9/23/09 9/25/09 9/25/09 10/1/09 10/4/09 10/9/09 10 WNBA	EASTEI Site at WAS at DET at DET LEASTEI Site +at WAS at IND LEASTEI AT DET at IND at IND at IND at PHO at IND at	RN CONFERE Result L, 72-81 W, 89-82 (ot) L, 61-80 RN CONFERE Result 5 W, 88-79 W, 81-74 (ot) RN CONFERE Result L, 56-72 W, 79-75 W, 72-67 vs. PHOENIX Result L, 116-120 (o W, 93-84 W, 86-85 L, 77-90 L, 86-94	NCE SEMI Series 0-1 1-1 1-2 NCE SEMI Series 1-0 2-0 NCE FINA Series 0-1 1-1 2-1 MERCUR Series t) 0-1 1-1 2-2 2-3 NCE SEMI Series	IFINALS vs. DETROIT S IND Points Catchings 27 Sutton-Brown 20 IFINALS vs. WASHINGT IND Points Catchings 26 Catchings 26 Catchings 26 Catchings 24 LS vs. DETROIT SHOC IND Points Douglas 16 Catchings 22 Sutton-Brown 17 IV IND Points Douglas 30 Catchings 19 Hoffman 18 Catchings 24 Sutton-Brown 22 IFINALS vs. NEW YORK	HOCK IND Rebounds Sutton-Brown 6 Hoffman 12 Hoffman 10 FON MYSTICS IND Rebounds Catchings 12 Catchings 16 K IND Rebounds Catchings 11 Catchings 9 Catchings 8 IND Rebounds Hoffman 8 Catchings 9 Catchings 12 Catchings 9	IND Assists Catchings 7 Bevilaqua 5 Catchings 8 IND Assists three with 3 Catchings/Douglas 5 IND Assists Bevilaqua/Douglas 5 Catchings 5 Catchings 5 IND Assists January 7 Catchings 11 Catchings/Douglas 7 Catchings/Douglas 4 Douglas 9	OPP Points Nolan 22 Nolan/Pierson 16 Nolan 21 OPP Points Langhorne 15 OPP Points Zellous 23 Nolan 23 Nolan 16 OPP Points Pondexter/Taylor 23 Taurasi 20 Pondexter 23 Pondexter 22 Taurasi 26	Attend. 7,613 8,219 8,296 Attend. 6,332 9,655 Attend. 7,214 9,210 18,165 Attend. 11,617 16,758 18,165 17,313
200 Gm 1 2 3 200 Gm 1 2 200 Gm 1 2 200 Gm 1 2 3 200 Gm 1 2 3 4 5 5 201 Gm	08 WNBA Date 9/17/09 9/23/08 09 WNBA Date 9/17/09 9/19/09 09 WNBA Date 9/23/09 9/25/09 9/26/09 10/4/09 10/7/09 10/9/09 10 WNBA Date Date 9/29/09 10/7/09 10/9/09	A EASTEI Site at WAS at DET at DET A EASTEI Site +at WAS at IND A EASTEI Site at DET at IND at IND at IND at IND at IND at IND at IND at IND at IND at IND	RN CONFERE Result L, 72-81 W, 89-82 (ot) L, 61-80 RN CONFERE Result & W, 88-79 W, 81-74 (ot) RN CONFERE Result L, 56-72 W, 79-75 W, 72-67 VS. PHOENIX Result L, 116-120 (o W, 93-84 W, 86-85 L, 77-90 L, 86-94 RN CONFERE Result RN CONFERE Result RN CONFERE Result RN CONFERE RESULT	NCE SEMI Series 0-1 1-1 1-2 NCE SEMI Series 1-0 2-0 NCE FINA Series 0-1 1-1 2-1 2-1 MERCUR Series t) 0-1 1-1 2-1 2-2 2-3	IFINALS vs. DETROIT S IND Points Catchings/Hoffman 19 Catchings 27 Sutton-Brown 20 IFINALS vs. WASHING1 IND Points Catchings 26 Catchings 24 LS vs. DETROIT SHOC IND Points Douglas 16 Catchings 22 Sutton-Brown 17 IV IND Points Douglas 30 Catchings 19 Hoffman 18 Catchings 24 Sutton-Brown 22 IFINALS vs. NEW YORK IND Points	HOCK IND Rebounds Sutton-Brown 6 Hoffman 12 Hoffman 10 FON MYSTICS IND Rebounds Catchings 12 Catchings 16 K IND Rebounds Catchings 11 Catchings 9 Catchings 8 IND Rebounds Hoffman 8 Catchings 9 Catchings 12 Catchings 9 Ca	IND Assists Catchings 7 Bevilaqua 5 Catchings 8 IND Assists three with 3 Catchings/Douglas 5 IND Assists Bevilaqua/Douglas 5 Catchings 5 Catchings 5 IND Assists January 7 Catchings 11 Catchings/Douglas 7 Catchings/Douglas 4 Douglas 9 IND Assists	OPP Points Nolan 22 Nolan/Pierson 16 Nolan 21 OPP Points Langhorne 18 Langhorne 15 OPP Points Zellous 23 Nolan 23 Nolan 16 OPP Points Pondexter/Taylor 23 Taurasi 20 Pondexter 23 Pondexter 22 Taurasi 26 OPP Points	Attend. 7,613 8,219 8,296 Attend. 6,332 9,655 Attend. 7,214 9,210 18,165 Attend. 11,617 16,758 18,165 17,313 Attend.
200 Gm 1 2 3 3 200 Gm 1 2 200 Gm 1 2 200 Gm 1 2 3 3 200 Gm 1 2 3 4 5 5 201 Gm 1 5 7 7 7 7 7 7 7 7 7 7 7 7 7 7 7 7 7 7	08 WNBA Date 9/17/09 9/23/08 09 WNBA Date 9/17/09 9/19/09 09 WNBA Date 9/23/09 9/26/09 9/26/09 09 WNBA Date 9/29/09 10/1/09 10/1/09 10/9/09 10 WNBA Date 8/26/10	EASTEI Site at WAS at DET at DET LEASTEI Site at IND LEASTEI Site at DET at IND at IND LEASTEI Site at PHO at IND at Ind	RN CONFERE Result L, 72-81 W, 89-82 (ot) L, 61-80 RN CONFERE Result G W, 88-79 W, 81-74 (ot) RN CONFERE Result L, 56-72 W, 79-75 W, 72-67 W, 79-75 W, 79-80 L, 116-120 (ot) W, 93-84 W, 86-85 L, 77-90 L, 86-94 RN CONFERE Result L, 73-85	NCE SEMI Series 0-1 1-1 1-2 NCE SEMI Series 1-0 2-0 NCE FINA Series 0-1 1-1 2-1 2-1 2-2 2-3 NCE SEMI Series 0-1	IFINALS vs. DETROIT S IND Points Catchings/Hoffman 19 Catchings 27 Sutton-Brown 20 IFINALS vs. WASHINGT IND Points Catchings 26 Catchings 24 LLS vs. DETROIT SHOC IND Points Douglas 16 Catchings 22 Sutton-Brown 17 IV IND Points Douglas 30 Catchings 19 Hoffman 18 Catchings 24 Sutton-Brown 22 IFINALS vs. NEW YORK IND Points Catchings 18	HOCK IND Rebounds Sutton-Brown 6 Hoffman 12 Hoffman 10 FON MYSTICS IND Rebounds Catchings 12 Catchings 16 K IND Rebounds Catchings 9 Catchings 8 IND Rebounds Hoffman 8 Catchings 12 Catchings 12 Catchings 9 Catchings 9 Catchings 9 Catchings 9 Catchings 12 Catchings 12 Catchings 9 IND Rebounds Hoffman 8 Catchings 12 Catchings 9 IND Rebounds Davenport 8	IND Assists Catchings 7 Bevilaqua 5 Catchings 8 IND Assists three with 3 Catchings/Douglas 5 IND Assists Bevilaqua/Douglas 5 Catchings 5 Catchings 5 Catchings 5 IND Assists January 7 Catchings 11 Catchings/Douglas 7 Catchings/Douglas 4 Douglas 9 IND Assists Catchings/Douglas 6	OPP Points Nolan 22 Nolan/Pierson 16 Nolan 21 OPP Points Langhorne 18 Langhorne 15 OPP Points Zellous 23 Nolan 23 Nolan 16 OPP Points Pondexter/Taylor 23 Taurasi 20 Pondexter 22 Taurasi 26 OPP Points Pondexter 22 Taurasi 26	Attend. 7,613 8,219 8,296 Attend. 6,332 9,655 Attend. 7,214 9,210 18,165 Attend. 11,617 16,758 18,165 17,313 Attend. 14,624
200 Gm 1 2 3 200 Gm 1 2 200 Gm 1 2 200 Gm 1 2 3 200 Gm 1 2 3 4 5 5 201 Gm	08 WNBA Date 9/17/09 9/23/08 09 WNBA Date 9/17/09 9/19/09 09 WNBA Date 9/23/09 9/25/09 9/26/09 10/4/09 10/7/09 10/9/09 10 WNBA Date Date 9/29/09 10/7/09 10/9/09	EASTEI Site at WAS at DET at DET LEASTEI Site at IND LEASTEI Site at DET at IND at IND LEASTEI Site at PHO at IND at Ind	RN CONFERE Result L, 72-81 W, 89-82 (ot) L, 61-80 RN CONFERE Result & W, 88-79 W, 81-74 (ot) RN CONFERE Result L, 56-72 W, 79-75 W, 72-67 VS. PHOENIX Result L, 116-120 (o W, 93-84 W, 86-85 L, 77-90 L, 86-94 RN CONFERE Result RN CONFERE Result RN CONFERE Result RN CONFERE RESULT	NCE SEMI Series 0-1 1-1 1-2 NCE SEMI Series 1-0 2-0 NCE FINA Series 0-1 1-1 2-1 2-1 MERCUR Series t) 0-1 1-1 2-1 2-2 2-3	IFINALS vs. DETROIT S IND Points Catchings/Hoffman 19 Catchings 27 Sutton-Brown 20 IFINALS vs. WASHING1 IND Points Catchings 26 Catchings 24 LS vs. DETROIT SHOC IND Points Douglas 16 Catchings 22 Sutton-Brown 17 IV IND Points Douglas 30 Catchings 19 Hoffman 18 Catchings 24 Sutton-Brown 22 IFINALS vs. NEW YORK IND Points	HOCK IND Rebounds Sutton-Brown 6 Hoffman 12 Hoffman 10 FON MYSTICS IND Rebounds Catchings 12 Catchings 16 K IND Rebounds Catchings 11 Catchings 9 Catchings 8 IND Rebounds Hoffman 8 Catchings 9 Catchings 12 Catchings 9 Ca	IND Assists Catchings 7 Bevilaqua 5 Catchings 8 IND Assists three with 3 Catchings/Douglas 5 IND Assists Bevilaqua/Douglas 5 Catchings 5 Catchings 5 IND Assists January 7 Catchings 11 Catchings/Douglas 7 Catchings/Douglas 4 Douglas 9 IND Assists	OPP Points Nolan 22 Nolan/Pierson 16 Nolan 21 OPP Points Langhorne 18 Langhorne 15 OPP Points Zellous 23 Nolan 23 Nolan 16 OPP Points Pondexter/Taylor 23 Taurasi 20 Pondexter 23 Pondexter 22 Taurasi 26 OPP Points	Attend. 7,613 8,219 8,296 Attend. 6,332 9,655 Attend. 7,214 9,210 18,165 Attend. 11,617 16,758 18,165 17,313 Attend.

⁺ game played at Comcast Center (College Park, Md.)

Conseco Fieldhouse was host to three consecutive Fever sellout crowds (18,165) to cap Indiana's 2009 run to the WNBA Finals.

FEVER TEAM PLAYOFF RECORDS

HIGHEST AVERAGE PPG SEASON

83 4 in 2009

77 0 in 2007

74.0 in 2010

74.0 in 2008

SERIES

91.6 vs. Phoenix. 2009 Finals

86.3 vs. Connecticut, 2007 ESF

84.5 vs. Washington, 2009 ESF

LOWEST AVERAGE PPG SEASON

64.0 in 2005

66.0 in 2002 **SERIES**

60.5 vs. New York, 2005 ESF 66.0 vs. New York, 2002 ESF

MOST POINTS SCORED

SEASON

834 in 2009 462 in 2007

256 in 2005

SERIES

458 vs. Phoenix. 2009 Finals

259 vs. Connecticut, 2007 ESF 222 vs. Detroit. 2008 ESF

207 vs. Detroit, 2009 EF

GAME

116 at Phoenix, ot, 9/29/09 93 at Phoenix, 10/1/09

93 vs. Connecticut, ot, 8/27/07 89 at Detroit, or, 9/21/08

HALF

53 at Phoenix (1st), 9/29/09 52 at Phoenix (2nd), 9/29/09

49 at Washington (2nd), 9/17/09

49 at Detroit (2nd), 8/19/06

48 at Phoenix (1st), 10/1/09

OUARTER

33 at Phoenix (3rd), 9/29/09

32 at Washington (4th), 9/17/09

31 at Phoenix (1st), 10/1/09

31 at Phoenix (1st), 9/29/09

30 at Detroit (3rd), 8/19/06

OVERTIME

16 vs. Connecticut, 8/27/07 14 at Detroit, 9/21/08

12 vs. Washington, 9/19/09

11 at Phoenix, 9/29/09

FEWEST POINTS SCORED

SEASON

139 in 2006 198 in 2002

SERIES

121 vs. New York, 2005 ESF

135 vs. Connecticut, 2005 EF

56 at Detroit, 9/23/09

56 vs. Detroit. 8/17/06

58 vs. Connecticut. 9/8/05

58 vs. New York, 9/1/05

HALF

19 at Detroit (2nd), 9/23/09

ESF -

FF -

Finals

Semifinals

Eastern Conference

Eastern Conference

19 at Detroit (1st), 9/23/08

25 at Connecticut (1st), 8/23/07

QUARTER

6 at Detroit (3rd), 9/23/09 7 at Detroit (1st), 9/23/08

7 at Connecticut (1st), 8/23/07

8 at New York (4th), 9/1/10

OVERTIME

6 at Connecticut (2nd), 8/23/07

LARGEST WINNING MARGIN

+19 vs. Connecticut (78-59), 8/25/07

+18 vs. New York (73-55), 8/16/02

+12 at New York (63-51), 8/30/05

HALF

+19 vs. Connecticut (40-21, 1st), 8/25/07

+13 at Washington (49-36, 2nd), 9/17/09

+12 vs. New York (39-27, 1st), 8/29/10

+12 vs. Connecticut (45-33, 2nd), 8/27/07 QUARTER

+13 vs. New York (21-8, 1st), 8/29/10

+13 at Detroit (24-11, 3rd), 9/23/08

+12 at Connecticut (24-12, 4th), 8/23/07

+12 vs. Connecticut (29-17, 4th), 8/27/07

OVERTIME

+7 vs. Washington (12-5), 9/19/09

+7 at Detroit (14-7), 9/21/08

+5 vs. Connecticut (16-11), 8/27/07

ANY TIME OF GAME

+25 vs. Connecticut (1:32, 3rd quarter, led 59-34), 8/25/07

+23 vs. New York (2:26, 2nd half, led 71-48), 8/16/02

+21 vs. New York (6:53, 3rd guarter, led 48-27), 8/29/10

+17 at Phoenix (0:05.6, 3rd quarter, led 77-60), 10/1/09 +15 at New York (14:40, 1st half, led 17-2), 8/20/02

LARGEST LOSING MARGIN GAME

-19 at Detroit (80-61), 9/23/08

-19 at New York (84-65), 8/18/02

-16 at Detroit (72-56), 9/23/09

-16 at Detroit (81-65), 9/3/07

HALF

-30 at Detroit (49-19), 9/23/08

-19 at New York (46-27, 2nd), 8/20/02

-18 at Detroit (37-19, 2nd), 9/23/09 OUARTER

-23 at Detroit (30-7, 1st), 9/23/08

-16 at Phoenix (35-19, 2nd), 10/9/09

-13 at Detroit (25-12, 2nd), 9/2/07

OVERTIME

-10 at Connecticut (17-7), 9/10/05

ANY TIME OF GAME

-31 at Detroit (5:34, 2nd guarter, trailed 41-10), 9/23/08

-29 at Detroit (2:42, 4th quarter, trailed 68-39), 9/2/07

-24 at New York (6:33, 2nd half, trailed 71-47), 8/18/02

BEST COMEBACKS

BY FEVER

- 22 (6:36, 2nd quarter, trailed 39-17) vs. Connecticut, 8/27/07 (Won 93-
- 11 (1:10, 2nd guarter, trailed 51-40) at Phoenix, 10/9/09 (Lost 86-94)

BY OPPONENTS

15 (14:40, first half, led 17-2) at New York, 8/20/02 (Lost 75-60) 13 (6:00, first quarter, led 16-3) at Detroit, 9/3/07 (Lost 81-65)

LARGEST SWING IN POINTS [FROM DOUBLE-DIGIT DEFICIT] BY FFVFR

27 (6:36, 2nd guarter, trailed 39-17; 0:04.00, overtime, led 93-88) vs. Connecticut, 8/27/07 (Won, 93-88)

BY OPPONENTS

- 34 (14:40, first half, led 17-2; 1:28, second half, trailed 73-54) at New York, 8/20/02 (Lost 75-60)
- 33 (6:00, first guarter, led 16-3; 3:58, 4th guarter, trailed 78-58) at Detroit, 9/3/07 (Lost 81-65)

MOST FG MADE

SEASON

292 in 2009 161 in 2007

83 in 2005

SERIES

170 vs. Phoenix, 2009 Finals

95 vs. Connecticut, 2007 ESF

75 vs. New York, 2010 ESF

73 vs. New York, 2002 ESF

GAME

45 at Phoenix, ot, 9/29/09

34 at Connecticut, 3oT, 8/23/07

33 at Phoenix, 10/1/09

33 at Phoenix, 10/9/09

FEWEST FG MADE

SEASON

53 in 2006

71 in 2008

SERIES

34 vs. New York, 2005 ESF

49 vs. Connecticut, 2005 EF

GAME

16 vs. New York, 9/1/05

18 at New York, 8/30/05

MOST FG ATTEMPTED

SEASON

672 in 2009

421 in 2007

236 in 2005 SERIES

363 vs. Phoenix, 2009 Finals

226 vs. Connecticut, 2007 ESF

195 vs. Detroit, 2007 EF

187 vs. Detroit, 2008 ESF

GAME

88 at Connecticut, 3oT, 8/23/07

81 at Phoenix, ot, 9/29/09

75 at Phoenix, 10/9/09

FEWEST FG ATTEMPTED

SEASON

133 in 2006

170 in 2002

SERIES

103 vs. New York, 2005 ESF

GAME

46 at Indiana, 8/30/05

52 at New York, 8/20/02

HIGHEST FG PERCENTAGE

SEASON

.441 (75-170) in 2002

.435 (292-672) in 2009

.417 (75-180) in 2010

SERIES

.468 (170-363) vs. Phoenix, 2009 Finals

.441 (75-170) vs. New York, 2002 ESF

.420 (95-226) vs. Connecticut, 2007 ESF

.417 (75-180) vs. New York, 2010 ESF

GAME

.556 (45-81) at Phoenix, от, 9/29/09

.509 (28-55) vs. New York, 8/16/02

.493 (33-67) at Phoenix, 10/1/09 .476 (30-63) at Washington, 9/17/09

LOWEST FG PERCENTAGE

SEASON

.352 (83-236) in 2005

.380 (71-187) in 2008

SERIES

.330 (34-103) vs. New York, 2005 ESF

.338 (66-195) vs. Detroit, 2007 EF

.368 (49-133) vs. Connecticut, 2006 EF

GAME

.281 (16-57) vs. New York, 9/1/05

.323 (21-65) vs. Detroit, 8/31/07

.324 (23-71) vs. Washington, ot, 9/19/09

MOST 3-POINT FG MADE

SEASON

55 in 2009

43 in 2007 21 in 2005

SERIES

32 vs. Phoenix, 2009 Finals

24 vs. Connecticut, 2007 FSF

19 vs. Detroit, 2008 ESF 19 vs. New York, 2002 ESF

19 vs. Detroit, 2007 EF

GAME

11 at Detroit, or, 9/21/08

10 vs. Phoenix. 10/4/09

10 at Phoenix, ot. 9/29/09 10 vs. Connecticut, ot, 8/27/07

FEWEST 3-POINT FG MADE

SEASON

10 in 2006

SERIES

8 vs. Washington, 2009 ESF

10 vs. Detroit, 2006 ESF

10 vs. Connecticut, 2005 EF **GAME**

2 vs. Phoenix, 10/7/09

2 at Detroit, 9/23/08

3 vs. Washington, ot, 9/19/09

107

MOST 3-POINT FG ATTEMPTED

SEASON

176 in 2009

120 in 2007

65 in 2008

SERIES

93 vs. Phoenix, 2009 Finals

65 vs. Detroit. 2008 ESF

64 vs. Detroit, 2007 EF

56 vs. Connecticut, 2007 ESF

GAME

26 at Detroit, ot, 9/21/08 23 vs. Detroit, 8/31/07

22 vs. Detroit, 9/19/08

22 vs. Detroit, 717700

FEWEST 3-POINT FG ATTEMPTED

SEASON

31 in 2006

44 in 2010

46 in 2005 SERIES

22 vs. Connecticut, 2005 EF

24 vs. New York, 2005 ESF

GAME

10 vs. Connecticut, 9/8/05

10 at Connecticut, ot, 9/10/05

HIGHEST 3-POINT FG PERCENTAGE

SEASON

.457 (21-46) in 2005 .358 (43-120) in 2007

.352 (19-54) in 2002

SERIES

.458 (11-24) vs. New York, 2005 ESF

.455 (10-22) vs. Connecticut, 2005 EF

.429 (24-56) vs. Connecticut, 2007 ESF

GAME

.600 (6-10) vs. Connecticut, 9/8/05

.500 (10-20) vs. Connecticut, ot, 8/27/07

.500 (5-10) vs. New York, 8/30/05

LOWEST 3-POINT FG PERCENTAGE

SEASON

.292 (19-65) in 2008

.313 (55-176) in 2009 .323 (10-31) in 2006

SERIES

.229 (8-35) vs. Washington, 2009 ESF

.292 (19-65) vs. Detroit, 2008 ESF

.297 (19-64) vs. Detroit, 2007 EF

GAME

.111 (2-18) vs. Phoenix, 10/7/09

.118 (2-17) at Detroit, 9/23/08

.150 (3-20) vs. Washington, ot, 9/19/09

MOST FT MADE

SEASON

195 in 2009 97 in 2007

69 in 2005

SERIES

86 vs. Phoenix, 2009 Finals

61 vs. Detroit, 2008 ESF

57 vs. New York, 2010 ESF

55 vs. Washington, 2009 ESF

GAME

34 at Detroit, ot, 9/21/08

32 vs. Washington, ot, 9/19/09

28 vs. Detroit, 9/26/09

FEWEST FT MADE

SEASON

23 in 2006

29 in 2002

SERIES

23 vs. Detroit, 2006 ESF

27 vs. Connecticut, 2005 EF

GAME

6 at Detroit, 9/23/09

6 at New York, 8/20/02

9 at Detroit, 9/23/08

MOST FT ATTEMPTED

SEASON

244 in 2009

125 in 2007

86 in 2005

SERIES

110 vs. Phoenix, 2009 Finals

75 vs. Detroit, 2007 EF

70 vs. Detroit, 2009 EF

GAME

38 vs. Washington, ot, 9/19/09 37 at Detroit, ot, 9/21/08

33 vs. Detroit, 8/31/07

33 VS. Dell'Ull, 0/31/U/

31 vs. Detroit, 9/26/09

FEWEST FT ATTEMPTED

SEASON

35 in 2006

40 in 2002

SERIES

34 vs. Connecticut, 2005 EF

35 vs. Detroit, 2006 ESF

GAME

9 at Detroit, 9/23/09

9 at Detroit, 9/23/08

10 at New York, 8/20/02

HIGHEST FT PERCENTAGE

SEASON

.897 (61-68) in 2008

.851 (57-67) in 2010 .802 (69-86) in 2005

SFRIFS

.900 (45-50) vs. Connecticut, 2007 ESF

.897 (61-68) vs. Detroit, 2008 ESF .859 (55-64) vs. Washington, 2009 ESF

GAME

1.000 (9-9) at Detroit, 9/23/08

.929 (13-14) at Connecticut, 30T, 8/23/07

.919 (34-37) at Detroit, ot, 9/21/08

.913 (21-23) vs. Connecticut, от, 8/27/07

.903 (28-31) vs. Detroit, 9/26/09

LOWEST FT PERCENTAGE SEASON

SEASUN

.657 (23-35) in 2006 SERIES

.657 (23-35) vs. Detroit, 2006 ESF

.693 (52-75) vs. Detroit, 2007 EF

.725 (29-40) vs. New York, 2002 ESF

GAME

.545 (12-22) at Detroit, 9/3/07

.600 (6-10) at New York, 8/20/02

.619 (13-21) at Detroit, 8/19/06

The Fever and Shock combined to make 43 straight FTs to begin their game on Sept. 21, 2008. Together, they finished 54-for-58.

MOST REBOUNDS

SEASON

330 in 2009 223 in 2007

125 in 2005

SERIES

165 vs. Phoenix, 2009 Finals

123 vs. Connecticut, 2007 ESF

100 vs. Detroit, 2007 EF

GAME

52 at Connecticut, 30T, 8/23/07 45 vs. Washington, 0T, 9/19/09

41 vs. New York, 8/29/10

40 at Phoenix, 10/1/09

FEWEST REBOUNDS

SEASON

69 in 2006 SERIES

60 vs. Connecticut, 2005 EF

65 vs. New York, 2005 ESF

GAME

22 at New York, 9/1/10

23 at Detroit, 9/2/07

25 at New York, 8/26/10

MOST OFFENSIVE REBOUNDS SEASON

89 in 2009

57 in 2007

50 in 2005

SERIES

40 vs. Phoenix, 2009 Finals

34 vs. New York, 2002 ESF

29 vs. Connecticut, 2005 EF 29 vs. Detroit, 2007 EF

GAME

18 vs. Washington, от, 9/19/09

17 at Detroit, 8/19/06

15 vs. New York, 9/1/05

15 at Connecticut, от, 9/10/05

FEWEST OFFENSIVE REBOUNDS

SEASON

22 in 2008

25 in 2006

SERIES

21 vs. New York, 2005 ESF

22 vs. Detroit, 2008 ESF

23 vs. Detroit, 2009 EF GAME

2 at Detroit, 9/2/07

5 vs. Detroit, 9/25/09

5 at Detroit, 9/23/08

MOST DEFENSIVE REBOUNDS

SEASON

241 in 2009

166 in 2007

75 in 2005 SERIES

125 vs. Phoenix, 2009 Finals

95 vs. Connecticut, 2007 ESF

71 vs. Detroit, 2007 EF

GAME

41 at Connecticut, 30T, 8/23/07

33 at Phoenix, 10/1/09

29 vs. New York, 8/29/10

29 vs. Connecticut, 8/25/07

FEWEST DEFENSIVE REBOUNDS

SEASON

44 in 2006

58 in 2002

SERIES

31 vs. Connecticut, 2005 EF

44 vs. Detroit, 2006 ESF

44 vs. New York, 2005 ESF

GAME

12 vs. Connecticut, 9/8/05

13 at New York, 8/18/02

LARGEST REBOUND MARGIN

SERIES

+20 vs. New York (65-45), 2005 ESF

+15 vs. New York (92-77), 2002 ESF

GAME

+13 vs. New York (38-25), 9/1/05

+11 vs. New York (35-24), 8/16/02

LARGEST REBOUND DEFICIT

SERIES

-33 vs. Detroit (100-133), 2007 EF

-20 vs. Detroit (88-108), 2009 EF

-15 vs. Detroit (107-92), 2008 ESF GAME

-20 at Detroit (23-43), 9/2/07

-14 at New York (25-39), 8/26/10

-14 vs. Detroit, 27-41), 9/25/09

-11 vs. Detroit (31-42), 8/17/06

MOST ASSISTS

SEASON

168 in 2009 94 in 2007

46 in 2005

46 in 2002

SERIES 89 vs. Phoenix, 2009 Finals

54 vs. Connecticut, 2007 ESF

46 vs. New York, 2002 ESF

GAME

24 at Phoenix, 10/9/09

21 at Phoenix, ot, 9/29/09

18, four times (most recent: at Washington, 9/17/09)

FEWEST ASSISTS

SEASON 20 in 2006

SERIES

20 vs. Detroit, 2006 ESF

GAME

8 at New York, 8/30/05

9 vs. Detroit, 8/17/06

MOST STEALS

SEASON

91 in 2009 49 in 2007

34 in 2005

SERIES

35 vs. Phoenix, 2009 Finals

34 vs. Detroit. 2009 EF

27 vs. Connecticut, 2007 ESF GAME

18 vs. Washington, 9/25/09

11 at Connecticut, ot, 9/10/05

11 at Detroit, 9/2/07

10 vs. Connecticut, 8/25/07

FEWEST STEALS SEASON 10 in 2006

11 in 2002

SERIES 10 vs. Detroit, 2006 ESF

11 vs. New York, 2002 ESF GAME

1 at New York, 8/18/02 3 at New York, 8/20/02

MOST BLOCKED SHOTS

SEASON 50 in 2009 21 in 2007

SERIES

28 vs. Phoenix, 2009 Finals 14 vs. New York, 2010 ESF 14 vs. Detroit, 2007 EF

GAME

9 vs. Phoenix. 10/4/09

8 vs. Washington, ot, 9/19/09 7 at Phoenix, 10/1/09

7 vs. Detroit. 8/31/07

FEWEST BLOCKED SHOTS

SEASON 4 in 2002 7 in 2006 **SERIES**

2 vs. Connecticut, 2005 EF 4 vs. New York, 2002 ESF GAME

0 at Detroit, ot, 9/21/08

1, four times

MOST PERSONAL FOULS

SEASON 208 in 2009 112 in 2007 SERIES

111 vs. Phoenix, 2009 Finals 66 vs. Detroit. 2008 ESF 58 vs. Connecticut, 2007 ESF

GAME

35 at Detroit, 8/19/06 30 at Phoenix, ot. 9/29/09 29 at Connecticut, ot, 9/10/05 FEWEST PERSONAL FOULS

SEASON 52 in 2002 54 in 2010 56 in 2006

SERIES 34 vs. New York, 2005 ESF

43 vs. Washington, 2009 ESF 52 vs. New York, 2002 ESF

GAME

15 vs. Phoenix, 10/4/09 15 vs. Detroit, 9/26/09 15 at New York, 8/20/02

MOST DISQUALIFICATIONS

SEASON 2 in 2009, 2006, 2005

SERIES 2 vs. Phoenix, 2009 Finals 2 vs. Connecticut, 2005 EF 2 vs. Detroit, 2006 ESF

GAME

2 vs. Connecticut (Tamika Catchings, Deanna Jackson), ot, 9/10/05

2 vs. Detroit (Ebony Hoffman, Tamika Whitmore), 8/19/06

MOST TURNOVERS

SEASON 150 in 2009 78 in 2007 51 in 2008 **SERIES**

61 vs. Phoenix, 2009 Finals 53 vs. Detroit, 2009 EF 51 vs. Detroit, 2008 ESF

GAME

23 at Connecticut, 3от, 8/23/07

21, three times (last vs. Detroit, 9/26/09)

FEWEST TURNOVERS SEASON

32 in 2006 36 in 2005 SERIES

15 vs. New York, 2005 ESF 21 vs. Connecticut, 2005 EF 28 vs. Detroit, 2007 EF

GAME

6 at New York, 8/30/05 7 vs. Detroit. 8/31/07 9 vs. New York, 9/1/05

FEVER INDIVIDUAL PLAYOFF RECORDS

SEASONS PLAYED

CAREER

7 Tamika Catchings, 2002, 2005-10

6 Tully Bevilagua, 2005-10

6 Ebony Hoffman, 2005-10

Tammy Sutton-Brown, 2007-10

4 Tan White, 2005-08

GAMES PLAYED

CAREER

31 Tamika Catchings, 2002 to present

28 Tully Bevilaqua, 2005-10

Ebony Hoffman, 2005-10 22

Tammy Sutton-Brown, 2007 to present

Katie Douglas, 2008 to present

- 1/ Tan White, 2005-08
- 13 Briann January, 9/17/09 to present Jessica Moore, 9/17/09 to present
- 12 Jessica Davenport, 9/17/09 to present
- 10 Tamecka Dixon, 9/17/09 to present

CONSECUTIVE

31 Tamika Catchings, 8/16/02 to present

28 Tully Bevilagua, 8/30/05 to 9/1/10

22 Tammy Sutton-Brown, 8/23/07 to present

Ebony Hoffman, 9/2/07 to 9/1/10 18

16 Katie Douglas, 9/18/08 to present

13 Briann January, 9/17/09 to present

Jessica Moore, 9/17/09 to present 13 Tamecka Dixon, 9/17/09 to 10/9/9

10 Tan White, 8/30/05 to 9/2/07

After playoff nemesis Detroit knocked Indiana from the playoffs in three straight years, the Fever ended the Shock season in 2009.

SEASON

- Tully Bevilagua, 2009 10
 - Tamika Catchings, 2009 10
 - 10 Tamecka Dixon, 2009
 - Katie Douglas, 2009
 - 10 Ebony Hoffman, 2009
 - 10 Briann January, 2009
 - Jessica Moore, 2009 10
 - 10 Tammy Sutton-Brown, 2009

GAMES STARTED

CAREER

- 31 Tamika Catchings, 2002 to present
- 28 Tully Bevilagua, 2005-10
- 22 Tammy Sutton-Brown, 2007 to present 18 Ebony Hoffman, 2005-10
- Katie Douglas, 2008 to present
- Anna DeForge, 2006-07

CONSECUTIVE

- 31 Tamika Catchings, 8/16/02 to present
- Tully Bevilagua, 8/30/05 to 9/1/10 26
- 22 Tammy Sutton-Brown, 8/23/07 to present
- 16 Katie Douglas, 9/18/08 to present
- 16 Ebony Hoffman, 9/19/09 to 9/1/10 8 Anna DeForge, 8/17/06 to 9/3/07

SEASON

- 10 Tully Bevilaqua, 2009
 - Tamika Catchings, 2009 10
 - Katie Douglas, 2009
 - 10 Ebony Hoffman, 2009
 - Tammy Sutton-Brown, 2009
 - Tully Bevilaqua, 2007
 - Tamika Catchings, 2007 Anna DeForge, 2007
 - Tammy Sutton-Brown, 2007
 - 5 Sheri Sam, 2007

MINUTES PLAYED

CAREER

- Tamika Catchings, 2002 to present 1084
- Tully Bevilaqua, 2005-10 813 617
- Tammy Sutton-Brown, 2007 to present Ebony Hoffman, 2005-10 580
- 549 Katie Douglas, 2008 to present
- 287 Briann January, 2009 to present
- Anna DeForge, 2006-07 260
- Tamika Whitmore, 2006-07 243
- 185 Sheri Sam, 2007
- 175 Tan White, 2005-08

SEASON

361


- Katie Douglas, 2009
- Tamika Catchings, 2009 357
- Tammy Sutton-Brown, 2009 311 295 Ebony Hoffman, 2009
- 228 Briann January, 2009
- Tully Bevilagua, 2009 224
- 215 Tully Bevilagua, 2007

SERIES

- 187 Katie Douglas vs. Phoenix, 2009 Finals
- 177 Tamika Catchings vs. Phoenix, 2009 Finals
- 155 Ebony Hoffman vs. Phoenix, 2009 Finals
- 150 Tammy Sutton-Brown vs. Phoenix, 2009 Finals 120 Briann January vs. Phoenix, 2009 Finals
- 117 Anna DeForge vs. Connecticut, 2007 ESF

GAME

- 46:40 Tamika Catchings at Connecticut, 30T, 8/23/07
- 46:36 Tully Bevilaqua at Connecticut, 30T, 8/23/07
- 46:26 Anna DeForge at Connecticut, 30T, 8/23/07
 - Tamika Catchings at Connecticut, ot, 9/10/05
 - Kelly Miller at Connecticut, ot, 9/10/05



Tamika Whitmore's 41 points in a 98-83 playoff loss at Detroit, 8/19/06, is a WNBA Playoff record. Whitmore made 15-of-22 shots and added 10 rebounds in what might have been the greatest playoff performance in league history. Pacing the Fever while Tamika Catchings was lost for the second half due to a concussion, Whitmore scored 25 points in the second half including 15 in the third quarter.

POINTS

CAREER

- 542 Tamika Catchings, 2002 to present
- Tammy Sutton-Brown, 2007 to present
- 212 Katie Douglas, 2008 to present
- 208 Ebony Hoffman, 2005-10
- Tully Bevilagua, 2005-10 169
- 152 Tamika Whitmore, 2006-07
- 126 Briann January, 2009 to present
- Anna DeForge, 2006-07 113
- 58 Jessica Davenport, 2009-10
- 52 Kelly Schumacher, 2002-05

SEASON

- 172 Tamika Catchings, 2009
- 155 Katie Douglas, 2009
- Tammy Sutton-Brown, 2009 143 119
- Ebony Hoffman, 2009 106 Briann January, 2009
- 101 Anna DeForge, 2007
- gg Tamika Whitmore, 2007

SERIES

- Ebony Hoffman vs. Phoenix, 2009 Finals 82
- 81 Tamika Catchings vs. Phoenix, 2009 Finals
- Katie Douglas vs. Phoenix, 2009 Finals 76
- Tammy Sutton-Brown vs. Phoenix, 2009 Finals Anna DeForge vs. Connecticut, 2007 ESF 75

GAME

- 41 Tamika Whitmore at Detroit, 8/19/06
- 31 Anna DeForge at Connecticut, 30T, 8/23/07
- Katie Douglas at Phoenix, ot, 9/29/09
- Tamika Catchings vs. Connecticut, ot, 8/27/07
- Tamika Catchings vs. New York, 8/16/02
- Ebony Hoffman at Phoenix, ot, 9/29/09 27
- 27 Tamika Catchings at Detroit, ot, 9/21/08
- Tamika Catchings at Washington, 9/17/09 26
- Anna DeForge vs. Connecticut, 8/25/07 26
- 24 five times (last by Katie Douglas, at New York, 9/1/10)

HALF

- Tamika Whitmore at Detroit (2nd), 8/19/06 25
- Tamika Catchings vs. New York (2nd), 8/16/02
- 18 Tamika Catchings vs. Connecticut (2nd), 8/27/07

QUARTER

- 15 Tamika Whitmore at Detroit (3rd), 8/19/06
- 14 Tammy Sutton-Brown at Phoenix (1st), 10/9/09
- Tamika Catchings vs. Detroit (4th), 9/19/08 12

OVERTIME

- Katie Douglas at Phoenix, 9/29/09 8
- Tamika Whitmore at Connecticut (3rd), 3oT, 8/23/07 7

MOST FG MADE

CAREER

- 170 Tamika Catchings, 2002 to present
- 93 Tammy Sutton-Brown, 2007 to present
- Ebony Hoffman, 2005-10 84
- Katie Douglas, 2008 to present
- 58 Tamika Whitmore, 2006-07
- 54 Tully Bevilagua, 2005-10

SEASON

- 56 Tamika Catchings, 2009
- Tammy Sutton-Brown, 2009 56
- 51 Katie Douglas, 2009
- 47 Ebony Hoffman, 2009
- 30 Tamika Whitmore, 2007
- 35 Anna DeForge, 2007 30 Briann January, 2009

SERIES

- 33 Ebony Hoffman vs. Phoenix, 2009 Finals
- 30 Tamika Catchings vs. Phoenix, 2009 Finals
- 30 Tammy Sutton-Brown vs. Phoenix, 2009 Finals
- 28 Anna DeForge vs. Connecticut, 2007 ESF 27 Katie Douglas vs. Phoenix, 2009 Finals

GAME

- 15 Tamika Whitmore at Detroit, 8/19/06
- 12 Katie Douglas at Phoenix, ot, 9/29/09 Ebony Hoffman at Phoenix, ot, 9/29/09 12
- 12 Anna DeForge at Connecticut, 8/23/07

MOST FG ATTEMPTED

CAREER

- 410 Tamika Catchings, 2002 to present
- Tammy Sutton-Brown, 2007 to present 201
- 187 Katie Douglas, 2008 to present
- 175 Ebony Hoffman, 2005-10
- 170 Tully Bevilagua, 2005-10
- 127 Tamika Whitmore, 2006-07
- 89 Anna DeForge, 2006-07

SEASON

- 141 Katie Douglas, 2009
- 122 Tamika Catchings, 2009
- Tammy Sutton-Brown, 2009
- 87 Tamika Whitmore, 2007 Ebony Hoffman, 2009
- 78 Briann January, 2009
- 75 Anna DeForge, 2007
- Tamika Catchings, 2007

SERIES

- 73 Katie Douglas vs. Phoenix. 2009 Finals
- 66 Tamika Catchings vs. Phoenix, 2009 Finals
- 62 Tammy Sutton-Brown vs. Phoenix, 2009 Finals
- Tamika Whitmore vs. Connecticut, 2007 ESF
- 52 Ebony Hoffman vs. Phoenix, 2009 Finals
- 49 Anna DeForge vs. Connecticut, 2007 ESF

GAME

- 25 Tamika Whitmore at Detroit, 8/19/06
- 22 Anna DeForge at Connecticut, 30T, 8/23/07
- 21 Katie Douglas at Phoenix, ot, 9/29/09

3-POINT FG MADE

CAREER 39

- Tamika Catchings, 2002 to present
- 34 Tully Bevilaqua, 2005-10
- Katie Douglas, 2008 to present 22
- 16 Anna DeForge, 2006-07
- Tamika Whitmore, 2006-07 15

SEASON

- Katie Douglas, 2009 18
 - Tamika Whitmore, 2007 13
 - Briann January, 2009
 - 11 Anna DeForge, 2007 10 Tully Bevilaqua, 2009

SERIES

- 10 Katie Douglas vs. Phoenix, 2009 Finals
 - Briann January vs. Phoenix, 2009 Finals
 - Q Tamika Whitmore vs. Connecticut, 2007 ESF
 - 8 Tamika Catchings vs. New York, 2002 ESF

GAME

- Katie Douglas at Phoenix, ot, 9/29/09
- 4 Tamika Catchings vs. New York, 8/16/02
- Kelly Miller vs. Connecticut, 9/8/05
- Anna DeForge at Connecticut, 3oT, 8/23/07
- Tamika Whitmore vs. Connecticut, ot, 8/27/07

3-POINT FG ATTEMPTED

CAREER

- 121 Tamika Catchings, 2002 to present
- 104 Tully Bevilaqua, 2005-10
- Katie Douglas, 2008 to present 75
- 36 Anna DeForge, 2006-07
- 34 Ebony Hoffman, 2005-10 34 Briann January, 2009 to present
- 30 Tamika Whitmore, 2006-07

SEASON

- 58 Katie Douglas, 2009
- 36 Tamika Catchings, 2009
- Tully Bevilaqua, 2009 32

SERIES

- Katie Douglas vs. Phoenix, 2009 Finals 35
- 21 Tamika Catchings vs. New York, 2002 ESF
- 19 Briann January vs. Phoenix, 2009 Finals
- Tully Bevilaqua vs. Detroit, 2008 ESF 18

GAME

- 11 Anna DeForge at Connecticut, 30T, 8/23/07
- Katie Douglas at Phoenix, 10/9/09
- 8 Katie Douglas vs. Phoenix, 10/4/09
- Tamika Catchings vs. New York, 8/16/02
- Tamika Catchings at New York, 8/20/02 Tamika Catchings vs. Detroit, 8/31/07
- Tully Bevilaqua at Detroit, 9/2/07

MOST FT MADE

CAREER

- 163 Tamika Catchings, 2002 to present
- 72 Tammy Sutton-Brown, 2007 to present
- 52 Katie Douglas, 2008 to present
- 43 Briann January, 2009 to present
- 28 Ebony Hoffman, 2005-10
- 27 Tully Bevilagua, 2005-10
- Tamika Whitmore, 2006-07
 Anna DeForge, 2006-07

SEASON

- 51 Tamika Catchings, 2009
- 36 Tamika Catchings, 2007
- 35 Katie Douglas, 2009
- 34 Briann January, 2009
- 31 Tammy Sutton-Brown, 2009
- 28 Tamika Catchings, 2008

SERIES

- 28 Tamika Catchings vs. Detroit, 2008 ESF
 - 23 Tamika Catchings vs. Connecticut, 2007 ESF
 - 20 Tammy Sutton-Brown vs. Detroit, 2008 ESF
 - 17 Tamika Catchings vs. Phoenix, 2009 Finals
 - 17 Tamika Catchings vs. Detroit, 2009 EF
 - 17 Tamika Catchings vs. Washington, 2009 ESF

GAME

- 16 Tamika Catchings vs. Connecticut, or, 8/27/07
- 14 Tamika Catchings at Detroit, ot, 9/21/08
- 13 Tammy Sutton-Brown at Detroit, or, 9/21/08
- 11 Tamika Catchings vs. Washington, ot, 9/19/09
- 11 Tamika Catchings vs. Detroit, 9/19/08

CONSECUTIVE

- 23 Tamika Catchings, 9/19/08 to 9/21/08 (last 11 vs. Detroit, 9/19/08; first 12 at Detroit, στ, 9/21/08)
- Anna DeForge, 8/23/07 to 9/3/07 (3-3 af Connecticut, 3στ, 8/23/07; 8-8 vs. Connecticut, 8/25/07; 1-1 vs. Connecticut, στ, 8/27/07; 6-6 vs. Detroit, 8/31/07; 0-0 at Detroit, 9/2/07; 2-2 at Detroit, 9/3/07)
- 18 Tamika Whitmore, 8/17/06 to 8/27/07 (3-3 vs. Detroit, 8/17/06; 10-10 at Detroit, 8/19/06; 3-3 at Connecticut, 30T, 8/23/07; 0-0 vs. Connecticut, 8/25/07; first 2 vs. Connecticut, 07, 8/27/07)
- 17 Tamika Catchings, 9/25/09 to 10/1/09 (last 6 vs. Detroit, 9/25/09; 8-8 vs. Detroit, 8/26/09; 3-3 at Phoenix, 0T, 9/29/09; 3-3 at Phoenix, 10/1/09)
- 15 Tammy Sutton-Brown, 9/19/08 to 9/21/08 (3-3 vs. Detroit, 9/19/08; first 12 at Detroit, στ, 9/21/08)

MOST FT ATTEMPTED

CAREER

- 192 Tamika Catchings, 2002 to present
- 98 Tammy Sutton-Brown, 2007 to present
- 65 Katie Douglas, 2008 to present
- 50 Briann January, 2009 to present
- 38 Ebony Hoffman, 2005-10
 36 Tully Bevilagua, 2005-10
- 26 Tamika Whitmore, 2006-07

SEASON

- 60 Tamika Catchings, 2009
- 45 Tammy Sutton-Brown, 2009
- 43 Katie Douglas, 2009
- 41 Tamika Catchings, 200740 Briann January, 2009
- SERIES
 - 30 Tamika Catchings vs. Detroit, 2008 ESF
 - 25 Tammy Sutton-Brown vs. Phoenix, 2009 Finals
 - 24 Tamika Catchings vs. Connecticut, 2007 ESF
 - 22 Tamika Catchings vs. Phoenix, 2009 Finals
 - 21 Tammy Sutton-Brown vs. Detroit, 2008 ESF

GAME

- 17 Tamika Catchings vs. Connecticut, or. 8/27/07
- 15 Tamika Catchings at Detroit, στ, 9/21/08
- 14 Tammy Sutton-Brown at Detroit, ot, 9/21/08
- 13 Tamika Catchings vs. Detroit, 8/31/07
- 12 Tamika Catchings vs. Washington, ot, 9/19/09
- 12 Tamika Catchings vs. Detroit, 9/19/08

REBOUNDS

CAREER

- 300 Tamika Catchings, 2002 to present
- 113 Tammy Sutton-Brown, 2007 to present
- 102 Ebony Hoffman, 2005-10
- 63 Tully Bevilaqua, 2005-10
- 51 Katie Douglas, 2008 to present
- 45 Tamika Whitmore, 2006-07

SEASON

- 104 Tamika Catchings, 2009
- 66 Tamika Catchings, 2007
- 56 Tammy Sutton-Brown, 2009
- 48 Ebony Hoffman, 2009
- 37 Tamika Catchings, 2005

SERIES

- 48 Tamika Catchings vs. Phoenix, 2009 Finals
- 46 Tamika Catchings vs. Connecticut, 2007 ESF
- 32 Tamika Catchings vs. New York, 2002 ESF
- 28 Tamika Catchings vs. New York, 2002 EST
- 28 Tamika Catchings vs. Washington, 2009 ESF
- 27 Ebony Hoffman vs. Phoenix, 2009 Finals
- 26 Tamika Catchings vs. New York, 2010 ESF
- 26 Tammy Sutton-Brown vs. Phoenix, 2009 Finals

GAME

- 20 Tamika Catchings at Connecticut, 30T, 8/23/07
- 16 Tamika Catchings vs. Washington, ot, 9/19/09
- Tamika Whitmore at Connecticut, 30T, 8/23/07
 Tamika Catchings at New York, 8/18/02
- 14 Olympia Scott vs. New York, 8/16/02

OFFENSIVE REBOUNDS

CAREER

- 71 Tamika Catchings, 2002 to present
- 33 Tammy Sutton-Brown, 2007 to present
- 25 Ebony Hoffman, 2005-10
- 18 Katie Douglas, 2008 to present
- 15 Tully Bevilaqua, 2005-1015 Sheri Sam. 2007

10 SHELL SAILL,

SEASON

- 24 Tamika Catchings, 2009
- 15 Tammy Sutton-Brown, 2009
- 15 Sheri Sam, 2007
- 14 Katie Douglas, 2009

FeverBasketball.com

SERIES

- 12 Tamika Catchings vs. New York, 2002 ESF
- 10 Tamika Catchings vs. Washington, ot, 9/19/09
- 10 La'Tangela Atkinson vs. Detroit, 2006 ESF
- 10 Natalie Williams vs. Connecticut, 2005 EF

GAME

7 Natalie Williams at Connecticut, ot, 9/10/05

DEFENO	WE DEDOLING	DI GOVE	n quata
CAREER	IVE REBOUNDS	BLOCKEI CAREER	
229		32	Tammy Sutton-Brown, 2007 to present
229 80	Tamika Catchings, 2002 to present Tammy Sutton-Brown, 2007 to present	32 24	Tamika Catchings, 2002 to present
77	Ebony Hoffman, 2005-10	15	Ebony Hoffman, 2005-10
48	Tully Bevilaqua, 2005-10	12	Jessica Davenport, 2009 to present
35	Tamika Whitmore, 2006-07	9	Katie Douglas, 2008 to present
33	Katie Douglas, 2008 to present	6	Kelly Schumacher, 2002-05
SEASON		SEASON	,
80	Tamika Catchings, 2009	14	Tamika Catchings, 2009
54	Tamika Catchings, 2007	14	Tammy Sutton-Brown, 2009
41	Tammy Sutton-Brown, 2009	12	Tammy Sutton-Brown, 2007
37	Ebony Hoffman, 2009	8	Jessica Davenport, 2009
SERIES		SERIES	
41	Tamika Catchings vs. Phoenix, 2009 Finals	10	Tammy Sutton-Brown vs. Detroit, 2007 EF
38	Tamika Catchings vs. Connecticut, 2007 ESF	8	Tamika Catchings vs. Phoenix, 2009 Finals
24	Ebony Hoffman vs. Phoenix, 2009 Finals	7	Jessica Davenport vs. Phoenix, 2009 Finals
GAME	Tomiles Catabines at Connecticut, 20= 0/22/07	6	Tammy Sutton-Brown vs. Washington, 2009 ESF
18 12	Tamika Catchings at Connecticut, 30T, 8/23/07	GAME	Tammy Cutton Brown vs. Dotroit 0/21/07
12	Tamika Catchings vs. Phoenix, 10/4/09 four times (last by Tamika Catchings vs. Washington, ot,	6 4	Tammy Sutton-Brown vs. Detroit, 8/31/07 Tamika Catchings vs. Washington, ot, 9/19/09
" "	9/19/09)	4	Tammy Sutton-Brown vs. Washington, ot, 9/19/09
	717107	7	Talling Sullon-Brown vs. Washington, O1, 7/17/07
ASSISTS		PERSON	AL FOULS
CAREER		CAREER	
123	Tamika Catchings, 2002 to present	96	Tamika Catchings, 2002 to present
63	Tully Bevilagua, 2005-10	74	Tully Bevilagua, 2005-10
57	Katie Douglas, 2008 to present	72	Ebony Hoffman, 2005-10
36	Briann January, 2009 to present	64	Tammy Sutton-Brown, 2007 to present
SEASON		29	Katie Douglas, 2008 to present
54	Tamika Catchings, 2009	29	Briann January, 2009 to present
40	Katie Douglas, 2009	28	Tamika Whitmore, 2006-07
30	Briann January, 2009	SEASON	
20	Tully Bevilaqua, 2009	38	Ebony Hoffman, 2009
19	Tully Bevilaqua, 2007	34	Tamika Catchings, 2009
19	Tamika Catchings, 2007	30	Tammy Sutton-Brown, 2009
SERIES	Tamilia Catabinas va Dhaaniy 2000 Finala	25	Tully Bevilaqua, 2009
33 25	Tamika Catchings vs. Phoenix, 2009 Finals	24	Jessica Moore, 2009
18	Katie Douglas vs. Phoenix, 2009 Finals Tamika Catchings vs. Detroit, 2008 ESF	23 19	Briann January, 2009 Sheri Sam, 2007
16	Briann January vs. Phoenix, 2009 Finals	19	Tamika Whitmore, 2007
GAME	bilatiii January VS. Filoenix, 2007 Filiais	SERIES	Tallika Willillore, 2007
11	Tamika Catchings at Phoenix, 10/1/09	22	Ebony Hoffman vs. Phoenix, 2009 Finals
9	Katie Douglas at Phoenix, 10/9/09	18	Tamika Catchings vs. Phoenix, 2009 Finals
8	Tamika Catchings at Detroit, 9/23/08	15	Jessica Moore vs. Phoenix, 2009 Finals
Ü	Tanima Satorings at Botton, 7/20/00	13	Briann January vs. Phoenix, 2009 Finals
STEALS		13	Tammy Sutton-Brown vs. Detroit, 2007 EF
CAREER			
72	Tamika Catchings, 2002 to present	TURNOVI	ERS
36	Tully Bevilaqua, 2005-10	CAREER	
23	Ebony Hoffman, 2005-10	86	Tamika Catchings, 2002 to present
22	Katie Douglas, 2008 to present	52	Tammy Sutton-Brown, 2007 to present
SEASON		35	Tully Bevilaqua, 2005-10
33	Tamika Catchings, 2009	32	Katie Douglas, 2008 to present
14	Katie Douglas, 2009	29	Ebony Hoffman, 2005-10
13	Tamika Catchings, 2007	28	Tamika Whitmore, 2006-07
12	Tully Bevilaqua, 2009	SEASON	Tandles Calablana 2000
11	Ebony Hoffman, 2009	34	Tamika Catchings, 2009
11	Tully Bevilaqua, 2007	30	Tammy Sutton-Brown, 2009
SERIES	Tamika Catabinga ya Dhaaniy 2000 Finala	19	Katie Douglas, 2009
16 12	Tamika Catchings vs. Phoenix, 2009 Finals Tamika Catchings vs. Detroit, 2009 EF	18	Ebony Hoffman, 2009
12 9	Tamika Catchings vs. Detroit, 2009 EF Tamika Catchings vs. New York, 2010 ESF	18 SERIES	Tamika Whitmore, 2007
8	Tamika Catchings vs. New York, 2010 ESF Tamika Catchings vs. Detroit, 2007 EF	3ERIE3 14	Tamika Catchings vs. Phoenix, 2009 Finals
GAME	ranima odtonings vs. Donon, 2007 LI	14	Tammy Sutton-Brown vs. Phoenix, 2009 Finals
6	Tamika Catchings vs. Detroit, 9/25/09	14	Tamika Catchings vs. Detroit, 2009 EF
5	Tamika Catchings vs. Betrok, 7/25/07 Tamika Catchings at Phoenix, 10/9/09	14	Olympia Scott vs. New York, 2002 ESF
5	Katie Douglas vs. Detroit, 9/25/09	14	Tamika Whitmore vs. Connecticut, 2007 ESF
4	eight times (last by Tamika Catchings at New York, 8/26/10)	GAME	
	, , , , , , , , , , , , , , , , , , ,	8	Olympia Scott at New York, 8/20/02

Tammy Sutton-Brown owns playoff blocked shot standards for a career, season, series and single game.

PLAYOFF SCORING AND DOUBLE-DOUBLE PERFORMANCES

FEVER TOP SCORING PERFORMANCES

PLAYER	FG-A	FT-A	TP
Tamika Whitmore, at Detroit, 8/19/06	15-25	4-4	41
Katie Douglas, at Phoenix, 9/29/09	12-21	2-2	30
Tamika Catchings, at Detroit, 9/2/07	6-13	16-17	30
Tamika Catchings, vs. Connecticut, 8/27/07	6-13	16-17	30
Tamika Catchings, vs. New York, 8/16/02	11-19	3-4	29
Ebony Hoffman, at Phoenix, 9/29/09	12-14	1-1	27
Tamika Catchings, at Detroit, 9/21/08	5-11	14-15	27
Anna DeForge, vs. Connecticut, 8/25/07	8-11	8-8	26
Katie Douglas at New York, 9/1/10	8-13	5-5	24
Tamika Catchings, vs. Phoenix, 10/7/09	11-17	2-2	24
Tamika Whitmore, at Detroit, 9/2/07	9-22	2-3	24
Tamika Whitmore, vs. Connecticut, 8/27/07	9-22	2-3	24
Tammy Sutton-Brown, at Phoenix, 10/9/09	8-13	6-9	22
Tamika Catchings, vs. Detroit, 8/31/07	5-15	10-13	22
Tamika Catchings at New York, 9/1/10	8-18	3-4	21
Tamika Catchings, at Connecticut, 9/10/05	8-18	4-4	21
Tammy Sutton-Brown, at Detroit, 9/23/08	8-12	4-4	20
Tamika Catchings, at New York, 8/18/02	7-14	5-5	20

FEVER DOUBLE-DOUBLE PERFORMANCES

2010

Tamika Catchings, vs. New York, 8/29/10 (17 points, 13 rebounds)

2009

Tamika Catchings, vs. Phoenix, 10/7/09 (24 points, 12 rebounds)
Tamika Catchings, vs. Phoenix, 10/4/09 (14 points, 12 rebounds)
* Tamika Catchings, at Phoenix, 10/1/09 (19 points, 11 assists)

2008

Tamika Catchings, at Detroit, 9/21/08 (27 points, 10 rebounds) Ebony Hoffman, at Detroit, 9/21/08 (15 points, 12 rebounds)

<u> 2007</u>

Tammy Sutton-Brown, at Detroit, 9/4/07 (17 points, 10 rebounds)
Tamika Catchings, at Detroit, 9/2/07 (30 points, 13 rebounds)
Tamika Catchings, vs. Detroit, 8/31/07 (22 points, 11 rebounds)
Tamika Catchings, vs. Connecticut, 8/27/07 (30 points, 13 rebounds)
Tamika Catchings, vs. Connecticut, 8/25/07 (15 points, 13 rebounds)
Tamika Whitmore, at Connecticut, 8/23/07 (24 points, 14 rebounds)
Tamika Catchings, at Connecticut, 8/23/07 (14 points, 20 rebounds)

2006

Tamika Whitmore, at Detroit, 8/19/06 (41 points, 10 rebounds)

2005

Natalie Williams, at Connecticut, 9/10/05 (17 points, 11 rebounds) Natalie Williams, vs. New York, 9/1/05 (13 points, 10 rebounds) Tamika Catchings, vs. New York, 9/1/05 (19 points, 12 rebounds) Tamika Catchings, at New York, 8/30/05 (19 points, 12 rebounds)

2002

Tamika Catchings, at New York, 8/18/02 (20 points, 14 rebounds) Tamika Catchings, vs. New York, 8/16/02 (29 points, 11 rebounds)

OPPONENT TOP SCORING PERFORMANCES

PLAYER	FG-A	FT-A	TP
Cappie Pondexter, at New York, 9/1/10	12-24	4-4	30
Deanna Nolan, at Detroit, 9/4/07	11-21	1-1	30
Cappie Pondexter, at New York, 8/26/10	9-23	5-6	28
Katie Douglas, vs. Connecticut, 8/27/07	9-19	4-5	27
Diana Taurasi, at Phoenix, 10/9/09	7-15	8-8	26
Nykesha Sales, at Connecticut, 8/23/07	8-17	6-8	25
Cappie Pondexter, vs. New York, 8/29/10	8-22	7-7	24
Cappie Pondexter, at Phoenix, 10/9/09	11-20	0-0	24
Deanna Nolan, at Detroit, 9/2/07	8-18	4-4	24
Taj McWilliams-Franklin, vs. Connecticut, 9/8/05	7-14	9-9	24
Tamika Whitmore, at New York, 8/18/02	10-12	3-4	24
Cappie Pondexter, vs. Phoenix, 10/4/09	11-22	0-0	23
Cappie Pondexter, at Phoenix, 9/29/09	8-14	6-7	23
Penny Taylor, at Phoenix, 9/29/09	7-10	7-8	23
Cheryl Ford, at Detroit, 8/19/06	10-15	3-5	23
Cappie Pondexter, vs. Phoenix, 10/7/09	7-15	7-8	22
Diana Taurasi, at Phoenix, 9/29/09	5-17	9-11	22
Deanna Nolan, vs. Detroit, 9/19/08	8-11	2-2	22
Asjha Jones, vs. Connecticut, 8/27/07	10-18	1-2	21
Lindsay Whalen, vs. Connecticut, 8/27/07	9-20	1-2	21
Deanna Nolan, at Detroit, 9/23/08	9-19	1-1	21
Essence Carson, vs. New York, 8/29/10	9-19	0-0	20
Diana Taurasi, at Phoenix, 10/1/09	7-22	4-5	20
Asjha Jones, at Connecticut, 8/23/07	9-22	1-1	20
Plenette Pierson, at Detroit, 8/19/06	6-11	8-13	20
Tori Phillips, at New York, 8/18/02	8-11	4-7	20

OPPONENT DOUBLE-DOUBLE PERFORMANCES

2010

Taj McWilliams-Franklin, at New York, 8/26/10 (15 points, 10 rebounds)

2009

2008 none

2007

Plenette Pierson, vs. Detroit, 8/31/07 (19 points, 10 rebounds) Cheryl Ford, vs. Detroit, 8/31/07 (15 points, 11 rebounds) Lindsay Whalen, vs. Connecticut, 8/27/07 (21 points, 10 rebounds) Łindsay Whalen, at Connecticut, 8/23/07 (13 points, 10 assists) Margo Dydek, at Connecticut, 8/23/07 (11 points, 11 rebounds) Asjha Jones, at Connecticut, 8/23/07 (20 points, 10 rebounds)

200

Cheryl Ford, at Detroit, 8/19/06 (23 points, 10 rebounds) Cheryl Ford, vs. Detroit, 8/17/06 (11 points, 10 rebounds)

^{*} indicates double-double in points and assists

^{*} indicates double-double in points and assists

OPPONENT SINGLE-GAME TEAM PLAYOFF RECORDS

MOST POINTS SCORED

GAME

120, Phoenix, ot, 9/29/09

98. Detroit. 8/19/06

94, Phoenix, 10/9/09

93, Connecticut, 30T, 8/23/07

90. Phoenix. 10/7/09

HALF

60, Detroit (2nd), 8/19/06

56. Phoenix (1st), 9/29/09

51, Phoenix (1st), 10/9/09

49, Phoenix (1st), 10/7/09

49. Phoenix (2nd), 9/29/09

OUARTER

35, Detroit (4th), 8/19/06

33, Phoenix (1st), 10/7/09

31, Phoenix (1st), 9/29/09

30, Phoenix (2nd), 10/4/09 30, Detroit (1st), 9/23/08

OVERTIME

17, Connecticut, ot, 9/10/05

15, Phoenix, ot, 9/29/09

FEWEST POINTS SCORED

GAME

50. New York. 9/1/05

51. New York. 8/30/05

HALF

16, New York (1st), 9/1/05 23. Connecticut (2nd), or, 9/10/05

QUARTER

8, Detroit (3rd), 9/21/08

8. Connecticut (2nd), 8/25/07

9, Detroit (4th), 9/2/07

MOST FG MADE

35, Detroit, 8/19/06

35, Connecticut, 3oT, 8/23/07

FEWEST FG MADE

17, New York, 9/1/05

MOST FG ATTEMPTED

95. Connecticut, 3or, 8/23/07

79. Phoenix. 10/4/09

76, Phoenix, ot, 9/29/09

74, Washington, ot, 9/19/09

73. four times (last by Phoenix, 10/1/09)

FEWEST FG ATTEMPTED 46. New York, 8/30/05

46, Connecticut, 9/8/05

HIGHEST FG PERCENTAGE

.593, New York (32-54), 8/18/02

.528, Detroit (28-53), 9/19/08

LOWEST FG PERCENTAGE

.354, New York (17-48), 9/1/08

.368, Connecticut (35-95), 3oT, 8/23/07

MOST 3-POINT FG MADE

12, Phoenix, ot, 9/29/09

10. Phoenix, 10/9/09 10. Phoenix, 10/7/09

9. New York, 8/26/10

9. Connecticut, ot. 8/27/07

FEWEST 3-POINT FG MADE

2, New York, 8/16/02

2, Detroit, 8/19/06

MOST 3-POINT FG ATTEMPTED

28, Connecticut, 3oT, 8/23/07

24. Phoenix. 10/7/09

23. Phoenix. 10/1/09

22, Phoenix, ot, 9/29/09

21. New York, 8/26/10

21. Connecticut. ot. 8/27/07

FEWEST 3-POINT FG ATTEMPTED

6. Detroit. 8/19/06

HIGHEST 3-POINT FG PERCENTAGE

.600, Detroit (6-10), 9/2/07

.588, Phoenix (10-17), 10/9/09

.545, Phoenix (12-22), ot, 9/29/09

.545, Detroit (6-11), 9/19/08

LOWEST 3-POINT FG PERCENTAGE

.150, Connecticut (3-20), 8/25/07

.176, Phoenix (3-17), 10/4/09

.176, Washington (3-17), ot, 9/19/09

.182, New York (2-11), 8/16/02

MOST FT MADE

32, Phoenix, ot, 9/29/09

26. Detroit. 8/19/06 25. Connecticut. 9/8/05

24, Phoenix, 10/9/09

24. Connecticut, ot. 9/10/05

FEWEST FT MADE

6, New York, 8/20/02

7, Connecticut, ot, 8/27/07

8, Detroit, 8/31/07

MOST FT ATTEMPTED

40, Detroit, 8/19/06

38. Phoenix, ot. 9/29/09

32, Connecticut, ot, 9/10/05

32. Connecticut. 9/8/05

FEWEST FT ATTEMPTED

9. New York, 8/20/02

10. Connecticut, ot. 8/27/07

HIGHEST ET PERCENTAGE

.960. Phoenix (24-25), 10/9/09 .952, Detroit (20-21), ot, 9/21/08

.941, Detroit (16-17), 9/23/08

LOWEST FT PERCENTAGE

.471, Detroit (8-17), 8/31/07

.650, Detroit (26-40), 8/19/06

.650, Detroit (13-20), 9/2/07

MOST REBOUNDS

48, Connecticut, 3oT, 8/23/07

47. Detroit. 9/3/07

43, Washington, ot, 9/19/09

43. Detroit. 8/31/07

43. Detroit. 9/2/07

FEWEST REBOUNDS

20. New York. 8/30/05

24, New York, 8/16/02

OPPONENT SINGLE-GAME TEAM PLAYOFF RECORDS

MOST ASSISTS

27, Connecticut, 3oT, 8/23/07

24, Detroit, 8/19/06

FEWEST ASSISTS

7, New York, 8/29/10

9. New York, 9/1/05

MOST STEALS

11, Washington, ot, 9/19/09

10, Detroit, 9/23/08

10, New York, 8/20/02

10, Connecticut, 3oT, 8/23/07

FEWEST STEALS

1, Detroit, 8/31/07

2, New York, 9/1/05

MOST BLOCKED SHOTS

9, Phoenix, 10/1/09

8, Detroit, 9/23/09

7, three times (last by Phoenix, 10/9/09)

FEWEST BLOCKED SHOTS

0, Detroit, 9/23/08

0, New York, 8/20/02

MOST TURNOVERS

24, Detroit, 9/26/05

24. Detroit, 9/25/05

23, Washington, ot, 9/19/09

20, Detroit, 9/19/08

FEWEST TURNOVERS

6, New York, 8/18/02

10, Detroit, 8/31/07

10, Detroit, 8/19/06 10, New York, 8/30/05

The Indiana Fever reached at least the Eastern Conference Finals in 2005, 2007 and 2009.

OPPONENT SINGLE-GAME INDIVIDUAL PLAYOFF RECORDS

MOST POINTS SCORED

GAME

- 30 Cappie Pondexter, New York, 9/1/10
- 30 Deanna Nolan, Detroit, 9/3/07
- 28 Cappie Pondexter, New York, 8/26/10
- 27 Katie Douglas, Connecticut, ot, 8/27/07
- Diana Taurasi, Phoenix, 10/9/09 26
- 25 Katie Douglas, Connecticut, 3ot, 8/23/07
- 24 five times (last by Cappie Pondexter, New York, 8/29/10)

HALF

- 23 Cappie Pondexter, New York (1st), 8/26/10
- 20 Deanna Nolan, Detroit (1st), 9/3/07
- Cappie Pondexter, New York (1st), 9/1/10 19
- 18 Penny Taylor, Phoenix (1st), 9/29/09 16
- Shavonte Zellous, Detroit (1st), 9/23/09
- Deanna Nolan, Detroit (1st), 9/23/08 16

QUARTER

- Cappie Pondexter, New York (2nd), 8/26/10 15
- 15 Deanna Nolan, Detroit (2nd), 9/2/07
- Diana Taurasi, Phoenix (2nd), 10/9/09 13
- Shavonte Zellous, Detroit (2nd), 9/23/09 12
- 12 Lindsay Whalen, Connecticut (1st), 8/27/07

OVERTIME

- Cappie Pondexter, Phoenix, 9/29/09
- 5 Katie Douglas, Connecticut, 9/10/05
- Lindsay Whalen, Connecticut (2nd), 8/23/07 5

MOST FG MADE

- 12 Cappie Pondexter, New York, 9/1/10
- Cappie Pondexter, Phoenix, 10/9/09
- Cappie Pondexter, Phoenix, 10/4/09
- 11 Deanna Nolan, Detroit, 9/3/07
- three times (last by Asjha Jones, Connecticut, ot, 8/27/07) 10

MOST FG ATTEMPTED

- Cappie Pondexter, New York, 9/1/10 24
 - 23 Cappie Pondexter, New York, 8/26/10
 - 22 Capie Pondexter, New York, 8/29/10
 - 22 Cappie Pondexter, Phoenix, 10/4/09
 - 22 Diana Taurasi, Phoenix, 10/1/09
- 22 Asjha Jones, Connecticut, 3oT, 8/23/07
- 21 Katie Douglas, Connecticut, 3or, 8/23/07
- 21 Deanna Nolan, Detroit, 9/3/07

MOST 3-POINT FG MADE

- 7 Deanna Nolan, Detroit, 9/3/07
- Cappie Pondexter, New York, 8/26/10
- Katie Douglas, Connecticut, ot. 8/27/07
- 4 five times (last by Diana Taurasi, Phoenix, 10/9/09)

MOST 3-POINT FG ATTEMPTED

- Katie Douglas, Connecticut, 3ot, 8/23/07
- 12 Katie Douglas, Connecticut, ot, 8/27/07
- Cappie Pondexter, New York, 8/26/10
- 10 Diana Taurasi, Phoenix, 10/1/09
- 10 Katie Smith, Detroit, ot, 9/21/08

MOST FT MADE

- 10 Shavonte Zellous, Detroit, 9/23/09
- 9 Diana Taurasi, Phoenix, ot, 9/29/09
- Q Taj McWilliams-Franklin, Connecticut, 9/8/05

MOST FT ATTEMPTED

- 13 Plenette Pierson, Detroit, 8/19/06
- Swin Cash, Detroit, 8/19/06
- 11 Diana Taurasi, Phoenix, ot, 9/29/09
- Shavonte Zellous, Detroit, 9/23/09 11

MOST REBOUNDS

- Cheryl Ford, Detroit, 9/3/07 15
- Monique Currie, Washington, ot, 9/19/09 14
- 13 Cheryl Ford, Detroit, 9/25/09
- Taj McWilliams-Franklin, New York, 9/1/10 11
- Janel McCarville, New York, 8/29/10 11
- Margo Dydek, Connecticut, 3oT, 8/23/07 11
- 11 Cheryl Ford, Detroit, 9/26/09
- 11 Cheryl Ford, Detroit, 8/31/07

MOST ASSISTS

- Lindsay Whalen, Connecticut, 30T, 8/23/07 10
- Teresa Weatherspoon, New York, 8/18/02

MOST STEALS

- Katie Douglas, Connecticut, 3oT, 8/23/07
- Monique Currie, Washington, ot, 9/19/09

MOST BLOCKED SHOTS

- Diana Taurasi, Phoenix, 10/1/09 4
- Taj McWilliams-Franklin, Detroit, ot, 9/21/08
- Plenette Pierson, Detroit, 8/31/07

MOST TURNOVERS

- Katie Douglas, Connecticut, ot, 8/27/07
- Taj McWilliams-Franklin, New York, 9/1/10 6
- 6 Kara Braxton, Detroit, 9/25/09
- 6 Alexis Hornbuckle, Detroit, 9/25/09
- 6 Lindsey Harding, Washington, ot, 9/19/09

FRANCHISE HISTORY



Community



JUNE 7, 1999

Indianapolis, Miami, Portland and Seattle awarded WNBA expansion franchises to begin play in 2000.

JUNE 25, 1999

Sold 1,000th season ticket to Dorothy Mengering, the mother of late-night talk show host David Letterman.

JULY 22, 1999

Hired Kelly Krauskopf as the team's first Chief Operating Officer. Krauskopf becomes the highest-ranking female front office executive at any of the city's professional sports franchises.

JULY 30, 1999

Sold 2,000th season ticket to Indianapolis 500 veteran racecar driver Lyn St. James. "When the WNBA was initially launched in 1997, I was actually surprised that Indianapolis, with its tremendous basketball tradition and the support that surrounds basketball here, was not one of the cities on the list," St. James said. "I am certainly pleased to see that Indianapolis has now been awarded a franchise, and I am confident that the team will be embraced by the loyal basketball fans in Indiana."

AUGUST 13, 1999

Sold 3,000th season ticket to San Diego Padres' All-Star outfielder Tony Gwynn, just days after he became the 22nd player in Major League Baseball history to reach the 3,000-hit plateau. "I was glad to hear that Indiana was awarded a franchise," Gwynn said, who has a home in Indianapolis. "I have seen first hand how kids look up to professional athletes. My wife and I are looking forward to the opportunity for our kids to watch these WNBA players, who are not only great athletes, but great role models."

AUGUST 17, 1999

Named Nell Fortner as the team's first head coach and general manager. Already committed to the U.S. women's national team through the 2000 Olympic Games, Fortner is scheduled to join the team in 2001, following her Olympic commitment.

AUGUST 27, 1999

Sold 4,500th season ticket to Grammy Award-winning recording artist and Anderson, Ind., native Sandi Patty. "I have come to love and respect women's sports, and I think this is a wonderful opportunity for Indianapolis and the state of Indiana," Patty said. The team also announces its 2000 individual game ticket prices a press conference at Market Square Arena. The average ticket price to attend a WNBA game at Conseco Fieldhouse will be \$13, with prices ranging from \$5 to \$85.

SEPTEMBER 23, 1999

Sold 5,000th season ticket to Indiana Pacers Head Coach Larry Bird. "I think Indiana's WNBA franchise will be a huge success, and I'm happy to be a part of helping to ensure that success," Bird said. "Indiana fans love their basketball and I think they will embrace the WNBA team and the high quality of play it will bring to Indiana." Bird said.

OCTOBER 1, 1999

Sold 5,500th season ticket to former U.S. Senator Birch Bayh, enabling the franchise to meet the league's minimum goal two weeks ahead of schedule. Said Bayh, "I have long believed that both our daughters and our sons need to experience the benefits

that come with participating in sporting activities." Bayh introduced the 1972 Title IX law, which provided equal opportunities for female participation in athletics.

OCTOBER 12, 1999

WNBA President Val Ackerman visits Indianapolis as the guest speaker at a WNBA corporate luncheon. Ackerman speaks to 220 corporate representatives at The Columbia Club on Monument Circle.

OCTOBER 20, 1999

Named Hall-of-Famer Anne Donovan as the team's head coach for the 2000 season. Donovan will coach the team in the absence of Fortner and become the team's lead assistant coach upon Fortner's return.

NOVEMBER 15, 1999

Awarded the first pick in the 2000 WNBA Expansion Draft in a random drawing at the WNBA League Meetings when the team's designated ping-pong ball was the first out of the selection receptacle.

DECEMBER 15, 1999

Selected Gordana Grubin (Los Angeles) with the first pick, Sandy Brondello (Detroit) with the eighth pick, Nyree Roberts (Washington) with the ninth pick, Kara Wolters (Houston) with the 16th pick, Rita Williams (Washington) with the 17th pick and Chantel Tremitiere (Utah) with the 24th pick in the 2000 WNBA Expansion Draft. Acquired Stephanie White from Miami, in exchange for Sandy Brondello and a first-round pick in the 2000 WNBA Draft. Acquired Monica Maxwell from Washington, in exchange for selecting Nyree Roberts and a fourth-round pick in the 2000 WNBA Draft.

DECEMBER 17, 1999

Unveiled team name and logo before 300 in attendance at the Arts Garden in Circle Centre Mall. Pacers Sports & Entertainment President Donnie Walsh, Fever Chief Operating Officer Kelly Krauskopf, Head Coach Anne Donovan, Indianapolis Mayor Stephen Goldsmith and Stephanie White speak at the unveiling.

APRIL 28, 2000

Chris Denari was named the team's first radio and television playby-play announcer.

APRIL 29, 2000

Local tryouts conducted at Butler University's Hinkle Fieldhouse, with over 200 women competing with hopes of landing a spot on the 11-player Fever roster. After two days of basketball, one player, Texlin Quinney from Buffalo, N.Y., made the final cut and found herself on the Fever's opening day roster.

MAY 1, 2000

Members of the media get their first glimpse of the new WNBA franchise as the morning begins with media day. Later that day, the team opens training camp and holds its first practice on Emmis Court in Conseco Fieldhouse. Karen Wilkins, Shantel Hardison, Monick Foote, Stacey Lovelace, Katasha Artis, Donna Harrington, Alicia Thompson and Texlin Quinney are assigned to the Fever by the WNBA.

The Fever's home opener in its 10th anniversary season (2009) was exactly 10 years to the day after the franchise was founded.

MAY 10, 2000

Conducted first public practice on the main court of Conseco Fieldhouse. Following the 40-minute practice session, fans remained to watch the Indiana Pacers at Philadelphia 76ers in Game 3 of the NBA Eastern Conference Semifinals. The game was broadcast live on the Conseco Fieldhouse scoreboard.

MAY 20, 2000

First preseason game features a Purdue University reunion at Mackey Arena, as the Fever host the Orlando Miracle at West Lafayette. Orlando is coached by Carolyn Peck, who had been the head coach of the 1999 National Champion Purdue women's team that included current Fever player Stephanie White.

MAY 26, 2000

Concluded a four-game preseason schedule with a win at Orlando. Indiana finishes the preseason with a 1-3 mark after dropping its first three games - two to Sacramento and one to Orlando.

MAY 28, 2000

The Fever's inaugural season opening-day roster: Usha Gilmore, Donna Harrington, Monica Maxwell, Stephanie White, Texlin Quinney, Jurgita Streimikyte, Alicia Thompson, Chantel Tremitiere, Beverly Williams, Rita Williams and Kara Wolters.

JUNE 1, 2000

First regular season game in franchise history takes place at Miami. The nationally televised game airs on Lifetime Television for Women. The Fever trailed most of the game until a Rita Williams' 3-pt FG with 2:48 remaining gives the franchise its first lead and its first victory, 57-54.

JUNE 3, 2000

Orlando visits Indianapolis for the first WNBA regular season game ever played at Conseco Fieldhouse. Indiana relinquishes a nine-point halftime lead, and Orlando wins the game, 88-82.

JUNE 5, 2000

Indiana beats Miami for the second time in three games to open its inaugural season, recording its first win at Conseco Fieldhouse, 80-59

JULY 24, 2000

Charlotte defeats Indiana 82-78 in the first overtime game in franchise history.

AUGUST 9, 2000

First WNBA season concludes with a 67-51 win over Charlotte as 11,701 fans visit Conseco Fieldhouse on Fan Appreciation Night.

APRIL 20, 2001

With the first of five draft selections, Indiana selects Tamika Catchings with the No. 3 pick in the 2001 WNBA Draft.

JUNE 1, 2002

After missing all of the 2001 season due to a college injury, Tamika Catchings makes her pro debut in a 79-62 opening win over the Shock.

<u>JUNE 8, 2002</u>

In the fifth game of her pro career, Catchings nets a franchise-record 32 points in a win over the Liberty.

JULY 3, 2002

Rookie sensation Tamika Catchings sets a Fever record with 6-of-6 shooting from beyond the 3-point arc during an overtime loss at Orlando.

JULY 20, 2002

Indiana finished the season 9-4 after its July 20 trade to bring point guard Coquese Washington from the Houston Comets. With Washington in the starting lineup, Indiana went 7-3 down the stretch, including wins in six of its final seven regular season games.

JULY 26, 2002

En route to a WNBA record 94 steals for the season, Catchings tied a league record with nine steals during a 73-63 home win over Minnesota.

AUGUST 7, 2002

Indiana notched what was a franchise record fourth straight win with a 70-63 victory over Orlando to keep the Fever in playoff contention. Tamika Catchings matched her own season high and franchise record with 32 points in the win.

AUGUST 13, 2002

Clinched the first playoff berth in franchise history with a 60-56 win at Cleveland on the final day of the regular season.

AUGUST 16, 2002

Defeated New York, 73-55, in Game 1 of the First Round of the 2002 WNBA Playoffs – the first playoff game in Fever history. Tamika Catchings scores 29 points at Conseco Fieldhouse. Catchings was honored as the WNBA's Rookie of the Year in a pregame ceremony.

AUGUST 18, 2002

Lost to New York, 84-65, in Game 2 of the first-round series of the 2002 WNBA Playoffs. It was the first road playoff game in franchise history. New York's victory tied the series, 1-1.

AUGUST 20, 2002

Lost the decisive Game 3 of the first-round series of the 2002 WNBA Playoffs at New York, 75-60. New York won the series, 2-1.

MAY 29, 2003

Sold franchise-record 18,345 tickets for the home opener against the Washington Mystics. Indiana won 71-60 before a national TV audience on ABC-TV and the first sellout in franchise history.

JUNE 26, 2003

Defeated Connecticut, 94-90, in the first double-overtime game in franchise history. Indiana defeated the Sun during the Fever's first visit to Mohegan Sun Arena and registered a single-game scoring record.

JULY 10, 2003

Defeated New York, 76-69, to stay undefeated (8-0) at home and extend home court win streak to a franchise-record 13 games dating to 2002.

JULY 23, 2003

Defeated San Antonio, 81-47, at Conseco Fieldhouse to record the largest margin of victory, 34 points, in franchise history.

SEPTEMBER 26, 2003

Nell Fortner resigned as head coach and general manager. Kelly Krauskopf assumed general manager duties.

DECEMBER 3, 2003

Participating in the WNBA Draft Lottery, Indiana improved its draft position in the 2004 WNBA Draft by moving from the No. 5 selection to the No. 3 pick.

DECEMBER 11, 2003

Named Brian Winters as head coach.

JUNE 25, 2004

Defeated the Los Angeles Sparks for the first time in franchise history, posting a 71-67 win at Conseco Fieldhouse.

Kelly Miller scored 18 points to lead the Fever to a 70-62 win against the Houston Comets. The win was Indiana's first against the Houston franchise.

JULY 16, 2004

Claimed first place in the Eastern Conference for the first time in franchise history after an 85-73 victory over Detroit.

SEPTEMBER 4, 2004

Routed Washington, Minnesota and Washington again by a combined 52 points - the largest three-game victory margin in franchise history - to claim a share of the Eastern Conference lead.

SEPTEMBER 19, 2004

Fell to Eastern Conference champion Connecticut, losing a fourth straight game to finish the season with a 15-19 record. Tamika Catchings scored a season-high 30 points, including 21 in the second half

SEPTEMBER 27, 2004

Kelly Miller and Connecticut's Wendy Palmer named co-recipients of the WNBA's Most Improved Player Award.

OCTOBER 8, 2004

Tamika Catchings received All-WNBA honors for a third consecutive season. Catchings was named to the All-WNBA Second Team.

DECEMBER 1, 2004

Moved to the No. 2 pick of the 2005 WNBA Draft after entering the WNBA Draft Lottery in the No. 3 position, marking the second consecutive year the team moved up in the draft lottery.

APRIL 21, 2005

Announced retirement of Stephanie White. White was the lone remaining player from the Fever's inaugural season roster.

Kelly Miller's 3-point play with 0.9 seconds remaining lifted the Fever past New York, 62-59, in one of the most dramatic finishes in franchise history. Miller's running right-hander through the lane broke a tie as Indiana stayed unbeaten at home (4-0).

JUNE 20, 2005

Tamika Catchings earned her sixth WNBA Player of the Week award. After scoring 20 points with a career-high 16 rebounds, plus eight assists and six steals against Detroit, her steal helped secure a win against Charlotte one night later. She scored 12 points with four assists and four rebounds against the Sting, and in a loss to Washington, she scored 20 points with 15 rebounds.

JULY 9, 2005

The leading vote-getter in the Eastern Conference, Tamika Catchings started her third WNBA All-Star Game and finished with 18 points, six rebounds, two assists and two steals.

JULY 18, 2005

For the second time in 2005, Tamika Catchings was named the WNBA's Player of the Week. In leading the Fever to three straight wins, she posted 18 points, nine rebounds and eight steals in a win over rival Connecticut. Two nights later, she posted her third double-double of the season with 20 points and 14 boards against Detroit. She capped the week with 21 points, four rebounds and four assists – and helped preserve a 59-58 road win at Detroit.

AUGUST 14, 2005

Broke the franchise record for wins in a season after a 62-56 victory at Phoenix. It was the Fever's 17th win in 2005.

AUGUST 18, 2005

Defeated Washington, 67-57, to secure a playoff berth for the second time in franchise history.

AUGUST 22, 2005

For the third time in 2005 and the eighth time in her career, Tamika Catchings earned the WNBA's Player of the Week award. She shot 9-of-11 with 23 points in a win over Washington and followed with 18 points and 16 rebounds in a win over Charlotte.

AUGUST 23, 2005

In a preview to the Eastern Conference Finals, the Fever won its fourth straight game and secured the No. 2 seed in the WNBA Playoffs while defeating Connecticut on the road, 69-63. The win put Indiana eight games above .500 for the first time in its history.

AUGUST 30, 2005

Defeated New York, 63-51, in Madison Square Garden in Game 1 of the First Round of the 2005 WNBA Playoffs, for the first road playoff victory in franchise history.

SEPTEMBER 1, 2005

Defeated New York, 58-50, in Conseco Fieldhouse to sweep the first-round playoff series, 2-0, and advance to the Eastern Conference Finals for the first time in franchise history. Tamika Catchings and Natalie Williams both had double-doubles. Catchings honored as the WNBA's Defensive Player of the Year and named to the WNBA's All-Defense First Team, along with Tully Bevilaqua.

SEPTEMBER 8, 2005

Lost to Connecticut, 73-68, in Conseco Fieldhouse in Game 1 of the Eastern Conference Finals. Sun take the series lead 1-0.

SEPTEMBER 10, 2005

Indiana lost Game 2 of the Eastern Conference Finals at Connecticut, 77-67. Natalie Williams capped her pro career with 11 rebounds with a season-high 17 points.

When the Fever set the franchise record for wins in 2005, it was the first of three straight seasons with identical 21-13 records.

JULY 12, 2006

Tamika Catchings was the WNBA's leading vote-getter for the WNBA All-Star Game, but is held from participation because of injury. Teammate Tamika Whitmore attended her first All-Star Game, scoring nine points in an East victory.

JULY 29, 2006

Despite a home loss to Washington, the Fever clinched its third playoff berth, and its second in two seasons. With eight games and two weeks remaining in the regular season, it was the earliest that Indiana had ever clinched a playoff spot.

AUGUST 11, 2006

Anna DeForge scored 20 points to pace the Fever in an 87-68 win at Connecticut, matching the club record with its 21st victory of the season. At 21-12, it also marked the first time in franchise history that the club moved nine games over .500.

AUGUST 17, 2006

Tamika Catchings named WNBA Defensive Player of the Year for a second straight season. She joined Tully Bevilaqua on the WNBA All-Defense First Team.

AUGUST 19, 2006

Tamika Whitmore posted one of the most memorable games in WNBA Playoff history by scoring a record 41 points in a Game 2 loss at Detroit. Whitmore had 16 points by halftime, added 15 points in the third and 10 in the fourth quarter as the Fever fel short in a 98-83 decision to close the first round of the playoffls with Tamika Catchings injured much of the second half, Whitmore was virtually unstoppable. She finished 15-of-25 shooting and was 10-of-10 at the foul line. She also added a team-high 10 rebounds.

JULY 15, 2007

Paced by starters Anna DeForge and Tamika Catchings and joined by Tammy Sutton-Brown, the Fever was represented by three players in the WNBA All-Star Game – the most in its history. DeForge's jumper with 39 seconds remaining iced the East's win. Catchings finished with 15 points and 11 rebounds.

JULY 18, 2007

Following a 75-74 home defeat of the Chicago Sky, the Fever moved to 16-4 overall and claimed the best 20-game record in the history of the Eastern Conference. The win capped a franchise-record six-game win streak and gave the Fever the best record in the WNBA. The Fever's afternoon crowd of 10,542 was its best daytime crowd in history.

AUGUST 23, 2007

Connecticut beat Indiana 93-88, at Connecticut, in what was the first triple overtime game in WNBA Playoffs history. Indiana was led by Anna DeForge's 31 points and Tamika Catchings' 20 rebounds. It was Catchings' first game since July 20.

AUGUST 27, 2007

In a decisive Game 3 of a first-round playoff series with Connecticut, Indiana staged the largest comeback in WNBA Playoffs history to advance to the Eastern Conference Finals. Trailling by 22 in the second quarter, the Fever rallied and sent the game into overtime. Tamika Catchings led the assault with 30 points, 13 rebounds and six assists.

AUGUST 31, 2007

A home crowd of 9,623 was the best in Fever playoff history, and a 75-65 win over the Detroit Shock gave the Fever its first-ever lead in a conference finals series.

DECEMBER 12, 2007

Lin Dunn named the fourth head coach in Fever history.

FEBRUARY 19, 2008

Fever GM Kelly Krauskopf announced a blockbuster trade with the Connecticut Sun that brought Indianapolis native, Purdue All-American and 2006 All-Star Game MVP Katie Douglas back to her hometown.

MAY 27, 2008

With Katie Douglas scoring 23 points in a nationally televised game on ESPN2, the Fever handed conference rival Connecticut its largest home defeat in history, 75-46, at Mohegan Sun Arena. It was Douglas' first game against her former team.

MAY 29, 2008

Katie Douglas scored 20 points in a fourth straight game to begin her Fever career, while leading Indiana to an 82-78 doubleovertime victory over Los Angeles. The teams combined for a league-record 27 blocked shots.

JUNE 15, 2008

After nine months of rehabilitation following a torn Achilles' tendon, Tamika Catchings made her 2008 debut during a home loss to San Antonio.

JUNE 24, 2008

Tamika Catchings became the first recipient of the Dawn Staley Leadership Award, recognizing the player who best exemplifies the characteristics of a leader in the community and reflects Staley's leadership, spirit, charitable efforts and love for the game.

JUNE 26, 2008

In what was the longest game in Fever history, Indiana fell 102-96 to the New York Liberty, in three overtimes at Madison Square Garden. Ebony Hoffman scored a career-high 26 points.

JULY 10, 2008

In anticipation of its outdoor game in New York, the Fever conducted an early evening outdoor practice with sunshine and 90-degree temperatures beating down upon the Fever's hardwood court, re-located to a parking lot one block south of Conseco Fieldhouse.

JULY 19, 2008

Indiana beat New York 71-55 in the Liberty Outdoor Classic, in what was the first regular season pro basketball game ever played outdoors. Under the lights and beneath a clear July sky at Arthur Ashe Stadium, Katie Douglas scored 20 points before 19,393 fans – the largest crowd ever to attend a Fever game.

JULY 27, 2008

Snapping a three-game road losing streak, Indiana outlasted defending WNBA champion Phoenix with an 88-84 win behind 25 points from Tamika Catchings.

AUGUST 23, 2008

Two Fever players captured medals in the 2008 Olympics in Beijing, China. Tamika Catchings captured a second Olympic gold medal as the United States beat Australia, 92-65. Tully Bevilaqua earned her first Olympic medal, a silver.

AUGUST 30, 2008

For the first time in Fever history, three players score 20 points in the same game. Tamika Catchings had 23 points. Katie Douglas and Tammy Sutton-Brown each scored 21. Indiana downed Atlanta, 87-72.

SEPTEMBER 2, 2008

Indiana all but secured its fourth straight playoff berth by overcoming a halftime deficit and downing the Washington Mystics, 79-68, at the Verizon Center. Tamika Catchings finished with a season-high 26 points.

SEPTEMBER 14, 2008

Indiana set a team scoring record during a 103-89 win over Phoenix to end the regular season. Three players finished with at least 20 points: Tammy Sutton-Brown had 26, followed by 24 from Katie Douglas and 20 from Ebony Hoffman.

SEPTEMBER 19. 2008

Capping a season in which she averaged 10.4 points and 7.8 rebounds, Ebony Hoffman was named the WNBA's Most Improved Player. Hoffman finished fourth in the WNBA in rebounding and second in 3-point field goal percentage.

SEPTEMBER 21, 2008

Behind 27 points and 10 rebounds from Tamika Catchings, Indiana beat Detroit 89-82 to gain a 1-1 tie in its Eastern Conference Semifinal series.

JUNE 26, 2009

Katie Douglas scored a franchise-record 26 points in one half to almost single-handedly bring the Fever back from a 17-point deficit at New York. Indiana forced overtime on a last-second jumper by Tamika Catchings, and won 82-81 for its fifth straight win.

JULY 15, 2009

In front of 10,050 Kids Day fans for what was its largest regular season crowd of the year, Indiana defeated Chicago for its 10th consecutive victory, 84-74.

JULY 17, 2009

Behind 25 points from Katie Douglas, Indiana beat Atlanta 84-79 to record its 11th consecutive win. The longest streak in Fever history, it was the seventh-longest in league history.

JULY 25, 2009

With Fever coach Lin Dunn and her staff patrolling the East sidelines, Tamika Catchings and Katie Douglas represented the Fever in the 2009 WNBA All-Star Game. The West defeteated the East. 130-18.

JULY 28, 2009

Katie Douglas scored a franchise-record 34 points in an 85-81 win over the Washington Mystics, breaking the club's seven-year mark of 32 points. Douglas made 15 of 16 free throws, shot 9 of 19 from the floor and added nine rebounds in the performance.

JULY 30, 2009

Matching the Fever's previous scoring record with 32 points in a 94-85 win over Connecticut, Katie Douglas became the first Indiana player ever to record consecutive games of 30+ points. She broke the franchise scoring mark two nights earlier.

AUGUST 15, 2009

As a part of its season-long 10th anniversary celebration, the franchise announced an all-decade team as chosen by its fans. Named to the team were Tully Bevilaqua, Tamika Catchings, Anna DeForge, Katie Douglas, Ebony Hoffman, Tammy Sutton-Brown, Stephanie White, Tan White, Tamika Whitmore and Natalie Williams.

AUGUST 27, 2009

The Fever got 20 points and eight rebounds from Tamika Catchings as the Fever downed San Antonio 77-66 to set a single-season franchise record with its 12th consecutive home win.

SEPTEMBER 16, 2009

On the day the WNBA playoffs began, the Fever was saddened by the passing of co-owner Melvin Simon. To honor his memory, the Fever wore a black memory band across the shoulder of its jerseys through the remainder of the WNBA Playoffs.

SEPTEMBER 19, 2009

Tamika Catchings had 24 points and 16 rebounds as the Fever used overtime to beat the Washington Mystics, 91-74, and advance to the Eastern Conference Finals.

SEPTEMBER 26, 2009

In front of a capacity crowd courtesy of balcony seats purchased by Pacers president Larry Bird, the Fever beat the Shock 72-67 in Game 3 of the conference finals to claim its first Eastern Conference crown.

SEPTEMBER 29, 2009

In an historic Game 1 of WNBA Finals, Indiana fell 120-116 in overtime at Phoenix, in the highest-scoring game in WNBA history. Katie Douglas had four 3-pointers and 30 points to lead the Fever. Ebony Hoffman had 27 points and eight rebounds.

OCTOBER 1, 2009

Tamika Catchings' 19 points led five Fever players in doublefigures as Indiana beat Phoenix, 93-84, in Game 2 of the WNBA Finals. It was the first Finals victory in Fever history.

OCTOBER 4, 2009

Fever hosts its first WNBA Finals game in Indianapolis as Indiana takes a 2-0 series lead before another sellout crowd at Conseco Fieldhouse. Indiana won Game 3 of the Finals, 86-85.

OCTOBER 7, 2009

In front of a third straight sellout crowd at Conseco Fieldhouse, Indiana lost Game 4 of Finals, falling 90-77 to the Mercury.

OCTOBER 9, 2009

In a deciding fifth game of the WNBA Finals, Tamika Catchings brought the Fever within a basket, 88-86, with 1:00 to play, but Phoenix scored eight free throws down the stretch to seal the outcome, 94-86. Tammy Sutton-Brown led Indiana with 22 points.

Indiana began and ended 2008 with WNBA Eastern Conference Players of the Week - Katie Douglas and Tammy Sutton-Brown.

SIX CONSECUTIVE WNBA PLAYOFF APPEARANCES

GREAT DATES IN FRANCHISE HISTORY

JUNE 6, 2010

Indiana coasted to its largest margin of victory in franchise history, blistering the Minnesota Lynx by 38 points, 89-51 at Target Center. Tamika Catchings had 27 points and 10 rebounds.

JULY 10, 2010

Scoring 47 out of a possible 60 points, Katie Douglas captured the 3-point shooting contest at the WNBA "Stars at the Sun" all-star showcase.

JULY 14, 2010

On Kids Day, Indiana welcomed its largest crowd of season (10,076) and one of three crowds eclipsing the 10,000 mark as the Fever showed an attendance increase for the fourth straight year.

JULY 18, 2010

Tamika Catchings scored nine of her 22 points in overtime to lift the Fever to an 84-81 victory at New York. Katie Douglas had 21 points and Ebony Hoffman added 15 to help the Fever beat the Liberty for the seventh straight time and move into first place in the Eastern Conference. Indiana overcame a career-high 40 points by Cappie Pondexter. Catchings' tiebreaking 3-pointer gave the Fever the lead for good, 78-75 with 4 minutes left in the extra period.

AUGUST 6, 2010

Tamika Catchings scored 30 points during a 95-93 win over Atlanta, pulling the Fever percentage points ahead of the Dream for first place in the East. Catchings hit game-winning free throws with 3.5 seconds remaining. Earlier in the game, she became that player in WNBA history to score 4,500 points, grab 2,000 rebounds and hand out 1,000 assists. In the same game, Douglas hit the 500th 3-point field goal of her career to become the WNBA's first player with 500 3FGs and 500 assists.

AUGUST 8, 2010

Tamika Catchings scored 24 points and grabbed 10 rebounds to lead the Fever past Phoenix 104-82, putting Indiana atop the Eastern Conference with two weeks left in the regular season.

AUG<u>UST 11, 2010</u>

Indiana won 82-76 at Los Angeles to sweep two games with the Sparks for just the second time in franchise history.

AUGUST 13, 2010

Indiana scored a franchise-record 110 points while beating Phoenix 110-90 and clinching a playoff spot for the sixth consecutive season.

AUGUST 29, 2010

After dropping Game 1 of the Eastern Conference Semifinals in New York, the Fever responded with a 75-67 win at Conseco Fieldhouse.

SEPTEMBER 1, 2010

Katie Douglas scored 24 points and Tamika Catchings added 21, but it was not enough for the Fever to overcome Cappie Pondexter and the Liberty. Pondexter scored 30 points and New York outscored Indiana 8-2 down the stretch to claim a 77-74 Game 3 victory and a 2-1 outcome in the best-of-three playoff series.

OCTOBER 3, 2010

Tamika Catchings helped the United States to a gold medal victory at the FIBA World Championships conducted in the Czech Republic. Tully Bevilagua earned a bronze medal with Australia.

DRAFT HISTORY

2000 WNBA EXPANSION DRAFT

DECEMBER 15, 1999

First Round

Gordana Grubin, from Los Angeles, 1st overall

Second Round

Sandy Brondello, from Detroit, 8th overall (1)

Third Round

Nyree Roberts, from Washington, 9th overall (2)

Fourth Round

Kara Wolters, from Houston, 16th overall

Fifth Round

Rita Williams, from Washington, 17th overall

Sixth Round

Chantel Tremitiere, from Utah, 24th overall

2000 WNBA DRAFT

APRIL 25, 2000

Second Round

Jurgita Streimikyte, Lithuania, 26th overall

Third Round

Usha Gilmore, Rutgers, 42nd overall

Fourth Round

Latina Davis, Tennessee, 50th overall (3)

Renee Robinson, Virginia, 58th overall (3)

2001 WNBA DRAFT

APRIL 20, 2001

First Round

Tamika Catchings, Tennessee, 3rd overall

Kelly Schumacher, Connecticut, 14th overall

Second Round

Niele Ivey, Notre Dame, 19th overall

Third Round Marlena Williams, Missouri, 35th overall

Fourth Round

April Brown, Louisiana State, 51st overall

2002 WNBA DRAFT

APRIL 19, 2002 First Round

Tawana McDonald, Georgia, 13th overall

Second Round Zuzi Klimesova, Vanderbilt, 17th overall

Third Round

Kelly Komara, Purdue, 34th overall

Fourth Round

LaKeisha Taylor, Arizona, 49th overall Jillian Danker, Vanderbilt, 52nd overall

2003 WNBA DISPERSAL DRAFT

APRIL 24, 2003

First Round

Sylvia Crawley, Portland, 7th overall (4)

2003 WNBA DRAFT

APRIL 25, 2003

First Round

Gwen Jackson, Tennessee, 6th overall (4)

Second Round

DeTrina White. Louisiana State. 20th overall

Third Round

Ashley McElhiney, Vanderbilt, 35th overall

2004 WNBA DISPERSAL DRAFT

JANUARY 6, 2004

First Round

Deanna Jackson, Cleveland, 5th overall

2004 WNBA DRAFT

APRIL 17, 2004

First Round

Ebony Hoffman, USC, 9th overall

Third Round

Ieva Kublina, Virginia Tech, 31st overall

2005 WNBA DRAFT

APRIL 16, 2005

First Round

Tan White, Mississippi State, 2nd overall

Second Round

Yolanda Paige, West Virginia, 16th overall

Ashley Earley, Vanderbilt, 29th overall

2006 WNBA DRAFT

APRIL 5, 2006 First Round

La'Tangela Atkinson, North Carolina, 9th overall

Second Round

Kasha Terry, Georgia Tech, 26th overall

Third Round

Jessica Foley, Duke, 38th overall

Marina Kuzina, Russia, 40th overall

2007 WNBA DRAFT

APRIL 4, 2007

First Round

Alison Bales, Duke, 9th overall Second Round

Lyndsey Medders, Iowa State, 22nd overall Third Round

Ashley Key, NC State, 35th overall

2008 WNBA DRAFT APRIL 9, 2008

Second Round

Khadijah Whittington, NC State, 26th overall

2009 WNBA DRAFT

APRII 9 2009

First Round

Briann January, Arizona State, 6th overall

Second Round

Christina Wirth, Vanderbilt, 19th overall

Third Round

Danielle Campbell, Purdue, 32nd overall

2010 WNBA DRAFT

APRIL 8, 2010

First Round

Jené Morris, San Diego State, 11th overall

Second Round

Armelie Lumanu, Mississippi State, 23rd overall

Third Round

Joy Cheek, Duke, 35th overall

2011 WNBA DRAFT

APRIL 11, 2010

First Round

Jeanette Pohlen, Stanford, 9th overall

Third Round

Jori Davis, Indiana, 33rd overall

When Christina Wirth was chosen 19th overall by the Fever in 2009, she became the fifth Vanderbilt player drafted by Indiana.

DRAFT HISTORY

DRAFT TRANSACTIONS

- (1) Acquired Stephanie White from Miami, in exchange for Sandy Brondello and a 2000 first-round draft pick, following the 2000 Expansion Draft.
- (2) Acquired Monica Maxwell from Washington, in exchange for selecting Nyree Roberts and a 2000 fourth-round draft pick, following the 2000 Expansion Draft.
- (3) Acquired Latavia Coleman from Houston, in exchange for Latina Davis and Renee Robinson, following the 2000 Draft.
- (4) Acquired Natalie Williams and Coretta Brown from San Antonio, in exchange for Sylvia Crawley and Gwen Jackson, following the 2003 Dispersal Draft and the 2003 Draft.

DRAFT SELECTIONS BY SCHOOLS

DRAFT SELEC Arizona-1 Arizona State-1 Connecticut-1 Duke-3 Georgia-1 Georgia Tech-1

Indiana-1 Iowa State-1

Louisiana State-2 Mississippi State-2 Missouri-1

North Carolina-1 NC State-2

Notre Dame-1

Purdue-2 Rutgers-1

San Diego State-1

Stanford-1

Tennessee-3 USC-1

Vanderbilt-5

Virginia-1

Virginia Tech-1 West Virginia-1



The Pac-10 Player of the Year and an Associated Press First Team All-American, Jeanette Pohlen was the catalyst of a Stanford team that was ranked among the country's top teams throughout the 2010-11 college season. She guided the Cardinal to a 33-3 record as a senior, culiminating in a national semifinal loss to Texas A&M in the same arena, Conseco Fieldhouse, which she will begin her pro career. The first Stanford player to be drafted by the Fever, Pohlen capped her senior season with career highs of 14.5 points and 4.8 assists per game while shooting 41.7 percent from 3-point range. She broke Stanford's single-season record for 3-pointers made with 96 and became just the fourth player in Stanford history to record 1,000 points, 500 assists and 400 rebounds in her career.

2009 FINAL STATISTICS **REGULAR SEASON (22-12)**

					בובו ה	CO 41		DOM	TEC	-	DEE T	IIDOM		-DOLIN	DC.								
PLAYER		G	GS		FIELD FG	GOAL FGA F		POING F	GA P			HROWS		BOUN F DE		T AS	r PF	DQ	STL	то	BLK	PTS	AVG
Douglas	3			188	459	.410	66	189	.349	105	122	.861	24	96	120	85	45	0	56	75	7	547	17.6
Catchings	3			157	407	.386	40	122	.328	158	181	.873	86	159	245	107	92	0	99	88	18	512	15.1
Hoffman		4 3		122	313	.390	25	72	.347	69	77	.896	56	143	199	52	106	3	57	82	12	338	9.9
Sutton-Brown		7 2!		95	204	.466	0	0	.347	76	102	.745	44	114	158	23	76	2	15	49	40	266	9.9
January	3			64	192	.333	25	87	.287	74	87	.851	23	40	63	77	78	1	36	57	3	227	6.9
Griffith				6	12	.500	0	0	.207	7	9	.778	4	3	7	0	6	0	0	3	2	19	6.3
Bevilagua	3			68	181	.376	37	107	.346	36	54	.667	12	67	79	97	76	0	62	48	8	209	6.1
Moore	3			57	121	.471	0	107	.000	34	46	.739	40	56	96	14	85	0	19	32	6	148	4.8
Murphy		4 0		34	89	.382	11	32	.344	21	26	.808	23	19	42	10	30	0	6	9	2	100	4.2
Dixon		2 1		55	134	.410	4	10	.400	18	21	.857	10	41	51	37	45	0	12	27	3	132	4.1
Whittington				6	10	.600	0	0	.400	0	0	.037	2	3	5	2	2	0	0	0	0	12	4.0
Davenport		6 0		29	55	.527	0	0		14	20	.700	15	25	40	6	38	0	7	21	14	72	2.8
Wirth	2			8	29	.276	5	14	.357	1	1	1.000	3	12	15	13	12	0	3	3	1	22	1.0
White				1	6	.167	0	3	.000	Ó	0	1.000	0	2	2	4	1	0	1	0	i	2	1.0
FEVER	3		6925	890	2212	.402	213	637	.334	613	746	.822	342	780	1122	527	692	6	373	531	117	2606	76.6
OPPONENTS			6925	909	2118	.429	154	483	.319	529	692	.764	318	849	1167	498	700	8	271	638	116	2501	73.6
OI I ONLINIS	, .	-	0723	707	2110	.727	134	400	.017	327	072	.704	310	047	1107	470	700	Ü	2/1	030	110	2301	75.0
PLAYOFFS	(6-4)																					
					FIELD	GOAL		3-POIN		F	REE T	HROWS		BOUN	IDS								
PLAYER		G		FG	FGA	PCT	FG	FGA		FT	FTA	PCT	OFF	DEF	TOT	AST	PF	DQ	STL	TO	BLK	PTS	AVG
Catchings		0 10		56	122	.459	9	36	.250	51	60	.850	24	80	104	54	34	1	33	34	14	172	17.2
Douglas		0 10		51	141	.362	18	58	.310	35	43	.814	14	21	35	40	14	0	14	19	6	155	15.5
Sutton-Brown	1	0 10		56	106	.528	0	0		31	45	.689	15	41	56	5	30	0	9	30	14	143	14.3
Hoffman		0 10		47	85	.553	6	15	.400	19	22	.864	11	37	48	8	38	0	11	18	5	119	11.9
January		0 0		30	78	.385	12	29	.414	34	40	.850	7	17	24	30	23	0	4	13	0	106	10.6
Bevilaqua		0 10		18	53	.340	10	32	.313	7	10	.700	5	18	23	20	25	0	12	11	1	53	5.3
Davenport				14	25	.560	0	0		9	11	.818	1	10	11	3	9	0	2	3	8	37	4.1
Moore		0 0		8	24	.333	0	0		6	8	.750	9	8	17	3	24	1	5	3	2	22	2.2
Dixon		0 0		9	26	.346	0	2	.000	3	5	.600	2	5	7	2	5	0	1	5	0	21	2.1
Wirth				3	7	.429	0	2	.000	0	0		0	3	3	2	4	0	0	2	0	6	1.2
Murphy				0	5	.000	0	2	.000	0	0		1	1	2	1	2	0	0	0	0	0	0.0
TEAM	1		2050	292	672	.435	55	176	.313	195	244	.799	89	241	330	168	208	2	91	150	50	834	83.4
OPPONENTS	1	0	2050	301	688	.438	65	174	.374	173	210	.824	110	238	348	144	222	3	71	161	49	840	84.0
2009 DAY-B	Y-E	AY I	RESULT	S																			
JUNE												SE	PTEM	BER									
-	at	Atla			L	86-		2OT	8,709				2			ENIX		L		90-106		7,4	
7		MIN	NESOTA		L	74-	96		9,234				4	at	Detr	oit		L	(53- 70	OT	7,23	30
9			TTLE		W	73-			7,253				6			SHING	TON	W		72- 61		9,70	
12		LOS	ANGEL	ES	W	73-			9,320				8	at	New	York		W		59- 63		7,58	
	at	Detr			W	66-			7,725				10	at	Chic			L		79- 86		2,90	
21			ROIT		W	82-			7,610				13	at		necticu		L	8	35- 95		9,04	17
	at	New	York		W	82-		TC	9,304			Ea.		Confer	ence S	Semifin	als						
27		NEV	V YORK		W	63-	54		8,481				17	at		hingtor		W		38- 79		6,33	
JULY													19			SHING	TON	W	1	31- 74	OT	9,6	55
2			INECTIC	UT	W	67-			6,468			Ea		Confer									
E		ΛTI	ANITA		14/	70	74		7 024				22	o.t	Dote	oit				72		7 2	1.4

at Detroit

DETROIT

DETROIT

Phoenix

Phoenix

PHOENIX

PHOFNIX

at

23

25

26

29

OCTOBER

9

WNBA Finals

56-72

79-75

72-67

93-84

86-85

77-90

86-94

116-120 OT

W

W

W

L

1

7.214

9,210

18,165

11,617

16,758

18.165

18,165

17.313

78- 74

83-54

84-74

84- 79

61-67

82-70

65-84

85-81

87- 79

76- 67 90- 83

63-75

91-81

82-59

62-67

60-74

77-66

78-79

94-85 OT

7.024

4,021

10,050

7,975

6,517

9,798

9,985

5,904

6,538

11.595

6,581

9,867

8,263

7,156

9,963

6,290

8,273

6,836

8.579

W

W

W

W

W

L

W

W

W

W

W

W

W

L

W

1

5

10

15

17

19

21

23

28

30

AUGUST

2

5

8

10 at Los Angeles

13

15

20

22

27

29

ATLANTA

CHICĂGO

ATLANTA

WASHINGTON

CONNECTICUT

at Connecticut

at Washington

at Washington

at Phoenix

at Minnesota

Seattle

DETROIT

Sacramento

SAN ANTONIO

SACRAMENTO

CHICAĞO

at San Antonio

at Chicago

at Phoenix ++ at Comcast Center (College Park, Md.)

Indiana's 11-game win streak in 2009 was the 7th-best in WNBA history. The Fever's 13-game home win streak is a team record.

2008 FINAL STATISTICS REGULAR SEASON (17-17)

				FIEL	D GOA	LS	3-P0	G FGA PCT F		FRE	E THR	OWS	REB	OUND	S								
PLAYER	G	GS	MIN	FG	FGA	PCT	FG	FGA	PCT	FT	FTA	PCT	OFF	DEF	TOT	AST	PF	DQ	STL	TO	BLK	PTS	AVG
Douglas	33	33	1134	170	458	.371	57	176	.324	119	149	.799	41	94	135	106	54	0	53	100	11	516	15.6
Catchings	25	17	694	101	258	.391	38	88	.432	92	115	.800	48	109	157	83	74	1	49	61	11	332	13.3
Sutton-Brown	33	33	956	143	289	.495	0	1	.000	103	153	.673	63	145	208	17	113	2	20	69	57	389	11.8
Hoffman	33	33	1013	141	303	.465	26	57	.456	34	41	.829	94	164	258	61	121	3	47	79	26	342	10.4
White	33	22	894	119	325	.366	39	120	.325	51	60	.850	27	74	101	80	88	0	43	85	14	328	9.9
Bevilaqua	30	30	876	64	158	.405	30	89	.337	17	28	.607	12	56	68	65	73	0	59	35	4	175	5.8
Baker	13	0	110	12	37	.324	0	1	.000	25	34	.735	7	15	22	15	15	0	9	11	1	49	3.8
Ngoyisa	31	1	226	30	63	.476	0	0	.000	23	32	.719	20	33	53	7	45	0	6	31	7	83	2.7
Bales	14	0	126	14	36	.389	2	5	.400	7	9	.778	7	15	22	2	18	0	5	3	14	37	2.6
Mann	5	0	31	1	4	.250	0	1	.000	0	0	.000	1	3	4	1	0	0	1	1	1	2	0.4
Feaster	33	0	301	30	89	.337	23	75	.307	2	2	1.000	9	14	23	26	23	0	5	14	3	85	2.6
Bond	32	1	325	26	90	.289	9	42	.214	13	16	.813	7	24	31	27	56	0	15	33	4	74	2.3
Lewis	8	0	56	7	20	.350	2	7	.286	0	0	.000	2	4	6	2	2	0	3	6	1	16	2.0
Whittington	22	0	186	17	44	.386	0	0	.000	9	17	.529	10	24	34	6	42	0	9	12	11	43	2.0
Terry	2	0	24	1	5	.200	0	0	.000	0	0	.000	1	4	5	2	3	0	0	6	0	2	1.0
FEVER	34		6950	876	2179	.402	226	662	.341	495	656	.755	349	778	1127	500	727	6	324	585	165	2473	72.7
OPPONENTS	34		6950	891	2127	.419	135	415	.325	540	706	.765	338	833	1171	477	659	2	294	608	130	2457	72.3

PLAYOFFS (1-2)

				FIEL	D GOA	ALS	3-PC			FRE	E THRO	ows	REB	OUND:	S								
PLAYER	G	GS	MIN	FG	FGA	PCT	FG	FGA	PCT	FT	FTA	PCT	OFF	DEF	TOT	AST	PF	DQ	STL	TO	BLK	PTS	AVG
Catchings	3	3	113	15	34	.441	3	11	.273	28	30	.933	3	20	23	18	12	0	3	11	2	61	20.3
Sutton-Brown	3	3	93	12	31	.387	0	0		20	21	.952	6	10	16	1	12	0	1	6	4	44	14.7
Hoffman	3	3	102	14	33	.424	4	11	.364	2	3	.667	4	21	25	5	11	0	6	3	2	34	11.3
Douglas	3	3	93	7	22	.318	1	8	.125	7	10	.700	1	6	7	7	7	0	4	10	2	22	7.3
Bevilaqua	3	3	94	7	24	.292	5	18	.278	1	1	1.000	4	3	7	7	8	0	3	1	0	20	6.7
White	3	0	42	6	16	.375	1	4	.250	3	3	1.000	2	1	3	2	5	0	2	6	0	16	5.3
Lewis	2	0	25	3	8	.375	2	5	.400	0	0	.000	0	2	2	3	3	0	0	3	0	8	4.0
Mann	3	0	30	4	9	.444	2	6	.333	0	0	.000	1	0	1	1	4	0	1	4	0	10	3.3
Feaster	2	0	8	1	2	.500	1	2	.500	0	0	.000	0	0	0	0	0	0	0	1	0	3	1.5
Whittington	3	0	24	2	8	.250	0	0	.000	0	0	.000	1	6	7	1	4	0	1	3	1	4	1.3
Ngoyisa	1	0	2	0	0	.000	0	0	.000	0	0	.000	0	1	1	0	0	0	0	1	0	0	0.0
TEAM	3		625	71	187	.380	19	65	.292	61	68	.897	22	70	92	45	66	0	21	51	11	222	74.0
OPPONENTS	3		625	86	199	432	16	43	372	55	60	917	33	74	107	43	71	1	25	50	9	243	81 0

2008 DAY-BY-DAY RESULTS

MAY						AUGUS	T				
17		WASHINGTON	W	64- 53		28		CONNECTICUT	L	58-84	
21	at	Detroit	L	71- 76		30		ATLANTA	W	87-72	
27	at	Connecticut	W	75- 46		SEPTE	MBER				
29		LOS ANGELES	W	82- 78	2OT	2	at	Washington	W	79- 68	
31		DETROIT	L	65- 74		5	at	Detroit	L	68- 90	
JUNE						8	at	Atlanta	W	81- 77	
7		HOUSTON	W	84- 75		9	at	Minnesota	L	76-86	
11	at	San Antonio	L	53-64		11		NEW YORK	W	74- 59	
13	at	Atlanta	W	76- 67		14		PHOENIX	W	103-89	
15		SAN ANTONIO	L	60- 70			n Confer	ence Semifinals			
18		NEW YORK	W	83- 69		19		DETROIT	L	72-81	
20	at	Seattle	L	70- 78		21	at	Detroit	W		OT
22	at	Los Angeles	L	63- 77		23	at	Detroit	L	61-80	
24		SACRAMENTO	W	78- 73							
26	at	New York	L	96-102	3OT						
28	at	Houston	L	61- 75							
JULY											
2		CHICAGO	W	74- 67							
5		CONNECTICUT	W	81- 74							
8	at	Washington	L	48- 50							
12		CHICAGO	W	66- 57							
16		ATLANTA	L	77- 81							
18		SEATTLE	L	59- 65							
19	at	New York	W	71- 55							
22	at	Chicago	L	60-68							
24		MINNESOTA	L	80-84	OT						
26	at	Sacramento	L	62-70							
27	at	Phoenix	W	88- 84							

Tamika Catchings' six-year run leading the Fever in scoring and rebounds per game was interrupted in 2008 by Douglas & Hoffman.

2007 FINAL STATISTICS REGULAR SEASON (21-13)

				FIEL	D GOA	LS	3-PC			FRE	THR	ows	REB	OUND	S								
PLAYER	G	GS	MIN	FG	FGA	PCT	FG	FGA	PCT	FT	FTA	PCT	OFF	DEF	TOT	AST	PF	DQ	STL	TO	BLK	PTS	AVG
Catchings	21	21	678	108	259	.417	23	74	.311	109	133	.820	54	135	189	98	64	0	66	62	22	348	16.6
Sutton-Brown	34	33	860	149	307	.485	0	0	.000	111	155	.716	66	118	184	30	115	1	35	85	47	409	12.0
Whitmore	34	25	880	139	335	.415	21	70	.300	71	93	.763	45	125	170	51	86	1	20	84	11	370	10.9
White	34	9	841	136	352	.386	43	127	.339	53	63	.841	25	65	90	65	76	2	36	100	10	368	10.8
DeForge	34	34	795	112	268	.418	43	105	.410	29	32	.906	28	83	111	52	36	0	26	46	4	296	8.7
Bevilaqua	34	34	901	66	150	.440	33	89	.371	15	22	.682	15	60	75	92	88	0	56	53	2	180	5.3
Sam	33	4	591	63	186	.339	8	32	.250	29	42	.690	35	62	97	42	58	0	29	39	6	163	4.9
Hoffman	34	10	582	57	128	.445	2	5	.400	28	34	.824	40	97	137	26	69	0	21	41	18	144	4.2
Bales	17	0	169	24	42	.571	0	0	.000	7	8	.875	12	33	45	2	14	0	4	7	13	55	3.2
Sharp	34	0	454	40	97	.412	9	29	.310	21	29	.724	10	22	32	49	17	0	13	26	0	110	3.2
Strother	12	0	69	10	31	.323	6	15	.400	2	2	1.000	6 (3	9	3	5	0	0	2	0	28	2.3
Terry	9	0	54	3	12	.250	0	0	.000	3	4	.750	5	9	14	1	18	1	2	11	3	9	1.0
FEVER	34	34	6875	907	2167	.419	188	546	.344	478	617	.775	341	812 1	153	511	646	5	308	589	136	2480	72.9
OPPONENTS	34	34	6875	881	2192	.402	158	483	.327	450	608	.740	369	795 1	164	475	663	7	280	610	114	2370	69.7
PLAYOFFS (3-	-3)																						
	FIELD GOALS 3-POINT FG					3	FRE	THR	ows	REB	OUND	S											

				LIEL	D GOF	1LO	3-PC	יוועוו דע	J	FKE	LIUK	UVVS	KED	UUNU	3								
PLAYER	G	GS	MIN	FG	FGA	PCT	FG	FGA	PCT	FT	FTA	PCT	OFF	DEF	TOT	AST	PF	DQ	STL	TO	BLK	PTS	AVG
DeForge	6	6	197	35	75	.467	11	28	.393	20	20	1.000) 4	18	22	6	10	0	8	9	1	101	16.8
Whitmore	6	0	184	39	87	.448	13	23	.565	8	13	.615	6	26	32	16	19	0	3	18	1	99	16.5
Catchings	6	6	196	27	73	.370	5	19	.263	36	41	.878	12	54	66	19	15	0	13	10	3	95	15.8
Sam	6	5	185	19	51	.373	4	8	.500	6	12	.500	15	17	32	13	19	0	6	5	1	48	8.0
Bevilaqua	6	6	215	13	44	.295	8	28	.286	10	12	.833	5	11	16	19	17	1	11	8	0	44	7.3
Sutton-Brown	6	6	123	15	43	.349	0	0		12	21	.571	7	21	28	4	15	0	1	8	12	42	7.0
Hoffman	4	0	42	5	12	.417	0	2	.000	0	0		3	6	9	1	3	0	0	2	1	10	2.5
Strother	3	0	15	3	7	.429	1	3	.333	0	0		0	3	3	2	1	0	1	0	0	7	2.3
White	5	1	82	4	15	.267	1	6	.167	0	0		2	7	9	10	10	0	5	9	2	9	1.8
Sharp	6	0	46	1	10	.100	0	3	.000	5	6	.833	2	3	5	3	1	0	1	2	0	7	1.2
Bales	4	0	17	0	4	.000	0	0		0	0		0	2	2	1	2	0	0	1	0	0	0.0
TEAM	6	6	1300	161	421	.382	43	120	.358	97	125	.776	56	168	224	94	112	1	49	78	21	462	77.0
OPPONENTS	6	6	1300	181	435	.416	37	102	.363	64	93	.688	67	184	251	108	128	0	29	90	26	463	77.2

2007 DAY-BY-DAY RESULTS

MAY						AUGUST					
19		MINNESOTA	W	83-64		4	at	Connecticut	L	59-84	
24		LOS ANGELES	W	83-70		5	u	SACRAMENTO	W	63-55	
29	at	Minnesota	w	89-75		7	at	Chicago	w	75-70	20T
JUNE	u.	WIII III IOSOLA	••	0, 10		11	at	Detroit	ï	69-74	20.
3		WASHINGTON	W	70-66		15	ut	CONNECTICUT	ī	74-77	
5	at	New York	Ľ	67-78		17	at		w	59-55	
6	u.	HOUSTON	W	84-59		19	u	DETROIT	W	72-66	
8	at	Washington	W	74-69			onfere	ence Semifinals			
10		NEW YORK	W	80-61		23	at		L	88-93	3OT
13		SEATTLE	W	90-62		25		CONNECTICUT	W	78-59	
15		PHOFNIX	ï	78-89		27		CONNECTICUT	W	93-88	OT
16	at	Detroit	W	77-67		Eastern C	onfere	ence Finals			
22		CONNECTICUT	L	74-78		31		DETROIT	W	75-65	
24	at	New York	W	74-63		SEPTEMB	ER				
29	at	Connecticut	L	67-72		2	at	Detroit	L	63-77	
JULY						3	at	Detroit	L	65-81	
1	at	Washington	W	69-62							
5	at	Los Angeles	W	57-56							
8		CHICAĞO	W	86-70							
10	at	Houston	W	79-77							
12		NEW YORK	W	79-63							
18		CHICAGO	W	75-74							
20		DETROIT	L	80-89							
21	at	Chicago	L	65-68							
24		SAN ANTONIO	L	63-71	OT						
26	at	Sacramento	L	50-60							
27	at	Seattle	L	75-89							
29	at	Phoenix	L	75-80							
31		WASHINGTON	W	66-57							

Until an 11-game streak in 2009, the longest win streak in Fever history, six games, occurred between July 1 and July 18, 2007.

2006 FINAL STATISTICS REGULAR SEASON (21-13)

				FIEL	D GOA	LS	3-PC			FREE	E THR	OWS	REB	OUND:	S								
PLAYER	G	GS	MIN	FG	FGA	PCT	FG	FGA	PCT	FT	FTA	PCT	OFF	DEF	TOT	AST	PF	DQ	STL	TO	BLK	PTS	AVG
Catchings	32	32	1071	162	398	.407	32	107	.299	165	204	.809	68	172	240	119	90	0	94	79	35	521	16.3
Whitmore	34	34	1057	199	435	.457	15	38	.395	115	140	.821	53	112	165	61	91	1	46	94	12	528	15.5
DeForge	34	34	1001	123	313	.393	48	127	.378	54	66	.818	40	106	146	76	58	0	39	55	9	348	10.2
White	34	0	745	113	304	.372	19	88	.216	57	76	.750	32	50	82	52	66	1	27	51	9	302	8.9
Bevilaqua	34	34	999	76	185	.411	33	106	.311	38	53	.717	10	67	77	79	72	0	71	54	1	223	6.6
Hoffman	34	33	851	82	208	.394	0	8	.000	54	70	.771	73	120	193	46	104	1	37	73	16	218	6.4
Frohlich	20	0	169	26	68	.382	8	22	.364	6	8	.750	14	21	35	9	27	0	5	13	0	66	3.3
Atkinson	33	1	417	38	87	.437	5	17	.294	18	39	.462	25	51	76	22	31	0	18	34	5	99	3.0
Scott	21	0	159	23	53	.434	0	1	.000	4	8	.500	8	25	33	7	29	0	7	15	2	50	2.4
Terry	10	0	53	11	19	.579	0	0	.000	1	5	.200	4	10	14	0	14	0	0	8	3	23	2.3
Smith	18	2	173	12	39	.308	8	22	.364	3	4	.750	9	15	24	7	21	0	3	13	1	35	1.9
Sharp	23	0	155	8	35	.229	3	15	.200	3	3	.000	3	6	9	23	3	0	7	8	0	22	1.0
FEVER	34		6850	873	2144	.407	171	551	.310	518	676	.766	339	755	1094	501	606	3	354	528	93	2435	71.6
OPPONENTS	34		6850	883	2043	.432	137	444	.309	413	559	.739	288	773	1061	507	685	8	259	617	105	2316	68.1

PLAYOFFS (0-2)

				FIEL	D GO	ALS	3-PC	INT F	G	FRE	E THR	ows	REB	OUND:	S								
PLAYER	G	GS	MIN	FG	FGA	PCT	FG	FGA	PCT	FT	FTA	PCT	OFF	DEF	TOT	AST	PF	DQ	STL	TO	BLK	PTS	AVG
Whitmore	2	2	68	19	40	.475	2	7	.286	13	13	1.000) 4	9	13	2	9	1	1	10	0	53	26.5
Catchings	2	2	62	10	31	.323	4	8	.500	4	6	.667	2	10	12	7	8	0	2	6	1	28	14.0
DeForge	2	2	65	5	15	.333	2	8	.250	0	0	.000	4	3	7	3	7	0	1	0	0	12	6.0
Hoffman	2	2	52	6	9	.667	0	0	.000	0	5	.000	2	4	6	1	10	1	3	3	4	12	6.0
Scott	2	0	26	5	9	.556	0	1	.000	0	0	.000	3	2	5	0	5	0	1	3	0	10	5.0
Bevilaqua	2	2	62	2	10	.200	1	3	.333	4	6	.667	0	6	6	2	7	0	1	0	0	9	4.5
White .	2	0	34	4	10	.400	1	4	.250	0	1	.000	0	3	3	2	6	0	0	4	0	9	4.5
Atkinson	2	0	30	2	9	.222	0	0	.000	2	4	.500	10	7	17	3	2	0	1	2	2	6	3.0
Smith	1	0	1	0	0	.000	0	0	.000	0	0	.000	0	0	0	0	0	0	0	0	0	0	0.0
FEVER	2		400	53	133	.398	10	31	.323	23	35	.657	25	44	69	20	54	2	10	32	7	139	69.5
OPPONENTS	2		400	61	132	.462	6	18	.333	38	56	.679	26	50	76	37	45	0	10	25	7	166	83.0

2006 DAY-BY-DAY RESULTS

MAY						AUGL				
20		DETROIT	W	67-60		1	at		L	66-70
23	at	San Antonio	W	62-53		3		MINNESOTA	W	69-59
26	at	Chicago	W	75-60		5		SAN ANTONIO	W	76-70
30		NEW YORK	W	91-70		8			W	77-44
31	at	Houston	L	60-73		9		CONNECTICUT	L	63-71
JUNE						1			W	87-68
2	at	Minnesota	L	87-92		1.	3	CHICAGO	L	73-80
7		WASHINGTON	W	83-70		Easte	rn Confe	rence Semifinals		
9	at	Charlotte	L	59-70		1	7	DETROIT	L	56-68
11		SEATTLE	W	69-62		1	9 at	Detroit	L	83-98
13	at	New York	W	80-78	OT					
16	at	Detroit	L	63-71						
18		CHARLOTTE	W	92-85	OT					
21		CHICAGO	W	77-55						
23	at	Phoenix	W	83-73						
25	at	Sacramento	L	61-82						
27	at	Washington	W	74-67						
29		DETROĬT	W	66-56						
JULY										
1		CONNECTICUT	L	66-76						
7	at	Los Angeles	L	60-72						
9	at	Seattle	W	74-62						
15	at	Charlotte	L	65-75						
16		HOUSTON	W	60-56						
18		PHOENIX	W	71-65						
22		LOS ANGELES	L	68-73						
25		SACRAMENTO	W	75-60						
29		WASHINGTON	L	67-74						
30	at	Chicago	W	69-64						

Tamika Whitmore had career numbers in rebounds, steals and assists in 2006, and was named a WNBA All-Star for the first time.

2005 FINAL STATISTICS REGULAR SEASON (21-13)

				FIEL	D GOA	LS	3-PC	INT FO	3	FRE	E THR	ows	REB	OUND:	S								
PLAYER	G	GS	MIN	FG	FGA	PCT	FG	FGA	PCT	FT	FTA	PCT	OFF	DEF	TOT	AST	PF	DQ	STL	TO	BLK	PTS	AVG
Catchings	34	34	1174	157	410	.383	35	123	.285	152	193	.788	69	195	264	143	96	1	90	91	16	501	14.7
Miller	34	34	1057	122	278	.439	37	114	.325	67	79	.848	26	60	86	81	81	1	40	53	2	348	10.2
Williams	34	34	804	103	248	.415	0	0		45	67	.672	74	112	186	31	105	3	35	56	12	251	7.4
White	34	3	693	85	254	.335	25	81	.309	47	58	.810	21	32	53	53	62	1	30	70	7	242	7.1
Bevilaqua	31	31	873	63	162	.389	44	116	.379	24	44	.545	12	51	63	80	69	0	60	51	0	194	6.3
Streimikyte	34	20	686	82	178	.461	3	6	.500	19	27	.704	37	64	101	32	75	0	29	36	11	186	5.5
Jackson	34	0	472	56	139	.403	0	3	.000	50	68	.735	37	40	77	23	55	0	17	32	12	162	4.8
Schumacher	34	14	516	58	138	.420	2	11	.182	17	21	.810	26	42	68	14	59	0	10	33	24	135	4.0
Hoffman	33	0	497	47	116	.405	1	2	.500	25	30	.833	34	63	97	16	59	0	21	23	10	120	3.6
Paige	13	0	78	6	22	.273	1	5	.200	3	4	.750	2	7	9	13	1	0	2	6	0	16	1.2
Brown	6	0	23	2	5	.400	2	5	.400	0	0		0	2	2	3	1	0	1	3	0	6	1.0
Benningfield	10	0	52	3	8	.375	0	2	.000	3	4	.750	3	3	6	4	5	0	1	4	1	9	0.9
TEAM	34		6925	784	1958	.400	150	468	.321	452	595	.760	341	671	1012	493	668	6	336	477	95	2170	63.8
OPPONENT	34		6925	775	1798	.431	123	367	.335	460	642	.717	279	711	990	435	644	2	234	558	113	2133	62.7

PLAYOFFS (2-2)

				FIEL	D GOA	LS	3-PC	INT FO	3	FRE	E THR	OWS	REB	OUND	S								
PLAYER	G	GS	MIN	FG	FGA	PCT	FG	FGA	PCT	FT	FTA	PCT	OR	DR	TOT	AST	PF	DQ	STL	TO	BKS	PTS	AVG
Catchings	4	4	146	21	59	.356	5	12	.417	22	28	.786	13	24	37	9	8	1	1	11	13	69	17.3
Williams	4	4	134	17	40	.425	0	1	.000	13	16	.813	13	17	30	6	5	0	2	1	14	47	11.8
Miller	4	4	155	12	39	.308	9	17	.529	7	10	.700	0	7	7	10	5	0	0	5	13	40	10.0
Jackson	4	0	84	10	23	.435	1	1	1.000	14	17	.824	4	10	14	2	2	1	2	1	17	35	8.8
Bevilaqua	4	4	152	8	25	.320	6	14	.429	5	7	.714	1	8	9	11	7	0	1	10	12	27	6.8
Schumacher	4	0	42	9	19	.474	0	0	.000	2	2	1.000	7	1	8	2	2	0	4	0	6	20	5.0
Streimikyte	4	4	96	6	23	.261	0	0	.000	6	6	1.000	10	8	18	5	5	0	1	6	11	18	4.5
White	4	0	16	0	8	.000	0	1	.000	0	0	.000	2	0	2	1	0	0	0	0	1	0	0.0
TEAM	4		825	83	236	.352	21	46	.457	69	86	.802	50	75	125	46	34	2	11	36	87	256	64.0
OPPONENT	4		825	81	194	.418	16	46	.348	73	93	.785	25	85	110	48	17	1	12	50	79	251	62.8

2005 DAY-BY-DAY RESULTS

MAY						AUGUST					
22		CHARLOTTE	W	68-58		4		SEATTLE	W	78-68	
24		PHOENIX	W	83-76		6		CONNECTICUT	L	65-74	
26	at	New York	W	67-59		7	at	Washington	L	60-61	
29	at	Houston	L	78-86	20T	11	at	San Antonio	W	57-50	
JUNE						13	at	Los Angeles	L	59-69	
1		SACRAMENTO	W	61-60		14	at	Phoenix	W	62-56	
4	at	Seattle	L	77-83		18		WASHINGTON	W	67-57	
7	at	Sacramento	L	51-65		20		CHARLOTTE	W	62-53	
10		NEW YORK	W	62-59		23	at	Connecticut	W	69-63	
15		DETROIT	W	84-79	OT	25	at	Detroit	L	40-55	
16	at	Charlotte	W	60-57		27		NEW YORK	W	75-50	
18	at	Washington	L	78-88	20T		onfere	ence Semifinals			
24		MINNESOTA	W	57-55		30	at	New York	W	63-51	
28		LOS ANGELES	L	58-61		SEPTEMB	ER				
JULY						1		NEW YORK	W	58-50	
7		HOUSTON	L	63-65			onfere	ence Finals			
13		CONNECTICUT	W	64-53		8		CONNECTICUT	L	68-73	
15		DETROIT	W	62-57		10	at	Connecticut	L	67-77	OT
17	at	Detroit	W	59-58							
19	at	Minnesota	L	45-66							
21		SAN ANTONIO	W	66-53							
23	at	Charlotte	W	63-46							
26	at	Connecticut	L	55-68							
29		WASHINGTON	W	62-58							
31	at	New York	L	53-67							

The Fever defense led the WNBA in 2005 by allowing just 62.7 points per game.

2004 FINAL STATISTICS **REGULAR SEASON (15-19)**

				FIEL	D GOA	LS	3-PC			FREE	E THR	OWS	REB	OUND:	S								
PLAYER	G	GS	MIN	FG	FGA	PCT	FG	FGA	PCT	FT	FTA	PCT	OFF	DEF	TOT	AST	PF	DQ	STL	TO	BLK	PTS	AVG
Catchings	34	33	1149	180	468	.385	56	167	.335	152	178	.854	79	170	249	115	90	2	67	77	38	568	16.7
Williams	34	34	956	133	293	.454	0	4	.000	83	119	.697	93	142	235	62	122	3	40	65	23	349	10.3
Miller	34	34	1096	126	326	.387	46	112	.411	50	57	.877	28	80	108	106	81	3	37	74	5	348	10.2
Schumacher	32	7	601	92	196	.469	5	13	.385	35	45	.778	36	68	104	25	67	0	10	52	31	224	7.0
Jackson	34	32	804	92	251	.367	0	12	.000	52	73	.712	57	56	113	53	82	3	29	52	6	236	6.9
Rasmussen	33	4	692	56	135	.415	10	27	.370	30	38	.789	41	72	113	47	51	0	21	35	14	152	4.6
White	22	12	450	27	72	.375	13	39	.333	24	34	.706	8	20	28	52	30	0	24	30	5	91	4.1
Brown	26	0	398	37	108	.343	20	56	.357	10	16	.625	10	24	34	41	31	0	7	31	1	104	4.0
Ivey	15	1	179	11	37	.297	8	24	.333	4	6	.667	2	8	10	18	20	0	4	6	3	34	2.3
Hoffman	30	13	334	26	83	.313	5	17	.294	3	4	.750	34	53	87	21	51	1	15	27	5	60	2.0
Starbird	12	0	117	6	23	.261	3	10	.300	5	6	.833	6	3	9	11	7	0	6	9	0	20	1.7
Ndiaye-Diatta	10	0	74	5	19	.263	0	0		2	4	.500	2	9	11	4	7	0	1	8	3	12	1.2
FEVÉR	34		6850	791	2011	.393	166	481	.345	450	580	.776	396	705	1101	555	639	12	261	486	134	2198	64.6
OPPONENTS	34		6850	804	1865	.431	121	352	.344	516	695	.742	281	688	969	514	603	1	268	466	162	2245	66.0

2004 DAY-BY-DAY RESULTS

MAY					
21		NEW YORK	W	69-67	
23		WASHINGTON	L	67-68	
28	at	Charlotte	L	41-63	
JUNE					
1	at	San Antonio	W	79-60	
5		CHARLOTTE	W	70-57	
9		DETROIT	L	79-83	
11	at	New York	W	72-68	
12	at	Detroit	L	68-72	
16		SACRAMENTO	W	63-50	
19		NEW YORK	W	70-65	
22		CONNECTICUT	L	58-63	
25		LOS ANGELES	W	71-67	
26	at	Charlotte	L	37-46	
29	at	Detroit	W	69-68	
JULY					
1	at	Washington	L	64-69	
3		PHOENĬX	W	61-60	
6	at	Connecticut	L	77-79	OT
8		MINNESOTA	W	58-56	
11		CONNECTICUT	L	61-65	
14		HOUSTON	W	70-62	
16		DETROIT	W	85-73	
19	at	Los Angeles	L	51-82	
22	at	Seattle	L	54-59	
24	at	Phoenix	L	56-71	
25	at	Sacramento	L	62-71	
28		CHARLOTTE	L	53-63	
31	at	Houston	L	54-62	
AUGUST					
		during break for Olyn	npics]		
SEPTEMB					
1	at	Washington	W	75-58	
3	at	Minnesota	W	69-61	
4		WASHINGTON	W	69-42	
10		SAN ANTONIO	L	65-82	
13		SEATTLE	L	70-76	
16	at	New York	L	71-77	OT
19	at	Connecticut	L	60-80	

2011 INDIANA FEVER MEDIA GUIDE

2003 RECAP

2003 FINAL STATISTICS REGULAR SEASON (16-18)

				FIEL	D GOA	LS	3-P0	INT F	3	FRE	E THRO	ows	REB	OUND:	S								
PLAYER	G	GS	MIN	FG	FGA	PCT	FG	FGA	PCT	FT	FTA	PCT	OFF	DEF	TOT	AST	PF	DQ	STL	TO	BLK	PTS	AVG
Catchings	34	34	1210	221	512	.432	74	191	.387	155	183	.847	82	190	272	114	122	2	72	102	35	671	19.7
Williams	34	34	1054	176	363	.485	0	1	.000	105	148	.709	109	146	255	46	138	2	43	70	21	457	13.4
White	28	10	577	60	173	.347	29	84	.345	45	48	.938	14	27	41	58	60	0	34	37	6	194	6.9
Rasmussen	33	25	814	94	200	.470	7	15	.467	31	39	.795	44	71	115	64	65	0	24	48	15	226	6.8
Brown	30	2	522	61	164	.372	36	100	.360	28	33	.848	11	30	41	31	30	0	21	36	4	186	6.2
Schumacher	34	1	480	81	169	.479	4	9	.444	23	27	.852	40	59	99	20	63	0	7	32	24	189	5.6
lvey	27	21	651	45	116	.388	33	84	.393	12	17	.706	5	27	32	71	40	0	29	28	7	135	5.0
McCray	34	32	734	52	138	.377	7	32	.219	20	24	.833	18	33	51	49	67	1	37	44	2	131	3.9
Washington	20	10	348	19	67	.284	14	48	.292	11	13	.846	2	27	29	48	32	0	14	30	2	63	3.2
Pettis	31	0	148	15	52	.288	6	27	.222	13	17	.765	5	14	19	8	17	0	4	8	1	49	1.6
Aziz	7	0	44	4	14	.286	0	0		2	4	.500	2	7	9	1	5	0	0	3	4	10	1.4
Henning	23	1	290	11	42	.262	0	9	.000	2	8	.250	2	23	25	29	28	0	14	13	0	24	1.0
FEVER	34		6875	839	2011	.417	210	600	.350	449	563	.798	334	654	988	539	668	5	299	474	121	2337	68.7
OPPONENTS	34		6875	837	1908	.439	157	421	.373	490	638	.768	309	677	986	570	631	4	227	512	170	2321	68.3

2003 DAY-BY-DAY RESULTS

134

MAY					
29	at	Charlotte	L	57-66	
31		WASHINGTON	W	71-60	
JUNE					
7		NEW YORK	W	86-66	
10	at	Seattle	L	51-78	
12	at	Los Angeles	L	66-74	
14	at	Sacramento	W	79-67	
17		CHARLOTTE	W	71-60	
20		CONNECTICUT	W	84-74	
21	at	Minnesota	L	58-66	
24	at	Detroit	L	60-68	
26	at	Connecticut	W	94-90	2OT
28		SEATTLE	W	79-70	
29	at	Cleveland	L	53-66	
JULY					
2		PHOENIX	W	79-68	
6		DETROIT	W	85-54	
8	at	Houston	L	56-60	
10		NEW YORK	W	76-69	
16		DETROIT	L	68-70	
20	at	New York	L	65-73	
23		SAN ANTONIO	W	81-47	
24	at	Washington	W	80-75	
26		MINNESOTA	L	65-70	
29	at	Washington	W	92-91	OT
AUGUST					
2	at	Detroit	L	58-72	
3	at	Connecticut	L	55-66	
7		HOUSTON	L	55-68	
9		CLEVELAND	L	62-66	
10	at	Cleveland	L	67-71	
12		WASHINGTON	L	80-84	
16		CHARLOTTE	W	69-63	
20	at	Charlotte	L	50-80	
22	at	New York	W	64-51	
23		CLEVELAND	W	59-46	
25		CONNECTICUT	L	62-72	

Until a new single-game scoring mark vs. Phoenix in 2008, the club record for points was 94 in a 2OT win at Connecticut, 6/26/03.

2002 FINAL STATISTICS REGULAR SEASON (16-16)

				FIEL	D GOA	LS	3-PC	INT F	3	FRE	THR	ows	REB	OUND	S								
PLAYER	G	GS	MIN	FG	FGA	PCT	FG	FGA	PCT	FT	FTA	PCT	OFF	DEF	TOT	AST	PF	DQ	STL	TO	BLK	PTS	AVG
Catchings	32	32	1167	184	439	.419	76	193	.394	150	184	.815	92	184	276	118	105	2	94	82	43	594	18.6
McCray	32	32	1058	132	318	.415	21	66	.318	84	103	.816	29	68	97	70	73	2	28	82	3	369	11.5
Scott	31	31	975	113	232	.487	0	4	.000	66	82	.805	80	131	211	52	127	2	38	69	13	292	9.4
Williams	20	1	484	39	135	.289	17	67	.254	25	34	.735	10	27	37	43	34	0	21	29	2	120	6.0
Thompson	18	2	314	39	109	.358	7	29	.241	12	17	.706	12	30	42	14	20	0	7	18	2	97	5.4
Malcolm	29	28	599	58	158	.367	12	41	.293	28	37	.757	22	39	61	21	42	0	13	34	3	156	5.4
Washington	11	8	325	26	70	.371	14	31	.452	14	20	.700	7	26	33	48	22	0	23	24	2	80	7.3
Pettis	32	0	375	38	107	.355	9	43	.209	28	39	.718	17	22	39	17	22	0	8	24	0	113	3.5
Schumacher	31	1	352	45	89	.506	0	1	.000	18	26	.692	18	41	59	13	49	0	7	21	23	108	3.5
Ivey	31	23	439	25	71	.352	19	50	.380	17	21	.810	6	22	28	39	31	0	16	22	3	86	2.8
Moore	18	2	128	16	38	.421	0	1	.000	10	14	.714	9	20	29	3	16	0	5	14	1	42	2.3
Maxwell	18	0	170	14	47	.298	5	17	.294	2	2	1.000	12	19	31	7	16	0	7	6	4	35	1.9
Klimesova	11	0	39	2	12	.167	0	0		1	1	1.000	1	4	5	2	2	0	1	2	1	5	0.5
FEVER	32		6425	731	1825	.401	180	543	.331	455	580	.784	315	633	948	447	559	6	268	438	100	2097	65.5
OPPONENTS	32		6425	804	1817	.442	162	464	.349	359	503	.714	288	644	932	507	647	9	226	470	145	2129	66.5

PLAYOFFS (1-2)

				FIEL	D GOA	LS	3-P0	INT FO	3	FREI	E THRO	OWS	REB	OUND:	S								
PLAYER	G	GS	MIN	FG	FGA	PCT	FG	FGA	PCT	FT	FTA	PCT	OFF	DEF	TOT	AST	PF	DQ	STL	TO	BLK	PTS	AVG
Catchings	3	3	103	22	45	.489	8	21	.381	9	11	.818	12	20	32	7	7	0	4	11	1	61	20.3
Schumacher	3	0	52	13	20	.650	2	2	1.000	1 4	8	.500	6	3	9	3	6	0	0	2	2	32	10.7
Washington	3	3	110	9	27	.333	6	16	.375	1	1	1.000	1	5	6	14	10	0	3	6	0	25	8.3
McCray	3	3	99	10	27	.370	1	6	.167	3	5	.600	1	3	4	11	4	0	1	5	0	24	8.0
Scott	3	3	99	8	16	.500	0	0		5	5	1.000	7	17	24	5	11	0	1	14	1	21	7.0
Malcolm	3	3	69	7	13	.538	1	4	.250	2	3	.667	1	5	6	0	9	1	0	2	0	17	5.7
Pettis	3	0	43	5	15	.333	1	3	.333	5	7	.714	6	3	9	2	0	0	0	4	0	16	5.3
Thompson	1	0	2	1	1	1.000	0 (0		0	0		0	0	0	0	0	0	0	0	0	2	2.0
Ivey	3	0	9	0	1	.000	0	1	.000	0	0		0	1	1	3	2	0	1	0	0	0	0.0
Maxwell	2	0	8	0	3	.000	0	1	.000	0	0		0	0	0	1	0	0	0	0	0	0	0.0
Moore	2	0	6	0	2	.000	0	0		0	0		0	1	1	0	3	0	1	0	0	0	0.0
FEVER	3		600	75	170	.441	19	54	.352	29	40	.725	34	58	92	46	52	1	11	46	4	198	66.0
OPPONENTS	3		600	86	170	.506	12	34	.353	30	42	.714	22	55	77	59	49	0	21	33	3	214	71.3

2002 DAY-BY-DAY RESULTS

JUNE							AUGUST				
1		DETROIT	W	79-62			3		CHARLOTTE	W	69-48
2	at	Detroit	w	78-65			6	at	Washington	w	64-55
5		HOUSTON	Ľ	45-56			7		ORLANDO	W	70-63
7	at	Washington	ī	68-89			9	at	Detroit	Ĺ	54-55
8		NEW YORK	W	71-62			11		MIAMI	W	77-63
11	at	Orlando	W	75-69			13	at	Cleveland	W	60-56
13	at	Charlotte	L	64-75			Eastern C	onfere	ence Semifinals		
15		CLEVELAND	L	68-79			16		NEW YORK	W	73-55
18	at	Utah	L	71-79			18	at	New York	L	65-84
20	at	Portland	W	81-72			20	at	New York	L	60-75
21	at	Seattle	L	51-63							
25	at	New York	L	55-74							
28		SACRAMENTO	W	67-60							
30	at	Miami	L	59-65							
JULY											
3	at	Orlando	L	71-79	OT						
6		WASHINGTON	W	50-45							
8		CLEVELAND	W	68-57							
10		UTAH	L	69-82							
12		MIAMI	L	62-68							
17		LOS ANGELES	L	58-73							
19		NEW YORK	L	62-70							
22		CHARLOTTE	W	73-72							
26		MINNESOTA	W	73-63							
28	at	Los Angeles	L	62-80							
30	at	Sacramento	L	65-74							
31	at	Phoenix	W	58-56							

The Fever's first playoff appearance was clinched by a 60-56 win on the final day of the regular season, at Cleveland, in 2002.

2011 INDIANA FEVER MEDIA GUIDE

2001 RECAP

2001 FINAL STATISTICS REGULAR SEASON (10-22)

				FIEL	D GOA	LS	3-P0	INT F	3	FREI	E THR	ows	REB	OUND:	S								
PLAYER	G	GS	MIN	FG	FGA	PCT	FG	FGA	PCT	FT	FTA	PCT	OFF	DEF	TOT	AST	PF	DQ	STL	TO	BLK	PTS	AVG
Williams	32	29	1042	115	293	.392	41	109	.376	109	130	.838	25	79	104	114	71	0	72	100	11	380	11.9
Streimikyte	27	26	707	99	207	.472	0	9	.000	48	57	.842	45	94	139	52	81	2	37	52	19	246	9.1
Scott	32	30	775	99	217	.456	0	2	.000	82	111	.739	52	109	161	40	108	1	22	72	12	280	8.8
Thompson	22	7	381	76	174	.437	17	43	.395	17	23	.739	21	42	63	25	24	0	9	22	7	186	8.5
Malcolm	31	23	705	90	212	.425	23	56	.411	56	62	.871	31	60	91	26	75	2	13	48	3	257	8.3
Grubin	27	9	481	62	167	.371	17	58	.293	29	39	.744	18	31	49	33	30	0	7	34	0	170	6.3
White	30	0	504	52	137	.380	23	57	.404	42	55	.764	13	42	55	58	50	0	26	38	14	169	5.6
Braziel	23	0	341	50	115	.435	0	1	.000	27	35	.771	21	56	77	7	27	0	9	20	13	127	5.5
Schumacher	28	5	380	46	93	.495	3	5	.600	17	20	.850	23	47	70	10	41	0	5	21	29	112	4.0
Hall	13	0	123	14	34	.412	0	3	.000	8	14	.571	5	11	16	4	11	0	4	7	0	36	2.8
Ivey	32	26	708	38	102	.373	25	70	.357	14	15	.933	16	39	55	70	51	0	33	35	5	115	3.6
Maxwell	15	3	238	16	53	.302	7	31	.226	8	12	.667	12	26	38	14	19	0	5	22	3	47	3.1
FEVER	32		6475	762	1822	.418	157	446	.352	472	591	.799	286	649	935	458	600	5	242	491	118	2153	67.3
OPPONENTS	32		6475	853	1899	.449	131	367	.357	412	583	.707	306	660	966	585	616	6	256	466	140	2249	70.3

2001 DAY-BY-DAY RESULTS

MAY					
31		HOUSTON	L	78-82	
JUNE					
2	at	New York	L	58-75	
4		SEATTLE	L	71-74	OT
5	at	Miami	L	61-63	
9	at	Cleveland	L	76-86	
12	at	Minnesota	W	65-60	
16		MINNESOTA	W	67-65	
18		ORLANDO	L	65-72	
22		DETROIT	W	77-56	
23	at	Detroit	W	74-70	
27		PORTLAND	L	65-68	
29		CHARLOTTE	L	67-75	
JULY					
1		PHOENIX	W	86-78	OT
6	at	Houston	L	64-79	
8		NEW YORK	L	56-58	
9	at	New York	L	65-72	
11		CLEVELAND	L	58-76	
13		ORLANDO	W	74-60	
14	at	Charlotte	L	58-71	
18		UTAH	L	57-61	
20		WASHINGTON	W	73-65	
22	at	Washington	L	61-69	
24	at	Charlotte	L	66-75	
27	at	Cleveland	W	67-63	
28		MIAMI	L	63-69	
AUGUST					
1		WASHINGTON	W	70-64	
3	at	Sacramento	L	69-81	
4	at	Utah	L	54-65	
6	at	Los Angeles	L	66-81	
10	at	Miami	L	67-72	OT
12		DETROIT	W	83-66	
14	at	Orlando	L	72-78	

Indiana scored 18 points in OT to record the first overtime win in franchise history on July 1, 2001, against Phoenix, 86-78.

2000 FINAL STATISTICS REGULAR SEASON (9-23)

				FIEL	D GOA	LS	3-P0	INT F	3	FRE	E THR	OWS	REB	DUND	S								
PLAYER	G	GS	MIN	FG	FGA	PCT	FG	FGA	PCT	FT	FTA	PCT	OFF	DEF	TOT	AST	PF	DQ	STL	TO	BLK	PTS	AVG
Wolters	31	30	793	148	264	.561	0	0		74	100	.740	46	118	164	39	99	2	12	73	49	370	11.9
Williams	32	29	1014	112	274	.409	49	131	.374	79	108	.731	22	73	95	101	69	1	76	69	3	352	11.0
Maxwell	32	32	1029	110	285	.386	62	156	.397	50	58	.862	40	120	160	63	92	0	49	64	16	332	10.4
Thompson	31	26	792	131	255	.514	18	40	.450	30	42	.714	48	109	157	41	85	4	24	53	4	310	10.0
Grubin	29	20	720	90	239	.377	28	91	.308	31	40	.775	20	56	76	63	47	0	31	60	0	239	8.2
White	32	12	635	66	166	.398	27	70	.386	71	86	.826	14	46	60	57	49	0	31	47	6	230	7.2
McCulley	29	2	456	63	153	.412	3	17	.176	46	63	.730	45	37	82	19	63	1	16	37	22	175	6.0
Streimikyte	27	6	424	46	117	.393	2	6	.333	27	35	.771	25	46	71	44	67	1	16	32	23	121	4.5
Tremitiere	25	3	318	18	51	.353	4	9	.444	10	16	.625	6	25	31	51	30	0	10	30	1	50	2.0
Gaither	6	0	24	3	8	.375	0	0		0	0		1	2	3	1	2	0	0	1	1	6	1.0
Quinney	17	0	118	6	14	.429	0	0		3	5	.600	11	5	16	15	12	0	4	10	0	15	0.9
Gilmore	4	0	21	1	5	.200	0	1	.000	0	0		3	2	5	2	6	0	0	4	0	2	0.5
FEVER	32		6425	796	1838	.433	193	521	.370	428	569	.752	285	647	932	501	642	9	271	518	126	2213	69.2
OPPONENTS	32		6425	839	1868	.449	109	358	.304	503	669	.752	321	633	954	528	612	5	267	476	75	2290	71.6

2000 DAY-BY-DAY RESULTS

JUNE				
1	at	Miami	W	57-54
3		ORLANDO	L	82-88
5		MIAMI	W	80-59
9	at	Detroit	L	76-80
10		NEW YORK	L	62-70
12		CLEVELAND	L	70-83
17	at	Orlando	W	79-54
18	at	Detroit	L	74-111
21		SACRAMENTO	L	58-70
23		NEW YORK	L	60-69
24	at	Houston	L	67-93
28		LOS ANGELES	L	73-82
30	at	New York	L	70-72
JULY				
1		MIAMI	L	52-54
3		PORTLAND	L	64-68
6	at	Orlando	L	60-72
8		PHOENIX	L	65-66
12	at	Washington	W	81-58
14		SEATTLE	W	64-45
15	at	Cleveland	L	55-79
20	at	Washington	L	74-85
22		CHARLOTTE	W	80-59
24	at	Charlotte	L	78-82 OT
26	at	Phoenix	L	65-79
28	at	Portland	W	73-58
29	at	Utah	L	71-79
AUGUST				
1	at	Seattle	L	60-66
3		WASHINGTON	L	71-75
4		CLEVELAND	W	87-75
6	at	Minnesota	L	75-80
7		DETROIT	L	63-74
9		CHARLOTTE	W	67-51

In a game pitting two expansion teams on Lifetime Television, Indiana defeated the Miami Sol in the first game for both franchises.

2011 INDIANA FEVER MEDIA GUIDE

ALL-TIME ROSTER

La'Tano	gela Atkir	nson																	#22
Height: 6-	2 1	Weight: 1			e: March 22			Co	ollege: No	rth Ca	rolina 'C	16							
Traded: N	April 5, 2006 Iarch 23, 20	, First roui 07, to Sad	na (9th ovei cramento, ir	raii), 2006 n exchanç	je for a 200	arr 8 second-	round draf	t pick											
YFAR	G-GS	MIN	FG-A	PCT	3FG-A	PCT	FT-A	PCT	OR	DR	TR	AVG	AST	PF-DQ	ST	TO	BLK	PTS	AVG
2006 IND	33-1	417	38-87	.437	5-17	.294	18-39	.462	25	51	76	2.3	22	31-0	18	34	5	99	3,0
	STATISTIC		2.0	222	0.0	000	2.4	F00	10	7	17	0.5	2	2.0	1	2	2	,	2.0
2006 IND	2-0	30	2-9	.222	0-0	.000	2-4	.500	10	7	17	8.5	3	2-0	1	2	2	6	3.0
Leigh A																			#2
Height: 6-	:3 \ : May 1, 200	Weight: 1 13. signed			e: February	28, 1979		Co	ollege: Sy	racuse	· '01								
	May 19, 200		us ii oo uga																
YEAR	G-GS	MIN	FG-A	PCT	3FG-A	PCT	FT-A	PCT	OR	DR	TR	AVG	AST	PF-DQ	ST	TO	BLK	PTS	AVG
2003 IND	7-0	44	4-14	.286	0-0	.000	2-4	.500	2	7	9	1.3	1	5-0	0	3	4	10	1.4
Sherill I	Raker																		#5
Height: 5-	8 \	Weight: 1			e: Decemb	er 3, 1982		Co	ollege: Ge	eorgia 1	06								113
	: May 22, 20 Nay 21, 200		d as free aç	gent															
YEAR 2008 IND	G-GS 13-0	MIN 110	FG-A 12-37	PCT .324	3FG-A 0-1	PCT .000	FT-A 25-34	PCT .735	OR 7	DR 15	TR 22	AVG 1.7	AST 15	PF-DQ 15-0	ST 9	T0 11	BLK 1	PTS 49	AVG 3.8
PLAYOFF	STATISTIC			.021	٠.	.000	2001	.,,	•						,			.,	0.0
2008 IND	DIE	O NOT PL	.AY																
Alison I	Bales																		#43
Height: 6-	7 \ April 4, 2007	Weight: 2			e: April 4, 1			Co	ollege: Du	ike '07									
	uly 4, 2007,					dII													
YEAR	G-GS	MIN	FG-A	PCT	3FG-A	PCT	FT-A	PCT	OR	DR	TR	AVG	AST	PF-DQ	ST	то	BLK	PTS	AVG
2007 IND	17-0	169	24-42	.571	0-0	.000	7-8	.875	12	33	45	2.6	2	14-0	4	7	13	55	3.2
2008 IND 2 YEARS	14-0 31-0	126 295	14-36 38-78	.389 .487	2-5 2-5	.400	7-9 14-17	.778 .823	7 19	15 48	22 67	1.6 2.2	2	18-0 32-0	5 9	3 10	14 27	37 92	2.6 3.0
	STATISTIC		38-78	.487	2-5	.400	14-17	.823	19	48	67	2.2	4	32-0	9	10	21	92	3.0
2007 IND	4-0	17	0-4	.000	0-0	.000	0-0	.000	0	2	2	0.5	1	2-0	0	1	0	0	0.0
Jenni B	enningfi	eld																	#42
Height: 6-	3 1	Weight: 1			e: October	6, 1981		Co	ollege: Va	nderbi	lt '04								
	: August 24, //ay 8, 2006	2004, sig	ned as free	agent															
			FO 4	DOT	250.4	DOT	FT 4	DOT	0.0	-	TD	****	4.0.	DE DO	СТ		D/	DTO	****
YEAR 2005 IND	G-GS 10-0	MIN 52	FG-A 3-8	PCT .375	3FG-A 0-2	PCT .000	FT-A 3-4	PCT .750	OR 3	DR 3	TR 6	AVG 0.6	AST 4	PF-DQ 5-0	ST 1	TO 4	1 1	PTS 9	AVG 0.9
.																			
Height: 5-	evilaqua	Weight: 1	45	Rirthdat	e: July 19,	1972		C	ollege: Did	d Not A	Attend								#41
	February 2				5. July 17,	1772		0.0	onege. Di	3 14017	mond								
YEAR	G-GS	MIN	FG-A	PCT	3FG-A	PCT	FT-A	PCT	OR	DR	TR	AVG	AST	PF-DQ	ST	TO	BLK	PTS	AVG
2005 IND	31-31	873	63-162	.389	44-116	.379	24-44	.545	12	51	63	2.0	80	69-0	60	51	0	194	6.3
2006 IND 2007 IND	34-34 34-34	1007 901	76-185 66-150	.411 .440	33-106 33-89	.311 .371	38-53 15-22	.717 .682	10 15	67 60	77 75	2.3 2.2	79 92	72-0 88-0	71 56	54 53	1	223 180	6.6 5.3
2008 IND	30-30	876	64-158	.405	30-89	.337	17-28	.607	12	56	68	2.3	65	73-0	59	35	4	175	5.8
2009 IND 2010 IND	34-32 34-27	861 659	68-181 46-120	.376	37-107 26-77	.346	36-54 14-24	.667	12	67	79	2.3	97	76-0 64-0	62	48	8	209	6.1 3.9
6 YEARS	34-27 197-188	659 5177	46-120 383-956	.383 .401	26-77	.338 .348	14-24	.583 .640	18 79	55 356	73 435	2.1	54 467	64-0 442-0	48 356	40 281	4 19	132 1113	3.9 5.6
Playoff St									• • •										
2005 IND 2006 IND	4-4 2-2	152 62	8-25 2-10	.320	6-14 1-3	.429	5-7 4-6	.714 .667	1 0	8	9	2.3 3.0	11 2	12-0 7-0	7 1	10 0	1 0	27 9	6.8 4.5
2006 IND 2007 IND	2-2 6-6	215	13-44	.295	8-28	.286	4-0 10-12	.833	5	11	16	2.7	19	7-0 17-1	11	8	0	44	7.3
2008 IND	3-3	94	7-24	.292	5-18	.278	1-1	1.000	4	3	7	2.3	7	8-0	3	1	0	20	6.7
2009 IND 2010 IND	10-10 3-3	224 66	18-53 6-14	.340 .429	10-32 4-9	.313	7-10 0-0	.700 .000	5 0	18 2	23 2	2.3 0.7	20 4	25-0 5-0	12 2	11 5	1 0	53 16	5.3 5.3
6 YEARS	28-28	813	54-170	.318	34-104	.327	27-36	.750	15	48	63	2.3	63	74-1	36	35	2	169	6.0
LaToya	Bond																		#10
Height: 5-	7 N	Weight: 1			e: February	13, 1984		Co	ollege: Mi	ssouri	'06								0
Acquired:	February 2	3, 2008, s	signed as fre	ee agent															
YEAR	G-GS	MIN	FG-A	PCT	3FG-A	PCT	FT-A	PCT	OR	DR	TR	,,,,	AST	PF-DQ	ST	TO		PTS	
2008 IND PLAYOFF	32-1 STATISTIC	325 CS	26-90	.289	9-42	.214	13-16	.813	7	24	31	1.0	27	56-0	15	33	4	74	2.3
2008 IND		NOT PL	AY.																

In six Fever seasons, Tully Bevilaqua started 188 of the 197 Fever games in which she played, and made six trips to the playoffs.

	3raziel	Wajaht: 1	160	Rinthda	ta: Santamh	or 10 1	076	· ·	allege: To	vac T^	ch (00								#4
Height: 6- Acquired:		Weight: 1 2001, off wa	aivers from (te: Septemb	er 18, 1	9/0	CC	ollege: Tex	xas re	CH '99								
						ınd draf	t pick, in excl	nange fo	r Nikki Mc	Cray a	nd a 20	02 third-	round o	Iraft pick					
/FAD	C CC	MINI	FC A	DCT	2FC A	DCT	FT A	DCT	OB	DD	TD	AVIC	АСТ	DE DO	ст	то	DI V	DTC	۸۱
YEAR 2001 IND	G-GS 23-0	MIN 341	FG-A 50-115	PCT .435	3FG-A 0-1	PCT .000	FT-A 27-35	PCT .771	OR 21	DR 56	TR 77	AVG 3.3	7	PF-DQ 27-0	ST 9	TO 20	13	PTS 127	AV 5
.001 1140	200	011	00 110	. 100	٠.	.000	27 00			00		0.0		2, 0	,	20	10		
Coretta	Brown																		#1
leight: 5		Weight: 1			te: October 2				ollege: No			3							
			an Antonio,	with Nat	alie Williams	s, in exc	hange for Sy	Ivia Crav	wley and G	Swen J	ackson								
waived: N	May 11, 20)06																	
YEAR	G-GS	MIN	FG-A	PCT	3FG-A	PCT	FT-A	PCT	OR	DR	TR	AVG	AST	PF-DQ	ST	TO	BLK	PTS	A۱
2003 IND	30-2	522	61-164	.372	36-100	.360	28-33	.848	11	30	41	1.4	31	30-0	21	36	4	186	6
2004 IND	26-0	398	37-108	.343	20-56	.357	10-16	.625	10	24	34	1.3	41	31-0	7	31	1	104	4
2005 IND	6-0	23	2-5	.400	2-5	.400	0-0	.000	0	2	2	0.3	3	1-0	1	3	0	6	1
YEARS	62-2	943	100-277	.361	58-161	.360	38-49	.776	21	56	77	1.3	75	63-0	29	70	5	296	4
Familia	Catchi	nac																	#:
leight: 6-	Catchi	Weight: 1	167	Rirthdat	te: July 21, 1	1070			ollege: Ter	nnacca	01) م								# 4
			ound (3rd ove					CC	niege. Tei	HIESSE	e 01								
, antou.	.p 20, 20	701,1115110	ana (ora orr	Jianj, 20	01 11110110	rait													
/EAR	G-GS	MIN	FG-A	PCT	3FG-A	PCT	FT-A	PCT	OR	DR	TR	AVG	AST	PF-DQ	ST	TO	BLK	PTS	А١
2001 IND			, INJURED I		7/ 100	201	150 40:	045		101	271	٠,	110	105.0		00	40	F0.	
2002 IND	32-32	1167	184-439	.419	76-193	.394	150-184	.815	92	184	276	8.6	118	105-2	94	82	43	594	18
2003 IND 2004 IND	34-34 34-33	1210 1149	221-512 180-468	.432 .385	74-191 56-167	.387 .335	155-183 152-178	.847 .854	82 79	190 170	272 249	8.0 7.3	114 115	122-2 90-2	72 67	102 77	35 38	671 568	19 16
2005 IND	34-34	1174	157-410	.383	35-123	.285	152-193	.788	69	195	264	7.8	143	96-1	90	91	16	501	1
2006 IND	32-32	1071	162-398	.407	32-107	.299	165-204	.809	68	172	240	7.5	119	90-0	94	79	35	521	1
2007 IND	21-21	678	108-259	.417	23-74	.311	109-133	.820	54	135	189	9.0	98	64-0	66	62	22	348	1
2008 IND	25-17	694	101-258	.391	38-88	.432	92-115	.800	48	109	157	6.3	83	74-1	49	61	11	332	13
2009 IND	34-34	1083	157-407	.386	40-122	.328	158-181	.873	86	159	245	7.2	107	92-0	99	88	18	512	1!
010 IND 0 YRS	34-34 280-271	1068 9295	207-428 1477-3579	.484	47-105 421-1170	.448	157-185 1290-1556	.849	57 635	185 1499	242 2134	7.1 7.6	135 1032	93-3 826-11	77 708	93 735	30 248	618 4665	18
	STATIST		14/7-33/1	7 .413	421-1170	.300	1270-1330	.027	033	1477	2134	7.0	1032	020-11	700	133	240	4000	- 10
2002 IND	3-3	103	22-45	.489	8-21	.381	9-11	.818	12	20	32	10.7	7	7-0	4	11	1	61	2
005 IND	4-4	146	21-59	.356	5-12	.417	22-28	.786	13	24	37	9.3	9	13-1	8	11	1	69	1
2006 IND	2-2	62	10-31	.323	4-8	.500	4-6	.667	2	10	12	6.0	7	8-0	2	6	1	28	14
2007 IND	6-6	196	27-73	.370	5-19	.263	36-41	.878	12	54	66	11.0	19	15-0	13	10	3	95	15
2008 IND	3-3	113	15-34	.441	3-11	.273	28-30	.933	3	20	23	7.7	18	12-0	3	11	2	61	20
2009 IND 2010 IND	10-10 3-3	357 107	56-122 19-46	.459 .413	9-36 5-14	.250 .357	51-60 13-16	.850 .813	24 5	80 21	104 26	10.4 8.7	54 9	34-1 7-0	33 9	34 3	14 2	172 56	17 18
7 YEARS	31-31	1084	170-410	.415	39-121	.322	163-192	.849	71	229	300	9.7	123	96-2	72	86	24	542	17
, , , , , , , , , , , , , , , , , , , ,	0.0.	1001	170 110		07 121	·OLL	100 172	.017			000	,	120	70 2		00		0.12	
Joy Che	eek																		#2
Height: 6-		Weight: 2			te: June 25,			Co	ollege: Du	ke '10									
			und (35th ov	erall), 20)10 WNBA [)raft													
	May 14, 20		ned as free	anent															
	May 3, 201		ileu as ilee	agent															
	, -,																		
YEAR	0.00																		
	G-GS	MIN	FG-A	PCT	3FG-A	PCT	FT-A	PCT	OR	DR	TR	AVG	AST	PF-DQ	ST	то	BLK	PTS	
2010 IND	7-0	34	FG-A 5-12	PCT .417	3FG-A 1-3	PCT .333	FT-A 4-4	PCT 1.000	OR 0	DR 3	TR 3	AVG 0.4	AST 1	PF-DQ 7-0	ST 0	TO 5	BLK 0	PTS 15	
2010 IND P LAYOFF	7-0 STATIST	IICS 34	5-12																
2010 IND PLAYOFF	7-0 STATIST	34	5-12																
2010 IND PLAYOFF 2010 IND	7-0 STATIST	34 FICS DID NOT PL	5-12																2
2010 IND PLAYOFF 2010 IND Jessica	7-0 STATIST [Daven	34 PICS DID NOT PL port	5-12 _AY	.417	1-3	.333		1.000	0	3	3								2
2010 IND PLAYOFF 2010 IND Jessica Height: 6-	7-0 F STATIST [<u>Daven</u> -5	34 FICS DID NOT PL PORT Weight: 2	5-12 _AY	.417 Birthdat		.333		1.000		3	3								2
2010 IND PLAYOFF 2010 IND Jessica Height: 6- Acquired:	7-0 STATIS1 [a Daven -5 : June 17,	34 FICS DID NOT PL port Weight: 2 2009, signe	5-12 AY 215 ed as free aç	.417 Birthdat gent	1-3 te: June 24,	.333	4-4	1.000 Co	0 bllege : Oh	3 io Stat	3 e '07	0.4	1	7-0	0	5	0	15	#5
2010 IND PLAYOFF 2010 IND Jessica Height: 6- Acquired: YEAR	7-0 STATIST In Daven -5 : June 17, G-GS	34 FICS DID NOT PL port Weight: 2 2009, signe	5-12 AY 215 ed as free aç	.417 Birthdatgent PCT	1-3 te: June 24,	.333 1985 PCT	4-4 FT-A	Co	ollege: Oh	3 iio Stat	3 e '07 TR	0.4	1 AST	7-0	0 ST	5 TO	0 BLK	15 PTS	#5 A\
2010 IND PLAYOFF 2010 IND Jessica Height: 6- Acquired: YEAR 2009 IND	7-0 STATIST E Daven -5 : June 17, G-GS 26-0	34 FICS DID NOT PL Port Weight: 2 2009, signe MIN 181	5-12 215 ed as free aç FG-A 29-55	.417 Birthdat gent PCT .527	1-3 te: June 24, 3FG-A 0-0	.333 1985 PCT .000	4-4 FT-A 14-20	1.000 Cc PCT .700	ollege: Oh OR 15	io Stat	3 e '07 TR 40	0.4 AVG 1.5	AST 6	7-0 PF-DQ 38-0	O ST 7	5 TO 21	0 BLK 14	15 PTS 72	#5 A\
2010 IND PLAYOFF 2010 IND Jessica Height: 6- Acquired: YEAR 2009 IND 2010 IND	7-0 STATIST E Daven -5 : June 17, G-GS 26-0 33-0	34 FICS DID NOT PL port Weight: 2 2009, signe MIN 181 469	5-12 215 ed as free aç FG-A 29-55 96-168	.417 Birthdat gent PCT .527 .571	1-3 te: June 24, 3FG-A 0-0 1-7	.333 1985 PCT .000 .143	FT-A 14-20 50-69	1.000 Cc PCT .700 .725	ollege: Oh OR 15 27	io Stat	3 e '07 TR 40 93	0.4 AVG 1.5 2.8	AST 6 15	7-0 PF-DQ 38-0 65-0	0 ST 7 14	TO 21 40	0 BLK 14 27	PTS 72 243	#! A\
2010 IND PLAYOFF 2010 IND Jessica Height: 6- Acquired: YEAR 2009 IND 2010 IND 2 YEARS	7-0 STATIST 1 Daven 1-5 : June 17, G-GS 26-0 33-0 59-0	34 FICS DID NOT PL port Weight: 2 2009, signe MIN 181 469 650	5-12 215 ed as free aç FG-A 29-55	.417 Birthdat gent PCT .527	1-3 te: June 24, 3FG-A 0-0	.333 1985 PCT .000	4-4 FT-A 14-20	1.000 Cc PCT .700	ollege: Oh OR 15	io Stat	3 e '07 TR 40	0.4 AVG 1.5	AST 6	7-0 PF-DQ 38-0	O ST 7	5 TO 21	0 BLK 14	15 PTS 72	#! A\
2010 IND PLAYOFF 2010 IND Jessica Height: 6- Acquired: YEAR 2009 IND 2010 IND 2 YEARS PLAYOFF	7-0 STATIST E Daven -5 : June 17, G-GS 26-0 33-0	34 FICS DID NOT PL port Weight: 2 2009, signe MIN 181 469 650	5-12 215 ed as free aq FG-A 29-55 96-168 125-223	.417 Birthdat gent PCT .527 .571	1-3 te: June 24, 3FG-A 0-0 1-7	.333 1985 PCT .000 .143 .143	FT-A 14-20 50-69	1.000 Cc PCT .700 .725	ollege: Oh OR 15 27	io Stat	3 e '07 TR 40 93	0.4 AVG 1.5 2.8 2.3	AST 6 15	7-0 PF-DQ 38-0 65-0	0 ST 7 14	TO 21 40	0 BLK 14 27	PTS 72 243	# <u>!</u>
2010 IND PLAYOFF 2010 IND Jessica Height: 6- Acquired: VEAR 2009 IND 2010 IND 2 YEARS PLAYOFF 2009 IND	7-0 F STATIST [In Daven -5 : June 17, G-GS 26-0 33-0 59-0 F STATIST	34 FICS DID NOT PL port Weight: 2 2009, signe MIN 181 469 650 FICS	5-12 215 ed as free aç FG-A 29-55 96-168	.417 Birthdat gent PCT .527 .571 .561	1-3 te: June 24, 3FG-A 0-0 1-7 1-7	.333 1985 PCT .000 .143	FT-A 14-20 50-69 64-89	1.000 Cc PCT .700 .725 .719	0 ollege: Oh OR 15 27 42	3 iio Stat DR 25 66 91	3 e '07 TR 40 93 133	0.4 AVG 1.5 2.8	AST 6 15 21	7-0 PF-DQ 38-0 65-0 103-0	ST 7 14 21	TO 21 40 61	BLK 14 27 41	PTS 72 243 315	#! A\
2010 IND PLAYOFF 2010 IND Jessica Height: 6- Acquired: VEAR 2009 IND 2010 IND 2 YEARS PLAYOFF 2009 IND 2010 IND	7-0 F STATIST [I I Daven -5 : June 17, G-GS 26-0 33-0 59-0 F STATIST 9-0	34 FICS DID NOT PL PORT Weight: 2 2009, signe MIN 181 469 650 FICS 55	5-12 215 ed as free aç FG-A 29-55 96-168 125-223 14-25	.417 Birthdat gent PCT .527 .571 .561	1-3 te: June 24, 3FG-A 0-0 1-7 1-7 0-0	.333 1985 PCT .000 .143 .143	FT-A 14-20 50-69 64-89 9-11	1.000 Cc PCT .700 .725 .719	0 ollege: Oh OR 15 27 42 1	3 iio Stat DR 25 66 91 10	3 e '07 TR 40 93 133 11	0.4 AVG 1.5 2.8 2.3	AST 6 15 21 3	7-0 PF-DQ 38-0 65-0 103-0 9-0	ST 7 14 21 2	TO 21 40 61 3	BLK 14 27 41	PTS 72 243 315 37	#! A\
2010 IND PLAYOFF 2010 IND Jessica Height: 6- Acquired: YEAR 2009 IND 2010 IND 2 YEARS	7-0 F STATIST [I I Daven -5 : June 17, G-GS 26-0 33-0 59-0 F STATIST 9-0 3-0	34 FICS DID NOT PL Port Weight: 2 2009, signe MIN 181 469 650 FICS 55 46	5-12 215 ed as free ag FG-A 29-55 96-168 125-223 14-25 9-17	.417 Birthdat gent PCT .527 .571 .561 .560 .529	1-3 ie: June 24, 3FG-A 0-0 1-7 1-7 0-0 0-0	.333 1985 PCT .000 .143 .143 .000 .000	FT-A 14-20 50-69 64-89 9-11 3-3	1.000 PCT .700 .725 .719 .818 1.000	0 ollege: Oh OR 15 27 42 1 6	3 io Stat DR 25 66 91 10 10	3 e '07 TR 40 93 133 11 16	0.4 AVG 1.5 2.8 2.3 1.2 5.3	AST 6 15 21 3 0	7-0 PF-DQ 38-0 65-0 103-0 9-0 5-0	ST 7 14 21 2 2	TO 21 40 61 3 4	BLK 14 27 41 8 4	PTS 72 243 315 37 21	# <u>#</u> 5
2010 IND PLAYOFF 2010 IND Jessica Height: 6- Acquired: (EAR 2009 IND 2 YEARS PLAYOFF 2010 IND 2 YEARS Anna D	7-0 STATISI I Daven -5 : June 17, G-GS 26-0 33-0 59-0 - STATISI 9-0 3-0 12-0 PEForge	34 FICS DID NOT PL PORT Weight: 2 2009, signe MIN 181 469 650 FICS 55 46 101	5-12 AY 215 ed as free ag FG-A 29-55 96-168 125-223 14-25 9-17 23-42	.417 Birthdat gent PCT .527 .571 .561 .560 .529 .548	1-3 SFG-A 0-0 1-7 1-7 0-0 0-0 0-0	.333 1985 PCT .000 .143 .143 .000 .000	FT-A 14-20 50-69 64-89 9-11 3-3	1.000 Cc PCT .700 .725 .719 .818 1.000 .857	0 OR 15 27 42 1 6 7	3 iio Stat DR 25 66 91 10 10 20	3 e '07 TR 40 93 133 11 16 27	0.4 AVG 1.5 2.8 2.3 1.2 5.3	AST 6 15 21 3 0	7-0 PF-DQ 38-0 65-0 103-0 9-0 5-0	ST 7 14 21 2 2	TO 21 40 61 3 4	BLK 14 27 41 8 4	PTS 72 243 315 37 21	# <u>F</u>
PLAYOFF POTO IND P	7-0 F STATISI In Daven -5: June 17, G-GS 26-0 33-0 59-0 3-0 12-0 REForge	34 FICS FICS FICS FICS FICS FICS FICS FICS	5-12 AY 215 ed as free ag FG-A 29-55 96-168 125-223 14-25 9-17 23-42	.417 Birthdat gent PCT .527 .571 .561 .560 .529 .548 Birthdat	1-3 te: June 24, 3FG-A 0-0 1-7 1-7 0-0 0-0 0-0 te: April 14,	.333 1985 PCT .000 .143 .143 .000 .000 .000	FT-A 14-20 50-69 64-89 9-11 3-3	1.000 Cc PCT .700 .725 .719 .818 1.000 .857	0 ollege: Oh OR 15 27 42 1 6	3 iio Stat DR 25 66 91 10 10 20	3 e '07 TR 40 93 133 11 16 27	0.4 AVG 1.5 2.8 2.3 1.2 5.3	AST 6 15 21 3 0	7-0 PF-DQ 38-0 65-0 103-0 9-0 5-0	ST 7 14 21 2 2	TO 21 40 61 3 4	BLK 14 27 41 8 4	PTS 72 243 315 37 21	#! A\
2010 IND PLAYOFF 2010 IND Jessica Height: 6- Acquired: YEAR 20010 IND 2 YEARS PLAYOFF 2010 IND 2010 IND	7-0 F STATIST [1 Daven -5 : June 17, G-GS 26-0 33-0 59-0 -7 -7 -7 -7 -7 -7 -7 -7 -7 -7 -7 -7 -7	MIN 181 469 650 IICS 55 46 101 Weight: 1 7 3, 2006, from	5-12 AY 215 ed as free ag FG-A 29-55 96-168 125-223 14-25 9-17 23-42 160 om Phoenix,	.417 Birthdat gent PCT .527 .571 .561 .560 .529 .548 Birthdat in exch.	1-3 te: June 24, 3FG-A 0-0 1-7 1-7 0-0 0-0 0-0 te: April 14, ange for Kel	.333 1985 PCT .000 .143 .143 .000 .000 .000	FT-A 14-20 50-69 64-89 9-11 3-3 12-14	1.000 CC PCT .700 .725 .719 .818 1.000 .857	0 OR 15 27 42 1 6 7	3 DR 25 66 91 10 10 20	3 TR 40 93 133 11 16 27	0.4 AVG 1.5 2.8 2.3 1.2 5.3 2.3	AST 6 15 21 3 0 3	7-0 PF-DQ 38-0 65-0 103-0 9-0 5-0 14-0	ST 7 14 21 2 2 4	TO 21 40 61 3 4 7	BLK 14 27 41 8 4 12	PTS 72 243 315 37 21 58	#! A\
2010 IND PLAYOFF 2010 IND Jessica Height: 6- Acquired: YEAR 2009 IND 2010 I	7-0 F STATIS1 [Daven -5 : June 17, G-GS 26-0 33-0 59-0 F STATIS1 9-0 3-0 12-0 DEForge -10 : February G-GS	TICS 34 TICS DID NOT PL PORT Weight: 2 2009, signe MIN 181 469 650 TICS 55 46 101 Weight: 1 7 3, 2006, fro MIN	5-12 AY 215 ed as free ag FG-A 29-55 96-168 125-223 14-25 9-17 23-42 160 om Phoenix, FG-A	.417 Birthdat gent PCT .527 .571 .561 .560 .529 .548 Birthdat in excha	1-3 Ie: June 24, 3FG-A 0-0 1-7 1-7 0-0 0-0 0-0 te: April 14, ange for Kel	.333 1985 PCT .000 .143 .143 .000 .000 .000	FT-A 14-20 50-69 64-89 9-11 3-3 12-14	1.000 Cc PCT .700 .725 .719 .818 1.000 .857 Cc	0 OR 15 27 42 1 6 7 Dillege: Ne	3 io Stat DR 25 66 91 10 10 20 braska	3 TR 40 93 133 11 16 27	0.4 AVG 1.5 2.8 2.3 1.2 5.3 2.3	AST 6 15 21 3 0 3 3	PF-DQ 38-0 65-0 103-0 9-0 5-0 14-0	ST 7 14 21 2 2 4	TO 21 40 61 3 4 7	BLK 14 27 41 8 4 12	PTS 72 243 315 37 21 58	#! A\
2010 IND PLAYOFF 2010 IND Jessica Height: 6- Acquired: YEAR 2009 IND 2 YEARS PLAYOFF 2009 IND 2 YEARS Anna D Height: 5- Acquired: YEAR 2006 IND	7-0 F STATIST [1 Daven -5 -5 -5 -5 -9-0 F STATIST 9-0 3-0 12-0 PEForge -10 -10 -F STATIST 9-0 3-0 12-0 -10 -10 -10 -10 -10 -10 -10 -10 -10 -	MIN Weight: 1 / 3, 2006, frd	5-12 AY 215 ed as free ag FG-A 29-55 96-168 125-223 14-25 9-17 23-42 160 om Phoenix, FG-A 123-313	.417 Birthdat gent PCT .527 .571 .561 .560 .529 .548 Birthdat in exchi	1-3 te: June 24, 3FG-A 0-0 1-7 1-7 0-0 0-0 0-0 te: April 14, 3FG-A 48-127	.333 1985 PCT .000 .143 .143 .000 .000 .000	FT-A 14-20 50-69 64-89 9-11 3-3 12-14	1.000 Ccc PCT .700 .725 .719 .818 1.000 .857 Ccc PCT .818	0 OR 15 27 42 1 6 7 ollege: Nel OR 40	3 DR 25 66 91 10 10 20 braska	3 TR 40 93 133 11 16 27 78	0.4 AVG 1.5 2.8 2.3 1.2 5.3 2.3 AVG 4.3	AST 6 15 21 3 0 3	PF-DQ 38-0 65-0 103-0 9-0 55-0 14-0 PF-DQ 58-0	ST 7 14 21 2 2 4 ST 39	TO 21 40 61 3 4 7 TO 55	BLK 14 27 41 8 4 12	PTS 72 243 315 37 21 58 PTS 348	#5 A\ #3
2010 IND PLAYOFF 2010 IND Jessica Height: 6- Acquired: VEAR 2009 IND 2 YEARS PLAYOFF 2010 IND 2 YEARS PLAYOFF 2010 IND 2 YEARS Anna D Height: 5- Acquired: VEAR 2006 IND 2007 IND	7-0 F STATIST I Daven -5 : June 17, G-GS 26-0 33-0 59-0 3-0 12-0 PEForge -10 : February G-GS 34-34 34-34	TICS 34 TICS 5DID NOT PL PORT Weight: 2 2009, signe MIN 181 469 650 TICS 55 46 101 Weight: 1 7 3, 2006, fro MIN 1001 795	5-12 AY 215 ed as free ag FG-A 29-55 96-168 125-223 14-25 9-17 23-42 160 om Phoenix, FG-A 123-313 112-268	Birthdat gent PCT .527 .571 .561 .560 .529 .548 Birthdat in exch. PCT .393 .418	1-3 te: June 24, 3FG-A 0-0 1-7 1-7 0-0 0-0 0-0 te: April 14, ange for Kel 3FG-A 48-127 43-105	.333 1985 PCT .000 .143 .143 .000 .000 .000 .000 1976 ly Miller PCT .378 .410	FT-A 14-20 50-69 64-89 9-11 3-3 12-14	1.000 Cc PCT .700 .725 .719 .818 1.000 .857 Cc PCT .818 .906	0 OR 15 27 42 1 6 7 Ollege: Ne	3 io Stat DR 25 66 91 10 10 20 DR 106 83	3 e '07 TR 40 93 133 11 16 27 *98 TR 146 111	0.4 AVG 1.5 2.8 2.3 1.2 5.3 2.3 AVG 4.3 3.3	AST 6 15 21 3 0 3 3	7-0 PF-DQ 38-0 65-0 103-0 9-0 5-0 14-0 PF-DQ 58-0 36-0	ST 7 14 21 2 2 4 4 ST 39 26	TO 21 40 61 3 4 7 7	BLK 14 27 41 12 BLK 9 4	PTS 72 243 315 37 21 58 PTS 348 296	#5 #5 #3 #3
2010 IND PLAYOFF 2010 IND Jessica Height: 6- Acquired: YEAR 2009 IND 20 YEARS PLAYOFF 2009 IND 20 YEARS Anna D Height: 5- Acquired: YEAR 2006 IND 2007 IND 2007 IND 2007 IND	7-0 F STATIST [1 Daven -5 -5 -5 -5 -9-0 F STATIST 9-0 3-0 12-0 PEForge -10 -10 -F STATIST 9-0 3-0 12-0 -10 -10 -10 -10 -10 -10 -10 -10 -10 -	ICS DID NOT PL port Weight: 2 2009, signe MIN 181 469 650 ICS 55 46 101 Weight: 1 7 3, 2006, fre MIN 1001 795 1796	5-12 AY 215 ed as free ag FG-A 29-55 96-168 125-223 14-25 9-17 23-42 160 om Phoenix, FG-A 123-313	.417 Birthdat gent PCT .527 .571 .561 .560 .529 .548 Birthdat in exchi	1-3 te: June 24, 3FG-A 0-0 1-7 1-7 0-0 0-0 0-0 te: April 14, 3FG-A 48-127	.333 1985 PCT .000 .143 .143 .000 .000 .000	FT-A 14-20 50-69 64-89 9-11 3-3 12-14	1.000 Ccc PCT .700 .725 .719 .818 1.000 .857 Ccc PCT .818	0 OR 15 27 42 1 6 7 ollege: Nel OR 40	3 DR 25 66 91 10 10 20 braska	3 TR 40 93 133 11 16 27 78	0.4 AVG 1.5 2.8 2.3 1.2 5.3 2.3 AVG 4.3	AST 6 15 21 3 0 3	PF-DQ 38-0 65-0 103-0 9-0 55-0 14-0 PF-DQ 58-0	ST 7 14 21 2 2 4 ST 39	TO 21 40 61 3 4 7 TO 55	BLK 14 27 41 8 4 12	PTS 72 243 315 37 21 58 PTS 348	#5 #5 #3 #3
2010 IND PLAYOFF 2010 IND Jessica Height: 6- Acquired: YEAR 2009 IND 2010 IND 2 YEARS PLAYOFF 2009 IND 2 YEARS Arna D Height: 5- Acquired: YEAR 2007 IND 2 YEARS PLAYOFF 2006 IND 2 YEARS PLAYOFF 2006 IND 2 YEARS PLAYOFF 2006 IND 2 YEARS	7-0 F STATIST In Daven -5 : June 17, G-GS 26-0 33-0 59-0 12-0 F STATIST 9-0 3-0 12-0 DEForge -10 : February G-GS 34-34 68-68 34-34 68-68 57-43 52-2	ICS DID NOT PL port Weight: 2 2009, signe MIN 181 469 650 ICS 55 46 101 Weight: 1 7 3, 2006, frc MIN 1001 795 1796 ICS 65	5-12 LAY 215 ed as free ag FG-A 29-55 96-168 125-223 14-25 9-17 23-42 160 om Phoenix, FG-A 123-313 112-268 235-581 5-15	.417 Birthdat gent PCT .527 .551 .561 .529 .548 Birthdatain exch. PCT .333 .418 .404	1-3 te: June 24, 3FG-A 0-0 1-7 1-7 0-0 0-0 te: April 14, ange for Kel 3FG-A 48-127 43-105 91-232 2-8	.333 1985 PCT .000 .143 .143 .000 .000 .000 .000 .000 .000 PCT .378 .410 .392 .250	FT-A 14-20 50-69 64-89 9-11 3-3 12-14 FT-A 54-66 29-32 83-98 0-0	1.000 Ccc PCT _700 _725 _719 _818 _1.000 _857 Ccc PCT _818 _906 _847000	0 OR 15 27 42 1 6 7 OR 0R 8 40 0R 40 0R 40 40 40 40 40 40 40 40 40 40 40 40 40	3 DR 25 66 91 10 10 20 DR 106 83 192 3	3 TR 40 93 133 11 16 27 98 TR 146 111 257 7	0.4 AVG 1.5 2.8 2.3 1.2 5.3 2.3 2.3 AVG 4.3 3.3 3.8 3.5	AST 6 15 21 3 0 3 3 AST 76 52 128 3	7-0 38-0 65-0 103-0 9-0 5-0 14-0 PF-DQ 58-0 36-0 94-0 7-0	ST 7 14 21 2 2 4 ST 39 26 65 1	TO 21 40 61 3 4 7 7 TO 555 466 1011 0	BLK 14 27 41 8 4 12 BLK 9 4 15 0	PTS 72 243 315 37 21 58 PTS 348 296 644 12	#5 AV 277 55 44 77 44 10 88 99
1910 IND D'LAYOFF D'L	7-0 F STATIST I Daven -5 : June 17, G-GS 26-0 33-0 59-0 3-0 12-0 EFOTGE -10 : February G-GS 34-34 34-34 68-68 F STATIST 2-2 6-6	ICS 34 ICS DID NOT PL port Weight: 2 2009, signe MIN 181 469 650 ICS 55 46 101 Weight: 1 73, 2006, frc MIN 1001 795 1796 ICS 65 1797	5-12 AY 215 ed as free ag FG-A 29-55 96-168 125-223 14-25 9-17 23-42 160 om Phoenix, FG-A 123-313 112-268 235-581 5-15 35-75	.417 Birthdat gent PCT .527 .571 .561 .560 .529 .548 Birthdatain exch. PCT .393 .418 .404 .333 .467	1-3 te: June 24, 3FG-A 0-0 1-7 1-7 0-0 0-0 0-0 te: April 14, ange for Kel 3FG-A 48-127 43-105 91-232 2-8 11-28	.333 1985 PCT .000 .143 .143 .000 .000 .000 .000 .000 .000 .378 .410 .392 .250 .393	FT-A 14-20 50-69 64-89 9-11 3-3 12-14 FT-A 54-66 29-32 83-98 0-0 20-20	1.000 CCC PCT 700 .725 .719 .818 1.000 .857 CCC PCT .818 .818 .906 .847	0 OR 15 27 42 1 6 7 OR 8 00 00 00 00 00 00 00 00 00 00 00 00 0	3 DR 25 66 91 10 10 20 braska DR 106 83 192 3 18	3 TR 40 93 133 11 16 27 98 TR 146 111 257 7 22	AVG 1.5 2.8 2.3 1.2 5.3 2.3 AVG 4.3 3.3 3.8 3.5 3.7	AST 76 52 128 3 6	PF-DQ 38-0 65-0 103-0 9-0 5-0 14-0 PF-DQ 58-0 36-0 94-0 7-0 10-0	ST 7 14 21 2 2 4 ST 39 26 655 1 8	TO 21 40 61 3 4 7 TO 555 46 101 0 9	BLK 14 277 411 8 4 112 BLK 9 4 115 0 1	PTS 72 243 315 37 21 58 PTS 348 296 644 12 101	#5 AN AN 10 8 9 9 9 16 9 16 9 16 9 16 9 16 9 16 9 1
1910 IND D'LAYOFF 1010 IND D'LAYOFF 1010 IND D'LSSICAZ 161ght: 6-6	7-0 F STATIST In Daven -5 : June 17, G-GS 26-0 33-0 59-0 12-0 F STATIST 9-0 3-0 12-0 DEForge -10 : February G-GS 34-34 68-68 34-34 68-68 57-43 52-2	ICS DID NOT PL port Weight: 2 2009, signe MIN 181 469 650 ICS 55 46 101 Weight: 1 7 3, 2006, frc MIN 1001 795 1796 ICS 65	5-12 LAY 215 ed as free ag FG-A 29-55 96-168 125-223 14-25 9-17 23-42 160 om Phoenix, FG-A 123-313 112-268 235-581 5-15	.417 Birthdat gent PCT .527 .551 .561 .529 .548 Birthdatain exch. PCT .333 .418 .404	1-3 te: June 24, 3FG-A 0-0 1-7 1-7 0-0 0-0 te: April 14, ange for Kel 3FG-A 48-127 43-105 91-232 2-8	.333 1985 PCT .000 .143 .143 .000 .000 .000 .000 .000 .000 PCT .378 .410 .392 .250	FT-A 14-20 50-69 64-89 9-11 3-3 12-14 FT-A 54-66 29-32 83-98 0-0	1.000 Ccc PCT _700 _725 _719 _818 _1.000 _857 Ccc PCT _818 _906 _847000	0 OR 15 27 42 1 6 7 OR 0R 8 40 0R 40 0R 40 40 40 40 40 40 40 40 40 40 40 40 40	3 DR 25 66 91 10 10 20 DR 106 83 192 3	3 TR 40 93 133 11 16 27 98 TR 146 111 257 7	0.4 AVG 1.5 2.8 2.3 1.2 5.3 2.3 2.3 AVG 4.3 3.3 3.8 3.5	AST 6 15 21 3 0 3 3 AST 76 52 128 3	7-0 38-0 65-0 103-0 9-0 5-0 14-0 PF-DQ 58-0 36-0 94-0 7-0	ST 7 14 21 2 2 4 ST 39 26 65 1	TO 21 40 61 3 4 7 7 TO 555 466 1011 0	BLK 14 27 41 8 4 12 BLK 9 4 15 0	PTS 72 243 315 37 21 58 PTS 348 296 644 12	# A' 1

 $Exclusively \ with \ Indiana, \ Catchings \ ranks \ among \ WNBA \ career \ leaders \ in \ points, \ rebounds, \ assists, \ steals, \ blocks, \ FTs \ \& \ 3-pt \ FGs.$

leight: 5-9		Neight: 1			e: Decembe	er 14, 19	75	Co	llege: Ka	nsas '	96								
	May 4, 200 ebruary 18,		as free age	nt															
'EAR	G-GS	MIN	FG-A	PCT	3FG-A	PCT	FT-A	PCT	OR	DR	TR		AST	PF-DQ	ST	то		PTS	
009 IND	32-1	424	55-134	.410	4-10	.400	18-21	.857	10	41	51	1.6	37	45-0	12	27	3	132	4
ON9 IND	STATISTIC 10-0	:S 62	9-26	.346	0-2	.000	3-5	.600	2	5	7	0.7	2	5-0	1	5	0	21	2
		02	7 20	.540	0.2	.000	3 3	.000	_	J	,	0.7	-	30		,	Ü		
Catie Do leight: 6-0		Neight: 1	65 I	Birthdat	e: May 7, 19	979		Co	llege: Pu	rdue 'C)1								#2
			rom Connec				Whitmore,	a 2008 fi	rst-round	draft p	ick (9th	overall),	and riç	hts to Jess	sica Fo	ley			
'EAR	G-GS	MIN	FG-A	PCT	3FG-A	PCT	FT-A	PCT	OR	DR	TR	AVG	AST	PF-DQ	ST	TO		PTS	
008 IND	33-33	1134	170-458	.371	57-176	.324	119-149	.799	41	94	135	4.1	106	54-0	53	100	11	516	15
009 IND	31-31	1003	188-459	.410	66-189	.349	105-122	.861	24	96	120	3.9	85	45-0	56	75	7	547	17
010 IND	34-34	1014	170-379	.449	68-174	.391	59-71	.831	26	91	117	3.4	111	55-0	46	67	13	467	13
YEARS	98-98 STATISTIC	3151	528-1296	.407	191-539	.354	283-342	.827	91	281	372	3.8	302	154-0	155	242	31	1530	1!
DOS IND	3-3	, S 93	7-22	.318	1-8	.125	7-10	.700	1	6	7	2.3	7	7-0	4	10	2	22	-
	3-3 10-10	361	7-22 51-141	.362	18-58	.310	35-43	.814	14	21	35	3.5	40	14-0	14	19	6	155	1!
009 IND 010 IND	3-3	95	11-24	.458	3-9	.333	10-12	833	3		33 9	3.0	10	8-0	4	3	1	35	1
YEARS	3-3 16-16	549	69-187	.369	22-75	.293	52-65	.800	18	6 33	51	3.2	57	29-0	22	32	9	212	1
llicon F	Feaster																		#
eight: 5-1	11 \	Neight: 1			e: February	11, 197	5	Co	llege: Ha	rvard '	98								π
cquired: 'aived: Ap	March 20, 1 pril 20, 200	2008, sigr 9	ned as free a	igent															
EAR	G-GS	MIN	FG-A	PCT	3FG-A	PCT	FT-A	PCT	OR	DR	TR	AVG	AST	PF-DQ	ST	TO	BI K	PTS	A'
008 IND	33-0	301	30-89	.337	23-75	.307	2-2	1.000	9	14	23	0.7	26	23-0	5	14	3	85	^
	STATISTIC		4.0	F00	4.0	500	0.0	000				0.0							
08 IND	2-0	8	1-2	.500	1-2	.500	0-0	.000	0	0	0	0.0	0	0-0	0	1	0	3	
nda Fr	öhlich																		#
eight: 6-2		Neight: 1	78 I signed as fre		e: June 23,	1979		Co	llege: UN	ILV '02	2								
	pril 13, 200		signed as ne	e agent															
EAR	G-GS	MIN	FG-A	PCT	3FG-A	PCT	FT-A	PCT	OR	DR	TR	AVG	AST	PF-DQ	ST	TO	BLK	DTC	
																			А١
	20-0	169	26-68	.382	8-22	.364	6-8	.750	14	21	35	1.8	9	27-0	5	13	0	66	A)
	STATISTIC	S		.382	8-22	.364	6-8	.750	14	21	35	1.8	9						
LAYOFF	STATISTIC			.382	8-22	.364	6-8	.750	14	21	35	1.8	9						
LAYOFF 006 IND Catryna	STATISTIC DIE Gaither	S O NOT PL	AY				6-8					1.8	9						
LAYOFF 006 IND Catryna leight: 6-3 cquired:	Gaither July 11, 20	NOT PL Weight: 1 00, off wa	AY	Birthdat	8-22 e: August 1		6-8		14 Ilege: No			1.8	9						
LAYOFF 006 IND Catryna leight: 6-3 cquired:	STATISTIC DIE Gaither	NOT PL Weight: 1 00, off wa	.AY 70 I	Birthdat			6-8					1.8	9						
LAYOFF 006 IND Catryna eight: 6-3 cquired: M /aived: M	Gaither 3 V July 11, 20 ay 27, 200	Weight: 1 00, off wa	AY 70 I ivers from U FG-A	Birthdat Itah PCT	e: August 1 3FG-A	3, 1975 PCT	FT-A	Co	llege: No	tre Da	me '97	AVG	AST	27-0 PF-DQ	5 ST	13 TO	BLK	66 PTS	# A'
LAYOFF 006 IND Catryna leight: 6-3 cquired:	Gaither 3 V July 11, 20 lay 27, 200	NOT PL Weight: 1 00, off wa	AY 70 I ivers from U	Birthdat Itah	e: August 1	3, 1975		Co	llege: No	tre Da	me '97			27-0	5	13	0	66	#:
LAYOFF 006 IND Catryna leight: 6-3 .cquired: M /aived: M EAR 000 IND	Gaither 3 V July 11, 20 lay 27, 200 G-GS 6-0 Imore	Weight: 1 00, off wa 1 MIN 24	70 I ivers from U	Birthdat tah PCT .375	e: August 1: 3FG-A 0-0	3, 1975 PCT .000	FT-A	PCT .000	llege: No OR 1	tre Da DR 2	me '97 TR 3	AVG	AST	27-0 PF-DQ	5 ST	13 TO	BLK	66 PTS	#2 A\
LAYOFF 206 IND Eatryna eight: 6-3 cquired: M EAR 200 IND ESha Gil eight: 6-0	Gaither Gaither July 11, 20 lay 27, 200 G-GS 6-0 Imore	Weight: 1 Min 24 Weight: 1	70 I ivers from U	Birthdat Itah PCT .375	e: August 1 3FG-A 0-0 e: August 2	3, 1975 PCT .000	FT-A	PCT .000	llege: No	tre Da DR 2	me '97 TR 3	AVG	AST	27-0 PF-DQ	5 ST	13 TO	BLK	66 PTS	# A
LAYOFF 006 IND Catryna eight: 6-3 cquired: /aived: M EAR 000 IND Usha Gil eight: 6-0 rafted: Ap	Gaither Gaither July 11, 20 lay 27, 200 G-GS 6-0 Imore	Weight: 1 Min 24 Weight: 1 Min 24 Weight: 1	70 I ivers from U	Birthdat Itah PCT .375	e: August 1 3FG-A 0-0 e: August 2	3, 1975 PCT .000	FT-A	PCT .000	llege: No OR 1	tre Da DR 2	me '97 TR 3	AVG	AST	27-0 PF-DQ	5 ST	13 TO	BLK	66 PTS	# A
LAYOFF 206 IND 2 atryna eight: 6-3 cquired: (aived: M EAR 200 IND 2 sha Gil eight: 6-C rafted: Aj (aived: Aj EAR	Gaither 3	Weight: 1 Min 24 Weight: 1 Min 24 Weight: 1	70 I ivers from U	Birthdat Itah PCT .375 Birthdat	e: August 1 3FG-A 0-0 e: August 2	3, 1975 PCT .000 4, 1978 a Draft PCT	FT-A 0-0	Co PCT .000	llege: No OR 1	DR 2	me '97 TR 3	AVG 0.5	AST	PF-DQ 2-0	ST 0	13 TO	BLK 1	66 PTS	# A
LAYOFF 206 IND 2 atryna eight: 6-3 cquired: (aived: M EAR 200 IND 2 sha Gil eight: 6-C rafted: Aj (aived: Aj EAR	Gaither 3	Weight: 1 MIN 24 Weight: 1 On, off wa	70 I ivers from U FG-A 3-8 57 I ound (42nd o	Birthdat Itah PCT .375 Birthdat	3FG-A 0-0 e: August 2 2000 WNBA	PCT .000	FT-A 0-0	PCT .000	OR 1 Ilege: Ru	DR 2	me '97 TR 3	AVG 0.5	AST 1	27-0 PF-DQ 2-0	ST 0	TO 1	BLK 1	PTS 6	#. A\
LAYOFF 206 IND Latryna eight: 6-3 cquired: 4 cquired: M EAR 2000 IND Latryna eight: 6-6 cquired: 4 cquired: A cquired:	STATISTIC Dili	Neight: 1 00, off wa 1 Min 24 Weight: 1 0, Third ro 1 MIN	70 I vivers from U FG-A 3-8 57 I ound (42nd of	Birthdat Itah PCT .375 Birthdat	e: August 1. 3FG-A 0-0 e: August 2. 2000 WNBA	3, 1975 PCT .000 4, 1978 a Draft PCT	FT-A 0-0	Co PCT .000	OR 1 Ilege: Ru	DR 2	me '97 TR 3	AVG 0.5	AST 1	PF-DQ 2-0	ST 0	TO 1	BLK 1	PTS 6	# A #
LAYOFF 1006 IND atryna eight: 6-3 cquired: M EAR 1000 IND Sha Gil eight: 6-Crafted: Ag laived: Ag laived: Ag EAR 1000 IND Olanda	Gaither 3 July 11, 20 July 27, 200 G-GS 6-0 Imore 0 Vpril 25, 200 pril 26, 200 G-GS 4-0 G-GS 4-0	Weight: 1 00, off wa 1 Min 24 Weight: 1 0, Third rd 1 Min 21	FG-A 1-5	Birthdat Itah PCT .375 Birthdat overall), 2	e: August 1 3FG-A 0-0 e: August 2 2000 WNBA 3FG-A 0-1	900 PCT .000 4, 1978 Draft PCT .000	FT-A 0-0	Co PCT .000 Co	OR 1 Illege: Ru OR 3	DR 2	me '97 TR 3 00 TR 5	AVG 0.5 AVG 1.3	AST 1	PF-DQ 2-0	ST 0	TO 1	BLK 1	PTS 6	# A #
LAYOFF 1006 IND atryna eight: 6-3 cquired: M EAR 1000 IND Sha Gil eight: 6-C Arafted: Arafte	Gaither 3	Weight: 1 00, off wal Meight: 1 00, Third ro 1 MIN 21 Weight: 1	FG-A 1-5 75 I	Birthdat Itah PCT .375 Birthdat verall), :	e: August 1. 3FG-A 0-0 e: August 2. 2000 WNBA	900 PCT .000 4, 1978 Draft PCT .000	FT-A 0-0	Co PCT .000 Co	OR 1 Ilege: Ru	DR 2	me '97 TR 3 00 TR 5	AVG 0.5 AVG 1.3	AST 1	PF-DQ 2-0	ST 0	TO 1	BLK 1	PTS 6	# A
LAYOFF 006 IND Satryna eight: 6-3 cquired: /aived: M EAR 000 IND Isha Gil eight: 6-6 rafted: Ap /aived: Ap EAR 000 IND Colanda eight: 6-4 cquired:	Gaither 3	Weight: 1 MIN 24 Weight: 1 MIN 24 Weight: 1 MIN 21 MIN 21 Weight: 1 MIN 21	FG-A 1-5	Birthdat Itah PCT .375 Birthdat verall), :	e: August 1 3FG-A 0-0 e: August 2 2000 WNBA 3FG-A 0-1	900 PCT .000 4, 1978 Draft PCT .000	FT-A 0-0	Co PCT .000 Co	OR 1 Illege: Ru OR 3	DR 2	me '97 TR 3 00 TR 5	AVG 0.5 AVG 1.3	AST 1	PF-DQ 2-0	ST 0	TO 1	BLK 1	PTS 6	# A #
LAYOFF 206 IND Latryna eight: 6-3 cquired: (raived: M EAR 200 IND Lisha Gil eight: 6-6 rafted: Al (raived: Al Cal Cal Cal Cal Cal Cal Cal Cal Cal Ca	Gaither July 11, 20 GeGS 6-0 Imore July 12, 20 GeGS 6-0 Imore July 126, 200 GeGS 4-0	Weight: 1 MIN 24 Weight: 1 MIN 24 Weight: 1 MIN 21 MIN 21 Weight: 1 MIN 21	FG-A 3-8 57 I sund (42nd of 1-5) 1-5 175 I signed as free	Birthdat Itah PCT .375 Birthdat verall), :	a: August 1. 3FG-A 0-0 a: August 2. 2000 WNBA 3FG-A 0-1 a: March 1,	900 PCT .000 4, 1978 Draft PCT .000	FT-A 0-0	Co PCT .000 Co	OR 1 Ilege: Ru OR 3	DR 2 DR 2 tgers 1	TR 3 000	AVG 1.3	AST 1	PF-DQ 2-0	ST 0	TO 1	BLK 1 BLK 0	PTS 6	# A A
LAYOFF DOG IND Latryna eight: 6-3 cquired: : raived: M EAR DOO IND Sha Gil eight: 6-C rafted: A raived: A raived: A cquired: eight: 6-C cquired: etired: A EAR	STATISTIC	Weight: 1 Min 24 Weight: 1 Min 24 Weight: 1 Min 21 Weight: 1 Min 21 Weight: 2	FG-A 1-5 75 I	PCT .375 Birthdat e agent	e: August 1 3FG-A 0-0 e: August 2 2000 WNBA 3FG-A 0-1	PCT .000 4, 1978 PCT .000 1970	FT-A 0-0	Co PCT .000 Co PCT .000	OR 1 Illege: Ru OR 3	DR 2	me '97 TR 3 00 TR 5	AVG 1.3	AST 1	PF-DQ 2-0 PF-DQ 6-0	ST 0	TO 1	BLK 1 BLK 0	PTS 6	# A A
LAYOFF 006 IND altryna eight: 6-2 cquired: 1 sepan 2000 IND lisha Gil eight: 6-2 cquired: At a cquired: At	Gaither 3 July 11, 20 July 11, 20 July 11, 20 G-GS G-GS G-GS G-GS G-GS G-GS G-GS G-G	SS NOT PL Weight: 1 MIN 24 Weight: 1 MIN 21 Weight: 1 MIN 41 MIN 41	FG-A 3-8 FG-A 1-5 FG-A 1-5 FG-A 1-5 FG-A 1-5 FG-A 1-5 FG-A 1-5	Birthdat tah PCT .375 Birthdat PCT .200 PCT .200	a: August 1 3FG-A 0-0 a: August 2 2000 WNBA 3FG-A 0-1 a: March 1,	3, 1975 PCT000 4, 1978 Draft PCT000	FT-A 0-0 FT-A 0-0	Co PCT .000 Co PCT .000	OR 1 OR 3 Illege: Flo	DR 2 DR 2 Itgers 1	me '97 TR 3 3 TR 5 TR 7	AVG 0.5	AST 1	PF-DQ 2-0 PF-DQ 6-0	ST 0	TO 1 TO 4	BLK 0	PTS 6	# A #
LAYOFF 006 IND atryna eight: 6-2 guired: EAR 000 IND sha Gil eight: 6-2 carafted: A; aived: A; carafted: A;	Gaither Diff Gaither Number of Control of Co	SS NOT PL Weight: 1 MIN 24 Weight: 1 MIN 21 Weight: 1 MIN 21 MIN 41	FG-A 1-5 75 1-5 75 1-5 1-5 75 1-5 1-5 1-5 1-5 1-5 1-5 1-5 1-5 1-5 1-	Birthdat PCT375 Birthdat PCT200 PCT200 PCT500	a: August 1 3FG-A 0-0 a: August 2 2000 WNBA 3FG-A 0-1 a: March 1, 3FG-A 0-0	PCT000	FT-A 0-0 FT-A 0-0	Co PCT .000 Co PCT .778	OR 1 OR 3 OR 4	DR 2 DR 2 DR 2	me '97 TR 3 000 TR 5 TR 7	AVG 0.5	AST 1	PF-DQ 2-0 PF-DQ 6-0	ST 0	TO 1 TO 4	BLK 0	PTS 6	# A #
AYOFF 106 IND altryna alght: 6-3 quired: 100 IND Sha Gil ight: 6-4 afted: A adved: A guired: 200 IND Sha Gil ight: 6-4 afted: A aliquired: A cultied: A	Gaither 3 July 11, 20 July 11, 20 July 11, 20 G-GS 6-0 Imore Opril 25, 200 pril 26, 200 G-GS 4-0 Griffith February 1 Jugust 4, 20 G-GS 3-0 G-GS 4-0	SS NOT PL Weight: 1 MIN 24 Weight: 1 MIN 21 MIN 21 Weight: 1 MIN 21 Weight: 1, 1999, F. 1999,	FG-A 1-5 75 1 signed as free FG-A 6-12 65 1 irst round (1	PCT .200 Birthdat e agent PCT .500 Birthdat st overall st overal	e: August 1. 3FG-A 0-0 e: August 2. 2000 WNBA 3FG-A 0-1 e: March 1, 3FG-A 0-0	PCT	FT-A 0-0	Co PCT .000 Co PCT .778	OR 1 OR 3 OR 4 Ullege: Flo	DR 2 DR 2 DR 2	me '97 TR 3 000 TR 5 TR 7	AVG 0.5	AST 1	PF-DQ 2-0 PF-DQ 6-0	ST 0	TO 1 TO 4	BLK 0	PTS 6	# A #
AYOFF 106 IND altryna alght: 6-3 quired: 100 IND Sha Gil EAR 100 IND Sha Gil Altred: 100 IND Sha Gil Balanted: 100 IND Sha Gil Balant	Gaither 3	SS NOT PL Weight: 1 MIN 24 Weight: 1 Min 24 Weight: 1 Min 21 Weight: 1 Weight: 1 Weight: 1 Weight: 1 Z1 Weight: 1 Weight: 1 Z2 Z2 Z2 Z2 Z2 Z2 Z2 Z2 Z2 Z	FG-A 1-5 75 1-6 1-75 75 1-75 1-75 1-75 1-75 1-75 1-75 1	PCT200 PCT200 PCT200 PCT200 PCT200 PCT200 PCT500	e: August 1. 3FG-A 0-0 e: August 2. 2000 WNBA 3FG-A 0-1 e: March 1, 3FG-A 0-0 e: August 2.	PCT	FT-A 0-0 FT-A 0-0 FT-A 7-9	Co PCT000 Co PCT000 Co Co Co pct778	OR 1 OR 3 OR 3	DR 2 DR 2 DR 2 DR 3	TR 3 000 TR 5 TR 7	AVG 0.5 AVG 1.3 AVG 2.3	AST 2	PF-DQ 2-0 PF-DQ 6-0 PF-DQ 6-0	ST 0	TO 1 TO 3	BLK 1 BLK 0	PTS 6	# A # A
LAYOFF 1006 IND atryna etgiph: 6-3-3 etgiph	Gaither Support of the control of th	S O NOT PL Weight: 1 MIN 24 Weight: 1 MIN 24 Weight: 1 MIN 21 Weight: 1 MIN 21 Weight: 1 S 1 Weight: 1 MIN 21 Weight: 1 MIN 21 Weight: 1 MIN 21 Weight: 1 MIN 21 MIN 21 Weight: 1 MIN 21 Weight: 1 MIN 21 MIN 41	FG-A 1-5 1-5 75 1-5 1-5 75 1-6 1-6 1-7 1-7 1-7 1-7 1-7 1-7 1-7 1-7 1-7 1-7	PCT .500 Birthdat e agent .500 PCT .700 PCT .700 PCT .700 PCT .700 PCT .700 PCT .700	e: August 1: 3FG-A 0-0 e: August 2: 2000 WNBA 3FG-A 0-1 e: March 1, 3FG-A 0-0 a: August 2: 0,0 0 WNBA 3FG-A 0-1	PCT .000 .000 .000 .000 .000 .000 .000 .0	FT-A 0-0 FT-A 0-0 FT-A 7-9 ansion Draft 2002 first-ru	Co PCT000 Co PCT778 Co Co PCT778	OR 1 OR 3 OR 3 OR 4 OR 4 OR 4 OR 4 OR OR OR	DR 2 DR 2 Itgers 1 DR 3	TR 3 000 TR 5 TR 7	AVG 1.3 AVG 2.3	AST 1 AST 2 AST 0	PF-DQ 2-0 PF-DQ 6-0 PF-DQ 6-0	ST 0	TO 1 TO 3	BLK 0	PTS 6 PTS 2 PTS 19	# A # A
LAYOFF DOG IND atryna elght: 6-3 Guired: EAR DOG IND IShA GII elght: 6-4 Carlete Alaved: Alave	Gaither 3	SS NOT PL Weight: 1 MIN 24 Weight: 1 Min 24 Weight: 1 Min 21 Weight: 1 Weight: 1 Weight: 1 Weight: 1 Z1 Weight: 1 Weight: 1 Z2 Z2 Z2 Z2 Z2 Z2 Z2 Z2 Z2 Z	FG-A 1-5 75 1-6 1-75 75 1-75 1-75 1-75 1-75 1-75 1-75 1	PCT200 PCT200 PCT200 PCT200 PCT200 PCT200 PCT500	e: August 1. 3FG-A 0-0 e: August 2. 2000 WNBA 3FG-A 0-1 e: March 1, 3FG-A 0-0 e: August 2.	PCT	FT-A 0-0 FT-A 0-0 FT-A 7-9	Co PCT000 Co PCT000 Co Co Co pct778	OR 1 OR 3 OR 3	DR 2 DR 2 DR 2 DR 3	TR 3 000 TR 5 TR 7	AVG 0.5 AVG 1.3 AVG 2.3	AST 2	PF-DQ 2-0 PF-DQ 6-0 PF-DQ 6-0	ST 0	TO 1 TO 3	BLK 1 BLK 0	PTS 6	# A # A

Katie Douglas led Indiana in points per game during each of her first two seasons since returning to her hometown.

Vicki H	all																		#44
Height: 6		Weight: 1	180	Rirthdat	e: October	3 1969		Co	ollege: Te	yas '9	3								#44
Acquired		001, off wa	nivers from (0, 1707			3.10 9 0. 10	,,,,,,,,,,,,,,,,,,,,,,,,,,,,,,,,,,,,,,,									
YEAR 2001 IND	G-GS 13-0	MIN 123	FG-A 14-34	PCT .412	3FG-A 0-3	PCT .000	FT-A 8-14	PCT .571	OR 5	DR 10	TR 15	AVG 1.2	AST 6	PF-DQ 10-0	ST 5	TO 8	BLK 0	PTS 36	AVG 2.8
																			" =0
Donna Height: 6	Harringto	on Weight: 1	100	Dirthda	e: Septemb	or 10 10	266	C	ollege: Ol	d Dom	inion /00)							#50
Acquired		00, assign	ed to the Fe						ollege. Of	u Doin	iiiioii oc	,							
YEAR	G-GS	MIN	FG-A	PCT	3FG-A	PCT	FT-A	PCT	OR	DR	TR	AVG	AST	PF-DQ	ST	то	BI K	PTS	AVG
2000 IND		67	1-6	.167	0-0		6-10	.600	4	5	9	1.1	5	16-0	2	11	1	8	1.0
Conic I	lonnina																		#24
Sonja F Height: 5		Weight: 1	143	Birthdat	e: October	4 1969		Co	ollege: Sta	anford	·91								#34
Acquired		003, signed	d as free age		0.0000	,,,,,,,			3.10 9 0. 0.1	ao. a	,,								
YEAR 2003 IND	G-GS 23-1	MIN 290	FG-A 11-42	PCT .262	3FG-A 0-9	PCT .000	FT-A 2-8	PCT .250	OR	DR 23	TR 25	AVG 1.1	AST 29	PF-DQ 28-0	ST 14	TO 13	BLK 0	PTS 24	AVG 1.0
2003 1140	25 1	270	11 72	.202	0,	.000	2.0	.250	_	2.5	23		2,	200	17	15		27	1.0
	<u>Hoffman</u>																	#34	, #32
Height: 6		Weight: 2 04 First ro	210 Jund (9th ove		e: August 2			Co	ollege: US	SC '04									
YEAR 2004 IND	G-GS 30-13	MIN 334	FG-A 26-83	PCT .313	3FG-A 5-17	PCT .294	FT-A 3-4	PCT .750	OR 34	DR 53	TR 87	AVG 2.9	AST 21	PF-DQ 51-1	ST 15	TO 27	BLK 5	PTS 60	AVG 2.0
2004 IND	33-0	497	47-116	.405	1-2	.500	25-30	.833	34	63	97	2.9	16	59-0	21	23	10	120	3.6
2006 IND	34-33	851	82-208	.394	0-8	.000	54-70	.771	73	120	193	5.7	46	104-1	37	73	16	218	6.4
2007 IND	34-10	582	57-128	.445	2-5	.400	28-34	.824	40	97	137	4.0	26	69-0	21	41	18	144	4.2
2008 IND 2009 IND	33-33 34-34	1013 1005	141-303 122-313	.465	26-57 25-72	.456 .347	34-41 69-77	.829 .896	94 56	164 143	258 199	7.8 5.9	61 52	121-3 106-3	47 57	79 82	26 12	342 338	10.4 9.9
2010 IND	34-34	815	106-267	.397	26-82	.317	34-40	.850	44	100	144	4.2	43	91-1	40	53	13	272	8.0
7 YEARS	232-156	5102	581-1418		85-243	.350	247-296	.834	375	740	1115	4.8	265	601-9	238	378	100	1494	6.4
	F STATISTI																		
2005 IND 2006 IND	2-2	ID NOT PL 52	-AY 6-9	.667	0-0	.000	0-5	.000	2	4	6	3.0	1	10-1	3	3	4	12	6.0
2006 IND 2007 IND	2-2 4-0	42	5-12	.417	0-0	.000	0-5	.000	3	6	9	2.3	1	3-0	0	2	1	10	2.5
2008 IND	3-3	102	14-33	.424	4-11	.364	2-3	.667	4	21	25	8.3	5	11-0	6	3	2	34	11.3
2009 IND	10-10	296	47-85	.465	6-15	.456	19-22	.829	11	37	48	4.8	8	38-0	11	18	5	118	11.9
2010 IND 6 YEARS	3-3 22-18	89 580	12-36 84-175	.333	2-6 12-34	.333	7-8 28-38	.875 .737	5 25	9 77	14 102	4.7 4.6	4 19	10-0 72-1	3 23	3 29	3 15	33 208	11.0 9.5
0 TEAKS	22-10	200	04-1/3	.400	12-34	.333	20-30	./3/	23	11	102	4.0	19	12-1	23	29	15	200	9.5
Niele Iv																			#33
Height: 5- Drafted: /		Weight: 1 01, Second	145 d round (19t		e: Septemb), 2001 WN		977	Co	ollege: No	otre Da	ime '01								
YEAR	G-GS	MIN	FG-A	PCT	3FG-A	PCT	FT-A	PCT	OR	DR	TR	AVG	AST	PF-DQ	ST	TO	BLK	PTS	AVG
2001 IND	32-26	708	38-102	.373	25-70	.357	14-15	.933	16	39	55	1.7	70	51-0	33	35	5	115	3.6
2002 IND 2003 IND	31-23 27-21	439 651	25-71 45-116	.352	19-50 33-84	.380	17-21 12-17	.810 .706	6 5	22 27	28 32	0.9 1.2	39 71	31-0 40-0	16 29	22 28	3 7	86 135	2.8 5.0
2004 IND	15-1	179	11-37	.297	8-24	.333	4-6	.667	2	8	10	0.7	18	20-0	4	6	3	34	2.3
4 YEARS	105-71	1977	119-326	.365	85-228	.373	47-59	.797	29	96	125	1.2	198	142-0	82	91	18	370	3.5
	F STATISTI	CS 9	0-1	.000	0.1	000	0.0	000	0	1	1	0.2	2	2.0	1	0	0	0	0.0
2002 IND	3-0		0-1	.000	0-1	.000	0-0	.000	U		1	0.3	3	2-0		0	U	U	
	<u>Jackso</u>		IFO.	Dietra	o. Do '	or 1F 10	70		alloga : A'	nha	Directo	show (CC							<u>#5</u>
Height: 6- Acquired		Weight: 1 . 2004. fifth	159 h pick of 200		e: Decemb A Dispersal		17	C	ollege: Ala	auama	-DIIIIIIIQ	ji idili "U2							
			y Chicago ir																
YEAR	G-GS	MIN	FG-A	PCT	3FG-A	PCT	FT-A	PCT	OR	DR	TR	AVG	AST	PF-DQ	ST	то	BLK	PTS	AVG
2004 IND	34-32	804	92-251	.367	0-12	.000	52-73	.712	57	56	113	3.3	53	82-3	29	52	6	236	6.9
2005 IND	34-0	472	56-139	.403	0-3	.000	50-68	.735	37	40	77	2.3	23	55-0	17	32	12	162	4.8
2 YEARS	68-32 F STATISTI	1276 CS	148-390	.379	0-15	.000	102-141	.723	94	96	190	2.8	76	137-3	46	84	18	398	5.9
2005 IND	4-0	84	10-23	.435	1-1	1.000	14-17	.824	4	10	14	3.5	2	17-1	2	1	2	35	8.8

During a career year in 2008, Hoffman ranked second in the WNBA in 3-pt FG accuracy and fourth in rebounds per game.

Height: 5-		Veight: 1			e: January			Col	lege: Ari	zona S	itate '09	1							#2
Jraπeα: A /EAR	pril 9, 2009, G-GS	MIN		all), 200°	9 WINBA DR	aπ PCT	FT-A	PCT	OR	DR	TR	AVG	AST	PF-DQ	ST	то	BLK	PTS	ΑV
2009 IND	33-4	683	FG-A 64-192	.333	25-87	.287	74-87	.851	23	40	63	1.9	77	78-1	36	57	3	227	AV
2010 IND	30-7	657	65-175	.371	21-59	.356	71-86	.826	20	39	59	2.0	94	75-0	37	68	4	222	7
YEARS	63-11	1340	129-367	.351	46-146	.315	145-173	.838	43	79	122	1.9	171	153-1	73	125	7	449	7
	STATISTIC																		
2009 IND	10-0	228	30-78	.385	12-29	.414	34-40	.850	7	17	24	2.4	30	23-0	4	13	0	106	10
2010 IND	3-0	59	5-16	.313	1-5	.200	9-10	.900	1	3	4	1.3	6	6-0	1	8	0	20	6
YEARS	13-0	287	35-94	.372	13-34	.382	43-50	.860	8	20	28	2.2	36	29-0	5	21	0	126	9
	mesova																		#1
	2 V pril 19, 2002 une 2, 2003	Veight: 1 2, Second			e: January :), 2002 WNI			Col	lege: Va	nderbil	t '02								
/EAR	G-GS	MIN	FG-A	PCT	3FG-A	PCT	FT-A	PCT	OR	DR	TR		AST	PF-DQ	ST	то		PTS	Α۱
2002 IND	11-0	39	2-12	.167	0-0		1-1	1.000	1	4	5	0.5	2	2-0	1	2	1	5	(
2003 IND	1-0	3	0-1	.000	0-0		2-2	1.000	0	0	0	0.0	0	1-0	0	0	0	2	- 3
	12-0 STATISTIC		2-13	.154	0-0		3-3	1.000	1	4	5	0.4	2	3-0	1	2	1	7	(
2002 IND Doneek	a Lewis	NOT PL	AY																1
leight: 5-		Veight: 1			e: August 2	6, 1982		Col	lege: Lo	uisiana	State '	02							
	May 21, 2009		neu as nee	agent															
YEAR 2008 IND	G-GS 8-0	MIN 56	FG-A 7-20	PCT .350	3FG-A 2-7	PCT .286	FT-A 0-0	PCT .000	OR 2	DR 4	TR 6	AVG 0.8	AST 2	PF-DQ 2-0	ST 3	TO 6	BLK 1	PTS 16	A۱
	STATISTIC		7-20	.330	2-1	.200	0-0	.000	2	4	U	0.0	2	2-0	3	U		10	
008 IND	2-0	25	3-8	.375	2-5	.400	0-0	.000	0	2	2	1.0	3	3-0	0	3	0	8	
Nadine I	Malcolm																		#
	April 27, 20	Veight : 1 01, assigi			e: Novembe the WNBA f				lege: Pro	ovideno	ce '97								
Naived: N	1ay 5, 2003																		
'EAR	G-GS	MIN	FG-A	PCT	3FG-A	PCT	FT-A	PCT	OR	DR	TR		AST	PF-DQ	ST	TO	BLK		
2001 IND	31-23	705	90-212	.425	23-56	.411	54-62	.871	31	60	91	2.9	26	75-2	13	48	3	257	- 1
002 IND	29-28	599	58-158	.367 .400	12-41 35-97	.293	28-37 82-99	.757 .828	22 53	39 99	61 152	2.1 2.5	21 47	42-0 117-2	13 26	34 82	3	156 413	!
YEARS	60-51 STATISTIC	1304	148-370	.400	33-97	.361	02-99	.020	33	99	132	2.5	47	117-2	20	02	6	413	
2002 IND	3-3	. 3 69	7-13	.538	1-4	.250	2-3	.667	1	5	6	2.0	0	9-1	0	2	0	17	
Kristen																			#
	2				e: August 1 or Alison Ba			Col	lege: UC	Santa	i Barbar	a '05							
/EAR	G-GS	MIN	FG-A	PCT	3FG-A	PCT	FT-A	PCT	OR	DR	TR	AVG	AST	PF-DQ	ST	то	BLK	PTS	
2008 IND	5-0	31	1-4	.250	0-1	.000	0-0	.000	1	3	4	8.0	1	0-0	1	1	1	2	
DOS IND	STATISTIC 3-0	: S 30	4-9	.444	2-6	.333	0-0	.000	1	0	1	0.3	1	4-0	1	4	0	10	
UVII 000	3-0	30	4-7	.444	2-0	.333	0-0	.000		U	'	0.3		4-0		4	U	10	
	Maxwell			D	<u> </u>	04.40	.,				T 1.0	20							#
	December				e: December or selecting				lege: Loi IBA Expa			79							
	1ay 21, 2003					PCT	FT-A	PCT	OR	DR	TR		AST	PF-DQ	ST	то	BLK		Α
Acquired: Vaived: M 'EAR	G-GS	MIN	FG-A	PCT	3FG-A				40	120	160	5.0	63	92-0	49	64	16	332	
Acquired: Vaived: M YEAR 1000 IND	G-GS 32-32	1029	110-285	.386	62-156	.397	50-58	.862			38		14	19-0			-		
Acquired: Vaived: M YEAR 1000 IND 1001 IND	G-GS 32-32 15-3	1029 238	110-285 16-53	.386 .302	62-156 7-31	.397 .226	8-12	.667	12	26		2.5			5	22	3	47	1
Acquired: Vaived: N 'EAR 000 IND 001 IND 002 IND	G-GS 32-32 15-3 18-0	1029 238 170	110-285 16-53 14-47	.386 .302 .298	62-156 7-31 5-17	.397 .226 .294	8-12 2-2	.667 1.000	12 12	19	31	1.7	7	16-0	7	6	4	35	
cquired: /aived: N EAR 000 IND 001 IND 002 IND YEARS	G-GS 32-32 15-3 18-0 65-35	1029 238 170 1437	110-285 16-53	.386 .302	62-156 7-31	.397 .226	8-12	.667	12										
cquired: Vaived: N EAR 000 IND 001 IND 002 IND YEARS LAYOFF	G-GS 32-32 15-3 18-0	1029 238 170 1437	110-285 16-53 14-47	.386 .302 .298	62-156 7-31 5-17	.397 .226 .294	8-12 2-2	.667 1.000	12 12	19	31	1.7	7	16-0	7	6	4	35	
cquired: Vaived: N EAR 000 IND 001 IND 002 IND YEARS LAYOFF	G-GS 32-32 15-3 18-0 65-35 STATISTIC	1029 238 170 1437	110-285 16-53 14-47 140-385	.386 .302 .298 .364	62-156 7-31 5-17 74-204	.397 .226 .294 .363	8-12 2-2 60-72	.667 1.000	12 12 64	19 165	31 229	1.7 3.5	7 84	16-0 127-0	7 61	6 92	4 23	35 414	
icquired: Naived: Naiv	G-GS 32-32 15-3 18-0 65-35 STATISTIC 2-0	1029 238 170 1437 S 8	110-285 16-53 14-47 140-385 0-3	.386 .302 .298 .364 .000	62-156 7-31 5-17 74-204 0-1	.397 .226 .294 .363 .000	8-12 2-2 60-72 0-0	.667 1.000 .833	12 12 64 0	19 165 0	31 229 0	1.7 3.5 0.0	7 84 1	16-0 127-0 0-0	7 61 0	6 92 0	4 23 0	35 414 0	#
cquired: Naived: Naive	G-GS 32-32 15-3 18-0 65-35 STATISTIC 2-0	1029 238 170 1437 S 8 Veight: 1	110-285 16-53 14-47 140-385 0-3	.386 .302 .298 .364 .000 Birthdat	62-156 7-31 5-17 74-204 0-1	.397 .226 .294 .363 .000	8-12 2-2 60-72 0-0	.667 1.000 .833	12 12 64 0	19 165 0	31 229 0	1.7 3.5 0.0	7 84 1	16-0 127-0 0-0	7 61 0	6 92 0	4 23 0	35 414 0	#
cquired: N EAR 000 IND 001 IND 002 IND YEARS LAYOFF 002 IND likki M leight: 5- cquired: verall) an	G-GS 32-32 15-3 18-0 65-35 STATISTIC 2-0 CCray	1029 238 170 1437 S 8 Veight: 1	110-285 16-53 14-47 140-385 0-3	.386 .302 .298 .364 .000 Birthdat	62-156 7-31 5-17 74-204 0-1	.397 .226 .294 .363 .000	8-12 2-2 60-72 0-0	.667 1.000 .833	12 12 64 0	19 165 0	31 229 0	1.7 3.5 0.0	7 84 1	16-0 127-0 0-0	7 61 0	6 92 0	4 23 0	35 414 0	# 4th
cquired: N EAR 0000 IND 0001 IND 002 IND YEARS LAYOFF 002 IND likki Mc eight: 5- cquired: verall) an EAR 002 IND	G-GS 32-32 15-3 18-0 65-35 STATISTIC 2-0 CCray	1029 238 170 1437 S 8 Veight: 1 5, 2001, fid (36th ov	110-285 16-53 14-47 140-385 0-3 58 rom Washin	.386 .302 .298 .364 .000 Birthdat gton, with	62-156 7-31 5-17 74-204 0-1 e: Decembe	.397 .226 .294 .363 .000 er 17, 197 ond (17th	8-12 2-2 60-72 0-0	.667 1.000 .833 - - Col d fourth-ro	12 12 64 0 lege: Terbund (49t	19 165 0 nnesse h overa	31 229 0 0 ee '95 all) drafi	1.7 3.5 0.0	7 84 1	16-0 127-0 0-0	7 61 0	6 92 0 aziel ar	4 23 0	35 414 0	# 4th
cquired: N EAR 0000 IND 0001 IND 002 IND YEARS LAYOFF 002 IND likki Mc leight: 5- cquired: verall) and EAR 002 IND	G-GS 32-32 15-3 18-0 65-35 STATISTIC 2-0 CCray 11 V December ! d third-round G-GS	1029 238 170 1437 S 8 Veight: 1 5, 2001, fid (36th ov	110-285 16-53 14-47 140-385 0-3 58 from Washin erall) draft p	.386 .302 .298 .364 .000 Birthdat gton, with	62-156 7-31 5-17 74-204 0-1 e: Decembe th 2002 seco	.397 .226 .294 .363 .000 er 17, 197 ond (17th	8-12 2-2 60-72 0-0	.667 1.000 .833 - Col d fourth-ro	12 12 64 0 lege: Tel ound (49t	19 165 0 nnesse h overa	31 229 0 ee '95 all) drafi	1.7 3.5 0.0	7 84 1 n excha	16-0 127-0 0-0 ange for An	7 61 0 ugie Bra	6 92 0 aziel ar	4 23 0	35 414 0	# 4th
Acquired: Naived: Naiv	G-GS 32-32 15-3 18-0 65-35 STATISTIC 2-0 CCray 11 V December 9 d third-round G-GS 32-32 34-32 66-64	1029 238 170 1437 S 8 Veight: 1 5, 2001, fid d (36th ov MIN 1058 734 1792	110-285 16-53 14-47 140-385 0-3 58 from Washin erall) draft p	.386 .302 .298 .364 .000 Birthdat gton, witoicks PCT .415	62-156 7-31 5-17 74-204 0-1 e: Decembe h 2002 seco	.397 .226 .294 .363 .000 er 17, 197 ond (17th	8-12 2-2 60-72 0-0	.667 1.000 .833 - Col d fourth-ro	12 12 64 0 lege: Ter bund (49t OR 29	19 165 0 nnesse h overa	31 229 0 ee '95 all) drafi	1.7 3.5 0.0 t picks, ir AVG 3.0	7 84 1 n excha	16-0 127-0 0-0 ange for An PF-DQ 73-2	7 61 0 ngie Bra ST 28	6 92 0 aziel ar TO 82	4 23 0 nd 2002 BLK 3	35 414 0 2 first (PTS 369	# 4th A 1
cquired: //aived: N EAR 000 IND 001 IND 002 IND YEARS LAYOFF 002 IND serial individual i	G-GS 32-32 15-3 18-0 65-35 STATISTIC 2-0 CCray 11 V December 4 d third-round G-GS 32-32 34-32 66-64 STATISTIC	1029 238 170 1437 S 8 Veight: 1 5, 2001, fid (36th ov MIN 1058 734 1792 S	110-285 16-53 14-47 140-385 0-3 58 from Washin erall) draft p FG-A 132-318 52-138 184-456	.386 .302 .298 .364 .000 Birthdat gton, wit picks PCT .415 .377 .404	62-156 7-31 5-17 74-204 0-1 e: Decemble th 2002 sect 3FG-A 21-66 7-32 28-98	.397 .226 .294 .363 .000 er 17, 197 ond (17th PCT .318 .219 .286	8-12 2-2 60-72 0-0 '1 overall) an FT-A 84-109 20-24 104-127	.667 1.000 .833 - Cold fourth-ro PCT .816 .833 .819	12 12 64 0 lege: Tel bund (49t OR 29 18 47	19 165 0 nnesse h overa DR 68 33 101	31 229 0 ee '95 all) draff TR 97 51 148	1.7 3.5 0.0 t picks, ir AVG 3.0 1.5 2.2	7 84 1 n excha AST 70 49 119	16-0 127-0 0-0 0-0 pringe for An PF-DQ 73-2 67-1 140-3	7 61 0 agie Bra ST 28 37 65	6 92 0 aziel ar TO 82 44 126	4 23 0 and 2002 BLK 3 2 5	35 414 0 2 first (PTS 369 131 500	# 4th
cquired: /aived: N EAR 000 IND 001 IND 002 IND 102 IND 103 IND 104 IND 105 IND 106 IND 107 IND 107 IND 108 IND	G-GS 32-32 15-3 18-0 65-35 STATISTIC 2-0 CCray 11 V December 9 d third-round G-GS 32-32 34-32 66-64	1029 238 170 1437 S 8 Veight: 1 5, 2001, fid d (36th ov MIN 1058 734 1792	110-285 16-53 14-47 140-385 0-3 58 58 FG-A 132-318 52-138	.386 .302 .298 .364 .000 Birthdat gton, wit bicks PCT .415 .377	62-156 7-31 5-17 74-204 0-1 e: Decemble th 2002 sector 3FG-A 21-66 7-32	.397 .226 .294 .363 .000 er 17, 197 ond (17th	8-12 2-2 60-72 0-0 '1 overall) an FT-A 84-109 20-24	.667 1.000 .833 - Cold fourth-ro	12 12 64 0 lege: Tel bund (49t OR 29 18	19 165 0 nnesse h overa DR 68 33	31 229 0 ee '95 all) drafi TR 97 51	1.7 3.5 0.0 t picks, ir AVG 3.0 1.5	7 84 1 n excha AST 70 49	16-0 127-0 0-0 ange for An PF-DQ 73-2 67-1	7 61 0 ngie Bra ST 28 37	6 92 0 aziel ar TO 82 44	4 23 0 and 2002 BLK 3 2	35 414 0 ? first (PTS 369 131	4th

Monica Maxwell led the Fever with 62 3-point field goals during its inaugural season in 2000.

SIX CONSECUTIVE WNBA PLAYOFF APPEARANCES

ALL-TIME ROSTER

Height: 6-3		Weight: 1			e: January				llege: We	estern	Kentuck	y '98							
	May 2, 200 uly 13, 200		ed to the Fe	ever by th	ie WNBA to	llowing ca	amp tryouts												
YEAR	G-GS	MIN	FG-A	PCT	3FG-A	PCT	FT-A	PCT	OR	DR	TR	AVG		PF-DQ	ST	TO	BLK	PTS	
2000 IND	29-2	456	63-153	.412	3-17	.176	46-63	.730	45	37	82	2.8	19	63-1	16	37	22	175	6.
2001 IND 2 YEARS	8-2 37-4	90 546	5-18 68-171	.278 .398	1-1 4-18	1.000	17-18 63-81	.944 .778	4 49	15 52	19 101	2.4	4 23	11-0 74-1	1 17	9 46	2 24	28 203	3. 5.
Celly Mi																			#
leight: 5-1		Weight: 1	40	Birthdat	e: Septemb	er 6, 197	8	Co	llege: Ge	eorgia	01								т
			om Charlotte hoenix in ex				(9th overall)), in exch	ange for 2	2004 fi	rst (3rd	overall) a	and sec	ond-round	draft (1	18th ov	/erall) p	icks	
/EAR	G-GS	MIN	FG-A	PCT	3FG-A	PCT	FT-A	PCT	OR	DR	TR	AVG		PF-DQ	ST	то	BLK	PTS	ΑV
2004 IND	34-34	1096	126-326	.387	46-112	.411	50-57	.877	28	80	108	3.2	106	81-3	37	74	5	348	10
2005 IND 2 YEARS	34-34 68-68	1057 2153	122-278 248-604	.439 .411	37-114 83-226	.325 .367	67-79 117-136	.848 .860	26 54	60 140	86 194	2.5 2.9	81 187	81-1 162-4	40 77	53 127	2 7	348 696	10
	STATISTIC		240-004	.411	03-220	.307	117-130	.000	34	140	174	2.7	107	102-4	"	127	,	070	10
2005 IND	4-4	155	12-39	.308	9-17	.529	7-10	.700	0	7	7	1.8	10	13-0	5	5	0	40	10
Jackie N																			#
			04 ned to the F		e: Novemb WNBA follo			Со	illege: Lo	ng Bea	ach Stat	e '01							
EAR	G-GS	MIN	FG-A	PCT	3FG-A	PCT	FT-A	PCT	OR	DR	TR	AVG	AST	PF-DQ	ST	то	BLK	PTS	A۷
2002 IND	18-2	128	16-38	.421	0-1	.000	10-14	.714	9	20	29	1.6	3	16-0	5	14	1	42	2
002 IND	STATISTIC 2-0	CS 6	0-2	.000	0-0	.000	0-0	.000	0	1	1	0.5	0	3-0	1	0	0	0	(
essica	Moore																		#3
leiaht: 6-3		Weight: 1	75	Rirthdat	e: July 9, 1	982		Co	llege: Co	nnecti	cut '05								π.
			ed as free aq		.c. July 7, 1	702			niege. co	n ii iccti	cui oo								
/EAR	G-GS	MIN	FG-A	PCT	3FG-A	PCT	FT-A	PCT	OR	DR	TR	AVG	AST	PF-DQ	ST	TO	BLK	PTS	Α١
2009 IND 2010 IND	31-9 33-0	613 431	57-121 38-89	.471 .427	0-1 0-1	.000	34-46 25-30	.739 .833	40 29	56 40	96 69	3.1 2.1	14 14	85-0 60-0	19 6	32 30	6 4	148 101	3
YEARS	64-9	1044	95-210	.452	0-1	.000	59-76	.033 .776	69	96	165	2.6	28	145-0	25	62	10	249	3
	STATISTIC		75 210	.402	0.2	.000	37 70	.770	07	70	103	2.0	20	145 0	25	02	10	247	
2009 IND	10-0	120	8-24	.333	0-0	.000	6-8	.750	9	8	17	1.7	3	24-1	5	3	2	22	2
2010 IND YEARS	3-0 13-0	16 136	0-1 8-25	.000	0-0 0-0	.000	0-0 6-8	.000 .750	1 10	1 9	2 19	0.7 1.5	1 4	3-0 27-1	1	0	1	0 22	1
		130	0-23	.320	0-0	.000	0-0	.730	10	,	17	1.5	4	21-1	U	3	J	22	
Jené Mo leight: 5-9	9 '	Weight: 1			e: July 21,			Co	llege: Sa	n Dieg	o State	'10							#1
			nd (11th ove																
EAR 2010 IND	G-GS 25-0	MIN 196	FG-A 28-66	PCT .424	3FG-A 14-38	PCT .368	FT-A 2-3	PCT .667	OR 3	DR 11	TR 14	AVG 0.6	AST 12	PF-DQ 28-0	ST 8	TO 17	BLK 2	PTS 72	AV 2
PLAYOFF	STATISTIC	CS																	
010 IND	1-0	2	0-0	.000	0-0	.000	0-0	.000	0	0	0	0.0	0	0-0	0	0	0	0	C
Shay Mu Height: 5-1		Weight: 1	6.1	Dirthdat	e: April 15,	1005		Co	llege: US	C '07									#1
Acquired:		009, signe	ed as free aç		е. Арііі 13,	1703		Cu	niege. oc	JC 07									
'EAR	G-GS	MIN	FG-A	PCT	3FG-A	PCT	FT-A	PCT	OR	DR	TR	AVG	AST	PF-DQ	ST	то	BLK	PTS	Α۱
009 IND	24-0	186	34-89	.382	11-32	.344	21-26	.808	23	19	42	1.8	10	30-0	6	9	2	100	4
2010 IND YEARS	15-1 39-1	221 407	28-80 62-169	.350 .367	5-19	.263 .314	16-28 37-54	.571 685	20 43	41 60	61 103	4.1 2.6	23 33	20-0 50-0	8 14	18 27	2 4	77 177	5
	STATISTIC		02-109	.307	16-51	.314	37-34	000	43	υU	103	2.0	აა	50-0	14	21	4	1//	4
2009 IND	4-0	9	0-5	.000	0-2	.000	0-0		1	1	2	0.5	1	2-0	0	0	0	0	(
Astou N	diaye-Di																		#4
leight: 6-3 Acquired:		Weight: 1 2004, sigr	82 ned as free a		e: Novemb	er 5, 197:	3	Со	llege: So	uthern	Nazare	ne '97							
/EAR	G-GS	MIN	FG-A	PCT	3FG-A	PCT	FT-A	PCT	OR	DR	TR	AVG	AST	PF-DQ	ST	то	BLK	PTS	Α١
004 IND	10-0	74	5-19	.263	0-0	.000	2-4	.500	2	9	11	0.9	4	7-0	1	8	3	12	

The 2003 roster included four past and future U.S. Olympians – Nell Fortner, Nikki McCray, Natalie Williams and Tamika Catchings.

ALL-TIME ROSTER

Bernade	ette Ngo	yisa																	#50
Height: 6-Acquired:		Weight: 1 008, from	95 Chicago, in		e: August 2 e for K.B. S			Co	llege: Did	l Not A	ttend								
YEAR 2008 IND	G-GS 31-1 STATISTIO	MIN 226	FG-A 30-63	PCT .476	3FG-A 0-0	PCT .000	FT-A 23-32	PCT .719	OR 20	DR 33	TR 53	AVG 1.7	AST 7	PF-DQ 45-0	ST 6	TO 31	BLK 7	PTS 83	AVG 2.7
2008 IND	1-0	2	0-0	.000	0-0	.000	0-0	.000	0	1	1	1.0	0	0-0	0	1	0	0	0.0
Yolanda	Paige																		#21
			47 I round (161		e: Septemb , 2005 WNI		33	Co	llege: We	est Virç	jinia '05								
YEAR 2005 IND	G-GS 13-0	MIN 78	FG-A 6-22	PCT .273	3FG-A 1-5	PCT .200	FT-A 3-4	PCT .750	OR 2	DR 7	TR 9	AVG 0.7	AST 13	PF-DQ 1-0	ST 2	TO 6	BLK 0	PTS 16	AVG 1.2
Bridget																			#32
Height: 5- Acquired:		Weight: 1 2002, from	50 Phoenix, a		e: January a 2002 first		aft pick, in		llege: Flo for Gord										
YEAR	G-GS	MIN	FG-A	PCT	3FG-A	PCT	FT-A	PCT	OR	DR	TR	AVG	AST	PF-DQ	ST	TO	BLK		AVG
2002 IND 2003 IND	32-0 31-0	375 148	38-107 15-52	.355 .288	9-43 6-27	.209 .222	28-39 13-17	.718 .765	17 5	22 14	39 19	1.2 0.6	17 8	22-0 17-0	8 4	24 8	0 1	113 49	3.5 1.6
2 YEARS	63-0	523	53-159	.333	15-70	.214	41-56	.732	22	36	58	0.9	25	39-0	12	32	1	162	2.6
PLAYOFF 2002 IND	3-0	CS 43	5-15	.333	1-3	.333	5-7	.714	6	3	9	3.0	2	0-0	0	4	0	16	5.3
Allie Qu	ialev																		#22
Height: 5- Acquired:	10		40 ned as free		e: June 20,	1986		Co	llege: De	Paul 'C	08								
YEAR 2010 IND	G-GS 3-0	MIN 18	FG-A 2-4	PCT .500	3FG-A 0-0	PCT .000	FT-A 2-2	PCT 1.000	OR 0	DR 1	TR 1	AVG 0.3	AST 1	PF-DQ 2-0	ST 2	TO 3	BLK 1	PTS 6	AVG 2.0
Texlin C	Nuinnov																		#11
Height: 6-6 Acquired:	0		65 ed to the Fe		e: Septemb e WNBA fo				llege: Se	ton Ha	II '96								<u>"</u>
YEAR 2000 IND	G-GS 17-0	MIN 118	FG-A 6-14	PCT .429	3FG-A 0-0	PCT .000	FT-A 3-5	PCT .600	OR 11	DR 5	TR 16	AVG 0.9	AST 15	PF-DQ 12-0	ST 4	TO 10	BLK 0	PTS 15	AVG 0.9
Kristen	Rasmus																		#52
Height: 6-3 Acquired:		Weight: 1 03, signed	72 as free age		e: Novemb	er 1, 1978	1	Co	llege: Mi	chigan	State 'C	10							
YEAR	G-GS	MIN	FG-A	PCT	3FG-A	PCT	FT-A	PCT	OR	DR	TR	AVG	AST	PF-DQ	ST	TO	BLK	PTS	AVG
2003 IND 2004 IND	33-25 33-4	814	94-200	.470 .415	7-15	.467 .370	31-39 30-38	.795	44 41	71 72	115	3.5 3.4	64 47	65-0 51-0	24 21	48 35	15	226	6.8
2 YEARS	66-29	692 1506	56-135 150-335	.415	10-27 17-42	.405	61-77	.789 .792	85	143	113 228	3.4	111	116-0	45	83	14 29	152 378	4.6 5.7
Sheri Sa	am																		#55
Height: 6-6 Acquired:		Weight: 1 , 2006, nin	60 th pick of 20		e: May 5, 1 A Dispersa			Co	llege: Va	anderb	ilt '96								
YEAR	G-GS	MIN	FG-A	PCT	3FG-A	PCT	FT-A	PCT	OR	DR	TR	AVG	AST	PF-DQ	ST	ТО	BLK	PTS	AVG
	33-4 STATISTIC		63-186	.339	8-32	.250	29-342	.690	35	62	97	2.9	42	58-0	29	39	6	163	4.9
2007 IND	6-5	185	19-51	.373	4-8	.500	6-12	.500	15	17	32	5.3	13	19-0	6	5	1	48	8.0
Alessan Height: 6-	idra San	tos de (Weight: 1		Rirthdat	e: Decemb	ar 2 1073		Co	llogo: Dic	l not a	ttond								#13
Acquired:		00, off wa	ivers from N		e. Decemb	zi Z, 1973	1	CO	llege: Did	a HUL d	uenu								
YEAR 2000 IND	G-GS 3-0	MIN 11	FG-A 1-1	PCT 1.000	3FG-A 0-0	PCT .000	FT-A 1-6	PCT .167	OR 0	DR 2	TR 2	AVG 0.7	AST 0	PF-DQ 3-0	ST 0	TO 2	BLK 0	PTS 3	AVG 1.0

Now an asst. coach with the Phoenix Mercury, Bridget Pettis was a former Indiana All-Star who played two seasons with the Fever.

ALL-TIME ROSTER

Kelly Sc Height: 6-5		ner Weight: 1	180	Birthdate	e: October	14, 1977		Cr	ollege: Co	nnecti	cut '01							#20	, # I
rafted: A	pril 20, 20	01, First ro	ound (14th ov ong with a 20	rerall), 20	01 WNBA	Draft	to New Vi		-			nna first.	round a	draft nick (:	#Q)				
'EAR	G-GS	, 2000, aid	FG-A	PCT	3FG-A	PCT	FT-A	PCT	OR	DR	TR	AVG	AST	PF-DQ	ST	то	BLK	PTS	ΑV
001 IND	28-5	380	46-93	.495	3-5	.600	17-20	.850	23	47	70	2.5	10	41-0	5	21	29	112	A V
002 IND	31-1	352	45-89	.506	0-1	.000	18-26	.692	18	41	59	1.9	13	49-0	7	21	23	108	3
003 IND	34-1	480	81-169	.479	4-9	.444	23-27	.852	40	59	99	2.9	20	63-0	7	32	24	189	5
004 IND	32-7	601	92-196	.469	5-13	.385	35-45	.778	36	68	104	3.3	25	67-0	10	52	31	224	7.
005 IND	34-14	516	58-138	.420	2-11	.182	17-21	.810	26	42	68	2.0	14	59-0	10	33	24	135	4.
YEARS	159-28 STATIST	2329	322-685	.470	14-39	.359	110-139	.791	143	257	400	2.5	82	279-0	39	159	131	768	4.
002 IND	3-0	52	13-20	.650	2-2	1.000	4-8	.500	6	3	9	3.0	3	6-0	0	2	2	32	10.
005 IND	4-0	42	9-19	.474	0-0	.000	2-2	1.000	7	1	8	2.0	2	6-0	2	0	4	20	5.
YEARS	7-0	94	22-39	.564	2-2	1.000	6-10	.600	13	4	17	2.4	5	12-0	2	2	6	52	7.
lympia	Scott																		#
eight: 6-2		Weight: 1			e: August 5				ollege: Sta										
			Detroit, along		2002 third-i	round draf	t pick, in ex	kchange i	for Indiana	a's 200	2 secor	nd-round	draft p	ick					
			igned as a fre enix, in exch		Ann Stroth	ier													
aucu. wi	dicii 7, 20	07, 10 1 110	CHIA, III CACH	ange ion	ani Suou	ici													
EAR	G-GS	MIN	FG-A	PCT	3FG-A	PCT	FT-A	PCT	OR	DR	TR	AVG	AST	PF-DQ	ST	TO	BLK	PTS	A۷
001 IND	32-30	775	99-217	.456	0-2	.000	82-111	.739	52	109	161	5.0	40	108-1	22	72	12	280	8.
002 IND	31-31	975	113-232	.487	0-4	.000	66-82	.805	80	131	211	6.8	52	127-2	38	69	13	292	9.
03 IND			, SUSPEND		0.1	000	4.0	EOO		25	22	1/	7	20.0	0	15	2	Ε0	^
006 IND YEARS	21-0 84-61	159 1909	23-53 235-502	.434 .468	0-1 0-7	.000	4-8 152-201	.500 .756	8 140	25 265	33 405	1.6 4.8	7 99	29-0 264-3	8 68	15 156	2 27	50 622	2. 7.
	STATIST		200-002	.400	U-1	.000	132-201	. 1 30	140	200	400	4.0	77	204-3	00	130	21	UZZ	/.
002 IND	3-3	99	8-16	.500	0-0	.000	5-5	1.000	7	17	24	8.0	5	11-0	1	14	1	21	7.
006 IND	2-0	26	5-9	.556	0-1	.000	0-0	.000	3	2	5	2.5	0	5-0	1	3	0	10	5.
YEARS	5-3	125	13-25	.520	0-1	.000	5-5	1.000	10	19	29	5.8	5	16-0	2	17	1	31	5.
R Sha	arn																		#
B. Sha eight: 5-9		Weight: 1	149	Rirthdata	e: April 18,	1981		C	ollege: Cir	ncinnat	i '03								#
cquired:	February	24, 2006, 9	signed as fre ago, in excha	e agent	,			C.	ollege. Oil	ICIIIII	1 03								
EAR	G-GS	MIN	FG-A	PCT	3FG-A	PCT	FT-A	PCT	OR	DR	TR	AVG	AST	PF-DQ	ST	то	BLK	PTS	ΑV
006 IND	23-0	155	8-35	.229	3-15	.200	3-3	1.000	3	6	9	0.4	23	3-0	7	8	0	22	1.
007 IND	34-0	454	40-97	.412	8-28	.285	21-29	.724	10	22	32	0.9	49	17-0	13	26	0	110	3.
YEARS	57-0	609	48-132	.364	11-43	.256	24-32	.750	13	28	41	0.7	72	20-0	20	34	0	132	2.
	STATIST																		
006 IND 007 IND	6-0	ID NOT PL 46	LAY 1-10	.100	0-3	.000	5-6	.833	2	3	5	0.8	3	1-0	1	2	0	7	1.
707 IIVD	0.0	40	1 10	.100	0.5	.000	3 0	.000	-	J		0.0	3	10		-	Ü	,	
harlott	e Smith	ı																	#2
eight: 6-0		Weight: 1	148 I	Birthdate	e: August 2	23, 1973		Co	ollege: No	rth Ca	rolina '9	95							
	February ecember 1		signed as fre	e agent															
'EAR	G-GS	MIN	FG-A	PCT	3FG-A	PCT	FT-A	PCT	OR	DR	TR	AVG	AST	PF-DQ	ST	TO	BLK	PTS	ΑV
006 IND	18-2	173	12-39	.308	8-22	.364	3-4	.750	9	15	24	1.3	7	21-0	3	13	1	35	1.
	STATIST			000		000		000	^	_				0.0	_	^	_	_	_
006 IND	1-0	1	0-0	.000	0-0	.000	0-0	.000	0	0	0	0.0	0	0-0	0	0	0	0	0.
Cate Sta	rhird																		#3
<u>.ate Sta</u> eight: 6-1		Weight: 1	153 I	Birthdate	e: July 30,	1975		Co	ollege: Sta	anford	97								πJ
			signed as fre		501, 50,			00	39 0. 010		.,								
'FAR	G-GS	MIN	FG-A	PCT	3FG-A	PCT	FT-A	PCT	OR	DR	TR	AVG	ΔСΤ	PF-DQ	ST	то	BI I	PTS	AV
OO4 IND	12-0	117	6-23	.261	3-10	.300	5-6	.833	0R 6	3	9	0.8	11	7-DQ	6	9	BLK ()	20	AV
005 IND			, SUSPEND		3.10	.500	J-0	.000	U	J	,	0.0		,-0	U	7	U	20	
	<u>Streimil</u>		1/5	Dial. 1	. May 41	1070				la.t.									#
	pril 25, 20		165 I d round (26th signed free a	n overall),				Co	ollege: Did	ı not a	шепа								
EAR	c cs	MIN	EC A	PCT	3FG-A	PCT	FT-A	PCT	OR	DR	TR	AVG	ΛСΤ	PF-DQ	ST	то	DI V	PTS	۸۱/
DOO IND	G-GS 27-6	424	FG-A 46-117	.393	2-6	.333	27-35	.771	25	46	71	2.6	44	67-1	31 16	32	23	121	4.
001 IND	27-26	707		.472	0-9	.000	48-57	.842	45	94	139	5.1	52	81-2	37	52	19	246	9.
002 IND			, SUSPEND		٠,	.000	.5 57	.0 12	73	, 7	.57	3.1		012	31	52	17	240	,
003 IND	1 DID	NOT PLAY	, SUSPEND	ED LIST															
004 IND			, SUSPEND																
005 IND	34-20	686	82-178	.461	3-6	.500	19-27	.704	37	64	101	3.0	32	75-0	29	36	11	186	5.
YEARS	88-52	1817	227-502	.452	5-21	.238	94-119	.790	107	204	311	3.5	128	223-3	82	120	53	553	6.
	STATIST		4 22	241	0.0	000		1 000	10	0	10	4.5	_	11.0	_	,	1	10	
005 IND	4-4	96	6-23	.261	0-0	.000	6-6	1.000	10	8	18	4.5	5	11-0	5	6	1	18	4.5

Olympia Scott and Kelly Schumacher anchored the post during Indiana's first venture to the WNBA Playoffs in 2002.

ALL-TIME ROSTER

Ann Strother																		#7
Height: 6-3 Acquired: March 7,	Weight:			e: Decemb		33	Co	ollege: Co	nnecti	cut '06								
Drafted: February 6																		
YEAR G-GS 2007 IND 12-0	MIN 69	FG-A 10-31	PCT .323	3FG-A 6-15	PCT .400	FT-A 2-2	PCT 1.000	OR 6	DR 3	TR 9	AVG 0.8	AST 3	PF-DQ 5-0	ST 0	TO 2	BLK 0	PTS 28	AVG 2.3
PLAYOFF STATIST	ICS																	
2007 IND 3-0	15	3-7	.429	1-3	.333	0-0	.000	0	3	3	1.0	2	1-0	1	0	0	7	2.3
Tammy Sutton- Height: 6-4	Brown Weight:	199	Rirthdat	e: January	27 1978		Cc	ollege: Ru	itners 1	N 1								#8
Acquired: March 23				c. suridary	27, 1770		00	niege. red	ilgers .	01								
YEAR G-GS	MIN	FG-A	PCT	3FG-A	PCT	FT-A 111-155	PCT	OR	DR	TR 184	AVG	AST	PF-DQ	ST 35	TO	BLK	PTS 409	AVG
2007 IND 34-33 2008 IND 33-33	860 956	149-307 143-289	.485 .495	0-0 0-1	.000	103-153	.716 .673	66 63	118 145	208	5.4 6.3	30 17	115-1 113-2	20	85 69	47 57	389	12.0 11.8
2009 IND 27-25	680	95-204	.466	0-0	.000	76-102	.745	44	114	158	5.9	23	76-2	15	49	40	266	9.9
2010 IND 34-34 4 YEARS 128-125	875 3371	103-229 490-1029	.450 .476	0-1 0-2	.000	70-99 360-509	.707 .707	69 242	105 482	174 724	5.1 5.7	29 99	90-0 394-5	33 103	55 258	55 199	276 1340	8.1 10.5
PLAYOFF STATIST	ICS																	
2007 IND 6-6 2008 IND 3-3	123 93	15-43 12-31	.349 .387	0-0 0-0	.000	12-21 20-21	.571 .952	7 6	21 10	28 16	4.7 5.3	4	15-0 12-0	1	8	12 4	42 44	7.0 14.7
2009 IND 10-10	311	56-106	.433	0-0	.000	31-45	.689	15	41	56	5.6	5	30-0	9	30	14	143	14.7
2010 IND 3-3	90	10-21	.476	0-0	.000	9-11	.818	5 33	8	13	4.3	1	7-0	4	8 52	2 32	29 258	9.7
4 YEARS 22-22	617	93-201	.463	0-0	.000	72-98	.735	33	80	113	5.1	11	64-0	15	52	32	200	11.7
Kasha Terry Height: 6-3	Weight:	185	Rirthdat	e: October	21 1093		Cc	ollege: Ge	ornia "	Toch '04								#35
Drafted: April 5, 200	6, Second						CC	niege. Ge	oryia	recir oc	,							
Waived: May 22, 20	08																	
YEAR G-GS	MIN	FG-A	PCT	3FG-A	PCT	FT-A	PCT	OR	DR	TR	AVG	AST	PF-DQ	ST	TO	BLK	PTS	AVG
2006 IND 10-0 2007 IND 9-0	53 54	11-19 3-12	.579 .250	0-0 0-0	.000	1-5 3-4	.200 .750	4 5	10 9	14 14	1.4 1.6	0 1	14-0 18-1	0	8 11	3	23 9	2.3 1.0
2008 IND 2-0	24	1-5	.200	0-0	.000	0-0	.000	1	4	5	2.5	2	3-0	0	6	0	2	1.0
3 YEARS 21-0 PLAYOFF STATIST	131	15-36	.417	0-0	.000	4-9	.444	10	23	33	1.6	3	35-1	2	25	6	34	1.6
	ID NOT PI	.AY																
2007 IND D	ID NOT PI	_AY																
Alicia Thompso																		#43
Height: 6-1 Acquired: May 2, 20	Weight: 1			e: June 30, e WNRA fo		mn tryouts		ollege: Te	xas Te	ch '98								
Retired: August 23,		cu to the re	ver by ar	C WINDIN IO	nowing co	inp ayouts												
Acquired: April 29, 3 Waived: May 21, 20		ed as free ag	ent															
•		FC A	DCT	2FC A	DCT	FT A	DCT	OR	DR	TD	AVIC	ACT	PF-DQ	ст	то	DI V	DTC	AVC
YEAR G-GS 2000 IND 31-26	MIN 792	FG-A 131-255	PCT .514	3FG-A 18-40	PCT .450	FT-A 30-42	PCT .714	48	109	TR 157	AVG 5.1	AST 41	85-4	ST 24	TO 53	BLK 4	PTS 310	AVG 10.0
2001 IND 22-7	381	76-174	.437	17-43	.395	17-23	.739	21	42	63	2.9	25	24-0	9	22	7	186	8.5
2002 IND 18-2 3 YEARS 71-35	314 1487	39-109 246-538	.358 .457	7-29 42-112	.241 .375	12-17 59-82	.706 .720	12 81	30 181	42 262	2.3 3.7	14 80	20-0 129-4	7 40	18 93	2 13	97 593	5.4 8.4
PLAYOFF STATIST	ICS																	
2002 IND 1-0	2	1-1	1.000	0-0	.000	0-0	.000	0	0	0	0.0	0	0-0	0	0	0	2	2.0
Chantel Tremit Height: 5-6		142	Dirthdat	e: October	20 1040		Cr	Mogo: Au	hurn 1	11								#3
Drafted: December						pansion Dra		ollege: Au	ל' ווווטעו	71								
Retired: April 23, 20																		
YEAR G-GS	MIN	FG-A	PCT	3FG-A	PCT	FT-A	PCT	OR	DR	TR	AVG	AST	PF-DQ	ST 10	TO		PTS	AVG
	318	18-51	.353	4-9	.444	10-16	.625	6	25	31	1.2	51	30-0	10	30	1	50	2.0
2000 IND 25-3																		II A
Coquese Wash		138	Birthdat	e: Januarv	17, 1971		Cr	ollege: No	tre Da	me '93								#4
Coquese Wash Height: 5-6 Acquired: July 20, 2	Weight: 2002, from			e: January for Rita Wi			Co	ollege: No	tre Da	me '93								#4
Coquese Wash Height: 5-6 Acquired: July 20, 2 Retired: February 6	Weight: 2002, from , 2004	Houston in e	xchange	for Rita Wi	lliams	FT 4		ŭ			AVC	ACT	DE DO	C.T.	т-	Di K	DTC	
Coquese Wash Height: 5-6 Acquired: July 20, 2 Retired: February 6 YEAR G-GS	Weight: 2002, from	Houston in e	exchange PCT	for Rita Wi	lliams PCT	FT-A 14-20	PCT	OR	DR	TR	AVG 3.0	AST 48	PF-DQ 22-0	ST 23	TO 24	BLK	PTS 80	AVG
Coquese Wash Height: 5-6 Acquired: July 20, 2 Retired: February 6 YEAR G-GS 2002 IND 11-8 2003 IND 20-10	Weight: 2002, from , 2004 MIN 325 348	FG-A 26-70 19-67	PCT .371 .284	3FG-A 14-31 14-48	PCT .452 .292	14-20 11-13	PCT .700 .846	OR 7 2	DR 26 27	TR 33 29	3.0 1.5	48 48	22-0 32-0	23 14	24 30	2	80 63	AVG 7.3 3.2
Coquese Wash Height: 5-6 Acquired: July 20, 2 Retired: February 6 YEAR G-GS 2002 IND 11-8 2003 IND 20-10 2 YEARS 31-18	Weight: 2002, from , 2004 MIN 325 348 673	FG-A 26-70	PCT .371	for Rita Wi 3FG-A 14-31	PCT .452	14-20	PCT .700	OR 7	DR 26	TR 33	3.0	48	22-0	23	24	2	80	AVG 7.3
Coquese Wash Height: 5-6 Acquired: July 20, 2 Retired: February 6 YEAR G-GS 2002 IND 11-8 2003 IND 20-10	Weight: 2002, from , 2004 MIN 325 348 673	FG-A 26-70 19-67	PCT .371 .284	3FG-A 14-31 14-48	PCT .452 .292	14-20 11-13	PCT .700 .846	OR 7 2	DR 26 27	TR 33 29	3.0 1.5	48 48	22-0 32-0	23 14	24 30	2	80 63	AVG 7.3 3.2

Stephanie White hit 45-of-48 free throws in 2003 for 93.8 percent which still stands as the Fever single season standard.

ALL-TIME ROSTER

Erica W	hite																		#7
Height: 5-		Weight: 1			e: August 2			Co	ollege: LS	80 [,] U									
Waived: J			sixth pick of	2006 WIN	DA DISPEI	sai Diail													
VEAD	0.00		FO 4	DOT	250.4	рот	FT 4	рот	0.0		TD	****		DE DO	СТ	т.	DI I	DTC	****
YEAR 2009 IND	G-GS 2-0	MIN 18	FG-A 1-6	PCT .167	3FG-A 0-3	PCT .000	FT-A 0-0	PCT .000	OR 0	DR 2	TR 2	AVG 1.0	AST 4	PF-DQ 1-0	ST 1	TO 0	BLK 1	2	AVG 1.0
20071112	2.0				0.0	.000	0.0	.000	Ü	-	-	1.0	•			Ü		-	1.0
Stephan																			#22
Height: 5-		Weight: 1 or 15, 1999	i 55 , from Miam		e: June 20,		ndello and a		ollege: Pu			vina the :	onn w	/NRA Exna	nsion [)raft			
Retired: A			,	.,		,					.,								
YEAR	G-GS	MIN	FG-A	PCT	3FG-A	PCT	FT-A	PCT	OR	DR	TR	AVG	AST	PF-DQ	ST	то	BLK	PTS	AVG
2000 IND	32-12	635	66-166	.398	27-70	.386	71-86	.826	14	46	60	1.9	57	49-0	31	47	6	230	7.2
2001 IND	30-0	504	52-137	.380	23-57	.404	42-55	.764	13	42	55	1.8	58	50-0	26	38	14	169	5.6
2002 IND 2003 IND	28-10	NOT PLAY 577	, SUSPEND 60-173	.347	29-84	.345	45-48	.938	14	27	41	1.5	58	60-0	34	37	6	194	6.9
2004 IND	22-12	450	27-72	.375	13-39	.333	24-34	.706	8	20	28	1.3	52	30-0	24	30	5	91	4.1
4 YEARS	112-34	2166	205-548	.374	92-250	.368	182-223	.816	49	135	184	1.6	225	189-0	115	152	31	684	6.1
Tan Whi	ite																		#15
Height: 5-	7	Weight: 1			: Septemb		982	Co	ollege: Mi	ssissip	pi State	: '05							
Drafted: A Waived: J			und (2nd ov	/erall), 200	05 WNBA I	Oraft													
YEAR 2005 IND	G-GS 34-3	MIN 693	FG-A 85-254	PCT .335	3FG-A 25-81	PCT .309	FT-A 47-58	PCT .810	OR 21	DR 32	TR 53	AVG 1.6	AST 53	PF-DQ 62-1	ST 30	TO 70	BLK 7	PTS 242	AVG 7.1
2005 IND 2006 IND	34-3 34-0	745	113-304	.372	19-88	.216	47-58 57-76	.750	32	52 50	53 82	2.4	53 52	66-1	27	70 51	9	302	8.9
2007 IND	34-9	841	136-352	.386	43-127	.339	53-63	.841	25	65	90	2.6	65	76-2	36	100	10	368	10.8
2008 IND 4 YEARS	33-22 135-34	894 3173	119-325 453-1235	.366 .367	39-120 126-416	.325	51-60 208-257	.850 .809	27 105	74 221	101 326	3.1 2.4	80 250	88-0 292-4	43 136	85 306	14 40	328 1240	9.9 9.2
PLAYOFF			400-1200	.307	120-410	.303	200-237	.007	103	221	320	2.4	230	272-4	130	300	40	1240	7.2
2005 IND	4-0	16	0-8	.000	0-1	.000	0-0	.000	2	0	2	0.5	1	1-0	0	0	0	0	0.0
2006 IND 2007 IND	2-0 5-1	34 82	4-10 4-15	.400	1-4 1-6	.250 .167	0-1 0-0	.000	0	3 7	3	1.5 1.8	2 10	6-0 10-0	0 5	4 9	0	9	4.5 1.8
2007 IND	3-0	42	6-16	.375	1-4	.250	3-3	1.000	2	1	3	1.0	2	5-0	2	6	0	16	5.3
4 YEARS	14-1	174	14-49	.286	3-15	.200	0-4	.000	6	11	17	1.2	15	22-0	7	19	2	34	2.4
Tamika	Whitmo	ore																	#91
Height: 6-2	2	Weight: 1			e: June 5, 1	1977		Co	ollege: Me	mphis	State "	99							
			ned as free Connecticut		000 firet ro	and draft	nick (Oth ou	orall\ and	d rights to	loccio	a Eolov	in oveh	ango fo	or Katia Da	ualac				
maueu. r	ebiuary i	7, 2006, 10	Connecticut	, will a 20	JUO III SI-1U	uliu ulali	pick (4ti ov	eran) and	u rigilis io	Jessic	a ruley	, III EXCII	angen	n Kalle Du	uyıas				
YEAR	G-GS	MIN	FG-A	PCT	3FG-A	PCT	FT-A	PCT	OR	DR	TR		AST	PF-DQ	ST	TO	BLK		AVG
2006 IND 2007 IND	34-34 34-25	1057 880	199-435 139-335	.457 .415	15-38 21-70	.395	115-140 71-93	.821 .763	53 45	112 125	165 170	4.9 5.0	61 51	91-1 86-1	46 20	94 84	12 11	528 370	15.5 10.9
2 YEARS	68-59	1937	338-33	.439	36-108	.333	186-233	.798	98	237	335	4.9	112	177-2	66	178	23	898	13.2
PLAYOFF 2006 IND	STATIST 2-2	ICS 68	19-40	.475	2-7	.286	13-13	1.000	4	9	13	6.5	2	9-1	1	10	0	53	26.2
2007 IND	6-0	184	39-87	.448	13-23	.565	8-13	.615	6	26	32	5.3	16	19-0	3	18	1	99	16.5
2 YEARS	8-2	252	58-127	.457	15-30	.500	21-26	.808	10	35	45	5.6	18	28-1	4	28	1	152	19.0
Khadijal	h Whitt	inaton																	#1
Height: 6-	1	Weight: 1			e: August 5			Co	ollege: NO	State	'08								
			round (26th	overall), 2	2008 WNB	A Draft													
Waived: J	une II, Z	JU#																	
YEAR	G-GS	MIN	FG-A	PCT	3FG-A	PCT	FT-A	PCT	OR	DR	TR	AVG	AST	PF-DQ	ST	TO	BLK	PTS	AVG
2008 IND 2009 IND	22-0 3-0	186 25	17-44 6-10	.386	0-0 0-0	.000	9-17 0-0	.529	10 2	24 3	34 5	1.5 1.7	6 2	42-0 2-0	9	12 0	11 0	43 12	2.0 4.0
2 YEARS	25-0	211	23-54	.426	0-0	.000	9-17	.529	12	27	39	1.6	8	44-0	9	12	11	55	2.2
PLAYOFF 2008 IND	STATIST 3-0	ICS 24	2-8	.250	0-0	.000	0-0	.000	1	6	7	2.3	1	4-0	1	3	1	4	1.3
ZUU8 IND	3-0	24	2-8	.250	0-0	.000	0-0	.000	1	0	/	2.3	-	4-0	- 1	3	- 1	4	1.3
Beverly																			#4
Height: 5-		Weight: 1	150 aivers from	Birthdate	: January	14, 1976		Co	ollege: Te	xas '88	3								
Waived: J			aivei S iiulii i	cieveiafiū															
YEAR 2000 IND	G-GS 1-0	MIN 3	FG-A 0-0	PCT	3FG-A 0-0	PCT	FT-A 0-0	PCT	OR 0	DR 0	TR 0	AVG 0.0	AST 0	PF-DQ 2-0	ST 0	TO 0	BLK 0	PTS 0	AVG 0.0
2000 IND	1-0	J	0-0		0-0		0-0		U	U	U	0.0	U	2-0	U	U	U	U	0.0

Rita Williams was the Fever's first All-Star participant when she was chosen to the East squad for the 2001 WNBA All-Star Game.

ALL-TIME ROSTER

Natalie	Williams																		#12
Height: 6-		Weight: 2			e: Novemb				ollege: UC										
	: May 1, 200 August 10, 2		an Antonio I	with Con	etta Brown,	ın excnai	nge for Sylv	ia Crawie	ey and Gw	en Jac	KSON								
YEAR	G-GS	MIN	FG-A	PCT	3FG-A	PCT	FT-A	PCT	OR	DR	TR	AVG	AST	PF-DQ	ST	TO		PTS	AVG
2003 IND 2004 IND	34-34 34-34	1054 956	176-363 133-293	.485	0-1 0-4	.000	105-148 83-119	.709 .697	109 93	146 142	255 235	7.5 6.9	46 62	138-2 122-3	43 40	70 65	21 23	457 349	13.4 10.3
2004 IND	34-34	804	103-248	.415	0-4	.000	45-67	.672	74	112	186	5.5	31	105-3	35	56	12	251	7.4
3 YEARS		2814	412-904	.456	0-5	.000	233-334	.698	276	400	676	6.6	139	365-8	118	191	56	1057	10.4
	STATISTIC																		
2005 IND	4-4	134	17-40	.425	0-1	.000	13-16	.813	13	17	30	7.5	6	14-0	5	1	2	47	11.8
Rita Wi	lliams																		#23
Height: 5-		Weight: 1	35	Rirthdat	e: January	14 1976		Co	ollege: Co	nnecti	nt '98								11 23
	December 1								onogo. oo		Jul 70								
	uly 20, 2002																		
VEAD	0.00		FC 4	DOT	250 4	DOT	FT 4	DOT	OD	DD	TD	AVC	ACT	DE DO	СТ	то.	DI K	DTC	AVIC
YEAR 2000 IND	G-GS 32-29	MIN 1014	FG-A 112-274	PCT .409	3FG-A 49-131	PCT .374	FT-A 79-108	PCT .731	OR 22	DR 73	TR 95	AVG 3.0	AST 101	PF-DQ 69-1	ST 76	TO 69	BLK 3	PTS 352	AVG 11.0
2000 IND 2001 IND	32-29	1014	115-274	.392	41-109	.376	109-130	.838	25	79	104	3.3	114	71-0	72	100	ა 11	380	11.0
2001 IND	20-1	484	39-135	.289	17-67	.254	25-34	.735	10	27	37	1.9	43	34-0	21	29	2	120	6.0
3 YEARS	84-59	2540	266-702	.379	107-307	.349	213-272		57	179	236	2.8	258	174-1	169	198	16	852	10.1
Christin	na Wirth																		#34
Height: 6-		Weight: 1			e: April 18,			C	ollege: Va	nderbi	lt '09								
Drafted: A	April 9, 2009	, Second	round (19th	overall),	2009 WNB	A Draft													
YEAR	G-GS	MIN	FG-A	PCT	3FG-A	PCT	FT-A	PCT	OR	DR	TR	AVG	AST	PF-DQ	ST	TO	BLK	PTS	AVG
2009 IND	21-0	121	8-29	.276	5-14	.357	1-1	1.000	3	12	15	0.7	13	12-0	3	3	1	22	1.0
PLAYOFF	STATISTIC	CS																	
2009 IND	5-0	27	3-7	.429	0-2	.000	0-0	.000	0	3	3	0.6	2	4-0	0	2	0	6	1.2
Kara W	olters																		#52
Height: 6-		Weight: 2	25	Birthdat	e: August 1	5. 1975		C	ollege: Co	nnecti	cut '97								# OZ
	December 1						pansion Dra												
Traded: A	April 11, 200	1, to Sacra	amento for a	2001 fi	rst-round pio	ck													
YEAR	G-GS	MIN	FG-A	PCT	3FG-A	PCT	FT-A	PCT	OR	DR	TR	AVIC	AST	PF-DQ	ST	то	DI V	PTS	AVG
2000 IND		793	148-264	.561	0-0	.000	74-100	.740	46	118	164	AVG 5.3	39	99-2	12	73	49	370	11.9
2000 1110	31-30	173	140-204	.501	0-0	.000	74-100	.740	40	110	104	3.3	37	77-2	12	13	47	370	11.7
Shavon	ite Zellou	IS																	#1
Height: 5-		Weight: 1	55	Birthdat	e: August 2	8, 1986		Co	ollege: Pit	tsburgl	h '09								
Acquired:	: May 27, 20						ıd draft pick		•	3									
VEAD	0.00		FC 4	DOT	250.4	DOT	FT 6	DOT	20	DE	TD	41/0	ACT	DE DC	СТ	TC	DI I	DTC	AVIC
YEAR 2010 IND	G-GS 27-0	MIN 418	FG-A 47-130	PCT .362	3FG-A 7-25	PCT .280	FT-A 59-79	PCT .747	OR	DR 42	TR 56	AVG 2.1	AST 35	PF-DQ 55-0	ST 12	TO 33	BLK 16	PTS 160	AVG 5.9
	STATISTIC		47-130	.302	1-20	.200	39-19	.747	14	42	90	Z. I	33	22-0	12	33	10	100	5.9
2010 IND	3-0	31	3-5	.600	0-1	.000	6-7	.857	1	1	2	0.7	2	3-0	0	2	1	12	4.0

ADDITIONAL PLAYERS

In Fever history, there have been four players on a Fever regular-season roster who have never played any minutes in a regular season game. Those four players are Jenni Benningfield (2004), Tawana McDonald (2002), Kenya Robinson (2001) and Itoro Umoh-Coleman (2001).

The leading scorer and rebounder on the Fever's first team, Kara Wolters played just one season in Indiana.

ALL-TIME ROSTER

ALL-TIME ROSTER BY UNIFORM NUMBERS

(Listed chronologically by uniform number)

- 0 Olympia Scott
- Shavonte Zellous, Khadijah Whittington
- 2 Leigh Aziz
- 3 K.B. Sharp, Chantel Tremitiere
- 4 Doneeka Lewis, Coquese Washington, Beverly Williams
- 5 Sherrill Baker, Deanna Jackson, Danielle McCulley
- Jackie Moore
- 7 Erica White, Jurgita Streimikyte, Ann Strother
- 8 Kelly Miller, Tammy Sutton-Brown
- 10 Jené Morris, LaToya Bond, Gordana Grubin
- 11 Texlin Quinney, Kelly Schumacher (2002-05)
- 12 Natalie Williams
- 13 Linda Fröhlich, Zuzi Klimesova, Kenya Robinson, Alessandra Santos de Oliveira
- 14 Shay Murphy, Coretta Brown
- 15 Nikki McCray, Tan White
- 20 Briann January, Kelly Schumacher (2001)
- 21 Joy Cheek, Tamecka Dixon, Allison Feaster, Yolanda Paige, Monica Maxwell
- 22 Allie Quigley, La'Tangela Atkinson, Stephanie White
- 23 Katie Douglas, Charlotte Smith, Rita Williams
- 24 Tamika Catchings
 - 25 Itoro Umoh-Coleman
 - 27 Katryna Gaither
- 30 Anna DeForge, Kate Starbird
- 31 Jessica Moore
- 32 Ebony Hoffman (2005-present), Bridget Pettis
- 33 Yolanda Griffith, Niele Ivey, Usha Gilmore
- 34 Christina Wirth, Sonja Henning, Ebony Hoffman (2004)
- 35 Kasha Terry
- 40 Tawana McDonald
- 41 Tully Bevilaqua
- 42 Jenni Benningfield, Nadine Malcolm
- 43 Alison Bales, Alicia Thompson
- 44 Vicki Hall, Kristen Mann, Astou Ndiaye-Diatta
- 45 Angie Braziel
- 50 Jessica Davenport, Donna Harrington, Bernadette Ngoyisa
- 52 Kristen Rasmussen, Kara Wolters
- 55 Sheri Sam
- 91 Tamika Whitmore

ALL-TIME ROSTER BY U.S. COLLEGES

(Listed alphabetically by school)

Alabama-Birmingham Deanna Jackson

Arizona State Briann January
Auburn Chantel Tremitiere
Cincinnati K.B. Sharp

Clemson Itoro Umoh-Coleman
Connecticut Jessica Moore, Kelly Schumacher, Ann

Strother, Rita Williams, Kara Wolters

DePaul Allie Quigley

Duke Alison Bales, Joy Cheek Florida Bridget Pettis Florida Atlantic Yolanda Griffith

Georgia Sherrill Baker, Tawana McDonald, Kelly

Miller

Georgia Tech
Harvard
Kansas
Long Beach State

Kasha Terry
Allison Feaster
Tamecka Dixon
Jackie Moore

Louisiana State Doneeka Lewis, Erica White

Louisiana Tech
Memphis State
Michigan State
Mississippi State
Missouri
Nebraska
New Orleans
Monica Maxwell
Tamika Whitmore
Kristen Rasmussen
Tan White
LaToya Bond
Anna DeForge
Kenya Robinson

North Carolina La'Tangela Atkinson, Coretta Brown,

Charlotte Smith Khadijah Whittington

Notre Dame Katryna Gaither, Niele Ivey, Coquese

Washington Jessica Davenport Donna Harrington

Pittsburgh Shavonte Zellous
Providence Nadine Malcolm
Purdue Katie Douglas, Stephanie White

Rutgers Usha Gilmore, Tammy Sutton-Brown
San Diego State Jené Morris
Seton Hall Texlin Quinney

NC State

Ohio State

Old Dominion

Seton Hall Texlin Quinney
Southern California Ebony Hoffman, Shay Murphy

Southern Nazarene Astou Ndiaye-Diatta Stanford Sonja Henning, Olympia Scott,

Kate Starbird

Syracuse Leigh Aziz

Tennessee Tamika Catchings, Nikki McCray
Texas Vicki Hall, Beverly Williams
Texas Tech Angie Braziel, Alicia Thompson

UCLA Natalie Williams
UC Santa Barbara Kristen Mann
LINI V Linda Fröblich

UNLV Linda Fröhlich Vanderbilt Jenni Benningfield, Zuzi Klimesova,

Sheri Sam, Christina Wirth

West Virginia Yolanda Paige
Western Kentucky Danielle McCulley

HONOR ROLL

FEVER ALL-TIME AWARD WINNERS

WNBA ALL-DECADE TEAM

2006 Tamika Catchings

ALL-WNBA TEAM

2010 Tamika Catchings (1st team) 2010 Katie Douglas (2nd team) 2009 Tamika Catchings (1st team) 2009 Katie Douglas (2nd team) 2007 Tamika Catchings (2nd team) 2006 Tamika Catchings (1st team) 2005 Tamika Catchings (2nd team) 2004 Tamika Catchings (2nd team) 2003 Tamika Catchings (1st team) 2002 Tamika Catchings (1st team)

WNBA ALL-DEFENSE TEAM

2010 Tamika Catchings (1st team) 2010 Tully Bevilaqua (2nd team) 2010 Katie Douglas (2nd team) 2009 Tamika Catchings (1st team) 2009 Tully Bevilaqua (1st team) 2008 Tully Bevilaqua (1st team) 2008 Tamika Catchings (1st team) 2007 Tamika Catchings (1st team) 2007 Tully Bevilagua (2nd team) 2006 Tully Bevilagua (1st team) 2006 Tamika Catchings (1st team) 2005 Tully Bevilagua (1st team) 2005 Tamika Catchings (1st team)

WNBA DEFENSIVE PLAYER OF THE YEAR

2010 Tamika Catchings 2009 Tamika Catchings 2006 Tamika Catchings 2005 Tamika Catchings

WNBA MOST IMPROVED PLAYER

2008 Ebony Hoffman 2004 * Kelly Miller

*Co-recipient with Connecticut's Wendy Palmer

WNBA ROOKIE OF THE YEAR

2002 Tamika Catchings

KIM PERROT SPORTSMANSHIP AWARD

2010 Tamika Catchings 2007 Tully Bevilaqua

DAWN STALEY LEADERSHIP AWARD

2007 Tamika Catchings

WNBA COMMUNITY ASSIST AWARD

August 2010 Katie Douglas July 2006 Tamika Catchings Offseason 2005-06 Olympia Scott July 2005 Tamika Catching Offseason 2004-05 Ebony Hoffman Tamika Catchings August 2004 Natalie Williams June 2004 Tamika Catchings Offseason 2003-04 Niele Ivey Tamika Catchings Offseason 2002-03 Kelly Schumacher August 2002 Tamika Catchings Offseason 2001-02 Tamika Catchings

WNBA EASTERN CONFERENCE PLAYER OF THE MONTH

July 2010 Tamika Catchings

WNBA EASTERN CONFERENCE PLAYER OF THE WEEK August 9, 2010 Tamika Catchings

July 18, 2010 Tamika Catchings August 10, 2009 Katie Douglas August 3, 2009 Katie Douglas July 6, 2009 Tammy Sutton-Brown June 29, 2009 Tammy Sutton-Bro Tamika Catchings September 15, 2008 Tammy Sutton-Brown June 2, 2008 Katie Douglas July 9, 2007 Tamika Catchings June 11, 2007 Tamika Catchings

WNBA PLAYER OF THE WEEK

July 24, 2006 Tamika Catchings July 18, 2005 Tamika Catchings June 20, 2005 Tamika Catchings August 22, 2005 Tamika Catchings June 21, 2004 Tamika Catchings June 7, 2004 Tamika Catchings June 30, 2003 Tamika Catchings August 12, 2002 Tamika Catchings June 3, 2002 Tamika Catchings

An unprecedented four-time WNBA Defensive Player of the Year, Catchings also won the Kim Perrot Sportsmanship Award in 2010.

SIX CONSECUTIVE WNBA PLAYOFF APPEARANCES

HONOR ROLL

WNBA	ALL-STAR GAME A	PPEARAN	ICES													
Date	Player	Role	Min	FG-A	3P-A	FT-A	OFF	DEF	TOT	Α	PF	ST	TO	BLK	PTS	Site
7/16/01	Rita Williams	Reserve	9	0-2	0-2	0-0	0	0	0	1	0	0	0	0	0	Orlando, Fla.
																(TD Waterhouse Centre)
7/15/02	Tamika Catchings	Starter	21	4-12	2-5	2-2	3	6	9	1	3	1	1	4	12	Washington, D.C. (MCI Center)
7/12/03	Tamika Catchings	Starter	30	6-15	4-6	1-2	2	2	4	2	4	2	5	0	17*	New York, N.Y.
7/12/03	Natalie Williams	Reserve	22	3-5	0-0	0-0	7	4	11*	1	1	3	1	0	6	(Madison Square Garden)
																, , ,
7/9/05	Tamika Catchings	+Starter	24	7-11	0-2	4-5	2	4	6	2	3	2	1	0	18	New York, N.Y.
																(Madison Square Garden)
7/12/06	Tamika Catchings	++Starter	DI	NP-Injur	ed											New York, N.Y.
	Tamika Whitmore	Reserve	17:32	4-8	1-2	0-0	2	2	4	0	0	1	5	2	9	(Madison Square Garden)
7/15/07	Tamika Catchings	Starter	27:17	5-14	1-4	4-4	4	7	11	7	3	1	1	0	15	Washington, D.C.
	Anna DeForge	Starter	13:14	1-5	0-1	0-0	0	0	0	1	0	0	0	0	2	(Verizon Center)
	Tammy Sutton-Brown	Reserve	10:11	0-1	0-0	0-0	0	3	3	0	3	0	3	0	0	
	· ·															
7/25/09	Tamika Catchings	++Starter	18:19	3-10	0-3	1-2	1	3	4	5	0	0	2	1	7	Uncasvile, Conn.
	Katie Douglas	Starter	22:01	4-11	3-9	0-0	1	2	3	5	1	1	2	2	11	(Mohegan Sun Arena)
	Lin Dunn	Head Coa	ch													

⁺⁺ Most votes in WNBA

7/10/10 Tamika Catchings, USA +Starter 5:39

#Katie Douglas, WNBA +Starter 24:06 6-15 2-8

1-2 0 2

1-3

Katie Douglas won the 2010 WNBA 3-point shooting competition to become the first Fever player to win a WNBA skills competition.

Uncasville, Conn.

(Mohegan Sun Arena)

⁺ Most votes in Fastern Conference

^{*} All-Star Game Leader

[#] Champion, 3-point shooting competition

[•] The 2010 All-Star showcase was billed as "Stars at the Sun," in a USA vs. WNBA format designed to serve as a training competition for USA Basketball, prior to the 2010 World Championships. Fan balloting determined guaranteed participants in the game. Tamika Catchings represented USA Basketball. Katie Douglas played for the WNBA.

[·] No All-Star Game was conducted in 2008, due to a tightened schedule to accommodate the 2008 Olympics in Beijing, China.


[•] No All-Star Game was conducted in 2004. Natalie Williams represented the WNBA as part of a WNBA Select Team vs. Team USA exhibition at Radio City Music Hall in New York (Aug. 5, 2004). Tamika Catchings played for Team USA as part of training prior to the 2004 Olympics.

HONOR ROLL



In 2009, Fever coach Lin Dunn became the first Indiana coach named to lead the Eastern Conference All-Star Team. She was joined at the All-Star Game, played at Mohegan Sun Arena in Uncasville, Conn., by assistant coaches Gary Kloppenburg (left) and Jim Lewis (right) and trainer Craig Stull (not pictured). Representing the Fever on the team were All-Star starters Tamika Catchings (24) and Katie Douglas (23). Both Fever starters were selected by fan balloting. Catchings was the league's top overall vote-getter.

THE WNBA



Community



ATLANTA DREAM

225 Peachtree Street NW, Suite 2400 Atlanta, GA 30303 Tel: (877) 977-7729 Fax: (678) 510-7489

Season Ticket Information: (877) 977-7729 www.AtlantaDream.net

TEAM DIRECTORY Owners
Owners
(Kathy Betty, Mary Brock and Kelly Loeffler)
President & COO
General Manager & Head CoachMarynell Meadors
Executive Director of Player Development and Advanced Scouting
Fred Williams
Assistant Coach
Director of Basketball Operations
Athletic TrainerKim Moseley
Director of Broadcasting and New MediaTonya Alleyne
Tel.: (678) 510-7397
tonya.alleyne@atlantadream.net
Additional PR Contact Sprague Paynter
Tel.: (678) 510-7396
sprague.paynter@atlantadream.net
QUICK FACTS
ConierenceEastern
Arena Philips Arena (10,039)
ColorsBlue, Red, Light Blue and Navy
Flagship RadioTBD
TVFOX Sports South/Sports South
TEAM HISTORY
Franchise EvolutionAtlanta Dream, 2008 to present
Franchise Record
Franchise Playoff Record4-5
WNBA Titles0
2010 Record
2010 PlayoffsWNBA Finals
defeated Washington, 2-0; defeated New York, 2-0;
lost to Seattle, 3-0
lost to Seattle, 5-0
2011 SCHEDULE VS. FEVER
7/19 at Atlanta
8/27at Indiana (FOX Sports Indiana) 7:00 p.m.
8/30at Atlanta
9/11at Indiana (FOX Sports Indiana) 5:00 p.m.
9/11at iliulalia (FOX Sports iliulalia) 5.00 p.111.

SERIES RECORD	
Overall	Fever 8, Dream 4
At Indiana	Fever 6, Dream 1
At Atlanta	Fever 2, Dream 3
REGULAR SEASON SEI	RIES HIGHS
FEVER TEAM	
Most Points	
	62 at Atlanta, 5/16/10
Largest Victory	19 at Indiana (89-70), 7/16/10
DREAM TEAM	
Most Points	
Fewest Points	66 at Atlanta, 5/16/10
Largest Victory	16 at Atlanta (90-74), 8/1/10
FEVER INDIVIDUAL	
Points	30, Tamika Catchings, at Indiana, 8/6/10
Rebounds	14, Ebony Hoffman at Indiana, 8/30/08
Assists	7, Katie Douglas at Atlanta, 6/13/08
DREAM INDIVIDUAL	
Points	31, Angel McCoughtry at Indiana, 8/6/10
Rebounds	20, Sancho Lyttle, at Indiana, 6/19/10
	7, Kristin Haynie at Indiana, 7/16/08
	7, Angel McCoughtry at Atlanta, 8/1/10



All times ET

ATLANTA DREAM

ALL-TIME SER	IES RESULTS	6 (8-4)		
Date	Site	W/L	Score	
6/13/08	ATL	W	76-67	
7/16/08	IND	L	77-81	
8/30/08	IND	W	87-72	
9/8/08	ATL	W	81-77	
6/6/09	ATL	L	86-87 2OT	
7/5/09	IND	W	78-74	
7/17/09	IND	W	84-79	
5/16/10	ATL	L	62-66	
6/19/10	IND	W	94-91	
7/16/10	IND	W	89-70	
8/1/10	ATL	L	74-90	
8/6/10	IND	W	95-93	

2010 SEASON SERIES (3-2) INDIANA FEVER VS. ATLANTA

PLAYER	G-GS	MIN	FG-A	PCT	3FG-A	PCT	FT-A	PCT	OFF	DEF	TOT	AST	PF-DQ	STL	TO	BLK	PTS	AVG	HI
Catchings	5-5	161	41-77	.532	5-14	.357	25-30	.833	12	22	34	20	15-0	19	19	2	112	22.4	30
Douglas	5-5	151	21-60	.350	8-30	.267	17-19	.895	9	11	20	23	11-0	8	8	1	67	13.4	20
Hoffman	5-5	130	20-42	.476	5-14	.357	11-14	.786	9	19	28	6	11-0	12	11	0	56	11.2	17
Sutton-Brown	5-5	114	21-43	.488	0-0	.000	5-6	.833	10	15	25	5	13-0	1	7	7	47	9.4	17
Davenport	5-0	85	16-32	.500	0-1	.000	13-18	.722	9	14	23	1	7-0	5	10	4	45	9.0	17
January	5-1	106	9-24	.375	1-5	.200	11-12	.917	4	6	10	12	13-0	7	8	0	30	6.0	9
Zellous	4-0	51	7-19	.368	2-5	.400	6-6	1.000	1	4	5	4	14-0	3	3	1	22	5.5	11
Bevilaqua	5-4	100	4-12	.333	3-8	.375	1-2	.500	2	6	8	13	7-0	6	8	0	12	2.4	4
Moore	5-0	62	4-13	.308	0-0	.000	3-6	.500	6	5	11	3	10-0	0	4	0	11	2.2	7
Morris	4-0	19	3-9	.333	2-3	.667	0-0	.000	0	0	0	0	5-0	0	4	0	8	2.0	6
Quigley	1-0	5	0-0	.000	0-0	.000	2-2	1.000	0	0	0	0	1-0	0	1	1	2	2.0	2
Murphy	2-0	13	1-6	.167	0-1	.000	0-1	.000	3	3	6	3	1-0	0	1	0	2	1.0	2
Cheek	2-0	3	0-2	.000	0-0	.000	0-0	.000	0	1	1	0	0-0	0	0	0	0	0.0	0
FEVER	5	1000	147-339	.434	26-81	.321	94-116	.810	65	106	171	90	108-0	61	92	16	414	82.8	95
DREAM	5	1000	146-317	.461	17-67	.254	101-131	.771	56	106	162	83	113-0	54	99	27	410	82.0	93

2010 SEASON SERIES (2-3) ATLANTA DREAM VS. INDIANA

PLAYER	G-GS	MIN	FG-A	PCT	3FG-A	PCT	FT-A	PCT	OFF	DEF	TOT	AST	PF-DQ	STL	TO	BLK	PTS	AVG	Н
McCoughtry	5-5	151	31-67	.463	5-18	.278	43-53	.811	6	11	17	20	16-0	6	19	3	110	22.0	31
Castro Marque	es 5-5	141	31-73	.425	7-30	.233	12-19	.632	2	6	8	7	12-0	4	14	0	81	16.2	28
Lyttle	5-4	149	21-45	.467	0-0	.000	18-21	.857	14	33	47	10	14-0	11	13	3	60	12.0	20
de Souza	5-5	128	29-42	.690	0-0	.000	1-2	.500	11	15	26	2	17-0	9	10	11	59	11.8	16
Bales	5-1	81	8-13	.615	2-2	1.000	5-7	.714	4	14	18	4	10-0	7	6	7	23	4.6	8
Price	5-0	84	7-27	.259	0-3	.000	8-13	.615	6	3	9	5	11-0	2	6	1	22	4.4	14
Lehning	5-5	117	8-15	.533	1-4	.250	1-2	.500	4	9	13	20	7-0	4	11	2	18	3.6	6
Leuchanka	4-0	42	5-10	.500	0-0	.000	4-5	.800	3	9	12	1	9-0	1	4	0	14	3.5	8
K. Miller	5-0	72	3-14	.214	2-7	.286	7-7	1.000	1	4	5	12	11-0	9	7	0	15	3.0	7
C. Miller	3-0	8	2-2	1.000	0-0	.000	0-0	.000	0	0	0	0	2-0	0	0	0	4	1.3	4
Raven	5-0	27	1-9	.111	0-3	.000	2-2	1.000	5	2	7	2	4-0	1	3	0	4	8.0	2
DREAM	5	1000	146-317	.461	17-67	.254	101-131	.771	56	106	162	83	113-0	54	99	27	410	82.0	93
FEVER	5	1000	147-339	.434	26-81	.321	94-116	.810	65	106	171	90	108-0	61	92	16	414	82.8	95

CHICAGO SKY

20 W. Kinzie St., Suite 1010 Chicago, IL 60610 Tel: (312) 828-9550 Fax: (312) 828-9979 Ticket Information: (877) 329-9622 www.ChicagoSky.net

TEAM DIRECTORY	
TEAM DIRECTORY Owner	er
Chairman and Minority Owner Margaret Stende	er
President & CEOAdam Fo.	X
General Manager & Head CoachPokey Chatman	ın
Assistant Coaches Jeff House and Christie Side	
Athletic Trainer Michelle Kania	
Director of Media Relations	a
Tel.: (312) 994-598	4
wsteinberg@chicagosky.ne	et
Additional PR ContactMichelle Henstoc	:k
Tel.: (312) 994-598	1
mhenstock@chicagosky.ne	et
QUICK FACTS	
Conference	
ArenaAllstate Arena (7,000; expandable to 18,500))
ColorsLight Blue, Yellow and White	e
Flagship RadioTBI	D
TV	0
TEAM HISTORY Franchise Evolution	_
Franchise Evolution Chicago Sky, 2006 to presen	nt
Franchise Record	7)
Franchise Playoff Record0-	
WNBA Titles	
2010 Record	
2010 PlayoffsDid not qualif	y
2014 COUEDINE NO FENED	
2011 SCHEDULE VS. FEVER	_
6/4	
7/21 at Indiana (FOX Sports Indiana) 7:00 p.m	
8/7	1.

SERIES RECORD	
Overall	Fever 16, Sky 4
At Indiana	Fever 9, Sky 1
	Fever 7, Sky 3
•	•
REGULAR SEASON SERIES	HIGHS
FEVER TEAM	
Most Points	92 at Chicago, от, 5/22/10
	58 at Chicago, 7/6/10
Largest Victory	29 at Chicago (83-54), 7/10/09
SKY TEAM	3. (
Most Points	86 at Chicago, от, 5/22/10
	86 at Chicago, 9/10/09
	51 at Chicago, 7/6/10
FEVER INDIVIDUAL	
	nika Catchings at Chicago, ot, 5/22/10
	Tamika Catchings at Indiana, 7/18/07
	1, Tamika Catchings at Indiana, 7/8/07
SKY INDIVIDUAL	r, ramma outerings at maiana, 770707
	26, Sylvia Fowles at Chicago, 7/6/10
	Chasity Melvin at Chicago, 20T, 8/7/07
	andice Dupree at Chicago, 201, 8/7/07
	8, Jia Perkins at Chicago, 7/22/08
A331313	0, 31a 1 61Ki113 at CHICago, 1/22/00



All times ET

CHICAGO SKY

ALL-TIME SERIE	S RESULTS	6 (16-4)					
Date	Site	W/L	Score	Date	Site	W/L	Score
5/26/06	CHI	W	75-60	7/10/09	CHI	W	83-54
6/21/06	IND	W	77-55	7/15/09	IND	W	84-74
7/30/06	CHI	W	69-64	8/5/09	IND	W	76-67
8/13/06	IND	L	73-80	9/10/09	CHI	L	79-86
7/8/07	IND	W	86-70	5/22/10	CHI	W	92-86 OT
7/18/07	IND	W	75-74	5/23/10	IND	W	69-61
7/21/07	CHI	L	65-68	6/27/10	CHI	W	70-64
8/7/07	CHI	W	75-70 2OT	7/6/10	CHI	W	58-51
				7/27/10	IND	W	78-74
7/2/08	IND	W	74-67				
7/12/08	IND	W	66-57				
7/22/08	CHI	L	60-68				

2010 SEASON SERIES (5-0) INDIANA FEVER VS. CHICAGO

PLAYER	G-GS	MIN	FG-A	PCT	3FG-A	PCT	FT-A	PCT	OFF	DEF	тот	AST	PF-DQ	STL	TO	BLK	PTS	AVG	н
Catchings	5-5	155	31-60	.517	7-11	.636	8-13	.615	7	23	30	18	9-0	11	15	6	77	15.4	28
Murphy	4-0	74	14-27	.519	3-8	.375	9-11	.818	5	16	21	11	7-0	3	5	0	40	10.0	20
January	5-3	116	12-30	.400	5-11	.455	14-17	.824	3	8	11	15	13-0	7	14	1	43	8.6	15
Douglas	5-5	148	14-39	.359	7-20	.350	5-6	.833	3	10	13	21	6-0	10	14	2	40	8.0	13
Sutton-Brown	5-5	134	11-35	.314	0-0	.000	12-14	.857	11	20	31	6	15-0	10	11	5	34	6.8	12
Hoffman	5-5	110	12-36	.333	5-10	.500	0-1	.000	7	13	20	6	11-0	3	8	2	29	5.8	13
Morris	3-0	37	7-10	.700	3-6	.500	0-0	.000	0	3	3	4	5-0	1	4	1	17	5.7	12
Bevilaqua	5-2	94	9-22	.409	4-12	.333	5-8	.625	2	5	7	3	12-0	8	4	0	27	5.4	13
Moore	5-0	73	10-19	.526	0-0	.000	5-5	1.000	6	6	12	2	11-0	2	5	2	25	5.0	10
Zellous	2-0	23	4-7	.571	0-1	.000	2-2	1.000	1	3	4	1	1-0	0	2	0	10	5.0	8
Davenport	5-0	44	9-11	.818	0-0	.000	5-8	.625	2	4	6	3	13-0	1	4	0	23	4.6	10
Cheek	1-0	8	1-3	.333	0-1	.000	0-0	.000	0	0	0	1	0-0	0	1	0	2	2.0	2
Quigley	1-0	8	0-2	.000	0-0	.000	0-0	.000	0	1	1	0	0-0	0	0	0	0	0.0	0
FEVER	5	1025	134-301	.445	34-80	.425	65-85	.765	47	112	159	91	103-0	56	90	19	367	73.4	92
SKY	5	1025	114-300	.380	24-75	.320	84-104	.808	49	109	158	65	92-0	47	93	19	336	67.2	86

2010 SEASON SERIES (0-5) CHICAGO SKY VS. INDIANA

PLAYER	G-GS	MIN	FG-A	PCT	3FG-A	PCT	FT-A	PCT	OFF	DEF	TOT	AST	PF-DQ	STL	TO	BLK	PTS	AVG	HI
Fowles	5-5	174	29-55	.527	0-0	.000	29-34	.853	15	49	64	3	12-0	7	16	11	87	17.4	26
Murphy	1-0	19	4-8	.500	1-3	.333	3-4	.750	1	1	2	0	1-0	2	3	0	12	12.0	12
Prince	5-0	102	16-38	.421	5-10	.500	11-11	1.000	2	3	5	13	10-0	7	10	1	48	9.6	20
Christon	2-1	39	6-19	.316	3-9	.333	4-4	1.000	0	5	5	4	7-0	0	4	0	19	9.5	11
Kraayeveld	5-3	132	13-32	.406	5-17	.294	8-8	1.000	7	12	19	6	9-0	5	9	3	39	7.8	16
Canty	5-5	129	12-30	.400	0-0	.000	14-16	.875	2	6	8	10	13-0	3	11	0	38	7.6	10
Thorn	5-0	121	12-32	.375	7-17	.412	2-2	1.000	2	11	13	13	9-0	2	8	0	33	6.6	15
Young	5-3	77	10-30	.333	2-11	.182	6-12	.500	6	5	11	7	7-0	7	10	0	28	5.6	11
Bass	5-2	79	6-10	.600	0-0	.000	3-9	.333	3	4	7	2	5-0	5	7	2	15	3.0	5
Perkins	5-5	127	5-41	.122	1-7	.143	2-2	1.000	7	10	17	7	10-0	8	8	0	13	2.6	7
Irvin	3-1	21	1-5	.200	0-1	.000	2-2	1.000	4	2	6	0	6-0	1	2	2	4	1.3	2
Thomas	1-0	6	0-0	.000	0-0	.000	0-0	.000	0	1	1	0	3-0	0	0	0	0	0.0	0
SKY	5	1025	114-300	.380	24-75	.320	84-104	.808	49	109	158	65	92-0	47	93	19	336	67.2	86
FEVER	5	1025	134-301	.445	34-80	.425	65-85	.765	47	112	159	91	103-0	56	90	19	367	73.4	92

CONNECTICUT SUN

1 Mohegan Sun Blvd. Uncasville, CT 06382 Tel: (860) 862-4000 Fax: (860) 862-4010

Ticket Information: (877) 786-8499 www.ConnecticutSun.com

SERIES RECORD

TEAM DIRECTORY		SERIES RECURD
Owner	The Mohegan Tribe	Overall Fever 15, Sun 24
	nger Christopher Sienko	At Indiana Fever 8, Sun 12
Head Coach	Mike Thibault	At Orlando Fever 2, Sun 3
Assistant Coaches	Scott Hawk, Bernadette Mattox	At Connecticut Fever 5, Sun 9
Head Athletic Trainer	Jeremy Norman	PlayoffsFever 2, Sun 3
Media Relations Manager	Bill Tavares	At Indiana Fever 2, Sun 1
	Tel.: (860) 862-4073	At Connecticut Fever 0, Sun 2
	btavares@connecticutsun.com	
	Jen Hildebrand	REGULAR SEASON SERIES HIGHS
	Tel.: (860) 862-4087	FEVER TEAM
	jhildebrand@connecticutsun.com	Most Points
QUICK FACTS		Fewest Points
	Eastern	
	Mohegan Sun Arena (9,518)	Largest Victory29 at Connecticut (75-46), 5/27/08
Colors	Navy Blue, Red, Gold, Orange	SUN TEAM
TV	Comcast Sports New England	Most Points
		Fewest Points
TEAM HISTORY	Orlando Miracle 1999-2002;	Largest Victory26 at Indiana (84-58), 8/28/08
		FEVER INDIVIDUAL
	Connecticut Sun 2003-present	Points
	220-180 (.550)	32, Tamika Catchings at Indiana, 8/7/02
	18-16 (.529)	Rebounds16, Tamika Catchings at Connecticut, 6/26/03
	0	Assists 11, Coquese Washington at Indiana, 8/7/02
	17-17, 5th in East	SUN INDIVIDUAL
2010 Playoffs	Did not qualify	Points32, Nykesha Sales at Indiana, 8/15/07
		Rebounds14, Taj McWilliams-Franklin at Indiana, 8/9/06
2011 SCHEDULE VS. FEVER		14, Taj McWilliams-Franklin at Indiana, 6/22/04



TEAM DIRECTORY

All times ET

CONNECTICUT SUN

ALL-TIME SERIE	S RESULTS	(15-24, 2-3)					
Date	Site	W/L	Score	Date	Site	W/L	Score
6/3/00	IND	L	82-88	6/22/07	IND	L	74-78
6/17/00	ORL	W	79-54	6/29/07	CON	L	67-72
7/6/00	ORL	L	60-72	8/4/07	CON	L	59-84
				8/15/07	IND	L	74-77
6/18/01	IND	L	65-72				
7/13/01	IND	W	74-60	5/27/08	CON	W	75-46
8/14/01	ORL	L	72-78	7/5/08	IND	W	81-74
				8/28/08	IND	L	58-84
6/11/02	ORL	W	75-69				
7/3/02	ORL	L	71-79 OT	7/2/09	IND	W	67-53
8/7/02	IND	W	70-63	7/19/09	CON	L	61-67
				7/30/09	IND	W	94-85
6/20/03	IND	W	84-74	9/13/09	CON	L	85-95
6/26/03	CON	W	94-90 2OT				
8/3/03	CON	L	55-66	6/11/10	CON	L	77-86
8/25/03	IND	L	62-72	6/13/10	IND	W	77-67
				7/14/10	IND	L	68-77
6/22/04	IND	L	58-63	8/15/10	CON	W	79-66
7/6/04	CON	L	77-79 OT				
7/11/04	IND	L	61-65	PLAYOFFS			
9/19/04	CON	L	60-80	8/8/05	IND	L	68-73
				8/10/05	CON	L	67-77 OT
7/13/05	IND	W	64-53				
7/26/05	CON	L	55-68	8/23/07	CON	L	88-93 3OT
8/6/05	IND	L	65-74	8/25/07	IND	W	78-59
8/23/05	CON	W	69-63	8/27/07	IND	W	93-88 OT
7/1/06	IND	L	66-76				
8/9/06	IND	L	63-71				
8/11/06	CON	W	87-68				

2010 SEASON SERIES (2-2) INDIANA FEVER VS. CONNECTICUT

PLAYER	G-GS	MIN	FG-A	PCT	3FG-A	PCT	FT-A	PCT	OFF	DEF	TOT	AST	PF-DQ	STL	TO	BLK	PTS	AVG	н
Catchings	4-4	126	23-55	.418	4-12	.333	28-28	1.000	11	26	37	15	13-1	15	13	4	78	19.5	26
Douglas	4-4	131	19-51	.373	14-31	.452	6-8	.750	3	15	18	13	8-0	2	13	1	58	14.5	20
Hoffman	4-4	95	14-35	.400	4-16	.250	4-4	1.000	7	9	16	7	18-1	2	4	0	36	9.0	13
Davenport	4-0	55	15-19	.789	0-0	.000	3-4	.750	1	9	10	3	7-0	1	1	1	33	8.3	18
Sutton-Brown	4-4	112	8-27	.296	0-0	.000	8-14	.571	8	16	24	4	10-0	6	10	6	24	6.0	9
January	4-0	65	7-18	.389	2-8	.250	7-10	.700	2	3	5	8	10-0	4	10	0	23	5.8	11
Moore	3-0	43	5-8	.625	0-0	.000	5-5	1.000	2	5	7	0	7-0	1	6	0	15	5.0	9
Zellous	4-0	60	3-14	.214	1-3	.333	10-15	.667	2	9	11	9	9-0	1	3	1	17	4.3	6
Bevilaqua	4-4	80	5-14	.357	2-9	.222	1-2	.500	4	10	14	6	8-0	11	8	0	13	3.3	7
Murphy	2-0	21	2-6	.333	0-1	.000	0-0	.000	3	2	5	1	0-0	0	1	0	4	2.0	4
Morris	3-0	14	0-4	.000	0-2	.000	0-0	.000	0	0	0	1	1-0	0	0	0	0	0.0	0
FEVER	4	800	101-251	.402	27-82	.329	72-90	.800	43	104	147	67	91-2	43	72	13	301	75.3	79
SUN	4	800	99-251	.394	23-86	.267	75-88	.852	33	95	128	58	83-2	40	63	18	296	74.0	86

2010 SEASON SERIES (2-2) CONNECTICUT SUN VS. INDIANA

PLAYER	G-GS	MIN	FG-A	PCT	3FG-A	PCT	FT-A	PCT	OFF	DEF	TOT	AST	PF-DQ	STL	то	BLK	PTS	AVG	н
Montgomery	4-3	116	18-53	.340	10-29	.345	14-15	.933	1	5	6	14	11-0	11	12	1	60	15.0	29
Charles	4-4	113	16-40	.400	0-0		14-17	.824	10	25	35	7	5-0	1	8	12	46	11.5	18
Gruda	4-0	81	15-27	.556	0-1	.000	16-19	.842	5	11	16	3	4-0	2	6	3	46	11.5	21
White	4-1	92	15-39	.385	6-21	.286	7-10	.700	1	6	7	4	9-0	9	3	0	43	10.8	14
Hightower	1-0	18	3-5	.600	0-1	.000	2-2	1.000	2	2	4	1	2-0	2	2	0	8	8.0	8
Lawson	4-4	112	9-23	.391	4-15	.267	8-9	.889	2	14	16	12	7-0	4	7	0	30	7.5	10
Jones	4-4	95	11-27	.407	0-3	.000	5-6	.833	5	11	16	5	13-1	4	8	0	27	6.8	11
Griffin	4-2	75	5-17	.294	2-8	.250	5-6	.833	5	12	17	2	13-1	3	6	2	17	4.3	5
Jekabsone-Zo	ogota 3-	2 51	5-14	.357	1-7	.143	0-0		1	8	9	9	5-0	3	3	0	11	3.7	9
Walker	3-0	32	2-6	.333	0-1	.000	4-4	1.000	1	0	1	1	11-0	1	4	0	8	2.7	4
Gardin	3-0	16	0-0		0-0		0-0		0	1	1	0	3-0	0	1	0	0	0.0	0
SUN	4	800	99-251	.394	23-86	.267	75-88	.852	33	95	128	58	83-2	40	63	18	296	74.0	86
FEVER	4	800	101-251	.402	27-82	.329	72-90	.800	43	104	147	67	91-2	43	72	13	301	75.3	79

LOS ANGELES SPARKS

865 S. Figueroa St., Suite 104 Los Angeles, CA 90017 Tel: (213) 929-1300 Fax: (213) 929-1325 Ticket Information: (877) 44-SPARKS www.LASparks.com

TEAM DIRECTORY
TEAM DIRECTORY OwnersCarla Christofferson and Katherine Goodman
Vice President and General ManagerPenny Toler
Head Coach
Assistant Coaches Sandy Brondello and Joe Bryant
Athletic TrainerCourtney Watson
Director of Communications
Tel.: (213) 929-1313
balkaly@la-sparks.com
Additional PR Contact Patrick Hayes
Tel.: (213) 929-1024
phayes@la-sparks.com
QUICK FACTS
Conference
Arena Staples Center (13,141)
ColorsPurple, Teal and Gold
Flagship Radio Webcast
TV FSN Prime Ticket
TEAM HISTORY Franchise EvolutionLos Angeles Sparks, 1997 to present
Franchise EvolutionLos Angeles Sparks, 1997 to present
Franchise Record
Franchise Playoff Record30-24 (.556)
WNBA Titles
2010 Record
2010 Playoffs
lost to Seattle. 2-0
lost to Seattle, 2-0
2011 SCHEDULE VS. FEVER
7/31 at Indiana
8/18

SERIES RECORD
OverallFever 7, Sparks 12
At IndianaFever 5, Sparks 4
At Los AngelesFever 2, Sparks 8
7 K 255 7 Kingsissininininininininininininininin ovoi 27 Opanio s
REGULAR SEASON SERIES HIGHS
FEVER TEAM
Most Points
Fewest Points 51 at Los Angeles, 7/19/04
Largest Victory
SPARKS TEAM
Most Points
Fewest Points 56 at Los Angeles, 7/5/07
Largest Victory31 at Los Angeles (82-51), 7/19/04
FEVER INDIVIDUAL
Points29, Monica Maxwell at Indiana, 6/28/00
Rebounds
11, Ebony Hoffman at Indiana, 20T, 5/29/08
11, Tamika Catchings at Los Angeles, 7/5/07
Assists
SPARKS INDIVIDUAL
Points27, Mwadi Mabika at Indiana, 7/17/02
Rebounds16, Candace Parker at Indiana, 20T, 5/29/08
Assists
, ,



All times ET

SIX CONSECUTIVE WNBA PLAYOFF APPEARANCES

LOS ANGELES SPARKS

ALL-1	TIME SERIES	RESULTS (7-	12)					
	Date	Site	W/L	Score	Date	Site	W/L	Score
	6/28/00	IND	L	73-82	7/7/06	LA	L	60-72
					7/22/06	IND	L	68-73
	8/6/01	LA	L	66-81				
					5/24/07	IND	W	83-70
	7/17/02	IND	L	58-73	7/5/07	LA	W	57-56
	7/28/02	LA	L	62-80				
					5/29/08	IND	W	82-78 2OT
	6/12/03	LA	L	66-74	6/22/08	LA	L	63-77
	6/25/04	IND	W	71-67	6/12/09	IND	W	73-61
	7/19/04	LA	L	51-82	8/10/09	LA	L	63-75
	/ /00/05	INID		FO /1	7/00/40	INID	147	7/ 57
	6/28/05	IND	L	58-61	7/22/10	IND	W	76-57
	8/13/05	LA	L	59-69	8/10/10	LA	W	82-76

2010 SEASON SERIES (2-0) INDIANA FEVER VS. LOS ANGELES

PLAYER	G-GS	MIN	FG-A	PCT	3FG-A	PCT	FT-A	PCT	OFF	DEF	TOT	AST	PF-DQ	STL	то	BLK	PTS	AVG	Н
Hoffman	2-2	58	12-24	.500	3-7	.429	5-5	1.000	3	8	11	1	5-0	2	4	1	32	16.0	16
Douglas	2-2	67	12-25	.480	3-11	.273	3-4	.750	2	9	11	6	2-0	3	5	1	30	15.0	17
Catchings	2-2	69	7-16	.438	2-6	.333	6-7	.857	2	15	17	10	5-0	4	6	3	22	11.0	11
Sutton-Brown	2-2	48	8-16	.500	0-0	.000	6-11	.545	6	8	14	2	3-0	2	1	1	22	11.0	18
Davenport	2-0	36	7-15	.467	0-0	.000	5-5	1.000	1	5	6	1	4-0	1	4	4	19	9.5	13
January	2-0	41	5-15	.333	4-6	.667	3-4	.750	1	3	4	6	5-0	3	5	0	17	8.5	11
Cheek	1-0	9	2-2	1.000	1-1	1.000	2-2	1.000	0	1	1	0	2-0	0	1	0	7	7.0	7
Bevilagua	2-2	39	2-7	.286	1-5	.200	1-2	.500	1	3	4	7	3-0	7	0	0	6	3.0	6
Zellous	1-0	6	1-3	.333	0-0	.000	0-0	.000	0	3	3	0	1-0	0	1	1	2	2.0	2
Moore	2-0	18	0-6	.000	0-0	.000	1-2	.500	2	3	5	0	3-0	0	1	0	1	0.5	1
Morris	2-0	8	0-1	.000	0-1	.000	0-0	.000	0	0	0	0	2-0	0	0	0	0	0.0	0
FEVER	2	400	56-130	.431	14-37	.378	32-42	.762	18	58	76	33	35-0	22	29	11	158	79.0	82
SPARKS	2	400	48-135	.356	10-36	.278	27-32	.844	24	49	73	29	31-0	14	35	8	133	66.5	76

2010 SEASON SERIES (0-2) LOS ANGELES SPARKS VS. INDIANA

PLAYER	G-GS	MIN	FG-A	PCT	3FG-A	PCT	FT-A	PCT	OFF	DEF	TOT	AST	PF-DQ	STL	TO	BLK	PTS	AVG	HI
Thompson	2-2	71	14-37	.378	3-10	.300	9-9	1.000	8	13	21	0	9-0	3	6	3	40	20.0	21
Milton-Jones	2-2	64	10-24	.417	0-2	.000	4-6	.667	4	8	12	5	4-0	1	8	1	24	12.0	16
Ferdinand-Har	ris 2-2	69	7-18	.389	2-6	.333	4-4	1.000	2	7	9	2	9-0	3	2	0	20	10.0	11
Quinn	2-2	76	7-21	.333	3-8	.375	0-0	.000	2	7	9	5	2-0	2	3	0	17	8.5	9
Penicheiro	1-1	35	3-9	.333	0-1	.000	2-3	.667	2	5	7	6	1-0	2	5	0	8	8.0	8
Riley	2-0	29	3-13	.231	2-8	.250	6-6	1.000	2	2	4	6	4-0	2	1	0	14	7.0	14
Wisdom-Hylton	1 2-0	23	3-8	.375	0-0	.000	2-4	.500	2	5	7	3	1-0	1	2	3	8	4.0	5
Toliver	2-1	28	1-4	.250	0-1	.000	0-0	.000	2	1	3	2	1-0	0	6	1	2	1.0	2
Mokango	1-0	4	0-1	.000	0-0	.000	0-0	.000	0	1	1	0	0-0	0	1	0	0	0.0	0
SPARKS	2	400	48-135	.356	10-36	.278	27-32	.844	24	49	73	29	31-0	14	35	8	133	66.5	76
FEVER	2	400	56-130	.431	14-37	.378	32-42	.762	18	58	76	33	35-0	22	29	11	158	79.0	82

MINNESOTA LYNX

600 First Avenue North Minneapolis, MN 55403 Tel: (612) 673-1600 Fax: (612) 673-8407 Ticket Information: (612) 673-8400 www.LynxBasketball.com

TEAM DIRECTORY
OwnerGlen Taylor
Executive Vice PresidentRoger Griffith
Head Coach
Assistant CoachesJim Peterson and Shelley Patterson
Head Athletic Trainer
Director of Public Relations
Tel.: (612) 673-1602
seehusen@lynxbasketball.com
Additional PR Contact
Tel.: (612) xxx-xxxx
king@lynxbasketball.com
QUICK FACTS
ConferenceWestern
ArenaTarget Center (9,181)
ColorsBlue, Green, Silver, Light Blue and Red
Flagship Radio KLCI 106.1 FM
TVFOX Sports North
TEAM HISTORY
Franchise EvolutionMinnesota Lynx, 1999 to present
Franchise Record
Franchise Playoff Record1-4 (.200)
WNBA Titles0
2010 Record
2010 PlayoffsDid not qualify
2011 SCHEDULE VS. FEVER

Overall Fever 11, Lynx 9 At Indiana Fever 6, Lynx 4 At Minnesota Fever 5, Lynx 5 REGULAR SEASON SERIES HIGHS FEVER TEAM 91 at Minnesota, 8/13/09 Most Points .91 at Minnesota, 7/19/05 Largest Victory .38 at Minnesota (89-51), 6/6/10 LYNX TEAM .96 at Indiana, 6/7/09 Most Points .96 at Indiana, 6/7/09 Fewest Points .51 at Minnesota, 6/6/10 Largest Victory .22 at Indiana (96-74), 6/7/09 FEVER INDIVIDUAL .97. Tamika Catchings at Indiana, 07, 8/22/10 Assists .97. Tamika Catchings at Indiana, 7/24/08 LYNX INDIVIDUAL .90. Tamika Catchings at Indiana, 7/24/08 Points .31, Seimone Augustus at Minnesota, 6/2/06 Rebounds .16, Nicky Anosike at Minnesota, 8/13/09 Assists .8, Nicole Ohlde at Minnesota, 6/2/06 .8, Helen Darling at Indiana, 7/26/03 .8, Teresa Edwards at Indiana, 7/26/03 .8, Betty Lennox at Minnesota, 8/6/00	SERIES RECORD
At Minnesota	Overall Fever 11, Lynx 9
REGULAR SEASON SERIES HIGHS FEVER TEAM Most Points	At IndianaFever 6, Lynx 4
FEVER TEAM Most Points	
FEVER TEAM Most Points	
Most Points	REGULAR SEASON SERIES HIGHS
Fewest Points	FEVER TEAM
Fewest Points	Most Points
Largest Victory	
LYNX TEAM Most Points	
Fewest Points	LYNX TEAM
Fewest Points	Most Points
Largest Victory	
FEVER INDIVIDUAL Points	
Rebounds	
Rebounds	Points
Assists	
Points	
Rebounds	
Rebounds	Points31. Seimone Augustus at Minnesota. 6/2/06
Assists	
8, Teresa Edwards at Indiana, 7/26/03	
·,,,,	



All times ET

MINNESOTA LYNX

ALL-TIME SERIE	S RESULTS	S (11-9)					
Date	Site	W/L	Score	Date	Site	W/L	Score
8/6/00	MIN	L	75-80	6/2/06	MIN	L	87-92
				8/3/06	IND	W	69-59
6/12/01	MIN	W	65-60				
6/16/01	IND	W	67-65	5/19/07	IND	W	83-64
				5/29/07	MIN	W	89-75
7/26/02	IND	W	73-63				
				7/24/08	IND	L	80-84 OT
6/21/03	MIN	L	58-66	9/9/08	MIN	L	76-86
7/26/03	IND	L	65-70				
7/8/04	IND	W	58-56	6/7/09	IND	L	74-96
9/3/04	MIN	W	69-61	8/13/09	MIN	W	91-81
6/24/05	IND	W	57-55	6/6/10	MIN	W	89-51
7/19/05	MIN	L	45-66	8/22/10	IND	L	79-83 OT

2010 SEASON SERIES (1-1) INDIANA FEVER VS. MINNESOTA

PLAYER	G-GS	MIN	FG-A	PCT	3FG-A	PCT	FT-A	PCT	OFF	DEF	TOT	AST	PF-DQ	STL	то	BLK	PTS	AVG	н
Catchings	2-2	59	10-19	.526	4-5	.800	20-22	.909	3	17	20	2	4-0	2	4	0	44	22.0	27
Sutton-Brown	2-2	57	5-7	.714	0-0	.000	16-17	.941	2	7	9	1	6-0	0	0	5	26	13.0	16
January	1-0	34	4-9	.444	2-5	.400	2-5	.400	0	1	1	7	3-0	1	1	0	12	12.0	12
Zellous	2-0	53	8-20	.400	2-5	.400	4-7	.571	2	6	8	5	7-0	1	10	5	22	11.0	12
Davenport	2-0	29	5-8	.625	0-0	.000	4-7	.571	0	5	5	0	6-0	0	3	6	14	7.0	9
Douglas	2-2	30	6-12	.500	2-6	.333	0-0	.000	0	2	2	1	1-0	2	3	1	14	7.0	12
Hoffman	2-2	52	4-15	.267	1-3	.333	2-2	1.000	2	11	13	4	7-0	4	3	3	11	5.5	8
Bevilaqua	2-2	43	3-7	.429	3-7	.429	0-0	.000	0	4	4	4	8-0	1	3	0	9	4.5	6
Morris	2-0	18	3-5	.600	0-2	.000	2-2	1.000	0	1	1	1	5-0	3	1	1	8	4.0	8
Murphy	1-0	18	1-4	.250	1-1	1.000	1-2	.500	1	7	8	1	2-0	1	2	1	4	4.0	4
Moore	2-0	33	2-6	.333	0-0	.000	0-0	.000	1	2	3	2	6-0	0	3	0	4	2.0	4
FEVER	2	425	51-112	.455	15-34	.441	51-64	.797	11	63	74	28	55-0	15	36	22	168	84.0	89
LYNX	2	425	42-143	.294	3-18	.167	47-57	.825	26	49	75	17	56-1	14	31	4	134	67.0	83

2010 SEASON SERIES (1-1) MINNESOTA LYNX VS. INDIANA

PLAYER	G-GS	MIN	FG-A	PCT	3FG-A	PCT	FT-A	PCT	OFF	DEF	TOT	AST	PF-DQ	STL	TO	BLK	PTS	AVG	Н
Augustus	1-1	39	9-21	.429	1-3	.333	6-6	1.000	0	2	2	0	3-0	0	2	0	25	25.0	25
Whalen	1-1	38	6-14	.429	1-2	.500	3-3	1.000	1	3	4	2	3-0	2	1	0	16	16.0	16
Wiggins	1-1	34	1-8	.125	0-2	.000	9-9	1.000	1	2	3	3	2-0	0	5	0	11	11.0	11
Houston	2-1	52	5-22	.227	1-7	.143	5-5	1.000	1	5	6	5	4-0	3	3	0	16	8.0	16
Anosike	1-1	27	3-6	.500	0-0	.000	1-1	1.000	3	0	3	3	1-0	2	3	1	7	7.0	7
Brunson	2-2	49	4-13	.308	0-0	.000	5-8	.625	3	15	18	0	5-0	1	1	2	13	6.5	10
Maiga-Ba	2-1	43	4-14	.286	0-0	.000	5-5	1.000	3	3	6	1	6-0	1	1	0	13	6.5	8
Wright	2-1	50	5-26	.192	0-2	.000	2-2	1.000	3	7	10	1	6-0	3	4	0	12	6.0	8
Adair	1-0	14	1-1	1.000	0-0	.000	3-4	.750	4	4	8	0	4-0	0	0	0	5	5.0	5
Hollingsworth	2-0	31	3-7	.429	0-0	.000	4-6	.667	3	6	9	1	9-0	1	4	1	10	5.0	8
Hornbuckle	1-0	15	1-3	.333	0-1	.000	1-2	.500	1	1	2	0	6-1	1	1	0	3	3.0	3
McCants	1-1	24	0-6	.000	0-1	.000	3-6	.500	3	1	4	0	5-0	0	2	0	3	3.0	3
Mann	1-0	2	0-1	.000	0-0	.000	0-0	.000	0	0	0	0	0-0	0	0	0	0	0.0	0
Martinez	1-0	7	0-1	.000	0-0	.000	0-0	.000	0	0	0	1	2-0	0	3	0	0	0.0	0
LYNX	2	425	42-143	.294	3-18	.167	47-57	.825	26	49	75	17	56-1	14	31	4	134	67.0	83
FEVER	2	425	51-112	.455	15-34	.441	51-64	.797	11	63	74	28	55-0	15	36	22	168	84.0	89

NEW YORK LIBERTY

Two Pennsylvania Plaza, 14th Floor New York, NY 10121 Tel: (212) 564-9622 Fax: (212) 465-6250 Ticket Information: (212) 564-WNBA

www.NYLiberty.com

SERIES RECORD

OLIVIED RECOVED	
Overall	Fever 24, Liberty 15
At Indiana	Fever 14, Liberty 5
	Fever 10, Liberty 10
Playoffs	Fever 4, Liberty 4
	Fever 3, Liberty 0
At New York	Fever 1, Liberty 4
	,
REGULAR SEASON SERIES HIG	SHS
FEVER TEAM	
Most Points	96 at New York, 30T, 6/26/08
	55 at New York, 6/25/02
Largest Victory	33 at New York (77-44), 8/8/06
LIBERTY TEAM	, ,
Most Points	102 at New York, 30T, 6/26/08
	44 at New York, 8/8/06
	21 at New York (78-57), 8/17/10
FEVER INDIVIDUAL	(, , , , , , , , , , , , , , , , , , ,
Points32, Tamik	a Catchings at New York, 8/22/03
	mika Catchings at Indiana, 6/8/02
Rebounds 15, Tammy S	utton-Brown at New York, 6/26/08
	mika Catchings at Indiana, 6/5/10
LIBERTY INDIVIDUAL	3 ,
Points40. Cappie P	ondexter at New York, ot, 7/18/10
	I, Tari Phillips at New York, 7/9/01
	eatherspoon at New York, 6/30/00



NEW YORK LIBERTY

ALL-TIME SERIE	S RESULTS	S (24-15, 4-4)					
Date	Site	W/L	Score		Date	Site	W/L
6/10/00	IND	L	62-70	6/18/08	IND	W	83-69
6/23/00	IND	L	60-69	6/26/08	NY	L	96-102 3OT
6/30/00	NY	L	70-72	7/19/08	** NY	W	71-55
				9/11/08	IND	W	74-59
6/2/01	NY	L	58-75				
7/8/01	IND	L	56-58	6/26/09	NY	W	82-81 OT
7/9/01	NY	L	65-72	6/27/09	IND	W	63-54
				9/8/09	NY	W	69-63
6/8/02	IND	W	71-62				
6/25/02	NY	L	55-74	6/5/10	IND	W	78-73
7/19/02	IND	L	62-70	7/18/10	NY	W	84-81 OT
				8/3/10	IND	L	72-82
6/7/03	IND	W	86-66	8/17/10	NY	L	57-78
7/10/03	IND	W	76-69				
7/20/03	NY	L	65-73	PLAYOFFS			
8/22/03	NY	W	64-51	8/16/02	IND	W	73-55
				8/18/02	NY	L	65-84
5/21/04	IND	W	69-67	8/20/02	NY	L	60-75
6/11/04	NY	W	72-68				
6/19/04	IND	W	70-65	8/30/05	NY	W	63-51
9/16/04	* NY	L	71-77 OT	9/1/05	IND	W	58-50
5/26/05	NY	W	67-59	8/26/10	NY	L	73-85
6/10/05	IND	W	62-59	8/29/10	IND	W	75-67
7/31/05	NY	Ĺ	53-67	9/1/10	NY	Ĺ	74-77
8/27/05	IND	W	75-50			_	
		**		* played at Radio Ci	tv Music Hall		
5/30/06	IND	W	91-70			t Arthur Ashe St	adium, located in the
6/13/06	NY	W	80-78 OT	USTA Billie Jean Kir	ng National Ter	nnis Center	
8/8/06	NY	W	77-44		9		
6/5/07	NY	L	67-78				
6/10/07	IND	W	80-61				
6/24/07	NY	W	74-63				
7/12/07	IND	W	79-63				

2010 SEASON SERIES (2-2) INDIANA FEVER VS. NEW YORK

PLAYER	G-GS	MIN	FG-A	PCT	3FG-A	PCT	FT-A	PCT	OFF	DEF	TOT	AST	PF-DQ	STL	TO	BLK	PTS	AVG	HI
Catchings	4-4	137	23-48	.479	9-15	.600	25-28	.893	3	25	28	20	10-0	5	14	5	80	20.0	25
Douglas	4-4	126	19-38	.500	10-21	.476	4-4	1.000	2	8	10	10	6-0	4	7	2	52	13.0	21
Zellous	4-0	80	8-23	.348	1-5	.200	13-18	.722	4	4	8	3	10-0	2	4	2	30	7.5	23
Hoffman	4-4	108	10-28	.357	4-11	.364	5-6	.833	3	13	16	5	6-0	3	8	3	29	7.3	15
Davenport	4-0	59	11-25	.440	0-1	.000	5-5	1.000	3	10	13	1	8-0	3	6	4	27	6.8	9
Sutton-Brown	4-4	106	9-24	.375	0-0	.000	9-11	.818	7	14	21	1	10-0	1	8	6	27	6.8	9
January	3-0	69	8-20	.400	0-5	.000	4-4	1.000	0	4	4	7	7-0	2	5	0	20	6.7	10
Moore	4-0	52	5-9	.556	0-0	.000	3-4	.750	1	2	3	0	7-0	0	2	2	13	3.3	8
Bevilaqua	4-4	71	3-13	.231	1-8	.125	2-2	1.000	1	5	6	2	5-0	3	3	0	9	2.3	5
Cheek	1-0	2	1-2	.500	0-0	.000	0-0	.000	0	0	0	0	0-0	0	1	0	2	2.0	2
Murphy	1-0	13	1-7	.143	0-1	.000	0-0	.000	1	3	4	1	1-0	0	1	0	2	2.0	2
Morris	1-0	1	0-0	.000	0-0	.000	0-0	.000	0	0	0	0	0-0	0	0	0	0	0.0	0
FEVER	4	825	98-237	.414	25-67	.373	70-82	.854	25	88	113	50	70-0	23	60	24	291	72.8	84
LIBERTY	4	825	114-255	.447	35-73	.479	51-61	.836	34	101	135	66	84-0	28	58	10	314	78.5	82

2010 SEASON SERIES (2-2) NEW YORK LIBERTY VS. INDIANA

PLAYER	G-GS	MIN	FG-A	PCT	3FG-A	PCT	FT-A	PCT	OFF	DEF	TOT	AST	PF-DQ	STL	TO	BLK	PTS	AVG	Н
Pondexter	4-4	146	31-60	.517	10-20	.500	21-22	.955	0	23	23	23	13-0	3	9	1	93	23.3	40
Mitchell	4-4	113	18-28	.643	14-18	.778	1-1	1.000	4	1	5	13	7-0	1	6	1	51	12.8	19
McCarville	4-4	126	16-32	.500	1-4	.250	5-7	.714	10	14	24	9	13-0	4	14	3	38	9.5	12
McWilliams-F	rank 4-4	120	14-30	.467	0-2	.000	6-7	.857	10	18	28	8	15-0	8	7	2	34	8.5	14
Powell	4-4	91	12-32	.375	9-23	.391	0-0	.000	1	16	17	2	9-0	3	9	0	33	8.3	20
Pierson	3-0	43	4-18	.222	0-0	.000	3-4	.750	5	6	11	2	7-0	2	3	1	11	3.7	6
Carson	4-0	58	7-18	.389	0-1	.000	5-6	.833	1	9	10	5	3-0	1	2	1	19	4.8	9
Greene	4-0	57	5-16	.313	1-3	.333	5-8	.625	1	5	6	2	7-0	1	0	1	16	4.0	8
Jackson	1-0	12	0-4	.000	0-0	.000	3-4	.750	0	2	2	0	1-0	1	0	0	3	3.0	3
Spencer	3-0	26	4-9	.444	0-2	.000	0-0	.000	0	2	2	0	2-0	2	0	0	8	2.7	4
Vaughn	3-0	27	3-7	.429	0-0	.000	2-2	1.000	2	4	6	0	7-0	2	2	0	8	2.7	4
Blue	3-0	5	0-1	.000	0-0	.000	0-0	.000	0	1	1	2	0-0	0	1	0	0	0.0	0
LIBERTY	4	825	114-255	.447	35-73	.479	51-61	.836	34	101	135	66	84-0	28	58	10	314	78.5	82
FEVER	4	825	98-237	.414	25-67	.373	70-82	.854	25	88	113	50	70-0	23	60	24	291	72.8	84

PHOENIX MERCURY

201 East Jefferson Street Phoenix, AZ 85004 Tel: (602) 514-8333 Fax: (602) 379-7540

Ticket Information: (602) 252-WNBA www.phoenixmercury.com

TEAM DIRECTORY	
Managing Partner	Robert Sarver
Chief Operating Officer	
President and General Manager	Ann Meyers Drysdale
Head Coach	Corey Gaines
Assistant Coach	Julie Hairgrove
Director of Basketball Operations	Bridget Pettis
Athletic Trainer	Tamara Poole
Communications Manager	Bret Burchard
	Tel.: (602) 514-8344
	bburchard@phoenixmercury.com
Additional PR Contact	
	Tel: (602) 514-8370
	Ifactor@phoenixmercury.com
QUICK FACTS	
Conference	Western
Arena	
ColorsChartreu	
TV	FOX Sports Arizona

Arena Colors	
TEAM HISTORY Franchise Evolution	Phoenix Mercury, 1997 to present
Franchise Record	230-228 (.502)

Franchise Evolution	Phoenix Mercury, 1997 to present
Franchise Record	230-228 (.502)
Franchise Playoff Record	19-14 (.576)
WNBA Titles	2 (2007, 2009)
2010 Record	15-19, 2nd in West
2010 Playoffs	
defeated S	an Antonio, 2-0; lost to Seattle, 2-0

2011 SCHEDU	LE VS. FEVER	
6/19	at Phoenix	6:00 p.m.
6/28	at Indiana	7:00 p.m.
All times E	Τ	

SERIES RECORD	
Overall	Fever 13, Mercury 6
At Indiana	Fever 7, Mercury 3
At Phoenix	Fever 6, Mercury 3
Playoffs	Fever 2, Mercury 3
At Indiana	Fever 1, Mercury 1
At Phoenix	Fever 1, Mercury 2
REGULAR SEASON SEI	RIES HIGHS
FEVER TEAM	
	110 at Indiana, 8/13/10
	56 at Phoenix, 7/24/04
	22 at Phoenix (104-82), 8/8/10
MERCURY TEAM	
	106 at Indiana, 9/2/09
	56 at Phoenix, 8/14/05
	56 at Phoenix, 7/31/02
Largest Victory	16 at Indiana (106-90), 9/2/09
FEVER INDIVIDUAL	
	29, Tamika Catchings at Indiana, 8/13/10
Rebounds	15, Tamika Catchings at Indiana, 6/15/07
	9, Rita Williams at Indiana, 7/1/01
MERCURY INDIVIDUAL	
Points	25, Cappie Pondexter at Indiana, 9/2/09

Rebounds 12, Tangela Smith at Phoenix, 7/29/07



SIX CONSECUTIVE WNBA PLAYOFF APPEARANCES

PHOENIX MERCURY

ALL-TIME SERIE	S RESULTS	(13-6, 2-3)					
Date	Site	W/L	Score	Date	Site	W/L	Score
7/8/00	IND	L	65-66	7/27/08	PHO	W	88-84
7/26/00	PHO	L	65-79	9/14/08	IND	W	103-89
7/1/01	IND	W	86-78	8/8/09	PHO	W	90-83
				9/2/09	IND	L	90-106
7/31/02	PHO	W	58-56				
				8/8/10	PHO	W	104-82
7/2/03	IND	W	79-65	8/13/10	IND	W	110-90
7/3/04	IND	W	61-60	PLAYOFFS			
7/24/04	PHO	L	56-71	9/29/09	PHO	L	116-120 OT
				10/1/09	PHO	W	93-84
5/24/05	IND	W	83-76	10/4/09	IND	W	86-85
8/14/05	PHO	W	62-56	10/7/09	IND	L	77-90
				10/9/09	PHO	L	86-94
6/23/06	PHO	W	83-73				
7/18/06	IND	W	71-65				
6/15/07	IND	L	78-89				
7/29/07	PHO	L	75-80				

2010 SEASON SERIES (2-0) INDIANA FEVER VS. PHOENIX

PLAYER	G-GS	MIN	FG-A	PCT	3FG-A	PCT	FT-A	PCT	OFF	DEF	TOT	AST	PF-DQ	STL	TO	BLK	PTS	AVG	Н
Catchings	2-2	63	19-31	.613	6-10	.600	9-11	.818	3	14	17	10	4-0	1	5	0	53	26.5	29
Douglas	2-2	58	18-30	.600	5-12	.417	6-8	.750	3	10	13	11	3-0	3	0	2	47	23.5	28
Sutton-Brown	2-2	52	14-23	.609	0-1	.000	5-6	.833	2	1	3	5	5-0	3	3	4	33	16.5	18
Davenport	2-0	38	8-12	.667	0-1	.000	7-13	.538	3	10	13	2	3-0	0	1	0	23	11.5	15
January	2-0	41	7-9	.778	1-3	.333	0-0	.000	1	3	4	11	7-0	5	5	1	15	7.5	13
Hoffman	2-2	42	7-14	.500	0-2	.000	0-0	.000	2	5	7	3	5-0	2	1	0	14	7.0	10
Morris	2-0	13	3-7	.429	2-4	.500	0-0	.000	1	0	1	0	3-0	1	1	0	8	4.0	5
Bevilaqua	2-2	41	3-7	.429	1-4	.250	0-0	.000	2	5	7	2	3-0	1	2	0	7	3.5	4
Moore	2-0	26	3-6	.500	0-0	.000	0-0	.000	2	3	5	1	1-0	0	2	0	6	3.0	4
Zellous	2-0	25	2-5	.400	0-0	.000	2-2	1.000	0	1	1	3	1-0	0	2	0	6	3.0	4
Cheek	1-0	2	1-3	.333	0-1	.000	0-0	.000	0	0	0	0	0-0	0	0	0	2	2.0	2
FEVER	2	400	85-147	.578	15-38	.395	29-40	.725	19	52	71	48	35-0	16	24	7	214	107.0	110
MERCURY	2	400	65-139	.468	11-35	.314	31-37	.838	17	35	52	35	34-0	10	26	5	172	86.0	90

2010 SEASON SERIES (0-2) PHOENIX MERCURY VS. INDIANA

PLAYER	G-GS	MIN	FG-A	PCT	3FG-A	PCT	FT-A	PCT	OFF	DEF	TOT	AST	PF-DQ	STL	TO	BLK	PTS	AVG	HI
Taurasi	2-2	65	11-32	.344	4-13	.308	17-19	.895	2	7	9	11	8-0	0	6	0	43	21.5	22
Dupree	2-2	63	18-23	.783	0-0	.000	3-3	1.000	5	3	8	3	2-0	2	4	3	39	19.5	20
Johnson	2-2	59	11-21	.524	4-8	.500	3-4	.750	0	4	4	5	3-0	2	4	0	29	14.5	23
Braxton	2-0	38	10-16	.625	0-0	.000	4-6	.667	6	4	10	1	6-0	2	2	0	24	12.0	13
Taylor	2-2	58	9-18	.500	1-4	.250	2-2	1.000	3	8	11	7	4-0	2	5	1	21	10.5	11
T. Smith	2-2	57	3-13	.231	2-6	.333	1-2	.500	1	4	5	4	6-0	0	1	0	9	4.5	9
Bonner	1-0	13	1-5	.200	0-1	.000	1-1	1.000	0	1	1	1	1-0	0	1	0	3	3.0	3
Swanier	2-0	20	2-8	.250	0-2	.000	0-0	.000	0	2	2	2	2-0	1	2	0	4	2.0	2
Holmes	2-0	4	0-1	.000	0-0	.000	0-0	.000	0	0	0	0	0-0	1	1	0	0	0.0	0
Lilley	2-0	19	0-2	.000	0-1	.000	0-0	.000	0	2	2	1	2-0	0	0	0	0	0.0	0
B. Smith	2-0	3	0-0	.000	0-0	.000	0-0	.000	0	0	0	0	0-0	0	0	1	0	0.0	0
MERCURY	2	400	65-139	.468	11-35	.314	31-37	.838	17	35	52	35	34-0	10	26	5	172	86.0	90
FEVER	2	400	85-147	.578	15-38	.395	29-40	.725	19	52	71	48	35-0	16	24	7	214	107.0	110

SAN ANTONIO SILVER STARS

One AT&T Center San Antonio, TX 78219 Tel: (210) 444-5000 Fax: (210) 444-5003 Ticket Information: (210) 444-5090 www.SASilverStars.com

TEAM DIRECTORY	
TEAM DIRECTORY Owner	Spurs Sports & Entertainment
Head Coach and General Manager	Dan Hughes
Assistant Coaches	Vickie Johnson
Athletic Trainer	LaTonya Holley
PR Contact	I indsey Campbell
	Tel.: (210) 444-5738
	lcampbell@attcenter.com
Additional PR Contact:	
, idailional i i i oo ii ada	Tel.: (210) 444-5604
	smitch@attcenter.com
QUICK FACTS	
Conference	Western
Arena	AT&T Center (9,839)
Colors	
Flagship Radio	Ticket 760 AM
TV	KMYS (My35)
TEAM HISTORY	
Franchise Evolution San Anton	io Silver Stars, established 2003;
	Utah Starzz, 1997 to 2002
Franchise Record	201-257 (.439)
Franchise Playoff Record	9-17 (.346)
WNBA Titles	0
2010 Record	14-20, 3rd in West
2010 Playoffs	. Western Conference Semifinals
	lost to Phoenix, 2-0
2011 SCHEDULE VS. FEVER 8/9at Indiana	
8/9 at Indiana	7:00 p.m.
8/16 at San Ant	onio7:00 p.m.
AU U CT	

SERIES RECORD	
	Fever 9, Silver Stars 11
At Indiana	Fever 5, Silver Stars 5
At Utah	Fever 0, Silver Stars 3
	Fever 4, Silver Stars 3
REGULAR SEASON SEA	RIES HIGHS
FEVER TEAM	_
Most Points	81 at Indiana, 7/23/03
Fewest Points	53 at San Antonio, 6/11/08
Largest Victory	
SILVER STARS TEAM	
Most Points	84 at San Antonio, 7/23/09
	47 at Indiana, 7/23/03
FEVER INDIVIDUAL	
Points	31, Olympia Scott at Indiana, 7/10/02
	11, Tamika Catchings at Utah, 6/18/02
	. 11, Jurgita Streimikyte at Indiana, 7/18/01
	.6, Briann January at San Antonio, 7/23/09
	6, Sheri Sam at Indiana, от, 7/24/07
	Tamika Catchings at San Antonio, 8/11/05
	6, Kelly Miller at San Antonio, 6/1/04
SILVER STARS INDIVID	
	29, Adrienne Goodson at Utah, 7/29/00
	15, Natalie Williams at Utah, 7/29/00
Assists	10, Jennifer Azzi at Utah, 8/4/01



All times ET

SAN ANTONIO SILVER STARS

ALL-TIME SEI	RIES RESULTS	S (9-11)					
Date	Site	W/L	Score	Date	Site	W/L	Score
7/29/00	UTA	L	71-79	5/23/06	SA	W	62-53
				8/5/06	IND	W	76-70
7/18/01	IND	L	57-61				
8/4/01	UTA	L	54-65	7/24/07	IND	L	63-71 OT
				8/17/07	SA	W	59-55
6/18/02	UTA	L	71-79				
7/10/02	IND	L	69-82	6/11/08	SA	L	53-64
				6/15/08	IND	L	60-70
7/23/03	IND	W	81-47				
				7/23/09	SA	L	65-84
6/1/04	SA	W	79-60	8/27/09	IND	W	77-66
9/10/04	IND	L	65-82				
				6/3/10	IND	W	79-57
7/21/05	IND	W	66-53	8/20/10	SA	L	61-75
8/11/05	SA	W	57-50				

2010 SEASON SERIES (1-1) INDIANA FEVER VS. SAN ANTONIO

PLAYER	G-GS	MIN	FG-A	PCT	3FG-A	PCT	FT-A	PCT	OFF	DEF	TOT	AST	PF-DQ	STL	то	BLK	PTS	AVG	н
Douglas	2-2	57	14-22	.636	4-8	.500	1-1	1.000	2	4	6	3	3-0	3	2	0	33	16.5	22
Catchings	2-2	63	8-28	.286	1-7	.143	10-11	.909	4	10	14	7	5-0	4	5	0	27	13.5	15
Davenport	2-0	34	7-17	.412	1-1	1.000	2-2	1.000	3	2	5	0	2-0	1	3	2	17	8.5	11
Sutton-Brown	2-2	50	6-12	.500	0-0	.000	1-1	1.000	5	5	10	0	7-0	3	3	4	13	6.5	7
Zellous	2-0	54	4-17	.235	0-2	.000	10-14	.714	1	8	9	5	3-0	2	2	1	18	9.0	10
January	1-0	21	2-5	.400	0-2	.000	1-2	.500	0	0	0	2	3-0	1	1	0	5	5.0	5
Bevilaqua	2-2	36	2-6	.333	2-5	.400	2-2	1.000	1	3	4	4	3-0	1	1	0	8	4.0	5
Hoffman	2-2	31	2-9	.222	0-1	.000	3-3	1.000	3	5	8	0	3-0	2	1	0	7	3.5	7
Morris	2-0	12	3-6	.500	1-3	.333	0-0	.000	1	1	2	0	1-0	0	1	0	7	3.5	7
Murphy	1-0	18	1-5	.200	0-0	.000	1-4	.250	1	3	4	1	2-0	2	1	0	3	3.0	3
Moore	2-0	24	0-1	.000	0-0	.000	2-2	1.000	6	2	8	0	4-0	0	4	0	2	1.0	2
FEVER	2	400	49-128	.383	9-29	.310	33-42	.786	27	43	70	22	36-0	19	27	7	140	70.0	79
SILVER STAI	RS 2	400	46-108	.426	11-40	.275	29-34	.853	13	47	60	32	32-0	11	34	2	132	66.0	75

2010 SEASON SERIES (1-1) SAN ANTONIO SILVER STARS VS. INDIANA

PLAYER	G-GS	MIN	FG-A	PCT	3FG-A	PCT	FT-A	PCT	OFF	DEF	TOT	AST	PF-DQ	STL	TO	BLK	PTS	AVG	Н
Young	2-2	63	13-25	.520	1-3	.333	6-8	.750	3	5	8	1	3-0	4	2	1	33	16.5	22
Hammon	1-1	36	3-10	.300	2-7	.286	5-6	.833	0	3	3	6	0-0	4	2	0	13	13.0	13
Lawson-Wade	2-2	68	7-15	.467	5-12	.417	7-7	1.000	0	5	5	8	8-0	1	2	1	26	13.0	18
Holdsclaw	1-1	29	5-9	.556	0-0	.000	2-2	1.000	0	5	5	0	4-0	1	2	0	12	12.0	12
Appel	1-0	12	1-1	1.000	1-1	1.000	4-4	1.000	1	1	2	0	4-0	0	4	0	7	7.0	7
Snow	2-2	48	6-12	.500	0-0	.000	2-3	.667	5	7	12	6	5-0	1	4	0	14	7.0	9
Riley	2-0	34	5-9	.556	0-1	.000	1-2	.500	0	7	7	3	4-0	0	4	0	11	5.5	6
Hodges	2-2	57	4-17	.235	2-14	.143	0-0	.000	1	5	6	3	0-0	0	2	0	10	5.0	6
Battle	1-0	14	1-4	.250	0-1	.000	0-0	.000	1	3	4	1	0-0	0	2	0	2	2.0	2
Darling	2-0	31	1-4	.250	0-1	.000	2-2	1.000	1	2	3	4	4-0	0	2	0	4	2.0	2
Frazee	1-0	5	0-1	.000	0-0	.000	0-0	.000	1	2	3	0	0-0	0	1	0	0	0.0	0
Kelly	2-0	4	0-1	.000	0-0	.000	0-0	.000	0	2	2	0	0-0	0	1	0	0	0.0	0
SILVER STAF	RS 2	400	46-108	.426	11-40	.275	29-34	.853	13	47	60	32	32-0	11	34	2	132	66.0	75
FEVER	2	400	49-128	.383	9-29	.310	33-42	.786	27	43	70	22	36-0	19	27	7	140	70.0	79

SEATTLE STORM

3421 Thorndyke Ave. W. Seattle, WA 98119 Tel: (206) 217-WNBA Fax: (206) 281-5817

Ticket Information: (206) 217-WNBA www.StormBasketball.com

TEAM DIRECTORY	SERIES
Owner Force 10 Hoops L.L.C.	Overall.
Chief Executive Officer	At In
Head Coach & Director of Player Personnel Brian Agler	At S
Assistant CoachesJenny Boucek and Nancy Darsch	
Head Athletic TrainerTom Spencer	REGUL
Public Relations ManagerSusan Reid	FEVER
Tel: (206) 272-2706	Mos
sreid@stormbasketball.com	Few
Additional PR Contact	
Tel.: (206) 272-2638	Larg
ckrueger@stormbasketball.com	STORM
	Mos
QUICK FACTS	Few
Conference	Larg
ArenaKeyArena at Seattle Center (9,686)	FEVER
ColorsGreen, Gold, Red and Bronze	Poin
Flagship Radio KKNW 1150 AM	Reb
TVTBD	Assi
TEAM HISTORY	
Franchise Evolution Seattle Storm, 2000 to present	
Franchise Record	STORM
Franchise Playoff Record	Poin
WNBA Titles	Rebo
2010 Record	Assi
2009 Playoffs WNBA Champions	

......defeated Los Angeles, 2-0; defeated Phoenix, 2-0;defeated Atlanta, 3-0

2011 SCHEDULE VS. FEVER

All times ET

SERIES RECORD	
	Fever 8, Storm 12
At Indiana	Fever 7, Storm 3
At Seattle	Fever 1, Storm 9
REGULAR SEASON SE	RIES HIGHS
EVER TEAM	
Most Points	90 at Indiana, 6/13/07
Fewest Points	51 at Seattle, 6/10/03
	51 at Seattle, 6/21/02
Largest Victory	28 at Indiana (90-62), 6/13/07
STORM TEAM	
Most Points	89 at Seattle, 7/27/07
	45 at Indiana, 7/14/00
Largest Victory	
EVER INDIVIDUAL	
	29, Katie Douglas at Seattle, 6/25/10
Rebounds	12, Monica Maxwell at Indiana, 6/4/01
Assists	7, Tamika Catchings at Seattle, 8/22/09
	7, Kelly Miller at Seattle, 6/4/05
	7, Tamika Catchings at Indiana, 6/28/03
	7, Tamika Catchings at Seattle, 6/21/02
STORM INDIVIDUAL	
	28, Lauren Jackson at Seattle, 6/25/10
	15, Lauren Jackson at Seattle, 6/4/05
Assists	11, Sue Bird at Indiana, 6/28/03



SEATTLE STORM

ALL-TIME SERIE	S RESULTS	5 (8-12)					
Date	Site	W/L	Score	Date	Site	W/L	Score
7/14/00	IND	W	64-45	6/11/06	IND	W	69-62
8/1/00	SEA	L	60-66	7/9/06	SEA	W	74-62
6/4/01	IND	L	71-74	6/13/07	IND	W	90-62
				7/27/07	SEA	L	75-89
6/21/02	SEA	L	51-63				
				6/20/08	SEA	L	70-78
6/10/03	SEA	L	51-78	7/18/08	IND	L	59-65
6/28/03	IND	W	79-70				
				6/9/09	IND	W	73-66
7/22/04	SEA	L	54-59	8/22/09	SEA	L	60-74
9/13/04	IND	L	70-76				
				6/17/10	IND	W	72-65
6/4/05	SEA	L	77-83	6/25/10	SEA	L	81-85
8/4/05	IND	W	78-68				

2010 SEASON SERIES (1-1) INDIANA FEVER VS. SEATTLE

PLAYER	G-GS	MIN	FG-A	PCT	3FG-A	PCT	FT-A	PCT	OFF	DEF	TOT	AST	PF-DQ	STL	TO	BLK	PTS	AVG	н
Douglas	2-2	68	15-28	.536	4-9	.444	10-12	.833	1	6	7	7	3-0	4	3	0	44	22.0	29
Catchings	2-2	64	11-21	.524	2-6	.333	5-6	.833	3	8	11	8	8-1	5	2	3	29	14.5	17
Morris	1-0	19	5-8	.625	4-5	.800	0-1	.000	0	3	3	0	1-0	0	1	0	14	14.0	14
Bevilaqua	2-2	48	4-8	.500	2-5	.400	1-4	.250	3	6	9	3	5-0	2	4	1	11	5.5	6
Sutton-Brown	2-2	48	4-12	.333	0-0	.000	3-6	.500	6	4	10	2	4-0	1	4	4	11	5.5	9
Davenport	2-0	24	5-8	.625	0-0	.000	0-0	.000	0	2	2	1	5-0	0	5	2	10	5.0	6
January	2-0	37	3-10	.300	2-4	.500	2-2	1.000	2	2	4	3	4-0	1	4	0	10	5.0	8
Hoffman	2-2	39	4-12	.333	1-5	.200	0-0	.000	1	2	3	4	4-0	0	2	1	9	4.5	5
Moore	2-0	24	2-5	.400	0-0	.000	4-4	1.000	3	3	6	3	2-0	0	1	0	8	4.0	4
Zellous	2-0	19	2-4	.500	1-1	1.000	1-2	.500	0	1	1	1	4-0	1	1	1	6	3.0	6
Murphy	2-0	11	0-1	.000	0-0	.000	1-2	.500	0	1	1	0	1-0	1	1	0	1	0.5	1
FEVER	2	400	55-117	.470	16-35	.457	27-39	.692	19	38	57	32	41-1	15	30	12	153	76.5	81
STORM	2	400	51-115	.443	15-39	.385	33-50	.660	25	40	65	31	41-0	17	36	7	150	75.0	85

2010 SEASON SERIES (1-1) SEATTLE STORM VS. INDIANA

PLAYER	G-GS	MIN	FG-A	PCT	3FG-A	PCT	FT-A	PCT	OFF	DEF	TOT	AST	PF-DQ	STL	TO	BLK	PTS	AVG	HI
Jackson	2-2	73	13-24	.542	5-11	.455	14-16	.875	6	10	16	1	7-0	1	2	4	45	22.5	28
Bird	2-2	70	12-22	.545	7-12	.583	0-0	.000	0	5	5	5	3-0	7	6	0	31	15.5	16
Cash	2-2	73	8-23	.348	2-6	.333	9-14	.643	5	6	11	7	7-0	2	5	1	27	13.5	21
Little	2-2	58	9-20	.450	0-2	.000	4-8	.500	6	6	12	2	6-0	3	5	1	22	11.0	12
Wright	2-2	57	4-10	.400	0-2	.000	5-8	.625	1	4	5	11	9-0	2	4	0	13	6.5	7
Willingham	2-0	28	4-7	.571	1-2	.500	0-2	.000	4	4	8	2	3-0	1	6	0	9	4.5	7
Abrosimova	2-0	32	1-9	.111	0-4	.000	1-2	.500	3	3	6	3	4-0	1	2	0	3	1.5	2
Lacey	1-0	1	0-0	.000	0-0	.000	0-0	.000	0	0	0	0	0-0	0	0	0	0	0.0	0
Robinson	1-0	2	0-0	.000	0-0	.000	0-0	.000	0	0	0	0	0-0	0	0	1	0	0.0	0
Vesela	1-0	7	0-0	.000	0-0	.000	0-0	.000	0	2	2	0	2-0	0	2	0	0	0.0	0
STORM	2	400	51-115	.443	15-39	.385	33-50	.660	25	40	65	31	41-0	17	36	7	150	75.0	85
FEVER	2	400	55-117	.470	16-35	.457	27-39	.692	19	38	57	32	41-1	15	30	12	153	76.5	81

TULSA SHOCK

Williams Center Tower One One West Third Street, Suite 1100 Tulsa, OK 74103 Tel: (918) 949-9700 www.TulsaShock.net

SERIES RECORD

TEAM DIRECTORY	
OwnersBill (Cameron and David Box
President	Steve Swetoha
Head Coach and General Manager	Nolan Richardson
Assistant Coach	
Director of Player Personnel	
Athletic Trainer	Stuart Nichols
Director of Media and Community Relations	Pardeep Toor
	Tel.: (918) 949-9726
QUICK FACTS	
Conference	Western
Arena	BOK Center (19,199)
Colors	Gold, Red and Black
Flagship Radio	TBD
TV	TBD
TEAM HISTORY Franchise EvolutionTulsa	
Franchise EvolutionTulsa	Shock, established 2010
Det	roit Shock, 1998 to 2009
Franchise Record	216-214 (.502)
Franchise Playoff Record	30-19 (.612)
WNBA Titles	3 (2003, 2006, 2008)
2010 Record	
2010 Playoffs	did not qualify
	, ,
2011 SCHEDULE VS. FEVER	
6/14 at Indiana (ESPN2)	7:00 p.m.
8/5 at Tulsa	8:00 p.m.

Overall	Fever 19, Shock 19
At Indiana	Fever 13, Shock 5
At Detroit	Fever 6, Shock 13
At Tulsa	Fever 0, Shock 1
Playoffs	Fever 4, Shock 7
	Fever 3, Shock 2
	Fever 1, Shock 5
REGULAR SEASON SE	RIES HIGHS
FEVER TEAM	
Most Points	100 at Indiana, 7/8/10
Largest Victory	31 at Indiana (85-54), 7/6/03
SHOCK TEAM	
Most Points	
Fewest Points	54 at Detroit, 6/19/09
	54 at Indiana, 7/6/03
Largest Victory	
FEVER INDIVIDUAL	
Points	27, Tamika Catchings at Detroit, 6/2/02
Rebounds 16	5, Tamika Catchings at Indiana, ot, 6/15/05
Assists	
SHOCK INDIVIDUAL	
Points	32, Deanna Nolan at Indiana, ot, 6/15/05
Rebounds	



All times ET

TULSA SHOCK

ALL-TIME SERII	ES RESULTS	S (19-19, 4-7)					
Date	Site	W/L	Score	Date	Site	W/L	Score
6/9/00	DET	L	76-80	6/16/07	DET	W	77-67
6/18/00	DET	L	74-111	7/20/07	IND	L	80-89
8/7/00	IND	L	63-74	8/11/07	DET	L	69-74
				8/19/07	IND	W	72-66
6/22/01	IND	W	77-56				
6/23/01	DET	W	74-70	5/21/08	DET	L	71-76
8/12/01	IND	W	83-66	5/31/08	IND	L	65-74
				9/5/08	DET	L	68-90
6/1/02	IND	W	79-62				
6/2/02	DET	W	78-65	6/19/09	DET	W	66-54
8/9/02	DET	L	54-55	6/21/09	IND	W	82-70
				8/15/09	IND	W	82-59
6/24/03	DET	L	60-68	9/4/09	DET	L	63-70
7/6/03	IND	W	85-54				
7/16/03	IND	L	68-70	PLAYOFFS			
8/2/03	DET	L	58-72	8/17/06	IND	L	56-68
				8/19/06	DET	L	83-98
6/9/04	IND	L	79-83				
6/12/04	DET	L	68-72	8/31/07	IND	W	75-65
6/29/04	DET	W	69-68	9/2/07	DET	L	63-77
7/16/04	IND	W	85-73	9/3/07	DET	L	65-81
6/15/05	IND	W	84-79 OT	9/19/08	IND	L	72-81
7/15/05	IND	W	62-57	9/21/08	DET	W	89-82 OT
7/17/05	DET	W	59-58	9/23/08	DET	L	61-80
8/25/05	DET	L	40-55				
				9/23/09	DET	L	56-72
5/20/06	IND	W	67-60	9/25/09	IND	W	79-75
6/16/06	DET	L	63-71	9/26/09	IND	W	72-67
6/29/06	IND	W	66-56				
8/01/06	DET	L	66-70	5/29/10	TUL	L	74-79
				7/8/10	IND	W	100-72

2010 SEASON SERIES (1-1) INDIANA FEVER VS. TULSA

PLAYER	G-GS	MIN	FG-	A PC	T 3F	G-A F	PCT	FT-A	PCT	OFF	DEF	TOT	AST I	PF-DQ	STL	TO	BLK PTS	AVG	н
Catchings	2-2	54	13-26	.500	2-6	.333	11-13	.846	3	13	16	9	3-0	4	3	3	39	19.5	24
Douglas	2-2	55	12-28	.429	4-9	.444	2-2	1.000	0	8	8	6	5-0	2	6	2	30	15.0	17
January	1-0	27	3-5	.600	1-1	1.000	6-6	1.000	2	4	6	6	3-0	1	5	1	13	13.0	13
Murphy	1-1	35	5-12	.417	0-2	.000	2-4	.500	4	5	9	4	4-0	0	3	1	12	12.0	12
Zellous	2-0	28	6-13	.462	0-3	.000	6-7	.857	1	3	4	2	2-0	0	5	3	18	9.0	16
Davenport	1-0	17	4-6	.667	0-1	.000	0-0	.000	0	2	2	0	2-0	0	1	2	8	8.0	8
Hoffman	2-1	40	7-14	.500	1-3	.333	1-2	.500	2	6	8	2	5-0	3	3	3	16	8.0	14
Bevilaqua	2-2	34	6-11	.545	3-6	.500	0-0	.000	2	4	6	4	2-0	3	4	0	15	7.5	9
Morris	2-0	33	4-11	.364	2-8	.250	0-0	.000	1	2	3	4	3-0	3	2	0	10	5.0	7
Moore	2-0	33	3-3	1.000	0-0	.000	2-2	1.000	0	4	4	3	0-0	2	1	0	8	4.0	6
Sutton-Brown	2-2	46	2-6	.333	0-0	.000	1-4	.250	3	7	10	0	8-0	1	2	4	5	2.5	4
FEVER	2	400	65-135	.481	13-39	.333	31-40	.775	18	58	76	40	37-0) 19	35	1	9 174	87.0	100
SHOCK	2	400	61-145	.421	15-37	.405	14-29	.483	18	47	65	36	41-0	18	36	6	151	75.5	79

2010 SEASON SERIES (1-1) TULSA SHOCK VS. INDIANA

PLAYER	G-GS	MIN	FG-A	PCT	3FG-	A PC	T	FT-A PC	T	OFF	DEF	TOT	AST	PF-DQ	STL	TO	BLK PTS	AVG	HI
Nolan	4-4	142	24-66	.364	4-13	.308	3-5	.600	3	11	14	13	9-0	9	9	1	55	13.8	22
Holt	2-0	45	12-21	.571	6-9	.667	4-6	.667	0	5	5	3	4-0	3	3	1	34	17.0	18
N. Lacy	1-0	26	7-11	.636	1-2	.500	0-0		0	2	2	5	3-0	3	5	0	15	15.0	15
J. Lacy	1-0	22	5-13	.385	2-4	.500	0-2	.000	2	4	6	2	2-0	1	0	1	12	12.0	12
Pierson	1-0	12	5-5	1.000	0-0		2-2	1.000	0	2	2	1	1-0	1	1	0	12	12.0	12
Braxton	2-2	39	9-21	.429	1-1	1.000	1-2	.500	3	8	11	4	3-0	5	5	0	20	10.0	11
Crossley	2-2	49	5-20	.250	2-10	.200	0-0		0	4	4	2	3-0	1	2	0	12	6.0	7
Latta	1-0	29	2-8	.250	2-5	.400	0-0		0	1	1	4	2-0	1	4	0	6	6.0	6
Black	2-2	51	5-8	.625	0-0		1-2	.500	8	15	23	7	9-0	0	1	0	11	5.5	7
Jones	2-0	18	4-8	.500	1-2	.500	2-6	.333	3	2	5	3	2-0	1	2	0	11	5.5	11
Hornbuckle	1-1	29	1-4	.250	0-1	.000	3-4	.750	1	1	2	3	2-0	1	3	0	5	5.0	5
Robinson	2-2	38	5-15	.333	0-3	.000	0-3	.000	0	1	1	1	4-0	1	3	2	10	5.0	6
Jackson	1-0	18	1-5	.200	0-0		1-2	.500	1	1	2	1	3-0	0	3	2	3	3.0	3
McCants	1-1	24	0-6	.000	0-1	.000	3-6	.500	3	1	4	0	5-0	0	2	0	3	3.0	3
Brown	1-1	17	0-3	.000	0-0		0-0		0	1	1	0	1-0	0	2	0	0	0.0	0
Thompson	1-0	5	0-3	.000	0-0		0-0		0	0	0	0	2-0	0	0	0	0	0.0	0
SHOCK	2	400	61-145	.421	15-37	.405	14-2	9 .483	18	47	65	36	41-0	18	36	6	151	75.5	79
FEVER	2	400	65-135	.481	13-39	.333	31-4	0 .775	18	58	76	40	37-0) 19	35	1	9 174	87.0	100

Combining regular season and playoffs, the Fever has played the Detroit/Tulsa franchise 49 times, more than any opponent.

WASHINGTON MYSTICS

601 F Street NW, 3rd floor Washington, D.C., 20004 Tel: (202) 527-7540 Fax: (202) 527-7539 Ticket Information: (877) DC-HOOP1 www.WashingtonMystics.com

TEAM DIRECTORY	
TEAM DIRECTORY Owner	nment
Head Coach & General Manager Trudi	l acev
Head Coach & General Manager Trudi l Assistant Coaches Marianne Stanley, Laurie	Rvrd
Strength and Conditioning CoachLisa Ciar	avella
Head Athletic Trainer	
Director of Corporate and Mystics Communication Ketsia Co	
Tel: (202) 527	
kcolimon@monumentalsport	rom a
	3.60111
QUICK FACTS	
QUICK FACTS Conference	astern
Arena Verizon Center (10),152)
ColorsRed, White, Navy and	Silver
Flagship RadioWe	
3. 1	
TEAM HISTORY	
Franchise EvolutionWashington Mystics, 1998 to pr	esent
Franchise Record180-250	(.419)
Franchise Playoff Record4-12	(.250)
WNBA Titles	0
2010 Record	n East
2010 Playoffs Eastern Conference Sem	ifinals
Inst to Δtlant	

	Franchise Playoff	Record	4-12 (.250)
,	WNBA Titles		Ó
	2010 Record		22-12, T-1st in East
	2010 Playoffs	Eas	stern Conference Semifinals
			lost to Atlanta, 2-0
	2011 SCHEDULE	VS. FEVER	
	6/21	at Washington	7:00 p.m.
	7/9	at Indiana	7:00 p.m.
	7/29	at Washington	7:00 p.m.
	8/21	at Indiana (FOX	Sports Indiana) 6:00 p.m.
	9/7	at Indiana	7:00 p.m.
	All times ET		·

	SERIES RECORD	
ıt	Overall	Fever 25, Mystics 14
y	At Indiana	Fever 13, Mystics 6
d	At Washington	Fever 12, Mystics 8
a	Playoffs	Fever 2, Mystics 0
ni	At Indiana	Fever 1, Mystics 0
n	At Washington	Fever 1, Mystics 0
5		
n	REGULAR SEASON	SERIES HIGHS
	FEVER TEAM	
_	Most Points	
n	Fewest Points	
)	Largest Victory	27 at Indiana (69-42), 9/4/04
r	MYSTICS TEAM	
t	Most Points	91 at Washington, 7/29/03
		42 at Indiana, 9/4/04
	Largest Victory	21 at Washington (89-68), 6/7/02
ıt	FEVER INDIVIDUAL	
)		
)	Rebounds	15, Tamika Whitmore at Indiana, 7/31/07
0		.15, Tamika Catchings at Washington, 6/18/05
t		15, Tamika Catchings at Indiana, 8/12/03
S		, Coquese Washington at Washington, 7/24/03
0	MYSTICS INDIVIDUA	AL .
		, Chamique Holdsclaw at Washington, 7/24/03
_	Rebounds 15	, Chamique Holdsclaw at Washington, 7/29/03
١.	Assists	
١.		



WASHINGTON MYSTICS

ALL-TIME SERIE	S RESULTS	(25-14, 2-0)					
Date	Site	W/L	Score	Date	Site	W/L	Score
7/12/00	WAS	W	81-58	6/7/06	IND	W	83-70
7/20/00	WAS	L	74-85	6/27/06	WAS	W	74-67
8/3/00	IND	L	71-75	7/29/06	IND	L	67-74
7/20/01	IND	W	73-65	6/3/07	IND	W	70-66
7/22/01	WAS	L	61-69	6/8/07	WAS	W	74-69
8/1/01	IND	W	70-64	7/1/07	WAS	W	69-62
				7/31/07	IND	W	66-57
6/7/02	WAS	L	68-89				
7/6/02	IND	W	50-45	5/17/08	IND	W	64-53
8/6/02	WAS	W	64-55	7/8/08	WAS	L	48-50
				9/2/08	WAS	W	79-68
5/31/03	IND	W	71-60				
7/24/03	WAS	W	80-75	7/21/09	WAS	W	82-70
7/29/03	WAS	W	92-91 OT	7/28/09	IND	W	85-81
8/12/03	IND	L	80-84	8/2/09	WAS	W	87-79
				9/6/09	IND	W	72-61
5/23/04	IND	L	67-68				
7/1/04	WAS	L	64-69	5/15/10	IND	L	65-72
9/1/04	WAS	W	75-58	6/29/10	WAS	L	65-68
9/4/04	IND	W	69-42	7/24/10	WAS	W	78-73
				7/30/10	IND	L	73-77
6/18/05	WAS	L	78-88 OT				
7/29/05	IND	W	62-58	PLAYOFFS			
8/7/05	WAS	L	60-61	9/17/09	WAS	W	88-79
8/18/05	IND	W	67-57	9/19/09	IND	W	81-74 OT

2010 SEASON SERIES (1-3) INDIANA FEVER VS. WASHINGTON

PLAYER	G-GS	MIN	FG-A	PCT	3FG-A	PCT	FT-A	PCT	OFF	DEF	TOT	AST	PF-DQ	STL	TO	BLK	PTS	AVG	н
Catchings	4-4	118	21-47	.447	5-13	.385	10-16	.625	6	12	18	16	17-1	7	7	4	57	14.3	17
Douglas	4-4	124	20-46	.435	7-17	.412	5-7	.714	1	8	9	10	7-0	5	6	1	52	13.0	16
Murphy	1-0	20	3-12	.250	1-5	.200	2-4	.500	2	1	3	1	2-0	1	3	0	9	9.0	9
January	4-3	100	5-30	.167	3-9	.333	21-24	.875	5	5	10	17	7-0	5	10	1	34	8.5	19
Sutton-Brown	4-4	109	15-24	.625	0-0	.000	4-9	.444	9	8	17	3	9-0	5	6	9	34	8.5	14
Hoffman	4-4	110	14-38	.368	2-10	.200	3-3	1.000	5	9	14	5	16-0	7	8	0	33	8.3	13
Davenport	4-0	47	9-15	.600	0-2	.000	6-7	.857	5	3	8	3	8-0	2	2	2	24	6.0	8
Zellous	2-0	19	2-5	.400	0-0	.000	5-6	.833	2	0	2	2	3-0	2	0	1	9	4.5	6
Quigley	1-0	5	2-2	1.000	0-0	.000	0-0	.000	0	0	0	1	1-0	2	2	0	4	4.0	4
Bevilaqua	4-1	73	5-13	.385	4-8	.500	1-2	.500	0	4	4	6	8-0	5	3	3	15	3.8	7
Cheek	1-0	10	0-0	.000	0-0	.000	2-2	1.000	0	1	1	0	5-0	0	2	0	2	2.0	2
Moore	4-0	43	4-13	.308	0-1	.000	0-0	.000	0	5	5	0	9-0	1	1	0	8	2.0	4
Morris	3-0	22	0-5	.000	0-4	.000	0-0	.000	0	1	1	2	2-0	0	3	0	0	0.0	0
FEVER	4	800	100-250	.400	22-69	.319	59-80	.738	35	57	92	66	94-1	42	56	21	281	70.3	78
MYSTICS	4	800	99-220	.450	17-41	.415	75-93	.806	44	105	149	45	80-0	29	92	14	290	72.5	77

2010 SEASON SERIES (3-1) WASHINGTON MYSTICS VS. INDIANA

PLAYER	G-GS	MIN	FG-A	PCT	3FG-A	PCT	FT-A	PCT	OFF	DEF	TOT	AST	PF-DQ	STL	TO	BLK	PTS	AVG	HI
Langhorne	4-4	146	23-36	.639	0-2	.000	11-14	.786	9	33	42	1	7-0	3	12	1	57	14.3	19
K. Smith	4-4	122	16-34	.471	9-17	.529	12-16	.750	3	10	13	10	10-0	2	12	2	53	13.3	21
Harding	4-4	132	18-46	.391	2-5	.400	12-12	1.000	3	12	15	10	10-0	6	14	1	50	12.5	33
Currie	4-4	104	13-37	.351	4-11	.364	15-16	.938	5	20	25	4	11-0	6	13	3	45	11.3	21
Sanford	4-3	88	12-20	.600	0-0	.000	11-12	.917	9	11	20	12	14-0	4	16	3	35	8.8	11
Coleman	4-0	82	7-14	.500	2-5	.400	6-9	.667	3	8	11	0	9-0	4	4	3	22	5.5	8
Ajavon	4-0	52	6-20	.300	0-1	.000	3-6	.500	2	0	2	5	10-0	2	5	0	15	3.8	7
Melvin	4-1	74	4-13	.308	0-0	.000	5-8	.625	10	11	21	3	9-0	2	8	1	13	3.3	5
MYSTICS	4	800	99-220	.450	17-41	.415	75-93	.806	44	105	149	45	80-0	29	92	14	290	72.5	77
FFVFR	4	800	100-250	400	22-69	319	59-80	738	35	57	92	66	94-1	42	56	21	281	70.3	78

WNBA HISTORY

WOMEN'S NATIONAL BASKETBALL ASSOCIATION

Olympic Tower, 645 Fifth Ave New York, NY 10022 (212) 688-(WNBA) 9622 www.wnba.com

WNBA TEAMS

Eastern Conference
Atlanta Dream
Chicago Sky
Connecticut Sun
Indiana Fever
New York Liberty
Washington Mystics
Western Conference
Los Angeles Sparks
Minnesota Lynx
Phoenix Mercury
San Antonio Silver Stars
New York Liberty
Washington Mystics
Uses Angeles Sparks
Tulsa Shock

HISTORY



On April 24, 1996, women's basketball announced "We Got Next" as the NBA Board of Governors approved the concept of a Women's National Basketball Association (WNBA) to begin play in June of 1997.

Since that day in 1996, there have been many firsts for the WNBA:

Val Ackerman -- the first president of the WNBA
Sheryl Swoopes -- the first player signed to the WNBA
Cynthia Cooper -- the league's first Most Valuable Player
Houston Comets -- the first WNBA Champions
Lisa Leslie -- the first WNBA player to dunk (7/30/02 vs. Miami)
Lauren Jackson -- the first international player to win MVP (2007)
Candace Parker -- the first rookie to earn the league's MVP honor
(2008)
Sylvia Fowles -- the first goaltending call (vs. LA 6/3/2008)

The inaugural WNBA season tipped off on June 21, 1997, with the New York Liberty taking on the Los Angeles Sparks at the Great Western Forum in Inglewood, Calif. A crowd of 14,284 watched as Sparks' guard Penny Toler scored the first basket in WNBA history. The Liberty defeated the Sparks, 67-57.

A GROWING GAME

The influence of the WNBA can be seen in the explosive growth of organized women's basketball over the past 14 seasons. An estimated 100 million women play basketball worldwide, and the league reflects this trend, featuring 20 international players from 13 countries and territories at the end of the 2010 season. Female AAU youth basketball participation has increased 277 percent since 1991 (from 28,840 to 108,758 players). Female high school basketball participation has increased 17 percent since 1991 (from 387,802 to 456,967 players). And female NCAA basketball participation has increased 43 percent since 1991 (from 10,551 to 15,096 players).

KEY PERSONNEL

Laurel Richie - President

Renee Brown – Chief of Basketball Operations and Player Relations

Christine Godleski – Chief Operating Officer Jamin Dershowitz – General Counsel Dee Kantner – Supervisor of Officials Hilary Shaev – Vice President, Marketing

KEY PLAYERS

Top veterans: Seimone Augustus (Lynx), Alana Beard (Mystics), Sue Bird (Storm), Swin Cash (Storm), Iziane Castro Marques (Dream), Tamika Catchings (Fever), Katie Douglas (Fever), Candice Dupree (Mercury), Sylvia Fowles (Sky), Becky Hammon (Silver Stars), Lauren Jackson (Storm), Asjha Jones (Sun), Crystal Langhorne (Mystics), Kara Lawson (Sun), Angel McCoughtry (Dream), Candace Parker (Sparks), Cappie Pondexter (Liberty), Sheryl Swoopes (Shock), Diana Taurasi (Mercury), Tina Thompson (Sparks), Lindsay Whalen (Lynx), Sophia Young (Silver Stars).

Rising young stars: Tina Charles (Sun), Epiphanny Prince (Sky), Monica Wright (Lynx), Jayne Appel (Silver Stars), Leilani Mitchell (Liberty), DeWanna Bonner (Mercury), Essence Carson (Liberty), Lindsey Harding (Dream), Renee Montgomery (Sun), Candice Wiggins (Lynx).

KEY STATS

Ball size: 28.5" (high school and NCAA women's) 3-point line: 20'6 1/4" (International) Length of game: Four 10-minute quarters

ALL-STAR GAME

The San Antonio Silver Stars and the AT&T Center will host the 2011 WNBA All-Star Game in San Antonio on Saturday, July 23, 2011.

In place of the All-Star Game last season, the league hosted a special event, "WNBA vs. USA Basketball: The Stars at the Sun" at Mohegan Sun Arena in Uncasville Conn. on July 10, 2010. The event showcased the world's best female basketball players under one roof and helped the USA Basketball Women's National Team prepare for the upcoming FIBA World Championship that fall. The USAB squad, featuring 10 WNBA players and one collegian, defeated a team of WNBA stars 99-72. Sylvia Fowles of the Chicago Sky and playing for USAB, earned game MVP honors. University of Connecticut's Geno Auriemma coached the U.S. squad while Seattle Storm Head Coach Brian Agler led the WNBA.

The first WNBA All-Star Game was held in New York at Madison Square Garden in 1999. The Garden also hosted the event in 2003 and in 2006. Washington's Verizon Center (2002, 2007) is the other venue to host the game multiple times. Other All-Star Games were played in Phoenix (2000), Orlando (2001) and at the Mohegan Sun Arena in Uncasville, Conn. (2009). Due to the Olympics, no All-Star Game was held in 2004 and 2008, although Radio City Music Hall in New York City was the site of an exhibition game on Aug. 5, 2004, as the U.S. National Team, comprised mainly of WNBA greats, faced a squad of WNBA All-Stars in "WNBA vs. USA Basketball: The Game at Radio City."

INSPIRING COACH

The Inspiring Coach Award is an annual honor introduced in 2007 to recognize coaches who have positively influenced athletes across numerous levels and whose achievements leave an indelible mark on sports as a whole. The University of Connecticut's Geno Auriemma earned the honor in 2010 for his profound impact on female athletes and his demonstrated commitment, passion, and dedication to work, family, and community. Previous winners include Pat Summit, Kay Yow, and Jody Conradt.

The new WNBA President in 2011, Laurel Richie follows Donna Orender and Val Ackerman as the league's top executive.

WNBA HISTORY

INSPIRING WOMEN

The Inspiring Woman Award is an annual honor that celebrates an individual who, on a daily basis, demonstrates her ability to inspire others through her commitment, passion and dedication to work, family, and community. Past honorees include U.S. Ambassador to the United Nations Susan Rice (2010), Emmy-award winningin to Cokie Roberts (2009), Good Morning America's Robin Roberts (2008), Secretary of State Condoleezza Rice (2007) and the WNBA All-Decade Team (2006).

DAWN STALEY AWARD

The Dawn Staley Community Leadership Award was announced in 2006 and is now presented annually to the player who best exemplifies the characteristics of a leader in the community and reflects Staley's contagious leadership, spirit, charitable efforts and love for the game. Winners include Chamique Holdsclaw (2009), Tamika Raymond (2008) and Tamika Catchings (2007). A member of the WNBA's All-Decade Team, Staley, who retired following the 2006 season, established herself as one of the greatest ambassadors in women's basketball history, while also demonstrating outstanding leadership qualities as a coach on the collegiate level and as a philanthropist and humanitarian.

MARKETING

The WNBA maintains marketing, promotional, and media partnerships with a variety of top companies, each with varying levels of activation and integration in league operations.

Marketing and Promotional Partners: adidas, American Express, Bacardi, BBVA, CieAura, Coca-Cola, EA, Gatorade, General Mills/Wheaties, Hayworth, HP, InterContinental Hotels Group (IHG) Hotels, Jamba Juice, NewTek, Nike, Panasonic, Pepperidge Farm, Russell Athletic, Sanofi Aventis, Sanofi Pasteur, Spalding, T-Mobile

Media Partners: USA Today, Parenting Group, Essence, Heart & Soul

The WNBA's marketing partners utilize the league to support women's sports and reach its strong fanbase of women, families, and young girls through advertising in WNBA nationally televised games, national promotions, player endorsements, and special events

The WNBA has an extensive, highly integrated relationship with adidas. The sporting goods and apparel giant not only serves as the official outfitter of the WNBA – having unveiled new uniforms across the league in 2007 and again in 2011 – but also served as the presenter of the WNBA Draft since 2007. In 2008 adidas became the first-ever presenting partner of the WNBA's entire postseason, including both the playoffs and Finals.

Five WNBA teams have entered the league's Marquee Partnership program, which includes multiyear deals featuring branded sponsorship of game jerseys – the Phoenix Mercury partnering with LifeLock, the Los Angeles Sparks with Farmers Insurance Group, the Seattle Storm with Microsoft search engine Bing, the New York Liberty with Foxwoods Resort Casino, and the Washington Mystics with Inova Health System.

ATTENDANCE /TV RATINGS

The WNBA concluded the 2010 regular season with its fourth consecutive year of increased attendance. Postseason attendance increased for the third consecutive year, finishing up 36 percent over 2009.

For Games 2 and 3 of the 2010 WNBA Finals presented by adidas, average viewership on ESPN2 jumped 15 percent from 2009 and 79 percent from 2008.

The WNBA has one of the top five Facebook fanbases among sports leagues, with more than 318,000 fans (www.Facebook.com/wnba).

The WNBA's broadcast coverage in 2010 included more than 30 live national telecasts of regular-season and postseason contests on ESPN2 and ABC, and another 40-plus games on NBA TV, as well as games streamed on ESPN360.com.

The WNBA's broadcast coverage in 2011 will include 70 high-definition regular-season, playoff, and Finals games on ESPN2, ABC and NBA TV. In addition, all WNBA games are available online via WNBA LiveAccess unless: (a) They are televised on ABC or ESPN2 – in which case they stream live on ESPN3.com and are later archived to WNBA.com, or (b) They are televised at the same time a game is televised on ABC or ESPN2 – in which case they stream live on ESPN3.com and are later archived to WNBA.com.

In July 2007, the WNBA signed a new, eight-year TV deal with ESPN that tipped off in 2009 and runs through 2016, the WNBA's 20th season. The agreement, which calls for ABC, ESPN, and ESPN2 to telecast WNBA games, includes rights fees, a first for any women's pro team sports league in the U.S.

GLOBAL REACH

Now in its second decade, the WNBA has a wide impact on overseas markets. In 2010, for the fourth straight year, WNBA games and programming reached a record 203 countries in 32 languages, surpassing the previous total of 198 countries addition, for the fifth consecutive year, fans around the globe are able to view WNBA action via live Webcasts on WNBA.com.

At the conclusion of the 2010 regular season, WNBA rosters featured 20 international players from 13 countries and territories. Among the league's international contingent were the league's MVP, Seattle Storm forward/center Lauren Jackson (Australia), the Indiana Fever's Tammy Sutton-Brown (Canada), the San Antonio Silver Stars' Sophia Young (St. Vincent), and the Los Angeles Sparks' Ticha Penicheiro (Portugal). They will be joined in 2011 by Tulsa's Elizabeth Cambage (Australia), whom the Shock selected with the No. 2 overall pick in the 2011 Draft.

WNBA HISTORY

WNBA DRAFT

The 2011 WNBA Draft presented by adidas took place on April 11 at ESPN headquarters in Bristol, Conn. It marked the first professional sports league draft held on the ESPN campus. The Minnesota Lynx selected University of Connecticut's Maya Moore as the top overall pick. The Tulsa Shock selected Elizabeth Cambage second, the Chicago Sky tabbed Courtney Vandersloot third, the Lynx chose Amber Harris fourth, and the Los Angeles Sparks took Jantel Lavender fifth to round out the first five selections.

OWNERSHIP

Six WNBA teams now fall under the independent ownership model: the Atlanta Dream, Chicago Sky, Connecticut Sun, Los Angeles Sparks, Seattle Storm, and Tulsa Shock.

With the announcement on Oct. 20, 2009 that the Detroit Shock would relocate to Tulsa, Okla., Tulsa Pro Hoops L.L.C. began play in 2010. Force 10 Hoops, L.L.C., the entity owned by Seattle businesswomen and civic leaders Anne Levinson, Ginny Gilder, Lisa Brummel, and Dawn Trudeau, purchased the Seattle Storm on Feb. 28, 2008. In October, 2009, Kathy Betty purchased the Atlanta Dream. In addition, the Los Angeles Sparks opened the 2007 season with new ownership after Kathy Goodman and Carla Christofferson, two long-time season ticket holders, bought the Sparks on Dec. 7, 2006. They joined Michael Alter's Chicago Sky, and the Mohegan Tribe's Connecticut Sun as independently owned WNBA franchises.

Entering the 2011 season, 10 women serve as owners of WNBA teams: Dr. Sheila Johnson (Washington Mystics); Kathy Goodman and Carla Christofferson (Los Angeles Sparks); Kathy Betty, Mary Brock, and Kelly Loeffler (Atlanta); and Dawn Trudeau, Ginny Gilder, and Lisa Brummel (Seattle Storm). A 10th, musical artist Michelle Williams, formerly of "Destiny's Child," is a minority owner of the Chicago Sky.

Dr. Sheila Johnson, a co-founder of Black Entertainment Television, became the WNBA's first African-American female owner on May 24, 2005 when she joined Ted Leonsis' Lincoln Holdings LLC, which in turn purchased the Washington Mystics from Washington Wizards' owner Abe Pollin.

KEY HIGHLIGHTS

In 2010, Tina Thompson of the Los Angeles Sparks became the all-time scoring leader with 6,413 points, surpassing her former teammate, Lisa Leslie (6,263) who retired following the 2009 season.

Tina Charles won the 2010 WNBA Rookie of the Year award after averaging 15.5 ppg, 11.7 rpg, and 1.7 bpg, while also setting league records for most total rebounds (398) and doubles-doubles (22) in a single season.

Lauren Jackson won the 2010 WNBA MVP presented by Kia Motors award and also took home 2010 WNBA Finals MVP honors. Lisa Leslie of the Los Angeles Sparks became the first – and only – WNBA player to capture the regular-season, All-Star, and Finals MVP awards during the same season (2001).

Jackson also became the third player to earn WNBA MVP honors three times (2003, 2007, 2010), joining the Sparks' Lisa Leslie (2001, 2004, 2006) and the Houston Comets' Sheryl Swoopes (2000, 2002, 2005). Houston's Cynthia Cooper earned the award twice (1997, 1998). The others to capture MVP honors are the Sacramento Monarchs' Yolanda Griffith (1999), the Sparks' Candace Parker (2008, when she became the first rookie in league history to earn the award), and the Phoenix Mercury's Diana Taurasi (2009).

Candace Parker became the first WNBA player to win Rookie of the Year and Most Valuable Player in the same season (2008). The first selection in the 2008 WNBA Draft, she earned both honors after leading the league in double-doubles and rebounds per game, while also ranking second in blocks per game and fourth in points per game.

Lauren Jackson became the WNBA's youngest (26 years, 77 days) and fastest (209 games) to score her 4,000th career point on July 27, 2007. Diana Taurasi subsequently surpassed Jackson as the fastest to 4,000 points in terms of fewest games played when she reached the milestone on July 27, 2009 in just 197 games.

Taurasi rewrote the WNBA scoring records in 2006 when she led the league with 25.3 points per contest, became the first WNBA player to top 800 points in a single season (860), and the single-season mark for three-point field-goals (121) and the single-game mark for points (47, a number later equaled by the Storm's Lauren Jackson in 2007).

Sheryl Swoopes, who earned MVP and Defensive Player of the Year honors in 2000 and 2002, made WNBA history with the league's first triple-double (14 points, 15 rebounds, 10 assists) vs. the Detroit Shock on July 27, 1999.

Lisa Leslie became the first player to dunk in a WNBA game when she did so on July 30, 2002 vs. the Miami Sol. Candace Parker, also of the Sparks, was the second, throwing down a dunk vs. the Indiana Fever on June 22, 2008.

WNBA CARES

Through the WNBA Cares initiative, the league is deeply committed to creating programs that improve the quality of life for all people, with a special emphasis on promoting a healthy lifestyle and positive body image, breast health awareness, youth and family development, and education. WNBA teams and players donate countless dollars and hours each year through league programs including Breast Health Awareness, WNBA Green Week, Go Red For Women, WNBA Fit and Read to Achieve.

Cantila Ciarra

FINAL STANDINGS

EAST	w	L	PCT	GB	HOME	ROAD	LAST-10	STREAK
New York	22	12	.647		13-4	9-8	9-1	Won 1
Washington	22	12	.647	-	13-4	9-8	8-2	Won 6
Indiana	21	13	.618	1	12-5	9-8	5-5	Lost 3
Atlanta	19	15	.559	3	10-7	9-8	4-6	Lost 2
Connecticut	17	17	.500	5	12-5	5-12	4-6	Lost 1
Chicago	14	20	.412	8	7-10	7-10	2-8	Lost 2
WEST	W	L	PCT	GB	HOME	ROAD	LAST-10	STREAK
Seattle	28	6	.824	-	17-0	11-6	6-4	Won 3
Phoenix	15	19	.441	13	9-8	6-11	4-6	Lost 2
San Antonio	14	20	.412	14	8-9	6-11	5-5	Won 2
Los Angeles	13	21	.382	15	8-9	5-12	5-5	Lost 1
Minnesota	13	21	.382	15	7-10	6-11	5-5	Won 1
Tulsa	6	28	.176	22	4-13	2-15	2-8	Won 1

AWARD WINNERS

All-WNBA First Team (selected by position)

	Guard	Katie Douglas	Indiana Fever
	Guard	Sue Bird	Seattle Storm
	Center	Tina Charles	Connecticut Sun
	Forward	Angel McCoughtry	Atlanta Dream
	Forward/Center	Crystal Langhorne	Washington Mystics
All-	WNBA Second Team (selected I	by position)	
	Guard	Diana Taurasi	Phoenix Mercury
	Guard	Cappie Pondexter	New York Liberty
	Center	Sylvia Fowles	Chicago Sky
	Forward	Tamika Catchings	Indiana Fever
	Forward/Center	Lauren Jackson	Seattle Storm

WNBA Most Valuable Player presented by Kia Motors: Lauren Jackson (Seattle Storm)

Kim Perrot Sportsmanship Award: Tamika Catchings (Indiana Fever) WNBA Coach of the Year: Brian Agler (Seattle Storm)

WNBA Defensive Player of the Year presented by Kia Motors: Tamika Catchings (Indiana Fever)

WNBA Rookie of the Year presented by Kia Motors: Tina Charles (Connecticut Sun)

WNBA Most Improved: Leilani Mitchell (New York Liberty)

WNBA Sixth Woman of the Year presented by Kia Motors: DeWanna Bonner (Phoenix Mercury)

Peak Performers:

Scoring: Diana Taurasi (Phoenix Mercury) Rebounding: Tina Charles (Connecticut Sun) Assists: Ticha Penicheiro (Los Angeles Sparks)

All-Defensive First Team (se	elected by position)	
Forward	Tamika Catchings	Indiana Fever
Forward	Angel McCoughtry	Atlanta Dream
Center	Sylvia Fowles	Chicago Sky
Guard	Tanisha Wright	Seattle Storm
Guard	Cappie Pondexter	New York Liberty
All-Defensive Second Team	(selected by position)	
Forward/Center	Lauren Jackson	Seattle Storm
Forward	Rebekkah Brunson	Minnesota Lynx
Forward	Sancho Lyttle	Atlanta Dream
Guard	Lindsey Harding	Washington Mystics
Guard	Tully Bevilaqua	Indiana Fever
Guard	Katie Douglas	Indiana Fever
adidas All-Rookie Team		
Center	Tina Charles	Connecticut Sun
Guard/Forward	Monica Wright	Minnesota Lynx
Guard	Epiphanny Prince	Chicago Sky
Guard	Kalana Greene	New York Liberty
Forward	Kelsey Griffin	Connecticut Sun

WNBA TEAM STATISTICS

TEAMS' STATISTICS																					
TEANS	5' 5 I A		,S ⊢GOAL	.S	3-PT.	F.G.'S		FREE	THRO	WS	REBO	UNDS		MISCI	ELLANE	OUS				SCOR	ING
TEAM	G		ATT.	PCT.	MADE		PCT.	MADE		PCT.	OFF.	DEF.	TOT.	AST	PF	DQ	STL	TO	BLK	PTS	AVG.
PHO ATL	34 34	1151 1087	2432 2449	.473	252 131	701 453	.359 .289	638 598	752 843	.848 .709	295 436	920 883	1215 1319	686 666	679 709	8 4	237 304	519 569	148 141	3192 2903	93.9 85.4
SEA	34	992	2228	.445	246	667	.369	551	695	.793	394	840	1234	636	704	4	281	524	128	2781	81.8
CON	34	1008	2358	.427	213	640	.333	525	655	.802	357	883	1240	604	606	4	241	499	130	2754	81.0
NY	34	1001	2212	.453	233	570	.409	458	560	.818	295	767	1062	631	645	1	278	494	100	2693	79.2
MIN IND	34 34	944 941	2375 2147	.397	169 216	526 591	.321	618 563	818 720	.756 . 782	394 327	804 779	1198 1106	507 567	682 705	7	304 331	493 551	112 171	2675 2661	78.7 78.3
TUL	34	984	2323	.424	198	554	.357	486	684	.711	344	731	1075	567	671	5	332	616	144	2652	78.0
LA	34	972	2205	.441	201	597	.337	503	612	.822	260	788	1048	626	571	4	244	496	123	2648	77.9
WAS	34	946	2098	.451	160	454	.352	563	726	.775	341	821	1162	473	682	5	277	589	79	2615	76.9
SA CHI	34 34	972 942	2110 2158	.461 .437	195 174	587 510	.332	472 528	619 709	.763 .745	266 310	757 767	1023 1077	599 581	574 599	0 1	255 284	522 497	84 160	2611 2586	76.8 76.1
		' STATI																			
	FIELD	D GOAL	_S		F.G.'S			THRO			UNDS			ELLANE					SCOR		
TEAM		EATT.			ATT.	PCT.	MADE		PCT.	OFF.	DEF.	TOT.	AST	PF	DQ	STL	TO	BLK	PTS	AVG.	DIFF.
WAS SEA	896 888	2101 2152	.426	159 186	486 556	.327	540 550	697 702	.775 .783	285 308	677 705	962 1013	543 484	689 624	7 6	285 241	527 515	135 121	2491 2512	73.3 73.9	+3.6
IND	885	2128	.416	181	547	.331	567	716	.792	339	783	1122	497	687	3	282	603	120	2518	74.1	+4.2
NY	929	2133	.436	176	483	.364	549	696	.789	309	778	1087	486	552	1	246	530	130	2583	76.0	+3.2
CHI	978	2202	.444	207	549	.377	448	598	.749	342	793	1135	622	640	2	257	535	120	2611	76.8	-0.7
CON	1017		.433	193	587	.329	488	633	.771	344	866	1210	625	667	5	279	497	105	2715	79.9	+1.1
SA LA	1027 1025		.467 .441	174 217	516 621	.337	494 494	636 627	.777 .788	330 357	796 842	1126 1199	604 594	616 622	2 5	283 275	489 484	108 97	2722 2761	80.1 81.2	-3.3 -3.3
MIN	998	2236	.446	217	638	.340	578	737	.784	297	891	1188	607	681	5	254	564	178	2791	82.1	-3.4
ATL	1019	2345	.435	163	509	.320	625	823	.759	328	833	1161	630	720	3	323	578	146	2826	83.1	+2.3
TUL PHO	1092 1186		.470 .455	270 245	688 670	.392	599 571	759 769	.789 .743	383 397	893 883	1276 1280	722 729	656 673	5 3	340 303	602 445	145 115	3053 3188	89.8 93.8	-11.8 +0.1
					070	.300	3/1	707	.743	371	003	1200	127	0/3	3	303	443	113	3100	73.0	+0.1
RANK	(WIT	HIN L	EAGU	<u>IE</u>																	
	TEAMS: STATISTICS ATL CHI CON IND LA MIN NY PHO SA SEA TUL WAS																				
	name																				
Points/g			2	10 12	5 4	IND 4 7	8 9	MIN 12 6	NY 3 5	13 1	5A 1 11	7 3	6 8	11 10							
Points/ç Points/ç FG pct.	game		2 2 6	10 12 9	5 4 10	4 7 8	8 9 7	12 6 12	3 5 3	13 1 1	1 11 2	7 3 5	6 8 11	11 10 4							
Points/g Points/g FG pct. FT pct.	game		2 2 6 12	10 12 9 10	5 4 10 4	4 7 8 6	8 9 7 2	12 6 12 9	3 5 3 3	13 1 1 1	1 11 2 8	7 3 5 5	6 8 11 11	11 10 4 7							
Points/g Points/g FG pct. FT pct. 3-pt FG	game pct.		2 2 6 12 12	10 12 9 10 7	5 4 10 4 9	4 7 8 6 3	8 9 7 2 8	12 6 12 9 11	3 5 3 3	13 1 1 1 4	1 11 2 8 10	7 3 5 5 2	6 8 11 11 5	11 10 4 7 6							
Points/g Points/g FG pct. FT pct. 3-pt FG Off. Rel	game i pct. b./gm		2 2 6 12 12 1	10 12 9 10	5 4 10 4	4 7 8 6 3 7	8 9 7 2	12 6 12 9 11 2t	3 5 3 3	13 1 1 1	1 11 2 8	7 3 5 5 2 2t	6 8 11 11	11 10 4 7 6							
Points/g Points/g FG pct. FT pct. 3-pt FG	pame pct. b./gm		2 2 6 12 12	10 12 9 10 7 8 9t 8	5 4 10 4 9	4 7 8 6 3 7 8 7	8 9 7 2 8 12 7 11	12 6 12 9 11	3 5 3 1 9t 9t 10	13 1 1 1 4 9t 1 4	1 11 2 8 10 11 11 12	7 3 5 5 2 2t 4 3	6 8 11 11 5 5 12 9	11 10 4 7 6 6 5							
Points/g Points/g FG pct. FT pct. 3-pt FG Off. Rel Def. Re Rebour Assists/	game i pct. b./gm b./gm nds/gan /game	me	2 6 12 12 1 2 1 2 1	10 12 9 10 7 8 9t 8 8	5 4 10 4 9 4 2t 2 6	4 7 8 6 3 7 8 7 9t	8 9 7 2 8 12 7 11 5	12 6 12 9 11 2t 6 5	3 5 3 1 9t 9t 10 4	13 1 1 1 4 9t 1 4	1 11 2 8 10 11 11 12 7	7 3 5 5 2 2t 4 3 3	6 8 11 11 5 5 12 9	11 10 4 7 6 6 5 6							
Points/g Points/g FG pct. FT pct. 3-pt FG Off. Rel Def. Re Rebour Assists/ Steals/g	jame pct. b./gm b./gm nds/gam /game game	ne	2 2 6 12 12 1 2t 1 2 3t	10 12 9 10 7 8 9t 8 8	5 4 10 4 9 4 2t 2 6	4 7 8 6 3 7 8 7 9t 2	8 9 7 2 8 12 7 11 5	12 6 12 9 11 2t 6 5 11 3t	3 5 3 1 9t 9t 10 4 7	13 1 1 1 4 9t 1 4 1 1	1 11 2 8 10 11 11 12 7	7 3 5 5 5 2 2t 4 3 3	6 8 11 11 5 5 12 9 9t 1	11 10 4 7 6 6 5 6 12 8							
Points/g Points/g FG pct. FT pct. 3-pt FG Off. Rel Def. Re Rebour Assists/ Steals/g Turnove	jame b./gm b./gm b./gm nds/gam /game game ers/gm	ne	2 2 6 12 12 1 2t 1 2t 1 2 3t 10	10 12 9 10 7 8 9t 8 8 5 4	5 4 10 4 9 4 2t 2 6 11 5	4 7 8 6 3 7 8 7 9t 2	8 9 7 2 8 12 7 11 5 10 3	12 6 12 9 11 2t 6 5 11 3t	3 5 3 1 9t 9t 10 4 7	13 1 1 1 4 9t 1 4 1 1 12 6	1 11 2 8 10 11 11 12 7 9	7 3 5 5 2 2t 4 3 3 6 8	6 8 11 11 5 5 12 9 9t 1 12	11 10 4 7 6 6 6 5 6 12 8 11							
Points/g Points/g FG pct. FT pct. 3-pt FG Off. Rel Def. Re Rebour Assists/ Steals/g Turnove Blocks/g	jame b./gm b./gm ds/gam game game ers/gm gm	ne	2 2 6 12 12 1 2t 1 2 3t	10 12 9 10 7 8 9t 8 8	5 4 10 4 9 4 2t 2 6	4 7 8 6 3 7 8 7 9t 2	8 9 7 2 8 12 7 11 5	12 6 12 9 11 2t 6 5 11 3t	3 5 3 1 9t 9t 10 4 7	13 1 1 1 4 9t 1 4 1 1	1 11 2 8 10 11 11 12 7	7 3 5 5 5 2 2t 4 3 3	6 8 11 11 5 5 12 9 9t 1	11 10 4 7 6 6 5 6 12 8							
Points/g Points/g FG pct. FT pct. 3-pt FG Off. Rel Def. Re Rebour Assists/ Steals/g Turnove	game b./gm b./gm ds/gam game game ers/gm gm buls/gm	ne 1	2 2 6 12 12 1 2 1 2 1 2 3 1 10 5	10 12 9 10 7 8 9t 8 8 5 4	5 4 10 4 9 4 2t 2 6 11 5	4 7 8 6 3 7 9t 2 9	8 9 7 2 8 12 7 11 5 10 3 8	12 6 12 9 11 2t 6 5 11 3t 1	3 5 3 1 9t 9t 10 4 7 2	13 1 1 1 4 9t 1 4 1 1 12 6 3	1 11 2 8 10 11 11 12 7 9 7	7 3 5 5 2 2t 4 3 3 6 8 7	6 8 11 11 5 5 12 9 9t 1 12 4	11 10 4 7 6 6 6 5 6 12 8 11 12							
Points/c Points/c FG pct. FT pct. 3-pt FG Off. Rel Def. Re Rebour Assists/ Steals/c Turnov Blocks// Pers.FC DO/gan	game b./gm b./gm ds/game game game ers/gm gm buls/gm ne	ne 1	2 2 6 12 12 1 2t 1 2t 1 2 3t 10 5 12 4t	10 12 9 10 7 8 9t 8 8 5 4 2 3	5 4 10 4 9 4 2t 2 6 11 5 6 4	4 7 8 6 3 7 8 7 9t 2 9 1	8 9 7 2 8 12 7 11 5 10 3 8	12 6 12 9 11 2t 6 5 11 3t 1 9	3 5 3 1 9t 10 4 7 2 10 5	13 1 1 1 1 4 9t 1 4 1 12 6 3 7	1 11 2 8 10 11 11 12 7 9 7 11 2	7 3 5 5 5 2 2t 4 3 3 6 8 7	6 8 11 11 5 5 12 9 9t 1 12 4 6	11 10 4 7 6 6 6 5 6 12 8 11 12 8t							
Points/g Points/g FG pct. FT pct. 3-pt FG Off. Rel Def. Re Rebour Assists/ Steals/C Turnov Blocks// Pers.Fc DO/gan	game b./gm b./gm ds/game /game game ers/gm gm ouls/gm ne	ne 1 ' STATI	2 2 6 112 112 1 22t 1 2 3t 10 5 112 4t STICS	10 12 9 10 7 8 9t 8 8 5 4 2 3 2t	5 4 10 4 9 4 2t 2 6 11 5 6 4 4t	4 7 8 6 3 7 9t 2 9 1 11 4t	8 9 7 2 8 12 7 11 5 10 3 8 1 4t	12 6 12 9 11 2t 6 5 11 3t 1 9 8t 11	3 5 3 3 1 9t 9t 10 4 7 2 10 5 2t	13 1 1 1 4 9t 1 4 1 12 6 3 7 12	1 11 2 8 10 11 11 12 7 9 7 11 2 1	7 3 5 5 2 2t 4 3 3 6 8 7 10 4t	6 8 11 11 5 5 12 9 9t 1 12 4 6 9t	11 10 4 7 6 6 6 5 6 12 8 11 12 8t 9t							
Points/g Points/g Points/g FG pct. FT pct. 3-pt FG Off. Rel Def. Re Rebour Assists/ Steals/g Turnov Blocks/r Pers. Fc DO/gan	jame j pct. b./gm b./gm ds/game game game ers/gm gm ouls/gm ne NENTS'	ne 1 ' STATI	2 2 6 12 12 12 1 1 2t 1 1 2 3t 10 5 12 4t STICS	10 12 9 10 7 8 9t 8 8 5 4 2 3 2t	5 4 10 4 9 4 2t 2 6 11 5 6 4 4t	4 7 8 6 3 7 8 7 9t 2 9 1 11 4t IND 3	8 9 7 2 8 12 7 111 5 10 3 8 1 4t	12 6 12 9 11 2t 6 5 11 3t 1 9 8t 11	3 5 3 3 1 9t 9t 10 4 7 2 10 5 2t	13 1 1 1 4 9t 1 4 1 12 6 3 7 12	1 11 2 8 10 11 11 11 12 7 9 7 11 2 1	7 3 5 5 5 2 2t 4 3 3 6 8 7 10 4t	6 8 11 11 5 5 12 9 9t 1 12 4 6 9t	11 10 4 7 6 6 5 6 12 8 11 12 8t 9t							
Points/g Points/g Points/g Points/g PG	jame j pct. b./gm b./gm ds/game game game ers/gm gm ouls/gm ne NENTS'	ne 1 ' STATI	2 2 2 6 112 112 1 1 2t 1 1 2 2 3t 10 5 112 4t STICS	10 12 9 10 7 8 9t 8 8 5 4 2 3 2t	5 4 10 4 9 4 2t 2 6 11 5 6 4 4t 4t	4 7 8 6 3 7 8 7 9t 2 9 1 111 4t	8 9 7 2 8 12 7 11 5 10 3 8 1 4t	12 6 12 9 11 2t 6 5 11 3t 1 9 8t 11	3 5 3 3 1 9t 9t 10 4 7 2 10 5 2t	13 1 1 1 4 9t 1 4 1 12 6 3 7 12	1 11 2 8 10 11 11 12 7 9 7 11 2 1	7 3 5 5 2 2t 4 3 3 6 8 7 10 4t	6 8 11 11 5 5 12 9 9t 1 12 4 6 9t TUL 11 12	11 10 4 7 6 6 5 6 12 8 11 12 8t 9t							
Points/g Points/g Points/g Points/g Points/g Poff. Rel Poff. Rel Points/g Points/g Points/g Poff. Rel Points/g Poff. Rel Points/g Poff. Rel Points/g Poff. Rel Points/g Points/g Poff. Rel Points/g Poff. Pof. Points/g Poff. Pof. Points/g Points/g Poff. Pof. Points/g	game j pct. b./gm eb./gm eb./game game game ers/gm gm ouls/gm ne NENTS'	ne 1 ' STATI:	2 2 6 12 12 12 1 2 1 2 3t 10 5 12 4t STICS	10 12 9 10 7 8 9t 8 8 5 4 2 3 2t	5 4 10 4 9 4 2t 2 6 11 5 6 4 4t	4 7 8 6 3 7 8 7 9t 2 9 1 11 4t IND 3	8 9 7 2 8 12 7 111 5 10 3 8 1 4t	12 6 12 9 11 2t 6 5 11 3t 1 9 8t 11	3 5 3 3 1 9t 9t 10 4 7 2 10 5 2t	13 1 1 1 4 9t 1 4 1 12 6 3 7 12 PHO 12 10	1 11 2 8 10 11 11 11 12 7 9 7 11 2 1	7 3 5 5 5 2 2t 4 3 3 6 8 7 10 4t	6 8 11 11 5 5 12 9 9t 1 12 4 6 9t	11 10 4 7 6 6 5 6 12 8 11 12 8t 9t							
Points/g Points/g Points/g Points/g PG	game j pct. b./gm b./gm bb/gm bb/gm glame game game grs/gm ne specification game grs/gm puls/gm ne	ne ' STAT!	2 2 2 6 112 112 1 1 2 2 1 1 2 2 3 3 1 1 1 0 5 5 1 2 4 4 1 STICS	10 12 9 10 7 8 9t 8 8 5 4 2 3 2t	5 4 10 4 9 4 2t 2 6 11 5 6 4 4t 4t CON 6 4 3 9	4 7 8 6 6 3 7 7 8 8 7 9t 2 9 9 1 111 4t IND 3 2 1 2 4 7 7	8 9 7 7 2 8 8 112 7 111 5 10 3 8 8 1 4t LA 8 8 7 9 8 8 10	12 6 12 9 11 2t 6 5 5 11 3t 1 9 8t 11	3 5 3 3 1 9t 9t 10 4 7 2 10 5 2t NY 4 6 10 9 4	13 1 1 1 4 9t 1 1 4 1 1 12 6 3 7 12 10 1 1 10 10 10 10 10 10 10 10 10 10 10	1 11 2 8 10 11 11 12 7 9 7 11 2 1	7 3 5 5 5 2 2t 4 3 3 6 8 8 7 10 4t	6 8 11 11 5 5 12 9 9t 1 12 4 6 9t TUL 11 12 11 12 11	11 10 4 7 6 6 6 5 6 12 8 11 12 8t 9t							
Points/g Points/g Points/g FG pct. FT pct. 3-pt FG Off. Rel Def. Ree Rebour Assists/ Steals/g Turnov Blocks/, Pers.Fc DO/gan OPPON Points/g FG pct. FT pct. 3-pt FG Off. Rel Def. Rel Def. Rel	jame i pct. b./gm ib/gm ib/gm ds/gan/game game gym suls/gm ne WENTS' agame i pct. b./gm	ne ' STATI	2 2 2 6 6 112 112 11 2 1 1 2 1 1 2 2 3 1 1 10 5 5 112 4 1 1 1 5 5 3 3 1 1 5 5 7 7	10 12 9 10 7 8 9 9 8 8 5 4 2 3 2 2 1 1 5 8 8 2 1 1 5 8 1 8 1 8 1 8 1 8 1 8 1 8 1 8 1 8	5 4 10 4 9 4 2t 2 6 6 111 5 6 6 4 4t 4t CCON 6 4 4 3 9 9 9	4 7 8 6 6 3 7 8 7 9t 2 9 1 111 4t IND 3 2 12 4 7 7 4	8 9 7 7 2 8 8 112 7 111 5 110 3 8 8 1 4 4t LA 8 8 7 9 8 110 8	12 6 12 9 11 2t 6 5 5 11 3t 1 9 8t 11 MIN 9 9 8 8 7 2 2 11	3 5 3 3 1 9t 9t 10 4 7 2 10 5 2t NY 4 6 10 9 4 3 3	13 1 1 1 4 9t 1 1 12 6 3 7 12 PHO 12 10 1 10 10 10 10 10 10 10 10 10 10 10 1	1 11 2 8 10 11 11 11 2 7 9 7 11 2 1	7 3 5 5 5 2 2 2t 4 3 3 6 8 7 10 4t SSEA 2 1 7 5 5 3 2 2 1 7 5 5 3 2 2 1 7 5 3 2 2 2 3 2 3 2 3 2 3 2 3 2 3 2 3 2 3	6 8 11 11 15 5 12 9 9t 1 12 4 6 9t 11 12 11 12 11 12 11 12 11 12 11 12 11 12 11 12	11 10 4 7 6 6 6 5 6 12 8 11 12 8t 9t WAS 1 3 5 2 1 1							
Points/c Points/c Points/c FG pct. FT pct. 3-pt FG Off. Rel Rebour Assists/ Steals/c Turnov Blocks/ Pers.FC DO/gan OPPON Points/c FG pct. FT pct. 3-pt FG Off. Rel Def. Re Rebour	jame i pct. b./gm b./gm b./gm ds/gan/game game game gm uuls/gm ne i pct. b./gm b./gm ds/game	ne ' STATE	2 2 2 6 6 112 112 1 1 2 1 1 2 2 3 1 1 1 0 5 5 1 1 2 4 1 1 1 5 5 3 3 1 1 5 5 7 7 7	10 12 9 10 7 8 9 8 8 5 4 2 2 3 2t	5 4 10 4 9 4 2t 2 2 6 6 11 5 6 6 4 4 4t CON 6 4 4 3 9 9 10	4 7 8 6 6 3 7 8 7 9t 2 9 1 11 4t IND 3 2 12 4 7 7 4 4 4	8 9 7 7 2 8 8 12 7 7 111 5 100 3 8 8 1 4t LA 8 8 7 9 8 8 10 8 9 9	12 6 12 9 11 2t 6 5 5 11 3t 1 9 8t 11 MIN 9 9 8 7 2 11 8	3 5 3 3 1 9t 9t 10 4 7 2 10 5 2t NY 4 6 10 9 4 3 3 3	13 1 1 1 4 9t 1 1 12 6 3 7 12 PHO 1 1 10 1 10 1 10 1 10 10 10 10 10 10 10	1 11 2 8 10 11 11 12 7 9 7 11 2 1	7 3 5 5 2 2 2t 4 3 3 6 8 7 10 4t 4 17 5 3 3 2 2 2 2 2 2 1 4 3 2 2 2 2 2 2 2 2 2 2 2 2 2 2 2 2 2 2	6 8 11 11 15 5 5 12 9 9t 1 12 4 6 9t TUL 11 12 11 12 11 12 11 11 12 11 11 12 11	11 10 4 7 6 6 6 5 12 8 11 12 8 9 9 1 3 5 2 1 1 3 5 2 1 1 1 1 1 1 1 1 1 1 1 1 1 1 1 1 1 1							
Points/c Points/c Points/c FG pct. FT pct. FT pct. S-pt FG Off. Rel Def. Re Rebour Assists/ Steals/c Turnov Blocks/ Pers. FC DO/gan OPPON G-ff pct. FT pct. S-pt FG Off. Rel Def. Re Rebour Assists/ Rel Rebour Assists/ Rel Rebour Assists/ Rel Resour	jame i pct. b./gm ds/game /game game ers/gm suls/gm ne i pct. b./gm ds/game	ne ' STATI :	2 2 2 6 6 12 12 12 1 1 2 1 1 2 2 3 3 1 10 0 5 5 12 2 4 1 10 5 5 3 3 1 1 5 5 7 7 7 7 10	10 12 9 10 7 8 9 8 8 5 4 2 3 2t	5 4 10 4 9 4 2t 2 2 6 6 11 5 6 4 4 4t CON 6 4 4 3 9 9 110 9	4 7 8 6 6 3 7 8 7 9t 2 9 1 111 4t IND 3 2 12 4 7 7 4 4 4 3	8 9 7 7 2 8 8 12 7 7 111 5 5 100 3 8 8 1 4 4 t LA 8 8 7 9 8 8 100 8 9 9 5	12 6 12 9 11 2t 6 5 5 11 3t 1 9 8t 11 11 9 8 8 7 2 11	3 5 3 3 1 9t 9t 10 4 7 2 10 5 5 2t NY 4 6 6 10 9 4 3 3 2 2	13 1 1 1 4 9t 1 4 1 12 6 3 7 12 10 12 10 12 10 12 12 10 12 12 10 12 10 12 10 12 10 12 10 12 10 12 10 12 10 12 10 12 10 12 10 10 10 10 10 10 10 10 10 10 10 10 10	1 11 2 8 10 11 11 11 12 7 9 7 11 12 1 1 1 1 1 1 1 1 1 1 1 1 1 1 1 1	7 3 5 5 5 2 2 2t 4 3 3 6 8 7 100 4t SEA 2 1 7 5 5 3 2 2 1 1 7 5 5 3 2 1 1 1 2 1 1 1 1 2 1 2 1 1 1 2 1 1 1 2 1 2 1 1 1 1 2 1 2 1	6 8 11 11 15 5 5 12 9 9 1 1 12 4 6 9 1 11 11 12 11 11 11 11 11 11	11 10 4 7 6 6 6 5 6 12 8 11 12 8 11 12 9 1 3 5 5 1 1 1 1 2 1 1 1 1 1 1 1 1 1 1 1 1 1							
Points/c Points/c Points/c Points/c FG pct. FT pct. 3-pt FG Off. Rel Def. Re Rebour Assists/ Steals/c Turnow Blocks/ Pers.Fc DO/gan OPPON Points/c FG pct. FT pct. 3-pt FG Off. Rel Def. Rel Rebour Assists/ Steals/c	jame i pct. b./gm b./gm ds/game game ers/gm gm ouls/gm e lents/gm hb./gm fb./gm ds/game	ne ' STATI !	2 2 2 6 6 112 112 1 1 2 1 1 2 2 3 1 1 1 0 5 5 1 1 2 4 1 1 1 5 5 3 3 1 1 5 5 7 7 7	10 12 9 10 7 8 9 8 8 5 4 2 2 3 2t	5 4 10 4 9 4 2t 2 2 6 6 11 5 6 6 4 4 4t CON 6 4 4 3 9 9 10	4 7 8 6 6 3 7 8 7 9t 2 9 1 11 4t IND 3 2 12 4 7 7 4 4 4	8 9 7 7 2 8 8 12 7 7 111 5 100 3 8 8 1 4t LA 8 8 7 9 8 8 10 8 9 9	12 6 12 9 11 2t 6 5 5 11 3t 1 9 8t 11 MIN 9 9 8 7 2 11 8	3 5 3 3 1 9t 9t 10 4 7 2 10 5 2t NY 4 6 10 9 4 3 3 2 2 2	13 1 1 1 4 9t 1 1 12 6 3 7 12 PHO 1 1 10 1 10 1 10 1 10 10 10 10 10 10 10	1 11 2 8 10 11 11 12 7 9 7 11 2 1	7 3 5 5 2 2 1 4 3 3 6 8 7 10 4 1 7 5 5 3 2 2 1 7 7 5 5 3 2 1 7 5 5 3 2 2 1 7 5 3 2 2 2 1 3 2 2 2 1 3 2 2 2 2 2 1 3 2 2 2 2	6 8 11 11 15 5 12 9 9t 1 12 4 6 9t 111 12 11 12 11 11 12 11 11 12 11 11 12	11 10 4 7 6 6 6 5 12 8 11 12 8 9 9 1 3 5 2 1 1 3 5 2 1 1 1 1 1 1 1 1 1 1 1 1 1 1 1 1 1 1							
Points/c Poi	Jame prot. b./gm b./gm dyame game game game spers/gm guls/gm uuls/gm e spect. b./gm b./gm dds/game game game game game game game game	ne ' STATI	2 2 2 6 6 12 112 1 1 2 1 1 2 2 1 1 1 2 2 1 1 1 0 5 5 12 4 1 1 1 0 5 5 12 4 1 1 1 0 5 5 3 1 1 5 5 7 7 7 1 1 1 1 1 1 3 3 1 1 1 1 1 1 1 1 1	10 12 9 10 7 8 8 8 5 4 4 2 3 2t CHI 5 8 8 6 8 8 5 6 8 8 1 8 8 5 6 8 8 8 8 8 8 8 8 8 8 8 8 8 8 8 8	5 4 10 4 9 4 2t 2 6 11 5 6 4 4t 4t CCON 6 4 4 3 9 9 10 9 6 9 2	4 7 8 6 6 3 7 9t 2 9 1 11 4t INID 3 2 12 4 7 7 4 4 4 3 7 1 1 5t	8 9 7 2 8 112 7 7 111 5 10 3 8 8 1 4t LA 8 8 7 9 8 8 110 8 9 9 5 5 5 111 1 1	12 6 12 9 11 2t 6 5 11 3t 1 9 8t 11 MIN 9 9 8 8 7 2 11 8 8 7 3 4 12	3 5 3 3 1 9t 9t 10 4 7 2 10 5 2t NYY 4 6 6 10 9 4 3 3 3 2 2 2 6 6 8	13 1 1 1 4 9t 1 4 1 1 2 6 3 7 12 10 12 10 12 10 12 10 12 10 12 12 10 12 12 10 12 10 12 10 12 10 12 10 12 10 12 10 12 10 12 10 12 10 12 10 12 10 12 10 12 10 12 10 12 10 10 10 10 10 10 10 10 10 10 10 10 10	1 11 2 8 10 11 11 12 7 9 7 11 2 1 SA 7 11 6 6 6 6 6 6 8 8 10 3	7 3 5 5 2 2 1 4 3 3 3 6 8 8 7 10 4t SEA 2 1 7 5 5 3 2 2 2 1 1 1 8 7 7	6 8 111 111 5 5 12 9 9 9t 1 12 4 6 9t 111 12 111 112 111 112 111 112 110 112 110 110	11 10 4 7 6 6 6 5 5 6 12 8 11 12 8t 9t WAS 1 3 5 2 1 1 4 9 7 7 9							
Points/c points/c points/c FT pct. 3-pt FG 0ff. Red 0ff.	jame j pct. b./gm b./gm gdame game game game spame sp	ne ' STATI:	2 2 2 6 6 112 112 12 11 1 2 2 3 11 10 5 5 112 4 11 10 5 5 112 3 11 10 10 5 112 11 11 11 11 11 11 11 11 11 11 11 11	10 12 9 10 7 8 9 10 8 8 5 4 2 3 2 1 5 6 8 8 5 6 8 7 8 8 8 8 7 8 8 8 8 8 8 9 1 8 8 8 8 8 8 8 8 8 8 8 8	5 4 10 4 9 4 2t 2 6 11 5 6 6 4 4 4t 4t CON 6 4 4 3 9 9 10 9 6 9	4 7 8 6 6 3 7 8 8 7 9t 2 9 1 11 4t INID 3 2 12 4 4 4 4 3 3 7 1 5 t 3	8 9 7 2 8 12 7 7 111 5 5 10 3 8 8 1 4t LA 8 7 9 8 8 10 8 9 5 5 5 11 1 10	12 6 12 9 11 2t 6 5 5 11 3t 1 9 8t 11 1	3 5 3 3 1 9t 9t 10 4 7 2 10 5 2t NY 4 6 6 10 9 4 3 3 2 2 2 6 8 8 12	13 1 1 1 4 9t 1 1 4 1 1 2 6 3 7 12 10 1 1 10 1 1 1 1 1 1 1 1 1 1 1 1 1	1 11 2 8 10 11 11 11 12 7 9 7 11 2 1 8 8 10 11 11 11 2 1 1 6 6 6 6 6 6 6 6 6 7 1 1 1 6 6 6 6 6	7 3 5 5 2 2t 4 3 3 6 6 8 7 10 4t SEA 2 1 7 5 3 2 2 2 1 1 1 8 7 9	6 8 111 111 5 5 112 9 9t 1 124 6 9t 111 112 111 112 111 112 12 11 117 117 1	11 10 4 7 6 6 5 5 6 12 8 11 1 12 8t 9t WAS 1 1 3 5 2 1 1 1 4 9 7 7 9 2 2							
Points/c Points/c Points/c FT pct. 3-pt FG Mebour Assists. Steals/c Pers. Fc Off. Rel Dolfgan Dolfgan Dolfgan Dolfgan Def. Rebour Assists. Turnov Dolfgan Dolf	jame s pct. b./gm b./gm ds/game game game gm suls/gm suls/gm e spect. b./gm ds/game game spect. b./gm ds/game game spect. b./gm ds/game game spect. b./gm suls/game game spect. b./gm suls/game game	ne 'STATI	2 2 2 6 6 112 11 2 11 2 11 1 2 2 3 11 10 5 5 11 2 4 11 STICS ATL The state of the	10 12 9 10 7 8 9 18 8 5 4 2 3 3 2t CHI 5 8 8 5 8 5 8 5 8 5 8 5 8 8 5 8 8 5 8 8 6 8 8 7 8 8 8 8 8 8 8 8 8 8 8 8 8 8	5 4 10 4 9 4 2t 2 6 6 11 5 6 4 4 4t CON 6 4 4 3 9 9 10 9 6 9 2 6 3t	4 7 8 6 6 3 7 8 7 9t 2 9 1 111 4t IND 3 2 12 4 7 4 4 4 3 7 7t	8 9 7 7 2 8 112 7 7 111 5 110 3 8 8 1 1 4t LA 8 8 7 9 8 110 8 9 9 5 5 5 11 1 10 3t 110	12 6 12 9 11 31 1 9 8t 11 1	3 5 3 3 1 9t 9t 10 4 7 2 10 5 5 2t NY 4 6 6 10 9 4 4 3 3 2 2 2 6 8 8 12 12	13 1 1 1 4 9t 1 4 1 1 2 6 3 7 12 10 12 10 12 10 12 10 12 10 12 12 10 12 12 10 12 10 12 10 12 10 12 10 12 10 12 10 12 10 12 10 12 10 12 10 12 10 12 10 12 10 12 10 12 10 10 10 10 10 10 10 10 10 10 10 10 10	1 11 2 8 10 11 11 12 7 9 7 11 2 1 5 6 6 6 6 6 6 8 10 3 11 11 11 6 6 6 6 7	7 3 5 5 2 2 1 4 3 3 3 6 8 8 7 10 4t SEA 2 1 7 5 5 3 2 2 2 1 1 1 8 7 7	6 8 111 111 5 5 12 9 9 9t 1 12 4 6 9t 111 12 111 112 111 112 111 112 110 112 110 110	11 10 4 7 6 6 6 5 5 6 12 8 11 12 8t 9t WAS 1 3 5 2 1 1 4 9 7 7 9							
Points/c Points/c Points/c FT pet. 3-pt FG Off. Rel Def. Re Rebour Assists Stearing OPPOM Points/c FG pet. FT pet. 3-pt FG DO/gan Encoder FT pet. Stearing FT pet. Stearing	jame pot. b./gm bb/gm ds/game gm uuls/gm ers/gm gm uuls/gm ne NENTS' jpct. b./gm ds/game game ers/gm gm uuls/game ne NATIO	' STATI! nne	2 2 2 6 6 112 11 1 2 21 1 1 2 21 1 1 2 2 31 1 10 5 5 11 2 41 1 1 5 5 11 2 41 1 1 1 1 1 1 1 1 1 1 1 1 1 1 1 1	10 12 9 10 7 8 9 9 18 8 8 5 4 4 2 3 2 1 1 5 8 8 5 6 8 8 4 5 5 1 1 1 1 1 1 1 1 1 1 1 1 1 1 1 1 1	5 4 10 4 9 4 2t 2 6 6 11 5 6 6 4 4 4t CON 6 4 4 3 9 9 9 10 9 6 9 2 6 3 3t STATIST	4 7 8 6 6 3 7 8 7 7 8 7 7 8 7 9 t 2 9 9 t 1 111 4t INID 3 2 2 1 4 4 7 7 4 4 4 3 7 7 1 5 t 3 7 7 t ICCS, RA	8 9 7 7 2 8 8 12 7 7 11 5 5 10 3 8 8 1 4t LA 8 7 7 9 8 110 8 9 5 5 5 11 1 1 10 3 1 1 10 3 1 10 10 10 10 10 10 10 10 10 10 10 10 1	12 6 12 9 11 2 16 6 5 11 3 1 1 9 8 1 11 1	3 5 3 3 1 9t 9t 10 4 7 2 10 5 2t NY 4 6 6 10 9 9 4 3 3 2 2 2 6 6 8 12 12 12	13 1 1 1 1 4 9t 1 1 12 6 3 7 12 10 12 10 12 12 12 12 4 5 7 7 12 12 14 15 16 17 17 18 18 18 18 18 18 18 18 18 18 18 18 18	1 11 2 8 10 11 11 11 2 7 9 7 11 2 1 1 5 6 6 6 6 6 6 8 10 3 11 11 11 11 11 11 11 11 11 11 11 11 1	7 3 5 5 5 5 2 2 2t 4 3 3 3 6 8 7 7 10 4t SEA 2 1 7 5 5 3 2 2 2 1 1 1 8 7 9 2	6 8 111 111 5 5 12 9 9t 1 12 4 6 9t 111 12 111 112 110 7 3t 111 12 2 10 7 3t 111 11 12 11 11 12 11 11 12 11 11 12 11 11	11 10 4 7 6 6 5 5 6 12 8 11 12 8t 9t WAS 1 3 5 2 1 1 4 9 7 7 9 2 1 1							
Points/c Points/c Points/c Points/c FT pct. FC pct. FT pct. FC pct. FT pct. FC	jame s pct. b./gm b./gm ds/game game gm suls/game	one 'STATI	2 2 2 6 6 112 1 1 1 1 2 2 1 1 2 2 3 1 1 0 5 5 12 4 1 1 1 0 5 5 12 4 1 1 1 1 3 1 1 5 5 7 7 7 7 1 1 1 1 1 1 7 1 1 1 7 1 1 5 5 5 5	10 12 9 10 7 8 9 9 18 5 4 2 3 2 1 5 6 8 4 5 5 6 8 4 5 1 8 8 5 6 8 8 8 8 8 8 8 8 8 8 8 8 8 8 8 8	5 4 10 4 9 4 2t 2 6 6 11 5 6 6 4 4 4t CON 6 4 4 3 9 9 10 9 6 9 2 2 6 3t STATIST 6	4 7 8 8 6 3 7 7 8 7 7 8 2 9 9 1 111 4t IND 3 2 112 4 4 7 7 4 4 4 3 3 7 7 1 5 5 1 3 7 7 1 7 1 5 1 2 2 2 2 9 1 1 1 1 1 2 2 2 2 3 7 7 1 2 2 2 2 3 7 7 1 2 2 2 2 3 7 7 1 2 2 2 2 3 7 7 1 2 2 2 2 3 7 7 1 2 2 2 2 3 7 7 1 2 2 2 2 3 7 7 1 2 2 2 2 3 7 7 1 2 2 2 2 3 7 7 1 2 2 2 3 7 7 1 2 2 2 2 3 7 7 1 2 2 2 2 3 7 7 1 2 2 2 2 3 7 7 1 2 2 2 2 3 7 7 1 2 2 2 2 3 7 7 1 2 2 2 2 3 7 7 1 2 2 2 2 3 2 3 7 1 2 2 2 2 3 2 3 7 1 2 2 2 2 3 2 3 2 2 2 3 2 3 2 2 2 2 2 2	8 9 7 7 2 8 112 7 111 5 5 100 3 8 8 1 4t LA 8 7 9 8 8 10 8 9 5 5 5 11 1 1 10 3t 110 110 110 110 110 110 110 110 110 11	12 6 12 9 11 12 16 6 5 11 3 t 1 9 8 t 11 1	3 5 3 3 1 9t 9t 10 4 7 2 10 5 2t NY 4 6 10 9 4 3 3 3 2 2 2 6 8 8 12 12 AGUE 4	13 1 1 1 1 4 9t 1 1 1 2 6 3 7 12 10 1 1 10 1 1 2 10 1 1 2 1 1 1 1 7 1 1 1 1 1 1 1 1 1 1 1 1	1 11 2 8 10 11 11 12 7 9 7 7 11 2 1 1 5 6 6 6 6 6 6 8 10 3 11 11 11 11 11 11 11 11 11 11 11 11 1	7 3 5 5 5 2 2 2 1 4 3 3 3 6 8 7 7 10 4 t SEA 2 1 7 5 3 2 2 2 1 1 1 8 7 7 9 2 2 1	6 8 111 111 5 5 122 9 9 1 1 12 4 6 6 9 1 11 12 11 11 12 2 11 11 12 2 11 11 12 2 11 11	11 10 4 7 6 6 5 5 6 112 8 111 12 8t 9t WAS 1 3 5 2 1 1 4 4 9 7 7 9 2 1 1 3 3 3							
Points/c Points/c Points/c FT pet. 3-pt FG Off. Rel Def. Re Rebour Assists Stearing OPPOM Points/c FG pet. FT pet. 3-pt FG DO/gan Encoder FT pet. Stearing FT pet. Stearing	jame i pct. b./gm b./gm ids/gang game ers/gm gm gm gm unls/game spect. b./gm bb/gm ds/game ers/gm game bb/gm ds/game game ers/gm ne NATIO ne/diff. b. Pct.	one 'STATI:	2 2 2 6 6 112 11 1 2 21 1 1 2 21 1 1 2 2 31 1 10 5 5 11 2 41 1 1 5 5 11 2 41 1 1 1 1 1 1 1 1 1 1 1 1 1 1 1 1	10 12 9 10 7 8 9 9 18 8 8 5 4 4 2 3 2 1 1 5 8 8 5 6 8 8 4 5 5 1 1 1 1 1 1 1 1 1 1 1 1 1 1 1 1 1	5 4 10 4 9 4 2t 2 6 6 11 5 6 6 4 4 4t CON 6 4 4 3 9 9 9 10 9 6 9 2 6 3 3t STATIST	4 7 8 6 6 3 7 8 7 7 8 7 7 8 7 9 t 2 9 9 t 1 111 4t INID 3 2 2 1 4 4 7 7 4 4 4 3 7 7 1 5 t 3 7 7 t ICCS, RA	8 9 7 7 2 8 8 12 7 7 11 5 5 10 3 8 8 1 4t LA 8 7 7 9 8 110 8 9 5 5 5 11 1 1 10 3 1 1 10 3 1 10 10 10 10 10 10 10 10 10 10 10 10 1	12 6 12 9 11 2 16 6 5 11 3 1 1 9 8 1 11 1	3 5 3 3 1 9t 9t 10 4 7 2 10 5 2t NY 4 6 6 10 9 9 4 3 3 2 2 2 6 6 8 12 12 12	13 1 1 1 1 4 9t 1 1 12 6 3 7 12 10 12 10 12 12 12 12 4 5 7 7 12 12 14 15 16 17 17 18 18 18 18 18 18 18 18 18 18 18 18 18	1 11 2 8 10 11 11 11 2 7 9 7 11 2 1 1 5 6 6 6 6 6 6 8 10 3 11 11 11 11 11 11 11 11 11 11 11 11 1	7 3 5 5 5 5 2 2 2t 4 3 3 3 6 8 7 7 10 4t SEA 2 1 7 5 5 3 2 2 2 1 1 1 8 7 9 2	6 8 111 111 5 5 12 9 9t 1 12 4 6 9t 111 12 111 112 110 7 3t 111 12 2 10 7 3t 111 11 12 11 11 12 11 11 12 11 11 12 11 11	11 10 4 7 6 6 5 5 6 12 8 11 12 8t 9t WAS 1 3 5 2 1 1 4 9 7 7 9 2 1 1							
Points/c Poi	jame pct. b./gm bb/gm dds/gan dds/gan gm gm gm uuls/gm ne HENTS' pct. b./gm dds/gan ggm gm uuls/gmm ne NATIO ne/dft. bb./gm he/dft. bb./ft. bb./ft.	ne ' STATI! nne	2 2 2 6 6 12 1 12 1 1 2 1 1 2 2 3 1 10 5 5 12 4 4 1 10 5 3 3 1 1 1 5 7 7 7 10 11 1 3 3 11 1 7 7 1 10 M/OPPC 5 2	10 12 9 10 7 8 8 91 8 8 5 4 2 3 2 2 11 8 5 5 6 8 8 2 11 8 5 5 6 8 8 2 11 8 8 7 8 8 9 10 10 10 10 10 10 10 10 10 10 10 10 10	5 4 10 4 9 4 2t 2 6 11 5 6 4 4t 4t CON 6 4 4 3 3 9 9 10 9 6 9 2 6 3t 5TATIST 6 6 6	4 7 7 8 8 6 6 3 7 7 8 7 9 9 2 9 9 1 111 4 4 4 4 3 7 7 1 5 1 5 3 7 7 1 CICS, RAF	8 9 7 7 2 8 112 7 7 111 5 10 3 8 8 1 1 4t LA 8 8 7 9 8 8 10 8 8 9 5 5 5 111 1 10 3t LNK WIT 112	12 6 12 9 11 12 16 6 5 11 1 3t 1 9 8t 11 1 9 8t 7 2 11 8 8 7 3 4 4 12 4 3t 11 1 1 4	3 5 3 3 1 9t 9t 10 4 7 2 110 5 2t NYY 4 6 6 110 9 4 3 3 3 2 2 2 6 8 8 12 12 AGUE 4 9 9	13 1 1 1 1 4 9t 1 1 12 6 3 7 12 10 12 10 12 12 12 12 4 5 7 7 12	1 11 2 8 10 11 11 11 12 7 9 7 11 2 1 1 1 1 1 1 1 1 1 1 1 1 1 1 1 1	7 3 5 5 5 5 2 2 2t 4 3 3 3 6 8 7 10 4t SEEA 2 1 7 5 5 3 2 2 2 1 1 1 8 8 7 9 2 2	6 8 111 111 5 5 12 9 9 91 1 12 4 6 91 111 112 111 112 110 7 7 31	111 10 4 7 6 6 6 5 6 112 8 111 12 8 1 9 1 1 3 5 2 1 1 1 4 9 7 7 9 2 1 1 3 3 3							

The Fever has been among the WNBA's top three scoring defenses (points per game) in every season since 2005.

WNBA INDIVIDUAL STATISTICS

SCORING AVERAGE	G	FG	FT	PTS	AVG	ASSISTS PER GAME	G AST AVG
Taurasi, Pho.	31	200	152	631	20.4		32 220 6.9
Taurasi, Pho.	31	212	198	702	22.6		33 190 5.8
Pondexter, N.Y.	34	254	157	729	21.4		33 184 5.6
	34	246	191	716	21.4		32 172 5.4
McCoughtry, Atl.							
Jackson, Sea.	32	220	162	656	20.5		32 161 5.0
Catchings, Ind.	34	207	157	618	18.2		34 165 4.9
Fowles, Chi.	34	228	149	606	17.8		33 159 4.8
Castro Marques, Atl.	34	220	89	575	16.9		31 146 4.7
Augustus, Min.	25	176	34	422	16.9		34 160 4.7
Thompson, L.A.	33	198	95	548	16.6	Wright, Sea.	34 154 4.5
Langhorne, Was.	34	221	112	555	16.3	Montgomery, Ct.	34 138 4.1
Taylor, Pho.	32	173	117	509	15.9	Harding, Was.	34 137 4.0
Dupree, Pho.	34	231	73	535	15.7	Catchings, Ind.	34 135 4.0
Charles, Ct.	34	206	116	528	15.5		34 130 3.8
Milton-Jones, L.A.	34	193	110	522	15.4		34 118 3.5
Young, S.A.	34	216	79	521	15.3		34 115 3.4
Hammon, S.A.	32	159	97	484	15.1		34 111 3.3
Currie, Was.	34	146	150	479	14.1		30 94 3.1
Cash, Sea.	34	161	113	470	13.8		34 105 3.1
Douglas, Ind.	34	170	59	467	13.7		
Holdsclaw, AtlS.A.	29	162	58	393	13.6	,	34 96 2.8
Montgomery, Ct.	34	158	71	453	13.3	Prince, Chi.	34 92 2.7
Lyttle, Atl.	32	162	87	411	12.8		
Whalen, Min.	33	134	133	416	12.6		FG FGA PCT
de Souza, Atl.	34	190	41	421	12.4	Dupree, Pho.	231 348 .664
Harding, Was.	34	157	82	411	12.1	Langhorne, Was.	221 375 .589
Bonner, Pho.	32	132	100	383	12.0	Fowles, Chi.	228 392 .582
Robinson, Tul.	34	145	92	405	11.9	Snow, S.A.	144 251 .574
Houston, Min.	34	153	50	402	11.8	de Souza, Atl.	190 333 .571
Gruda. Ct.	28	111	98	322	11.5	Braxton, TulPho.	146 283 .516
Brunson, Min.	30	117	106	340	11.3		140 274 .511
Wright, Min.	34	139	68	378	11.1		173 340 .509
Bird, Sea.	33	135	36	365	11.1		216 431 .501
Jones, Ct.	30	139	39	323	10.8		128 256 .500
Perkins, Chi.	34	145	35	363	10.7		162 328 .494
McWilliams-Frank, N.Y.	34	140	76	362	10.7		111 226 .491
	34	140					
Snow, S.A.			64	352	10.4		
Quinn, L.A.	34	137	38	347	10.2	3.,	207 428 .484
Little, Sea.	34	128	81	345	10.1		162 335 .484
White, Ct.	34	121	52	343	10.1		254 526 .483
Braxton, TulPho.	35	146	55	348	9.9	Pierson, TulN.Y.	125 261 .479
	_						
REBOUNDS PER GAME	G	OFF	DEF	TOT	AVG		3FG 3GA PCT
Charles, Ct.	34	129	269	398	11.7		72 148 .486
Brunson, Min.	30	120	190	310	10.3	Catchings, Ind.	47 105 .448
Fowles, Chi.	34	74	264	338	9.9	Currie, Was.	37 83 .446
Lyttle, Atl.	32	102	214	316	9.9	Taylor, Pho.	46 104 .442
Langhorne, Was.	34	98	232	330	9.7	Pondexter, N.Y.	64 149 .430
de Souza, Atl.	34	96	187	283	8.3	Crossley, Tul.	57 135 .422
Jackson, Sea.	32	89	175	264	8.3	Thorn, Chi.	42 100 .420
Dupree, Pho.	34	75	182	257	7.6	Cash, Sea.	35 86 .407
Catchings, Ind.	34	57	185	242	7.1		35 87 .402
Anosike, Min.	31	82	130	212	6.8		41 102 .402
Black, Tul.	34	85	137	222	6.5		59 148 .399
Thompson, L.A.	33	63	143	206	6.2		66 167 .395
Snow, S.A.	34	52	158	210	6.2		68 174 .391
	32	52 67					
Bonner, Pho.	34		129 138	196 203	6.1		69 177 .390 38 101 .376
Cash, Sea.	٠.	65			6.0		
McCarville, N.Y.	34	66	134	200	5.9	Taurasi, Pho.	80 214 .374
McWilliams-Frank, N.Y.	34	74	110	184	5.4		
Holdsclaw, AtlS.A.	29	51	104	155	5.3		
Young, S.A.	34	44	134	178	5.2		
T. Smith, Pho.	34	33	144	177	5.2		
Little, Sea.	34	72	104	176	5.2		
Sutton-Brown, Ind.	34	69	105	174	5.1		
Jackson, N.YTul.	34	54	118	172	5.1		

WNBA INDIVIDUAL STATISTICS

FREE THROW PCT.	FT	FTA	PCT
Hammon, S.A.	97	101	.960
Dupree, Pho.	73	78	.936
Taurasi, Pho.	198	217	.912
Jackson, Sea.	162	178	.910
Whalen, Min.	133	148	.899
Taylor, Pho.	117	131	.893
Pondexter, N.Y.	157	176	.892
Currie, Was.	150	171	.877
Thompson, L.A.	95	109	.872
Milton-Jones, L.A.	110	127	.866
Montgomery, Ct.	71	83	.855
Catchings, Ind.	157	185	.849
Wright, Sea.	76	90	.844
Bonner, Pho.	100	119	.840
Ferdinand-Harris, L.	52	62	.839
Douglas, Ind.	59	71	.831
Pierson, TulN.Y.	67	81	.827
McWilliams-Frank, N.	76	92	.826
January, Ind.	71	86	.826
Penicheiro, L.A.	59	72	.819
STEALS PER GAME	G :	STL A	VG
Catchings, Ind.	34	77 2.	.26
Anosike, Min.	31 6	62 2	.00
McCoughtry, Atl.	34 (66 1.	.94
Lyttle, Atl.	32 5	55 1.	.72
Perkins, Chi.	34 5	56 1.	.65
Little, Sea.	34 5	55 1.	.62
Mitchell, N.Y.	34 5	55 1.	.62
Prince, Chi.	34 5	55 1.	.62
White, Ct.	34 5	54 1.	.59
Young, S.A.	34 5	54 1.	.59
Robinson, Tul.	34 5	53 1.	.56
Bird, Sea.	33 5	50 1.	.52
Holdsclaw, AtlS.A.	29	43 1.	.48
Taylor, Pho.	32	47 1.	.47
Hornbuckle, TulMin	28	41 1.	.46
Currie, Was.	34	49 1.	.44
Bevilagua, Ind.	34	48 1.	.41
Whalen, Min.	33 4	46 1.	.39
Harding, Was.	34	47 1.	.38
McWilliams-Frank, N	34	47 1.	.38
Montgomery, Ct.	34	47 1.	.38
Douglas, Ind.	34	46 1.	.35
McCarville, N.Y.	34	46 1.	.35
iccarville, iv. i .	34 4	40 1.	.33

The only team in history with four players having 50 or more steals, the '09 Fever broke its own mark for steals by a team.

WNBA COURT DIAGRAM THE COLORS OF THE LAME BYENGER MARKS AND NEUTRAL ZONE MARKS SHALL CONTRAST WITH THE COLOR OF THE BOUNDITY LINES. AND SPACES 9 FT RADIUS OUTSIDE 14 IN LINES SET RADIUS JOUTSIDE OPTIMUM LENGTH 84 FEET DIVISION 2 FT RADIUS INSIDE 2 IN LINE 6 FT RADIUS OUTSIDE 2 IN WIDE X 3 FT HIGH Preferably 10ff unobstructed space outside MINIMUM of 3FT 19 FEE

72" WIDE

OPTIMUM WIDTH 50 FEET, INSIDE SIDELINES

WNBA PLAYOFFS FORMAT

The top four teams from each conference will qualify for the 2011 WNBA Playoffs. The first and fourth-place teams, and the second and third-place teams, will each play a best-of-three conference semifinal series. The winners of the semifinal series in each conference will then play in a best-of-three conference final.

TIEBREAKER PROCEDURE

The following tiebreak procedure shall be used to break ties for playoff eligibility, home court advantage and draft order. In determining draft order, non-playoff teams will always select before playoff teams.

TWO-WAY TIE BETWEEN TEAMS IN THE SAME CONFERENCE

- 1. Better record in head-to-head games
- 2. Better winning percentage in own conference
- 3. Better winning percentage against all teams with .500 or better record at the end of the season
- 4. Better point differential in games head-to-head
- 5. Coin toss

TWO-WAY TIE BETWEEN TEAMS IN THE DIFFERENT CONFERENCE

In order to break a tie, the following criteria will be utilized in the order set forth:

- 1. Better record in head-to-head games
- 2. Better winning percentage against teams in the opposite conference
- 3. Better winning percentage against all teams with .500 or better record at the end of the season
- 4. Better point differential in games head-to-head
- 5. Coin toss



As many teams as possible will be eliminated at each step. As soon as one or more teams are eliminated at any step, the process must begin again from step (1).

- 1. Better winning percentage among all head-to-head games involving tied teams
- 2. Better winning percentage against teams in own conference (if all teams are from the same conference) or better record against teams in the opposite conference (if one or more teams are in different conferences)
- 3. Better winning percentage against all teams with .500 or better record at the end of the season
- 4. Better point differential in games involving tied teams
- 5. Coin toss

SCHEDULING

Conference Semifinals

The first and second place teams in each conference will have home court advantage in the Conference Semifinals and will host Game 1 and, if necessary, Game 3 of the series.

Conference Finals

The team with the better regular season record will have home court advantage in the Conference Finals and will host Game 1 and, if necessary, Game 3 of the series.

WNBA Finals

The team with the better regular season record will have home court advantage in the WNBA Finals. The championship series will be played in a 2-2-1 format with the higher seed hosting the first two games and the final game, if necessary.

