CHICAGO SKY



**2011 MEDIA GUIDE** 

**ARE YOU GAME?** 

# **SKY TABLE OF CONTENTS**

The Players

24-41

<b>GENERAL INFORMATIO</b>	DN	2010 REGULAR SEA	SON	<b>2010 WNBA REVIEW</b>				
Spotters Chart	3	REVIEW		Regular Season	78			
2011 Season Schedule	4	Regular Season Stats	42	Individual Leaders	79			
Sky General Info/Training Facility	5	Season Notes	42	Team/Opponent Stats	80			
Allstate Arena	6	2011 & 2010 Transactions	43	Team/Opponent Stats/Game	81			
2011 Season Roster	7	Game by Game Results	43	Playoffs	82			
In-Game Entertainment	8	Game by Game Stats	44	,				
Sky in the Community	9	Individual & Team Highs	46					
Sky Cares	10	Sky Individual Highs-Team Highs 8						
WNBA Cares	11	Opponent Individual Highs-	x LOWS 47					
		Team Highs & Lows	48	THE OPPONENTS				
		Game Leaders	49					
FRONT OFFICE		danie Educio	10	Atlanta	84-85			
THOMI OFFICE				Connecticut	86-87			
Chicago Sky Directory	13			Indiana	98-89			
Michael Alter	14	SKY HISTORY		Los Angeles	90-91			
Margaret Stender	15		E4	Minnesota	92-93			
Adam Fox	16	Franchise Firsts	51	New York	94-95			
Front Office	17	Draft History	52	Phoenix	96-97			
		Honor Roll/All-Time Records	53	San Antonio	98-99			
		Leaders by Year	54-55	Seattle	100-101			
		All-Time Transactions	56	Tulsa	102-103			
<b>COACHES &amp; TRAINERS</b>	5	2009 Stats	57	Washington	104-105			
Pokey Chatman	19	2009 Game by Game Results	58					
Jeff House	20	2008 Stats	59					
Christie Sides	21	2008 Game by Game Results	60					
Ann Crosby	22	2007 Stats	61	MEDIA/WNBA				
Michelle Kania	22	2007 Game by Game Results	62	INFORMATION				
	23	2006 Stats	63					
Team Physicians	20	2006 Game by Game Results	64	Sky Broadcast Team	107			
		WNBA History	65-68	Chicago Sky Media Outlets	108			
		WNBA Timeline	69-76	WNBA Directory/PR Contacts	109			
2011 CHICAGO SKY T	EAM			2011 WNBA Officiating Staff	110			

# **GENERAL INFORMATION**

SPOTTERS CHART 2011 SEASON SCHEDULE SKY GENERAL INFO/TRAINING FACILITY ALLSTATE ARENA 2011 PRESEASON ROSTER IN-GAME ENTERTAINMENT SKY IN THE COMMUNITY SKY CARES WNBA CARES

# **SPOTTERS CHART**



ANGIE BJORKLUND #25 Guard/Forward



DOMINIQUE CANTY #3 Guard



SYLVIA FOWLES #34



CATHRINE KRAAYEVELD #33 Forward



EPIPHANNY PRINCE #10 Guard



MICHELLE SNOW #2 Forward/Center



CAROLYN SWORDS #30 Center



ERIN THORN #5 Guard



COURTNEY
VANDERSLOOT #21
Guard



LINDSAY WISDOM-HYLTON #14 Forward



TAMERA YOUNG #1 Forward

# **2011 SKY SEASON SCHEDULE**





## **AUGUST** t t W s **@NY** 11am 12 MIN\* 13 IND\* @CON 19 20 @WAS 18 **@SA\*** 2pm ATL\* 7pm 25 26 WAS\* NY\* @NY\*



HOME HOME PRE-SEASON
AWAY AWAY PRE-SEASON
WNBA ALL-STAR GAME

All game times listed are Central Daylight Time.
Schedule is subject to change.

All Sky home games played at
Allstate Arena
6920 Mannheim Rd.
Rosemont, IL 60018

Chicago Sky broadcast schedule
\* Indicates games on CN100
+ Indicates games on ESPN2

For full broadcast schedule visit website.
All games webcast at www.chicagosky.net

# **SKY GENERAL INFORMATION**

## **SKY OFFICE ADDRESS**

20 W. Kinzie St. Suite 1200 Chicago, IL 60654 Telephone: 312-828-9550 Website: www.chicagosky.net

## SKY TRAINING FACILITY

Sachs Recreation Center

## **TEAM COLORS**

Sky Blue, Yellow and White



## **TELEVISION**

Comcast CN100

## **PA ANNOUNCER**

Ray Clay

## TV PLAY-BY-PLAY:

**Brent Stover** 

## **TV COLOR:**

Patricia Babcock McGraw

## **SKY TICKET INFO:**

312-994-5978 or 866-SKY-WNBA

## **SKY TRAINING FACILITY**

WNBA Draft	April 11
Training Camp Start	May 15
Media Day	May 17
Pre-Season Games Start	May 24
Last Date for Pre-Season Games	May 31
Final Roster Cut-Down	June 2
Opening Day	June 10
All-Star Game	July 23
End of Regular Season Septe	ember 11
Playoffs Begin Septe	ember 15
Last Possible Finals Date Oc	ctober 12

## **SKY TRAINING FACILITY**

Sachs Recreation Center, facility of the Deerfield Park District, is a 100,000-square-foot community fitness center that was fully renovated in 2009. It boasts such amenities as basketball courts, tennis courts, weight rooms, a four-lane 160-meter track with elevated turns, lap pool, whirlpool, sauna, and spacious locker rooms. Open to the public, Sachs Recreation Center is located at 455 Lake-Cook Road, just west of Waukegan Road in Deerfield, Illinois,

# **ALLSTATE ARENA**

## **ALLSTATE ARENA FACTS**

- >> 6920 Mannheim Rd, Rosemont, IL 60018
- 2nd highest concert ticket sale venue in the US, with more than 1.5 million visitors and 150 events annually
- Ranked #12 venue worldwide based on ticket sales
- >> World-class professionalism, cleanliness, service and quality
- >> Received \$30 million facelift beginning in 1999
- Home of the Chicago Sky, Chicago Rush, Chicago Wolves and DePaul University mens basketball team
- Sky seating capacity over 7,000 expandable to 18,500

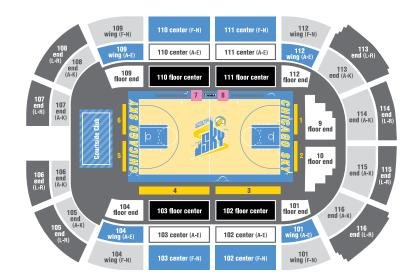
## ALLSTATE ARENA BENEFITS

- >>> Very accessible, close to CTA Blue Line and major highways
- Plenty of parking with easy access to building
- >>> State-of-the-art audio and visual systems, with center-hung screen and scoreboard
- >>> Comfortable padded seats, many with cupholders
- » Big, wide, bright concourse, easy access to concessions, restrooms and merchandize outlets
- >> Club and group hospitality options including luxury boxes

## **COURTSIDE CLUB**

Enjoy the Sky's courtside version of a skybox. The Courtside Club seats up to 100 guests to experience some of the most unique sight lines in the arena. Located on the floor right in front of the players' tunnel, guests will be able to mingle and watch the game from high-top tables while they enjoy unlimited food, beer, wine and soda. The Courtside Club is an excellent way to entertain while getting a great view of your favorite Sky players.

## **SEATING CHART**



# **2011 SKY ROSTER**

NUM	PLAYER	POS	HT	WT	DOB	FROM	YEARS
25	Angie Bjorklund	G-F	6-0	166	07/14/1989	Tennessee	R
3	Dominique Canty	G	5-9	166	03/02/1977	Alabama	12
34	Sylvia Fowles	С	6-6	200	10/06/1985	Louisiana State	3
33	Cathrine Kraayeveld	F	6-3	185	09/30/1981	Oregon	6
10	Epiphanny Prince	G	5-9	165	01/11/1988	Rutgers	1
2	Michelle Snow	С	6-5	170	03/20/1980	Tennessee	9
30	Carolyn Swords	С	6-6	210	07/19/1989	Boston College	R
5	Erin Thorn	G	5-9	145	05/19/1981	Brigham Young	8
21	Courtney Vandersloot	G	5-8	130	02/08/1989	Gonzaga	R
14	Lindsay Wisdom-Hylton	F	6-2	205	05/26/1986	Purdue	2
1	Tamera Young	F	6-2	170	10/30/1986	James Madison	3

## **HEAD COACH**

Pokey Chatman (College - Louisiana State)

## **ASSISTANT COACHES**

Jeff House (College - Nazareth College) Christie Sides (College - Louisiana Tech)

# **IN-GAME ENTERTAINMENT**



## **SKY GUY**

Born and raised in Chicago, Sky Guy is the team's biggest fan. With five older sisters, all of whom were basketball players, Sky Guy formed a love for women's basketball at an early age. Sky Guy can be seen at every Sky game at Allstate Arena as well as at Sky clinics, girls' basketball tournaments, parades and libraries throughout the Chicagoland area. Sky Guy is always looking to make new friends and meet other Sky fans so say "hi" when you see him.



## **SKY SQUAD**

This five-man aerial ensemble amazes fans with extraordinary dunking displays, complete with mid-air passes, flips and twists. Besides performing at Allstate Arena for Chicago Sky games, Sky Guy and the Sky Squad have dunked all over Illinois at sporting events, birthday parties and city festivals. Sky Guy and the Sky Squad will appear at numerous Sky home games in 2011.



## **SKY DRUMLINE**

The Sky Drumline brings the noise at every Sky home game. Started by Jamie Poindexter seven years ago in his Englewood home as a way to keep busy, the Sky Drumline now performs all over Chicago. His mission is to encourage kids to stay in school, stay out of trouble and use their talent. Poindexter's mantra is: "When kids get involved in a drumline, it changes their lives."



## **MCDONALD'S FLY KIDS**

The Fly Kids are members of the Chicago Boyz Acrobatic Team, started in 1999 by former circus performer and competitive tumbler, Tim Shaw. Team members learn discipline, respect, hard work, integrity and team work. The Fly Kids' high energy performances feature tumbling, high flying trampoline, and awe-inspiring tricks and stunts inside of twirling jump ropes.

## **FLIGHT CREW**

Choreographed by Cathy Core, the creator and coach of the Chicago Bulls' Luvabulls, these dancers all fall between the ages of seven and thirteen. Their unique dance routines will inspire you to get up on your feet and move. The Flight Crew will appear at eight Sky home games in 2011.

## **SKY ROCKETS**

Also choreographed by the Luvabulls' Cathy Core, this junior dance group is comprised of girls aged seven to seventeen. These girls participated in a special ticket promotion that enabled them to take part in a weekly professional dance program to learn creative dance routines and perform in four Chicago Sky home games. The Sky is proud to provide an opportunity such as this to Chicago's youth and future performers.

# **SKY** IN THE COMMUNITY

# BEING ACTIVE IN THE COMMUNITY IS A HIGH PRIORITY FOR THE CHICAGO SKY.

The Sky participates in numerous community projects throughout the year and focuses on building relationships with community groups and organizations. By getting involved in communities throughout the Chicagoland area, the Sky hopes to inspire fans to get involved.

## **WNBA Fit**

WNBA Fit encourages girls and women of all ages to learn more about their bodies and the importance of physical fitness through programs related to health, fitness, nutrition and self-esteem. Programming inspires girls and women to get started on "being fit" through small changes in their daily routine. The content of the program is communicated and delivered through a team of spokespeople and national and local events. 2011 programming includes Sky players, coaches and staff running instructional basketball clinics throughout the year. A Chicago Sky Cares Fitness Festival will also take place prior to the July 19th game against Seattle.

The fitness festival plus an in-game experience is designed to show girls aged 7 to 16 ways to get active. The Sky Cares Foundation works with local girl-serving organizations (Girls in the Game, Girls on the Run, GoGirlGo Chicago, Step Up Women's Network, Chicago Park District and the Mayor's Fitness Council as well as Chicago Public Schools) to identify girls from low income areas of Chicago and welcome them into an inspiring community of positive role-model volunteers. During the fitness festival various organizations show girls how

to get moving whether it's playing a sport, dancing or jumping double-dutch. At each station, girls will watch and participate in demonstrations and interact with instructors, with the goal of helping them make a fitness plan. Following an afternoon at the fitness festival, the girls will share in the excitement of a Chicago Sky game which affords an unforgettable opportunity for these girls to witness firsthand the power and poise of professional female athletes and provides a motivating message of what can be accomplished through dedication, determination and discipline.

## **WNBA Cares Week of Service**

On May 31st the Chicago Sky players, coaches and staff will wait tables and bartend to collect tips to be donated directly to the American Diabetes Association. The event is open to the public and ends at approximately 8:30 p.m. Through their tips, Sky fans will have the chance to obtain autographs and photos. The team will also host a raffle where fans can win unique autographed Sky memorabilia.

## Go Green

The WNBA has partnered with the Natural Resources Defense Council (NRDC) in an effort to become more environmentally friendly. The Sky will hold a Go Green awareness night on June 25th and host an additional green event in the community.

## **Breast Health Awareness**

For fifteen years, the WNBA Breast Health Awareness program has focused on generating awareness and educating women about breast cancer in addition to raising funds for the initiative. The WNBA and its teams have raised over \$2.5 million to aid in the fight against breast cancer. The Chicago Sky has partnered this season with the Chicagoland Area Affiliate of Susan G. Komen for the Cure. As part of this partnership the Sky has created a Pink ticket package which includes a ticket to the August 7th game, a pink Sky t-shirt and for every Pink package sold, the Chicago Sky will donate \$5.00 to Chicagoland Area Affiliate of Susan G. Komen for the Cure. The money collected by Komen goes to education, research, training and screening to eradicate breast cancer.

As part of the day's festivities, the Sky players will wear pink uniforms, and the Sky encourages all fans to wear pink in an effort to "pink out" the arena. At the game, breast cancer survivors will be honored guests, and a silent auction will take place where fans will have a chance to bid on the pink game jerseys, numerous sports experiences and autographed memorabilia from teams and athletes from the Chicagoland area as well as the WNBA. All of these proceeds will be donated to Chicagoland Area Affiliate of Susan G Komen for the Cure.

# **SKYCARES**

HELPING BUILD GIRL'S
SELF-ESTEEM AND
PROVIDING GIRLS AND
YOUNG WOMEN WITH
POSITIVE MENTORS.



The Sky Cares' mission is to help build girls' self-esteem and provide girls and young women with positive mentors. Sky Cares was founded by the Chicago Sky in April 2008 and successfully launched its signature programs, Chicago Sky Fitness Festival and Learn to Soar, to actively support the team's mission through a series of workshops and game experiences. The Sky Cares Foundation, a 501c3 non-profit foundation linked to the WNBA Chicago Sky, wants to challenge the status quo that has been created for girls.

Over the last few years, thousands of 7 to 18 year old girls from diverse ethnic, economic and geographical communities have participated in Sky Cares' events. This year Sky Cares aims to again have a direct and sustainable impact by working collaboratively with local girl-empowering organizations to identify and serve girls from underprivileged Chicagoland areas by:

- >> Increasing girls' self esteem and access to positive, strong leaders and mentors
- >> Teaching conflict resolution and proper ways to overcome obstacles
- >> Teaching ways to get active that fit with daily schedules at home, school and life
- >> Teaching how to become confident and positive individuals

# **WNBA CARES**



## **WNBA CARES LEAGUE & MARKETING PROGRAMS OVERVIEW**

Through WNBA Cares, our teams, players and partners are deeply committed to creating programs that improve the quality of life for all people, with a special emphasis on education, youth and family development and health and wellness.



### **NBA/WNBA FIT**

The NBA/WNBA FIT platform is the league's comprehensive health and wellness program that encourages physical activity and healthy living for children and families through grassroots programs and events, and products related to health, fitness, nutrition and self-esteem. In cooperation with well-established health and wellness organizations, NBA/WNBA FIT informs, educates and engages children and families in healthy living practices.



### **WNBA GREEN**

The WNBA is committed to a long-term environmental plan through the implementation of sustainable business practices and procedures that decrease the league's carbon footprint and contribute to a clean, healthy environment. The WNBA Greening Initiative is an innovative program designed to reduce the environmental impact of the league's operations and events.



## **BREAST HEALTH AWARENESS**

The WNBA Breast Health Awareness program has focused on generating awareness and educating women about breast cancer in addition to raising funds for the initiative.



## **WNBA READ TO ACHIEVE**

The Read to Achieve campaign is a program that values reading and on-line literacy and encourages families and adults to read regularly with young children. The program includes special reading time-outs, the donation of books and literacy materials to schools and community based organizations.



## **DRIBBLE TO STOP DIABETES**

Launched in January 2011, the 'Dribble to Stop Diabetes' campaign raises awareness of the American Diabetes Association's "Stop Diabetes" movement and addresses an important piece of diabetes care and prevention – physical fitness. The program will be aimed at using the simple and fun activity of dribbling a basketball as a way to promote healthy, active lifestyles and diabetes awareness, prevention and management during in-arena team nights.



## **VACCINES FOR TEENS**

Launched in February 2009, Vaccines for Teens is a national multimedia campaign designed to educate teens and their parents about the importance of vaccination against meningitis, flu and pertussis. Press events are hosted by WNBA teams and joined by the Society of Adolescent Health and Medicine, sanofi pasteur and the NBA league office (including NBA Legend Bob Lanier). WNBA Legend Lisa Leslie is a campaign spokesperson.



## **JAMBA JUICE**

In partnership with Jamba Juice, WNBA FIT will highlight both companies' commitment to promoting fitness/healthy nutrition through joint promotional activities with WNBA teams.



## **COKE LIVE POSITIVELY CLINICS**

In partnership with Coke, WNBA Cares will host five (5) WNBA FIT Live Positively Clinics in priority markets. These fitness clinics will be led by Players or Legends, for more than 75 youth.

# FRONT OFFICE

CHICAGO SKY DIRECTORY MICHAEL ALTER MARGARET STENDER ADAM FOX FRONT OFFICE

# **2011 CHICAGO SKY DIRECTORY**

## FRONT OFFICE

Principle Owner - Michael Alter Chairman/Minority Owner - Margaret Stender

## **ADMINISTRATION**

Team President/CEO - Adam Fox Chief Financial Officer - Rommel Famatid Human Resources - Amy Klein-Alter

## BASKETBALL OPERATIONS

General Manager and Head Coach - Pokey Chatman Strength & Conditioning Coach - Ann Crosby Head Athletic Trainer - Michelle Kania

## **MARKETING PARTNERSHIPS**

Vice President of Marketing Partnerships - Rob Popowcer Manager of Marketing Partnership Sales - Steve Devcich Marketing Partnerships Coordinator - AJ Sheth

## **COMMUNICATIONS AND OPERATIONS**

Vice President of Operations - Michelle Henstock
Director of Media Relations - Will Steinberg
Manager of Community Relations and Sky Cares Activities - Erika Swilley
Mascot Coordinator - Andres Baines
Marketing Operations Coordinator - Katie Elroy
Creative Services Coordinator - Ashley Gerou

## **TICKET SALES**

Vice President of Ticket Sales and Service - Brian Levine Director of Ticket Operations - James Thompson Director of Ticket Sales and Service - Shelli Anderson

Director of Ticket Sales and Service - Shelli Andersol

Account Executive - Justin Kirk
Account Executive - Kryste'l Jordan
Account Executive - Julie Bielawski
Account Executive - Chris Allen

Account Executive - Eric Seljan

Account Executive & Group Specialist - Shane Cleghorn

Account Executive - Jordan Mendelson

Account Executive - Jimmy Zollo
Account Executive - Ande Denholm

Account Executive - Bryan Van Den Bosch

Account Executive - Ashley Liddel

## **FINANCE**

Finance Manager - Gail Raghunanan

# **MICHAEL** ALTER

# MICHAEL ALTER CHAIRMAN/PRINCIPLE OWNER



Sky owner Michael Alter, a Chicago native with a deep commitment to the city, is dedicated to his franchise and sees it as a way to encourage opportunities for young women in professional athletics. He holds strong beliefs that Chicago is the best sports town in the country, which is a big reason why he decided Chicago needed a WNBA team. Alter's values include hard work. education, excellence and sportsmanship, all characteristics he believes that will lead the Sky to succeed as both an organization and a team. Alter, who was recognized in the Crain's Chicago Business 40 under 40 list in 2000, is the President of Chicago-based The Alter Group, one of the nation's 10 largest commercial real estate developers. Since becoming President in 1995, he has transformed his family's company from a strong, regional office and industrial developer into one of the nation's preeminent privately held full-service real estate companies.

Today, the company has 6,700,000 square feet of space worth \$712,000,000 under development in 25 different markets across the nation, from Washington D.C. to Orange County, CA. Alter has created three new companies under The Alter Group umbrella in the last 7 years -- Alter+Care, EnTrust Realty Advisors and Alter Construction Group -- each of which has become a strong entity in its respective field.

In 1994, Alter founded City Year Chicago, a cutting-edge, non-profit, national-service program which is best known for its signature program, the City Year Youth Service Corps. The goal of the program is to bring together approximately 1,000 people ranging in age from 17-24 from diverse backgrounds and hold them to a full-time commitment of a year of community service, leadership development and civic engagement where they mentor children. During City Year's existence, more than 1 million hours

of service in local communities has been logged. When asked why he thought to bring a WNBA franchise to Chicago, Alter stated, "For me, it was like meeting Ernie Banks or Bill Russell in their prime. I was so impressed, not only by the WNBA players' prowess as athletes but their intelligence, their passion, their dignity and their power to inspire. After meeting these amazing women and learning more about the WNBA, it did not make sense to me that the third largest city in the country, and frankly, in my opinion, the best sports town in the country, did not have a WNBA team."

Alter has a Bachelor of Arts degree in government from Harvard University and a law degree from the University of Chicago. He and his wife Ellen are parents of three children, all of whom are interested in sports and keep their parents very busy. They live in Winnetka, IL.

# **MARGARET STENDER**

# MARGARET STENDER CHAIRMAN AND MINORITY OWNER



As the first employee, Margaret Stender served as the founding President and CEO of the Chicago Sky for the first six years of this WNBA franchise. She led the team development from a vision and a dream to a thriving multifaceted professional organization. Margaret has overseen several milestones: a growing passionate fan base, partnerships with many diverse businesses, the venue move to Allstate Arena, a monumental T.V. broadcast schedule, the creation of the Chicago Sky Cares Foundation plus an exceptional athlete roster which includes three WNBA all-stars, one who also plays on Team USA.

"We have been proud to introduce our world-class athletes as exceptional role models," said Stender. "It has been rewarding to showcase strong accomplished women as an inspiration and a force for positive social change."

Margaret experienced corporate success prior to joining the Sky throughout her 22 years in business while holding positions that included: President of the Juice Drinks for PepsiCo, President for Quaker Oats Ready-To-Eat Cereals and Senior VP/GM of Travel Solutions for Rand McNally.

Stender attended the University of Richmond where she was a three sport student athlete and was elected co-captain of the basketball team for three years. She earned a Bachelor of Arts degree in Education and Masters Degree in Business Administration from the University of Virginia.

Margaret, originally from Virginia, resides on the north side of Chicago with her two school-aged children. She serves on the Boards of The Latin School of Chicago and the Girl Scouts of Greater Chicago & Northwest Indiana. She is also a member of The Chicago Network.

## **ADAM FOX**

# ADAM FOX PRESIDENT AND CEO



In his first year as President and CEO of the Chicago Sky, Adam Fox oversees team operations in all matters pertaining to the day-to-day functioning of the franchise on the administrative side of the organization.

Adam Fox is the Sky's second Chief Executive Officer since the company's formation in 2005 and brings nearly 20 years of executive sports experience to the top of the Sky front office. He was promoted to the position on October 1, 2010. Fox had joined the team in October 2007 as Chief Operating Officer.

Fox plans to have the Sky focused on winning basketball games and growing the fan base. In 2010 the Sky's attendance increased by 12%, and he intends to further that momentum through ticket sales, sponsorship sales and creating large-scale awareness.

"We have built a solid foundation here on which to expand," said Fox. "Moving forward our short term goal is to continue to keep the upward trend we have going. Long term it's about making the Sky and women's basketball part of the regular sports fabric in this city and beyond."

Prior to joining the Sky, Fox spent 14 years with the Chicago Wolves of the American Hockey League. During his time with the Wolves, the '02, '00 and '98 AHL Champions, Fox took on a variety of roles including ticket sales, managing merchandise, sponsorships sales, directing game operations and ultimately leading the front office as the Executive Vice President of Business Operations for his final eight years with the team.

For five years leading up to his time with the Wolves, Fox worked in sales and sports marketing. For three years Fox worked for Elite Sports Marketing, operating temporary sports memorabilia stores at major sporting events around the country. Fox also spent two years as district manager for Retail Star, Inc.

Fox graduated from Indiana University in 1989 with a degree in speech. He and his wife Brooke have two daughters and live in the northern suburbs.

# **SKY FRONT OFFICE**



**MICHELLE HENSTOCK**Vice President of Operations



**BRIAN LEVINE**Vice President of Ticket
Sales and Services



**ROB POPOWCER**Vice President of Marketing Partnerships



**ROMMEL FAMATID**Chief Financial Officer



**JAMES THOMPSON**Director of Ticket Operations



**SHELLI ANDERSON**Director of Ticket Sales and Services



**WILL STEINBERG**Director of Media Relations



**ERIKA SWILLEY**Manager of Community
Relations and Sky Cares
Activities



**STEVE DEVCICH**Manager of Marketing
Partnerships



**GAIL RAGHUNANAN**Accounting Manager



**AJ SHETH**Marketing Partnership
Coordinator



**ANDRES BAINES**Mascot Coordinator



**SHANE CLEGHORN**Account Executive & Group
Specialist



JULIE BIELAWSKI
Account Executive



JORDAN MENDELSON
Account Executive



BRYAN VAN DEN BOSCH Account Executive



KRYSTE'L JORDAN Account Executive

**NOT PICTURED:** 



JUSTIN KIRK
Account Executive



JIMMY ZOLLO
Account Executive




ERIC SELJAN
Account Executive



CHRIS ALLEN
Account Executive



ASHLEY LIDDEL
Account Executive



Marketing Operations Coordinator Ashley Gerou Creative Services Coordinator

# **COACHES AND TRAINERS**

POKEY CHATMAN JEFF HOUSE CHRISTIE SIDES ANN CROSBY MICHELLE KANIA TEAM PHYSICIANS

# **HEAD COACH/GENERAL MANAGER**

# POKEY CHATMAN HEAD COACH/GENERAL MANAGER



Pokey Chatman was named head coach of the Chicago Sky on Oct. 29, 2010. The 2011 season marks her first in the WNBA. She is the Sky's fourth head coach.

Chatman comes to the Sky after coaching professional women's basketball in Russia and 15 years on the coaching staff at Louisiana State University (LSU), her alma mater.

She served two seasons as an assistant coach for the Russian Spartak Moscow Region before being promoted to head coach in 2010. That year, Chatman led the team to a perfect 16-0 record in the Euroleague, the most competitive European basketball league, and also claimed the esteemed 2010 Euroleague Championship.

Chatman also coached the Slovakian national women's basketball team from 2008-2010. In 2009 she took the traditionally unsuccessful Slovakian squad to the EuroBasket in Riga, where they narrowly missed a spot in the FIBA World Championship.

Chatman was named head coach of the LSU Lady Tigers in the 2003-2004 season, when Sue Gunter was forced to take medical leave mid-season. Chatman went a remarkable 47-3 in her first 50 games as head coach, the second best starting record in women's basketball history. As head coach, she took the Tigers to three consecutive finishes in the Final Four. For her work in her first full season as a head coach, she was named the U.S. Basketball Writers Association National Coach of the Year, Women's Basketball Coaches Association National Coach of the Year, Naismith National Coach of the Year and the Victor Award Female Coach of the Year. Chatman earned a coaching record of 90-14 with the Lady Tigers in three seasons as head coach and 15 seasons overall.

She has earned two gold medals with USA basketball, first as a player for the Junior National Team in 1987, and then as an assistant coach of the World University team in 2005.

As an LSU point guard from 1987-1991, Chatman led the Lady Tigers to their first ever SEC Tournament title in 1991, and earned recognition as the tournament's Most Valuable Player. In her playing career at LSU, she was named All-SEC three times, named Kodak All-American in 1991, and set 20 school records.

Chatman earned her Bachelor's Degree from LSU in December of 1991. She is originally from Ama, Louisiana.

# **ASSISTANT COACHES**

# JEFF HOUSE ASSISTANT COACH



In his first season with the Sky, Jeff House brings over 25 years of basketball coaching experience at the NBA, WNBA, college and high school levels.

House started his professional basketball career in New York as a member of the Knicks game night video staff in 1998. That same year, he served the New York Liberty under Nancy Darsch as video coordinator and advance scout. When Richie Adubato took over as head coach of the Liberty in 1999, House was promoted to Liberty assistant coach and took on that role full time. He served the team in that position until 2004, and was an instrumental part of the team's 1999, 2000 and 2002 WNBA Eastern Conference Championships.

House joined the Washington Mystics as its top assistant coach in 2005. After one season, House took the recruiting coordinator and assistant coaching position at the University of Virginia. House helped propel the Virginia women's basketball program to the top of the Atlantic Coast Conference by bringing in top-ranked recruiting classes in each of his four years with the program. House was instrumental in the recruiting and development of Monica Wright, who was chosen by the Minnesota Lynx as the second overall pick in the 2010 WNBA Draft. He also played a role in recruiting 2009 draft picks Aisha Mohammed (Minnesota) and Lyndra Littles (Connecticut).

Relocating to Virginia in 2006, House started his own basketball website AllBasketballReview. com. He has also acted as an outside consultant for several college basketball teams, helping evaluate aspects of their program including practice and recruiting as well as their players. House also works with the Virginia Basketball Academy on the development of a Pre-K through 4th grade league that will launch in 2011 focusing on character development through the game of basketball.

House's coaching career began while he was still in college, getting his start in 1985 under former Houston Rockets Head Coach Jeff Van Gundy at McQuaid Jesuit High School in Rochester, NY. Since then, he's had the opportunity to work with a number of top coaches, later coaching at UMass Lowell under current Orlando Magic Head Coach Stan Van Gundy, and with Bob Wenzel at Rutgers University. House played college basketball at Nazareth College in Rochester, NY before suffering a career-ending injury.

House received his bachelor's degree from Nazareth in 1987 in art education. He earned a master's degree in teaching, guidance and counseling from Jacksonville University in 1991. House and his wife Ann Leonard-House, who is the former Head Coach of women's volleyball at UMass-Lowell and Rutgers, reside in Virginia in the off-season with their two children.

# **ASSISTANT COACHES**

# CHRISTIE SIDES ASSISTANT COACH



Christie Sides enters her first season as a Sky assistant coach after eight years of coaching experience at the college, international and professional levels.

Since 2008, Sides has been an assistant on Spartak Moscow Region in Russia, where she helped Head Coach Pokey Chatman lead Spartak to consecutive FIBA EuroLeague Championships in 2008 and 2009. Sides has also served as an assistant on the Slovakian Women's National Team coaching staff since 2008 helping the team qualify for the European Championships in 2009, 2010 and 2011. The Slovaks took eighth place in 2009, their highest finish of Sides' tenure.

From 2004-2007 Sides was an assistant on the Louisiana State University staff also under Coach Chatman. She helped guide the Lady Tigers program to three Final Fours and two Southeastern Conference regular season titles in her three seasons with the team. Prior to LSU, Sides spent the 2003-04 season at Louisiana Tech as an assistant coach.

Sides began her coaching career as the head junior varsity coach and assistant varsity coach at Ruston (La.) High School where she served under Ricky Durrett. While at Ruston, Sides helped guide the Lady Bearcats to consecutive state playoff appearances.

Athletically, Sides played her first two collegiate seasons at Ole Miss for Hall of Fame coach Van Chancellor and helped the Rebels to a 34-22 overall record. She then transferred to Louisiana Tech where she finished her playing career for fellow Hall of Fame coach Leon Barmore. Sides helped the Lady Techsters to a 61-6 record in two seasons, including a trip to the 1999 Final Four. She holds the career record at Tech for three-point field goal percentage and ranks seventh in three-pointers made and eighth in three-pointer attempted.

Earlier in her playing career, Sides led Central Private High School to the state championship her senior season while earning the Louisiana Gatorade Player of the Year award and all-state honors. She ended her high school playing career ranked No. 1 in school history with 3,375 points.

Sides is a native of Baton Rouge, Louisiana.

# **SKY TRAINERS**

## MICHELLE KANIA HEAD ATHLETIC TRAINER



Michelle Kania is now in her fourth year at AthletiCo. During the 2009-2010 school year she worked at Hoffman Estates High School and the Schaumburg AthletiCo clinic. From 2008-2009 she worked at Dominican University (River Forest), and prior to that split time between Guerin College Preparatory High School (River Grove), Dominican University, and the River Grove AthletiCo clinic. Prior to joining AthletiCo in 2007, she spent two years at North Central College in Naperville, Illinois, where she was the Assistant Athletic Trainer and Instructor of Health and Physical Education. From 2002-2005 Michelle served as Assistant Athletic Trainer and Clinical Instructor at the University of Wisconsin-Milwaukee. Michelle received her Bachelor of Science in Kinesiology with a specialization in Athletic Training in 2001 from the University of Illinois at Chicago. She is certified by the NATABOC and is a licensed athletic trainer in the state of Illinois. She also holds additional certifications through the National Academy of Sports Medicine as a Corrective Exercise Specialist and Performance Enhancement Specialist.

ANN CROSBY
STRENGTH AND
CONDITIONING COACH



Ann Crosby is in her fifth season with the Sky. She has 14 years of experience as an independent strength and conditioning consultant or professional athletes. She served as the head strength and conditioning coach for all 18 UIC athletic teams for three years. Prior to UIC, she served as a strength and conditioning coach for Georgia Tech and Northwestern University. Crosby was the first full-time strength and conditioning coach for the Women's United Soccer Association after serving as the head of athlete performance for the Carolina Courage WUSA team. Crosby also consulted for the Chicago Red Stars women's soccer team.

# **TEAM PHYSICIANS**

## DR. BENJAMIN DOMB HEAD TEAM PHYSICIAN

Dr. Benjamin Domb is now in his second year with the Sky. Dr. Domb currently practices with Hinsdale Orthopaedic Associates, focusing on sports medicine and hip preservation. Dr. Domb is also a clinical instructor in the Department of Orthopaedics at Loyola University in Chicago.

Dr. Domb is a nationally recognized orthopaedic surgeon specializing in sports medicine and arthroscopic surgery of the hip, shoulder and knee. Dr. Domb is also an expert in arthroscopic surgery of the shoulder and knee, adept in specialized techniques including arthroscopic rotator cuff repair and all-inside ACL reconstruction.

Dr. Domb has treated numerous professional athletes, and has cared for the Los Angeles Lakers, Dodgers, Kings and Galaxy professional sports teams. As the author of more than 20 publications in the field of sports medicine, arthroscopic surgery and hip injuries, Dr. Domb lectures and teaches courses regularly for orthopaedic surgeons around the country. He has repeatedly been invited to be a guest speaker at the American Academy of Orthopaedic Surgeons and other national meetings and is actively involved in the research and development of new techniques in arthroscopic surgery.

## DR. BRUCE A. ROSENZWEIG

Bruce A. Rosenzweig is Associate Chief of Gynecology at Weiss Memorial Hospital and Assistant Professor of Obstetrics/Gynecology at Rush Medical College. He is board certified in obstetrics and gynecology, and completed subspecialty fellowships in urogynecology and female pelvic medicine and reconstructive surgery. With more than two decades of gynecology and urogynecology experience in the Chicago area, Dr. Rosenzweig has published dozens of articles in peer-reviewed journals, authored chapters in several medical textbooks, and given nearly 150 lectures and presentations in the United States and abroad. In addition, he holds patents on medical inventions, has conducted clinical trials under grants and for major pharmaceutical corporations, and served on numerous medical advisory and journal editorial boards.

## DR. SUZANNA PHAM

Dr. Suzanne Pham completed her training at Rush University Medical Center in both Internal Medicine and Pediatrics and is Board Certified in both specialties. She completed her medical training at the University of Oklahoma College of Medicine and her undergraduate degree from the University of Oklahoma.

Dr. Pham's practice encompasses all areas of internal medicine and pediatrics (ages 2 and older), with a special focus on care of the entire family, women's health, and adolescent medicine. She firmly believes in preventative medicine and strives to provide her patients with the most up to date information to maintain their health.

Dr. Pham dedicates much of her free time towards working at homeless shelters and promoting issues such as breast cancer awareness through organizations like the Susan G. Komen Foundation.

# CHICAGO SKY THE TEAM

ANGIE BJORKLUND DOMINIQUE CANTY SYLVIA FOWLES CATHRINE KRAAYEVELD EPIPHANNY PRINCE MICHELLE SNOW CAROLYN SWORDS ERIN THORN COURTNEY VANDERSLOOT TAMERA YOUNG

# **ANGIE BJORKLUND**



# POSITION \_\_\_\_\_ Forward/Guard HEIGHT \_\_\_\_\_ 6'0" WEIGHT \_\_\_\_\_ 166 WNBA YEARS \_\_\_\_\_ R COLLEGE \_\_\_\_\_ Tennessee BIRTHDATE \_\_\_\_\_ July 14, 1989 BIRTHPLACE \_\_\_\_\_ Spokane, WA ACQUIRED \_\_\_\_\_ Selected by the Sky 17th overall in the 2011 WNBA Draft.

## **COLLEGE**

Scored 1,469 points in her career...Holds Tennessee's record of three-point shots made with 305......

Two-time Associated Press Third Team All-American honorable mention... Associated Press First Team All-SEC... Named First Team All-SEC and SEC Scholar-Athlete of the Year by the league coaches...

Named to CoSIDA/ESPN Academic All-America Basketball First Team... Two-time Preseason All-SEC First Team...Sixth Lady Vol to earn Academic All-America First Team distinction... 34th Lady Vol to eclipse the 1,000-point barrier...Twice named to the SEC Winter Academic Honor Roll...Shot a career- and conference-best 45.3 percent from behind the arc in her senior season...UT's leading scorer as a junior with 13.9 ppg......Second in UT single season record books with 102 three-pointers, one shot behind the leader...Was first in the SEC as a junior for converting 42.7 of her three-point field goals... Selected to All-SEC Second Team, as chosen by the league's coaches, and honorable mention Associated Press All-SEC as a sophomore... Became just the 10th rookie all-time to start her very first game as a Lady Vol...Sank seven three-pointers in a game against Gonzaga her freshman year, establishing a new UT rookie record and tying Shanna Zolman's school record for treys in a game... Named the SEC Rookie of the Year in a vote by the league's coaches and the SEC Newcomer of the Year by the Associated Press...Voted unanimously to the SEC All-Freshman Team.

## **PERSONAL**

Angela Deanne Bjorklund was born on July 14, 1989, in Spokane, Wash...Her parents are Jim and Kris Bjorklund...Graduated from University High School...Majored in psychology at Tennessee... Enjoys playing the guitar, hiking and traveling... Earned a gold medal as a member of the 2007 USA U19 World Championship Team in her first international experience...Uncle Steve Ranniger played basketball at Oregon; grandpa Duane Ranniger played basketball at Washington State; and grandpa Leon Bjorklund ran track at Washington...Her sister Jami, 23, played on the women's basketball team at Gonzaga.

# **DOMINIQUE CANTY**



POSITION	Guard
HEIGHT	5'9"
WEIGHT	162
WNBA YEARS	12
COLLEGE	Alabama
BIRTHDATE	March 22, 1977
BIRTHPLACE	Chicago, IL
ACQUIRED	Signed via free agency in February 2007

## **WNBA CAREER**

2010: Canty started all 34 games for the second time in her 12-year career and averaged 9.0 points, 3.4 assists and 2.6 rebounds in 26.0 minutes per game ... On July 1 against the Sun, Canty scored the 2500th point of her career to become one of nine WNBA players ever to accumulate 2500 career points, 900 rebounds and 900 assists ... Her 9 PPG was her best since joining the Sky in 2007 ... Canty shot 43.0 percent from the field, the second highest FG% of her career ... She made a career-high 105 FGs ... Canty shot 95-for-137 from the FT line, both career highs ... Her 33 steals were the second highest in her career ... On June 8 against the Liberty, Canty made the 800th FG of her career to become one of seven WNBA players ever to have 800 career field goals made, free throws made, rebounds and assists. 2009: Canty started all 34 regular season games, and averaged 6.9 points, 3.2 assists and 1.9 rebounds in 22.8 minutes per game ... her 109 assists was best on the Sky and 13th best in the WNBA ... Canty shot 36.4 percent from three point range, the best mark of her career ... Against Connecticut on August 1 Canty recorded her 300th career steal to become one of 11 players in WNBA history to reach 800 career rebounds, 800 career assists and 300 career steals ... On August 15 Canty recorded a season-high eight assists in the same game. 2008: Canty started in 28 games, averaging 8.1 points, 2.5 rebounds with 4.1 assists per game... Of her 71 rebounds, 47 came from the defensive end... Canty scored 226 points with 83 free-throws, including nine consecutive from June 1- June 6...She led the team with 115 assists in 737 minutes played...Canty was sidelined with a knee injury for six games... Ranked 6th in the league in assists per turnover (2.13)...Ranked 9th in the league in assists per 40 minutes (6.2)... Ranked 9th in the league in assists per game (4.1)...Ranked 14th in league in total assists (115)... On July 2, Canty had a season-high 16 points, six rebounds and two assists against Indiana. 2007: Canty started 27 games out of 30 played...averaged 7.4 pts, 2.8 rebounds & 2.6 assists per game... Obtained 64 rebounds with 47 of them being defensive boards... Canty hit her 600th free throw of her WNBA career in the first quarter of the home game vs. Detroit Shock on July 12...the same game Canty earned her 600th assist in her WNBA career making her 1 of 24 WNBA players to reach that milestone...Set a season high in FG made (7) and career high in 3-pointers made (2) in May 22 game vs. L.A....Ranked 9th in the league in assists per game (4.10)....Ranked 5th in the league in assists per turnover (2.16)...At the June 1 game at Washington she made 12 free throws of 14 attempts (a season and career high)... Canty's first FG in the July 22 game vs. San Antonio was her 600th of her career. 2006: In a Houston Comets' uniform Canty started all 15 games she played in... averaged 10.4 pts, 4.1 assists and 2.1 rebounds per game. 2005: Played in 33 games with a career-high 32 starts for the Comets ... averaged 8.2 points, 3.3 rebounds and 3.1 assists ... Prior to 2005, started just 16 out of 64 games played in a Comets uniform, posting averages of 5.5 points, 2.9 rebounds and 1.9 assists ... Missed one game (August 7 at Sacramento) with a right knee injury ... Reached double-digits in scoring 13 times ... Scored 15 points and added seven rebounds while playing a career-most 42 minutes in a double-overtime win on May 29 vs. Indiana ... Recorded 12 points and a season-best nine rebounds vs. Minnesota on June 7 ... Had a season-high five assists on June 18 at San Antonio, which marked the first of five games of reaching her season best of five assists ... scored 11 points, dished out a season-high-tying five assists and matched her career high for defensive rebounds (7) while pulling down eight boards vs. San Antonio on June 25 ... Had a season-high three steals on July 23 vs. Los Angeles, on July 27

SEASON	TEAM	G	GS	MPG	FG%	<b>3P</b> %	FT%	<b>OFF</b>	DEF	RPG	APG	SPG	BPG	TO	PF	PPG
2010	CHI	34	34	26.0	0.430	0.182	0.693	1.0	1.6	2.6	3.4	0.97	0.21	2.24	2.6	9.0
Career		352	254	24.7	0.389	0.186	0.701	1.0	1.7	2.6	2.8	1.00	0.10	1.84	2.2	7.6

# **DOMINIQUE CANTY**

at New York and on August 25 at Phoenix ... Started at forward in place of Sheryl Swoopes (stomach virus) and scored a season-high 17 points vs. Los Angeles on August 27. **2003**: Averaged 5.4 points, 3.1 rebounds and 1.8 assists in 32 games for Houston ... Also started in four games ... Missed two outings (July 26 vs. New York and July 29 vs. Minnesota) with a left ankle sprain ... Scored in double-digits three times ... ranked fifth on the Comets in both rebounds (3.1) and assists (1.8) ... Recorded her lone double-double of the season in her first start with the Comets on June 10, registering 14 points and a team-leading 10 rebounds vs. Sacramento ... Also led team in rebounding with eight boards at Minnesota on June 17 and eight rebounds at New York on August 18. **2002**: Played in 28 games with 12 starts for Detroit ... Averaged 5.7 points, 3.0 assists and 2.5 rebounds ... was second on the team in free throws attempted (76) as well as total assists (83) and was fourth in minutes played (625) ... Fifth on the Shock in steals (21), points (160) and points per game (5.7) ... Led the team in scoring one time and in assists 10 times ... Posted 10-plus points six times.

## INTERNATIONAL

Canty played for Tarsus Belediyesi in Turkey alongside Cathrine Kraayeveld duing the 2010-2011 off-season.

## **COLLEGE**

Finished her collegiate career as a two-time All-American and four-time All-SEC selection ... Averaged 18.1 points, 7.2 rebounds and 3.6 assists over four seasons at Alabama ... As a senior, named First-Team All-American by the Associated Press and The Sporting News ... Named All-American and SEC Tournament MVP after leading the Crimson Tide to the SEC Tournament Championship Game as a freshman.

## **PERSONAL**

Born Dominique Danyell Canty...Parents are Sammy and Beatrice Canty ...Youngest of five children in her family, two brothers and two sisters ...Nicknamed "Nique" ...Used to guard former University of Illinois point guard Kiwane Garris in backyard pick-up games growing up ... Favorite food is pizza... Her game day ritual is drinking coffee before she takes the court... She was a 1995 Street & Smith All-American and a four-time All-State player... Inducted into the IHSA Girls Basketball Hall of Fame in 2004 ... Has been playing basketball since she was eight years old ...Credits her sister, Forlesia, the first in her family to graduate from college and a law school student, for pushing her academically ...Majored in criminal justice with a minor in social work ...Spent the 2001-02 WNBA offseason as assistant coach for the Chicago State University women's basketball team ...Interned with the Dallas Mavericks public relations department during 2000-01 offseason after interning with the Detroit Pistons and Shock public relations department during 1999-2000 offseason.

## **CAREER HIGHS**

- Points 24 vs. Indiana 5/31/06
- Field Goals Made 9 vs. Indiana 5/31/06
- Field Goals Attempted 22 vs. Washington 7/10/99
- Three Point Field Goals Made 2 multiple
- Three Point Field Goals Attempted 3 multiple
- Free Throws Made 12 @Washington 6/1/07
- Free Throws Attempted 14 multiple

- Offensive Rebounds 5 multiple
- Defensive Rebounds 5 vs. Connecticut 7/1/10
- Total Rebounds 6 vs. Connecticut 7/1/10
- Assists 9 vs. New York 8/14/07
- Steals 6 vs. Detroit 7/15/04
- Blocks 2 @ Cleveland 8/3/02
- Minutes 42 vs. Indiana 5/29/05

# **SYLVIA FOWLES**



POSITION	Center
HEIGHT	6'6"
WEIGHT	200
WNBA YEARS	3
COLLEGE	LSU
BIRTHDATE	October 6, 1985
BIRTHPLACE _	Miami, FL
	Selected by the Sky second overall in the 2008 WNBA Draft

## **WNBA CAREER**

2010: Fowles started a career-high 34 games in her third WNBA season ... She averaged 17.8 points, 2.6 blocks, 9.9 rebounds and 1.5 assists in 32 minutes per game, all career-highs ... Sylvia ranked third in the league with a .582 FG% ... Fowles blocked a league and team best 88 shots, the 9th best single season total in WNBA history ... Sylvia also set single season Sky records with 338 rebounds, 264 defensive rebounds and 606 points ... Fowles reached 159 career blocks, the Sky franchise record ... She scored a career-high 35 points at Phoenix on August 1 ... She grabbed 21 rebounds against the Liberty on July 11, a single game career best and franchise record ... Over a 10-game span ranging from June 27 to July 24 Fowles recorded nine double-doubles ... Fowles scored in double figures in all 34 Sky games ... Fowles was an All-Star selection for the second consecutive season and was named MVP of the Stars at the Sun All-Star Game ... Named a member of the First Team All-WNBA and WNBA All-Defensive First Team. 2009: Fowles started 20 of the 24 games played ... Missed 10 games with ankle and shoulder injuries ... Averaged 11.3 points, 7.8 rebounds and 1.4 blocks per game ... Shot .599 percent from the field ... Scored a season-high 22 points in an 88-77 win at New York ... Recorded a career-best 18 rebounds in a 64-58 loss at Detroit on August 9 ... Blocked four shots in a game four different times ... Started in the WNBA All-Star Game ... Dunked with time winding down in the All-Star game. 2008: Selected second overall in the 2008 WNBA Draft... Averaged 10.5 points, 7.5 rebounds and 2.1 blocks per game... Slowed by an early season injury that kept her sidelined for 17 games, her return to play came on July 22 against the Indiana Fever... Fowles totaled 178 points and had 36 blocks in 17 games played, starting in 14...Ranked third in the league in blocks per game (2.12)...Ranked fifth in the league in double-doubles (6)... Selected to the WNBA All-Rookies team... On August 29 at Washington, Fowles had a season-high 20 points with 11 rebounds and five blocks in the win against the Mystics.

## INTERNATIONAL

Played for Galatasaray Medical Park in Turkey this past offseason.

## COLLEGE

During her four years at LSU, Fowles helped lead the Lady Tigers to a 125-21 record, three Southeastern Conference regular season titles (twice with perfect league records), and four NCAA Final Four appearances...Named the 2008 WBCA National Defensive Player of the Year ... First-team AP, State Farm and ESPN. com All-American selection ... Finalist for the John R. Wooden Award and the State Farm Wade Trophy for the third consecutive year... One of four finalists for the Naismith Trophy and finalist for the Lowes' Senior CLASS Award ... Named the 2008 SEC Player of the Year, SEC Defensive Player of the Year and unanimous first-team All-SEC (for the third year in a row) ...

Became the SEC's all-time rebounding leader on March 24 ... Collected a school and SEC record 86 double-doubles ... Became the fifth player in school history to reach the 2,000 point milestone and finished fifth on the career scoring list with 2,234 points ... Owns the school records for career rebounds with 1,570, career blocked shots with 321, career free throws made with 494 and career free throws attempted with 822 ... Scored in double figures in 124 of her 144 career games and grabbed at least 10 rebounds in 90 games ... Became the first player in SEC history to record a double-double in every conference game as a junior...Missed two games after knee surgery on Dec. 2, 2007.

SEASON	TEAM	G	GS	MPG	FG%	<b>3P</b> %	FT%	<b>OFF</b>	DEF	RPG	APG	SPG	BPG	TO	PF	PPG
2010	СНІ	34	34	32.0	0.582	1.000	0.760	2.2	7.8	9.9	1.5	1.15	2.59	2.41	2.2	17.8
Career		75	68	29.5	0.571	1.000	0.705	2.1	6.7	8.7	1.0	1.00	2.10	2.60	2.4	14.1

## **USA BASKETBALL**

Fowles was a member of the Gold winning USA team in 2010 FIBA World Championship for women where she averaged 8.9 points and 4.3 rebounds per game... Won a gold medal as part of the 2008 U.S. Women's Olympic Basketball team during the Beijing Olympics where she averaged 13.4 points and 8.4 rebounds per game...Member of the Gold winning USA team in the 2008 FIBA Diamondball Tournament played in China where she averaged 9.7 points and 3.3 rebounds per game....Member of the 2006 Team USA Championship team at the 2006 Opals World Challenge....Won a Gold medal as part of the USA 2005 World University Games Team.

## **PERSONAL**

Full name is Sylvia Shaqueria Fowles ... Nickname is "Big Syl" ... Mother is Arrittio Fowles ... Has three brothers: Walter, Morris and Jeremy, and one sister, Dorothy ... Enjoys drawing and sewing in her spare time. Plays the saxophone and is learning the guitar ... Was born and raised in Miami, FL...Originally dreamed of following in her mother's footsteps by running track before being introduced to basketball by her brothers... Did not play organized basketball until eighth grade... First high school player to dunk in a game, using two hands to dunk twice in a regional playoff game for Edison HS...Would like to work in a mortician's office as a mortuary beautician one day and would also like to design clothes for tall women... Loves gadgets and remote controlled helicopters.

## **CAREER HIGHS**

- Points 35 @ Phoenix 8/1/10
- Field Goals 14 @ Phoenix 8/1/10
- Field Goals Attempted 13 vs. Connecticut 6/1/08
- Three Point Field Goals Made none
- Three Point Field Goals Attempted none
- Free Throws 10 vs. Atlanta 6/15/10
- Free Throws Attempted 12 vs. Tulsa 6/5/10

- Offensive Rebounds 5 multiple
- Defensive Rebounds 17 @ New York 7/1//10
- Total rebounds 21 @ New York 7/1//10
- Assists 5 @ Seattle 7/30/10
- Steals 4 @ Indiana 7/27/10
- Blocks 5 @ Washington 8/29/08
- Minutes 39 vs. Minnesota 8/7/10

# **CATHRINE KRAAYEVELD**



# POSITION \_\_\_\_\_\_ Forward HEIGHT \_\_\_\_\_\_\_ 6'4" WEIGHT \_\_\_\_\_\_\_ 185 WNBA YEARS \_\_\_\_\_\_\_ 6 COLLEGE \_\_\_\_\_\_\_ Oregon BIRTHDATE \_\_\_\_\_\_ September 30, 1981 BIRTHPLACE \_\_\_\_\_\_ September 30, 1981 BIRTHPLACE \_\_\_\_\_\_ Via trade from New York in exchange for Candice Dupree on March 30, 2010.

## **WNBA CAREER**

2010: Kraayeveld started 14 of 34 games played in her first season with the Sky ... She averaged 5.2 points, 2.7 rebounds and 1.3 assists in 21.2 minutes per game ... Kraayeveld scored 16 points and grabbed 8 rebounds, both season highs against Indiana on May 22. 2009: Appeared in 34 games, with 26 starts ... Scored in double figures 12 times and collected five or more rebounds 15 times ... Led the team in rebounds seven times, scoring twice and assists once ... Ranked No. 5 in the WNBA in three-point field goal percentage (.417). 2008: Was the only Liberty player to appear and start in all 34 regular season games ... Led the team in rebounding (6.1 rpg) 17 times. pulling down five or more boards 23 times ... Scored in double figures 19 times. 2007: Appeared in and started in 34 games ... Finished the season ranked in seven statistical categories of the top 20 league leaders, including minutes per game (28.4), field goal percentage (.433) and rebounds (4.5) ... Was one of the top 10 three-point shooters in the WNBA with an average of 41.1 ... Averaged a career-best 10.8 ppg. 2005-2006: Played in 17 games in the 2005 season, averaging 4.1 ppg and 1.6 rpg on .418 shooting from the floor and .933 from the free throw line ... Scored at least five or more points seven times ... Played all 34 games of the 2006 season, averaging 8.8 ppg and 3.6 rpg ... Ranked 13th in the WNBA in double-doubles with three ... Led the team in points in five games and eight games in rebounds ... Accumulated 10-plus points in nine games and earned more than 20 in three matches.

## **INTERNATIONAL**

Competed in Turkey for Tarsus Belediyesi during the 2010-2011 off-season

## COLLEGE

Named All-Pac 10 First Team and Kodak All-American All-Region with a 14.7 ppg and 8.3 rpg average in 2005 ... In 2003-04 season, received medical red-shirt after tearing ACL in her right knee ... Averaged 17.2 ppg, 8.6 rpg and 3.1 bpg in five games before going down ... All-Pac 10 Honorable Mention and Pac 10 Academic All-District Second Team in 2003 despite missing 13 games due a staph infection in right knee ... WNIT Most Valuable Player in 2002.

SEASON	TEAM	G	GS	MPG	FG%	<b>3P</b> %	FT%	<b>OFF</b>	DEF	RPG	APG	SPG	BPG	TO	PF	PPG
2010	СНІ	34	14	21.2	0.350	0.316	0.875	0.7	2.0	2.7	1.3	0.62	0.56	1.41	1.4	5.2
Career		187	121	24.8	0.405	0.377	0.776	1.1	3.2	4.3	1.1	0.70	0.50	1.78	2.1	8.3

# **CATHRINE KRAAYEVELD**

## **PERSONAL**

Cathrine Helene Kraayeveld was born in

Bellevue, WA to Dave and Cindy Kraayeveld ... Sister to Jason and Jeff ... Father played for the NFL's Seattle Seahawks in 1978 and to this day lists football as her favorite sport to watch ... Human and Family Services major at Oregon ... Guiltiest pleasures are sweets and chocolate ... Favorite singer is Celine Dion ... If given the chance to have one super power, she would like the ability to fly.... Favorite place to relax is on the beach or by the ocean but also enjoys reading and watching movies.

## **CAREER HIGHS**

- Points 31 vs. Houston 7/20/07
- Field Goals 12 vs. Houston 7/20/07
- Field Goals Attempted 23 vs. Houston 7/20/07
- Three Point Field Goals Made 5 multiple
- Three Point Field Goals Attempted 11 vs. Houston 7/20/07
- Free Throws 6 vs. Atlanta 7/11/09
- Free Throws Attempted 7 vs. Charlotte 6/27/06

- Offensive Rebounds 4 multiple
- Defensive Rebounds 11 vs. Chicago 9/7/08
- Total Rebounds 14 vs. Chicago 9/7/08
- Assists 5 multiple
- Steals 4 multiple
- Blocks 3 vs. Washington 7/30/09
- Minutes 40 vs. Indiana 6/26/08



POSITION	Guard
HEIGHT	5'9"
WEIGHT	165
WNBA YEARS _	1
COLLEGE	Rutgers
BIRTHDATE	January 11, 1988
BIRTHPLACE	New York, NY
ACQUIRED	Selected by the Sky fourth overall in the 2010 WNBA Draft.

## **WNBA CAREER**

**2010:** Prince played in all 34 games as rookie, starting two ... She averaged 9.8 points per game which was third best on the Sky ... Her 2.7 assists per game led the Sky ... Prince had 1.62 steals per game, second on the Sky ... She averaged 19.6 minutes per game ... Prince set the all-time Sky rookie record with 55 steals ... Prince was second all-time among Sky rookies with 1.62 steals per game, 117-for-274 FGM-A on the season, 99 total assists, 24 3FGS and 78.4 FT percentage ... Prince scored a career-high 20 points on two different occasions, vs. Indiana on May 22 and vs. New York on June 8 ... In her first career start on Aug. 20 against Connecticut, Prince had 19 points on 8-of-16 shooting, 5 rebounds and 6 assists.

## INTERNATIONAL

During the 2010-2011 offseason Prince played for Spartak Moscow under new Sky Coach Pokey Chatman.

## **COLLEGE**

Attended Rutgers University from 2006-2009 where she ranked ninth in scoring (1,552 points) and sixth in steals (260)... She averaged 19.5 points, 2.8 assists and 2.6 steals during her third and final season as a Scarlet Knight... In 2007, the Scarlet Knights won the BIG EAST and went on to the NCAA Championship, but came up short against Tennessee... During the 2008 season, Rutgers made a post season run to the Elite Eight, but lost to University of Connecticut... In 2009, Prince helped Rutgers, with 15 points, 3 steals and 2 assists, to the NCAA Sweet Sixteen before falling to Purdue ...

Prince was named BIG EAST First Team selection in 2008 and 2009 and received Associated Press All-America Third Team in 2009.

## **PERSONAL**

Epiphanny Prince is originally from Brooklyn, New York... She left Rutgers University a year early to play overseas... Prince holds the record for most points in a single high school basketball game with 113... Father Jerry and Mother Kathy were both in attendance at the 2010 WNBA Draft.

## **CAREER HIGHS**

- Points 20 multiple
- Field Goals 8 multiple
- Field Goals Attempted 16 vs. Connecticut 8/20/10
- Three Point Field Goals Made 3 vs. Connecticut 8/20/10
- Three Point Field Goals Attempted 8 vs. Atlanta 8/14/10
- Free Throws 7 multiple

- Free Throws Attempted 8 @ Atlanta 8/17/10
- Offensive Rebounds 2 multiple
- Defensive Rebounds 6 vs. Seattle 7/30/10
- Total Rebounds 6 multiple
- Assists 6 vs. Connecticut 8/20/10
- Steals 5 @ Connecticut 5/15/10
- Blocks 1 multiple
- Minutes 34 vs. Connecticut 8/20/10

SEASON	TEAM	G	GS	MPG	FG%	<b>3P</b> %	FT%	<b>OFF</b>	DEF	RPG	APG	SPG	BPG	TO	PF	PPG
2010	СНІ	34	2	19.6	0.427	0.338	0.784	0.4	1.6	2.0	2.7	1.62	0.15	1.76	2.0	9.8
Career		34	2	19.6	0.427	0.338	0.784	0.4	1.6	2.0	2.7	1.62	0.15	1.76	2.0	9.8



POSITION	Center
HEIGHT	6'5"
WEIGHT	158
WNBA YEARS	9
COLLEGE	Tennessee
BIRTHDATE	March 20, 1980
BIRTHPLACE	Pensacola, FL
ACQUIRED	Signed via free agency on April 20, 2011.

## **WNBA CAREER**

2010: Acquired by San Antonio on March 11 in exchange for Dalma Ivanyi and 2011 WNBA Draft pick rights... Played in all 34 games for the Silver Stars, starting in 33... Averaged 10.4 points and 6.2 rebounds in 24.1 minutes per game... Started at the Star at the Sun All-Star game for the WNBA Stars against USA Basketball ... Shot a career best 57.4% from the floor for the season, fourth best in the league. 2009: Signed by Atlanta on February 18... Played in 34 games for Atlanta... Averaged 5.4 points and 4.3 rebounds per game in 34 games...Helped Atlanta reach the playoffs for the first time in franchise history following the team's 4-30 finish in their inaugural season in 2008...Scored a season-high 17 points on 8-of-13 made field goal attempts on Sept. 5 at Phoenix...At Detroit on July 22, recorded season highs in rebounds (12), blocks (3) and minutes (31)...Playoffs: Played in two games for the Dream, averaging 4.5 points, 4.0 rebounds and 1.0 blocks per game. 2008: Started in all 34 games for the Comets... Averaged 9.9 points, 6.8 rebounds, 1.3 assists and 0.9 blocks per game... Led the team in rebounding... Second leading scorer on the team... Finished second on the team in field goal percentage (52,9%)... Ranked fourth in the league in field goal percentage... Ranked 11th in rebounds per game. 2007: Started in all 34 games for the Comets... Averaged 10.8 points, 6.8 rebounds, 1.4 assists and 1 block per game. 2006: Started all 34 games for the Comets... Averaged 13 points, 7.9 rebounds, 1.4 assists and 1.1 blocks per game... Recorded career-high averages for points and rebounds... Named to the All-Star team and dunked in the All-Star game... Recorded a career-high 23 rebounds against Minnesota on August 4. 2005: Appeared in 33 games, starting all of them... Averaged 12 points, 6.8 rebounds, 1.2 assists and 1.1 blocks per game... Shot a career-high 55.1% from the field. 2004: Appeared in 31 games, starting all 31.... Averaged 8.9 points, 7.7 rebounds and 1.1 blocks per game. 2003: Started all 34 games for the Comets... Averaged 9.2 points, 7.7 rebounds, 1.2 assists and 1.8 blocks per game.... Named the league's Most Improved Player... Recorded a career-high eight blocks against San Antonio on June 20. 2002: Selected by the Houston Comets in the first round (10th overall) of the 2002 WNBA Draft... Played in 32 games, including two starts... Averaged 3.9 points and 3.7 rebounds in 15 minutes per game.

## INTERNATIONAL

During the 2010 /2011 offseason, Snow played for Dynamo Kursk in Russia.

## COLLEGE

Averaged 10.9 points and 6.5 rebounds per game during her career at Tennessee... Became the 25th Lady Vol to register 1,000 career points... Received Associated Press All-American Honorable mention as a senior... Selected to WBCA All-Star Team in 2002... Recorded three dunks during her collegiate career... All-SEC Second Team as a sophomore.

SEASON	TEAM	G	GS	MPG	FG%	<b>3P</b> %	FT%	<b>OFF</b>	DEF	RPG	APG	SPG	BPG	TO	PF	PPG
2010	SAN	34	33	24.1	0.574	0.000	0.719	1.5	4.6	6.2	1.6	1.00	0.70	1.65	2.1	10.4
Career		300	237	24.8	0.512	0.250	0.695	1.9	4.6	6.4	1.1	0.70	1.00	1.87	2.9	9.3

## **PERSONAL**

Born in Pensacola, FL...Oldest of five siblings...Nickname is "Shell"... Mother, Rosa, who lived with chronic inflammatory disease lupus for more than 13 years, passed away in 2004 from complications associated with the disease... To honor her mother's legacy she hopes to increase awareness of lupus by raising money for treatment and to find a cure... Has a degree in psychology from Tennessee... Credits high school coach, Alison Davis, as being her biggest sports influence... Hobbies include reading, writing poetry and traveling.

## **CAREER HIGHS**

- Points 24 multiple
- Field Goals 10 @ Chicago 7/14/2006
- Field Goals Attempted 20 @ Minnesota 8/4/2006
- Three Point Field Goals Made 1 multiple
- Three Point Field Goals Attempted 1 multiple
- Free Throws 9 multiple
- Free Throws Attempted 12 @ Phoenix 5/25/2007

- Offensive Rebounds 9 @ Minnesota 8/4/2006
- Defensive Rebounds 15 @ Minnesota 6/30/2004
- Total rebounds 23 @ Minnesota 8/4/2006
- Assists 6 vs. Indiana 8/20/2010
- Steals 5 vs. Chicago 7/26/2008
- Blocks 8 @ San Antonio 6/20/2003
- Minutes 48 vs. Indiana 5/29/2005

# **CAROLYN SWORDS**



POSITION	Center
HEIGHT	6'6"
WEIGHT	210
WNBA YEARS _	R
COLLEGE	Boston College
BIRTHDATE	July 19, 1989
BIRTHPLACE	Sudbury, MA
ACQUIRED	Selected by the Sky 15th overall in the 2011 WNBA Draft.

## **COLLEGE**

Second all-time leading scorer in Boston College history... Scored 2,029 career points ... Is No. 1 rebounder of all-time at BC with 1,159 boards ... No. 1 in blocks with 178 ... No. 1 in career FG percentage (67.6 career) .... Led the country in field goal percentage as a senior ... First BC player to finish the season as an individual national statistical champion ... Finished career with 46 double-doubles, a Boston College record ... Earned All-ACC first team in her junior and senior seasons, and second team as a sophomore...AP All-American Honorable Mention Team ... Recipient of the ACC Postgraduate Scholarship ... two-time All-ACC Academic team ... ECAC First Team... Two-time WBCA State Farm All-America finalist...All-ACC Tournament Second Team as a junior ... ACC All-Tournament team as a sophomore... Led the team in scoring (15.4 ppg.) and rebounding (9.0 rpg.), and led the country in field goal percentage (67.8) as a sophomore ... Owns the single season individual record for most rebounds with 316 and broke her own record of highest field goal percentage in the single season by shooting 67.8 percent from the floor ... Earned the Athletic Director's Award for Academic Achievement honor twice ... Received the Outstanding Scholar Athlete for the sophomore class... Played and started all 33 games as a freshman ... Led the team and was third in the country in field goal percentage of 64.2 as a freshman ... Named to the All-ACC Freshmen team and earned a spot on the All-ACC Academic team ... Was named ACC Rookie of the Week four times honor ... Received the Outstanding Scholar Athlete for the freshman class ... Named to the ACC Honor Roll.

## **PERSONAL**

Born on July 19, 1989 ... Carolyn has a brother John and sister Marybeth ... Carolyn and her siblings reside in Sudbury, MA with their Aunt Susan Halliday and cousins Rob and Russ, who both played lacrosse at Bowdoin ... A National Honor Society student and a member of the Cum Laude Society ... Graduated from Boston College with a degree in communications.



POSITION	Guard
HEIGHT	5'9"
WEIGHT	145
WNBA YEARS	8
COLLEGE	Brigham Young
BIRTHDATE	May 19, 1981
BIRTHPLACE	Orem, Utah
ACQUIRED	Signed via free agency January 7, 2009

### **WNBA CAREER**

2010: Thorn played in all 34 games for the second consecutive season, her second with the Sky and 8th in the WNBA ... Averaged 6.3 points, 2.1 assists and 1.9 rebounds in 20.1 minutes per game ... Led the Sky and was No. 7 in the league with a .420 3FG%, the second best of her career ... Shot a team-high .889% from the FT line ... Split time at each guard position ... Her 73 assists on the season tied a career-high ... On June 22 had a perfect shooting night, was 5-5 FGS, 3-3 3FGS, 5-5 FTS for a season-high 18 points. 2009: Thorn played in a career-high 34 games ... Averaged 6.2 points and 1.6 rebounds in 17 minutes per game ... Shot 40.2 percent from three-point range ... Shot 90.9 percent from the free-throw line ... Eighth in the league in three-point percentage. 2008: Played in 32 games for the New York Liberty averaging 3.2 points, 0.6 rebounds and 1.1 assists per game...Thorn played in six games in the 2008 WNBA Playoffs averaging 4.0 points, 0.3 rebounds and 1.0 assists per game before being eliminated in the conference finals... Thorn scored a season high 10 points against Atlanta on June 11th and also had a career high 11 three point attempts in the same game. 2007: Thorn played in and started 29 games for the Liberty and was named WNBA Eastern Conference Player of the Week on May 29th after scoring a career-high 28 points including seven three pointers on Opening Day against Chicago...Finished the regular season as one of the WNBA's top 20 leaders in assists per game (2.5), field goal percentage (.424), minutes per game (30.4), and three-point field goal percentage (.390). 2006: Played in 27 games and averaged 6.1 points and 1.4 rebounds per game...She ranked first in the WNBA for three-point field goal percentage (.431). 2005: Played in 21 games averaging 2.7 points, 0.7 rebounds and 0.6 assists per game...Shot .345 from behind the arc. 2004: Played in 17 games and started one while averaging 2.2 points...Scored a season high eight points against Seattle on June 26th. 2003: In her rookie season, played in 23 games averaging 1.9 points and 7.9 minutes per game.

### **INTERNATIONAL**

In the 2010-2011 offseason Thorn played for Tarbes Gespe Bigorre in France.

### **COLLEGE**

While at BYU, Thorn tallied a total of 2,061 points putting her in fourth place in all-time scoring in BYU women's basketball history...

Named to MWC All-Tournament Team...MWC All-Conference First Team in her senior season.

### **PERSONAL**

Born in Orem, Utah ... Has nine siblings ... Spent two off-seasons (2004-2006) as an assistant coach at her alma mater, Brigham Young University ... Majored in Fitness and Wellness Management ... Wore jersey No. 11 from junior high through college ... Notes Hawaii and Las Vegas, NV as her favorite vacation spots.

SEASON	TEAM	G	GS	MPG	FG%	<b>3P</b> %	FT%	<b>OFF</b>	DEF	RPG	APG	SPG	BPG	TO	PF	PPG	
2010	CHI	34	0	20.1	0.412	0.420	0.889	0.4	1.5	1.9	2.1	0.59	0.06	1.32	1.1	6.3	
Career		217	36	15.9	0.397	0.369	0.870	0.3	1.1	1.4	1.4	0.40	0.00	0.89	8.0	5.1	

# **CAREER HIGHS**

- Points 28 vs. Chicago 5/20/07
- Field Goals 7 @ Atlanta 8/8/09
- Field Goals Attempted 15 vs. Chicago 5/20/07
- Three Point Field Goals Made 7 vs. Chicago 5/20/07
- Three Point Field Goals Attempted 11 @ Atlanta 6/11/08
- Free Throws 9 vs. Atlanta 7/3/10
- Free Throws Attempted 10 vs. Atlanta 7/3/10

- Offensive Rebounds 3 @ Charlotte 7/29/06
- Defensive Rebounds 7 multiple
- Total Rebounds 8 multiple
- Assists 7 multiple
- Steals 5 @ Indiana 6/10/07
- Blocks 1 multiple
- Minutes 38 multiple

# **COURTNEY VANDERSLOOT**



POSITION	Guard
HEIGHT	5'8"
WEIGHT	130
WNBA YEARS	R
COLLEGE	Gonzaga
BIRTHDATE	February 8, 1989
BIRTHPLACE	Kent, WA
ACQUIRED	Selected by the Sky third overall in the 2011 WNBA Draft.

### **COLLEGE**

Finished her career with 2,073 points and 1,118 assists to become the first player in Division I history man or woman — with more than 2,000 points and 1,000 assists in a career... Averaged 19.8 points a game as a senior...Led the nation for the second consecutive year with 10.2 assists per game in her senior season...Broke the NCAA single-season assist record with 367...Became Gonzaga's singleseason scoring leader with 712 points...Averaged a tournament-high 29.3 points during Gonzaga's four games in the 2011 NCAA tournament...Led 11-seeded Gonzaga into its first appearance in the Elite Eight, making tournament history as the lowest seeded team to make it that far...She is the Gonzaga and West Coast Conference all-time assist leader...Became the Gonzaga steals leader at 252...Has a Gonzaga and WCC single-game record with 11 steals... 221 assists is most dished out in a Gonzaga season...First Gonzaga and West Coast Conference women's basketball player to earn Associated Press second-team All-American honors...Invited to the USA World University Games Team Trials; the first player in Gonzaga history to receive an invite... Won Nancy Lieberman award, recognizing the top Division 1 women's point guard...Named the Frances Pomeroy Naismith Award winner as the best player 5-foot-8 or shorter...Three-time WCC Player of the Year and three-time WCC tournament MVP... Two time Associated Press honorable mention All-America...John R. Wooden Award finalist...WBCA State Farm All-America Team finalist...State Farm Wade Trophy Finalist...Two time State Farm Coaches' All-America honorable mention...Listed in Naismith Trophy Top 30 as a junior...Led the team in assists (239), 3-pointers (35) and steals (69) as a sophomore...Played in all 34 games in her rookie season... her 191 total assists as a freshman ranks third in the single-season Top-10...Named West Coast Conference Newcomer of the Year as a freshman...Garnered WCC All-Conference, WCC All-Tournament team, and WCC All-Freshman team accolades.

### **PERSONAL**

Daughter of Bill and Jan Vandersloot...Graduated from Kentwood High School...Was the state of Washington's leading scorer as a senior in high school... Her reverse layup once made the ESPN Top 10 highlight show...Spent time training with former Utah Jazz star and NBA Hall-of-Famer John Stockton, a fellow Washington native and Gonzaga alum.



### **WNBA CAREER**

**2010:** In her second full WNBA season, she appeared in 32 games averaging 4.5 points and 3.4 rebounds per game. **2009:** Wisdom-Hylton was selected with the 13th pick overall in the WNBA draft. She appeared in 29 games during her rookie campaign where she averaged 2.4 points and 1.4 boards per game.

### INTERNATIONAL

During the 2010-2011 off-season, Wisdom-Hylton played Elitzur Ramla in Israel.

### **COLLEGE**

Named part of the All-Big Ten Team twice in her collegiate career.. Named part of the All-Defensive Big Ten Team three times...Remains Purdue's all-time leader in blocked shots and rebounds...Has the second most career double-doubles at Purdue (25)... In her senior season averaged 13.3 points and 9.2 rebounds per game in 2008-2009.

### **PERSONAL**

Born Lindsay Marie Wisdom-Hylton on May 26, 1986 in Naperville, Ill...Daughter of Elaine and Antonio Hylton...Is one of four girls: Kristin, Zoe and Sydney... In 2009-2010, she was an assistant coach at her alma mater, Purdue.

# POSITION Forward HEIGHT 6'2" WEIGHT 205 WNBA YEARS 2 2 COLLEGE Purdue BIRTHDATE May 26, 1986 BIRTHPLACE Naperville, IL ACQUIRED via Los Angeles in exchange for a 2012 second round draft choice.

# **CAREER HIGHS**

- Points 16 @ Chicago 8/4/10
- Field Goals 8 @ Chicago 8/4/10
- Field Goals Attempted 16 @ Chicago 8/4/10
- Three Point Field Goals Made 1@ Connecticut 7/14/09
- Three Point Field Goals Attempted n/a
- Free Throws 2 eleven times
- Free Throws Attempted n/a
- Offensive Rebounds 6 @ Chicago 8/4/10

- Defensive Rebounds 7 @ Chicago 8/4/10
- Total rebounds 13 @ Chicago 8/4/10
- Assists 2 three times
- Steals 2 three times
- Blocks 3 @ Sacramento 8/1/09
- Minutes 38 @ Chicago 8/4/10

SEASON	TEAM	G	GS	MPG	FG%	<b>3P</b> %	FT%	<b>OFF</b>	DEF	RPG	APG	SPG	BPG	TO	PF	PPG
2010	LAS	32	1	15.1	0.500	0.000	0.706	1.4	2.0	3.4	0.4	0.60	0.80	.69	1.6	4.5
Career		62	1	11.0	0.484	0.333	0.679	1.0	1.5	2.4	0.4	0.30	0.50	0.60	1.1	3.4



# POSITION \_\_\_\_\_\_ Forward HEIGHT \_\_\_\_\_\_\_ 6'2" WEIGHT \_\_\_\_\_\_\_ 170 WNBA YEARS \_\_\_\_\_\_\_ 3 COLLEGE \_\_\_\_\_\_ James Madison BIRTHDATE \_\_\_\_\_\_ October 30, 1986 BIRTHPLACE \_\_\_\_\_\_ Wilmington, NC ACQUIRED \_\_\_\_\_ Acquired via trade from Atlanta in exchange for Armintie Price on August 12, 2009

### **WNBA CAREER**

**2010:** Young started 22 of 32 games played in her 4th WNBA season and first full season with the Sky... Averaged 6.8 points, 3.1 rebounds and a career-high 1.6 assists in 18.6 minutes per game ... Young scored a season-high 15 points against Connecticut on July 1 ... On August 4 she scored 14 points and grabbed seven rebounds against the Sparks. **2009:** Acquired from Atlanta in exchange for Armintie Price on August 12 ... Started 6 of 10 games played with the Sky ... Averaged five points and three rebounds in 12.9 minutes per game with Chicago ... Scored a season-high 14 points in a 76-67 loss against Detroit on August 22. **2008:** Appeared in 33 games for the Dream, including 15 starts in her rookie season... Averaged 7.3 points, 4.2 rebounds and 1.2 assists per game... Scored a career-high 26 points against Detroit on June 29... Recorded a career-high 13 rebounds against San Antonio on June 18... Tied for second on team in rebounding (4.2 rpg)...Tied for single-game record for steals (5 vs. Washington on June 20).

### INTERNATIONAL

In the 2010-2011 offseason Young played for Basket Landes in France.

### **COLLEGE**

CAA and school career scoring record (2,121)... Second on JMU and CAA career rebounding list (1,127) and only the second player in school history with more than 1,000 rebounds... School-record season points (693) and season scoring average (20.4)... School record career scoring average (16.7)... School-record career steals (275)... School-record career starts (125)... School-record 44 consecutive games in double figures... School-record 38 points in a single game... CAA Player of the Year (2007-08)... Associated Press All-America honorable mention as a senior... Leading scorer (20.4) and rebounder (10.4) in the CAA as a senior... Earned all- CAA first team honors three times... Named to the Richmond Times-Dispatch All-State

First-Team three times... Named to the CAA All-Tournament and All- Defensive teams as a sophomore... Named to the CAA All-Rookie team as a freshman... Set the freshman record for steals.

SEASON	TEAM	G	GS	MPG	FG%	<b>3P</b> %	FT%	<b>OFF</b>	DEF	RPG	APG	SPG	BPG	TO	PF	PPG
2010	СНІ	32	22	18.6	0.362	0.277	0.684	1.0	2.0	3.1	1.6	0.78	0.22	1.53	2.0	6.8
Career		86	43	17.9	0.346	0.290	0.702	1.1	2.2	3.3	1.2	0.80	0.20	1.49	2.2	6.2

### **PERSONAL**

Daughter of Greg Young and Lynda Nichols-Brown and John Brown....Has a brother, A.J., and two sisters, Nikia and Valerie... Nickname is Tee... Hobbies include watching movies and shopping... Lists the Bible as her favorite book... Favorite actress is Sanaa Lathan and favorite actor is Denzel Washington... Wears her hair in pigtails during most games, a superstition that started in college... First player from James Madison to play in the WNBA... Majored in Kinesiology with a concentration in sports management and a minor in business at James Madison... Attended the same high school in North Carolina (Laney High School) as Michael Jordan.

### **CAREER HIGHS**

- Points 26 @ Detroit 6/29/08
- Field Goals 8 @ Seattle 9/12/08
- Field Goals Attempted 16 vs. Phoenix 7/1/08
- Three Point Field Goals Made 5 vs. New York
- Three Point Field Goals Attempted 4 multiple
- Free Throws 9 @ Detroit 6/29/08
- Free Throws Attempted 10 multiple

- Offensive Rebounds 8 vs. San Antonio 6/18/08
- Defensive Rebounds 10 vs. Detroit 6/22/08
- Total Rebounds 13 vs. San Antonio 6/18/08
- Assists 7 vs. San Antonio 6/18/08
- Steals 5 @ Washington 6/20/08
- Blocks 2 (multiple) @ Atlanta 7/3/10
- Minutes 38 @ Houston 6/16/08

# 2010 REGULAR SEASON REVIEW

REGULAR SEASON STATS 2011/2010 TRANSACTIONS GAME-BY-GAME RESULTS
GAME-BY-GAME STATS INDIVIDUAL & TEAM HIGHS SKY INDIVIDUAL-TEAM HIGHS & LOWS
OPPONENT INDIVIDUAL-TEAM HIGHS & LOWS GAME LEADERS

# **2010 REGULAR SEASON STATS**

PLAYER	G	GS	MIN	FG%	<b>3P</b> %	FT%	OFF	DEF	RPG	APG	SPG	BPG	TO	PF	PPG
Sylvia Fowles	34	34	32.0	0.582	1.000	0.760	2.2	7.8	9.9	1.5	1.2	2.6	2.4	2.2	17.8
Jia Perkins	34	34	27.5	0.396	0.349	0.814	1.0	1.9	2.9	2.4	1.7	0.2	1.2	1.8	10.7
Epiphanny Prince	34	2	19.6	0.427	0.338	0.784	0.4	1.6	2.0	2.7	1.6	0.2	1.8	2.0	9.8
Dominique Canty	34	34	26.0	0.430	0.182	0.693	1.0	1.6	2.6	3.4	1.0	0.2	2.2	2.6	9.0
Shameka Christon	10	9	21.3	0.359	0.400	0.938	0.3	2.1	2.4	2.4	0.3	0.2	0.9	2.3	8.5
Tamera Young	32	22	18.6	0.362	0.277	0.684	1.0	2.0	3.1	1.6	8.0	0.2	1.5	2.0	6.8
Erin Thorn	34	0	20.1	0.412	0.420	0.889	0.4	1.5	1.9	2.1	0.6	0.1	1.3	1.1	6.3
Cathrine Kraayeveld	34	14	21.2	0.350	0.316	0.875	0.7	2.0	2.7	1.3	0.6	0.6	1.4	1.4	5.2
Eshaya Murphy	11	0	14.1	0.288	0.286	0.667	0.6	1.2	1.8	0.8	8.0	0.0	1.0	1.6	5.1
Eshaya Murphy (TOT)	26	1	14.5	0.324	0.277	0.612	1.0	2.1	3.1	1.2	0.7	0.1	1.1	1.5	5.1
Mistie Bass	34	20	18.9	0.527	0.000	0.625	1.6	2.3	3.9	1.1	0.6	0.4	1.2	1.4	4.9
Sandora Irvin	18	1	7.6	0.467	0.143	0.667	0.6	0.8	1.4	0.2	0.1	0.3	0.6	1.6	1.9
Christi Thomas	15	0	8.5	0.400	0.000	0.500	0.4	1.3	1.7	0.1	0.1	0.2	0.5	2.3	1.3
Abi Olajwon	6	0	5.0	0.500	0.000	0.000	0.5	0.2	0.7	0.0	0.2	0.0	0.3	0.5	1.0
Team Averages	34	0	202.2	0.437	0.341	0.745	9.1	22.6	31.7	17.1	8.4	4.7	14.6	17.6	76.1
Opponents	34	0	202.2	0.444	0.377	0.749	10.1	23.3	33.4	18.3	7.6	3.5	15.7	18.8	76.8

### **2010 SKY SEASON NOTES**

- >> The Sky set a new attendance record of 72,959 for the 2010 season, with a 4,292 average per game.
- >> The Sky set a single game attendance record of 6,950 against San Antonio on July 15.
- >> Sky set new franchise bests with margin of victory: 27 points and fewest turnovers in a single game: 4.
- >> The Sky recorded a franchise high winning streak of four games from May 27 to June 5.
- >> Sylvia Fowles' 88 blocks for the season was good for 9th best in WNBA history.
- >> Sylvia Fowles now owns the following Sky records: season scoring average, total points, double-doubles, field goals made, blocks, total rebounds and defensive rebounds in a single season and career blocks.
- >> Sylvia Fowles was named MVP for Team USA in the WNBA vs. USA Basketball: Stars at the Sun game on 7/10 at the Mohegan Sun Arena in Uncasville, CT.
- >> Dominique Canty became one of nine WNBA players ever to reach 900 rebounds, 900 assists and 2,500 points in a career.

# 2010/2011 TRANSACTIONS



### **2011 PLAYER TRANSACTIONS**

April 22: Sky signs Linda Frohlich

April 20: Sky acquires Michelle Snow in trade for Jia Perkins

April 20: Sky re-sign Erin Thorn

April 11: Sky signs Amy Jaeschke, Angie Bjorklund, Carolyn Swords and Courtney Vandersloot

April 8: Sky signs Jolene Anderson
May 24: Sky release Jolene Anderson
May 27: Sky release Amy Jaeschke
June 1: Sky Signs Lindsay Wisdom-Hylton
June 2: Sky release Shameka Christon

### **2010 TRANSACTIONS**

July 21: Shay Murphy signed as free agent

July 21: Sandora Irvin was waived
July 7: Signed Christi Thomas
July 2: Abi Olajuwon waived

May 13: Kristi Toliver traded to the Sparks for a 2011 second round draft pick

May 12: Courtney Paris waived

May 11: Suspended KB Sharp for the 2010 season
May 8: Sami Whitcomb and Larissa Williams waived

May 1: Kristi Cirone waived

April 23: Kristi Cirone signed as free agent
April 23: Sandora Irvin signed as free agent
April 23: Sami Whitcomb signed as free agent
April 23: Larissa Williams signed as free agent

April 20: Released Katie Mattera

April 7: Epiphanny Prince drafted as fourth overall pick in WNBA Draft

April 7: Abi Olajuwon drafted in third round of WNBA draft

March 30: Traded Candice Dupree & a 2nd round 2010 draft choice for Shameka Christon

& Cathrine Kraayeveld in a three-team trade between Chicago, Phoenix & New York

Feb 2: Re-signed free agent Dominique Canty

# **2010 GAME-BY-GAME RESULTS**

				——— HIGH	ıs ——		
DATEOPP	RESULT	RECORD	SCORER	REBOUNDER	ASSISTS	OPP SCORER	ATTENDANCE
15-May @CON	L, 74-61	0-1	Fowles 16	Fowles 9	Christon 4	Jekabsone-Zogota 18	8072
16-May @NY	L, 85-82	0-2	Fowles 23	Canty 8	Canty 5	Pondexter 22	12088
22-May IND	L, 92-86	0-3	Fowles 22	Fowles 12	Canty 5	Catchings 28	6447
23-May @IND	L, 69-61	0-4	Kraayeveld 11	Fowles 9	Two with 2	Murphy 16	7665
27-May SEA	W, 84-75	1-4	Fowles 19	Fowles 8	Canty 4	Jackson 15	2923
29-May @MIN	W, 58-73	2-4	Fowles 18	Bass 6	Two with 4	Two with 12	6129
4-Jun @ATL	W, 80-70	3-4	Fowles 19	Fowles 9	Perkins 5	Marques 18	5655
5-Jun TUL	W, 95-70	4-4	Fowles 32	Fowles 13	Canty 6	Crossley 20	4549
8-Jun NY	L, 85-70	4-5	Prince 20	Fowles 6	Four with 3	Pondexter 31	2408
11-Jun WAS	L, 95-78	4-6	Fowles 23	Fowles 7	Three with 4	Harding 25	3107
15-Jun ATL	L, 93-86	4-7	Perkins 25	Young 7	Canty 6	Marques 31	3292
19-Jun @WAS	L, 65-61	4-8	Fowles 17	Fowles 9	Perkins 4	Smith 17	9034
22-Jun @CON	W, 86-77	5-8	Prince 19	Fowles 9	Two with 4	Two with 13	6981
25-Jun WAS	W, 79-72	6-8	Perkins 20	Fowles 7	Perkins 5	Langhorne 25	3419
27-Jun IND	L, 70-64	6-9	Thorn 15	Fowles 17	Two with 3	Hoffman 13	4051
1-Jul CON	W, 92-80	7-9	Fowles 26	Fowles 11	Two with 5	Gruda 17	3061
3-Jul @ATL	W 88-82	8-9	Fowles 22	Fowles 12	Three with 2	McCoughtry 20	6920
6-Jul IND	L 58-51	8-10	Fowles 26	Fowles 18	Prince 4	Catchings 16	3732
11-Jul @NY	L 57-54	8-11	Perkins 26	Fowles 20	Fowles 3	Pondexter 30	9644
14-Jul SA	W 88-61	9-11	Three with 14	Bass 7	Two with 5	Young 14	6950
16-Jul LA	W, 80-68	10-11	Thorn 15	Fowles 10	Canty 6	Milton-Jones 21	4841
18-Jul @WAS	W, 61-59	11-11	Fowles 13	Fowles 11	Three with 3	Langhorne 12	8790
23-Jul NY	L, 79-71	11-12	Prince 14	Fowles 16	Canty 6	McWilliams-Franklin 15	5256
24-Jul @SA	W, 75-72	12-12	Fowles 23	Fowles 12	Canty 6	Two with 13	8999
27-Jul @IND	L, 78-74	12-13	Fowles 18	Fowles 8	Two with 4	Catchings 16	6853
30-Jul @SEA	L, 80-60	12-14	Fowles 13	Fowles 5	Fowles 5	Cash 16	7749
1-Aug @PHO	L, 97-96	12-15	Fowles 35	Fowles 8	Two with 5	Taurasi 35	11237
4-Aug @LA	L, 82-77	12-16	Perkins 16	Fowles 11	Two with 4	Milton-Jones 22	9732
7-Aug MIN	L, 87-82	12-17	Perkins 16	Fowles 8	Canty 6	Augustus 27	4992
10-Aug PHO	W, 91-82	13-17	Fowles 24	Fowles 14	Four with 4	Taurasi 28	4089
14-Aug ATL	L, 98-74	13-18	Prince 18	Fowles 9	Prince 4	DeSouza 18	4214
17-Aug @ATL	W, 84-79	14-18	Fowles 18	Fowles 12	Fowles 14	Marques 19	5209
20-Aug CON	L, 78-71	14-19	Prince 19	Fowles 6	Canty 7	Montgomery 20	5598
21-Aug @TUL	L, 84-71	14-20	Fowles 16	Fowles 7	Canty 5	Two with 17	6321


# 2010 GAME-BY-GAME STATS

DATE	0PP	FG-FGA	PCT	3FG-A	PCT	FT-FTA	PCT	OR	DR	TR	A	PF	ST	TO	BS	PTS
15-May	@CON	25-64	39.1	1-15	6.7	10-11	90.9	7	25	32	12	19	9	15	3	61
16-May	@NY	30-65	46.2	7-14	50.0	15-21	71.4	9	20	29	18	13	5	11	4	82
22-May	IND	30-67	44.8	4-15	26.7	22-23	95.7	11	22	33	18	28	9	20	4	86
23-May	@IND	20-51	39.2	5-14	35.7	16-22	72.7	7	19	26	8	22	7	18	5	61
27-May	SEA	28-57	49.1	6-13	46.2	22-23	95.7	9	16	25	18	16	6	11	9	84
29-May	@MIN	26-64	40.6	6-21	28.6	15-18	83.3	9	19	28	18	26	7	10	9	73
4-Jun	@ATL	30-65	46.2	7-15	46.7	13-22	59.1	6	25	31	22	17	13	13	4	80
5-Jun	TUL	35-64	54.7	11-21	52.4	14-22	63.6	12	25	37	26	18	12	16	4	95
8-Jun	NY	24-59	40.7	5-20	25.0	17-24	70.8	3	15	18	17	14	9	11	4	70
11-Jun	WAS	28-60	46.7	3-16	18.8	19-20	95.0	5	14	19	17	18	6	12	4	78
15-Jun	ATL	28-67	41.8	5-11	45.5	25-27	92.6	11	21	32	22	22	11	19	7	86
19-Jun	@WAS	23-50	46.0	2-11	18.2	13-19	68.4	3	21	24	13	24	9	23	6	61
22-Jun	@CON	30-64	46.9	6-8	75.0	20-24	83.3	10	25	35	15	16	6	13	4	86
25-Jun	WAS	27-62	43.5	3-13	23.1	22-27	81.5	5	25	30	18	14	11	11	4	79
27-Jun	IND	19-57	33.3	9-23	39.1	17-4	70.8	10	27	37	13	14	9	18	3	64
1-Jul	CON	34-58	58.6	9-20	45.0	15-20	75.0	10	23	33	27	18	8	17	6	92
3-Jul	@ATL	25-61	41.0	3-9	33.3	35-42	83.3	10	25	35	10	30	10	13	6	88
6-Jul	IND	16-58	27.6	2-8	25.0	17-20	85.0	12	22	34	12	13	9	17	3	51
11-Jul	@NY	20-63	31.7	1-13	7.7	13-16	81.2	15	25	40	8	13	0	13	5	54
14-Jul	SA	37-74	50.0	4-14	28.6	10-15	66.7	13	22	35	21	18	11	4	6	88
16-Jul	LA	32-71	45.1	9-17	52.9	7-14	50.0	13	26	39	22	13	3	11	7	80
18-Jul	@WAS	24-54	44.4	6-10	60.0	7-10	70.0	5	21	26	15	17	6	17	5	61
23-Jul	NY	27-58	46.6	3-17	17.6	14-19	73.7	5	22	27	19	12	6	13	5	71
24-Jul	@SA	30-64	46.9	4-10	40.0	11-16	68.8	10	24	34	17	17	5	9	2	75
27-Jul	@IND	29-67	43.3	4-15	26.7	12-15	80.0	9	19	28	14	15	13	15	4	74
30-Jul	@SEA	19-57	33.3	5-14	35.7	7-28	60.7	10	21	31	9	13	7	15	3	60
1-Aug	@PHO	35-73	47.9	8-19	42.1	18-27	66.7	16	23	39	22	20	15	16	3	96
4-Aug	@LA	32-73	43.8	7-15	46.7	6-10	60.0	10	27	37	19	14	5	10	5	77
7-Aug	MIN	26-71	36.6	10-24	41.7	20-24	83.3	13	25	38	18	15	4	16	6	82
10-Aug	PHO	37-79	46.8	5-15	33.3	12-20	60.0	10	31	41	23	19	7	9	5	91
14-Aug	ATL	26-72	36.1	3-19	15.8	19-34	55.9	12	18	30	15	21	8	15	2	74
17-Aug	@ATL	33-62	53.2	2-12	16.7	16-22	72.7	7	25	32	19	16	11	17	6	84
20-Aug	CON	31-69	44.9	5-18	27.8	4-8	50.0	6	25	31	18	15	6	11	5	71
21-Aug	@TUL	26-58	44.8	4-11	36.4	15-22	68.2	7	23	30	18	19	11	17	2	71

# **2010 INDIVIDUAL & TEAM HIGHS**

PLAYER	MIN	FGS	FT	OFF REB	DEF REB	TOT REB	<b>ASSISTS</b>	STEALS	TO	BLOCKS	PTS
S. Christon	29	6	4	1 (3)	3 (4)	5	8	1 (3)	3	1 (2)	17
	May 16	Jun 05	May 15	Jun 05	Jun 08	Jun 08	Jun 04	Jun 04	May 23	Jun 04	Jun 05
	@ NY	vs. TUL	@ CON	vs. TUL	@ NY	@ NY	@ ATL	@ ATL	@ IND	@ ATL	vs. TUL
C. Kraayeveld	36	5 (2)	4 (3)	3	5 (2)	8	4	2 (5)	5 (2)	2 (2)	16
	Jun 19	Jun 04	May 27	May 22	Jun 05	May 22	Jul 01	Jul 18	Aug 14	Jun 15	May 22
	@ WAS	@ ATL	vs. SEA	vs. IND	vs. TUL	vs. IND	vs. CON	@WAS	vs. ATL	vs. ATL	vs. IND
S. Fowles	39	14	10	5	17	21	5	4	6 (2)	4	35
	Aug 07	Aug 01	Jun 15	Jul 03	Jul 11	Jul 11	Jul 30	Jul 27	Aug 21	Jul 27	Aug 01
	vs. MIN	@ PHO	vs. ATL	@ ATL	@ NY	@ NY	@SEA	@ IND	@TUL	@IND	@ PHO
D. Canty	36	6	7	3 (2)	5	6	7	4	6	1 (7)	17
	Aug 07	Jun 22	Jul 06	Aug 14	Jul 01	Jul 01	Aug 20	Jun 04	Jun 15	Aug 21	Aug 17
	vs. MIN	@ CON	vs. IND	vs. ATL	vs. CON	vs. CON	vs. CON	@ ATL	vs. ATL	@TUL	@ ATL
J. Perkins	33	10	6	3 (4)	5	7	5 (5)	5	4 (2)	2	23
	Jul 03	Jul 11	Jun 15	Aug 14	Jun 27	May 16	Aug 07	Jun 25	Jul 16	Aug 17	Aug 01
	@ ATL	@ NY	vs. ATL	vs. ATL	vs. IND	@ NY	vs. MIN	vs. WAS	vs. LA	@ ATL	@ PHO
E. Prince	34	8 (2)	7 (2)	2 (3)	6	6 (2)	6	5	6	1 (4)	20 (2)
	Aug 20	Aug 20	Jun 25	Aug 10	Jul 30	Aug 21	Aug 20	May 15	May 15	Jul 30	Jun 08
	vs. CON	vs. CON	vs. WAS	vs. PHO	@ SEA	@ TUL	vs. CON	@ CON	@ CON	@ SEA	vs. NY
M. Bass	32	5 (3)	4 (3)	6	5 (2)	9 (2)	3	3 (2)	4	2	13
	Aug 07	Aug 20	Aug 21	Jul 16	Aug 20	Aug 02	Aug 21	Jul 14	Jul 03	Aug 10	Jul 01
	vs. MIN	vs. CON	@ TUL	vs. LA	vs. CON	@ LA	@ TUL	vs. SAN	@ ATL	vs. PHO	vs. CON
E. Thorn	26 (4)	5 (4)	5	2 (2)	4	5	5 (2)	3	5	1 (2)	18
	Jul 27	Jul 16	Jun 22	Jul 11	Jul 14	Jul 03	Aug 01	Aug 01	Jun 19	May 27	Jun 22
	@ IND	vs. LA	@ CON	@ NY	vs. SAN	@ ATL	@ PHO	@ PHO	@ WAS	vs. SEA	@ CON
T. Young	27 (2)	5	5	4	6	7 (2)	5	3	4	2	15
	Jul 18	Aug 04	Jul 03	Aug 01	Jul 16	Aug 04	Aug 17	May 23	Jun 05	Jul 03	Jul 01
	@ WAS	@ LA	@ ATL	@ PHO	@ LA	@ LA	@ ATL	@ IND	vs. TUL	@ ATL	vs. CON
S. Irvin	17	3	2 (2)	3	3	4 (2)	1 (2)	1 (2)	3	2	7
	May 29	May 29	Jul 03	May 22	Jun 04	May 29	Jun 11	Jun 25	Jun 19	May 29	May 29
	@ MIN	@ MIN	@ ATL	vs. IND	@ ATL	vs. MIN	vs. WAS	vs. WAS	@ WAS	@ MIN	@ MIN
A. Olajuwon	7 May 16 @ NY	1 (3) Jun 08 vs. NY	N/A	3 Jun 05 vs. TUL	1 May 16 @ NY	3 Jun 05 vs. TUL	0 (6) Jun 25 vs. WAS	1 Jun 08 vs. NY	2 May 16 @ NY	0 (6) Jun 25 vs. WAS	2 (3) Jun 08 vs. NY
<b>SKY</b> High Games	225 (3) Aug 07 vs. MIN	37 Aug 10 vs. PHO	35 Jul 03 @ ATL	16 Aug 01 @ PHO	31 Aug 10 vs. PHO	40 Jul 11 @ NY	27 Jul 01 vs. TUL	15 Aug 01 @ PHO	23 Jun 19 @ WAS	9 (2) May 29 @ MIN	96 Aug 01 @ PHO
<b>SKY</b> Low Games	180 Jul 11 @ NY	16 Jul 06 vs. IND	4 Aug 20 vs. CON	3 (2) Jun 19 I @ WAS	14 Jun 11 vs. WAS	18 Jun 08 vs. NY	9 (2) Jul 11 @ NY	0 Jul 11 @ NY	9 (2) Aug 10 vs. PHO	2 (3) Aug 21 @ TUL	54 Jul 11 @ NY
<b>OPPONENT</b> High Games	225 (3)	37	30	22	30 (3)	46	26	14	23 (2)	7	98
	Aug 07	Jun 11	Jul 03	Jul 03	Aug 20	Jul 03	Aug 04	Jun 19	Jun 19	Aug 20	Aug 14
	vs. MIN	vs. WAS	@ ATL	@ ATL	vs. CON	@ ATL	@ LA	@ WAS	@ WAS	vs. CON	vs. ATL
<b>OPPONENT</b> Low Games	180	20	6	3 (2)	13	23	11 (2)	0	4	0	57
	Jul 11	Jul 18	Jul 30	Jul 24	Jul 01	Jul 16	Jul 03	Jul 11	Jul 16	Jun 19	Jul 11
	@ NY	@ WAS	@ SEA	@ SAN	vs. CON	vs. LA	@ ATL	@ NY	vs. LA	@ WAS	@ NY

# **2010 SKY INDIVIDUAL HIGHS - TEAM HIGH & LOWS**





CATEGORY	HIGH	PLAYER	OPPONENT	DATE
Category	39	Sylvia Fowles	vs. Minnesota	Aug 07
Minutes	35	Sylvia Fowles	@ Phoenix	Aug 01
Points	14	Sylvia Fowles	@ Phoenix	Aug 01
FG	23	Sylvia Fowles	@ Phoenix	Aug 01
FGA	10	Sylvia Fowles	vs. Atlanta	Jun 15
FT	12	Sylvia Fowles	vs. Tulsa	Jun 05
FTA	5	Jia Perkins	@ Phoenix	Aug 01
3P	5 (2)	Erin Thorn	vs. Los Angeles	Jul 16
3P Attempts	10	Jia Perkins	vs. Minnesota	Aug 07
Offensive Reb	6	Mistie Bass	vs. Los Angeles	Jul 16
Def Reb	17	Sylvia Fowles	@ New York	Jul 11
Total Reb	21	Sylvia Fowles	@ New York	Jul 11
Assists	8	Shameka Christon	@ Atlanta	Jun 04
Steals	5	Jia Perkins	vs. Washington	Jun 25
	5	Epiphanny Prince	@ Connecticut	May 15
Blocks	4	Sylvia Fowles	@ Indiana	Jul 27
Turnovers	6	Sylvia Fowles	vs. Connecticut	Aug 21
	6	Dominique Canty	vs. Atlanta	Jun 15
	6	Epiphanny Prince	@ Connecticut	May 15
Personal Fouls	6	Dominique Canty	@ Washington	Jun 19

CATEGORY	SKY TEAM HIGH	<b>SKY TEAM LOWS</b>
Points	96 @ PHO, 8/1	54 @ NY, 7/11
• half	54 vs. TUL, 6/5	19 (2x) last @ WAS, 7/18
<ul> <li>quarter</li> </ul>	28 (2x) last vs. IND, 5/22	7 @ MIN, 8/7
• OT	9 (2x) last vs. MIN, 8/7	8 vs. IND, 5/22
FG Made	37 vs. PHO, 8/10	16 vs. WAS, 6/11
FG Attempted	79 vs. PHO, 8/10	50 @ WAS, 6/19
FG Percentage	58.6 vs. CON, 7/1	27.6 vs. IND, 6/6
3P Made	11 vs. TUL, 6/5	1 @ CON, 5/15
3P Attempted	24 vs. MIN, 8/7	8 vs. IND, 7/6
3P Percentage	52.9 vs. LA, 7/16	1 @ CON, 5/15
FT Made	35 @ ATL, 7/3	4 vs. CON, 8/20
FT Attempted	42 @ ATL, 7/3	8 vs. CON, 8/20
FT Percentage	95.7 (2x) last vs. SEA, 5/27	50 (2x) vs .CON, 8/20
Offensive Rebounds	16 @ PHO, 8/1	3 (2x) @ WAS, 6/19
Defensive Rebounds	31 vs. PHO, 8/10	14 vs. WAS, 6/11
Total Rebounds	40 @ NY, 7/11	18 vs. NY, 6/8
Assists	27 vs. CON, 7/1	9 (2x) @ SEA, 7/30
Steals	15 @ PHO, 8/1	0 @ NY, 7/11
Turnovers	23 @ WAS, 6/19	9 (2x) vs. PHO, 8/10
Blocks	9 (2x) last @ MIN, 5/29	2 (2x) @ TUL, 8/21
Personal Fouls	30 @ ATL, 7/3	12 vs. NY, 7/23

# **2010 OPPONENT INDIVIDUAL HIGHS - TEAM HIGHS & LOWS**

# **OPPONENT**

CATEGORY	HIGH	PLAYER	<b>OPPONENT</b>	DATE
Minutes	43	Cappie Pondexter	@ New York	Jul 11
Points	35	Diana Taurasi	@ Phoenix	Aug 01
FG	14	Cappie Pondexter	vs. New York	Jun 08
FGA	20	Angel McCoughtry	@ Atlanta	Jul 03
3P	5	Diana Taurasi	vs. Phoenix	Aug 10
3P Attempts	7	Kara Lawson	vs. Connecticut	Aug 20
	7	Tangela Smith	vs. Phoenix	Aug 10
	7	Diana Taurasi	vs. Phoenix	Aug 10
	7	Roneeka Hodges	@ San Antonio	Jul 24
	7	Nicole Powell	vs. New York	Jul 23
	7	Katie Smith	@ Washington	Jul 18
	7	Cappie Pondexter	@ New York	Jul 11
	7	Tully Bevilaqua	vs. Indiana	Jul 06
	7	Renee Montgomery	vs. Connecticut	Jul 01
	7	Shameka Murphy	vs. Indiana	May 22
FT	10	Angel McCoughtry	@ Atlanta	Jul 03
FTA	12	Angel McCoughtry	@ Atlanta	Jul 03
Offensive Reb	6	Yelena Leuchanka	@ Atlanta	Aug 17
	6	Sancho Lyttle	@ Atlanta	Jul 03
	6	Erika DeSouza	@ Atlanta	Jul 03
	6	Sandrine Gruda	vs. Connecticut	Jul 01
Def Reb	10	Alison Bales	vs. Atlanta	Aug 14
	10	Tangela Smith	vs. Phoenix	Aug 10
	10	Michelle Snow	@ San Antonio	Jul 24
	10	Crystal Langhorne	vs. Washington	Jun 25
	10	Erika DeSouza	vs. Atlanta	Jun 15
Total Reb	15	Erika DeSouza	@ Atlanta	Jul 03
Assists	15	Ticha Penicheiro	@ Los Angeles	Aug 04
Steals	4	Marissa Coleman	@ Washington	Jul 18
	4	Armintie Price	@ Atlanta	Jun 04
Blocks	3	Tina Charles	vs. Connecticut	Aug 20
	3	Ashley Robinson	@ Seattle	Jul 30
	3	Nicole Powell	@ New York	May 16

CATEGORY	OPPONENT TEAM HIGH	OPPONENT TEAM LOWS
Points	98 vs. ATL, 8/14	57 @ NY, 7/11
• half	57 vs. ATL, 8/14	19 vs. IND, 7/6
<ul><li>quarter</li></ul>	31 vs. ATL, 8/14	6 vs. IND, 7/6
• OT	14 (2x) last vs. MIN, 8/7	13 @ WAS, 6/19
FG Made	37 vs. WAS, 6/11	20 @ WAS, 7/18
FG Attempted	78 @ ATL, 7/3	54 vs. IND, 7/6
FG Percentage	.617 vs. WAS, 6/11	.321 (2x) last @ ATL, 7/3
3P Made	11 vs. PHO, 8/10	2 (3x) last @ ATL, 8/17
3P Attempted	27 @ SEA, 7/30	10 (2x) last vs. ATL, 8/14
3P Percentage	.643 vs. WAS, 6/11	.154 (2x) last @ ATL, 8/17
FT Made	30 @ ATL, 7/3	6 @ SEA, 7/30
FT Attempted	39 @ ATL, 7/3	7 @ SEA, 7/30
FT Percentage	1.000 vs. NY, 6/8	.533 vs. PHO, 7/1
Offensive Rebounds	22 @ ATL, 7/3	3 (2x) last vs. SAN, 7/24
Defensive Rebounds	30 (3x) last vs. CON, 8/20	13 vs. CON, 7/1
Total Rebounds	46 @ ATL, 7/3	23 vs. LA, 7/16
Assists	26 @ LA, 8/4	11 (2x) last @ ATL, 7/3
Steals	14 @ WAS, 6/19	0 @ NY, 7/11
Turnovers	23 (2x) last @ WAS, 6/19	4 vs. LA, 7/16
Blocks	7 vs. CON, 8/20	0 @ WAS, 6/19
Personal Fouls	28 @ ATL, 7/330 @ ATL, 7/3	12 vs. CON, 8/20

# **2010 GAME LEADERS**

MINUTES PLAYED		POINT	S SCORED		POIN1	S PER GAME	
Sylvia Fowles	1,087		Sylvia Fowles	606		Sylvia Fowles	17.8
Jia Perkins	936		Jia Perkins	363		Jia Perkins	10.7
Dominique Canty	884		Epiphanny Prince	334		Epiphanny Prince	9.8
FIELD GOAL PCT.		FREE	THROW PCT.		3-P0I	NT FG PCT.	
(MIN 25 FGM)		(MII	l 20 FTM)		(MI	N 10 3PT FGM)	
Sylvia Fowles	58.2%		Erin Thorn	88.9%		Erin Thorn	42.0%
Jia Perkins	52.7%		Cathrine Kraayeveld	87.5%		Shameka Christon	40.0%
Epiphanny Prince	43.0%		Jia Perkins	81.4%		Jia Perkins	34.9%
THREE-POINT		OFFEN	ISIVE REBOUN	IDS	DEFEI	NSIVE REBOUN	IDS
FIELD GOALS MADE			Sylvia Fowles	74		Sylvia Fowles	264
Erin Thorn	42		Mistie Bass	54		Mistie Bass	77
Jia Perkins	38		Jia Perkins	35		Cathrine Kraayeveld	69
Cathrine Kraayeveld	31						
TOTAL REBOUNDS		REBOU	JNDS PER GAI	ME	ASSIS	STS	
Sylvia Fowles	338		Sylvia Fowles	9.90		Dominique Canty	115
Mistie Bass	131		Mistie Bass	3.90		Epiphanny Prince	92
(Tie)	98		Tamera Young	3.10		Jia Perkins	83
BLOCKED SHOTS							
Sylvia Fowles	88						
,							
Cathrine Kraayeveld	19						

# **CHICAGO SKY HISTORY**

FRANCHISE FIRSTS DRAFT HISTORY HONOR ROLL/ALL-TIME RECORDS LEADERS BY YEAR I ALL-TIME TRANSACTIONS 2009-2006 SEASONS WNBA HISTORY WNBA TIMELINE

# FRANCHISE FIRSTS

### STARTING LINE UP

5/20 @ Charlotte: Nikki McCray (F), Brooke Wyckoff (F), Ashley Robinson (C), Stacey Dales (G), Elaine Powell (G)

### FIELD GOAL MADE

Stacey Dales, 8:06 1st Quarter, 5/20/06

### **3 POINT FIELD GOAL MADE**

Stacey Dales, 5/20/06

### REBOUND

Ashley Robinson, 5/20/06

### **ASSIST**

Ashley Robinson, 8:06 1st Quarter, 5/20/06

### STEAL

Brooke Wyckoff, 7:07 1st Quarter, 5/20/06

### **DOUBLE/DOUBLE**

Bernadette Ngoyisa, 10 rebs & 11 points

### **DOUBLE-DIGIT SCORER**

Candice Dupree, 19 pts. @ Charlotte, 5/20/06

### FREE THROW ATTEMPT

Chelsea Newton, 6:27 2nd Quarter, 5/20/06

### PERSONAL FOUL

Nikki McCray, 9:37 1st Quarter, 5/20/06

### **OFFENSIVE FOUL**

Stacey Dales, 7:21 1st Quarter, 5/20/06

### **DEFENSIVE FOUL**

Nikki McCray, 9:37 1st Quarter, 5/20/06

### **HOME WIN**

Chicago 75 - Charlotte 69 vs. Charlotte 6/29/06

### **HOME LOSS**

Sacramento 76 – Chicago 63 vs. Sacramento 5/23/06

### **ROAD WIN**

Chicago 83 - Charlotte 82 @ Charlotte 5/20/06

### **ROAD LOSS**

Houston 71 - Chicago 60 @ Houston 6/2/06

# **DRAFT HISTORY**

# **2005 WNBA DRAFT EXPANSION**

PLAYER	<b>POSITION</b>	DATE
Jia Perkins	Guard	Charlotte Sting
Brooke Wyckoff	Forward	Connecticut Sun
Elaine Powell	Guard	Detroit Shock
Keisha Brown	Guard	<b>Houston Comets</b>
Deanna Jackson	Forward	Indiana Fever
Laura Macchi	Forward	Los Angeles Sparks
Stacey Lovelace	Forward	Minnesota Lynx
DeTrina White	Forward	New York Liberty
Ashley Robinson	Center	Phoenix Mercury
Bernadette Ngoyisa	Center	San Antonio Silver Stars
Chelsea Newton	Guard	Sacramento Monarchs
Francesca Zara	Guard	Seattle Storm
Stacey Dales	Guard	Washington Mystics

# **2006 WNBA DRAFT**

ROUND	<b>PICK</b>	<b>PLAYER</b>	FROM
1	4	Candice Durpree	Temple
2	20	Jennifer Harris	Wahington
3	34	Kerri Gardin	Virginia Tech

### **2008 WNBA DRAFT**

ROUND	PICK	PLAYER	FROM
1	2	Sylvia Fowles	LSU
2	19	Quianna Chaney	LSU
3	33	Angela	Baylor

# **2010 WNBA DRAFT**

ROUND	PICK	PLAYER	FROM
1	4	Epiphanny Prince	Rutgers
2	DNA	DNA	
3	28	Abi Olajuwon	Oklahoma

# **2007 WNBA DRAFT**

ROUND	PICK	PLAYER	FROM
1	3	Armintie Price	Mississippi
1	10	Carla Thomas	Vanderbilt
2	20	Stephanie Raymond	Northern Illinois
3	27	Jenna Rubino	Denaul

# **2009 WNBA DRAFT**

ROUND	<b>PICK</b>	<b>PLAYER</b>	FROM
1	3	Kristi Toliver	Maryland
2	16	Danielle Grant	Texas A&M
3	29	Jennifer Risper	Vanderbilt

# **2011 WNBA DRAFT**

ROUND	PICK	PLAYER	FROM
1	3	Courtney Vandersloot	Gonzaga
2	15	Carolyn Swords	Boston College
2	17	Angie Bjorklund	Tennessee
3	27	Amy Jaeschke	Northwestern

# **HONOR ROLL / ALL-TIME RECORDS**

### **HONOR ROLL**

### **WNBA ALL-STAR TEAM**

2006 - Candice Dupree (Injury Replacement)

2007 - Candice Dupree (Reserve)

2009 – Candice Dupree (Starter) Sylvia Fowles (Starter) Jia Perkins (Reserve)

2010 - Sylvia Fowles (Starter - MVP)

### **WNBA ALL-ROOKIE TEAM**

2006 – Candice Dupree (Unanimous Choice)

2007 – Armintie Price

2010 - Epiphanny Prince

### **WNBA ROOKIE OF THE YEAR**

2007 – Armintie Price

### **WNBA ALL-DEFENSIVE TEAM**

2008 – Sylvia Fowles (Second Team) 2010 – Sylvia Fowles (First Team)

### **ALL-TIME RECORDS**

COACH	YEARS	W-L	PERCENTAGE
Dave Cowens	2006	5-29	0.147
Bo Overton	2007	14-20	0.412
Steve Key	2008	12-22	0.353
Steve Key	2009	16-18	0.471
Steve Key	2010	14-20	0.412

### **ANNUAL ATTENDANCE FIGURES**

2006 2008 2010

2007 2009

### **WON-LOST BY YEAR**

YEAR	<b>OVERALL</b>	HOME	ROAD	<b>CONFERENCE PLACE</b>
2006	5-29	3-14	2-15	7th
2007	14-20	6-11	8-9	6th
2008	12-22	8-9	4-13	5th
2009	16-18	12-5	4-13	4th*
2010	14-20	7-10	7-10	6th
TOTAL	61-109	36-49	25-60	*3-way tie, eliminated from playoffs on tie-breakers

### **SKY RECORD VS. OPPONENT**

	<b>2010 SEASON RECORD</b>			ALL-	ALL-TIME RECORD			
	HOME	ROAD	TOTAL	HOME	ROAD	TOTAL		
Atlanta	0-2	3-0	3-2	3-2	6-1	9-3		
Charlotte	-	-	-	1-0	1-1	2-1		
Connecticut	1-1	1-1	2-2	4-6	2-6	6-12		
Detroit	-	-	-	2-6	1-6	3-12		
Houston	-	-	-	1-2	1-2	2-4		
Indiana	0-3	0-2	0-5	3-7	1-9	4-16		
Los Angeles	1-0	0-1	1-1	2-3	1-4	3-7		
Minnesota	0-1	1-0	1-1	3-2	3-2	6-4		
New York	0-2	0-2	0-4	4-5	2-7	6-12		
Phoenix	1-0	0-1	1-1	1-4	0-5	1-9		
Sacramento	-	-	-	2-2	1-3	3-5		
San Antonio	1-0	1-0	2-0	3-2	2-3	5-5		
Seattle	1-0	0-1	1-1	2-3	1-4	3-7		
Tulsa	1-0	0-1	1-1	1-0	0-1	1-1		
Washington	1-1	1-1	2-2	4-5	3-6	7-11		
Totals	7-10	7-10	14-20	36-49	25-60	61-109		

# **LEADERS BY YEAR**

# **GAMES PLAYED**

Candice Dupree	2006	34
Stacey Lovelace	2006	34
Armintie Price	2007	34
Brooke Wyckoff	2007	34
Candice Dupree	2007	34
6 Players	2008	34
5 Player	2009	34
7 Players	2010	34

### **MINUTES**

Candice Dupree	2006	1,032
Candice Dupree	2007	1,078
Candice Dupree	2008	1,119
Candice Dupree	2009	1,186
Sylvia Fowles	2010	1.087

# **FIELD GOALS MADE**

Candice Dupree	2006	186
Candice Dupree	2007	210
Jia Perkins	2008	214
Candice Dupree	2009	204
Sylvia Fowles	2010	228

# **FIELD GOALS ATTEMPTS**

Candice Dupree	2006	407
Candice Dupree	2007	471
Jia Perkins	2008	448
Candice Dupree	2009	476
Sylvia Fowles	2010	392

# **3PT FG MADE**

Amanda Lassiter	2006	49
Stacey Dales	2007	68
Jia Perkins	2008	45
Kristi Toliver	2009	40
Erin Thorn	2010	42

### **3 PT FG ATTEMPTED**

Amanda Lassiter	2006	194
Stacey Dales	2007	201
Jia Perkins	2008	124
Erin Thorn	2009	92
Jia Perkins	2010	109

# FREE THROWS MADE

Candice Dupree	2006	95
Candice Dupree	2007	124
Candice Dupree	2008	138
Jia Perkins	2009	104
Sylvia Fowles	2010	149

# FREE THROWS ATTEMPTED STEALS

Candice Dupree	2006	122
Candice Dupree	2007	160
Candice Dupree	2008	177
Candice Dupree	2009	130
Sylvia Fowles	2010	196

# **OFFENSIVE REBOUNDS**

Bernadette Ngoyisa	2006	65
Candice Dupree	2007	79
Chasity Melvin	2008	85
Candice Dupree	2009	67
Sylvia Fowles	2010	74

# **DEFENSIVE REBOUNDS**

Candice Dupree	2006	133
Candice Dupree	2007	175
Candice Dupree	2008	193
Candice Dupree	2009	193
Sylvia Fowles	2010	264

### TOTAL REBOUNDS

Candice Dupree	2006	188
Candice Dupree	2007	254
Candice Dupree	2008	270
Candice Dupree	2009	268
Sylvia Fowles	2010	338

### ASSISTS

Jia Perkins	2006	97
Dominique Canty	2007	123
Dominique Canty	2008	115
Dominique Canty	2009	109
Dominique Canty	2010	115

Jia Perkins	2006	43
Jia Perkins	2007	50
Jia Perkins	2008	64
Jia Perkins	2009	73
Jia Perkins	2010	56

### BLOCKS

Candice Dupree	2006	25
Candice Dupree	2007	41
Candice Dupree	2008	45
Candice Dupree	2009	41
Sylvia Fowles	2010	88

# **LEADERS BY YEAR**

### **TURNOVERS**

Bernadette Ngoyisa	2006	60
Candice Dupree	2006	60
Candice Dupree	2007	81
Candice Dupree	2008	98
Candice Dupree	2009	81
Sylvia Fowles	2010	82

# FIELD GOAL % (Min. 50 Made)

Bernadette Ngoyisa	2006	52.80%
Chasity Melvin	2007	46.80%
Sylvia Fowles	2008	51.30%
Sylvia Fowles	2009	59.90%
Sylvia Fowles	2010	58.20%

Bernadette Ngoyisa	2006	89
Amanda Lassiter	2006	89
Chasity Melvin	2007	88
Candice Dupree	2008	98
Dominique Canty	2009	96
Dominique Canty	2010	89

# PERSONAL FOULS 3 PT FG % (Min. 15 Made)

Amanda Lassiter	2006	32.90%
Cathy Joens	2007	48.90%
Cathy Joens	2008	36.90%
Kristi Toliver	2009	44.40%
Erin Thorn	2010	42.00%

### TOTAL POINTS

Candice Dupree	2006	467
Candice Dupree	2007	544
Jia Perkins .	2008	577
Candice Dupree	2009	534
Sylvia Fowles	2010	606

### FREE THROW %

Jia Perkins	2006	80.60%
Stacey Dales	2007	84.60%
Jia Perkins	2008	89.10%
Erin Thorn	2009	90.90%
Erin Thorn	2010	88.90%

# **DISQUALIFICATIONS**

Amanda Lassiter	2006	3
Brooke Wyckoff	2007	2
Many	2008	1
Many	2008	1
Dominique Canty	2010	1

# **SCORING AVERAGE**

Candice Dupree	2006	13.7
Candice Dupree	2007	16.5
Jia Perkins	2008	17.0
Candice Dupree	2009	15.7
Sylvia Fowles	2010	17.8

# **ALL-TIME TRANSACTIONS**

### 2005

# Selected the following players in Expansion Draft on November 16:

Jia Perkins from Charlotte Sting
Brooke Wyckoff from Connecticut Sun
Elaine Powell from Detroit Shock
Keisha Brown from Houston Comets
Deanna Jackson from Indiana Fever
Laura Macchi from Los Angeles Sparks
Stacey Lovelace from Minnesota Lynx
DeTrina White from New York Liberty
Ashley Robinson from Phoenix Mercury
Bernadette Ngoyisa from San Antonio
Silver Stars

Chelsea Newton from Sacramento Monarchs Francesca Zara from Seattle Storm Stacey Dales from Washington Mystics

- March 23: Traded Chelsea Newton and the 21st pick in the 2007 draft to the Sacramento Monarchs for the 10th pick in the 2007 draft
- April 11 : Re-signed Amanda Lassiter
- May 1: Waived Elisha Turek
- May 7: Waived Cisti Greenwalt, Christina Quaye and Chelsi Welch
- May 8 : Signed Cathy Joens
- May 14: Waived Dionnah Jackson
- May 18: Waived Deanna Jackson, Amanda Lassiter and Jenna Rubino
- May 24: Waived Cathy Joens
   Trade Monique Curry to Washington Mystic for Chasity Melvin
- July 5 : Signed Cathy Joens

### April 28: The Sky signed free agent Chen Nan (C).

- May 25: Waived Quianna Chaney and Danielle Gant
- May 29 : Waived Liz Moggenberg
- May 31 : Waived Jennifer Risper
- June 4: Waived Mistie Bass
- August 21 : Signed Mistie Bass and waived Chen Nan
- September 1 : Signed Katie Mattera and waived Brooke Wyckoff
- September 11 : Signed Jia Perkins to multi-year extension
- December 14: Selected Courtney Paris in Sacramento Monarchs player dispersal draft

### 2006

- February 14: Signed Bernadette Ngoyisa and Deanna Jackson
- April 13 : Signed Mfon Udoka
- April 18: Signed Missy Traversi
- April 19: Signed Steffanie Blackmon
- April 21 : Signed Stacey Dales, Nikki McCray and Amanda Lassiter
- April 28 : Waived DeTrina White and Missy Traversi
- April 30 : Waived Steffanie Blackmon and Mfon Udoka
- May 1: Signed Holly Tyler and Julie McBride
- May 16: Waived Kerri Gardin and Jennifer Harris
- May 18: Waived Rita Williams
- June 29: Traded Ashley Robinson to Seattle for Cisti Greenwalt and Seattle's 2007 2nd Round Draft Pick
- June 29: Waived Cisti Greenwalt
- July 5: Signed Coretta Brown and Katie Cronin
- July 23: Waived Elaine Powell

2007

# 2008

- February 6 : Carla Thomas (F) selected by Atlanta Dream in Expansion Draft
- February 28: Re-signed Jia Perkins (G)
- April 4 : Signed Carrie Moore (G)
- April 5 : Stacey Dales (F) retired
- April 9 : Selected the following players in the 2008 WNBA Draft:

Sylvia Fowles (C), 2nd overall Quianna Chaney (G), 19th overall Angela Tisdale (G), 33rd overall

- April 16: Signed Amanda Jackson (G), Nina Stone (G)
- April 18: Signed Brooke Queenan (F)
- August 14: Waived Brooke Queenan (F), signed Leah Rush (F)
- December 8 : Selected Mistie Bass (F) in the Houston Dispersal Draft.

# 2009

- January 7: Signed free agent Erin Thorn (G).
- January 9: Re-signed free agent K.B. Sharp (G).
- January 12: Signed free agent Shyra Ely (F).
- April 9 : Selected the following players in the 2009 WNBA Draft:

Kristi Toliver (G), 3rd Overall Danielle Gant (G/F), 16th overall Jennifer Risper (G), 29th overall

### **2010**

- February 2 : Re-signed free agent Dominique Canty
- March 30: In a three-team trade, Phoenix sends Cappie Pondexter and Kelly Mazzante to New York, New York sends Shameka Christon and Cathrine Kraayeveld to Chicago, and Chicago sends Candice Dupree to Phoenix and a second round pick in the 2010 WNBA Draft (16th overall) to New York.
- April 20 : Released Katie Mattera
- April 25 : Signed Larrissa Williams, Kristi Cirone, Sami Whitcomb and Sandora Irvin
- May 2: Waived Kristi Cirone and Shyra Ely
- May 9: Waived Sami Whitcomb and Larrissa Williams
- May 11: Suspended KB Sharp for the 2010 season
- May 12 : Waived Courtney Paris
- May 13: Traded Kristi Toliver to the Los Angeles
  Sparks for L.A.'s second round pick in the 2011
  Draft
- July 1: Waived Abi Olajuwon
- July 7: Signed Christi Thomas
- July 22: Waived Sandora Irvin
- July 23: Signed Shay Murphy

January 8 : Selected Monigue Curry in the

February 12: Signed free agent Dominique

Charlotte Sting player dispersal draft



### **2009 CHICAGO SKY SEASON**

Back Row (from left): Stephanie White, Steven Key, Mike Mitchell, Shyra Ely, Sylvia Fowles, Chen Nan, Tamera Young, Ann Crosby, Nick Rubel

Front Row (from left): Jia Perkins, K.B. Sharp, Erin Thorn, Candice Dupree, Brooke Wyckoff, Dominique Canty, Kristi Toliver

# **2009 REGULAR SEASON STATS**

### **REBOUNDS**

PLAYER	G	GS	MPG	FG%	<b>3P</b> %	FT%	<b>OFF</b>	DEF	TOT	<b>APG</b>	<b>SPG</b>	<b>BPG</b>	TO	PF	<b>PPG</b>
Candice Dupree	34	34	34.9	.429	.387	.785	2.20	5.60	7.90	2.2	1.03	1.21	2.38	1.60	15.7
Jia Perkins	34	34	27.4	.417	.385	.846	.80	2.60	3.40	2.9	2.15	.18	1.62	2.30	13.2
Sylvia Fowles	24	20	28.8	.599	.000	.646	2.20	5.70	7.80	.8	.88	1.46	3.17	3.00	11.3
Kristi Toliver	27	0	14.3	.453	.444	.913	.20	1.10	1.40	1.9	.37	.11	1.63	1.20	7.6
Dominique Canty	34	34	22.8	.381	.364	.689	.50	1.30	1.90	3.2	.82	.15	1.68	2.80	6.9
Shyra Ely	34	9	14.6	.418	.383	.804	.60	1.90	2.60	.6	.35	.24	1.06	1.60	6.8
Erin Thorn	34	0	17.0	.424	.402	.909	.40	1.20	1.60	1.6	.59	.00	.91	0.90	6.2
Mistie Bass	8	5	15.8	.513	.000	.563	1.50	1.90	3.40	.4	.63	.38	.50	1.50	6.1
Katie Mattera	2	0	11.5	.750	.000	.833	1.00	2.00	3.00	.0	.00	.50	3.00	4.50	5.5
Tamera Young	10	6	12.9	.348	.250	.889	1.00	2.00	3.00	.7	.70	.40	1.10	1.80	5.0
Chen Nan	26	5	12.3	.484	.000	.625	.90	1.20	2.10	.2	.31	.35	1.12	1.50	3.7
Brooke Wyckoff	27	23	19.7	.378	.392	.875	.60	2.10	2.70	1.4	.74	.74	1.07	2.30	3.1
K.B. Sharp	27	0	12.0	.404	.353	.947	.10	.60	0.70	.9	.07	.07	.85	.60	2.6
SKY	34	-	200.7	.435	.395	.760	9.00	22.80	31.90	15.6	7.30	4.10	15.6	17.80	75.7
OPPONENTS	34	-	200.7	.442	.347	.781	10.60	23.40	34.00	17.9	8.00	3.60	14.4	18.70	79.2

# **2009 GAME BY GAME RESULTS**

DATE	OPPONENT	RESULT	RECORD	HIGH SCORER	HIGH REBOUNDER	HIGH ASSISTS	OPP. HIGH SCORER	ATT.
6/6	@ MIN	L, 102-85	0-1	Perkins 24	Perkins 6	Canty 6	Augustus 23	8708
6/12	ATL	W, 81-73	1-1	Dupree 23	Dupree 8	Perkins 8	Castro Marques 20	5689
6/14	SEA	W, 64-57	2-1	Dupree 14	Fowles 15	Wyckoff 3	Jackson 22	2681
6/16	CON	W, 78-75	3-1	Perkins 24	Fowles 10	Perkins 5	Jones/Whitmore 16	2396
6/19	@ CON	L, 91-61	3-2	Toliver 14	Fowles 9	Price 3	Jones 17	5892
6/20	@ WASH	L, 81-72	3-3	Perkins 15	Price 7	Perkins 6	Beard 31	11745
6/23	@ ATL	W, 99-98	4-3	Perkins 22	Dupree 10	Perkins 6	McCoughtry 26	10351
6/27	WASH	W, 68-63	5-3	Dupree 23	Fowles 10	Perkins 5	Harding 15	3918
6/30	SAC	W, 74-72	6-3	Perkins 17	Fowles 14	Perkins 8	Powell 21	2721
7/3	@ SA	L, 85-72	6-4	Price 17	Ely 5	Canty 5	Young 19	6662
7/7	@ SAC	L, 83-73	6-5	Perkins 21	Perkins 6	Perkins 6	Maiga-Ba/Lawson 13	5672
7/8	@ PHO	L, 90-70	6-6	Dupree 23	Dupree 12	Price 2	Taurasi 22	5597
7/10	IND	L, 83-54	6-7	Ely 12	Dupree 8	Toliver 4	Murphy 15	4021
7/12	@ SEA	W, 86-81	7-7	Dupree 28	Dupree 7	Toliver 7	Jackson/Wright 18	6796
7/15	@ IND	L, 84-74	7-8	Dupree 17	Dupree 10	Three with 3	Sutton-Brown 22	10050
7/19	SA	W, 85-75	8-8	Perkins 29	Dupree 11	Canty 6	Hammon 22	3282
7/22	NY	L, 77-70	8-9	Fowles 15	Dupree 11	Canty 4	Spencer 15	5881
7/23	@ WASH	L, 75-64	8-10	Perkins 14	Fowles 7	Toliver 2	Langhorne 16	11651
7/29	LA	W, 75-63	9-10	Perkins 18	Fowles 7	Dupree 5	Milton-Jones 15	5633
8/1	CON	W, 84-72	10-10	Dupree 23	Dupree 8	Canty 6	White 16	3071
8/5	@ IND	L, 76-67	10-11	Dupree 19	Dupree 13	Canty 4	Douglas 14	6581
8/8	@ ATL	W, 82-80	11-11	Thorn 20	Dupree 11	Perkins 5	Latta 18	5424
8/9	@ DET	L, 64-58	11-12	Dupree 16	Fowles 18	Wyckoff 3	Zellous 19	6893
8/14	@ NY	W, 88-77	12-12	Fowles 22	Dupree/Fowles 9	Canty 6	Christon 25	9832
8/15	MIN	W, 79-76	13-12	Thorn 17	Dupree 14	Canty 8	Hodges 25	3877
8/18	РНО	L, 106-99	13-13	Ely 26	Dupree 7	Dupree 5	Taurasi 27	3334
8/22	DET	L, 76-67	13-14	Dupree 20	Dupree 14	Three with 3	Smith 17	5167
8/25	@ LA	L, 75-63	13-15	Ely 16	Dupree 8	Canty 4	Parker/Leslie 21	9615
8/28	NY	W, 96-77	14-15	Dupree 26	Dupree 6	Dupree 4	Jackson 15	3707
8/30	@ NY	L, 77-63	14-16	Dupree 15	Dupree 13	Thorn 7	Christon 18	8685
9/4	WASH	W, 92-86	15-16	Fowles 13	Dupree 10	Perkins 5	Ajavon 32	3241
9/6	@ DET	L, 84-75	15-17	Ely/Dupree 18	Ely 8	Ely/Sharp 3	Nolan 19	6619
9/10	IND	W, 86-79	16-17	Toliver 19	Dupree 9	Canty 6	Douglas 25	2902
9/12	DET	L, 80-69	16-18	Dupree 27	Dupree 7	Canty 6	Zellous 20	5334



### **2008 CHICAGO SKY SEASON**

Back Row (from left): Assistant Coach Stephanie White, Head Coach Steven Key, Assistant Coach Michael Mitchell, Brooke Queenan, Brooke Wyckoff, Sylvia Fowles, Tye'sha Fluker, Chasity Melvin, Candice Dupree, Strength and Conditioning Coach Ann Crosby, Head Trainer Nick Rubel

Front Row (from left): Armintie Price, Jia Perkins, Quianna Chaney, Dominique Canty, Cathy Joens, K.B. Sharp

# **2008 REGULAR SEASON STATS**

				FIELD GOALS			3-	3-POINT FG FREE THROWS			REBOUNDS												
PLAYER	G	GS	MIN	FG	FGA	PCT	FG	FGA	PCT	FT	FTA	PCT	0FF	DEF	TOT	AST	PF	DQ	STL	TO	BLK	PTS	AVG
Perkins	34	34	1,083	213	488	0.436	45	124	0.362	106	119	0.890	44	93	137	96	76	1	64	61	10	577	17.0
Dupree	34	34	1,119	208	455	0.457	1	7	0.143	138	177	0.780	77	193	270	78	78	0	36	98	45	555	16.3
Melvin	34	18	759	98	221	0.443	1	3	0.333	81	132	0.614	85	87	172	50	99	1	31	51	49	279	8.2
Price	34	11	763	85	194	0.438	0	1	0.000	65	125	0.520	57	68	125	59	79	1	36	50	12	235	6.9
Canty	28	28	737	71	180	0.394	1	6	0.166	83	124	0.669	24	47	71	115	74	0	28	54	3	226	8.1
Fowles	17	14	430	77	150	0.513	0	0	0.000	24	41	0.585	28	99	127	5	32	1	19	69	36	178	10.5
Sharp	34	6	598	39	90	0.388	9	28	0.321	19	29	0.655	7	38	45	45	27	0	14	57	0	106	3.1
Joens	26	0	272	34	91	0.373	24	65	0.369	7	8	0.875	5	30	35	14	26	0	5	23	2	99	3.8
Wykoff	34	23	594	25	73	0.342	16	51	0.096	9	16	0.562	14	65	79	46	80	0	14	34	20	75	2.2
Raymond	20	0	180	20	61	0.328	14	44	0.318	7	13	0.538	2	12	14	27	11	0	4	18	0	61	3.1
Flucker	26	2	231	26	55	0.473	1	3	0.333	19	25	0.760	11	23	34	10	40	0	6	18	8	70	2.7
Chaney	28	0	241	23	83	0.277	12	50	0.240	10	12	0.833	4	24	28	24	19	0	16	23	3	68	2.4
Rush	2	0	12	0	2	0.000	0	1	0.000	3	4	0.750	0	0	0	0	4	0	0	2	0	3	1.5
Queenan	8	0	36	1	8	0.125	0	2	0.000	0	0	0.000	1	3	4	2	5	0	0	5	0	2	0.2
SKY	34	-	6,875	899	2,100	0.428	110	341	0.322	564	812	0.694	537	770	1,127	548	639	4	296	525	149	2,472	72.7
OPPONENTS	34	-	6,875	917	2,203	0.416	107	508	0.210	506	655	0.772	366	794	1,160	531	681	0	255	522	124	2,510	73.8

# **2008 GAME BY GAME RESULTS**

DATE	OPPONENT	RESULT	RECORI	HIGH SCORER	HIGH REBOUNDER	HIGH ASSISTS	OPP. HIGH SCORER	ATT.
5/17	@ SEA	L, 61-67	0-1	Melvin 15	Dupree 10	Price 2	Jackson 14	12,079
5/22	SAC	W, 87-77	1-1	Dupree 22/Price 22	Fowles 7	Canty 6	Brunson 16	4,188
5/29	MIN	L, 75-69	1-2	Dupree 12	Fowles 11	Canty 6	Augustus 19	3,014
6/1	CT	L, 73-75	1-3	Dupree 29	Fowles 12	Canty 5	Whitmore 19/ Whalen 19	2,276
6/3	LA	L, 81-77	1-4	Dupree 22	Dupree 11	Price 5	Lennox 14	6,304
6/6	@ ATL	W, 86-72	2-4	Canty 16/Perkins 16	Dupree 9/Perkins	9 Canty 5	Augustus 23	7,418
6/7	ATL	W, 91-70	3-4	Dupree 20	Melvin 7	Canty 6	Lacy 18	3,182
6/13	WASH	L, 64-57	3-5	Perkins 17	Dupree 8	Price 4/Canty 4	Beard 22	2,600
6/18	@ LA	L, 67-80	2-5	Perkins 18	Dupree 8	Dupree 3/Canty 3	Leslie 21	7,245
6/20	@ PHX	L, 112-105 (OT)	3-7	Perkins 30	Dupree 12	Dupree 5	Taurasi 33	7,311
6/22	@ SAC	L, 70-82	3-8	Perkins 22	Dupree 11	Canty 8	Kelly 13	6,107
6/26	PHX	L, 89-79	3-9	Melvin 19	Melvin 15	Wykoff 9	Miller 17	3,103
6/28	DET	W, 59-76	4-9	Dupree 18	Dupree 8/Melvin 8	Melvin 5	Murphy 13	3,407
7/1	@ MIN	W, 73-71	5-9	Dupree 26	Melvin 11	Price 6	Wiggins 17	4,765
7/2	@ IND	L, 67-74	5-10	Dupree 20	Dupree 13	Dupree 4/Wykoff 4	Catchings 18	6,196
7/5	@ ATL	L, 84-91	5-11	Perkins 24	Dupree 8	Perkins 6	Latta 18	8,468
7/10	SAN	L, 75-67	5-12	Perkins 17	Dupree 8	Canty 4/Perkins 4	Wauters 23	3,040
7/12	@ IND	L, 57-66	5-13	Dupree 19	Melvin 12	Melvin 5	Douglas 25	7,134
7/13	ATL	W, 66-79	6-13	Dupree 18/Perkins 18	Wykoff 6	Dupree/Wykoff/Perkins/Fluk	er 3 Feenstra 21	2,907
7/16	@ DET	L, 63-66	6-14	Perkins 26	Dupree 12	Dupree 4/Melvin 4	Ford 14	15,210
7/18	СТ	W, 65-73	7-14	Perkins 15	Dupree 9	Sharp 4	Jones 18	3,379
7/20	@ CT	L, 67-74	7-15	Price 15	Melvin 10	Perkins 5	Whalen 20	7,367
7/22	IND	W, 68-60	8-15	Dupree 20	Perkins 10	Perkins 8	Sutton-Brown 14/Douglas 14	3,035
7/24	@ SAN	L, 67-78	8-16	Dupree 20	Dupree 10	Perkins 3/Sharp 3	Young 20	9,372
7/26	@ HOU	L, 65-79	8-17	Dupree 28	Chaney 5	Perkins 5	Thompson 16	6,569
8/28	@ NY	W, 69-60	9-17	Perkins 19	Fowles 10	Price 5	Carson 19	8,566
8/29	@ WASH	W, 79-75	10-17	Perkins 28	Fowles 13	Price 4	Beard 18	10,043
9/4	SEA	L, 70-62	11-18	Perkins 22	Dupree 6	Canty 6	Bird 19	3,829
9/5	@ CT	L, 75-80	11-19	Perkins 18	Fowles 6	Canty 7	Whitmore 17	8,088
9/7	@ NY	L, 61-69	11-20	Perkins 18	Fowles 12	Canty 2/Sharp 2	McCarville 16	7,903
9/9	WASH	W, 59-78	12-20	Perkins 17	Dupree 10	Dupree 6	Humphrey 15	3,087
9/12	NY	L, 69-62	12-21	Dupree 18	Fowles 6	Canty 4/Wykoff 4	Christon 27	5,681
9/14	HOU	L, 7976	12-22	Dupree 20	Price 7	Canty 6	Thompson 26	4,917



### **2007 CHICAGO SKY SEASON**

Back Row (from left): Assistant Coach Steven Key, Assistant Coach Stephanie White, Head Coach Bo Overton, Stacey Dales, Brooke Wyckoff, Carla Thomas, Kayte Christensen, Chasity Melvin, Candice Dupree, Liz Moeggenberg, Head Trainer Georgia Fischer, Assistant Coach Roger Reding, Strength and Conditioning Coach Ann Crosby

EDEE TUDOWS

DEDOUNDS

Front Row (from left): Jia Perkins, Cathy Joens, Stephanie Raymond, Claire Coggins, Dominique Canty, Armintie Price

3-POINT FG

# **2007 REGULAR SEASON STATS**

FIFI D GOALS

	FIELD GUALS 3-PUINT FG FREE THROWS				IWS	REBOUNDS																		
PLAYER	G	GS	MIN	FG	FGA	PCT	FG	FGA	PCT	FT	FTA	PCT	0FF	DEF	TOT	AST	PF	DQ	STL	TO	BLK	PTS	AVG	
Dupree	33	33	1,078	210	471	.446	0	5	.000	124	160	.775	79	175	254	46	82	1	29	81	41	544	16.5	
Currie	2	2	61	8	27	.296	2	11	.182	11	15	.733	3	9	12	4	3	0	1	4	0	29	14.5	
Perkins	33	5	762	153	330	.464	39	90	.433	41	53	.774	30	80	110	75	65	1	50	51	7	386	11.7	
Dales	31	30	845	109	314	.347	68	201	.338	33	39	.846	14	41	55	83	53	0	20	57	0	319	10.3	
Melvin (TOT)	32	28	935	118	259	.456	1	7	.143	85	129	.659	73	140	213	37	101	0	38	71	22	322	10.1	
Melvin (CHI)	29	25	853	109	233	.468	1	5	.220	69	110	.627	66	127	193	37	88	0	32	69	22	288	9.9	
Canty	30	27	776	87	241	.361	4	16	.250	81	115	.704	19	45	64	123	42	0	30	57	4	259	8.6	
Price	34	34	893	95	232	.409	1	3	.333	78	151	.517	83	121	204	99	67	0	40	59	7	269	7.9	
Joens	19	0	271	31	79	.392	22	45	.489	11	13	.846	6	27	33	32	18	0	17	13	1	95	5.0	
Raymond	20	0	180	20	61	.328	14	44	.318	7	13	.538	2	12	14	27	11	0	4	18	0	61	3.1	
Wyckoff	34	7	520	32	85	.376	24	67	.358	10	13	.769	24	84	108	47	81	2	20	27	18	98	2.9	
Thomas	17	0	122	15	38	.395	0	1	.000	13	14	.929	11	17	28	3	22	0	1	7	4	43	2.5	
Coggins	20	0	196	19	77	.247	10	50	.200	1	4	.250	3	13	16	8	28	0	5	19	1	49	2.5	
Christensen	23	7	212	20	48	.417	0	0		8	18	.444	17	26	43	7	59	1	19	21	5	48	2.1	
Moeggenberg-	23	0	206	17	41	.415	1	6	.167	2	5	.400	26	5	31	6	15	0	3	10	2	37	1.6	
OVV						400						070		700										
SKY	34	•	6,975	925	2,277	.406	186	544	.342	489	723	.676	383	782	1,165	597	634	5	262	510	112	2,525	74.3	
OPPONENTS	34	-	6,975	963	2,243	.429	184	481	.383	501	642	.780	279	846	1,225	584	683	6	242	566	138	2,611	76.8	

# **2007 GAME BY GAME RESULTS**

DATE	OPPONENT	RESULT	RECORI	HIGH D SCORER	HIGH REBOUNDER	HIGH ASSISTS	OPP. HIGH SCORER	ATT.
20-May	@ NY	L, 71-83	0-1	Currie 20	Currie 10/Dupree 10	Price 8	Thorn 28	11,341
22-May	LA	L, 64-81	0-2	Canty 18	Christensen 8	Canty 4	Holdsclaw 18	5,140
25-May	@ MIN	W, 82-77	2-Jan	Dupree 25	Christensen 7	Dales 6	Augustus 31	4,891
31-May	CT	L, 97-102 (OT)	3-Jan	Dupree 29	Dupree 7	Wycoff 10	Jones 31	2,634
1-Jun	@ WAS	W, 75-70	3-Feb	Dupree 19/Perkins 19	Melvin 15	Canty 7	Beard 19	6,391
3-Jun	MIN	W, 78-72	3-Mar	Dupree 20	Dupree 11	Canty 5	Augustus 23	3,477
7-Jun	@ PHO	L, 66-80	4-Mar	Melvin 15	Melvin 11	Canty 3/Melvin 3	Taurasi 22	6,161
9-Jun	@ SA	W, 70-60	4-Apr	Dupree 22	Melvin 12	Dales 5	Hammon 20	9,899
12-Jun	SEA	L, 69-81	5-Apr	Dupree 18	Price 13	Dales 7	Jackson 19	2,645
15-Jun	NY	W, 73-66	5-May	Dupree 24	Dupree 13	Price 6	Christon 18	3,236
17-Jun	@ CT	W, 87-74	5-Jun	Dupree 28	Melvin 8/Dupree 8	Canty 6	Jones 22	7,614
19-Jun	SAC	L, 52-54	6-Jun	Dupree 21	Dupree 14	Canty 7	Lawson 19	2,505
23-Jun	WAS	L, 86-99	7-Jun	Dupree 26	Melvin 9/Price 9	Price 6	Milton-Jones 22	3,617
26-Jun	@ SEA	L, 76-94	8-Jun	Perkins 19	Dupree 7/Perkins 7	Dupree 4/Price 4	Jackson 33	6,752
29-Jun	@ SAC	W, 92-84	8-Jul	Perkins 39	Price 9	Perkins 10	Williams 16	6,862
1-Jul	@ LA	W, 74-71 (OT)	8-Aug	Dupree 24	Dupree 11	Price 6	C. Thomas 14	7,522
7-Jul	WAS	L, 73-77	9-Aug	Dupree 24	Dupree 11	Dales 6	Beard 25	3,161
8-Jul	@ IND	L, 70-86	10-Aug	Joens 16	Dupree 9	Perkins 4	Catchings 16	8,247
10-Jul	@ DET	L, 84-92	11-Aug	Perkins 22	Dupree 10	Perkins 4	Cash 20	8,975
12-Jul	DET	L, 65-78	12-Aug	Perkins 17	Dupree 6	Joens 5	Nolan 18	3,085
18-Jul	@ IND	L, 74-75	13-Aug	Perkins 24	Price 17	Price 3/Canty 3	Catchings 22	10,542
21-Jul	IND	W, 68-65	13-Sep	Perkins 17	Price 8	Canty 5	Whitmore 26	3,383
22-Jul	SA	W, 84-82 (OT)	13-Oct	Perkins 27	Price 7	Dales 4	Young 25	3,286
26-Jul	@ DET	W, 83-73	13-Nov	Dupree 24	Dupree 12	Canty 5	Feenstra 13/Latta 13	9,238
27-Jul	PHO	L, 96-98	14-Nov	Dales 23	Melvin 8/Price 8	Canty 8	Taurasi 26	4,053
29-Jul	HOU	W, 88-70	14-Dec	Dales 18	Melvin 5	Joens 5/Canty 5	Turner 11	3,469
31-Jul	@ CT	L, 56-74	15-Dec	Perkins 17	Dupree 7/Perkins 7	Joens 3/Canty 3	Douglas 18	8,048
3-Aug	DET	L, 60-66	16-Dec	Perkins 19	Perkins 7	Perkins 3/Price 3/Canty	3 Pierson 15	4,635
5-Aug	@ WAS	L, 66-71	17-Dec	Dupree 18	Melvin 12	Canty 5	Milton-Jones 20	8,395
7-Aug	IND	L, 70-75 (20T)	18-Dec	Melvin 26	Dupree 20	Dales 4/Perkins 4/Canty	4 DeForge 16	5,029
11-Aug	СТ	L, 66-88	19-Dec	Dupree 18	Dupree 6	Melvin 4/Perkins 4	Dydek 18	4,261
14-Aug	NY	W, 77-65	13-19	Perkins 24	Wycoff 10	Canty 9	Davenport 14	5,443
16-Aug	@ HOU	W, 81-70	14-19	Dales 17	Dupree 9	Canty 7	Thompson 33	6,814
19-Aug	@ NY	L, 52-58	14-20	Canty 14	Wycoff 9	Canty 2	Christon 15	9,520



### **2006 CHICAGO SKY SEASON**

Back Row (from left): Video Coordinator Michael Fischer, Assistant Coach Steven Key, Owner Michael Alter, President and CEO Margaret Stender, Head Coach Dave Cowens, Head Athletic Trainer Georgia Fischer

Front Row (from left): Coretta Brown, Jia Perkins, Katie Cronin, Amanda Lassiter, Brooke Wyckoff, Stacey Lovelace, Bernadette Ngoyisa, Candice Dupree, Liz Moeggenberg, Stacey Dales, Deanna Jackson, Chelsea Newton

# **2006 REGULAR SEASON STATS**

				FIE	LD GO	ALS	3-POINT FG		FREE THROWS			REBOUNDS											
PLAYER	G	GS	MIN	FG	FGA	PCT	FG	FGA	PCT	FT	FTA	PCT	0FF	DEF	TOT	AST	PF	DQ	STL	TO	BLK	PTS	AVG
Candice Dupree	34	31	1,032	186	407	.457	0	5	.000	95	122	.779	55	133	188	60	72	0	43	25	60	467	13.7
Bernadette Ngoyisa	30	23	627	122	231	.528	0	0	.000	58	98	.000	65	105	170	28	89	1	14	7	60	302	10.1
Jia Perkins	30	27	841	105	299	.351	18	65	.277	54	67	.806	33	74	107	97	72	0	43	13	56	282	9.4
Amanda Lassiter	32	29	778	93	254	.366	49	149	.329	22	31	.710	25	63	88	65	89	3	42	17	57	257	8.0
Stacey Lovelace	34	6	623	95	229	.415	19	63	.302	44	56	.786	48	88	136	22	69	0	19	20	53	253	7.4
Chelsea Newton	27	11	648	52	155	.335	13	49	.265	59	80	.738	19	52	71	58	69	0	36	7	40	176	6.5
Stacey Dales	23	16	454	52	147	.354	25	81	.309	32	46	.696	6	21	27	40	39	0	9	1	32	161	7.0
Deanna Jackson	22	1	328	49	124	.395	1	3	.333	33	51	.647	32	34	66	13	38	0	9	3	22	132	6.0
Elaine Powell	14	3	251	26	60	.433	0	3	.000	17	24	.708	7	18	25	37	26	0	13	3	26	69	4.9
Elaine Powell (TOT)	25	3	371	29	76	.382	0	5	.000	25	38	.658	14	24	38	52	35	0	16	3	35	83	3.3
Liz Moeggenberg	27	1	277	20	63	.317	4	12	.333	14	30	.467	27	19	46	17	14	0	10	6	15	58	2.1
Brooke Wyckoff	15	13	345	16	66	.242	1	10	.100	8	10	.800	15	25	40	33	40	0	14	12	16	50	3.3
Coretta Brown	15	2	252	16	59	.271	1	12	.083	4	8	.500	4	18	22	26	12	0	10	0	18	48	3.2
Katie Cronin	11	0	134	9	30	.300	4	13	.308	2	7	.286	3	9	12	2	18	0	6	2	11	24	2.2
Ashley Robinson	12	5	124	9	29	.310	1	1	1.000	2	6	.333	16	18	34	6	19	0	2	8	10	21	1.8
Ashley Robinson (TOT)	29	5	321	18	54	.333	1	2	.500	5	16	.313	34	44	78	13	53	0	8	16	22	42	1.4
SKY	34		6,800	858	2,175	.394	157	536	.293	449	643	.698	357	680	1,037	509	674	4	277	527	125	2,322	68.3
OPPONENTS	34		6,800	971	2,147	.452	200	536	.373	545	736	.740	379	860	1,239	623	584	1	262	535	120	2,687	79.0

# **2006 GAME BY GAME RESULTS**

DATE	OPPONENT	W/L	FGM-A	FG%	3GM-A	FTM9ÆF	DEF	TOT	AST	PF	ST	TO	BS	FINAL SCORE
5/20	@CHA	1-1	26-60	0.433	5-15	26-31 8	15	23	14	28	17	21	5	W, 83-82
5/23	SAC	1-1	24-54	0.444	3-12	12-19 8	19	27	17	18	7	16	7	L, 76-63
5/26	IND	1-2	24-73	0.329	3-14	9-13 16	18	34	13	23	10	15	9	L, 75-60
5/30	LA	1-3	18-64	0.281	6-23	13-1810	24	34	10	22	10	15	5	L, 64-55
6/2	@НОИ	1-4	23-67	0.343	5-18	9-12 8	25	33	14	25	8	17	0	L, 71-60
6/4	DET	1-5	23-67	0.343	8-15	12-1713	20	33	18	26	5	14	3	L, 81-66
6/7	@SEA	1-6	30-70	0.429	2-12	11-16 8	21	29	20	21	8	17	6	L, 86-73
6/9	@LA	1-7	29-73	0.397	3-12	4-8 15	19	34	15	14	8	17	4	L, 73-65
6/10	@SAC	1-8	27-60	0.450	5-14	11-1713	19	32	16	23	3	16	3	L, 80-70
6/15	SEA	1-9	24-58	0.414	5-13	8-14 8	14	22	16	17	5	13	5	L, 74-61
6/17	SA	1-10	23-69	0.333	1-9	18-2419	22	41	13	19	11	17	6	L, 69-65
6/21	@IND	1-11	22-68	0.324	3-19	8-13 20	13	34	11	14	11	19	3	L, 77-55
6/23	СТ	1-12	31-72	0.431	7-19	10-15 8	19	27	16	18	8	10	4	L, 84-79
6/25	@РНО	1-13	30-66	0.455	4-15	13-20 7	19	26	9	22	7	13	9	L, 90-77
6/29	CHA	2-13	26-63	0.413	3-9	20-25 9	22	31	17	22	7	6	4	W, 75-69
7/1	@SA	2-14	22-67	0.328	5-15	8-10 9	27	36	16	15	8	12	4	L, 69-57
7/7	NY	3-14	27-54	0.474	1-11	23-30 8	25	33	15	20	7	12	2	W, 78-73
7/9	@WAS	3-15	29-59	0.492	8-16	17-22 8	20	28	17	25	4	13	2	L, 89-83
7/14	HOU	3-16	29-63	0.460	6-16	13-1810	16	26	19	23	7	13	0	L, 82-77
7/16	WAS	3-17	26-63	0.413	8-16	15-2612	16	28	14	18	12	14	3	L, 83-75
7/19	@MIN	3-18	32-72	0.444	5-17	13-1910	22	32	19	22	16	12	1	L, 90-82
7/20	@CT	3-19	29-73	0.397	7-20	7-10 12	19	31	20	16	8	13	1	L, 86-72
7/22	@DET	3-20	28-77	0.364	8-23	6-11 15	23	38	16	21	5	10	1	L, 89-70
7/25	NY	3-21	27-64	0.422	3-18	15-2412	22	35	17	17	4	8	3	L, 79-72
7/27	@WAS	3-22	28-57	0.491	4-8	14-20 5	14	19	21	21	7	13	1	L, 92-74
7/28	MIN	4-22	26-60	0.433	8-18	19-2810	23	33	16	16	8	8	5	W, 79-65
7/30	IND	4-23	28-63	0.444	2-12	6-12 9	18	27	22	17	12	16	0	L, 69-64
8/1	РНО	4-24	20-68	0.294	8-30	22-3111	23	34	14	22	5	9	8	L, 90-70
8/4	DET	4-25	15-54	0.278	1-15	18-26 9	23	32	8	23	9	23	4	L, 76-49
8/5	@NY	4-26	24-55	0.436	5-17	16-16 4	15	19	14	19	12	16	4	L, 80-69
8/8	CT	4-27	22-66	0.333	4-21	11-1614	20	34	14	19	4	17	4	L, 85-59
8/10	@DET	4-28	17-65	0.262	2-17	12-1713	16	29	7	15	8	13	5	L, 82-48
8/12	@CHA	4-29	20-55	0.364	2-12	15-25 8	28	36	6	16	9	19	1	L, 84-57
8/13	@IND	5-29	29-53	0.547	7-15	15-20 7	20	27	15	17	7	20	3	L, 80-73

### **LEAGUE OFFICE**

645 Fifth Ave New York, NY 10022 212) 688-WNBA (9622)

On April 24, 1996, women's basketball announced "We Got Next" as the NBA Board of Governors approved the concept of a Women's National Basketball Association (WNBA) to begin play in June 1997.

Since that day in 1996, there have been many firsts for the WNBA:

Val Ackerman -- the first president of the WNBA Sheryl Swoopes -- the first player signed to the WNBA

Cynthia Cooper -- the league's first Most Valuable Player

Houston Comets -- the first WNBA Champions Lisa Leslie -- the first WNBA player to dunk (7/30/02 vs. Miami)

Lauren Jackson – the first international player to win MVP (2007)

Candace Parker – the first rookie to earn the league's MVP honor (2008)

Sylvia Fowles – the first goaltending call (6/3/2008 vs. LA)

The inaugural WNBA season tipped off on June 21, 1997, with the New York Liberty taking on the Los Angeles Sparks at the Great Western Forum in Inglewood, Calif. A crowd of 14,284 watched as Sparks guard Penny Toler scored the first basket in WNBA history. The Liberty defeated the Sparks, 67-57.

### **EASTERN CONFERENCE**

Atlanta Dream
Chicago Sky
Connecticut Sun
Indiana Fever
New York Liberty
Washington Mystics

### **WESTERN CONFERENCE**

Los Angeles Sparks
Minnesota Lynx
Phoenix Mercury
San Antonio Silver Stars
Seattle Storm
Tulsa Shock

### **KEY PERSONNEL**

Laurel Richie	President
Renee Brown	_ Chief of Basketball Operations and Player Relations
Christine Godleski	Chief Operating Officer
Jamin Dershowitz	General Counsel
Dee Kantner	Supervisor of Officials
Hilary Shaev	Vice President, Marketing

### **KEY PLAYERS**

Top veterans: Seimone Augustus (Lynx), Alana Beard (Mystics), Sue Bird (Storm), Swin Cash (Storm), Iziane Castro Marques (Dream), Tamika Catchings (Fever), Katie Douglas (Fever), Candice Dupree (Mercury), Sylvia Fowles (Sky), Becky Hammon (Silver Stars), Lauren Jackson (Storm), Asjha Jones (Sun), Crystal Langhorne (Mystics), Kara Lawson (Sun), Angel McCoughtry (Dream), Candace Parker (Sparks), Cappie Pondexter (Liberty), Sheryl Swoopes (Shock), Diana Taurasi (Mercury), Tina Thompson (Sparks), Lindsay Whalen (Lynx), Sophia Young (Silver Stars).

### **RISING YOUNG STARS**

Rising young stars: Tina Charles (Sun), Epiphanny Prince (Sky), Monica Wright (Lynx), Jayne Appel (Silver Stars), Leilani Mitchell (Liberty), DeWanna Bonner (Mercury), Essence Carson (Liberty), Lindsey Harding (Dream), Renee Montgomery (Sun), Candice Wiggins (Lynx)

### A GROWING GAME

The influence of the WNBA can be seen in the explosive growth of organized women's basketball over the past 14 seasons. An estimated 100 million women play basketball worldwide, and the league reflects this trend, featuring 20 international players from 13 countries and territories at the end of the 2010 season. Female AAU youth basketball participation has increased 277 percent since 1991 (from 28,840 to 108,758 players). Female high school basketball participation has increased 17 percent since 1991 (from 387,802 to 456,967 players). And female NCAA basketball participation has increased 43 percent since 1991 (from 10,551 to 15,096 players).

### **KEY STATS**

Ball size:

28.5" (high school and NCAA women's)

3-point line:

20'6 1/4" (International)

Length of game:

Four 10-minute quarters

### **ALL-STAR GAME**

The San Antonio Silver Stars and the AT&T Center will host the 2011 WNBA All-Star Game in San Antonio on Saturday, July 23, 2011.

In place of the All-Star Game last season, the league hosted a special event, "WNBA vs. USA Basketball: The Stars at the Sun" at Mohegan Sun Arena in Uncasville Conn. on July 10, 2010. The event showcased the world's best female basketball players under one roof and helped the USA Basketball Women's National Team prepare for the upcoming FIBA World Championship that fall. The USAB squad, featuring 10 WNBA players and one collegian, defeated a team of WNBA stars 99-72. Sylvia Fowles of the Chicago Sky and playing for USAB, earned game MVP honors. University of Connecticut's Geno Auriemma coached the U.S. squad while Seattle Storm Head Coach Brian Agler led the WNBA team.

The first WNBA All-Star Game was held in New York at Madison Square Garden in 1999. The Garden also hosted the event in 2003 and in 2006. Washington's Verizon Center (2002, 2007) is the other venue to host the game multiple times. Other All-Star Games were played in Phoenix (2000), Orlando (2001) and at the Mohegan Sun Arena in Uncasville, Conn. (2009). Due to the Olympics, no All-Star Game was held in 2004 and 2008, although Radio City Music Hall in New York City was the site of an exhibition game on August 5, 2004, as the U.S. National Team, comprised mainly of WNBA greats, faced a squad of WNBA All-Stars in "WNBA vs. USA Basketball: The Game at Radio City"

### **INSPIRING COACH**

The Inspiring Coach Award is an annual honor introduced in 2007 to recognize coaches who have positively influenced athletes across numerous levels and whose achievements leave an indelible mark on sports as a whole. The University of Connecticut's Geno Auriemma earned the honor in 2010 for his profound impact on female athletes and his demonstrated commitment, passion, and dedication to work, family, and community. Previous winners include Pat Summit, Kay Yow, and Jody Conradt.

### **INSPIRING WOMEN**

The Inspiring Woman Award is an annual honor that celebrates an individual who, on a daily basis, demonstrates her ability to inspire others through her commitment, passion and dedication to work, family, and community. Past honorees include U.S. Ambassador to the United Nations Susan Rice (2010), Emmy-award winning journalist Cokie Roberts (2009), Good Morning America's Robin Roberts (2008), Secretary of State Condoleezza Rice (2007), and the WNBA All-Decade Team (2006).

### **DAWN STALEY AWARD**

The Dawn Staley Community Leadership Award was announced in 2006 and is now presented annually to the player who best exemplifies the characteristics of a leader in the community and reflects Staley's contagious leadership, spirit, charitable efforts and love for the game. Winners include Chamique Holdsclaw (2009), Tamika Raymond (2008), and Tamika Catchings (2007). A member of the WNBA's All-Decade Team, Staley, who retired following the 2006 season, established herself as one of the greatest ambassadors in women's basketball history, while also demonstrating outstanding leadership qualities as a coach on the collegiate level and as a philanthropist and humanitarian.

### **MARKETING**

The WNBA maintains marketing, promotional, and media partnerships with a variety of top companies, each with varying levels of activation and integration in league operations.

Marketing and Promotional Partners: adidas, American Express, Bacardi, BBVA, CieAura, Coca-Cola, EA, Gatorade, General Mills/Wheaties, Hayworth, HP, InterContinental Hotels Group (IHG) Hotels, Jamba Juice, NewTek, Nike, Panasonic, Pepperidge Farm, Russell Athletic, Sanofi Aventis, Sanofi Pasteur, Spalding, T-Mobile

**Media Partners:** USA Today, Parenting Group, Essence, Heart & Soul

The WNBA's marketing partners utilize the league to support women's sports and reach its strong fanbase of women, families, and young girls through advertising in WNBA nationally televised games, national promotions, player endorsements, and special events.

The WNBA has an extensive, highly integrated relationship with adidas. The sporting goods and apparel giant not only serves as the official outfitter of the WNBA – having unveiled new uniforms across the league in 2007 and again in 2011 – but also served as the presenter of the WNBA Draft since 2007. In 2008 adidas became the first-ever presenting partner of the WNBA's entire postseason, including both the playoffs and Finals.

Five WNBA teams have entered the league's Marquee Partnership program, which includes multiyear deals featuring branded sponsorship of game jerseys – the Phoenix Mercury partnering with LifeLock, the Los Angeles Sparks with Farmers Insurance Group, the Seattle Storm with Microsoft search engine Bing, the New York Liberty with Foxwoods Resort Casino, and the Washington Mystics with Inova Health System.

### **ATTENDANCE/ TV RATINGS**

The WNBA concluded the 2010 regular season with its fourth consecutive year of increased attendance. Postseason attendance increased for the third consecutive year, finishing up 36 percent over 2009.

For Games 2 and 3 of the 2010 WNBA Finals presented by adidas, average viewership on ESPN2 jumped 15 percent from 2009 and 79 percent from 2008.

The WNBA has one of the top five Facebook fanbases among sports leagues, with more than 318,000 fans (www.Facebook.com/wnba).

The WNBA's broadcast coverage in 2010 included more than 30 live national telecasts of regular-season and postseason contests on ESPN2 and ABC, and another 40-plus games on NBA TV, as well as games streamed on ESPN360.com.

The WNBA's broadcast coverage in 2011 will include 70 high-definition regular-season, playoff, and Finals games on ESPN2, ABC and NBA TV. In addition, all WNBA games are available online via WNBA LiveAccess unless: (a) They are televised on ABC or ESPN2 – in which case they stream live on ESPN3.com and are later archived to WNBA.com, or (b) They are televised at the same time a game is televised on ABC or ESPN2 – in which case they stream live on ESPN3.com and are later archived to WNBA.com.

In July 2007, the WNBA signed a new, eightyear TV deal with ESPN that tipped off in 2009 and runs through 2016, the WNBA's 20th season. The agreement, which calls for ABC, ESPN, and ESPN2 to telecast WNBA games, includes rights fees, a first for any women's pro team sports league in the U.S.

### **GLOBAL REACH**

Now in its second decade, the WNBA has a wide impact on overseas markets. In 2010, for the fourth straight year, WNBA games and programming reached a record 203 countries in 32 languages, surpassing the previous total of 198 countries. In addition, for the fifth consecutive year, fans around the globe are able to view WNBA action via live Webcasts on WNBA.com.

At the conclusion of the 2010 regular season, WNBA rosters featured 20 international players from 13 countries and territories. Among the league's international contingent were the league's MVP, Seattle Storm forward/center Lauren Jackson (Australia), the Indiana Fever's Tammy Sutton-Brown (Canada), the San Antonio Silver Stars' Sophia Young (St. Vincent), and the Los Angeles Sparks' Ticha Penicheiro (Portugal). They will be joined in 2011 by Tulsa's Elizabeth Cambage (Australia), whom the Shock selected with the No. 2 overall pick in the 2011 Draft.

### **WNBA DRAFT**

The 2011 WNBA Draft presented by adidas took place on April 11 at ESPN headquarters in Bristol, Conn. It marked the first professional sports league draft held on the ESPN campus. The Minnesota Lynx selected University of Connecticut's Maya Moore as the top overall pick. The Tulsa Shock selected Elizabeth Cambage second, the Chicago Sky tabbed Courtney Vandersloot third, the Lynx chose Amber Harris fourth, and the Los Angeles Sparks took Jantel Lavender fifth to round out the first five selections.

### **OWNERSHIP**

Six WNBA teams now fall under the independent ownership model: the Atlanta Dream, Chicago Sky, Connecticut Sun, Los Angeles Sparks, Seattle Storm, and Tulsa Shock.

With the announcement on Oct. 20, 2009 that the Detroit Shock would relocate to Tulsa. Okla.. Tulsa Pro Hoops L.L.C. began play in 2010. Force 10 Hoops, L.L.C., the entity owned by Seattle businesswomen and civic leaders Anne Levinson, Ginny Gilder, Lisa Brummel, and Dawn Trudeau, purchased the Seattle Storm on Feb. 28, 2008. In October, 2009, Kathy Betty purchased the Atlanta Dream. In addition, the Los Angeles Sparks opened the 2007 season with new ownership after Kathy Goodman and Carla Christofferson, two long-time season ticket holders, bought the Sparks on Dec. 7, 2006. They joined Michael Alter's Chicago Sky, and the Mohegan Tribe's Connecticut Sun as independently owned WNBA franchises.

Entering the 2011 season, 10 women serve as owners of WNBA teams: Dr. Sheila Johnson (Washington Mystics); Kathy Goodman and Carla Christofferson (Los Angeles Sparks); Kathy Betty, Mary Brock, and Kelly Loeffler (Atlanta); and Dawn Trudeau, Ginny Gilder, and Lisa Brummel (Seattle Storm). A 10th, musical artist Michelle Williams, formerly of "Destiny's Child," is a minority owner of the Chicago Sky.

Dr. Sheila Johnson, a co-founder of Black Entertainment Television, became the WNBA's first African-American female owner on May 24, 2005 when she joined Ted Leonsis' Lincoln Holdings LLC, which in turn purchased the Washington Mystics from Washington Wizards' owner Abe Pollin.

### **KEY HIGHLIGHTS**

In 2010, Tina Thompson of the Los Angeles Sparks became the all-time scoring leader with 6,413 points, surpassing her former teammate, Lisa Leslie (6,263) who retired following the 2009 season.

Tina Charles won the 2010 WNBA Rookie of the Year award after averaging 15.5 ppg, 11.7 rpg, and 1.7 bpg, while also setting league records for most total rebounds (398) and doublesdoubles (22) in a single season.

Lauren Jackson won the 2010 WNBA MVP presented by Kia Motors award and also took home 2010 WNBA Finals MVP honors. Lisa Leslie of the Los Angeles Sparks became the first – and only – WNBA player to capture the regular-season, All-Star, and Finals MVP awards during the same season (2001).

Jackson also became the third player to earn WNBA MVP honors three times (2003, 2007, 2010), joining the Sparks' Lisa Leslie (2001, 2004, 2006) and the Houston Comets' Sheryl Swoopes (2000, 2002, 2005). Houston's Cynthia Cooper earned the award twice (1997, 1998). The others to capture MVP honors are the Sacramento Monarchs' Yolanda Griffith (1999), the Sparks' Candace Parker (2008, when she became the first rookie in league history to earn the award), and the Phoenix Mercury's Diana Taurasi (2009).

Candace Parker became the first WNBA player to win Rookie of the Year and Most Valuable Player in the same season (2008). The first selection in the 2008 WNBA Draft, she earned both honors after leading the league in double-doubles and rebounds per game, while also ranking second in blocks per game and fourth in points per game.

Lauren Jackson became the WNBA's youngest (26 years, 77 days) and fastest (209 games) to score her 4,000th career point on July 27, 2007. Diana Taurasi subsequently surpassed Jackson as the fastest to 4,000 points in terms of fewest games played when she reached the milestone on July 27, 2009 in just 197 games.

Taurasi rewrote the WNBA scoring records in 2006 when she led the league with 25.3 points per contest, became the first WNBA player to top 800 points in a single season (860), and the single-season mark for three-point field-goals (121) and the single-game mark for points (47, a number later equaled by the Storm's Lauren Jackson in 2007).

Sheryl Swoopes, who earned MVP and Defensive Player of the Year honors in 2000 and 2002, made WNBA history with the league's first triple-double (14 points, 15 rebounds, 10 assists) vs. the Detroit Shock on July 27, 1999.

Lisa Leslie became the first player to dunk in a WNBA game when she did so on July 30, 2002 vs. the Miami Sol. Candace Parker, also of the Sparks, was the second, throwing down a dunk vs. the Indiana Fever on June 22, 2008.

### **WNBA CARES**

Through the WNBA Cares initiative, the league is deeply committed to creating programs that improve the quality of life for all people, with a special emphasis on promoting a healthy lifestyle and positive body image, breast health awareness, youth and family development, and education. WNBA teams and players donate countless dollars and hours each year through league programs including Breast Health Awareness, WNBA Green Week, Go Red For Women, WNBA Fit. and Read to Achieve.

# **WNBA TIMELINE**

#### April 24, 1996

Women's basketball announces "We Got Next" as the NBA Board of Governors approves the concept of a WNBA.

### August 7, 1996

Val Ackerman is named first president of the WNBA.

#### October 23, 1996

Houston Comets forward Sheryl Swoopes becomes the first player signed by the WNBA.

#### October 30, 1996

WNBA announces eight teams to compete in the inaugural season – Charlotte, Cleveland, Houston, Los Angeles, New York, Phoenix, Sacramento and Utah.

### January 22, 1997

The league's first 16 players are allocated to teams, an elite group comprised of Olympians and collegiate stars.

#### April 19, 1997

WNBA and Spalding introduce the league's official orange-and-oatmeal game ball during WNBA Pre-Draft Camp at Disney's Wide World of Sports complex in Orlando.

#### April 28, 1997

Tina Thompson is the first No. 1 draft pick, selected by the Houston Comets in the inaugural WNBA Draft.

### June 21, 1997

The New York Liberty and the Los Angeles Sparks tip-off the first WNBA game at the Great Western Forum in Los Angeles. Sparks guard Penny Toler scores the league's first basket at 19:01. New York wins 67-57.

### June 23, 1997

Utah Starzz becomes first team to pass the 100-point mark in a 102-89 victory over the Los Angeles Sparks.

#### July 2, 1997

New York Liberty center Rebecca Lobo wins her 100th consecutive personal victory when the Liberty defeat the Houston Comets 70-67. Winning streak comprises Lobo's 35-0 senior season at the University of Connecticut, 60-0 as member of U.S. Olympic Team and 5-0 as a member of the Liberty. The streak ends at 102.

#### August 30, 1997

The Houston Comets become the first WNBA Champions, employing the unstoppable Cynthia Cooper and a suffocating defense for a 65-51 victory over the New York Liberty at The Summit.

#### October 1, 1997

The WNBA announces that franchises in Detroit and Washington will join the fold as expansion teams for the 1998 season.

### April 22, 1998

The league announces the addition of expansion teams in Orlando and Minnesota for the 1999 season, bringing the total number of teams to 12.

#### June 19, 1998

Los Angeles Sparks center Lisa Leslie sets a WNBA record by pulling down 21 rebounds in the Sparks' victory over the New York Liberty.

#### June 21, 1998

Lisa Leslie notches her seventh-straight double-double, setting a WNBA record.

#### July 18, 1998

Houston's Cynthia Cooper becomes the first player to reach 1,000 points during Comets' 75-44 rout of the Sacramento Monarchs.

### July 29, 1998

Sacramento Monarchs guard Ticha Penicheiro dishes out 16 assists in a 75-67 loss vs. the Cleveland Rockers to set a WNBA record.

### August 29, 1998

In Game 2 of the WNBA Finals, the Houston Comets, trailing the Phoenix Mercury 1-0 in the best-of-three series, erases a 12-point deficit in the final 7:24 to force overtime. Houston wins the series and claims its second of four titles.

### April 29, 1999

The WNBA and WNBPA reaches final accord as the league's first Collective Bargaining Agreement is signed.

#### June 7, 1999

WNBA announces the addition of four expansion teams for the 2000 season – Indiana, Miami, Portland and Seattle. The WNBA family now includes 16 teams.

### June 29, 1999

The Sacramento Monarchs and the Minnesota Lynx combine for a WNBA-record 21 three-pointers (10 by Sacramento, 11 by Minnesota) in the Monarchs' 86-72 victory over the Lynx.

#### July 14, 1999

Whitney Houston sings the National Anthem in front of an electrified crowd on hand at Madison Square Garden to witness the Inaugural WNBA All-Star Game. The West defeats the East 79-61 and Lisa Leslie is named MVP.

#### July 27, 1999

Sheryl Swoopes records the WNBA's first tripledouble with 15 points, 14 rebounds and 10 assists in an 85-46 win over Detroit at the Compag Center.

### September 4, 1999

New York Liberty guard Teresa Weatherspoon nails a shot from beyond the midcourt line with 2.4 seconds remaining to give the Liberty a 68-67 victory over the Houston Comets in Game 2 of the WNBA Finals. The shot sends the series to a decisive Game 3, which the Comets win to claim their third straight WNBA title.

#### June 7, 2000

Cleveland Rockers forward Eva Nemcova ends her record-streak of 66 consecutive free throws with a miss against Orlando. Nemcova did not miss from the foul line from June 14, 1999 to June 5, 2000.

### July 17, 2000

The West defeats the East 73-61 at the 2000 WNBA All-Star Game, hosted by the Phoenix Mercury at America West Arena. Houston's Tina Thompson captures MVP honors.

### August 25, 2000

Cleveland Rockers guard Suzie McConnell Serio is named the recipient of the first Kim Perrot Sportsmanship Award presented by American General, named in honor of Houston's Kim Perrot, who died of cancer in 1999.

### August 26, 2000

Cynthia Cooper turns in a clutch performance to earn her fourth WNBA Finals MVP as the Houston Comets claim fourth straight title by defeating the New York Liberty. In Game 1 at Madison Square Garden, Cooper converts a crucial three-point play with 25.4 seconds remaining to push the Comets' lead to five. In Game 2, she scores six of her 25 points in overtime and nine of Houston's final 18 points. It marks Cooper's last appearance in the WNBA Finals. She retires as the WNBA's all-time scoring leader.

### June 2, 2001

Houston's Van Chancellor becomes first WNBA coach to record 100 victories as the Comets defeat the Detroit Shock 74-73.

# **WNBA TIMELINE**

#### June 7, 2001

Utah Starzz center Margo Dydek records the WNBA's second triple-double, setting a league record for blocked shots in the process as her 12 points, 11 rebounds and 10 blocks leads Utah to an 82-79 win over Orlando.

### July 3, 2001

Washington and Seattle battle through quadruple overtime – the longest game in WNBA history – before the Mystics edge the Storm 72-69.

### July 7, 2001

Minnesota Lynx guard Katie Smith sets the WNBA single-game scoring record with a 46-point performance, including six three-pointers, in a 100-95 overtime loss to Los Angeles.

### July 14, 2001

The West wins the 2001 WNBA All-Star Game in Orlando, defeating the East 80-72. Lisa Leslie earns her second All-Star MVP award.

### July 30, 2001

Lisa Leslie scores her 2,538th point to become the WNBA's career scoring leader, surpassing Cynthia Cooper.

### August 10, 2001

Katie Smith scores 22 points in Minnesota's 65-51 win over Seattle to break the WNBA single-season scoring record of 686 points set by Cynthia Cooper in 1999.

### August 11, 2001

Los Angeles becomes the first team to go undefeated at home for an entire season, finishing 16-0 at the STAPLES Center.

#### August 27, 2001

The Charlotte Sting, after dropping the opener of the Eastern Conference Finals at home, go into Madison Square Garden and take both games against the Liberty to derail New York's hopes of making a third consecutive trip to the WNBA Finals. Charlotte advances to the Finals after a 1-10 season start.

### September 1, 2001

The Los Angeles Sparks claim their first WNBA Championship to give the city of Los Angeles a sweep of professional basketball titles in 2001. Lisa Leslie becomes the first WNBA player to capture all three MVP awards in the same season, joining NBA greats Shaquille O'Neal, Michael Jordan and Willis Reed as the only pro hoopsters to accomplish this feat.

Sparks coach Michael Cooper becomes the first person to claim NBA and WNBA titles, having won five championships as a player with the Lakers.

### September 1, 2001

The WNBA welcomes its 10 millionth fan prior to Game 2 of the WNBA Finals at the STAPLES Center.

#### November 13, 2001

The Seattle Storm win the first pick in the 2002 WNBA Draft in the inaugural WNBA Draft Lottery.

#### June 4, 2002

Katie Smith becomes the WNBA's all-time career leader for three-pointers (233), surpassing Cynthia Cooper (232).

### June 5, 2002

Teresa Weatherspoon becomes the first WNBA player to record 1,000 assists during the Liberty's 60-59 victory over the Detroit Shock at Madison Square Garden.

### June 8, 2002

The Orlando Miracle and the Cleveland Rockers square off for the longest game in WNBA history. The Miracle claims a 103-99 victory in the 2:57 contest that spans three overtime periods.

#### June 22, 2002

Utah Starzz forward Natalie Williams records the first 20/20 performance in WNBA history when she scores 22 points and grabs 20 rebounds in Utah's 77-61 win over the Sacramento Monarchs at ARCO Arena.

### July 15, 2002

The West earns its fourth straight victory in the 2002 WNBA All-Star Game in Washington, D.C., edging the East 81-76. Lisa Leslie takes All-Star MVP honors for the second straight year and third time in her career.

### July 22, 2002

Lisa Leslie becomes the first WNBA player to record 3,000 points during the Sparks' 92-84 victory over Orlando at the STAPLES Center. Leslie records 24 points and 21 rebounds (tying the league record she set on 6/19/98) in the victory.

### July 30, 2002

Lisa Leslie becomes the first WNBA player to dunk in a game when she throws down a one-handed breakaway layup with 4:44 remaining in the first half in Los Angeles' 82-73 loss to Miami at the STAPLES Center.

### August 9, 2002

Margo Dydek becomes the first WNBA player to record 500 career blocks.

#### August 15, 2002

Washington Mystics forward Chamique Holdsclaw becomes the first player to lead the league in both scoring (19.9 ppg) and rebounding (11.6 rpg) in a single season.

#### August 29, 2002

Los Angeles Sparks rookie guard Nikki Teasley nails the game-winning shot in the waning seconds of Game 2 of the WNBA Finals to give the Sparks their second consecutive WNBA Championship, defeating the New York Liberty.

Lisa Leslie earns WNBA Finals MVP honors for the second straight year.

#### October 8, 2002

The NBA Board of Governors votes to restructure the WNBA to allow individual team ownership, to allow teams to be owned by non-NBA owners and to be located in non-NBA markets.

#### October 21, 2002

The WNBA announces that the Miracle will be relocated from Orlando to a city to be designated by the WNBA.

#### November 27, 2002

The Miami Heat organization elects not to assume ownership of the Sol.

#### December 5, 2002

The WNBA announces that the Utah Starzz will relocate to San Antonio for the 2003 season.

### December 30, 2002

The Portland Trailblazers organization elects not to assume ownership of the Fire.

### January 10, 2003

San Antonio announces "Silver Stars" as its official team name.

#### January 28, 2003

The Connecticut Sun join the WNBA for 2003, as the Mohegan Tribe of Indians become the first non-NBA owner in league history. The Orlando Miracle become the Connecticut Sun.

#### April 24, 2003

The WNBA holds the second annual Draft Lottery and a Dispersal Draft to disseminate players from the Miami Sol and Portland Fire. The Cleveland Rockers win the lottery, while the Detroit Shock make Ruth Riley, formerly of the Sol, the first selection in the Dispersal Draft.

#### April 25, 2003

At 3 a.m., the WNBA and the WNBAPA sign the league's second Collective Bargaining Agreement. The agreement is for four years, with a league option for a fifth, and gives WNBA players the first free agency rights in the history of women's professional team sports.

#### April 25, 2003

The league holds the 2003 WNBA Draft, and Cleveland takes Mississippi State's LaToya Thomas as the first overall pick.

#### May 23, 2003

Chamique Holdsclaw breaks the WNBA record for rebounds in a game grabbing 24 in the Washington Mystics season-opening win over the Charlotte Sting. She also added 22 points and become the first WNBA player to record two 20-point, 20-rebound performances in a career.

#### June 7, 2003

Seattle Storm center Lauren Jackson becomes the youngest player in WNBA history to reach the 1,000 point milestone at age 22.

#### June 10, 2003

Minnesota's Katie Smith becomes the first WNBA player to record 300 three-point field goals in her career.

#### July 12, 2003

The West captures its fifth straight WNBA All-Star victory at New York's Madison Square Garden by defeating the East All-Stars 84-75, while Los Angeles's Nikki Teasley earns MVP honors.

#### August 25, 2003

Nikki Teasley finishes the year averaging 11.5 points, 6.3 assists, and 5.1 rebounds becoming the first player in WNBA history to average more than ten points, five assists, and five rebounds in a season.

#### September 14, 2003

Seattle's Lauren Jackson becomes the first international player to win the WNBA's Most Valuable Player award.

#### September 16, 2003

The Detroit Shock win their first WNBA title against the Los Angeles Sparks in front of a sell-out crowd and record attendance of 22,076.

Detroit's Ruth Riley records a career high 27 points in Game Three and earns the series MVP.

#### September 23, 2003

Rebecca Lobo, one of three original WNBA players, (together with Sheryl Swoopes and Lisa Leslie) signed by the league, retires after a seven-year career.

#### December 3, 2003

The Phoenix Mercury win the first pick in the WNBA Draft in the 2004 WNBA Draft Lottery.

#### December 17, 2003

The Board of Governors announces three rules changes. The three-point line moves from 19' 9" to 20' 6\_", and the lane is widened from 12' to the NBA width of 16'. The 30-second shot clock resets to 20 seconds (as opposed to 30 seconds under the previous rule) when a defensive foul or other defensive violation occurs with less than 20 seconds remaining on the shot clock.

#### January 6, 2004

The WNBA holds a Dispersal Draft to disseminate the players from the Cleveland Rockers. The Phoenix Mercury select forward Penny Taylor with the first overall selection.

#### April 17, 2004

The league holds the 2004 WNBA Draft, and Phoenix takes the University of Connecticut's Diana Taurasi as the #1 overall pick.

#### June 17, 2004

Ticha Penicheiro passes Teresa Weatherspoon to take over the number one spot in career assists.

#### July 29, 2004

Lisa Leslie scores her 4,000th career point and becomes the first WNBA player to reach the milestone.

#### August 2-31, 2004

The WNBA stops play to give players the opportunity to compete in the 2004 Olympic Games in Athens, Greece.

#### August 5, 2004

USA Basketball defeats the WNBA All-Stars 74-58 as the two teams face-off in the historic game at Radio City Music Hall in New York City. The game was a send off for the US Women's National Team as they prepared to compete in the 2004 Olympic Games in Athens.

#### September 10, 2004

Lisa Leslie records the WNBA's third triple-double, tying Margo Dydek's record for blocked shots in the process as her 29 points, 15 rebounds and 10 blocked shots leads Los Angeles to an 81-63 victory over the Detroit Shock,

#### October 12, 2004

The Seattle Storm win their first WNBA title against the Connecticut Sun before a sell-out crowd of 17,072. For the first time in WNBA history, all three games of the WNBA Finals were sell-outs.

Seattle guard Betty Lennox averaged 22.3 points for the three games on her way to earning the series MVP.

#### December 1, 2004

The Charlotte Sting beat the odds to win the first pick in the 2005 WNBA Draft in the fourth annual WNBA Draft Lottery. Charlotte had only a 9.7 percent chance of capturing the first pick.

#### February 8, 2005

NBA Commissioner David Stern announces that the WNBA will be expanding to Chicago for the 2006 season. The Chicago Sky becomes the second WNBA team to be owned and run by an entity outside of the NBA. In 2003, the Connecticut Sun became the first independently owned and operated WNBA team.

#### February 15, 2005

Donna Orender is appointed by David Stern as the second president of the WNBA.

#### April 16, 2005

The league holds the 2005 WNBA Draft, and Charlotte takes the University of Minnesota center Janel McCarville as the #1 overall pick.

#### May 24, 2005

Sheila Johnson, co-founder of Black Entertainment Television, becomes the WNBA's first African-American female owner when she joined Ted Leonsis' Lincoln Holdings LLC, which in turn purchased the Washington Mystics from Washington Wizards' owner Abe Pollin.

#### July 13, 2005

Katie Smith becomes the first woman in U.S. basketball history to score 5,000 points in her professional career (WNBA and ABL).

#### August 18, 2005

Anne Donovan becomes the first female WNBA coach – and fourth overall in the league – to win 100 games.

#### September 18, 2005

Sheryl Swoopes becomes the first three-time WNBA Most Valuable Player in league history.

#### September 20, 2005

The Sacramento Monarchs clinch the 2005 WNBA Championship, bringing the city of Sacramento their first basketball title.

#### October 24, 2005

The Minnesota Lynx beat the odds to win the first pick in the 2006 WNBA Draft in the fifth annual WNBA Draft Lottery. Minnesota had only a 16.7 percent chance of capturing the first pick.

#### February 1, 2006

The WNBA announces the 2006 WNBA Draft and Pre-Draft Camp will be held in Boston, site of the NCAA Women's Final Four. The WNBA events will conclude a week-long celebration of women's basketball emanating from Boston.

#### April 5, 2006

The league holds the 2006 WNBA Draft, and Minnesota takes the Louisiana State University's Seimone Augustus as the #1 overall pick.

#### June 13, 2006

The WNBA All-Decade Team is selected by fans, a panel of national and WNBA-market media and the league's current players and coaches. The team is comprised of the 10 best and most influential players from its first 10 years of play. Players named are: Sue Bird, Tamika Catchings, Cynthia Cooper, Yolanda Griffith, Lauren Jackson, Lisa Leslie, Katie Smith, Dawn Staley, Sheryl Swoopes and Tina Thompson. Van Chancellor, who led the Houston Comets to consecutive WNBA championships in the league's first four seasons, was named the WNBA's Coach of Decade.

#### July 12, 2006

The 2006 WNBA All-Star Game takes place at New York City's Madison Square Garden. Four rookies – Seimone Augustus, Cappie Pondexter, Sophia Young and Candice Dupree – are named All-Stars. The East squad, led by All-Star MVP Katie Douglas of the Connecticut Sun, earns its first—ever victory with a 98-82 decision. Off the court, the inaugural All-Star Salute: Celebrating Inspiration Luncheon is a key highlight of the festivities as former Secretary of State Madeleine Albright is the keynote speaker.

#### June 23, 2006

In a game against the San Antonio, Los Angeles Sparks center Lisa Leslie scores the 5,000th point in her WNBA career and becomes the first player in WNBA history to reach that milestone.

#### August 10, 2006

Diana Taurasi scores a WNBA single-game record 47 points in a triple-overtime game against Houston. Taurasi would also finish the 2006 season with new WNBA records for most points in a single-season (860) and highest scoring average in a single season (25.3).

#### August 30, 2006

As part of the League's 10th Anniversary season, the WNBA Greatest Moment presented by AOL.com is unveiled during Game 1 of the 2006 WNBA Finals. Fans, who were able to log on to www.aol.com/wnba, voted Teresa Weatherspoon's half-court, buzzerbeater – a shot that propelled the New York Liberty to victory in Game 2 of the 1999 WNBA Finals and on to a deciding Game 3 against the Houston Comets – as their favorite moment in the WNBA's 10-year history.

#### September 3, 2006

Lisa Leslie of the Los Angeles Sparks is named MVP for the third time in her career after having also earned the honor in 2001 and 2004. Leslie joined the Houston Comets' Sheryl Swoopes as the only players in WNBA history to capture MVP honors three times.

#### September 9, 2006

The 2006 WNBA Finals see the Detroit Shock earn their second league championship when they topped the Sacramento Monarchs in the first WNBA Finals match up ever to reach a fifth and deciding game. The historic game featured a sellout crowd of 19,671 at Joe Louis Arena in Detroit, the second highest Finals crowd in WNBA history. Detroit's Deanna Nolan is named Finals MVP.

#### October 26, 2006

The Phoenix Mercury wins the sixth annual Draft Lottery and earns the top pick in the 2007 WNBA Draft. It marks the first time that the team whose odds of winning the top pick were mathematically the smallest actually came away with the #1 pick.

#### November 7, 2006

The WNBA announces the creation of the Dawn Staley Community Leadership Award. The award will be presented to the player who best exemplifies the characteristics of a leader in the community and will reflect Staley's contagious leadership, spirit, charitable efforts and love for the game.

#### December 7, 2006

The WNBA Board of Governors approves the sale of the Los Angeles Sparks to an investment group led by Katherine E. Goodman and Carla J. Christofferson.

#### December 13, 2006

The Charlotte Bobcats Organization announces that it will no longer operate the Charlotte Sting.

#### January 8, 2007

The WNBA holds a Dispersal Draft to disseminate the players from the Charlotte Sting. The Chicago Sky select guard Monique Currie with the first overall selection.

#### January 30, 2007

Rule changes are announced for the 2007 season and include the following: the backcourt rule requires offensive teams to bring the ball across the mid-court line within eight seconds rather than 10 seconds; the timeout rule requires that officials grant requests for a timeout (full or 20-second) by a player in the game or the head coach; and the teams will now be able to designate 11 active players and up to two inactive players on playoff rosters, with the ability to activate any inactive players on a game-by-game basis.

#### January 31, 2007

The WNBA Board of Governors approves the sale of the Houston Comets to Hilton Koch/Hilton Acquisitions, LLC.

#### February 16, 2007

Electronic Arts announces that six WNBA players are featured in a new videogame NBA STREET Homecourt. Sue Bird, Tamika Catchings, Lauren Jackson, Lisa Leslie, Sheryl Swoopes and Diana Taurasi are the first female professional athletes to ever be featured and go head-to-head with their male counterparts in a videogame.

#### March 31, 2007

Former University of Texas Head Coach Jody Conradt becomes the inaugural recipient of the WNBA Inspiring Coach Award.

#### April 4, 2007

The 2007 WNBA Draft presented by adidas takes place in Cleveland, marking the second straight year that the draft was held immediately following the NCAA Women's Division I Championship Game and conducted in the same city as the Final Four. The Phoenix Mercury make Lindsey Harding the top overall pick before trading her to the Minnesota Lynx in exchange for Tangela Smith. The fast-paced draft earned a place in league history when Jessica Davenport, the second overall pick, was subsequently traded from San Antonio to New York in exchange for all-star guard Becky Hammon and a future selection. It marked the first time in WNBA history that the top two picks were traded on Draft Day.

#### July 15, 2007

The 2007 WNBA All-Star Game, the league's eighth such contest, is played in front of a sellout audience on July 15 at the Verizon Center in Washington, D.C. A crowd of 19,487 fans witnessed the East defeat the West, 103-99, as Cheryl Ford of the Detroit Shock clinched the MVP honors. A key highlight of the All-Star festivities in 2007 was the second annual All-Star Salute: Inspiring Women Luncheon, featuring keynote speaker and Secretary of State Dr. Condoleezza Rice.

#### July 15, 2007

Signaling a major milestone in its second decade, the WNBA reaches an eight-year agreement with ESPN to have ABC, ESPN and ESPN2 televise games through the 2016 season. The agreement was announced in conjunction with the 2007 WNBA All-Star Game by Donna Orender, WNBA President, and John Skipper, ESPN Executive Vice President, Content. The agreement extends the WNBA's relationship with ESPN, which began with the league's inaugural season in 1997, to 20 seasons.

#### July 24, 2007

Seattle's Lauren Jackson scores 47 points in a 97-96 overtime loss to the Washington Mystics, tying Diana Taurasi for the WNBA record for most points in a single game.

#### July 27, 2007

Lauren Jackson scores her 4,000th career point during a 89-75 win over the Indiana Fever, becoming the youngest and fastest player in league history to reach the milestone. Jackson reaches the milestone in 209 games.

#### September 5, 2007

Lauren Jackson is named MVP of the league for the second time in her career after having also earned the honor in 2003. Jackson led the WNBA in scoring, rebounding and double-doubles and was also named the WNBA's Player of the Week on five occasions. Jackson joined Lisa Leslie, Sheryl Swoopes and Cynthia Cooper as the only players in WNBA history to capture multiple MVP honors.

#### September 16, 2007

The 2007 WNBA Finals see the Phoenix Mercury win their first-ever championship behind the play of Diana Taurasi, Penny Taylor and Cappie Pondexter, who was named Finals MVP. The Mercury capped the most exciting WNBA season ever by defeating the defending champion Detroit Shock in five games. It marked the first time that a the WNBA Championship has been won on the road, and Mercury head coach Paul Westhead became the first head coach to win both a WNBA title and an NBA title (1980, Los Angeles Lakers). Total attendance for the 2007 WNBA Finals between the Phoenix Mercury and the Detroit Shock was 74,178, establishing a new all-time WNBA Finals record. In addition, Game 5's crowd of 22,076 at The Palace of Auburn Hills tied the all-time, single-game attendance record for the WNBA Finals (also set on Sept. 16 2003 of the 2003 WNBA Finals, Los Angeles at Detroit).

#### October 17, 2007

WNBA President Donna Orender announces that the City of Atlanta was awarded a WNBA expansion team for the 2008 season. The new team will be owned and operated by Atlanta businessman J. Ronald Terwilliger.

#### October 23, 2007

The Los Angeles Sparks win the seventh annual Draft Lottery and earned the top pick in the 2008 WNBA Draft. The Sparks won the lottery for the first time in franchise history, after tying the Minnesota Lynx for fewest wins in 2007.

#### January 23, 2008

The Atlanta expansion franchise unveils their team name, logo and colors. The Atlanta Dream's color scheme will consist of sky blue and red.

#### January 28, 2008

The WNBA and the WNBAPA sign the league's third collective bargaining agreement covering six seasons, commencing with the 2008 season and continuing through 2013.

#### January 29, 2008

Rule changes are announced for the 2008 season and include the following: the inbounding rule will permit a player to pass the ball anywhere (frontcourt or backcourt) on the court during the final minute of the fourth period and the final minute of any overtime period; players not occupying lane spaces shall now remain behind the three-point line (above the free-throw line extended) during free-throws; and instant-replay rules will now require automatic video reviews by the officiating crew in the case of flagrant fouls that result in ejections and other player altercations.

#### February 6, 2008

The WNBA holds an Expansion Draft to build the inaugural roster of the Atlanta Dream. The Dream selected one player from each team, including Betty Lennox, Katie Feenstra, Erika DeSouza and Kristin Haynie. The Dream also orchestrated trades for Iziane Castro Marques and Ivory Latta.

#### February 28, 2008

Force 10 Hoops, L.L.C., the entity owned by Seattle businesswomen and civic leaders Anne Levinson, Ginny Gilder, Lisa Brummel and Dawn Trudeau, purchases the Seattle Storm. Seven WNBA teams now fall under the independent ownership model: the Atlanta Dream, Chicago Sky, Connecticut Sun, Houston Comets, Los Angeles Sparks, Seattle Storm and Washington Mystics.

#### April 4, 2008

North Carolina State Head Coach Kay Yow is honored with the WNBA's Inspiring Coach Award during the Women's Final Four activities in Tampa, Florida.

#### April 9, 2008

The 2008 WNBA Draft presented by adidas takes place in Tampa, marking the third year that the draft was held immediately following the NCAA Women's Division I Championship Game and conducted in the same city as the Final Four. Candace Parker, Sylvia Fowles and Candice Wiggins were selected as the top three overall picks.

#### May 17, 2008

Candace Parker of the Los Angeles Sparks nearly posts a triple-double in her pro debut on vs. Phoenix. She had 34 points, 12 rebounds and 8 assists. Her 34 points broke the record for a rookie in a debut game.

#### May 29, 2008

On May 29 in a double-overtime loss at Indiana, Candace Parker becomes the first player in WNBA history to record a 5x5, which is total of five or more in five different categories. Parker had 16 points, 16 rebounds, six blocks, five assists and five steals.

#### June 6, 2008

Tina Thompson of the Houston Comets becomes just the second player in WNBA history to reach the 5,000 point milestone, joining Lisa Leslie.

#### June 22 & 24, 2008

Candace Parker dunks in back-to-back games, joining Lisa Leslie as the only players to have dunked in a WNBA game.

#### June 28, 2008

Lisa Leslie of the Los Angeles Sparks becomes the first WNBA player to record 3,000 career rebounds.

#### July 30, 2008

Robin Roberts, co-anchor of ABC News' Good Morning America, is honored as the recipient of the 2008 WNBA Inspiration Award. Roberts is the keynote speaker at the WNBA Inspiring Women Luncheon in San Francisco, an event that also honored the U.S. Olympic Women's Basketball Team and served as a final send-off to the Beijing for the Olympic Games.

#### July 28-Aug. 27, 2008

The WNBA stops play to give players the opportunity to compete in the 2008 Olympic Games in Beijing, China. The U.S. Olympic Women's Basketball Team defeated Australia in the gold medal game, while Russia defeated China for the bronze. The United States has now won four consecutive Olympic gold medals.

#### August 31, 2008

Katie Smith of the Detroit Shock reaches the 5,000 career point milestone, joining Lisa Leslie and Tina Thompson.

#### September 5, 2008

Ticha Penicheiro of the Sacramento Monarchs becomes the first player in WNBA history to record 2,000 career assists.

#### October 3, 2008

Los Angeles Sparks forward Candace Parker is named the Hanns-G 'Go Beyond' Rookie of the Year as well as the WNBA Most Valuable Player presented by T-Mobile. It marks the first time a rookie won both awards in the same year. The top overall pick in the 2008 WNBA Draft, Parker capped a season in which she also earned All-WNBA First Team honors, two Hanns-G 'Go Beyond' Rookie of the Month Awards (May and July), one Player of the Week Award (Aug. 31) and the Peak Performer Rebounding Award.

#### October 5, 2008

The 2008 WNBA Finals see the Detroit Shock sweep the San Antonio Silver Stars in three games. The Shock earned their third championship in six years. Detroit's Katie Smith was named Finals MVP.

#### December 2, 2008

The League announces that the Houston Comets, an original member of the WNBA, would suspend operations.

#### December 9, 2008

The WNBA holds a Dispersal Draft of the Houston Comets players. Teams drafted in inverse order of their regular-season finish in 2008. The Atlanta Dream selected Sancho Lyttle with the first pick, the Washington Mystics chose Matee Ajavon with the second selection and the Chicago Sky took Mistie Williams with the third pick.

#### December 9, 2008

The Atlanta Dream win the eighth annual WNBA Draft Lottery and earned the top pick in the 2009 WNBA Draft. The winning team had 420 chances out of 1,000 to receive the first overall selection. The lottery went exactly according to odds for the first time in WNBA history.

#### February 5, 2009

The WNBA Board of Governors votes to allow the expanded use of instant replay by game officials. The two modifications will allow referees to use instant replay 1.) to determine at any point during a game whether a field goal was correctly scored as a two- or three-point field goal, and, for the purposes of awarding the correct number of free throws, whether a shooter was fouled while taking a two- or three-point attempt and 2.) when the game clock malfunctions during a play concluding with no time remaining on the clock (0:00) at the end of any quarter or overtime period.

#### April 7, 2009

University of Tennessee head coach Pat Summit is named the recipient of the WNBA's Inspiring Coach Award

#### April 9, 2009

The 2009 WNBA Draft presented by adidas takes place at the NBA Entertainment studios in Secaucus, NJ. Angel McCoughtry, Marissa Coleman and Kristi Toliver were selected as the top three overall picks.

#### May 13, 2009

WNBA LiveAccess, a new feature on WNBA.com that provides fans with free access to more than 200 live game Webcasts, is launched and allows fans around the world to access live game Webcasts on individual team Web sites.

#### June 1, 2009

The Phoenix Mercury announces a groundbreaking marquee partnership with LifeLock to launch the first-ever branded jersey in WNBA or NBA history. The LifeLock name will appear on the front of Phoenix Mercury player jerseys and on warm-up suits through the 2011 season.

#### June 5, 2009

The Los Angeles Sparks reach an agreement with the Farmer's Insurance Group of Companies to become the second team to secure a marquee partnership and wear branded jerseys. The Farmer's Insurance Group of Companies name and logo will appear on player jerseys.

#### June 14, 2009

Tamika Raymond is named the recipient of the 2009 Dawn Staley Community Leadership Award.

#### July 17, 2009

Sue Bird of the Seattle Storm reaches the 3,000-point plateau, becoming just the third player in league history to score 3,000 points and hand out 1,000 career assists. (Shannon Johnson and Vickie Johnson)

#### July 29, 2009

Cokie Roberts, political commentator for ABC News, senior news analyst for NPR News, and bestselling author, is honored as the recipient of the 2009 WNBA Inspiration Award. Roberts served as the keynote speaker at the WNBA Inspiring Women Luncheon in Chicago.

#### August 10, 2009

Lisa Leslie of the Los Angeles Sparks becomes the first player in WNBA history to record 6,000 career points.

#### August 15, 2009

Lauren Jackson of the Seattle Storm scores her 5,000th point against the Atlanta Dream, becoming the youngest and fastest player in league history to reach the milestone. Jackson joins Lisa Leslie, Tina Thompson and Katie Smith as the WNBA's 5,000 point scorers.

#### September 5, 2009

Diana Taurasi of the Phoenix Mercury scores her 4,000th point, eclipsing Lauren Jackson as the youngest and fastest player in league history to reach the milestone. Taurasi accomplishes the feat in 197 games.

#### September 26, 2009

Lisa Leslie tallies 22 points and 9 rebounds in the final game of her WNBA career as the Los Angeles Sparks are defeated by the Phoenix Mercury in the Western Conference Finals. Leslie had previously announced that 2009 would be her final season, and retires as the all-time WNBA leader in points (6,263) and rebounds (3,307).

#### September 29, 2009

The Mercury's Diana Taurasi wins the WNBA Most Valuable Player Award presented by Kia Motors, marking the first MVP honor of her professional career. Taurasi tallied 20.4 points per game and recorded 20+ points in 20 games in 2009.

#### October 9, 2009

The Phoenix Mercury defeats the Indiana Fever to clinch the WNBA Championship for the second time in three years. Finals MVP Diana Taurasi, Cappie Pondexter and Penny Taylor led the Mercury and held off a late rally by the tenacious Indiana Fever for a 94-86 victory in the deciding Game 5. The 2009 WNBA Finals also featured three sellouts plus the highest total attendance figure (82,018) in WNBA Finals history. Overall, average attendance for the 2009 WNBA Playoffs increased 18.5% over 2008 (9,979 vs. 8,420).

#### October 20, 2009

The Detroit Shock relocates to Tulsa, Oklahoma under the ownership of Bill Cameron, David Box and Tulsa Pro Hoops, LLC. Nolan Richardson is named the team's general manager and head coach.

#### October 29, 2009

Kathy Betty becomes managing partner of the Atlanta Dream after the investment group Dream Too, LLC purchases the team from Terwilliger.

#### November 5, 2009

The Minnesota Lynx win the ninth annual WNBA Draft Lottery and earned the top pick in the 2010 WNBA Draft. Minnesota had 428 chances out of 1,000 to receive the first overall selection by virtue of owning New York's combinations (261) in addition to its own (167).

#### November 20, 2009

The Maloof Family announces that they will no longer operate the Sacramento Monarchs.

#### December 4, 2009

The WNBA Competition Committee and Board of Governors approves the expanded use of instant replay by game officials in the following situations:

1.) To determine at any point during the game whether a 24-second shot clock violation occurred prior to the release of a successful field goal attempt or prior to a foul being committed and 2.) To determine during the last minute of regulation play and the last minute of any overtime period which player last touched the ball prior to it going out-of-bounds or whether the ball was last touched simultaneously by two opponents.

#### December 14, 2009

The WNBA holds a Dispersal Draft of the Sacramento Monarchs players. The New York Liberty selected Nicole Powell with the first pick while the Minnesota Lynx chose Rebekkah Brunson second and the Connecticut Sun took DeMya Walker with the third selection. The Chicago Sky selected Courtney Paris and the San Antonio Silver Stars took Laura Harper to round out the top five picks. Teams drafted in inverse order of their regular-season finish in 2009.

#### January 23, 2010

The Tulsa franchise, with new ownership that brought the team from its former home in Detroit, announces it will keep the name "Shock," and unveils a new logo and color scheme featuring black, red and gold.

#### April 8, 2010

The 2010 WNBA Draft presented by adidas takes place at the NBA Entertainment studios in Secaucus, NJ. Tina Charles, Monica Wright, Kelsey Griffin, Epiphanny Prince and Jayne Appel, respectively, were the top five selections.

#### May 15, 2010

The newly relocated Shock – complete with new ownership, a new head coach in Nolan Richardson, new colors and a new logo – tip-off their first game in Tulsa, Oklahoma.

#### August 8, 2010

Tina Thompson surpasses Lisa Leslie's WNBA career scoring mark of 6,263, making her the highest scoring player in league history.

#### August 13, 2010

Phoenix's Tangela Smith plays in her 411th career game, breaking Vickie Johnson's previous record for most career games played.

#### August 15, 2010

In a game against Indiana, rookie Tina Charles of the Connecticut Sun sets WNBA single-season records for most double-doubles and total rebounds in a single season.

#### September 7, 2010

Atlanta's Angel McCoughtry scores a WNBA Playoffs record 42 points in Game Two of the Eastern Conference Finals, a 105-93 victory over the New York Liberty. In that same game, New York's Cappie Pondexter tallies 36 points. Their combined total of 78 points set a WNBA record for most total points by two players in the same post-season game.

#### September 16, 2010

The Seattle Storm won the 2010 WNBA championship by defeating the Atlanta Dream 87-84 in Game 3 of the WNBA Finals in Atlanta's Philips Arena. The Storm swept the Dream 3-0 in the best-of-five series and Seattle center Lauren Jackson, the league's regular season MVP, was named MVP of The Finals. It is the Storm's second championship and first since 2004.

#### December 3, 2010

Donna Orender steps down as WNBA President to launch her own marketing, media and strategy company.

#### February 28, 2011

As part of WNBA Live - Manchester 2011 – a new, multiyear partnership between the Manchester (Eng.) City Council and the NBA, WNBA and USA Basketball – it is announced that the Atlanta Dream will participate in the first WNBA game to be played in Europe. The game is set for May 29, 2011 vs. Standard Life Team GB (Great Britain's national team) at Manchester Evening News Arena. The partnership will promote women in sport and encourage participation in team sports.

#### March 3, 2011

At a press conference at the AT&T Center in San Antonio, the WNBA announces that the Silver Stars will host the 2011 All-Star Game for the first time in franchise history. The contest, set for Saturday, July 23, is to be the second WNBA All-Star Game played in a Western Conference venue and the first since the 2000 game was held in Phoenix.

#### March 8, 2011

In honor of Women's History Month and International Women's Day, the WNBA officially announced plans to celebrate its 15th season. Among those would be the selection of the Top 15 Players and the Top 15 Moments in league history. Key among other planned celebrations would be a nationally televised game (ESPN2) in which the New York Liberty would visit the Los Angeles Sparks on June 21, fifteen years to the date of the league's inaugural game in 1997 featuring those same two teams.

#### March 28, 2011

Sheryl Swoopes, 40, returns to the WNBA, signing to play with the Tulsa Shock after a two-year hiatus. An inaugural member of the WNBA and a member of the league's All-Decade Team selected in 2006, Swoopes resume includes four WNBA championships as a member of the Houston Comets (1997-2000), three league MVP awards (2000, 2002, 2005) and three Defensive Player of the Year honors (2000, 2002, 2003).

#### April 7, 2011

The Washington Mystics sign a marquee partnership with Inova Health System, becoming the fifth WNBA team to have such a partnership. Players will wear Inova Hospital System's name and logo on the front of their home and away jerseys during the 2011 WNBA season.

#### April 7, 2011

The WNBA and partner adidas unveiled new uniforms for all 12 teams featuring Revolution 30 technology and women's basketball specific TECHFIT base layers.

#### April 11, 2011

The WNBA becomes the first professional sports league to conduct its annual Draft at ESPN headquarters in Bristol, Conn. The Minnesota Lynx made Maya Moore the top overall selection of the 2011 WNBA Draft presented by adidas. Australian native Elizabeth Cambage, selected second by the Tulsa Shock, and Courtney Vandersloot, tapped third by the Chicago Sky, rounded out the top three picks.

#### April 21, 2011

Laurel J. Richie, a veteran of more than three decades in consumer marketing, corporate branding, public relations and corporate management, is appointed President of the WNBA, NBA Commissioner David Stern announced. Laurel leaves her post as Senior Vice President and Chief Marketing Officer for Girl Scouts of the USA to join the WNBA.

# WNBA REVIEW

REGULAR SEASON INDIVIDUAL LEADERS TEAM STATS OPPONENT STATS TEAM STATS/ GAME OPPONENT STATS/GAME PLAYOFFS

# **2010 WNBA REGULAR SEASON**

#### **EASTERN CONFERENCE**

	W	L	PCT	GB	CONF	HOME	ROAD	L 10	STREAK
Washington	22	12	.647	0	13-9	13-4	9-8	8-2	W 6
New York	22	12	.647	0	14-8	13-4	9-8	9-1	W 1
Indiana	21	13	.618	1	13-9	12-5	9-8	5-5	L 3
Atlanta	19	15	.559	3	10-12	10-7	9-8	4-6	L 2
Connecticut	17	17	.500	5	9-13	12-5	5-12	4-6	L 1
Chicago	14	20	.412	8	7-15	7-10	7-10	2-8	L 2

#### **WESTERN CONFERENCE**

	W	L	PCT	GB	CONF	HOME	ROAD	L 10	<b>STREAK</b>	
Seattle	28	6	.824	0	20-2	17-0	11-6	6-4	W 3	
Phoenix	15	19	.441	13	13-9	9-8	6-11	4-6	L 2	
San Antonio	14	20	.412	14	11-11	8-9	6-11	5-5	W 2	
Los Angeles	13	21	.382	15	10-12	8-9	5-12	5-5	L 1	
Minnesota	13	21	.382	15	8-14	7-10	6-11	5-5	W 1	
Tulsa	6	28	.176	22	4-18	4-13	2-15	2-8	W 1	

ASSIS	ASSISTS PER GAMI		AME		STEALS	<b>BLOCKS PER GAME</b>								
PLAYE	R TEAM	G	AST	AVG	PLAYER	TEAM	G	STL	AVG	PLAYER	TEAM	G	BLK	AVG
Penicheir	o LAS	32	220	6.88	CatchingS	IND	34	77	2.26	Fowles	СНІ	34	88	2.59
Bird	SEA	33	190	5.76	Anosike	MIN	31	62	2.00	Parker	LAS	10	22	2.20
Whalen	MIN	33	184	5.58	McCoughtry	ATL	34	66	1.94	Charles	CON	34	57	1.68
Hammon	SAN	32	172	5.38	Wiggins	MIN	8	14	1.75	Sutton-Brown	IND	34	55	1.62
Taylor	РНО	32	161	5.03	Lyttle	ATL	32	55	1.72	Black	TUL	34	54	1.59
Pondexte	r NYL	34	165	4.85	Perkins	СНІ	34	56	1.65	Jackson	SEA	32	38	1.19
Lehning	ATL	33	159	4.82	Little	SEA	34	55	1.62	de Souza	ATL	34	40	1.18
Taurasi	РНО	31	146	4.71	Mitchell	NYL	34	55	1.62	Bonner	PHO	32	37	1.16
Johnson	РНО	34	160	4.71	Prince	СНІ	34	55	1.62	BaleS	ATL	34	39	1.15
Wright	SEA	34	154	4.53	White	CON	34	54	1.59	AnosikE	MIN	31	32	1.03

# **2010 WNBA INDIVIDUAL LEADERS**

#### **SCORING AVERAGE**

D						
PLAYER	TEAM	G	FG	FT	PTS	AVG
Taurasi	PHO	31	212	198	702	22.6
Pondexter	NYL	34	254	157	729	21.4
McCoughtry	ATL	34	246	191	716	21.1
Jackson	SEA	32	220	162	656	20.5
Catchings	IND	34	207	157	618	18.2
Fowles	СНІ	34	228	149	606	17.8
Castro Marques	ATL	34	220	89	575	16.9
Augustus	MIN	25	176	34	422	16.9
Thompson	LAS	33	198	95	548	16.6
Langhorne	WAS	34	221	112	555	16.3
Taylor	PHO	32	173	117	509	15.9
Dupree	PHO	34	231	73	535	15.7
Charles	CON	34	206	116	528	15.5
Milton-Jones	LAS	34	193	110	522	15.4
Young	SAN	34	216	79	521	15.3
Hammon	SAN	32	159	97	484	15.1
Currie	WAS	34	146	150	479	14.1
Cash	SEA	34	161	113	470	13.8
Douglas	IND	34	170	59	467	13.7
Montgomery	CON	34	158	71	453	13.3

#### **REBOUNDS PER GAME**

PLAYER	TEAM	G	<b>OFF</b>	DEF	TOT	AVG
Charles	CON	34	129	269	398	11.7
Brunson	MIN	30	120	190	310	10.3
Parker	LAS	10	19	82	101	10.1
Fowles	CHI	34	74	264	338	9.9
Lyttle	ATL	32	102	214	316	9.9
Langhorne	WAS	34	98	232	330	9.7
de Souza	ATL	34	96	187	283	8.3
Jackson	SEA	32	89	175	264	8.2
Dupree	PHO	34	75	182	257	7.6
Catchings	IND	34	57	185	242	7.1
Anosike	MIN	31	82	130	212	6.8
Black	TUL	34	85	137	222	6.5
Thompson	LAS	33	63	143	206	6.2
Snow	SAN	34	52	158	210	6.2
Bonner	PHO	32	67	129	196	6.1
Cash	SEA	34	65	138	203	6.0
McCarville	NYL	34	66	134	200	5.9
McWilliams-	NYL	34	74	110	184	5.4
Franklin	SAN	29	51	104	155	5.3
Holdsclaw						

	П	т	Ui	 •						
77		11		 4		_,	G		11/	_
7				_	_			/	$\mathbf{r}$	_

PLAYER	TEAM	G	MIN	AVG
Pondexter	NYL	34	1,166	34.3
Langhorne	WAS	34	1,158	34.1
Whalen	MIN	33	1,110	33.6
Hammon	SAN	32	1,074	33.6
Parker	LAS	10	335	33.5
AugustuS	MIN	25	831	33.3
Harding	WAS	34	1,130	33.2
Thompson	LAS	33	1,094	33.2
Quinn	LAS	34	1,104	32.5
Milton-Jones	LAS	34	1,095	32.2

#### **3-POINT FIELD GOAL PCT.**

PLAYER	TEAM	<b>3P</b>	ATT	PCT	
Mitchell	NYL	72	148	0.486	
Catchings	IND	47	105	0.448	
Currie	WAS	37	83	0.446	
Taylor	РНО	46	104	0.442	
Pondexter	NYL	64	149	0.430	
Crossley	TUL	57	135	0.422	
Thorn	СНІ	42	100	0.420	
Cash	SEA	35	86	0.407	
Coleman	WAS	41	102	0.402	
Quinn	LAS	35	87	0.402	

#### FREE THROW PCT.

PLAYER	TEAM	FT	ATT	PCT
Hammon	SAN	97	101	0.960
Dupree	РНО	73	78	0.936
Taurasi	РНО	198	217	0.912
Jackson	SEA	162	178	0.910
Whalen	MIN	133	148	0.899
Taylor	РНО	117	131	0.893
Pondexter	NYL	157	176	0.892
Currie	WAS	150	171	0.877
Thompson	LAS	95	109	0.872
Milton-Jones	LAS	110	127	0.866

# **2010 WNBA TEAM/OPPONENT STATS**

#### **WNBA TEAM STATS**

TEAM	G	MIN	FGM-A	3PM-A	FTM-A	<b>OFF</b>	DEF	TOT	AST	STL	BLK	TO	PF	PTS
Atlanta	34	6,850	1,087-2,449	131-453	598-843	436	883	1,319	666	304	141	569	709	2,903
Chicago	34	6,875	942-2,158	174-510	528-709	310	767	1,077	581	284	160	497	599	2,586
Connecticut	34	6,900	1,008-2,358	213-640	525-655	357	883	1,240	604	241	130	499	606	2,754
Indiana	34	6,875	941-2,147	216-591	563-720	327	779	1,106	567	331	171	551	705	2,661
New York	34	6,875	1,001-2,212	233-570	458-560	295	767	1,062	631	278	100	494	645	2,693
Washington	34	6,850	946-2,098	160-454	563-726	341	821	1,162	473	277	79	589	682	2,615
Los Angeles	34	6,825	972-2,205	201-597	503-612	260	788	1,048	626	244	123	496	571	2,648
Minnesota	34	6,925	944-2,375	169-525	618-818	394	803	1,197	507	304	112	493	682	2,675
Phoenix	34	6,950	1,151-2,432	252-701	638-752	295	920	1,215	686	237	148	519	679	3,192
San Antonio	34	6,800	972-2,110	195-587	472-619	266	757	1,023	599	255	84	522	574	2,611
Seattle	34	6,900	992-2,228	246-667	551-695	394	840	1,234	636	281	128	524	704	2,781
Tulsa	34	6,825	984-2,323	198-554	486-684	344	731	1,075	567	332	144	616	671	2,652

#### **WNBA OPPONENT STATS**

TEAM	G	MIN	FGM-A	3PM-A	FTM-A	<b>OFF</b>	DEF	TOT	AST	STL	BLK	TO	PF	PTS
Atlanta	34	6,850	1,019-2,345	163-509	625-823	328	833	1,161	630	323	146	578	720	2,826
Chicago	34	6,875	978-2,202	207-549	448-598	342	793	1,135	622	257	120	535	640	2,611
Connecticut	34	6,900	1,017-2,350	193-587	488-633	344	866	1,210	625	279	105	497	667	2,715
Indiana	34	6,875	885-2,128	181-547	567-716	339	783	1,122	497	282	120	603	687	2,518
New York	34	6,875	929-2,133	176-483	549-696	309	778	1,087	486	246	130	530	552	2,583
Washington	34	6,850	896-2,101	159-486	540-697	285	676	961	543	285	135	527	689	2,491
Los Angeles	34	6,825	1,025-2,322	217-621	494-627	357	842	1,199	594	275	97	484	622	2,761
Minnesota	34	6,925	998-2,236	217-638	578-737	297	891	1,188	607	254	178	564	681	2,791
Phoenix	34	6,950	1,186-2,605	245-670	571-769	397	883	1,280	729	303	115	445	673	3,188
San Antonio	34	6,800	1,027-2,197	174-516	494-636	330	796	1,126	604	283	108	489	616	2,722
Seattle	34	6,900	888-2,152	186-556	550-702	308	705	1,013	484	241	121	515	624	2,512
Tulsa	34	6,825	1,092-2,324	270-688	599-759	383	893	1,276	722	340	145	602	656	3,053

# **2010 WNBA TEAM/OPPONENT STATS/GAME**

#### **WNBA TEAM STATS/GAME**

TEAM	G	GS	MPG	FG%	<b>3P</b> %	FT%	<b>OFF</b>	DEF	TOT	APG	<b>SPG</b>	<b>BPG</b>	TO	PF	<b>PPG</b>
Atlanta	34	0	201.5	0.444	0.289	0.709	12.8	26.0	38.8	19.6	8.9	4.2	16.7	20.9	85.4
Chicago	34	0	202.2	0.437	0.341	0.745	9.1	22.6	31.7	17.1	8.4	4.7	14.6	17.6	76.1
Connecticut	34	0	202.9	0.427	0.333	0.802	10.5	26.0	36.5	17.8	7.1	3.8	14.7	17.8	81.0
Indiana	34	0	202.2	0.438	0.365	0.782	9.6	22.9	32.5	16.7	9.7	5.0	16.2	20.7	78.3
New York	34	0	202.2	0.453	0.409	0.818	8.7	22.6	31.2	18.6	8.2	2.9	14.5	19.0	79.2
Washington	34	0	201.5	0.451	0.352	0.775	10.0	24.1	34.2	13.9	8.2	2.3	17.3	20.1	76.9
Los Angeles	34	0	200.7	0.441	0.337	0.822	7.6	23.2	30.8	18.4	7.2	3.6	14.6	16.8	77.9
Minnesota	34	0	203.7	0.397	0.322	0.756	11.6	23.6	35.2	14.9	8.9	3.3	14.5	20.1	78.7
Phoenix	34	0	204.4	0.473	0.359	0.848	8.7	27.1	35.7	20.2	7.0	4.4	15.3	20.0	93.9
San Antonio	34	0	200.0	0.461	0.332	0.763	7.8	22.3	30.1	17.6	7.5	2.5	15.4	16.9	76.8
Seattle	34	0	202.9	0.445	0.369	0.793	11.6	24.7	36.3	18.7	8.3	3.8	15.4	20.7	81.8
Tulsa	34	0	200.7	0.424	0.357	0.711	10.1	21.5	31.6	16.7	9.8	4.2	18.1	19.7	78.0

#### **WNBA TEAM STATS/GAME**

TEAM	G	GS	MPG	FG%	3P%	FT%	<b>OFF</b>	DEF	TOT	<b>APG</b>	<b>SPG</b>	<b>BPG</b>	TO	PF	<b>PPG</b>
Atlanta	34	0	201.5	0.435	0.320	0.759	9.6	24.5	34.1	18.5	9.5	4.3	17.0	21.2	83.1
Chicago	34	0	202.2	0.444	0.377	0.749	10.1	23.3	33.4	18.3	7.6	3.5	15.7	18.8	76.8
Connecticut	34	0	202.9	0.433	0.329	0.771	10.1	25.5	35.6	18.4	8.2	3.1	14.6	19.6	79.9
Indiana	34	0	202.2	0.416	0.331	0.792	10.0	23.0	33.0	14.6	8.3	3.5	17.7	20.2	74.1
New York	34	0	202.2	0.436	0.364	0.789	9.1	22.9	32.0	14.3	7.2	3.8	15.6	16.2	76.0
Washington	34	0	201.5	0.426	0.327	0.775	8.4	19.9	28.3	16.0	8.4	4.0	15.5	20.3	73.3
Los Angeles	34	0	200.7	0.441	0.349	0.788	10.5	24.8	35.3	17.5	8.1	2.8	14.2	18.3	81.2
Minnesota	34	0	203.7	0.446	0.340	0.784	8.7	26.2	34.9	17.9	7.5	5.2	16.6	20.0	82.1
Phoenix	34	0	204.4	0.455	0.366	0.743	11.7	26.0	37.6	21.4	8.9	3.4	13.1	19.8	93.8
San Antonio	34	0	200.0	0.467	0.337	0.777	9.7	23.4	33.1	17.8	8.3	3.2	14.4	18.1	80.1
Seattle	34	0	202.9	0.413	0.335	0.783	9.1	20.7	29.8	14.2	7.1	3.6	15.2	18.4	73.9
Tulsa	34	0	200.7	0.470	0.392	0.789	11.3	26.3	37.5	21.2	10.0	4.3	17.7	19.3	89.8

### **2010 WNBA PLAYOFFS**

### WESTERN CONFERENCE SEMI FINALS

#### Seattle defeated Los Angeles 2-0

Game 1: Seattle 79, Los Angeles 66 Game 2: Seattle 81, Los Angeles 66

#### Phoenix defeated San Antonio 2-0

Game 1: Phoenix 106, San Antonio 93 Game 2: Phoenix 92, San Antonio 73

### EASTERN CONFERENCE SEMI FINALS

#### **Atlanta defeated Washington 2-0**

Game 1: Atlanta 95, Washington 90 Game 2: Atlanta 101, Washington 77

#### New York defeated Indiana 2-1

Game 1: New York 85, Indiana 73 Game 2: Indiana 75, New York 67 Game 3: New York 77, Indiana 74

# WESTERN CONFERENCE FINALS

#### **Seattle defeated Phoenix 2-0**

Game 1: Seattle 82, Phoenix 74 Game 2: Seattle 91, Phoenix 88

# EASTERN CONFERENCE FINALS

#### Atlanta defeated New York 2-0

Game 1: Atlanta 81, New York 75 Game 2: Atlanta 105, New York 93

#### **WNBA FINALS**

#### Seattle defeated Atlanta 3-0

Game 1: Seattle 79, Atlanta 77 Game 2: Seattle 87, Atlanta 84 Game 3: Seattle 87, Atlanta 84

# **2011 OPPONENTS**

ATLANTA CONNECTICUT INDIANA LOS ANGELES MINNESOTA NEW YORK PHOENIX SAN ANTONIO SEATTLE TULSA WASHINGTON

# **ATLANTA DREAM**





#### **ATLANTA DREAM**

225 Peachtree Street NW Peachtree Center, Suite 2400 Atlanta, GA 30303 Tel: (877) 977-7729

Fax: (678) 510-7489

#### **GENERAL INFORMATION**

Team Colors:

Arena:

TV:

FOX Sports South and SportSouth
Website:

Dream blue and red
Philips Arena (10,160)
FOX Sports South and SportSouth
www.AtlantaDream.net

#### **DIRECTORY**

Dream Too LLC\* Owner: Toby Wyman President & COO: Marynell Meadors Head Coach & General Manager: Carol Ross Assistant Coach: Fred Williams Assistant Coach: Director of Basketball Operations: Sue Panek Athletic Trainer: Kim Moseley Sprague Paynter Director of Community & Public Relations: Tonya Alleyne Director of Broadcasting & New Media:

<sup>\*</sup>Dream Too LLC: Kathy Berry (Managing Partner), Mary Brock & Kelly Loeffler

	2011 VS. A	TLANTA DREAM
	Tuesday   June 21	Chicago @ Atlanta   11:00 AM
_	Saturday   July 9	Chicago vs. Atlanta   7:00 PM
	Saturday   July 16	Chicago @ Atlanta   6:30 PM
	Tuesday   August 23	Chicago vs. Atlanta   7:00 PM

# **ALTANTA DREAM**

### SKY VS. ATLANTA: 2010 SEASON SERIES (3-2)

				FIE	LD GOAI	LS	3-1	POINT F	G	FRE	E THRO	ws	RI	EBOUN	DS							
PLAYER	G	GS	MIN	FG	FGA	PCT	FG	<b>FGA</b>	PCT	FT	FTA	PCT	<b>OFF</b>	DEF	TOT	<b>AST</b>	PF	STL	TO	BLK	PTS	AVG
Fowles	5	5	160	35	60	.583	0	0	-	35	60	.583	0	0	-	7	9	.8	8	11	97	19.4
Christon	1	1	23	4	8	.500	3	4	.750	4	8	.500	3	4	.750	8	5	1	2	1	13	13.0
Perkins	5	5	138	23	56	.410	5	15	.333	23	56	.410	5	15	.333	14	9	10	5	2	62	12.4
Canty	5	5	132	11	44	.409	0	1	.000	11	44	.409	0	1	.000	11	16	6	17	0	57	11.4
Prince	5	0	85	18	36	.500	2	9	.222	18	36	.500	2	9	.222	13	12	9	8	0	53	10.6
Young	5	4	83	9	25	.360	0	4	.000	9	25	.360	0	4	.000	11	14	4	8	3	31	6.2
Thorn	5	0	105	9	23	.454	3	9	.391	9	23	.454	3	9	.391	10	7	1	5	0	30	6.0
Bass	5	4	115	13	25	.520	0	0	-	13	25	.520	0	0	-	6	10	5	11	2	28	5.6
Kraayeveld	5	1	92	10	32	.313	7	20	.350	10	32	.313	7	20	.350	5	12	5	9	5	27	5.4
Murphy	2	0	33	2	14	.143	0	4	.000	2	14	.143	0	4	.000	3	4	4	1	0	9	4.5
Irvin	3	0	19	1	3	.333	0	0	-	1	3	.333	0	0	-	0	3	0	2	0	4	1.3
Thomas	2	0	15	0	1	.000	0	0	-	0	1	.000	0	0	-	0	5	0	1	1	1	0.5
Olajuwon DID N	IOT P	LAY																				
SKY	5		1000	135	327	.413	20	66	.303	135	327	.413	20	66	.303	88	106	53	77	25	412	82.4
DREAM	5	-	1000	165	335	.493	22	63	.349	165	335	.493	22	63	.349	101	104	41	85	20	422	84.4

### ATLANTA VS. SKY: 2010 SEASON SERIES (2-3)

				FIE	LD GOA	LS	3-1	POINT F	G	FRE	E THRO	OWS	R	EBOUN	DS							
PLAYER	G	GS	MIN	FG	FGA	PCT	FG	FGA	<b>PCT</b>	FT	FTA	PCT	<b>OFF</b>	DEF	TOT	<b>AST</b>	PF	STL	<b>TO</b>	BLK	PTS	AVG
Castro Marques	5	5	150	38	78	.535	7	18	.389	17	27	.630	4	10	14	13	13	2	17	0	100	20.0
McCoughtry	5	5	129	36	75	.347	2	17	.118	16	21	.762	8	16	24	10	14	6	10	5	70	14.0
de Souza	5	5	135	24	45	.533	0	0	-	6	12	.500	`	32	47	6	15	4	6	3	54	10.8
Lyttle	5	5	125	19	33	.879	0	0	-	13	15	.867	10	18	28	11	16	6	11	5	51	10.2
Price	5	0	82	9	18	.500	0	0	-	14	23	.609	3	10	13	9	2	8	5	0	32	6.4
C. Miller	4	0	46	8	17	.471	2	5	.400	2	2	1.000	1	3	4	10	6	2	5	0	20	5.0
Raven	3	0	35	5	11	.454	3	5	.600	2	2	1.000	1	5	6	4	1	2	1	1	15	5.0
Leuchanka	5	0	53	10	22	.455	1	1	1.000	3	4	.750	9	7	16	3	8	5	9	2	24	4.8
K. Miller	3	0	44	3	11	.273	3	8	.375	5	6	.833	3	2	5	5	6	2	6	0	14	4.7
Lehning	5	5	116	8	11	.533	3	6	.500	3	3	.1000	5	9	14	24	10	2	14	0	22	4.4
Bales	5	0	85	5	14	.385	1	3	.333	9	10	.900	2	12	14	6	13	2	1	4	20	4.0
DREAM	5	-	1000	165	335	.493	22	63	.349	90	125	.720	46	124	185	101	104	41	85	20	422	84.4
SKY	5	_	1000	135	327	.413	20	66	.303	107	147	.728	46	114	160	88	106	53	77	25	412	82.4

# **CONNECTICUT SUN**





#### **CONNECTICUT SUN**

One Mohegan Sun Boulevard Uncasville, CT 06382 Tel: (860) 862-4000 Fax: (860) 862-4010

#### **GENERAL INFORMATION**

Team Colors: White, Red, Orange
Arena: Mohegan Sun Arena (9,518)
TV: Comcast Sports New England
Website: www.ConnecticutSun.com

#### **DIRECTORY**

Chief Executive Officer:

Vice President & General Manager:

Head Coach:

Assistant Coach:

Mike Thibault

Scott Hawk

Media Relations Manager:

Bill Tavares

2011 VS.	CONNECTICUT SUN
Friday   June 10	Chicago vs. Connecticut   7:30 PM
Sunday   June 19	Chicago @ Connecticut   12:00 PM
Thursday   June 23	Chicago vs. Connecticut   7:00 PM
Tuesday   July 26	Chicago vs. Connecticut   7:00 PM
Tuesday   August 9	Chicago @ Connecticut   6:30 PM

# **CONNECTICUT SUN**

### **SKY VS. CONNECTICUT: 2010 SEASON SERIES (2-2)**

				FIE	LD GOA	LS	3-F	POINT F	G	FRE	E THRO	OWS	RI	EBOUN	DS								
<b>PLAYER</b>	G	GS	MIN	FG	FGA	PCT	FG	<b>FGA</b>	<b>PCT</b>	FT	FTA	PCT	<b>OFF</b>	DEF	TOT	<b>AST</b>	PF	STL	TO	BLK	PTS	<b>AVG</b>	
Fowles	4	4	119	27	44	.613	0	0	-	11	15	.733	8	27	35	6	15	4	9	12	65	16.3	
Prince	4	1	101	20	47	.426	6	14	.429	7	10	.700	1	8	9	14	8	10	15	0	53	13.3	
Christon	1	1	25	3	8	.375	1	4	.250	4	4	1.000	0	2	2	4	1	1	0	0	11	11.0	
Perkins	4	4	119	15	38	.395	4	12	.333	4	5	.800	2	8	10	8	10	4	4	0	38	9.5	
Canty	4	4	106	15	29	.517	0	0	.000	6	8	.750	4	8	12	14	9	6	8	1	36	9.0	
Young	3	2	61	8	19	.421	2	3	.667	7	8	.875	3	10	13	7	5	2	6	0	25	8.3	
Bass	4	2	89	13	22	.590	0	1	.000	4	6	.667	7	14	21	7	6	0	3	3	30	7.5	
Thorn	4	0	68	9	17	.529	6	13	.462	6	7	.857	1	6	7	4	1	1	4	1	30	7.5	
Thomas	1	0	11	2	4	.500	0	0	-	0	0	-	1	4	5	0	2	0	0	1	4	4.0	
Kraayeveld	4	2	84	6	22	.272	2	11	.181	0	0	.000	4	8	12	8	8	0	7	0	14	3.5	
Murphy	1	0	4	0	2	.000	0	2	.000	0	0	-	1	0	1	0	0	0	0	0	0	0.0	
Irvin	3	0	13	4	8	.500	0	1	.000	0	0	.000	1	1	2	0	3	0	0	0	0	0.0	
SKY	4	-	800	122	260	.469	21	61	.344	49	63	.778	33	96	129	72	68	28	56	18	306	76.5	
SUN	4		800	119	284	.419	33	89	.371	38	54	.704	46	95	141	65	64	26	52	15	309	77.3	

### **CONNECTICUT VS. SKY: 2010 SEASON SERIES (2-2)**

				FIE	LD GOA	LS	3-1	FG FGA PCT F 2 2 1.000 2			E THR	OWS	R	EBOUN	DS							
PLAYER	G	GS	MIN	FG	<b>FGA</b>	PCT	FG	FGA	PCT	FT	FTA	PCT	<b>OFF</b>	DEF	TOT	<b>AST</b>	PF	STL	TO	BLK	PTS	<b>AVG</b>
Jones	3	3	88	18	30	.600	2	2	1.000	2	4	.500	7	12	19	11	5	1	4	3	40	13.3
Charles	4	4	118	20	50	.400	0	0	.000	9	14	.643	14	25	39	5	11	3	9	6	49	12.3
Montgomery	4	3	116	20	52	.385	8	24	.333	1	2	.500	3	3	6	15	7	9	5	0	49	12.3
Jekabsone-Zogota	3	2	49	12	24	.500	7	15	.467	3	3	1.000	1	3	4	1	6	1	6	0	34	11.3
Lawson	4	4	96	13	32	.407	7	21	.333	2	3	.667	4	10	14	15	5	1	3	0	35	8.8
White	4	0	100	13	33	.393	7	17	.412	1	4	.250	1	8	9	8	9	7	5	0	34	8.5
Walker	4	1	42	7	10	.700	0	1	.000	2	3	.667	3	3	6	3	6	1	7	1	16	4.0
Griffin	4	1	85	2	19	.105	0	3	.000	8	9	.889	7	20	27	5	8	1	6	2	12	3.0
Hightower	2	0	7	1	1	1.000	1	1	1.000	0	0	.000	1	1	2	0	0	0	2	0	3	1.5
Gardin	3	0	40	0	7	.000	0	3	.000	2	2	1.000	0	1	1	0	1	0	0	0	2	0.7
Gruda	3	2	73	13	26	.500	1	2	.500	8	10	.800	5	9	14	2	6	2	5	3	35	11.7
SUN	4	-	800	119	284	.419	33	89	.371	38	54	.704	46	95	141	65	64	26	52	15	309	77.3
SKY	4		800	122	260	.469	21	61	.344	49	63	.778	33	96	129	72	68	28	56	18	306	76.5

### **INDIANA FEVER**





#### **INDIANA FEVER**

125 S. Pennsylvania St. Indianapolis, Ind. 46204 Tel: (317) 917-2500 Fax: (602) 917-2799

#### **GENERAL INFORMATION**

Team Colors: Blue, Red, Gold
Arena: Conseco Field House (9,643)
Radio: 1070 The Fan
TV: Fox Sports Indiana
Website: www.FeverBasketball.com

#### **DIRECTORY**

Owner, Chairman: Herbert Simon Chief Operating Officer/GM: Kelly Krauskopf Head Coach: Lin Dunn Garry Kloppenburg, Stephanie White **Assistant Coaches:** Craig Stull Head Athletic Trainer: Ashley Floyd Operations Coordinator: Brittany Hollingsworth Equipment Manager: Director of Media Relations: Kevin Messenger

2011 VS. I	NDIANA FEVER
Saturday   June 4	Chicago @ Indiana   6:00 PM
Thursday   July 21	Chicago @ Indiana   6:00 PM
Sunday   August 7	Chicago vs. Indiana   5:00 PM
Sunday   September 4	Chicago vs. Indiana   5:00 PM

# **INDIANA FEVER**

### SKY VS. INDIANA: 2010 SEASON SERIES (0-5)

					FIE	LD GOA	LS	3-1	POINT F	G	FRE	E THR	ows	R	EBOUN	DS							
PLAYE	R (	G	GS	MIN	FG	<b>FGA</b>	PCT	FG	FGA	PCT	FT	FTA	PCT	<b>OFF</b>	DEF	TOT	<b>AST</b>	PF	STL	TO	BLK	PTS	<b>AVG</b>
Fowles		5	5	174	27	50	.540	0	0	-	22	24	.917	11	36	47	3	11	6	13	8	76	15.2
Murphy		1	0	18	4	8	.500	1	3	.333	3	4	.750	1	1	2	0	1	2	3	0	12	12.0
Kraayeve	ld !	5	3	132	15	37	.405	13	32	.406	15	18	.833	11	25	36	6	10	6	12	4	49	9.8
Prince	Į.	5	0	102	16	38	.421	5	10	.500	11	11	1.000	2	3	5	13	10	7	10	1	48	9.6
Christon	:	2	1	39	6	19	.316	3	9	.333	4	4	1.000	0	5	5	4	7	0	4	0	19	9.5
Canty	Į.	5	5	129	12	30	.400	0	0	-	14	16	.875	2	6	8	10	13	3	11	0	38	7.6
Thorn	Į.	5	0	121	12	32	.375	12	32	.375	2	2	1.000	2	11	13	13	9	2	8	0	33	6.6
Young	Į.	5	3	77	10	30	.333	2	11	.182	6	12	.500	6	5	11	7	7	7	10	0	28	5.6
Bass	Į.	5	2	79	6	10	.600	0	0	-	3	9	.333	3	4	7	2	5	5	7	2	15	3.0
Perkins	Į.	5	5	127	5	41	.114	1	7	.143	2	2	1.000	7	10	17	7	10	8	8	0	13	2.6
Irvin	;	3	1	21	1	5	.200	0	5	.000	2	2	1.000	4	2	6	0	6	1	2	2	4	1.3
Thomas		1	0	6	0	0	-	0	0	-	0	0	-	0	1	1	0	3	0	0	0	0	0.0
SKY	!	5	-	1025	114	300	.382	37	109	.339	84	104	.837	49	109	158	65	92	47	88	17	335	67.0
FEVER	!	5	-	1025	134	301	.446	35	80	.359	65	85	.720	47	112	159	91	103	56	87	19	367	73.4

### INDIANA VS. SKY: 2010 SEASON SERIES (5-0)

				FIE	LD GOA	LS	3-I	FG FGA PCT F 7 11 .636 8 3 8 .375 9			E THRO	OWS	R	EBOUN	DS							
PLAYER	G	GS	MIN	FG	FGA	PCT	FG	<b>FGA</b>	PCT	FT	FTA	PCT	<b>OFF</b>	DEF	TOT	<b>AST</b>	PF	STL	T0	BLK	PTS	AVG
T. Catchings	5	5	155	31	60	.516	7	11	.636	8	13	.615	7	23	30	18	9	11	15	6	77	15.4
Murphy	4	0	74	14	27	.519	3	8	.375	9	11	.818	5	16	21	11	7	3	5	0	40	10.0
January	5	3	116	12	30	.400	5	11	.455	14	17	.824	3	8	11	15	13	7	14	1	43	8.6
Douglas	5	5	147	14	39	.359	7	20	.350	5	6	.833	3	10	13	21	6	10	14	2	40	8.0
Sutton-Brown	5	5	134	11	35	.314	0	0	-	12	14	.857	11	20	31	6	15	10	11	5	34	6.8
E. Hoffman	5	5	110	12	36	.333	5	10	.500	0	1	.000	7	13	20	6	11	3	8	2	29	5.8
Morris	3	0	37	7	10	.700	3	6	.500	0	0	-	0	3	3	4	5	1	4	1	17	5.7
Bevilaqua	5	2	94	9	22	.409	5	12	.417	5	8	.625	2	5	7	3	12	8	4	0	27	5.4
Moore	5	0	73	10	19	.526	0	0	-	5	5	1.000	6	6	12	2	11	2	5	2	25	5.0
Zellous	2	0	22	4	7	.571	0	1	.000	2	2	1.000	1	3	4	1	1	0	2	0	10	5.0
Davenport	5	0	44	9	11	.818	0	0	-	5	8	.625	2	4	6	3	13	1	4	0	23	4.6
Cheek	1	0	8	1	3	.333	0	1	.000	0	0	-	0	0	0	1	0	0	1	0	2	2.0
Quigley	1	0	8	0	2	.000	0	0	-	0	0	-	0	1	1	0	0	0	0	0	0	0.0
FEVER	5	-	1025	134	301	.446	35	80	.359	65	85	.720	47	112	159	91	103	56	87	19	367	73.4
SKY	5		1025	114	300	.382	37	109	.339	84	104	.837	49	109	158	65	92	47	88	17	335	67.0

### **LOS ANGELES SPARKS**





#### **LOS ANGELES SPARKS**

865 S. Figueroa Street, Suite 104 Los Angeles, CA 90017 Tel: (213) 929-1300

Fax: (213) 929-1325

#### **GENERAL INFORMATION**

Team Colors: Purple, Yellow, Teal
Arena: Staples Center
TV: Fox Sports Prime Ticket
Website: www.LASparks.com

#### **DIRECTORY**

Owner: Carla Christofferson Kathy Goodman Owner: President: Mike Levy Penny Toler Vice President / General Manager: Vice President, Marketing Partnerships: Diana Imhoff Head Coach: Jennifer Gillom Assistant Coach: Sandy Brondello Joe Bryant Assistant Coach: Thomas Archie Equipment Manager: Courtney Watson Athletic Trainer: Video Coordinator: Michael McIntyre Executive Assistant / Office Manager: Angela Bryant Director, Communications: Ben Alkaly Coordinator, Media Relations: Patrick Hayes

#### **2011 VS. LOS ANGELES SPARKS**

Saturday | July 30 Chicago vs. Los Angeles | 7:00 PM

Saturday | September 10 Chicago @ Los Angeles | 9:30 PM

# **LOS ANGELES SPARKS**

### **SKY VS. LOS ANGELES: 2010 SEASON SERIES (1-1)**

				FIE	LD GOA	LS	3-I	POINT F	G	FRE	E THRO	WS	RE	BOUN	DS							
<b>PLAYER</b>	G	GS	MIN	FG	<b>FGA</b>	<b>PCT</b>	FG	<b>FGA</b>	<b>PCT</b>	FT	FTA	PCT	<b>OFF</b>	DEF	TOT	<b>AST</b>	PF	STL	TO	BLK	PTS	AVG
Young	2	2	60	10	25	.400	2	5	.400	3	4	.750	2	11	13	2	1	1	3	1	25	12.5
Fowles	2	2	65	9	25	.360	0	0	-	4	6	.667	4	17	21	3	1	2	4	8	22	11.0
Perkins	2	2	55	10	24	.417	2	8	.250	0	0	-	2	3	5	9	5	2	5	2	22	11.0
Bass	2	2	49	8	13	.615	0	0	-	4	7	.571	9	9	18	2	6	0	0	0	20	10.0
Canty	2	2	53	9	20	.450	0	0	-	2	5	.400	4	1	5	10	5	0	2	1	20	10.0
Thorn	2	0	36	6	10	.600	6	9	.667	0	0	-	0	3	3	6	5	0	1	0	18	9.0
Prince	2	0	28	6	15	.400	2	5	.400	0	2	.000	0	2	2	4	1	2	3	0	14	7.0
Murphy	1	0	9	2	2	1.000	1	1	1.000	0	0	-	0	1	1	2	0	0	2	0	5	5.0
Kraayeveld	2	0	30	3	5	.600	3	4	.750	0	0	-	1	4	5	2	2	1	1	0	9	4.5
Thomas	2	0	15	1	5	.200	0	0	-	0	0	-	1	2	3	1	1	0	0	0	2	1.0
SKY	2	-	400	64	144	.444	16	32	.500	13	24	.542	23	53	76	41	27	8	21	12	157	78.5
SPARKS	2	-	400	62	134	.463	6	20	.300	20	25	.800	9	45	54	46	32	12	12	10	150	75.0

### **LOS ANGELES VS. SKY: 2010 SEASON SERIES (1-1)**

				FIE	LD GOA	LS	3-	POINT F	G	FRE	E THRO	OWS	R	EBOUN	DS							
PLAYER	G	GS	MIN	FG	<b>FGA</b>	PCT	FG	<b>FGA</b>	PCT	FT	FTA	<b>PCT</b>	<b>OFF</b>	DEF	TOT	<b>AST</b>	PF	STL	TO	BLK	PTS	<b>AVG</b>
Milton-Jones	2	2	72	17	32	.531	1	5	.200	8	9	.889	2	8	10	7	10	1	3	1	43	21.5
Toliver	2	0	37	8	15	.533	1	2	.500	7	8	.875	0	3	3	3	0	1	3	0	24	12.0
Ferdinand-Harris	2	2	66	8	17	.471	1	2	.500	3	4	.750	1	7	8	2	4	1	2	2	20	10.5
Quinn	2	2	67	9	18	.500	2	5	.400	0	0	-	0	6	6	5	2	2	0	1	20	10.0
Wisdon-Hylton	2	1	49	9	18	.500	0	0	-	0	0	-	6	7	13	0	3	3	1	2	18	9.0
Thompson	2	1	32	7	17	.412	1	3	.333	0	0	-	0	3	3	1	4	2	0	1	15	7.5
Penicheiro	2	2	62	4	11	.364	0	1	.000	2	4	.500	0	10	10	24	7	2	2	1	10	4.0
Makango	2	0	8	0	2	.000	0	0	-	0	0	-	0	0	0	0	2	0	1	2	0	0.0
Riley	2	0	8	0	4	.000	0	2	.000	0	0	-	0	1	1	4	0	0	0	0	0	0.0
SPARKS	2	-	400	62	134	.463	6	20	.300	20	25	.800	9	45	54	46	32	12	12	10	150	75.0
SKY	2	-	400	64	144	.444	16	32	.500	13	24	.542	23	53	76	41	27	8	21	12	157	78.5

### MINNESOTA LYNX





#### **MINNESOTA LYNX**

600 First Avenue North Minneapolis, MN 55403 Tel: (612) 673-1600 Fax: (612) 673-8407

#### **GENERAL INFORMATION**

Team Colors: Blue, Green, Silver, Light Blue, Red
Arena: Target Center (9,181)
Radio: KLCI 106.1 FM (BOB 106)
TV: Fox Sports North
Website: www.lynxbasketball.com

#### **DIRECTORY**

Owner: Glen Taylor
Chief Executive Officer: Rob Moor
President: Chris Wright
Chief Operating Officer: Conrad Smith

Basketball Operations:

Executive Vice President: Roger Griffith
Head Coach: Cheryl Reeve
Assistant Coaches: Jim Petersen, Shelley Patterson

Manager of Basketball Operations

and Video; Equipment Manager:

Head Athletic Trainer:

Chuck Barta

Public Relations Coordinator:

Aaron Seehusen

#### **2011 VS. MINNESOTA LYNX**

Friday | August 12 Chicago vs. Minnesota | 7:30 PM

Thursday | September 8 Chicago @ Minnesota | 7:00 PM

# **MINNESOTA LYNX**

### SKY VS. MINNESOTA: 2010 SEASON SERIES (1-1)

				FIE				POINT F	G	FRE	E THRO	ows	R	EBOUN	DS								
<b>PLAYER</b>	G	GS	MIN	FG	<b>FGA</b>	PCT	FG	FGA	PCT	FT	FTA	PCT	<b>OFF</b>	DEF	TOT	<b>AST</b>	PF	STL	TO	BLK	PTS	<b>AVG</b>	
Fowles	2	2	64	10	16	.625	0	0	-	12	15	.800	3	10	13	2	4	1	4	8	32	16.0	
Perkins	2	2	48	10	31	.323	6	16	.375	0	0	-	3	3	6	6	2	3	3	1	26	13.0	
Young	2	1	38	6	13	.462	2	3	.667	5	5	1.000	3	5	8	2	7	0	2	0	19	9.5	
Canty	2	2	55	6	18	.333	0	1	.000	5	5	1.000	1	1	2	10	6	1	4	1	17	8.5	
Irvin	1	0	17	3	4	.750	1	2	.500	0	0	-	2	2	4	0	3	0	1	2	7	7.0	
Christon	1	1	22	2	7	.286	0	4	.000	2	2	1.000	1	2	3	1	2	1	0	0	6	6.0	
Prince	2	0	35	3	15	.200	2	4	.500	4	7	.571	0	3	3	6	2	2	2	1	12	6.0	
Bass	2	1	46	3	9	.333	0	1	.000	5	6	.833	4	8	12	1	2	1	2	1	11	5.5	
Kraayeveld	2	1	32	4	7	.571	3	5	.600	0	0	-	0	3	3	2	5	0	3	1	11	5.5	
Murphy	1	0	24	1	5	.200	1	4	.250	2	2	1.000	2	4	6	1	4	0	2	0	5	5.0	
Thorn	2	0	32	3	9	.333	1	5	.200	0	0	-	1	3	4	4	1	2	2	0	7	3.5	
Thomas	1	0	6	1	1	1.000	0	0	-	0	0	-	2	0	2	1	1	0	1	0	2	2.0	
Olajuwon	1	0	6	0	0	-	0	0	-	0	0	-	0	0	0	0	2	0	0	0	0	0.0	
SKY	2	-	425	52	135	.385	16	45	.356	35	42	.833	22	44	66	36	41	11	26	15	155	77.5	
LYNX	2	-	425	50	130	.385	10	29	.345	35	52	.673	28	44	72	29	47	12	29	7	145	72.5	

### **MINNESOTA VS. SKY: 2010 SEASON SERIES (1-1)**

						LD GOA	LS	3-1	POINT F	-G	FRE	E THRO	)WS	RI	EBOUN	DS								
<b>PLAYER</b>		G	GS	MIN	FG	FGA	PCT	FG	FGA	PCT	FT	FTA	PCT	<b>OFF</b>	DEF	TOT	<b>AST</b>	PF	STL	TO	BLK	PTS	<b>AVG</b>	
Augustus		1	1	42	12	24	.500	2	4	.500	1	2	.500	2	2	4	4	1	2	0	0	27	27.0	
Houston		2	0	50	10	26	.385	4	7	.571	5	8	.625	3	7	10	5	3	0	9	2	29	15.0	
Whalen		2	2	72	9	26	.346	1	4	.250	11	12	.917	4	4	8	9	2	1	4	1	30	15.0	
McCants		1	0	24	4	7	.571	2	4	.500	2	2	1.000	4	1	5	1	4	1	0	1	12	12.0	
Wright		2	2	48	6	16	.375	1	4	.250	3	4	.750	1	6	7	2	5	1	3	0	16	8.0	
Anosike		2	2	71	3	12	.250	0	0	-	6	9	.667	3	12	15	1	8	4	4	2	12	6.0	
Brunson		2	2	47	2	5	.500	0	0	-	4	9	.444	7	8	15	3	8	0	3	0	8	4.0	
Maiga-Ba		2	1	36	3	8	.375	0	1	.000	0	0	-	3	2	5	2	5	0	3	0	6	3.0	
Martinez		1	0	12	0	3	.000	0	3	.000	2	4	.500	0	0	0	1	3	1	1	0	2	2.0	
Hollingswort	h :	2	0	11	1	1	1.000	0	0	-	1	2	.500	0	2	2	0	4	1	0	0	3	1.5	
Hornbuckle		1	0	12	0	2	.000	0	2	.000	0	0	-	1	0	1	1	4	1	2	1	0	0.0	
Mann	DID NO	T PL	.AY																					
Wiggins	DID NO	T PL	.AY																					
LYNX		2	-	425	50	130	.385	10	29	.345	35	52	.673	28	44	72	29	47	12	29	7	145	72.5	
SKY		2		425	52	135	.385	16	45	.356	35	42	.833	22	44	66	36	41	11	26	15	155	77.5	

### **NEW YORK LIBERTY**





#### **NEW YORK LIBERTY**

Madison Square Garden Two Pennsylvania Plaza, 14th Floor New York, NY 10121 Tel: (212) 564-9622 Fax: (212) 465-6250

#### **GENERAL INFORMATION**

Team Colors: Blue, Seafoam Green, Orange & Black Arena: Prudential Center (18,500) TV: MSG Network Website: www. NYLiberty.com

#### **DIRECTORY**

John Whisenant General Manager, Head Coach: Assistant General Manager: Jill Culbertson Monique Ambers, Lady Grooms **Assistant Coaches:** Head Athletic Trainer: Lisa White Kristin Bernert Vice President, Marketing & Operations:

Vice President, Public Relations,

MSG Sports: Stacey Escudero

2011 VS. N	EW YORK LIBERTY
Friday   June 17	Chicago vs. New York   7:30 PM
Sunday   July 10	Chicago @ New York   3:00 PM
Thursday   August 4	Chicago @ New York   11:00 AM
Sunday   August 28	Chicago vs. New York   5:00 PM
Tuesday   August 30	Chicago @ New York   6:00 PM

# **NEW YORK LIBERTY**

### SKY VS. NEW YORK: 2010 SEASON SERIES (0-4)

				FIE	LD GOA	LS	3-I	POINT F	G	FRE	E THR	ows	R	EBOUN	DS								
<b>PLAYER</b>	G	GS	MIN	FG	<b>FGA</b>	PCT	FG	<b>FGA</b>	PCT	FT	FTA	<b>PCT</b>	<b>OFF</b>	DEF	TOT	<b>AST</b>	PF	STL	TO	BLK	PTS	AVG	
Fowles	4	4	136	23	47	.489	0	0	.000	12	18	.667	11	38	49	8	10	3	15	12	58	14.5	
Perkins	4	4	116	22	48	.458	3	18	.167	7	9	.778	4	11	15	10	7	7	3	0	55	13.8	
Canty	4	4	113	15	23	.652	2	5	.400	19	21	.904	5	10	15	15	8	4	11	0	38	9.5	
Prince	4	0	68	12	25	.480	2	6	.333	11	13	.846	0	2	2	8	7	6	8	1	37	9.3	
Kraayeveld	4	2	75	7	20	.350	1	9	.111	4	4	1.000	1	5	6	4	3	1	2	2	19	4.8	
Thorn	4	0	78	6	16	.375	3	7	.429	3	4	.750	3	2	5	5	5	4	5	0	18	4.5	
Young	3	2	58	6	26	.231	1	10	.100	2	4	.500	4	1	5	6	5	3	5	1	15	3.8	
Christon	2	2	49	5	18	.278	3	6	.500	0	0	.000	0	6	6	3	2	0	1	0	13	3.3	
Bass	4	2	60	5	12	.417	0	0	-	2	4	.500	4	4	8	3	2	0	3	3	12	3.0	
Irvin	2	0	16	2	4	.500	0	2	.000	1	1	1.000	0	3	3	0	2	0	0	0	5	1.3	
Olajuwon	2	0	12	2	3	.333	0	0	.000	0	0	.000	0	1	1	0	0	1	2	0	4	1.0	
Thomas	1	0	7	1	1	1.000	0	0	-	1	2	.500	0	1	1	0	2	0	0	0	3	0.8	
SKY	4	•	800	106	243	.436	15	63	.238	62	80	.775	32	84	116	62	53	29	55	19	277	69.3	
LIBERTY	4	-	800	104	219	.475	27	69	.391	51	60	.850	28	93	121	72	66	28	51	17	306	76.5	

### **NEW YORK VS. SKY: 2010 SEASON SERIES (4-0)**

				FIE	LD GOA	LS	3-	POINT F	-G	FRE	E THRO	OWS	R	EBOUN	DS							
PLAYER	G	GS	MIN	FG	FGA	PCT	FG	FGA	PCT	FT	FTA	PCT	<b>OFF</b>	DEF	TOT	<b>AST</b>	PF	STL	TO	BLK	PTS	AVG
Pondexter	4	4	142	27	59	.458	8	18	.444	17	22	.772	1	21	22	19	7	4	8	0	99	24.8
McWilliams-Franklin	4	4	113	20	33	.606	5	8	.625	10	13	.769	11	14	25	5	13	7	6	7	55	13.8
Pierson	2	0	29	6	16	.375	0	0	.000	7	8	.125	2	4	6	2	3	0	4	0	19	9.5
Powell	4	4	89	9	28	.321	7	16	.438	0	0	.000	3	10	13	10	4	3	7	3	25	6.3
McCarville	4	4	103	8	0	.320	0	0	.000	4	4	1.000	4	15	19	5	8	3	5	2	20	5.0
Mitchell	4	4	105	6	23	.261	5	16	.313	2	2	1.000	3	5	8	18	10	5	6	2	19	4.8
Greene	4	0	63	9	17	.529	1	6	.167	0	0	.000	0	8	8	6	6	1	4	1	19	4.8
Carson	4	0	45	7	17	.412	0	3	.000	4	4	1.000	0	4	4	2	4	2	3	1	18	4.5
Jackson	2	0	36	1	4	.250	0	0	.000	7	7	1.000	1	6	7	0	4	2	2	0	9	4.5
Vaughn	4	0	39	7	14	.500	1	1	1.000	0	0	.000	3	3	6	3	5	1	3	1	15	3.8
Spencer	2	0	21	3	6	.500	0	1	.000	0	0	.000	0	3	3	1	0	0	0	0	6	3.0
Blue	1	0	15	1	2	.500	0	0	.000	0	0	.000	0	0	0	1	2	0	3	0	2	2.0
LIBERTY	4	-	800	104	219	.475	27	69	.391	51	60	.850	28	93	121	72	66	28	51	17	306	76.5
SKY	4	-	800	106	243	.436	15	63	.238	62	80	.775	32	84	116	62	53	29	55	19	277	69.3

### **PHOENIX MERCURY**





1201 E. Jefferson St. Phoenix, AZ 85004 Tel: (602) 514-8333 Fax: (602) 379-7540

#### **GENERAL INFORMATION**

Team Colors: Orange, Purple, and Gray
Arena: U.S. Airways Center (9,485)
TV: Fox Sports Arizona
Website: www.PhoenixMercury.com



Managing Partner: Robert Sarver Vice Chairmen: Sam Garvin, Jahm Najafi President and CEO, Phoenix Suns: Rick Welts Executive VP, Finance/Administration: Jim Pitman Ann Meyers Drysdale President and General Manager: COO, Phoenix Mercury: Amber Cox Head Coach: Corey Gaines Julie Hairgrove Assistant Coach: **Bridget Pettis** Director of Basketball Operations: Head Athletic Trainer: Tamara Poole Ben Hadley Strength and Conditioning Coach: Public/Community Relations Director: Lesley Factor Basketball Communications Manager: **Bret Burchard** 



#### **2011 VS. PHOENIX MERCURY**

Saturday | June 25 Chicago vs. Phoenix | 7:00 PM

Friday | July 1 Chicago @ Phoenix | 9:00 PM

# **PHOENIX MERCURY**

### SKY VS. PHOENIX: 2010 SEASON SERIES (1-1)

				FIE	LD GOAI	LS	3-1	POINT F	G	FRE	E THRO	OWS	RI	EBOUN	DS							
PLAYER	G	GS	MIN	FG	FGA	PCT	FG	FGA	PCT	FT	FTA	PCT	<b>OFF</b>	DEF	TOT	<b>AST</b>	PF	STL	TO	BLK	PTS	AVG
Fowles	2	2	64	24	37	.649	0	0	-	11	15	.733	5	17	22	4	2	5	0	3	59	29.5
Price	2	0	49	13	25	.520	1	5	.200	3	4	.750	3	7	10	9	3	2	3	0	30	15.0
Perkins	2	2	44	10	22	.454	5	9	.556	0	0	.000	3	3	6	3	5	2	2	0	25	12.5
Thorn	2	0	37	5	14	.357	3	10	.300	3	3	1.000	2	4	6	9	1	3	7	0	16	8.0
Canty	2	2	48	6	13	.462	0	1	.000	3	10	.300	3	4	7	7	6	4	6	0	15	7.5
Murphy	2	0	24	5	12	.417	3	6	.500	0	0	.000	0	2	2	1	5	2	2	0	13	6.5
Young	2	2	37	4	14	.259	0	1	.000	5	8	.625	5	5	10	6	6	3	3	1	13	6.5
Bass	2	2	48	4	8	.500	0	0	.000	2	3	.667	5	4	9	5	5	1	1	2	10	5.0
Kraayeveld	2	0	32	1	7	.143	1	2	.500	2	2	1.000	0	5	5	1	0	0	0	2	5	2.5
Thomas	2	0	16	0	0	-	0	0	-	1	2	.500	0	3	3	0	3	0	1	0	1	0.5
Christon DID N	IOT P	LAY																				
SKY	2	-	400	72	152	.474	13	34	.382	30	47	.638	26	54	80	45	36	22	25	8	187	93.5
MERCURY	2	-	400	64	134	.478	17	37	.459	34	36	.944	15	52	67	45	40	12	35	9	179	89.5

### PHOENIX VS. SKY: 2010 SEASON SERIES (1-1)

				FIE	LD GOA	LS	3-	POINT F	G	FRE	E THRO	OWS	R	EBOUN	DS							
<b>PLAYER</b>	G	GS	MIN	FG	FGA	PCT	FG	FGA	PCT	FT	FTA	PCT	<b>OFF</b>	DEF	TOT	<b>AST</b>	PF	STL	TO	BLK	PTS	AVG
Taurasi	2	2	71	21	38	.553	8	13	.615	13	13	1.000	2	8	10	16	10	3	10	2	63	31.5
Dupree	2	2	66	13	17	.765	0	0	.000	6	6	1.000	2	7	9	1	7	1	5	2	32	16.0
Taylor	2	2	58	7	19	.368	2	5	.400	9	9	1.000	1	8	9	13	4	3	8	0	25	12.5
Smith	2	2	67	10	24	.417	5	12	.417	0	0	.000	1	12	13	1	6	1	3	2	25	12.5
Johnson	2	2	65	4	12	.333	1	3	.333	4	6	.667	3	8	11	11	6	1	6	1	13	6.5
Bonner	1	0	22	2	5	.400	0	1	.000	2	2	1.000	3	3	6	0	2	1	2	1	6	6.0
Braxton	2	0	25	5	12	.417	0	0	.000	0	0	.000	3	5	8	1	4	1	1	1	10	5.0
Swanier	2	0	11	2	5	.400	1	2	.500	0	0	.000	0	1	1	2	1	0	0	0	5	2.5
Lilley	1	0	14	0	2	.000	0	1	.000	0	0	.000	0	0	0	0	0	1	0	0	0	0.0
Holmes	DID NOT	PLAY																				
Smith	DID NOT	PLAY																				
MERCURY	2	-	400	64	134	.478	17	37	.459	34	36	.944	15	52	67	45	40	12	35	9	179	89.5
SKY	2	-	400	72	152	.474	13	34	.382	30	47	.638	26	54	80	45	36	22	25	8	187	93.5

# **SAN ANTONIO SILVER STARS**



#### **SAN ANTONIO SILVER STARS**

AT&T Center One AT&T Center San Antonio, TX 78219 Tel: (210) 444-5000 Fax: (210) 444-5699

#### **GENERAL INFORMATION**

Team Colors: Silver and Black Arena: AT&T Center (9839) Radio: The Ticket 760 AM TV: FoxSports SouthWest Website: www.SASilverStars.com



#### **DIRECTORY**

Chairman/CEO: Peter Holt
President: Rick Pych
Head Coach and General Manager: Dan Hughes
Assistant Coach: Vickie Johnson
General Manager: Dan Hughes
Head Athletic Trainer: LaTonya Holley
Manager of Public Relations: Lindsey Campbell

### **2011 VS. SAN ANTONIO SILVER STARS**

Tuesday | June 28 Chicago vs. San Antonio | 7:00 PM

Sunday | August 14 Chicago @ San Antonio | 2:00 PM

# **SAN ANTONIO SILVER STARS**

### SKY VS. SAN ANTONIO: 2010 SEASON SERIES (2-0)

PLAVED O OO MI				FIE	LD GOA	LS	3-1	POINT F	G	FRE	E THRO	OWS	RI	EBOUN	DS							
PLAYER	G	GS	MIN	FG	FGA	PCT	FG	FGA	PCT	FT	FTA	PCT	<b>OFF</b>	DEF	TOT	<b>AST</b>	PF	STL	TO	BLK	PTS	AVG
Fowles	2	2	49	16	26	.615	1	1	1.000	4	4	1.000	5	12	17	5	5	1	3	1	37	18.5
Perkins	2	2	57	12	23	.522	1	2	.500	4	4	1.000	2	4	6	4	4	4	1	1	29	14.5
Prince	2	0	37	10	17	.588	1	3	.333	1	1	1.000	4	5	9	7	4	4	1	0	22	11.0
Canty	2	2	43	6	11	.545	0	0	-	3	5	.600	1	2	3	11	5	2	1	1	15	7.5
Thorn	2	0	37	6	15	.400	3	9	.333	0	0	-	0	4	4	3	0	0	1	0	15	7.5
Young	2	2	49	5	11	.454	1	1	1.000	4	7	.571	3	5	8	3	3	1	0	1	15	7.5
Bass	2	2	47	5	10	.500	0	0	-	1	4	.250	5	10	15	4	1	4	3	0	11	5.5
Irvin	1	0	14	2	4	.500	0	0	-	1	2	.500	1	1	2	0	3	0	0	2	5	5.0
Murphy	1	0	14	1	7	.143	0	2	.000	3	4	.750	0	0	0	1	1	0	0	0	5	5.0
Kraayeveld	2	0	29	2	10	.200	1	6	.167	0	0	-	1	1	2	1	0	0	2	1	5	2.5
Thomas	2	0	22	2	4	.500	0	0	-	0	0	-	1	2	3	0	9	0	1	1	4	2.0
Christon DID N	ОТ Р	LAY																				
SKY	2	-	400	67	138	.486	8	24	.333	21	31	.677	23	46	69	39	35	16	13	8	163	81.5
SILVER STARS	2		400	52	110	.473	9	26	.346	20	31	.645	11	46	57	36	28	5	25	7	133	66.5

### SAN ANTONIO VS. SKY: 2010 SEASON SERIES (0-2)

					FIE	LD GOA	LS	3-1	POINT F	G	FRE	E THRO	ows	R	EBOUN	DS							
PLAYER		G	GS	MIN	FG	<b>FGA</b>	<b>PCT</b>	FG	<b>FGA</b>	PCT	FT	FTA	<b>PCT</b>	<b>OFF</b>	DEF	TOT	<b>AST</b>	PF	STL	TO	BLK	PTS	AVG
Hodges		2	1	64	8	17	.471	5	12	.417	2	3	.667	0	5	5	2	4	0	3	3	23	11.5
Young		2	2	62	10	19	.526	2	2	1.000	0	1	.000	2	7	9	9	5	0	8	1	22	11.0
Snow		2	2	48	8	12	.667	0	0	.000	4	6	.667	3	16	19	3	6	2	1	2	20	10.0
Appel		2	0	32	8	13	.615	0	2	.000	4	7	.571	1	8	9	3	3	1	2	1	20	10.0
Holdclaw		2	2	50	7	18	.389	0	2	.000	2	3	.667	2	4	6	3	1	1	3	0	16	8.0
Hammon		2	2	55	7	18	.389	1	2	.500	1	1	1.000	1	4	5	7	5	0	5	0	16	8.0
Darling		2	0	40	1	4	.250	0	1	.000	6	8	.750	0	1	1	6	2	0	1	0	8	4.0
Kelly		2	0	17	2	3	.667	0	0	.000	1	2	.500	1	0	1	0	1	0	1	0	5	2.5
Lawson-Wad	le	2	1	32	1	6	.167	1	5	.200	0	0	.000	1	1	2	3	1	1	1	0	3	1.5
Frazee	DID	NOT P	LAY																				
Quigley	DID	NOT P	LAY																				
Riley	DID	NOT P	LAY																				
SILVER STA	ARS	2	-	400	52	110	.473	9	26	.346	20	31	.645	11	46	57	36	28	5	25	7	133	66.5
SKY		2	-	400	67	138	.486	8	24	.333	21	31	.677	23	46	69	39	35	16	13	8	163	81.5

# **SEATTLE STORM**



#### **SEATTLE STORM**

3421 Thorndyke Ave. W. Seattle, WA 98119

Tel: (206) 217-WNBA (9622) Fax: (206) 281-5817

#### **GENERAL INFORMATION**

Team Colors: Storm Green, Storm Gold, Storm Red, Storm Bronze
Arena: KeyArena at Seattle Center (9,686)
Radio: TBD
TV: TBD
Website: www.stormbasketball.com

#### **DIRECTORY**

Force 10 Hoops L.L.C. Ownership: Dawn Trudeau Chairperson: President & Chief Executive Officer: Karen Bryant Head Coach & Director of Player Personnel: Brian Agler Nancy Darsch Assistant Coach: Jenny Boucek Assistant Coach: Missy Bequette Director of Basketball Operations: Head Athletic Trainer: Tom Spencer Michael Brandenberg Strength & Conditioning Coach: Equipment Manager/Video Coordinator: Danielle Yellam Susan Reid Public Relations Manager:

#### 2011 VS. SEATTLE STORM

Tuesday | July 19 Chicago vs. Seattle | 6:00 PM

Sunday | September 11 Chicago @ Seattle | 8:00 PM

# **SEATTLE STORM**

### SKY VS. SEATTLE: 2010 SEASON SERIES (1-1)


				FIE			3-1	POINT F	G	FRE	E THRO	OWS	R	EBOUN	DS							
<b>PLAYER</b>	G	GS	MIN	FG	FGA	PCT	FG	FGA	PCT	FT	FTA	PCT	<b>OFF</b>	DEF	TOT	<b>AST</b>	PF	STL	TO	BLK	PTS	AVG
Fowles	2	2	62	10	14	.714	0	0	-	12	16	.750	4	9	13	8	1	1	3	4	32	16.0
Prince	2	0	34	8	15	.533	1	3	.333	6	7	.857	0	7	7	3	3	2	3	1	23	11.5
Kraayeveld	2	1	53	6	12	.500	4	7	.571	5	8	.625	3	5	8	2	5	1	2	2	21	10.5
Canty	2	2	45	5	17	.294	0	1	.000	3	4	.750	1	1	2	4	5	1	6	1	13	6.5
Thorn	2	0	30	3	7	.429	3	5	.600	4	4	1.000	1	0	1	2	2	0	2	1	13	6.5
Christon	1	1	26	2	8	.250	0	2	.000	2	2	1.000	1	2	3	1	3	0	0	1	6	6.0
Murphy	1	0	19	2	8	.250	2	5	.400	0	2	.000	1	2	3	1	2	0	1	0	6	6.0
Perkins	2	2	52	5	14	.357	1	3	.333	1	2	.500	2	4	6	2	1	3	2	0	12	6.0
Young	2	1	34	4	12	.333	0	1	.000	4	4	1.000	1	1	2	3	3	3	3	1	12	6.0
Bass	2	1	23	1	5	.200	0	0	-	2	2	1.000	3	5	8	1	1	2	1	1	4	2.0
Thomas	1	0	12	0	1	.000	0	0	-	0	0	-	1	1	2	0	3	0	1	0	0	0.0
Irvin	1	0	6	1	1	1.000	0	0	.000	0	0	.000	1	0	1	0	0	0	2	0	2	2.0
SKY	2	-	400	47	114	.412	11	27	.407	39	51	.765	19	37	56	27	29	13	26	12	144	72.0
STORM	2	-	400	60	140	.429	15	43	.349	20	25	.800	29	42	71	41	44	13	26	8	153	76.5

### **SEATTLE VS. SKY: 2010 SEASON SERIES (1-1)**

				FIE			3-	POINT F	G	FRE	E THRO	ows	R	EBOUN	DS								
PLAYER	G	GS	MIN	FG	<b>FGA</b>	<b>PCT</b>	FG	<b>FGA</b>	PCT	FT	FTA	<b>PCT</b>	<b>OFF</b>	DEF	TOT	<b>AST</b>	PF	STL	TO	BLK	PTS	AVG	
Jackson	2	2	50	11	24	.458	1	7	.143	6	6	1.000	6	9	15	3	8	1	4	1	29	14.5	
Cash	2	2	54	10	21	.476	2	3	.667	6	9	.667	5	6	11	6	4	0	5	1	28	14.0	
Abrosimova	2	0	42	10	21	.476	3	10	.300	3	3	1.000	2		2	4	4	2	2	0	26	13.0	
Little	2	2	42	9	17	.529	1	2	.500	1	2	.500	6	5	11	3	5	3	3	1	20	10.0	
Willingham	2	0	38	7	13	.538	2	3	.667	1	1	1.000	5	6	11	3	6	2	1	0	17	8.5	
Bird	2	2	53	6	13	.462	4	7	.571	0	0	.000	0	4	4	12	1	1	4	0	16	8.0	
Wright	2	2	50	4	15	.267	1	3	.333	1	2	.500	1	4	5	6	5	1	5	0	10	5.0	
Robinson	2	0	21	2	4	.500	0	0	.000	0	0	.000	2	1	3	1	3	1	0	3	4	2.0	
Bishop	2	0	14	1	5	.200	1	4	.250	0	0	.000	1	2	3	1	5	0	0	0	3	1.5	
Lacey	2	0	14	0	4	.000	0	3	.000	2	2	1.000	0	2	2	1	1	0	0	1	0	0.0	
Vesela	2	0	22	0	3	.000	0	1	.000	0	0	.000	1	3	4	1	2	2	2	1	0	0.0	
STORM	2	-	400	60	140	.429	15	43	.349	20	25	.800	29	42	71	41	44	13	26	8	153	76.5	
SKY	2	-	400	47	114	.412	11	27	.407	39	51	.765	19	37	56	27	29	13	26	12	144	72.0	

# **TULSA SHOCK**





#### **TULSA SHOCK**

Williams Center Tower One One West Third Street Suite 1100 Tulsa, OK 74103 Tel: (918) 599-9622

Fax: (918) 599-7729

#### **GENERAL INFORMATION**

Team Colors: Black, Yellow, Red Arena: BOK Center (17,839) Website: www.WNBA.com/shock

#### **DIRECTORY**

President:

Vice President of Broadcasting:

Head Coach & General Manager:

Assistant Coach:

Director of Marketing and

Steve Swetoha

Eric Newendorp

Nolan Richardson

Wayne Stehlik

Johnny Watson

Director of Marketing and Game Entertainment:

Director of Player Personnel: Teresa Edwards
Community Relations Coordinator: Pardeep Toor

### **2011 VS. TULSA SHOCK**

Wednesday | July 13 Chicago vs. Tulsa | 11:30 AM

Thursday | July 28 Chicago @ Tulsa | 7:00 PM

# **TULSA SHOCK**

### SKY VS. TULSA: 2010 SEASON SERIES (1-1)

				FIE	LD GOAI	LS	3-I	POINT F	G	FRE	E THRO	ows	RI	EBOUN	DS							
<b>PLAYER</b>	G	GS	MIN	FG	FGA	PCT	FG	<b>FGA</b>	PCT	FT	FTA	PCT	0FF	DEF	TOT	<b>AST</b>	PF	STL	<b>TO</b>	BLK	PTS	AVG
Fowles	2	2	61	18	26	.692	0	0	-	12	18	.667	5	15	20	1	3	3	9	5	48	24.0
Christon	1	1	26	6	10	.600	4	6	.667	1	2	.500	1	2	3	3	1	0	1	0	17	17.0
Perkins	2	2	45	9	20	.450	4	7	.571	0	0	-	2	1	3	6	1	2	1	0	22	11.0
Young	2	0	20	7	11	.636	2	3	.667	0	0	-	0	3	3	0	2	0	5	0	16	8.0
Bass	2	1	39	5	6	.833	0	0	-	4	4	1.000	3	7	10	3	5	0	4	0	14	7.0
Thorn	2	0	43	5	8	.625	3	5	.600	1	2	.500	0	2	2	7	2	4	3	0	14	7.0
Prince	2	1	51	4	15	.267	1	5	.200	3	6	.500	2	7	9	9	10	7	4	0	12	6.0
Canty	2	2	46	2	6	.333	0	0	-	7	10	.700	2	1	3	11	5	2	3	1	11	5.5
Kraayeveld	2	2	37	2	12	.167	1	5	.200	0	0	-	1	7	8	3	2	3	3	0	5	2.5
Irvin	1	0	7	1	2	.500	0	0	-	0	0	-	0	0	0	1	1	0	0	0	2	2.0
Olajuwon	1	0	6	1	3	.333	0	0	-	0	0	-	3	0	3	0	1	0	0	0	2	2.0
Thomas	1	1	9	1	2	.500	0	0	-	0	0	-	0	2	2	0	3	1	0	0	2	2.0
Murphy	1	0	10	0	1	.000	0	1	.000	1	2	.500	0	1	1	0	1	1	0	0	1	1.0
SKY	2	-	400	61	122	.500	15	32	.469	29	44	.659	19	48	67	44	37	23	33	6	166	83.0
SHOCK	2	-	400	60	134	.448	11	25	.440	23	33	.697	24	39	63	38	31	16	32	4	154	77.0

### TULSA VS. SKY: 2010 SEASON SERIES (1-1)

				FIELD GOALS			3-POINT FG			FREE THROWS			REBOUNDS									
<b>PLAYER</b>	G	GS	MIN	FG	FGA	<b>PCT</b>	FG	<b>FGA</b>	PCT	FT	FTA	<b>PCT</b>	<b>OFF</b>	DEF	TOT	<b>AST</b>	PF	STL	TO	BLK	PTS	AVG
Crossley	2	2	55	13	26	.500	7	12	.583	4	5	.800	1	3	4	6	1	2	3	0	37	18.5
Jackson	1	1	34	7	10	.700	0	0	-	3	4	.750	3	6	9	1	2	3	2	0	17	17.0
Latta	1	1	28	6	10	.600	1	3	.333	1	2	.500	0	3	3	5	2	1	3	0	14	14.0
Pierson	1	0	21	5	13	.385	1	3	.333	3	4	.750	2	0	2	2	2	2	2	0	14	14.0
Robinson	2	1	53	8	22	.364	1	4	.250	6	8	.750	2	1	3	5	3	1	3	0	23	11.5
Holt	1	1	41	5	11	.455	1	2	.500	0	0	-	3	3	6	6	2	1	6	0	11	11.0
Braxton	1	1	24	4	9	.444	0	0	-	0	0	-	4	5	9	0	5	0	2	2	8	8.0
Jones	2	1	32	6	8	.750	0	0	-	2	4	.500	3	3	6	3	3	3	2	1	14	7.0
Black	2	1	49	5	10	.500	0	0	-	0	0	-	4	5	9	0	3	0	2	1	10	5.0
Thompson	1	0	6	0	1	.000	0	0	-	4	6	.667	0	1	1	0	1	0	2	0	4	4.0
Ohlde	1	1	23	1	7	.143	0	0	-	0	0	-	0	4	4	3	3	0	1	0	2	2.0
Brown	1	1	4	0	1	.000	0	0	-	0	0	-	1	2	3	0	0	0	0	0	0	0.0
Lacy	1	1	24	0	4	.000	0	1	.000	0	0	-	1	3	4	7	2	1	3	0	0	0.0
Walker	1	0	6	0	2	.000	0	0	-	0	0	-	0	0	0	0	2	2	1	0	0	0.0
McCants	DID NOT	PLAY				-			-			-										
SHOCK	2		400	60	134	.448	11	25	.440	23	33	.697	24	39	63	38	31	16	32	4	154	77.0
SKY	2		400	61	122	.500	15	32	.469	29	44	.659	19	48	67	44	37	23	33	6	166	83.0

### **WASHINGTON MYSTICS**



#### **WASHINGTON MYSTICS**

601 F. Street NW Washington D.C., 20004 Tel: 202-628-3200

#### **GENERAL INFORMATION**

Team Colors: Blue, Gold, White Arena: Verizon Center (10,100) TV: Comcast SportsNet Website: www.washingtonmystics.com

#### **DIRECTORY**

Monumental Sports & Entertainment Owner: Chairman: Ted Leonsis Sheila C. Johnson President: Chief Operating Officer: Greg Bibb Ketsia Colimon Vice President, Communications: Head Coach/General Manager: Trudi Lacey Assistant Coach: Marianne Stanley Laurie Byrd Assistant Coach: Navin Hettiarachchi Head Athletic Trainer: Basketball Operations Coordinator: Sheila Robinson

### **2011 VS. WASHINGTON MYSTICS**

Saturday   June 11	Chicago @ Washington   6:00 PM
Tuesday   June 5	Chicago vs. Washington   7:00 PM
Saturday   August 20	Chicago @ Washington   6:00 PM
Friday   August 26	Chicago vs. Washington   7:30 PM

# **WASHINGTON MYSTICS**

### **SKY VS. CONNECTICUT: 2010 SEASON SERIES (2-2)**

				FIELD GOALS			3-POINT FG			FREE THROWS			RI	EBOUN	DS							
<b>PLAYER</b>	G	GS	MIN	FG	FGA	PCT	FG	FGA	PCT	FT	FTA	PCT	<b>OFF</b>	DEF	TOT	AST	PF	STL	T0	BLK	PTS	AVG
Fowles	4	4	132	27	42	.642	0	0	-	15	18	.833	1	22	23	4	13	4	11	13	69	17.2
Perkins	4	4	135	24	49	.489	5	12	.417	6	7	.857	2	5	7	14	7	11	6	0	59	14.8
Canty	4	4	112	16	33	.484	0	2	.000	15	19	.789	4	6	10	12	11	4	10	1	47	11.8
Prince	4	0	76	7	26	.269	1	6	.167	15	16	.938	0	5	5	6	6	3	5	1	30	7.5
Kraayeveld	4	3	111	9	21	.429	3	12	.250	2	2	1.000	3	9	12	9	2	4	10	3	23	5.8
Thorn	4	0	96	6	19	.316	4	11	.363	4	4	1.000	0	8	8	11	6	3	7	0	20	5.0
Young	4	3	77	7	22	.318	1	5	.200	3	7	.429	2	8	10	3	11	2	4	0	18	4.5
Bass	4	1	45	5	9	.556	0	0	-	1	1	1.000	4	3	7	2	6	1	4	1	11	2.8
Irvin	3	0	23	1	4	.250	0	1	.000	0	2	.000	0	3	3	2	7	1	3	0	2	0.7
Christon	1	1	4	0	0	-	0	0	-	0	0	-	0	0	0	0	2	0	1	0	0	0.0
Olajuwon	1	0	4	0	0	-	0	0	-	0	0	-	0	0	0	0	0	0	0	0	0	0.0
Thomas	1	0	7	0	1	.000	0	1	.000	0	0	-	0	3	3	0	3	0	2	0	0	0.0
SKY	4	-	825	102	226	.451	14	50	.280	61	76	.803	16	72	88	63	74	33	63	19	279	69.8
MYSTICS	4	-	825	108	251	.430	23	68	.338	52	72	.722	40	98	138	57	80	34	66	4	291	72.8

### **WASHINGTON VS. SKY: 2010 SEASON SERIES (2-2)**

				FIELD GOALS			3-POINT FG			FREE THROWS			R									
<b>PLAYER</b>	G	GS	MIN	FG	FGA	PCT	FG	FGA	PCT	FT	FTA	<b>PCT</b>	<b>OFF</b>	DEF	TOT	<b>AST</b>	PF	STL	TO	BLK	PTS	AVG
Harding	4	4	150	20	45	.444	5	13	.385	7	16	.438	2	12	14	20	5	9	13	1	52	13.0
Langhorne	4	4	142	22	39	.564	0	0	.000	8	9	.889	12	28	40	5	11	0	14	0	52	13.0
Currie	4	4	112	13	37	.351	5	12	.417	14	17	.824	10	18	28	10	14	5	13	1	45	11.3
Ajavon	4	0	76	14	37	.378	2	12	.167	6	8	.750	1	7	8	4	8	8	5	0	36	9.0
Smith	4	4	119	14	40	.350	6	21	.286	2	4	.500	2	5	7	9	10	3	7	0	36	9.0
Sanford	4	4	91	12	24	.500	0	0	-	4	6	.667	8	13	21	3	18	3	7	2	28	7.0
Coleman	4	0	45	6	14	.429	4	8	.500	5	6	.833	1	5	6	5	2	4	1	0	21	5.3
Melvin	4	0	63	6	12	.500	0	0	-	6	6	1.000	3	8	11	1	9	1	3	0	18	4.5
Houts	4	0	15	1	2	.500	1	2	.500	0	0	-	0	1	1	0	2	1	3	0	3	0.8
Monroe	2	0	11	0	1	.000	0	0	-	0	0	-	1	1	2	0	1	0	0	0	0	0.0
Beard	DID NOT	PLAY																				
MYSTICS	4	-	825	108	251	.430	23	68	.338	52	72	.722	40	98	138	57	80	34	66	4	291	72.8
SKY	4	-	825	102	226	.451	14	50	.280	61	76	.803	16	72	88	63	74	33	63	19	279	69.8

# MEDIA/WNBA INFORMATION

SKY BROADCAST TEAM MEDIA OUTLETS WNBA DIRECTORY/PR CONTACTS

### **SKY** BROADCAST TEAM

# BRENT STOVER PLAY-BY-PLAY



Brent Stover enters his second year on the Sky broadcast team as the play-by-play announcer. Stover moved to Chicago in 2006 after spending six years as a Fox Sports Net anchor in both Pittsburgh, Pennsylvania, and St. Louis, Missouri. He worked for the Big Ten Network as an anchor and reporter where he was the play-by-play announcer since the network's inception in August of 2007. In August of 2010, Stover moved to CBS Sports Network where he calls collegiate football, basketball, and Olympic sports. He has covered Big 12 women's basketball, St. Louis Cardinals games, and the Big 10 Baseball Tournament. A Kansas native, he attended Kansas State where he ran track and cross country while receiving his bachelor's degree in journalism.

# PATRICIA BABCOCK MCGRAW COLOR ANALYST



Patricia Babcock McGraw brings six years of experience, covering the Sky since its inception. Since 1997, she has been a reporter and columnist for the Daily Herald. Each week, she writes a women's sports column that is one of the few of its kind in the country. During basketball season, she is a color and in-studio analyst for women's basketball games on the Big Ten Network. She also is a color analyst for the Illinois girls state high school basketball tournament on the IHSA TV Network. Babcock McGraw is a 1994 graduate of the Medill School of Journalism at Northwestern University, where she played basketball for the Wildcats. Babcock McGraw earned all-Big Ten and academic all-Big Ten honors over the course of her career. A native of Culver, Indiana, Babcock McGraw was Indiana's 1990 Miss Basketball.

### **SKY MEDIA OUTLETS**

#### **NEWSPAPERS**

#### **Chicago Tribune**

435 N Michigan Ave Chicago, IL 60611

Main Number: 312.222.3232 Sports Line: 312.222.3478 Sports Editor: Mike Kellams Sky Beat Writer: Fred Mitchell Chris Hine

#### **Chicago Sun-Times**

350 N Orleans Chicago, IL 60654

Main Number: 312.321.3000 Sports Line: 312.321.2664 Sports Editor: Chris DeLuca Sky Beat Writer: Tina Akouris

#### **Daily Herald**

155 E Algonquin Road Arlington Heights, IL 60006 Main Number: 847.427.4300 Sports Editor: Tom Quinlan

Sky Beat Writer: Patricia Babcock McGraw

#### **WIRE SERVICES**

#### **Associated Press**

10 S Wacker Dr Suite 2500 Chicago, IL 60606

Main Number: 312.920.3620 Sky Beat Writer: Jack McCarthy

#### TELEVISION

#### WBBM-TV (CBS2)

22 W Washington Chicago, IL 60602 Number: 312.202.3601 Sports Line: 312.202.3641 Sports Anchors: Ryan Baker

#### WMAQ-TV (NBC5)

454 N Columbus Dr Chicago, IL 60611

Sports Line: 312.836.5665 Sports Anchor: Mike Adamle

#### WLS-TV (ABC7)

190 N State St Chicago, IL 60601

Sports Line: 312.750.7108 Sports Anchors: Ryan Chiaverini Jim Rose

Megan Mawicke

#### WFLD-TV (FOX)

205 N Michigan Ave Ground Floor Chicago, IL 60601 Sports Line: 312.565.5532

Sports Anchor: Lou Canellis

#### WGN-TV (WGN9)

2501 W Bradley Place Chicago, IL 60618 Sports Line: 773.883.3325 Sports Anchor: Dan Roan

#### **Comcast SportsNet Chicago**

350 North Orleans Street Suite S1-100 Chicago, IL 60654 Sports Line: 312.527.4039 Sports Anchors: Gail Fischer

Sarah Kustok

### **WNBA PR CONTACTS**

#### **EASTERN CONFERENCE**

#### **ATLANTA DREAM**

PR Contact: Tonya Alleyne

Email: tonya.alleyne@atlantadream.net

678-510-7397 (office) 404-693-5181 (cell)

Additional PR Contact: Sprague Paynter

Email: sprague.paynter@atlantadream.net

678-510-7396 (office) 404-561-0421 (cell)

#### **CHICAGO SKY**

PR Contact: Will Steinberg

Email: wsteinberg@chicagosky.net

312-994-5984 (office) 847-840-4867 (cell)

Additional PR Contact: Michelle Henstock

Email: mhenstock@chicagosky.net

312-994-5981 (office) 606-776-1122 (cell)

#### **CONNECTICUT SUN**

PR Contact: Bill Tavares

Email: btavares@connecticutsun.com

860-862-4073 (office) 860-961-0240 (cell)

Additional PR Contact: Jen Hildebrand

Email: jhildebrand@connecticutsun.com

860-862-4087 (office) 860-961-2245 (cell)

#### **INDIANA FEVER**

PR Contact: Kevin Messenger Email: kmessenger@pacers.com

317-917-2844 (office)

317-370-3437 (cell)

Additional PR Contact: Tim Edwards

Email: tedwards@pacers.com

317-917-2853 (office) 317-253-3446 (home)

#### **NEW YORK LIBERTY**

PR Contact: Stacey Escudero

Email: stacey.escudero@thegarden.com

212-465-5902 (office) 917-572-2534 (cell)

#### **WASHINGTON MYSTICS**

PR Contact: Ketsia Colimon

Email: Kcolimon@monumentalsports.com

202-527-7535 (office) 571-235-6305 (cell)

#### **WESTERN CONFERENCE**

#### **LOS ANGELES SPARKS**

888 S. Figueroa St.

Suite 104

Los Angeles, CA 90017

PR Contact: Ben Alkalv

Email: balkaly@la-sparks.com

213-929-1313 (office)

213-929-1325 (office fax)

310-430-8134 (cell)

#### MINNESOTA LYNX

PR Contact: Aaron Seehusen

Email: seehusen@lynxbasketball.com

612-673-1602 (office)

763-350-5550 (cell)

#### PHOENIX MERCURY

PR Contact: Bret Burchard

Email: bburchard@phoenixmercury.com

602-514-8305(office)

602-904-3751 (cell)

Additional PR Contact: Lesley Factor

Email: Ifactor@phoenixmercury.com

602-514-8370 (office) 480-225-5335 (cell)

#### **SAN ANTONIO SILVER STARS**

PR Contact: Lindsey Campbell

210-444-5738 (office) 210-998-9000 (cell)

Email: lcampbell@attcenter.com

PR Contact: Stacey Mitch

Email: smitch@attcenter.com

210-444-5604 (office)

210-259-6996 (cell)

#### **SEATTLE STORM**

PR Contact: Carrie Krueger

Email: ckrueger@stormbasketball.com

TBD

#### **TULSA SHOCK**

PR Contact: Pardeep Toor

Email: PToor@tulsashock.net 918-949-9726 (office)

312-576-1120 (cell)

# **2011 WNBA OFFICIATING STAFF**

Sue Blauch #4

Amy Bonner #31

Eric Brewton #55

Denise Brooks #9

Marcus Clayton #25

Byron Jarrett #21

Tom Mauer #45

Matt Myers #37

Brenda Pantoja #43

Michael Price #39

Penny Davis #27 Lamont Simpson #38

Tony Dawkins #24 Billy Smith #35

Maj Forsberg #34 Jeffrey Smith #53

Janetta Graham #40 Kevin Sparrock #49

Tim Greene #46 Clarke Steven #7

Felicia Grinter #44

Roy Gulbeyan #42

Lauren Holtkamp #11

Clarke Steven #7

Angelica Suffren #28

Scott Twardoski #17

Kurt Walker #18

Daryl Humphrey #8 Marissa Whaley #48
Cameron Inouye #13 Jeff Wooten #62

2011 Chicago Sky Media Guide

# ARE YOU GAME?

