





2010 NY LIBERTY SCHEDULE

MAY

| | | | | | | 1 |
|-------------------------|----|-----------------------------|----------------------------|----|-------------------------|----|
| 2 | ന | 4 | 5 WA* 11:30am | 6 | 7 | 8 |
| 9 | 10 | 11 CT* 10:30am | 12 | 13 | 14 | 15 |
| 16 CHI 4pm | 17 | 18 | 19 | 20 | 21 WA 7pm | 22 |
| 23 ATL 4pm | 24 | 25 | 26 | 27 | 28 SAN 8pm | 29 |
| 30 | 31 | | | | | |

JUNE

| | | | 1 | 2 | 3 | 4 CT 7:30pm | 5 IND 7pm |
|---|------------------------|----|----------------------------|----|----|----------------------------|------------------------|
| • | 6 | 7 | 8 CHI 8pm | 9 | 10 | 11 ATL 7:30pm | 12 WA 7pm |
| | 13 | 14 | 15 | 16 | 17 | 18 SEA 7:30pm | 19 |
| | 20 | 21 | 22 MIN 7:30pm | 23 | 24 | 25 TUL 8pm | 26 |
| | 27 CT 4pm | 28 | 29 LA 10:30pm | 30 | | | |

* Pre-Season Game

JOLY

| | | | | | 1 | 2 | 3 PHO 10pm |
|---|-------------------------|----|-------------------------------------|----|-------------------------------|----------------------------|-------------------------|
|) | 4 | 5 | 6 SEA 3pm | 7 | 8 | 9 | 10 All-Star Game |
| | 11 CHI 4pm | 12 | 13 | 14 | 15 WA** ^{12pm} | 16 | 17 |
| | 18 IND 4pm | 19 | 20 E CT 8pm | 21 | 22 | 23 CHI 8:30pm | 24 |
| | 25 ATL 3pm | 26 | 27 E SAN 7:30pm | 28 | 29 | 30 LA 7:30pm | 31 |

| H |
|---|
| S |
| |
| G |
| Þ |
| 4 |

| 1 CT 4pm | 2 | 3 IND 7pm | 4 | 5 | 6 WA 7:30pm | 7 |
|------------------------|-----------|------------------------|---------------|----------------------------|--------------------------|----------------------------|
| 8 MIN 7pm | 9 | 10 | 11 | 12 | 13 ATL 7pm | 14 PHO 7:30pm |
| 15 | 16 | 17 IND 7:30pm | 18 | 19 TUL 7:30pm | 20 WA 7pm | 21 |
| 22 CT 4pm | 23 | 24 | 25 | 26 | 27 | 28 Playoffs Begin |
| 29 | 30 Pla | 31 yoffs thro | 1 ough Sep | 2 tember 20 | 3 Oth | 4 |

** Camp Day





All times are Eastern. Check local listings for TV schedule.

All games marked with 'E' televised on **ESFTI 2**.

All games can be seen via LiveAccess on nyliberty.com







TABLE OF CONTENTS

| WNBA Key Dates3 |
|--|
| Media Guidelines4 |
| 2010 New York Liberty Staff Directory6 |
| |
| EXECUTIVE MANAGEMENT |
| James Dolan11 |
| Hank J. Ratner12 |
| Scott O'Neil |
| |
| BASKETBALL OPERATIONS |
| Carol Blazejowski17 |
| Anne Donovan18 |
| Laurie Byrd/Lisa White19 |
| Catherine Proto/ Dr. Jo Hannafin20 |
| MSG Training Center21 |
| |
| 2010 NEW YORK LIBERTY PLAYERS |
| 2010 Roster |
| Essence Carson |
| Tiffany Jackson |
| Erlana Larkins |
| Janel McCarville 31 |
| Taj McWilliams-Franklin |
| Leilani Mitchell 35 Nicole Powell 36 |
| Cappie Pondexter |
| Sidney Spencer |
| Kia Vaughn41 |
| Kalana Greene/Ashley Houts |
| |
| |
| Cory Montgomery |
| Cory Montgomery |
| 2009 SEASON IN REVIEW |
| 2009 SEASON IN REVIEW 2009 Game-by-Game Recaps 45 |
| ZOO9 SEASON IN REVIEW 2009 Game-by-Game Recaps 45 2009 Team Highs/Lows 50 |
| Cory Montgomery |
| Cory Montgomery 43 2009 SEASON IN REVIEW 2009 Game-by-Game Recaps 45 2009 Team Highs/Lows 50 2009 Individual Highs 51 2009 Final Team Statistics 51 |
| Cory Montgomery 43 2009 SEASON IN REVIEW 2009 Game-by-Game Recaps 45 2009 Team Highs/Lows 50 2009 Individual Highs 51 2009 Final Team Statistics 51 2009 Win/Loss Breakdown 52 |
| Cory Montgomery 43 2009 SEASON IN REVIEW 2009 Game-by-Game Recaps 45 2009 Team Highs/Lows 50 2009 Individual Highs 51 2009 Final Team Statistics 51 |
| Cory Montgomery 43 2009 SEASON IN REVIEW 2009 Game-by-Game Recaps 45 2009 Team Highs/Lows 50 2009 Individual Highs 51 2009 Final Team Statistics 51 2009 Win/Loss Breakdown 52 2009 Miscellaneous Statistics 53 |
| Cory Montgomery 43 2009 SEASON IN REVIEW 2009 Game-by-Game Recaps 45 2009 Team Highs/Lows 50 2009 Individual Highs 51 2009 Final Team Statistics 51 2009 Win/Loss Breakdown 52 2009 Miscellaneous Statistics 53 ALL-TIME NEW YORK LIBERTY HISTORY |
| Cory Montgomery 43 2009 SEASON IN REVIEW 2009 Game-by-Game Recaps 45 2009 Team Highs/Lows 50 2009 Individual Highs 51 2009 Final Team Statistics 51 2009 Win/Loss Breakdown 52 2009 Miscellaneous Statistics 53 ALL-TIME NEW YORK LIBERTY HISTORY History of the New York Liberty 55 |
| Cory Montgomery 43 2009 SEASON IN REVIEW 2009 Game-by-Game Recaps 45 2009 Team Highs/Lows 50 2009 Individual Highs 51 2009 Final Team Statistics 51 2009 Win/Loss Breakdown 52 2009 Miscellaneous Statistics 53 ALL-TIME NEW YORK LIBERTY HISTORY History of the New York Liberty 55 Team Chronology 58 |
| Cory Montgomery 43 2009 SEASON IN REVIEW 2009 Game-by-Game Recaps 45 2009 Team Highs/Lows 50 2009 Individual Highs 51 2009 Final Team Statistics 51 2009 Win/Loss Breakdown 52 2009 Miscellaneous Statistics 53 ALL-TIME NEW YORK LIBERTY HISTORY History of the New York Liberty 55 Team Chronology 58 All-Time Roster 64 |
| Cory Montgomery 43 2009 SEASON IN REVIEW 2009 Game-by-Game Recaps 45 2009 Team Highs/Lows 50 2009 Individual Highs 51 2009 Final Team Statistics 51 2009 Win/Loss Breakdown 52 2009 Miscellaneous Statistics 53 ALL-TIME NEW YORK LIBERTY HISTORY History of the New York Liberty 55 Team Chronology 58 All-Time Roster 64 Draft History 71 |
| Cory Montgomery 43 2009 SEASON IN REVIEW 2009 Game-by-Game Recaps 45 2009 Team Highs/Lows 50 2009 Individual Highs 51 2009 Final Team Statistics 51 2009 Win/Loss Breakdown 52 2009 Miscellaneous Statistics 53 ALL-TIME NEW YORK LIBERTY HISTORY History of the New York Liberty 55 Team Chronology 58 All-Time Roster 64 Draft History 71 1997 Game-by-Game Results 72 |
| Cory Montgomery 43 2009 SEASON IN REVIEW 2009 Game-by-Game Recaps 45 2009 Team Highs/Lows 50 2009 Individual Highs 51 2009 Final Team Statistics 51 2009 Win/Loss Breakdown 52 2009 Miscellaneous Statistics 53 ALL-TIME NEW YORK LIBERTY HISTORY History of the New York Liberty 55 Team Chronology 58 All-Time Roster 64 Draft History 71 |
| Cory Montgomery 43 2009 SEASON IN REVIEW 2009 Game-by-Game Recaps 45 2009 Team Highs/Lows 50 2009 Individual Highs 51 2009 Final Team Statistics 51 2009 Win/Loss Breakdown 52 2009 Miscellaneous Statistics 53 ALL-TIME NEW YORK LIBERTY HISTORY History of the New York Liberty 55 Team Chronology 58 All-Time Roster 64 Draft History 71 1997 Game-by-Game Results 72 1998 Game-by-Game Results 73 |
| Cory Montgomery 43 2009 SEASON IN REVIEW 2009 Game-by-Game Recaps 45 2009 Team Highs/Lows 50 2009 Individual Highs 51 2009 Final Team Statistics 51 2009 Win/Loss Breakdown 52 2009 Miscellaneous Statistics 53 ALL-TIME NEW YORK LIBERTY HISTORY History of the New York Liberty 55 Team Chronology 58 All-Time Roster 64 Draft History 71 1997 Game-by-Game Results 72 1998 Game-by-Game Results 73 1999 Game-by-Game Results 74 2000 Game-by-Game Results 75 2001 Game-by-Game Results 75 2001 Game-by-Game Results 76 |
| Cory Montgomery 43 2009 SEASON IN REVIEW 2009 Game-by-Game Recaps 45 2009 Team Highs/Lows 50 2009 Individual Highs 51 2009 Final Team Statistics 51 2009 Win/Loss Breakdown 52 2009 Miscellaneous Statistics 53 ALL-TIME NEW YORK LIBERTY HISTORY History of the New York Liberty 55 Team Chronology 58 All-Time Roster 64 Draft History 71 1997 Game-by-Game Results 72 1998 Game-by-Game Results 73 1999 Game-by-Game Results 74 2000 Game-by-Game Results 75 2001 Game-by-Game Results 76 2002 Game-by-Game Results 76 |
| Cory Montgomery 43 2009 SEASON IN REVIEW 2009 Game-by-Game Recaps 45 2009 Team Highs/Lows 50 2009 Individual Highs 51 2009 Final Team Statistics 51 2009 Win/Loss Breakdown 52 2009 Miscellaneous Statistics 53 ALL-TIME NEW YORK LIBERTY HISTORY History of the New York Liberty 55 Team Chronology 58 All-Time Roster 64 Draft History 71 1997 Game-by-Game Results 72 1998 Game-by-Game Results 73 1999 Game-by-Game Results 74 2000 Game-by-Game Results 75 2001 Game-by-Game Results 76 2002 Game-by-Game Results 77 2003 Game-by-Game Results 77 2003 Game-by-Game Results 77 2003 Game-by-Game Results 78 |
| Cory Montgomery 43 2009 SEASON IN REVIEW 2009 Game-by-Game Recaps 45 2009 Team Highs/Lows 50 2009 Individual Highs 51 2009 Final Team Statistics 51 2009 Win/Loss Breakdown 52 2009 Miscellaneous Statistics 53 ALL-TIME NEW YORK LIBERTY HISTORY History of the New York Liberty 55 Team Chronology 58 All-Time Roster 64 Draft History 71 1997 Game-by-Game Results 72 1998 Game-by-Game Results 73 1999 Game-by-Game Results 74 2000 Game-by-Game Results 75 2001 Game-by-Game Results 76 2002 Game-by-Game Results 77 2003 Game-by-Game Results 78 2004 Game-by-Game Results 78 2004 Game-by-Game Results 78 2004 Game-by-Game Results 79 |
| Cory Montgomery 43 2009 SEASON IN REVIEW 2009 Game-by-Game Recaps 45 2009 Team Highs/Lows 50 2009 Individual Highs 51 2009 Final Team Statistics 51 2009 Win/Loss Breakdown 52 2009 Miscellaneous Statistics 53 ALL-TIME NEW YORK LIBERTY HISTORY History of the New York Liberty 55 Team Chronology 58 All-Time Roster 64 Draft History 71 1997 Game-by-Game Results 72 1998 Game-by-Game Results 73 1999 Game-by-Game Results 74 2000 Game-by-Game Results 75 2001 Game-by-Game Results 76 2002 Game-by-Game Results 77 2003 Game-by-Game Results 78 2004 Game-by-Game Results 78 2005 Game-by-Game Results 79 2005 Game-by-Game Results 80 |
| Cory Montgomery 43 2009 SEASON IN REVIEW 2009 Game-by-Game Recaps 45 2009 Team Highs/Lows 50 2009 Individual Highs 51 2009 Final Team Statistics 51 2009 Win/Loss Breakdown 52 2009 Miscellaneous Statistics 53 ALL-TIME NEW YORK LIBERTY HISTORY History of the New York Liberty 55 Team Chronology 58 All-Time Roster 64 Draft History 71 1997 Game-by-Game Results 72 1998 Game-by-Game Results 73 1999 Game-by-Game Results 74 2000 Game-by-Game Results 75 2001 Game-by-Game Results 76 2002 Game-by-Game Results 78 2004 Game-by-Game Results 78 2005 Game-by-Game Results 79 2005 Game-by-Game Results 80 2006 Game-by-Game Results 80 2006 Game-by-Game Results 81 |
| Cory Montgomery 43 2009 SEASON IN REVIEW 2009 Game-by-Game Recaps 45 2009 Team Highs/Lows 50 2009 Individual Highs 51 2009 Final Team Statistics 51 2009 Win/Loss Breakdown 52 2009 Miscellaneous Statistics 53 ALL-TIME NEW YORK LIBERTY HISTORY History of the New York Liberty 55 Team Chronology 58 All-Time Roster 64 Draft History 71 1997 Game-by-Game Results 73 1998 Game-by-Game Results 73 1999 Game-by-Game Results 74 2000 Game-by-Game Results 75 2001 Game-by-Game Results 76 2002 Game-by-Game Results 78 2004 Game-by-Game Results 78 2005 Game-by-Game Results 79 2005 Game-by-Game Results 80 2006 Game-by-Game Results 81 2007 Game-by-Game Results 81 2007 Game-by-Game Results 82 |
| Cory Montgomery 43 2009 SEASON IN REVIEW 2009 Game-by-Game Recaps 45 2009 Team Highs/Lows 50 2009 Individual Highs 51 2009 Final Team Statistics 51 2009 Win/Loss Breakdown 52 2009 Miscellaneous Statistics 53 ALL-TIME NEW YORK LIBERTY HISTORY History of the New York Liberty 55 Team Chronology 58 All-Time Roster 64 Draft History 71 1997 Game-by-Game Results 73 1998 Game-by-Game Results 73 1999 Game-by-Game Results 74 2001 Game-by-Game Results 75 2002 Game-by-Game Results 76 2003 Game-by-Game Results 78 2004 Game-by-Game Results 79 2005 Game-by-Game Results 80 2006 Game-by-Game Results 81 2007 Game-by-Game Results 82 2008 Game-by-Game Results 83 |
| Cory Montgomery 43 2009 SEASON IN REVIEW 2009 Game-by-Game Recaps 45 2009 Team Highs/Lows 50 2009 Individual Highs 51 2009 Final Team Statistics 51 2009 Win/Loss Breakdown 52 2009 Miscellaneous Statistics 53 ALL-TIME NEW YORK LIBERTY HISTORY History of the New York Liberty 55 Team Chronology 58 All-Time Roster 64 Draft History 71 1997 Game-by-Game Results 72 1998 Game-by-Game Results 73 1999 Game-by-Game Results 74 2001 Game-by-Game Results 75 2002 Game-by-Game Results 76 2002 Game-by-Game Results 78 2004 Game-by-Game Results 78 2005 Game-by-Game Results 80 2006 Game-by-Game Results 81 2007 Game-by-Game Results 82 2008 Game-by-Game Results 83 2009 Game-by-Game Results 83 2009 Game-by-Game Results 84 |
| Cory Montgomery 43 2009 SEASON IN REVIEW 2009 Game-by-Game Recaps 45 2009 Team Highs/Lows 50 2009 Individual Highs 51 2009 Final Team Statistics 51 2009 Win/Loss Breakdown 52 2009 Miscellaneous Statistics 53 ALL-TIME NEW YORK LIBERTY HISTORY History of the New York Liberty 55 Team Chronology 58 All-Time Roster 64 Draft History 71 1997 Game-by-Game Results 73 1998 Game-by-Game Results 73 1999 Game-by-Game Results 74 2001 Game-by-Game Results 75 2002 Game-by-Game Results 76 2003 Game-by-Game Results 78 2004 Game-by-Game Results 79 2005 Game-by-Game Results 80 2006 Game-by-Game Results 81 2007 Game-by-Game Results 82 2008 Game-by-Game Results 83 |

| Jeasonal Leaders Dening Night Rosters All-Time Highs/Lows All-Time Highs/Lows at MSG All-Time Highs/Lows on the Road All-Time Highs/Lows on the Road All-Time Liberty Playoff History All-Time Team Playoff Records All-Time Individual Playoffs Records | |
|--|-------------------|
| Playoff Franchise Leaders | 102 |
| distory of the WNBA | 109 110 111 |
| N THE COMMUNITY Garden of Dreams Maddie Dance Teams VNBA in the Community | 128 129 |
| THE WORLD'S MOST FAMOUS ARENA Madison Square Garden History | 149 |

| Editor | Casey Sherman |
|-----------------------|--|
| | Courtesy of Madison Square Garden |
| Photo Se | rvices, NBA Entertainment/Getty Images |
| Cover Design & Layout | thewatsons |
| Printed By | FLM Graphics |
| Special Thanks To | Lisa McGarry |

All WNBA and team insignia depicted in this publication are the property of the WNBA Properties, Inc., and the respective teams of the WNBA and may be not be reproduced for commercial purposes without prior written consent of the WNBA Properties, Inc.

COPYRIGHT © 2010 NEW YORK LIBERTY



2010 WNBA KEY DATES

| April 8 | WNBA Draft (Secaucus, NJ) |
|--------------|--|
| April 25 | Training Camp Begins |
| April 26 | Media Day |
| April 30 | Pre-Season Games Begin |
| May 12 | Last Possible Date For Pre-Season Games |
| May 14 | Final Roster Cut-Down, 2:00 pm EDT |
| May 15 | Regular Season Begins |
| July 1 | Mid-Season "Cutdown" Date |
| July 10 | WNBA vs. USA Basketball: The Stars at the Sun (Mohegan Sun, CT) |
| July 26 | Trade Deadline, 8:00 pm EDT |
| August 22 | Regular Season Ends |
| August 25 | Playoffs Begin |
| September 21 | Last Possible Finals Date |
| | |

All dates are subject to change

MEDIA GUIDELINES

NEW YORK LIBERTY MEDIA GUIDELINES

Welcome to the 2010 season, the New York Liberty's 14th year as a charter member of the Women's National Basketball Association. In an effort to provide a professional working environment, we have established the following guidelines to assist in your coverage during this season.

IMPORTANT PHONE NUMBERS

| Casey Sherman(2 | 12) 465-6208 (W); (201) 294-1550 (C); casey.sherman@thegarden.com |
|---|---|
| Amy Scheer | (212) 465-6695 (W); amy.scheer@thegarden.com |
| Liberty Communications Office | (212) 465-6256 (P); (212) 465-6250 (F) |
| John Condon Memorial Press Room | (212) 465-6065 (P); (212) 465-6760 (F) |
| Training Center Liberty Communications Office | ce(212) 485-7111 (P); 212-485-7140 (F) |

INQUIRIES/REQUESTS

All inquiries and requests from accredited members of the press should be directed to the attention of Casey Sherman.

CREDENTIALS

Three media credentials are honored for admission to MSG this season: (1) Liberty 2010 season media pass; (2) Liberty 2010 single game pass (good for that specific game only), and (3) 2010 WNBA working media card. NO OTHER CREDENTIALS WILL BE HONORED. Credential requests must be made via e-mail to Casey Sherman from the assigning editor. Requests for single game credentials must be submitted 36 hours prior to game time. Day-of-game requests will not be honored. Radio stations, magazines and weekly newspapers will be accommodated on a space-available basis. When applying for the first time, requests from magazines and weekly newspapers, radio and TV stations must be made on company letterhead and include copies of the publication (if applicable) from the assigning editor. Applying for credentials does not guarantee a confirmation. Those holding season media passes and WNBA season working media cards are required to contact the Communications Office to arrange/reserve seating 24 hours before game time. When working at MSG, it is requested that credentials be worn and displayed at all times.

PHOTOGRAPHERS

Positions for credentialed photographers are located on each baseline. Free-lance photographers will not be credentialed without a certificate of assignment from an established publication. No "roving" passes are issued. Assigned photo positions will be posted in the press workroom. Please do not move from your assigned photo positions during game action. Movement is permitted only during timeouts and breaks. Please shoot only from your assigned position(s) unless cleared to move by a PR representative. Please store all coats and extra equipment in the pressroom and/or workroom. It is requested that all photographers please observe the WNBA's mandatory "Three-Foot Lane" rule. There is NO still photography permitted in either team's locker room.

HEAD COACH AVAILABILITY

Liberty head coach Anne Donovan will conduct her pre-game media availability at home games outside of the Liberty lockerroom 90 minutes before tip-off. Donovan's post-game media availability will take place in the "Multi-Purpose" room, located down the hall past the visitor lockerroom. A multi-box/amplification system will be set up for your use. The visiting head coach will usually conduct a post-game session in the hallway outside the visitor locker room. When circumstances dictate, the "Multi-Purpose" room will be used for the visiting coach. On the road, Donovan will host all pre-game media interviews on the court and all post-game media interviews outside the Liberty locker room.

GAME-DAY INTERVIEWS

Participating radio and TV stations/networks are strongly urged to conduct their game-day interviews at the morning shoot-around, rather than at the arena prior to the game. It is requested that all game-day interviews pertain to that day's/evening's game. All other interviews should be scheduled in advance through the Communications Office.

LOCKERROOMS

Both the Liberty and visitor locker rooms are located at court level (5th floor) on the 33rd Street (player benches) side of MSG. Entering the locker room area from courtside, the Liberty locker room is on the right and the visitor locker room on the left. As per WNBA regulations, the Liberty locker room will be open for a 30-minute period, ending one hour prior to game time (for example, the room will be open from 6:00 p.m. to 6:30 p.m. for a 7:30 p.m. start). The room will re-open within



MEDIA GUIDELINES

10 minutes after the final buzzer and will remain open for a minimum of 30 minutes. Following the 30-minute media access period, locker rooms will be closed for a 20-30 minute period to allow players to shower and dress. The locker rooms may then again be opened to the media. Your cooperation is asked in maintaining a work atmosphere in the locker rooms at all times. Any media members using their credentials to gain locker room access for the purpose of obtaining autographs will have their credentials immediately revoked. It is requested that cell phones be set to vibrate or silent when working at MSG.

PRESSROOM & WORKROOM

The John Condon Memorial Press Room at MSG is located on the first promenade at 33rd Street and 8th Avenue (behind the Liberty bench, one level up). From the press entrance, take the elevator directly to level six. From courtside, the pressroom may be reached by walking through Gate 64 and turning right, or through Gate 65 and turning left. The dining area (hot and cold buffet) opens 90 minutes prior to game time. The press workroom, located behind the dining area, is for the exclusive use of working media filing on deadline. Please confine all social gatherings and conversations to the dining area to maintain a professional atmosphere in the workroom. If you are not filing on deadline, please be professional and vacate the work area. Your \$8.00 contribution to the press room dining service benefits tri-state area children through MSG's Garden of Dreams Foundation. Numerous credit-card telephones are available in the pressroom for visiting media. Due to the quick changeover for other Garden events, all post game stories should be filed from the press workroom and NOT from courtside.

PRESS MATERIALS

Game notes and media guides are available online (via MediaCentral.NBA.com) and in the press workroom beginning two hours prior to game time. For visiting media, early-edition game notes will be delivered to their hotel the day before the game. Running sheets, half-by-half sheets and box scores are distributed during the game and will be available in the press workroom after the game. Post-game quotes, notes and practice information will be distributed in the press workroom as soon as possible after the game.

POST-GAME PRESS MATERIALS

Media needing a final box score and/or post game quotes faxed and/or e-mailed back to their newsrooms when working at MSG should contact a member of the Liberty game night staff before the conclusion of the game.

PRESS ROW

Press seating is located courtside (on the 33rd Street sideline) and in the ramp box located on the 8th Avenue (Liberty bench) end. Visiting team radio is located in the box above Gate 61.

MEDIA ENTRANCE

MSG's press entrance (8 Penn Plaza) is located on the northeast corner of 33rd Street and 8th Avenue. Day-of-game credentials can be picked up there up to two hours prior to game time. Use the press elevator to enter MSG. There is no media parking at MSG, however, there are numerous pay indoor and outdoor parking areas in the immediate vicinity. Taxi service is also available 24 hours a day at various points around the arena.

TELEVISION REGULATIONS

Television stations intending to produce live shots from MSG must inform the Communications Office, along with MSG electricians (212-465-6186) in advance of the game-day. All in-arena taping and live shots must be concluded no later than one hour prior to game time. Any stations or organizations with equipment that is not battery-operated must use MSG electricians for connection to power.

PRACTICES/SHOOT-AROUNDS

All Liberty practices and game-day shoot-arounds take place at the MSG Training Center in Greenburgh, NY, unless otherwise noted. Visiting teams typically host shoot-arounds at MSG. All practice dates and times are subject to change. Members of the media that are interested in covering/assigning either a Liberty or visiting practice/shoot-around should contact the Communications Office in advance to confirm times.

Amy Scheer

Casey Sherman

Vice President, Marketing and Communications

Coordinator, Communications

LIBERTY STAFF DIRECTORY

MADISON SQUARE GARDEN

Two Pennsylvania Plaza New York, NY 10121

MADISON SQUARE GARDEN TRAINING CENTER

711 Old Saw Mill River Road Tarrytown, NY 10591


BUSINESS: (212) 564-WNBA Tickets: (877) WNBATIX

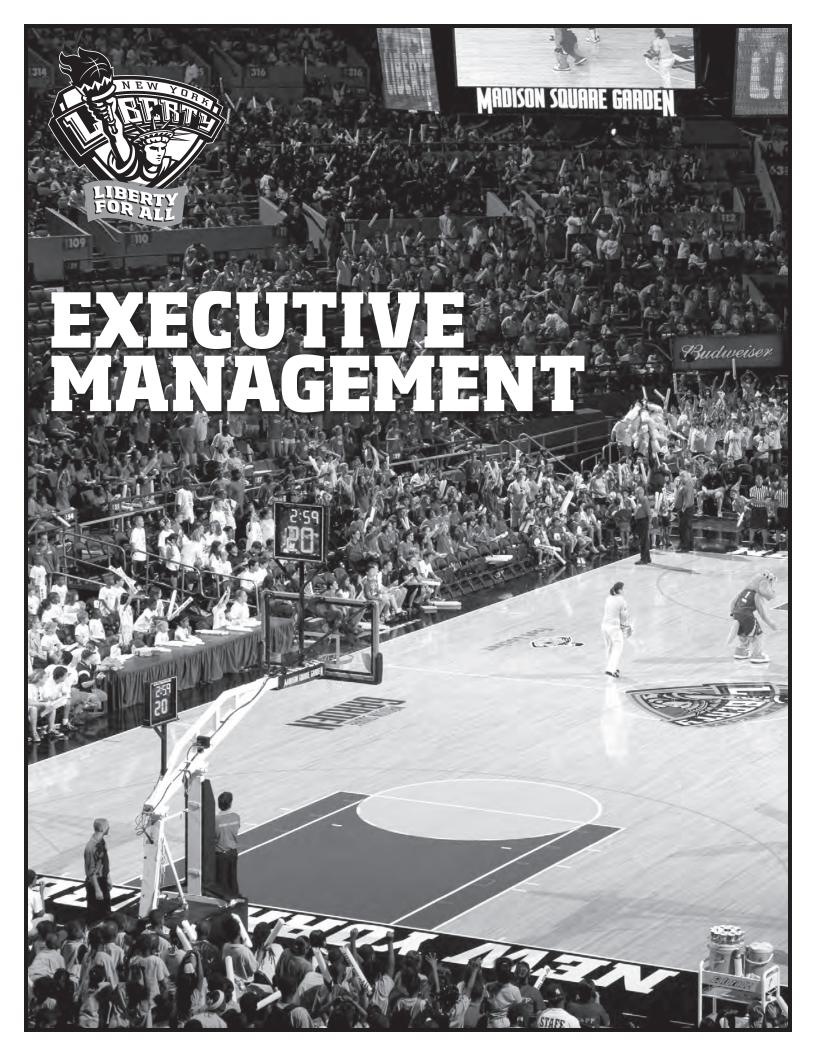
| LIBERTY TEAM EXECUTIVE MANAGEMENT & STAFF | BASKETBALL OPERATIONS |
|--|---|
| Executive Chairman, Madison Square Garden James L. Dolan | Head CoachAnne Donovan |
| President and Chief Executive Officer, Madison Square Garden | Assistant CoachLaurie Byrd |
| Hank J. Ratner | Manager, Scouting & Video OperationsCatherine Proto |
| President, MSG SportsScott O'Neil | Head Athletic Trainer/Manager, Basketball Operations Lisa White |
| President & General Manager, New York Liberty Carol Blazejowski | Equipment Manager Rob Mangan |
| Executive Vice President, | Strength & Conditioning CoachKevin Duffy |
| Business Development & Operations Casey Coffman | Team Physician Dr. Jo A. Hannafin |
| Senior Vice President, Finance & Controller John Cudmore | |
| Senior Vice President, Marketing PartnershipsGreg Elliott | MSG SPORTS MARKETING & COMMUNICATIONS |
| Senior Vice President, Marketing & Tickets SalesHoward Jacobs | Vice President, Event Presentation Shawn Bennett |
| Senior Vice President, Sports Team OperationsMark Piazza | Vice President, Public Relations Stacey Escudero |
| Deputy General Counsel & Senior Vice President, | Vice President, Client ServicesRobert Scolaro |
| Legal & Business Affairs - Team Operations Marc Schoenfeld | Music DirectorRay Castoldi |
| Senior Vice President, Legal & Business Affairs - Sports Operations | Director, Entertainment MarketingMichelle Harris |
| | Directors, Client ServicesShavonne Dargan, Brett Hurwitz |
| Vice President Suites, Premium Seating and ServicesMike Ondrejko | Managers, Client Services Erica Diesel, Joseph DiNapoli, |
| Vice President, | Natasha Eno, Nathan Finkel |
| Marketing & Communications - New York LibertyAmy Scheer | Manager, Event PresentationLauren Trusty |
| Vice President, Sports Team OperationsJason Vogel | Coordinating Producer Faith Astrada |
| Director, Marketing & Ticket Sales | Executive Assistant to President, MSG SportsDenise Schuler |
| Promotions - New York LibertyMelissa Abbe | |
| Coordinator, Communications - New York Liberty Casey Sherman | MSG SPORTS COMMUNITY RELATIONS |
| Senior Account Executive - New York Liberty Megan Myers | & FAN DEVELOPMENT |
| Account Executives - New York LibertyChris Burns, | Vice President, Community Relations & Fan Development |
| Matt Cohen, Anita Levy, Abigail Kruger, Jamie Sparling | Karin Buchholz |
| Fan Development Leader Kym Hampton | Vice President, Community Relations Kerryann Tomlinson |
| Vancou coul na ca poatu | Vice President, Fan Development & Field Marketing Dan Gladstone |
| MADISON SQUARE GARDEN | Community Relations and Field Marketing Specialist Troy Bowers |
| EXECUTIVE MANAGEMENT | Manager, Community Relations Artie Bayes |
| President, MSG MediaMichael Bair | Manager, Fan Development & Field MarketingChris Sloan |
| President, MSG Entertainment | Coordinator, Field MarketingShelly Calem |
| President & General Manager, New York Rangers Glen Sather | |
| President, Basketball Operations, New York Knicks Donnie Walsh | MSG INTERACTIVE |
| Executive Vice President, | Vice President, Interactive Heather Pariseau |
| MSG Sports Bookings & Arena Renovation | Director, Interactive Sports ProgrammingChris Creed |
| Executive Vice President, | Programmer, Editor & Producer, InteractiveRicky Henne |
| Sales Marketing & Strategic Planning | |
| Executive Vice President, Facilities | MSG SPORTS FINANCE |
| Executive Vice President, Administration | Vice President, FinancePatrick McDonough |
| Executive Vice President & Chief Financial Officer.Robert Pollichino | Director, Accounting Donna Arduini |
| Executive Vice President, General Counsel & Secretary | Manager, AccountingDean J. Cannizzo |
| Executive Vice President, CommunicationsBarry Watkins | Staff AccountantsCory Green, Robert Lunetta |
| | Senior Administrative AssistantMaria Kovach |
| Senior Vice President & General Manager, | Accounts Payable CoordinatorDularie Harris |
| MSG InteractiveScott Richman | |



LIBERTY STAFF DIRECTORY

| MSG SPORTS SEASON SUBSCRIPTIONS | CORPORATE HOSPITALITY |
|---|--|
| Vice President, Ticket Sales/Service & Retention Drew Cloud | Director, Premium ServicesLisa Banbury |
| Vice President, Ticket Sales/New BusinessBobby Gallo | Directors, Corporate Entertainment Solutions |
| Vice President, Relocation & Sales Operations Bill Goldstein | Matt Goodman, Sean Downes |
| Manager, New Business DevelopmentStephen Conti | Director, Database & MarketingJulia Holland |
| Senior Account Executives Stephen Cerasoli, James DaSilva | Manager, Suite Sales OperationsMelissa Brennan |
| Account ExecutivesSari Brandwine, Oliver Davis-Urman, | Manager, Suite Services Eileen Costello |
| Keith Doran, Stephanie Groia, Rich Guralinik, | Account Executives, Premier SeatingMelinda Churchville, |
| Zach Peikon, Mark Picardo | Eric Eways, Lydia Tobiasz |
| Director, Season Tickets Service/RetentionJamie Morningstar | Senior Account CoordinatorSteve Elias |
| Managers, Client Relationships Boris Bereza, | Account Coordinators, Premier SeatingLauren Authement, |
| Joel DeCastro, Mandy Flikier, Julie Goraj, Odie Paula, Ashley Turner | Joe Clementi, Eileen Costello |
| Director, Inside Ticket SalesAdam Campbell | |
| Inside Sales Representatives Adam Altwerger, Michael Badala, | GROUP SALES |
| Scott Dello-Iacono, Elan Dweck, Mike Egan, | Vice President Paul Iaconis |
| Adam Goodman, Ed Henry, Joelle Hirsch, Mike Hollis, | Director, Sales & Service |
| Brian Levittan, TJ Mazza, Marc Ohringer, Evan Sahr, | Marketing CoordinatorChris Spina |
| Ben Stein, Atif Stevenson, Robert Tolve, Jason Velez | Manager, Business Development |
| Account CoordinatorMichael Rucker | Account Executives Seth Bettan, Nixon Patterson, |
| Administrative Assistant Diana Pavan | |
| MSG SPORTS MARKETING PARTNERSHIPS | Group Sales Specialists |
| | Ebony Jenkins, Jennifer Kurowsky |
| Vice President, Marketing Partnerships Knicks/LibertyJohn Clark Vice President, Marketing Partnerships Rangers Mark Foxton | Sales Coordinator Daniel Cleff Sales Representatives Adrian Fontenette, Brian Wendth |
| Senior Administrative Assistant, Marketing Partnerships | Sales Specialist |
| Laura Lash | Sales Specialist Reliy Claydoli |
| Sales Managers, Marketing PartnershipsEmil Calcano, | TEAM INFORMATION |
| | Websitenyliberty.com |
| | Facebookfacebook.com/newyorkliberty |
| Sales Coordinators, Marketing PartnershipsBrian Ciccone, | Twitter twitter.com/nyliberty |
| Branden Templeton | Arena Madison Square Garden (19,763) |
| Coordinator, Creative ServicesNicole Marinake | First Liberty game in arenaJune 29, 1997 |
| | , |
| LEGAL & BUSINESS AFFAIRS | |
| Vice President, Legal & Business Affairs - Team & Sports Operations | |
| Jamaal Lesane | |
| | |
| HUMAN RESOURCES | |
| Vice President, Human ResourcesAlan Gershowitz | |
| DENOUATION CRIEC | |
| RENOVATION SALES Sonier Vice Presidents Sales Soan Parrer Den Sketarszak | |
| Senior Vice Presidents, Sales Sean Barror, Ron Skotarczak | |
| Director, Account ManagementLauren Heiser Manager, Account ManagementMichelle LaMothe | |
| Manager, Creative ServicesMelissa Brusca | |
| rianager, Greative Servicesrienssa Di usca | |
| | |









JAMES L. **DOLAN**

Executive Chairman, Madison Square Garden

As executive chairman of Madison Square Garden (MSG), James L. Dolan oversees MSG's many entities, including its world-famous arena complex, professional sports teams, sports and entertainment networks, and historic showplaces. Mr. Dolan also serves as president and chief executive officer of Cablevision Systems Corporation, one of the nation's leading media and entertainment companies.

In his role at MSG, Mr. Dolan is responsible for the company's overall growth strategy and manages all of its operations. He also serves as governor to the National Basketball Association and the National Hockey League on behalf of the New York Knicks and Rangers.

To ensure the standing of MSG's premier venues, Mr. Dolan has taken on a number of renovation projects throughout his tenure. He is currently overseeing a state-of-the-art renovation of MSG that will completely transform the arena's interior. Mr. Dolan was also the catalyst for a restoration of the group's Beacon Theatre, which was renewed to its former grandeur in early 2009. Among his most significant accomplishments as MSG chairman, Mr. Dolan spearheaded a multimillion-dollar restoration of Radio City Music Hall, returning the national landmark and MSG showpiece to its original splendor.

Over the past few years, Mr. Dolan has taken additional steps to expand MSG's entertainment properties. They include the addition of The Chicago Theatre, which was built in 1921 as one of the country's most opulent motion picture houses. MSG also extended its music business, acquiring a minority-equity interest in Front Line Management, the entertainment industry's largest personal music management firm.

Mr. Dolan has led MSG's response to local and national tragedies. He played a principal role in organizing "The Concert For New York City," which generated more than \$35 million in aid for 9/11 victims and heroes, and "From The Big Apple to The Big Easy," which raised nearly \$9 million for Hurricane Katrina relief. Mr. Dolan also supports MSG's ongoing commitment to the community, particularly through the Garden of Dreams Foundation, the non-profit charity that partners with MSG to help children throughout the New York metropolitan area.

In addition to his leadership role at MSG, Mr. Dolan is president and CEO of Cablevision, which served as MSG's corporate parent until February 2010, when the sports and entertainment business became a separate, public company. At Cablevision, Mr. Dolan oversees the company's comprehensive portfolio of advanced, Optimum-branded residential and business telecommunications services, as well as Rainbow Media, a Cablevision subsidiary that manages some of today's most watched and recognized programming networks – AMC, IFC, Sundance Channel, and WE tv. Also under his purview, and serving the New York tri-state area, are the company's local media and programming properties, which include News 12 Networks, MSG Varsity and Newsday, one of the nation's largest daily newspapers. Other entertainment businesses under the Cablevision umbrella include Clearview Cinemas, one of the tri-state area's leading motion picture exhibitors.

Prior to assuming his present posts at Cablevision and MSG, in the early 1990s, Mr. Dolan served as chief executive officer of Rainbow Programming Holdings, Inc. (now Rainbow Media Holdings LLC) where he oversaw all facets of the business. Mr. Dolan began his career with Cablevision in the 1970s and served in a variety of executive positions before overseeing Rainbow.

Mr. Dolan is a member of the board of directors of The Lustgarten Foundation, an organization he helped found in 1998 which today is the nation's largest private supporter of pancreatic cancer research. He also sits on the boards of the NYU Steinhardt Dean's Council and the Breathe Easy Play Hard Foundation. In addition to serving on MSG's board of directors, Mr. Dolan is a member of Cablevision's board of directors and its executive committee.

HANK J. RATNER

President and Chief Executive Officer Madison Square Garden



HANK J. RATNER is President and Chief Executive Officer of Madison Square Garden, which includes renowned performance venues, entertainment properties, professional sports teams and television networks. Mr. Ratner directs the overall growth strategy and day-to-day operations of the business. He also serves as alternate governor to the National Basketball Association and the National Hockey League on behalf of the New York Knicks and Rangers.

MSG's signature assets consist of some of the nation's most popular entertainment and sports properties, including "The World's Most Famous Arena," along with New York's Radio City Music Hall and Beacon Theatre, The Chicago Theatre and the Wang Theatre in Boston. Other MSG entities include the New York Knicks, Rangers and Liberty; MSG Entertainment, a live-entertainment company; MSG and MSG Plus, regional sports and entertainment networks; and Fuse, a national music network.

Most recently, Mr. Ratner led the spin off of Madison Square Garden from Cablevision Systems Corporation and, today, MSG operates as a standalone, public company. He is also spearheading the renovation of MSG, which will transform the arena into a state-of-the-art building that will significantly enhance the experience of customers, marketing partners, athletes and performers. The project will include a dramatically redesigned Seventh Avenue entrance, new seats, improved sightlines, spectacular public concourses and a restoration of the Garden's distinctive and celebrated ceiling. Mr. Ratner served as MSG's Vice Chairman for seven years before being named President and Chief Executive Officer, following MSG's spin off from Cablevision in February 2010. Throughout his tenure, Mr. Ratner has been influential in formulating and implementing strategic direction for MSG. He played a key role in bringing three of the country's landmark showplaces - New York City's legendary Beacon Theatre, the historic Chicago Theatre and the Wang Theatre in Boston - under MSG management. In addition, he helped to secure a multi-year deal between MSG and Cirque du Soleil and developed the strategy of having the company's live music assets work together with Fuse, MSG's national music network.

As Chairman of the Garden of Dreams Foundation, the non-profit that works closely with all areas of Madison Square Garden, Mr. Ratner has been a driving force behind the creation and significant expansion of the charity's programs, enhancing its commitment to make dreams come true for children facing enormous obstacles. Since its inception in 2006, Garden of Dreams has created thousands of once-ina-lifetime experiences at MSG, Radio City Music Hall, the Beacon Theatre and at the MSG Training Center, brightening the lives of more than 135,000 tri-state area children in crisis, and their families.

Mr. Ratner has also been serving as Cablevision Vice Chairman since 2003. In that role, he helps to set corporate direction and strategy for the media and telecommunications company. Prior to serving as MSG and Cablevision vice chairman, Mr. Ratner served as Vice Chairman of Rainbow Media Holdings, the programming subsidiary of Cablevision. At Rainbow, he helped lead the executive management team that has directed AMC, IFC, Bravo, WE tv, Fuse, Lifeskool, News 12 Networks, Rainbow Advertising Sales Corporation and Rainbow Sports Networks.

In 2005, Mr. Ratner led Cablevision's negotiations with Fox to restructure the ownership of assets held by Regional Programming Partners, a partnership between the two companies. This restructuring gave Cablevision, among other benefits, 100 percent ownership of MSG and its properties.

In addition, Mr. Ratner has a long history of managing Cablevision's sports and entertainment programming rights and relationships, as well as its programming development efforts. This included negotiating Rainbow's sale of Bravo to NBC. Mr. Ratner also played a primary role in the agreement between Rainbow and MGM, and the establishment and management of Rainbow's long and fruitful partnership with NBC.

Mr. Ratner joined Cablevision as Assistant General Counsel in 1987. A year later, he moved to Rainbow Media, rising to the position of Rainbow's Chief Operating Officer in 1998. Mr. Ratner was then promoted to Vice Chairman of Rainbow Media in 2002 before being named Vice Chairman of Cablevision in 2002 and MSG in 2003.

Previously, Mr. Ratner was an associate with the law firm of Sullivan & Cromwell. He received a bachelor's degree and doctorate of law with distinction from Emory University.





SCOTT O'NEIL

President, Madison Square Garden Sports

SCOTT O'NEIL was named President, Madison Square Garden Sports in July 2008. In this role, he oversees all aspects of business operations for the three professional sports teams, the New York Knicks, Rangers and Liberty, as well as the Sports Properties area, which includes college basketball, boxing, tennis and all other sports events. He also manages marketing partnerships and suite sales for the soon to be renovated Garden.

Since joining Madison Square Garden, Mr. O'Neil has attracted premier talent from around the sports world to lead the business in establishing an innovative, passionate and results-oriented culture. He has directed a refocused commitment to providing first class service to fans, subscribers and marketing partners, resulting in growth across all areas of the division.


Mr. O'Neil comes to Madison Square Garden from the National Basketball Association, where, as Senior Vice President, he oversaw the league's team marketing and business operations, advising NBA and WNBA teams on ticket sales and service, sponsorship development, and marketing. He also managed the NBA's Canadian business and the NBA Development League. Prior to joining the NBA, he oversaw the launch of HoopsTV, and honed his sales and marketing expertise with the Philadelphia Eagles and New Jersey Nets.

Mr. O'Neil was named to Street and Smith's Sports Business Journal Forty Under 40 Hall of Fame, and was named one of the nation's top marketing executives under 40 by Advertising Age in 2006. He is also a member of Young Presidents' Organization (YPO), a not-for-profit, global network of chief executives connected around the shared mission of becoming better leaders through education and idea exchange.

Mr. O'Neil dedicates his time to working with a number of non-profit organizations, including serving as a Board Member for the Garden of Dreams Foundation, the non-profit charity that works with all areas of Madison Square Garden to "make dreams come true for kids in crisis." In addition, he is on the Advisory Board for the Each One Counts Foundation, and a Board Member for the TRU Foundation.

He holds a degree in Marketing from Villanova University and a M.B.A. from the Harvard Business School.









CAROL BLAZEJOWSKI

President & General Manager 14th Season

With the same tenacity, skill and passion that made her one of basketball's greatest players, Carol Blazejowski has guided the New York Liberty from an impossible dream into a stunning reality, resulting in record crowds and nationwide excitement.

The woman who revolutionized the game as a player has done the same as the guiding force behind one of the WNBA's showpiece franchises – a three-time Eastern Conference Champion with appearances in four WNBA Finals.

With 13 WNBA seasons behind her, Blazejowski, known as Blaze, has shepherded the growth of the "Liberty experience" - a unique combination of competitive basketball and a fun-filled in-arena atmosphere - while remaining focused on one goal: bringing the WNBA Championship to New York.

Assembling the team on the court, of course, is just one of Blaze's numerous responsibilities. From keeping a close eye on game presentation to overseeing the team's marketing and merchandising efforts – including the Liberty and Madison Square Garden's successful hosting of the inaugural WNBA All-Star Game in 1999, again in 2003 and 2006, and The Game at Radio City Music Hall in 2004 and the Liberty's Outdoor Classic in 2008 – exceeding fans expectations is always prominent in her mind.

Blaze's professional career included a 10-year stint with Adidas (1980-90), where she first developed and implemented marketing initiatives for women's sports programs. Her savvy business sense and notable background led her to the NBA league office where she served as the league's Director of Licensing (1990-95) and Director of Women's Basketball Programs (1995-96). Blaze was named the newly formed WNBA's Director of Basketball Development before joining the Liberty as vice president and general manager on January 7, 1997. She was promoted to senior vice president and general manager in 2000, and most recently was named president and general manager in 2008.

During her playing career, Blazejowski earned Kodak All-American honors (1976, 1977, 1978) at Montclair State and was the first winner of the Margaret Wade Trophy as Women's College Player of the Year (1977-78). Blazejowski's on-court heroics earned her enshrinement into the Naismith Memorial Basketball Hall of Fame in Springfield, Massachusetts in 1994, an honor she currently shares with only 18 other women. In 1999, she was also inducted into the Women's Basketball Hall of Fame, along with 26 other pioneers of the women's game.

On September 18, 2003, Blaze reached yet another milestone when she was inducted into the Madison Square Garden Walk of Fame for her 52-point effort against Queens College on March 6, 1977 - which still stands as the men's and women's collegiate scoring record in the current Madison Square Garden. "And remember," says Blaze with a smile, "no three-pointers back then, either!"

Blazejowski resides in Nutley, NJ, with her family: Joyce, Lainey and Luke.

ANNE **DONOVAN**

Head Coach First Season



Anne Donovan is one of the most accomplished female players and coaches in basketball history.

The 2010 WNBA season marks Donovan's first full season as the Liberty's head coach, and her 10th year overall in the league. The Liberty originally hired her as an assistant coach on April 28, 2009. Halfway through the 2009 regular season, Donovan was named the interim head coach on July 31, 2009 and was named head coach on December 3, 2009.

Donovan began her WNBA career as the interim head coach of the expansion Indiana Fever in 2000, followed by head coaching positions with the Charlotte Sting (2001-2002) and the Seattle Storm (2003-2007). She amassed a regular-season record of 93-77 (.547) with four playoff appearances in Seattle, including the 2004 WNBA Championship title. Donovan became the first female coach in WNBA history to reach the 100-win mark with the Storm's victory over Minnesota on August 18, 2005. Her coaching career originated at the collegiate level where she was an assistant at her alma mater Old Dominion (1989-1995) before taking the helm at East Carolina University (1995-1998). She also was the head coach of the Philadelphia Rage in the former American Basketball League (ABL) in 1998.

Donovan owns a remarkable 132-10 (.930) all-time record on the sidelines for USA Basketball. As an assistant coach, she helped the U.S. capture gold at the Olympics in 1998 and 2004. While serving as head coach, she led the 2008 U.S. Women's Senior National Team to gold in Beijing and as a result was chosen with Mike Krzyzewski as co-recipients of the 2008 USA Basketball National Coach of the Year award in early 2009.

As a player, she won gold with the 1984 and 1988 U.S. Olympic Teams, 1983 and 1987 Pan American Games Teams, 1986 World Championship Team and the 1978 and 1979 U.S. Olympic Festival East Teams. A Naismith Award winner and three-time All-American selection at Old Dominion, Donovan was inducted into the Naismith Basketball Hall of Fame in Springfield, MA on May 15, 1995. She was one of the twenty-six inductees in the inaugural class of the Women's Basketball Hall of Fame in June of 1999. Additionally, she is a member of the Virginia Sports Hall of Fame, the Old Dominion Sports Hall of Fame and the CoSIDA Academic All-American Hall of Fame.

Donovan is a native of Ridgewood, New Jersey.

| Sangan | Team | Regu | ılar Seaso | n | Po | Post-Season | | | | |
|--------|------------------|------|------------|------|----|-------------|------|--|--|--|
| Season | leam | W | L | Pct | W | L | Pct. | | | |
| 2000 | Indiana Fever | 9 | 23 | .281 | | | | | | |
| 2001 | Charlotte Sting | 18 | 14 | .562 | 4 | 4 | .500 | | | |
| 2002 | Charlotte Sting | 18 | 14 | .562 | 0 | 2 | .000 | | | |
| 2003 | Seattle Storm | 18 | 16 | .529 | | | | | | |
| 2004 | Seattle Storm | 20 | 14 | .588 | 6 | 2 | .750 | | | |
| 2005 | Seattle Storm | 20 | 14 | .588 | 1 | 2 | .333 | | | |
| 2006 | Seattle Storm | 18 | 16 | .529 | 1 | 2 | .333 | | | |
| 2007 | Seattle Storm | 17 | 17 | .500 | 0 | 2 | .000 | | | |
| 2009 | New York Liberty | 7 | 10 | .411 | | | | | | |
| Totals | | 138 | 128 | .518 | 12 | 14 | .461 | | | |





LAURIE BYRD

Assistant Coach

First Season

The 2010 WNBA season is Laurie Byrd's first full season on the Liberty sidelines, having been named assistant coach on January 5, 2010. Byrd previously served as the interim assistant coach during the second half of the Liberty's 2009 season.

Her main responsibilities include assisting head coach Anne Donovan in player development, game preparation and scouting, in addition to planning practices and individual player workouts.

Prior to joining the New York bench, Byrd served as an assistant coach with the Houston Comets in 2008. In the 2007 season, she was the Comets' director of player personnel, working with Comets head coach and general manager Karleen Thompson in evaluating WNBA personnel, international and developmental league players, as well as college draft prospects. In addition, she helped with team salary cap matters. Byrd served as an assistant coach for three seasons (2003-2005) with the Detroit Shock, including the 2003 WNBA Championship season.

She first entered the coaching ranks at the University of Detroit as an assistant for three seasons (1999-00, 2000-01, 2001-02).

Byrd has an extensive career on the hardwood, playing in the American Basketball League for the San Jose Lasers and Atlanta Glory, as well as the Kentucky Marauders and Chicago Spirits in the Women's Basketball Association. She played seven seasons with numerous basketball clubs in Sweden, Italy, Spain and Switzerland.

The Flint, MI native has received many awards and honors during her career, including an induction into the Eastern Michigan Hall of Fame in 1992 and the AAU Hall of Fame in 1993. In 2003, she was named the Think Detroit Honorary Double Goal Coach of the Year.

Byrd holds a bachelor's degree in education from Eastern Michigan University.



LISA WHITE

Athletic Trainer/Basketball Operations Manager 14th Season

An original member of the Liberty staff, Lisa White is beginning her 14th season as the team's head athletic trainer and 12th year as a full-time staff member.

A Certified Athletic Trainer (ATC), White joined the Liberty for the inaugural 1997 season, while also serving as the head athletic trainer at Adelphi University. In 1999, Lisa's responsibilities were expanded and now include all related basketball operations duties.

As head athletic trainer, White's day-to-day focus is the care and prevention of injuries as well as coordinating rehabilitation programs. She also implements strength and conditioning regimens specifically designed for each individual player.

White's training career began at Adelphi in 1989 as the University's assistant ATC. She was promoted to head ATC in 1991, and continued for the next seven years in that capacity until joining the Liberty full-time. White has also lent her time and expertise to the US Olympic Development Program's Youth Soccer Tours (1994-96) and accompanied the 1997 WNBA Touring Team to Europe.

White earned a BA Degree in Liberal Arts with a concentration in Athletic Training from SUNY Stony Brook in 1987, and completed her education in 1991 with a Master's in Sports Management from Adelphi. As a four-year hoop letter-winner at Stony Brook, White shared backcourt duties with her identical twin sister Michele, tallying 1,283 career points. She was inducted into the school's Athletic Hall of Fame in 1998.

A native of Queens, Lisa is a certified member of the National Athletic Trainers Association and a member of the New York State Athletic Trainers Association. White also served as head Athletic Trainer for the Eastern Conference at the 1999, 2000, 2002 and 2006 WNBA All-Star Games, as well as The Game at Radio City Music Hall in 2004.

CATHERINE PROTO

Manager, Scouting & Video OperationsSeventh Season

The 2010 season marks Catherine Proto's seventh year as the Liberty's manager of scouting and video operations. As part of the Liberty coaching staff, Proto assists in the preparation of practice, team strategies and opponent scouting. She also oversees the development of the team's playbook, coordination of all live advanced scouting, travel, scouting reports and budget. As director of the team's video operations, she handles the taping and breaking down of practice, games and opponent's film, film exchange, development of team and opponent tape breakdown and creation of individual player film. Previously, Proto held the position of assistant video coordinator and advanced scout coordinator during the Liberty's 2002 season and spent two summers (2000, 2001) as an intern in the video operations department.

Prior to joining the Liberty staff, Proto served as the director of basketball operations for the women's basketball team at the University of Rhode Island. She also worked as an intern in the awards and grants department for the Women's Sports Foundation.

Proto graduated from Springfield College in 2001 with a Bachelor of Science degree in sport management, and spent two years as a member of the varsity women's basketball team that won back-to-back NEWMAC Championships (2000-2001, 2001-2002) and made two NCAA Tournament appearances.

She received her Master's degree in physical education in 2002 and is a member of the Women's Basketball Coaches Association (WBCA).

DR. JO A. **HANNAFIN**

Team Physician



Dr. Hannafin is board certified in orthopedic surgery/sports medicine. She is an Attending Orthopedic Surgeon and Director of Orthopedic Research at Hospital for Special Surgery and Professor of Orthopedic Surgery at Weill Medical College of Cornell University. Dr. Hannafin was a USOC physician for the 2004 Olympic Games in Athens, Greece, U.S. team physician at the 2003 Pan American Games in the Dominican Republic, and an event physician at the 1996 Atlanta Olympic Games. Dr. Hannafin was a team physician for the WUSA New York Power from 2000-2003 and an Assistant Team Physician to the NY Mets from 1992-1996. She has been team physician to the U.S. Rowing Team since 1994 and is a member of the FISA Medical Commission. Dr. Hannafin has been repeatedly honored as one of The Best Doctors in America.

Dr. Hannafin earned a Bachelor of Science in Aquatic Biology from Brown University in 1977and completed MD and PhD degrees at Albert Einstein College of Medicine in the Bronx. She completed an orthopaedic surgery residency at Montefiore medical Center and a sports Medicine and shoulder fellowship at the Hospital for Special Surgery. Dr. Hannafin currently resides in Greenwich, CT.



MSG TRAINING CENTER

The Madison Square Garden Training Center, just north of New York City in Westchester County, is the home-away-from-home for the New York Liberty. The facility also houses the New York Knicks and New York Rangers.

The Training Center features amenities such as a Hydro Worx 1000 aquatic therapy pool, a dining room with seating for 40 people and auxiliary locker rooms which can be utilized for visiting teams in need of additional practice time during their stay in New York.

In addition, the state-of-the-art facility houses:

- 1,800 square foot complete cardiovascular and weight room
- · Steam rooms, whirlpool and cold plunge
- Players' lounges with leather sofas, lounge chairs, 42" High Definition Television, pool and ping pong tables and refreshment center
- Gated parking lots located adjacent to a private entrance into the players' lounge
- · Tiered classrooms with high-back theater style seating
- · State of the art video editing rooms
- Coaches' lounge/offices

Additionally, media accommodations include dedicated media rooms with workstations, pre-wired for phone and internet access, an interview room for one-on-one or small group interviews, as well as cabled locations for remote broadcast. The basketball courts and hockey rink are all equipped with dedicated seating for attending media.






OFFICIAL CAME BALL



DOWARDENT DENT





2010 ROSTER

| No. | Player | Pos. | Ht. | Wt. | Birth date | College | Yrs. |
|-----|-------------------------|------|------|-----|------------|--------------------|------|
| 17 | Essence Carson | G | 6-0 | 165 | 07/28/86 | Rutgers '08 | 2 |
| 32 | Kalana Greene | G | 5-10 | 170 | 07/13/87 | Connecticut '10 | R |
| 1 | Ashley Houts | G | 5-6 | 140 | 12/31/87 | Georgia '10 | R |
| 3 | Tiffany Jackson | F | 6-3 | 185 | 04/26/85 | Texas '07 | 3 |
| 2 | Erlana Larkins | F | 6-1 | 210 | 04/02/86 | North Carolina '08 | 2 |
| 4 | Janel McCarville | F | 6-2 | 205 | 11/03/82 | Minnesota '05 | 5 |
| 7 | Taj McWilliams-Franklin | С | 6-2 | 184 | 10/20/70 | St. Edward's '93 | 11 |
| 5 | Leilani Mitchell | G | 5-5 | 130 | 06/15/85 | Utah '08 | 2 |
| 40 | Cory Montgomery | F | 6-2 | 185 | 09/11/87 | Nebraska '10 | R |
| 23 | Cappie Pondexter | G | 5-9 | 160 | 01/07/83 | Rutgers '06 | 4 |
| 14 | Nicole Powell | F | 6-2 | 170 | 06/22/82 | Stanford '04 | 6 |
| 6 | Sidney Spencer | G | 6-3 | 183 | 03/07/85 | Tennessee '07 | 3 |
| 15 | Kia Vaughn | С | 6-4 | 200 | 01/24/87 | Rutgers' 09 | 1 |

Head Coach
Assistant Coach
Athletic Trainer
Manager, Scouting/Video Operations
Strength & Conditioning Coach
Equipment Manager

Anne Donovan (Old Dominion) Laurie Byrd (Eastern Michigan) Lisa White (Stony Brook) Catherine Proto (Springfield) Kevin Duffy (CUNY Brooklyn) Rob Mangan

| HOLD THE | LIBERTY WAS BUILT | |
|----------|--------------------|--|
| HUW I HE | LIBEKT A MW2 BOILT | |

| THE WNDA DIAIL | |
|-----------------|--|
| Essence Carson | First round pick in the 2008 WNBA Draft, 7th overall selection |
| Tiffany Jackson | First round pick in the 2007 WNBA Draft, 5th overall selection |
| Erlana Larkins | First round pick in the 2008 WNBA Draft, 14th overall selection |
| Kia Vaughn | First round pick in the 2009 WNBA Draft, 8th overall selection |
| Kalana Greene | Second round pick in the 2010 WNBA Draft, 13th overall selection |
| Ashley Houts | Second round pick in the 2010 WNBA Draft, 16th overall selection |
| Cory Montgomery | Third round pick in the 2010 WNBA Draft, 25th overall selection |

Free Agents

Taj McWilliams-Franklin Signed as a free agent on April 22, 2010

Trades

Leilani Mitchell Obtained from Phoenix in exchange for New York's 2009 third round Draft pick

Cappie Pondexter Acquired with guard Kelly Mazzante from the Phoenix Mercury. The Liberty sent forwards Shameka Christon and Cath-

rinė Kraayeveld to the Chicago Sky, in exchange New York received Chicago's 2010 2nd round draft pick (#16). Chicago

sent forward Candice Dupree to Phoenix.

Sidney Spencer Acquired from the Los Angeles Sparks in exchange for the Liberty's first round pick in the 2010 WNBA Draft. Los Angeles

has sent the first round pick and forward Raffaella Masciadri to the Minnesota Lynx in exchange for guard Noelle Quinn.

The WNBA Dispersal Draft

Janel McCarville Chosen in the 2007 WNBA Dispersal Draft, 3rd overall selection Nicole Powell Chosen in the 2009 WNBA Dispersal Draft, 1st overall selection





ESSENCE CARSON

Position: Guard/Forward

Height: 6-0

Birthday: 07-28-86 College: Rutgers '08 **Acquired:** Selected in the first round (7th

overall) of the 2008 WNBA Draft **Experience:** 3rd Season

2009: Appeared in 34 games with 34 starts ... Scored 10-plus points 15 times and 20-plus points twice ... Grabbed five or more rebounds three times ... Led the team in scoring six times and rebounds three times ... **SEASON HIGHS**: PTS - 28 (@ DET, 9/10); REB - 8 (@ ATL, 8/01); AST - 4 (ATL, 7/11); BS - 2 (2X, WAS, 9/13); FGM - 11 (@ DET, 9/10); FGA - 18 (2X, @ DET, 9/10); FTM - 5 (DET, 7/02); FTA - 5 (DET, 7/02); MIN - 36 (IND, 9/08).

2008: Appeared in 34 games with 30 starts ... Scored 10-plus points 8 times, led the team in scoring twice and rebounding once ... **PLAYOFFS**: Appeared in and started all six games, averaging 16.8 mpg and 5.7 ppg across the two series ... Scored team and career-high 15 points in decisive Game 3 of Eastern Conference Semi-Finals against Connecticut.

INTERNATIONAL: Prior to the 2010 WNBA season, played for Bourges Basket in France while averaging 10.5 ppg, 5.3 rpg and 3.0 apg in French League play ... Averaged 10.4 ppg 4.8 rpg and 2.0 apg in Euroleague action ... Prior to 2009 WNBA season, competed in Latvia for TTT Riga through the fall, averaging 14.2 ppg, 3.4 rpg and 2.1 apg in 11 games ... In the winter and spring months, joined Umana Venezia in Italy and went on to average 10.6 ppg and 3.6 rpg in seven match-ups ... Gold medalist with 2006 USA FIBA Americas Under-20 Championship team, starting three of four games and averaging 10.5 ppg, 3 rpg and 2.9 spg ... Gold medalist with 2005 FIBA Under-19 World Championship (Tunis, Tunisia) starting all eight games and averaging 5.6 ppg, 2.5 rpg, 2.4 apg and 2.4 spg ... Gold medalist with 2004 U.S. Women's Junior World Championship qualifying team (Mayaguez, Puerto Rico), averaging 8.7 ppg and 3.3 rpg

AS A COLLEGIAN: Graduated 17th on Rutgers' all-time scoring chart and 12th on all-time rebounding list... Averaged 9.5 ppg and 5.3 rpg for career ... Named Big East Defensive Player of the Year for three straight seasons ... Earned All-Big East Second Team in 2008; All-BIG EAST First Team, BIG EAST All-Tournament team honoree, Greensboro Regional All-Tournament Team, Kodak/WBCA Region I All-American, first team Metropolitan Basketball Writers Association selection and preseason Wade Watch list in 2007; Achieved a spot on the All-BIG EAST Second Team and the Metropolitan Basketball Writers Association (MBWA) All-Second Team in 2006; Named to the Metropolitan Basketball Writers Association (MBWA) All-Second Team and a BIG EAST Academic All-Star in 2005.

PERSONAL: Born in Paterson, NJ ... Nickname is E ... Daughter of Stacey Robinson and the late Joseph Carson ... Second of three children ... Plays the piano, bass guitar, drums and saxophone, and produces music off the court ... Favorite singer is Mariah Carey ... Psychology major with a music minor at Rutgers ... Graduated from the Rosa Parks School for Fine and Performing Arts in her hometown, but competed athletically at Paterson Eastside High School ... Was an all-state volleyball player and ran track for the first time in the spring of 2004, winning the state 400-meter title.

| REG | REGULAR SEASON STATISTICS | | | | | | | | | | | | | | |
|--------|---------------------------|----|------|-------|-------|-------|-----|-----|-----|-----|-----|-----|------|------|------|
| Year | G | GS | MPG | FG% | 3P% | FT% | OFF | DEF | RPG | APG | SPG | BPG | TO | PF | PPG |
| 2008 | 34 | 30 | 19.0 | 0.376 | 0.276 | 0.674 | 0.7 | 1.5 | 2.2 | 0.9 | 0.9 | 0.2 | 1.03 | 1.40 | 6.6 |
| 2009 | 34 | 34 | 25.3 | 0.408 | 0.333 | 0.917 | 0.7 | 1.4 | 2.1 | 1.4 | 1.1 | 0.3 | 1.59 | 2.20 | 10.0 |
| Career | 68 | 64 | 22.1 | 0.394 | 0.321 | 0.798 | 0.7 | 1.5 | 2.2 | 1.1 | 1.0 | 0.2 | 1.31 | 1.80 | 8.3 |

| PLAY | PLAYOFF STATISTICS | | | | | | | | | | | | | | |
|--------|--------------------|----|------|-------|-------|-------|-----|-----|-----|-----|-----|-----|------|------|-----|
| Year | G | GS | MPG | FG% | 3P% | FT% | OFF | DEF | RPG | APG | SPG | BPG | TO | PF | PPG |
| 2008 | 6 | 6 | 16.8 | 0.485 | 0.167 | 0.500 | 0.2 | 1.3 | 1.5 | 8.0 | 0.2 | 0.3 | 0.67 | 1.80 | 5.7 |
| Career | 6 | 6 | 16.8 | 0.485 | 0.167 | 0.500 | 0.2 | 1.3 | 1.5 | 0.8 | 0.2 | 0.3 | 0.67 | 1.80 | 5.7 |

| | CAREER HIGHS | | | | |
|---|-----------------------------------|----|-----------|----------------|----------|
|] | Points | 28 | | @ Detroit | 09/10/09 |
|] | Field Goals Made | 11 | | @ Detroit | 09/10/09 |
|] | Field Goals Attempted | 21 | | vs. Indiana | 06/26/08 |
| | Three Point Field Goals Made | 4 | | vs. Sacramento | 07/23/09 |
| | Three Point Field Goals Attempted | 8 | | vs. Sacramento | 07/23/09 |
|] | Free Throws Made | 5 | | vs. Detroit | 07/02/09 |
|] | Free Throws Attempted | 5 | Two Times | vs. Detroit | 07/02/09 |
| - | Offensive Rebounds | 3 | 6 Times | @ Atlanta | 09/04/09 |
|] | Defensive Rebounds | 7 | | vs. Houston | 06/06/08 |
| | Total Rebounds | 8 | Two Times | @ Atlanta | 08/01/09 |
| | Assists | 4 | | vs. Atlanta | 07/11/09 |
| : | Steals | 4 | | vs. Atlanta | 07/11/09 |
|] | Blocks | 2 | 4 Times | vs. Washington | 09/13/09 |
|] | Minutes Played | 46 | | vs. Indiana | 06/26/08 |

| PLAYOFF CAREE | RI | HIGHS | | |
|-----------------------------------|----|-----------|-----------------|----------|
| Points | 15 | | @ Connecticut | 09/22/08 |
| Field Goals Made | 7 | | @ Connecticut | 09/22/08 |
| Field Goals Attempted | 9 | Two Times | vs. Detroit | 09/26/08 |
| Three Point Field Goals Made | 1 | | @. Detroit | 09/22/08 |
| Three Point Field Goals Attempted | 2 | Two Times | @ Connecticut | 09/29/08 |
| Free Throws Made | 1 | | @ Connecticut | 09/20/08 |
| Free Throws Attempted | 1 | Two Times | @ Connecticut | 09/22/08 |
| Offensive Rebounds | 2 | | vs. Detroit | 09/26/08 |
| Defensive Rebounds | 3 | | vs. Connecticut | 09/18/08 |
| Total Rebounds | 4 | | vs. Connecticut | 09/18/08 |
| Assists | 3 | | vs. Detroit | 09/26/08 |
| Steals | 1 | | @ Detroit | 09/29/08 |
| Blocks | 1 | Two Times | @ Connecticut | 09/22/08 |
| Minutes Played | 21 | | vs. Detroit | 09/26/08 |





TIFFANY JACKSON

Position: Forward Height: 6-3

Birthday: 04-26-85 College: Texas '07 **Acquired:** Selected in the first round (5th overall)

of the 2007 WNBA Draft. **Experience:** 4th Season

2009: Appeared in 34 games, with a career-high nine starts ... Earned first career start on July 30 versus Washington ... Led the Liberty in rebounds six times and points once ... Scored in double figures five times ... Collected five or more boards in 12 games ... **SEASON HIGHS:** PTS - 16, (@ CHI, 8/28); REB - 9, (@ IND, 6/27); AST - 3, (ATL, 7/11); STL - 3, (2X, SAC, 7/23); BS - 3, (PHX, 7/26); FGM - 7, (@ CHI, 8/28); FGA - 12, (@ CHI, 8/28); FTM - 5, (@ ATL, 6/21); FTA - 7, (@ ATL, 6/21); MIN - 24, (@ IND, 6/27).

2008: Appeared in first 25 games of the summer, missed the final nine regular season match-ups due to injury ... Scored in double figures eight times, led the team in rebounding nine times and points four times ... Collected five-plus rebounds 17 times ... Was the team's leading rebounder (5.7 rpg) before being sidelined by injury ... **PLAYOFFS:** Did not play in the two series due to injury.

2007: Appeared in all 34 games ... Led team in scoring once and rebounds twice ... Second leading field goal shooter (.416 percent) amongst the league's rookie class ... Shot 57 percent from the free throw line ... PLAYOFFS: Leading reserve scorer and rebounder with 7.7 ppg and 4.3 rpg in three-game series versus the Shock ... Came off the bench to notch first career playoff double-double of 14 points and 10 boards in Game 3.

INTERNATIONAL: Competed for Ramat Hen this past off-season, while averaging a career-best 20 ppg and 11 rpg in Israeli League action ... Finished the 22-game season ranked No. 9 in the League in scoring and No. 4 in rebounding ... Prior to the 2008 WNBA season, played for Challes-Eaux-Basket in France and averaged 30.3 mpg, 13.3 ppg and 7.4 rpg in EuroCup play.

AS A COLLEGIAN: Named an All American and National Player of the Year Candidate in 2007 while averaging 17 ppg and 8.9 rpg ... Honored as Associated Press All-America Honorable Mention, Kodak All-America Honorable Mention, ESPN.com Second Team All-America and First Team All-Big 12 in 2006 ... In 2004, was a finalist for all three National Player of the Year honors (State Farm Wade Trophy, Naismith Award, Wooden Award) along with the U.S. Basketball Writers Association All-America Team, Associated Press All-America Third Team, and Kodak All-America Honorable Mention ... Included as a All-Big 12 First Team and consensus media All-Big 12 First Team pick that season ... Named National Freshman of the Year by ESPN.com and US Basketball Women's Association, All-Big 12 Second Team and Big 12 Freshman of the Year in 2003.

PERSONAL: Born in Longview, TX ... Only daughter to the late Marques Jackson and Josephine Hadnot ... Father played football at Central Oklahoma University ... Ethnic Studies at Texas ... Enjoys fashion, shopping and travel ... If she could have one super power, it would be to see the future ... Pre-game ritual is an order from Chipotle and listening to music ... Favorite singer is Beyonce ... Guiltiest pleasure is gummy bears.

| REG | REGULAR SEASON STATISTICS | | | | | | | | | | | | | | |
|--------|---------------------------|----|------|-------|-------|-------|-----|-----|-----|-----|-----|-----|------|------|-----|
| Year | G | GS | MPG | FG% | 3P% | FT% | OFF | DEF | RPG | APG | SPG | BPG | TO | PF | PPG |
| 2007 | 34 | 0 | 13.9 | 0.416 | 0.000 | 0.570 | 0.9 | 2.1 | 3.1 | 0.6 | 0.7 | 0.3 | 1.44 | 1.90 | 5.1 |
| 2008 | 25 | 0 | 19.8 | 0.516 | 0.000 | 0.630 | 1.9 | 3.8 | 5.7 | 1.0 | 1.0 | 0.3 | 1.92 | 1.80 | 8.3 |
| 2009 | 34 | 9 | 14.6 | 0.450 | 0.000 | 0.719 | 1.0 | 2.4 | 3.4 | 0.7 | 0.6 | 0.4 | 1.26 | 1.60 | 5.3 |
| Career | 93 | 9 | 15.7 | 0.461 | 0.000 | 0.634 | 1.2 | 2.7 | 3.9 | 0.7 | 0.7 | 0.3 | 1.51 | 1.80 | 6.0 |

| PLA | PLAYOFF STATISTICS | | | | | | | | | | | | | | |
|--------|--------------------|----|------|-------|-------|-------|-----|-----|-----|-----|-----|-----|------|------|-----|
| Year | G | GS | MPG | FG% | 3P% | FT% | OFF | DEF | RPG | APG | SPG | BPG | TO | PF | PPG |
| 2007 | 3 | 0 | 14.3 | 0.471 | 0.000 | 0.778 | 1.7 | 2.7 | 4.3 | 1.3 | 0.7 | 0.3 | 2.00 | 1.00 | 7.7 |
| Career | 3 | 0 | 14.3 | 0.471 | 0.000 | 0.778 | 1.7 | 2.7 | 4.3 | 1.3 | 0.7 | 0.3 | 2.00 | 1.00 | 7.7 |

| CAREER HIGHS | | | | |
|-----------------------------------|------|---------|----------------|----------|
| Points | 21 | | vs. Phoenix | 06/22/08 |
| Field Goals Made | 8 | | vs. Phoenix | 06/22/08 |
| Field Goals Attempted | 12 | | @ Chicago | 08/28/09 |
| Three Point Field Goals Made | None | | | |
| Three Point Field Goals Attempted | None | | | |
| Free Throws Made | 6 | | @ Seattle | 07/03/08 |
| Free Throws Attempted | 9 | | @ Chicago | 06/15/07 |
| Offensive Rebounds | 5 | 2 Times | @ Indiana | 06/18/08 |
| Defensive Rebounds | 8 | | vs. Sacramento | 06/08/08 |
| Total Rebounds | 9 | 3 Times | @ Indiana | 06/27/09 |
| Assists | 5 | | vs. Phoenix | 06/03/07 |
| Steals | 3 | 5 Times | vs. Sacramento | 07/23/09 |
| Blocks | 4 | | @ Los Angeles | 06/29/07 |
| Minutes Played | 28 | | @ Indiana | 06/18/08 |

| PLAYOFF CAREE | D LI | ICUC | | |
|-----------------------------------|------|-----------|-------------|----------|
| PLAIUFF CAREE | ПΠ | כחטו | | |
| Points | 14 | | @ Detroit | 08/28/07 |
| Field Goals Made | 6 | | @ Detroit | 08/28/07 |
| Field Goals Attempted | 11 | | @ Detroit | 08/28/07 |
| Three Point Field Goals Made | None | | | |
| Three Point Field Goals Attempted | None | | | |
| Free Throws Made | 4 | | @ Detroit | 08/26/07 |
| Free Throws Attempted | 4 | | @ Detroit | 08/26/07 |
| Offensive Rebounds | 4 | | @ Detroit | 08/28/07 |
| Defensive Rebounds | 6 | | @ Detroit | 08/28/07 |
| Total Rebounds | 10 | | @ Detroit | 08/28/07 |
| Assists | 2 | | @ Detroit | 08/28/07 |
| Steals | 1 | Two Times | @ Detroit | 08/26/07 |
| Blocks | 1 | | vs. Detroit | 08/24/07 |
| Minutes Played | 17 | | @ Detroit | 08/28/07 |

ERLANA LARKINS

Position: Forward Height: 6-1

Birthday: 04-02-86

College: North Carolina '08

Acquired: Selected in the first round (14th overall) of the 2008 WNBA Draft

Experience: 3rd Season



2009: Appeared in 18 games ... Led the team in rebounds once, grabbing a season-high six boards on June 13 at San Antonio and September 8 versus Indiana ... **SEASON HIGHS**: PTS – 9, (WAS, 9/13); REB – 6, (2X, @CT, 9/04); AST – 2, (2X, IND, 9/08); STL – 2, (2X, WAS, 9/13); BS – 1, (3X, WAS, 9/13); FGM – 3, (2X, WAS, 9/13); FGA – 5, (@ATL, 6/21); FTM – 3, (2X, WAS, 9/13); FTA – 4, (3X, WAS, 9/13); MIN – 16, (WAS, 9/13).

2008: Appeared in 27 games ... Led the team in scoring once and rebounding twice ... Scored in double figures four times and collected five or more rebounds in six match-ups ... **PLAYOFFS**: Appeared in all six games and was the leading reserve rebounder, with 4.8 per game across the two series.

AS A COLLEGIAN: Graduated with a career average of 13.7 ppg and 8.3 rpg, while shooting 57.1-percent from the floor ... As a senior, named to State Farm All-America Team, USBWA All-America Team, AP All-America Second Team, ESPN.com All-America Second Team and All-ACC First Team, and earned the 2008 ACC Tournament MVP title ... Became 7th player in ACC history with 1,000 points, 1,000 rebounds, 300 assists, 200 steals and 100 blocks in a career ... Named AP All-America Third Team, All-ACC First Team and to preseason watch lists for the Wooden, Wade and Naismith awards in 2007 ... In 2006, named to Final Four All-Tournament Team, AP All-America honorable mention, Kodak All-America region finalist, All-ACC first team and All-ACC Tournament first team ... Named to All-ACC Second Team, All-ACC, All-ACC Freshman Team, All-ACC Tournament Second Team as UNC won the championship in 2005 ... Selected to the ESPN.com Preseason All-Freshman team.

INTERNATIONAL: Prior to the 2010 WNBA season, competed in Turkey for Mersin, averaging 11.4 ppg and 8.7 rpg through 18 Turkish League games ... In first WNBA off-season, played for Samsun in Turkey, averaging 14.5 ppg and 12 rpg in 20 Turkish league match-ups ... Gold medalist with 2007 USA Basketball Women's Pan Am Games Team (Rio de Janeiro, Brazil), 2006 USA Basketball Under 20 Women's National team at the FIBA Americas Championship (Mexico City), 2005 FIBA Women's U19 World Championship (Tunisia) and 2004 USA Basketball Junior World Championship qualifying team (Puerto Rico).

PERSONAL: Erlana La'Nay Larkins was born in West Palm Beach, FL ... Daughter of Victoria and Earl Larkins ... Majored in sociology and Afro American studies at North Carolina ... Favorite TV shows are Law & Order: SVU and the First 48 ... Dream job is to become a homicide detective ... Guiltiest pleasure is shopping ... Listens to music for her pre-game ritual.

| REG | REGULAR SEASON STATISTICS | | | | | | | | | | | | | | |
|--------|---------------------------|----|------|-------|-------|-------|-----|-----|-----|-----|-----|-----|------|------|-----|
| Year | G | GS | MPG | FG% | 3P% | FT% | OFF | DEF | RPG | APG | SPG | BPG | TO | PF | PPG |
| 2008 | 27 | 0 | 12.4 | 0.511 | 0.000 | 0.589 | 1.4 | 1.3 | 2.7 | 0.7 | 0.4 | 0.3 | 1.30 | 2.00 | 4.8 |
| 2009 | 18 | 0 | 7.6 | 0.424 | 0.000 | 0.696 | 0.6 | 1.1 | 1.7 | 0.4 | 0.5 | 0.2 | 0.89 | 1.10 | 2.4 |
| Career | 45 | 0 | 10.5 | 0.488 | 0.000 | 0.620 | 1.1 | 1.2 | 2.3 | 0.6 | 0.4 | 0.2 | 1.13 | 1.60 | 3.8 |

| PLA | YOF | F STA | TISTIC | :S | | | | | | | | | | | |
|--------|-----|-------|--------|-------|-------|-------|-----|-----|-----|-----|-----|-----|------|------|-----|
| Year | G | GS | MPG | FG% | 3P% | FT% | OFF | DEF | RPG | APG | SPG | BPG | то | PF | PPG |
| 2008 | 6 | 0 | 14.5 | 0.458 | 0.000 | 0.400 | 2.0 | 2.8 | 4.8 | 0.2 | 0.5 | 0.2 | 1.33 | 2.00 | 4.3 |
| Career | 6 | 0 | 14.5 | 0.458 | 0.000 | 0.400 | 2.0 | 2.8 | 4.8 | 0.2 | 0.5 | 0.2 | 1.33 | 2.00 | 4.3 |

| CAREER HIGHS | | | | |
|-----------------------------------|------|----------|-----------------|----------|
| Points | 13 | 2 Times | @ Detroit | 09/14/08 |
| Field Goals Made | 6 | | vs. San Antonio | 09/09/08 |
| Field Goals Attempted | 9 | 3 Times | @ Chicago | 09/12/08 |
| Three Point Field Goals Made | None | | | |
| Three Point Field Goals Attempted | None | | | |
| Free Throws Made | 4 | | @ Detroit | 05/25/08 |
| Free Throws Attempted | 7 | | @ Indiana | 09/11/08 |
| Offensive Rebounds | 4 | 4 Times | @ Indiana | 09/11/08 |
| Defensive Rebounds | 5 | 2 Times | vs. San Antonio | 06/13/09 |
| Total Rebounds | 7 | | vs. Washington | 05/22/08 |
| Assists | 2 | 8 Times | vs Indiana | 09/08/09 |
| Steals | 2 | 4 Times | vs. Washington | 09/13/09 |
| Blocks | 1 | 11 Times | vs. Washington | 0913/09 |
| Minutes Played | 27 | | vs. Detroit | 09/14/08 |
| | | | | |

| PLAYOFF CAREE | RH | IGHS | | |
|-----------------------------------|------|---------|-----------------|----------|
| Points | 9 | | @ Detroit | 09/29/08 |
| Field Goals Made | 4 | | @ Detroit | 09/29/08 |
| Field Goals Attempted | 7 | | @ Detroit | 09/29/08 |
| Three Point Field Goals Made | None | | | |
| Three Point Field Goals Attempted | None | | | |
| Free Throws Made | 2 | | vs. Connecticut | 09/18/08 |
| Free Throws Attempted | 3 | | vs. Connecticut | 09/18/08 |
| Offensive Rebounds | 5 | | vs. Detroit | 09/26/08 |
| Defensive Rebounds | 4 | 2 Times | @ Connecticut | 09/22/08 |
| Total Rebounds | 7 | | vs. Detroit | 09/26/08 |
| Assists | 1 | | @ Connecticut | 09/20/08 |
| Steals | 1 | 3 Times | @ Detroit | 09/28/08 |
| Blocks | 1 | | @ Detroit | 09/28/08 |
| Minutes Played | 17 | | @ Detroit | 09/28/08 |



JANEL MCCARVILLE

Position: Forward/Center

Height: 6-2

Birthday: 11-03-82 **College:** Minnesota '05

Acquired: Selected as third pick in the 2007

WNBA Dispersal Draft

Experience: 6th Season (Overall), 4th

Season (New York)

2009: Started in the 32 games she appeared in, missing two games due to an ankle sprain ... Scored 10-plus points 15 times and 20-plus points four times ... Grabbed five or more rebounds a team-high 19 times ... Led the Liberty in scoring six times and rebounds a team-high 10 times ... Ranked No. 8 in the WNBA in field goal percentage and No. 9 in blocks per game ... **SEASON HIGHS**: PTS – 28, (WAS, 7/30); REB – 13, (CT, 8/21); AST – 6, (3X, @ ATL, 8/01); STL – 3, (5X, @ WAS, 8/16); BS – 4, (2X, @ ATL, 8/01); FGM – 10, (WAS, 7/30); FGA – 17, (@ SEA, 8/08); FTM – 8, (3X, CT, 8/21); FTA – 10, (WAS, 7/30); MIN – 39, (CT, 8/21).

2008: Appeared in and started 31 games, missing three games due to injury ... Led the team in scoring and rebounding nine times and assists four times ... Posted double figures 24 times, recorded one double-double and pulled down five or more rebounds 18 times ... Ranked 2nd in the WNBA for field goal percentage (.535) ... Named Eastern Conference Player of the Week by the WNBA on June 16 and September 8 ... PLAYOFFS: Appeared in all six games, averaging team-high 13.8 ppg and 5.2 rpg ... Netted Playoff career-high 21 points in Eastern Conference Finals Game 3 against Detroit.

2007: Appeared in 33 games with 23 starts, led the team in scoring 11 times ... Named 2007 WNBA Most Improved Player ... Ranked No. 1 field-goal shooter in the WNBA with a .546-percentage ... Finished in five statistical categories of the League's top 20 leaders, including scoring average, rebounds and free throw percentage ... **PLAYOFFS**: New York's second leading scorer with 14.0 ppg and 5.7 rpg in the three-game series versus Detroit.

2005-2006 (CHARLOTTE): Saw action in 30 games in 2006 including three starts, averaging 4.5 ppg and 3.5 rpg in 14.0 minutes ... Missed three games with inflammation in her back ... In the final five games averaged 9.0 points on .500 (19-38) shooting along with 5.8 rebounds and 1.8 assists ... Posted three games in double-figures and grabbed five or more rebounds on eight occasions ... Saw action in 28 games in 2005, including three starts, averaging 1.8 ppg, 2.7 rpg and 11.1 minutes ... Missed five games due to a lower back sprain.

TRANSACTION HISTORY: Selected by Charlotte Sting as the first overall pick in the 2005 WNBA Draft on April 16, 2005 ... Selected by the Liberty third overall in the WNBA Dispersal Draft on January 8, 2007.

INTERNATIONAL: Recently played in Russia for Spartak Moscow, averaging 10.7 ppg and 6.1 rpg in nine Euroleague games ... Competed in Russia for CSKA Moscow, averaging 8.9 ppg and 5.6 rpg in Russian league play prior to the 2009 season ... Member of the 2nd place USA Basketball Select Team that competed in the 2007 FIBA World League Tournament in Russia, and averaged 12.6 ppg, plus a team-high 9.2 rpg ... Was the second leading rebounder throughout the Tournament as well as one of the top 20 scorers ... Prior to the 2008 WNBA season, played for Kosice in Slovakia averaging 18.1 ppg and 9.1 rpg ... In her first season with the Kosice, averaged 14.2 ppg and 8.2 rpg.

AS A COLLEGIAN: Graduated averaging 14.6 ppg and 9.7 rpg, as the school's career field goal percentage shooter (.580) and blocked shots leader (200) ... Became the 10th Big Ten player to register more than 1,000 career points (1,835) and 1,000 career rebounds (1,217) ... Earned Kodak All-American honors twice ... Finalist for the 2005 Wooden Award, Naismith Award and Wade Trophy, named to the 2005 Associated Press All-America Second Team ... Was selected as a member of the 2004 Final Four All-Tournament Team after setting an NCAA Tournament record with 75 rebounds ... Honored with selections to the All-Big Ten First Team three times ... Selected as the 2002 Big Ten Freshman of the Year, the first Gopher to earn the award

PERSONAL: Daughter of Terry and the late Bonnie McCarville ... Has an older sister and three older brothers ... Nicknames are "J-Mac" and "Nelly" ... Majored in history ... Grew up on a farm in Steven Points, WI and did not play on a basketball team until eighth grade ... Favorite TV shows are The Simpsons and Family Guy ... Has a mini pinscher named Loki Plans to return to the farmlands of Wisconsin when her playing days are over ... If she could have a super power, it would be to fly or be invisible.

| REC | REGULAR SEASON STATISTICS | | | | | | | | | | | | | | | |
|--------|---------------------------|-----|----|------|-------|-------|-------|-----|-----|-----|-----|-----|-----|------|------|------|
| Year | Team | G | GS | MPG | FG% | 3P% | FT% | OFF | DEF | RPG | APG | SPG | BPG | TO | PF | PPG |
| 2005 | CHA | 28 | 3 | 11.1 | 0.340 | 0.000 | 0.640 | 1.1 | 1.6 | 2.7 | 0.4 | 0.4 | 0.2 | 0.79 | 1.40 | 1.8 |
| 2006 | CHA | 30 | 3 | 14.1 | 0.458 | 0.000 | 0.636 | 1.3 | 2.2 | 3.5 | 0.8 | 0.6 | 0.7 | 0.93 | 1.70 | 4.5 |
| 2007 | NYL | 32 | 21 | 21.2 | 0.546 | 0.000 | 0.833 | 1.4 | 3.3 | 4.8 | 1.1 | 1.2 | 0.6 | 2.47 | 2.30 | 10.4 |
| 2008 | NYL | 31 | 31 | 26.3 | 0.535 | 0.000 | 0.774 | 1.7 | 3.7 | 5.4 | 2.1 | 1.5 | 0.8 | 2.16 | 2.50 | 13.7 |
| 2009 | NYL | 32 | 32 | 26.5 | 0.502 | 0.333 | 0.841 | 2.0 | 3.5 | 5.5 | 2.8 | 1.3 | 1.4 | 2.69 | 2.50 | 12.3 |
| Career | | 153 | 90 | 20.1 | 0.510 | 0.083 | 0.780 | 1.5 | 2.9 | 4.4 | 1.5 | 1.0 | 0.7 | 1.84 | 2.10 | 8.7 |

| PLA | PLAYOFF STATISTICS PLAYOFF STATISTICS | | | | | | | | | | | | | | |
|--------|---------------------------------------|----|------|-------|-------|-------|-----|-----|-----|-----|-----|-----|------|------|------|
| Year | G | GS | MPG | FG% | 3P% | FT% | OFF | DEF | RPG | APG | SPG | BPG | то | PF | PPG |
| 2007 | 3 | 3 | 32.7 | 0.415 | 0.000 | 0.571 | 1.0 | 4.7 | 5.7 | 3.3 | 2.7 | 1.3 | 3.00 | 4.30 | 14.0 |
| 2008 | 6 | 6 | 27.5 | 0.493 | 0.000 | 0.565 | 1.0 | 4.2 | 5.2 | 1.3 | 1.0 | 1.5 | 3.17 | 3.70 | 13.8 |
| Career | 9 | 9 | 29.2 | 0.464 | 0.000 | 0.568 | 1.0 | 4.3 | 5.3 | 2.0 | 1.6 | 1.4 | 3.11 | 3.90 | 13.9 |

| CAREER HIGHS | | | | |
|-----------------------------------|----|---------|-----------------|----------|
| Points | 33 | | @ Houston | 09/02/08 |
| Field Goals Made | 14 | | @ Houston | 09/02/08 |
| Field Goals Attempted | 22 | | vs. Indiana | 06/26/08 |
| Three Point Field Goals Made | 1 | | vs. Connecticut | 06/07/09 |
| Three Point Field Goals Attempted | 3 | | @ Houston | 09/02/08 |
| Free Throws Made | 9 | | @ Phoenix | 07/05/08 |
| Free Throws Attempted | 12 | | @ Phoenix | 07/05/08 |
| Offensive Rebounds | 5 | 5 Times | @ Atlanta | 08/01/09 |
| Defensive Rebounds | 9 | 2 Times | @ Phoenix | 08/09/07 |
| Total Rebounds | 13 | | vs. Connecticut | 08/21/09 |
| Assists | 7 | | @ Atlanta | 06/11/08 |
| Steals | 4 | 2 Times | @ Connecticut | 07/26/07 |
| Blocks | 4 | 3 Times | @ Atlanta | 08/01/09 |
| Minutes Played | 46 | | vs. Indiana | 06/26/08 |

| PLAYOFF CAREE | R HI | GHS | | |
|-----------------------------------|------|---------|-------------|----------|
| Points | 21 | | @ Detroit | 09/29/08 |
| Field Goals Made | 8 | | @Detroit | 08/26/07 |
| Field Goals Attempted | 16 | 2 Times | vs. Detroit | 09/26/08 |
| Three Point Field Goals Made | None | | | |
| Three Point Field Goals Attempted | 1 | 2 Times | @ Detroit | 09/28/08 |
| Free Throws Made | 7 | | @ Detroit | 09/29/08 |
| Free Throws Attempted | 8 | 2 Times | @ Detroit | 09/29/08 |
| Offensive Rebounds | 2 | 3 Times | @ Detroit | 09/29/08 |
| Defensive Rebounds | 8 | | vs. Detroit | 08/24/07 |
| Total Rebounds | 8 | | vs. Detroit | 08/24/07 |
| Assists | 5 | | @ Detroit | 08/28/07 |
| Steals | 5 | | vs. Detroit | 08/24/07 |
| Blocks | 4 | 2 Times | @ Detroit | 09/22/08 |
| Minutes Played | 36 | | vs. Detroit | 08/28/07 |





TAJ MCWILLIAMS-FRANKLIN

Position: Center **Height:** 6-2

Birthday: 10-20-70 College: St. Edward's '93 **Acquired:** Signed by New York on

April 22, 2010

Experience: 12th Season (Overall),

1st Season (New York)

2009 (DETROIT): Started in all 34 games she appeared in ... Scored in double figures 17 times and grabbed 10 or more rebounds seven times ... Ranked No. 13 in the WNBA in rebounds per game (6.6), No. 9 in field goal percentage (.491) and No. 16 in assists per game (2.9) ... **SEASON HIGHS:** PTS - 21 (@ SAC, 7/19); REB - 13 (@ WAS, 8/11); AST - 6 (MN, 7/31); STL - 3 (@ SAC, 7/19); BS - 2 (3X,); FGM - 9 (@ SAC, 7/19); FGA - 14 (MN, 7/31); FTM - 9 (@ WAS, 8/11); FTA - 10 (@ WAS, 8/11); MIN - 42 (ATL, 7/22) ... **PLAYOFFS:** Appeared in five games with five starts, and posted 10 points in Game Two versus Atlanta to advance to the Eastern Conference Finals.

2008 (WASHINGTON/DETROIT): Appeared in 26 games with 26 starts for Washington, while averaging 13.3 ppg and 7.3 rpg before being traded to Detroit ... Started in all seven match-ups she appeared in as a member of the Shock, averaging 10.7 ppg and 6.7 rpg ... Led Detroit in scoring once, rebounds four times and assists once ... **PLAYOFFS**: Appeared in all nine post-season games, en route to winning her first WNBA Championship ... Led the team in rebounds four times and assists three times ... Registered 400th career playoff point and pulled down the 250th playoff rebound in series versus Indiana.

2007 (LOS ANGELES): Appeared in 29 games, with 27 starts ... Averaged in double figures for the eighth season of her career, and fifth consecutive summer ... Named a WNBA All-Star for the sixth time of her career, and first as a member of the Western Conference.

1999-2006 (ORLANDO/CONNECTICUT): In 1999, started in all 32 games she appeared in and led the team in rebounds per game (7.5)... Named to the 1999 Eastern Conference All-Star team ... Appeared in 32 games with 32 starts in 2000, while leading the team in scoring (13.7) and rebounds (7.6) ... Named to the 2000 Eastern Conference All-Star team as a starter ... In 2001, started in all 32 games she appeared in ... Ranked amongst WNBA's top 20 statistical leaders in scoring (16th, 12.6) and rebounds (8th, 7.6) ... Named to third consecutive WNBA All-Star team ... Posted in double figures 27 times and led the team in rebounds 20 times ... In 2002, appeared in 13 games with 12 starts due to pregnancy ... Prior to being placed on the injured list, led the team in rebounding five times ... In 2003, started in all 34 games she appeared in while leading the Sun in rebounds and blocked shot ... Scored in double figures 17 times ... Started in all 34 games she appeared in during the 2004 season and led the Sun in rebounding ... Posted in double digits 24 times and reached double figures in rebounds seven times ... Ranked amongst WNBA's top 10 statistical leaders in 12 categories ... Selected to play on a WNBA All-Star team that faced United States Olympic team in a tune-up game at Radio City Music Hall ... In 2005, started in all 34 games she appeared in and led the Sun in rebounding 16 times ... Ranked No. 4 in the WNBA in rebounds per game (7.3) ... Became the 22nd player in WNBA history to reach the 2,500-point mark ... Scored in double figures 28 times, a single-season career high and in rebounds nine times ... Selected as the recipient of the 2005 Kim Perrot Sportsmanship Award, and bamed to the All-WNBA Second Team and the All-Defensive Second Team ... In 2006, appeared in 32 of 34 games ... Collected double figure rebounds 16 times ... Registered 3,000th career point ... No. 2 leading rebounder in the WNBA ... Set single-season franchise records for total rebounds (306), defensive rebounds (202), rebound average (9.6) and double-doubles (12) ... Named WNBA Player of the Week twice, as well as WNBA All-Star and All-WNBA Second Team ... PLAYOFFS: Averaged 14.3 points and 7.6 rebounds in 2000 First Round loss to Cleveland Rockers In 2003 post-season, averaged 16.3 ppg (still a career-high) and 7.5 rpg ... In 2004, led the Sun in rebounds (59) and steals (13) while leading the franchise to the Conference Finals ... In 2005, led the Sun in scoring (15.9) throughout the post-season, and led all players in the WNBA Finals in boards per game (12.3) ... Set a franchise record of 16 rebounds in Game Two of the Finals ... Averaged 12.8 ppg and 9.4 rpg for a second consecutive post-season, which remains to be a career-best.

TRANSACTION HISTORY: Selected by the Orlando Miracle in the third round (No. 32 overall) in the 1999 WNBA Draft ... The Miracle relocated to Connecticut and was renamed the Connecticut Sun prior to the 2003 season ... Traded to the Los Angeles Sparks on February 21, 2007 in exchange for the draft rights of Erika DeSouza and the 12th pick in the 2007 WNBA Draft ... Traded to the Washington Mystics on April 22, 2008 in exchange for DeLisha Milton-Jones ... Traded to the Detroit Shock in exchange for Tasha Humphrey, Eshaya Murphy and a second-round draft pick in the 2009 WNBA Draft ... Signed a one-year contract extension for the 2009 season on August 12, 2008 ... Signed by New York on April 22, 2010.

AS A PROFESSIONAL: Drafted in 1996 (40th overall) by the Richmond-Philadelphia Rage of the American Basketball League (ABL), where she played three seasons ... Led the ABL in blocks with 1.5 per game and ranked fifth in field goal percentage (.528) ... Member of the 1997 All-ABL second team ... Finished the 1996-97 season ranked first in the ABL in blocked shots (1.5), second in rebounds (8.5), third in field goal percentage (.540) and eighth in steals (2.1).

INTERNATIONAL: Recently competed for Frisco Sika Bano in the Czech Republic and averaged 12.6 ppg and 7.8 rpg through 16 Euroleague games ... Spent the 2005-06 offseason playing for the Shinhan Bank S-Birds in South Korea... Was a dominant center for Gambrinus JME Brno of the Czech Republic during the 2004 WNBA offseason ... Spent 2003 WNBA offseason in Italy with Lavezzini Parma of the FIBA EuroLeague ...

Has also played in Luxembourg, Germany, Spain, Greece and Israel.

AS A COLLEGIAN: 1993 NAIA National Player of the Year, 1993 Kodak NAIA All-America team, 1992 NAIA All-America Second Team, two-time (1992, 1993) NAIA All-Tournament Team member ... Set records at St. Edwards for career scoring (1,837 points), most points scored for a single season (760), highest scoring average (24.5 ppg) and highest field goal percentage (.640) ... Transferred to St. Edwards after one season at Georgia State (1989-90).

PERSONAL: Born on October 20, 1970 to Stephanie Wiggins and Marvin McWilliams in El Paso, TX ... Married to Sgt. Reginald Franklin, who she met while playing basketball in Italy ... Has two biological and one adopted daughter, Michele, Schera and Maia ... Speaks Italian and Spanish ... English writing and rhetoric major at St. Edward's ... Enjoys sewing, wants to start her own clothing line ... Writes poetry and short stories, also enjoys reading ... Plays X-Box and Playstation2, particularly Scrabble, Wheel of Fortune and The Weakest Link ... Loves professional wrestling (WWE and TNA), and fulfilled a life-long dream by attending Wrestlemania 22 (April 2005).

| REGI | REGULAR SEASON STATISTICS | | | | | | | | | | | | | | | |
|--------|---------------------------|-----|-----|------|-------|-------|-------|-----|-----|-----|-----|-----|-----|------|------|------|
| Year | Team | G | GS | MPG | FG% | 3P% | FT% | OFF | DEF | RPG | APG | SPG | BPG | TO | PF | PPG |
| 1999 | ORL | 32 | 32 | 32.6 | 0.480 | 0.444 | 0.667 | 2.5 | 4.9 | 7.5 | 1.6 | 1.8 | 1.2 | 2.50 | 3.00 | 13.1 |
| 2000 | ORL | 32 | 32 | 34.3 | 0.524 | 0.294 | 0.713 | 2.8 | 4.8 | 7.6 | 1.7 | 1.8 | 1.0 | 2.59 | 2.70 | 13.7 |
| 2001 | ORL | 32 | 32 | 33.1 | 0.474 | 0.200 | 0.744 | 3.6 | 4.0 | 7.6 | 2.2 | 1.6 | 1.6 | 2.50 | 2.30 | 12.6 |
| 2002 | ORL | 13 | 12 | 29.5 | 0.500 | 0.333 | 0.871 | 1.6 | 3.2 | 4.8 | 1.0 | 1.5 | 1.1 | 1.69 | 3.10 | 8.5 |
| 2003 | CON | 34 | 34 | 28.9 | 0.442 | 0.279 | 0.745 | 2.3 | 4.4 | 6.7 | 1.4 | 1.3 | 1.0 | 1.59 | 3.00 | 10.4 |
| 2004 | CON | 34 | 34 | 33.3 | 0.477 | 0.000 | 0.602 | 2.4 | 4.7 | 7.2 | 1.9 | 1.4 | 1.3 | 2.15 | 2.80 | 12.1 |
| 2005 | CON | 34 | 34 | 31.9 | 0.495 | 0.222 | 0.787 | 2.3 | 5.0 | 7.3 | 1.9 | 1.1 | 0.7 | 1.74 | 2.40 | 13.9 |
| 2006 | CON | 32 | 32 | 31.1 | 0.498 | 0.125 | 0.736 | 3.3 | 6.3 | 9.6 | 2.5 | 1.1 | 1.0 | 2.44 | 2.30 | 12.8 |
| 2007 | LAS | 29 | 27 | 29.3 | 0.490 | 0.231 | 0.773 | 2.4 | 3.5 | 5.9 | 1.7 | 1.2 | 1.0 | 1.72 | 2.60 | 11.1 |
| 2008 | WAS | 26 | 26 | 33.2 | 0.525 | 0.280 | 0.730 | 2.3 | 5.1 | 7.3 | 1.6 | 1.7 | 1.0 | 2.88 | 2.40 | 13.3 |
| 2008 | DET | 7 | 7 | 26.4 | 0.422 | 1.000 | 0.909 | 2.4 | 4.3 | 6.7 | 1.9 | 0.4 | 0.7 | 1.29 | 2.60 | 10.7 |
| 2009 | DET | 34 | 34 | 30.4 | 0.491 | 0.200 | 0.750 | 1.9 | 4.7 | 6.6 | 2.9 | 1.0 | 0.5 | 1.94 | 2.50 | 9.8 |
| Career | | 339 | 336 | 31.6 | 0.488 | 0.281 | 0.728 | 2.5 | 4.7 | 7.2 | 1.9 | 1.4 | 1.0 | 2.15 | 2.60 | 12.1 |

| ALL- | STAI | R S 1 | ATI | STICS | , | | | | | | | | | | | |
|-----------|------|--------------|------|-------|-------|-------|-----|-----|-----|-----|-----|-----|------|------|-----|------|
| Team | G | GS | MPG | FG% | 3P% | FT% | OFF | DEF | RPG | APG | SPG | BPG | TO | PF | PPG | PPG |
| East/West | 6 | 2 | 22.7 | 0.457 | 0.500 | 0.619 | 3.5 | 2.7 | 6.2 | 1.2 | 1.2 | 0.3 | 0.83 | 1.80 | 9.5 | 23.9 |

| PLA | PLAYOFF STATISTICS | | | | | | | | | | | | | | | |
|--------|--------------------|----|----|------|-------|-------|-------|-----|-----|-----|-----|-----|-----|------|------|------|
| Year | Team | G | GS | MPG | FG% | 3P% | FT% | OFF | DEF | RPG | APG | SPG | BPG | TO | PF | PPG |
| 2000 | ORL | 3 | 3 | 35.7 | 0.474 | 0.000 | 0.778 | 2.0 | 5.7 | 7.7 | 1.7 | 0.7 | 1.0 | 1.67 | 2.70 | 14.3 |
| 2003 | CON | 4 | 4 | 30.5 | 0.511 | 0.200 | 0.941 | 2.3 | 5.3 | 7.5 | 1.3 | 1.5 | 0.5 | 1.50 | 2.50 | 16.3 |
| 2004 | CON | 8 | 8 | 31.5 | 0.402 | 0.500 | 0.667 | 2.4 | 5.0 | 7.4 | 1.9 | 1.5 | 0.8 | 1.63 | 2.80 | 10.4 |
| 2005 | CON | 8 | 8 | 35.5 | 0.511 | 0.333 | 0.789 | 2.8 | 6.6 | 9.4 | 1.6 | 1.1 | 1.4 | 2.00 | 2.90 | 15.9 |
| 2006 | CON | 5 | 5 | 32.8 | 0.429 | 0.000 | 0.667 | 3.2 | 6.2 | 9.4 | 2.2 | 0.4 | 8.0 | 1.80 | 3.40 | 12.8 |
| 2008 | DET | 9 | 9 | 32.6 | 0.490 | 0.500 | 0.864 | 2.1 | 4.9 | 7.0 | 2.1 | 1.0 | 1.3 | 1.89 | 2.40 | 12.9 |
| 2009 | DET | 5 | 5 | 26.8 | 0.643 | 1.000 | 0.500 | 1.2 | 3.2 | 4.4 | 1.8 | 1.0 | 0.4 | 2.60 | 3.60 | 7.6 |
| Career | | 42 | 42 | 32.3 | 0.479 | 0.278 | 0.785 | 2.3 | 5.3 | 7.6 | 1.8 | 1.1 | 0.9 | 1.88 | 2.90 | 12.8 |

| CAREER HIGHS | | | | |
|-----------------------------------|----|---------|----------------|-----------|
| Points | 31 | | vs. Phoenix | 06/24/08 |
| Field Goals Made | 12 | | vs. Phoenix | 06/24/08 |
| Field Goals Attempted | 23 | | @ Miami | 08/09/00* |
| Three Point Field Goals Made | 3 | | vs. Houston | 06/10/99* |
| Three Point Field Goals Attempted | 5 | 2 Times | vs. Detroit | 06/22/03* |
| Free Throws Made | 11 | | vs. Detroit | 07/30/05* |
| Free Throws Attempted | 14 | | vs. Detroit | 06/22/03* |
| Offensive Rebounds | 10 | | vs. Houston | 07/18/01* |
| Defensive Rebounds | 11 | 3 Times | @ Houston | 08/06/06* |
| Total Rebounds | 17 | | @ Phoenix | 06/16/06* |
| Assists | 7 | 2 Times | @ San Antonio | 07/22/06* |
| Steals | 5 | 4 Times | vs. Washington | 07/24/01* |
| Blocks | 5 | 5 Times | vs. Sacramento | 06/11/08 |
| Minutes Played | 47 | | @ Miami | 08/09/00* |

| PLAYOFF CAREER HIGHS | | | | | | | |
|-----------------------------------|----|---------|-----------------|------------|--|--|--|
| Points | 24 | 3 Times | @ San Antonio | 10/01/08 | | | |
| Field Goals Made | 11 | | @ San Antonio | 10/01/08 | | | |
| Field Goals Attempted | 18 | | vs. Connecticut | 08/24/06 | | | |
| Three Point Field Goals Made | 1 | 5 Times | vs. Atlanta | 09/16/09 | | | |
| Three Point Field Goals Attempted | 2 | 2 Times | @ Detroit | 09/07/03* | | | |
| Free Throws Made | 9 | | @ Indiana | 09/08/05* | | | |
| Free Throws Attempted | 11 | | vs. Sacramento | 09/15/005* | | | |
| Offensive Rebounds | 6 | | @ New York | 10/01/04* | | | |
| Defensive Rebounds | 12 | | vs. Sacramento | 09/15/05* | | | |
| Total Rebounds | 16 | | vs. Sacramento | 09/15/05* | | | |
| Assists | 6 | | @ Washington | 08/18/06* | | | |
| Steals | 4 | | vs. Seattle | 10/08/04* | | | |
| Blocks | 4 | 2 Times | vs. Indiana | 09/21/08 | | | |
| Minutes Played | 41 | | vs. Sacramento | 09/15/05* | | | |



^(*) For Orlando/Connecticut (#) For Washington (^) For Detroit



LEILANI MITCHELL

Position: Guard **Height:** 5-5

Birthday: 06-15-85 College: Utah '08 **Acquired:** Via trade with Phoenix Mercury in exchange for New York's 2009 third round

Draft pick

Experience: 3rd Season

2009: Appeared in 34 games with two starts ... Led the team in assists six times and rebounds once ... Finished sophomore campaign as the WNBA's No. 1 assists per turnover leader (2.92) ... **SEASON HIGHS**: PTS - 8 (CT, 6/07); REB - 6 (IND, 9/08); AST - 6 (3X, WAS, 9/13); STL - 2 (@ SAC, 8/07); BS - 1 (2X, CHI, 8/14); FGM - 3 (@ IND, 6/27); FGA - 7 (CT, 6/07); FTM - 2 (3X, @ DET, 8/04); FTA - 2 (3X, @ DET, 8/04); MIN - 31 (IND, 9/08).

2008: Appeared in 34 games with five starts ... Ranked 2nd in the WNBA for assists per turnover (2.49) ... Scored in double figures twice and led the team in assists nine times ... **PLAYOFFS**: In her first Playoff campaign, appeared in all six games, averaged 10.3 minutes, 4.8 points and 1.3 assists per game ... Netted 14 points in Game 3 of the Eastern Conference Finals against Detroit.

TRANSACTION HISTORY: Selected by Phoenix with the 25th overall pick in the 2008 WNBA Draft ... Acquired rights via trade with Phoenix Mercury in exchange for the Liberty's 2009 third round Draft pick on May 7, 2008.

INTERNATIONAL: Has competed for Asptt Arras in France for the past two off-seasons, recently averaging 12.2 ppg and 5.5 apg through 24 French League match-ups ... Last off-season, she averaged 11.4 ppg and 4.6 apg in 17 French League games.

AS A COLLEGIAN: Averaged 16.8 ppg, 7.5 apg and 4.1 rpg at Utah in senior season en route to 2008 NCAA Tournament bid ... Sat out 2006-07 season due to NCAA transfer rules ... While at Idaho, named honorable mention All-America by the Associated Press and the WBCA, and was one of 11 finalists for the Nancy Lieberman Award, given to the nation's top point guard ... Left Idaho with the school's career record for steals (323) and also a single-game record for three-pointers (seven).

PERSONAL: Leilani Seamah Mitchell was born in Richland, WA to Dennis Mitchell and the late Ellie Majid ... Sister to Travis, Reggie, Tyler, Troy and Robbie ... Family consumer studies major at Utah ... Enjoys swimming and mountain biking ... Following her playing days, hopes to coach or teach ... Favorite food is curry chicken and rice ... Favorite sports movie is Remember The Titans ... Favorite singer is Usher ... Guiltiest pleasure is candy.

| REG | ULA | R SE | SON | STATI | STICS | | | | | | | | | | |
|--------|-----|------|------|-------|-------|-------|-----|-----|-----|-----|-----|-----|------|------|-----|
| Year | G | GS | MPG | FG% | 3P% | FT% | OFF | DEF | RPG | APG | SPG | BPG | TO | PF | PPG |
| 2008 | 34 | 5 | 15.2 | 0.371 | 0.404 | 0.810 | 0.4 | 1.3 | 1.7 | 2.9 | 0.5 | 0.1 | 1.15 | 1.30 | 3.9 |
| 2009 | 34 | 2 | 12.8 | 0.300 | 0.269 | 1.000 | 0.2 | 1.0 | 1.2 | 2.2 | 0.3 | 0.1 | 0.76 | 1.40 | 2.4 |
| Career | 68 | 7 | 14.0 | 0.337 | 0.333 | 0.833 | 0.3 | 1.1 | 1.4 | 2.5 | 0.4 | 0.0 | 0.96 | 1.30 | 3.1 |

| PLA | YOF | F STA | ristic | S | | | | | | | | | | | |
|--------|-----|-------|--------|-------|--------------|-------|-----|-----|-----|-----|-----|-----|------|------|-----|
| Year | G | GS | MPG | FG% | 3 P % | FT% | OFF | DEF | RPG | APG | SPG | BPG | TO | PF | PPG |
| 2008 | 6 | 0 | 10.3 | 0.429 | 0.500 | 1.000 | 0.0 | 0.3 | 0.3 | 1.3 | 0.0 | 0.0 | 1.00 | 0.80 | 4.8 |
| Career | 6 | 0 | 10.3 | 0.429 | 0.500 | 1.000 | 0.0 | 0.3 | 0.3 | 1.3 | 0.0 | 0.0 | 1.00 | 0.80 | 4.8 |

| CAREER HIGHS | | | | |
|-----------------------------------|----|---------|-----------------|----------|
| Points | 18 | | vs. Houston | 06/06/08 |
| Field Goals Made | 6 | | vs. Houston | 06/06/08 |
| Field Goals Attempted | 9 | | @ Indiana | 06/18/08 |
| Three Point Field Goals Made | 3 | 2 Times | @ Washington | 07/23/08 |
| Three Point Field Goals Attempted | 6 | | vs. Connecticut | 06/07/09 |
| Free Throws Made | 9 | | @ Los Angeles | 07/01/08 |
| Free Throws Attempted | 10 | | @ Los Angeles | 07/01/08 |
| Offensive Rebounds | 2 | 3 Times | @ Chicago | 08/28/09 |
| Defensive Rebounds | 6 | | vs. Indiana | 09/08/09 |
| Total Rebounds | 6 | | vs. Indiana | 09/08/09 |
| Assists | 8 | | vs. Sacramento | 06/08/08 |
| Steals | 2 | 6 Times | @ Sacramento | 08/07/09 |
| Blocks | 1 | 5 Times | vs. Chicago | 08/14/09 |
| Minutes Played | 32 | | @ Indiana | 06/18/08 |

| PLAYOFF CAREE | R HI | GHS | | |
|-----------------------------------|------|---------|---------------|----------|
| Points | 14 | | @ Detroit | 09/29/08 |
| Field Goals Made | 4 | | @ Detroit | 09/29/08 |
| Field Goals Attempted | 7 | | @ Detroit | 09/29/08 |
| Three Point Field Goals Made | 2 | | @ Detroit | 09/29/08 |
| Three Point Field Goals Attempted | 4 | | @ Detroit | 09/29/08 |
| Free Throws Made | 4 | | @ Detroit | 09/29/08 |
| Free Throws Attempted | 4 | | @ Detroit | 09/29/08 |
| Offensive Rebounds | None | | | |
| Defensive Rebounds | 1 | 2 Times | @ Detroit | 09/29/08 |
| Total Rebounds | 1 | 2 Times | @ Detroit | 09/29/08 |
| Assists | 2 | 3 Times | @ Detroit | 09/29/08 |
| Steals | None | | | |
| Blocks | None | | | |
| Minutes Played | 15 | | @ Connecticut | 09/22/08 |

CAPPIE **PONDEXTER**

Position: Guard Height: 5-9

Birthday: 01-07-83

College: Rutgers '06

Acquired: From Phoenix Mercury via a three-team trade in exchange for Shameka Christon & Cathrine Kraayeveld

Experience: 5th Season (Overall)

1st Season (New York)



2009 (**PHOENIX**): Started in all 34 games she appeared in ... Led the team in scoring 13 times ... Posted 20-plus points 18 times and 20-plus points with five-plus rebounds and five-plus assists five times ... Ranked as WNBA's No. 3 assists leader (5.0) and fourth leading scorer (19.1) ... Named a WNBA All-Star for the third time in her young career ... Registered her 2,000th career point to become the third Mercury player in club history to accomplish the feat ... Became first player in league history to win the Player Of The Week honor for three consecutive weeks (July 5-18) ... **SEASON HIGHS**: PTS - 29 (@ CT, 7/28); REB - 11 (SEA, 7/01); AST - 14 (SAC, 7/15); STL - 3 (IND, 8/08); BS - 2 (CHI, 7/08); FGM - 12 (@ CT, 7/28); FGA - 24 (DET, 7/18); FTM - 13 (@ SAC, 7/11); FTA - 13 (@ SAC, 7/11); MIN - 41 (DET, 7/18) ... **PLAYOFFS**: Ranked No. 7 leading scorer (18.2) in the WNBA postseason ... Recorded four 20-plus point games in the WNBA Finals versus the Fever to help the Mercury win its second WNBA Championship in three years.

2008 (PHOENIX): Started in the 32 games she appeared in ... No. 2 leading scorer (21.2) and No. 8 assists leader in the WNBA ... Posted four 30-point games, scored 20-plus points 20 times and dished out five-plus assists 15 times ... Led team in scoring 12 times, assists 14 times and rebounds three times ... Named Western Conference POW for week ending July 20, 2008 ... Along with Diana Taurasi, broke record (previously set in 2006) as the highest-scoring teammates in league history (45.3 ppg).

2007 (PHOENIX): Started in the 31 games she appeared in, missing three games due to injury (strained left groin) ... Earned first WNBA All-Star appearance ... Ranked No. 8 in the WNBA in scoring average (17.2) and No. 10 in assists per game (4.0) ... Led the team in scoring six times, rebounds once and assists 10 times ... Registered 30-plus points or more Scored 20-plus points 11 times ... Became the ninth player in league history to record 500 or more points in each of her first two seasons ... **PLAYOFFS**: Named 2007 WNBA Finals MVP while leading Phoenix to its first WNBA Championship.

2006 (PHOENIX): Named to WNBA All-Rookie team ... Finished ranked amongst the WNBA's top 20 statistical leaders, including scoring average (19.5, 4th), three-point percentage (.373, 17th), free-throw percentage (.853, 10th) and minutes played (33.4, 5th) Scored 624 total points, the second-most prolific scoring rookie in league history behind Seimone Augustus ... Third rookie in WNBA history to break the 600-point mark (Cynthia Cooper, Augustus) ... Posted back-to-back 30-point games on June 2 and June 6, 2006 joining Cooper and Sheryl Swoopes as the only players in league history to accomplish such a feat (later joined by Taurasi) ... Along with Taurasi, became the first teammates in league history to score 30 or more in the same game ... Scored 20-plus points 18 times, including six straight ... Scored 226 points in first 10 career games, the most in league history ... Led the team in scoring 10 times, assists eight times and steals a team-high eight times.

TRANSACTION HISTORY: Drafted by the Phoenix Mercury as the No. 2 overall pick in the 2006 WNBA Draft ... New York acquired rights from Phoenix via at three-team trade on March 30, 2010 in exchange for Shameka Christon and Cathrine Kraayeveld.

INTERNATIONAL: Recently competed for UMMC Ekaterinburg in Russia, averaging 11.3 ppg, 4.1 rpg and 3.5 apg through 11 Euroleague games ... Member of the 2008 USA Basketball Senior National Team that captured the gold medal at the 2008 Olympics ... Helped UMMC capture the Russian Superleague Title prior to the 2009 WNBA season ... Before the 2007 and 2008 WNBA season, competed for Fenebahce in Turkey and named the Most Valuable Player of the 2007 Euroleague All-Star Game ... Invited to camp with USA Basketball Women's Senior National Team with group that competed in 2006 World Championships in Brazil ... Named to the 2006 USA Basketball Senior National Team for the USA team that competed in the 2006 Opals World Challenge ... Won gold medals at the 2005 World University Games ... Competed in the 2003 FIBA World Championship for Young Women, 2002 World Championship for Young Women, 2002 World Championship Qualifying Tournament.

AS A COLLEGIAN: Finished career at Rutgers averaging 18.3 ppg, 4.4 rpg, 3.9 apg and 1.8 spg in 121 games (103 starts) ... Finalist for the State Farm Wade Trophy, the Naismith Award, the Women's Wooden Award, the Bayer Advantage Senior CLASS Award, the Honda Sports Award for Basketball and the Nancy Lieberman Award (nation's top point guard) during her senior season ... 2006 Women's Basketball News Service National Player of the Year, unanimous selection as the 2006 BIG EAST Player of the Year and the only player in league history to be named to the All-BIG EAST First Team four times during her career ... In 2006, selected to the Kodak/Women's Basketball Coaches Association (WBCA) All-America First Team, the Associated Press All-America First Team, the ESPN.com All-America First Team, the U.S. Basketball Writers Association (USBWA) All-America Team, the WBNS All-America First Team, the Women's Wooden Award All-America Team, the Senior CLASS Award All-America First Team, the Full Court Press All-America First Team and the Gballmag.com All-America First Team ... Recorded 106 double-digit scoring games (57 20 + points, five 30 + points, one 40 + points), and three double-digit rebounding games, one double-digit assist game and three double-doubles ... Holds the following all-time ranks at Rutgers: No. 1 in three-point field-goal percentage (164-385, .426), No. 2 in scoring (2,211), free throws made (427),



field goals made (810) and field goals attempted (1,768), No. 3 in scoring average (18.3 ppg), three-point field goals made (164) and free throws attempted (539), No. 4 in three-point field goals attempted (385), No. 6 in assists (470), tied No. 6 in free-throw percentage (427-539, .792), tied No. 9 in steals (213).

PERSONAL: Born on January 7, 1983 in Oceanside, CA to Vanessa and Leo Pondexter ... Sister to Ronald Brown and Latoya Pondexter ... Raised in Chicago, IL ... Named after her aunt ... African Studies major at Rutgers ... Wants to teach preschool when her playing career is over because she loves the enthusiasm of kids ... Wears jersey No. 23 out respect for the games of NBA greats Michael Jordan and LeBron James ... In high school, got a tattoo on her left bicep of the WNBA logo and the words "The Future" written above it ... Attended John Marshall High School (Ill.) where she was named the 2001 Illinois Player of the Year by Gatorade and USA Today and became the first player state history to be twice named Illinois Miss Basketball (2000, 2001).

| REGU | JLAR S | SEAS | ON S | TATIS | STICS | | | | | | | | | | | |
|--------|--------|------|------|-------|-------|-------|-------|-----|-----|-----|-----|-----|-----|------|------|------|
| Year | Team | G | GS | MPG | FG% | 3P% | FT% | OFF | DEF | RPG | APG | SPG | BPG | TO | PF | PPG |
| 2006 | PHO | 32 | 32 | 33.3 | 0.442 | 0.373 | 0.853 | 1.2 | 2.2 | 3.3 | 3.1 | 1.2 | 0.1 | 1.41 | 2.60 | 19.5 |
| 2007 | PHO | 31 | 31 | 31.2 | 0.431 | 0.333 | 0.815 | 0.5 | 3.1 | 3.6 | 4.0 | 0.9 | 0.3 | 2.23 | 1.90 | 17.2 |
| 2008 | PHO | 32 | 32 | 31.3 | 0.413 | 0.313 | 0.846 | 8.0 | 2.9 | 3.7 | 4.2 | 1.2 | 0.2 | 2.91 | 2.60 | 21.2 |
| 2009 | PHO | 34 | 34 | 31.6 | 0.460 | 0.358 | 0.881 | 0.9 | 3.3 | 4.2 | 5.0 | 0.9 | 0.3 | 2.53 | 2.90 | 19.1 |
| Career | | 129 | 129 | 31.9 | 0.436 | 0.344 | 0.849 | 0.9 | 2.9 | 3.7 | 4.1 | 1.0 | 0.2 | 2.27 | 2.50 | 19.2 |

| ALL-S | STAR | STA | TISTIC | S | | | | | | | | | | | |
|-------|------|-----|--------|-------|-------|-------|-----|-----|-----|-----|-----|-----|------|------|-----|
| Team | G | GS | MPG | FG% | 3P% | FT% | OFF | DEF | RPG | APG | SPG | BPG | TO | PF | PPG |
| West | 3 | 0 | 16.7 | 0.333 | 0.357 | 0.000 | 1.3 | 2.7 | 4.0 | 4.0 | 1.3 | 0.3 | 3.67 | 1.30 | 8.3 |

| PLAY | OFF S | TAT | IST | ICS | | | | | | | | | | | | |
|--------|-------|-----|-----|------|-------|--------------|-------|-----|-----|-----|-----|-----|-----|------|------|------|
| Year | Team | G | GS | MPG | FG% | 3 P % | FT% | OFF | DEF | RPG | APG | SPG | BPG | TO | PF | PPG |
| 2007 | PHO | 9 | 9 | 33.3 | 0.463 | 0.316 | 0.873 | 1.2 | 3.6 | 4.8 | 5.8 | 1.2 | 0.1 | 1.89 | 1.60 | 23.9 |
| 2009 | PHO | 11 | 11 | 30.9 | 0.463 | 0.250 | 0.886 | 1.0 | 2.6 | 3.6 | 3.5 | 1.2 | 0.0 | 1.45 | 2.40 | 18.2 |
| Career | | 20 | 20 | 32.0 | 0.463 | 0.284 | 0.879 | 1.1 | 3.1 | 4.2 | 4.6 | 1.2 | 0.1 | 1.65 | 2.00 | 20.8 |

| CAREER HIGHS | | | | |
|-----------------------------------|----|---------|----------------|----------|
| Points | 35 | | @ Detroit | 07/06/06 |
| Field Goals Made | 13 | 3 Times | vs. Chicago | 06/20/08 |
| Field Goals Attempted | 27 | 2 Times | vs. Minnesota | 05/31/08 |
| Three Point Field Goals Made | 6 | | vs. Chicago | 06/25/06 |
| Three Point Field Goals Attempted | 11 | | vs. Chicago | 06/25/06 |
| Free Throws Made | 15 | | vs. Detroit | 06/14/08 |
| Free Throws Attempted | 17 | | vs. Detroit | 06/14/08 |
| Offensive Rebounds | 5 | 2 Times | vs. Atlanta | 07/19/08 |
| Defensive Rebounds | 9 | | vs. Seattle | 07/01/09 |
| Total Rebounds | 11 | | vs. Seattle | 07/01/09 |
| Assists | 15 | | vs. Sacramento | 07/15/09 |
| Steals | 4 | 3 Times | vs. Detroit | 09/09/08 |
| Blocks | 2 | | vs. Chicago | 07/08/09 |
| Minutes Played | 41 | | vs. Detroit | 07/18/09 |

| PLAYOFF CAREE | RH | IIGHS | | |
|-----------------------------------|----|---------|-----------------|----------|
| Points | 33 | | vs. San Antonio | 09/01/07 |
| Field Goals Made | 12 | | vs. San Antonio | 09/01/07 |
| Field Goals Attempted | 28 | | @ Detroit | 09/05/07 |
| Three Point Field Goals Made | 4 | | vs. San Antonio | 09/01/07 |
| Three Point Field Goals Attempted | 7 | | @ Detroit | 09/05/07 |
| Free Throws Made | 11 | | @ San Antonio | 08/30/07 |
| Free Throws Attempted | 13 | | @ San Antonio | 08/30/07 |
| Offensive Rebounds | 3 | 2 Times | @ Indiana | 10/04/09 |
| Defensive Rebounds | 7 | 2 Times | vs. San Antonio | 09/01/07 |
| Total Rebounds | 10 | | vs. San Antonio | 09/01/07 |
| Assists | 10 | | @ Detroit | 09/16/07 |
| Steals | 3 | 2 Times | @ Detroit | 09/08/07 |
| Blocks | 1 | | vs. San Antonio | 09/01/07 |
| Minutes Played | 37 | | vs. Detroit | 09/13/07 |

NICOLE POWELL

Position: Forward

Height: 6-2

Birthday: 06-22-82 **College:** Stanford '04

Acquired: Selected as the first pick in the

2009 WNBA Dispersal Draft

Experience: 7th Season (Overall) |

1st Season (New York)



2009 (SACRAMENTO): Started all 34 games she appeared in, while averaging a career-best in points, rebounds and assists per game, with 16.7, 5.9 and 2.3, respectively ... Led the Monarchs in points and minutes ... Finished the season ranked as the WNBA's No. 1 free-throw shooter (.979) and No. 8 leading scorer (16.7) ... **SEASON HIGHS:** PTS - 32 (@ NY, 7/23); REB - 12 (MN, 9/13); AST - 7 (CT, 9/01); STL - 4 (4X, 9/04); BS - 2 (PHX, 6/12); FGM - 12 (@ NY, 7/23); FGA - 26 (@ PHX, 6/13); FTM - 8 (WAS, 8/22); FTA - 8 (WAS, 8/22); MIN - 39 (2X, 9/04)

2005-2008 (SACRAMENTO): In 2008, averaged 13.6 ppg, 4.4 rpg, 1.4 apg and 1.2 spg in 34 games played ... Led the team in scoring that season ... In 2007, averaged 12.8 ppg and 5.6 rpg through 34 games played ... Finished the season ranked first in the WNBA in free-throw percentage (.964) and sixth in three-point field goals made (62) ... Averaged 9.6 ppg and 3.9 rpg through 34 games played in 2006 ... Finished tied sixth in the league for most three-point field goals made (55) ... Named 2005 WNBA Most Improved Player after averaging 10.7 ppg and 3.6 rpg through 34 games ... Completed the season ranked No. 1 in the WNBA in three-point field goals made (66) ... **PLAYOFFS**: Owns a career average of 12.8 ppg, 4.2 rpg and 1.8 apg ... Assisted the Monarchs in winning the 2005 WNBA Championship, while averaging 11.0 ppg, 2.5 rpg and 1.9 apg.

2004 (CHARLOTTE): Averaged 12.4 mpg, 4.3 ppg and 2.3 rpg ... Shot .414-percent from long range ... Appeared in 31 games, missing three match-ups due to an ankle injury.

ALL-STAR HISTORY: Named to the 2009 Western Conference All-Star squad ... Came off the bench to score 21 points, grabbed two rebounds and had one steal in 21 minutes ... Connected on five of nine (.556) three-pointers ... Completed her first All-Star appearance as the game's second leading scorer.

TRANSACTION HISTORY: Selected by the Charlotte Sting as the third overall pick in the 2004 WNBA Draft ... Traded to the Sacramento Monarchs (with Olympia Scott-Richardson and Erin Buescher for Tangela Smith and a 2006 second round pick) on March 3, 2005 ... Selected by the Liberty on December 14, 2009 in the WNBA Dispersal Draft.

INTERNATIONAL: Has played in Istanbul, Turkey for Fenerbahce since the 2008 off-season ... Prior to the 2010 WNBA season, she averaged 11.0 ppg and 4.2 rpg through 15 Turkish League games ... Finished the 2008-2009 Turkish League and FIBA seasons with a 17.0 ppg, 4.1 rpg and 1.6 spg average ... Competed for CSKA in Moscow, Russia during the 2007-2008 off-season with a 8.3 ppg and 3.7 rpg average ... Played for Perfumerias Avenida in Spain during the 2006-2007 off-season, averaging 15.8 ppg, 7.2 rpg and 1.8 apg ... During the 2005-06 off-season, played for Fenerbahce, averaging 20.8 ppg, 8.4 rpg and 2.1 apg ... Played for Basket Spezia Club in LaSpezia, Italy, during the 2004-05 off-season and averaged 16.9 ppg and 7.0 rpg ... Member of the USA Basketball team that won a silver medal at the 2003 Pan Am Games, won a bronze medal with Team USA at the 2001 FIBA Junior World Championships in the Czech Republic and a gold medal at the Women's Junior World Qualifying Tournament in Argentina.

AS A COLLEGIAN: One of only two three-time Kodak All-Americans in Stanford women's basketball history ... Graduated as the program's all-time leader in career rebounds (1,143) and third all-time leading scorer (2,062) ... Finished her collegiate career averaging 17.3 ppg, 9.6 rpg and 4.8 apg ... While guiding Stanford to the Elite Eight as a senior, was named the Most Outstanding Player in the NCAA Tournament Midwest Region ... In 2004, was selected as a finalist for the Naismith Award (third nomination), the State Farm Wade Trophy and the inaugural Wooden Award... Recorded six triple-doubles and 51 double-doubles in her collegiate career and remains to be the only player in Pac-10 history to have recorded more than one career triple-double ... Named to the Associated Press All-America First Team in 2004, received Associated Press Second Team nominations in 2002 and 2003, earned Kodak First Team All-America honors from 2002-2004 ... Four-time First-Team All-Pac-10, a two-time Pac-10 Player Of The Year recipient and named the Pac-10 Freshman of the Year in 2001.

PERSONAL: Nicole Kristen Powell was born in Sierra Vista, AZ ... Daughter of Lawrence and Ruth Powell ... Off the court, enjoys relaxing and hanging out with friends and family ... Favorite WNBA city to visit is Phoenix ... Favorite snack is popcorn ... First job was an assistant tennis coach ... Favorite arena to play in is Madison Square Garden ... Favorite TV show is The Office ... Celebrity she'd be most star struck over is President Obama ... Item she is never without is chapstick ... One place in the world she is looking to visit is Greece.



| REG | REGULAR SEASON STATISTICS | | | | | | | | | | | | | | | |
|--------|---------------------------|-----|-----|------|-------|-------|-------|-----|-----|-----|-----|-----|-----|------|------|------|
| Year | Team | G | GS | MPG | FG% | 3P% | FT% | OFF | DEF | RPG | APG | SPG | BPG | то | PF | PPG |
| 2004 | CHA | 31 | 0 | 12.4 | 0.413 | 0.414 | 0.800 | 0.3 | 2.0 | 2.3 | 0.5 | 0.5 | 0.1 | 0.71 | 1.20 | 4.3 |
| 2005 | SAC | 34 | 34 | 29.1 | 0.379 | 0.415 | 0.806 | 0.9 | 2.7 | 3.6 | 1.8 | 1.1 | 0.5 | 1.29 | 2.40 | 10.7 |
| 2006 | SAC | 34 | 34 | 26.2 | 0.375 | 0.353 | 0.816 | 0.7 | 3.1 | 3.9 | 1.8 | 1.2 | 0.4 | 1.38 | 2.40 | 9.6 |
| 2007 | SAC | 34 | 34 | 29.0 | 0.376 | 0.380 | 0.964 | 1.9 | 3.7 | 5.6 | 1.7 | 1.4 | 0.3 | 1.88 | 1.90 | 12.8 |
| 2008 | SAC | 34 | 33 | 27.8 | 0.368 | 0.411 | 0.840 | 1.2 | 3.2 | 4.4 | 1.4 | 1.2 | 0.2 | 1.82 | 2.30 | 13.6 |
| 2009 | SAC | 34 | 34 | 30.4 | 0.416 | 0.363 | 0.979 | 1.5 | 4.4 | 5.9 | 2.3 | 1.4 | 0.2 | 2.47 | 1.80 | 16.7 |
| Career | | 201 | 169 | 26.0 | 0.386 | 0.386 | 0.891 | 1.1 | 3.2 | 4.3 | 1.6 | 1.2 | 0.3 | 1.61 | 2.00 | 11.4 |

| ALL-S | TARS | TA | TIS | TICS | | | | | | | | | | | | |
|-------|------|----|-----|------|-------|-------|-------|-----|-----|-----|-----|-----|-----|------|------|------|
| Year | Team | G | GS | MPG | FG% | 3P% | FT% | OFF | DEF | RPG | APG | SPG | BPG | TO | PF | PPG |
| 2009 | West | 1 | 0 | 21.0 | 0.571 | 0.556 | 0.000 | 1.0 | 1.0 | 2.0 | 0.0 | 1.0 | 0.0 | 1.00 | 0.00 | 21.0 |

| PLAY | OFF S | TAT | 'IST | rics | | | | | | | | | | | | |
|--------|-------|-----|------|------|-------|-------|-------|-----|-----|-----|-----|-----|-----|------|------|------|
| Year | Team | G | GS | MPG | FG% | 3P% | FT% | OFF | DEF | RPG | APG | SPG | BPG | TO | PF | PPG |
| 2005 | SAC | 8 | 8 | 32.1 | 0.385 | 0.476 | 0.800 | 0.3 | 2.3 | 2.5 | 1.9 | 0.9 | 0.1 | 1.50 | 2.00 | 11.0 |
| 2006 | SAC | 9 | 9 | 28.2 | 0.527 | 0.500 | 0.846 | 0.9 | 3.7 | 4.6 | 1.6 | 1.6 | 0.1 | 1.44 | 2.90 | 11.8 |
| 2007 | SAC | 3 | 3 | 26.7 | 0.457 | 0.300 | 1.000 | 1.3 | 4.3 | 5.7 | 1.7 | 1.3 | 0.3 | 2.33 | 2.30 | 15.3 |
| 2008 | SAC | 3 | 3 | 30.0 | 0.513 | 0.250 | 1.000 | 1.7 | 4.3 | 6.0 | 2.7 | 1.0 | 0.3 | 2.33 | 3.70 | 18.0 |
| Career | | 23 | 23 | 29.7 | 0.465 | 0.431 | 0.909 | 8.0 | 3.3 | 4.2 | 1.8 | 1.2 | 0.2 | 1.70 | 2.60 | 12.8 |

| CAREER HIGHS | | | | |
|-----------------------------------|----|----------|-----------------|----------|
| Points | 32 | | @ New York | 07/23/09 |
| Field Goals Made | 12 | 2 Times | @ New York | 07/23/09 |
| Field Goals Attempted | 26 | | @ Phoenix | 06/13/09 |
| Three Point Field Goals Made | 5 | 11 Times | vs. Washington | 09/13/09 |
| Three Point Field Goals Attempted | 13 | | @ Phoenix | 07/15/09 |
| Free Throws Made | 11 | | vs. Washington | 08/12/07 |
| Free Throws Attempted | 11 | | vs. Washington | 08/12/07 |
| Offensive Rebounds | 6 | | @ Los Angeles | 06/22/07 |
| Defensive Rebounds | 10 | | vs. Minnesota | 09/13/09 |
| Total Rebounds | 12 | 2 Times | vs. Minnesota | 09/13/09 |
| Assists | 7 | | vs. Connecticut | 09/01/09 |
| Steals | 5 | | vs. Seattle | 09/09/08 |
| Blocks | 3 | | @ Phoenix | 08/12/05 |
| Minutes Played | 43 | 2 Times | @ Los Angeles | 06/22/07 |

| PLAYOFF CAREE | RH | IIGHS | | | |
|-----------------------------------|----|---------|-----------------|----------|--|
| Points | 22 | | vs. San Antonio | 08/23/07 | |
| Field Goals Made | 9 | | @ San Antonio | 08/27/07 | |
| Field Goals Attempted | 17 | | @ San Antonio | 09/22/08 | |
| Three Point Field Goals Made | 4 | 3 Times | @ Detroit | 08/30/06 | |
| Three Point Field Goals Attempted | 9 | | @ Connecticut | 09/15/05 | |
| Free Throws Made | 9 | | vs. San Antonio | 08/23/07 | |
| Free Throws Attempted | 9 | | vs. San Antonio | 08/23/07 | |
| Offensive Rebounds | 3 | | @ San Antonio | 08/25/07 | |
| Defensive Rebounds | 7 | | vs. San Antonio | 08/23/07 | |
| Total Rebounds | 8 | | vs. San Antonio | 08/23/07 | |
| Assists | 4 | 2 Times | @ San Antonio | 09/20/08 | |
| Steals | 3 | | @ Detroit | 08/30/06 | |
| Blocks | 1 | 4 Times | vs. San Antonio | 09/18/08 | |
| Minutes Played | 39 | | @ Connecticut | 09/15/05 | |



SIDNEY **SPENCER**

Position: Guard Height: 6-3 Birthday: 03-07-85

Birthday: 03-07-85 College: Tennessee '07 **Acquired:** Acquired rights via trade with Los Angeles Sparks in exchange for New York's 2010 first round Draft pick

Experience: Fourth Season (Overall), Second

Season (New York)



2009: Appeared in 33 games, with one DNP (Coach's decision) ... Scored season-high 15 points in Chicago on July 22, the team's first road win of the season ... Led the team in assists twice and scoring once ...Ranked No. 13 in the WNBA in three-point field goals per 40 minutes (2.59) ... **SEASON HIGHS:** PTS - 15, (@CHI, 7/22); REB - 4, (@MN, 6/23); AST - 3, (PHX, 7/26); STL - 1, (6X, @DET, 9/13); BS - 1, (WAS, 9/13); FGM - 5, (@CHI, 7/22); FGA - 7, (2X, WAS, 9/13); FTM - 3, (@WAS, 7/18); FTA - 3, (@WAS, 7/18); MIN - 29, (@DET, 9/10).

2007-2008 (LOS ANGELES): In 2007, saw action in 34 games with 22 starts ... Was ranked No. 3 in the WNBA in three-point shooting percentage (.439), No. 6 in free throw percentage (.881) and No. 10 in three-point field goals made (52) ... Led the Sparks in total points (327) ... In 2008, appeared in 33 games with two starts ... Was ranked 11th in the WNBA in three-point shooting percentage (.383) ... Scored in double figures four times ... **PLAYOFFS**: In 2008 series versus Seattle, scored five points and grabbed four boards.

TRANSACTION HISTORY: Selected by the Los Angeles Sparks with the 25th overall pick in the 2007 WNBA Draft ... New York acquired rights via trade with Los Angeles in exchange for the Liberty's 2010 first round Draft pick on May 5, 2009.

INTERNATIONAL: Competed with Gorzow in Poland this past off-season, averaging 24.9 mpg, 11.5 ppg and 3.5 rpg through 19 games in the Polish League ... Played for Maxima Broker in Slovakia averaging 13.8 ppg and 4.8 rpg prior to the 2009 WNBA season start ... Named as an 18-Under AAU National All-American in 2003 ... Helped lead her club, the Alabama Roadrunners, to a fourth-place finish in the 2003 AAU National Championships.

AS A COLLEGIAN: Won 2007 National NCAA Championship title ... Named SEC All-Tournament Team (2006), SEC All-Academic Team (2004-2007) and All-SEC Freshmen Team (2004).

PERSONAL: Sidney Lynn Spencer was born and raised in Hoover, Alabama to Steve and Janice ... Younger sister to Brad and Scott ... Loves to cook and watch the Food Network and HGTV ... Guiltiest pleasure is chocolate ... If given one super power, she'd want to be invisible ... Sport management major at Tennessee ... Began playing organized basketball when she was four years old ... Was very active in community work while in college, serving on the Fellowship of Christian Athletes In Action (FCAIA) leadership team and Student Athlete Advisory Committee (SAAC), amongst other local activities.

| REG | REGULAR SEASON STATISTICS | | | | | | | | | | | | | | | |
|--------|---------------------------|-----|----|------|-------|-------|-------|-----|-----|-----|-----|-----|-----|------|------|-----|
| Year | Team | G | GS | MPG | FG% | 3P% | FT% | OFF | DEF | RPG | APG | SPG | BPG | TO | PF | PPG |
| 2007 | LAS | 34 | 22 | 24.4 | 0.393 | 0.439 | 0.881 | 1.4 | 2.6 | 4.1 | 1.2 | 8.0 | 0.3 | 1.03 | 2.50 | 9.6 |
| 2008 | LAS | 33 | 2 | 13.7 | 0.406 | 0.383 | 0.944 | 0.8 | 1.0 | 1.9 | 0.5 | 0.4 | 0.1 | 0.70 | 1.50 | 5.3 |
| 2009 | NYL | 33 | 0 | 10.3 | 0.386 | 0.386 | 1.000 | 0.2 | 0.9 | 1.2 | 0.5 | 0.2 | 0.0 | 0.27 | 0.70 | 3.0 |
| Career | | 100 | 24 | 16.2 | 0.396 | 0.410 | 0.913 | 0.8 | 1.6 | 2.4 | 0.8 | 0.5 | 0.1 | 0.67 | 1.60 | 6.0 |

| PLAY | OFF S | TA | rist | rics | | | | | | | | | | | | |
|--------|-------|----|------|------|-------|-------|-------|-----|-----|-----|-----|-----|-----|------|------|-----|
| Year | Team | G | GS | MPG | FG% | 3P% | FT% | OFF | DEF | RPG | APG | SPG | BPG | TO | PF | PPG |
| 2008 | LAS | 5 | 0 | 9.6 | 0.250 | 0.000 | 1.000 | 8.0 | 1.0 | 1.8 | 0.2 | 0.0 | 0.2 | 0.60 | 1.00 | 1.4 |
| Career | | 5 | 0 | 9.6 | 0.250 | 0.000 | 1.000 | 8.0 | 1.0 | 1.8 | 0.2 | 0.0 | 0.2 | 0.60 | 1.00 | 1.4 |

| CAREER HIGHS | | | | |
|-----------------------------------|-----|---------|----------------|-----------|
| Points | 25* | | @ Seattle | 08/17/07 |
| Field Goals Made | 8* | | @ Sacramento | 06/02/07 |
| Field Goals Attempted | 19* | | vs. Sacramento | 06/22/07 |
| Three Point Field Goals Made | 6* | | @ Phoenix | 07/20/07 |
| Three Point Field Goals Attempted | 10* | | @ Phoenix | 07/20/07 |
| Free Throws Made | 6* | | @ Seattle | 08/17/07 |
| Free Throws Attempted | 6* | 2 Times | vs. Houston | 08/19/07 |
| Offensive Rebounds | 5* | 3 Times | vs. Sacramento | 07/10/08 |
| Defensive Rebounds | 9* | | @ Phoenix | 08/11/07 |
| Total Rebounds | 12* | | @ Phoenix | 07/20/07 |
| Assists | 5* | 2 Times | vs. Minnesota | 08/12/07s |
| Steals | 3* | | vs. Seattle | 06/24/07 |
| Blocks | 2* | 2 Times | vs. Seattle | 06/24/07 |
| Minutes Played | 37* | 2 Times | vs. Houston | 08/19/07 |

| PLAYOFF CAREE | R HIGHS | | |
|-----------------------------------|---------|-------------|----------|
| Points | 5* | vs. Seattle | 09/19/08 |
| Field Goals Made | 2* | vs. Seattle | 09/19/08 |
| Field Goals Attempted | 5* | vs. Seattle | 09/19/08 |
| Three Point Field Goals Made | None | | |
| Three Point Field Goals Attempted | 2* | vs. Seattle | 09/19/08 |
| Free Throws Made | 1* | vs. Seattle | 09/19/08 |
| Free Throws Attempted | 1* | vs. Seattle | 09/19/08 |
| Offensive Rebounds | 2* | vs. Seattle | 09/19/08 |
| Defensive Rebounds | 2* | vs. Seattle | 09/19/08 |
| Total Rebounds | 4* | vs. Seattle | 09/19/08 |
| Assists | 1* | vs. Seattle | 09/19/08 |
| Steals | None | | |
| Blocks | 1* | vs. Seattle | 09/23/08 |
| Minutes Played | 17* | vs. Seattle | 09/19/08 |

^{*} For Los Angeles





KIA VAUGHN

Position: Center **Height:** 6-4

Birthday: 01-24-87 **College:** Rutgers '09

Acquired: Selected in the first round (8th overall) of the 2009 WNBA Draft **Experience:** Second Season

2009: Appeared in 34 games with one start ... Posted in double figures four times and collected five or more rebounds five times ... Led the team in rebounds three times ... **SEASON HIGHS**: PTS - 15 (@ DET, 9/10); REB - 9 (@ CHI, 8/28); AST - 1 (8X, @ DET, 9/10); STL - 1 (6X, @ DET, 9/10); BS - 1 (3X, SEA, 9/01); FGM - 6 (@ DET, 9/10); FGA - 10 (PHX, 7/26); FTM - 3 (4X, WAS, 9/13); FTA - 5 (PHX, 7/26); MIN - 33 (@ DET, 9/10).

INTERNATIONAL: Prior to the 2010 WNBA season, competed in Israel for Ramat Hasharon while averaging 16.9 ppg and 9.9 rpg in Israeli League regular season play ... Earned a gold medal at the 2007 FIBA U21 World Championship (Moscow) averaging 4.1 ppg and 3.9 rpg in 13.8 mpg ... Gold medalist with the 2006 USA FIBA Americas Under-20 Championship Team (Mexico City) averaging 11.8 ppg, 3.5 rpg and 1.3 bpg ... Invited to the 2004 USA Basketball Junior National Team Trials, where she participated with former Scarlet Knight team-mates Matee Ajavon and Essence Carson, invited again in 2005.

AS A COLLEGIAN: Graduated leading the program in games played (135), surpassing team-mate Essence Carson by one game ... Recorded 68 and 40 career double-digit scoring and rebounding performances, respectively ... Finished collegiate career ranked second all-time in Scarlet Knight history for blocked shots (279) and rebounds (1,079) ... One of only four players in RU history to record more than 1,000 points and 1,000 rebounds in career ... Only the second player in program history to lead team in rebounding in four straight seasons (Liberty legend Sue Wicks was the other) ... As a senior, averaged 9.9 ppg and 7.2 rpg, leading the team in rebounds ... Registered five double-doubles in final season ... As a junior, named second team All-BIG EAST, All-Met First Team by the Metropolitan Basketball Writers Association ... Tied for 17th in final NCAA statistics in blocked shots per game in sophomore season ... In 2006-07 season, named to Final Four All-Tournament Team and the Greensboro Regional All-Tournament squad. All-BIG EAST First Team and the All-Tournament squad, All-Met Division I Women's College Basketball Player of the Year, Kodak/WBCA Region I All-American ... Contributed 11 rebounds NCAA Tournament debut as a freshman ... Named the BIG EAST Preseason Freshman of the Year and earned a spot on the ESPN.com Preseason Freshman All-America Team.

PERSONAL: Born and raised in the Bronx ... Eldest daughter of Aja Ellington, has seven younger brothers ... Has a dog named Prince ... Walked past Madison Square Garden everyday on her way to high school at St. Michael's Academy in mid-town Manhattan ... Pre-game ritual is to listen to her favorite singer, Beyonce on her iPod ... Wears No. 15 because one of her younger brothers was born on December 15 ... Journalism major at Rutgers ... Credits her exceptional foot skills to double-dutch jump roping ... The most surprising fact about her is her fear of clowns ... Began playing basketball in middle school by the influence of her mother ... Was named the 2005 New York State Gatorade Player of the Year.

| REG | ULA | R SE | ASON S | STATIS | TICS | | | | | | | | | | |
|--------|-----|------|--------|--------|-------|-------|-----|-----|-----|-----|-----|-----|------|------|-----|
| Year | G | GS | MPG | FG% | 3P% | FT% | OFF | DEF | RPG | APG | SPG | BPG | TO | PF | PPG |
| 2009 | 34 | 1 | 11.6 | 0.493 | 0.000 | 0.500 | 1.0 | 1.6 | 2.6 | 0.2 | 0.2 | 0.1 | 0.94 | 1.70 | 4.8 |
| Career | 34 | 1 | 11.6 | 0.493 | 0.000 | 0.500 | 1.0 | 1.6 | 2.6 | 0.2 | 0.2 | 0.0 | 0.94 | 1.70 | 4.8 |

| CAREER HIGHS | | | | |
|-----------------------------------|------|---------|----------------|----------|
| Points | 15 | | @ Detroit | 09/10/09 |
| Field Goals Made | 6 | | @ Detroit | 09/10/09 |
| Field Goals Attempted | 10 | | vs. Phoenix | 07/26/09 |
| Three Point Field Goals Made | None | | | |
| Three Point Field Goals Attempted | 1 | 2 Times | vs. Indiana | 09/09/09 |
| Free Throws Made | 3 | 4 Times | vs. Washington | 09/13/09 |
| Free Throws Attempted | 5 | | vs. Phoenix | 07/26/09 |
| Offensive Rebounds | 5 | | @ Chicago | 08/28/09 |
| Defensive Rebounds | 5 | | @ Phoenix | 06/10/09 |
| Total Rebounds | 9 | | @ Chicago | 08/28/09 |
| Assists | 1 | 8 Times | @ Detroit | 09/10/09 |
| Steals | 1 | 6 Times | @ Detroit | 09/10/09 |
| Blocks | 1 | 3 Times | vs. Seattle | 09/01/09 |
| Minutes Played | 33 | | @ Detroit | 09/10/09 |

KALANA GREENE

Position: Guard Height: 5-10

Birthday: 07-13-87 **College:** Connecticut

Acquired: Selected in the second round (13th overall) of the 2010 WNBA Draft

Experience: Rookie



AS A COLLEGIAN: Played in 157 games, with 125 starts and finished collegiate career averaging 9.2 ppg, 4.8 rpg and 1.4 apg ... Competed in just eight games during the 2007-08 season before suffering a season-ending right knee ACL tear ... Graduated ranked No. 18 on UCONN's scoring leaders list (1,444) ... Posted in double figures 72 times in her career, including 24 as a senior ... Registered eight 20-plus point scoring efforts and 13 double-digit rebounding efforts for nine career double-doubles ... As a senior became 33rd UCONN player in program history to record 1,000 career points ... Earned 2010 Associated Press All-America Honorable Mention, 2010 NCAA Dayton Regional All-Tournament Team, 2010 BIG EAST Tournament Most Outstanding Player, 2010 All-BIG EAST First Team, 2009 WBCA Classic All-Tournament Team, 2009-10 Preseason All-BIG EAST, 2009 BIG EAST All-Tournament Team, 2007 NCAA All-Fresno Regional Team and one-time BIG EAST Player of the Week.

PERSONAL: Kalana Lanette Greene was born on July 13, 1987 to Addison and Cynthia Greene ... Urban studies major at Connecticut ... Lettered in volleyball and track and field during her prep career ... Named 2005 Gatorade High School Player of the Year in South Carolina while boasting a 3.5 grade point average.

#1

ASHLEY **HOUTS**

Position: Guard Acquired Height: 5-6

Birthday: 12-31-87 College:Georgia'10 **Acquired:** Selected in the second round (16th overall) of the 2010 WNBA Draft

Experience: Rookie



INTERNATIONAL: Won gold with the U.S. National Team at the 2009 World University Games and the 2007 FIBA U21 World Championships.

AS A COLLEGIAN: Completed collegiate career averaging 11.4 ppg, 3.0 rpg and 4.2 apg in 133 games with 130 starts ... Graduated ranked No. 14 in points (1,514), No. 3 in games played (133), No. 3 in games started (130), No. 3 in assists (565), No. 3 in steals (319), No. 3 in free throws made (439), No. 5 in free throw attempts (555), No. 6 in three-point attempts (452) and No. 8 in three-pointers made (145) ... Shattered the Georgia career record for minutes played (4,768) ... Become the third player in UGA history, with Teresa Edwards and Kelly Miller, to lead the Lady Bulldogs in both assists and steal for four seasons ... Named Lowe's Senior CLASS First Team All-America squad, Southern Miss Thanksgiving Classic MVP, 2008-09 WBCA State Farm All-America squad, All-SEC Second Team, FIUD Fun & Sun Classic MVP, 2006-07 SEC Freshman of the Year, four-time SEC Freshman of the Week and Freshman All-America squad.

PERSONAL: Amanda Ashley Houts was born on December 31, 1987 to Greg and Joni Houts in Trenton, GA ... Sister to Emily and younger brother Andrew ... Favorite movie of all-time is Dreamer ... Celebrities she would most like to meet are Michael Jordan and LeBron James ... Favorite meal is her nanny's chicken pot pie ... Biggest pet peeve is messy people/rooms ... Favorite athlete to watch in another sport is Peyton Manning ... Owning a ranch with horses and a Rubicon Jeep Wrangler are amongst the items on her bucket list ... Chose her Recreation and Leisure Studies major at Georgia because she'd like to coach basketball and travel around the globe someday ... Named homecoming queen and Miss Dade County High as a senior.





CORY MONTGOMERY

Position: Forward Height: 6-2

Birthday: 09-11-87 **College:** Nebraska '10

Acquired: Selected in the third round (25th

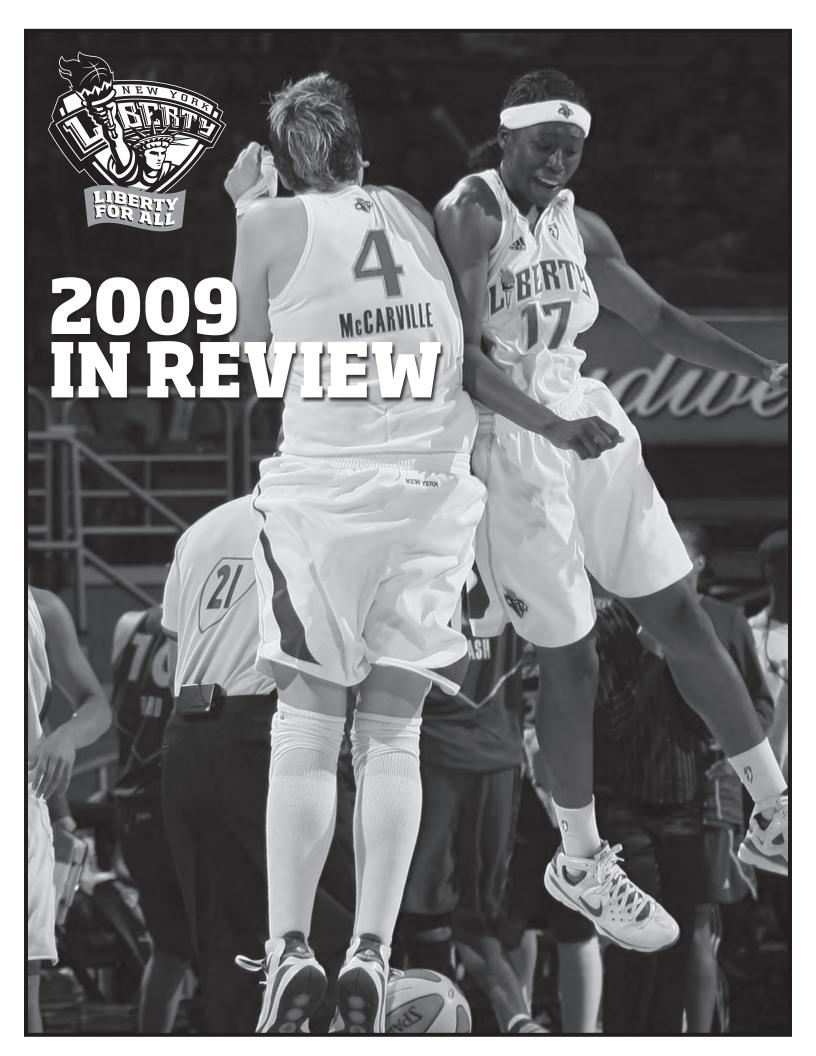
overall) of the 2010 WNBA Draft

Experience: Rookie

AS A COLLEGIAN: Helped Nebraska produced its best season in school history as a senior, including a 32-2 overall mark, a 16-0 conference mark for the school's first-ever Big 12 regular-season title and first-No. 1 seed in the NCAA Tournament ... Completed collegiate career averaging 10.6 ppg and 4.8 rpg through 130 games with 69 starts ... Graduated No. 12 in career scoring (1,378) and No. 13 in rebounds (627), tied for No. 2 in career games played (130), tied for No. 3 in career three-point field goal percentage (.385) and No. 9 in three-point field goals made (80) ... Named 2010 First-Team All-Big 12, 2009 Honorable-Mention All-Big 12, 2009 Second-Team Academic All-Big 12, 2008-09 Nebraska Offensive Player of the Year, First-Team Academic All-Big 12 (2010, 2008), Big 12 Player of the Week (Dec. 1, 2008), six-time Big 12 Commissioner's Academic Honor Roll (Fall 2006, 2007, 2009; Spring 2007, 2008, 2009), Saint Mary's Hilton Concord Thanksgiving 2009 All-Tournament Team, Holiday Inn & Suites Express Midtown Thanksgiving 2008 All-Tournament Team and Oahu Classic 2007 All-Tournament Team ... Graduated ranked as the No. 8 Husker in program history to post 1,300 points and 600 career rebounds.

PERSONAL: Corinna Virginia Montgomery was born on September 11, 1987 in Brooklyn Center, MN to Mike and Jodi Montgomery ... Has an older brother and two younger sisters, one of whom is a member of the Drake women's basketball team ... Grew up in Cannon Falls, MN ... Business administration major at Nebraska ... Enjoys music, plays the clarinet, piano, flute and saxophone ... Earned academic all-state honors in high school in both basketball and volleyball.







2009 GAME-BY-GAME RECAPS

GAME 1 / 06-07-09: CT 66, NY 57

New York dropped its Opening Day game against Connecticut and slipped to 3-10 overall in season openers ... The Liberty controlled the tempo in the first frame edging the Sun 16-15 behind Shameka Christon's seven points ... The second quarter saw three ties, but as the seconds winded down New York stayed close ... Sidney Spencer's free throws under the one minute mark brought the Liberty within one point ... As time expired after a Sun shot clock violation, Leilani Mitchell heaved a one-handed toss from beyond halfcourt and gave New York a 32-30 lead heading into the half ... Connecticut took over in the third period, taking advantage of New York's scoring drought and going up by as many as 12 ... With seven minutes remaining, McCarville nailed a trey to pull the Liberty within five, but Erin Phillips answered with a three pointer for the Sun and extended their lead to eight ... The visitors maintained their lead in the final frame, leading by as many as 11 and secured their victory ... Christon netted a team high 13

GAME 2 / 06-10-09: NY 84, PHX 91

New York came out with a red-hot shooting hand (62.5-percent from the floor) to take a 26-22 lead in the first quarter led by Janel McCarville's perfect four-for-four shooting ... Phoenix edged the Liberty in the second frame, outscoring the visitors 21-18, behind the play of Diana Taurasi and her seven points ... Shooting 54.5-percent from long range for the half, New York led 44-43 heading into the break ... The shots were not falling for the Liberty in the second half and the Mercury took advantage of that opportunity ... New York's poor shooting and turnovers sparked Phoenix to make a 9-2 run to start the fourth quarter ... The Mercury took a 78-70 lead with just under five minutes remaining and the Liberty's shooting woes continued and they never got closer than five points the rest of the way ... Essence Carson netted a team-high 18 points and Loree Moore chipped in 13 off the bench.

GAME 3 / 06-13-09: NY 60, SAN 63

New York was unable to hold onto its six-point fourth quarter lead and dropped its third straight game of the season ... San Antonio went on an 11-0 late run to take the lead, led by Becky Hammon's 10 fourth quarter points ... Plagued by a scoring drought that spanned over three minutes, the trailing Liberty were brought within two points after Essence Carson connected on a threepointer at the top of the key ... Hammon answered with a lay-up on the other end to push the score to 62-58, followed by a lay-up from Janel McCarvile to bring New York within two once again at 7.3 to go ... Carson sent Sophia Young to the foul line with 5.8 remaining ... After Young connected on one of her attempts, the Liberty was unable to get a shot off as time expired ... After missing the previous game, Shameka Christon came off the bench to net a season-high 21 points ... McCarville had a season-high nine boards.

GAME 4 / 06-19-09: SAN 61, NY 77

With a strong start, the Liberty was able to notch its first win of the season ... After going up nine points with just under seven minutes, New York

used an 11-0 run to lead San Antonio 25-7 ... Holding onto a 21-point lead, the Liberty headed into the break behind Shameka Christon's 10 points ... To open the third frame, Janel McCarville connected on 14-foot jumper to give New York its largest lead of the night, 47-24 ... With just over two minutes left in the period, San Antonio cut its deficit to 14 points Although the Silver Stars out-scored its hosts in the final frame, it was not enough and New York earned the victory ... McCarville scored 18 points, Christon had 15 and Essence Carson added 12.

GAME 5 / 06-21-09: NY 93, ATL 81

New York achieved its first road victory of the summer with a steady performance in Atlanta ... The Dream went ahead by four points in the first frame, but never led again ... Up 46-38 at the break, the Liberty was led by Shameka Christon's nine points and Ashley Battle's four rebounds ... When Cathrine Kraaveveld connected on a jumper, New York took an 11-point lead with five minutes to go in the third ... The Liberty soon enough extended then its lead to 15 on a Christon threepointer ... In the final frame, New York had its largest lead of the game at 89-69 and never looked back ... The Liberty had four scorers in double-figures, including Christon with a team-high 17 and Janel McCarville adding 15.

GAME 6 / 06-23-09: NY 57, MN 69

A hot handed Candice Wiggins and 20 turnovers led to New York's demise in the Twin Cities ... Trailing by 13 points in the first half and by 11 at the break, the Liberty started the third quarter with a strong 8-0 run ... New York's push quickly slowed down after missing seven of its attempts with four turnovers and Minnesota took advantage going up by 21 points ... The Lynx allowed 17 points from the visitors in the final frame, but it was not enough to overcome the lead built in the third quarter ... The Liberty's two game winning streak came to halt despite Shameka Christon's seasonhigh 25 points ... Wiggins added 25 of her own.

GAME 7 / 06-26-09: IND 82, NY 81 (OT)

Ebony Hoffman's pair of free throws with 4.8 seconds left in overtime sealed Indiana's 20th victory in the all-time regular season series history ... New York held Indians to just 16.7-percent field shooting in the first quarter, limiting the visitors to just seven points ... The Fever's shooting struggles rolled into the second frame and the Liberty went into the break on top 33-20 ... Indiana fought back in the third behind the play of Katie Douglas, pulling within nine points just under seven minutes to go in the third quarter ... Christon answered with six points in the Liberty's next two trips down the floor and pushed New York up by 13 ... Entering the final frame, Douglas once again fired back and brought the Fever within four points ... With the game tied at 68-68 with 14.1 left in regulation, neither teams were able to connect and the game was sent into overtime ... New York led by five points in overtime, with eight points from Loree Moore ... The Liberty turned the ball over with 19.9 seconds to go and eventually sent Hoffman to the line ... Christon attempted a 17-foot jumper with 1.9 seconds on the clock, but was unable to save New York.

GAME 8 / 06-27-09: NY 54, IND 63

After a strong third period, New York was unable to start a fourth quarter rally to fight back against the Fever and dropped its second game to the Fever in its home and home series ... At the break, the Liberty trailed by 11 points and pulled within four points in the third quarter at 56-60 ... Ebony Hoffman pushed the Fever back on top with a three-pointer with under five minutes of play and helped clinch the victory for Indiana ... Essence Carson had a team-high 14 points and Tiffany Tackson came off the bench to grab a team-high

GAME 9 / 07-02-09: DET 64, NY 80

The Liberty snapped a three-game skid with a triumphant win over its Conference foe ... After mounting a 15-point lead in the second frame, New York held Detroit to just eight points ... The Liberty held its lead going into the break up 39-26 ... The Shock used an 11-2 run late in the third period to bring the visitors within six points ... Essence Carson knocked down a three-pointer with 26 seconds to go to push New York ahead by nine to close out the period ... Shameka Christon's five points extended the lead to 11 to open the final quarter ... Ahead by 15 points, New York earned its largest lead of the game on Christon's trev with just over three minutes to go ... One of the Liberty's four players in double figures, Christon finished with a game-high 25 points.

GAME 10 / 07-09-09: LA 69, NY 60

New York got off to an early 11-point lead by holding Los Angeles scoreless through the first five minutes, and out-scored the visitors 15-9 at the end of the quarter ... The Sparks battled back in the second frame using a 12-3 run and took a three-point lead on a three-point play from veteran Tina Thompson ... By half-time, the Liberty tied the game at 33 with an 11-3 run ... Despite eight points from Janel McCarville, the Sparks held onto a six-point lead over the hosts ... New York came within 11 points in the final period, but was unable to mount a comeback ... McCarville netted a team-high 18 points, while Essence Carson added

GAME 11 / 07-11-09: ATL 69, NY 71

A perfect team free-throw performance, including a pair from Cathrine Kraayeveld with 11.5 seconds left lifted the Liberty to victory over the Dream for the second time this summer ... Atlanta knocked down 10 of its 22 shots to take an early first quarter lead at 24-16 ... Using a run that carried over into the second frame, the Dream continued its scoring surge to lead 30-19 with just under seven minutes remaining in the first half ... New York battled back with its own run led by Kia Vaughn's six points to bring the hosts within four points ... Atlanta led at the break 36-31 ... Trailing in the fourth quarter, the Liberty tied the game at 69 with Janel McCarville's three point play with 43.9 seconds remaining ... Kraayeveld then sunk her two free throws and in with the next possession, Shalee Lehning missed a six-foot jumper ... Chamique Holdsclaw collected the rebound, but lost the ball to Shameka Christon as time expired.

2009 GAME-BY-GAME RECAPS

GAME 12 / 07-18-09: NY 67, WAS 68

Entering the fourth quarter with a 16-point deficit, the Liberty brought the game within two points in the final two minutes, but was unable to overcome the Mystics ... New York led after one quarter of play 14-12, but Washington poured in 20 points in the next frame ... Back to back treys from the Mystics pushed the hosts ahead 32-28 at the break ... With a 14-5 run to open the third period, Washington went ahead by 10 ... The Liberty came alive in the fourth quarter to battle back ... Cathrine Kraayeveld's lay-up with 1:19 remaining pulled New York within two points ... Alana Beard's jumper with 39.9 seconds to go put the Mystics up four ... With 23.2 on the game clock, Shameka Christon sunk a jump shot and was fouled by Chasity Melvin to give New York hope once again ... However, Christon's free throw was off mark and Washington regained possession ... Kraayeveld sent Lindsey Harding to the charity stripe with 8.2 seconds remaining ... After Harding connected on both to net a game-high 23 points, Christon made a three pointer at the buzzer, but it was not enough ... Christon finished with 21 points.

GAME 13 / 07-19-09: ATL 86, NY 89

With the score tied at 84, Shameka Christon sunk a three-pointer at the top of the key with 20.7 seconds remaining, followed by a pair of free throws in the next possession to lift the Liberty over the Dream for the third time this season ... New York mounted a large lead in the second period using a 21-4 run and headed into half-time up 17 points ... The Liberty's lead diminished as the Dream scored 36 points in the third frame ... Chamique Holdsclaw netted nine points during a 14-0 run to bring Atlanta within four points under three minute mark ... Holdsclaw tied the game at 84 on the free throw line ... Christon finished the game with a career-high 32 points.

GAME 14 / 07-22-09: NY 77, CHI 70

Heading into the fourth quarter facing an eightpoint deficit, Sidney Spencer came off the bench to net a season-high 15 points to push the Liberty past the Sky en route to the team's second road win of the season ... Cathrine Kraayeveld's pair of free throws at the four-minute mark brought New York within one point at 66-67 ... Chicago's Jia Perkins missed a jump shot as New York regained possession and Loree Moore found Spencer who knocked down a 21-footer to put the Liberty up by two ... In the next trip down the court, Janel McCarville fed the ball to Spencer for another trey to give New York a five-point advantage ... Perkins connected on a three of her own to bring the hosts within two, but Spencer once again drained a three-pointer with 1:35 remaining ... The Sky was unable to connect on its two shot attempts and turned the hall over twice and sent Shameka Christon to the free throw line with 36.2 to go ... Christon hit both foul shots to put the score at 77-70 ... The Sky missed their last two shot attempts and Christon grabbed the rebound as time expired.

GAME 15 / 07-23-09: SAC 88, NY 73

The Liberty suffered its fourth loss at home and had the two-game win streak snapped at the hands of the last place Monarchs ... Behind the play of the reserves, New York was able to fight back from an eight-point deficit coming out of

the half ... Sidney Spencer and Ashley Battle connected on consecutive three-pointers, followed by a lay-up from Leilani Mitchell to bring the Liberty within five points just over the two-minute mark ... Within four points in the final frame on a Janel McCarville lay-up, the Liberty unraveled soon enough and the Monarchs took advantage by going on a 14-1 run to secure its fourth victory ... Essence Carson netted a career-high 20 points on 50-percent field shooting.

GAME 16 / 07-26-09: PHX 94, NY 88

Cathrine Kraayeveld tied the game at 88 on a three-pointer with 50.4 seconds remaining, but Le'Coe Willingham scored four points in a 30-second span to push the Mercury over the Liberty ... Shameka Christon's shot attempt to save the game for the Liberty was stripped and the visitors secured the victory ... Trailing by as many as nine points in the fourth quarter ... The Liberty battled back to tie the score at 81 on Essence Carson's pair of free throws just under the three-minute mark ... Janel McCarville put New York on top with her own pair of free throws, but Diana Taurasi answered back with a three-pointer to give Phoenix the lead once again ... The Liberty produced a dominate first half effort on .476-percent field shooting, guided by Christon's 11 points ... New York had a five-point lead heading into the break ... Christon finished with 21 points and Carson added 14 ... Taurasi netted a season-high 34 points for

GAME 17 / 07-30-09: WAS 78, NY 75

The Liberty battled back from a 22-point third-quarter deficit behind the play of Janel McCarville, but the Mystics pulled away in the final seconds to take the win ... It was with 3:05 to go in the game that McCarville's pair of free throws pulled New York within two points ... Alana Beard sunk a jumper almost a minute later ... When Beard was sent to the line with 1:42 remaining, she pushed the Mystics ahead by five ... The first half saw a scoring surge from the visitors, taking a commanding 34-12 lead in the opening frame ... New York trailed by 18 points heading into the break ... McCarville's 28 points were a season-high.

GAME 18 / 08-01-09: NY 83, ATL 89

Despite multiple lead changes early on, New York took charge up until the third period and was unable to recover as Atlanta turned up the defensive pressure ... The Liberty shot 48.5-percent from the field to head into the break up 40-39 over the hosts ... Three New York starters chipped in seven points ... Chamique Holdsclaw netted eight of her 18 points in the third frame to help push the Dream ahead ... Atlanta then used a 27-10 run to take a 10-point lead with two minutes remaining in the game ... The Liberty chipped away that lead and got within four points just under the minute mark, but it was the closest it would get ... Shame-ka Christon, one of four New York scorers in double figures, netted a game-high 23 points.

GAME 19 / 08-04-09: NY 64, DET 76

The opening frame started out with each team going shot for shot, but the Shock pulled away down the stretch and evened the season series at 1-1 ... Detroit dominated the paint, grabbing 13 boards to the Liberty's five in the second quarter ... Janel McCarville gave New York a boost with 10 first

half points to head into the break trailing 31-32 ... Using a 12-5 run to tip off the second half, the Shock led by nine at the end of the third period on 56.3-percent field shooting ... A three-pointer from Cathrine Kraayeveld and a Kia Vaughn lay-up brought New York within four points, but it would be the closest the visitors would get ... Shameka Christon netted a team-high 14 points on a perfect eight-for-eight free throw shooting performance.

GAME 20 / 08-07-09: NY 84, SAC 66

New York snapped a five-game skid with a season series wrapping victory at Arco Arena ... Consistent shooting and tencious defense led to a 41-39 halftime lead for the Liberty ... Janel McCarville netted 12 points in the half ... Sacramento took its first lead of the game with 7:35 remaining in the third period on a steal and basket from Rebekkah Brunson to bring the score to 44-45 ... New York pushed back and scored eight straight, including six points from Tiffany Jackson ... The Liberty out-scored the hosts 26-14 in the frame behind the play of the reserves \dots Up 14 points heading into the fourth quarter, New York never looked back and sealed the first victory for interim head coach Anne Donovan ... McCarville finished with 18 points ... It was the first win for the Liberty in Sacramento since 07/22/05.

GAME 21 / 08-08-09: NY 69, SEA 70

The Liberty fought back from a 10-point fourth quarter deficit, but was unable to execute in its final possessions and suffered its 14th loss of the summer ... Janel McCarville scored six straight points to chip away at the hosts lead and eventually gave New York the lead with 5:24 remaining .. The Liberty and Storm would exchange the lead five more times ... With the game tied at 69 with 3:11 to go, Sue Bird was fouled by Loree Moore and connected on one free throw to give Seattle a one-point lead ... New York had three possessions to score, but Moore turned over the ball, Shameka Christon's shot was blocked and Essence Carson stepped on the baseline under the basket for the team's 13th turnover ... McCarville netted a gamehigh 22 points.

GAME 22 / 08-11-09: NY 65, LA 61

Essence Carson's driving lay-up with 20 seconds remaining secured a Liberty victory at the Staples Center ... Trailing by four points at halftime, New York obtained its first lead of the second half on lay-up from Janel McCarville with just over six minutes left in the third quarter, making the score 43-41 ... The Liberty continued to push the tempo behind the play of Loree Moore ... Moore scored six of her 10 points in the third quarter and added two steals ... With New York leading by as many as nine in the final frame, the Sparks used their free throws to stay in the game ... Candace Parker's free throw with 36.9 remaining brought Los Angeles within two points, the closest it would ever get, as Carson sealed the game winning lay-up in the next trip down the floor ... Shameka Christon finished with 11 points for the Liberty in the second win of the five game road trip.

GAME 23 / 08-14-09: CHI 88, NY 77

Shameka Christon ignited a second half rally for the Liberty to battle back from a 28-point first half deficit, but time ran out for New York ... The hosts trailed by 20 points with seven minutes remaining



2009 GAME-BY-GAME RECAPS

in the first half ... Chicago used an 11-3 run to head into the break on top, 50-22 ... Janel McCarville netted 12 points ... Christon scored 19 points in the third period to help bring New York within nine points, 66-57, with 1:48 left in the third period ... The Sky kept on pace and pushed the lead back to 13 to end the quarter ... New York continued to rally to once again get within nine points just under the two-minute mark ... Jia Perkins scored six straight points for Chicago to secure the win ... Christon finished with a game-high 25 points.

GAME 24 / 08-16-09: NY 60, WAS 59

Janel McCarville's free throw with 9.1 seconds remaining lifted the Liberty over the Mystics for just the first time this season ... Leading at half-time, 31-23, New York was held to just nine points in the third frame as Washington poured on a scoring barrage to take control of the game ... Cathrine Kraayeveld's three pointer with 3:29 left in the fourth quarter pushed the Liberty back on top 53-52 ... Alana Beard answered with a trey of her own with 2:51 to go to tie the game at 55 ... Shameka Christon sent Lindsey Harding to the free throw line less than a minute later to give the lead back to the hosts ... It wasn't until 44.3 seconds in the game that the Liberty was able to tie the game again at 57 ... Beard once again pushed the Mystics ahead by two with 23.3 ... In the next possession, New York worked the ball to McCarville, who tossed up a one-handed off-balance floating shot from the lane and was fouled by Crystal Langhorne, which led to the winning free throw ... Mc-Carville finished with a game-high 19 points.

GAME 25 / 08-19-09: NY 69, CT 74

Leading by as many as 17 points in the first half, New York fell behind the Sun in the second half and suffered its 16th loss on the summer ... Cathrine Kraayeveld's three-point attempt with 9.9 seconds remaining, which would have tied the game, was a miss and Connecticut regained possession of the ball to seal the victory ... The Liberty maintained the lead through the second half, until Sandrine Gruda gave the Sun a two-point edge and the hosts never trailed again ... Despite missing seven of its first eight attempts to start the game, New York went on to make 15 of its next 23 to achieve that 17-point first half lead ... Kraayeveld finished with 13 points.

GAME 26 / 08-21-09: CT 83, NY 85 (OT)

Janel McCarville's driving lay-up with 8.2 seconds remaining pushed the Liberty past the Sun in overtime ... New York led by three points with 15.4 seconds left in regulation, until Anete Jekabsone-Zogota tied the game with a three pointer with 1.3 seconds remaining and sent the game into overtime ... In overtime, Connecticut led 83-81 with just over two and a half minutes to go ... Shameka Christon tied the game on a driving lay-up ... Erin Phillips missed a three pointer in the Sun's next possession, which led to the Liberty's game winning play ... New York built an 11-point first half lead and headed into the break on top 32-40 ... Christon and McCarville combined for 45 points.

GAME 27 / 08-23-09: MN 67, NY 80

Trailing by 17 points in the first quarter, the Liberty used a team effort to stage a comeback and secure a thrilling victory at Madison Square Garden over the Lynx ... New York used a 9-0 run be-

ginning in the second quarter through the third to take a one-point lead ... Minnesota took a brief lead with just over six minutes in the frame until the Liberty used another 9-0 run to push ahead by eight ... New York would never trail again ... Shameka Christon led the way with 24 points and Cathrine Kraayeveld added a season-high 18 ... With the win, the Liberty established its first two game win-streak since July 22nd.

GAME 28 / 08-28-09: NY 77, CHI 96

Despite getting down early (16-point second quarter deficit), the Liberty cut the Sky's lead to two points in the third quarter, but the team's fourth quarter turnovers led to Chicago's victory ... Both teams came out firing and the first quarter saw seven lead changes ... The Sky built its 16-point lead in the second frame, but the Liberty was able to come within eight points heading into the break ... New York staged its comeback in the third quarter and came within two points five times, led by Kia Vaughn's nine points in the period ... To start the final frame, the Liberty trailed by just four points, however committed six consecutive turnovers and the Sky took advantage ... New York did not score until the five-minute mark, but Chicago had already mounted its largest lead of the game (24) ... Tiffany Jackson netted a season-high 16 points.

GAME 29 / 08-30-09: CHI 63, NY 77

After suffering a loss to the Sky just two days earlier, the Liberty took revenge with a triumphant win on The Garden floor ... Chicago tied the game at 6-6 with 6:35 to go in the first quarter and New York used a 6-0 run to take the lead which would eventually last for the remainder of the game ... At the end of the first period, the Liberty mounted a 10-point lead ... New York continued the scoring surge and went up by as many as 19 points going into half-time on a Shameka Christon three-pointer with 2.6 seconds remaining to make the score 43-29 ... The third quarter produced the Liberty's largest lead of the game (27) ... Shyra Ely's eight fourth quarter points brought Chicago within 11 points with under four minutes to go in the game, but the Liberty's defensive efforts sealed the victory ... Christon scored a game-high 18 points and in her first game back from an ankle injury, Janel McCarville added 15 points and eight boards.

GAME 30 / 09-01-09: SEA 65, NY 58

Seattle swept New York in the season series with a late come from behind victory at The Garden ... With the game tied at 55 with just over two minutes to go, Swin Cash sunk a 19-foot jump shot to put the Storm on top ... After the Liberty turned the ball over in the next possession, Sue Bird extended the visitors lead to five on a jumper of her own ... New York led at half-time by one point, despite shooting 32 percent from the field for the half ... Kia Vaughn came off the bench to net 11 points, while Cathrine Kraayeveld led the way with 14 points and nine boards.

GAME 31 / 09-04-09: NY 85, CT 88 (OT)

The Liberty was eliminated from playoff contention with an overtime loss at Mohegan Sun ... New York held a nine-point lead in the fourth quarter, but Connecticut kept the visitors scoreless for the final five minutes of the game ... Lindsay Whalen tied the game at 73 with one minute remaining ... The Liberty had four attempts to break the tie,

but missed all of them ... Amber Holt attempted a three-pointer with 2.9 seconds to go, but the shot was off mark and the game was sent into overtime ... New York once again had a lead - going ahead by three points - twice in overtime ... Anete Jekabsone-Zogota sunk a three pointer with 1:54 remaining to tie the game at 80 ... Holt scored four straight points for the hosts for a five point advantage ... Shameka Christon was fouled shooting a three-pointer and made all her free throws with 8.9 seconds to go to bring the Liberty within one point ... Whalen was fouled on the other end of the floor in the next possession and sunk both free throws with 7.2 seconds in the game ... Sidney Spencer's three-point attempt with 0.2 seconds was a miss and time expired ... Christon finished with 22 points.

GAME 32 / 09-08-09: IND 69, NY 63

The Liberty battled back from a double-digit third quarter deficit, but was unable to knock down shots in the final stretch ... Down by 12 points in the third, New York tied the game twice in the fourth quarter with just under six minutes to go ... Ashley Battle scored nine of her 12 points in the final frame ... Indiana held the hosts scoreless until the minute mark and built a six-point lead to take the win ... The Fever headed into half-time with a 10-point lead ... Essence Carson, one of three Liberty scorers in double figures, finished with 17 points.

GAME 33 / 09-10-09: NY 87, DET 94 (OT)

Essence Carson sunk a three-pointer with six seconds remaining to tie the game at 84, which eventually led to overtime where the Liberty let the game slip away ... Deanna Nolan led the charge for the Shock in the extra period, nailing back-to-back three pointers to push the score to 84-90 with three minutes to go ... New York scored just once in overtime, on Sidney Spencer's trey with just over a minute to go and pulled the visitors within five points ... In the next possession, Carson snatched the ball from Nolan, but missed her shot attempt and fouled Shavonte Zellous on the rebound ... Zellous connected on both free throws to finish off the victory for Detroit ... Trailing by 10 points at halftime, the Liberty staged a strong fourth quarter comeback (33 points) to stay in the game ... Carson finished with a career-high 28 points and Kia Vaughn, in her first career start, added her own career-high of 15 points in the team's final road game of the season.

GAME 34 / 09-13-09: WAS 65, NY 86

The Liberty snapped a five-game skid to close out its 13th season with a win at The Garden ... New York built a 16-point lead in the third quarter as Essence Carson and Tiffany Jackson combined for 24 points in the period ... Washington cut the deficit to seven points with less than five minutes to go ... Jackson fired back with consecutive baskets to push the Libs back on top by 10 points and three minutes remaining ... The lead was extended to 16 once again with just over a minute to go as Carson connected on a trey, followed by a jumper from Jackson and a lay-up by Carson ... The Mystics were unable to get any closer than 10 points in the final frame ... Carson and Jackson finished with 17 points and 12 points, respectively.

2009 TEAM HIGHS AND LOWS

LIBERTY

HIGH

35, @ Atlanta, 6/21

82, Phoenix, 7/26

57.4, @ Atlanta, 6/21

12, Four times, 9/10

28, Sacramento, 7/23

23, Connecticut, 8/21

29, Three times, 8/21

17, @ Atlanta, 8/1

30, Three times, 8/23

47, @ Atlanta, 8/1

26, @ Atlanta, 6/21

18, Atlanta, 7/11

25, @ Atlanta, 8/1

10, @ Atlanta, 8/1

31, San Antonio, 6/19

26, Atlanta, 7/19

48, Chicago, 8/30

29, Twice, 8/14

33, @ Detroit, 9/10

50, Twice, 9/13

13, Indiana, 6/26

93, @ Atlanta, 6/21

CATEGORY

Field Goals Made

Field Goals Attempted

Field Goal Percentage

Three-Pointers Made

Three-Pointers Attempted

Free Throws Made

Free Throws Attempted

Offensive Rebounds

Defensive Rebounds

Total Rebounds

Assists

Steals

Turnovers

Blocked Shots

First Quarter Points

Second Ouarter Points

First Half Points

Third Quarter Points

Fourth Quarter Points

Second Half Points

Overtime Points

Points

LOW

18, Connecticut, 6/7

52, Minnesota, 8/23

32.1, Connecticut, 6/7

3, Los Angeles, 7/9

12, Washington, 7/30

3, @ Los Angeles, 8/11

7, Seattle, 9/1

5. Six times, 9/10

12, Sacramento, 7/23

20, Sacramento, 7/23

7, Twice, 8/4

3, @ Indiana, 6/27

8, Phoenix, 7/26

0, @ Chicago, 7/22

10, Indiana, 9/8

8, @ Indiana, 6/27

23, Twice, 9/8

6, Connecticut, 6/7

10, @ Indiana, 6/27

25, Connecticut, 6/7

3, @ Detroit, 9/10

54, @ Indiana, 6/27

OPPONENT

HIGH

35, Sacramento, 7/23

83, Connecticut, 8/21

59.3, Sacramento, 7/23

11, @ Connecticut, 9/4

30, Connecticut, 8/21

33, @ Chicago, 8/28

38, @ Chicago, 8/28

16, Connecticut, 6/7

35, Connecticut, 8/21

48, Connecticut, 8/21

25, @ Detroit, 9/10

15, @ Atlanta, 8/1

24, Atlanta, 7/11

8, @ Connecticut, 8/19

34, Washington, 7/30

28, Twice, 8/14

56, Chicago, 8/14

36, Atlanta, 7/19

27, @ Atlanta, 8/1

57, Atlanta, 7/19

15, @ Connecticut, 9/4 96, @ Chicago, 8/28

Field Goals Made

CATEGORY

Field Goals Attempted

Field Goal Percentage

Three-Pointers Made

Three-Pointers Attempted

Free Throws Made

Free Throws Attempted

Offensive Rebounds

Defensive Rebounds

Total Rebounds

Assists

Steals

Turnovers

Blocked Shots

First Quarter Points

Second Quarter Points

First Half Points

Third Quarter Points

Fourth Quarter Points

Second Half Points **Overtime Points**

Points

LOW

18, @ San Antonio, 6/13

51, Twice, 9/1

32.1, @ San Antonio, 6/13

0, @ Sacramento, 8/7

7, Three times, 8/7 4, Chicago, 8/30

6, Chicago, 8/30

3, @ Seattle, 8/8

16, Twice, 8/28

26, @ Chicago, 8/28

8, Twice, 9/1 4, Three times, 9/4

8, Twice, 8/28

1, Six times, 8/30 7, Indiana, 6/26

6, @ Washington, 8/16

20, Indiana, 6/26

9, Chicago, 8/30

10, Twice, 7/18

24, @ Los Angeles, 8/11

7, Connecticut, 8/21

59, @ Washington, 8/16



2009 INDIVIDUAL HIGHS

| | LIBERTY | OPPONENT |
|--------------------------|---------------------------------------|-----------------------------------|
| Total Points | 32, Christon, ATL, 7/19 | 34, Taurasi, PHX, 7/26 |
| Minutes | 39, Kraayeveld, IND, 6/26 | 43, Nolan, @ DET, 9/10 |
| Field Goals Made | 11, Carson, @ DET, 9/10 | 12, 3X (last: Gruda), CT, 8/21 |
| Field Goals Attempted | 21, Christon, CHI, 8/14 | 27, Douglas, IND, 6/26 |
| Three-Pointers Made | 6, 2X (last: Christon), ATL, 7/19 | 6, 2X (last: Nolan), @ DET, 9/10 |
| Three-Pointers Attempted | 11, Christon, CHI, 8/14 | 13, Douglas, IND, 6/26 |
| Free Throws Made | 12, Christon, @ ATL, 8/1 | 10, 3X (last: Whalen), @ CT, 8/19 |
| Free Throws Attempted | 14, Christon, CT, 8/21 | 12, Young, @ SAN, 6/13 |
| Offensive Rebounds | 5, 6X (last: Vaughn), @ CHI, 8/28 | 7, Catchings, @ IND, 6/27 |
| Defensive Rebounds | 10, Kraayeveld, CHI, 8/30 | 11, 3X (last: Dupree), CHI, 8/30 |
| Total Rebounds | 13, 2X, (last: Kraayeveld), CHI, 8/30 | 14, 2X (last: Nolan), @ DET, 8/4 |
| Assists | 9, Moore, @ WAS, 7/18 | 9, Penicheiro, SAC, 7/23 |
| Steals | 6, Moore, @ DET, 9/10 | 7, McCoughtry, @ ATL, 8/1 |
| Turnovers | 8, McCarville, IND, 6/26 | 7, Langhorne, WAS, 7/30 |
| Blocked Shots | 4, 3X (last: McCarville), @ ATL, 8/1 | 4, 5X (last: Burse), SEA, 9/1 |

2009 REGULAR SEASON STATS

| | | | | FII | ELD GO | DALS | | POINT FG | | FRI | EE TH | ROWS | | RI | BOU | NDS | | | | | | | |
|------------|----|----|------|-----|--------|------|-----|-------------|------|-----|-------|-------|-----|-----|------|-----|-----|----|-----|-----|-----|------|------|
| PLAYER | G | GS | MIN | FG | FGA | PCT | G | FGA | CT | FT | FTA | PCT | OFF | DEF | TOT | AST | PF | DQ | STL | TO | BLK | PTS | AVG |
| Christon | 32 | 31 | 1014 | 154 | 383 | .402 | 78 | 204 | .382 | 128 | 148 | .865 | 29 | 127 | 156 | 56 | 102 | 1 | 28 | 56 | 27 | 514 | 16.1 |
| McCarville | 32 | 32 | 848 | 151 | 301 | .502 | 1 | 3 | .333 | 90 | 107 | .841 | 63 | 112 | 175 | 88 | 79 | 1 | 41 | 86 | 44 | 393 | 12.3 |
| Carson | 34 | 34 | 859 | 131 | 321 | .408 | 34 | 102 | .333 | 44 | 48 | .917 | 24 | 48 | 72 | 46 | 76 | 1 | 37 | 54 | 10 | 340 | 10.0 |
| Kraayeveld | 34 | 26 | 888 | 105 | 264 | .398 | 60 | 144 | .417 | 37 | 49 | .755 | 32 | 123 | 155 | 32 | 76 | 0 | 22 | 66 | 13 | 307 | 9.0 |
| Moore | 34 | 32 | 941 | 78 | 233 | .335 | 26 | 100 | .260 | 33 | 48 | .688 | 19 | 106 | 125 | 133 | 55 | 0 | 66 | 78 | 2 | 215 | 6.3 |
| Jackson | 34 | 9 | 495 | 67 | 149 | .450 | 0 | 0 | | 46 | 64 | .719 | 35 | 81 | 116 | 24 | 55 | 0 | 21 | 43 | 13 | 180 | 5.3 |
| Battle | 34 | 3 | 548 | 63 | 148 | .426 | 19 | 46 | .413 | 32 | 46 | .696 | 17 | 68 | 85 | 40 | 48 | 0 | 31 | 52 | 2 | 177 | 5.2 |
| Vaughn | 34 | 1 | 396 | 73 | 148 | .493 | 0 | 2 | .000 | 17 | 34 | .500 | 35 | 53 | 88 | 8 | 57 | 0 | 6 | 32 | 3 | 163 | 4.8 |
| Spencer | 33 | 0 | 340 | 34 | 88 | .386 | 22 | 57 | .386 | 9 | 9 | 1.000 | 7 | 31 | 38 | 15 | 24 | 0 | 6 | 9 | 1 | 99 | 3.0 |
| Larkins | 18 | 0 | 137 | 14 | 33 | .424 | 0 | 0 | | 16 | 23 | .696 | 11 | 20 | 31 | 8 | 19 | 0 | 9 | 16 | 4 | 44 | 2.4 |
| Mitchell | 34 | 2 | 436 | 30 | 100 | .300 | 14 | 52 | .269 | 6 | 6 | 1.000 | 8 | 33 | 41 | 76 | 46 | 0 | 9 | 26 | 2 | 80 | 2.4 |
| LIBERTY | 34 | - | 6900 | 900 | 2168 | .415 | 254 | 710 | .358 | 458 | 582 | .787 | 280 | 802 | 1082 | 526 | 637 | 3 | 276 | 543 | 121 | 2512 | 73.9 |
| OPPONENTS | 34 | - | 6900 | 906 | 2157 | .420 | 192 | 554 | .347 | 531 | 673 | .789 | 333 | 869 | 1202 | 482 | 590 | 7 | 269 | 548 | 124 | 2535 | 74.6 |

| | SIN | GLE-G | AME F | HIGHS | ; | | | AVE | RAGE | PER G | AME | | | | CAF | REER H | IIGHS | (C=SET, | T=TIED | THIS SE | ASON) |
|------------|-----|-------|-------|-------|----|----|-----|-------|------|-------|------|------|------|------|-----|--------|-------|---------|--------|---------|-------|
| PLAYER | MIN | REB | AST | ST | TO | BL | PTS | MIN | REB | AST | STL | TO | BLK | PTS | FG | FGA | FT | FTA | REB | AST | PTS |
| Christon | 37 | 10 | 6 | 3 | 6 | 4 | 32 | 31.7 | 4.9 | 1.8 | 0.88 | 1.8 | 0.84 | 16.1 | 10 | 21T | 12C | 14C | 10T | 7 | 32C |
| McCarville | 39 | 13 | 6 | 3 | 8 | 4 | 28 | 26.5 | 5.5 | 2.8 | 1.28 | 2.7 | 1.38 | 12.3 | 14 | 22 | 9 | 12 | 13C | 7 | 33 |
| Carson | 36 | 8 | 4 | 4 | 5 | 2 | 28 | 25.3 | 2.1 | 1.4 | 1.09 | 1.6 | 0.29 | 10.0 | 11C | 21 | 5C | 5T | 8T | 4C | 28C |
| Kraayeveld | 39 | 13 | 4 | 3 | 5 | 3 | 18 | 26.1 | 4.6 | 0.9 | 0.65 | 1.9 | 0.38 | 9.0 | 12 | 23 | 6T | 7 | 14 | 5 | 31 |
| Moore | 37 | 8 | 9 | 6 | 4 | 1 | 15 | 27.7 | 3.7 | 3.9 | 1.94 | 2.3 | 0.06 | 6.3 | 7 | 14 | 6C | 8C | 9 | 9T | 22 |
| Jackson | 24 | 9 | 3 | 3 | 4 | 3 | 16 | 14.6 | 3.4 | 0.7 | 0.62 | 1.3 | 0.38 | 5.3 | 8 | 12C | 6 | 9 | 9T | 5 | 21 |
| Battle | 30 | 6 | 5 | 4 | 4 | 1 | 14 | 16.1 | 2.5 | 1.2 | 0.91 | 1.5 | 0.06 | 5.2 | 7 | 14 | 6T | 9C | 8 | 5T | 21 |
| Vaughn | 33 | 9 | 1 | 1 | 4 | 1 | 15 | 11.6 | 2.6 | 0.2 | 0.18 | 0.9 | 0.09 | 4.8 | 6C | 10C | 3C | 5C | 9C | 1C | 15C |
| Spencer | 29 | 4 | 3 | 1 | 1 | 1 | 15 | 10.3 | 1.2 | 0.5 | 0.18 | 0.3 | 0.03 | 3.0 | 8 | 19 | 6 | 6 | 12 | 5 | 25 |
| Larkins | 16 | 6 | 2 | 2 | 2 | 1 | 9 | 7.6 | 1.7 | 0.4 | 0.50 | 0.9 | 0.22 | 2.4 | 6 | 9 | 4 | 7 | 7 | 2T | 13 |
| Mitchell | 31 | 6 | 6 | 2 | 3 | 1 | 8 | 12.8 | 1.2 | 2.2 | 0.26 | 0.8 | 0.06 | 2.4 | 6 | 9 | 9 | 10 | 6C | 8 | 18 |
| LIBERTY | 225 | 47 | 26 | 18 | 26 | 10 | 93 | 202.9 | 31.8 | 15.5 | 8.12 | 16.0 | 3.56 | 73.9 | 39 | 85 | 32 | 41 | 47C | 32 | 105 |
| OPPONENTS | 225 | 48 | 25 | 15 | 27 | 8 | 96 | 202.9 | 35.4 | 14.2 | 7.91 | 16.1 | 3.65 | 74.6 | 39 | 83T | 33C | 38T | 52 | 28 | 97 |

2009 WIN-LOSS BREAKDOWN

| TEAM WINNI | TEAM WINNING & LOSING STREAKS | | | | | | | | | | | |
|------------|-------------------------------|------------------------|------------------------|--|--|--|--|--|--|--|--|--|
| | OVERALL | номе | ROAD | | | | | | | | | |
| | Win - 1 | Win - 1 | Loss- 4 | | | | | | | | | |
| Long: | Win - 2 | Win - 3 | Win - 2 | | | | | | | | | |
| | Loss- 5 | Loss- 4 | Loss- 4 | | | | | | | | | |
| Last: | Win -09/13 vsWAS 86-65 | Win -09/13 vsWAS 86-65 | Win -08/16 @ WAS 60-59 | | | | | | | | | |
| | Loss-09/10 @ DET 87-94 | Loss-09/08 vsIND 63-69 | Loss-09/10@DET 87-94 | | | | | | | | | |

| At Start Of: | | OVERALL | HOME | ROAD | FG% | OVERALL | HOME | ROAD |
|--------------|---------|---------|------|------|--------|---------|------|------|
| 2nd: | Ahead | 7-10 | 5-4 | 2-6 | 44% | 7-19 | 5-9 | 2-10 |
| | Behind: | 5-9 | 3-5 | 2-4 | 45-49% | 3-2 | 1-0 | 2-2 |
| | Tied | 1-2 | 0-0 | 1-2 | 50-54% | 2-0 | 2-0 | 0-0 |
| 3rd: | Ahead | 9-9 | 6-4 | 3-5 | 55-59% | 1-0 | 0-0 | 1-0 |
| | Behind | 4-11 | 2-4 | 2-7 | +60% | 0-0 | 0-0 | 0-0 |
| | Tied | 0-1 | 0-1 | 0-0 | | | | |
| 4th: | Ahead | 9-4 | 6-2 | 3-2 | | | | |
| | Behind | 3-16 | 2-7 | 1-9 | | | | |
| | Tied | 1-1 | 0-0 | 1-1 | | | | |
| | | | | | | | | |

| MARGINS | 1 | 2 | 3 | 4 | 5 | 6 | 7 | 8 | 9 | 10 | 11 | 12 | 13 | 14 | 15 | 16 | 17 | 18 | 19 | 20 | 21 | 22 | 23 |
|----------|---|---|---|---|---|---|---|---|---|----|----|----|----|----|----|----|----|----|----|----|----|----|----|
| Won By: | 1 | 2 | 1 | 1 | | | 1 | | | | | 1 | 1 | 1 | | 2 | | 1 | | | 1 | | |
| Lost By: | 3 | | 3 | | 1 | 3 | 3 | | 3 | | 1 | 2 | | | 1 | | | | 1 | | | | |

| RECORD WHEN | |
|------------------------------------|-------|
| Scored more 70 or more points | 11-10 |
| Scored less than 70 points | 2-11 |
| Yielded 70 or more points | 4-13 |
| Yielded less than 70 points | 9-8 |
| Shot over .500 from the field | 3-0 |
| Shot less than .500 from the field | 10-21 |
| Shot less than .450 from the field | 8-19 |
| Led at half-time | 9-9 |
| Trailed at half-time | 4-11 |
| Tied at half-time | 0-1 |
| Endured overtime | 1-3 |
| Christon scored 20-plus points | 4-8 |
| McCarville scored 20-plus points | 2-2 |
| NYL bench outscored opponent bench | 7-10 |
| Opponent bench outscored NYL bench | 5-11 |
| Played on a weekend | 7-7 |
| Played on Tuesday | 1-4 |
| Played on Wednesday | 1-2 |
| Played on Thursday | 1-4 |
| Played on Friday | 3-4 |
| Played on MSG | 4-10 |
| | |


| | WON | LOST |
|-----------|-----|------|
| MAY | 0 | 0 |
| JUNE | 2 | 6 |
| JULY | 4 | 5 |
| AUGUST | 6 | 6 |
| SEPTEMBER | 1 | 4 |
| | | |

| 17 |
|---------|
| 166,604 |
| 9,800 |
| 5,667 |
| |

| | RECORD | HOME | ROAD | OT |
|---------|--------|------|------|-----|
| Overall | 13-21 | 8-9 | 5-12 | 1-3 |
| EASTERN | 9-13 | 6-5 | 3-8 | 1-3 |
| WESTERN | 4-8 | 2-4 | 2-4 | |

| OFFENSE | Vs0PP | DEFENSE |
|----------|------------|----------|
| 70+11-10 | .500+ 5-12 | 70+ 4-13 |
| 70< 2-11 | .500< 8-9 | 70 < 9-8 |

Played on ESPN2





THE NEW YORK LIBERTY STORY

1996

- On October 30, New York was selected as one of eight charter members of the Women's National Basketball Association (WNBA).
- Rebecca Lobo and Teresa Weatherspoon joined as the team's first players and the franchise name and logo were introduced.

1997

- Carol Blazejowski, a member of the Basketball Hall of Fame, is named vice president and general manager for the Liberty.
- The Liberty's and WNBA's first game was played on June 21 in Los Angeles. Led by head coach Nancy Darsch, the Liberty defeated the Los Angeles Sparks, 67-57, before a crowd of 14,284 at The Forum.
- On June 29, in front of a Madison Square Garden (MSG) crowd of 17,780, the Liberty scored its first win in its first game at home, defeating Phoenix, 65-57.
- New York notched seven straight victories to start the inaugural season, finished in second place in the conference and advanced to the first ever Championship game versus the Houston Comets.
- An average of 13,270 fans attended each of the Liberty's 14 home games.

1998

- Despite a rough start to the season, New York rallied late in the second half, including a stretch when it won 10 out of 11 games.
- One of those wins was a 70-54 victory over the champion Houston Comets. This rematch took place in front of the Liberty's first ever-MSG capacity crowd of 19,563 in a nationally televised contest on NBC.

1999

- Veteran NBA coach Richie Adubato took over the team reins on June 10 and guided the Liberty to an 87-60 victory over the defending Eastern Conference champion Cleveland Rockers.
- With the Liberty posting impressive attendance figures for the third straight season, MSG played host to the firstever WNBA All-Star Game, which saw a sellout (18,649) crowd on July 14. Four Liberty players participated: Rebecca Lobo, Teresa Weatherspoon, Kym Hampton, and Vickie Johnson.
- The Liberty posted an overall mark of 18-14 and won its first Eastern Conference title.
- Despite falling short of the WNBA title, the series against the Comets was pushed to a third game when Weatherspoon made the most famous shot in WNBA history - a half court buzzer-beating shot that won Game Two before a stunned Houston squad and Compaq Center crowd.

2000

- Newly acquired center Tari Phillips thrived in the New York spotlight, leading the team in points and rebounds and earned the WNBA's Most Improved Player Award.
- Weatherspoon was voted to the WNBA All-Star squad as well as the WNBA All-Second Team.
- With a club best 20-12 record, the team finished atop the Eastern Conference and earned a third trip to the WNBA Championship. New York fell went 2-0 against Houston, but had a strong Game Two showing with four players scoring in double figures.

2001

- In its fifth anniversary season, the team advanced to the Eastern Conference Finals versus Charlotte, however fell in the series 2-1.
- The franchise led the league in attendance, averaging 15,660 fans per game. The team set a new franchise record for victories, finishing the season 21-11. The team tied a record win streak with seven in a row from June 21 July 5.
- Both Tari Phillips and Teresa Weatherspoon reached the 1,000 career point mark.
- The All-Star Game featured the Liberty coaching staff leading the East squad, which included Liberty starters Phillips, Weatherspoon and Johnson.
- Sue Wicks capped off the season by winning the Kim Perrot Sportsmanship Award.

2002

- Coach Adubato and company led New York to 18 wins, tying for fourth best in the league - including a streak of 10 wins out of 14 games.
- The Liberty won four consecutive season ending games to advance to the Playoffs, first in the opening round versus the Indiana Fever, followed by the Conference Finals against the Washington Mystics.
- The Liberty advanced to the WNBA Finals for the fourth time in six years, before falling to the Los Angeles Sparks, 2-0.
- New York shot a franchise and all-time WNBA record 66
 percent from the floor versus the Mystics on August 24,
 in game two of the Eastern Conference Championships
 along with scoring a franchise-high 96 points in the
 same game.
- Weatherspoon became the first player in WNBA history to tally 1,000 points and 1,000 assists. Johnson became the first Liberty player and 11th in the WNBA to score 2,000 points.
- As a result of her dominant play, Phillips was named to the 2002 All-WNBA Second team.
- For the first time in franchise history, four players fin-

THE NEW YORK LIBERTY STORY

- ished the season averaging double-figures in scoring; Phillips (14.1), Whitmore (12.7), Robinson (11.8) and Johnson (11.6).
- By posting a sixth consecutive winning record, the Liberty is also able to boast that they were one of only two teams in the WNBA to have had a winning record in each year the WNBA had been in existence.

2003

- Sue Wicks, the Liberty's first ever draft pick, announced her retirement just prior to training camp.
- New York started the season winning three of its first five games with guard Hammon leading the charge by averaging 18.6 ppg during that span.
- On July 12, the organization hosted the 2003 WNBA All-Star game for the second time in franchise history.
- At Connecticut versus the Sun on August 12, the Liberty overcame a 17-point deficit to post a 74-73 last second victory, which was the second largest comeback in team history. New York defied the odds a second time in Washington versus the Mystics on August 21, battling back from a 20-point halftime shortfall to mark the largest margin of a comeback victory (65-60) for the Liberty alltime
- In the strangest scenario all season, due to the New York
 City blackout on August 14, the Liberty became the first
 team in WNBA history to play three games in as many
 days-playing the first back-to-back-to-back in league
 history.

2004

- The Liberty was feeling confident heading into its eighth WNBA season and sprinted out of the gate, posting a 6-1 record
- After encountering a rough patch in the middle of the season, Pat Coyle replaced Adubato as head coach and immediately turned the team around. Under Coyle's guidance, the team registered an 11-6 mark and secured their sixth playoff appearance.
- The Liberty played to sellout crowds for six games at the historic Radio City Music Hall and posted a 5-1 record.
- New York City's "Great Stage" hosted The Game at Radio City, which featured the USA Women's Olympic team vs. a WNBA Select Team.
- In Game Three of the Playoffs first round, the Liberty knocked off the defending champion Detroit Shock. With the clock winding down, Becky Hammon dished off to Bethany Donaphin, who calmly drained a game-winning jumper and sent New York to the Eastern Conference Finals vs. the Connecticut Sun.

2005

- The Liberty played five games in 10 days, winning each of them.
- New York finished the season posting an 18-16 record, yet another winning year, resulting in another post-season appearance.
- For its seventh playoff berth in nine years, the Liberty matched up against the Indiana Fever in the First Round.
- Hammon was one of only two Liberty players (Vickie Johnson being the other) to start every game during the season. She was voted by the fans as a starter for the 2005 WNBA All-Star Game and recorded her 2,000th career point on August 16. To cap her stellar season, she was named to the All-WNBA Second Team.
- Throughout the season: Vickie Johnson scored her 3,000th point, making her just the seventh player in WNBA history to accomplish this mark. Additionally, she pulled down her 1,000th rebound just over a month later. Elena Baranova recorded her 2,000th career point and Crystal Robinson notched her 500th rebound.

2006

- New York, as well as the WNBA itself, celebrated its 10th Anniversary. The Liberty and Madison Square Garden also hosted the WNBA All-Star Game for the third time.
- The franchise welcomed its two millionth fan and became the first team in the history of the WNBA to reach that mark.
- New York became the first team in the WNBA to have its complete regular season aired on television, as Liberty games were seen on MSG Network, ABC and ESPN2.
- In true New York spirit, the team rallied in the second half of the summer, finishing the season by winning seven of its last 10 games.
- Despite missing part of the season with an injury, Hammon still finished as the top free-throw shooter in the league (.960) and Erin Thorn led the WNBA in three-point shooting, posting a .431 average on the year.
- The Liberty honored legend Teresa Weatherspoon by making her just the second woman to ever be inducted into the MSG Walk of Fame. As a finishing touch, her name and the number 11 is permanently displayed on The Garden court in front of celebrity row.

2007

- In its 11th season, the Liberty carried its then youngest roster in franchise history.
- On Opening Day, New York tied a Madison Square Garden record for the most three-pointers (13) in one game, against the Chicago Sky leading to the team's first season opening victory since the 1999 season.



THE NEW YORK LIBERTY STORY

- The new-look squad went on to win its next four games for a roaring 5-0 start to the summer, the second best season start for the organization.
- In the entire history of the WNBA, never had two teams with at least 3-0 marks met face-to-face until the Liberty beat the Indiana Fever on June 5.
- The Liberty went 6-4 in its final 10 games of the season and clinched the final Playoff for its eighth post-season campaign.
- After capturing victory in Game One against the Shock beating them by a franchise best 22-point margin – the Liberty lost by three points in Game Two and was within seconds of winning the series, but lost by one point in a Game Three overtime thriller.
- Janel McCarville was named the WNBA's Most Improved Player of the Year in her first season with the Liberty and Loree Moore earned second-team All-Defensive accolades for her third season in New York.
- With a .372 percentage from three-point range on the year, New York wrapped the regular season as the League's No. 1 overall leader and boasted five players in the WNBA's Top 20 category of long-range shooters.

2008

- With an average age of 24.4 to tip-off the summer, New York's roster registered as the youngest in the WNBA for the season, in addition to the youngest in its 12 year history.
- New York scored 100-plus (105) points for the first time in franchise history when hosting the defending WNBA Champion Phoenix Mercury on June 22. Ultimately winning the game 105-72, the Liberty's bench out-scored the Mercury's bench, 62-21 and set a new WNBA record for most points scored by a bench.
- Just four days after recording the most points in club history, on June 26 the Liberty once again posted 100-plus points in a victory over the Indiana Fever winning 102-96. The game went into triple overtime, a regular season first for both clubs and tied for the second longest in overtime periods in WNBA history.
- On July 5, New York earned its 200th franchise victory with a win in Phoenix. The Liberty joined the Sparks, Comets & Monarchs as the only teams in the WNBA to reach the 200-win mark.
- In front of a 19,393 fans, professional basketball history was made when the Liberty hosted the Fever at
 Arthur Ashe Stadium in the first regular season game to
 be played outdoors in sport's history. The game was also
 the first non-tennis sporting event to be held at the historic USTA Billie Jean King National Tennis Center.

- Pat Coyle coached the young squad to the franchise's first 19-win season since 2001, wrapping the regular season with a 19-15 record.
- After topping the Connecticut Sun 2-1 in the first round of the WNBA Playoffs, the Liberty made its fifth appearance in the Eastern Conference Finals to face rival, the Detroit Shock. New York captured Game One, but was forced to a third match-up and lost the series 1-2.

2009

- Hall of Famer and a New Jersey native Anne Donovan enjoyed a homecoming when she joined the Liberty sidelines as an assistant. Donovan replaced Pat Coyle as the interim head coach halfway through the season, compiling a 7-10 record to finish off the summer.
- Four Liberty players finished ranked amongst the WNBA's top 10 statistical leaders in six categories.
- Shameka Christon became the 10th player in franchise history to be named a WNBA All-Star and the first since 2006. In the same week of receiving that honor, she scored her 2,000th career point - the fourth player in club history to do so - and was named WNBA Eastern Conference Player of the Week after scoring a careerhigh 32 points versus the Atlanta Dream at Madison Square Garden.
- New York finished the regular season ranked as one of the league's top three long-range shooting teams, registering .358-percent from beyond-the-arc.
- The Liberty wrapped its 13th WNBA season on a high note with a win over Conference rival, the Washington Mystics on the final day of the regular season at The Garden. The franchise owns a 6-1 all-time record when closing out the season on its home floor.

In **2010**, the Liberty plans to build on the great strides made throughout its exhilarating runs of the past, with its ultimate goal continuing to be bringing New York fans the championship trophy they so deserve.

1996

OCTOBER 30: New York is selected as one of eight WNBA charter cities.

1997

JANUARY 7: Carol Blazejowski is named Vice President and General Manager of the New York WNBA team.

JANUARY 22: Rebecca Lobo (F/C) and Teresa Weatherspoon (G) are assigned to the WNBA's New York franchise in the league's first player allocation.

FEBRUARY 13: The franchise announced that the New York team will be called the Liberty and unveiled the team's logo.

FEBRUARY 27: Kym Hampton (F/C) is selected in the first round (fourth overall) of the WNBA Elite Draft.

Vickie Johnson (G/F) is selected in the second round (12th overall) of the WNBA Elite Draft.

APRIL 28: Sue Wicks (F) is selected in the first round (sixth overall) of the Inaugural WNBA Draft.

Sophia Witherspoon (G) is selected in the second round (11th overall) of the Inaugural WNBA Draft.

Trena Trice (F/C) is selected in the third round (22nd overall) of the Inaugural WNBA Draft.

Kisha Ford (G/F) is selected in the fourth round (27th overall) of the Inaugural WNBA Draft.

APRIL 29: Nancy Darsch is named Head Coach.

MAY 21: The WNBA unveiled the uniforms for its eight charter teams at Madison Square Garden.

MAY 22: Rhonda Blades (G) is selected by New York following the Liberty's local try-outs at the College of Staten Island. Jasmina Perazic-Gipe (G/F) is selected by New York following the Liberty's local try-outs at the College of Staten Island.

MAY 27: Cassandra Crumpton-Moorer (G/F) is assigned to the Liberty as a developmental player.

Simone Edwards (C) is assigned to the Liberty as a developmental player. Diana Vines (G/F) is assigned to the Liberty as a developmental player.

MAY 28: Melissa McFerrin is named Assistant Coach.

JUNE 16: Diana Vines (G/F) is waived.

AUGUST 11: Cassandra Crumpton-Moorer (G/F) is activated from the developmental squad. Jasmina Perazic-Gipe (G/F) is waived.

1998

FEBRUARY 18: Rhonda Blades (G) is selected by the Detroit Shock in the first round (first overall) of the 1998 WNBA Expansion Draft.

APRIL 29: Alicia Thompson (F) is selected in the first round (ninth overall) of the WNBA Draft. Nadine Domond (G) is selected in the second round (19th overall) of the WNBA Draft. Albena Branzova (F) is selected in the third round (29th overall) of the WNBA Draft. Vanessa Nygaard (F) is selected in the fourth round (39th overall) of the WNBA Draft.

MAY 18: Simone Edwards (F) is waived. Katina Mack (G) is waived. Kendra Neal (G) is waived.

JUNE 3: Cassandra Crumpton-Moorer (G/F) is waived.

IUNE 8: Nadine Domond (G) is waived.

JUNE 10: Elisabeth Cebrian (C) is placed on injured list. Vanessa Nygaard (G/F) is placed on injured list.

JUNE 23: Elisabeth Cebrain (C) is activated from injured list. Trena Trice (F/C) is placed on injured list.

JULY 14: Albena Branzova (F) is waived. Trena Trice (F/C) is activated from injured list.

SEPTEMBER 11: Nancy Darsch's contract is not renewed.

DECEMBER 9: Richie Adubato is named Head Coach.

DECEMBER 16: Pat Coyle is named Assistant Coach.

1999

APRIL 6: Kisha Ford (G/F) is selected by the Orlando Miracle (fourth overall) in the 1999 WNBA E x - pansion Draft.

MAY 5: Crystal Robinson (F) is selected in the first round (sixth overall) of the WNBA Draft. Michele Van Gorp (C) is selected in the second round (18th overall) of the WNBA Draft. Tamika Whitmore (F/C) is selected in the third



round (30th overall) of the WNBA Draft. Carolyn Jones-Young (G) is selected in the fourth round (42nd overall) of the WNBA Draft.

MAY 19: Becky Hammon (G) signs with WNBA and is assigned to the Liberty.

MAY 24: Dale Hodges (F) is waived. Bridgette Gordon (G) is waived. Vanessa Nygaard (F) is waived.

JUNE 1: Venus Lacy (C) is added to roster.

JUNE 7: Alicia Thompson (F) is waived.

JUNE 10: Venus Lacy (C) is placed on injured list. Carolyn Jones-Young (G) is placed on injured list.

JUNE 15: Venus Lacy (C) is activated from injured list. Rebecca Lobo (F) is placed on injured list.

DECEMBER 15: Michelle Van Gorp (C) is acquired by Portland in exchange for selecting Sophia Witherspoon (G, second round, fifth overall) and Coquese Washington (G, fourth round, 13th overall) in the WNBA Expansion Draft.

2000

APRIL 25: Olga Firsova (C) is selected in the first round (13th overall) of the WNBA Draft. Desiree Francis (F) is selected in the second round (29th overall) of the WNBA Draft. Jessica Bibby (G) is selected in the third round (45th overall) of the WNBA Draft. Natalie Porter (F) is selected in the fourth round (61st overall) of the WNBA Draft.

MAY 2: Alessandra Santos de Oliveira (C) is assigned to the Liberty as a free agent. Marina Ferragut (F) is assigned to the Liberty as a free agent. Julie Hagood (G) is assigned to the Liberty as a free agent. Shea Mahoney (F) is assigned to the Liberty as a free agent. Deanna Tate (G) is assigned to the Liberty as a free agent.

MAY 9: Deanna Tate (G) is waived.

MAY 15: Julie Hagood (F) is waived. Natalie Porter (F) is waived.

MAY 26: Kym Hampton (F/C) announces retirement.

MAY 28: Tari Phillips (C) is acquired from Portland. Carolyn Jones-Young (G) is traded to Portland. Desiree Francis (F) is waived. Alessandra Santos de Oliveira (C) is waived. Olga Firsova (C) is placed on injured reserve.

JUNE 2: Venus Lacy (C) is waived. Desiree Francis (F) is reactivated.

JUNE 13: Jessica Bibby (G) is placed on injured reserve. Olga Firsova (C) is activated from injured reserve.

JUNE 22: Desiree Francis (F) is placed on injured reserve. Jessica Bibby (G) is activated from injured reserve.

JUNE 25: Kym Hampton (F/C) is honored by the Liberty for her career on "Kym Hampton Day."

JULY 21: Shea Mahoney (F) is placed on injured reserve.

Desiree Francis (F) is activated from injured reserve.

JULY 29: Desiree Francis (F) is placed on injured reserve. Shea Mahoney (F) is activated from injured reserve.

AUGUST 5: Shea Mahoney (F) is placed on injured reserve.

Desiree Francis (F) is activated from injured reserve.

SEPTEMBER 18: Grace Daley (G) is acquired from Minnesota for 12th overall pick in 2001 WNBA Draft.

2001

APRIL 17: Andrea Nagy (G) is acquired from the Washington Mystics for the 28th and 44th pick in the 2001 WNBA Draft.

APRIL 20: Taru Tuukkanen (F/C) is selected in the fourth round (57th overall) of the WNBA Draft. Tara Mitchem (F) is selected in the fourth round (60th overall) of the WNBA Draft.

APRIL 27: Katarina Lazic (G) is signed as a free agent.

Hajdana Radunovic (C) is signed as a free agent.

MAY 7: Taru Tuukkanen (F/C) is waived. Shea Mahoney (F) is waived.

MAY 10: Jessica Bibby (G) is waived.

MAY 14: Olga Firsova (C) is waived. Desiree Francis (F) is waived.

MAY 15: Tara Mitchem (G) is waived.

MAY 25: Katie Cronin (F) is waived.

MAY 26: Marina Ferragut (F) is waived. Katarina Lazic (G) is placed on injured list. Hajdana Radunovic (C) is placed on injured list.

JUNE 5: Camille Cooper (C) is acquired from the Los Angeles Sparks for the Liberty's second round pick in the 2002 WNBA Draft. Stacey Ford (F) is waived.

JULY 7: Mactabene Amachree (F) is signed as a free agent.

Hajdana Radunovic (C) is placed on suspended list.

JULY 23: Katarina Lazic (G) is activated from injured list. Mactabene Amachree (F) is placed on injured list.

JULY 31: Camille Cooper (C) is activated from injured list. Grace Daley (G) is placed on injured list.

AUGUST 10: Grace Daley (G) is activated from injured list.

Rebecca Lobo (F) is placed on injured list.

2002

APRIL 3: Rebecca Lobo (F) is traded to the Houston Comets for Houston's 2002 second round draft pick (26th overall).

APRIL 18: Korie Hlede (G/F) is acquired from the Utah Starzz, sending a first-round draft pick (14th overall) in the 2002 WNBA Draft to Utah.

APRIL 19: Linda Fröhlich (F/C) is drafted in the second round (26th overall) in the WNBA Draft. Tracy Gahan (G) is drafted in the third round (46th overall) in the WNBA Draft. Dee-Dee Warley (F) is drafted in the fourth round (62nd overall) in the WNBA Draft.

APRIL 22: Andrea Nagy (G) is traded to Sacramento for the Monarchs' 2003 second round draft pick.

APRIL 23: Grace Daley (G) is traded to the Houston Comets in exchange for Shondra Johnson (G) and Comets' 2003 second-round draft choice. Johnson (G) is acquired through the Houston Comets in the third round (42nd overall) of 2002 WNBA Draft and a Houston Comets 2003 second-round draft choice.

MAY 21: Mactabene Amachree (F) is waived. Tracy Gahan (G) is waived.

MAY 22: Marina Ferragut (F) is placed on injured list. Susan Moran (G) is placed on injured list.

JUNE 11: Liberty celebrate 100th franchise victory at

Utah, 77-68.

JUNE 16: Marina Ferragut (F) is activated from injured list. Bernadette Ngoyisa (C) is placed on injured list.

JUNE 27: Bernadette Ngoyisa (C) is activated from injured list. Marina Ferragut (F) is placed on injured list.

JULY 1: Marina Ferragut (F) is waived.

2003

APRIL 24: Elena Baranova (F/C) is selected as the 11th pick in the WNBA Dispersal Draft.

APRIL 25: Molly Creamer (G) is selected in the first round (10th overall) of the WNBA Draft. Erin Thorn (G) is selected in the second round (17th overall) of the WNBA Draft. K.B. Sharp (G) is selected in the second round (26th overall) of the WNBA Draft. Nicole Kaczmarski (G/F) is selected in the third round (39th overall) of the WNBA Draft.

APRIL 29: Sue Wicks (F/C) announces retirement.

APRIL 30: Bethany Donaphin (F/C) is signed as a free agent. Andrea Garner (C) is signed as a free agent.

Lindsey Yamasaki (F) is signed as a free agent. Maren Walseth (F) is signed as a free agent.

MAY 7: Nicole Kaczmarski (F) is waived.

MAY 8: Andrea Garner (C) is waived.

MAY 15: Bernadette Ngoyisa (C) is waived.

MAY 21: Camille Cooper (C) is waived. Molly Creamer (G) is waived. Bethany Donaphin (F/C) is waived. Sonja Mallory (C) is waived. Susan Moran (G) is waived. Maren Walseth (F) is waived.

AUGUST 1: Sue Wicks (F/C) is honored by the Liberty for her career on "Sue Wicks Night."

AUGUST 6: Becky Hammon (G) placed on injured list. Bethany Donaphin (F/C) is signed as a free agent.

2004

JANUARY 6: Ann Wauters (F/C) is selected as the fourth pick in the WNBA Dispersal Draft.

FEBRUARY 6: DeTrina White (F) is signed as a free agent.



FEBRUARY 9: Crystal Robinson (F) re-signs to multiyear contract.

FEBRUARY 10: Ann Wauters (F/C) signs multi-year contract.

FEBRUARY 18: Becky Hammon (G) re-signs to multiyear contract.

MARCH 22: Katie Cronin (F) is signed as a free agent.

APRIL 15: Renneika Razor (G) is signed as a free agent.

APRIL 17: Shameka Christon (G/F) is drafted in the first round (5th overall) of the WNBA Draft. Amisha Carter (F) is drafted in the second round (17th overall) of the WNBA Draft. Cathy Joens (G) is drafted in the third round (30th overall) of the WNBA Draft.

APRIL 21: Tasha Pointer (G) is signed as a free agent.

APRIL 22: Niesha Bulter (G) is signed as a free agent.

April McDivitt (G) is signed as a free agent. Ndeye Ndiaye (C) is signed as a free agent. Delvona Oliver (F/C) is signed as a free agent.

APRIL 25: Chanivia Broussard (F) is signed as a free agent.

APRIL 30: Niesha Butler (G) is waived. Chainivia Broussard (F) is waived.

MAY 4: Renneika Razor (G) is waived. Delvona Oliver (F/C) is waived. Tari Phillips (C) is signed to a contract.

MAY 14: Katie Cronin (F) is waived.

Ndeye Ndiaye (C) is waived.

MAY 17: April McDivitt (G) is waived.

JULY 3: Head Coach Richie Adubato is relieved of his duties. Assistant Coach Jeff House is relieved of his duties. Pat Coyle is named Interim Head Coach.

JULY 5: Marianne Stanley is named Assistant Coach.

JULY 9: La'Keshia Frett (F) is signed to a seven-day contract.

JULY 10: Linda Fröhlich (F/C) is signed to a seven-day contract.

JULY 16: La'Keshia Frett (F) is signed to a replacement contract.

DECEMBER 8: Pat Coyle is named Head Coach.

2005

APRIL 1: Nick DiPillo is named Assistant Coach.

APRIL 4: Edwige Lawson (G) is signed as a free agent.

APRIL 5: Vickie Johnson (G/F) is re-signed.

APRIL 7: La'Keshia Frett (F) is re-signed. DeTrina White (F) is re-signed.

APRIL 16: Loree Moore (G) is drafted in the first round (10th overall) of the WNBA Draft. Tabitha Pool (F) is drafted in the second round (23rd overall) of the WNBA Draft. Rebecca Richman (C) is drafted in the third round (36th overall) of the WNBA Draft.

APRIL 20: Monique Coker (F) is signed as a free agent. Stacy Stephens (C) is signed as a free agent. Kelley Gibson (G/F) is signed as a free agent. Amisha Carter (F) is signed as a free agent. Keila Beachem (F) is signed as a free agent. Ndeye Ndiaye (C) is signed as a free agent. Aminata Yanni (F) is signed as a free agent.

APRIL 29: Stacy Stephens (C) is waived. Keila Beachem (F) is waived.

MAY 2: Aminata Yanni (F) is waived.

MAY 3: Kelley Gibson (G/F) is waived. Ndeye Ndiaye (C) is waived.

MAY 11: Rebecca Richman (C) is waived.

MAY 16: Tabitha Pool (F) is waived.

MAY 18: Bethany Donaphin (F/C) is waived.

MAY 19: K.B. Sharp (G) is waived. Monique Coker (F) is waived.

MAY 30: Edwige Lawson (G) is waived. Tamara Moore (G) is signed as a free agent.

JULY 1: Cathrine Kraayeveld (F) is signed as a free agent. Tamara Moore (G) is waived.

JULY 26: Jennifer Smith (C) is signed as a free agent.

OCTOBER 12: Nick DiPillo is re-signed as Assistant Coach.

NOVEMBER 16: Detrina White (F) is selected by the Chicago Sky in the Expansion Draft.

2006

FEBRUARY 7: Cathrine Kraayeveld (F) is re-signed.

FEBRUARY 14: Ashley Battle (F) is signed as a free agent. Iciss Tillis (F/C) is signed as a free agent.

FEBRUARY 16: Liene Jansone (C) is signed as a free agent.

Svetlana Volnaya (G/F) is signed as a free agent.

FEBRUARY 21: Emilie Gomis (G) is signed as a free agent.

FEBRUARY 24: Kelly Schumacher (C) is acquired from Indiana along with the Fever's first round pick in the 2006 WNBA Draft (12th overall), in exchange for the Liberty's first round pick (ninth overall).

FEBRUARY 27: Barbara Farris (F/C) is signed as free agent.

FEBRUARY 28: Kiesha Brown (G) is signed as free agent.

APRIL 5: Sherill Baker (G) is drafted in the first round (12th overall) of the WNBA Draft. Brooke Queenan (F) is drafted on the second round (23rd overall) of the WNBA Draft. Christelle N'Garsanet (C) is drafted in the third round (37th overall) of the WNBA Draft.

APRIL 10: Becky Hammon (G) is re-signed.

APRIL 26: Fifi Camara (F) is waived.

APRIL 28: Liene Jansone (C) is waived.

MAY 1: Lindsay Bowen (G) is waived. Ashley Earley (G/F) is waived.

MAY 9: Edwina Brown (G/F) is waived.

MAY 10: Brooke Queenan (F) is waived.

MAY 11: Svetlana Volnaya is waived.

JUNE 28: Emilie Gomis (G) is waived.

JULY 2: Ambrosia Anderson (F) is signed.

2007

JANUARY 8: Janel McCarville (F/C) is selected as the third overall pick in the WNBA Dispersal Draft.

MARCH 7: Erin Thorn (G) is resigned. Ashley Battle (F) re-signed

APRIL 4: Becky Hammon (G) and 2008 second round draft pick are traded to San Antonio for the rights to 2007 number 2 selection Jessica Davenport (C) and a 2008 first round draft choice. Tiffany Jackson (F) drafted in first round (5th overall) of WNBA Draft. Shay Doron (G) drafted in second round (16th overall) of WNBA Draft.

Martina Weber (F) drafted in third round (29th overall) of WNBA Draft.

APRIL 11: Shay Doron (G) signed to contract.

APRIL 16: Angelina Williams (G) awarded to New York off waivers and New York withdraws qualifying offer from Iciss Tillis (F).

APRIL 17: Tiffany Jackson (F) signed to contract. Martina Weber (C) signed to contract. Lindsay Bowen (G) signed to contract.

APRIL 19: Angelina Williams (G) signed to contract.

APRIL 20: Kiesha Brown (G) waived.

APRIL 21: Jessica Davenport (C) is signed to contract.

APRIL 26: Christelle N'Garsanet (C) is waived.

APRIL 27: Ambrosia Anderson (F) is waived.

APRIL 30: Angelina Williams (G) is waived.

MAY 2: Bruce Hamburger is named Assistant Coach.

JUNE 20: Sherill Baker (G) is traded to the Los Angeles Sparks in exchange for Lisa Willis (G).

2008

FEBRUARY 6: Ann Wauters (C) is selected by the Atlanta Dream in the WNBA Expansion Draft.

MARCH 5: Shameka Christon (F) is re-signed.

MARCH 6: Ashley Battle (G) is re-signed. Lindsay Bowen (G) is signed as a free agent.

MARCH 11: Megan Duffy (G) is signed as a free agent.

MARCH 12: Janel McCarville (F/C) is signed to three-year extension.

MARCH 18: Loree Moore (G) is signed to three-year extension.



APRIL 2: LaToya Davis (F/C) is signed as a free agent. Jenni Benningfield (F) is signed as a free agent. Tiffani Johnson (C) is signed as a free agent.

APRIL 9: Essence Carson (G) drafted in first round (7th overall) of WNBA Draft. Erlana Larkins (F) drafted in first round (14th overall) of WNBA Draft. Wanisha Smith (G) drafted in second round (27th overall) of WNBA Draft. Alberta Auguste (F) drafted in third round (35th overall) of WNBA Draft.

APRIL 16: Kia Wright (G) is signed as a free agent. Megan Darrah (F) is signed as a free agent.

APRIL 25: Jenni Benningfield (F) is waived.

MAY 1: Alberta Auguste (F) is waived.

MAY 2: Kia Wright (G) is waived.

MAY 5: Wanisha Smith (G) is waived.

MAY 7: 2009 third round draft pick is traded to Phoenix for the rights to Leilani Mitchell (G)

MAY 9: Shay Doron (G) is waived. Megan Darrah (F) is waived.

MAY 14: Lindsay Bowen (G) is waived. Tiffani Johnson (C) is waived.

MAY 15: LaToya Davis (F/C) is waived.

MAY 16: Martina Weber (C) is waived.

JULY 5: The Liberty celebrated 200th franchise victory at Phoenix, 93-83.

JULY 19: New York made professional basketball history in first regular season outdoor game at Arthur Ashe Stadium against Indiana.

2009

JANUARY 12: Cathrine Kraayeveld (F) is re-signed.

APRIL 9: Kia Vaughn (C) drafted in first round (8th overall) of WNBA Draft. Abby Waner (G) drafted in second round (21st overall) of WNBA Draft.

APRIL 28: Anne Donovan is named Assistant Coach.

MAY 5: Sidney Spencer (G) is acquired from Los Angeles via trade for the Liberty's 2010 first round draft pick.

MAY 29: Abby Waner (G) is waived.

JUNE 4: Lisa Willis (G) is waived. Jessica Davenport (C) is waived.

JULY 31: Pat Coyle is relieved of her duties. Anne Donovan is named interim Head Coach.

AUGUST 10: Laurie Byrd is named interim Assistant Coach.

DECEMBER 3: Anne Donovan is named Head Coach.

DECEMBER 14: Nicole Powell (F) is selected as the first overall pick in the WNBA Dispersal Draft.

2010

JANUARY 5: Laurie Byrd is named Assistant Coach.

MARCH 30: Cappie Pondexter (G) and Kelly Mazzante (G) are acquired from Phoenix in exchange for Shameka Christon (F) and Cathrine Kraayeveld (F). New York received Chicago's 2010 second round draft choice.

APRIL 6: Loree Moore (G) is waived.

APRIL 8: Kelly Mazzante (G) is waived. Kalana Greene (G) drafted in second round (13th overall) of WNBA Draft. Ashley Houts (G) drafted in second round (16th overall) of WNBA Draft. Cory Montgomery (F) drafted in third round (25th overall) of WNBA Draft.

APRIL 22: Taj McWlliams-Franklin (C) is signed as a free agent.

APRIL 23: Brandie Hoskins (F), Tamara James (F), Katie Mattera (C), April Phillips (F), Laine Selwyn (G) and Erica Williamson (C) are signed as free agents.

| #13 MACTABENE AMACHREE | Signe | l as a fre | e agent, | 2001) | | | | | | | | | | |
|---|--|---|---|---|--|--|--|---|-------------------------|----------------------|---------------------------|---------------------------|---------------------------------|--------------------------------|
| Born January 30, 1978 in Nigeria; 6-0, 172 YEAR | G | MIN | FGM | FGA | PCT | FTM | FΤΔ | PCT | REB | AST | STL | BLK | PTS | AVG |
| 2001-2002 | 2 | 3 | 0 | 0 | .000 | 1 | 2 | .500 | 1 | 0 | 0 | 1 | 1 | 0.5 |
| Three-point goals: 0-0, .000 | | | | | | | | | | | | | | |
| #31 AMBROSIA ANDERSON | _ | | g '06 (Sig | gned as a | free age | nt, 200 | 6) | | | | | | | |
| Born March 14, 1984 in Colorado Springs, CC | | | ECM | EC N | рст | TTM. | гта | DCT | DED | A CT | CTI | DI I/ | DTC | BUC |
| YEAR 2006 | G 3 | MIN 8 | FGM 0 | FGA 1 | PCT .000 | FTM 0 | F I A | PCT .000 | REB 2 | AST 0 | STL 1 | BLK 0 | 0 | AVG 0.0 |
| Three-point goals: 0-0, .000 | J | U | U | 1 | .000 | U | U | .000 | L | U | 1 | U | U | 0.0 |
| #10 SHERILL BAKER | Georgi | a '06 (1s | t round, | 2006, Li | berty,12 | th pick) | | | | | | | | |
| Born December 3, 1982 in Stone Mountain, 0 | _ | | | | | | | | | | | | | |
| YEAR | G | MIN | FGM | FGA | PCT | FTM | | PCT | REB | AST | STL | BLK | | AVG |
| 2006-2007 Three-point goals: 10-34, .294 | 37 | 622 | 99 | 253 | .391 | 48 | 56 | .857 | 57 | 35 | 46 | 1 | 256 | 6.9 |
| #28 ELENA BARANOVA | Kvrgv | zstan (S | elected | in 2003 I | Dispersal | Draft, 1 | .1th pick | () | | | | | | |
| Born January 28, 1972 in Bishek, Kyrgyzsta | | | | | | | p | -, | | | | | | |
| YEAR | G | MIN | FGM | FGA | PCT | FTM | FTA | PCT | REB | AST | STL | BLK | | AVG |
| 2003-2005 | 2,851 | 357 | 808 | .442 | 127 | 143 | .889 | 654 | 190 | 98 | 147 | 960 | 9.6 | |
| Three-point goals: 119-291, .409 Playoff Totals: | 7 | 213 | 18 | 48 | .375 | 10 | 12 | .833 | 42 | 12 | 7 | 11 | 51 | 7.3 |
| Three-point goals: 5-16, .313 | , | 213 | 10 | 40 | ٠,٠,٠ | 10 | 16 | ددن. | 76 | 16 | , | 11 | JI | ر. <i>،</i> |
| # 22 ASHLEY BATTLE | Conne | cticut '0 | S (Signe | d as a fre | e agent, | 2006) | | | | | | | | |
| Born May 31, 1982 in Pittsburgh, Pennsylva | nia; 6-0 | , 183 | | | | | | | | | | | | |
| YEAR | G | MIN | FGM | FGA | PCT | FTM | FTA | PCT | REB | AST | STL | BLK | | AVG |
| 2006-2009 Three point goals: 74, 215, 34 | 135 | 2097 | 243 | 631 | .385 | 133 | 179 | .743 | 326 | 149 | 112 | 8 | 693 | 5.1 |
| Three-point goals: 74-215, .34 Playoff Totals: | 9 | 155 | 13 | 36 | .361 | 1 | 2 | .500 | 20 | 13 | 6 | 1 | 30 | 3.3 |
| #22 JESSICA BIBBY | | | | | erty, 45ti | | _ | .500 | | 20 | | - | | 5.5 |
| Born August 23, 1979 in Melbourne, Austral | ia; 5-7, 1 | | | | | | | | | | | | | |
| YEAR | G | MIN | FGM | FGA | PCT | FTM | FTA | PCT | REB | AST | STL | BLK | | AVG |
| 2000 Three-point goals: 2-6, .333 | 17 | 69 | 3 | 18 | .167 | 11 | 13 | .846 | 5 | 11 | 3 | 0 | 19 | 1.1 |
| Playoff Totals: | 3 | 8 | 2 | 2 | 1.000 | 0 | 0 | .000 | 0 | 2 | 0 | 0 | 4 | 1.3 |
| #10 RHONDA BLADES | Vande | rbilt '95 | (Signed | as a free | agent, 1 | 997) | | | | | | | | |
| Born October 29, 1972 in Springfield, MO; 5- | | | | | | | | | | | | | | |
| YEAR | G | MIN | FGM | FGA | PCT | FTM | FTA | PCT | REB | AST | STL | BLK | | AVG |
| 1997 Three-point goals: 70-170, .411 | 28 | 290 | 25 | 70 | .357 | 13 | 20 | .650 | 21 | 30 | 14 | 1 | 80 | 2.9 |
| Playoff Totals: | 1 | 13 | 0 | 0 | .000 | 0 | 0 | .000 | 0 | 2 | 0 | 0 | 0 | 0.0 |
| Three-point goals: 0-0, .000 | | | | | | | | | | | | | | |
| Politic Board. C 0/1000 | | | | | | | | | | | | | | |
| #30 LINDSAY BOWEN | | an State | '07 (Sig | ned as a | free agei | nt, 2007 | 7) | | | | | | | |
| #30 LINDSAY BOWEN Born October 25, 1983 in Lansing, MI; 5-7, 1 | 45 | | | | | | | DCT | DED | лст | СТІ | ע זם | DTC | AVC |
| #30 LINDSAY BOWEN Born October 25, 1983 in Lansing, MI; 5-7, 1- YEAR | 45 G | MIN | FGM | FGA | PCT | FTM | FTA | PCT .000 | REB | AST | STL O | BLK 9 | | AVG |
| #30 LINDSAY BOWEN Born October 25, 1983 in Lansing, MI; 5-7, 1 | 45 | | | | | | | PCT .000 | REB 1 | AST 0 | STL 0 | BLK 9 | PTS 1.5 | AVG |
| #30 LINDSAY BOWEN Born October 25, 1983 in Lansing, MI; 5-7, 1- YEAR 2007 Three-point goals: 3-6, .500 #31 ALBENA BRANZOVA | 45 G 6 Florida | MIN 37 | FGM 3 | FGA 10 | PCT | FTM 0 | FTA 0 | .000 | | | | | | AVG |
| #30 LINDSAY BOWEN Born October 25, 1983 in Lansing, MI; 5-7, 1-7 YEAR 2007 Three-point goals: 3-6, .500 #31 ALBENA BRANZOVA Born July 17, 1971 in Plovdiv, Bulgaria; 6-3, 1 | 45 G 6 Florida 170 | MIN 37 a Interna | FGM 3 tional'9 | FGA 10 05 (3rd ro | PCT .300 ound, 199 | FTM 0 98, Liber | FTA 0 rty,29th | .000 n pick) | 1 | 0 | 0 | 9 | 1.5 | |
| #30 LINDSAY BOWEN Born October 25, 1983 in Lansing, MI; 5-7, 1- YEAR 2007 Three-point goals: 3-6, .500 #31 ALBENA BRANZOVA Born July 17, 1971 in Plovdiv, Bulgaria; 6-3, 1 YEAR | 45 G 6 Florida 170 G | MIN 37 Interna MIN | FGM 3 tional'9 | FGA 10 05 (3rd rd | PCT .300 und,199 | FTM 0 98, Liber FTM | FTA 0 rty,29th | .000 n pick) PCT | 1 REB | 0 AST | 0 STL | 9 BLK | 1.5 PTS | AVG |
| #30 LINDSAY BOWEN Born October 25, 1983 in Lansing, MI; 5-7, 1- YEAR 2007 Three-point goals: 3-6, .500 #31 ALBENA BRANZOVA Born July 17, 1971 in Plovdiv, Bulgaria; 6-3, 1- YEAR 1998 | 45 G 6 Florida 170 | MIN 37 a Interna | FGM 3 tional'9 | FGA 10 05 (3rd ro | PCT .300 ound, 199 | FTM 0 98, Liber | FTA 0 rty,29th | .000 n pick) | 1 | 0 | 0 | 9 | 1.5 | |
| #30 LINDSAY BOWEN Born October 25, 1983 in Lansing, MI; 5-7, 1- YEAR 2007 Three-point goals: 3-6, .500 #31 ALBENA BRANZOVA Born July 17, 1971 in Plovdiv, Bulgaria; 6-3, 1- YEAR 1998 Three-point goals: 2-4, .500 #6 KIESHA BROWN | 45 G 6 Florida 170 G 11 | MIN 37 Interna MIN 94 | FGM 3 tional'9 FGM 9 | FGA 10 05 (3rd rd FGA 25 | PCT .300 und,199 | FTM 0 98, Liber FTM 3 | FTA 0 rty,29th | .000 n pick) PCT | 1 REB | 0 AST | 0 STL | 9 BLK | 1.5 PTS | AVG |
| #30 LINDSAY BOWEN Born October 25, 1983 in Lansing, MI; 5-7, 1- YEAR 2007 Three-point goals: 3-6, .500 #31 ALBENA BRANZOVA Born July 17, 1971 in Plovdiv, Bulgaria; 6-3, 1- YEAR 1998 Three-point goals: 2-4, .500 #6 KIESHA BROWN Born January 13, 1979 in Atlanta, Georgia; 5 | 45 G 6 Florida 170 G 11 Georgi | MIN 37 Interna MIN 94 a'01 (Sig | FGM 3 tional'9 FGM 9 | FGA 10 95 (3rd rd FGA 25 a free age | PCT .300 ent, 2006 | FTM 0 08, Liber FTM 3 | FTA 0 rty,29th FTA 4 | .000 npick) PCT .750 | 1 REB 16 | 0 AST 5 | 0 STL 3 | 9 BLK 1 | 1.5 PTS 23 | AVG 2.1 |
| #30 LINDSAY BOWEN Born October 25, 1983 in Lansing, MI; 5-7, 1- YEAR 2007 Three-point goals: 3-6, .500 #31 ALBENA BRANZOVA Born July 17, 1971 in Plovdiv, Bulgaria; 6-3, 1- YEAR 1998 Three-point goals: 2-4, .500 # 6 KIESHA BROWN Born January 13, 1979 in Atlanta, Georgia; 5- YEAR | 45 G 6 Florida 170 G 11 Georgi -9, 146 G | MIN 37 a Interna MIN 94 a '01 (Sig | FGM 3 tional'S FGM 9 med as a | FGA 10 5 (3rd rd FGA 25 a free age | PCT .300 PCT .360 PCT | FTM 0 0 08, Liber FTM 3 6) FTM | FTA 0 rty, 29th FTA 4 | .000 npick) PCT .750 | 1 REB 16 REB | O AST 5 | O STL 3 | 9 BLK 1 | 1.5 PTS 23 PTS | AVG 2.1 |
| #30 LINDSAY BOWEN Born October 25, 1983 in Lansing, MI; 5-7, 1: YEAR 2007 Three-point goals: 3-6, .500 #31 ALBENA BRANZOVA Born July 17, 1971 in Plovdiv, Bulgaria; 6-3, 3: YEAR 1998 Three-point goals: 2-4, .500 # 6 KIESHA BROWN Born January 13, 1979 in Atlanta, Georgia; 5 YEAR 2006 | 45 G 6 Florida 170 G 11 Georgi | MIN 37 Interna MIN 94 a'01 (Sig | FGM 3 tional'9 FGM 9 | FGA 10 95 (3rd rd FGA 25 a free age | PCT .300 ent, 2006 | FTM 0 08, Liber FTM 3 | FTA 0 rty,29th FTA 4 | .000 npick) PCT .750 | 1 REB 16 | 0 AST 5 | 0 STL 3 | 9 BLK 1 | 1.5 PTS 23 | AVG 2.1 |
| #30 LINDSAY BOWEN Born October 25, 1983 in Lansing, MI; 5-7, 1- YEAR 2007 Three-point goals: 3-6, .500 #31 ALBENA BRANZOVA Born July 17, 1971 in Plovdiv, Bulgaria; 6-3, 1- YEAR 1998 Three-point goals: 2-4, .500 # 6 KIESHA BROWN Born January 13, 1979 in Atlanta, Georgia; 5- YEAR | 45 G 6 Florida 170 G 11 Georgi -9, 146 G 16 | MIN 37 a Interna MIN 94 a '01 (Sig MIN 58 | FGM 3 tional '9 FGM 9 med as a FGM 6 | FGA 10 15 (3rd rd FGA 25 a free age FGA 20 | PCT .300 PCT .360 PCT | FTM 0 18, Liber FTM 3 5) FTM 7 | FTA 0 FTA 4 FTA 8 | .000 npick) PCT .750 | 1 REB 16 REB | O AST 5 | O STL 3 | 9 BLK 1 | 1.5 PTS 23 PTS | AVG 2.1 |
| #30 LINDSAY BOWEN Born October 25, 1983 in Lansing, MI; 5-7, 1- YEAR 2007 Three-point goals: 3-6, .500 #31 ALBENA BRANZOVA Born July 17, 1971 in Plovdiv, Bulgaria; 6-3, 3 YEAR 1998 Three-point goals: 2-4, .500 #6 KIESHA BROWN Born January 13, 1979 in Atlanta, Georgia; 5 YEAR 2006 Three-point goals: 1-4, .250 | 45 G 6 Florida 170 G 11 Georgi -9, 146 G 16 | MIN 37 a Interna MIN 94 a '01 (Sig MIN 58 | FGM 3 tional '9 FGM 9 med as a FGM 6 | FGA 10 15 (3rd rd FGA 25 a free age FGA 20 | PCT .300 PCT .360 ent, 2006 PCT .300 | FTM 0 18, Liber FTM 3 5) FTM 7 | FTA 0 FTA 4 FTA 8 | .000 npick) PCT .750 | 1 REB 16 REB | O AST 5 | O STL 3 | 9 BLK 1 BLK 0 | PTS 23 PTS 20 | AVG 2.1 |
| #30 LINDSAY BOWEN Born October 25, 1983 in Lansing, MI; 5-7, 1-YEAR 2007 Three-point goals: 3-6, .500 #31 ALBENA BRANZOVA Born July 17, 1971 in Plovdiv, Bulgaria; 6-3, 1-YEAR 1998 Three-point goals: 2-4, .500 # 6 KIESHA BROWN Born January 13, 1979 in Atlanta, Georgia; 5-YEAR 2006 Three-point goals: 1-4, .250 #17 ESSENCE CARSON Born July 28, 1986 in Paterson, NJ, 6-0, 165-YEAR | 45 G 6 Florida 170 G 11 Georgi -9, 146 G 16 Rutge | MIN 37 a Interna MIN 94 a '01 (Sig MIN 58 rs;08 (1s | FGM 3 tional'9 FGM 9 med as a FGM 6 tround | FGA 25 a free age 20 2008 Li | PCT .300 PCT .360 ent, 2006 PCT .300 berty 7th | FTM 0 08, Liber FTM 3 50 FTM 7 The pick of FTM | FTA 0 FTA 4 FTA 8 Verall) | .000 n pick) PCT .750 PCT .875 | REB 8 | AST 5 | STL 3 STL 2 | BLK 0 | PTS 23 PTS 20 PTS | AVG 2.1 AVG 1.3 |
| #30 LINDSAY BOWEN Born October 25, 1983 in Lansing, MI; 5-7, 1-YEAR 2007 Three-point goals: 3-6, .500 #31 ALBENA BRANZOVA Born July 17, 1971 in Plovdiv, Bulgaria; 6-3, 1-YEAR 1998 Three-point goals: 2-4, .500 #6 KIESHA BROWN Born January 13, 1979 in Atlanta, Georgia; 5-YEAR 2006 Three-point goals: 1-4, .250 #17 ESSENCE CARSON Born July 28, 1986 in Paterson, NJ, 6-0, 165-YEAR 2008-Present | 45 G 6 Florida 170 G 11 Georgi -9, 146 G 16 Rutge | MIN 37 a Interna MIN 94 a '01 (Sig MIN 58 rs;08 (1s | FGM 3 tional'9 FGM 9 ened as a FGM 6 tround | FGA 10 25 (3rd rd rd 25 a free age FGA 20 2008 Li | PCT .300 PCT .360 ent, 2006 PCT .300 berty 7th | FTM 0 08, Liber FTM 3 65) FTM 7 | FTA 0 rty, 29th FTA 4 FTA 8 | .000 n pick) PCT .750 PCT .875 | 1 | 0 AST 5 AST 9 | STL 3 | 9 BLK 1 BLK 0 | PTS 23 PTS 20 | AVG 2.1 AVG 1.3 |
| #30 LINDSAY BOWEN Born October 25, 1983 in Lansing, MI; 5-7, 1- YEAR 2007 Three-point goals: 3-6, .500 #31 ALBENA BRANZOVA Born July 17, 1971 in Plovdiv, Bulgaria; 6-3, 1- YEAR 1998 Three-point goals: 2-4, .500 #6 KIESHA BROWN Born January 13, 1979 in Atlanta, Georgia; 5 YEAR 2006 Three-point goals: 1-4, .250 #17 ESSENCE CARSON Born July 28, 1986 in Paterson, NJ, 6-0, 165 YEAR 2008-Present Three-point goals: 42-131, .321 | 45 G 6 Florida 170 G 11 Georgi -9, 146 G 16 Rutge G 68 | MIN 37 a Interna MIN 94 a '01 (Sig MIN 58 rs ;08 (1s MIN 1505 | FGM 9 med as a FGM 6 st round FGM 223 | FGA 25 a free age FGA 20 . 2008 Li FGA 566 | PCT .300 PCT .360 ent, 2006 PCT .300 berty 7th PCT .394 | FTM 0 18, Liber FTM 3 5) FTM 7 1 pick ov FTM 75 | FTA 0 FTA 4 FTA 8 Verall) FTA 94 | .000 npick) PCT .750 PCT .875 | REB 8 REB 148 | 0 AST 5 AST 9 | STL 3 STL 2 STL 69 | 9 BLK 1 BLK 0 BLK 18 | PTS 23 PTS 20 PTS 563 | AVG 2.1 AVG 1.3 AVG 8.3 |
| #30 LINDSAY BOWEN Born October 25, 1983 in Lansing, MI; 5-7, 1- YEAR 2007 Three-point goals: 3-6, .500 #31 ALBENA BRANZOVA Born July 17, 1971 in Plovdiv, Bulgaria; 6-3, 1- YEAR 1998 Three-point goals: 2-4, .500 #6 KIESHA BROWN Born January 13, 1979 in Atlanta, Georgia; 5 YEAR 2006 Three-point goals: 1-4, .250 #17 ESSENCE CARSON Born July 28, 1986 in Paterson, NJ, 6-0, 165 YEAR 2008-Present | 45 G 6 Florida 170 G 11 Georgi -9, 146 G 16 Rutge | MIN 37 a Interna MIN 94 a '01 (Sig MIN 58 rs;08 (1s | FGM 3 tional'9 FGM 9 med as a FGM 6 tround | FGA 25 a free age 20 2008 Li | PCT .300 PCT .360 ent, 2006 PCT .300 berty 7th | FTM 0 08, Liber FTM 3 50 FTM 7 The pick of FTM | FTA 0 FTA 4 FTA 8 Verall) | .000 n pick) PCT .750 PCT .875 | REB 8 | AST 5 | STL 3 STL 2 | BLK 0 | PTS 23 PTS 20 PTS | AVG 2.1 AVG 1.3 |
| #30 LINDSAY BOWEN Born October 25, 1983 in Lansing, MI; 5-7, 1- YEAR 2007 Three-point goals: 3-6, .500 #31 ALBENA BRANZOVA Born July 17, 1971 in Plovdiv, Bulgaria; 6-3, 2 YEAR 1998 Three-point goals: 2-4, .500 #6 KIESHA BROWN Born January 13, 1979 in Atlanta, Georgia; 5 YEAR 2006 Three-point goals: 1-4, .250 #17 ESSENCE CARSON Born July 28, 1986 in Paterson, NJ, 6-0, 165 YEAR 2008-Present Three-point goals: 42-131, .321 Playoff Totals: | 45 G 6 Florida 170 G 11 Georgi -9, 146 G 16 Rutge G 68 | MIN 37 a Interna MIN 94 a '01 (Sig MIN 58 rs ;08 (1s MIN 1505 | FGM 9 med as a FGM 6 st round FGM 223 | FGA 25 a free age 20 , 2008 Li FGA 566 33 | PCT .300 PCT .360 ent, 2006 PCT .300 berty 7th PCT .394 | FTM 0 18, Liber FTM 3 6) FTM 7 1 pick ov FTM 75 1 | FTA 0 FTA 4 FTA 8 Verall) FTA 94 2 | .000 npick) PCT .750 PCT .875 | REB 8 REB 148 | 0 AST 5 AST 9 | STL 3 STL 2 STL 69 | 9 BLK 1 BLK 0 BLK 18 | PTS 23 PTS 20 PTS 563 | AVG 2.1 AVG 1.3 AVG 8.3 |
| #30 LINDSAY BOWEN Born October 25, 1983 in Lansing, MI; 5-7, 1- YEAR 2007 Three-point goals: 3-6, .500 #31 ALBENA BRANZOVA Born July 17, 1971 in Plovdiv, Bulgaria; 6-3, 1- YEAR 1998 Three-point goals: 2-4, .500 #6 KIESHA BROWN Born January 13, 1979 in Atlanta, Georgia; 5 YEAR 2006 Three-point goals: 1-4, .250 #17 ESSENCE CARSON Born July 28, 1986 in Paterson, NJ, 6-0, 165 YEAR 2008-Present Three-point goals: 42-131, .321 Playoff Totals: Three-point goals: 1-6, .167 #24 AMISHA CARTER Born June 21, 1982 in Oakland, CA; 6-2, 185 | 45 G 6 Florida 170 G 11 Georgi -9, 146 G 16 Rutge G 68 6 | MIN 37 a Interna MIN 94 a '01 (Sig MIN 58 rs;08 (1s MIN 1505) 101 ana State | FGM 9 med as a FGM 6 tround FGM 223 16 e'04 (Signature) | FGA 25 a free ago FGA 20 , 2008 Li FGA 566 33 gned as a | PCT .300 PCT .360 ent, 2006 PCT .300 berty 7th PCT .394 .485 | FTM 0 88, Liber FTM 3 60 FTM 7 1 ent, 2000 | FTA 0 FTA 4 FTA 8 Verall) FTA 94 2 | .000 npick) PCT .750 PCT .875 PCT .798 .500 | REB 16 REB 8 REB 148 | AST 9 AST 77 5 | 0 STL 3 STL 2 STL 69 1 | 9 BLK 1 BLK 0 BLK 18 2 | PTS 23 PTS 20 PTS 563 34 | AVG 2.1 AVG 1.3 AVG 8.3 5.7 |
| #30 LINDSAY BOWEN Born October 25, 1983 in Lansing, MI; 5-7, 1-YEAR 2007 Three-point goals: 3-6, .500 #31 ALBENA BRANZOVA Born July 17, 1971 in Plovdiv, Bulgaria; 6-3, 1-YEAR 1998 Three-point goals: 2-4, .500 # 6 KIESHA BROWN Born January 13, 1979 in Atlanta, Georgia; 5-YEAR 2006 Three-point goals: 1-4, .250 #17 ESSENCE CARSON Born July 28, 1986 in Paterson, NJ, 6-0, 165-YEAR 2008-Present Three-point goals: 42-131, .321 Playoff Totals: Three-point goals: 1-6, .167 #24 AMISHA CARTER Born June 21, 1982 in Oakland, CA; 6-2, 185-YEAR | 45 G 6 Florida 170 G 11 Georgi -9, 146 G 16 Rutge G 68 6 | MIN 37 a Interna MIN 94 a '01 (Sig MIN 58 rs :08 (1s MIN 1505) 101 ana State MIN | FGM 9 med as a FGM 6 tround FGM 223 16 e '04 (Sig | FGA 25 a free age FGA 20 , 2008 Li FGA 566 33 gned as a FGA | PCT .300 PCT .360 ent, 2006 PCT .300 berty 7th PCT .394 .485 a free age | FTM 0 88, Liber FTM 3 66) FTM 7 pick ov FTM 75 1 ent, 2000 | FTA 0 FTA 4 FTA 8 Verall) FTA 94 2 5) FTA | .000 npick) PCT .750 PCT .875 PCT .798 .500 | REB 16 REB 148 9 REB | AST 9 AST 77 5 | STL 2 STL 69 1 STL | BLK 0 BLK 18 2 | PTS 23 PTS 20 PTS 563 34 PTS | AVG 2.1 AVG 1.3 AVG 8.3 5.7 |
| #30 LINDSAY BOWEN Born October 25, 1983 in Lansing, MI; 5-7, 1- YEAR 2007 Three-point goals: 3-6, .500 #31 ALBENA BRANZOVA Born July 17, 1971 in Plovdiv, Bulgaria; 6-3, 1- YEAR 1998 Three-point goals: 2-4, .500 # 6 KIESHA BROWN Born January 13, 1979 in Atlanta, Georgia; 5 YEAR 2006 Three-point goals: 1-4, .250 #17 ESSENCE CARSON Born July 28, 1986 in Paterson, NJ, 6-0, 165 YEAR 2008-Present Three-point goals: 42-131, .321 Playoff Totals: Three-point goals: 1-6, .167 #24 AMISHA CARTER Born June 21, 1982 in Oakland, CA; 6-2, 185 | 45 G 6 Florida 170 G 11 Georgi -9, 146 G 16 Rutge G 68 6 | MIN 37 a Interna MIN 94 a '01 (Sig MIN 58 rs;08 (1s MIN 1505) 101 ana State | FGM 9 med as a FGM 6 tround FGM 223 16 e'04 (Signature) | FGA 25 a free ago FGA 20 , 2008 Li FGA 566 33 gned as a | PCT .300 PCT .360 ent, 2006 PCT .300 berty 7th PCT .394 .485 | FTM 0 88, Liber FTM 3 60 FTM 7 1 ent, 2000 | FTA 0 FTA 4 FTA 8 Verall) FTA 94 2 | .000 npick) PCT .750 PCT .875 PCT .798 .500 | REB 16 REB 8 REB 148 | AST 9 AST 77 5 | 0 STL 3 STL 2 STL 69 1 | 9 BLK 1 BLK 0 BLK 18 2 | PTS 23 PTS 20 PTS 563 34 | AVG 2.1 AVG 1.3 AVG 8.3 5.7 |

| #14 ELISABETH CEBRIAN | | (Allocate | ed to the | e Liberty | ,1998) | | | | | | | | | |
|---|----------------------|------------|-----------|------------------|-----------|-----------|------------|-------------|-------------|---------------------|-------------|----------|---------|-------|
| Born February 7, 1971 in Tauragona, Spain; YEAR | 6-5, 190 G | MIN | FGM | FGA | PCT | FTM | FTA | PCT | REB | AST | STL | ע זם | PTS | AVG |
| 1998 | 22 | 187 | 15 | 7GA 35 | .429 | 8 8 | 14 | .571 | 27 | 8 8 | 1 | 7 | 38 | 1.7 |
| Three-point goals: 0-0, .000 | 22 | 107 | 13 | 22 | .465 | U | 14 | .5/1 | ۲, | U | 1 | , | 50 | 1.7 |
| #20 SHAMEKA CHRISTON | Arkan | sas '04 (| 1st rour | d 2004 | Liberty 5 | th nick | overall) | | | | | | | |
| Born February 15, 1982 in Hot Springs AR, 6 | | .5u5 O-1 (| 1311041 | iu, 200 i | Liberty | out pick | overair) | | | | | | | |
| YEAR | G | MIN | FGM | FGA | PCT | FTM | FTA | PCT | REB | AST | STL | BLK | PTS | AVG |
| 2004-2009 | 197 | 5381 | 739 | 1903 | .388 | 529 | 646 | .819 | 679 | 285 | 159 | 133 | 2295 | 11.6 |
| Three-point goals: 288-825, .429 | | | | | | | | | | | | | | |
| Playoff Totals: | 16 | 416 | 57 | 140 | .407 | 25 | 34 | .735 | 62 | 14 | 8 | 6 | 165 | 10.3 |
| Three-point goals: 14-30, .467 | | | | | | | | | | | | | | |
| #42 CAMILLE COOPER | | e'01 (Ac | quired f | rom Los | Angeles | Sparks | for 2nd i | round pic | k in 2002 | 2) | | | | |
| Born February 5, 1979 in Georgetown, KY; 6 | | | | | | | | | | | | | | |
| YEAR | G | MIN | FGM | FGA | PCT | FTM | FTA | PCT | REB | AST | STL | | PTS | AVG |
| 2001-2002 | 27 | 170 | 19 | 40 | .475 | 15 | 21 | .714 | 27 | 9 | 4 | 7 | 53 | 2.0 |
| Three-point goals: 0-0, .000 Playoff Totals: | 6 | 23 | 1 | 4 | .250 | 1 | 2 | .500 | 3 | 0 | 2 | 0 | 3 | .5 |
| Three-point goals: 0-0, .000 | U | 23 | 1 | 7 | .230 | 1 | | .500 | J | U | 2 | U | J | ر. |
| #22 CASSANDRA CRUMPTON-MOORER | Alaba | ma '84 () | Assigne | d to the I | iberty a | s a deve | lopmen | tal playe | r, 1997) | | | | | |
| Born October 29, 1962 in Orrville, AL; 5-11, 1 | | 5 1 (1 | -55-01101 | | | | - Jp.neri | | ,, | | | | | |
| YEAR | G | MIN | FGM | FGA | PCT | FTM | FTA | PCT | REB | AST | STL | BLK | PTS | AVG |
| 1997 | 2 | 11 | 1 | 4 | .250 | 0 | 0 | .000 | 2 | 1 | 0 | 0 | 2 | 1 |
| Three-po int goals: 0-1, .000 | | | | | | | | | | | | | | |
| #5 GRACE DALEY | Tulan | e '00 (Ac | quired f | rom Min | nesota fo | or 12th p | oick ove | rall in 200 | 01 draft) | | | | | |
| Born June 26, 1978 in Miami, FL; 5-6, 147 | | | | | | | | | | | | | | |
| YEAR | G | MIN | FGM | FGA | PCT | | FTA | PCT | REB | AST | STL | | PTS | AVG |
| 2001 | 15 | 66 | 10 | 21 | .476 | 5 | 9 | .556 | 8 | 10 | 8 | 1 | 25 | 1.7 |
| Three-point goals: 6-12, .500 | Ohio | '+a+a '07 | (Colosto | d Ond in | +h ~ 200 | 7 Droft | | l from Co | n Antoni | o in oveh | ongo fo | r Dooler | ·Llomm | on) |
| #50 JESSICA DAVENPORT | | tate 07 | (Selecte | a zna in | tne 2007 | Diant, | acquired | 1 from Sa | II AIILOIII | omexcn | angerd | r Becky | y Hamim | 1011) |
| Born June 24, 1985 in Columbus, 0H; 6-5, 21 YEAR | G | MIN | FGM | FGA | PCT | FTM | FTA | PCT | REB | AST | STL | BI K | PTS | AVG |
| 2007-Present | 47 | 537 | 89 | 196 | .454 | 63 | 81 | .778 | 128 | 13 | 11 | 39 | 241 | 5.1 |
| Three-point goals: 0-1, .000 | ., | 557 | 00 | 100 | . 10 1 | 00 | 01 | .,,, | 100 | 10 | | 00 | - 11 | 5.1 |
| Playoff Totals: | 6 | 35 | 4 | 12 | .333 | 5 | 8 | .625 | 8 | 0 | 1 | 1 | 13 | 2.2 |
| Three-point goals: 0-0, .000 | | | | | | | | | | | | | | |
| #41 BETHANY DONAPHIN | Stanf | ord '02 (S | Signed a | s free ag | ent, 200 | 3) | | | | | | | | |
| Born August 27, 1980 in New York, NY; 6-2, | 195 | | | | | | | | | | | | | |
| YEAR | G | MIN | FGM | FGA | PCT | FTM | FTA | PCT | REB | AST | STL | | PTS | AVG |
| 2003-2004 | 27 | 481 | 49 | 106 | .462 | 33 | 61 | .540 | 71 | 16 | 11 | 8 | 131 | 4.8 |
| Three-point goals: 0-0, .000 | _ | OC | 10 | 25 | 400 | 2 | _ | 400 | 11 | 2 | 7 | 2 | 22 | 4.4 |
| Playoff Totals: | 5 | 96 | 10 | 25 | .400 | 2 | 5 | .400 | 11 | ۷ | 7 | 2 | 22 | 4.4 |
| Three-point goals: 0-0, .000 #2 SHAY DORON | Maryl | and '07 (9 | Selected | linthes | econd ro | und (16 | th nick) | of the 20 | กร พการ | A Draft) | | | | |
| Born April 1, 1985 in Ramat Hasharon, Israe | | | احتددنك | | 22011410 | ۵۱۱۵ (۲۵ | pick) | o. 1116 EU | C. AAIADI | . <i>D</i> . u. i.) | | | | |
| YEAR | G G | MIN | FGM | FGA | PCT | FTM | FTA | PCT | REB | AST | STL | BLK | PTS | AVG |
| 2007 | 7 | 35 | 3 | 111 | .364 | 1 | 2 | .500 | 3 | 0 | 3 | 0 | 10 | 1.4 |
| Three-point goals: 1-1, 1.00 | | | | | | | | | | | | | | |
| Playoff Totals: | 1 | 2 | 0 | 0 | 0 | 0 | 0 | 0 | 0 | 0 | 0 | 0 | | |
| Three-point goals: 0-0, .000 | | | | | | | | | | | | | | |
| #13 MEGAN DUFFY | | Dame '06 | 5 (Signe | d as a fre | e agent, | 2008) | | | | | | | | |
| Born July 13, 1986 in Kettering, Ohio, 5-7, 13 | | | 200 | === | 56- | | | | | | 0 =- | | | **** |
| YEAR | G | MIN | FGM | FGA | PCT | FTM | FTA | PCT | REB | AST | STL | | PTS | AVG |
| 2008 Three point goals: 1.4. 350 | 6 | 45 | 2 | 6 | .333 | 6 | 6 | 1.00 | 2 | 3 | 0 | 0 | 11 | 1.8 |
| Three-point goals: 1-4, .250 #32 SIMONE EDWARDS | Ioraza " | 7 (Accio | mod+c+ | ho I ibor | ty ac a d | nvolon~ | ontal al | avor 100 | 27) | | | | | |
| Born November 17, 1973 in Kingston, Jamaic | | | areu (O T | i ie Liber | ry asa de | veiobil | ierridi pi | layer, 199 | o/) | | | | | |
| YEAR | .u, u-¬, 1 | .5-1 | | | | | | | | | | | | |
| 1997 | Did No | t Plav | | | | | | | | | | | | |
| #54 BARBARA FARRIS | | | ned as a | free age | ent, 2006 | 5) | | | | | | | | |
| Born September 10,1976 in New Orleans, Lo | | , , | | | , | | | | | | | | | |
| YEAR | G | MIN | FGM | FGA | PCT | FTM | FTA | PCT | REB | AST | STL | BLK | PTS | AVG |
| 2006-2007 | 62 | 1,180 | 115 | 279 | .412 | 84 | 114 | .737 | 221 | 64 | 27 | 6 | 314 | 5.1 |
| Thee-point goals: 0-3, .000 | | | | | | | | | | | | | | |
| Playoff Totals: | 3 | 12 | 3 | 5 | .600 | 0 | 0 | .000 | 0 | 0 | 0 | 0 | 6 | 2.0 |
| Three-point goals: 0-0, .000 | | | | | | | | | | | | | | |

| #16 MARINA FERRAGUT (ALSO #30) Born February 11, 1972 in Barcelona, Spain; | - | | as a free | agent, 2 | 2000, 200 | 02) | | | | | | | | |
|--|---------------|------------|-----------------|-----------|-------------|-----------------|-----------------|--------|-----------------|-----------------|----------|-----------------|-----------------|------|
| YEAR | G 5, 150 | MIN | FGM | FGA | PCT | FTM | FTA | PCT | REB | AST | STL | BLK | PTS | AVG |
| 2000, 2002 | 23 | 154 | 23 | 53 | .434 | 1 | 2 | .500 | 17 | 4 | 0 | 2 | 50 | 2.3 |
| Three-point goals: 3-10, .300 | | | | | | | | | | | | | | |
| Playoff Totals: | 3 | 12 | 2 | 3 | .667 | 0 | 0 | .000 | 3 | 1 | 1 | 0 | 6 | 2.0 |
| Three-point goals: 2-2, 1.000 | | | | | | | | | | | | | | |
| #00 OLGA FIRSOVA | Kansas | State 'C | 0 (1st r | ound, 20 | 00, Liber | ty,13th | n pick) | | | | | | | |
| Born April 23, 1979 in Kiev, Ukraine; 6-6, 215 | 5 | | · | | | _ | | | | | | | | |
| YEAR | G | MIN | FGM | FGA | PCT | FTM | FTA | PCT | REB | AST | STL | BLK | PTS | AVG |
| 2000 | 9 | 19 | 4 | 10 | .400 | 4 | 5 | .800 | 4 | 1 | 0 | 1 | 27 | 1.8 |
| Three-point goals: 0-1, .000 | | | | | | | | | | | | | | |
| Playoff Totals: | 3 | 6 | 3 | 4 | .750 | 0 | 0 | .000 | 1 | 0 | 0 | 0 | 6 | 2.0 |
| Three-point goals: 0-0, .000 | | | | | | | | | | | | | | |
| #5 KISHA FORD | | a Tech '9 | 7 (4th r | ound, 19 | 97, Liber | ty,27th | ı pick) | | | | | | | |
| Born April 4, 1975 in Baltimore, MD; 5-10, 15 | | | | | | | | | | | | | | |
| YEAR | G | MIN | FGM | FGA | PCT | FTM | FTA | PCT | REB | AST | STL | | PTS | AVG |
| 1997-1998 | 58 | 944 | 103 | 252 | .408 | 52 | 84 | .619 | 85 | 48 | 60 | 7 | 263 | 4.5 |
| Three-point goals: 5-31, .161 | _ | | _ | _ | | _ | _ | | _ | _ | _ | _ | _ | |
| Playoff Totals: | 2 | 19 | 0 | 5 | .000 | 0 | 0 | .000 | 1 | 1 | 2 | 0 | 0 | 0.0 |
| Three-point goals: 0-1, .000 | I C | | (T) el | 200 | 0 1:1 | - 20-1 | دا دا د | | | | | | | |
| #42 DESIREE FRANCIS | | | (Zna rou | ınd, 200 | 0, Libert | /,∠9th <u> </u> | pick) | | | | | | | |
| Born August 24, 1975 in Antigua, West Indie | | | ECM. | EC A | DCT | ETM | CTA | DCT | DED | ACT | CTI | DI I | DTC | NVC |
| YEAR 2000 | G 1 | MIN 2 | FGM 0 | FGA 1 | PCT | FTM 0 | FTA 0 | PCT | REB 0 | AST 0 | STL 0 | BLK 0 | PTS 0 | AVG |
| 2000 Three-point goals: 0-0, .000 | Т | 4 | U | Т | .000 | U | U | .000 | U | U | U | U | U | 0.0 |
| Playoff Totals: | 2 | 4 | 0 | 2 | .000 | 0 | 0 | .000 | 1 | 0 | 0 | 0 | 0 | 0.0 |
| Three-point goals: 0-1, .000 | L | 4 | U | L | .000 | U | U | .000 | T | U | U | U | U | 0.0 |
| #7 LA'KESHIA FRETT | Coorgi | a '07 (Sia | nod to r | onlacom | ent cont | ract 20 | 04) | | | | | | | |
| Born June 12, 1975 in Carmel, CA; 6-3, 170 | deorgi | a 57 (318 | neu to i | еріасен | ierii corii | 1401,20 | 04) | | | | | | | |
| YEAR | G | MIN | FGM | FGA | PCT | FTM | FTA | PCT | REB | AST | STL | BLK | PTS | AVG |
| 2004-2006 | 49 | 637 | 83 | 73 | .480 | 34 | 50 | .680 | 78 | 32 | 21 | 9 | 200 | 4.1 |
| Three-point goals: 6-18, .333 | 73 | 037 | 05 | /5 | .400 | J-T | 50 | .000 | 70 | JL | LI | 5 | 200 | 7.1 |
| Playoff Totals: | 7 | 163 | 25 | 60 | .417 | 9 | 10 | .900 | 21 | 7 | 4 | 3 | 59 | 8.4 |
| Three-point goals: 0-1, .000 | , | 100 | | 00 | , | J | 10 | .500 | | , | • | J | 00 | 0.1 |
| #31 LINDA FRÖHLICH | Las Ve | gas'02 (| 2nd rou | nd. 2002 | 2, Liberty | . 26th n | ick) | | | | | | | |
| Born June 23, 1979 in Pforzheim, Germany; 6 | | 0 (| | , | -,, | , _F | , | | | | | | | |
| YEAR | G | MIN | FGM | FGA | PCT | FTM | FTA | PCT | REB | AST | STL | BLK | PTS | AVG |
| 2002-2003 | 42 | 281 | 32 | 73 | .438 | 18 | 26 | .692 | 48 | 16 | 8 | 8 | 89 | 2.1 |
| Three-point goals: 7-13, .538 | | | | | | | | | | | | | | |
| Playoff Totals: | 3 | 20 | 0 | 3 | .000 | 1 | 2 | .500 | 5 | 2 | 1 | 0 | 1 | .3 |
| Three-point goals: 0-0, .000 | | | | | | | | | | | | | | |
| #32 EMILIE GOMIS | (Signed | d as a fre | e agent | ,2006) | | | | | | | | | | |
| Born October 18, 1983 in Ziguinchor (SEN); 5 | | | _ | ĺ | | | | | | | | | | |
| YEAR | G | MIN | FGM | FGA | PCT | FTM | FTA | PCT | REB | AST | STL | BLK | PTS | AVG |
| 2006 | 2 | 14 | 04 | .000 | 3 | 4 | .750 | 0 | 0 | 1 | 0 | 3 | 1.5 | |
| Three-point goals: 0-2, .000 | | | | | | | | | | | | | | |
| #25 BECKY HAMMON | Colorad | do State | '99 (Sig | ned as a | free age | nt, 1999 | 9) | | | | | | | |
| Born March 11, 1977 in Rapid City, SD; 5-6, 1 | 36 | | | | | | | | | | | | | |
| YEAR | G | MIN | FGM | FGA | PCT | FTM | | PCT | REB | AST | STL | | | AVG |
| 1999-2006 | 227 | 5,559 | 778 | 1739 | .447 | 480 | 556 | .863 | 522 | 575 | 244 | 10 | 2,367 | 10.4 |
| Three-point goals: 331-909, .364 | | | | | | | | | | | | | | |
| Playoff Totals: | 34 | 741 | 87 | 203 | .429 | 35 | 41 | .854 | 51 | 59 | 21 | 0 | 248 | 7.3 |
| Three-point goals: 39-115, .339 | | | | | | | | | | | | | | |
| #34 KYM HAMPTON | | a State '8 | 34 (1st | round, 1 | 997, Libe | rty, 4th | pick) | | | | | | | |
| Born November 3, 1963 in Louisville, KY; 6-2 | | | | | | | | | | | | | | |
| YEAR | G | MIN | FGM | FGA | PCT | FTM | | PCT | REB | AST | STL | | PTS | AVG |
| 1997-1999 | 90 | 2,264 | 309 | 687 | .450 | 219 | 314 | .697 | 523 | 86 | 94 | 52 | 838 | 9.3 |
| Three-point goals: 1-4, .250 | | | | | | | | | | 4.0 | | _ | | |
| Playoff Totals: | 8 | 246 | 31 | 68 | .456 | 18 | 27 | .667 | 74 | 12 | 3 | 8 | 80 | 10.0 |
| Thee-point goals: 0-1, .000 | - | /22 | | 1.6 | | | 4.1 | DOCS | | | | | | |
| #7 KORIE HLEDE | - | sne '98 (| Acquire | ed from l | Jtah Star | zz for 1 | 4th pick | ,2002) | | | | | | |
| Born March 29, 1975 in Zagreb, Croatia; 5-9, | | | | | | | | | | | | | | |
| YEAR | G | MIN | FGM | FGA | PCT | | FTA | PCT | REB | AST | STL | | PTS | AVG |
| 2002 | 16 | 129 | 11 | 26 | .423 | 4 | 9 | .444 | 16 | 12 | 6 | 2 | 26 | 1.6 |
| Three-point goals: 0-1, .000 | 2 | 10 | 0 | 1 | 000 | 2 | | 750 | 2 | 1 | 1 | 0 | 2 | 1.5 |
| Playoff Totals: | 2 | 12 | 0 | 1 | .000 | 3 | 4 | .750 | 3 | 1 | 1 | 0 | 3 | 1.5 |
| Three-point goals: 0-2, .000 | | | | | | | | | | | | | | |
| | | | | | | | | | | | | | | |



| #3 TIFFANY JACKSON Porn April 26 1005 in Longuious TV: 6.2.16 | | (1st rour | ıd, 2007 | , Liberty | ,5th pick | :) | | | | | | | | |
|--|----------------|------------|------------------|------------------|--------------------|----------|-----------------|--------------------|------------------|----------|----------|----------|------------|-------------------|
| Born April 26, 1985 in Longview, TX; 6-3, 18 | G G | MIN | FGM | FGA | PCT | FTM | FTA | PCT | REB | AST | STL | RI K | PTS | AVG |
| 2007-Present | 93 | 1,464 | 212 | 460 | .461 | 137 | 216 | .634 | 363 | 69 | 68 | 33 | 561 | 6.0 |
| Three-point goals: 0-0, .000 | | _, | | | | | | | | | | | | |
| Playoff Totals: | 3 | 43 | 8 | 17 | .471 | 7 | 9 | .778 | 13 | 4 | 2 | 1 | 23 | 7.7 |
| Three-point goals: 0-0, .000 | | | | | | | | | | | | | | |
| #55 VICKIE JOHNSON | | ana Tech | '96 (2nd | d round, 1 | 1997, Lib | erty, 12 | 2th pick) | | | | | | | |
| Born April 15, 1972 in Shreveport, LA; 5-9, 1 YEAR | 50 G | MIN | FGM | FGA | PCT | FTM | FTA | PCT | REB | AST | STL | ע זם | PTS | AVG |
| 1997-2005 | 282 | | 1,244 | | .436 | 537 | 656 | .819 | 1,053 | 787 | 255 | 38 | 3,246 | |
| Three-point goals: 221-617, .358 | LOL | 0,550 | 1,611 | L,000 | .450 | 557 | 050 | .015 | 1,000 | ,0, | 200 | 50 | 5,640 | 11.5 |
| Playoff Totals: | 36 | 1,186 | 156 | 305 | .427 | 66 | 81 | .815 | 153 | 121 | 38 | 6 | 410 | 11.4 |
| Three-point goals: 32-95, .337 | | | | | | | | | | | | | | |
| #33 CATHRINE KRAAYEVELD | | n '05 (Sig | ned as a | free age | nt, 2005 |) | | | | | | | | |
| Born August 30, 1981 in Bellevue, WA; 6-4, | | | | | | | | | | | | | | |
| YEAR | G 150 | MIN | FGM | FGA | PCT | FTM | FTA | PCT | REB | AST | STL | | PTS | AVG |
| 2005-2009 Three-point goals: 215-555, .387 | 153 | 3,915 | 477 | 1,154 | .413 | 197 | 257 | .767 | 703 | 169 | 102 | 82 | 1,366 | 8.9 |
| Playoff Totals: | 11 | 326 | 31 | 81 | .383 | 12 | 15 | .800 | 70 | 19 | 6 | 6 | 90 | 8.2 |
| Three-point goals: 16-42, .381 | | 320 | 51 | 01 | .505 | 16 | 13 | .000 | 70 | 13 | O | O | 50 | 0.6 |
| #5 VENUS LACY | Louisia | ana Tech | '88 (Sig | ned as a | free age | nt, 199 | 9) | | | | | | | |
| Born February 9, 1967 in Ruston, LA; 6-4, 23 | 34 | | | | _ | | | | | | | | | |
| YEAR | | G | MIN | FGM | FGA | PCT | FTM | FTA | PCT | REB | AST | STL | BLK | PTS |
| 1999-2000 | 17 | 111 | 10 | 24 | .417 | 12 | 15 | .800 | 20 | 1 | 3 | 4 | 32 | 1.9 |
| Three-point goals: 0-0, .000 | 1 | 2 | 0 | 0 | .000 | 0 | 0 | .000 | 0 | 0 | 0 | 0 | 0 | 0.0 |
| Playoff Totals: Three-point goals: 0-0, .000 | 1 | ۷ | U | U | .000 | U | U | .000 | U | U | U | U | U | 0.0 |
| #24 ERLANA LARKINS | North | Carolina | '08 (1st | round, Li | bertv 14 | th pick | overall. | 2008) | | | | | | |
| Born April 2, 1986 in West Palm Beach, Flori | | | (| | , | | , | , | | | | | | |
| YEAR | G | MIN | FGM | FGA | PCT | FTM | FTA | PCT | REB | AST | STL | BLK | PTS | AVG |
| 2008-Present | 45 | 471 | 62 | 127 | .488 | 49 | 79 | .620 | 104 | 26 | 19 | 11 | 173 | 3.8 |
| Three-point goals: 0-0, .000 | | 0. | | 5.4 | 450 | | 10 | 400 | 20 | | | | D.C. | 4.0 |
| Playoff Totals: Three-point goals: 0-0, .000 | 6 | 87 | 11 | 24 | .458 | 4 | 10 | .400 | 29 | 1 | 3 | 1 | 26 | 4.3 |
| #8 EDWIGE LAWSON | France | (Signed | las a fre | e agent, | 2005) | | | | | | | | | |
| Born May 14, 1979 in Rennes, France; 5-6, 1 | | (0.61.00 | asanc | c abcitt, | 2005) | | | | | | | | | |
| YEAR | G | MIN | FGM | FGA | PCT | FTM | FTA | PCT | REB | AST | STL | BLK | PTS | AVG |
| 2005 | 2 | 12 | 0 | 4 | .000 | 2 | 2 | 1.000 | 2 | 0 | 0 | 0 | 2 | 1.0 |
| Three-point goals: 0-2, .000 | | | | | | | | | | | | | | |
| #10 KATARINA LAZIC | Yugos | lavia (Sig | gned as | a free ag | ent, 200 | 1) | | | | | | | | |
| Born May 25, 1980 in Yugoslavia; 5-10, 147 YEAR | G | MIN | FGM | FGA | PCT | FTM | FTA | PCT | REB | AST | STL | BIK | PTS | AVG |
| 2001 | 8 | 55 | 8 | 20 | .400 | 1 | 2 | .500 | 6 | 3 | 3 | 0 | 17 | 2.1 |
| Three-point goals: 0-2, .000 | Ü | 55 | Ü | | | - | _ | .500 | | | | | | |
| Playoff Totals: | 2 | 2 | 0 | 0 | .000 | 0 | 0 | .000 | 1 | 0 | 0 | 0 | 0 | 0.0 |
| Three-point goals: 0-0, .000 | _ | | | | | | | | | | | | | |
| #50 REBECCA LOBO | | cticut '95 | (Alloca | ited to th | e Libert | y, 1997) | | | | | | | | |
| Born October 6, 1973 in Hartford, CT; 6-4, 18 YEAR | G | MIN | FGM | FGA | PCT | FTM | FTA | PCT | REB | AST | STL | BLK | DTC | AVG |
| 1997-2001 | 75 | 1,900 | 276 | 657 | .420 | 132 | 202 | .653 | 425 | 98 | 45 | 84 | 715 | 9.5 |
| Three-point goals: 31-104, .298 | , 5 | 1,500 | 2,0 | 007 | . 120 | 100 | | .000 | 100 | 50 | 10 | 0.1 | , 10 | 5.5 |
| Playoff Totals: | 2 | 68 | 9 | 21 | .429 | 7 | 12 | .583 | 18 | 4 | 0 | 4 | 25 | 12.5 |
| Three-point goals: 1-7, .143 | | | | | | | | | | | | | | |
| #30 SHEA MAHONEY | Weste | rn Kentu | cky '99 | (Signed a | is a free a | agent, 2 | 2000) | | | | | | | |
| Born July 3, 1977 in McKee, KY; 6-2, 180 | _ | MIN | ECM. | EC A | DCT | ETM | СТА | DCT | DED | лст | CTI | יי זמ | DTC | NVC |
| YEAR 2000 | G 15 | MIN 158 | FGM 11 | FGA 38 | PCT .289 | 4 | FTA 8 | PCT .500 | REB 30 | AST 4 | STL 2 | BLK 1 | P15 27 | AVG 1.8 |
| Three-point goals: 1-5, .200 | 10 | 130 | TT | 50 | .205 | 4 | U | .500 | 30 | 4 | L | 1 | <i>L</i> / | 1.0 |
| #4 JANEL MCCARVILLE | Minne | sota '05 | (Acauir | ed in Dis | persal D | raft th | rough C | harlotte | ,2007) | | | | | |
| Born November 3, 1982 in Stevens Point, W | | | | | | | 5 - | | , | | | | | |
| YEAR | G | MIN | FGM | FGA | PCT | FTM | FTA | PCT | REB | AST | STL | BLK | PTS | AVG |
| 2007-Present | 95 | 2,341 | 455 | 864 | .527 | 239 | 294 | .813 | 495 | 190 | 125 | 90 | 1150 | 12.1 |
| Three-point goals: 1-12, .083 | 0 | 262 | E2 | 110 | 46.4 | 21 | 27 | 560 | 40 | 10 | 1.4 | 10 | 105 | 12.0 |
| Playoff Totals: | 9 | 263 | 52 | 112 | .464 | 21 | 37 | .568 | 48 | 18 | 14 | 13 | 125 | 13.9 |

| #23 LEILANI MITCHELL | | 3 (Acquire | d rights v | ia trade w | ith Phoen | ix Mercui | ry in exch | ange for N | ew York's | 2009 third | d round D | raft picl | k, 2008) | |
|---|------------------------------------|----------------------------------|---|---------------------------------|---------------------------------|--------------------------------|----------------|--------------------|----------------------------|-------------------------|------------------|-----------------|---------------------|---------------------|
| Born June 15, 1985 in Richland, WA; 5-5, 130 | | | | | D.C. | | | D.C. | | | | | D.T.C | **** |
| YEAR | G | MIN | FGM | FGA | PCT | FTM | | PCT | REB | AST | STL | BLK | | AVG |
| 2008-Present | 68 | 953 | 69 | 205 | .337 | 40 | 48 | .833 | 98 | 173 | 26 | 5 | 211 | 3.1 |
| Three-point goals: 33-99, .333 | | 60 | 0 | 21 | 420 | C | | 1 000 | 2 | 0 | 0 | 0 | 20 | 4.0 |
| Playoff Totals: | 6 | 62 | 9 | 21 | .429 | 6 | 6 | 1.000 | 2 | 8 | 0 | 0 | 29 | 4.8 |
| Three-point goals: 5-10, .500 | Tanna | '05 | /1 at Day | 2001 | 7 I ile e este | . 10±b F | 1: -1-\ | | | | | | | |
| #21 LOREE MOORE | Tennes | ssee U5 | (TST ROU | ina, 200 | 5, Liberty | , IUth P | 'ICK) | | | | | | | |
| Born March 21, 1983 in Carson, CA; 5-9, 165 | G | B. CTRT | ECM | FGA | PCT | ETM. | r-ra | PCT | DED | a c m | CTI | DI I | DTC | BUC |
| YEAR 2005-2009 | 155 | MIN 4,061 | FGM 329 | 907 | .363 | FTM 128 | FTA 190 | .674 | REB 546 | AST 569 | STL 256 | BLK 21 | 926 | AVG 6.0 |
| Three-point goals: 140-416, .337 | 133 | 4,001 | 525 | 907 | .505 | 120 | 190 | .074 | 540 | 309 | 230 | 7.1 | 920 | 0.0 |
| Playoff Totals: | 10 | 292 | 27 | 80 | .338 | 6 | 12 | .500 | 36 | 40 | 15 | 0 | 74 | 7.4 |
| Three-point goals: 0-0, .000 | 10 | 232 | ۵/ | 00 | .550 | U | 16 | .500 | 50 | 40 | 13 | U | /4 | 7.4 |
| #15 TAMARA MOORE | Miscor | sin '∩2 (| Signed a | s a froo a | agent, 20 | IOS) | | | | | | | | |
| Born April 11, 1980 in Minneapolis, MN; 5-10 | | isiii ol (. | oigi ieu c | 3 a mee c | igerit, LC | (03) | | | | | | | | |
| YEAR | G | MIN | FGM | FGA | PCT | FTM | FTA | PCT | REB | AST | STL | BLK | PTS | AVG |
| 2005 | 7 | 48 | 4 | -6 | .667 | 2 | 2 | 1.000 | 7 | 6 | 0 | 0 | 11 | 1.6 |
| Three-point goals: 1-3, .333 | • | | - | | .007 | _ | _ | 2.000 | • | | Ü | • | | 2.0 |
| #10 SUSAN MORAN | St. Iose | ph's '02 | (Signed | as a free | agent, 2 | 002) | | | | | | | | |
| Born January 17, 1980 in Dublin, Ireland; 5-9 | | | , ,,,,,,,,,,,,,,,,,,,,,,,,,,,,,,,,,,,,, | | U , - | , | | | | | | | | |
| YEAR | | | | | | | | | | | | | | |
| 2002 | Injured | d - Did No | ot Play | | | | | | | | | | | |
| #16 ANDREA NAGY | | | | 5 (Acqui | red from | the Was | shingto | n Mystics | for the 2 | 8th and | 44th pi | ck in th | e 2001 | draft) |
| Born November 16, 1971 in Budapest, Hunga | ary; 5-7, | 147 | | | | | _ | - | | | _ | | | - |
| YEAR | Ğ | MIN | FGM | FGA | PCT | FTM | FTA | PCT | REB | AST | STL | BLK | PTS | AVG |
| 2001 | 23 | 213 | 13 | 31 | .419 | 2 | 4 | .500 | 9 | 24 | 2 | 3 | 34 | 1.5 |
| Three-point goals: 6-12, .500 | | | | | | | | | | | | | | |
| Playoff Totals: | 4 | 30 | 3 | 4 | .750 | 2 | 3 | .667 | 4 | 3 | 0 | 1 | 8 | 2.0 |
| Three-point goals: 0-0, .000 | | | | | | | | | | | | | | |
| #14 CHRISTELLE N'GARSANET | | • | d round | ,2006, L | iberty 37 | 'th pick) | | | | | | | | |
| Born June 23, 1983 in Abidjan, Cote d'Ivoire; | | | | | | | | | | | | | | |
| YEAR | G | MIN | FGM | FGA | PCT | FTM | FTA | PCT | REB | AST | STL | BLK | PTS | AVG |
| 2006 | | | | | | | | | | | | | | |
| Three-point goals: 0-2, .000 | | (C) 1 | , | | 000) | | | | | | | | | |
| #50 BERNADETTE NGOYISA | | | as free | agent, 2 | 002) | | | | | | | | | |
| Born August 26, 1982 in the Republic of the | _ | | ECM. | EC. | ъст | ET14 | | ъст | DED | n.cm | CTT | D1 1/ | DTC | **** |
| YEAR | G | MIN | FGM | FGA | PCT | FTM | FTA | PCT | REB | AST 0 | STL | BLK | | AVG |
| 2002 | 7 | 12 | 3 | 5 | .600 | 0 | 0 | .000 | 5 | U | 0 | 2 | 6 | 0.9 |
| Three-point goals: 0-0, .000 | 2 | 10 | 2 | _ | C00 | 2 | _ | 400 | 2 | 0 | 0 | 0 | 0 | 2.7 |
| Playoff Totals: | 3 | 10 | 3 | 5 | .600 | 2 | 5 | .400 | 3 | 0 | 0 | 0 | 8 | 2.7 |
| Three-point goals: 0-0, .000 | Ctonfo | ~4'00'/ | 1+b =0.11 | A 1000 | Libortu | 20+b = | sials) | | | | | | | |
| #17 VANESSA NYGAARD Born March 13, 1975 in Scottsdale, AZ; 6-1, 1 | | nu 98 (4 | rinfoul | ıu, 1998 | , Liberty | , 59111 [| JICK) | | | | | | | |
| YEAR | ./5 G | MIN | FGM | FGA | PCT | FTM | EΤΛ | PCT | REB | AST | STL | BLK | DTC | AVG |
| 1998 | | d - Did N | | IGM | FCI | 1 111 | IIM | FCI | KLD | A31 | SIL | DLK | F 13 | AVG |
| #14 JASMINA PERAZIC-GIPE | | | | as a free | agent, 1 | 997) | | | | | | | | |
| Born December 6, 1960 in Novi Sad, Serbia, N | | | | u 11 CC | и _Б СІІІ, І | .557) | | | | | | | | |
| YEAR | G | MIN | FGM | FGA | PCT | FTM | FTA | PCT | REB | AST | STL | BLK | PTS | AVG |
| | 9 | 47 | 5 | 13 | .385 | 0 | 0 | .000 | 11 | 4 | 3 | 0 | 10 | 1.1 |
| 1997 | | -, | U | 10 | .505 | Ü | Ü | .000 | | • | 5 | • | 10 | |
| 1997 Three-point goals: 0-3, .000 | _ | | | | | | | | | | | | | |
| Three-point goals: 0-3, .000 | | l Florida | '91 (Ac | auired f | rom Port | land fo | r Caroly | n Young | . 2000) | | | | | |
| | | ıl Florida | '91 (Ac | quired f | rom Port | land fo | r Caroly | n Young | , 2000) | | | | | |
| Three-point goals: 0-3, .000 #24 TARI PHILLIPS | Centra | l Florida MIN | , | • | rom Port | land fo | , | | , 2000) REB | AST | STL | BLK | PTS | AVG |
| Three-point goals: 0-3, .000 #24 TARI PHILLIPS Born March 6, 1970 in Orlando, FL; 6-1, 200 | | | FGM | quired f FGA 1,600 | | | , | n Young PCT .625 | , | AST 175 | STL 235 | BLK 90 | PTS 1,826 | |
| Three-point goals: 0-3, .000 #24 TARI PHILLIPS Born March 6, 1970 in Orlando, FL; 6-1, 200 YEAR | Centra G | MIN | FGM | FGA | PCT | FTM | FTA | PCT | REB | | | | | |
| Three-point goals: 0-3, .000 #24 TARI PHILLIPS Born March 6, 1970 in Orlando, FL; 6-1, 200 YEAR 2000-2004 | Centra G | MIN | FGM | FGA | PCT | FTM | FTA | PCT | REB | | | | | |
| Three-point goals: 0-3, .000 #24 TARI PHILLIPS Born March 6, 1970 in Orlando, FL; 6-1, 200 YEAR 2000-2004 Three-point goals: 3-22, .136 | Centra G 141 | MIN 4,380 | FGM 736 | FGA 1,600 | PCT .460 | FTM 351 | FTA 561 | PCT .625 | REB 1,077 | 175 | 235 | 90 | 1,826 | 12.9 |
| Three-point goals: 0-3, .000 #24 TARI PHILLIPS Born March 6, 1970 in Orlando, FL; 6-1, 200 YEAR 2000-2004 Three-point goals: 3-22, .136 Playoff Totals: | Centra G 141 21 | MIN 4,380 673 | FGM 736 119 | FGA 1,600 248 | PCT .460 | FTM 351 | FTA 561 | PCT .625 | REB 1,077 | 175 | 235 | 90 | 1,826 | 12.9 |
| Three-point goals: 0-3, .000 #24 TARI PHILLIPS Born March 6, 1970 in Orlando, FL; 6-1, 200 YEAR 2000-2004 Three-point goals: 3-22, .136 Playoff Totals: Three-point goals: 0-5, .000 | Centra G 141 21 Yugosl | MIN 4,380 673 | FGM 736 119 | FGA 1,600 248 | PCT .460 | FTM 351 | FTA 561 | PCT .625 | REB 1,077 | 175 | 235 | 90 | 1,826 | 12.9 |
| Three-point goals: 0-3, .000 #24 TARI PHILLIPS Born March 6, 1970 in Orlando, FL; 6-1, 200 YEAR 2000-2004 Three-point goals: 3-22, .136 Playoff Totals: Three-point goals: 0-5, .000 #7 HAJDANA RADUNOVIC Born January 10, 1978 in Yugoslavia; 6-3, 18 YEAR | Centra G 141 21 Yugosl | MIN 4,380 673 lavia (Si | FGM 736 119 gned as | FGA 1,600 248 a free a | PCT .460 .479 gent, 20 | FTM 351 59 01) FTM | FTA 561 92 FTA | PCT .625 .641 PCT | REB 1,077 149 REB | 175 28 AST | 235 30 STL | 90 16 BLK | 1,826 297 PTS | 12.9 14.1 AVG |
| Three-point goals: 0-3, .000 #24 TARI PHILLIPS Born March 6, 1970 in Orlando, FL; 6-1, 200 YEAR 2000-2004 Three-point goals: 3-22, .136 Playoff Totals: Three-point goals: 0-5, .000 #7 HAJDANA RADUNOVIC Born January 10, 1978 in Yugoslavia; 6-3, 18 YEAR 2001-2002 | Centra G 141 21 Yugosl | MIN 4,380 673 lavia (Si | FGM 736 119 gned as | FGA 1,600 248 a free a | PCT .460 .479 gent, 20 | FTM 351 59 01) | FTA 561 | PCT .625 .641 | REB 1,077 | 175 28 | 30 | 90 | 1,826 297 | 12.9 |
| Three-point goals: 0-3, .000 #24 TARI PHILLIPS Born March 6, 1970 in Orlando, FL; 6-1, 200 YEAR 2000-2004 Three-point goals: 3-22, .136 Playoff Totals: Three-point goals: 0-5, .000 #7 HAJDANA RADUNOVIC Born January 10, 1978 in Yugoslavia; 6-3, 18 YEAR | Centra G 141 21 Yugosl | MIN 4,380 673 lavia (Si | FGM 736 119 gned as | FGA 1,600 248 a free a | PCT .460 .479 gent, 20 | FTM 351 59 01) FTM | FTA 561 92 FTA | PCT .625 .641 PCT | REB 1,077 149 REB | 175 28 AST | 235 30 STL | 90 16 BLK | 1,826 297 PTS | 12.9 14.1 AVG |

| #3 CRYSTAL ROBINSON | | ast Okla | homa S | tate '96 (| 1st roun | d, 1999 | , Liberty | , 6th pick | :) | | | | | |
|---|--|---|-------------------------------------|--|--|--|--|---------------------------------------|-------------------------------|-----------------|------------------------------|---------------------------|----------------------------|---------------------------------|
| Born January 22, 1974 in Atoka, OK; 5-10, 17 | | | | | D.C. | | | D.C. | | | | D | D.T.C | |
| YEAR | G | MIN | FGM | FGA | PCT | FTM | | PCT | REB | AST | STL | | PTS | AVG |
| 1999-2005 Three point goals: 400 1 044, 303 | 216 | 6,608 | 810 | 1,884 | .430 | 281 | 329 | .854 | 594 | 440 | 232 | 67 | 2,301 | 10.7 |
| Three-point goals: 400-1,044, .383 | 34 | 1,062 | 120 | 293 | .440 | 30 | 32 | .938 | 109 | 57 | 41 | 10 | 350 | 10.3 |
| Playoff Totals: Three-point goals: 62-166, .373 | 54 | 1,062 | 129 | 295 | .440 | 50 | 52 | .950 | 109 | 5/ | 41 | 10 | 550 | 10.5 |
| #17 KELLY SCHUMACHER | Connor | ·ticut '01 | (Acqui | red from | Indiana | 2006) | | | | | | | | |
| Born October 14, 1977 in Cincinnati, Ohio; 6- | | .ticut 01 | . (Acqui | ieu iioiii | ii iuiai ia, | 2000) | | | | | | | | |
| YEAR | G | MIN | FGM | FGA | PCT | FTM | FTA | PCT | REB | AST | STL | BI.K | PTS | AVG |
| 2006 | 21 | 536 | 58 | 141 | .411 | 45 | 63 | .714 | 116 | 23 | 3 | 25 | 163 | 7.8 |
| Three-point goals: 2-8, .250 | | 550 | | | | 15 | 00 | | | | | | 100 | 7.0 |
| #32 K.B. SHARP | Cincinnati '03 (2nd round, 2003, 26th pick) | | | | | | | | | | | | | |
| Born April 18, 1981 in Columbus, Ohio; 5-9, 1 | | , | | | • | , | | | | | | | | |
| YEAR | G | MIN | FGM | FGA | PCT | FTM | FTA | PCT | REB | AST | STL | BLK | PTS | AVG |
| 2003-2004 | 60 | 638 | 37 | 108 | .342 | 42 | 51 | .823 | 53 | 70 | 20 | 1 | 123 | 2.0 |
| Three-point goals: 7-36, .194 | | | | | | | | | | | | | | |
| Playoff Totals: | 5 | 20 | 2 | 5 | .400 | 0 | 0 | .000 | 1 | 5 | 0 | 0 | 5 | 1.0 |
| Three-point goals: 1-1, 1.000 | | | | | | | | | | | | | | |
| #54 JENNIFER SMITH | Michigan '04 (Signed as a free agent, 2005) | | | | | | | | | | | | | |
| Born April 4, 1982 in Lansing, MI; 6-3, 198 | G MIN FGM FGA PCT FTM FTA PCT REB AST STL BLK PTS AVG | | | | | | | | | | | | **** | |
| YEAR | G | MIN | FGM | FGA | PCT | FTM | | PCT | REB | AST | STL | | | AVG |
| 2005 | 2 | 7 | 0 | 1 | .000 | 0 | 0 | .000 | 0 | 0 | 0 | 0 | 0 | 0.0 |
| Three-point goals: 0-0, .000 #6 SIDNEY SPENCER | Topped | soo '07 (| Acquire | od righter | via trada | with I | oc Angol | oc in ovel | ango for | tho Libo | rtv/c 20 | 10 fire | t round | Draft pick) |
| Born March 7, 1985 in Hoover, AL; 6-3, 183 | Tennessee '07 (Acquired rights via trade with Los Angeles in exchange for the Liberty's 2010 first round Draft pic | | | | | | | | | | | Diait pick) | | |
| YEAR | G | MIN | FGM | FGA | PCT | FTM | FTA | PCT | REB | AST | STL | BI K | PTS | AVG |
| 2009-Present | 33 | 340 | 34 | 88 | .386 | 9 | 9 | 1.00 | 38 | 15 | 6 | 1 | 99 | 3.0 |
| Three-point goals: 22-57, .386 | 55 | 340 | J- 1 | 00 | .500 | J | 5 | 1.00 | 50 | 15 | U | _ | 55 | 5.0 |
| #43 ALICIA THOMPSON | Texas 7 | Tech '98 | (1st roi | ınd, 1998 | 3. Liberty | , 9th pi | ck) | | | | | | | |
| Born June 30, 1976 in Big Lake, TX; 6-1, 180 | | | (| , | -,, | ,, | , | | | | | | | |
| YEAR | G | MIN | FGM | FGA | PCT | FTM | FTA | PCT | REB | AST | STL | BLK | PTS | AVG |
| 1998 | 19 | 126 | 9 | 39 | .231 | 12 | 19 | .632 | 24 | 4 | 1 | 2 | 31 | 1.6 |
| Three-point goals: 1-1, 1.000 | | | | | | | | | | | | | | |
| #5 ERIN THORN | Brigha | n Young | '03 (2n | d round, | 2003, Lil | perty, 1 | 7th pick |) | | | | | | |
| Born May 19, 1981 in Orem, Utah; 5-10, 150 | | | | | | | | | | | | | | |
| YEAR | G | MIN | FGM | FGA | PCT | FTM | FTA | PCT | REB | AST | STL | | PTS | AVG |
| 2003-2008 | 149 | 2,181 | 241 | 624 | .386 | 78 | 92 | .848 | 178 | 179 | 50 | 6 | 682 | 4.6 |
| Three-point goals: 122-352, .347 | | | | | | | | | | | | | | |
| | | | | | | _ | _ | | | | _ | _ | | |
| Playoff Totals: | 13 | 148 | 14 | 26 | .538 | 6 | 7 | .857 | 11 | 12 | 3 | 0 | 42 | 3.2 |
| Playoff Totals: Three-point goals: 8-16, .500 | | | | | | 6 | 7 | .857 | 11 | 12 | 3 | 0 | 42 | 3.2 |
| Playoff Totals: Three-point goals: 8-16, .500 #3 ICISS TILLIS | Duke'0 | | | 26 ree agen | | 6 | 7 | .857 | 11 | 12 | 3 | 0 | 42 | 3.2 |
| Playoff Totals: Three-point goals: 8-16, .500 #3 ICISS TILLIS Born December 6, 1981 in Tulsa Oklahoma; 6 | Duke '0 5-5, 165 | 4 (Signe | d as a f | ree agen | t, 2006) | | | | | | | | | |
| Playoff Totals: Three-point goals: 8-16, .500 #3ICISS TILLIS Born December 6, 1981 in Tulsa Oklahoma; 6 YEAR | Duke '0 5-5, 165 G | 4 (Signe | d as a f | ree agen FGA | t, 2006) PCT | FTM | FTA | PCT | REB | AST | STL | BLK | PTS | AVG |
| Playoff Totals: Three-point goals: 8-16, .500 #3ICISS TILLIS Born December 6, 1981 in Tulsa Oklahoma; 6 YEAR 2006-2007 | Duke '0 5-5, 165 | 4 (Signe | d as a f | ree agen | t, 2006) | | | | | | | | | |
| Playoff Totals: Three-point goals: 8-16, .500 #3ICISS TILLIS Born December 6, 1981 in Tulsa Oklahoma; 6 YEAR 2006-2007 Three-point goals: 6-29, .207 | Duke '0 6-5, 165 G 25 | 4 (Signe MIN 261 | ed as a fr FGM 32 | ree agen FGA 89 | PCT .360 | FTM 16 | FTA 22 | PCT .676 | REB | AST | STL | BLK | PTS | AVG |
| Playoff Totals: Three-point goals: 8-16, .500 #3ICISS TILLIS Born December 6, 1981 in Tulsa Oklahoma; 6 YEAR 2006-2007 | Duke '0 5-5, 165 G 25 | 4 (Signe MIN 261 | ed as a fr FGM 32 | ree agen FGA | PCT .360 | FTM 16 | FTA 22 | PCT .676 | REB | AST | STL | BLK | PTS | AVG |
| Playoff Totals: Three-point goals: 8-16, .500 # 3 ICISS TILLIS Born December 6, 1981 in Tulsa Oklahoma; 6 YEAR 2006-2007 Three-point goals: 6-29, .207 #33 TRENA TRICE | Duke '0 5-5, 165 G 25 | 4 (Signe MIN 261 | ed as a fr FGM 32 | ree agen FGA 89 | PCT .360 | FTM 16 | FTA 22 ty, 22nd | PCT .676 | REB | AST | STL | BLK 4 | PTS | AVG |
| Playoff Totals: Three-point goals: 8-16, .500 # 3 ICISS TILLIS Born December 6, 1981 in Tulsa Oklahoma; 6 YEAR 2006-2007 Three-point goals: 6-29, .207 #33 TRENA TRICE Born August 4, 1965 in Norfolk, VA; 6-2, 180 | Duke '0 6-5, 165 G 25 North 0 | 4 (Signe MIN 261 Carolina | ed as a fr FGM 32 State '8 | ree agen FGA 89 7 (3rd ro | pcT .360 .360 | FTM 16 7, Libert | FTA 22 ty, 22nd | PCT .676 pick) | REB 55 | AST 11 | STL 10 | BLK 4 | PTS 86 | AVG 3.4 |
| Playoff Totals: Three-point goals: 8-16, .500 # 3 ICISS TILLIS Born December 6, 1981 in Tulsa Oklahoma; 6 YEAR 2006-2007 Three-point goals: 6-29, .207 #33 TRENA TRICE Born August 4, 1965 in Norfolk, VA; 6-2, 180 YEAR | Duke '0 6-5, 165 G 25 North 0 | 4 (Signe MIN 261 Carolina MIN | FGM 32 State '8 | ree agen FGA 89 7 (3rd rot | PCT .360 .360 | FTM 16 7, Libert | FTA 22 ty, 22nd FTA | PCT .676 pick) | REB 55 | AST 11 | STL 10 | BLK 4 | PTS 86 | AVG 3.4 |
| Playoff Totals: Three-point goals: 8-16, .500 # 3 ICISS TILLIS Born December 6, 1981 in Tulsa Oklahoma; 6 YEAR 2006-2007 Three-point goals: 6-29, .207 #33 TRENA TRICE Born August 4, 1965 in Norfolk, VA; 6-2, 180 YEAR 1997-1998 Three-point goals: 2-8, .250 Playoff Totals: | Duke '0 6-5, 165 G 25 North 0 | 4 (Signe MIN 261 Carolina MIN | FGM 32 State '8 | ree agen FGA 89 7 (3rd rot | PCT .360 .360 | FTM 16 7, Libert | FTA 22 ty, 22nd FTA | PCT .676 pick) | REB 55 | AST 11 | STL 10 | BLK 4 | PTS 86 | AVG 3.4 |
| Playoff Totals: Three-point goals: 8-16, .500 # 3 ICISS TILLIS Born December 6, 1981 in Tulsa Oklahoma; 6 YEAR 2006-2007 Three-point goals: 6-29, .207 #33 TRENA TRICE Born August 4, 1965 in Norfolk, VA; 6-2, 180 YEAR 1997-1998 Three-point goals: 2-8, .250 Playoff Totals: Three-point goals: 0-0, .000 | Duke '0 5-5, 165 G 25 North 0 G 38 | MIN 261 Carolina MIN 417 | FGM 32 State '8 FGM 58 | FGA 89 7 (3rd root FGA 107 5 | PCT .360 PCT .360 und, 199 PCT .542 | FTM 16 7, Libert FTM 37 1 | FTA 22 cry, 22nd FTA 56 | PCT .676 pick) PCT .660 | REB 86 | AST 11 | STL 10 | BLK 4 BLK 3 | PTS 86 PTS 155 | AVG 3.4 AVG 4.1 |
| Playoff Totals: Three-point goals: 8-16, .500 # 3 ICISS TILLIS Born December 6, 1981 in Tulsa Oklahoma; 6 YEAR 2006-2007 Three-point goals: 6-29, .207 #33 TRENA TRICE Born August 4, 1965 in Norfolk, VA; 6-2, 180 YEAR 1997-1998 Three-point goals: 2-8, .250 Playoff Totals: Three-point goals: 0-0, .000 #31 MICHELE VAN GORP | Duke '0 5-5, 165 G 25 North 0 G 38 | MIN 261 Carolina MIN 417 | FGM 32 State '8 FGM 58 | FGA 89 7 (3rd rot FGA 107 | PCT .360 PCT .360 und, 199 PCT .542 | FTM 16 7, Libert FTM 37 1 | FTA 22 cry, 22nd FTA 56 | PCT .676 pick) PCT .660 | REB 86 | AST 11 | STL 10 | BLK 4 BLK 3 | PTS 86 PTS 155 | AVG 3.4 AVG 4.1 |
| Playoff Totals: Three-point goals: 8-16, .500 # 3 ICISS TILLIS Born December 6, 1981 in Tulsa Oklahoma; 6 YEAR 2006-2007 Three-point goals: 6-29, .207 #33 TRENA TRICE Born August 4, 1965 in Norfolk, VA; 6-2, 180 YEAR 1997-1998 Three-point goals: 2-8, .250 Playoff Totals: Three-point goals: 0-0, .000 #31 MICHELE VAN GORP Born May 10, 1977 in Warren, MI; 6-6, 187 | Duke '0 5-5, 165 G 25 North C G 38 2 | MIN 261 Carolina MIN 417 16 | FGM 32 State '8 FGM 58 4 Dound, 1 | FGA 89 7 (3rd rot 107 5 999, Libe | PCT | FTM 16 7, Libert FTM 37 1 | FTA 22 cy, 22nd FTA 56 11 | PCT .676 pick) PCT .660 | REB 55 REB 86 2 | AST 11 AST 3 | STL 10 STL 0 1 | BLK 4 BLK 3 | PTS 86 PTS 155 | AVG 3.4 AVG 4.1 4.5 |
| Playoff Totals: Three-point goals: 8-16, .500 # 3 ICISS TILLIS Born December 6, 1981 in Tulsa Oklahoma; 6 YEAR 2006-2007 Three-point goals: 6-29, .207 #33 TRENA TRICE Born August 4, 1965 in Norfolk, VA; 6-2, 180 YEAR 1997-1998 Three-point goals: 2-8, .250 Playoff Totals: Three-point goals: 0-0, .000 #31 MICHELE VAN GORP Born May 10, 1977 in Warren, MI; 6-6, 187 YEAR | Duke '0 5-5, 165 G 25 North 0 G 38 2 Duke '9 G | 4 (Signed MIN 261 Carolina MIN 417 16 9 (2nd roman) | FGM 32 State '8 FGM 58 4 Dound, 1 | FGA 107 5 999, Liber FGA | PCT360 | FTM 16 7, Libert FTM 37 1 n pick) FTM | FTA 22 ty, 22nd FTA 56 11 FTA | PCT .676 pick) PCT .660 .090 | REB 55 | AST 11 AST 3 0 | STL 10 STL 0 1 | BLK 4 BLK 3 | PTS 86 PTS 155 9 | AVG 3.4 AVG 4.1 4.5 |
| Playoff Totals: Three-point goals: 8-16, .500 # 3 ICISS TILLIS Born December 6, 1981 in Tulsa Oklahoma; 6 YEAR 2006-2007 Three-point goals: 6-29, .207 #33 TRENA TRICE Born August 4, 1965 in Norfolk, VA; 6-2, 180 YEAR 1997-1998 Three-point goals: 2-8, .250 Playoff Totals: Three-point goals: 0-0, .000 #31 MICHELE VAN GORP Born May 10, 1977 in Warren, MI; 6-6, 187 YEAR 1999 | Duke '0 5-5, 165 G 25 North C G 38 2 | MIN 261 Carolina MIN 417 16 | FGM 32 State '8 FGM 58 4 Dound, 1 | FGA 89 7 (3rd rot 107 5 999, Libe | PCT | FTM 16 7, Libert FTM 37 1 | FTA 22 cty, 22nd FTA 56 11 | PCT .676 pick) PCT .660 | REB 55 REB 86 2 | AST 11 AST 3 | STL 10 STL 0 1 | BLK 4 BLK 3 | PTS 86 PTS 155 | AVG 3.4 AVG 4.1 4.5 |
| Playoff Totals: Three-point goals: 8-16, .500 # 3 ICISS TILLIS Born December 6, 1981 in Tulsa Oklahoma; 6 YEAR 2006-2007 Three-point goals: 6-29, .207 #33 TRENA TRICE Born August 4, 1965 in Norfolk, VA; 6-2, 180 YEAR 1997-1998 Three-point goals: 2-8, .250 Playoff Totals: Three-point goals: 0-0, .000 #31 MICHELE VAN GORP Born May 10, 1977 in Warren, MI; 6-6, 187 YEAR 1999 Three-point goals: 0-0, .000 | Duke '0 5-5, 165 G 25 North 0 G 38 2 Duke '9 G 21 | MIN 261 Carolina MIN 417 16 99 (2nd ro MIN 117 | FGM 58 4 cound, 10 FGM 8 | FGA 107 5 999, Libe FGA 24 | PCT .342 .800 | FTM 16 7, Libert FTM 37 1 npick) FTM 4 | FTA 22 ty, 22nd FTA 56 11 FTA 5 | PCT .676 pick) PCT .660 .090 | REB 55 | AST 11 AST 3 0 | STL 10 STL 0 1 | BLK 4 BLK 3 | PTS 86 PTS 155 9 | AVG 3.4 AVG 4.1 4.5 |
| Playoff Totals: Three-point goals: 8-16, .500 # 3 ICISS TILLIS Born December 6, 1981 in Tulsa Oklahoma; 6 YEAR 2006-2007 Three-point goals: 6-29, .207 #33 TRENA TRICE Born August 4, 1965 in Norfolk, VA; 6-2, 180 YEAR 1997-1998 Three-point goals: 2-8, .250 Playoff Totals: Three-point goals: 0-0, .000 #31 MICHELE VAN GORP Born May 10, 1977 in Warren, MI; 6-6, 187 YEAR 1999 Three-point goals: 0-0, .000 #15 KIA VAUGHN | Duke '0 5-5, 165 G 25 North 0 G 38 2 Duke '9 G 21 Rutger | MIN 261 Carolina MIN 417 16 99 (2nd ro MIN 117 | FGM 58 4 cound, 10 FGM 8 | FGA 107 5 999, Liber FGA | PCT .342 .800 | FTM 16 7, Libert FTM 37 1 npick) FTM 4 | FTA 22 ty, 22nd FTA 56 11 FTA 5 | PCT .676 pick) PCT .660 .090 | REB 55 | AST 11 AST 3 0 | STL 10 STL 0 1 | BLK 4 BLK 3 | PTS 86 PTS 155 9 | AVG 3.4 AVG 4.1 4.5 |
| Playoff Totals: Three-point goals: 8-16, .500 # 3 ICISS TILLIS Born December 6, 1981 in Tulsa Oklahoma; 6 YEAR 2006-2007 Three-point goals: 6-29, .207 #33 TRENA TRICE Born August 4, 1965 in Norfolk, VA; 6-2, 180 YEAR 1997-1998 Three-point goals: 2-8, .250 Playoff Totals: Three-point goals: 0-0, .000 #31 MICHELE VAN GORP Born May 10, 1977 in Warren, MI; 6-6, 187 YEAR 1999 Three-point goals: 0-0, .000 #15 KIA VAUGHN Born January 24, 1987 in Bronx, NY; 6-4, 200 | Duke '0 5-5, 165 G 25 North 0 G 38 2 Duke '9 G 21 Rutger 8 | 4 (Signed MIN 261 Carolina MIN 417 16 P9 (2nd roll) 117 s '09 (1s | FGM 58 4 cound, 1: FGM 8 t round | FGA 107 5 999, Liber FGA 24 1, 2009, L | PCT .360 PCT .360 PCT .542 .800 PCT .542 .800 PCT .333 | FTM 16 7, Libert FTM 37 1 n pick) FTM 4 | FTA 22 | PCT .676 pick) PCT .660 .090 PCT .800 | REB 86 2 REB 17 | AST 3 0 AST 7 | STL 10 STL 0 1 STL 1 | BLK 3 1 BLK 3 | PTS 86 PTS 155 9 PTS 20 | AVG 3.4 AVG 4.1 4.5 |
| Playoff Totals: Three-point goals: 8-16, .500 # 3 ICISS TILLIS Born December 6, 1981 in Tulsa Oklahoma; 6 YEAR 2006-2007 Three-point goals: 6-29, .207 #33 TRENA TRICE Born August 4, 1965 in Norfolk, VA; 6-2, 180 YEAR 1997-1998 Three-point goals: 2-8, .250 Playoff Totals: Three-point goals: 0-0, .000 #31 MICHELE VAN GORP Born May 10, 1977 in Warren, MI; 6-6, 187 YEAR 1999 Three-point goals: 0-0, .000 #15 KIA VAUGHN Born January 24, 1987 in Bronx, NY; 6-4, 200 YEAR | Duke '0 5-5, 165 G 25 North 0 G 38 2 Duke '9 G 21 Rutger 8 G | MIN 261 Carolina MIN 417 16 9 (2nd r) MIN 117 s '09 (1s | FGM 58 4 50 and, 10 FGM 8 t round. | FGA 107 5 999, Liber FGA 24 1, 2009, L | PCT .333iberty, 8 | FTM 16 7, Libert FTM 37 1 n pick) FTM 4 8th pick | FTA 22 ty, 22nd FTA 56 11 FTA 5 | PCT .676 pick) PCT .660 .090 PCT .800 | REB 86 2 REB 17 | AST 3 0 AST 7 | STL 10 STL 0 STL 1 | BLK 4 BLK 3 1 BLK 3 | PTS 86 PTS 155 9 PTS 20 | AVG 3.4 AVG 4.1 4.5 AVG 1 |
| Playoff Totals: Three-point goals: 8-16, .500 # 3 ICISS TILLIS Born December 6, 1981 in Tulsa Oklahoma; 6 YEAR 2006-2007 Three-point goals: 6-29, .207 #33 TRENA TRICE Born August 4, 1965 in Norfolk, VA; 6-2, 180 YEAR 1997-1998 Three-point goals: 2-8, .250 Playoff Totals: Three-point goals: 0-0, .000 #31 MICHELE VAN GORP Born May 10, 1977 in Warren, MI; 6-6, 187 YEAR 1999 Three-point goals: 0-0, .000 #15 KIA VAUGHN Born January 24, 1987 in Bronx, NY; 6-4, 200 | Duke '0 5-5, 165 G 25 North 0 G 38 2 Duke '9 G 21 Rutger 8 | 4 (Signed MIN 261 Carolina MIN 417 16 P9 (2nd roll) 117 s '09 (1s | FGM 58 4 cound, 1: FGM 8 t round | FGA 107 5 999, Liber FGA 24 1, 2009, L | PCT .360 PCT .360 PCT .542 .800 PCT .542 .800 PCT .333 | FTM 16 7, Libert FTM 37 1 n pick) FTM 4 | FTA 22 | PCT .676 pick) PCT .660 .090 PCT .800 | REB 86 2 REB 17 | AST 3 0 AST 7 | STL 10 STL 0 1 STL 1 | BLK 3 1 BLK 3 | PTS 86 PTS 155 9 PTS 20 | AVG 3.4 AVG 4.1 4.5 |

| # 4 COOLINGT VI GVINGTOV | | . (0.5 | | | | 1000 | | | | | | | | |
|---|--|------------|-----------|------------------|------------------|----------|-----|------------|-----|-------|-----|-------|-------|-------|
| #4 COQUESE WASHINGTON Born January 17, 1971 in Flint, MI; 5-6, 138 | · · · · · · · · · · · · · · · · · · · | | | | | | | | | | | | | |
| YEAR | G | MIN | FGM | FGA | PCT | FTM | FTA | PCT | REB | AST | STL | BIK | PTS | AVG |
| 1998-99 | 47 | 303 | 20 | 69 | .290 | 20 | 28 | .714 | 33 | 59 | 26 | 0 | 65 | 1.4 |
| Three-point goals: 5-26, .192 | 47 | 303 | 20 | 03 | .230 | 20 | 20 | ./14 | 33 | 33 | 20 | U | 03 | 1.4 |
| #12 ANN WAUTERS V.U.B Brussels (Selected by Liberty as 4th overall in WNBA Dispersal Draft, 2004) | | | | | | | | | | | | | | |
| 30.5 Brussels (Selected by Liberty as 4th overall in WNBA Dispersal Dial 1, 2004) Born October 12, 1980 in Sint-Niklaas, Belgium; 6-4, 184 | | | | | | | | | | | | | | |
| | | | ECM. | EC. | ъст | | | DCT | DED | ».cm | CTT | D1 1/ | DTC | B11/C |
| YEAR | G | MIN | FGM | FGA | PCT | FTM | FTA | PCT | REB | AST | STL | | PTS | AVG |
| 2004-2005 | 41 | 1,150 | 180 | 345 | .522 | 102 | 134 | .761 | 224 | 62 | 22 | 31 | 465 | 11.3 |
| Three-point goals: 3-5, .600 | | | | | | | | | | | | | | |
| #11 TERESA WEATHERSPOON Louisiana Tech '88 (Allocated to the Liberty, 1997) Pern December 9, 1065 in James TV: 5, 9, 161 | | | | | | | | | | | | | | |
| Born December 8, 1965 in Jasper, TX; 5-8, 16 | | | | | | | | | | | | | | |
| YEAR | G | MIN | FGM | FGA | PCT | FTM | FTA | PCT | REB | AST | STL | BLK | | AVG |
| 1997-2003 | 220 | 6,842 | 432 | 1,045 | .413 | 310 | 471 | .658 | 750 | 1,306 | 453 | 22 | 1,247 | 5.7 |
| Three-point goals: 73-260, .281 | | | | | | | | | | | | _ | | |
| Playoff Totals: | 29 | 970 | 63 | 164 | .384 | 32 | 43 | .744 | 100 | 185 | 44 | 0 | 169 | 5.8 |
| Three-point goals: 11-39, .282 | | | | | | | | | | | | | | |
| #30 DETRINA WHITE (ALSO #23) | Louisiana State '03 (Signed as a free agent, 2004) | | | | | | | | | | | | | |
| Born April 3, 1980 in Lafayette, LA; 5-11, 16 | | | | | | | | | | | | | | |
| YEAR | G | MIN | FGM | FGA | PCT | FTM | FTA | PCT | REB | AST | STL | | PTS | AVG |
| 2004-2005 | 44 | 510 | 41 | 79 | .519 | 16 | 29 | .552 | 140 | 9 | 12 | 13 | 98 | 2.2 |
| Three-point goals: 0-0, .000 | | | | | | | | | | | | | | |
| Playoff Totals: | 5 | 34 | 1 | 5 | .200 | 0 | 0 | .000 | 6 | 1 | 2 | 0 | 2 | .4 |
| Three-point goals: 0-0, .000 | | | | | | | | | | | | | | |
| #44 TAMIKA WHITMORE Memphis '99 (3rd round, 1999, Liberty, 30th pick) | | | | | | | | | | | | | | |
| Born June 5, 1977 in Tupelo, MS; 6-2, 190 | | | | | | | | | | | | | | |
| YEAR | G | MIN | FGM | FGA | PCT | FTM | FTA | PCT | REB | AST | STL | BLK | PTS | AVG |
| 1999-2003 | 156 | 3,814 | 543 | 1,211 | .448 | 305 | 446 | .684 | 561 | 105 | 112 | 98 | 1394 | 8.9 |
| Three-point goals: 3-17, .176 | | | | | | | | | | | | | | |
| Playoff Totals: | 27 | 733 | 115 | 233 | .494 | 55 | 85 | .647 | 95 | 23 | 14 | 19 | 287 | 10.6 |
| Three-point goals: 2-6, .333 | | | | | | | | | | | | | | |
| #23 SUE WICKS | Rutgers '88 (1st round, 1997, Liberty, 6th pick) | | | | | | | | | | | | | |
| Born November 26, 1966 in Center Moriches | | | | | | | | | | | | | | |
| YEAR | G | MIN | FGM | FGA | PCT | FTM | FTA | PCT | REB | AST | STL | BLK | PTS | AVG |
| 1997-2002 | 182 | 3,424 | 315 | 783 | .402 | 188 | 271 | .694 | 788 | 182 | 158 | 155 | 823 | 4.5 |
| Three-point goals: 5-37, .135 | | | | | | | | | | | | | | |
| Playoff Totals: | 29 | 530 | 47 | 119 | .395 | 20 | 25 | .800 | 104 | 21 | 17 | 26 | 118 | 4.1 |
| #40 LISA WILLIS | | | iired via | | | | | ange for S | | | | | | |
| Born June 13, 1984 in Long Beach, CA; 5-11, | | | | | | 0 | | 0 | | | | , | | |
| YEAR | G | MIN | FGM | FGA | PCT | FTM | FTA | PCT | REB | AST | STL | BLK | PTS | AVG |
| 2007-Present | 50 | 615 | 80 | 201 | .398 | 34 | 38 | .894 | 85 | 23 | 39 | 5 | 252 | 5.0 |
| Three-point goals: 58-138, .420 | | | | | | | | | | | | - | | |
| Playoff Totals: | 8 | 41 | 3 | 10 | .300 | 0 | 0 | .000 | 3 | 1 | 2 | 2 | 2 | 0.25 |
| Three-point goals: 1-3, .333 | • | | _ | | .550 | ~ | - | .555 | - | - | - | - | _ | 2.23 |
| #13 SOPHIA WITHERSPOON | Florida | '91 (2nd | round | 1997, Lit | erty.11 | th pick) | | | | | | | | |
| Born July 6, 1969 in Fort Pierce, FL; 5-10, 14 | | J1 (L110 | . ourid, | | | er pick) | | | | | | | | |
| YEAR | G | MIN | FGM | FGA | PCT | FTM | FTA | PCT | REB | AST | STL | BIK | PTS | AVG |
| 1997-1999 | 90 | 2,346 | 381 | 949 | .401 | 224 | 297 | .754 | 222 | 158 | 122 | 13 | 1,091 | |
| Three-point goals: 105-300, .350 | 30 | 2,340 | 201 | 343 | .401 | CC-4 | 637 | ./ 54 | 666 | 130 | 166 | 13 | 1,031 | 16.1 |
| Playoff Totals: | 8 | 151 | 22 | 56 | .393 | 7 | 11 | .636 | 23 | 7 | 7 | 2 | 57 | 7.1 |
| #24 MARTINA WEBER | | | | วง)7, Libert | | | 11 | .030 | 20 | , | 7 | _ | 37 | / .I |
| | ioria U | י (טונוטונ | ուս, ՀՍ | יי, בוטפו נ | y, Հ ԺԱՐԼ | JICK) | | | | | | | | |
| Born June 1, 1982 in Germany; 6-5, 200 | c | MIN | ECM | EC A | DCT | ETM | ЕТА | DCT | DED | лст | СТІ | ע זם | DTC | AVG |
| YEAR | G | MIN | FGM | FGA | PCT | | FTA | PCT | REB | AST | STL | | PTS | |
| 2007 | 2 | 4 | 0 | 1 | .000 | 0 | 0 | .000 | 1 | 0 | 0 | 0 | 0 | 0.0 |
| #22 LINDSEY YAMASAKI | | ru 02 (Si | gned as | free age | nt, 2005 | 3) | | | | | | | | |
| Born June 2, 1980 in Oregon City, OR; 6-1, 18 | | | | | D.C. | | | 200 | | n.cm | | | 5.00 | |
| YEAR | G | MIN | FGM | FGA | PCT | | FTA | PCT | REB | AST | STL | | PTS | AVG |
| 2003-present | 24 | 148 | 6 | 27 | .222 | 0 | 0 | .000 | 12 | 9 | 4 | 0 | 16 | 0.7 |
| Three-point goals: 4-14, .286 | | (04 : : : | | | | | | | | | | | | |
| #12 CAROLYN YOUNG: | Auburi | n 91 (4th | ı round, | 1999, Li | perty, 42 | ∠nd pick |) | | | | | | | |

Born July 28, 1969 in Bay Springs, MS; 5-9, 175 **YEAR**1999 In Injured - Did Not Play



DRAFT HISTORY

1997 ELITE DRAFT

First Round

Kym Hampton, 4th overall

Second Round

Vickie Johnson, 12th overall

1997 WNBA DRAFT

First Round

Sue Wicks, 6th overall

Second Round

Sophia Witherspoon, 11th overall (1)

Third Round

Trena Trice, 22nd overall

Fourth Round

Kisha Ford, 27th overall (2)

1998 WNBA DRAFT

First Round

Alicia Thompson, 9th overall

Second Round

Nadine Domond, 19th overall

Third Round

Albena Branzova, 29th overall

Fourth Round

Vanessa Nygaard, 39th overall

1999 WNBA DRAFT

First Round

Crystal Robinson, 6th overall

Second Round

Michele Van Gorp, 18th overall (2)

Third Round

Tamika Whitmore, 30th overall Carolyn Jones-Young, 42nd overall

2000 WNBA DRAFT

First Round

Olga Firsova, 13th overall

Second Round

Desiree Francis, 29th overall

Third Round

Jessica Bibby, 45th overall

Fourth Round

Natalie Porter, 61st overall

2001 WNBA DRAFT

Second Round

Taru Tuukkanen, 57th overall

Third Round

Tara Mitchem, 60th overall

2002 WNBA DRAFT

Second Round

Linda Fröhlich, 26th overall

Third Round

Tracy Gahan, 46th overall

Fourth Round

Dee Dee Warley, 62nd overall

2003 WNBA DISPERSAL DRAFT

Second Round

Elena Baranova, 11th overall

2003 WNBA DRAFT

First Round

Molly Creamer, 10th overall

Second Round

Erin Thorn, 17th overall Sonja Mallory, 24th overall Kristen Brooke Sharp, 26th overall

Third Round

Nicole Kaczmarski, 39th overall

2004 WNBA DISPERSAL DRAFT

First Round

Ann Wauters, 4th overall (3)

2004 WNBA DRAFT

First Round

Shameka Christon, 5th overall

Second Round

Amisha Carter, 17th overall

Third Round

Cathy Joens, 30th overall

2005 WNBA DRAFT

First Round

Loree Moore*, 10th overall

Second Round

Tabitha Pool, 23rd overall

Third Round

Rebecca Richman, 36th overall

2006 WNBA DRAFT

First Round

Sherill Baker, 12th overall

Second Round

Brooke Queenan, 23rd overall

Third Round

Christelle N'Garsanet, 37th overall

2007 WNBA DISPERSAL DRAFT

First Round

Janel McCarville, 3rd overall

2007 WNBA DRAFT

First Round

Jessica Davenport, 2nd overall (4) Tiffany Jackson, 5th overall **Second Round**

Shay Doron, 16th overall

Third Round

Martina Weber, 29th overall

2008 WNBA DRAFT

First Round

Essence Carson, 7th overall Erlana Larkins, 14th overall

Second Round

Wanisha Smith, 27th overall

Third Round

Alberta Auguste, 35th overall

2009 WNBA DRAFT

First Round

Kia Vaughn, 8th overall

Second Round

Abby Waner, 21st overall

2009 WNBA DISPERSAL DRAFT

Nicole Powell, 1st overall

2010 WNBA DRAFT

Second Round

Kalana Greene, 13th overall Ashley Houts, 16th overall

Third Round

Cory Montgomery, 25th overall

DRAFT TRANSACTIONS

Acquired Rhonda Blades in 1997 local tryouts. Selected (1st overall) by Detroit in the 1998 WNBA Expansion Draft

Michelle Van Gorp acquired by Portland in exchange for Sophia Witherspoon (2nd round, 5th overall) & Coquese Washington (4th round, 13th overall) in 1999 WNBA Expansion Draft.

Kisha Ford selected (4th overall) by Orlando in WNBA Expansion Draft

Ann Wauters acquired by Atlanta in 2008 WNBA Expansion Draft.

Jessica Davenport (2nd overall) acquired from San Antonio in exchange for Becky Hammon & 2008 second-round choice



| NO | DATE | VS. | W-L | SCORE | REC | POS | ATT | HIGH SCORERS | HIGH REBOUNDERS |
|----|------|----------------|-----|-------|-------|-----|--------|---------------------------------------|---------------------------------|
| 1 | 6/21 | @Los Angeles | W | 67-57 | 1-0 | 1T | 14,284 | Lobo-16 Leslie-16 | Johnson-8 Leslie-14 |
| 2 | 6/23 | @Sacramento | W | 73-62 | 2-0 | 1 | 15,259 | Witherspoon-15 Bolton-Holifield-27 | Lobo-9 Bolton-Holifield-12 |
| 3 | 6/26 | @Houston (OT) | W | 62-60 | 3-0 | 1 | 8,931 | Lobo/VJ/Hmptn-10 Cooper-20 | Lobo-8 Guyton-9 |
| 4 | 6/29 | Phoenix | W | 65-57 | 4-0 | 1 | 17,780 | Johnson-20 Gillom-23 | Lobo-9 Webb/Gillom-10 |
| 5 | 7/2 | Houston | W | 70-67 | 5-0 | 1 | 8,792 | Witherspoon-14 Cooper-19 | Hampton-9 Guyton-8 |
| 6 | 7/4 | @Houston | W | 65-58 | 6-0 | 1 | 10,239 | Witherspoon-21 Thompson-15 | Lobo-11 Arcain/Harris-7 |
| 7 | 7/5 | @Utah | W | 63-53 | 7-0 | 1 | 7,689 | Witherspoon-4 Hardman-4 | Weatherspoon-11 Palmer-10 |
| 8 | 7/7 | @Phoenix | L | 50-69 | 7-1 | 1 | 13,731 | Johnson-11 Pettis-25 | Witherspoon-6 Gillom-13 |
| 9 | 7/9 | @Charlotte | L | 69-87 | 7-2 | 1 | 8,913 | Johnson-14 Stinson-9 | Lobo-8 Stinson-9 |
| 10 | 7/10 | Charlotte | W | 62-48 | 8-2 | 1 | 9,951 | Lobo-16 Stinson-20 | Lobo-11 Manning-7 |
| 11 | 7/17 | @Cleveland | W | 68-57 | 9-2 | 1 | 6,749 | Lobo-18 Law/Braxton-18 | Lobo-8 Fijalkowski-5 |
| 12 | 7/15 | Cleveland | W | 76-59 | 10-2 | 1 | 8,554 | Witherspoon-16 Woodard-12 | Lobo/Wicks-8 Nemcova-7 |
| 13 | 7/17 | Utah | W | 80-54 | 11-2 | 1 | 9,017 | Lobo-17 Palm/Hard-12 | Hampton-9 Hardmon-6 |
| 14 | 7/19 | Los Angeles | W | 69-57 | 12-2 | 1 | 16,236 | Witherspoon-24 Toler-14 | Hampton-9 Leslie-7 |
| 15 | 7/22 | Utah | L | 71-78 | 12-3 | 1 | 9,011 | Witherspoon-16 Baranova-23 | Hampton-7 Palmer-10 |
| 16 | 7/23 | @Charlotte | W | 65-63 | 13-3 | 1 | 7,266 | Lobo-17 Mapp-17 | Lobo-4 Bullett-11 |
| 17 | 7/26 | Charlotte | L | 61-64 | 13-4 | 1 | 11,502 | Witherspoon-21 Mapp-15 | Lobo-11 VB/RM/AS/SM-8 |
| 18 | 7/30 | Sacramento | W | 73-68 | 14-4 | 1 | 11,934 | Witherspoon-26 Gordon-23 | Lobo-12 Byears-10 |
| 19 | 8/2 | Phoenix (OT) | W | 78-70 | 15-4 | 1 | 14,660 | Witherspoon-20 Timms-20 | Hampton-10 Gillom-9 |
| 20 | 8/5 | Los Angeles | L | 50-67 | 15-5 | 1 | 16,944 | With'spoon/Hmptn-12 Toler/Dixon-16 | Lobo-10 Leslie-14 |
| 21 | 8/10 | @Sacramento | L | 69-76 | 15-6 | 1 | 10,162 | Hampton-17 Byears-23 | Hampton-6 Byears-8 |
| 22 | 8/12 | @Phoenix | L | 67-76 | 15-7 | 2 | 16,371 | Hampton-17 Gillom-23 | Hampton-11 Gillom-8 |
| 23 | 8/15 | Sacramento | W | 79-63 | 16-7 | 2 | 15,855 | Witherspoon-21 McGee-17 | Hampton-8 Byears-8 |
| 24 | 8/17 | Houston | L | 55-70 | 16-8 | 2 | 17,499 | Lobo-13 Cooper-17 | Lobo/VJ/-6 Thomp/Jack-12 |
| 25 | 8/19 | @Utah | L | 75-81 | 16-9 | 2 | 8,243 | Lobo-27 Palmer-9 | Lobo-9 Palmer-9 |
| 26 | 8/20 | @Los Angeles | L | 78-76 | 16-10 | 2 | 14,457 | Witherspoon-27 Toler-17 | VJ/Wicks-5 Zheng-9 |
| 27 | 8/23 | @Cleveland | L | 71-72 | 16-11 | 2 | 13,766 | Trice-17 Braxton-9 | Hampton-9 Braxton-8 |
| 28 | 8/24 | Cleveland (OT) | W | 79-72 | 17-11 | 2 | 18,051 | Hampton-21 Braxton-15 | Lobo-7 Braxton/Fijalkowski-4 |

| 250 | 225 | *** | v.v | | DEG | DOS | | | Way bedains a |
|-----|------|---------------------|-----|-------|-------|-----|--------|-----------------------------------|--------------------------------------|
| NO | DATE | VS. | W-L | SCORE | REC | POS | ATT | HIGH SCORERS | HIGH REBOUNDERS |
| 1 | 6/11 | @Cleveland | L | 71-78 | 0-1 | 3T | 17,911 | Witherspoon-19 Braxton-17 | Lobo-7 Braxton-6 |
| 2 | 6/13 | @Houston | L | 62-73 | 0-2 | 4 | 16,285 | Johnson-18 Swoopes-28 | Weatherspoon-7 Thompson-8 |
| 3 | 6/15 | @Utah | L | 60-71 | 0-3 | 4T | 6,531 | Johnson-19 Reiss-15 | Hmptn/Witherspoon-8 Dydek-13 |
| 4 | 6/18 | @Sacramento | W | 64-48 | 1-3 | 3 | 6,053 | Weatherspoon-13 Byears-10 | Lobo-8 Smith-5 |
| 5 | 6/19 | @Los Angeles | L | 75-78 | 1-4 | 4 | 11,191 | Witherspoon-18 Leslie/Zheng-19 | Hampton-9 Leslie-21 |
| 6 | 6/21 | Utah | W | 68-64 | 2-4 | 3 | 15,754 | Hampton-22 Dydek-14 | Hampton-10 Branova/Head-6 |
| 7 | 6/23 | Cleveland | W | 59-57 | 3-4 | ЗТ | 12,402 | Johnson-27 Brown-12 | Hampton/Lobo-8 Johnson-8 |
| 8 | 6/26 | Sacramento | W | 62-48 | 4-4 | ЗТ | 13,877 | Hampton-13 Penicheiro-10 | Johnson/Lobo-7 Penicheiro/Smith-7 |
| 9 | 6/29 | Phoenix | W | 71-68 | 5-4 | ЗТ | 12,683 | Witherspoon/VJ-23 Griffiths-15 | Weatherspoon-10 Griffiths-5 |
| 10 | 7/1 | @Detroit | L | 65-82 | 5-5 | 4 | 9,166 | Witherspoon-13 Brown-22 | Hampton-8 Brown/Mujanovic-10 |
| 11 | 7/3 | Washington | W | 76-60 | 6-5 | 4 | 12,479 | Weatherspoon-14 McCray-16 | Hampton/Lobo-6 Page-7 |
| 12 | 7/5 | @Washington (OT) | W | 62-61 | 7-5 | 3 | 15,162 | Hampton-17 McCray-15 | Lobo-13 Page-14 |
| 13 | 7/6 | Detroit | W | 59-56 | 8-5 | 2 | 11,276 | Weatherspoon-12 Brown-12 | Weatherspoon-7 Brown-12 |
| 14 | 7/18 | Houston | L | 54-79 | 8-6 | 2 | 17,404 | Lobo-14 Cooper-23 | Hampton/Lobo-4 Lamb/Swoopes-7 |
| 15 | 7/12 | Charlotte | L | 57-75 | 8-7 | 2 | 14,483 | Hampton-12 Congreaves-23 | Hampton-9 Congreaves-10 |
| 16 | 7/15 | @Charlotte | L | 65-72 | 8-8 | 2T | 10,424 | Witherspoon-17 Bullett-19 | Hampton-12 Reid/Mann'g/Stinson-5 |
| 17 | 7/16 | @Cleveland | L | 51-60 | 8-9 | ЗТ | 10,326 | Witherspoon-13 Fijalkowski-15 | Hampton-10 Edwards-7 |
| 18 | 7/18 | @Phoenix | W | 69-63 | 9-9 | ЗТ | 14,655 | Witherspoon-24 Griffiths-14 | Witherspoon-6 Gillom-6 |
| 19 | 7/21 | @Los Angeles | W | 92-77 | 10-9 | ЗТ | 7,696 | Johnson-17 Leslie-24 | Weatherspoon-7 Leslie-9 |
| 20 | 7/24 | @Sacramento | W | 76-54 | 11-9 | ЗТ | 8,023 | Witherspoon-15 Byears-13 | Lobo-8 Byears-5 |
| 21 | 7/26 | Detroit | W | 78-62 | 12-9 | 2 | 15,114 | Witherspoon-17 Hlede-14 | Lobo-10 Hlede-8 |
| 22 | 8/1 | @Washington | W | 67-53 | 13-9 | 2T | 18,802 | Lobo-13 Chaconas-11 | Hampton-8 McCray/Page-7 |
| 23 | 8/2 | Charlotte | W | 85-67 | 14-9 | 2 | 14,684 | Witherspoon/VJ-18 Mapp-16 | Lobo/Wicks -6 Bullett-10 |
| 24 | 8/5 | @Charlotte | L | 61-69 | 14-10 | 3 | 9,444 | Johnson- 21 Stinson-19 | Lobo-11 Bullett-9 |
| 25 | 8/8 | Los Angeles | W | 80-62 | 15-10 | 3 | 18,014 | Lobo-22 Toler-14 | Wicks-9 Colleton-6 |
| 26 | 8/11 | Phoenix (OT) | W | 79-78 | 16-10 | 2T | 15,524 | Witherspoon-17 Gillom-21 | Lobo-11 Gillom-7 |
| 27 | 8/13 | Washington | W | 88-45 | 17-10 | 1T | 13,371 | Ford-19 McCray-21 | Lobo-9 Burge-6 |
| 28 | 8/15 | Houston | W | 70-54 | 18-10 | 2 | 19,563 | Witherspoon-21 Cooper-17 | Lobo-12 Perot/Thompson-5 |
| 29 | 8/17 | Cleveland | L | 64-70 | 18-11 | 2 | 17,396 | Lobo-18 Fijalkowski-18 | Weatherspoon-5 Fijalkowski-9 |
| 30 | 8/19 | @Detroit | L | 68-82 | 18-12 | 2T | 16,246 | Weatherspoon-8 Brondello-24 | Witherspoon-26 Woodard-9 |

| NO | DATE | VS. | W-L | SCORE | REC POS | ATT | HIGH SCORERS | HIGH REBOUNDERS |
|----|------|--------------|-----|---------------|----------|--------|--|--|
| 1 | 6/10 | Cleveland | W | 87-60 | 1-0 1T | 12,411 | Johnson-17 Jones- 14 | Hampton-7 Jones-8 |
| 2 | 6/12 | @Charlotte | W | 68-57 | 2-0 1 | 8,150 | Witherspoon-17 Stinson-5 | Johnson-10 |
| 3 | 6/14 | Washington | L | 61-83 | 2-1 1 | 12,563 | Whitmore-13 McCray-24 | Hmptn/VJ/Weatherspoon-5 Holdsclaw-9 |
| 4 | 6/18 | Los Angeles | W | 84-72 | 3-1 1T | 13,587 | Johnson-26 Figgs-3 | Hampton-9 Leslie-10 |
| 5 | 6/20 | Detroit | W | 69-62 | 4-1 1 | 11,902 | Whitmore-16 Brondello-16 | VJ/Hmptn/Whit/Wicks-7 Brown-10 |
| 6 | 6/27 | Charlotte | W | 72-58 | 5-1 1 | 13,337 | Johnson-14 Stinson-15 | Hampton/Wicks -6 Manning-10 |
| 7 | 6/28 | @Detroit | L | 71-91 | 5-2 1 | 7,194 | Johnson-18 Hlede-17 | Wicks-12 Brown/Canty-6 |
| 8 | 7/1 | Phoenix | W | 83-67 | 6-2 1 | 13,739 | Johnson-22 Davis/Wrights-20 | Hampton/Whitmore-6 Askamp-10 |
| 9 | 7/3 | @Houston | L | 50-65 | 6-3 1 | 12,003 | Johnson-20 Swoopes-19 | Hampton-12 Swoopes-7 |
| 10 | 7/5 | Sacramento | W | 76-63 | 7-3 1 | 10,940 | Johnson-20 Griffith-23 | Byears/Griffith-8 |
| 11 | 7/6 | @Washington | L | 63-71 | 7-4 1 | 12,701 | Weatherspoon-17 McCray-16 | Hampton/Wicks-7 Page-8 |
| 12 | 7/8 | @Cleveland | W | 84-49 | 8-4 1 | 8,018 | Witherspoon-22 Braxton-11 | Johnson-6 Braxton/Jones/ Melvin-4 |
| 13 | 7/11 | Minnesota | L | 56-58 | 8-5 1 | 12,975 | Robinson-13 Reed-19 | Wicks-8 Reed-7 |
| 14 | 7/17 | @Minnesota | L | 58-60 | 8-6 1 | 10,290 | Johnson-17 Reed-20 | Wicks-7 |
| 15 | 7/18 | Utah | W | 88-82 (OT) | 9-6 1 | 14,107 | Hampton-20 Williams-24 | Reed-8 Hampton-8 Williams-7 |
| 16 | 7/20 | Orlando | W | (OT) 61-56 | 10-6 1 | 11,902 | Robinson-15 McWilliams-13 | Wicks-10 |
| 17 | 7/22 | @Sacramento | L | 55-71 | 10-7 1 | 9,467 | Johnson-17 | Johnson-7 Wicks-6 |
| 18 | 7/24 | @Los Angeles | L | 72-75 | 10-8 1 | 6,896 | Griffith-29 Robinson-23 Leslie-22 | Griffith-19 Wicks-10 Mabika-11 |
| 19 | 7/26 | Charlotte | L | (OT) 69-75 | 10-9 1T | 14,778 | Robinson-23 | Wicks- 9 |
| 20 | 7/29 | @ Orlando | W | (OT) 73-65 | 11-9 1 | 11,384 | Mapp-18 Hmptn/Witherspoon-23 | Mapp-18 Hampton-11 McWilliams 12 |
| 21 | 7/30 | @Charlotte | L | (OT) 58-62 | 11-10 2 | 6,537 | Johnson-25 Whitmore-3 | McWilliams-12 Hampton -7 |
| 22 | 8/1 | Orlando | W | 74-61 | 12-10 2 | 14,719 | Mapp-14 Johnson -18 | Mapp-10 Hampton-6 |
| 23 | 8/3 | @Utah | W | 61-59 | 13-10 2 | 6,426 | Sales-21 Johnson-16 | Sales-8 Weatherspoon-6 |
| 24 | 8/6 | @Phoenix | L | 55-68 | 13-11 1T | 12,884 | G'son/Hlede-12 Robinson-27 | Dydek/Brown-5 Robinson-6 |
| 25 | 8/8 | Houston | W | 74-71 | 14-11 1 | 15,563 | Gillom-15 Witherspoon-22 | Stepanova-10 Wicks-9 |
| 26 | 8/9 | @Orlando | W | 80-75 | 15-11 1 | 9,059 | Cooper-26 Robinson-18 | Swoopes-7 Wicks - 7 |
| 27 | 8/11 | @Washington | L | 56-59 | 15-12 1 | 15,338 | Sales-24 Robinson-16 | McWilliams/Sales-6 Wicks-16 |
| 28 | 8/13 | @Detroit | W | 60-56 | 16-12 1 | 12,106 | McCray-20 Hampton/VJ/Rob-12 | Holdsclaw-14 Wicks-10 |
| 29 | 8/15 | Detroit | L | 57-63 | 16-13 1 | 15,755 | Brondello-15 Weatherspoon-14 | Palmer-11 Wicks-7 |
| 30 | 8/17 | Washington | W | 66-54 | 17-13 1 | 15,688 | Palmer-27 Whitmore-20 | Palmer-14 Johnson-7 |
| 31 | 8/19 | Cleveland | W | 72-55 | 18-13 1 | 16,782 | McCray-12 Hammon-16 | Owen-5 Wicks-9 |
| 32 | 8/21 | @Cleveland | L | 56-66 | 18-14 1 | 11,460 | Jones-14 VJ/Weatherspoon-15 Jones-19 | Braxton-7 Wicks-8 Nemcova-7 |

| NO | DATE | VS. | W-L | SCORE | DEC | ATT | DOC | HICH CCOPERC | UICH DEDOUNDEDC |
|------|-------|--------------------|-----|-------|-------|---------|-----|------------------------------------|-------------------------------|
| NO 1 | | | | | REC | | POS | HIGH SCORERS | HIGH REBOUNDERS |
| 1 | 5/29 | @Houston | L | 68-84 | 0-1 | 16,285 | - | Whitmore-15 Swoopes-27 | Wicks-6 Arcain-8 |
| 2 | 5/31 | @Phoenix | L | 48-51 | 0-2 | 10,540 | T2 | Johnson-14 | Mahoney-8 |
| _ | | | | | | | _ | Reed-22 | Reed-7 |
| 3 | 6/3 | Utah | W | 87-76 | 1-2 | 17,531 | 7 | Hammon-23 Goodson-21 | Phillips-7 Goodson-10 |
| 4 | 6/4 | @Washington | L | 67-79 | 1-3 | 15,329 | 7 | Johnson-12 | Phillips-7 |
| • | 0, 1 | e manini-Bron | _ | 05 | | 10,010 | • | Holdsclaw-22 | Bullett-6 |
| 5 | 6/7 | @Detroit | W | 73-69 | 2-3 | 4,788 | 5 | Johnson-22 | Johnson-12 |
| 6 | 6/9 | Sacramento | L | 56-77 | 2-4 | 12,800 | 6 | Canty-22 Phillips-25 | Ndiaye/Diatta-6 Wicks-12 |
| U | 0/5 | Sacramento | L | 30-77 | 2-4 | 12,000 | U | Griffith-24 | Griffith-8 |
| 7 | 6/10 | @Indiana | W | 70-62 | 3-4 | 11,009 | 5 | Robinson-19 | Johnson-7 |
| 0 | 6.45 | *** 11 . | | 50.55 | | 44 550 | | McCarty-15 | Wolters-9 |
| 8 | 6/13 | Washington | L | 56-57 | 3-5 | 11,559 | 4 | Johnson/W'Spoon-14 Holdsclaw-23 | Phillips-12 Holdsclaw-12 |
| 9 | 6/18 | Miami | W | 58-52 | 4-5 | 11,257 | 5 | Robinson-13 | Phillips-10 |
| | | | | | | | | Colleton-19 | Askamp-10 |
| 10 | 6/21 | Detroit | L | 63-67 | 4-6 | 12,123 | T5 | Whitmore-14 | Phillips-8 Palmer-10 |
| 11 | 6/23 | @Indiana | W | 69-60 | 5-6 | 13,178 | 5 | Maria das Neve-16 Hammon-16 | Wicks-10 |
| | 0, 25 | emaana | •• | 05 00 | 5 0 | 15,170 | J | Maxwell-15 | Maxwell-8 |
| 12 | 6/25 | Los Angeles | L | 67-72 | 5-7 | 14,717 | 5 | Hammon-18 | Phillips-11 |
| 10 | C/20 | Dhamir | Ta7 | 02.00 | C 7 | 12.054 | _ | Leslie-22 | Milton-11 |
| 13 | 6/28 | Phoenix | W | 82-69 | 6-7 | 13,054 | 5 | Phillips-22 Griffiths-17 | Phillips-10 Reed-7 |
| 14 | 6/30 | Indiana | W | 72-70 | 7-7 | 11,953 | 4 | Phillips- 30 | Phillips-12 |
| | | | | | | | | Wolters -16 | Maxwell/Williams-4 |
| 15 | 7/01 | @Orlando | L | 57-69 | 7-8 | 7,339 | 5 | Phillips-21 | Phillips-6 |
| 16 | 7/03 | @Cleveland | L | 65-66 | 7-9 | 9,646 | 5 | Johnson-23 Whitmore-17 | Johnson-11 Phillips-8 |
| | ,,,,, | e die veiding | _ | 00 00 | , 5 | 5,515 | J | Hall-17 | Hall/Jones/Andrade-7 |
| 17 | 7/05 | Portland | W | 62-45 | 8-9 | 12,693 | 4 | Hammon/VJ-15 | Phillips-10 |
| 18 | 7/07 | @Minnesota | W | 76-70 | 9-9 | 7,467 | T2 | Witherspoon-9 Phillips-26 | Crawley-9 Phillips-12 |
| 10 | 7707 | @Milliesota | VV | 70-70 | 5-5 | 7,407 | 12 | Lennox-20 | Lennox-12 |
| 19 | 7/08 | Miami | W | 63-51 | 10-9 | 13,124 | 3 | Whitmore-17 | Wicks-8 |
| 20 | E (10 | G1 1 | 7.7 | 04.50 | 11.0 | 1.4.050 | | Manning/Askamp-8 | Askamp-8 |
| 20 | 7/12 | Charlotte | W | 84-70 | 11-9 | 14,073 | 3 | Johnson-19 Stinson-21 | Phillips-7 Reid/Mapp-6 |
| 21 | 7/14 | @Orlando | W | 55-51 | 12-9 | 8,864 | 3 | Johnson-15 | Phillips-7 |
| | | | | | | | | Johnson-22 | Johnson-10 |
| 22 | 7/19 | @Seattle | W | 78-55 | 13-9 | 9,395 | 3 | Johnson-18 | Phillips-9 |
| 23 | 7/20 | @Los Angeles | L | 66-82 | 13-10 | 7,269 | 3 | Barnes/Vodichkova-12 Johnson-17 | Edwards-4 Wicks- 6 |
| | 7720 | @ DOD / IT IS CICS | _ | 00 01 | 10 10 | 7,000 | J | Leslie-21 | Leslie-14 |
| 24 | 7/23 | Houston | W | 69-64 | 14-10 | 19,563 | T2 | Hammon/Phillips-17 | Phillips-11 |
| 2F | 7/24 | @Machineter | 107 | 70.64 | 15 10 | 17,000 | 1 | Swoopes-18 | Swoopes-9 |
| 25 | 7/24 | @Washington | W | 78-64 | 15-10 | 17,988 | 1 | Johnson-22 Page-18 | Phillips-9 Page-11 |
| 26 | 7/28 | @Charlotte | W | 66-56 | 16-10 | 7,485 | 1 | Phillips/VJ-15 | Phillips-11 |
| | | | | | | | | Smith-17 | Reid-5 |
| 27 | 7/29 | Cleveland | W | 81-67 | 17-10 | 16,479 | 1 | Robinson-17 | Johnson-6 |
| 28 | 7/31 | Charlotte | W | 81-56 | 18-10 | 15,259 | 1 | Melvin-16 Johnson-20 | Brown-10 Phillips-9 |
| | | | | | | , | - | Stinson-18 | Mapp-9 |
| 29 | 8/4 | Orlando | W | 70-57 | 19-10 | 17,114 | 1 | Phillips-18 | Whitmore-8 |
| 20 | 0./6 | @Minmi | ī | F7 41 | 10 11 | 0.740 | 1 | A. Johnson-14 | McWilliams-14 |
| 30 | 8/6 | @Miami | L | 57-41 | 19-11 | 8,749 | 1 | Whitmore-10 Sam-19 | Whitmore-10 Askamp-10 |
| 31 | 8/8 | Cleveland | W | 57-44 | 20-11 | 18,663 | 1 | Phillips-14 | Phillips-11 |
| | 0.15 | | | | | | | Jones-21 | Andrade-7 |
| 32 | 8/9 | @Detroit | L | 63-66 | 20-12 | 9,124 | 1 | Phillips-14 Ndiaye/Diatta-19 | Phillips-5 Ndiaye/Diatta-8 |

| NO | DATE | VS. | W-L | SCORE | REC | ATT | POS | HIGH SCORERS | HIGH REBOUNDERS |
|----|------|-------------|-----|-------|-------|--------|-----|------------------------------------|-----------------------------------|
| 1 | 5/31 | @Miami | L | 59-68 | 0-1 | 9,234 | T3 | Johnson-20 | Wicks-9 |
| 2 | 6/2 | Indiana | W | 75-58 | 1-1 | 16,050 | T2 | Brondello-21 Phillips-21 | Baranova-8 Phillips-12 |
| _ | 0/2 | IIIularia | VV | 75-50 | 1-1 | 10,030 | 16 | Williams-16 | Malcolm-7 |
| 3 | 6/4 | Sacramento | L | 63-80 | 1-2 | 12,262 | 4 | Phillips-19 | Phillips-7 |
| 4 | 6/7 | @Cleveland | L | 49-67 | 1-3 | 8,706 | 5 | Griffith-22 Phillips-16 | Griffith-10 Phillips-8 |
| | | _ | | | | | | Melvin/Jones-13 | Jones-8 |
| 5 | 6/10 | @Washington | W | 81-80 | 2-3 | 17,715 | 4 | Weatherspoon-16 Holdsclaw-31 | Phillips-13 Holdsclaw-13 |
| 6 | 6/12 | Charlotte | W | 79-70 | 3-3 | 13,150 | T2 | Phillips-27 | Phillips-5 |
| _ | 0.40 | T-T 11 . | *-* | 00.00 | 4.5 | 15110 | | Stinson-22 | Machanguana-8 |
| 7 | 6/16 | Washington | W | 86-63 | 4-3 | 15,118 | 3 | Robinson-16 Luz-15 | Phillips-10 Holdsclaw-8 |
| В | 6/17 | @Miami | W | 55-48 | 5-3 | 8,561 | 2 | Robinson-13 | Phillips-12 |
| 9 | 6/19 | @Sacramento | W | 65-56 | 6-3 | 7,646 | T1 | Baranova-22 Whitmore-23 | Baranova-8 Johnson-11 |
| 9 | 0/19 | @Sacramento | VV | 03-30 | 0-5 | 7,040 | 11 | Frett-17 | Griffith-10 |
| 10 | 6/21 | @Phoenix | W | 95-70 | 7-3 | 8,638 | 1 | Phillips-23 | Phillips/Robinson/Lobo-5 |
| 11 | 6/24 | Los Angeles | W | 82-69 | 8-3 | 17,084 | T1 | Pettis/Williams-12 Hammon-21 | Williams-7 Weatherspoon-7 |
| | 0/14 | Los migeres | • • | 02 05 | 0.5 | 17,004 | 1.1 | Leslie-26 | Leslie-11 |
| 12 | 6/25 | @Orlando | L | 54-67 | 8-4 | 6,282 | 2 | Johnson-23 Sales-18 | Phillips/Wicks-6 Sales-9 |
| 13 | 6/30 | Orlando | W | 72-60 | 9-4 | 15,354 | 2 | Phillips-16 | Phillips-13 |
| | | | | | | | | Sales/McWilliams-Franklin-14 | McWilliams-Franklin-9 |
| L4 | 7/2 | Detroit | W | 66-60 | 10-4 | 14,052 | 2 | Phillips-16 Tornikidou-16 | Phillips/Johnson-9 Kingi-8 |
| 15 | 7/3 | @Charlotte | L | 61-66 | 10-5 | 4,045 | 2 | Johnson-16 | Phillips-12 |
| | 7./0 | OMinnessta | Tal | 70.57 | 11 5 | 7.001 | Т1 | S tinson-20 | Sutton/Brown-7 |
| L6 | 7/6 | @Minnesota | W | 70-57 | 11-5 | 7,031 | T1 | Phillips-20 S mith-27 | Phillips-6 Martin-7 |
| L7 | 7/8 | @Indiana | W | 58-56 | 12-5 | 8,364 | T1 | Phillips-24 | Phillips-13 |
| 18 | 7/9 | Indiana | W | 72-65 | 13-5 | 13,791 | 1 | Scott-Richardson-12 Phillips-20 | Scott-Richardson-9 Phillips-14 |
| | 773 | malana | VV | 72-05 | 13-3 | 13,731 | _ | Malcolm-23 | Scott-Richardson-7 |
| 19 | 7/11 | Seattle | W | 67-53 | 14-5 | 14,176 | T1 | Hammon-16 | Weatherspoon-10 |
| 20 | 7/13 | Minnesota | W | 67-64 | 15-5 | 15,770 | T1 | Edwards-16 Weatherspoon-14 | Edwards-7 Weatherspoon/Phillips-5 |
| | | | | | | | | Smith-23 | Martin-9 |
| 21 | 7/18 | @Detroit | W | 80-67 | 16-5 | 13,378 | 1 | Phillips-20 Ndiaye/Diatta-19 | Phillips-7 Palmer-8 |
| 22 | 7/19 | @Cleveland | L | 60-65 | 16-6 | 10,121 | 2 | Robinson-16 | Wicks-9 |
| 22 | 7/22 | Minusi | | FD 60 | 16.7 | 10 100 | 2 | Wauters-19 | Brown/Jones-9 |
| 23 | 7/22 | Miami | L | 52-68 | 16-7 | 18,132 | 2 | Robinson-15 Sam-17 | Weatherspoon/Whitmore- Black-8 |
| 24 | 7/24 | @Portland | L | 68-86 | 16-8 | 8,038 | 2 | Robinson/Phillips-18 | Phillips-14 |
| 25 | 7/26 | @Utah | L | 63-71 | 16-9 | 6,463 | 2 | Witherspoon-15 Johnson-19 | Folkl-7 Johnson-7 |
| | 7720 | eotan | L | 05 71 | 10 5 | 0,405 | L | Williams-17 | Goodson-8 |
| 26 | 7/28 | @Houston | W | 64-61 | 17-9 | 14,566 | 2 | Robinson-15 | Wicks-8 |
| 27 | 8/1 | Detroit | W | 66-63 | 18-9 | 15,223 | 2 | Arcain-19 Phillips/Johnson-17 | Thompson-9 Phillips-10 |
| | | | | | | | | Tornikidou-22 | Palmer-11 |
| 28 | 8/4 | Cleveland | L | 43-58 | 18-10 | 18,009 | 2 | Phillips-14 Wauters-14 | Phillips/Whitmore-6 Jones-11 |
| 29 | 8/8 | Utah | W | 82-63 | 19-10 | 17,018 | 2 | Johnson-18 | Phillips/Whitmore-7 |
| 20 | 0/10 | Oules de | Ter | 77.00 | 70.10 | 17.160 | 2 | Ferdinand-17 | Williams-14 |
| 30 | 8/10 | Orlando | W | 77-67 | 20-10 | 17,163 | 2 | Johnson-17 Sales-21 | Phillips-10 Sales-9 |
| 31 | 8/11 | @Charlotte | L | 60-80 | 20-11 | 11,737 | T2 | Phillips-15 | Phillips-6 |
| 22 | 0/14 | Machington | W | 71 56 | 21 11 | 10 212 | 2 | Stinson-21 Robinson-15 | Enis-7 Phillips-7 |
| 32 | 8/14 | Washington | VV | 71-56 | 21-11 | 18,213 | 2 | Holdsclaw-17 | Holdsclaw-9 |

| NO | DATE | VS. | W-L | SCORE | REC | ATT | POS | HIGH SCORERS | HIGH REBOUNDS |
|----|------|--------------|-----|---------------|-------|--------|-----|--|---|
| 1 | 5/25 | @Los Angeles | L | 64-72 | 0-1 | 11,289 | 8 | Johnson-19 Mabika/Leslie-14 Witherspoon-14 | Johnson-6 Leslie-14 |
| 2 | 5/29 | @Portland | W | 84-62 | 1-1 | 9,386 | 7 | Hammon-22 Stiles-11 | Phillips-9 Barksdale-6 |
| 3 | 5/30 | @Seattle | W | 78-61 | 2-1 | 7,842 | 2 | Robinson-17 Bird-18 | Whitmore-7 |
| 4 | 6/2 | Miami | W | 58-52 | 3-1 | 14,674 | 4 | Robinson-16 Brondello-17 | Ragland-8 Whitmore/Phillips-5 Sam-8 |
| 5 | 6/5 | Detroit | W | 60-59 | 4-1 | 13,181 | 2 | Johnson-21 Cash-15 | Phillips-8 Cash/Palmer-8 |
| 6 | 6/8 | @Indiana | L | 62-71 | 4-2 | 7,021 | 3 | Whitmore-18 Catchings-32 | Phillips/Wicks-6 Catchings-14 |
| 7 | 6/9 | @Detroit | W | 70-63 | 5-2 | 3,315 | 3 | Robinson-19 Cash-14 | Phillips/Wicks-6 Palmer-15 |
| 8 | 6/11 | @Utah | W | 71-68 | 6-2 | 6,123 | 2 | Phillips-22 Goodsen/Ferdinand-18 | Phillips-8 Dydek-16 |
| 9 | 6/13 | @Sacramento | L | 77-78 (OT) | 6-3 | 6,661 | 2 | Whitmore-21 Penicheiro-23 | Robinson/Phillips-7 Frett-7 |
| 10 | 6/16 | Charlotte | W | 54-53 | 7-3 | 13,231 | 2 | Johnson-15 Sutton-Brown-14 | Phillips-7 Stinson-11 |
| 11 | 6/18 | Orlando | L | 62-63 | 7-4 | 12,705 | 2 | Robinson-19 Johnson-25 | Phillips-7 Iohnson-8 |
| 12 | 6/21 | @Cleveland | L | 69-80 | 7-5 | 9,051 | 3 | Johnson-19 Melvin-30 | Phillips-5 J ones/Wauters-7 |
| 13 | 6/23 | @Orlando | L | 65-77 | 7-6 | 7,911 | 3 | Phillips-16 Sales-29 | Phillips/Whitmore-8 Johnson-9 |
| 14 | 6/25 | Indiana | W | 74-55 | 8-6 | 12,444 | 3 | Robinson-24 Pettis-13 | Phillips-8 Catchings-8 |
| 15 | 6/28 | Cleveland | L | 58-63 | 8-7 | 12,037 | 4 | Phillips-18 Taylor-20 | Phillips-9 Jones-7 |
| 16 | 6/30 | Portland | L | 44-54 | 8-8 | 13,146 | 4 | Robinson-17 Figgs-21 | Phillips-7 Folkl/Burras-7 |
| 17 | 7/2 | Seattle | W | 74-63 | 9-8 | 14,401 | 4 | Phillips-19 Jackson-17 | Hammon/Robinson-3 Wicks/Phillips-3 |
| 18 | 7/8 | Phoenix | W | 77-71 | 10-8 | 15,629 | 4 | Weatherspoon-3 Whitmore-28 Gillom-25 | Vodichkova-9 Whitmore/Phillips-5 Grubin/Reid/Williams-5 |
| 19 | 7/10 | @Detroit | L | 63-66 | 10-9 | 10,893 | 4 | Robinson-17 Cash-16 | Phillips-8 Cash-10 |
| 20 | 7/13 | @Washington | W | 67-53 | 11-9 | 17,841 | 3 | Johnson-19 Miller/Luz-11 | Phillips-12 Page-5 |
| 21 | 7/18 | Los Angeles | W | 72-59 | 12-9 | 15,619 | 3 | Whitmore-25 Leslie-16 | Phillips-9 Leslie-11 |
| 22 | 7/19 | @Indiana | W | 72-62 | 13-9 | 6,771 | 3 | Hammon-15 Catchings-21 | Phillips-5 Catchings-12 |
| 23 | 7/22 | Cleveland | W | 71-52 | 14-9 | 13,719 | 2 | Phillips-15 Jones-11 | Phillips/Hammon-5 Taylor-6 |
| 24 | 7/23 | @Miami | L | 46-54 | 14-10 | 9,921 | 3 | Robinson-12 Sam-24 | Whitmore-8 Black/Rasmussen-8 |
| 25 | 7/28 | Houston | W | 62-56 | 15-10 | 17,368 | 2 | Whitmore-15 Swoopes-23 | Phillips/Whitmore-9 Thompson-5 |
| 26 | 8/2 | Miami | W | 66-54 | 16-10 | 15,344 | 1 | Johnson-20 Ramussen-19 | Phillips-8 Sam-7 |
| 27 | 8/4 | @Charlotte | W | 71-58 | 17-10 | 9,878 | 1 | Johnson-20 Stinson-16 | Wicks-9 Smith-7 |
| 28 | 8/6 | Minnesota | L | 49-52 | 17-11 | 14,062 | 1 | Phillips–17 Williams–13 | Williams-7 Phillips-11 |
| 29 | 8/8 | Washington | L | 54-65 | 17-12 | 17,594 | 1 | Phillips–22 Holdsclaw–22 | Phillips-11 Holdsclaw-15 |
| 30 | 8/9 | @Washington | W | 74-66 | 18-12 | 18,234 | 1 | Hammon-22 Holdsclaw-23 | Whitmore/Weatherspoon-6 Holdsclaw-10 |
| 31 | 8/11 | Charlotte | L | 58-71 | 18-13 | 19,563 | 1 | Robinson–16 Feaster–18 | Whitmore-8 Stinson/Erb-7 |
| 32 | 8/13 | @Orlando | L | 63-70 | 18-14 | 8,138 | T1 | Whitmore-20 Phillips-20 Johnson-14 | Phillips-10 Sales-8 |

| NO. | DATE 5/31 | OPPONENT @ Cleveland | W-L L | SCORE 50-74 | REC. 0-1 | ATT. 7,317 | POS. T6 | High SCORERS Hammon-20 | High REBOUNDERS Phillips-6 |
|------------|------------------|-----------------------------|----------|--------------------|-----------------|-------------------|------------|---------------------------------------|--------------------------------------|
| | | C | | | | | | Lennox-14 | Jones-11 |
| 2 | 6/1 | Washington | W | 70-57 | 1-1 | 15,045 | T3 | Whitmore-21 | Whitmore-13 |
| | | | | | | | | Holdsclaw-10 | Holdsclaw-9 |
| 3 | 6/6 | @ Minnesota | W | 70-60 | 2-1 | 5,421 | T2 | Miller-10 Hammon-33 | Phillips-9 |
| 5 | 0,0 | @ I III II CSOta | • • • | 70 00 | <u> </u> | 5,461 | | Smith-12 | Smith-6 |
| 4 | 6/7 | @ Indiana | L | 66-86 | 2-2 | 8,502 | 6 | Sharp-14 | Barnanova-5 |
| _ | 0.40 | G1 1 1 | 7.7 | ED 65 | D D | 10.000 | mo. | Catchings-24 | Catchings-6 |
| 5 | 6/10 | Cleveland | W | 73-65 | 3-2 | 12,365 | T3 | Hammon-28 Melvin-16 | Phillips-10 Melvin-9 |
| 6 | 6/14 | Los Angeles | L | 60-67 | 3-3 | 14,021 | T5 | Robinson-15 | Phillips-11 |
| | | | _ | | | , | | Leslie-25 | Teasley-10 |
| 7 | 6/17 | Sacramento | W | 70-61 | 4-3 | 10,711 | T3 | Johnson-18 | Baranova-7 |
| 8 | 6/20 | @ Dotroit | L | 83-88 | 4-4 | 8,014 | 6 | Griffith-21 | Griffith-16 |
| 0 | 0/20 | @ Detroit | L | 03-00 | 4-4 | 0,014 | U | Robinson-22 Nolan-18 | Weatherspoon-4 Cash-8 |
| | | | | | | | | Riley-18 | Ford-8 |
| 9 | 6/22 | Charlotte | W | 69-57 | 5-4 | 12,004 | T2 | Hammon-21 | Phillips-10 |
| | | | | | | | | Stinson-14 | Sutton-Brown-6 |
| 10 | 6/25 | Phoenix | W | 70-64 | 6-4 | 10,021 | 2 | Johnson-19 | Phillips-12 |
| 11 | 6/27 | Detroit | L | 69-75 | 6-5 | 11,110 | T3 | Williams-14 Baranova-20 | Williams-10 Phillips-11 |
| | | | _ | | | , | | Nolan-20 | Riley-8 |
| 12 | 7/1 | Connecticut | W | 90-64 | 7-5 | 10,731 | 2 | Robinson-22 | Phillips-7 |
| 13 | 7/6 | @ Connecticut | L | 58-62 | 7-6 | 6,154 | 4 | Sales-25 | McWilliams-Franklin-6 |
| 15 | //0 | @ Connecticut | L | 30-02 | 7-0 | 0,154 | 4 | Phillips-18 McWilliams-Franklin-21 | Phillips-10 McWilliams-Franklin-9 |
| 14 | 7/10 | @ Indiana | L | 69-76 | 7-7 | 7,192 | 5 | Johnson-22 | Baranova-12 |
| | | | | | | | | Catchings-31 | Catchings-6 |
| 4.5 | | T-T 1 . | | 0.4.00 | | 10.001 | | Rasmussen-6 | Williams-6 |
| 15 | 7/15 | Washington | L | 64-77 | 7-8 | 13,051 | 6 | Johnson-18 Holdsclaw-24 | Phillips-12 |
| 16 | 7/18 | Charlotte | W | 56-48 | 8-8 | 11,785 | T4 | Johnson-27 | Holdsclaw-13 Phillips-13 |
| 10 | ,,10 | Gridriotte | •• | 50 10 | | 11,700 | • • | Enis-15 | Enis-10 |
| 17 | 7/20 | Indiana | W | 73-65 | 9-8 | 12,936 | 3 | Robinson-18 | Phillips-10 |
| 18 | 7/23 | @ Seattle | L | 65-75 | 9-9 | 8,003 | 5 | Brown-13 Johnson-17 | Catchings-5 Phillips-8 |
| 10 | //63 | @ Seattle | L | 03-73 | 3-3 | 0,003 | J | Jackson-27 | Vodichkova-10 |
| 19 | 7/24 | @ Sacramento | L | 53-67 | 9-10 | 7,402 | 6 | Johnson-11 | Johnson-8 |
| 200 | T (DC | | | ED 61 | 0.11 | 11.010 | | Smith-12 | Smith-5 |
| 20 | 7/26 | @ Houston | L | 53-61 | 9-11 | 11,019 | 6 | Johnson-14 | Phillips-16 |
| | | | | | | | | Thompson-20 | Swoopes-6 Thompson-6 |
| 21 | 7/29 | @ Phoenix | L | 59-66 | 9-12 | 8,811 | 6 | Johnson-17 | Phillips-8 |
| | | | | | | | | Tuvic-17 | Williams-9 |
| 22 | 8/1 | Detroit | L | 60-62 | 9-13 | 12,287 | 6 | Johnson-15 | Baranova-7 |
| | | | | | | | | Phillips-15 Cash-18 | Phillips-7 F ord-12 |
| 23 | 8/3 | Cleveland | W | 60-48 | 10-13 | 11,386 | 6 | Johnson-16 | Phillips-11 |
| | | | | | | , | | Melvin-18 | Taylor-8 |
| 24 | 8/5 | San Antonio | W | 69-60 | 11-13 | 12,491 | 6 | Robinson-18 | Phillips-12 |
| 25 | 8/7 | @ Charlotte | L | 54-65 | 11-14 | 6,681 | 6 | Crawley-13 Johnson-16 | Dydek-9 Phillips-6 |
| 23 | 0// | @ Charlotte | L | J4-05 | 11-14 | 0,001 | U | Brown-14 | Stinson-6 |
| 26 | 8/9 | @ Washington | W | 65-56 | 12-14 | 13,869 | 6 | Robinson-18 | Phillips-8 |
| D. | 0.41.0 | -5 | | 00.00 | 10.15 | 0.51.4 | | Holdsclaw-13 | Holdsclaw-12 |
| 27 | 8/10 | @ Detroit | L | 87-90 | 12-15 | 8,514 | 6 | Johnson-23 | Phillips-10 |
| 28 | 8/12 | @ Connecticut | W | (OT) 74-73 | 13-15 | 7,074 | 5 | Nolan-26 Robinson-21 | Riley-9 Phillips-9 |
| | | C | | | | ., | _ | Sales-31 | McWilliams-Franklin-7 |
| 29 | 8/16 | Connecticut | L | 71-84 | 13-16 | 13,431 | 6 | Johnson-19 | Phillips-6 |
| | | | | | | | | Sales-22 | McWilliams-Franklin-6 |
| 30 | 8/17 | @ Cleveland | W | 71-54 | 14-16 | 9,462 | T5 | Robinson-19 | Palmer-6 Baranova-5 |
| 30 | 0/1/ | @ Clevelariu | VV | 71-54 | 14-10 | 3,402 | 13 | Melvin-13 | Phillips-5 |
| | | | | | | | | Taylor-6 | Thomas-6 |
| 31 | 8/18 | Houston | W | 67-64 | 15-16 | 13,547 | 5 | Johnson-18 | Phillips-6 |
| 22 | 0 /21 | @ Machineter | To? | CE CO | 16.16 | 12.770 | TO | Swoopes-22 | Arcain-6 |
| 32 | 8/21 | @ Washington | W | 65-60 | 16-16 | 13,779 | T3 | Baranova-19 Holdsclaw-21 | Phillips-12 Holdsclaw-7 |
| 33 | 8/22 | Indiana | L | 51-64 | 16-17 | 15,424 | 5 | Robinson-16 | Phillips-6 |
| | | | | | | | | Catchings-32 | Catchings-14 |
| 34 | 8/24 | @ Charlotte | L | 59-61 | 16-18 | 9,722 | 6 | Robinson-21 | Phillips-13 |
| | | | | (OT) | | | | Enis/Stinson-11 | Stinson-12 |

| NO | DATE | VS. | W-L | SCORE | REC | ATT | HIGH SCORERS | HIGH REBOUNDS |
|----|-------|------------------|-----|-----------|-------|---------|---|--------------------------------------|
| 1 | 5/21 | @Indiana | L | 67-69 | 0-1 | 8,002 | Robinson/Johnson-16 | White-13 |
| ר | 5/23 | Houston | W | 68-62 | 1-1 | 10 007 | Miller-18 Hammon-22 | Williams-12 Baranova-14 |
| 2 | 5/45 | Houstoit | VV | 00-02 | 1-1 | 13,357 | Thompson-35 | Thompson-8 |
| 3 | 5/26 | Detroit | W | 64-52 | 2-1 | 8,710 | Robinson/Phillips-13 | Baranova-9 |
| | = /20 | | | | | | Ford-12 | Ford-14 |
| 4 | 5/30 | @Minnesota | W | 68-64 | 3-1 | 6,009 | Baranova-16 Smith-20 | White-10 Williams-9 |
| 5 | 6/1 | @Charlotte | W | 63-53 | 4-1 | 3,098 | Johnson-15 | Phillips-7 |
| | | | | | | | Taylor-18 | Brown-8 |
| 6 | 6/3 | @Houston | W | 71-62 | 5-1 | 6,787 | Hammon/Baranova-13 Swoopes-19 | Baranova-8 Snow-7 |
| 7 | 6/5 | @San Antonio | W | 62-57 | 6-1 | 7,913 | Hammon-12 | Christon/Phillips-5 |
| | | _ | | | | | Goodson-17 | Thomas-9 |
| 8 | 6/11 | Indiana | L | 68-72 | 6-2 | 10,510 | Hammon-22 | Wauters-7 |
| 9 | 6/13 | @Washington | L | 60-62 | 6-3 | 8,784 | Catchings-17 Hammon/Robinson-12 | Williams-10 Baranova/Phillips-7 |
| J | 0, 10 | e masimily to in | _ | 00 02 | | 3,7 3 1 | Melvin-15 | Holdsclaw-14 |
| 10 | 6/15 | Seattle | L | 62-86 | 6-4 | 9,769 | Wauters-15 | Wauters/Baranova-5 |
| 11 | 6/19 | @Indiana | L | 65-70 | 6-5 | 7,179 | Jackson-16 Baranova-18 | Jackson-12 Phillips-7 |
| 11 | 0/13 | @iridiaria | L | 05-70 | 0-5 | 7,173 | Catchings-25 | Catchings-12 |
| 12 | 6/22 | Los Angeles | L | 49-65 | 6-6 | 13,002 | Hammon-13 | Robinson-10 |
| 13 | 6/24 | @Phoenix | L | 60-72 | 6-7 | 7,975 | Leslie-18 Hammon-20 | Leslie-9 Phillips-9 |
| 13 | 0/24 | @FIIOEIIIX | L | 00-72 | 0-7 | 7,575 | DeForge-26 | Tuvic-9 |
| 14 | 6/26 | @Seattle | W | 67-62 | 7-7 | 4,527 | Hammon-15 | Hammon/Baranova-7 |
| 15 | C /20 | OI as America | | CE CO(OT) | 7.0 | 0.370 | Vodichkova-15 | Jackson-8 |
| 15 | 6/29 | @Los Angeles | L | 65-69(OT) | 7-8 | 9,279 | Baranova-27 Mabika-26 | Baranova-9 Leslie-8 |
| 16 | 7/1 | @Sacramento | L | 47-73 | 7-9 | 7,826 | Johnson-17 | Baranova-9 |
| | | | | | | | Smith-17 | Lawson-7 |
| 17 | 7/6 | Sacramento | W | 73-66 | 8-9 | 9,691 | Hammon-26 Griffith-17 | White/Christon-6 Brunson- |
| 18 | 7/8 | Washington | L | 54-71 | 8-10 | 9,874 | Johnson-14 | Donaphin/Baranova-10 |
| | | | | | | | Holdsclaw-19 | Holdsclaw-10 |
| 19 | 7/11 | Phoenix | W | 77-69 | 9-10 | 12,976 | Johnson-17 DeForge-31 | Baranova-10 Taurasi/Pierson-7 |
| 20 | 7/15 | Minnesota | L | 66-69 | 9-11 | 12,799 | Robinson-17 | Baranova-9 |
| | | | | | | | Smith-12 | Williams-7 |
| 21 | 7/18 | Charlotte | W | 75-58 | 10-11 | 11,630 | Baranova-19 Brown-14 | White-7 Brown-9 |
| 22 | 7/20 | @Charlotte | W | 80-74(OT) | 11-11 | 11,338 | Hammon-17 | Baranova-12 |
| | | C | | | | , | Staley-19 | Richardson-9 |
| 23 | 7/24 | Detroit | W | 78-69 | 12-11 | 5,945 | Baranova-21 | Baranova/Johnson-8 |
| 25 | // 64 | Detroit | ** | 70 05 | 16 11 | 5,545 | Cash-21 | Riley-13 |
| 24 | 7/30 | @Detroit | L | 79-88 | 12-12 | 9,453 | Hammon-12 | Frett/Johnson-6 |
| | | | | | | | Baranova-12 Ford/Riley-9 | Ford-19 |
| 25 | 7/31 | Connecticut | W | 80-66 | 13-12 | 5,945 | Hammon-24 | Baranova-13 |
| | | | | | | | Sales-18 | Franklin-7 |
| 26 | 9/2 | Charlotte | W | 56-52 | 14-12 | 5,945 | Robinson-16 Staley/Smith-Taylor - 13 | Donaphin/Frett-5 Sutton-Brown - 8 |
| 27 | 9/3 | @Connecticut | L | 61-43 | 14-13 | 7,519 | Baranova-9 | Baranova-9 |
| | | _ | | | | | Douglas - 13 | McWilliams-Franklin - 6 |
| 28 | 9/9 | @Washington | L | 71-59 | 14-14 | 10,037 | Robinson-20 | Baranova-9 Sanford - 13 |
| 29 | 9/10 | Connecticut | L | 77-66 | 14-15 | 5,945 | Beard - 26 Hammon-17 | Baranova-9 |
| | | | | | | | Whalen - 21 | McWilliams-Franklin - 7 |
| 30 | 9/12 | San Antonio | W | 64-62 | 15-15 | 5,945 | Robinson-16 | Frett-9 |
| 31 | 9/14 | @Detroit | L | 82-71(OT) | 15-16 | 7, 077 | Thomas - 17 Hammon-14 | Goodson - 8 Baranova-10 |
| 31 | 5/17 | ©DCHOIL | Ľ | JL /1(U1) | 15 10 | 7,077 | Robinson-14 Ford - 20 | Ford - 13 |
| 32 | 9/16 | Indiana | W | 77-71(OT) | 16-16 | 5,945 | Hammon-28 Williams - 18 | |
| 33 | 9/17 | @Connecticut | W | 69-66 | 17-16 | 8,286 | Robinson-22 Whalen - 16 Sales -8 | Three players - 4 |
| 34 | 9/19 | Washington | W | 75-70 | 18-16 | 15,698 | Hammon-18 Christon-18 | Baranova-11 |
| | | - | | | | | Beard - 23 | Sanford - 9 |

| NO | DATE | VS. | Tot 7 | SCORE | REC | ATT | HIGH CCOPERC | HIGH REBOUNDS |
|-----|-------|--|--------|-------|-------|--------|-------------------------------------|--|
| 1 | 5/22 | Detroit | L L | 78-71 | 0-1 | 12,543 | HIGH SCORERS Hammon-24 | Wauters-8 |
| | | | | | | | Nolan-17 | Powell-18 |
| 2 | 5/26 | Indiana | L | 67-59 | 0-2 | 7,897 | Johnson/Wauters-15 Miller-19 | Johnson-6 Williams-7 |
| 3 | 6/01 | @ Washington | W | 77-68 | 1-2 | 11,601 | Johnson-23 | Johnson-10 |
| | 5.00 | | | | | | Melvin-16 | Sanford-5 |
| 4 | 6/03 | @ Detroit | L | 68-66 | 1-3 | 8,314 | Baranova-13 Nolan-34 | Hammon/White-6 Ford-10 |
| 5 | 6/05 | Washington | W | 61-58 | 2-3 | 8,143 | Hammon/Christon-13 | Robinson-9 |
| 6 | 6/10 | @ Indiana | L | 62-59 | 2-4 | 7,573 | Milton-21 Wauters-19 | Milton-6 Baranova-6 |
| O | 0/10 | @ II lulalia | L | 02-35 | 2-4 | 7,373 | Miller/Schumacher-12 | Williams-8 |
| 7 | 6/12 | Detroit | W | 72-69 | 3-4 | 8,789 | Johnson-21 | Wauters-11 |
| 8 | 6/18 | Phoenix | W | 65-54 | 4-4 | 12,428 | Ford-17 Wauters-19 | Ford-11 Wauters-10 |
| | | | | | | | Vodichkova-14 | Vodichkova-7 |
| 9 | 6/21 | San Antonio | W | 77-59 | 5-4 | 8,187 | Wauters-20 Ferdinand/Anderson-14 | Baranova-10 Palmer-Daniel-7 |
| 10 | 6/25 | @ Charlotte | L | 67-61 | 5-5 | 7,007 | Christon-19 | Baranova-6 |
| 11 | 6/30 | Sacramento | L | 61-50 | 5-6 | 9,603 | Staley/Sutton-Brown-16 Hammon-13 | Sutton-Brown-8 Wauters-7 |
| 11 | 0/50 | Sacramento | L | 01-30 | 5-0 | 5,005 | Walker-20 | Griffith-10 |
| 12 | 7/02 | @ San Antonio | L | 69-57 | 5-7 | 7,227 | Hammon-21 | Baranova-10 |
| 13 | 7/05 | @ Los Angeles | W | 67-55 | 6-7 | 8,543 | Johnson/Ferdinand-17 Johnson-18 | Palmer-Daniel-7 Wauters-8 |
| | | , and the second se | | | | | Leslie-17 | Leslie/Holdsclaw-4 |
| 14 | 7/07 | Connecticut | W | 89-79 | 7-7 | 8,386 | Wauters-23 Whalen-24 | Wauters-8 McWilliams-Franklin-8 |
| 15 | 7/12 | @ Houston | W | 68-65 | 8-7 | 6,885 | Robinson/Baranova-13 | Baranova-9 |
| 1.0 | | | | 04.00 | 0.0 | 10.500 | Swoopes-23 | Snow-9 |
| 16 | 7/15 | Minnesota | L | 64-60 | 8-8 | 10,682 | Robinson-13 Hayden-14 | Wauters-6 Hayden-9 |
| 17 | 7/19 | @ Seattle | L | 87-78 | 8-9 | 7,361 | Hammon-18 | Baranova-9 |
| 18 | 7/21 | @Phoenix | W | 80-70 | 9-9 | 6,431 | Castro Marques-20 Hammon-21 | Burse-11 Baranova-7 |
| 10 | // 61 | @I HOEHIX | VV | 00-70 | 5-5 | 0,431 | Taylor-20 | Taurasi/Vodichkova-8 |
| 19 | 7/22 | @ Sacramento | W | 73-63 | 10-9 | 6,490 | Hammon-15 | Baranova-8 |
| 20 | 7/24 | @ Minnesota | W | 59-47 | 11-9 | 5,703 | Griffith-18 Hammon-13 | Brunson-8 Baranova-8 |
| | | _ | | | | | Ohlde-17 | Smith/Harrower/Abrosimova/Hayden-4 |
| 21 | 7/27 | Houston | L | 69-71 | 11-10 | 10,599 | Hammon-15 Swoopes-21 | Wauters/Christon-5 Thompson-8 |
| 22 | 7/28 | @ Connecticut | L | 73-70 | 11-11 | 6,271 | Wauters-19 | Wauters-13 |
| 23 | 7/31 | Indiana | W | 67-53 | 12-11 | 11 201 | Sales-21 Wauters-24 | Douglas/Franklin/Jones-6 Wauters-9 |
| 25 | 7/31 | mulana | VV | 07-33 | 12-11 | 11,381 | Williams-15 | Catchings-10 |
| 24 | 8/02 | Connecticut | L | 72-65 | 12-12 | 9,498 | Hammon-17 | Baranova-10 |
| 25 | 8/06 | Seattle | W | 79-67 | 13-12 | 11.226 | McWiliams-Franklin-19 Wauters-18 | Sales-5 Baranova-9 |
| | | | | | | | Jackson-25 | Jackson-7 |
| 26 | 8/07 | @ Detroit | L | 72-67 | 13-13 | 8,941 | Hammon-18 Nolan-20 | Wauters-11 Cash-12 |
| 27 | 8/10 | Los Angeles | W | 74-69 | 14-13 | 11,317 | Hammon-22 | Baranova-9 |
| 20 | 0/10 | o Charletta | 1.7 | 00.74 | 15 15 | E 120 | Holdsclaw-21 | Holdsclaw-13 |
| 28 | 8/12 | @ Charlotte | W | 82-74 | 15-13 | 5,120 | Johnson-20 Sam-16 | Baranova-10 Smith-8 |
| 29 | 8/14 | Charlotte | W | 73-65 | 16-13 | 9,724 | Hammon-9 | Baranova-10 |
| 30 | 8/16 | Washington | W | 72-66 | 17-13 | 10,559 | Sutton-Brown-19 Hammon-20 | Sam/Sutton-Brown-7 Johnson/Baranova-5 |
| 30 | 0/10 | avasimig (OH | VV | 72 00 | 17-13 | 10,333 | Johnson-15 | Beard-7 |
| 31 | 8/20 | @ Connecticut | W | 64-58 | 18-13 | 8,304 | Kraayeveld-14 | Baranova-18 |
| 32 | 8/23 | @ Washington | L | 82-69 | 18-14 | 6,010 | Whalen-22 Johnson-18 | McWilliams-Franklin-11 Baranova-9 |
| | | , and the second se | | | | | Melvin-30 | Melvin-9 |
| 33 | 8/25 | Charlotte | L | 78-66 | 18-15 | 11,509 | Hammon-20 Sam-24 | Baranova-9 Sam-7 |
| 34 | 8/27 | @ Indiana | L | 75-50 | 18-16 | 9,823 | Robinson-19 | White-7 |
| | | | | | | | Miller-13 | Jackson-6 |



| NO | DATE | VS. | ₩.I | SCORE | DEC | ATT | HIGH SCORERS | HIGH REBOUNDS |
|----|------|---------------|-----|-------|-------|--------|---------------------------------------|---|
| 1 | 5/20 | @ Connecticut | L | 74-91 | 0-1 | 8,316 | Hammon-20 | Christon-8 |
| 2 | 5/23 | @ Washington | L | 60-95 | 0-2 | 6,460 | Sales-19 Christon-18 | Sales-10 Schumacher-12 |
| | 3/23 | @ Washington | L | 00-55 | 0-2 | 0,400 | Beard-25 | Sanford-8 |
| 3 | 5/30 | @ Indiana | L | 70-91 | 0-3 | 7,629 | Hammon-20 White-25 | Schumacher-7 |
| 4 | 6/1 | @ Detroit | L | 63-64 | 0-4 | 7,132 | Wnite-25 Baker/Battle-18 | Frohlich-9 Kraayeveld/Farris -7 |
| | | | | | | | Cash-20 | Ford-13 |
| 5 | 6/3 | Los Angeles | W | 89-79 | 1-4 | 14,070 | Hammon - 24 Leslie-26 | Kraayeveld-7 Leslie-15 |
| 6 | 6/7 | Connecticut | L | 60-75 | 1-5 | 10,180 | Schumacher-14 | Moore-8 |
| 7 | 6/9 | @ Houston | L | 62-97 | 1-6 | 7,495 | Douglas-17 Tillis-12 | McWilliams-Franklin-7 Farris-5 |
| / | 0/5 | @ Houston | L | 02-57 | 1-0 | 7,455 | Thompson-23 | Three tied-6 |
| 8 | 6/10 | @ San Antonio | W | 71-67 | 2-6 | 8,103 | Hammon-23 | Schumacher-8 |
| 9 | 6/13 | Indiana | L | 78-80 | 2-7 | 7,797 | Johnson-15 Hammon-17 | Johnson-9 Moore-8 |
| | | | | | | | Catchings-30 | Catchings-9 |
| 10 | 6/16 | Houston | L | 58-72 | 2-8 | 8,904 | Baker-12 Thompson-22 | Schumacher-7 Snow-7 |
| 11 | 6/17 | @ Washington | L | 70-88 | 2-9 | 7,803 | Christon-16 | Schumacher-8 |
| 12 | 6/21 | Machington | W | 72-66 | 3-9 | 8,094 | Beard/Teasley-26 Hammon-23 | Beard-9 Moore/Farris-9 |
| 12 | 0/21 | Washington | VV | 72-00 | 5-5 | 0,054 | Beard/Melvin-20 | Melvin-8 |
| 13 | 6/24 | @ Minnesota | W | 93-83 | 4-9 | 6,937 | Farris-20 | Schumacher-10 |
| 14 | 6/27 | Charlotte | L | 67-73 | 4-10 | 7,765 | Augustus-29 Kraayeveld-18 | Williams-13 Moore-7 |
| | | | | | | | Sam-19 | Sutton Brown-10 |
| 15 | 6/30 | San Antonio | L | 78-91 | 4-11 | 8,050 | Christon-23 Johnson-19 | Moore/Schumacher-6 Anderson/Feenstra-8 |
| 16 | 7/6 | Sacramento | L | 58-79 | 4-12 | 7,751 | Baker/Christon-11 | Hammon-6 |
| 17 | 7.7 | o Chi | | 70.70 | 4.10 | 2 225 | Buescher-19 | Griffith-9 |
| 17 | 7/7 | @ Chicago | L | 73-78 | 4-13 | 3,375 | Hammon-18 Dupree-20 | Three tied - 7 Dupree-6 |
| 18 | 7/9 | Phoenix | L | 88-94 | 4-14 | 9,207 | Hammon-24 | Farris-12 |
| 19 | 7/14 | @ Seattle | L | 66-86 | 4-15 | 8,755 | Taurasi-36 Christon-25 | Taurasi-9 Moore-7 |
| | | | | | | | Jackson-26 | Burse-14 |
| 20 | 7/16 | @ Phoenix | L | 70-80 | 4-16 | 6,727 | Christon-18 Taurasi-29 | Farris-9 Vodichkova-11 |
| 21 | 7/18 | @ Los Angeles | L | 62-70 | 4-17 | 10,343 | Christon-18 | Tillis-6 |
| 22 | 7/20 | 0 C | | CD 71 | 4.10 | 12.076 | Leslie-20 | Leslie-11 |
| 22 | 7/20 | @ Sacramento | L | 62-71 | 4-18 | 12,876 | Thorn-20 Powell-13 | Moore-7Haynie-6 |
| 23 | 7/22 | Seattle | L | 54-89 | 4-19 | 9,172 | Thorn-19 | Moore-6 |
| 24 | 7/24 | Connecticut | L | 71-89 | 4-20 | 8,419 | Castro Marques-26 Kraayeveld-22 | Jackson-9 Kraayeveld-10 |
| | | | | | | | McWilliams-Franklin-22 | Dyek-10 |
| 25 | 7/25 | @ Chicago | W | 79-72 | 5-20 | 3,435 | Kraayeveld-22 Dupree-22 | Kraayeveld-10 Lassiter-8 |
| 26 | 7/29 | @ Charlotte | W | 85-80 | 6-20 | 6,310 | Thorn-25 | Kraayeveld/Farris-6 |
| 27 | 7/20 | Minnocoto | Ta7 | 70.60 | 7 20 | 0.014 | Sutton Brown-19 Christon/Farris-20 | Smith/Sutton Brown-8 |
| 27 | 7/30 | Minnesota | W | 78-69 | 7-20 | 9,014 | Augustus-32 | Kraayeveld-9 Mann/Ohlde-6 |
| 28 | 8/1 | @ Connecticut | L | 52-66 | 7-21 | 7,159 | Moore-16 | Moore-7 |
| 29 | 8/3 | Detroit | W | 75-67 | 8-21 | 8,640 | Jones-22 Farris-17 | McWilliams-Franklin/Dydek-10 Kraayeveld-12 |
| | | | | | | | Cash-17 | Ford-8 |
| 30 | 8/5 | Chicago | W | 80-69 | 9-21 | 8,872 | Battle/Christon-21 Dupree-24 | Moore/Farris-5 Dupree-6 |
| 31 | 8/6 | @ Detroit | L | 53-65 | 9-22 | 10,835 | Baker/Moore-10 | Farris-6 |
| 77 | 0./0 | Indiana | Ţ | 44.77 | 0.22 | 0.042 | Ford-24 | Ford-11 |
| 32 | 8/8 | Indiana | L | 44-77 | 9-23 | 9,043 | Kraayeveld-13 Whitmore-14 | Farris-5 DeForge-8 |
| 33 | 8/11 | Charlotte | W | 64-62 | 10-23 | 8,163 | Hammon-15 | Kraayeveld-7 |
| 34 | 8/13 | Washington | W | 93-81 | 11-23 | 11,907 | Sam-15 Kraayeveld/Christon-22 | Sutton Brown-5 Christon-10 |
| • | | | | | | -, | Beard-29 | Sanford-9 |
| | | | | | | | | |

| NO | | VERSUS | W-L | SCORE | REC | ATT | HIGH SCORERS | HIGH REBOUNDS |
|----|------|----------------|-----|---------------|-------|--------|--|---|
| 1 | 5/20 | Chicago | W | 71-83 | 1-0 | 11,341 | Thorn-28 Currie-20 | Kraayeveld-8 Currie-11 |
| 2 | 5/24 | Washington | W | 76-81 | 2-0 | 10,610 | Christon/Thorn-17 | Thorn-8 |
| 3 | 6/01 | @ Minnesota | W | 70-60 | 3-0 | 6,563 | Beard-23 Kraayeveld-21 | Milton-Jones-8 Christon-8 |
| | | 2 | | | | | Augustus-18 | Ohlde-7 |
| 4 | 6/03 | Phoenix | W | 82-83 | 4-0 | 8,535 | Moore-22 Pondexter-19 | Kraayeveld-13 Miller/Mazzante-7 |
| 5 | 6/05 | Indiana | W | 67-78 | 5-0 | 7,282 | Kraayeveld/Moore/Battle-15 | Battle-7 |
| 6 | 6/08 | Detroit | L | 67-57 | 5-1 | 7,320 | Catchings-21 Christon-18 | Whitemore-8 Baranova-6 |
| O | 0/00 | Detroit | L | 07-37 | 5-1 | 7,320 | Nolan-17 | Ford-11 |
| 7 | 6/10 | @ Indiana | L | 61-80 | 5-2 | 6,938 | Thorn-17 Sutton-Brown-13 | Sutton-Brown/Whitmore-22 Christon-7 |
| 8 | 6/12 | Washington | W | 69-79 | 6-2 | 6,267 | Christon-16 | Christon/Battle/Thorn-6 |
| 9 | 6/15 | @ Chicago | L | 66-73 | 6-3 | 3,236 | Milton-Jones-20 Christon-18 | Milton-Jones-9 Jackson-6 |
| 5 | 0/15 | @ Criicago | L | 00-75 | 0-3 | 3,230 | Dupree-24 | Dupree-13 |
| 10 | 6/16 | @ San Antonio | L | 71-79 | 6-4 | 6,652 | Christon/Moore-15 Hammon-22 | Moore-6 Buescher/Riley-7 |
| 11 | 6/20 | @ Connecticut | W | 76-73 | 7-4 | 6,154 | Christon-22 | Farris-9 |
| 12 | 6/22 | San Antonio | L | 70-63 | 7-5 | 8,625 | Sales/Douglas-17 Battle-17 | Whalen-8 Kraayeveld-7 |
| 12 | 0/22 | San Antonio | L | 70-03 | 7-5 | 0,023 | Hammon-19 | Riley-8 |
| 13 | 6/24 | Indiana | L | 74-63 | 7-6 | 7,554 | Moore-17 Catchings-18 | Kraayeveld/McCarville-6 Sutton-Brown-4 |
| 14 | 6/26 | @ Sacramento | L | 46-59 | 7-7 | 6,464 | Willis-15 | McCarville-4 |
| 15 | 6/29 | @ Los Angeles | W | 80-68 | 8-7 | 8,031 | Brunson-15 Moore-20 | Brunson-8 Davenport-6 |
| 13 | 0/25 | @ Los Aligeles | VV | 60-06 | 0-7 | 6,031 | Fernandez-17 | Thomas-9 |
| 16 | 7/01 | @ Seattle | L | 53-84 | 8-8 | 6,938 | Moore-10 Castro-Marques-24 | Jackson-7 Jackson-11 |
| 17 | 7/06 | @ Detroit | W | 82-81 | 9-8 | 8,949 | McCarville-18 | McCarville-12 |
| 18 | 7/08 | Sacramento | W | (OT) 61-71 | 10-8 | 8,839 | Ford-22 | Ford-18 |
| 10 | //06 | Sacramento | VV | 01-71 | 10-0 | 0,039 | Thorn/Kraayeveld-13 Brunson-18 | Kraayeveld-8 Brunson-9 |
| 19 | 7/12 | @ Indiana | L | 63-79 | 10-9 | 7,095 | Christon/McCarville-13 White-16 | McCarville-6 |
| 20 | 7/18 | @ Detroit | L | 82-87* | 10-10 | 14,109 | McCarville/Battle-17 | Catchings-10 McCarville-9 |
| 21 | 7/20 | Houston | L | (OT) 80-74 | 10-11 | 8,352 | Nolan-21 | Ford-18 McCarville-10 |
| 21 | //20 | Houston | L | 00-74 | 10-11 | 0,552 | Kraayeveld-31 Thompson-26 | Thompson/Snow-6 |
| 22 | 7/22 | Seattle | L | 77-75 | 10-12 | 7,531 | McCarville/Moore/Thorn-16 Jackson/Castro Margues-23 | McCarville/Moore-7 |
| 23 | 7/26 | @ Connecticut | L | 75-79 | 10-13 | 7,021 | McCarville-24 | Jackson-17 McCarville-10 |
| 24 | 7/29 | Connecticut | L | 67-61 | 10-14 | 8,303 | Whalen-20 McCarville-18 | Whalen/DeSouza-9 Moore-9 |
| 24 | //29 | | L | 07-01 | 10-14 | 0,505 | Douglas-26 | Maltsi-8 |
| 25 | 7/31 | Los Angeles | L | 63-73 | 10-15 | 8,685 | McCarville-16 Mabika-19 | McCarville-8 McWilliams-Franklin-13 |
| 26 | 8/02 | Minnesota | W | 66-71 | 11-15 | 9,233 | Kraayeveld-16 | Moore/Davenport-7 |
| 27 | 8/03 | @ Mashington | T | 60.00 | | | Augustus-17 McCarville-15 | Quinn-6 Christon-5 |
| 27 | 0/05 | @ Washington | L | 68-80 | 11-16 | 6,801 | Beard-24 | Milton-Jones-10 |
| 28 | 8/07 | @ Houston | W | 71-77 | 12-16 | 7,209 | McCarville/Moore-17 | McCarville-8 |
| 29 | 8/09 | @ Phoenix | L | 86-97 | 12-17 | 6,971 | Thompson-24 Christon/McCarville-25 | Thompson-9 McCarville-11 |
| 20 | 0/10 | Dotroit | W | 04.05 | 10 17 | 11 247 | Taylor-31 | Smith-8 Feenstra-13 |
| 30 | 8/12 | Detroit | VV | 84-85 | 13-17 | 11,247 | Jackson-16 Nolan-19 | Jackson-6 |
| 31 | 8/14 | @ Chicago | L | 65-77 | 13-18 | 5,443 | Davenport-14 Perkins-24 | Moore-7 Wyckoff-10 |
| 32 | 8/16 | @ Washington | W | 73-72 | 14-18 | 8,483 | McCarville-18 | McCarville-6 |
| 22 | 8/17 | Connecticut | W | 62-72 | 15-18 | 8,622 | Milton-Jones-21 Kraayeveld-18 | Milton-Jones/Sanford-7 Christon-8 |
| 25 | 0/1/ | Connecticut | VV | 02-72 | 12-10 | 0,022 | Douglas-22 | Rasmussen/Whalen/Willingham-5 |
| 34 | 8/19 | Chicago | W | 52-58 | 16-18 | 9,520 | Christon-15 Canty-14 | Kraayeveld/McCarville-9 Wyckoff-9 |
| | | | | | | | Cartty-14 | VV yCAUII-3 |



| NO | DATE | VERSUS | W-L | SCORE | REC | ATT | HIGH SCORERS | HIGH REBOUNDS |
|--------|-----------|-------------------|---|----------------|-------|--------|--|--|
| 1 | 5/18 | Connecticut | L | 77-63 | 0-1 | 10,460 | Christon-14 | Kraayeveld-6 |
| _ | | | | | | | Whitmore-17 | Gardin-7 |
| 2 | 5/22 | Washington | W | 60-79 | 1-1 | 7,071 | Christon/Kraayeveld-17 McWilliams-Franklin-25 | Jackson/Larkins-7 McWilliams-Franklin-12 |
| 3 | 5/25 | @ Detroit | L | 62-72 | 1-2 | 8,068 | Jackson/Willis-12 | Jackson/Moore-6 |
| 5 | 37 63 | @ Detroit | _ | 02 72 | 1 6 | 0,000 | Pierson-25 | Powell-7 |
| 4 | 5/30 | @ Connecticut | L | 84-89 | 1-3 | 7,052 | Carson-15 | Kraayeveld-9 |
| _ | | | | | | | Whitmore-18 | Jones-8 |
| 5 | 6/3 | Seattle | W | 63-77 | 2-3 | 6,928 | Christon-25 Jackson-19 | Kraayeveld/Moore-6 Swoopes-9 |
| 6 | 6/6 | Houston | W | 73-81 | 3-3 | 7,358 | Christon-19 | Carson-8 |
| _ | | | | | | ., | Thompson-28 | Thompson-10 |
| 7 | 6/8 | Sacramento | L | 70-63 | 3-4 | 7,056 | Willis-11 | Jackson-9 |
| 0 | C /11 | O Atlanta | TaZ | 01 77 | 4.4 | E 02C | Penicheiro-18 | Williams-Strong-9 |
| 8 | 6/11 | @ Atlanta | W | 81-77 | 4-4 | 5,936 | McCarville-25 Lennox-28 | Christon-8 Lennox-9 |
| 9 | 6/14 | Minnesota | W | 76-77 | 5-4 | 7,452 | Christon/Kraayeveld-13 | Kraayeveld/Jackson/McCarville-7 |
| | | | | | | | Wiggins-26 | Houston-8 |
| 10 | 6/18 | @ Indiana | L | 69-83 | 5-5 | 6,333 | McCarville-23 | Jackson-8 |
| 11 | C /22 | Dhamir | TaZ | 72 105 | C F | 0.000 | Douglas-16 | Douglas-8 |
| 11 | 6/22 | Phoenix | W | 72-105 | 6-5 | 8,688 | Jackson-21 Taurasi-21 | Kraayeveld-9 Smith-9 |
| 12 | 6/24 | @ Minnesota | L | 69-91 | 6-6 | 6,280 | Christon-20 | McCarville-7 |
| | | | | | | | Augustus-21 | Rasmussen-6 |
| 13 | 6/26 | Indiana | W | 96-102 | 7-6 | 7,899 | McCarville-31 | Kraayeveld-9 |
| 14 | 6/28 | @ Sacramento | L | (30T) 72-82 | 7-7 | 6,878 | Hoffman-26 Christon-17 | Sutton-Brown-15 Jackson-7 |
| 14 | 0/20 | @ Sacramento | L | 72-02 | /-/ | 0,070 | Lawson-21 | Brunson-7 |
| 15 | 7/1 | @ Los Angeles | W | 89-78 | 8-7 | 10,388 | Christon-28 | McCarville-8 |
| | | _ | | | | | Parker-18 | Parker-10 |
| 16 | 7/3 | @ Seattle | L | 71-84 | 8-8 | 6,973 | Christon-19 | Jackson-9 |
| 17 | 7/5 | @ Phoenix | W | 93-83 | 9-8 | 6,481 | Jackson-33 Christon-25 | Cash-10 Kraayeveld-9 |
| 17 | 775 | @ I HOEHIX | VV | 33-03 | 5-0 | 0,401 | Taurasi-25 | Smith-8 |
| 18 | 7/8 | @ San Antonio | L | 79-83 | 9-9 | 6,107 | Christon-27 | Jackson/McCarville-7 |
| | | | | | | | Hammon-27 | Wauters-11 |
| 19 | 7/12 | Detroit | W | 64-74 | 10-9 | 8,661 | Christon-19 | Jackson/McCarville-7 |
| 20 | 7/15 | @ Connecticut | W | 77-71 | 11-9 | 8,244 | Pierson/Smith-13 Willis-18 | Ford-12 Kraayeveld/McCarville-7 |
| LO | 7715 | @ connecticut | • | // /1 | 11 5 | 0,611 | Whalen-19 | Jones-9 |
| 21 | 7/17 | Washington | W | 56-77 | 12-9 | 8,344 | Battle-15 | Kraayeveld-8 |
| 20 | E (10 | | | F4 FF | 10.10 | 10 000 | Beard-15 | Sanford/McWilliams-Franklin-9 |
| 22 | 7/19 | Indiana* | L | 71-55 | 12-10 | 19,393 | McCarville-10 Douglas-20 | Jackson-6 Catchings/Sutton-Brown-9 |
| 23 | 7/23 | @ Washington | W | 80-73 | 13-10 | 16,121 | Jackson-14 | McCarville-8 |
| | | C | | | | , | McWilliams-Franklin-19 | Sanford-10 |
| 24 | 7/25 | Los Angeles | W | 68-69 | 14-10 | 12,918 | McCarville-15 | Jackson-5 |
| 25 | 7/27 | @ Atlanta | W | 86-76 | 15 10 | 8,759 | Milton-Jones-19 Christon-24 | Leslie-13 McCarville-10 |
| 23 | //᠘/ | @ Atlatita | VV | 60-70 | 13-10 | 0,733 | Lennox-18 | DeSouza-11 |
| 26 | 8/28 | Chicago | L | 69-60 | 15-11 | 8,566 | Carson-19 | Kraayeveld-8 |
| | | | | | | | Perkins-19 | Fowles-10 |
| 27 | 8/29 | @ Detroit | L | 69-83 | 15-12 | 11,516 | McCarville-21 | Kraayeveld-5 |
| 28 | 9/2 | @ Houston | W | 90-87 (OT) | 16.12 | 5,166 | Nolan-26 McCarville-33 | Braxton/ McWilliams-Franklin-7 Kraayeveld/Moore-6 |
| 20 | 5/ 6 | @ Flouston | VV | 30-07 (01) | 10-12 | 5,100 | Thompson-34 | Snow-8 |
| 29 | 9/5 | Atlanta | W | 71-82 | 17-12 | 7,039 | McCarville-21 | Kraayeveld/McCarville-5 |
| | | | | | | | Lennox-28 | Lennox-7 |
| 30 | 9/7 | Chicago | W | 61-69 | 18-12 | 7,903 | McCarville-16 | Kraayeveld-14 |
| 31 | 9/9 | San Antonio | L | 82-76 | 18-13 | 7,994 | Perkins-18 Davenport/Christon-15 | Fowles-12 Kraayeveld-13 |
| 31 | 5,5 | Juli / Illitoriio | _ | 31 73 | 10-13 | 7,004 | Hammon-30 | Wauters-10 |
| 32 | 9/11 | @ Indiana | L | 59-74 | 18-14 | 7,062 | Davenport-12 | Kraayeveld/Davenport-6 |
| 25 | 0.415 | - 61 : | | GO GO | 10.1 | E 601 | Sutton-Brown-16 | Catchings-8 |
| 33 | 9/12 | @ Chicago | W | 69-62 | 19-14 | 5,681 | Christon-27 | Davenport/Kraayeveld-10 Dupree-6 |
| 34 | 9/14 | Detroit | L | 61-59 | 19-15 | 10,042 | Dupree-18 Larkins-13 | Larkins-6 |
| | | | | | | , | | |
| * - A1 | thur Ashe | Stadium | | | | | | |

BEILT .

| NO | DATE | VS. | W-L | SCORE | REC | ATT | HIGH SCORERS | HIGH REBOUNDERS |
|-----|-------|--|-----|-------|-------|--------|---------------------------------|---|
| 1 | 6/7 | Connecticut | L | 57-66 | 0-1 | 13,397 | Christon-13 | Kraayeveld-7 |
| 2 | 6/10 | @ Phoenix | L | 84-91 | 0-2 | 5,080 | Whalen- 14 Carson- 18 | Whalen- 12 Kraayeveld- 7 |
| _ | 0/10 | @ I HOEHIX | L | 04-31 | 0-2 | 3,000 | Pondexter- 26 | Pondexter/Willingham/Smith/Taurasi/ Bonner- 5 |
| 3 | 6/13 | @ San Antonio | L | 60-63 | 0-3 | 10,572 | Christon- 21 | McCarville- 9 |
| 4 | 6/19 | San Antonio | W | 77-61 | 1-3 | 8,046 | Hammon- 16 McCarville- 18 | Johnson- 7 Christon/McCarville/Moore/Jackson- 6 |
| 4 | 0/13 | San Antonio | VV | 77-01 | 1-5 | 0,040 | Crossley/Lawson-Wade-12 | Young- 7 |
| 5 | 6/21 | @ Atlanta | W | 93-81 | 2-3 | 5,624 | Christon-17 | Moore- 8 |
| 6 | 6/23 | @ Minnesota | L | 57-69 | 2-4 | 5,620 | Holdsclaw- 17 Christon- 25 | Lyttle- 9 Christon/McCarville- 6 |
| | | _ | | | | | Wiggins- 25 | Hollingsworth-7 |
| 7 | 6/26 | Indiana | L | 81-82 | 2-5 | 9,304 | Christon- 20 Douglas- 28 | Christon- 7 Hoffman- 14 |
| 8 | 6/27 | @ Indiana | L | 54-63 | 2-6 | 8,481 | Carson-14 | Jackson- 9 |
| 9 | 7/2 | Detroit | W | 80-64 | 3-6 | 8,018 | Hoffman- 14 Christon- 25 | Catchings-11 Kraayeveld-5 |
| J | // [| Detroit | VV | 00-04 | 5-0 | 0,010 | Ford-13 | Ford/Hornbuckle- 10 |
| 10 | 7/9 | Los Angeles | L | 60-69 | 3-7 | 12,247 | McCarville- 18 | McCarville- 6 |
| 11 | 7/11 | Atlanta | W | 71-69 | 4-7 | 8,732 | Lennox- 20 Christon- 18 | Thompson- 8 McCarville- 7 |
| | | | | | | | Marques-18 | Holdsclaw/DeSouza/Marques-8 |
| 12 | 7/18 | @ Washington | L | 67-68 | 4-8 | 9,968 | Christon- 21 Harding- 23 | Moore- 5 Harding- 7 |
| 13 | 7/19 | Atlanta | W | 89-86 | 5-8 | 8,560 | Christon- 32 | Christon- 8 |
| 1.4 | 7/22 | O.Chianaa | 107 | 77 70 | C 0 | r 001 | Holdsclaw- 26 | DeSouza-10 |
| 14 | 7/22 | @ Chicago | W | 77-70 | 6-8 | 5,881 | Spencer- 15 Fowles- 15 | Kraayeveld- 8 Dupree- 11 |
| 15 | 7/23 | Sacramento | L | 73-88 | 6-9 | 8,845 | Carson- 20 | Carson- 5 |
| 16 | 7/26 | Phoenix | L | 88-94 | 6-10 | 11,211 | Powell- 32 Christon- 21 | Powell/Walker- 9 McCarville- 10 |
| | | | | | | | Taurasi- 34 | Taurasi- 13 |
| 17 | 7/30 | Washington | L | 75-78 | 6-11 | 10,172 | McCarville- 28 Beard- 28 | McCarville- 6 Langhorne- 11 |
| 18 | 8/1 | @ Atlanta | L | 83-89 | 6-12 | 6,103 | Christon- 23 | Christon/Carson- 8 |
| 19 | 8/4 | @ Detroit | L | 64-76 | 6-13 | 7,014 | Holdsclaw- 18 Christon- 14 | Holdsclaw/Lyttle- 7 Christon/Jackson/McCarville- 4 |
| 19 | 0/4 | @ Detroit | L | 04-70 | 0-15 | 7,014 | Nolan- 26 | Nolan-14 |
| 20 | 8/7 | @ Sacramento | W | 84-66 | 7-13 | 6,284 | McCarville-18 | Jackson- 6 |
| 21 | 8/8 | @Seattle | L | 69-70 | 7-14 | 7,496 | Paris- 19 McCarville- 22 | Brunson- 7 Christon- 9 J |
| 20 | 0.44 | | *-* | 05.01 | 0.14 | 0.540 | Jackson-21 | ackson-9 |
| 22 | 8/11 | @ Los Angeles | W | 65-61 | 8-14 | 9,548 | Christon- 11 Leslie- 12 | Christon/Moore- 6 Parker- 11 |
| 23 | 8/14 | Chicago | L | 77-88 | 8-15 | 9,832 | Christon- 25 | Christon- 10 |
| 24 | 8/16 | @ Washington | W | 60-59 | 9-15 | 10,580 | Fowles- 22 McCarville- 19 | Dupree/Fowles-9 Kraayeveld-6 |
| | | @ Washington | | | | | Beard-18 | Langhorne-8 |
| 25 | 8/19 | @ Connecticut | L | 69-74 | 9-16 | 6,050 | Kraayeveld- 13 Whalen- 20 | McCarville- 9 Whalen- 10 |
| 26 | 8/21 | Connecticut | W | 85-83 | 10-16 | 9,355 | Christon- 23 | McCarville- 13 |
| 27 | 0./22 | Minnesta | 107 | 00.67 | 11 10 | 0.401 | Gruda- 24 | Gruda-12 |
| 27 | 8/23 | Minnesota | W | 80-67 | 11-10 | 8,481 | Christon- 24 Anosike- 18 | Jackson- 7 Wiggins- 7 |
| 28 | 8/28 | @ Chicago | L | 77-96 | 11-17 | 3,707 | Jackson- 16 | Vaughn- 9 |
| 29 | 8/30 | Chicago | W | 77-63 | 12-17 | 8,685 | Dupree- 26 Christon- 18 | Dupree- 6 Kraayeveld- 13 |
| | | , and the second | | | | | Dupree-15 | Dupree- 13 |
| 30 | 9/1 | Seattle | L | 58-65 | 12-18 | 8,469 | Kraayeveld- 14 Little- 17 | Kraayeveld- 9 Little- 13 |
| 31 | 9/4 | @ Connecticut | L | 85-88 | 12-19 | 6,685 | Christon- 22 | Moore- 8 |
| 32 | 9/8 | Indiana | L | 63-69 | 12-20 | 7,583 | Jekabsone-Zog- 23 Carson- 17 | Jekabsone-Zog- 7 Larkins/Mitchell- 6 |
| 56 | 5/0 | iliulalia | L | 03-03 | 12-20 | 7,505 | Catchings/Douglas- 17 | Catchings- 10 |
| 33 | 9/10 | @ Detroit | L | 87-94 | 12-21 | 8,178 | Carson- 28 | Vaughn/Battle- 4 |
| 34 | 9/13 | Washington | W | 86-65 | 13-21 | 15,677 | Nolan- 34 Carson- 17 | McWilliams/Braxton- 8 Kraayeveld/Jackson- 5 |
| | | J | | | | | Currie- 17 | Ajavon- 9 |

ALL-TIME RESULTS

| NO. | Yr. | HOME W-L | ROAD W-L | OVERALL | FINISH | PLAY- OFFS | соасн | HOME ATTEND. AVG. | ROAD ATTEND. AVG. |
|-------|------|-------------|-------------|---------|-----------------------|---------------|---------------|------------------------------|-------------------------|
| 1 | 1997 | 10-4 | 7-7 | 17-11 | 2nd East/Finals | 1-1 | Darsch | 13,270 | 11,147 |
| 2 | 1998 | 12-3 | 6-9 | 18-12 | 3rd East | | Darsch | 14,935 | 11,861 |
| 3 | 1999 | 12-4 | 6-10 | 18-14 | 1st East/Finals | 3-3 | Adubato | 14,047 | 9,998 |
| 4 | 2000 | 12-4 | 8-8 | 20-12 | 1st East/Finals | 4-3 | Adubato | 14,498 | 10,278 |
| 5 | 2001 | 13-3 | 8-8 | 21-11 | 2nd East/Conf.Finals | 3-3 | Adubato | 15,660 | 9,408 |
| 6 | 2002 | 10-6 | 8-8 | 18-14 | 1st East/Finals | 4-4 | Adubato | 14,670 | 9,898 |
| 7 | 2003 | 11-6 | 5-12 | 16-18 | 6th East | | Adubato | 12,491 | 8,643 |
| 8 | 2004 | 11-6 | 7-10 | 18-16 | 2nd East/Conf. Finals | 2-3 | Adubato/Coyle | 11,638 (MSG) 5,945 (RCMH) | 7,444 |
| 9 | 2005 | 10-7 | 8-9 | 18-16 | 3rd East/Conf. Semis | 0-2 | Coyle | 10,145 | 7,506 |
| 10 | 2006 | 7-10 | 4-13 | 11-23 | 5th East | | Coyle | 9,116 | 7,629 |
| 11 | 2007 | 10-7 | 6-11 | 16-18 | 4th East/Conf. Semis | 1-2 | Coyle | 8,615 | 7,240 |
| 12 | 2008 | 11-6 | 8-9 | 19-15 | 3rd East/Conf. Finals | 3-3 | Coyle | 9,045 | 7,826 |
| 13 | 2009 | 8-9 | 5-12 | 13-21 | 7th East | | Coyle/Donovan | 9,800 | 7,228 |
| | | | | | | | | | |
| Total | s | 137-75 | 86-126 | 223-201 | | 21-23 | | 163,875 | 125,906 |
| Pct. | | .646 | .406 | .551 | | .477 | | Avg. | Avg. |
| | | | | | | | | 12,605 | 9,685 |

| MONT | MONTH BY MONTH RECORDS | | | | | | |
|-------|------------------------|------|-------|-------|--------|-------|---------|
| No. | Year | May | June | July | August | Sept. | Total |
| 1 | 1997 | | 4-0 | 10-4 | 3-7 | | 7-11 |
| 2 | 1998 | | 5-4 | 7-5 | 6-3 | | 18-12 |
| 3 | 1999 | | 5-2 | 6-8 | 7-4 | | 18-14 |
| 4 | 2000 | 0-2 | 7-5 | 11-3 | 2-2 | | 20-12 |
| 5 | 2001 | 0-1 | 9-3 | 8-5 | 4-2 | | 21-11 |
| 6 | 2002 | 2-1 | 6-7 | 7-2 | 3-4 | | 18-14 |
| 7 | 2003 | 0-1 | 6-4 | 3-7 | 7-6 | | 16-18 |
| 8 | 2004 | 3-1 | 4-7 | 6-4 | | 5-4 | 18-16 |
| 9 | 2005 | 0-2 | 5-4 | 7-5 | 6-5 | | 18-16 |
| 10 | 2006 | 0-3 | 4-8 | 3-9 | 4-3 | | 11-23 |
| 11 | 2007 | 2-0 | 6-7 | 2-8 | 6-3 | | 16-18 |
| 12 | 2008 | 1-3 | 6-4 | 8-3 | 0-2 | 4-3 | 19-15 |
| 13 | 2009 | | 2-6 | 4-5 | 6-6 | 1-4 | 13-21 |
| | | | | | | | |
| Total | s | 8-14 | 69-61 | 82-68 | 54-47 | 10-11 | 223-201 |
| Pct. | | .364 | .531 | .547 | .535 | .476 | .551 |

FRANCHISE LEADERS

| GAMES PLAYED | |
|--|--|
| Vickie Johnson | 282 |
| Becky Hammon | 227 |
| Teresa Weatherspoon | 220 |
| Crystal Robinson | 216 |
| Shameka Christon | 197 |
| Sue Wicks | 182 |
| Tamika Whitmore | |
| | 156 |
| Loree Moore | 155 |
| Cathrine Kraayeveld | 153 |
| Erin Thorn | 149 |
| MINUTES PLAYED | |
| Vickie Johnson | 8,950 |
| Teresa Weatherspoon | 6,842 |
| Crystal Robinson | 6,608 |
| Becky Hammon | 5,559 |
| Shameka Christon | |
| | 5,381 |
| Tari Phillips | 4,069 |
| Loree Moore | 4,061 |
| Cathrine Kraayeveld | 3,915 |
| Tamika Whitmore | 3,814 |
| Sue Wicks | 3,424 |
| POINTS SCORED | |
| Vickie Johnson | 3,246 |
| Becky Hammon | 2,367 |
| Crystal Robinson | |
| _ | 2,301 |
| Shameka Christon | 2,295 |
| Tari Phillips | 1,739 |
| Tamika Whitmore | 1,394 |
| Cathrine Kraayeveld, | 1,366 |
| Teresa Weatherspoon | 1,247 |
| Janel McCarville | 1,140 |
| Sophia Witherspoon | 1,091 |
| SCORING AVERAGE | |
| Tari Phillips | 13.6 |
| Sophia Witherspoon | 12.1 |
| Janel McCarville | 12.0 |
| Shameka Christon | 11.6 |
| | 11.5 |
| Vickie Johnson | |
| Ann Wauters | 11.3 |
| Crystal Robinson | 10.7 |
| Becky Hammon | 10.4 |
| | 9.6 |
| Elena Baranova | |
| Elena Baranova Rebecca Lobo | 9.5 |
| | 9.5 |
| Rebecca Lobo | |
| Rebecca Lobo FIELD GOALS MADE Vickie Johnson | 1,244 |
| Rebecca Lobo FIELD GOALS MADE Vickie Johnson Crystal Robinson | 1,244 810 |
| Rebecca Lobo FIELD GOALS MADE Vickie Johnson Crystal Robinson Becky Hammon | 1,244 810 778 |
| Rebecca Lobo FIELD GOALS MADE Vickie Johnson Crystal Robinson Becky Hammon Shameka Christon | 1,244 810 778 739 |
| Rebecca Lobo FIELD GOALS MADE Vickie Johnson Crystal Robinson Becky Hammon Shameka Christon Tari Phillips | 1,244 810 778 739 703 |
| Rebecca Lobo FIELD GOALS MADE Vickie Johnson Crystal Robinson Becky Hammon Shameka Christon Tari Phillips Tamika Whitmore | 1,244 810 778 739 703 543 |
| Rebecca Lobo FIELD GOALS MADE Vickie Johnson Crystal Robinson Becky Hammon Shameka Christon Tari Phillips | 1,244 810 778 739 703 543 |
| Rebecca Lobo FIELD GOALS MADE Vickie Johnson Crystal Robinson Becky Hammon Shameka Christon Tari Phillips Tamika Whitmore | 1,244 810 778 739 703 543 477 |
| Rebecca Lobo FIELD GOALS MADE Vickie Johnson Crystal Robinson Becky Hammon Shameka Christon Tari Phillips Tamika Whitmore Cathrine Kraayeveld | 1,244 810 778 739 703 543 477 455 |
| Rebecca Lobo FIELD GOALS MADE Vickie Johnson Crystal Robinson Becky Hammon Shameka Christon Tari Phillips Tamika Whitmore Cathrine Kraayeveld Janel McCarville | 9.5 1,244 810 778 739 703 543 477 455 432 |

| FIELD GOAL ATTEMPTS Vickie Johnson Shameka Christon Crystal Robinson Becky Hammon Tari Phillips Tamika Whitmore Cathrine Kraayeveld Teresa Weatherspoon Sophia Witherspoon | 2,855 1,903 1,884 1,739 1,505 1,211 1,154 1,045 949 |
|---|---|
| Loree Moore FREE THROWS MADE | 907 |
| Vickie Johnson Shameka Christon Becky Hammon Tari Phillips Teresa Weatherspoon Tamika Whitmore Crystal Robinson Janel McCarville Sophia Witherspoon Kym Hampton Cathrine Kraayeveld | 537 529 480 330 310 305 281 239 224 219 160 |
| FREE THROW ATTEMPTS Vickie Johnson | 656 |
| Becky Hammon Shameka Christon Tari Phillips Teresa Weatherspoon Tamika Whitmore Crystal Robinson Kym Hampton Sophia Witherspoon Janel McCarville | 556 646 515 471 446 329 314 297 294 |
| 3PT FG MADE | |
| Crystal Robinson Becky Hammon Shameka Christon Vickie Johnson Cathrine Kraayeveld Loree Moore Erin Thorn Elena Baranova Sophia Witherspoon Ashley Battle | 400 331 288 221 215 140 122 119 105 74 |
| 3PT-FG ATTEMPTS | |
| Crystal Robinson Becky Hammon Shameka Christon Vickie Johnson Loree Moore Cathrine Kraayeveld Erin Thorn Sophia Witherspoon | 1,044 909 825 617 416 555 352 300 |
| Elena Baranova Teresa Weatherspoon | 291 260 |

| REBOUNDS | |
|---------------------------------|-------|
| Vickie Johnson | 1,053 |
| Tari Phillips | 1,007 |
| Sue Wicks | 788 |
| Teresa Weatherspoon | 750 |
| • | |
| Cathrine Kraayeveld | 703 |
| Shameka Christon | 679 |
| Elena Baranova | 654 |
| Crystal Robinson | 594 |
| Tamika Whitmore | 561 |
| Loree Moore | 546 |
| 20100110010 | 5 10 |
| ASSISTS | |
| Teresa Weatherspoon | 1,306 |
| Vickie Johnson | 787 |
| Becky Hammon | 575 |
| | |
| Loree Moore | 569 |
| Crystal Robinson | 440 |
| Shameka Christon | 285 |
| Elena Baranova/Janel McCarville | 190 |
| Sue Wicks | 182 |
| Erin Thorn | 179 |
| Cathrine Kraayeveld | 169 |
| Catriffie Kraayeveid | 105 |
| STEALS | |
| Teresa Weatherspoon | 453 |
| Loree Moore | 256 |
| | 255 |
| Vickie Johnson | |
| Becky Hammon | 244 |
| Crystal Robinson | 232 |
| Tari Phillips | 221 |
| Sue Wicks | 158 |
| Shameka Christon | 159 |
| Janel McCarville | 125 |
| | 122 |
| Sophia Witherspoon | 122 |
| BLOCKED SHOTS | |
| Sue Wicks 1 | 55 |
| Elena Baranova | 147 |
| | |
| Shameka Christon | 133 |
| Tamika Whitmore | 98 |
| Janel McCarville | 90 |
| Rebecca Lobo | 84 |
| Cathrine Kraayeveld | 82 |
| Tari Phillips | 80 |
| Crystal Robinson | 67 |
| | |
| Kym Hampton | 52 |
| | |
| | |



SEASONAL LEADERS

| 1997 | | | 2000 | | |
|---------------------------------------|---------------------|-------|-----------------------------------|---------------------|-------|
| Total Points: | Sophia Witherspoon | 407 | Total Points: | Tari Phillips | 427 |
| | Sophia Witherspoon | 14.5 | Scoring Average: | Tari Phillips | 13.8 |
| Scoring Average: Field Goals Made: | Sophia Witherspoon | 14.5 | Field Goals Made: | Tari Phillips | 170 |
| Field Goals Attempted: | Rebecca Lobo | | | Tari Phillips | |
| | | 354 | Field Goals Attempted: | • | 364 |
| Field Goal % (min. 85 made): | Kym Hampton | .471 | Field Goal % (min. 85 made): | Becky Hammon | .472 |
| 3-pt Field Goals Made: | Sophia Witherspoon | 44 | 3-pt Field Goals Made: | Becky Hammon | 52 |
| 3-pt Field Goals Attempted: | Sophia Witherspoon | 126 | 3-pt Field Goals Attempted: | Becky Hammon | 141 |
| 3-pt Field Goal % (min. 20 made): | Sophia Witherspoon | .349 | 3-pt Field Goal % (min. 20 made): | Vickie Johnson | .380 |
| Free Throws Made: | Sophia Witherspoon | 83 | Free Throws Made: | Tari Phillips | 85 |
| Free Throws Attempted: | Kym Hampton | 114 | Free Throws Attempted: | Tari Phillips | 130 |
| Free Throw % (min. 65 made): | Sophia Witherspoon | .748 | Free Throw % (min. 65 made): | Vickie Johnson | .882 |
| Total Rebounds: | Rebecca Lobo | 203 | Total Rebounds: | Tari Phillips | 247 |
| Total Assists: | Teresa Weatherspoon | 172 | Total Assists: | Teresa Weatherspoon | 205 |
| Total Steals: | Teresa Weatherspoon | 85 | Total Steals: | Teresa Weatherspoon | 65 |
| Total Blocks: | Rebecca Lobo | 51 | Total Blocks: | Sue Wicks | 39 |
| Total Personal Fouls: | Rebecca Lobo | 73 | Total Personal Fouls: | Tari Phillips | 110 |
| Minutes: | Rebecca Lobo | 939 | Minutes: | Teresa Weatherspoon | 1,078 |
| Minutes Average: | Rebecca Lobo | 33.5 | Minutes Average: | Teresa Weatherspoon | 33.7 |
| 1998 | | | 2001 | | |
| Total Points: | Sophia Witherspoon | 413 | Total Points: | Tari Phillips | 489 |
| Scoring Average: | Sophia Witherspoon | 13.8 | Scoring Average: | Tari Phillips | 15.3 |
| Field Goals Made: | Vickie Johnson | 146 | Field Goals Made: | Tari Phillips | 208 |
| Field Goals Attempted: | Sophia Witherspoon | 359 | Field Goals Attempted: | Tari Phillips | 410 |
| Field Goal % (min. 85 made): | Rebecca Lobo | .484 | Field Goal % (min. 85 made): | Tari Phillips | .507 |
| 3-pt Field Goals Made: | Sophia Witherspoon | 33 | 3-pt Field Goals Made: | Crystal Robinson | 70 |
| 3-pt Field Goals Attempted: | Sophia Witherspoon | 96 | 3-pt Field Goals Attempted: | Crystal Robinson | 168 |
| 3-pt Field Goal % (min. 20 made): | Vickie Johnson | .375 | 3-pt Field Goal % (min. 20 made): | Crystal Robinson | .417 |
| Free Throws Made: | Sophia Witherspoon | 92 | Free Throws Made: | Tari Phillips | 73 |
| Free Throws Attempted: | Sophia Witherspoon | 117 | Free Throws Attempted: | Tari Phillips | 125 |
| Free Throw % (min. 65 made): | Sophia Witherspoon | .786 | Free Throw % (min. 65 made): | Vickie Johnson | .584 |
| Total Rebounds: | Rebecca Lobo | 207 | Total Rebounds: | Tari Phillips | 247 |
| Total Assists: | Teresa Weatherspoon | 191 | Total Assists: | Teresa Weatherspoon | 205 |
| Total Steals: | Teresa Weatherspoon | 100 | Total Steals: | Teresa Weatherspoon | 65 |
| Total Blocks: | Rebecca Lobo | 33 | Total Blocks: | Sue Wicks | 39 |
| Total Personal Fouls: | Rebecca Lobo | 98 | Total Personal Fouls: | | 257 |
| | | | | Tari Phillips | |
| Minutes: | Teresa Weatherspoon | 1,002 | Minutes: | Tari Phillips | 1,047 |
| Minutes Average: | Teresa Weatherspoon | 33.4 | Minutes Average: | Tari Phillips | 32.8 |
| 1999 | | | 2002 | | |
| Total Points: | Vickie Johnson | 427 | Total Points: | Tari Phillips | 451 |
| Scoring Average: | Vickie Johnson | 13.3 | Scoring Average: | Tari Phillips | 14.1 |
| Field Goals Made: | Vickie Johnson | 165 | Field Goals Made: | Tari Phillips | 183 |
| Field Goals Attempted: | Vickie Johnson | 394 | Field Goals Attempted: | Tari Phillips | 373 |
| Field Goal % (min. 85 made): | Crystal Robinson | .439 | Field Goal % (min. 85 made): | Tari Phillips | .491 |
| 3-pt Field Goals Made: | Crystal Robinson | 76 | 3-pt Field Goals Made: | Crystal Robinson | 67 |
| 3-pt Field Goals Attempted: | Crystal Robinson | 174 | 3-pt Field Goals Attempted: | Crystal Robinson | 181 |
| 3-pt Field Goal % (min. 20 made): | Crystal Robinson | .437 | 3-pt Field Goal % (min. 20 made): | Vickie Johnson | .421 |
| Free Throws Made: | Vickie Johnson | 72 | Free Throws Made: | Tamika Whitmore | 110 |
| Free Throws Attempted: | Kym Hampton | 91 | Free Throws Attempted: | Tamika Whitmore | 150 |
| Free Throw % (min. 65 made): | Vickie Johnson | .837 | Free Throw % (min. 65 made): | Tamika Whitmore | .773 |
| Total Rebounds: | Sue Wicks | 223 | Total Rebounds: | Tari Phillips | 223 |
| Total Assists: | Teresa Weatherspoon | 205 | Total Assists: | Teresa Weatherspoon | 181 |
| Total Steals: | Teresa Weatherspoon | 78 | Total Steals: | Tari Phillips | 58 |
| Total Blocks: | Sue Wicks | 43 | Total Blocks: | Tamika Whitmore | 43 |
| | | | Total Personal Fouls: | | |
| Total Personal Fouls: | Sue Wicks | 123 | | Tari Phillips | 113 |
| Minutes Average | Teresa Weatherspoon | 1,086 | Minutes: | Crystal Robinson | 1,068 |
| Minutes Average: | Teresa Weatherspoon | 33.9 | Minutes Average: | Crystal Robinson | 33.4 |
| | | | | | |

SEASONAL LEADERS

| 2003 | | |
|---|--|-------------------|
| Total Points: | Vickie Johnson | 430 |
| Scoring Average: | Becky Hammon | 14.7 |
| Field Goals Made: | Vickie Johnson | 158 |
| Field Goals Attempted: | Tari Phillips | 358 |
| Field Goal % (min. 85 made): | Vickie Johnson | .458 |
| 3-pt Field Goals Made: | Crystal Robinson | 62 |
| 3-pt Field Goals Attempted: | Crystal Robinson | 168 |
| 3-pt Field Goal % (min. 20 made): | Becky Hammon | .469 |
| Free Throws Made: | Tari Phillips | 87 |
| Free Throws Attempted: | Tari Phillips | 134 |
| Free Throw % (min. 50 made): | Vickie Johnson | .859 |
| Total Rebounds: | Tari Phillips | 280 |
| Total Assists: | Teresa Weatherspoon | 149 |
| Total Steals: | Tari Phillips | 56 |
| Total Blocks: | Elena Baranova | 43 |
| Total Personal Fouls: | Tari Phillips | 118 |
| Minutes: | Vickie Johnson | 1,042 |
| Minutes Average: | Crystal Robinson | 32.7 |
| | | |
| 2004 | | |
| Total Points: | Becky Hammon | 460 |
| Scoring Average: | Becky Hammon | 13.5 |
| Field Goals Made: | Becky Hammon | 153 |
| Field Goals Attempted: | Becky Hammon | 354 |
| Field Goal % (min. 85 made): | Elena Baranova | .463 |
| 3-pt Field Goals Made: | Becky Hammon | 57 |
| 3-pt Field Goals Attempted: | Becky Hammon | 170 |
| 3-pt Field Goal % (min. 20 made): | Becky Hammon | .469 |
| Free Throws Made: | Becky Hammon | 97 |
| Free Throws Attempted: | Becky Hammon | 116 |
| Free Throw % (min. 50 made): | Elena Baranova | .925 |
| Total Rebounds: | Elena Baranova | 246 |
| Total Assists: | Becky Hammon | 150 |
| Total Steals: | Becky Hammon | 58 |
| Total Blocks: | Elena Baranova | 58 |
| Total Personal Fouls: | Elena Baranova | 88 |
| Minutes: | Becky Hammon | 1,130 |
| Minutes Average: | Becky Hammon | 33.2 |
| 2005 | | |
| Total Points: | Becky Hammon | 473 |
| Scoring Average: | Becky Hammon | 13.9 |
| Field Goals Made: | Ann Wauters | 151 |
| Field Goals Attempted: | Becky Hammon | 336 |
| Field Goal % (min. 85 made): | Ann Wauters | .541 |
| 3-pt Field Goals Made: | Becky Hammon | 65 |
| 3-pt Field Goals Attempted: | Becky Hammon | 178 |
| 3-pt Field Goal % (min. 20 made): | Elena Baranova | .388 |
| Free Throws Made: | Becky Hammon | 118 |
| Free Throws Attempted: | Becky Hammon | 131 |
| Free Throw % (min. 65 made): | Becky Hammon | .901 |
| Total Rebounds: | Elena Baranova | 227 |
| Total Assists: | Becky Hammon | 146 |
| Total Steals: | Becky Hammon | 60 |
| Total Blocks: | Elena Baranova | 46 |
| Total Personal Fouls: | Shameka Christon | 100 |
| Minutes: | Becky Hammon | 1,180 |
| Minutes Average: | Becky Hammon | 34.7 |
| 2006 | | |
| 2006 Total Points: | Shameka Christon | 423 |
| | | |
| Scoring Average: Field Goals Made: | Becky Hammon Shameka Christon | 14.7 |
| | | 136 |
| | Shamoka Christon | |
| Field Goals Attempted: | Shameka Christon | 348 425 |
| Field Goals Attempted: Field Goal % (min. 85 made): | Becky Hammon | .425 |
| Field Goals Attempted: Field Goal % (min. 85 made): 3-pt Field Goals Made: | Becky Hammon Shameka Christon | .425 52 |
| Field Goals Attempted: Field Goal % (min. 85 made): 3-pt Field Goals Made: 3-pt Field Goals Attempted: | Becky Hammon Shameka Christon Shameka Christon | .425 52 156 |
| Field Goals Attempted: Field Goal % (min. 85 made): 3-pt Field Goals Made: | Becky Hammon Shameka Christon | .425 52 |

| 2006 (continued) | | |
|--|---------------------------------|-------------|
| Free Throws Attempted: | Shameka Christon | 120 |
| Free Throw % (min. 65 made): | Becky Hammon | .960 |
| Total Rebounds: | Barbara Farris | 178 |
| Total Assists: | Loree Moore | 122 |
| Total Steals: | Loree Moore | 61 |
| Total Blocks: | Shameka Christon | 42 |
| Total Personal Fouls: | S. Christon/B. Farris | 105 |
| Minutes: | Shameka Christon | 985 |
| Minutes Average: | Becky Hammon | 30.8 |
| 2007 | | |
| Total Points: | Shameka Christon | 368 |
| Scoring Average: | Shameka Christon | 11.2 |
| Field Goals Made: | Janel McCarville | 136 |
| Field Goals Attempted: | Shameka Christon | 328 |
| Field Goal %: | Janel McCarville | .546 |
| 3-pt Field Goals Made: | Loree Moore | 55 |
| 3-pt Field Goals Attempted: | Loree Moore | 135 |
| 3-pt Field Goal %: | Cathrine Kraayeveld | .411 |
| Free Throws Made: | Shameka Christon | 93 |
| Free Throws Attempted: | Shameka Christon | 117 |
| Free Throw %: | Janel McCarville | .833 |
| Total Rebounds: | Cathrine Kraayeveld | 154 |
| Total Assists: | Loree Moore | 163 |
| Total Steals: | Loree Moore | 75 |
| Total Blocks: | Jessica Davenport | 29 |
| Total Personal Fouls: | Shameka Christon | 99 |
| Minutes: | Loree Moore | 1163 |
| Minutes Average: | Loree Moore | 34.2 |
| 2008 | | |
| Total Points: | Shameka Christon | 488 |
| Scoring Average: | Shameka Christon | 15.7 |
| Field Goals Made: | Janel McCarville | 168 |
| Field Goals Attempted: | Shameka Christon | 385 |
| Field Goal %: | Janel McCarville | .535 |
| 3-pt Field Goals Made: | Shameka Christon | 71 |
| 3-pt Field Goals Attempted: | Shameka Christon Lisa Willis | 175 .468 |
| 3-pt Field Goal %: Free Throws Made: | Shameka Christon | .400 |
| Free Throws Made. Free Throws Attempted: | Shameka Christon | 134 |
| Free Throw %: (min 25 made) | Lisa Willis | .967 |
| Total Rebounds: | Cathrine Kraayeveld | 209 |
| Total Assists: | Loree Moore | 132 |
| Total Steals: | Janel McCarville | 45 |
| Total Blocks: | J. McCarville/C. Kraayeveld | 26 |
| Total Personal Fouls: | Cathrine Kraayeveld | 95 |
| Minutes: | Shameka Christon | 947 |
| Minutes Average: | Shameka Christon | 30.5 |
| 2009 | | |
| Total Points: | Shameka Christon | 514 |
| Scoring Average: | Shameka Christon | 16.1 |
| Field Goals Made: | Shameka Christon | 154 |
| Field Goals Attempted: | Shameka Christon | 383 |
| Field Goal %: | Janel McCarville | .502 |
| 3-pt Field Goals Made: | Shameka Christon | 78 |
| 3-pt Field Goals Attempted: | Shameka Christon | 204 |
| 3-pt Field Goal %: | Cathrine Kraayeveld | .417 |
| Free Throws Made: | Shameka Christon | 128 |
| Free Throws Attempted: | Shameka Christon | 148 |
| Free Throw %: (min 25 made) | Essence Carson | .917 |
| Total Rebounds: | Janel McCarville | 175 |
| | Loree Moore | 133 |
| Total Assists: | Loree Moore | 66 |
| Total Assists: Total Steals: | Loree Moore | 00 |
| | Janel McCarville | 44 |
| Total Steals: | | |
| Total Steals: Total Blocks: | Janel McCarville | 44 |

SEASONAL LEADER STREAKS.

| Catagoni | Diamer | Canada |
|---------------------------|----------------------|----------------|
| Category | Player | Seasons |
| Total Points: | Chamala Chairtean | 2005 2000 (4) |
| | Shameka Christon | 2006-2009 (4) |
| | Tari Phillips | 2000-2002 (3) |
| | Sophia Witherspoon | 1997-1998 (2) |
| | Becky Hammon | 2004-2005 (2) |
| Scoring Average: | | |
| | Becky Hammon | 2003-2006 (4) |
| | Tari Phillips | 2000-2002 (3) |
| | Shameka Christon | 2007-2009 (3) |
| | Sophia Witherspoon | 1997-1998 (2) |
| Field Goals Made: | | |
| | Tari Phillips | 2000-2002 (3) |
| | Vickie Johnson | 1998-1999 (2) |
| | Janel McCarville | 2007-2008 (2) |
| Field Goals Attempted: | | |
| | Tari Phillips | 2000-2003 (4) |
| | Shameka Christon (4) | 2006-2009 |
| | Becky Hammon | 2004-2005 (2) |
| Field Goal %: | | |
| | Janel McCarville | 2007-2009 (3) |
| | Tari Phillips | 2001-2002 (2) |
| 3-pt Field Goals Made: | · | . , |
| | Crystal Robinson | 2001-2003 (3) |
| | Sophia Witherspoon | 1997-1998 (2) |
| | Becky Hammon | 2004-2005 (2) |
| | Shameka Christon | 2008-2009 (2) |
| 3-pt Field Goals Attempte | | 2000 2005 (2) |
| o postale como internet | Crystal Robinson | 2001-2003 (3) |
| | Sophia Witherspoon | 1997-1998 (2) |
| | Becky Hammon | 2004-2005 (2) |
| | Shameka Christon | 2008-2009 (2) |
| 3-pt Field Goal %: | Shameka Ghriston | 2000 2003 (2) |
| o per leia dour /oi | Becky Hammon | 2003-2004 (2) |
| Free Throws Made: | 200., 1.0 | 2000 200 1 (2) |
| | Shameka Christon | 2006-2009 (4) |
| | Sophia Witherspoon | 1997-1998 (2) |
| | Tari Phillips | 2000-2001 (2) |
| | Becky Hammon | 2004-2005 (2) |
| Free Throws Attempted: | Decky Hammon | 2004-2003 (2) |
| rice intows Attempted: | Shameka Christon | 2006-2000 (4) |
| | | 2006-2009 (4) |
| | Tari Phillips | 2000-2001 (2) |
| | Becky Hammon | 2004-2005 (2) |

| Category | Player | Seasons |
|-------------------------|---------------------|---------------|
| Free Throw %: (min 25 m | • | |
| | Vickie Johnson | 1999-2001 (3) |
| | Sophia Witherspoon | 1997-1998 (2) |
| | Becky Hammon | 2005-2006 (2) |
| Total Rebounds: | | |
| | Tari Phillips | 2000-2003 (3) |
| | Rebecca Lobo | 1997-1998 (2) |
| | Elena Baranova | 2004-2005 (2) |
| | Cathrine Kraayeveld | 2007-2008 (2) |
| | | |
| Total Assists: | | |
| | Teresa Weatherspoon | 1997-2003 (7) |
| | Loree Moore | 2006-2009 (4) |
| | Becky Hammon | 2004-2005 (2) |
| | | |
| Total Steals: | | |
| | Teresa Weatherspoon | 1997-2001 (5) |
| | Tari Phillips | 2002-2003 (2) |
| | Becky Hammon | 2004-2005 (2) |
| | Loree Moore | 2006-2007 (2) |
| Total Blocks: | | |
| | Sue Wicks | 1999-2001 (3) |
| | Elena Baranova | 2003-2005 (3) |
| | Rebecca Lobo | 1997-1998 (2) |
| | Janel McCarville | 2008-2009 (2) |
| Total Personal Fouls: | | |
| | Tari Phillips | 2001-2003 (3) |
| | Rebecca Lobo | 1997-1998 (2) |
| | Sue Wicks | 1999-2000 (2) |
| | Shameka Christon | 2005-2007 (2) |
| Minutes: | | |
| | Teresa Weatherspoon | 1999-2000 (2) |
| | Crystal Robinson | 2002-2003 (2) |
| | Becky Hammon | 2004-2005 (2) |
| | Shameka Christon | 2008-2009 (2) |
| Minutes Average: | | , , |
| | Becky Hammon | 2004-2006 (3) |
| | Teresa Weatherspoon | 1999-2000 (2) |
| | Crystal Robinson | 2002-2003 (2) |
| | Shameka Christon | 2008-2009 (2) |
| | | 2000 (1) |
| | | |

OPENING NIGHT ROSTERS

| 1997 | |
|----------|---------------------------|
| 10 | Rhonda Blades |
| 5 | Kisha Ford |
| 34 | Kym Hampton |
| 55 | Vickie Johnson |
| 50 | Rebecca Lobo |
| 4 | Jasmina Perazic-Gipe |
| 33 | Trena Trice |
| 11 | Teresa Weatherspoon |
| 23 | Sue Wicks |
| 13 | Sophia Witherspoon |
| Developm | ental Players (2) |
| 22 | Cassandra Crumpton-Moorei |
| 32 | Simone Edwards |
| | |

| 1998 | | |
|----------------------|---------------------|--|
| 23 | Albena Branzova | |
| 5 | Kisha Ford | |
| 34 | Kym Hampton | |
| 55 | Vickie Johnson | |
| 50 | Rebecca Lobo | |
| 43 | Alicia Thompson | |
| 33 | Trena Trice | |
| 4 | Coquese Washington | |
| 11 | Teresa Weatherspoon | |
| 23 | Sue Wicks | |
| 13 | Sophia Witherspoon | |
| Inactive Players (2) | | |
| 17 | Vanessa Nygaard | |
| 14 | Elisabeth Cebrian | |
| | | |

| 1999 | | |
|----------------------|---------------------|--|
| 25 | Becky Hammon | |
| 34 | Kym Hampton | |
| 55 | Vickie Johnson | |
| 50 | Rebecca Lobo | |
| 3 | Crystal Robinson | |
| 31 | Michele Van Gorp | |
| 4 | Coquese Washington | |
| 11 | Teresa Weatherspoon | |
| 44 | Tamika Whitmore | |
| 23 | Sue Wicks | |
| 13 | Sophia Witherspoon | |
| Inactive Players (2) | | |
| 5 | Venus Lacy | |
| 12 | Carolyn Jones-Young | |
| | | |

| 2000 | |
|------------|---------------------|
| 22 | Jessica Bibby |
| 13 | Marina Ferragut |
| 25 | Becky Hammon |
| 55 | Vickie Johnson |
| 5 | Venus Lacy |
| 30 | Shea Mahoney |
| 24 | Tari Phillips |
| 3 | Crystal Robinson |
| 11 | Teresa Weatherspoon |
| 44 | Tamika Whitmore |
| 23 | Sue Wicks |
| Inactive P | layers (2) |
| 00 | Olga Firsova |
| 50 | Rebecca Lobo |
| | |

| 5 Grace Daley 25 Becky Hammon 16 Andrea Nagy 20 Stacey Ford 55 Vickie Johnson | | 2001 | |
|---|--|------|---------------------|
| 16 Andrea Nagy20 Stacey Ford55 Vickie Johnson | | 5 | Grace Daley |
| 20 Stacey Ford 55 Vickie Johnson | | 25 | Becky Hammon |
| 55 Vickie Johnson | | 16 | Andrea Nagy |
| • | | 20 | Stacey Ford |
| | | 55 | Vickie Johnson |
| 50 Rebecca Lobo | | 50 | Rebecca Lobo |
| 24 Tari Phillips | | 24 | Tari Phillips |
| 3 Crystal Robinson | | 3 | Crystal Robinson |
| 11 Teresa Weatherspoon | | 11 | Teresa Weatherspoon |
| 44 Tamika Whitmore | | 44 | Tamika Whitmore |
| 23 Sue Wicks | | 23 | Sue Wicks |
| Inactive Players (2) | | | |
| 7 Hajdana Radunovic | | 7 | Hajdana Radunovic |
| 10 Katarina Lazic | | 10 | Katarina Lazic |

| 3 Crystal Robinson 7 Korie Hlede 11 Teresa Weatherspoon 25 Becky Hammon 1 Linda Frolich 42 Camille Cooper 55 Vickie Johnson 24 Tari Phillips 44 Tamika Whitmore 23 Sue Wicks 50 Bernadette Nyogisa | | |
|--|--|--|
| 11 Teresa Weatherspoon 25 Becky Hammon 1 Linda Frolich 42 Camille Cooper 55 Vickie Johnson 24 Tari Phillips 44 Tamika Whitmore 23 Sue Wicks | | |
| 25 Becky Hammon 1 Linda Frolich 42 Camille Cooper 55 Vickie Johnson 24 Tari Phillips 44 Tamika Whitmore 23 Sue Wicks | | |
| 1 Linda Frolich 42 Camille Cooper 55 Vickie Johnson 24 Tari Phillips 44 Tamika Whitmore 23 Sue Wicks | | |
| 42 Camille Cooper 55 Vickie Johnson 24 Tari Phillips 44 Tamika Whitmore 23 Sue Wicks | | |
| 55 Vickie Johnson 24 Tari Phillips 44 Tamika Whitmore 23 Sue Wicks | | |
| 24 Tari Phillips 44 Tamika Whitmore 23 Sue Wicks | | |
| 44 Tamika Whitmore 23 Sue Wicks | | |
| 23 Sue Wicks | | |
| Duc Wicks | | |
| 50 Bernadette Nyogisa | | |
| | | |
| Inactive Players (2) | | |
| 10 Susan Moran | | |
| 16 Marina Ferragut | | |

| 2003 | | |
|----------------------|---------------------|--|
| 23 | Elena Baranova | |
| 31 | Linda Frohlich | |
| 25 | Becky Hammon | |
| 55 | Vickie Johnson | |
| 24 | Tari Phillips | |
| 3 | Crystal Robinson | |
| 32 | K.B. Sharp | |
| 5 | Erin Thorn | |
| 11 | Teresa Weatherspoon | |
| 44 | Tamika Whitmore | |
| 22 | Lindsey Yamasaki | |
| Inactive Players (2) | | |
| 10 | Susan Moran | |
| 16 | Marina Ferragut | |
| | | |

| 2004 | |
|------|------------------|
| 28 | Elena Baranova |
| 20 | Shameka Christon |
| 41 | Bethany Donaphin |
| 25 | Becky Hammon |
| 55 | Vickie Johnson |
| 24 | Tari Phillips |
| 3 | Crystal Robinson |
| 32 | K.B. Sharp |
| 5 | Erin Thorn |
| 12 | Ann Wauters |
| 30 | DeTrina White |
| | |
| | |
| | |

| 2005 | |
|------|------------------|
| 28 | Elena Baranova |
| 24 | Amisha Carter |
| 20 | Shameka Christon |
| 7 | La'Keshia Frett |
| 25 | Becky Hammon |
| 55 | Vickie Johnson |
| 8 | Edwige Lawson |
| 3 | Crystal Robinson |
| 5 | Erin Thorn |
| 12 | Ann Wauters |
| 30 | DeTrina White |
| | |

| 2006 | |
|------|---------------------|
| 10 | Sherill Baker |
| 22 | Ashley Battle |
| 6 | Kiesha Brown |
| 20 | Shameka Christon |
| 54 | Barbara Farris |
| 25 | Becky Hammon |
| 33 | Cathrine Kraayeveld |
| 21 | Loree Moore |
| 17 | Kelly Schumacher |
| 5 | Erin Thorn |
| 3 | Iciss Tillis |
| | |

| 16 | Marina Ferragut | | |
|------------|---------------------|------------|---------------------|
| | | | |
| 2007 | | 2008 | |
| 10 | Sherill Baker | 22 | Ashley Battle |
| 22 | Ashley Battle | 17 | Essence Carson |
| 20 | Shameka Christon | 20 | Shameka Christon |
| 50 | Jessica Davenport | 3 | Tiffany Jackson |
| 2 | Shay Doron | 33 | Cathrine Kraayeveld |
| 54 | Barbara Farris | 24 | Erlana Larkins |
| 3 | Tiffany Jackson | 4 | Janel McCarville |
| 33 | Cathrine Kraayeveld | 23 | Leilani Mitchell |
| 4 | Janel McCarville | 21 | Loree Moore |
| 21 | Loree Moore | 5 | Erin Thorn |
| 5 | Erin Thorn | 40 | Lisa Willis |
| Inactive F | Players (2) | Inactive F | Players (2) |
| 30 | Lindsay Bowen | 50 | Jessica Davenport |
| 24 | Martina Weber | 13 | Megan Duffy |
| | | | |
| | | | |

| 2009 | |
|------|---------------------|
| 22 | Ashley Battle |
| 17 | Essence Carson |
| 20 | Shameka Christon |
| 3 | Tiffany Jackson |
| 33 | Cathrine Kraayeveld |
| 2 | Erlana Larkins |
| 4 | Janel McCarville |
| 23 | Leilani Mitchell |
| 12 | Loree Moore |
| 6 | Sidney Spencer |
| 15 | Kia Vaughn |
| | |

| Breaking Down All-Time Opening Nights | | |
|---------------------------------------|--|--|
| 3-10 | | |
| 2-3 | | |
| 1-7 | | |
| Lost 2 | | |
| Lost 1 | | |
| Lost 2 | | |
| 05/18/07 vs. Chicago | | |
| 06/07/09 vs. Connecticut | | |
| 06/21/97 @ Los Angeles | | |
| 05/20/06 @ Connecticut | | |
| 06/07/09 vs. Connecticut | | |
| 05/20/06 @ Connecticut | | |
| | | |

ALL-TIME HIGHS AND LOWS

LIBERTY

High

39, @ Phoenix, 06/21/01

85, Indiana, 06/26/08

.621 (36-58), Connecticut, 07/01/03

13, Three times, (Last) Chicago, 05/20/07

36, Los Angeles, 06/03/06

32, Los Angeles, 06/03/06

41, Cleveland, 06/10/03

20, Charlotte, 07/26/97

36, Phoenix, 06/22/08

46, Twice, (Last) Indiana, 06/26/08

32, @ Phoenix, 06/21/01

18, @ Phoenix, 07/07/97

30, Twice, (Last) @ Washington, 05/23/06

9, Twice, (Last) @ Los Angeles, 06/29/07

52, Twice, (Last) Phoenix, 06/22/08

58, @ Minnesota, 06/24/06

105, Phoenix, 06/22/08

Field Goals Made

Field Goals Attempted

Field Goal Percentage

Three-Pointers Made

Three-Pointers Attempted

Free Throws Made

Free Throws Attempted

Offensive Rebounds

Defensive Rebounds

Total Rebounds

Assists

Steals

Turnovers

Blocked Shots

Diockeu Silots

First Half Points

Second Half Points

Points

Low

14, @ Houston, 07/03/99

39, Miami, 06/02/02

.219 (14-64), @ Houston, 07/03/99

0, Four times, (Last) Cleveland, 08/04/01

1, Twice, (Last) Detroit, 07/06/98

2, @ Indiana, 08/27/05

3, Detroit, 08/01/03

1, Three times, (Last) Indiana, 06/05/07

11, Twice, (Last) @ Indiana, 07/19/02

14, @ Charlotte, 07/30/99

5, Indiana, 08/08/06

2, Six times, (Last) San Antonio, 09/09/08

4, Connecticut, 07/07/05

0, 17 times, (Last) @ Minnesota, 06/24/08

13, @ Sacramento, 07/01/04

19, @ Connecticut, 09/03/04

41, @ Miami, 08/06/00

OPPONENT

High

39, Seattle, 07/22/06

83, Indiana, 06/26/08

.633 (38-60), @ Houston, 06/9/06

12, Twice, (Last) Indiana, 06/26/08

28, Twice, (Last) Phoenix, 06/03/07

30, Washington, 06/14/99

38, Three times, (Last) Detroit, 05/22/05

21, Twice, (Last) @ Detroit, 06/09/02

38, @ Seattle, 07/14/06

52, Detroit, 05/22/05

28, @ Los Angeles, 07/20/00

18, Twice, (Last) Washington, 05/23/06

33, Utah, 07/17/97

11, Detroit, 06/08/07

51, Twice, (Last) @ Seattle, 07/03/08

55, @ Charlotte, 07/09/97

97, Twice, (Last) @ Phoenix, 08/09/07

Field Goals Made

Field Goals Attempted

Field Goal Percentage Three-Pointers Made

Three-Pointers Attempted

Free Throws Made

Free Throws Attempted

Offensive Rehounds

Defensive Rebounds

Total Rebounds

Assists Steals

Turnovers

Blocked Shots

First Half Points
Second Half Points

Points

Low

12, Portland, 07/05/00

42, Washington, 08/17/99

.241 (14-58), @ Cleveland, 07/08/99

0, Nine times, (Last) Charlotte, 08/14/05

1, Los Angeles, 08/05/97

2, Indiana, 07/20/03

3, Indiana, 07/20/03

1, Houston, 08/08/99

8, Washington, 08/13/98

19, Twice (Last), Chicago, 08/05/06

4, Minnesota, 07/30/06

1, Twice (Last) Connecticut, 07/07/05

8, @ Phoenix, 07/05/08

0, 22 times, (Last) Connecticut, 05/18/08

17, @ Sacramento, 06/18/98

18, Three times, (Last) Charlotte, 09/02/04

44, Cleveland, 08/08/00

ALL-TIME HIGH AND LOWS AT MSG

LIBERTY

High

38, Phoenix, 06/22/08

85, Indiana, 06/26/08

.621 (36-58), Connecticut, 07/01/03

13, Twice, (Last) Chicago, 05/20/07

36, Los Angeles, 06/03/06

32, Los Angeles, 06/03/06

41, Cleveland, 06/10/03

20, Charlotte, 07/26/97

36, Phoenix, 06/22/08

46, Twice, (Last) Indiana, 06/26/08

29, Connecticut, 07/01/03

17, Twice, (Last) Los Angeles, 06/24/01

30, Phoenix, 08/11/98, OT

8, Three times, (Last) Phoenix, 06/18/05

52, Phoenix, 06/22/08

57, Connecticut, 07/07/05

105, Phoenix, 06/22/08

Low

16, Twice, (Last) Indiana, 08/08/06

39, Miami, 06/02/02

.286 (18-63), Sacramento, 06/09/00

0, Cleveland, 08/04/01

1, Detroit, 07/06/98

3, Twice, (Last) Detroit, 08/01/03

3, Three times, (Last) Indiana, 06/05/07

1, Three times, (Last) Sacramento, 06/17/03

12, Twice, (Last) Cleveland, 08/17/98

19, Four times, (Last) Indiana, 08/08/06

5, Indiana, 08/08/06

2, Three times, (Last) Charlotte, 06/27/06

4, Connecticut, 07/07/05

0, Eight times, (Last) Charlotte 09/02/04

16, Twice, (Last) Charlotte, 06/27/06

20, Detroit, 08/01/03

43, Cleveland, 08/04/01

OPPONENT

High

39, Seattle, 07/22/06

83, Indiana, 06/26/08

.574 Twice (39-68), (Last) Seattle, 07/22/06

12, Twice, (Last) Indiana, 06/26/08

28, Twice, (Last) Phoenix, 06/03/07

30, Washington, 06/14/99

38, Detroit, 05/22/05

21, Phoenix, 06/29/97

35, Detroit, 05/22/05

52, Detroit, 05/22/05

22, Twice, (Last) Los Angeles, 06/01/03

18, Washington, 08/13/98

33, Utah, 07/17/97

11, Detroit, 06/08/07

50, Seattle, 07/22/06)

54, Washington, 06/14/99

96, Indiana, 06/26/08

Field Goals Made

Field Goals Made

Field Goals Attempted

Field Goal Percentage

Three-Pointers Made

Free Throws Made

Offensive Rebounds

Defensive Rebounds

Total Rebounds

Assists

Steals

Points

Turnovers

Blocked Shots

First Half Points

Second Half Points

Three-Pointers Attempted

Free Throws Attempted

Field Goals Attempted Field Goal Percentage

Three-Pointers Made

Three-Pointers Attempted

Free Throws Made

Free Throws Attempted

Offensive Rebounds
Defensive Rebounds

Total Rebounds

Assists

Steals

Points

Turnovers

Blocked Shots

First Half Points

Second Half Points

12,

Low

12, Portland, 07/05/00

42, Washington, 08/17/99

.245 (12-49), Portland, 07/05/00

0, Five times, (Last) Charlotte, 08/14/05

1, Los Angeles, 08/05/97

2, Indiana, 07/20/03

3, Indiana, 07/20/03

1, Houston, 08/08/99

8, Washington, 08/13/98

19, Twice, (Last) Chicago, 08/05/06

4, Minnesota, 07/30/06

1, Connecticut, 07/07/05

5, Charlotte, 08/11/02

0, 17 times, (Last) Connecticut, 05/18/08

18, Cleveland, 07/22/02

18, Twice, (Last) Charlotte, 09/02/04

44, Cleveland, 08/08/00

ALL-TIME HIGHS AND LOWS ON ROAD

LI BERTY

High

39, Phoenix, 06/21/01 79, Utah, 08/19/97

.561 (32-57), Cleveland, 07/08/99

13, Chicago, 07/25/06

27, Twice, (Last) Houston, 09/02/08

26, Los Angeles, 07/01/08

35, Los Angeles, 07/01/08

19, Cleveland, 08/21/99

31, Detroit, 07/06/07

43, Detroit, 07/06/07

32, Phoenix, 06/21/01

18, Phoenix, 07/07/97

30, Twice, (Last) Washington, 05/23/06

9, Twice, (Last) Los Angeles, 06/29/07

52, Phoenix, 06/21/01

58, Minnesota, 06/24/06

95, Phoenix, 06/21/01

Field Goals Made

Field Goals Attempted

Field Goal Percentage

Three-Pointers Made

Three-Pointers Attempted

Free Throws Made

Free Throws Attempted

Offensive Rebounds

Defensive Rebounds

Total Rebounds

Assists

Steals

Turnovers

Blocked Shots

First Half Points

Second Half Points

Points

Low

14, Houston, 07/03/99

43, Charlotte, 07/23/97

.219 (14-64), Houston, 07/03/99

0, Three times, (Last) Detroit, 07/18/01

2, Phoenix, 07/18/98

2, Indiana, 08/27/05

4, Four times, (Last) Indiana, 08/27/05

1, Twice, (Last) Detroit, 07/18/06

11, Twice, (Last) Indiana, 07/19/02

14, Charlotte, 07/30/99

6, Houston, 07/03/99

2, Twice (Last) Minnesota, 07/21/05

6, Los Angeles, 06/19/98

0, 11 times, (Last) Minnesota, 06/24/08

13, Sacramento, 07/01/04

19, Connecticut, 09/03/04

41, Miami, 08/06/00

OPPONENT

High

38, Twice, (Last) Houston, 06/06/06

77, Detroit, 07/06/07

.633 (38-60), Houston, 06/09/06

10, Three times (Last) Phoenix, 08/09/07

28, Phoenix, 06/03/07

29, Phoenix, 08/12/97

38, Twice, (Last) Indiana, 06/8/02

21, Detroit, 06/09/02

38, Seattle, 07/14/06

49, Washington, 08/11/99, 0T

28, Los Angeles, 07/20/00

18, Washington, 05/23/06

28, Twice, (Last) Houston, 06/26/97

9, Los Angeles, 05/25/02

51, Indiana, 05/30/06

55, Charlotte, 07/09/97

97, Twice, (Last) Phoenix, 08/09/07

Field Goals Made

Field Goals Attempted

Field Goal Percentage

Three-Pointers Made

Three-Pointers Attempted

Free Throws Made

Free Throws Attempted

Offensive Rebounds

Defensive Rebounds

Total Rebounds

Assists

Steals

Turnovers

Blocked Shots

First Half Points

Second Half Points
Points

Low

14, Cleveland, 07/08/99

44, Indiana, 06/05/02

.241 (14-58), Cleveland, 07/08/99

0, Four times (Last) Minnesota, 07/24/05

7, Houston, 07/20/07

3, Twice (Last) Indiana, 06/10/00

4, Indiana, 06/10/00

3, Houston, 07/26/03

11, Connecticut, 09/17/04

22, Six times, (Last) Washington, 05/23/06

7, Three times, (Last) Minnesota, 06/01/07

1, Los Angeles, 06/19/98

8, Four times, (Last) Chicago, 07/25/06

0, Five times, (Last) Connecticut, 08/12/03

17, Sacramento, 06/18/98

18, Charlotte, 08/24/03

47, Minnesota, 07/24/05

SINGLE GAME BESTS

| LIBERTY POINTS | | | |
|--|--------------|--|--|
| Total B. Hammon J. McCarville | Player 33 | Date 06/06/03 09/02/08 | Site at Minnesota at Houston |
| S. Christon C. Kraayeveld J. McCarville | 32 31 | 07/19/09 07/20/07 06/26/08 | vs. Atlanta vs. Houston vs. Indiana |
| T. Phillips T. Whitmore B. Hammon | 30 28 | 06/30/00 07/08/02 06/10/03 | vs. Indiana vs. Phoenix vs. Cleveland |
| E. Thorn S. Christon J. McCarville E. Carson S. Witherspoon V. Johnson C. Robinson T. Phillips V. Johnson E. Baranova S. Christon S. Witherspoon | 27 | 09/16/04 05/20/07 07/01/08 07/30/09 09/10/09 08/20/97 06/23/98 08/06/99 06/12/01 07/18/03 09/29/04 07/08/08 | vs. Indiana vs. Chicago at Los Angeles vs. Washington at Detroit at Los Angeles vs. Cleveland at Phoenix vs. Charlotte vs. Charlotte vs. Los Angeles at San Antonio vs. Sacramento |
| V. Johnson T. Phillips | | 08/19/98 06/18/99 07/07/00 | at Detroit vs. Los Angeles at Minnesota |

| Total | Player | Date | Site |
|------------------------------|-----------|----------|----------------|
| E. Baranova | 18 | 08/20/05 | at Connecticut |
| S. Wicks | 16 | 08/11/99 | at Washington |
| T. Phillips | | 07/26/03 | at Houston |
| T. Phillips | 14 | 07/09/01 | vs. Indiana |
| | | 07/24/01 | at Portland |
| E. Baranova | | 05/23/04 | vs. Houston |
| C. Kraayeveld | | 09/07/08 | vs. Chicago |
| Seven Different Players | 13 | 08/30/09 | vs. Chicago |
| (13 times)(last) Cathrine K | raayeveld | | |
| Nine Different Players | 12 | 07/06/07 | @ Detroit |
| (23 times) (last) Janel McCa | arville | | |
| Eight Different Players | 11 | 08/09/07 | @ Phoenix |
| (19 times) (last) Janel McCa | arville | | |

| ASSISTS | | | |
|-----------------|--------|----------|-----------------|
| Total | Player | Date | Site |
| T. Weatherspoon | 13 | 07/21/98 | at Los Angeles |
| | | 05/29/00 | at Houston |
| | 12 | 08/20/97 | at Los Angeles |
| | | 07/14/99 | at Los Angeles |
| | | 06/30/00 | vs. Indiana |
| | | 06/13/02 | at Sacramento |
| | 11 | 06/27/99 | vs. Charlotte |
| | | 08/01/99 | vs. Orlando |
| | | 05/29/02 | at Portland |
| | 10 | 06/25/02 | vs. Indiana |
| | | 08/02/02 | vs. Miami |
| B. Hammon | | 07/20/04 | at Charlotte |
| | | 07/05/05 | vs. Los Angeles |
| | | | |

| STEALS | | | |
|--------------------------|--------|----------|---------------|
| Total | Player | Date | Site |
| T. Weatherspoon | 8 | 07/10/97 | vs. Charlotte |
| | 7 | 07/24/98 | at Sacramento |
| | | 08/11/98 | vs. Phoenix |
| 4 Different Players | 6 | 09/10/09 | at Detroit |
| (8 Times)(last) L. Moore | | | |

| BLOCKED SHOTS | | | |
|----------------------------|--------|----------|----------------|
| Total | Player | Date | Site |
| S. Christon | 6 | 07/16/06 | at Phoenix |
| R. Lobo | 5 | 08/19/97 | at Utah |
| S. Wicks | | 07/05/99 | vs. Sacramento |
| T. Whitmore | | 08/08/02 | vs. Washington |
| E. Baranova | | 05/26/04 | vs. Detroit |
| 10 Different Players | 4 | 08/01/09 | at Atlanta |
| (13 times) (last) I McCarr | ville | | |

| OPPONENT POINTS | | | |
|-----------------|--------|----------|-----------------|
| Total | Player | Date | Site |
| D. Taurasi | 36 | 07/09/06 | vs. Phoenix |
| T. Thompson | 35 | 05/23/09 | vs. Houston |
| D. Nolan | 34 | 06/03/05 | @ Detroit |
| | | 09/10/09 | @ Detroit (OT) |
| T. Thompson | | 09/02/08 | @ Houston (OT) |
| D. Taurasi | | 07/26/09 | vs. Phoenix |
| L. Jackson | 33 | 07/03/08 | @ Seattle |
| T. Catchings | 32 | 06/08/02 | @ Indiana |
| | | 08/22/03 | vs. Indiana |
| S. Augustus | | 07/30/06 | vs. Minnesota |
| C. Holdsclaw | 31 | 06/10/01 | @ Washington |
| T. Catchings | | 07/10/03 | @ Indiana |
| N. Sales | | 08/12/03 | @ Connecticut |
| P. Taylor | | 08/09/07 | @ Phoenix |
| C. Melvin | 30 | 06/21/02 | @ Cleveland |
| | | 08/23/05 | @ Washington |
| T. Catchings | | 06/13/06 | vs. Indiana |
| B. Hammon | | 09/09/08 | vs. San Antonio |
| A. Stinson | 29 | 07/09/97 | @ Charlotte |
| Y. Griffith | | 07/22/99 | @ Sacramento |
| N. Sales | | 06/23/02 | @ Orlando |
| D. Taurasi | | 07/16/06 | @ Phoenix |
| S. Augustus | | 06/24/06 | @ Minnesota |
| A. Beard | | 08/13/06 | vs. Washington |

| REBOUNDS | | | | | |
|-----------------|--------|----------|-----------------|--|--|
| Total | Player | Date | Site | | |
| L. Leslie | 21 | 06/19/98 | @ Los Angeles | | |
| Y. Griffith | 19 | 07/22/99 | @ Sacramento | | |
| R. Mapp | 18 | 07/26/99 | vs. Charlotte | | |
| C. Ford | | 05/22/05 | vs. Detroit | | |
| | | 07/06/07 | @ Detroit | | |
| | | 07/18/07 | @ Detroit | | |
| M. Dydek | 16 | 06/11/02 | @ Utah | | |
| Y. Griffith | | 06/17/03 | vs. Sacramento | | |
| W. Palmer | 15 | 06/09/02 | @ Detroit | | |
| L. Leslie | | 06/03/06 | vs. Los Angeles | | |
| T. Sutton-Brown | | 06/26/08 | vs. Indiana | | |
| | | | | | |

| ASSISTS | | | |
|----------------------------|--------|----------|-----------------|
| Total | Player | Date | Site |
| J. Rizzotti | 14 | 06/21/02 | @ Cleveland |
| N. Teasley | 13 | 06/14/03 | vs. Los Angeles |
| T. Johnson | 11 | 06/01/05 | @ Washington |
| S. McConnell-Serio | 10 | 06/11/98 | @ Cleveland |
| S. Bird | | 08/06/05 | vs. Seattle |
| L. Whalen | | 06/20/07 | @ Connecticut |
| 9 Different Players (11 | | 07/23/09 | vs. Sacramento |
| times) (last) T. Penicheir | 0 | | |

| STEALS | | | | |
|---------------|--------|----------|----------------|--|
| Total | Player | Date | Site | |
| W. Palmer | 7 | 07/05/97 | @ Utah | |
| K. Perrot | | 06/13/98 | @ Houston | |
| R. Williams | | 06/30/00 | vs. Indiana | |
| H. Darling | | 08/12/05 | @ Charlotte | |
| A. McCoughtry | | 08/01/09 | @ Atlanta | |
| R. Bolton | 6 | 08/15/97 | vs. Sacramento | |
| S. Johnson | | 08/01/99 | vs. Orlando | |
| M. Jones | | 08/21/99 | @ Cleveland | |

| BLOCKED SHOTS | | | | |
|---------------|--------|----------|-----------------|--|
| Total | Player | Date | Site | |
| L. Leslie | 7 | 05/25/02 | @ Los Angeles | |
| Y. Griffith | 6 | 07/22/99 | @ Sacramento | |
| L. Leslie | | 06/03/06 | vs. Los Angeles | |
| E. Baranova | 5 | 07/22/97 | vs. Utah | |
| V. Bullett | | 06/12/99 | @ Charlotte | |
| L. Leslie | | 06/25/00 | vs. Los Angeles | |
| | | 06/22/04 | vs. Los Angeles | |
| V. Hayden | | 07/15/05 | vs. Minnesota | |



ALL-TIME LIBERTY PLAYOFF HISTORY

| | Date | Site | W-L. Score | High Scorer Liberty | Opponents | High Rebounder Liberty | Opponents |
|------|-------------|--------------------|-------------------|---------------------------|------------------------------------|---------------------------|-------------------------|
| 1997 | | vs. Phoenix, Wo | | Liberty | Opponents | Liberty | орронента |
| 1997 | Aug. 28 | @ Phoenix | W, 59-41 | Lobo-16 | Gillom-9 | Hampton-14 | Gillom-7 |
| 1997 | | | | L000-10 | dinont-9 | Hampton-14 | dilioni-7 |
| 1997 | | ls vs. Houston, E | | Howaton 12 | C 25 | Hammaton 12 | Jackson 11 |
| 1000 | Aug. 30 | @ Houston | L, 52-65 | Hampton-13 | Cooper-25 | Hampton-13 | Jackson-11 |
| 1999 | | l vs. Charlotte, W | | | | | |
| | Aug. 27 | @ Charlotte | L, 67-78 | Robinson-17 | Mapp-16 Staley-16 Stinson-16 | Wicks-6 Robinson-6 | Bullett-11 |
| | Aug. 29 | @ New York | W, 74-70 | Weatherspoon-19 | Stinson-22 | Hampton-10 | Stinson-6 |
| | Aug. 30 | @ New York | W, 69-54 | Robinson-18 | Stinson-24 | Hampton-11 | Mapp-6 |
| 1999 | WNBA Fina | ls vs. Houston, E | liminated, 2-1 | | | | |
| | Sept. 2 | @ New York | L, 60-73 | Witherspoon-18 | Cooper-29 | Hampton-11 | Jackson-8 |
| | Sept. 4 | @ Houston | W, 68-67 | Robinson-21 | Thompson-15 | Hampton-9 | Swoopes-5 |
| | Sept. 5 | @ Houston | L, 47-59 | Wicks-11 | Cooper-24 | Wicks-9 | Jackson-11 |
| 2000 | First Round | vs. Washington | , Won 2-0 | | | | |
| | Aug. 12 | @ Washington | W, 72-63 | Johnson-20 Phillips-20 | Bullett-22 | Phillips-7 | Holdsclaw-8 Bullet-8 |
| | Aug. 14 | @ New York | W, 78-57 | Hammon-19 | Holdsclaw-12 Aldridge-12 | Phillips-10 | Aldridge-4 |
| 2000 | Eastern Co | nference Finals v | /s. Cleveland, W | Von 2-1 | | | |
| | Aug. 17 | @ Cleveland | L, 43-56 | Phillips-11 | Brown-18 | Phillips-6 | Melvin-9 |
| | Aug. 20 | @ New York | W, 51-45 | Hammon-13 | Jones-18 | Phillips-6 | Jones-12 |
| | Aug. 21 | @ New York | W, 81-67 | Whitmore-19 | Jones-13 Serio-13 | Wicks-7 | Melvin-9 |
| 2000 | WNBA Fina | ls vs. Houston, I | Eliminated 0-2 | | | | |
| | Aug. 24 | @ New York | L, 52-59 | Phillips-24 | Cooper-20 | Phillips-15 | Thompson-8 Swoopes-8 |
| | Aug. 26 | @ Houston | L, 73-79 | Phillips-20 | Swoopes-31 | Phillips-7 | Thompson-8 |
| 2001 | | l vs. Miami, Won | | | | | |
| | Aug. 17 | @ Miami | W, 62-46 | Johnson-18 | Riley-12 | Phillips-13 | Sam-5 Baranova-5 |
| | Aug. 19 | @ New York | L, 50-53 | Robinson-13 | Sam-17 | Phillips-15 | Black-8 |
| | Aug. 21 | @ New York | W, 72-61 | Johnson-22 | Baranova-18 Brondello-18 | Johnson-7 | Riley-9 |
| 2001 | Eastern Cor | nference Finals v | s. Charlotte, Eli | iminated 1-2 | | | |
| | Aug. 24 | @ Charlotte | W, 61-57 | Phillips-14 | Staley-14 | Phillips-6 | Stinson-7 |
| | Aug. 26 | @ New York | L, 53-62 | Johnson-16 | Staley-18 Stinson-18 | Phillips-7 | Smith-9 |
| | Aug. 27 | @ New York | L, 44-48 | Johnson-13 | Staley-17 | Robinson-6 | Stinson-8 |
| 2002 | First Round | l vs. Indiana, Wo | n 2-1 | | | | |
| | Aug. 16 | @ Indiana | L, 55-73 | Whitmore-18 | Catchings-29 | Hammon-5 | Scott-Richardson-14 |
| | Aug. 18 | @ New York | W, 84-65 | Whitmore-24 | Catchings-20 | Whitmore-6 | Catchings-14 |
| | Aug. 20 | @ New York | W, 75-60 | Johnson-19 | McCray-14 | Johnson-7 | Scott-Richardson-9 |
| | | | | | | | |

ALL-TIME LIBERTY PLAYOFF HISTORY

| 2002 | Waste C | | - T-T1- | | | | |
|------|-------------|-------------------|------------------|--------------------------------|----------------------------|--|---|
| 2002 | Eastern Con | ference Finals v | | | | | |
| | Aug. 22 | @ Washington | L, 74-79 | Phillips-21 | Holdsclaw-20 | Robinson-5 Whitmore-5 Weatherspoon-5 Phillips-5 | Holdsclaw-9 |
| | Aug. 24 | @ New York | W, 96-79 | Whitmore-23 Phillips-23 | Luz-16 | Phillips-6 | Page-5 |
| | Aug. 25 | @ New York | W, 64-57 | Johnson-19 | Holdsclaw-19 | Phillips-11 | Holdsclaw-8 |
| 2002 | WNBA Final | ls vs. Los Angele | s, Eliminated 0 | -2 | | | |
| | Aug. 29 | @ New York | L, 63-71 | Hammon-18 | Mabika-20 | Weatherspoon-7 | Byears-11 |
| | Aug. 31 | @ Los Angeles | L, 66-69 | Whitmore-17 J ohnson-17 | Leslie-17 | Phillips-8 | Byears-11 |
| 2004 | First Round | vs. Detroit, Wor | 2-1 | | | | |
| | Sept. 24 | @ Detroit | W, 75-62 | Baranova- 17 | Nolan-20 | Johnson-7 | Ford-14 |
| | Sept. 26 | @ New York | L, 66-76 | Frett-20 | Ford-21 | Baranova-7 | Ford-9 Farris-9 |
| | Sept. 28 | @ New York | W, 66-64 | Hammon-20 | Nolan-16 | Baranova-6 | Ford-9 |
| 2004 | Eastern Con | ference Finals v | s. Connecticut, | Eliminated 0-2 | | | |
| | Oct. 1 | @ New York | L, 51-61 | Robinson-17 | Sales-15 | Baranova-11 | Palmer-10 McWilliams-Franklin-10 |
| | Oct. 3 | @ Connecticut | L, 57-60 | Johnson-19 | McWilliams- Franklin-18 | Baranova-6 | McWilliams-Franklin-9 |
| 2005 | First Round | vs. Indiana, Elir | ninated 0-2 | | | | |
| | Aug. 30 | @ New York | L, 51-63 | Johnson-17 | Catchings-19 | Baranova-7 | Catchings-12 |
| | Sept. 1 | @ Indiana | L, 50-58 | Hammon-14 | Catchings-19 | Hammon-5 | Catchings-12 |
| 2007 | First Round | vs. Detroit, Elim | inated 1-2 | | | | |
| | Aug. 24 | @ New York | W, 73-51 | Christon- 16 | Nolan- 16 | Christon-15 | Pierson- 8 |
| | Aug. 26 | @ Detroit | L, 73-76 | Christon- 19 McCarville- 19 | Nolan-16 | Kraayeveld- 8 Moore- 8 | Pierson-12 |
| | Aug. 28 | @ Detroit | L, 70-71 OT | Kraayeveld-16 | Nolan- 22 | Jackson- 10 | Ford- 10 |
| 2008 | Eastern Con | ference Semi-Fi | nals vs. Connec | ticut, Won 2-1 | | | |
| | Sept. 18 | @ New York | W, 63-72 | Christon-19 | Whitmore-16 | Kraayeveld -10 | Jones- 6 Whitmore- 6 |
| | Sept. 20 | @ Connecticut | L, 70-73 | Moore- 16 | Jones-16 | Larkins- 5 McCarville- 5 Kraayeveld- 5 | Whitmore- 6 |
| | Sept. 22 | @ Connecticut | W, 66-62 | Carson-15 | Whalen-19 | McCarville-7 | Jones-11 |
| 2008 | Eastern Con | ference Finals v | s. Detroit, Elim | inated 1-2 | | | |
| | Sept. 26 | @ New York | W, 56-60 | McCarville- 17 | Nolan-22 | Christon-11 | McWilliams-Franklin- 7 Hornbuckle- 7 |
| | Sept. 28 | @ Detroit | L, 55-64 | Christon- 16 | Nolan- 22 | Kraayeveld- 9 | McWilliams-Franklin-11 |
| | Sept. 29 | @ Detroit | L, 73-75 | McCarville- 21 | Nolan- 21 | Kraayeveld-8 | McWilliams-Franklin-8 |
| Home | 14-9 | Road | 7-15 | Total | 21-24 | | |
| | | | | | | | |

STREAKS.

Longest Winning Streak: 2, 2002. Began 8/24, with a 96-79 victory over Washington, in Game Two of the Conference Finals. Ended 8/29, when defeated by Los Angeles, 71-63 in Game One of the WNBA Finals.

Longest Home Winning Streak: 4, 2002. Began 8/18, with an 84-65 victory over Indiana, in Game Two of the First Round. Ended 8/29, when defeated by Los Angeles, 71-63, in Game One of the WNBA Finals.

Longest Road Winning Streak: 2, 2001. Began 8/17/01, with a 62-46 victory over Miami in Game One of the First Round. Ended 8/16/02, when defeated by Indiana, 73-55 in Game One of First Round. **Longest Losing Streak:** 2, 2004. Began 10/1, when defeated by Connecticut, 61-51, in Game One of the Conference Finals, through present.

Longest Home Losing Streak: 2, 2001. Began 8/26/01, when defeated by Charlotte, 62-53, in Game Two of the Eastern Conference Finals. Ended 8/18/02, with a 84-65 victory over Indiana in Game Two of the First Round.

Longest Road Losing Streak: 3, 2002. Began 8/16, when defeated by Indiana, 73-55, in Game One of the First Round. Ended 9/24/04, with a 75-62 victory over Detroit, in Game One of the First Round.

PLAYOFF YEAR:

Most Games Played: 8, 2002 (4-4). **Most Victories:** 4, (twice) 2000 (7 games); 2002 (8 games)

Most Losses: 4, 2002 (8 games)
Most Points: 577, 2002 (8 games)

Most Field Goals: 266, 2002 (8 games)
Most Field Goals Attempted: 443, 2002 (8 games)

Most Three-Points Field Goals: 43, 2002 (8 games)

Most Three-Point Field Goals Attempted: 108, 2002 (8 games)

Most Free Throws: 101, 2002 (8 games)
Most Free Throws Attempted: 143, 2002 (8 games)

Most Rebounds: 214, 2002 (8 games)

Most Turnovers: 98, 2000 (7 games) **Most Steals:** 68, 2000 (7 games)

Fewest Field Goals: 35, 2005 (2 games) Fewest Field Goals Attempted: 94, 2005 (2 games)

Fewest Three-Point Field Goals: 2, 1997 (2 games)

Fewest Three-Point Field Goals Attempted: 12, 1997 (2 games)

Fewest Free Throws: 16, 1997 (2 games)

Fewest Free Throws Attempted: 27, 1997 (2 games)

Fewest Rebounds: 45, 2005 (2 games) Fewest Turnovers: 22, 2005 (2 games) Fewest Steals: 5, 2005 (2 games)

SERIES:

SERIES:

Most Points: 234, 2002, Conference Finals. Liberty defeated Washington 2 games to 1, outscoring opponent 234-215.

Most Points, Two-Game Series: 150, 2000, First Round. Liberty defeated Washington 2 games to 0, outscoring opponent 150-120.

Most Points, Three-Game Series: 234, 2002, Conference Finals. Liberty defeated Washington 2 games to 1, outscoring opponent 234-215.

Most Points Allowed: 215, 2002, Conference Finals. Liberty defeated Washington 2 games to 1, outscoring opponent 234-215.

Most Points Allowed, Two-Game Series: 140, 2002, WNBA Finals. Liberty defeated by Los Angeles 2 games to 0, outscored by opponent 140-129.

Most Points Allowed, Three-Game Series: 215, 2002, Conference Finals. Liberty defeated Washington 2 games to 1, outscoring opponent 234-215.

Most Points, Both Teams: 449, 2002, Conference Finals. Liberty defeated Washington 2 games to 1, outscoring opponent 234-215.

Most Points, Both Teams, Two-Game Series: 270, 2000, First Round. Liberty defeated Washington 2 games to 0, outscoring opponent 150-120.

Most Points, Both Teams, Three-Game Series: 449, 2002, Conference Finals. Liberty defeated Washington 2 games to 1, outscoring opponent 234-215. Fewest Points: 51, 1997, WNBA Finals. Liberty defeated by Houston 1 game to 0, outscored by opponent 65-51.

Fewest Points, Two-Game Series: 101, 2005, First Round. Liberty defeated by Indiana 2 games to 0, outscored by opponent 121-101.

Fewest Points, Three-Game Series: 158, 2001, Conference Finals. Liberty defeated by Charlotte 2 games to 1, outscored by opponent 167-158.

Fewest Points Allowed: 41, 1997, Conference Finals. Liberty defeated Phoenix 1 game to 0, outscoring opponent 59-41.

Fewest Points Allowed, Two-Game Series: 120, 2000, First Round. Liberty defeated Washington 2-0, outscoring opponent 150-120.

Fewest Points Allowed, Three-Game Series: 160, 2001, First Round. Liberty defeated Miami 2 games to 1, outscoring opponent 184-160.

Fewest Points, Both Teams: 100, 1997, First Round. Liberty defeated Phoenix 1 game to 0, outscoring opponent 59-41

Fewest Points, Both Teams, Two-Game Series: 222, 2005, First Round. Liberty defeated by Indiana 2 games to 0, outscored by opponent 121-101.

Fewest Points, Both Teams, Three-Game Series: 325, 2001, Conference Finals. Liberty defeated by Charlotte 2 games to 1, being outscored 167-158.

Most Three-Point Field Goals: 29, 2004, First Round. Liberty defeated Detroit 2 games to 1.

Most Three-Point Field Goals, Two-Game Series: 12, 2002, WNBA Finals. Liberty defeated by Los Angeles 2 games to 0.

Most Three-Point Field Goals, Three-Game Series: 29, 2004, First Round. Liberty defeated Detroit 2 games to 1.

Most Three-Point Field Goals, Opponent: 19, 2002, First Round. Liberty defeated Indiana 2 games to 1.

Most Three-Point Field Goals, Opponent, Two-Game Series: 11, 2005, WNBA First Round. Liberty defeated by Indiana 2 games to 0.

Most Three-Point Field Goals, Opponent, Three-Game Series: 19, 2002, First Round. Liberty defeated Indiana 2 games to 1.

Most Three-Point Field Goals, Both Teams: 38, 2008, Conference Semi-Finals. Liberty defeated Connecticut 2 games to 1

Most Three-Point Field Goals, Both Teams, Two-Game Series: 21, 2002, WNBA Finals. Liberty defeated by Los Angeles 2 games to 0.

Most Three-Point Field Goals, Both Teams, Three-Game Series: 38, 2008, Conference Semi-Finals. Liberty defeated Connecticut 2 games to 1.

Fewest Three-Point Field Goals: 1,



(twice) 1997, Conference Finals. Liberty defeated Phoenix 1 game to 0; 1997, WNBA Finals. Liberty defeated by Houston 1 game to 0.

Fewest Three-Point Field Goals, Two-Game Series: 7, 2000, WNBA Finals. Liberty defeated by Houston 2 games to 0.

Fewest Three-Point Field Goals, Three-Game Series: 10, 2000, Conference Finals. Liberty defeated Cleveland 2 games to 1.

Fewest Three-Point Field Goals, Opponent: 1, 1997, Conference Finals. Liberty defeated Phoenix 1 game to 0.

Fewest Three-Point Field Goals, Opponent, Two-Game Series: 6, 2000, First Round. Liberty defeated Washington 2 games to 0.

Fewest Three-Point Field Goals, Opponent, Three-Game Series: 5, 2004, First Round. Liberty defeated Detroit 2 games to 1.

Fewest Three-Point Field Goals, Both Teams: 2, 1997, Conference Finals. Liberty defeated Phoenix 1 game to 0.

Fewest Three-Point Field Goals, Both Teams, Two-Game Series: 16, 2000, First Round. Liberty defeated Washington 2 games to 0.

Fewest Three-Point Field Goals, Both Teams, Three-Game Series: 21, 2000, Conference Finals. Liberty defeated Cleveland 2 games to 1.

Most Free Throws: 48, 2002, Conference Finals. Liberty defeated Washington 2 games to 1.

Most Free Throws, Two-Game Series: 34, 2000, WNBA Finals. Liberty defeated by Houston 2 games to 0.

Most Free Throws, Three-Game Series: 48, 2002, Conference Finals. Liberty defeated Washington 2 games to 1

Most Free Throws, Opponent: 82, 1999, WNBA Finals. Liberty defeated by Houston 2 games to 1.

Most Free Throws, Opponent, Two-Game Series: 42, 2005, First Round. Liberty defeated by Indiana 2 games to 0.

Most Free Throws, Opponent, Three-Game Series: 82, 1999, WNBA Finals. Liberty defeated by Houston 2 games to 1.

Most Free Throws, Both Teams: 113, 1999, WNBA Finals. Liberty defeated by Houston 2 games to 1.

Most Free Throws, Both Teams, Two-Game Series: 66, 2005, First Round. Liberty defeated by Indiana 2 games to 0.

Most Free Throws, Both Teams, Three-Game Series: 113, 1999, WNBA Finals. Liberty defeated by Houston 2 games to 1.

Fewest Free Throws: 4, 1997, WNBA Finals. Liberty defeated by Houston 1 game to 0.

Fewest Free Throws, Two-Game Series: 15, 2004, Conference Finals. Liberty defeated by Connecticut 2 games to 0.

Fewest Free Throws, Three-Game Series: 22, (twice) 2001, Conference Finals. Liberty defeated by Charlotte 2 games to 1; 2004, First Round. Liberty defeated Detroit 2 games to 1.

Fewest Free Throws, Opponent: 10, 1997, Conference Finals. Liberty defeated Phoenix 1 game to 0.

Fewest Free Throws, Opponent, Two-Game Series: 20, 2000, First Round. Liberty defeated Washington 2 games to 0.

Fewest Free Throws, Opponent, Three-Game Series: 29, 2002, First Round. Liberty defeated Indiana 2 games to 1.

Fewest Free Throws, Both Teams: 21, 1997, WNBA Finals. Liberty defeated by Houston 1 game to 0.

Fewest Free Throws, Both Teams, Two-Game Series: 38,2004, Conference Finals. Liberty defeated by Connecticut 2 games to 0.

Fewest Free Throws, Both Teams, Three-Game Series: 54, 2001,
Conference Finals. Liberty defeated by
Charlotte 2 games to 1.

Most Rebounds: 98, 2008, Conference Semi-Finals. Liberty defeated Sun 2 games to 1.

Most Rebounds, Two-Game Series: 59, 2000, First Round. Liberty defeated Washington 2 games to 0.

Most Rebounds, Three-Game Series: 98, 2008, Conference Semi-Finals. Liberty defeated Sun 2 games to 1.

Most Rebounds, Opponent: 103, 2008 Conference Semi-Finals. Liberty defeated Sun 2 games to 1.

Most Rebounds, Opponent, Two-Game Series: 70, 2002, WNBA Finals. Liberty defeated by Los Angeles 2 games to 0.

Most Rebounds, Opponent, Three-Game Series: 103, 2008, Conference Semi-Finals. Liberty defeated Sun 2 games to 1

games to 1.

Most Rebounds, Both Teams: 201, 2008, Conference Semi-Finals. Liberty defeated Sun 2 games to 1.

Most Rebounds, Both Teams, Two-Game Series: 126, 2000, WNBA Finals. Liberty defeated by Houston 2 games to 0. Most Rebounds, Both Teams, Three-Game Series: 201, 2008, Conference Semi-Finals. Liberty defeated Sun 2

Fewest Rebounds: 36, 1997, WNBA Finals. Liberty defeated by Houston 1 game to 0.

Fewest Rebounds, Two-Game Series: 45, 2005, First Round. Liberty defeated by Indiana 2 games to 0.

Fewest Rebounds, Three-Game Series: 75, 2001, Conference Finals.
Liberty defeated by Charlotte 2 games to 1.

Fewest Rebounds, Opponent: 31, 1997, WNBA Finals. Liberty defeated by Houston 1 game to 0.

Fewest Rebounds, Opponent, Two-Game Series: 44, 2000, First Round. Liberty defeated Washington 2 games to 0.

Fewest Rebounds, Opponent, Three-Game Series: 74, 2002,
Conference Finals. Liberty defeated
Washington 2 games to 1.

Fewest Rebounds, Both Teams: 67, 1997, WNBA Finals. Liberty defeated by Houston 1 game to 0.

Fewest Rebounds, Both Teams, Two-Game Series: 103, 2000, First Round. Liberty defeated Washington 2 games to 0.

Fewest Rebounds, Both Teams, Three-Game Series: 156, 2002,
Conference Finals. Liberty defeated
Washington 2 games to 1.

Most Turnovers: 50, (twice) 2008, Conference Semi-Finals, Liberty defeated Sun 2 games to 1; 1999, WNBA Finals. Liberty defeated by Houston 2 games to 1.

Most Turnovers, Two-Game Series: 28, 2000, WNBA Finals. Liberty defeated by Houston 2 games to 0.

Most Turnovers, Three-Game Series: 50, (twice), 2008, Conference Semi-Finals, Liberty defeated Sun 2 games to 1; 1999, WNBA Finals. Liberty defeated by Houston 2 games to 1.

Most Turnovers, Opponent: 45, 2000, Conference Finals. Liberty defeated Cleveland 2 games to 1.



Most Turnovers, Opponent, Two-Game Series: 32, 2000, First Round. Liberty defeated Washington 2 games to 0.

Most Turnovers, Opponent, Three-Game Series: 45, 2000, Conference Finals. Liberty defeated Cleveland 2 games to 1.

Most Turnovers, Both Teams: 88, 2000, Conference Finals. Liberty defeated Cleveland 2 games to 1.

Most Turnovers, Both Teams, Two-Game Series: 59, 2000, First Round. Liberty defeated Washington 2 games to 0.

Most Turnovers, Both Teams, Three-Game Series: 88, 2000, Conference Finals. Liberty defeated Cleveland 2 games to 1.

Fewest Turnovers: 15, 1997, WNBA Finals. Liberty defeated by Houston 1 game to 0.

Fewest Turnovers, Two-Game Series: 21, 2002, WNBA Finals. Liberty defeated by Los Angeles 2 games to 0.

Fewest Turnovers, Three-Game Series: 31, (three times) 1999, First Round. Liberty defeated Charlotte 2 games to 1; 2002, First Round. Liberty defeated Indiana 2 games to 1; 2002, Conference Finals. Liberty defeated Washington 2 games 1.

Fewest Turnovers, Opponent: 10, 1997, WNBA Finals. Liberty defeated by Houston 1 game to 0.

Fewest Turnovers, Opponent, Two-Game Series: 14, 2005, First Round. Liberty defeated by Indiana 2 games to 0.

Fewest Turnovers, Opponent, Three-Game Series: 25, 2002,
Conference Finals. Liberty defeated
Washington 2 games to 1.

Fewest Turnovers, Both Teams: 25, 1997, WNBA Finals. Liberty Defeated by Houston 1 game to 0.

Fewest Turnovers, Both Teams, Two-Game Series: 36, 2005, First Round. Liberty defeated by Indiana 2 games to 0.

Fewest Turnovers, Both Teams, Three-Game Series: 56, 2002,
Conference Finals. Liberty defeated
Washington 2 games to 1.

Most Steals: 32, 2000, Conference Finals. Liberty defeated Cleveland 2 games to 1.

Most Steals, Two-Game Series: 22, 2000, First Round. Liberty defeated Washington 2 games to 0.

Most Steals, Three-Game Series: 32, 2000, Conference Finals. Liberty defeated

Cleveland 2 games to 1.

Most Steals, Opponent: 33, 1999, WNBA Finals. Liberty defeated by Houston 2 games to 1.

Most Steals, Opponent, Two-Game Series: 17, 2004, Conference Finals. Liberty defeated by Connecticut 2 games to 0.

Most Steals, Opponent, Three-Game Series: 33, 1999, WNBA Finals. Liberty defeated by Houston 2 games to 1.

Most Steals, Both Teams: 63, 2000, Conference Finals. Liberty defeated Cleveland 2 games to 1.

Most Steals, Both Teams, Two-Game Series: 36, 2004, Conference Finals. Liberty defeated by Connecticut 2 games to 0.

Most Steals, Both Teams, Three-Game Series: 63, 2000, Conference Finals. Liberty defeated Cleveland 2 games to 1.

Fewest Steals: 7, 1997, Conference Finals. Liberty defeated Phoenix 1 game to 0

Fewest Steals, Two-Game Series: 5, 2005, First Round. Liberty defeated by Indiana 2 games to 0.

Fewest Steals, Three-Game Series: 15, (3 times) 1999, First Round. Liberty defeated Charlotte 2 games to 1; 1999, WNBA Finals. Liberty defeated by Houston 2 games to 1; 2002, Conference Finals. Liberty defeated Washington 2 games to 1.

Fewest Steals, Opponent: 8, 1997, WNBA Finals. Liberty defeated by Houston 1 game to 0.

Fewest Steals, Opponent, Two-Game Series: 13, 2000, First Round. Liberty defeated Washington 2 games to 0.

Fewest Steals, Opponent, Three-Game Series: 11, 2002, First Round. Liberty defeated Indiana 2 games to 1.

Fewest Steals, Both Teams: 15, 1997, WNBA Finals. Liberty defeated by Houston 1 game to 0.

Fewest Steals, Both Teams, Two-Game Series: 19, 2005, First Round. Liberty defeated by Indiana 2 games to 0.

Fewest Steals, Both Teams, Three-Game Series: 28, 2002, Conference Finals. Liberty defeated Washington 2 games to 1.

Most Overtime Games: 1, 2000, WNBA Finals. Liberty defeated by Houston 2 games to 0; 1, 2007, First Round. Liberty

defeated by Detroit 2 games to 1.

GAME:

Most Points: 96, 8/24/02, Conference Finals, Game Two. Liberty defeated Washington, 96-79, at Madison Square Garden.

Most Points, Opponent: 79, 8/22/02, Conference Finals, Game One. Liberty defeated by Washington, 79-75.

Most Points, Both Teams: 175, 8/24/02, Conference Finals, Game Two. Liberty defeated Washington, 96-79.

Most Field Goals: 35, 8/24/02, Conference Finals, Game Two. Liberty defeated Washington, 96-79.

Most Field Goals, Opponent: 30, 8/27/99, First Round, Game One. Liberty defeated at Charlotte, 78-67; 30, 8/26/07, First Round, Game Two. Liberty defeated at Detroit, 76-73; 30, 8/28/07 First Round, Game Three. Liberty defeated at Detroit, 71-70.

Most Field Goal Attempts: 67, 8/28/07, First Round, Game Three. Liberty defeated at Detroit, 71-70.

Most Field Goal Attempts, Opponent: 74, 9/22/08, Conference Semi-Finals, Game Three. Liberty defeated Sun 66-62.

Most Three-Point Field Goals: 13, 9/20/08, Conference Semi-Finals, Game Two. Liberty defeated by Sun 73-70 at Mohegan Sun.

Most Three-Point Field Goals, Opponent: 11, 8/24/02, Conference Finals, Game Two. Liberty defeated Washington, 96-79 at Madison Square Garden.

Most Three-Point Field Goal Attempts: 29, (twice), 9/20/08, Conference Semi-Finals, Game Two. Liberty defeated by Sun 73-70 at Mohegan Sun; 9/28/04, First Round, Game Three. Liberty defeated Detroit, 66-64 at Madison Square Garden.

MostThree-PointFieldGoalAttempts,Opponent:22, 9/18/08,ConferenceSemi-Finals,GameOne.LibertydefeatedSun 72-63 at MadisonSquare Garden.

Most Free Throws Made: 22, 8/25/02, Conference Finals, Game Three. Liberty defeated Washington, 65-57 at Madison Square Garden.

Most Free Throws Made, Opponent: 32, 9/4/99, WNBA Finals, Game Two. Liberty defeated Houston, 68-67.

Most Free Throws Attempts: 28,

8/31/02, WNBA Finals, Game Two. Liberty defeated at Los Angeles, 69-66.

Most Free Throws Attempts, Opponent: 42, 9/4/99, WNBA Finals, Game Two. Liberty defeated Houston, 68-67.

Most Rebounds: 41, 8/28/97, Conference Finals, Game One. Liberty defeated Phoenix, 59-41.

Most Rebounds, Opponent: 43, 8/28/07, First Round, Game Three. Liberty defeated at Detroit, 71-70.

Most Assists: 25, 8/21/00, Conference Finals, Game Three. Liberty defeated Cleveland, 81-67, at Madison Square Garden.

Most Assists, Opponent: 23, 8/27/99, First Round, Game One. Liberty defeated at Charlotte, 78-67.

Most Steals: 14, 8/20/00, Conference Finals, Game Two. Liberty defeated Cleveland, 51-45, at Madison Square Garden.

Most Steals, Opponent: 13, 9/26/04, First Round, Game Two. Liberty defeated by Detroit, 76-66, at Madison Square Garden.

Most Turnovers: 19, (twice), 9/18/08, Conference Semi-Finals, Game One. Liberty defeated Sun 72-63; 8/28/97, Conference Finals, Game One. Liberty defeated Phoenix, 59-41.

Most Turnovers, Opponent: 20, 8/20/02, First Round, Game Three. Liberty defeated Indiana, 75-60, at Madison Square Garden.

Most Blocked Shots: 8, 9/4/99, WNBA Finals, Game Two. Liberty defeated Houston. 68-67.

Most Blocked Shots, Opponent: 6, (twice) last- 9/24/04, First Round, Game One. Liberty defeated Detroit, 75-62.

Most Personal Fouls: 28, 9/5/99, WNBA Finals, Game Three. Liberty defeated at Houston, 59-47.

Most Personal Fouls, Opponent: 25, 8/31/02, WNBA Finals, Game Two. Liberty defeated at Los Angeles, 69-66.

Fewest Points: 43, 8/17/00, Conference Finals, Game One. Liberty defeated at Cleveland, 56-43.

Fewest Points, Opponent: 41, 8/28/97, Conference Finals, Game One. Liberty defeated Phoenix, 59-41.

Fewest Points, Both Teams: 92, 8/27/01, Conference Finals, Game Three. Liberty defeated by Charlotte, 48-44, at

Madison Square Garden.

Fewest Field Goals: 16, 8/17/00, Conference Finals, Game One. Liberty defeated at Cleveland, 56-43.

Fewest Field Goals, Opponent: 14, 8/27/01, Conference Finals, Game Three. Liberty defeated by Charlotte, 48-44, at Madison Square Garden.

Fewest Field Goal Attempts: 46, 8/30/05, First Round, Game One. Liberty defeated by Indiana, 63-51, at Madison Square Garden.

Fewest Field Goal Attempts, Opponent: 45, 8/27/01, Conference Finals, Game Three. Liberty defeated by Charlotte, 48-44, at Madison Square Garden.

Fewest Free Throws Made: 2, 9/28/08, Conference Finals, Game Two. Liberty defeated by Shock, 64-55.

Fewest Free Throws Made, Opponent: 4, (twice) lastConference Finals, Game Three. Liberty
defeated Washington, 64-57, at Madison
Square Garden.

Fewest Free Throws Attempts: 5, 9/20/08, Conference Semi-Finals, Game Two. Liberty defeated by Sun 73-70 at Mohegan Sun.

Fewest Free Throws Attempts, Opponent: 7, (three times) last- 8/25/02, Conference Finals, Game Three. Liberty defeated Washington, 64-57, at Madison Square Garden.

Fewest Rebounds: 20, 8/30/05, First Round, Game One. Liberty defeated by Indiana, 63-51, at Madison Square Garden.

Fewest Rebounds, Opponent: 19, (twice) last- 8/24/02, Conference Finals, Game Two. Liberty defeated Washington, 96-79, at Madison Square Garden.

Fewest Assists: 9, (three times) last-9/28/08, Conference Finals, Game Two. Liberty defeated by Shock 64-55.

Fewest Assists, Opponent: 6, (twice) last- 9/5/99, Conference Finals, Game Three. Liberty defeated at Houston, 59-47

Fewest Steals: 2, (twice) last- 9/1/05, First Round, Game Two. Liberty defeated at Indiana, 58-50.

Fewest Steals, Opponent: 1, 8/18/02, First Round, Game Two. Liberty defeated Indiana, 84-65, at Madison Square Garden. **Fewest Turnovers:** 5, 8/27/99, First

Round, Game One. Liberty defeated at Charlotte, 78-67.

Fewest Turnovers, Opponent: 5, 8/30/05, First Round, Game One. Liberty defeated at Indiana, 58-50.

Fewest Blocked Shots: 0, (three times) last- 8/28/07, First Round, Game Three. Liberty defeated at Detroit, 71-70.

Fewest Blocked Shots, Game, Opponent: 0, 9/22/08, Conference Semi-Finals, Game Three. Liberty defeated Sun 66-62 at Mohegan Sun.

Highest Three-Point Field Goal Percentage, (10+ Made): .448, 9/20/08, Conference Semi-Finals, Game Two. Liberty defeated by Sun 73-70 at Mohegan Sun. New York shot 13-29 from three-point range.

Highest Three-Point Field Goal Percentage, Opponent (10+ Made):.524, 8/24/02, Conference Finals, Game
Two. Liberty defeated by Washington, 9679, at Madison Square Garden. Washington shot 11-21 from three-point range.

Largest Margin of Victory: 22, 8/24/07, First Round, Game One. Liberty defeated Detroit, 73-51, at Madison Square Garden.

Largest Margin of Victory, Home: 22, 8/24/07, First Round, Game One. Liberty defeated Detroit, 73-51, at Madison Square Garden.

Largest Margin of Victory, Road: 16, 8/17/01, First Round, Game One. Liberty defeated Miami, 62-46.

Largest Margin of Defeat: 18, 8/16/02, First Round, Game One. Liberty defeated at Indiana, 73-55.

Largest Margin of Defeat, Home: 13, 9/2/99, WNBA Finals, Game One. Liberty defeated by Houston, 73-60, at Madison Square Garden.

Largest Margin of Defeat, Road: 18, 8/16/02, First Round, Game One. Liberty defeated at Indiana, 73-55.



ALL-TIME INDIVIDUAL PLAYOFF RECORDS

CAREER:

Most Minutes: 1,186, Vickie Johnson Most Games: 36, Vickie Johnson Most Points: 410, Vickie Johnson Most Field Goals: 156, Vickie Johnson Most Field Goals Attempted: 365,

Vickie Johnson

Most Three-Point Field Goals: 62,

Crystal Robinson

Most Three-Point Field Goals Attempted: 166, Crystal Robinson Most Free Throws: 66, Vickie Johnson Most Free Throws Attempted: 92, Tari Phillips

Most Assists: 185, Teresa

Weatherspoon

Most Rebounds: 149, Tari Phillips Most Steals: 44, Teresa Weatherspoon

Most Blocks: 26, Sue Wicks

Most Playoff Seasons: 7, Vickie Johnson

PLAYOFF YEAR:

Most Minutes: 271, Tamika Whitmore, 2002.

Most Points: 129, Tamika Whitmore, 2002.

Most Field Goals: 51, Tamika Whitmore, 2002.

Most Field Goals Attempted: 95, Tari Phillips, 2000.

Most Three-Point Field Goals: 15, Crystal Robinson, 1999.

Most Three-Point Field Goals Attempted: 39, Crystal Robinson, 1999.

Most Free Throws: 26, Tamika Whitmore, 2002.

Most Free Throws Attempted: 37, Tamika Whitmore, 2002.

Most Assists: 53, Teresa Weatherspoon, 2002.

Most Rebounds: 53, Tari Phillips, 2000. Most Turnovers: 20, Teresa Weatherspoon, 2000.

Most Steals: 19, Teresa Weatherspoon, 2000.

Most Blocks: 9, (Three times) last- Janel McCarville, 2008.

SERIES:

Most Minutes: 114, Crystal Robinson, vs. Miami, 2001 First Round, Liberty defeated Miami 2 games to 1.

Most Points: 59, Tamika Whitmore, vs. Indiana, 2002 First Round, Liberty defeated Indiana 2 games to 1.

Most Points, Two-Game Series: 30, Vickie Johnson, vs. Washington, 2000 First Round, Liberty defeated Washington

2 games to 0.

Most Points, Three-Game Series: 59, Tamika Whitmore, vs. Indiana, 2002 First Round, Liberty defeated Indiana 2 games to 1.

Most Points, Opponent: 65, (twice), Deanna Nolan, Detroit, 2008 Conference Finals, Liberty defeated by Shock 2 games to 1; Cynthia Cooper, Houston, 1999 WNBA Finals, Liberty defeated by Houston 2 games to 1.

Most Points, Opponent, Two-Game Series: 38, Tamika Catchings, Indiana, 2005 First Round, Liberty defeated by Los Indiana 2 games to 0

Most Points, Opponent, Three-Game Series: 65, (twice), Deanna Nolan, Detroit, 2008 Conference Finals, Liberty defeated by Shock 2 games to 1; Cynthia Cooper, Houston, 1999 WNBA Finals, Liberty defeated by Houston 2 games to 1.

Most Assists: 28, Teresa Weatherspoon, vs. Charlotte, 1999 First Round, Liberty defeated Charlotte 2 games to 1.

Most Assists, Two-Game Series: 19, Teresa Weatherspoon, vs. Washington, 2000 First Round, Liberty defeated Washington 2 games to 0.

Most Assists, Three-Game Series: 28, Teresa Weatherspoon, vs. Charlotte, 1999 First Round, Liberty defeated Charlotte 2 games to 1.

Most Assists, Opponent: 22, Nikki Teasley, Los Angeles, 2002 WNBA Finals, Liberty defeated by Los Angeles 2 games to 0.

Most Assists, Opponent, Two-Game Series: 22, Nikki Teasley, Los Angeles, 2002 WNBA Finals, Liberty defeated by Los Angeles 2 games to 0.

Most Assists, Opponent, Three-Game Series: 21, Elaine Powell, Detroit, 2004 First Round, Liberty defeated Detroit 2 games to 1.

Most Field Goals: 27, Tamika Whitmore, vs. Indiana, 2002 First Round, Liberty defeated Indiana 2 games to 1.

Most Field Goals, Two-Game Series: 17, Tari Phillips, vs. Houston, 2000 WNBA Finals, Liberty defeated by Houston 2 games to 0.

Most Field Goals, Three-Game Series: 27, Tamika Whitmore, vs. Indiana, 2002 First Round, Liberty defeated Indiana 2 games to 1.

Most Field Goals, Opponent: 26, Andrea Stinson, Charlotte, 1999 First Round, Liberty defeated Charlotte 2 games to 1.

Most Field Goals, Opponent, Two-Game Series: 15, (twice) Sheryl Swoopes, Houston, 2000 WNBA Finals, Liberty defeated by Houston 2 games to 0; Cynthia Cooper,

Houston, 2000 WNBA Finals, Liberty defeated by Houston 2 games to 0.

Most Field Goals, Opponent, Three-Game Series: 26, Andrea Stinson, Charlotte, 1999 First Round, Liberty defeated Charlotte 2 games to 1.

Most Field Goals Attempted: 41, Tamika Whitmore, vs. Indiana, 2002 First Round, Liberty defeated Indiana 2 games to 1; 41, Janel McCarville, vs. Detroit, 2007 First Round, Liberty defeated by Detroit 2 games to 1.

Most Field Goals Attempted, Two-Game Series: 38, Tari Phillips, Tari Phillips, vs. Houston, 2000 WNBA Finals, Liberty defeated by Houston 2 games to 0.

Most Field Goals Attempted, Three-Game Series: 41, Tamika Whitmore, vs. Indiana, 2002 First Round, Liberty defeated Indiana 2 games to 1; 41, Janel McCarville, vs. Detroit, 2007 First Round, Liberty defeated by Detroit 2 games to 1.

Most Field Goals Attempted, Opponent: 62, (twice), Deanna Nolan, Detroit, 2008 Conference Finals, Liberty defeated by Shock 2 games to 1; Deanna Nolan, Detroit, 2007 First Round, Liberty defeated by Detroit 2 games to 1.

Most Field Goals Attempted, Opponent, Two-Game Series: 44, Cynthia Cooper, Houston, 2000 WNBA Finals, Liberty defeated by Houston 2 games to 0.

Most Field Goals Attempted, Opponent, Three-Game Series: 62, (twice), Deanna Nolan, Detroit, 2008 Conference Finals, Liberty defeated by Shock 2 games to 1; Deanna Nolan, Detroit, 2007 First Round, Liberty defeated by Detroit 2 games to 1.

Most Three-Point Field Goals: 10, Becky Hammon, vs. Detroit, 2004 First Round, Liberty defeated Detroit 2 games to 1.

Most Three-Point Field Goals, Two-Game Series: 5, (twice) Becky Hammon, vs. Washington, 2000 First Round, Liberty defeated Washington 2 games to 0; Becky Hammon, vs. Los Angeles, 2002 WNBA Finals, Liberty defeated by Los Angeles 2 games to 0.

Most Three-Point Field Goals, Three-Game Series: 10, Becky

ALL-TIME INDIVIDUAL PLAYOFF RECORDS

Hammon, vs. Detroit, 2004 First Round, Liberty defeated Detroit 2 games to 1.

Most Three-Point Field Goals, Opponent: 10, (twice) Allison Feaster, Charlotte, 2001 Conference Finals, Liberty defeated by Charlotte 2 games to 1; Dawn Staley, Charlotte, 2001 Conference Finals, Liberty defeated by Charlotte 2 games to

Most Three-Point Field Goals, Opponent, Two-Game Series: 4, (six times) Tina Thompson, Houston, 2000 WNBA Finals, Liberty defeated by Houston 2 games to 0; Vicky Bullett, Washington, 2000 First Round, Liberty defeated by Washington 2 games to 0; Mwadi Mabika, Los Angeles, 2002 WNBA Finals, Liberty defeated by Los Angeles 2 games to 0; Nakisha Sales, Connecticut, 2004 Conference Finals, Liberty defeated by Connecticut 2 games to 0; Tully Bevliaqua, Indiana, 2005 First Round, Liberty defeated by Indiana 2 games to 0; Kelly Miller, Indiana, 2005 First Round, Liberty defeated by Indiana 2 games to 0

Most Three-Point Field Goals, Opponent, Three-Game Series: 10, (twice) Allison Feaster, Charlotte, 2001 Conference Finals, Liberty defeated by Charlotte 2 games to 1; Dawn Staley, Charlotte, 2001 Conference Finals, Liberty defeated by Charlotte 2 games to 1.

Most Three-Point Field Goals Attempted: 26, Becky Hammon, vs. Detroit, 2004 First Round, Liberty defeated Detroit 2 games to 1.

Most Three-Point Field Goals Attempted, Two-Game Series: 12, (twice) Becky Hammon, vs. Los Angeles, 2002 WNBA Finals, Liberty defeated by Los Angeles 2 games to 0; Crystal Robinson, vs. Connecticut, 2004 Conference Finals, Liberty defeated by Connecticut 2 games to 0.

Most Three-Point Field Goals Attempted, Three-Game Series: 26, Becky Hammon, vs. Detroit, 2004 First Round, Liberty defeated Detroit 2 games to 1.

Most Three-Point Field Goals Attempted, Opponent: 21, Tamika Catchings, Indiana, 2002 First Round, Liberty defeated Indiana 2 games to 1; 21, Katie Smith, Detroit, 2007 First Round, Liberty defeated by Detroit 2 games to 1.

Most Three-Point Field Goals Attempted, Opponent, Two-Game Series: 11, Katie Douglas, Connecticut, 2004 Conference Finals, Liberty defeated by Connecticut 2 games to 0.

Most Three-Point Field Goals
Attempted, Opponent, ThreeGame Series: 21, Tamika Catchings,
Indiana, 2002 First Round, Liberty
defeated Indiana 2 games to 1; 21, Katie
Smith, Detroit, 2007 First Round, Liberty
defeated by Detroit 2 games to 1.

Most Free Throws: 14, Tamika Whitmore, vs. Washington, 2002 Conference Finals, Liberty defeated Washington 2 games to 1.

Most Free Throws, Two-Game Series: 11, Tamika Whitmore, vs. Houston, 2000 WNBA Finals, Liberty defeated by Houston 2 games to 0.

Most Free Throws, Three-Game Series: 14, Tamika Whitmore, vs. Washington, 2002 Conference Finals, Liberty defeated Washington 2 games to 1.

Most Free Throws, Opponent: 33, Cynthia Cooper, Houston, 1999 WNBA Finals, Liberty defeated by Houston 2 games to 1.

Most Free Throws, Opponent, Two-Game Series: 15, Tamika Catchings, Indiana, 2005 First Round, Liberty defeated by Indiana 2 games to 0.

Most Free Throws, Opponent, Three-Game Series: 33, Cynthia Cooper, Houston, 1999 WNBA Finals, Liberty defeated by Houston 2 games to 1.

Most Free Throws Attempted: 19, Tamika Whitmore, vs. Washington, 2002 Conference Finals, Liberty defeated Washington 2 games to 1.

Most Free Throws Attempted, Two-Game Series: 14, Tari Phillips vs. Los Angeles, 2002 WNBA Finals, Liberty defeated by Los Angeles 2 games to 0.

Most Free ThrowsAttempted,Three-GameSeries:19, TamikaWhitmore, vs. Washington, 20022002Conference Finals, Liberty defeatedWashington 2 games to 1.

Most Free Throws Attempted, Opponent: 37, Cynthia Cooper, Houston, 1999 WNBA Finals, Liberty defeated by Houston 2 games to 1.

Most Free Throws Attempted, Opponent, Two-Game Series: 16, Tamika Catchings, Indiana, 2005 First Round, Liberty defeated by Indiana 2 games to 0.

Most Free Throws Attempted, Opponent, Three-Game Series: 37, Cynthia Cooper, Houston, 1999 WNBA Finals, Liberty defeated by Houston 2 games to 1.

Most Rebounds: 34, Tari Phillips, vs. Miami, 2001 First Round, Liberty defeated Miami 2 games to 1.

Most Rebounds, Two-Game Series: 17, Elena Baranova, vs. Connecticut, 2004 Conference Finals, Liberty defeated by Connecticut 2 games to 0.

Most Rebounds, Three-Game Series: 34, Tari Phillips, vs. Miami, 2001 First Round, Liberty defeated Miami 2 games to 1.

Most Rebounds, Opponent: 32, (twice) Tamika Catchings, Indiana, 2002 First Round, Liberty defeated Indiana 2 games to 1; Cheryl Ford, Detroit, 2004 First Round, Liberty defeated Detroit 2 games to 1.

Most Rebounds, Opponent, Two-Game Series: 24, Tamika Catchings, Indiana, 2005 First Round, Liberty defeated by Indiana 2 games to 0.

Most Rebounds, Opponent, Three-Game Series: 32, (twice) Tamika Catchings, Indiana, 2002 First Round, Liberty defeated Indiana 2 games to 1; Cheryl Ford, Detroit, 2004 First Round, Liberty defeated Detroit 2 games to 1.

Most Turnovers: 12, Becky Hammon, vs. Detroit, 2004 First Round, Liberty defeated Detroit 2 games to 1.

Most Turnovers, Two-Game Series: 10, Becky Hammon, vs. Indiana, 2005 First Round, Liberty defeated by Indiana 2 games to 0.

Most Turnovers, Three-Game Series: 12, Becky Hammon, vs. Detroit, 2004 First Round, Liberty defeated Detroit 2 games to 1.

Most Turnovers, Opponent: 16, Dawn Staley, Charlotte, 2001 Conference Finals, Liberty defeated by Charlotte 2 games to 1.

Most Turnovers, Opponent, Two-Game Series: 11, Nikki Teasley, Los Angeles, 2002 WNBA Finals, Liberty defeated by Los Angeles 2 games to 0.

Most Turnovers, Opponent, Three-Game Series: 16, Dawn Staley, Charlotte, 2001 Conference Finals, Liberty defeated by Charlotte 2 games to 1.

Most Steals: 8, Vickie Johnson, vs. Charlotte, 2001 Conference Finals, Liberty defeated by Charlotte 2 games to 1; 8, Janel McCarville vs Detroit, 2007 First Round, Liberty defeated by Detroit 2 games to 1.

Most Steals, Two-Game Series: 5, Bethany Donaphin, vs. Connecticut, 2004 Conference Finals, Liberty defeated by



ALL-TIME INDIVIDUAL PLAYOFF RECORDS

Connecticut 2 games to 0.

Most Steals, Three-Game Series: 8, Vickie Johnson, vs. Charlotte, 2001 Conference Finals, Liberty defeated by Charlotte 2 games to 1; 8, Janel McCarville vs Detroit, 2007 First Round, Liberty defeated by Detroit 2 games to 1.

Most Steals, Opponent: 10, Elaine Powell, Detroit, 2004 First Round, Liberty defeated Detroit 2 games to 1.

Most Steals, Opponent, Two-Game Series: 4, (three times) Lindsay Whalen, Connecticut, 2004 Conference Finals, Liberty defeated by Connecticut 2 games to 0; Nykesha Sales, Connecticut, 2004 Conference Finals, Liberty defeated by Connecticut 2 games to 0; Jurgita Streimikyte, Indiana, 2005 First Round, Liberty defeated by Indiana 2 games to 0.

Most Steals, Opponent, Three-Game Series: 10, Elaine Powell, Detroit, 2004 First Round, Liberty defeated Detroit 2 games to 1.

GAME:

Most Minutes Played: 42, Teresa Weatherspoon, vs. Houston, 8/26/00, Game Two, 2000 WNBA Finals, Liberty defeated by Houston 79-73.

Most Points: 24, Tari Phillips, 8/24/00 vs. Houston, Game One, 2000 WNBA Finals, Liberty defeated by Houston 59-52.

Most Points, Opponent: 31, Sheryl Swoopes, Houston, 8/26/00 vs. Houston, Game Two, 2000 WNBA Finals, Liberty defeated by Houston 79-73.

Most Field Goals: 11, Tari Phillips, vs. Washington, 8/24/02, Game Two, 2000 Conference Finals, Liberty defeated Washington 96-79.

Most Field Goals, Opponent: 11, (twice) last- Tamika Catchings, Houston, 8/16/02, Game One, 2002 First Round, Liberty defeated by Indiana, 55-73.

Most Field Goal Attempts: 19, (twice) last- Tari Phillips, 8/26/00 vs. Houston, Game Two, 2000 WNBA Finals, Liberty defeated by Houston 79-73.

Most Field Goal Attempts, Opponent: 26, Deanna Nolan, Detroit, 8/28/07, Game Three, 2007 First Round, Liberty defeated by Detroit 71-70.

Most Three-Point Field Goals: 5, Vickie Johnson, vs. Washington, 8/24/02, Game Two, 2002 Conference Finals, Liberty defeated Washington 2 games to 1.

Most Three-Point Field Goals, Opponent: 6, (twice) Dawn Staley, Charlotte, 8/26/01 vs. Charlotte, Game Two, 2001 Conference Finals, Liberty defeated by Charlotte 2 games to 1; Allison Feaster, Charlotte, 8/26/01 vs. Charlotte, Game Two, 2001 Conference Finals, Liberty defeated by Charlotte 2 games to 1.

Most Three-Point Field Goal Attempts: 11, (twice) Becky Hammon, vs. Detroit, 9/28/04 Game Three, 2004 First Round, Liberty beat Detroit 66-64; Crystal Robinson, vs. Detroit, 9/28/04, Game Three, 2004 First Round, Liberty beat Detroit 66-64.

Most Three-Point Field Goal Attempts, Opponent: 9, Kim Perrot, Houston, 8/30/97, Game One, 1997 WNBA Finals, Liberty defeated by Houston 65-52; 9, Katie Smith, Detroit, 8/28/07, Game Three, 2007 First Round, Liberty defeated by Detroit 71-70.

Most Free Throws Made: 8, Vickie Johnson, vs. Miami, 8/21/01, Game Three, 2001 First Round, Liberty defeated Miami 72-61.

Most Free Throws Made, Opponent: 13, Cynthia Cooper, Houston, 9/5/99, Game Three, 1999 WNBA Finals, Liberty defeated by Houston 59-47.

Most Free Throws Attempts: 9, (twice) last- Tamika Whitmore, vs. Los Angeles, 8/31/02, Game Two, 2002 WNBA Finals, Liberty lost 69-66.

Most Free Throws Attempts, Opponent: 15, (twice) Cynthia Cooper, Houston, 9/5/99, Game Three, 1999 WNBA Finals, Liberty defeated by Houston 59-47.

Most Rebounds: 15, (twice) last - Shameka Christon, vs. Detroit, 8/24/07, Game One, 2007 First Round, Liberty beat Shock 73-51; Tari Phillips, vs. Miami, 8/19/01, Game Two, 2001 First Round, Liberty defeated by Miami 53-50.

Most Rebounds, Opponent: 14, (three times) last- Cheryl Ford, Detroit, 9/26/04, Game Two, 2004 First Round, Liberty defeated by Detroit 76-66.

Most Assists: 12, Teresa Weatherspoon, vs. Washington, 8/24/02, Game Two, 2002 Conference Finals, Liberty defeated Washington 96-79.

Most Assists, Opponent: 11, (three times) last- Nikki Teasley, Los Angeles, 8/31/02, Game Two, 2002 WNBA Finals, Liberty defeated by Los Angeles 69-66.

Most Steals: 6, Vickie Johnson, vs. Charlotte, 8/24/01, Game One, 2001 Conference Finals, Liberty defeated Charlotte 61-57.

Most Steals, Opponent: 6, Elaine Powell, Detroit, 9/26/04, Game Two, 2004 First Round, Liberty defeated by Detroit 76-66.

Most Turnovers: 7, Teresa Weatherspoon, vs. Phoenix, 8/28/1997, Game One, 1997 First Round, Liberty defeated Phoenix 59-41.

Most Turnovers, Opponent: 8, Olympia Scott-Richard, Indiana, 8/20/02, Game Three, 2002 First Round, Liberty defeated Indiana 75-60.

Most Blocked Shots: 4, (twice), Janel McCarville @ Connecticut, 9/22/08, Game Three, 2008 First Round, Liberty defeated Sun 66-62; Janel McCarville @ Detroit, 8/26/07, Game Two, 2007 First Round, Liberty defeated by Detroit 76-73.


Most Blocked Shots, Opponent: 5, Vicky Bullett, Washington, 8/12/00, Game One, 2000 First Round, Liberty defeated Washington 72-63.

PLAYOFF FRANCHISE LEADERS

| GAMES PLAYED | |
|-----------------------|-------|
| Vickie Johnson | 36 |
| Becky Hammon | 34 |
| Crystal Robinson | 34 |
| Teresa Weatherspoon | 29 |
| Sue Wicks | 29 |
| Tamika Whitmore | 27 |
| Tari Phillips | 21 |
| Shameka Christon | 16 |
| Erin Thorn | 13 |
| | 15 |
| Cathrine Kraayeveld | 11 |
| MINUTES PLAYED | |
| Vickie Johnson | 1,186 |
| Crystal Robinson | 1,062 |
| Teresa Weatherspoon | 970 |
| Becky Hammon | 741 |
| - | |
| Tamika Whitmore | 733 |
| Tari Phillips | 673 |
| Sue Wicks | 530 |
| Shameka Christon | 416 |
| Cathrine Kraayeveld | 326 |
| Loree Moore | 292 |
| | |
| POINTS SCORED | |
| Vickie Johnson | 410 |
| Crystal Robinson | 350 |
| Tari Phillips | 297 |
| Tamika Whitmore | 287 |
| Becky Hammon | 248 |
| Teresa Weatherspoon | 169 |
| Shameka Christon | 165 |
| Janel McCarville | 125 |
| Sue Wicks | 118 |
| Cathrine Kraayeveld | 90 |
| catiline mady even | |
| FIELD GOALS ATTEMPTED | |
| Vickie Johnson | 365 |
| Crystal Robinson | 293 |
| Tari Phillips | 248 |
| Tamika Whitmore | 233 |
| Becky Hammon | 203 |
| Teresa Weatherspoon | 164 |
| Shameka Christon | 140 |
| Sue Wicks | 119 |
| | |
| Janel McCarville | 112 |
| Cathrine Kraayeveld | 81 |
| FIELD GOALS MADE | |
| Vickie Johnson | 156 |
| Crystal Robinson | 129 |
| Tari Phillips | 119 |
| • | |
| Tamika Whitmore | 115 |
| Becky Hammon | 87 |
| Teresa Weatherspoon | 63 |
| Shameka Christon | 57 |
| Janel McCarville | 52 |
| Sue Wicks | 47 |
| Kym Hampton | 31 |
| Cathrine Kraayeveld | 31 |
| | |

| 3-PT FIELD GOALS ATTEMPTED | |
|-----------------------------------|-----|
| Crystal Robinson | 166 |
| Becky Hammon | 115 |
| Vickie Johnson | 95 |
| Shameka Christon | 57 |
| Cathrine Kraayeveld | 42 |
| Loree Moore | 40 |
| Teresa Weatherspoon | 39 |
| Elena Baranova | 16 |
| Erin Thorn | 16 |
| Ashley Battle | 11 |
| Leilani Mitchell | 10 |
| 3-PT FIELD GOALS MADE | |
| Crystal Robinson | 62 |
| Becky Hammon | 39 |
| Vickie Johnson | 32 |
| Shameka Christon | 26 |
| Cathrine Kraayeveld | 16 |
| Loree Moore | 14 |
| Teresa Weatherspoon | 11 |
| Erin Thorn | 8 |
| Elena Baranova | 5 |
| Leilani Mitchell | 5 |
| Ashley Battle | 3 |
| FREE-THROWS ATTEMPTED | |
| Tari Phillips | 92 |
| Tamika Whitmore | 85 |
| Vickie Johnson | 81 |
| Teresa Weatherspoon | 43 |
| Becky Hammon | 41 |
| Janel McCarville | 37 |
| Shameka Christon | 34 |
| Crystal Robinson | 32 |
| Kym Hampton | 27 |
| Sue Wicks | 25 |
| FREE-THROWS MADE | |
| Vickie Johnson | 66 |
| Tari Phillips | 59 |
| Tamika Whitmore | 55 |
| Becky Hammon | 35 |
| Teresa Weatherspoon | 32 |
| Crystal Robinson | 30 |
| Shameka Christon | 25 |
| Janel McCarville | 21 |
| Sue Wicks | 20 |
| Kym Hampton | 18 |
| TOTAL REBOUNDS | |
| Vickie Johnson | 153 |
| Tari Phillips | 149 |
| Crystal Robinson | 109 |
| Sue Wicks | 104 |
| Teresa Weatherspoon | 100 |
| Tamika Whitmore | 95 |
| Kym Hampton | 74 |
| Cathrine Kraayeveld | 70 |
| Shameka Christon | 62 |
| Becky Hammon | 51 |
| , | |

| ASSISTS | |
|---------------------|-----|
| Teresa Weatherspoon | 185 |
| Vickie Johnson | 121 |
| Becky Hammon | 59 |
| Crystal Robinson | 57 |
| Loree Moore | 40 |
| Tari Phillips | 28 |
| Tamika Whitmore | 23 |
| Sue Wicks | 21 |
| Cathrine Kraayeveld | 19 |
| Janel McCarville | 18 |
| Shameka Christon | 14 |
| STEALS | |
| Teresa Weatherspoon | 44 |
| Crystal Robinson | 41 |
| Vickie Johnson | 38 |
| Tari Phillips | 30 |
| Becky Hammon | 21 |
| Sue Wicks | 17 |
| Loree Moore | 15 |
| Tamika Whitmore | 14 |
| Janel McCarville | 14 |
| Shameka Christon | 8 |
| Elena Baranova | 7 |
| Bethany Donaphin | 7 |
| BLOCKED SHOTS | |
| Sue Wicks | 26 |
| Tamika Whitmore | 19 |
| Tari Phillips | 16 |
| Janel McCarville | 13 |
| Elena Baranova | 11 |
| Crystal Robinson | 10 |
| Kym Hampton | 8 |
| Vickie Johnson | 6 |
| Shameka Christon | 6 |
| Cathrine Kraayeveld | 6 |





WNBA HISTORY

LEAGUE: Women's National Basketball Association

LEAGUE OFFICE: 645 Fifth Ave; New York, NY 10022; (212) 688-WNBA (9622)

Indiana Fever

WNBA TEAMS:

EASTERN CONFERENCE

Atlanta Dream

WESTERN CONFERENCE

Los Angeles Sparks San Antonio Silver Stars

Chicago Sky New York Liberty Minnesota Lynx Seattle Storm Connecticut Sun Washington Mystics Phoenix Mercury Tulsa Shock

HISTORY: On April 24, 1996, women's basketball announced "We Got Next" as the NBA Board of Governors approved the concept of a Women's National Basketball Association (WNBA) to begin play in June of 1997.

Since that day in 1996 there have been many firsts for the WNBA:

Val Ackerman: the first president of the WNBA Sheryl Swoopes: the first player signed to the WNBA Cynthia Cooper: the league's first Most Valuable Player

Houston Comets: the first WNBA Champions

Lisa Leslie: the first WNBA player to dunk (7/30/02 vs. Miami)
Lauren Jackson: the first international player to win MVP (2007)
Candace Parker: the first rookie to earn the league's MVP honor (2008)

Sylvia Fowles: the first goaltending call (vs. LA 6/3/2008)

The inaugural WNBA season tipped off on June 21, 1997, with the New York Liberty taking on the Los Angeles Sparks at the Great Western Forum in Inglewood, California. A crowd of 14,284 watched as Sparks' guard Penny Toler scored the first basket in WNBA history. The Liberty defeated the Sparks, 67-57.

A GROWING GAME: The influence of the WNBA can be seen in the explosive growth of organized women's basketball over the past 12 seasons. An estimated 100 million women play basketball worldwide, and our league reflects this trend, featuring 23 international players from 16 countries and territories at the end of the 2008 season. Female AAU youth basketball participation has increased +277 percent since 1990 (from 28,840 to 108,758 players). Female high school basketball participation has increased 18 percent since 1990 (from 387,802 to 456,967 players). And female NCAA basketball participation has increased 43 percent since 1990 (from 10,551 to 15,096 players).

KEY PERSONNEL:

DONNA ORENDER - President
RENEE BROWN - Chief of Basketball Operations and Player Relations
CHRISTOPHER GRANGER - Sr. Vice President, Team Marketing & Business Operations
CHRISTINE GODLESKI - COO

JAMIN DERSHOWITZ - General Counsel DEE KANTNER - Supervisor of Officials HILARY SHAEV - Vice President, Marketing

KEY PLAYERS: Top veterans: Alana Beard (Mystics), Seimone Augustus (Lynx), Sue Bird (Storm), Tamika Catchings (Fever), Katie Douglas (Fever), Cheryl Ford (Shock), Becky Hammon (Silver Stars), Ebony Hoffman (Fever), Asjha Jones (Sun), Kara Lawson (Sun), Janel McCarville (Liberty), Cappie Pondexter (Liberty), Nicole Powell (Liberty), Katie Smith (Mystics), Diana Taurasi (Mercury), Tina Thompson (Sparks), Lindsay Whalen (Lynx), Sophia Young (Silver Stars).

Rising young stars: Nicky Anosike (Lynx), DeWanna Bonner (Mercury), Essence Carson (Liberty), Sylvia Fowles (Sky), Lindsey Harding (Mystics), Alexis Hornbuckle (Shock), Charde Houston (Lynx), Angel McCoughtry (Dream), Renee Montgomery (Sun), Candace Parker (Sparks), Candice Wiggins (Lynx), Shavonte Zellous (Shock).

KEY STATS: Ball size: 28.5" (high school and NCAA women's). 3-point line: 20'6 1/4" (International)

LENGTH OF GAME: Four 10-minute quarters

ALL-STAR GAME: The 2010 WNBA All-Star Game will feature a unique, exciting format in which the USA Basketball Women's National Team will compete against a team of WNBA All-Stars. The game will take place at Mohegan Sun Arena on Saturday, July 10 at 3:30 p.m. ET on ESPN. ESPN will broadcast the game with tip-off set for 3:30 p.m. ET. The U.S. squad will be coached Geno Auriemma.

The 2009 WNBA All-Star Game was held at Mohegan Sun Arena in Uncasville, Conn. on Saturday, July 25. It was the ninth such game in league history, and second played at Mohegan Sun, and was played in front of a sellout crowd of 9,518. The West beat the East 130-118 in the highest scoring All-Star Game in WNBA history. Swin Cash of the Seattle Storm claimed MVP honors. Cash, who tallied an All-Star record 22 points on 10-of-16, was one of five former UConn Huskies who were participating in the game.

INSPIRING COACH: The Inspiring Coach Award is an annual honor introduced in 2007 to honor coaches who have positively influenced athletes across numerous levels and whose achievements leave an indelible mark on sports as a whole. The University of Tennessee's Pat Summitt earned the honor in 2009 for her profound impact on female athletes and her demonstrated commitment, passion, and dedication to work, family, and community. Previous winners include Kay Yow and Jody Conradt.

INSPIRING WOMEN: The Inspiring Woman Award is an annual honor that celebrates an individual who, on a daily basis, demonstrates her ability to inspire others through her commitment, passion and dedication to work, family, and community. Past honorees include Emmy-award winning journalist Cokie Roberts, Good Morning America's Robin Roberts, Secretary of State Condoleezza Rice, and the WNBA All-Decade Team.

DAWN STALEY AWARD: The Dawn Staley Community Leadership Award was announced in 2006 and is now presented annually to the player who best exemplifies the characteristics of a leader in the community and reflects Staley's contagious leadership, spirit, charitable efforts and love for the game. Tamika Catchings won the inaugural award in 2007 while Tamika Raymond was named the winner for 2008. A member of the WNBA's All-Decade Team, Staley, who retired following the 2006 season, established herself as one of the greatest ambassadors in women's basketball history, while also demonstrating outstanding leadership qualities as a coach on the collegiate level and as a philanthropist and humanitarian.

MARKETING: The WNBA maintains marketing, promotional, and media partnerships with a variety of top companies, each with varying levels of activation and integration in league operations.

Marketing Partners: adidas, EA SPORTS, Gatorade, HP, Kia Motors, NIKE, Peak, Pitney Bowes, Russell, Southwest, Spalding, Starwood, T-Mobile, Toyota

PROMOTIONAL PARTNERS: 1-800-Flowers, Booz Allen, Meredith, General Mills, OfficeMax, Protégé

MEDIA PARTNERS: IHOP, Merck, Sanofi Pasteur

New partners in 2008 included such major companies as Kia Motors, IHOP and Pitney Bowes. HP, Starwood Hotels and Resorts and "Got Milk?" all joined the WNBA as partners for the 2009 season.

The WNBA's marketing partners utilize the league to support women's sports and reach its strong fan base of women, families, and young girls through advertising in WNBA nationally televised games, national promotions, player endorsements, and special events. Through the WNBA's extensive, highly integrated relationship with adidas, the sporting goods and apparel giant not only serves as the official outfitter of the WNBA – having unveiled new uniforms across the league in 2007 – but also as the presenter of the 2007, 2008, and 2009 WNBA Drafts and in 2008 became the first-ever presenting partner of the WNBA's entire postseason, including both the playoffs and Finals.

WNBA HISTORY

Two WNBA teams entered the 2009 season as forerunners in the league's Marquee Partnership program, which includes multiyear deals featuring branded sponsorship of game jerseys - the Phoenix Mercury partnering with LifeLock, a giant in the identity theft industry, and the Los Angeles Sparks partnering with Farmers Insurance Group.

ATTENDANCE /TV RATINGS: The WNBA concluded the 2009 regular season with its third consecutive year of increased attendance and second consecutive year of increased viewership on ESPN2. The WNBA regular season on ESPN2 concluded with an average of 269,000 viewers, up 8 percent versus 2008 (248,000 viewers). Regular-season games on ESPN2 saw increases in key demographics, including men 18-34 (+9 percent), men 18-49 (+14 percent), and men 23-54 (+23 percent).

For the 2009 WNBA Finals presented by adidas, average viewership on ESPN2 jumped 76 percent from 2008. The five-game series featuring the Indiana Fever and Phoenix Mercury also featured three sellouts and the highest total attendance figure (82,018) in WNBA Finals history.

The WNBA has one of the top five Facebook fanbases among sports leagues, with more than 275,000 fans (www.Facebook.com/wnba).

The WNBA's broadcast coverage in 2009 included live national telecasts of 29 regular-season and postseason contests on ESPN2 and ABC, and another 50 games on NBA TV, as well as games streamed on ESPN360.com.

In addition, fans watched more than two million streams of live and archived games through WNBA LiveAccess, a new feature on WNBA.com that provided fans with free access to more than 200 live game Webcasts - the league's most comprehensive offering - throughout the season.

In July 2007, the WNBA signed a new, eight-year TV deal with ESPN that tips off in 2009 and runs through 2016, the WNBA's 20th season. The agreement, which calls for ABC, ESPN and ESPN2 to telecast WNBA games, includes rights fees, a first for any women's pro team sports league in the U.S.

GLOBAL REACH: Now in its second decade, the WNBA has a wide impact on overseas markets. In 2009, for the third straight year, WNBA games and programming reached a record 203 countries in 32 languages, surpassing the previous total of 198 countries. Included were television agreements in six new countries: Argentina, Bulgaria, Jamaica, Pan Africa, South Korea and China. In addition, for the fourth consecutive year, fans in China were able to view WNBA action via live Webcasts on NBA.com/china.

WNBA rosters for the 2009 season featured 18 international players from 11 countries and territories. Among the league's international contingent are the Seattle Storm's Lauren Jackson (Australia), Indiana Fever's Tammy Sutton-Brown (Canada), San Antonio Silver Stars' Sophia Young (St. Vincent), and Los Angeles Sparks' Ticha Penicheiro (Portugal).

OWNERSHIP: Seven WNBA teams now fall under the independent ownership model: the Atlanta Dream, Chicago Sky, Connecticut Sun, Los Angeles Sparks, Seattle Storm, Tulsa Shock and Washington Mystics.

With the announcement on Oct. 20, 2009 that the Detroit Shock would relocate to Tulsa, Okla., Tulsa Pro Hoops L.L.C. will begin play in 2010 and is led by Bill Cameron and David Box. Force 10 Hoops, L.L.C., the entity owned by Seattle businesswomen and civic leaders Anne Levinson, Ginny Gilder, Lisa Brummel and Dawn Trudeau, purchased the Seattle Storm on Feb. 28, 2008. In October, 2009, Kathy Betty purchased the Atlanta Dream. In addition, the Los Angeles Sparks opened the 2007 season with new ownership after Kathy Goodman and Carla Christofferson, two long-time season ticket holders, bought the Sparks on Dec. 7, 2006. They joined Sheila Johnson's Washington Mystics, Michael Alter's Chicago Sky, and the Mohegan Tribe's Connecticut Sun as independently owned WNRA franchises

Seven women serve as owners of WNBA teams: Dr. Sheila Johnson (Washington Mystics); Kathy Goodman and Carla Christofferson (Los Angeles Sparks); Kathy Betty (Atlanta); and Anne Levinson, Ginny Gilder, Lisa Brummel and Dawn Trudeau (Seattle Storm). An eighth, musical artist Michelle Williams, formerly of "Destiny's Child," is a minority owner of the Chicago Sky.

Johnson, a co-founder of Black Entertainment Television, became the WNBA's first African-American female owner on May 24, 2005 when she joined Ted Leonsis' Lincoln Holdings LLC, which in turn purchased the Washington Mystics from Washington Wizards' owner Abe Pollin.

KEY HIGHLIGHTS: Diana Taurasi won both the 2009 WNBA MVP award and the 2009 WNBA Finals MVP award. Lisa Leslie of the Los Angeles Sparks became the first WNBA player to capture the regular-season, All-Star and Finals MVP awards during the 2001 season.

In 2008, Candace Parker became the first WNBA player to win Rookie of the Year and Most Valuable Player of the Year in the same season. The first selection in the 2008 WNBA Draft, she earned both honors after leading the league in double-doubles and rebounds per game, while also ranking second in blocks per game and fourth in points per game. She also became just the second player (Lisa Leslie), to dunk in a WNBA game.

While Diana Taurasi of the Phoenix Mercury won her first WNBA MVP award in 2009, there have been several repeat honorees. Lisa Leslie of the Los Angeles Sparks earned the award in 2006, 2001, and 2004. Leslie joined the Houston Comets' Sheryl Swoopes as the only players in WNBA history to capture MVP honors three times. Two players have won the award twice in a career: Houston's Cynthia Cooper (1997, 1998) and Seattle's Lauren Jackson (2003, 2007). The others to capture MVP honors are Yolanda Griffith (then with Sacramento in 1999) and Los Angeles' Candace Parker (2008, when she became the first rookie in league history to earn the award).

Taurasi rewrote the WNBA scoring records in 2006 when she led the league with 25.3 points per contest, became the first WNBA player to top 800 points in a single season (860), and the single-season mark for three-point field-goals (121) and the single-game mark for points (47, a number later equaled by the Storm's Lauren Jackson in 2007).

There is only one player who has reached 6,000 points in her WNBA career. Lisa Leslie, who retired following the 2009 season, ranks at the top of the WNBA's all-time scoring leaders with 6,263 points. The players who have passed the 5,000 point plateau are Tina Thompson, Katie Smith, and Lauren Jackson.

Lauren Jackson became the youngest (26 years, 77 days) and fastest (209 games) to score her 4,000th career point on July 27, 2007. However, that record was broken when Diana Taurasi reached the same milestone on July 27, 2009 in just 197 games.

Sheryl Swoopes, who earned MVP and Defensive Player of the Year honors in 2000 and 2002, made WNBA history with the league's first triple-double (14 points, 15 rebounds, 10 assists) vs. the Detroit Shock on July 27, 1999.

WNBA CARES: Through the WNBA Cares initiative, the league is deeply committed to creating programs that improve the quality of life for all people, with a special emphasis on promoting a healthy lifestyle and positive body image, breast health awareness, youth and family development, and education. WNBA teams and players donate countless dollars and hours each year through league programs including Breast Health Awareness, WNBA Green Week, Go Red For Women, WNBA Fit, and Read to Achieve.

WNBA PR CONTACTS

EASTERN CONFERENCE

ATLANTA DREAM

225 Peachtree St NE, Suite 2400 Atlanta, GA 30303 Contact: Tonya Alleyne tonya.alleyne@atlantadream.net 678-510-7397 (office) 404-965-2984 (office fax) 404-693-5181 (cell)

CHICAGO SKY

20 W. Kinzie Street, Suite 1010 Chicago, IL 60654 Contact: Matt Kurnick mkurnick@chicagosky.net 312-994-5984 (office) 312-828-9979 (office fax) 847-338-3424 (cell)

CONNECTICUT SUN

1 Mohegan Sun Boulevard Uncasville, CT 06382 Contact: Bill Tavares btavares@connecticutsun.com 860-862-4073 (office) 860-862-4010 (office fax) 860-961-0240 (cell)

INDIANA FEVER

One Conseco Court 125 S. Pennsylvania St. Indianapolis, IN 46204 Contact: Kevin Messenger kmessenger@pacers.com 317-917-2844 (office) 317-917-2799 (office fax) 317-370-3437 (cell)

NEW YORK LIBERTY

Two Pennsylvania Plaza, 14th Floor New York, NY 10121 Contact: Casey Sherman casey.sherman@thegarden.com 212-465-6208 (office) 212-465-6250 (office fax) 201-294-1550 (cell)

WASHINGTON MYSTICS

601 F Street NW - 3rd Floor Washington. DC, 20004 Contact: Ketsia Colimon Email: kcolimon@washmystics.com 202-527-7535 (office) 571-235-6305 (cell)

WESTERN CONFERENCE

LOS ANGELES SPARKS

888 S. Figueroa St., Suite 2010 Los Angeles, CA 90017 Contact: Alayne Ingram aingram@la-sparks.com 213-929-1313 (office) 818-585-0579 (cell) 213-929-1325 (office fax)

MINNESOTA LYNX

Target Center

600 First Avenue North Minneapolis, MN 55403 Contact: Aaron Seehusen Email: seehusen@lynxbasketball.com 612-673-1602 (office) 612-673-8367 (office fax) 763-350-5550 (cell)

PHOENIX MERCURY

US Airways Arena 201 E. Jefferson Phoenix, AZ 85004 Contact: Eric Barkyoumb ebarkyoumb@phoenixmercury.com 602-514-8344 (office) 602-379-7540 (office fax) 480-209-7993 (cell)

SAN ANTONIO SILVER STARS

One AT&T Center San Antonio, TX 78219 Contact: Rachel Askin Email: raskin@attcenter.com 210-444-5738 (office) 210-444-5699 (office fax)

SEATTLE STORM

3421 Thorndyke Ave. W. Seattle, WA 98119 Contact: Jennifer Carroll jcarroll@stormbasketball.com 206-272-2706 (office) 206-272-2705 (office fax) 206-226-5237 (cell)

TULSA SHOCK

Williams Center Tower One One West Third Street, Suite 1100 Tulsa, OK 74103 Contact: Pardeep Toor 918-949-9700

WNBA COMMUNICATIONS

Women's National Basketball Association 645 Fifth Avenue, 14th Floor New York, NY 10022 212-407-8044 (office fax)

CHRIS WALLACE

Senior Director, Communications cwallace@nba.com 212-407-8095 (office) 973-652-9604 (cell)

RON HOWARD

Director, Communications rhoward@nba.com 212-407-8641 (office) 917-574-7114 (cell)

DINA SKOKOS

Senior Manager, Marketing Communications dskokos@nba.com 212-407-8840 (office) 917-733-8316 (cell)

KAREN KASE

Senior Manager, Basketball Communications kkase@nba.com 212-407-8022 (office) 704-756-9223 (cell)

SAMANTHA TAGER

Assistant, Communications tager@nba.com 212-407-8358 (office) 914-882-1471 (cell)

PETER AXTMAN

Assistant, Communications paxtman@nba.com 212-407-8542 (office) 781-454-6556 (cell)

2009 WNBA FINAL STANDINGS

| EASTERN CONFERENCE | | | | | | | | |
|--------------------|----|----|------|----|------|------|---------|--------|
| | W | L | PCT | GB | HOME | ROAD | LAST-10 | STREAK |
| Indiana | 22 | 12 | .647 | - | 14-3 | 8-9 | 3-7 | Lost 2 |
| Atlanta | 18 | 16 | .529 | 4 | 12-5 | 6-11 | 5-5 | Lost 1 |
| Detroit | 18 | 16 | .529 | 4 | 11-6 | 7-10 | 8-2 | Won 2 |
| Chicago | 16 | 18 | .471 | 6 | 12-5 | 4-13 | 4-6 | Lost 1 |
| Connecticut | 16 | 18 | .471 | 6 | 12-5 | 4-13 | 3-7 | Won 1 |
| Washington | 16 | 18 | .471 | 6 | 11-6 | 5-12 | 4-6 | Lost 1 |
| New York | 13 | 21 | .382 | 9 | 8-9 | 5-12 | 4-6 | Won 1 |
| WESTERN CONFERENCE | | | | | | | | |
| | W | L | PCT | GB | HOME | ROAD | LAST-10 | STREAK |
| Phoenix | 23 | 11 | .676 | - | 12-5 | 11-6 | 6-4 | Lost 1 |
| Seattle | 20 | 14 | .588 | 3 | 13-4 | 7-10 | 7-3 | Won 1 |
| Los Angeles | 18 | 16 | .529 | 5 | 11-6 | 7-10 | 7-3 | Won 3 |
| San Antonio | 15 | 19 | .441 | 8 | 10-7 | 5-12 | 4-6 | Lost 1 |
| Minnesota | 14 | 20 | .412 | 9 | 9-8 | 5-12 | 3-7 | Lost 2 |
| Sacramento | 12 | 22 | .353 | 11 | 7-10 | 5-12 | 5-5 | Won 1 |

2009 WNBA TEAM WINS VS. OPPONENT

| EASTE | RN CON | FERE | NCE | | | | | | | | | | | | | | | | |
|-------|--------|-------|-----|-----|-----|----|-----|----|-----|-----|----|-----|-----|----|----|------|----|-------|--------|
| | ATL | CHI | CT | DET | IND | LA | MIN | NY | PHO | SAC | SA | SEA | WAS | W | L | PCT | GB | Games | Streak |
| IND | 2 | 3 | 2 | 3 | | 1 | 1 | 3 | 1 | 0 | 1 | 1 | 4 | 22 | 12 | .647 | - | 3-7 | Lost 2 |
| ATL | | 0 | 3 | 3 | 1 | 1 | 1 | 1 | 1 | 2 | 2 | 1 | 2 | 18 | 16 | .529 | 4 | 5-5 | Lost 1 |
| DET | 1 | 4 | 2 | | 1 | 1 | 1 | 2 | 1 | 2 | 1 | 1 | 1 | 18 | 16 | .529 | 4 | 8-2 | Won 2 |
| CHI | 3 | | 2 | 0 | 1 | 1 | 1 | 2 | 0 | 1 | 1 | 2 | 2 | 16 | 18 | .471 | 6 | 4-6 | Lost 1 |
| CT | 1 | 1 | | 2 | 2 | 1 | 1 | 3 | 0 | 1 | 2 | 1 | 1 | 16 | 18 | .471 | 6 | 3-7 | Won 1 |
| WAS | 2 | 2 | 2 | 2 | 0 | 1 | 1 | 2 | 1 | 1 | 1 | 1 | | 16 | 18 | .471 | 6 | 4-6 | Lost 1 |
| NY | 3 | 2 | 1 | 1 | 0 | 1 | 1 | | 0 | 1 | 1 | 0 | 2 | 13 | 21 | .382 | 9 | 4-6 | Won 1 |
| | | | | | | | | | | | | | | | | | | | |
| WESTE | RN CON | IFERE | NCE | | | | | | | | | | | | | | | | |
| | ATL | СНІ | CT | DET | IND | LA | MIN | NY | РНО | SAC | SA | SEA | WAS | W | L | PCT | GB | Games | Streak |
| PHO | 1 | 2 | 2 | 1 | 1 | 3 | 2 | 2 | | 3 | 2 | 3 | 1 | 23 | 11 | .676 | - | 6-4 | Lost 1 |
| SEA | 1 | 0 | 1 | 1 | 1 | 2 | 3 | 2 | 1 | 4 | 3 | | 1 | 20 | 14 | .588 | 3 | 7-3 | Won 1 |
| LA | 1 | 1 | 1 | 1 | 1 | | 3 | 1 | 1 | 3 | 2 | 2 | 1 | 18 | 16 | .529 | 5 | 7-3 | Won 3 |
| SA | 0 | 1 | 0 | 1 | 1 | 2 | 3 | 1 | 2 | 2 | | 1 | 1 | 15 | 19 | .441 | 8 | 4-6 | Lost 1 |
| MIN | 1 | 1 | 1 | 1 | 1 | 1 | | 1 | 2 | 2 | 1 | 1 | 1 | 14 | 20 | .412 | 9 | 3-7 | Lost 2 |
| SAC | 0 | 1 | 1 | 0 | 2 | 1 | 2 | 1 | 1 | | 2 | 0 | 1 | 12 | 22 | .353 | 11 | 5-5 | Won 1 |

2009 WNBA STAT LEADERS

| SCORING AVERAGE | G | FG | FT | PTS | AVG |
|--|--|-----|---|-----|---|
| | | | | | |
| Taurasi, Pho. | 31 | 200 | 152 | 631 | 20.4 |
| Hammon, S.A. | 31 | 200 | 128 | 604 | 19.5 |
| Jackson, Sea. | 26 | 168 | 114 | 499 | 19.2 |
| Pondexter, Pho. | 34 | 236 | 133 | 648 | 19.1 |
| Young, S.A. | 33 | 219 | 145 | 600 | 18.2 |
| Douglas, Ind. | 31 | 188 | 105 | 547 | 17.6 |
| Nolan, Det. | 33 | 214 | 91 | 559 | 16.9 |
| | | | | | |
| Powell, Sac. | 34 | 198 | 94 | 567 | 16.7 |
| Christon, N.Y. | 32 | 154 | 128 | 514 | 16.1 |
| Beard, Was. | 31 | 188 | 84 | 492 | 15.9 |
| Dupree, Chi. | 34 | 204 | 102 | 534 | 15.7 |
| Catchings, Ind. | 34 | 157 | 158 | 512 | 15.1 |
| Castro Marques, Atl. | 34 | 184 | 71 | 488 | 14.4 |
| Holdsclaw, Atl. | 25 | 132 | 78 | 348 | 13.9 |
| Smith, Det. | 27 | 128 | 56 | 369 | 13.7 |
| Gruda, Ct. | 26 | 151 | 48 | 350 | 13.5 |
| Perkins, Chi. | 34 | 158 | 104 | 450 | 13.2 |
| Anosike, Min. | 30 | 130 | 135 | 396 | 13.2 |
| | | | | | |
| Parker, L.A. | 25 | 131 | 61 | 328 | 13.1 |
| Wiggins, Min. | 34 | 135 | 134 | 446 | 13.1 |
| FIELD GOAL PCT. | FG | | FGA | | PCT |
| Fowles, Chi. | 103 | | 172 | | .599 |
| Langhorne, Was. | 163 | | 284 | | .574 |
| Willingham, Pho. | 136 | | 255 | | .533 |
| de Souza, Atl. | | | | | |
| | 170 | | 322 | | .528 |
| Braxton, Det. | 106 | | 201 | | .527 |
| Leslie, L.A. | 144 | | 278 | | .518 |
| Lyttle, Atl. | 184 | | 363 | | .507 |
| McCarville, N.Y. | 151 | | 301 | | .502 |
| McWilliams, Det. | 139 | | 283 | | .491 |
| Anosike, Min. | 130 | | 265 | | .491 |
| | | | | | |
| ASSISTS PER GAME | G | | AST | | AVG |
| ASSISTS PER GAME Bird, Sea. | _ | | AST 179 | | AVG 5.8 |
| Bird, Sea. | 31 | | 179 | | 5.8 |
| Bird, Sea. Penicheiro, Sac. | 31 30 | | 179 155 | | 5.8 5.2 |
| Bird, Sea. Penicheiro, Sac. Hammon, S.A. | 31 30 31 | | 179 155 156 | | 5.8 5.2 5.0 |
| Bird, Sea. Penicheiro, Sac. Hammon, S.A. Pondexter, Pho. | 31 30 31 34 | | 179 155 156 171 | | 5.8 5.2 5.0 5.0 |
| Bird, Sea. Penicheiro, Sac. Hammon, S.A. Pondexter, Pho. Johnson, Pho. | 31 30 31 34 34 | | 179 155 156 171 157 | | 5.8 5.2 5.0 5.0 4.6 |
| Bird, Sea. Penicheiro, Sac. Hammon, S.A. Pondexter, Pho. Johnson, Pho. Whalen, Ct. | 31 30 31 34 34 34 | | 179 155 156 171 157 156 | | 5.8 5.2 5.0 5.0 4.6 4.6 |
| Bird, Sea. Penicheiro, Sac. Hammon, S.A. Pondexter, Pho. Johnson, Pho. Whalen, Ct. Harding, Was. | 31 30 31 34 34 34 34 | | 179 155 156 171 157 156 154 | | 5.8 5.2 5.0 5.0 4.6 4.6 4.5 |
| Bird, Sea. Penicheiro, Sac. Hammon, S.A. Pondexter, Pho. Johnson, Pho. Whalen, Ct. Harding, Was. Moore, N.Y. | 31 30 31 34 34 34 34 34 | | 179 155 156 171 157 156 154 133 | | 5.8 5.2 5.0 5.0 4.6 4.6 4.5 3.9 |
| Bird, Sea. Penicheiro, Sac. Hammon, S.A. Pondexter, Pho. Johnson, Pho. Whalen, Ct. Harding, Was. Moore, N.Y. Wright, Sea. | 31 30 31 34 34 34 34 | | 179 155 156 171 157 156 154 | | 5.8 5.2 5.0 5.0 4.6 4.6 4.5 |
| Bird, Sea. Penicheiro, Sac. Hammon, S.A. Pondexter, Pho. Johnson, Pho. Whalen, Ct. Harding, Was. Moore, N.Y. | 31 30 31 34 34 34 34 34 | | 179 155 156 171 157 156 154 133 | | 5.8 5.2 5.0 5.0 4.6 4.6 4.5 3.9 |
| Bird, Sea. Penicheiro, Sac. Hammon, S.A. Pondexter, Pho. Johnson, Pho. Whalen, Ct. Harding, Was. Moore, N.Y. Wright, Sea. | 31 30 31 34 34 34 34 34 34 33 | | 179 155 156 171 157 156 154 133 129 | | 5.8 5.2 5.0 5.0 4.6 4.6 4.5 3.9 3.9 |
| Bird, Sea. Penicheiro, Sac. Hammon, S.A. Pondexter, Pho. Johnson, Pho. Whalen, Ct. Harding, Was. Moore, N.Y. Wright, Sea. Lehning, Atl. | 31 30 31 34 34 34 34 34 34 33 | | 179 155 156 171 157 156 154 133 129 127 | | 5.8 5.2 5.0 5.0 4.6 4.6 4.5 3.9 3.9 3.7 |
| Bird, Sea. Penicheiro, Sac. Hammon, S.A. Pondexter, Pho. Johnson, Pho. Whalen, Ct. Harding, Was. Moore, N.Y. Wright, Sea. Lehning, Atl. Taurasi, Pho. Nolan, Det. | 31 30 31 34 34 34 34 34 33 34 | | 179 155 156 171 157 156 154 133 129 127 109 | | 5.8 5.2 5.0 5.0 4.6 4.5 3.9 3.9 3.7 3.5 |
| Bird, Sea. Penicheiro, Sac. Hammon, S.A. Pondexter, Pho. Johnson, Pho. Whalen, Ct. Harding, Was. Moore, N.Y. Wright, Sea. Lehning, Atl. Taurasi, Pho. | 31 30 31 34 34 34 34 33 34 31 33 | | 179 155 156 171 157 156 154 133 129 127 109 116 | | 5.8 5.2 5.0 5.0 4.6 4.5 3.9 3.9 3.7 3.5 3.5 |
| Bird, Sea. Penicheiro, Sac. Hammon, S.A. Pondexter, Pho. Johnson, Pho. Whalen, Ct. Harding, Was. Moore, N.Y. Wright, Sea. Lehning, Atl. Taurasi, Pho. Nolan, Det. Quinn, L.A. Canty, Chi. | 31 30 31 34 34 34 34 34 33 34 31 33 34 34 | | 179 155 156 171 157 156 154 133 129 127 109 116 118 109 | | 5.8 5.2 5.0 5.0 4.6 4.5 3.9 3.7 3.5 3.5 3.5 3.5 |
| Bird, Sea. Penicheiro, Sac. Hammon, S.A. Pondexter, Pho. Johnson, Pho. Whalen, Ct. Harding, Was. Moore, N.Y. Wright, Sea. Lehning, Atl. Taurasi, Pho. Nolan, Det. Quinn, L.A. Canty, Chi. Catchings, Ind. | 31 30 31 34 34 34 34 34 33 34 31 33 34 34 34 | | 179 155 156 171 157 156 154 133 129 127 109 116 118 109 107 | | 5.8 5.2 5.0 5.0 4.6 4.5 3.9 3.9 3.7 3.5 3.5 3.5 3.2 3.1 |
| Bird, Sea. Penicheiro, Sac. Hammon, S.A. Pondexter, Pho. Johnson, Pho. Whalen, Ct. Harding, Was. Moore, N.Y. Wright, Sea. Lehning, Atl. Taurasi, Pho. Nolan, Det. Quinn, L.A. Canty, Chi. Catchings, Ind. Darling, S.A. | 31 30 31 34 34 34 34 33 34 31 33 34 34 34 34 34 34 | | 179 155 156 171 157 156 154 133 129 127 109 116 118 109 107 100 | | 5.8 5.2 5.0 5.0 4.6 4.5 3.9 3.7 3.5 3.5 3.5 3.5 3.2 3.1 2.9 |
| Bird, Sea. Penicheiro, Sac. Hammon, S.A. Pondexter, Pho. Johnson, Pho. Whalen, Ct. Harding, Was. Moore, N.Y. Wright, Sea. Lehning, Atl. Taurasi, Pho. Nolan, Det. Quinn, L.A. Canty, Chi. Catchings, Ind. Darling, S.A. Perkins, Chi. | 31 30 31 34 34 34 34 33 34 31 33 34 34 34 34 34 34 34 34 | | 179 155 156 171 157 156 154 133 129 127 109 116 118 109 107 100 100 | | 5.8 5.2 5.0 5.0 4.6 4.5 3.9 3.9 3.7 3.5 3.5 3.5 3.2 3.1 2.9 2.9 |
| Bird, Sea. Penicheiro, Sac. Hammon, S.A. Pondexter, Pho. Johnson, Pho. Whalen, Ct. Harding, Was. Moore, N.Y. Wright, Sea. Lehning, Atl. Taurasi, Pho. Nolan, Det. Quinn, L.A. Canty, Chi. Catchings, Ind. Darling, S.A. Perkins, Chi. McWilliams, Det. | 31 30 31 34 34 34 34 33 34 31 33 34 34 34 34 34 34 34 34 34 | | 179 155 156 171 157 156 154 133 129 127 109 116 118 109 107 100 100 98 | | 5.8 5.2 5.0 5.0 4.6 4.5 3.9 3.9 3.7 3.5 3.5 3.5 3.2 3.1 2.9 2.9 |
| Bird, Sea. Penicheiro, Sac. Hammon, S.A. Pondexter, Pho. Johnson, Pho. Whalen, Ct. Harding, Was. Moore, N.Y. Wright, Sea. Lehning, Atl. Taurasi, Pho. Nolan, Det. Quinn, L.A. Canty, Chi. Catchings, Ind. Darling, S.A. Perkins, Chi. McWilliams, Det. Bevilaqua, Ind. | 31 30 31 34 34 34 34 33 34 31 33 34 34 34 34 34 34 34 34 34 34 34 34 | | 179 155 156 171 157 156 154 133 129 127 109 116 118 109 107 100 100 98 97 | | 5.8 5.2 5.0 5.0 4.6 4.5 3.9 3.9 3.7 3.5 3.5 3.5 3.2 2.9 2.9 2.9 |
| Bird, Sea. Penicheiro, Sac. Hammon, S.A. Pondexter, Pho. Johnson, Pho. Whalen, Ct. Harding, Was. Moore, N.Y. Wright, Sea. Lehning, Atl. Taurasi, Pho. Nolan, Det. Quinn, L.A. Canty, Chi. Catchings, Ind. Darling, S.A. Perkins, Chi. McWilliams, Det. Bevilaqua, Ind. Smith, Det. | 31 30 31 34 34 34 34 33 34 31 33 34 34 34 34 34 34 34 34 34 34 37 | | 179 155 156 171 157 156 154 133 129 127 109 116 118 109 107 100 100 98 97 76 | | 5.8 5.2 5.0 4.6 4.6 4.5 3.9 3.9 3.7 3.5 3.5 3.5 3.2 2.9 2.9 2.9 2.8 |
| Bird, Sea. Penicheiro, Sac. Hammon, S.A. Pondexter, Pho. Johnson, Pho. Whalen, Ct. Harding, Was. Moore, N.Y. Wright, Sea. Lehning, Atl. Taurasi, Pho. Nolan, Det. Quinn, L.A. Canty, Chi. Catchings, Ind. Darling, S.A. Perkins, Chi. McWilliams, Det. Bevilaqua, Ind. Smith, Det. | 31 30 31 34 34 34 33 34 31 33 34 34 34 34 34 34 34 34 37 37 38 38 38 38 38 38 38 38 38 38 38 38 38 | | 179 155 156 171 157 156 154 133 129 127 109 116 118 109 107 100 100 98 97 76 | | 5.8 5.2 5.0 5.0 4.6 4.5 3.9 3.9 3.7 3.5 3.5 3.5 3.2 2.9 2.9 2.9 2.9 2.8 |
| Bird, Sea. Penicheiro, Sac. Hammon, S.A. Pondexter, Pho. Johnson, Pho. Whalen, Ct. Harding, Was. Moore, N.Y. Wright, Sea. Lehning, Atl. Taurasi, Pho. Nolan, Det. Quinn, L.A. Canty, Chi. Catchings, Ind. Darling, S.A. Perkins, Chi. McWilliams, Det. Bevilaqua, Ind. Smith, Det. 3-PT FIELD GOAL PCT. T. Smith, Pho. | 31 30 31 34 34 34 33 34 31 33 34 34 34 34 34 34 34 34 34 34 34 34 | | 179 155 156 171 157 156 154 133 129 127 109 116 118 109 107 100 100 98 97 76 3GA | | 5.8 5.2 5.0 5.0 4.6 4.5 3.9 3.9 3.7 3.5 3.5 3.5 3.2 3.1 2.9 2.9 2.9 2.9 2.8 |
| Bird, Sea. Penicheiro, Sac. Hammon, S.A. Pondexter, Pho. Johnson, Pho. Whalen, Ct. Harding, Was. Moore, N.Y. Wright, Sea. Lehning, Atl. Taurasi, Pho. Nolan, Det. Quinn, L.A. Canty, Chi. Catchings, Ind. Darling, S.A. Perkins, Chi. McWilliams, Det. Bevilaqua, Ind. Smith, Det. T. Smith, Pho. Toliver, Chi. | 31 30 31 34 34 34 33 34 31 33 34 34 34 34 34 34 34 34 34 34 34 34 | | 179 155 156 171 157 156 154 133 129 127 109 116 118 109 107 100 100 98 97 76 3GA 93 90 | | 5.8 5.2 5.0 5.0 4.6 4.5 3.9 3.7 3.5 3.5 3.5 3.2 3.1 2.9 2.9 2.9 2.9 2.9 2.8 |
| Bird, Sea. Penicheiro, Sac. Hammon, S.A. Pondexter, Pho. Johnson, Pho. Whalen, Ct. Harding, Was. Moore, N.Y. Wright, Sea. Lehning, Atl. Taurasi, Pho. Nolan, Det. Quinn, L.A. Canty, Chi. Catchings, Ind. Darling, S.A. Perkins, Chi. McWilliams, Det. Bevilaqua, Ind. Smith, Det. T. Smith, Pho. Toliver, Chi. Smith, Det. | 31 30 31 34 34 34 33 34 31 33 34 34 34 34 34 34 34 34 34 34 34 37 37 38 38 38 38 38 38 38 38 38 38 38 38 38 | | 179 155 156 171 157 156 154 133 129 127 109 116 118 109 107 100 100 98 97 76 3GA 93 90 132 | | 5.8 5.2 5.0 5.0 4.6 4.5 3.9 3.7 3.5 3.5 3.5 3.2 3.1 2.9 2.9 2.9 2.9 2.9 2.8 PCT .452 .444 .432 |
| Bird, Sea. Penicheiro, Sac. Hammon, S.A. Pondexter, Pho. Johnson, Pho. Whalen, Ct. Harding, Was. Moore, N.Y. Wright, Sea. Lehning, Atl. Taurasi, Pho. Nolan, Det. Quinn, L.A. Canty, Chi. Catchings, Ind. Darling, S.A. Perkins, Chi. McWilliams, Det. Bevilaqua, Ind. Smith, Det. T. Smith, Pho. Toliver, Chi. Smith, Det. Jackson, Sea. | 31 30 31 34 34 34 34 33 34 31 33 34 34 34 34 34 34 34 34 34 34 34 34 | | 179 155 156 171 157 156 154 133 129 127 109 116 118 109 107 100 100 98 97 76 3GA 93 90 132 114 | | 5.8 5.2 5.0 5.0 4.6 4.5 3.9 3.7 3.5 3.5 3.5 3.2 3.1 2.9 2.9 2.9 2.9 2.8 PCT .452 .444 .432 |
| Bird, Sea. Penicheiro, Sac. Hammon, S.A. Pondexter, Pho. Johnson, Pho. Whalen, Ct. Harding, Was. Moore, N.Y. Wright, Sea. Lehning, Atl. Taurasi, Pho. Nolan, Det. Quinn, L.A. Canty, Chi. Catchings, Ind. Darling, S.A. Perkins, Chi. McWilliams, Det. Bevilaqua, Ind. Smith, Det. T. Smith, Pho. Toliver, Chi. Smith, Det. | 31 30 31 34 34 34 33 34 31 33 34 34 34 34 34 34 34 34 34 34 34 37 37 38 38 38 38 38 38 38 38 38 38 38 38 38 | | 179 155 156 171 157 156 154 133 129 127 109 116 118 109 107 100 100 98 97 76 3GA 93 90 132 | | 5.8 5.2 5.0 5.0 4.6 4.5 3.9 3.7 3.5 3.5 3.5 3.2 3.1 2.9 2.9 2.9 2.9 2.9 2.8 PCT .452 .444 .432 |
| Bird, Sea. Penicheiro, Sac. Hammon, S.A. Pondexter, Pho. Johnson, Pho. Whalen, Ct. Harding, Was. Moore, N.Y. Wright, Sea. Lehning, Atl. Taurasi, Pho. Nolan, Det. Quinn, L.A. Canty, Chi. Catchings, Ind. Darling, S.A. Perkins, Chi. McWilliams, Det. Bevilaqua, Ind. Smith, Det. T. Smith, Pho. Toliver, Chi. Smith, Det. Jackson, Sea. | 31 30 31 34 34 34 34 33 34 31 33 34 34 34 34 34 34 34 34 34 34 34 34 | | 179 155 156 171 157 156 154 133 129 127 109 116 118 109 107 100 100 98 97 76 3GA 93 90 132 114 | | 5.8 5.2 5.0 5.0 4.6 4.5 3.9 3.7 3.5 3.5 3.5 3.2 3.1 2.9 2.9 2.9 2.9 2.8 PCT .452 .444 .432 |
| Bird, Sea. Penicheiro, Sac. Hammon, S.A. Pondexter, Pho. Johnson, Pho. Whalen, Ct. Harding, Was. Moore, N.Y. Wright, Sea. Lehning, Atl. Taurasi, Pho. Nolan, Det. Quinn, L.A. Canty, Chi. Catchings, Ind. Darling, S.A. Perkins, Chi. McWilliams, Det. Bevilaqua, Ind. Smith, Det. T. Smith, Pho. Toliver, Chi. Smith, Det. Jackson, Sea. Kraayeveld, N.Y. | 31 30 31 34 34 34 33 34 31 33 34 34 34 34 34 34 34 34 34 34 34 34 | | 179 155 156 171 157 156 154 133 129 127 109 116 118 109 107 100 98 97 76 3GA 93 90 132 114 144 | | 5.8 5.2 5.0 4.6 4.6 4.5 3.9 3.7 3.5 3.5 3.5 3.2 3.1 2.9 2.9 2.9 2.9 2.8 PCT .452 .444 .432 .430 .417 |
| Bird, Sea. Penicheiro, Sac. Hammon, S.A. Pondexter, Pho. Johnson, Pho. Whalen, Ct. Harding, Was. Moore, N.Y. Wright, Sea. Lehning, Atl. Taurasi, Pho. Nolan, Det. Quinn, L.A. Canty, Chi. Catchings, Ind. Darling, S.A. Perkins, Chi. McWilliams, Det. Bevilaqua, Ind. Smith, Det. T. Smith, Pho. Toliver, Chi. Smith, Det. Jackson, Sea. Kraayeveld, N.Y. Johnson, Pho. | 31 30 31 34 34 34 34 33 34 31 33 34 34 34 34 34 34 34 37 37 37 38 38 38 38 38 38 38 38 38 38 38 38 38 | | 179 155 156 171 157 156 154 133 129 127 109 116 118 109 107 100 100 98 97 76 3GA 93 90 132 114 144 87 | | 5.8 5.2 5.0 4.6 4.6 4.5 3.9 3.9 3.7 3.5 3.5 3.2 3.1 2.9 2.9 2.9 2.9 2.9 2.8 PCT .452 .444 .432 .430 .417 .414 |
| Bird, Sea. Penicheiro, Sac. Hammon, S.A. Pondexter, Pho. Johnson, Pho. Whalen, Ct. Harding, Was. Moore, N.Y. Wright, Sea. Lehning, Atl. Taurasi, Pho. Nolan, Det. Quinn, L.A. Canty, Chi. Catchings, Ind. Darling, S.A. Perkins, Chi. McWilliams, Det. Bevilaqua, Ind. Smith, Det. T. Smith, Pho. Toliver, Chi. Smith, Det. Jackson, Sea. Kraayeveld, N.Y. Johnson, Pho. Taurasi, Pho. | 31 30 31 34 34 34 33 34 31 33 34 34 34 34 34 34 34 34 37 37 49 60 36 79 | | 179 155 156 171 157 156 154 133 129 127 109 116 118 109 107 100 100 98 97 76 3GA 93 90 132 114 144 87 194 | | 5.8 5.2 5.0 4.6 4.6 4.5 3.9 3.9 3.7 3.5 3.5 3.2 3.1 2.9 2.9 2.9 2.9 2.9 2.9 2.9 4.5 4.6 4.1 4.5 4.5 4.5 4.5 4.5 4.5 4.5 4.5 |
| Bird, Sea. Penicheiro, Sac. Hammon, S.A. Pondexter, Pho. Johnson, Pho. Whalen, Ct. Harding, Was. Moore, N.Y. Wright, Sea. Lehning, Atl. Taurasi, Pho. Nolan, Det. Quinn, L.A. Canty, Chi. Catchings, Ind. Darling, S.A. Perkins, Chi. McWilliams, Det. Bevilaqua, Ind. Smith, Det. J. Smith, Pho. Toliver, Chi. Smith, Pho. Toliver, Chi. Smith, Det. Jackson, Sea. Kraayeveld, N.Y. Johnson, Pho. Taurasi, Pho. Thorn, Chi. | 31 30 31 34 34 34 33 34 31 33 34 34 34 34 34 34 34 34 37 42 40 57 49 60 36 79 37 | | 179 155 156 171 157 156 154 133 129 127 109 116 118 109 107 100 100 98 97 76 3GA 93 90 132 114 144 87 194 92 | | 5.8 5.2 5.0 4.6 4.6 4.5 3.9 3.9 3.7 3.5 3.5 3.2 3.1 2.9 2.9 2.9 2.9 2.9 2.9 2.9 2.9 |

| REBOUNDS PER GAME | G | OFF | DEF | TOT | AVG |
|---|----------------------------|----------|------------------------------|------------|------------------------------|
| Parker, L.A. | 25 | 60 | 184 | 244 | 9.8 |
| de Souza, Atl. | 34 | 119 | 190 | 309 | 9.1 |
| Dupree, Chi. | 34 | 76 | 192 | 268 | 7.9 |
| Langhorne, Was. | 34 | 101 | 167 | 268 | 7.9 |
| Lyttle, Atl. | 34 | 72 | 182 | 254 | 7.5 |
| Ford, Det. | 29 | 71 | 144 | 215 | 7.4 |
| Anosike, Min. | 30 | 73 | 149 | 222 | 7.4 |
| Catchings, Ind. Brunson, Sac. | 34 27 | 86 67 | 159 123 | 245 190 | 7.2 7.0 |
| Jackson, Sea. | 26 | 48 | 134 | 182 | 7.0 |
| Cash, Sea. | 32 | 62 | 152 | 214 | 6.7 |
| McWilliams, Det. | 34 | 65 | 160 | 225 | 6.6 |
| Little, Sea. | 34 | 75 | 147 | 222 | 6.5 |
| Young, S.A. | 33 | 69 | 146 | 215 | 6.5 |
| Gruda, Ct. | 26 | 66 | 99 | 165 | 6.3 |
| Braxton, Det. | 28 | 66 | 101 | 167 | 6.0 |
| Powell, Sac. | 34 | 51 | 149 | 200 | 5.9 |
| Hoffman, Ind. | 34 | 56 | 143 | 199 | 5.9 |
| Thompson, L.A. | 34 | 46 | 153 | 199 | 5.9 |
| Sutton-Brown, Ind. | 27 | 44 | 114 | 158 | 5.9 |
| FREE THROW PCT. | FT | | FTA | | PCT |
| Powell, Sac. | 94 | | 96 | | .979 |
| Smith, Det. | 56 | | 61 | | .918 |
| Wright, Sea. | 96 | | 106 | | .906 |
| Hammon, S.A. | 128 | | 142 | | .901 |
| Hoffman, Ind. | 69 | | 77 | | .896 |
| Taurasi, Pho. | 152 | | 170 | | .894 |
| Lennox, L.A. | 59 | | 66 | | .894 |
| Wiggins, Min. | 134 | | 150 | | .893 |
| Whalen, Ct. | 115 | | 129 | | .891 |
| Pondexter, Pho. | 133 | | 151 | | .881 |
| STEALS PER GAME Catchings, Ind. | G 34 | | STL 99 | | AVG 2.91 |
| Anosike, Min. | 30 | | 99 81 | | 2.91 |
| Beard, Was. | 31 | | 72 | | 2.70 |
| McCoughtry, Atl. | 34 | | 7 <u>2</u> 74 | | 2.18 |
| Perkins, Chi. | 34 | | 73 | | 2.15 |
| Lyttle, Atl. | 34 | | 68 | | 2.00 |
| Moore, N.Y. | 34 | | 66 | | 1.94 |
| Bevilagua, Ind. | 34 | | 62 | | 1.82 |
| Douglas, Ind. | 31 | | 56 | | 1.81 |
| Hoffman, Ind. | 34 | | 57 | | 1.68 |
| BLOCKS PER GAME | G | | BLK | | AVG |
| Parker, L.A. | 25 | | 53 | | 2.12 |
| Jackson, Sea. | 26 | | 45 | | 1.73 |
| T. Smith, Pho. | 34 | | 57 | | 1.68 |
| Gruda, Ct. | 26 | | 41 | | 1.58 |
| Sutton-Brown, Ind. | 27 | | 40 | | 1.48 |
| Fowles, Chi. | 24 | | 35 | | 1.46 |
| Riley, S.A. | 31 | | 45 | | 1.45 |
| Taurasi, Pho. | 31 | | 43 | | 1.39 |
| McCarville, N.Y. | 32 | | 44 | | 1.38 |
| de Souza, Atl. | 34 | | 44 | | 1.29 |
| MINUTES PER GAME | G | | MIN | | AVG |
| | | | | | イン ン |
| Bird, Sea. | 31 | | 1101 1194 | | 35.5 35.1 |
| Bird, Sea. Harding, Was. | 31 34 | | 1194 | | 35.1 |
| Bird, Sea. Harding, Was. Dupree, Chi. | 31 34 34 | | 1194 1186 | | 35.1 34.9 |
| Bird, Sea. Harding, Was. Dupree, Chi. Thompson, L.A. | 31 34 34 34 | | 1194 1186 1182 | | 35.1 34.9 34.8 |
| Bird, Sea. Harding, Was. Dupree, Chi. | 31 34 34 | | 1194 1186 | | 35.1 34.9 |
| Bird, Sea. Harding, Was. Dupree, Chi. Thompson, L.A. Cash, Sea. | 31 34 34 34 32 | | 1194 1186 1182 1094 | | 35.1 34.9 34.8 34.2 |

33 27 25

1113

894

815

Young, S.A. Smith, Det.

Parker, L.A.

33.7

33.1

32.6

YEAR-BY-YEAR LIBERTY VS. WNBA

| | CUR | RENT | OPPON | ENTS | | | | | | | | FORMER OPPONENTS | | | | | |
|--------|-----|------|-------|-------|-------|------|-------|-------|------|-------|-------|------------------|-------|-------|-----|-----|-------|
| Season | ATL | CHI | CT* | IND | LA | MIN | PHX | SAN^ | SEA | TUL# | WAS | CHA | CLE | HOU | MIA | POR | SAC |
| 1997 | | | | | 2-2 | | 2-2 | 2-2 | | | | 2-2 | 3-1 | 3-1 | | | 3-1 |
| 1998 | | | | | 2-1 | | 3-0 | 1-1 | | 2-2 | 4-0 | 1-3 | 1-3 | 1-2 | | | 3-0 |
| 1999 | | | 4-0 | | 1-1 | 0-2 | 1-1 | 2-0 | | 2-2 | 1-3 | 2-2 | 3-1 | 1-1 | | | 1-1 |
| 2000 | | | 2-1 | 3-0 | 0-2 | 1-0 | 1-1 | 1-0 | 1-0 | 1-2 | 1-2 | 3-0 | 2-1 | 1-1 | 2-1 | 1-0 | 0-1 |
| 2001 | | | 2-1 | 3-0 | 1-0 | 2-0 | 1-0 | 1-1 | 1-0 | 3-0 | 3-0 | 1-2 | 0-3 | 1-0 | 1-2 | 0-1 | 1-1 |
| 2002 | | | 0-3 | 2-1 | 1-1 | 0-1 | 1-0 | 1-0 | 2-0 | 2-1 | 2-1 | 2-1 | 1-2 | 1-0 | 2-1 | 1-1 | 0-1 |
| 2003 | | | 2-2 | 1-3 | 0-1 | 1-0 | 1-1 | 1-0 | 0-1 | 0-4 | 3-1 | 2-2 | 3-1 | 1-1 | | | 1-1 |
| 2004 | | | 2-2 | 1-3 | 0-2 | 1-1 | 1-1 | 2-0 | 1-1 | 2-2 | 1-3 | 4-0 | | 2-0 | | | 1-1 |
| 2005 | | | 2-2 | 1-3 | 2-0 | 1-1 | 2-0 | 1-1 | 1-1 | 1-3 | 3-1 | 2-2 | | 1-1 | | | 1-1 |
| 2006 | | 2-1 | 0-4 | 0-3 | 1-1 | 2-0 | 0-2 | 1-1 | 0-2 | 1-2 | 2-2 | 2-1 | | 0-2 | | | 0-2 |
| 2007 | | 2-2 | 2-2 | 1-3 | 1-1 | 2-0 | 1-1 | 0-2 | 0-2 | 2-2 | 3-1 | | | 1-1 | | | 1-1 |
| 2008 | 3-0 | 2-1 | 1-2 | 1-3 | 2-0 | 1-1 | 2-0 | 0-2 | 1-1 | 1-3 | 3-0 | | | 2-0 | | | 0-2 |
| 2009 | 3-1 | 2-2 | 1-3 | 0-3 | 1-1 | 1-1 | 0-2 | 1-1 | 0-2 | 1-2 | 2-2 | | | | | | 1-1 |
| TOTALS | 6-1 | 8-6 | 18-22 | 13-22 | 14-13 | 12-7 | 16-11 | 14-11 | 7-10 | 18-25 | 28-16 | 21-15 | 13-12 | 15-10 | 5-4 | 2-2 | 13-14 |

^{*} Orlando Miracle (1999-2002) ^ Utah Starzz (1997-2002) # Detroit Shock (1998-2009)



ATLANTA DREAM

225 Peachtree Street NW Peachtree Center, Suite 2400 Atlanta, GA 30303 Tel: (877) 977-7729 Fax: (678) 510-7489 www.AtlantaDream.net

| Ownership | Kathy Betty |
|--|---------------------------|
| President & Chief Operating Officer | Toby Wyman |
| General Manager/Head Coach | Marynell Meadors |
| Assistant Coaches | Fred Williams/Carol Ross |
| Director of Basketball Operations | Sue Panek |
| Head Athletic Trainer | Kim Moseley |
| Director of Media Relations | Tonya Alleyne |
| Team Colors Dream Blue, Dream Red, Dre | am Light Blue, Dream Navy |
| Arena | Philips Arena (10,160) |
| Television | TBD |
| | |

2010 Season Series Schedule

| May 23 | New York | 4:00 p.m. |
|-----------|----------|-----------|
| June 11 | New York | 7:30 p.m. |
| July 25 | Atlanta | 3:00 p.m. |
| August 13 | Atlanta | 7:00 p.m. |

| ALL-TIME REGULAR SEASON SERIES HISTORY (6-1) | | | | | | | | | | | |
|--|---------------------------|---------------------|----------------------|--|--|--|--|--|--|--|--|
| | Home | Road | | | | | | | | | |
| | 3-0 | 3-1 | | | | | | | | | |
| | | | | | | | | | | | |
| | Streak | Last Liberty Win | Last Liberty Loss | | | | | | | | |
| Overall | Lost 1 | 07/19/09 | 08/01/09 | | | | | | | | |
| Home | Won 3 | 07/19/09 | N/A | | | | | | | | |
| Road | Lost 1 | 06/21/09 | 08/01/09 | | | | | | | | |
| | Liberty | Dream | | | | | | | | | |
| High Scorer | 32, Christon, 07/19/09 | 28, Lennox, 06/11/0 | 8,09/05/08 | | | | | | | | |
| High Points | 93, 06/21/09 | 89,08/01/09 | | | | | | | | | |
| Low Points | 71,07/11/09 | 69, 07/11/09 | | | | | | | | | |
| | | | | | | | | | | | |

2009 Season Series Results (3-1)

| DATE | SITE | W/L | SCORE | LIBERTY HIGH SCORER | DREAM HIGH SCORER |
|-------|----------|-----|-------|---------------------|-------------------|
| 06/21 | Atlanta | W | 93-81 | Christon-17 | Holdsclaw-17 |
| 07/11 | New York | W | 69-71 | Christon-18 | Castro Marques-18 |
| 07/19 | New York | W | 86-89 | Christon-32 | Holdsclaw-26 |
| 08/01 | Atlanta | L | 83-89 | Christon-23 | Holdsclaw-18 |

Liberty vs. Dream

| | FIELD | GOAL | S | | 3-POINT F | G FREE T | HROWS | REBOUNI | os | | | | | | | | | | |
|------------|-------|------|---------|------|-----------|----------|--------|---------|-----|-----|-----|-----|-------|-----|----|-----|-----|------|----|
| PLAYER | G-GS | MIN | FG-FGA | PCT | 3FG-FGA | PCT | FT-FTA | PCT | OFF | DEF | TOT | AST | PF-DQ | STL | TO | BLK | PTS | AVG | HI |
| Christon | 4-4 | 135 | 23-52 | .442 | 13-30 | .433 | 31-33 | .939 | 5 | 24 | 29 | 6 | 15-0 | 4 | 8 | 8 | 90 | 22.5 | 32 |
| McCarville | 4-4 | 109 | 23-51 | .451 | 0-0 | | 11-12 | .917 | 11 | 8 | 19 | 13 | 13-0 | 9 | 16 | 7 | 57 | 14.3 | 21 |
| Carson | 4-4 | 111 | 18-40 | .450 | 3-9 | .333 | 7-8 | .875 | 5 | 8 | 13 | 8 | 8-0 | 7 | 7 | 1 | 46 | 11.5 | 17 |
| Kraayeveld | 4-3 | 94 | 13-35 | .371 | 8-21 | .381 | 8-9 | .889 | 0 | 18 | 18 | 6 | 12-0 | 1 | 13 | 2 | 42 | 10.5 | 14 |
| Moore | 4-4 | 107 | 11-23 | .478 | 5-12 | .417 | 0-1 | .000 | 3 | 14 | 17 | 23 | 10-0 | 10 | 7 | 2 | 27 | 6.8 | 14 |
| Larkins | 1-0 | 13 | 2-5 | .400 | 0-0 | | 2-2 | 1.000 | 0 | 0 | 0 | 1 | 0-0 | 0 | 1 | 1 | 6 | 6.0 | 6 |
| Jackson | 4-1 | 70 | 6-16 | .375 | 0-0 | | 9-16 | .563 | 6 | 13 | 19 | 5 | 12-0 | 5 | 7 | 1 | 21 | 5.3 | 7 |
| Battle | 4-0 | 52 | 7-13 | .538 | 2-4 | .500 | 1-2 | .500 | 3 | 5 | 8 | 3 | 8-0 | 2 | 8 | 1 | 17 | 4.3 | 14 |
| Vaughn | 4-0 | 33 | 7-14 | .500 | 0-0 | | 1-2 | .500 | 2 | 9 | 11 | 1 | 5-0 | 0 | 5 | 0 | 15 | 3.8 | 8 |
| Spencer | 3-0 | 23 | 3-5 | .600 | 1-2 | .500 | 0-0 | | 0 | 1 | 1 | 3 | 1-0 | 1 | 1 | 0 | 7 | 2.3 | 5 |
| Mitchell | 4-0 | 53 | 3-9 | .333 | 0-3 | .000 | 2-2 | 1.000 | 1 | 2 | 3 | 13 | 7-0 | 2 | 7 | 0 | 8 | 2.0 | 4 |
| LIBERTY | 4 | 800 | 116-263 | .441 | 32-81 | .395 | 72-87 | .828 | 36 | 102 | 138 | 82 | 91-0 | 41 | 83 | 23 | 336 | 84.0 | 93 |
| DREAM | 4 | 800 | 120-280 | .429 | 8-42 | .190 | 77-97 | .794 | 50 | 96 | 146 | 47 | 83-1 | 38 | 75 | 11 | 325 | 81.3 | 89 |

Dream vs. Liberty

| | FIELD | GOALS | 5 | | 3-POINT F | G FREE T | HROWS | REBOU | NDS | | | | | | | | | | |
|----------------|-------|-------|---------|-------|-----------|----------|--------|-------|-----|-----|-----|-----|-------|-----|----|-----|-----|------|----|
| PLAYER | G-GS | MIN | FG-FGA | PCT | 3FG-FGA | PCT | FT-FTA | PCT | OFF | DEF | TOT | AST | PF-DQ | STL | TO | BLK | PTS | AVG | HI |
| Castro Marques | 4-4 | 121 | 26-55 | .473 | 4-19 | .211 | 16-18 | .889 | 6 | 10 | 16 | 9 | 6-0 | 4 | 13 | 1 | 72 | 18.0 | 24 |
| Holdsclaw | 4-4 | 125 | 25-64 | .391 | 1-7 | .143 | 19-20 | .950 | 9 | 15 | 24 | 6 | 13-0 | 7 | 10 | 0 | 70 | 17.5 | 26 |
| de Souza | 4-4 | 122 | 19-32 | .594 | 0-0 | | 9-15 | .600 | 12 | 16 | 28 | 3 | 13-0 | 3 | 9 | 5 | 47 | 11.8 | 14 |
| Lyttle | 4-4 | 101 | 18-42 | .429 | 0-0 | | 10-11 | .909 | 7 | 21 | 28 | 4 | 18-1 | 7 | 9 | 2 | 46 | 11.5 | 17 |
| McCoughtry | 4-0 | 59 | 11-28 | .393 | 1-4 | .250 | 9-13 | .692 | 1 | 7 | 8 | 3 | 8-0 | 9 | 4 | 0 | 32 | 8.0 | 16 |
| Price (TOT) | 1-0 | 7 | 1-1 | 1.000 | 0-0 | | 3-4 | .750 | 0 | 1 | 1 | 1 | 0-0 | 1 | 0 | 0 | 5 | 5.0 | 5 |
| Latta | 3-0 | 45 | 3-10 | .300 | 1-4 | .250 | 7-10 | .700 | 0 | 0 | 0 | 4 | 3-0 | 2 | 4 | 0 | 14 | 4.7 | 11 |
| Lehning | 4-2 | 81 | 6-14 | .429 | 0-3 | .000 | 3-3 | 1.000 | 5 | 10 | 15 | 7 | 4-0 | 2 | 8 | 0 | 15 | 3.8 | 6 |
| Lacy | 3-0 | 31 | 4-9 | .444 | 0-1 | .000 | 2-2 | 1.000 | 4 | 0 | 4 | 1 | 6-0 | 1 | 3 | 1 | 10 | 3.3 | 6 |
| Teasley | 1-1 | 27 | 1-3 | .333 | 1-2 | .500 | 0-0 | | 0 | 2 | 2 | 5 | 1-0 | 2 | 1 | 0 | 3 | 3.0 | 3 |
| Miller | 4-1 | 32 | 4-9 | .444 | 0-1 | .000 | 1-2 | .500 | 2 | 4 | 6 | 2 | 3-0 | 1 | 4 | 1 | 9 | 2.3 | 7 |
| Snow | 4-0 | 48 | 2-9 | .222 | 0-0 | | 1-2 | .500 | 2 | 9 | 11 | 3 | 7-0 | 0 | 1 | 0 | 5 | 1.3 | 3 |
| Young | 2-0 | 8 | 1-5 | .200 | 0-1 | .000 | 0-1 | .000 | 2 | 2 | 4 | 0 | 1-0 | 0 | 2 | 1 | 2 | 1.0 | 2 |
| DREAM | 4 | 800 | 120-280 | .429 | 8-42 | .190 | 77-97 | .794 | 50 | 96 | 146 | 47 | 83-1 | 38 | 75 | 11 | 325 | 81.3 | 89 |
| LIBERTY | 4 | 800 | 116-263 | .441 | 32-81 | .395 | 72-87 | .828 | 36 | 102 | 138 | 82 | 91-0 | 41 | 83 | 23 | 336 | 84.0 | 93 |

CHICAGO SKY

20 W. Kinzie Street, Suite 1010 Chicago, IL 60654 Phone: (312) 828-9550 Fax: (312) 828-9979 www.chicagosky.net



| Principal Owner | Michael Alter |
|--|---------------------------|
| President. CEO | Margaret Stender |
| Head Coach, General Manager | Steven Key |
| Assistant Coach | Stephanie White |
| Head Athletic Trainer | TBD |
| Strength & Conditioning Coach | Ann Crosby |
| Media and Web-Based Communications Manager | Matt Kurnick |
| Team Colors | Light Blue, Yellow, White |
| Arena | |
| TV | CN 1000 |

| ALL-TIME R | EGULAR SEAS | ON SERIES HISTORY | (6-4) |
|-------------|------------------------|---------------------|----------------------|
| | Home | Road | |
| | 5-2 | 3-4 | |
| | Streak | Last Liberty Win | Last Liberty Loss |
| Overall | Won 1 | 08/30/09 | 08/28/09 |
| Home | Won 1 | 08/30/09 | 08/14/09 |
| Road | Lost 1 | 07/22/09 | 08/28/09 |
| | Liberty | Sky | |
| High Scorer | 28, Thorn, 05/20/07 | 26, Dupree, 08/28/0 | |
| High Points | 83, 05/20/07 | 96, 08/28/09 | |
| Low Points | 58,08/19/07 | 52, 08/19/07 | |

2010 Season Series Schedule

 May 16
 New York
 4:00 p.m.

 June 8
 Chicago
 8:00 p.m.

 July 11
 New York
 4:00 p.m.

 July 23
 Chicago
 8:30 p.m.

2009 Season Series Results (2-2)

| DATE | SITE | W-L | SCORE | LIBERTY HIGH SCORER | SKY HIGH SCORER |
|-------|----------|-----|-------|---------------------|-----------------|
| 07/22 | Chicago | W | 77-70 | Battle-15 | Fowles-15 |
| 08/14 | New York | L | 88-77 | Christon-25 | Fowles-22 |
| 08/28 | Chicago | L | 77-96 | Jackson-16 | Dupree-26 |
| 08/30 | New York | W | 63-77 | Christon-18 | Dupree-15 |

Liberty vs. Sky

| | FIELD GOALS | | | | | 3-POINT FG FREE THROWS | | REBOUNDS | | | | | | | | | | | |
|------------|-------------|-----|---------|------|---------|------------------------|--------|----------|-----|-----|-----|-----|-------|-----|----|-----|-----|------|----|
| PLAYER | G-GS | MIN | FG-FGA | PCT | 3FG-FGA | PCT | FT-FTA | PCT | OFF | DEF | TOT | AST | PF-DQ | STL | TO | BLK | PTS | AVG | HI |
| Christon | 4-4 | 125 | 21-48 | .438 | 11-25 | .440 | 11-15 | .733 | 7 | 15 | 22 | 12 | 13-0 | 4 | 12 | 1 | 64 | 16.0 | 25 |
| McCarville | 3-3 | 86 | 13-23 | .565 | 0-0 | | 10-13 | .769 | 7 | 11 | 18 | 10 | 6-0 | 3 | 4 | 2 | 36 | 12.0 | 17 |
| Kraayeveld | 4-3 | 112 | 13-35 | .371 | 10-19 | .526 | 2-2 | 1.000 | 8 | 23 | 31 | 1 | 7-0 | 2 | 9 | 0 | 38 | 9.5 | 14 |
| Jackson | 4-2 | 59 | 12-25 | .480 | 0-0 | | 6-8 | .750 | 2 | 8 | 10 | 6 | 6-0 | 3 | 2 | 1 | 30 | 7.5 | 16 |
| Vaughn | 4-0 | 46 | 13-23 | .565 | 0-0 | | 4-8 | .500 | 9 | 10 | 19 | 2 | 7-0 | 1 | 4 | 0 | 30 | 7.5 | 13 |
| Battle | 4-0 | 69 | 12-22 | .545 | 4-11 | .364 | 1-3 | .333 | 1 | 10 | 11 | 3 | 5-0 | 3 | 8 | 0 | 29 | 7.3 | 12 |
| Moore | 4-4 | 122 | 9-25 | .360 | 2-10 | .200 | 6-7 | .857 | 3 | 11 | 14 | 16 | 4-0 | 7 | 11 | 0 | 26 | 6.5 | 9 |
| Carson | 4-4 | 84 | 8-25 | .320 | 1-8 | .125 | 7-7 | 1.000 | 3 | 1 | 4 | 8 | 7-0 | 0 | 5 | 1 | 24 | 6.0 | 11 |
| Spencer | 4-0 | 41 | 6-12 | .500 | 5-11 | .455 | 2-2 | 1.000 | 0 | 3 | 3 | 2 | 4-0 | 1 | 1 | 0 | 19 | 4.8 | 15 |
| Larkins | 2-0 | 17 | 3-5 | .600 | 0-0 | | 1-2 | .500 | 1 | 1 | 2 | 1 | 3-0 | 0 | 0 | 1 | 7 | 3.5 | 7 |
| Mitchell | 4-0 | 38 | 2-9 | .222 | 1-4 | .250 | 0-0 | | 2 | 1 | 3 | 8 | 5-0 | 0 | 1 | 1 | 5 | 1.3 | 3 |
| LIBERTY | 4 | 800 | 112-252 | .444 | 34-88 | .386 | 50-67 | .746 | 43 | 94 | 137 | 69 | 67-0 | 24 | 62 | 7 | 308 | 77.0 | 77 |
| SKY | 4 | 800 | 111-249 | .446 | 31-74 | .419 | 64-76 | .842 | 39 | 88 | 127 | 63 | 64-0 | 29 | 53 | 11 | 317 | 79.3 | 96 |

Sky vs. Liberty

| | FIELD | GOALS | | | 3-POINT F | G FREE 1 | THROWS | REBOU | JNDS | | | | | | | | | | |
|---------------|-------|-------|---------|-------|-----------|----------|--------|-------|------|-----|-----|-----|-------|-----|----|-----|-----|------|----|
| PLAYER | G-GS | MIN | FG-FGA | PCT | 3FG-FGA | PCT | FT-FTA | PCT | OFF | DEF | TOT | AST | PF-DQ | STL | TO | BLK | PTS | AVG | HI |
| Fowles | 2-2 | 67 | 13-21 | .619 | 0-0 | | 11-14 | .786 | 8 | 10 | 18 | 4 | 5-0 | 2 | 9 | 2 | 37 | 18.5 | 22 |
| Dupree | 4-4 | 144 | 29-52 | .558 | 4-9 | .444 | 8-13 | .615 | 7 | 32 | 39 | 9 | 6-0 | 3 | 7 | 2 | 70 | 17.5 | 26 |
| Perkins | 4-4 | 102 | 18-42 | .429 | 5-11 | .455 | 10-11 | .909 | 1 | 7 | 8 | 9 | 9-0 | 8 | 8 | 0 | 51 | 12.8 | 19 |
| Toliver | 4-0 | 73 | 13-33 | .394 | 8-22 | .364 | 4-4 | 1.000 | 2 | 8 | 10 | 6 | 7-0 | 2 | 8 | 0 | 38 | 9.5 | 25 |
| Ely | 4-3 | 66 | 11-20 | .550 | 5-8 | .625 | 6-6 | 1.000 | 3 | 8 | 11 | 0 | 7-0 | 2 | 4 | 1 | 33 | 8.3 | 12 |
| Thorn | 4-0 | 105 | 10-32 | .313 | 5-16 | .313 | 4-4 | 1.000 | 4 | 8 | 12 | 11 | 6-0 | 4 | 4 | 0 | 29 | 7.3 | 14 |
| Bass | 2-1 | 34 | 5-11 | .455 | 0-0 | | 3-4 | .750 | 4 | 3 | 7 | 0 | 3-0 | 1 | 0 | 0 | 13 | 6.5 | 8 |
| Price | 1-0 | 7 | 1-1 | 1.000 | 0-0 | | 3-4 | .750 | 0 | 1 | 1 | 1 | 0-0 | 1 | 0 | 0 | 5 | 5.0 | 5 |
| Sharp | 3-0 | 48 | 3-7 | .429 | 3-4 | .750 | 4-4 | 1.000 | 2 | 1 | 3 | 3 | 0-0 | 1 | 1 | 2 | 13 | 4.3 | 6 |
| Canty | 4-4 | 87 | 5-19 | .263 | 0-0 | | 7-8 | .875 | 3 | 5 | 8 | 15 | 11-0 | 4 | 6 | 0 | 17 | 4.3 | 7 |
| Mattera (TOT) | 2-0 | 18 | 2-4 | .500 | 0-0 | | 1-4 | .250 | 2 | 4 | 6 | 1 | 3-0 | 0 | 3 | 1 | 5 | 2.5 | 5 |
| Wyckoff | 2-1 | 38 | 1-4 | .250 | 1-3 | .333 | 2-2 | 1.000 | 1 | 3 | 4 | 5 | 7-0 | 1 | 1 | 2 | 5 | 2.5 | 3 |
| Nan | 2-0 | 16 | 2-5 | .400 | 0-0 | | 0-0 | | 3 | 0 | 3 | 0 | 1-0 | 0 | 1 | 1 | 4 | 2.0 | 4 |
| Young (TOT) | 4-1 | 21 | 1-7 | .143 | 0-2 | .000 | 2-3 | .667 | 3 | 4 | 7 | 0 | 3-0 | 0 | 4 | 2 | 4 | 1.0 | 2 |
| Young (CHI) | 2-1 | 12 | 0-2 | .000 | 0-1 | .000 | 2-2 | 1.000 | 1 | 2 | 3 | 0 | 2-0 | 0 | 2 | 1 | 2 | 1.0 | 2 |
| SKY | 4 | 800 | 111-249 | .446 | 31-74 | .419 | 64-76 | .842 | 39 | 88 | 127 | 63 | 64-0 | 29 | 53 | 11 | 317 | 79.3 | 96 |
| LIBERTY | 4 | 800 | 112-252 | .444 | 34-88 | .386 | 50-67 | .746 | 43 | 94 | 137 | 69 | 67-0 | 24 | 62 | 7 | 308 | 77.0 | 77 |





CONNECTICUT SUN

1 Mohegan Sun Boulevard, Uncasville, CT 06382 Phone: (960) 862-4000 Fax: (860) 862-4010 www.connecticutsun.com

| Owner | The Mohegan Tribe |
|--------------------------|-----------------------------------|
| VP, General Manager | Christopher Sienko |
| Head Coach | Mike Thibault |
| Assistant Coaches | Scott Hawk, Bernadette Mattox |
| Head Athletic Trainer | Jeremy Norman |
| Manager, Media Relations | Bill Tavares |
| Publicist | Jennifer Hildebrand |
| Team Colors | Navy Blue, Red, Gold and Orange |
| Arena | Mohegan Sun Arena (9,518) |
| Radio | connecticutsun.com (Bob Heussler) |
| TV | TBD |
| | |

2010Season Series Schedule

| June 4 | Connecticut | 7:30 p.m. |
|-----------|-------------|-----------|
| June 27 | New York | 4:00 p.m. |
| July 20 | Connecticut | 8:00 p.m. |
| August 1 | New York | 4:00 p.m. |
| August 22 | New York | 4:00 p.m. |

| | All-Time Regu Series History | | All-Time Playoff Series History (2-3) | | | | | |
|-------------|-------------------------------------|-----------------------|--|----------------------|--|--|--|--|
| | Home (MSG/RCMH) | Road (CT/Orlando) | Home | Road (CT/Orlando) | | | | |
| | 10-9 | 8-13 | 1-1 | 1-2 | | | | |
| | Streak | Last Lib- erty Win | Last Libe | rty Loss | | | | |
| Overall | Lost 1 | 08/21/09 | 09/04/09 | | | | | |
| Home | Won 1 | 08/21/09 | 06/07/09 | | | | | |
| Road | Lost 2 | 07/15/08 | 09/04/09 | | | | | |
| | Liberty | | Sun | | | | | |
| High Scorer | 24, McCarville, 0 Hammon, 07/31/ | | 31, Sales, 08 | /12/03 | | | | |
| High Points | 90,07/01/03 | | 89,07/24/0 | 5,05/30/08 | | | | |
| Low Points | 43,09/03/04 | | 51,07/14/00 |) | | | | |

2009 Season Series Results (1-3)

| DATE | SITE | W-L | SCORE | LIBERTY HIGH SCORER | SUN HIGH SCORER | |
|-------|-------------|-----|-------|---------------------|---------------------|--|
| 06/07 | New York | L | 66-57 | Christon-13 | Whalen-14 | |
| 08/19 | Connecticut | L | 69-74 | Kraayeveld-13 | Whalen-20 | |
| 08/21 | New York | W | 83-85 | Christon-23 | Gruda-24 | |
| 09/04 | Connecticut | L | 85-88 | Christon-22 | Jekabsone-Zogota-23 | |

Liberty vs. Sun

| FIELD GOALS 3-1 | | | | | 3-POINT F | 3-POINT FG FREE THROWS | | | REBOUNDS | | | | | | | | | | |
|-----------------|------|-----|---------|-------|-----------|------------------------|--------|-------|----------|-----|-----|-----|-------|-----|----|-----|-----|------|----|
| PLAYER | G-GS | MIN | FG-FGA | PCT | 3FG-FGA | PCT | FT-FTA | PCT | OFF | DEF | TOT | AST | PF-DQ | STL | TO | BLK | PTS | AVG | HI |
| Christon | 4-4 | 130 | 19-49 | .388 | 7-21 | .333 | 21-27 | .778 | 3 | 15 | 18 | 6 | 13-1 | 1 | 2 | 2 | 66 | 16.5 | 23 |
| McCarville | 4-4 | 123 | 17-37 | .459 | 1-1 | 1.000 | 15-18 | .833 | 10 | 22 | 32 | 10 | 8-0 | 3 | 12 | 9 | 50 | 12.5 | 22 |
| Carson | 4-4 | 108 | 15-36 | .417 | 4-11 | .364 | 0-0 | | 4 | 7 | 11 | 5 | 12-1 | 5 | 6 | 0 | 34 | 8.5 | 16 |
| Kraayeveld | 4-4 | 122 | 13-35 | .371 | 3-17 | .176 | 4-5 | .800 | 5 | 24 | 29 | 7 | 8-0 | 4 | 9 | 3 | 33 | 8.3 | 13 |
| Battle | 4-0 | 79 | 9-18 | .500 | 2-5 | .400 | 10-14 | .714 | 2 | 10 | 12 | 9 | 8-0 | 8 | 5 | 0 | 30 | 7.5 | 10 |
| Moore | 4-3 | 114 | 9-32 | .281 | 2-9 | .222 | 2-3 | .667 | 2 | 13 | 15 | 12 | 3-0 | 6 | 11 | 0 | 22 | 5.5 | 11 |
| Mitchell | 4-1 | 56 | 7-16 | .438 | 5-11 | .455 | 2-2 | 1.000 | 1 | 4 | 5 | 8 | 4-0 | 0 | 1 | 0 | 21 | 5.3 | 8 |
| Spencer | 4-0 | 23 | 5-12 | .417 | 1-7 | .143 | 2-2 | 1.000 | 1 | 3 | 4 | 0 | 2-0 | 0 | 0 | 0 | 13 | 3.3 | 5 |
| Vaughn | 4-0 | 58 | 6-22 | .273 | 0-0 | | 1-3 | .333 | 2 | 7 | 9 | 0 | 8-0 | 1 | 3 | 1 | 13 | 3.3 | 6 |
| Jackson | 4-0 | 32 | 4-12 | .333 | 0-0 | | 4-4 | 1.000 | 2 | 6 | 8 | 3 | 6-0 | 0 | 4 | 0 | 12 | 3.0 | 6 |
| Larkins | 2-0 | 5 | 1-1 | 1.000 | 0-0 | | 0-0 | | 0 | 0 | 0 | 0 | 4-0 | 0 | 3 | 0 | 2 | 1.0 | 2 |
| LIBERTY | 4 | 850 | 105-270 | .389 | 25-82 | .305 | 61-78 | .782 | 32 | 111 | 143 | 60 | 76-2 | 28 | 56 | 15 | 296 | 74.0 | 85 |
| SUN | 4 | 850 | 111-284 | .391 | 31-93 | .333 | 58-75 | .773 | 44 | 124 | 168 | 68 | 75-2 | 23 | 58 | 19 | 311 | 77.8 | 88 |

Sun vs. Liberty

| | FIELD | GOAL | S | | 3-POINT FG FREE THROWS | | REBOUNDS | | | | | | | | | | | | |
|----------------------|-------|------|---------|------|------------------------|------|----------|-------|-----|-----|-----|-----|-------|-----|----|-----|-----|------|----|
| PLAYER | G-GS | MIN | FG-FGA | PCT | 3FG-FGA | PCT | FT-FTA | PCT | OFF | DEF | TOT | AST | PF-DQ | STL | TO | BLK | PTS | AVG | н |
| Gruda | 3-3 | 105 | 21-50 | .420 | 0-0 | | 1-4 | .250 | 7 | 14 | 21 | 2 | 13-1 | 3 | 13 | 10 | 43 | 14.3 | 24 |
| Whalen | 4-4 | 131 | 18-43 | .419 | 1-11 | .091 | 18-21 | .857 | 9 | 25 | 34 | 19 | 10-0 | 7 | 7 | 0 | 55 | 13.8 | 20 |
| Holt | 3-0 | 64 | 14-25 | .560 | 3-8 | .375 | 10-12 | .833 | 4 | 6 | 10 | 8 | 5-0 | 1 | 6 | 0 | 41 | 13.7 | 18 |
| Jekabsone- Zogota | 3-3 | 91 | 13-31 | .419 | 8-18 | .444 | 7-8 | .875 | 1 | 9 | 10 | 8 | 7-0 | 0 | 4 | 0 | 41 | 13.7 | 23 |
| White | 3-3 | 78 | 11-29 | .379 | 6-18 | .333 | 4-4 | 1.000 | 1 | 11 | 12 | 11 | 8-1 | 1 | 5 | 0 | 32 | 10.7 | 15 |
| Jones | 1-1 | 27 | 4-12 | .333 | 0-1 | .000 | 2-2 | 1.000 | 3 | 3 | 6 | 1 | 3-0 | 1 | 1 | 0 | 10 | 10.0 | 10 |
| Phillips | 4-1 | 82 | 11-32 | .344 | 7-18 | .389 | 2-3 | .667 | 2 | 16 | 18 | 6 | 6-0 | 2 | 7 | 0 | 31 | 7.8 | 13 |
| Turner | 1-0 | 23 | 2-9 | .222 | 0-6 | .000 | 3-4 | .750 | 0 | 2 | 2 | 0 | 3-0 | 0 | 1 | 0 | 7 | 7.0 | 7 |
| Gardin | 4-4 | 92 | 5-14 | .357 | 1-2 | .500 | 8-10 | .800 | 7 | 12 | 19 | 4 | 9-0 | 4 | 6 | 7 | 19 | 4.8 | 7 |
| Brown | 4-0 | 43 | 5-13 | .385 | 4-8 | .500 | 1-2 | .500 | 0 | 6 | 6 | 3 | 1-0 | 1 | 0 | 0 | 15 | 3.8 | 7 |
| Whitmore | 4-0 | 46 | 5-17 | .294 | 1-3 | .333 | 2-3 | .667 | 3 | 8 | 11 | 3 | 4-0 | 0 | 2 | 0 | 13 | 3.3 | 11 |
| Black | 4-1 | 54 | 2-7 | .286 | 0-0 | | 0-2 | .000 | 6 | 9 | 15 | 1 | 6-0 | 2 | 3 | 2 | 4 | 1.0 | 2 |
| Cirone | 1-0 | 4 | 0-0 | | 0-0 | | 0-0 | | 0 | 1 | 1 | 2 | 0-0 | 0 | 0 | 0 | 0 | 0.0 | 0 |
| Ervin | 1-0 | 10 | 0-2 | .000 | 0-0 | | 0-0 | | 1 | 2 | 3 | 0 | 0-0 | 1 | 0 | 0 | 0 | 0.0 | 0 |
| SUN | 4 | 850 | 111-284 | .391 | 31-93 | .333 | 58-75 | .773 | 44 | 124 | 168 | 68 | 75-2 | 23 | 58 | 19 | 311 | 77.8 | 88 |
| LIBERTY | 4 | 850 | 105-270 | .389 | 25-82 | .305 | 61-78 | .782 | 32 | 111 | 143 | 60 | 76-2 | 28 | 56 | 15 | 296 | 74.0 | 85 |

INDIANA FEVER

125 S. Pennsylvania Street Indianapolis, IN 46204 Phone: (317) 917-2500 Fax: (317) 917-2599 www.feverbasketball.com



2010 Season Series Schedule

| June 26 | New York | 7:30 p.m. |
|-------------|----------|-----------|
| June 27 | Indiana | 8:00 p.m. |
| September 8 | New York | 7:30 p.m. |

| | All-Time Regular S Series History (13- | | All-Time Playoff Series History (2-3) | | | | | |
|-------------|---|---------------------|--|---------|--|--|--|--|
| | Home (MSG/RCMH/AAS) | Road | Home | Road | | | | |
| | 9-9 | 4-13 | 2-1 | 0-2 | | | | |
| | Streak | Last Liberty Win | Last Liberty | Loss | | | | |
| Overall | Lost 5 | 06/26/08 | 09/08/09 | | | | | |
| Home | Lost 3 | 06/26/08 | 09/08/09 | | | | | |
| Road | Lost 12 | 07/19/02 | 06/27/09 | | | | | |
| | Liberty | | Fever | | | | | |
| High Scorer | 31, McCarville, 06/26/ | /08 | 32, Catchings, 06 08/22/03 | /08/02; | | | | |
| High Points | 102,06/26/08 | | 96,06/26/08 | | | | | |
| Low Points | 44,08/08/06 | | 53, 07/31/05 | | | | | |

2009 Season Series Results (0-3)

| DATE | SITE | W-L | SCORE | LIBERTY HIGH SCORER | FEVER HIGH SCORER |
|-------|----------|-----|-------|---------------------|----------------------|
| 06/26 | New York | L | 82-81 | Christon-20 | Douglas-28 |
| 06/27 | Indiana | L | 54-63 | Carson-14 | Hoffman-14 |
| 09/08 | New York | L | 69-63 | Carson-17 | Catchings/Douglas-17 |

Liberty vs. Fever

| | FIELI | FIELD GOALS | | 3-POINT F | G FREE | THROWS | REBOU | JNDS | | | | | | | | | | | |
|------------|-------|-------------|--------|-----------|---------|--------|--------|------|-----|-----|-----|-----|-------|-----|----|-----|-----|------|----|
| PLAYER | G-GS | MIN | FG-FGA | PCT | 3FG-FGA | PCT | FT-FTA | PCT | OFF | DEF | TOT | AST | PF-DQ | STL | TO | BLK | PTS | AVG | н |
| Christon | 2-2 | 69 | 8-23 | .348 | 6-13 | .462 | 9-11 | .818 | 1 | 10 | 11 | 2 | 8-0 | 1 | 4 | 1 | 31 | 15.5 | 20 |
| Carson | 3-3 | 85 | 15-39 | .385 | 3-13 | .231 | 0-0 | | 0 | 3 | 3 | 1 | 5-0 | 3 | 7 | 1 | 33 | 11.0 | 17 |
| McCarville | 3-3 | 83 | 13-27 | .481 | 0-1 | .000 | 3-5 | .600 | 1 | 18 | 19 | 9 | 8-1 | 2 | 13 | 3 | 29 | 9.7 | 14 |
| Moore | 3-3 | 66 | 8-16 | .500 | 3-8 | .375 | 6-8 | .750 | 0 | 11 | 11 | 10 | 6-0 | 6 | 8 | 0 | 25 | 8.3 | 15 |
| Battle | 3-1 | 62 | 5-18 | .278 | 1-6 | .167 | 11-15 | .733 | 1 | 5 | 6 | 7 | 2-0 | 4 | 5 | 1 | 22 | 7.3 | 12 |
| Kraayeveld | 3-3 | 73 | 7-15 | .467 | 2-6 | .333 | 2-4 | .500 | 2 | 6 | 8 | 3 | 8-0 | 0 | 4 | 0 | 18 | 6.0 | 11 |
| Mitchell | 3-0 | 57 | 5-12 | .417 | 2-8 | .250 | 0-0 | | 0 | 10 | 10 | 7 | 3-0 | 1 | 3 | 0 | 12 | 4.0 | 7 |
| Spencer | 3-0 | 35 | 4-11 | .364 | 3-7 | .429 | 0-0 | | 1 | 5 | 6 | 1 | 1-0 | 0 | 1 | 0 | 11 | 3.7 | 8 |
| Vaughn | 3-0 | 39 | 5-11 | .455 | 0-1 | .000 | 1-4 | .250 | 6 | 3 | 9 | 0 | 5-0 | 1 | 4 | 0 | 11 | 3.7 | 7 |
| Jackson | 3-0 | 42 | 2-10 | .200 | 0-0 | | 2-3 | .667 | 4 | 9 | 13 | 0 | 1-0 | 1 | 1 | 2 | 6 | 2.0 | 4 |
| Larkins | 1-0 | 13 | 0-3 | .000 | 0-0 | | 0-0 | | 4 | 2 | 6 | 2 | 0-0 | 2 | 2 | 0 | 0 | 0.0 | 0 |
| LIBERTY | 3 | 625 | 72-185 | .389 | 20-63 | .317 | 34-50 | .680 | 20 | 82 | 102 | 42 | 47-1 | 21 | 58 | 8 | 198 | 66.0 | 81 |
| FEVER | 3 | 625 | 76-199 | .382 | 24-67 | .358 | 38-46 | .826 | 31 | 76 | 107 | 40 | 53-1 | 38 | 41 | 12 | 214 | 71.3 | 82 |

Fever vs. Liberty

| | FIELD GOALS | | 3-POINT F | G FREE T | HROWS | REBOU | JNDS | | | | | | | | | | | | |
|---------------------|-------------|------|-----------|----------|---------|-------|--------|-------|-----|-----|-----|-----|-------|-----|----|-----|-----|------|----|
| PLAYER | G-GS | MIN | FG-FGA | PCT | 3FG-FGA | PCT | FT-FTA | PCT | OFF | DEF | TOT | AST | PF-DQ | STL | TO | BLK | PTS | AVG | HI |
| Douglas | 3-3 | 104 | 21-57 | .368 | 10-29 | .345 | 4-7 | .571 | 1 | 8 | 9 | 9 | 4-0 | 6 | 5 | 1 | 56 | 18.7 | 28 |
| Catchings | 3-3 | 105 | 18-46 | .391 | 4-18 | .222 | 14-15 | .933 | 15 | 17 | 32 | 10 | 8-0 | 15 | 6 | 1 | 54 | 18.0 | 24 |
| Hoffman | 3-3 | 103 | 13-33 | .394 | 4-7 | .571 | 8-8 | 1.000 | 7 | 20 | 27 | 1 | 8-0 | 4 | 8 | 0 | 38 | 12.7 | 17 |
| Bevilaqua | 3-3 | 67 | 5-9 | .556 | 3-5 | .600 | 2-2 | 1.000 | 3 | 1 | 4 | 7 | 7-0 | 6 | 2 | 0 | 15 | 5.0 | 13 |
| Dixon | 3-0 | 37 | 6-13 | .462 | 0-0 | | 2-2 | 1.000 | 0 | 5 | 5 | 2 | 5-0 | 0 | 4 | 1 | 14 | 4.7 | 8 |
| January | 3-0 | 54 | 5-16 | .313 | 2-7 | .286 | 2-2 | 1.000 | 0 | 2 | 2 | 5 | 6-0 | 3 | 5 | 0 | 14 | 4.7 | 12 |
| Sutton- Brown3-3 | 67 | 2-13 | .154 | 0-0 | | 6-8 | .750 | 3 | 9 | 12 | 2 | 8-1 | 2 | 3 | 7 | 10 | 3.3 | 7 | |
| Wirth | 3-0 | 23 | 3-4 | .750 | 1-1 | 1.000 | 0-0 | | 0 | 5 | 5 | 3 | 1-0 | 0 | 0 | 1 | 7 | 2.3 | 4 |
| Moore | 3-0 | 55 | 2-6 | .333 | 0-0 | | 0-0 | | 2 | 8 | 10 | 0 | 5-0 | 1 | 2 | 0 | 4 | 1.3 | 2 |
| Davenport | 3-0 | 9 | 1-1 | 1.000 | 0-0 | | 0-2 | .000 | 0 | 1 | 1 | 1 | 1-0 | 1 | 3 | 1 | 2 | 0.7 | 2 |
| Murphy | 1-0 | 1 | 0-1 | .000 | 0-0 | | 0-0 | | 0 | 0 | 0 | 0 | 0-0 | 0 | 0 | 0 | 0 | 0.0 | 0 |
| FEVER | 3 | 625 | 76-199 | .382 | 24-67 | .358 | 38-46 | .826 | 31 | 76 | 107 | 40 | 53-1 | 38 | 41 | 12 | 214 | 71.3 | 82 |
| LIBERTY | 3 | 625 | 72-185 | .389 | 20-63 | .317 | 34-50 | .680 | 20 | 82 | 102 | 42 | 47-1 | 21 | 58 | 8 | 198 | 66.0 | 81 |



LOS ANGELES SPARKS



888 South Figueroa Street, Suite 2010 Los Angeles, CA 90017 Phone: (213) 929-1300 Fax: (213) 929-1325 www.lasparks.com

| Owners | Kathy Goodman, Carla Christofferson |
|-----------------------------|-------------------------------------|
| President | Kristin Bernert |
| VP, Chief Marketing Officer | Lindsay Arnstutz |
| VP, General Manager | Penny Toler |
| Head Coach | Jennifer Gillom |
| Assistant Coach | Steve Smith |
| Athletic Trainer | Courtney Watson |
| Director, Communications | Alayne Ingram |
| Team Colors | Purple, Teal and Gold |
| Arena | Staples Center |
| Radio | TBD |
| TV | TBD |

2010 Season Series Schedule

 June 29
 Los Angeles
 10:30 p.m.

 July 30
 New York
 7:30 p.m.

| | All-Time Regular S Series History (14- | | All-Time Playo Series History | |
|-------------|---|--------------------------------------|----------------------------------|------|
| | Home | Road | Home | Road |
| | 8-6 | 6-7 | 0-1 | 0-1 |
| | Streak | Last Lib- erty Win | Last Liberty | Loss |
| Overall | Won 1 | 08/11/09 | 07/09/09 | |
| Home | Lost 1 | 07/25/08 | 07/09/09 | |
| Road | Won 3 | 08/11/09 | 07/18/06 | |
| | Liberty | Sparks | | |
| High Scorer | 28, Christon, 07/01/08 | 26, Leslie, 06/06 Mabika, 06/29/0 | | |
| High Points | 92, 07/21/98 | 82,07/20/00 | | |
| Low Points | 49,06/22/04 | 50,08/05/97 | | |

2009 Season Series Results (1-1)

| DATE | SITE | W-L | SCORE | LIBERTY HIGH SCORER | SPARKS HIGH SCORER |
|-------|-------------|-----|-------|---------------------|--------------------|
| 07/09 | New York | L | 69-60 | McCarville-18 | Lennox-20 |
| 08/11 | Los Angeles | W | 65-61 | Christon-11 | Leslie-12 |

Liberty vs. Sparks

| | FIELD | GOALS | | | 3-POINT F | G FREE T | HROWS | REBOU | INDS | | | | | | | | | | |
|------------|-------|-------|--------|------|-----------|----------|--------|-------|------|-----|-----|-----|-------|-----|----|-----|-----|------|----|
| PLAYER | G-GS | MIN | FG-FGA | PCT | 3FG-FGA | PCT | FT-FTA | PCT | OFF | DEF | TOT | AST | PF-DQ | STL | TO | BLK | PTS | AVG | HI |
| McCarville | 2-2 | 58 | 12-23 | .522 | 0-0 | | 2-3 | .667 | 4 | 5 | 9 | 5 | 6-0 | 2 | 3 | 3 | 26 | 13.0 | 18 |
| Carson | 2-2 | 50 | 7-20 | .350 | 1-5 | .200 | 6-6 | 1.000 | 3 | 3 | 6 | 0 | 5-0 | 2 | 4 | 0 | 21 | 10.5 | 12 |
| Christon | 2-2 | 69 | 9-26 | .346 | 3-11 | .273 | 0-0 | | 0 | 9 | 9 | 7 | 4-0 | 4 | 2 | 0 | 21 | 10.5 | 11 |
| Battle | 2-0 | 31 | 6-11 | .545 | 2-3 | .667 | 0-0 | | 4 | 3 | 7 | 2 | 3-0 | 2 | 2 | 0 | 14 | 7.0 | 8 |
| Kraayeveld | 2-1 | 54 | 5-16 | .313 | 2-7 | .286 | 2-4 | .500 | 2 | 4 | 6 | 2 | 4-0 | 3 | 2 | 0 | 14 | 7.0 | 7 |
| Moore | 2-2 | 63 | 7-19 | .368 | 0-6 | .000 | 0-0 | | 1 | 7 | 8 | 7 | 2-0 | 5 | 4 | 0 | 14 | 7.0 | 10 |
| Jackson | 2-1 | 32 | 3-9 | .333 | 0-0 | | 0-2 | .000 | 2 | 4 | 6 | 1 | 6-0 | 1 | 4 | 0 | 6 | 3.0 | 6 |
| Vaughn | 2-0 | 16 | 3-5 | .600 | 0-0 | | 0-2 | .000 | 1 | 1 | 2 | 0 | 1-0 | 1 | 0 | 0 | 6 | 3.0 | 6 |
| Mitchell | 2-0 | 17 | 1-3 | .333 | 1-3 | .333 | 0-0 | | 1 | 0 | 1 | 2 | 2-0 | 0 | 0 | 0 | 3 | 1.5 | 3 |
| Spencer | 2-0 | 10 | 0-2 | .000 | 0-0 | | 0-0 | | 0 | 0 | 0 | 2 | 2-0 | 0 | 0 | 0 | 0 | 0.0 | 0 |
| LIBERTY | 2 | 400 | 53-134 | .396 | 9-35 | .257 | 10-17 | .588 | 18 | 36 | 54 | 28 | 35-0 | 20 | 22 | 3 | 125 | 62.5 | 65 |
| SPARKS | 2 | 400 | 48-118 | .407 | 13-31 | .419 | 21-27 | .778 | 19 | 54 | 73 | 21 | 25-0 | 10 | 37 | 5 | 130 | 65.0 | 69 |

Sparks vs. Liberty

| | FIELD | FIELD GOALS | | | | G FREE T | HROWS | REBOU | JNDS | | | | | | | | | | |
|----------------------|-------|-------------|--------|-------|---------|----------|--------|-------|------|-----|-----|-----|-------|-----|----|-----|-----|------|----|
| PLAYER | G-GS | MIN | FG-FGA | PCT | 3FG-FGA | PCT | FT-FTA | PCT | OFF | DEF | TOT | AST | PF-DQ | STL | TO | BLK | PTS | AVG | HI |
| Lennox | 2-0 | 41 | 11-20 | .550 | 5-10 | .500 | 4-4 | 1.000 | 2 | 7 | 9 | 2 | 1-0 | 4 | 3 | 0 | 31 | 15.5 | 20 |
| Thompson | 2-2 | 68 | 9-18 | .500 | 5-7 | .714 | 2-3 | .667 | 3 | 11 | 14 | 2 | 3-0 | 1 | 9 | 0 | 25 | 12.5 | 16 |
| Leslie | 1-1 | 30 | 5-18 | .278 | 0-0 | | 2-4 | .500 | 3 | 2 | 5 | 1 | 4-0 | 0 | 5 | 1 | 12 | 12.0 | 12 |
| Parker | 2-2 | 52 | 6-18 | .333 | 0-1 | .000 | 7-10 | .700 | 6 | 11 | 17 | 3 | 6-0 | 0 | 4 | 2 | 19 | 9.5 | 11 |
| Milton-Jones | 2-2 | 57 | 5-17 | .294 | 0-3 | .000 | 2-2 | 1.000 | 2 | 4 | 6 | 1 | 3-0 | 2 | 2 | 0 | 12 | 6.0 | 6 |
| Quinn | 2-0 | 59 | 4-10 | .400 | 2-6 | .333 | 0-0 | | 0 | 8 | 8 | 2 | 4-0 | 2 | 3 | 1 | 10 | 5.0 | 7 |
| Harrower | 2-1 | 36 | 4-7 | .571 | 1-1 | 1.000 | 0-0 | | 2 | 3 | 5 | 5 | 0-0 | 1 | 1 | 0 | 9 | 4.5 | 5 |
| Ferdinand- Harris | 2-1 | 24 | 2-7 | .286 | 0-3 | .000 | 2-2 | 1.000 | 0 | 5 | 5 | 3 | 0-0 | 0 | 2 | 0 | 6 | 3.0 | 6 |
| Bobbitt | 2-1 | 30 | 1-2 | .500 | 0-0 | | 2-2 | 1.000 | 0 | 2 | 2 | 2 | 3-0 | 0 | 3 | 1 | 4 | 2.0 | 4 |
| Hayden | 1-0 | 2 | 1-1 | 1.000 | 0-0 | | 0-0 | | 1 | 1 | 2 | 0 | 1-0 | 0 | 0 | 0 | 2 | 2.0 | 2 |
| SPARKS | 2 | 400 | 48-118 | .407 | 13-31 | .419 | 21-27 | .778 | 19 | 54 | 73 | 21 | 25-0 | 10 | 37 | 5 | 130 | 65.0 | 69 |
| LIBERTY | 2 | 400 | 53-134 | .396 | 9-35 | .257 | 10-17 | .588 | 18 | 36 | 54 | 28 | 35-0 | 20 | 22 | 3 | 125 | 62.5 | 65 |

MINNESOTA LYNX

Target Center 600 First Avenue North Minneapolis, MN 55403 Phone: (612) 673-1600 Fax: (612) 673-8407 www.lynxbasketball.com



Owner. Glen Taylor Chief Executive Officer..... . Chris Wright President. Executive Vice President..... Roge Chief Operating Officer..... Public Relations CoordinatorAaron S Head Coach.... Arena Team Color Blue , Green, Silver, Light l Radio

| er Griffith |
|-------------|
| ad Smith |
| Seehusen |
| ryl Reeve |
| Petersen |
| e Alsdurf |
| ıck Barta |
| er (9,181) |
| Blue, Red |
| FS North |
| b FM106 |

2010 Season Series Schedule

New York 7:30 p.m. June 22 7:00 p.m.. August 8 Minnesota

| | All-Time Regul | lar Season Series | History (12-7) |
|-------------|----------------|-----------------------|------------------------|
| | Home | Road | |
| | 5-4 | 7-3 | |
| | Streak | Last Lib- erty Win | Last Liberty Loss |
| Overall | Won 1 | 08/23/09 | 06/23/09 |
| Home | Won 4 | 08/23/09 | 07/15/05 |
| Road | Lost 2 | 06/01/07 | 06/23/09 |
| | Liberty | | Lynx |
| High Scorer | 33, Hammon, 06 | /06/03 | 32, Augustus, 07/30/06 |
| High Points | 93,06/24/06 | | 91,06/24/08 |
| Low Points | 49,08/06/02 | | 47, 07/24/05 |

2009 Season Series Results (1-1)

| DATE | SITE | W-L | SCORE | LIBERTY HIGH SCORER | LYNX HIGH SCORER |
|-------|-----------|-----|-------|---------------------|------------------|
| 06/23 | Minnesota | L | 57-69 | Christon-25 | Wiggins-25 |
| 08/23 | New York | W | 67-80 | Christon-24 | Anosike-18 |

Liberty vs. Lynx

| | FIELI | GOALS | 5 | | 3-POINT F | GFREE | THROWS | REBOU | JNDS | | | | | | | | | | |
|------------|-------|-------|--------|------|-----------|-------|--------|-------|------|-----|-----|-----|-------|-----|----|-----|-----|------|----|
| PLAYER | G-GS | MIN | FG-FGA | PCT | 3FG-FGA | PCT | FT-FTA | PCT | OFF | DEF | TOT | AST | PF-DQ | STL | TO | BLK | PTS | AVG | HI |
| Christon | 2-2 | 64 | 15-34 | .441 | 8-17 | .471 | 11-12 | .917 | 2 | 9 | 11 | 3 | 5-0 | 3 | 3 | 1 | 49 | 24.5 | 25 |
| Kraayeveld | 2-2 | 53 | 8-17 | .471 | 5-11 | .455 | 3-4 | .750 | 2 | 3 | 5 | 1 | 4-0 | 0 | 5 | 0 | 24 | 12.0 | 18 |
| Jackson | 2-0 | 37 | 5-8 | .625 | 0-0 | | 4-4 | 1.000 | 4 | 6 | 10 | 2 | 2-0 | 0 | 5 | 0 | 14 | 7.0 | 10 |
| Carson | 2-2 | 32 | 4-14 | .286 | 0-1 | .000 | 1-2 | .500 | 1 | 3 | 4 | 2 | 3-0 | 1 | 3 | 0 | 9 | 4.5 | 6 |
| McCarville | 2-2 | 28 | 3-5 | .600 | 0-0 | | 2-2 | 1.000 | 0 | 8 | 8 | 1 | 5-0 | 2 | 6 | 3 | 8 | 4.0 | 4 |
| Battle | 2-0 | 38 | 3-6 | .500 | 0-0 | | 1-2 | .500 | 2 | 6 | 8 | 0 | 3-0 | 1 | 5 | 0 | 7 | 3.5 | 4 |
| Larkins | 2-0 | 21 | 2-4 | .500 | 0-0 | | 3-4 | .750 | 1 | 4 | 5 | 1 | 1-0 | 1 | 2 | 0 | 7 | 3.5 | 6 |
| Vaughn | 2-0 | 22 | 3-5 | .600 | 0-0 | | 0-0 | | 1 | 3 | 4 | 0 | 3-0 | 0 | 3 | 0 | 6 | 3.0 | 4 |
| Spencer | 2-0 | 26 | 2-4 | .500 | 1-2 | .500 | 0-0 | | 1 | 6 | 7 | 0 | 2-0 | 1 | 0 | 0 | 5 | 2.5 | 5 |
| Mitchell | 2-0 | 21 | 2-4 | .500 | 0-1 | .000 | 0-0 | | 1 | 2 | 3 | 4 | 0-0 | 1 | 1 | 0 | 4 | 2.0 | 2 |
| Moore | 2-2 | 59 | 0-8 | .000 | 0-2 | .000 | 4-6 | .667 | 0 | 4 | 4 | 8 | 2-0 | 2 | 6 | 0 | 4 | 2.0 | 2 |
| LIBERTY | 2 | 400 | 47-109 | .431 | 14-34 | .412 | 29-36 | .806 | 15 | 54 | 69 | 22 | 30-0 | 12 | 39 | 4 | 137 | 68.5 | 80 |
| LYNX | 2 | 400 | 50-135 | .370 | 13-43 | .302 | 23-27 | .852 | 20 | 37 | 57 | 25 | 34-0 | 26 | 27 | 5 | 136 | 68.0 | 69 |

Lynx vs. Liberty

| | FIELD GOALS | | | | | 3-POINT FG FREE THROWS | | | | | | | | | | | | | |
|----------------|-------------|-----|--------|------|---------|------------------------|--------|-------|-----|-----|-----|-----|-------|-----|----|-----|-----|------|----|
| PLAYER | G-GS | MIN | FG-FGA | PCT | 3FG-FGA | PCT | FT-FTA | PCT | OFF | DEF | TOT | AST | PF-DQ | STL | TO | BLK | PTS | AVG | н |
| Wiggins | 2-2 | 60 | 10-29 | .345 | 4-10 | .400 | 7-7 | 1.000 | 5 | 4 | 9 | 7 | 2-0 | 6 | 3 | 2 | 31 | 15.5 | 25 |
| Anosike | 2-2 | 58 | 8-18 | .444 | 0-1 | .000 | 8-12 | .667 | 7 | 5 | 12 | 4 | 5-0 | 8 | 5 | 1 | 24 | 12.0 | 18 |
| Hodges | 2-2 | 64 | 7-22 | .318 | 3-14 | .214 | 0-0 | | 0 | 8 | 8 | 4 | 3-0 | 2 | 0 | 1 | 17 | 8.5 | 10 |
| Houston | 2-2 | 37 | 7-22 | .318 | 1-3 | .333 | 2-2 | 1.000 | 1 | 5 | 6 | 3 | 6-0 | 8 | 5 | 0 | 17 | 8.5 | 15 |
| Miller | 2-2 | 48 | 5-12 | .417 | 2-6 | .333 | 0-0 | | 1 | 4 | 5 | 5 | 4-0 | 0 | 0 | 0 | 12 | 6.0 | 8 |
| Montgomery | 2-0 | 38 | 5-9 | .556 | 2-4 | .500 | 0-0 | | 0 | 2 | 2 | 0 | 3-0 | 0 | 5 | 1 | 12 | 6.0 | 7 |
| McCants | 2-0 | 30 | 4-9 | .444 | 1-3 | .333 | 2-2 | 1.000 | 1 | 0 | 1 | 0 | 4-0 | 0 | 1 | 0 | 11 | 5.5 | 6 |
| Hollingsworth | 2-0 | 30 | 3-6 | .500 | 0-0 | | 4-4 | 1.000 | 2 | 7 | 9 | 1 | 1-0 | 0 | 1 | 0 | 10 | 5.0 | 6 |
| Pringle | 1-0 | 16 | 1-3 | .333 | 0-0 | | 0-0 | | 2 | 1 | 3 | 1 | 2-0 | 1 | 2 | 0 | 2 | 2.0 | 2 |
| Humphrey (TOT) | 1-0 | 10 | 0-5 | .000 | 0-2 | .000 | 0-0 | | 0 | 0 | 0 | 0 | 2-0 | 1 | 0 | 0 | 0 | 0.0 | 0 |
| Humphrey (MIN) | 1-0 | 10 | 0-5 | .000 | 0-2 | .000 | 0-0 | | 0 | 0 | 0 | 0 | 2-0 | 1 | 0 | 0 | 0 | 0.0 | 0 |
| Montanana | 1-0 | 3 | 0-0 | | 0-0 | | 0-0 | | 0 | 0 | 0 | 0 | 0-0 | 0 | 0 | 0 | 0 | 0.0 | 0 |
| Thomas | 1-0 | 7 | 0-0 | | 0-0 | | 0-0 | | 1 | 1 | 2 | 0 | 2-0 | 0 | 1 | 0 | 0 | 0.0 | 0 |
| LYNX | 2 | 400 | 50-135 | .370 | 13-43 | .302 | 23-27 | .852 | 20 | 37 | 57 | 25 | 34-0 | 26 | 27 | 5 | 136 | 68.0 | 69 |
| LIBERTY | 2 | 400 | 47-109 | .431 | 14-34 | .412 | 29-36 | .806 | 15 | 54 | 69 | 22 | 30-0 | 12 | 39 | 4 | 137 | 68.5 | 80 |





PHOENIX MERCURY

201 East Jefferson Phoenix, AZ 85004

Phone: (602) 514-8333 Fax: (602) 514-8303

www.phoenixmercury.com

| Phoenix Managing Partner | Robert Sarver |
|-----------------------------------|---|
| President, COO | Jay Parry |
| General Manager | Ann Meyers Drysdale |
| Head Coach | |
| Assistant Coach | Julie Brase-Hairgrove |
| Director, Basketball Operations | Bridget Pettis |
| Head Athletic Trainer | Tamara Poole |
| Basketball Communications Manager | Eric Barkyoumb |
| Team Colors | Red, Purple, Silver, Black and Chartreuse |
| Arena | US Airways Center (9,485) |
| TV | Fox Sports Arizona |
| | |

2010 Season Series Schedule

July 3 August 14 Phoenix New York 9:00 p.m. 7:30 p.m

| | All-Time Regular S | eason Series History | (16-11) |
|-------------|----------------------|----------------------|-----------------------|
| | Home | Road | |
| | 12-2 | 4-9 | |
| | Streak | Last Liberty Win | Last Liberty Loss |
| Overall | Lost 2 | 07/05/08 | 07/26/09 |
| Home | Lost 1 | 06/22/08 | 07/26/09 |
| Road | Lost 1 | 07/05/08 | 06/10/09 |
| | Liberty | | Mercury |
| High Scorer | 28, Whitmore, 07/08/ | 02 | 36, Taurasi, 07/09/06 |
| High Points | 105, 06/22/08 | | 97,08/09/07 |
| Low Points | 48,05/31/00 | | 51,05/31/00 |

2009 Season Series Results (0-2)

| DATE | SITE | W-L | SCORE | LIBERTY HIGH SCORER | MERCURY HIGH SCORER |
|-------|----------|-----|-------|---------------------|---------------------|
| 06/10 | Phoenix | L | 84-91 | Carson-18 | Pondexter-26 |
| 07/26 | New York | L | 94-88 | Christon-21 | Taurasi-34 |

Liberty vs. Mercury

| | FIELD | GOALS | | | 3-POINT F | G FREE | THROWS | REBOU | JNDS | | | | | | | | | | |
|------------|-------|-------|--------|------|-----------|--------|--------|-------|------|-----|-----|-----|-------|-----|----|-----|-----|------|----|
| PLAYER | G-GS | MIN | FG-FGA | PCT | 3FG-FGA | PCT | FT-FTA | PCT | OFF | DEF | TOT | AST | PF-DQ | STL | TO | BLK | PTS | AVG | HI |
| Christon | 1-1 | 34 | 8-15 | .533 | 4-7 | .571 | 1-1 | 1.000 | 1 | 4 | 5 | 0 | 4-0 | 0 | 2 | 4 | 21 | 21.0 | 21 |
| Carson | 2-2 | 57 | 12-24 | .500 | 3-8 | .375 | 5-5 | 1.000 | 0 | 2 | 2 | 2 | 7-0 | 4 | 5 | 2 | 32 | 16.0 | 18 |
| McCarville | 2-2 | 52 | 8-18 | .444 | 0-0 | | 6-7 | .857 | 5 | 11 | 16 | 7 | 4-0 | 4 | 5 | 1 | 22 | 11.0 | 14 |
| Moore | 2-1 | 50 | 6-15 | .400 | 2-7 | .286 | 8-9 | .889 | 2 | 7 | 9 | 7 | 2-0 | 3 | 4 | 0 | 22 | 11.0 | 13 |
| Kraayeveld | 2-2 | 55 | 7-22 | .318 | 1-9 | .111 | 5-7 | .714 | 2 | 11 | 13 | 1 | 4-0 | 1 | 2 | 1 | 20 | 10.0 | 13 |
| Vaughn | 2-0 | 26 | 8-17 | .471 | 0-0 | | 3-5 | .600 | 4 | 7 | 11 | 1 | 5-0 | 0 | 0 | 1 | 19 | 9.5 | 11 |
| Battle | 2-1 | 36 | 3-10 | .300 | 2-3 | .667 | 5-6 | .833 | 0 | 3 | 3 | 1 | 4-0 | 1 | 5 | 0 | 13 | 6.5 | 13 |
| Jackson | 2-0 | 27 | 5-13 | .385 | 0-0 | | 2-3 | .667 | 3 | 5 | 8 | 1 | 2-0 | 0 | 2 | 3 | 12 | 6.0 | 9 |
| Larkins | 1-0 | 3 | 1-2 | .500 | 0-0 | | 1-1 | 1.000 | 1 | 0 | 1 | 1 | 0-0 | 0 | 0 | 0 | 3 | 3.0 | 3 |
| Spencer | 2-0 | 29 | 2-7 | .286 | 1-4 | .250 | 0-0 | | 0 | 2 | 2 | 3 | 4-0 | 0 | 1 | 0 | 5 | 2.5 | 5 |
| Mitchell | 2-1 | 30 | 1-6 | .167 | 1-3 | .333 | 0-0 | | 0 | 4 | 4 | 3 | 7-0 | 0 | 2 | 0 | 3 | 1.5 | 3 |
| LIBERTY | 2 | 400 | 61-149 | .409 | 14-41 | .341 | 36-44 | .818 | 18 | 56 | 74 | 27 | 43-0 | 13 | 30 | 12 | 172 | 86.0 | 88 |
| MERCURY | 2 | 400 | 64-143 | .448 | 11-34 | .324 | 46-54 | .852 | 13 | 60 | 73 | 33 | 38-0 | 13 | 25 | 8 | 185 | 92.5 | 94 |

Mercury vs. Liberty

| | FIELI | GOALS | 3 | | 3-POINT I | G FREE | THROWS | REBO | UNDS | | | | | | | | | | |
|------------|-------|-------|--------|------|-----------|--------|--------|-------|------|-----|-----|-----|-------|-----|----|-----|-----|------|----|
| PLAYER | G-GS | MIN | FG-FGA | PCT | 3FG-FGA | PCT | FT-FTA | PCT | OFF | DEF | TOT | AST | PF-DQ | STL | TO | BLK | PTS | AVG | н |
| Taurasi | 2-2 | 66 | 16-34 | .471 | 7-16 | .438 | 16-16 | 1.000 | 3 | 15 | 18 | 7 | 3-0 | 3 | 7 | 2 | 55 | 27.5 | 34 |
| Pondexter | 2-2 | 68 | 12-34 | .353 | 1-7 | .143 | 11-14 | .786 | 2 | 8 | 10 | 6 | 5-0 | 2 | 6 | 0 | 36 | 18.0 | 26 |
| Willingham | 2-2 | 41 | 10-16 | .625 | 1-2 | .500 | 6-7 | .857 | 1 | 7 | 8 | 2 | 5-0 | 2 | 2 | 0 | 27 | 13.5 | 20 |
| T. Smith | 2-2 | 61 | 11-21 | .524 | 1-3 | .333 | 2-2 | 1.000 | 0 | 10 | 10 | 4 | 8-0 | 2 | 1 | 4 | 25 | 12.5 | 18 |
| Bonner | 2-0 | 50 | 7-17 | .412 | 0-0 | | 9-12 | .750 | 6 | 7 | 13 | 0 | 4-0 | 0 | 4 | 2 | 23 | 11.5 | 13 |
| Johnson | 2-2 | 57 | 5-12 | .417 | 0-2 | .000 | 2-3 | .667 | 0 | 7 | 7 | 12 | 6-0 | 1 | 2 | 0 | 12 | 6.0 | 8 |
| Swanier | 2-0 | 21 | 2-5 | .400 | 1-2 | .500 | 0-0 | | 0 | 2 | 2 | 1 | 3-0 | 1 | 2 | 0 | 5 | 2.5 | 5 |
| Mazzante | 2-0 | 27 | 1-4 | .250 | 0-2 | .000 | 0-0 | | 0 | 2 | 2 | 1 | 2-0 | 2 | 0 | 0 | 2 | 1.0 | 2 |
| B. Smith | 2-0 | 10 | 0-0 | | 0-0 | | 0-0 | | 1 | 2 | 3 | 0 | 2-0 | 0 | 0 | 0 | 0 | 0.0 | 0 |
| MERCURY | 2 | 400 | 64-143 | .448 | 11-34 | .324 | 46-54 | .852 | 13 | 60 | 73 | 33 | 38-0 | 13 | 25 | 8 | 185 | 92.5 | 94 |
| LIBERTY | 2 | 400 | 61-149 | .409 | 14-41 | .341 | 36-44 | .818 | 18 | 56 | 74 | 27 | 43-0 | 13 | 30 | 12 | 172 | 86.0 | 88 |
| Montanana | 1-0 | 3 | 0-0 | | 0-0 | | 0-0 | | 0 | 0 | 0 | 0 | 0-0 | 0 | 0 | 0 | 0 | 0.0 | 0 |
| Thomas | 1-0 | 7 | 0-0 | | 0-0 | | 0-0 | | 1 | 1 | 2 | 0 | 2-0 | 0 | 1 | 0 | 0 | 0.0 | 0 |
| LYNX | 2 | 400 | 50-135 | .370 | 13-43 | .302 | 23-27 | .852 | 20 | 37 | 57 | 25 | 34-0 | 26 | 27 | 5 | 136 | 68.0 | 69 |
| LIBERTY | 2 | 400 | 47-109 | .431 | 14-34 | .412 | 29-36 | .806 | 15 | 54 | 69 | 22 | 30-0 | 12 | 39 | 4 | 137 | 68.5 | 80 |

SAN ANTONIO SILVER STARS

One AT&T Center San Antonio, TX 78219 Phone: (210) 444-5000 Fax: (210) 444-5003





| Ownership | Spurs Sports & Entertainment |
|-------------------------------|------------------------------|
| Chairman/CEO | Peter Holt |
| President Business Operations | Rick Pych |
| General Manager | Dan Hughes |
| Head Coach | Sandy Brondello |
| Associate Head Coach | Olaf Lange |
| Athletic Trainer | LaTonya Holley |
| Manager, Public Relations | Rachel Askir |
| Team Colors | Silver and Black |
| Arena | AT&T Center (9,839 |
| Radio | Ticket 760 AM |
| TV | Fox Sports Southwest |

2010 Season Series Schedule

May 28 July 27 San Antonio 8:00 p.m. 7:30 p.m. New York

| | All-Time Regular Se | eason Series Histo | ry (14-11) |
|-------------|---|---------------------|-------------------------|
| | Home (MSG/RCMH) | Road | |
| | 9-4 | 5-7 | |
| | Streak | Last Liberty Win | Last Liberty Loss |
| Overall | Won 1 | 06/19/09 | 06/13/09 |
| Home | Won 1 | 06/19/09 | 09/09/08 |
| Road | Lost 3 | 06/10/06 | 06/13/09 |
| | Liberty | | Silver Stars |
| High Scorer | 27, Lobo, 08/19/97; Christon, 07/08/08 | | 30, Hammon, 09/09/08 |
| High Points | 88,07/18/99 | | 91,06/30/06 |
| Low Points | 57,07/02/05 | | 53, 07/05/97 (Utah) |

2009 Season Series Results (1-1)

| DATE | SITE | W-L | SCORE | LIBERTY HIGH SCORER | SILVER STARS HIGH SCORER |
|-------|-------------|-----|-------|---------------------|--------------------------|
| 06/13 | San Antonio | L | 60-63 | Christon-21 | Hammon-16 |
| 06/19 | New York | W | 61-77 | McCarville-18 | Crossley/Lawson-Wade-12 |

Liberty vs. Silver Stars

| | FIELD | GOALS | 1 | | 3-POINT F | G FREE | THROWS | REBOUN | DS | | | | | | | | | | |
|--------------|-------|-------|--------|------|-----------|--------|--------|--------|-----|-----|-----|-----|-------|-----|----|-----|-----|------|----|
| PLAYER | G-GS | MIN | FG-FGA | PCT | 3FG-FGA | PCT | FT-FTA | PCT | OFF | DEF | TOT | AST | PF-DQ | STL | TO | BLK | PTS | AVG | HI |
| Christon | 2-1 | 58 | 14-27 | .519 | 5-13 | .385 | 3-3 | 1.000 | 1 | 6 | 7 | 6 | 5-0 | 1 | 2 | 0 | 36 | 18.0 | 21 |
| McCarville | 2-2 | 51 | 13-24 | .542 | 0-0 | | 1-2 | .500 | 8 | 7 | 15 | 6 | 5-0 | 1 | 5 | 2 | 27 | 13.5 | 18 |
| Carson | 2-2 | 58 | 8-20 | .400 | 2-6 | .333 | 4-4 | 1.000 | 2 | 4 | 6 | 3 | 4-0 | 4 | 0 | 0 | 22 | 11.0 | 13 |
| Kraayeveld | 2-2 | 56 | 4-14 | .286 | 2-7 | .286 | 4-4 | 1.000 | 3 | 5 | 8 | 3 | 3-0 | 3 | 6 | 1 | 14 | 7.0 | 7 |
| Moore | 2-2 | 46 | 4-14 | .286 | 1-6 | .167 | 3-4 | .750 | 1 | 10 | 11 | 4 | 3-0 | 2 | 3 | 0 | 12 | 6.0 | 8 |
| Jackson | 2-0 | 28 | 5-9 | .556 | 0-0 | | 1-1 | 1.000 | 3 | 5 | 8 | 0 | 3-0 | 1 | 2 | 1 | 11 | 5.5 | 9 |
| Mitchell | 2-0 | 34 | 3-9 | .333 | 1-4 | .250 | 0-0 | | 0 | 0 | 0 | 4 | 5-0 | 1 | 2 | 0 | 7 | 3.5 | 4 |
| Battle | 2-1 | 29 | 2-12 | .167 | 1-3 | .333 | 0-0 | | 1 | 4 | 5 | 3 | 2-0 | 1 | 2 | 0 | 5 | 2.5 | 3 |
| Vaughn | 2-0 | 8 | 1-3 | .333 | 0-0 | | 0-0 | | 0 | 0 | 0 | 0 | 0-0 | 0 | 0 | 0 | 2 | 1.0 | 2 |
| Larkins | 2-0 | 17 | 0-3 | .000 | 0-0 | | 1-1 | 1.000 | 1 | 5 | 6 | 0 | 1-0 | 0 | 3 | 0 | 1 | 0.5 | 1 |
| Spencer | 2-0 | 15 | 0-1 | .000 | 0-1 | .000 | 0-0 | | 0 | 2 | 2 | 0 | 2-0 | 0 | 0 | 0 | 0 | 0.0 | 0 |
| LIBERTY | 2 | 400 | 54-136 | .397 | 12-40 | .300 | 17-19 | .895 | 20 | 48 | 68 | 29 | 33-0 | 14 | 26 | 4 | 137 | 68.5 | 77 |
| SILVER STARS | 2 | 400 | 41-112 | .366 | 14-39 | .359 | 28-39 | .718 | 13 | 54 | 67 | 28 | 22-1 | 13 | 33 | 9 | 124 | 62.0 | 63 |

Silver Stars vs. Liberty

| | FIELD | GOALS | | | 3-POINT F | G FREE T | HROWS | REBOU | NDS | | | | | | | | | | |
|--------------|-------|-------|--------|------|-----------|----------|--------|-------|-----|-----|-----|-----|-------|-----|----|-----|-----|------|----|
| PLAYER | G-GS | MIN | FG-FGA | PCT | 3FG-FGA | PCT | FT-FTA | PCT | OFF | DEF | TOT | AST | PF-DQ | STL | TO | BLK | PTS | AVG | HI |
| Hammon | 1-1 | 34 | 4-12 | .333 | 2-7 | .286 | 6-6 | 1.000 | 0 | 5 | 5 | 4 | 0-0 | 2 | 4 | 1 | 16 | 16.0 | 16 |
| Young | 2-2 | 66 | 8-22 | .364 | 0-1 | .000 | 9-14 | .643 | 6 | 6 | 12 | 0 | 3-0 | 2 | 8 | 0 | 25 | 12.5 | 15 |
| Crossley | 1-0 | 16 | 4-10 | .400 | 3-9 | .333 | 1-1 | 1.000 | 0 | 2 | 2 | 1 | 1-0 | 0 | 1 | 0 | 12 | 12.0 | 12 |
| Lawson-Wade | 1-0 | 29 | 5-10 | .500 | 2-4 | .500 | 0-0 | | 0 | 1 | 1 | 4 | 0-0 | 1 | 1 | 0 | 12 | 12.0 | 12 |
| Riley | 2-2 | 54 | 5-7 | .714 | 1-2 | .500 | 2-2 | 1.000 | 3 | 9 | 12 | 4 | 7-1 | 2 | 2 | 6 | 13 | 6.5 | 9 |
| Darling | 2-2 | 57 | 4-17 | .235 | 2-5 | .400 | 2-2 | 1.000 | 0 | 5 | 5 | 7 | 4-0 | 2 | 5 | 0 | 12 | 6.0 | 7 |
| Johnson | 1-1 | 28 | 2-5 | .400 | 0-1 | .000 | 2-2 | 1.000 | 0 | 7 | 7 | 1 | 0-0 | 0 | 0 | 0 | 6 | 6.0 | 6 |
| Snell | 2-1 | 42 | 2-11 | .182 | 2-6 | .333 | 4-4 | 1.000 | 1 | 5 | 6 | 1 | 2-0 | 2 | 4 | 0 | 10 | 5.0 | 5 |
| Frazee | 2-0 | 18 | 3-8 | .375 | 2-4 | .500 | 0-2 | .000 | 0 | 6 | 6 | 1 | 0-0 | 0 | 1 | 1 | 8 | 4.0 | 8 |
| Mattera | 2-0 | 18 | 2-4 | .500 | 0-0 | | 1-4 | .250 | 2 | 4 | 6 | 1 | 3-0 | 0 | 3 | 1 | 5 | 2.5 | 5 |
| Perperoglou | 2-1 | 38 | 2-6 | .333 | 0-0 | | 1-2 | .500 | 1 | 4 | 5 | 4 | 2-0 | 2 | 1 | 0 | 5 | 2.5 | 3 |
| SILVER STARS | 2 | 400 | 41-112 | .366 | 14-39 | .359 | 28-39 | .718 | 13 | 54 | 67 | 28 | 22-1 | 13 | 33 | 9 | 124 | 62.0 | 63 |
| LIBERTY | 2 | 400 | 54-136 | .397 | 12-40 | .300 | 17-19 | .895 | 20 | 48 | 68 | 29 | 33-0 | 14 | 26 | 4 | 137 | 68.5 | 77 |





SEATTLE STORM

3421 Thorndyke Ave. W. Seattle, WA 98119 Phone: (206) 217-9622 Fax: (206) 281-5817

www.storm.wnba.com

.....Force 10 Hoops L.L.C. Ownership... Chairperson......Dawn Trudeau President & Chief Executive Officer Karen Bryant Head Coach & Director of Player Personnel Brian AglerNancy Darsch Assistant Coach..... Director of Player Development and Scouting..... . Jenny Boucek Director of Basketball OperationsMissy Bequette Head Athletic Trainer.... Tom Spencer Strength & Conditioning CoachRose Baker Equipment Manager/Video Coordinator......Danielle Yellam Public Relations Manager...... Jennifer Carroll Team Colors.....Storm Green, Storm Gold, Storm Red, Storm Bronze Arena KeyArena at Seattle Center (9,686) Radio....KKNW 1150 AM

2010 Season Series Schedule

 June 18
 New York
 7:30 p.m.

 July 6
 Seattle
 3:00 p.m.

| | All-Time Regular S | eason Series Histo | ory (7-10) |
|--|---|---------------------|---|
| | Home | Road | |
| | 4-4 | 3-6 | |
| | Streak | Last Liberty Win | Last Liberty Loss |
| Overall | Lost 3 | 06/03/08 | 09/01/09 |
| Home | Lost 1 | 06/03/08 | 09/01/09 |
| Road | Lost 5 | 06/26/04 | 08/08/09 |
| | Liberty | | Storm |
| High Scorer High Points Low Points | 25, Christon, 07/14 79, 08/06/05 53, 07/01/07 | /06; 06/03/08 | 33, Jackson, 07/03/08 91, 07/22/06 55, 07/19/00 |

2009 Season Series Results (0-2)

| DATE | SITE | W-L | SCORE | LIBERTY HIGH SCORER | STORM HIGH SCORER |
|-------|----------|-----|-------|---------------------|-------------------|
| 08/08 | Seattle | L | 69-70 | McCarville-22 | Jackson-21 |
| 09/01 | New York | L | 65-58 | Kraayeveld-14 | Little-17 |

Liberty vs. Storm

| | FIELD GOALS | | | 3-POINT FG FREE THROWS | | | REBOUNDS | | | | | | | | | | | | |
|------------|-------------|-----|--------|------------------------|---------|------|----------|-------|-----|-----|-----|-----|-------|-----|----|-----|-----|------|----|
| PLAYER | G-GS | MIN | FG-FGA | PCT | 3FG-FGA | PCT | FT-FTA | PCT | OFF | DEF | TOT | AST | PF-DQ | STL | TO | BLK | PTS | AVG | н |
| Kraayeveld | 2-1 | 55 | 11-20 | .550 | 8-11 | .727 | 0-0 | | 4 | 7 | 11 | 1 | 5-0 | 2 | 2 | 0 | 30 | 15.0 | 16 |
| McCarville | 2-2 | 47 | 12-22 | .545 | 0-0 | | 4-6 | .667 | 5 | 2 | 7 | 4 | 5-0 | 2 | 2 | 2 | 28 | 14.0 | 22 |
| Carson | 2-2 | 55 | 7-21 | .333 | 3-8 | .375 | 1-2 | .500 | 1 | 5 | 6 | 4 | 4-0 | 3 | 3 | 0 | 18 | 9.0 | 13 |
| Christon | 2-2 | 68 | 5-26 | .192 | 2-14 | .143 | 4-4 | 1.000 | 2 | 11 | 13 | 4 | 7-0 | 1 | 3 | 3 | 16 | 8.0 | 9 |
| Vaughn | 2-0 | 28 | 7-10 | .700 | 0-0 | | 1-2 | .500 | 2 | 2 | 4 | 0 | 4-0 | 0 | 6 | 1 | 15 | 7.5 | 11 |
| Moore | 2-2 | 64 | 3-12 | .250 | 1-9 | .111 | 3-4 | .750 | 3 | 10 | 13 | 9 | 8-0 | 2 | 6 | 0 | 10 | 5.0 | 9 |
| Jackson | 2-1 | 26 | 2-5 | .400 | 0-0 | | 1-2 | .500 | 2 | 1 | 3 | 0 | 3-0 | 1 | 4 | 0 | 5 | 2.5 | 4 |
| Spencer | 2-0 | 14 | 1-3 | .333 | 1-3 | .333 | 0-0 | | 0 | 0 | 0 | 0 | 2-0 | 1 | 0 | 0 | 3 | 1.5 | 3 |
| Battle | 2-0 | 24 | 1-6 | .167 | 0-2 | .000 | 0-0 | | 1 | 2 | 3 | 4 | 3-0 | 0 | 2 | 0 | 2 | 1.0 | 2 |
| Larkins | 1-0 | 5 | 0-0 | | 0-0 | | 0-0 | | 1 | 0 | 1 | 2 | 0-0 | 0 | 1 | 0 | 0 | 0.0 | 0 |
| Mitchell | 2-0 | 16 | 0-3 | .000 | 0-1 | .000 | 0-0 | | 0 | 0 | 0 | 7 | 2-0 | 0 | 1 | 0 | 0 | 0.0 | 0 |
| LIBERTY | 2 | 400 | 49-128 | .383 | 15-48 | .313 | 14-20 | .700 | 21 | 40 | 61 | 35 | 43-0 | 12 | 30 | 6 | 127 | 63.5 | 69 |
| STORM | 2 | 400 | 47-108 | .435 | 6-20 | .300 | 35-43 | .814 | 16 | 51 | 67 | 28 | 31-0 | 14 | 32 | 13 | 135 | 67.5 | 70 |

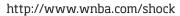
Storm vs. Liberty

| | FIELD GOALS | | | | 3-POINT FG FREE THROWS | | | REBOUNDS | | | | | | | | | | | |
|-----------|-------------|-----|--------|------|------------------------|------|--------|----------|-----|-----|-----|-----|-------|-----|----|-----|-----|------|----|
| PLAYER | G-GS | MIN | FG-FGA | PCT | 3FG-FGA | PCT | FT-FTA | PCT | OFF | DEF | TOT | AST | PF-DQ | STL | TO | BLK | PTS | AVG | HI |
| Jackson | 1-1 | 36 | 6-15 | .400 | 2-4 | .500 | 7-8 | .875 | 1 | 8 | 9 | 2 | 2-0 | 2 | 2 | 1 | 21 | 21.0 | 21 |
| Bird | 2-2 | 72 | 9-20 | .450 | 3-8 | .375 | 3-3 | 1.000 | 0 | 5 | 5 | 8 | 3-0 | 3 | 4 | 0 | 24 | 12.0 | 12 |
| Little | 2-2 | 59 | 9-14 | .643 | 0-1 | .000 | 5-7 | .714 | 6 | 7 | 13 | 0 | 8-0 | 2 | 6 | 0 | 23 | 11.5 | 17 |
| Cash | 2-2 | 73 | 8-20 | .400 | 0-2 | .000 | 5-8 | .625 | 4 | 8 | 12 | 3 | 4-0 | 2 | 9 | 2 | 21 | 10.5 | 11 |
| Burse | 2-1 | 48 | 5-13 | .385 | 0-0 | | 9-10 | .900 | 3 | 5 | 8 | 3 | 4-0 | 0 | 3 | 8 | 19 | 9.5 | 10 |
| Wright | 2-2 | 68 | 6-19 | .316 | 0-1 | .000 | 5-5 | 1.000 | 1 | 9 | 10 | 7 | 5-0 | 4 | 4 | 0 | 17 | 8.5 | 11 |
| Johnson | 2-0 | 27 | 2-4 | .500 | 1-3 | .333 | 1-2 | .500 | 1 | 4 | 5 | 4 | 0-0 | 1 | 1 | 0 | 6 | 3.0 | 4 |
| Batkovic- | 2-0 | 10 | 2-3 | .667 | 0-1 | .000 | 0-0 | | 0 | 4 | 4 | 1 | 4-0 | 0 | 1 | 1 | 4 | 2.0 | 2 |
| Brown | | | | | | | | | | | | | | | | | | | |
| Robinson | 2-0 | 6 | 0-0 | | 0-0 | | 0-0 | | 0 | 1 | 1 | 0 | 1-0 | 0 | 0 | 1 | 0 | 0.0 | 0 |
| STORM | 2 | 400 | 47-108 | .435 | 6-20 | .300 | 35-43 | .814 | 16 | 51 | 67 | 28 | 31-0 | 14 | 32 | 13 | 135 | 67.5 | 70 |
| LIBERTY | 2 | 400 | 49-128 | .383 | 15-48 | .313 | 14-20 | .700 | 21 | 40 | 61 | 35 | 43-0 | 12 | 30 | 6 | 127 | 63.5 | 69 |

TULSA SHOCK

Williams Center Tower One One West Third Street, Suite 1100 Tulsa, OK 74103

Phone: 918-949-9700





| President, Chief Revenue Officer | Steve Swetoha |
|--|------------------|
| Head Coach, General Manager | Nolan Richardson |
| Director of Basketball Operations, Assistant Coach | Wayne Stehlik |
| Assistant Coach | Tammy Bagby |
| Media Relations Manager | Pardeep Toor |

2010 Season Series Schedule

| June 25 | Tulsa | 8:00 p.m. |
|-----------|----------|-----------|
| August 19 | New York | 7:30 p.m. |

| All-Time Regular S Series History (17- | All-Time Playoff Series History (4-5) | | | | | |
|---|--|------|------|--|--|--|
| Home (MSG/RCMH) | Road | Home | Road | | | |
| 13-7 | 5-18 | 3-1 | 1-4 | | | |
| | Last Liberty | | | | | |

| | Streak | Last Liberty Win | Last Liberty Loss |
|-------------|--------------------|---------------------|----------------------------------|
| Overall | Lost 2 | 07/02/09 | 09/10/09 |
| Home | Won 1 | 07/02/09 | 09/14/08 |
| Road | Lost 5 | 07/06/07 | 09/10/09 |
| | Liberty | | Shock |
| High Scorer | 28, Carson, 09/10/ | 09 | 34, Nolan, 06/03/05; 09/10/09 |
| High Points | 87, 08/10/03; 09/1 | 0/09 | 94,09/10/09 |
| Low Points | 53, 08/06/06 | | 52, 05/26/04 |

2009 Season Series Results (1-2)

| DATE | SITE | W-L | SCORE | LIBERTY HIGH SCORER | SHOCK HIGH SCORER |
|-------|----------|-----|-------|---------------------|-------------------|
| 07/02 | New York | W | 64-80 | Christon-25 | Ford-13 |
| 08/04 | Detroit | L | 64-76 | Christon-14 | Nolan-26 |
| 09/10 | Detroit | L | 87-94 | Carson-28 | Nolan-34 |

Liberty vs. Shock

| | FIELD GOALS | | | 3-POINT FG FREE THROWS | | | REBOUNDS | | | | | | | | | | | | |
|------------|-------------|-----|--------|------------------------|---------|------|----------|-------|-----|-----|-----|-----|-------|-----|----|-----|-----|------|----|
| PLAYER | G-GS | MIN | FG-FGA | PCT | 3FG-FGA | PCT | FT-FTA | PCT | OFF | DEF | TOT | AST | PF-DQ | STL | TO | BLK | PTS | AVG | HI |
| Carson | 3-3 | 83 | 14-34 | .412 | 4-12 | .333 | 10-10 | 1.000 | 0 | 5 | 5 | 5 | 7-0 | 5 | 5 | 0 | 42 | 14.0 | 28 |
| Christon | 3-3 | 85 | 8-20 | .400 | 4-12 | .333 | 21-21 | 1.000 | 1 | 6 | 7 | 3 | 5-0 | 3 | 6 | 1 | 41 | 13.7 | 25 |
| Kraayeveld | 3-2 | 82 | 11-26 | .423 | 9-19 | .474 | 2-2 | 1.000 | 2 | 7 | 9 | 5 | 10-0 | 3 | 4 | 1 | 33 | 11.0 | 13 |
| Moore | 3-3 | 89 | 10-29 | .345 | 6-16 | .375 | 0-4 | .000 | 2 | 5 | 7 | 10 | 5-0 | 10 | 6 | 0 | 26 | 8.7 | 15 |
| McCarville | 2-2 | 49 | 6-15 | .400 | 0-0 | | 5-5 | 1.000 | 3 | 5 | 8 | 6 | 8-0 | 1 | 3 | 2 | 17 | 8.5 | 12 |
| Jackson | 3-1 | 45 | 8-15 | .533 | 0-0 | | 5-6 | .833 | 2 | 6 | 8 | 1 | 5-0 | 2 | 3 | 1 | 21 | 7.0 | 12 |
| Vaughn | 3-1 | 55 | 9-13 | .692 | 0-0 | | 3-4 | .750 | 5 | 3 | 8 | 2 | 6-0 | 1 | 2 | 0 | 21 | 7.0 | 15 |
| Mitchell | 3-0 | 34 | 3-11 | .273 | 1-6 | .167 | 2-2 | 1.000 | 0 | 4 | 4 | 3 | 3-0 | 2 | 2 | 0 | 9 | 3.0 | 6 |
| Spencer | 3-0 | 52 | 3-11 | .273 | 3-7 | .429 | 0-0 | | 1 | 5 | 6 | 1 | 2-0 | 1 | 3 | 0 | 9 | 3.0 | 9 |
| Battle | 3-0 | 34 | 2-9 | .222 | 1-2 | .500 | 3-4 | .750 | 0 | 5 | 5 | 3 | 2-0 | 4 | 3 | 0 | 8 | 2.7 | 7 |
| Larkins | 3-0 | 19 | 2-5 | .400 | 0-0 | | 0-1 | .000 | 0 | 4 | 4 | 0 | 4-0 | 3 | 3 | 0 | 4 | 1.3 | 4 |
| LIBERTY | 3 | 625 | 76-188 | .404 | 28-74 | .378 | 51-59 | .864 | 16 | 55 | 71 | 39 | 57-0 | 35 | 42 | 5 | 231 | 77.0 | 87 |
| SHOCK | 3 | 625 | 80-174 | .460 | 18-50 | .360 | 56-68 | .824 | 30 | 85 | 115 | 49 | 62-2 | 20 | 59 | 13 | 234 | 78.0 | 94 |

Shock vs. Liberty

| | FIELD | GOALS | | | 3-POINT F | G FREE 1 | THROWS | REBOU | INDS | | | | | | | | | | |
|---------------|-------|-------|--------|------|-----------|----------|--------|-------|------|-----|-----|-----|-------|-----|----|-----|-----|------|----|
| PLAYER | G-GS | | FG-FGA | PCT | 3FG-FGA | | FT-FTA | PCT | | DEE | TOT | AST | DE DO | STL | TO | BLK | PTS | AVG | ні |
| | | | | | | PCT | | | OFF | DEF | TOT | | PF-DQ | | TO | BLK | | | |
| Nolan | 3-3 | 100 | 26-45 | .578 | 8-17 | .471 | 12-16 | .750 | 4 | 18 | 22 | 9 | 10-1 | 3 | 9 | 1 | 72 | 24.0 | 34 |
| Smith | 2-2 | 74 | 8-26 | .308 | 3-14 | .214 | 4-4 | 1.000 | 1 | 4 | 5 | 9 | 4-0 | 2 | 1 | 2 | 23 | 11.5 | 16 |
| Braxton | 3-0 | 58 | 11-16 | .688 | 0-0 | | 9-9 | 1.000 | 8 | 13 | 21 | 5 | 9-0 | 0 | 8 | 4 | 31 | 10.3 | 12 |
| Ford | 3-3 | 84 | 11-21 | .524 | 0-0 | | 6-11 | .545 | 7 | 13 | 20 | 2 | 11-0 | 4 | 9 | 0 | 28 | 9.3 | 13 |
| McWilliams | 3-3 | 82 | 8-16 | .500 | 0-0 | | 11-12 | .917 | 4 | 13 | 17 | 9 | 5-0 | 1 | 5 | 2 | 27 | 9.0 | 10 |
| Zellous | 3-0 | 52 | 6-17 | .353 | 1-2 | .500 | 8-8 | 1.000 | 2 | 7 | 9 | 5 | 9-1 | 3 | 12 | 3 | 21 | 7.0 | 11 |
| Hornbuckle | 3-3 | 106 | 6-20 | .300 | 5-10 | .500 | 2-4 | .500 | 3 | 14 | 17 | 6 | 7-0 | 3 | 6 | 1 | 19 | 6.3 | 8 |
| Sanni | 2-0 | 14 | 3-4 | .750 | 0-0 | | 2-2 | 1.000 | 1 | 1 | 2 | 0 | 1-0 | 1 | 1 | 0 | 8 | 4.0 | 4 |
| Teasley (TOT) | 2-2 | 55 | 2-8 | .250 | 2-7 | .286 | 0-0 | | 0 | 2 | 2 | 9 | 4-0 | 2 | 4 | 0 | 6 | 3.0 | 3 |
| Teasley (DET) | 1-1 | 28 | 1-5 | .200 | 1-5 | .200 | 0-0 | | 0 | 0 | 0 | 4 | 3-0 | 0 | 3 | 0 | 3 | 3.0 | 3 |
| Kelly (TOT) | 3-0 | 29 | 1-4 | .250 | 0-1 | .000 | 6-6 | 1.000 | 1 | 2 | 3 | 1 | 1-0 | 2 | 4 | 0 | 8 | 2.7 | 4 |
| Kelly (DET) | 1-0 | 6 | 0-1 | .000 | 0-0 | | 2-2 | 1.000 | 0 | 0 | 0 | 0 | 0-0 | 1 | 1 | 0 | 2 | 2.0 | 2 |
| Farris | 1-0 | 6 | 0-0 | | 0-0 | | 0-0 | | 0 | 0 | 0 | 0 | 1-0 | 1 | 0 | 0 | 0 | 0.0 | 0 |
| Haynie | 2-0 | 15 | 0-3 | .000 | 0-2 | .000 | 0-0 | | 0 | 2 | 2 | 0 | 2-0 | 1 | 2 | 0 | 0 | 0.0 | 0 |
| SHOCK | 3 | 625 | 80-174 | .460 | 18-50 | .360 | 56-68 | .824 | 30 | 85 | 115 | 49 | 62-2 | 20 | 59 | 13 | 234 | 78.0 | 94 |
| LIBERTY | 3 | 625 | 76-188 | .404 | 28-74 | .378 | 51-59 | .864 | 16 | 55 | 71 | 39 | 57-0 | 35 | 42 | 5 | 231 | 77.0 | 87 |





WASHINGTON MYSTICS

601 F Street NW, 3rd Floor, Washington, DC 20004 Phone: (202) 527-7540 Fax: (202) 527-7359 www.washingtonmystics.com

| Ownership | | Lincoln Holdings LLC |
|--------------------------|--------------------|------------------------|
| Chairman & Majority Ow | ner | Ted Leonsis |
| President, Managing Par | tner & Owner | Sheila C. Johnson |
| Chief Operating Officer | | Greg Bibb |
| General Manager & Vice I | President | Angela Taylor |
| Head Coach | | Julie Plank |
| Assistant Coaches | Trudi La | acey, Marianne Stanley |
| Vice President, Commun | ications | Ketsia Colimon |
| | | |
| Strength & Conditioning | Coach | Lisa Ciaravella |
| Team Colors | | Blue, Gold and White |
| Arena | V | erizon Center (10,100) |
| TV/Radio | w | ashingtonmystics.com |
| 2010 | Season Series Sche | iule |
| May 21 | Washington | 7:00 p.m. |
| J une 12 | Washington | 7:00 p.m. |
| July 15 | New York | 12:00 p.m. |
| August 6 | New York | 7:30 p.m. |
| August 20 | Washington | 7:00 p.m. |
| | | |

| | All-Time Regular So Series History (28- | | All-Time Playoff Series History (4-1) | | | | | |
|-------------|--|---------------------|--|--------|--|--|--|--|
| | Home (MSG/RCMH) | Road | Home | Road | | | | |
| | 16-6 | 12-10 | 3-0 | 1-1 | | | | |
| | Streak | Last Liberty Win | | | | | | |
| Overall | Won 2 | 09/13/09 | 07/30/09 | | | | | |
| Home | Won 1 | 09/13/09 | 07/30/09 | | | | | |
| Road | Won 1 | 08/16/09 | 07/18/09 | | | | | |
| | Liberty | | Mystics | | | | | |
| High Scorer | 28, McCarville, 07/30/0 | 09 | 31, Holdsclaw, 06 | /10/01 | | | | |
| High Points | 93,08/13/06 | | 95, 05/23/06 | | | | | |
| Low Points | 54, 08/08/02; 07/08/0 |)4 | 45,08/23/98 | | | | | |

2009 Season Series Results (2-2)

| DATE | SITE | W-L | SCORE | LIBERTY HIGH SCORER | MYSTICS HIGH SCORER |
|-------|------------|-----|-------|---------------------|---------------------|
| 07/18 | Washington | L | 67-68 | Christon-21 | Harding-23 |
| 07/30 | New York | L | 78-75 | McCarville-28 | Beard-28 |
| 08/16 | Washington | W | 60-59 | McCarville-19 | Beard-18 |
| 09/13 | New York | W | 65-86 | Carson-17 | Currie-17 |


Liberty vs. Mystics


| | FIELD GOALS 3-P | | | | 3-POINT F | G FREE T | HROWS | REBOU | NDS | | | | | | | | | | |
|------------|-----------------|-----|---------|------|-----------|----------|--------|-------|-----|-----|-----|-----|-------|-----|----|-----|-----|------|----|
| PLAYER | G-GS | MIN | FG-FGA | PCT | 3FG-FGA | PCT | FT-FTA | PCT | OFF | DEF | TOT | AST | PF-DQ | STL | TO | BLK | PTS | AVG | HI |
| McCarville | 4-4 | 106 | 24-41 | .585 | 0-1 | .000 | 18-20 | .900 | 4 | 12 | 16 | 11 | 7-0 | 11 | 14 | 8 | 66 | 16.5 | 28 |
| Christon | 4-4 | 120 | 18-40 | .450 | 11-24 | .458 | 9-13 | .692 | 4 | 12 | 16 | 5 | 17-0 | 5 | 10 | 3 | 56 | 14.0 | 21 |
| Carson | 4-4 | 85 | 12-26 | .462 | 4-9 | .444 | 1-2 | .500 | 2 | 4 | 6 | 5 | 7-0 | 3 | 4 | 4 | 29 | 7.3 | 17 |
| Jackson | 4-2 | 63 | 10-18 | .556 | 0-0 | | 7-8 | .875 | 3 | 12 | 15 | 2 | 6-0 | 3 | 5 | 2 | 27 | 6.8 | 14 |
| Larkins | 2-0 | 21 | 3-5 | .600 | 0-0 | | 6-8 | .750 | 2 | 4 | 6 | 0 | 4-0 | 2 | 1 | 2 | 12 | 6.0 | 9 |
| Kraayeveld | 4-2 | 89 | 7-19 | .368 | 4-9 | .444 | 5-8 | .625 | 2 | 14 | 16 | 1 | 6-0 | 2 | 6 | 5 | 23 | 5.8 | 7 |
| Moore | 4-4 | 109 | 8-30 | .267 | 2-10 | .200 | 1-2 | .500 | 1 | 12 | 13 | 19 | 9-0 | 9 | 7 | 0 | 19 | 4.8 | 8 |
| Spencer | 4-0 | 48 | 5-11 | .455 | 4-7 | .571 | 5-5 | 1.000 | 2 | 4 | 6 | 1 | 2-0 | 1 | 2 | 1 | 19 | 4.8 | 9 |
| Battle | 4-0 | 67 | 7-14 | .500 | 2-4 | .500 | 0-0 | | 1 | 12 | 13 | 4 | 8-0 | 3 | 6 | 0 | 16 | 4.0 | 6 |
| Vaughn | 4-0 | 40 | 6-16 | .375 | 0-1 | .000 | 3-4 | .750 | 2 | 5 | 7 | 1 | 9-0 | 0 | 4 | 0 | 15 | 3.8 | 9 |
| Mitchell | 4-0 | 51 | 2-14 | .143 | 2-6 | .333 | 0-0 | | 1 | 5 | 6 | 10 | 7-0 | 0 | 3 | 0 | 6 | 1.5 | 3 |
| LIBERTY | 4 | 800 | 102-234 | .436 | 29-71 | .408 | 55-70 | .786 | 24 | 96 | 120 | 59 | 82-0 | 39 | 66 | 25 | 288 | 72.0 | 86 |
| MYSTICS | 4 | 800 | 99-239 | .414 | 14-39 | .359 | 58-86 | .674 | 39 | 101 | 140 | 49 | 66-0 | 30 | 70 | 16 | 270 | 67.5 | 78 |

Mystics vs. Liberty

| rrystr | CO M | 3 | IDCI | · y | | | | | | | | | | | | | | | |
|-----------|-------|-------|---------|------------|---------|------------------------|--------|----------|-----|-----|-----|-----|-------|-----|----|-----|-----|------|----|
| | FIELI | GOALS | | | 3-POINT | 3-POINT FG FREE THROWS | | REBOUNDS | | | | | | | | | | | |
| PLAYER | G-GS | MIN | FG-FGA | PCT | 3FG-FGA | PCT | FT-FTA | PCT | OFF | DEF | TOT | AST | PF-DQ | STL | TO | BLK | PTS | AVG | HI |
| Beard | 3-3 | 106 | 26-45 | .578 | 3-7 | .429 | 4-9 | .444 | 0 | 12 | 12 | 10 | 6-0 | 4 | 7 | 4 | 59 | 19.7 | 28 |
| Harding | 4-4 | 128 | 16-37 | .432 | 2-10 | .200 | 12-12 | 1.000 | 1 | 12 | 13 | 16 | 2-0 | 5 | 9 | 0 | 46 | 11.5 | 23 |
| Currie | 4-4 | 92 | 11-32 | .344 | 3-3 | 1.000 | 17-21 | .810 | 9 | 14 | 23 | 8 | 8-0 | 3 | 5 | 3 | 42 | 10.5 | 17 |
| Sanford | 4-0 | 70 | 12-24 | .500 | 0-0 | | 8-16 | .500 | 5 | 7 | 12 | 1 | 13-0 | 2 | 8 | 0 | 32 | 8.0 | 16 |
| Langhorne | 4-4 | 110 | 11-20 | .550 | 0-0 | | 4-6 | .667 | 9 | 20 | 29 | 4 | 6-0 | 2 | 11 | 3 | 26 | 6.5 | 7 |
| Melvin | 4-4 | 76 | 7-17 | .412 | 0-1 | .000 | 4-5 | .800 | 6 | 10 | 16 | 4 | 13-0 | 3 | 10 | 5 | 18 | 4.5 | 7 |
| Ajavon | 4-1 | 53 | 6-30 | .200 | 2-5 | .400 | 3-8 | .375 | 5 | 6 | 11 | 1 | 3-0 | 3 | 5 | 0 | 17 | 4.3 | 15 |
| Blue | 2-0 | 26 | 2-5 | .400 | 1-1 | 1.000 | 2-2 | 1.000 | 0 | 2 | 2 | 0 | 0-0 | 1 | 3 | 0 | 7 | 3.5 | 7 |
| Coleman | 4-0 | 71 | 3-15 | .200 | 2-9 | .222 | 1-2 | .500 | 2 | 9 | 11 | 2 | 6-0 | 3 | 3 | 1 | 9 | 2.3 | 7 |
| Mosby | 4-0 | 39 | 3-8 | .375 | 0-0 | | 3-5 | .600 | 2 | 5 | 7 | 0 | 6-0 | 2 | 4 | 0 | 9 | 2.3 | 9 |
| Mann | 3-0 | 29 | 2-6 | .333 | 1-3 | .333 | 0-0 | | 0 | 4 | 4 | 3 | 3-0 | 2 | 0 | 0 | 5 | 1.7 | 3 |
| MYSTICS | 4 | 800 | 99-239 | .414 | 14-39 | .359 | 58-86 | .674 | 39 | 101 | 140 | 49 | 66-0 | 30 | 70 | 16 | 270 | 67.5 | 78 |
| LIBERTY | 4 | 800 | 102-234 | .436 | 29-71 | .408 | 55-70 | .786 | 24 | 96 | 120 | 59 | 82-0 | 39 | 66 | 25 | 288 | 72.0 | 86 |







GARDEN OF DREAMS

The Garden of Dreams Foundation is a non-profit charity that works closely with all areas of Madison Square Garden, including the Liberty, Knicks, Rangers, MSG Media, MSG Entertainment and Fuse to make dreams come true for kids in our area.

Garden of Dreams partners with local children's hospitals, "wish" organizations and community based organizations to build on-going, unforgettable programs for children in the tri-state area suffering from devastating illness, homelessness, abuse, hunger, extreme poverty and tragedy.

During the 2009 season, the Liberty and Garden of Dreams hosted a variety of events for thousands of area children including the first ever "Dream Week" summer adventure in partnership with all areas of Madison Square Garden. As part of "Dream Week," teens from the Children's Aid Society spent "Liberty Dream Day" with the entire team and coaching staff, receiving personalized Liberty jerseys, an exclusive tour of the Liberty locker room and player lounge, followed by a fun and fundamentals basketball clinic.

As part of the Foundation's "Show Kids New York" program, Janel McCarville and Leilani Mitchell joined a group of children from Harlem Dowling for an afternoon of bowling at Lucky Strike Lanes in mid-town Manhattan.

Additionally, the Liberty and Garden of Dreams hosted their in-arena toy and school supply drives, an annual staple, which collected close to 200 toys and more than 1,000 school supplies. The toys and school supplies were distributed by Loree Moore, Erlana Larkins, Shameka Christon and Essence Carson to Foundation partners, Maria Fareri Children's Hospital, Loisaida and the Life Center.

The Liberty also hosted several "Dream Nights" throughout the season where children received behind-the-scenes tours of The Garden, watched the team's pre-game warm-ups courtside and enjoyed the game in a luxury suite.

For the Liberty's 14th season, there are significant, on-going plans to continue to brighten the lives of tri-state area children in crisis through "Show Kids New York," the third annual "Liberty Dream Day," "Dream Nights," hospital visits, toy and school supply drives and other once-in-a-lifetime opportunities.





A LIBERTY FAN'S BEST FRIEND

Scanning the crowd at New York Liberty games, you will find many exciting and friendly faces, but one face that stands out is the one that belongs to the New York Liberty mascot, Maddie. Like most dogs, Maddie is lovable and huggable and known for a unique personality among the Liberty faithful.

Besides being a fan favorite, Maddie plays an important role for the team during the Liberty pre-game ceremony. Before every game, you will find Maddie doing pushups and getting the Liberty players pumped up for the game. With less than a minute before tip-off, Maddie leads The Garden crowd in a L-I-B-E-R-T-Y chant while spelling out the name at center court.

In addition to on-court antics, Maddie is also known for valuable work off the court. Whether it is making appearances at the NBA Store in New York City, or pumping up the crowd at The CBS Early Show, you can always count on Maddie to spread happiness throughout the day.

A fact unknown to most, Maddie is named after the Liberty's home arena, Madison Square Garden, and has been entertaining fans at Liberty games since the WNBA's inception in 1997.



LIBERTY DANCE TEAMS

LIBERTY TORCH PATROL

Since the team's inception in 1997, Liberty fans have come to expect several things: championship basketball, deafening crowd noise, New York celebrities and great game entertainment. Performing at every game, the Liberty Torch Patrol has become one of the hottest acts in town, capturing the spirit of the Liberty by combining great dance choreography with high-flying cheerleading stunts and acrobatics.

In addition to their performances during time-outs and half-time, the Torch Patrol does whatever it takes to get Liberty fans involved in the action, including t-shirt sling-shots, streamer cannons and pre-game giveaways. The 16-member Torch Patrol is comprised of both men and women with extensive experience in either professional dance or cheerleading.

LIL' TORCHES

Liberty games are ageless - whether young or old, everyone has a great time. Look no further than the Lil' Torches for proof of just how true that is. The Liberty's junior dance group features local children between the ages of 6-14. When they perform at weekend games at The Garden, they receive just as big of an ovation as Liberty players do! They will once again be brightening games in 2010.



TIMELESS TORCHES

The most recent addition to the Liberty family is a little bit older and a whole lot wiser. The Timeless Torches show that you don't have to be young to be a Liberty fan – just young at heart. This dance group consists of men and women over the age of 40 who want to share their love of the Liberty with the crowd. The Timeless Torches made their debut in 2005, and were a hit from the get-go, making an impact on fans at The Garden, and even showed off their Liberty spirit to a national audience when they performed on ABC's Good Morning America. They have also represented New York by performing at WNBA All-Star Games in 2006, 2007 and 2009. Keep an eye out for this popular and memorable dance troupe, when it returns to MSG for its sixth season this summer.







WNBA IN THE COMMUNITY

Through WNBA Cares, the WNBA is deeply committed to creating programs that improve the quality of life for all people, with a special emphasis on education, youth and family development and health and wellness.



WNBA GREEN

The WNBA is committed to a long-term environmental plan through the implementation of sustainable business practices and procedures that decrease the league's carbon footprint and contribute to a clean, healthy environment. The WNBA Greening Initiative is an innovative program designed to reduce the environmental impact of the league's operations and events.



Breast Health Awareness

The WNBA Breast Health Awareness program has focused on generating awareness and educating women about breast cancer in addition to raising funds for the initiative.

WNBA FIT

Encourages girls and women of all ages to learn more about their bodies and the importance of physical fitness through programs related to health, fitness, nutrition and self-esteem. Programming inspires girls and women to get started on "being fit" through small changes in their daily routine.

TThe NBA FIT/ WNBA FIT Challenge is free for boys and girls ages 14 and under, and encourages participants to maintain healthy, active lifestyles. The competition will offer more than 100,000 youngsters the chance to demonstrate their physical fitness through a time-based fitness course that includes line sprints, jump rope, speed revolutions, wall passes, and defensive shuffles. The challenge tests participants' speed, strength, agility, and overall physical fitness.

Dribble, Dish & Swish is free for boys and girls ages 7 to 12 and encourages participants to be active and to maintain healthy lifestyles. The competition gives participants the opportunity to showcase their fundamental basketball skills and physical fitness through a time-based, half-court obstacle course. The local champion in each age and gender group will receive an all-expense paid trip to NBA All-Star 2010 in Dallas, Texas, where they will compete in the national finals for the chance serve as a ball kid at a select NBA All-Star event.



READ TO ACHIEVE

A year-round, league-wide initiative that promotes the values of reading and on-line literacy and encourages families and adults to read regularly with young children. The program includes special reading time-outs, the donation of books and literacy materials to schools and community based organizations, and the creation of Reading and Learning Centers and Reading Corners throughout the world.





VACCINES FOR TEENS

A national multimedia campaign designed to educate teens and their parents about the importance of vaccination against, potentially life-threatening diseases.









MSG HISTORY

THE CURRENT GARDEN—located between 31st and 33rd Streets and Seventh and Eighth Avenues on Manhattan's West Side—is the fourth building (third site) to be named Madison Square Garden.

GARDEN I was located at Madison Square: 26th Street and Madison Avenue. It was originally opened in 1874 (at a cost of \$35,000) by the legendary P.T. Barnum as "Barnum's Monster Classical and Geological Hippodrome." However, it was soon renamed "Gilmore's Garden" when the lease was auctioned off to bandmaster Patrick S. Gilmore (the term "Garden" was used often during this period to denote a place of public gathering and entertainment).

The building, which had 28-foot walls without a roof, hosted a varied schedule of social and fraternal meetings, flower shows and commercial exhibitions. When Gilmore's lease expired in 1878, it was picked up briefly by W. M. Tileson. The following year, William Vanderbilt of the New York Central Railroad assumed control of the facility and officially renamed it "Madison Square Garden" on May 31, 1879. Featuring a sports and entertainment program that stressed such events as boxing and the National Horse Show, Garden I stood until its demolition in 1889.

GARDEN II was constructed on the site of Garden I, opening on Jun. 16, 1890 at a cost of \$1.5 million. It contained an 8,000-seat main arena, 1,500-seat concert hall, 1,200-seat theatre and the world's largest indoor swimming pool. The Spanish Renaissance-style structure was topped by its most famous feature: a 32-story tower and roof garden atop which stood Augustus Saint-Gauden's gold statue of Diana, Goddess of the Hunt.

Stanford White, the renowned architect who designed Garden II, also figured in its most famous—and infamous—event. On the night of Jun. 25, 1906, White was gunned down in the Garden's rooftop garden by Pittsburgh millionaire Harry Thaw, allegedly in revenge for White's long-standing affair with Thaw's wife, showgirl Evelyn Nesbit. The White-Thaw-Nesbit love triangle was ultimately immortalized in the 1955 film The Girl in the Red Velvet Swing—starring Ray Milland as White and Joan Collins as Nesbit—and in the recent best-seller American Eve by Paula Uruburu (Riverhead Books, 2008). Nesbit died in obscurity in California at age 81 in 1967.

Garden II hosted a sporting card heavy with boxing, wrestling, six-day bicycle races and horse shows, along with national events such as the 1924 Democratic National Convention, a marathon that lasted through 16 days and 103 ballots. Movie buffs will recall that in Orson Welles' 1941 classic Citizen Kane, Charles Foster Kane's acceptance of the 1916 New York gubernatorial nomination takes place at Garden II (although, obviously, it wasn't actually filmed there).

Garden II closed with a boxing card on May 5, 1925, followed by a mournful eulogy by ring announcer Joe Humphreys: "Farewell to thee, o temple of fistiana. Farewell to thee, o sweet Miss Diana...". The New York Life Insurance Building (51 Madison Avenue) occupies the former site of Gardens I and II, while Diana found a new home at the Philadelphia Museum of Art.

GARDEN III: The "Old Garden"—was built in just 249 days at 49th Street and Eighth Avenue under the watchful eyes of promoter Tex Rickard and architect Thomas Lamb. The fabled 18,000-seat arena, built at a cost of \$5.6 million, opened with a six-day bicycle race on Nov. 24, 1925, and for 43 years was America's premier sports and entertainment showplace. Ironically, Rickard did not live to see the blossoming of Garden III, suffering a fatal appendicitis attack on Jan. 6, 1929.

Anyone who ever set foot in the Old Garden remembers its unforgettable atmosphere...the sky-high balcony... the haze from decades of cigarette smoke...the main lobby, a schmoozer's paradise...the marquee...G.O. Cards... the organ (played first by Gladys Goodding, later by Virginia Thomas)...the unmistakable voice of John Condon... the Nedick's and Adam Hats stores that flanked the main entrance...

MSG HISTORY

Sports—especially hockey, basketball, boxing and track—would be the lifeblood of the Old Garden. But it also hosted entertainment extravaganzas ranging from the Ringling Bros. and Barnum & Bailey Circus and the Gene Autry Rodeo to star-studded spectacles like Mike Todd's 1957 anniversary party for his film Around the World in 80 Days and President John F. Kennedy's May 19, 1962 birthday party which featured Marilyn Monroe's breathless version of "Happy Birthday." On the screen, the Garden provided the inspiration, and title, for the 1932 Paramount epic Madison Square Garden, starring Jack Oakie and ZaSu Pitts, as well as the on-location backdrop for the harrowing final reel of John Frankenheimer's 1962 classic The Manchurian Candidate.

The last event ever was the Westminster Dog Show, over Feb. 12-13, 1968. After the Old Garden was demolished, the site was used for years as a Kinney parking lot. The Worldwide Plaza office/apartment complex, which opened in 1989, now occupies the site.

GARDEN IV: On Nov. 3, 1960, Garden president Irving Mitchell Felt announced plans for a new Madison Square Garden–Garden IV–to eventually be built at 33rd Street between Seventh and Eighth Avenues, atop Pennsylvania Station.

Prospective sites for a New Garden had been discussed throughout the mid- and late-'50s, especially the area at Columbus Circle which would eventually house the New York Coliseum and, ultimately, the Time Warner Center.

Then the Garden Corporation obtained the coveted "air rights" above Penn Station from the Pennsylvania Railroad in 1961. The Railroad had entertained the idea of selling Penn Station's air rights as far back as 1951, when faced with a \$72 million deficit. In 1955, Railroad president James Symes and famed real estate developer William Zeckendorf signed an agreement to option the Station's air rights for an industrial-commercial "Palace of Progress", with a new, renovated Penn Station below street level. When the project fell through, the Railroad sold the air rights to the Garden Corporation. Above-ground demolition of Penn Station began on Oct. 28, 1963, with new concrete poured starting on May 1, 1964.

The effort was not without its critics, one of whom called the destruction of Penn Station "an act of irresponsible public vandalism." Ultimately, Penn Station's legacy was the New York City Landmarks Preservation Commission, the guiding force behind a series of laws that today protect more than 1,000 individual city landmarks.

Garden IV opened as a glittering sports and entertainment showplace, with its distinctive circular, cable-suspended roof above the 19,000-seat arena, its 5,000-seat Felt Forum, 48-lane Bowling Center, 500-seat cinema, Hall of Fame Club, National Art Museum of Sport, 50,000-square foot Exposition Rotunda and 29-story office building (Two Penn Plaza) attached by a pedestrian mall.

The first element of the New Garden complex to open its doors was the Bowling Center, on Oct. 30, 1967. On Nov. 26, 1967, the Felt Forum opened with a performance of the Welsh and Scots Guards.

The "New Garden" itself officially opened on Feb. 11, 1968, when Bob Hope and Bing Crosby hosted "The Night of the Century," a star-studded salute to the USO.

AND A NEW ERA DAWNS...: The planned renovation of The World's Most Famous Arena will transform Madison Square Garden into a state-of-the-art building that will enhance the experience for customers, athletes, entertainers, fans and partners. The complete transformation will dramatically increase the breadth of virtually all areas. Highlights will include a dramatically redesigned lobby entrance, wider and more spacious public concourses with spectacular views of the city, more comfortable seats and better sightlines, newly designed suites, more food and beverage options, additional restrooms and improved dressing rooms, locker rooms, green rooms and production offices for athletes and performers. The renovated lower bowl is expected to be open for the 2011-12 regular seasons and the renovated upper bowl for the 2012-13 regular seasons.



MSG NETWORK

MSG television network has been providing thrills for New York-area sports fans for nearly 41 years. MSG's historic first telecast was on October 15, 1969 with the New York Rangers' home opener against the Minnesota North Stars to 18,000 cable television subscribers in lower Manhattan. Today, the network is available in over 10.8 million homes in the broader New York region and across the nation.

Since its inception, MSG has prided itself on being a leader in the sports television industry by staying on the cutting edge of sports technology. In 1998, MSG became the first regular provider of sporting events in high definition (HD). This year, MSG delivered the world's first hockey game in 3D. Currently MSG, along with sister network MSG Plus, telecasts nearly 700 live events per year, of which over 350 are shown in HD. The two networks serve as the television home for the New York Knicks, New York Rangers, New York Liberty, New York Islanders, New Jersey Devils, and the Red Bull New York, offering fans live sports action year around along with an extensive line-up of original programming.

MSG is proud to enter its 14th season as the television home for New York Liberty games. The network has provided coverage of the Liberty since the team's debut season in the summer of 1997.

KENNY ALBERT

One of the most versatile sports broadcasters in the country, Kenny joined the booth last season to call the play-by-play action. In nearly 20 years in broadcasting, he has become a fixture in the New York Rangers radio booth calling play-by-play action since 1995. Away from MSG, Kenny has served as an announcer for FOX Sports for over ten years, calling play-by-play for the NFL and MLB.



MIKE CRISPINO

A seasoned sports host and play-by-play broadcaster, Mike will handle play-by-play duties this season for Liberty telecasts. In his over 15 years at MSG, he has handled a multitude of roles including serving as host and play-by-play announcer for nearly all of the major sports leagues. Mike currently serves as the fill-in television and radio play-by-play announcer for New York Knicks and New York Rangers.



MARY MURPHY

A long-standing personality in women's basketball, Mary is the former head coach and general manager of the Sacramento Monarchs. She has worked as an analyst for women's college basketball for FSN since 1999 and was the television and radio voice of the Miami Sol from 2000 to 2003. Mary enters her fifth consecutive season as an analyst for the Liberty on MSG.



NEW YORK LIBERTY 2010 SEATING CHART

