



- TABLE OF CONTENTS
- **2010 ROSTER**

PLAYERS

- NICKY **ANOSIKE**
- SEIMONE AUGUSTUS
- REBEKKAH **Brunson**
- OUANITRA **HOLLINGSWORTH**
- CHARDE HOUSTON
- MAMCHÉTOU **MAÏGA-BA**
- GABRIELA MARGINEAN
- NÚRIA **MARTÍNEZ**
- RASHANDA McCANTS
- LINDSAY WHALEN
- CANDICE WIGGINS
- MONICA WRIGHT
- FREE **AGENTS**

SECTIONS

- ADMINISTRATION
- MEDIA
- 2009 RECAP
- **MISTORY**
- **F** RECORDS
- **PLAYOFFS**
- PRESEASON
- **OPPONENTS**
- **WNBA**
- COMMUNITY

2010 MINNESOTA LYNX SCHEDULE







= HOME





Times subject to change. All games PM CST.



- **SCHEDULE**
- ▼ TABLE OF CONTENTS
- **2010 ROSTER**

PLAYERS

- NICKY **ANOSIKE**
- SEIMONE **AUGUSTUS**
- REBEKKAH **BRUNSON**
- P QUANITRA HOLLINGSWORTH
- CHARDE **HOUSTON**
- ▼ HAMCHÉTOU MAÏGA-BA
- **▼** GABRIELA **MARGINEAN**
- NÚRIA **MARTÍNEZ**
- RASHANDA McCANTS
- LINDSAY **WHALEN**
- CANDICE WIGGINS
- MONICA WRIGHT
- FREE **AGENTS**

SECTIONS

- ADMINISTRATION
- MEDIA
- **7** 2009 RECAP
- HISTORY
- **F** RECORDS
- **PLAYOFFS**
- PRESEASON
- OPPONENTS
- **WNBA**
- COMMUNITY

THE CREDITS

TABLE OF CONTENTS

Executive Editor	Aaron	Seehusen
LACCULIVE EUILUI		Decliusell

- Editorial Contributors / Lauren Hazuka & Paul Swanson
- Art Direction and Design F Emilie Rainsberry
- Senior VP of Marketing &
- Communications (CMO) **▼** Ted Johnson
- Creative Services Manager <a>▼ Henry Moore
- Production & Logistics Manager / John Schissel
 - Photography David Sherman, NBA Photos



Copyright © 2010 Minnesota Lynx. All WNBA and team insignias depicted in this publication are the property of WNBA Properties, Inc., and the respective teams and may not be reproduced for commercial purposes without the prior written consent of WNBA Properties, Inc.

The information contained in this publication was compiled by the Minnesota Lynx and is provided as a courtesy to our fans and the media. The information may be used for personal or editorial purposes only, Any commercial use of this information is prohibited without the prior written consent of the Minnesota Lynx.

600 First Avenue North | Minneapoils, MN 55403 p. 612.673.8400 | f. 612.673.8407

PLAYERS —	
Roster Page	1
Nicky Anosike	2
Seimone Augustus	4
Rebekkah Brunson	6
Quanitra Hollingsworth	8
Charde Houston	9
Hamechetou Maiga-Ba	11 13
Gabriela Marginean Nuria Martinez	14
Rashanda McCants	15
Lindsay Whalen	16
Candice Wiggins	18
Monica Wright	20
Free Agents	21
A DA AINIICTE A TIONI	
ADMINISTRATION —	00
Staff Directory	22
Glen Taylor/Limited Partners	23 24
Rob Moor/Chris Wright Roger Griffith/Conrad Smith	25
Cheryl Reeve`	26
Jim Petersen/Shelley Patterson/Katie Alsdurf	27
Medical Staff	28
Lynx Front Office/Target Center & AEG Staff	29
Prowl	30
Arena Map & Pricing	31
Lynx Party Zone	32
MEDIA -	
Public Relations/Broadcast	33
Media Information/Key Dates	34
media information/ ney bates	04
2009 RECAP ————	
2009 Roster/Season Stats	35
Game-by-Game Stats/Day-by-Day Stats	36
Season Superlatives	37
Season Summary	38
LUCTORY	
HISTORY	20
2008 Team Roster/Day-by-Day Stats 2008 Game-by-Game/Season Stats	39
2007 Team Roster/Day-by-Day Stats	41
2007 Game-by-Game/Season Stats	42
2006 Team Roster/Day-by-Day Stats	43
2006 Game-by-Game/Season Stats	44
2005 Team Roster/Day-by-Day Stats	45
2005 Game-by-Game/Season Stats	46
2004 Team Roster/Day-by-Day Stats	47
2004 Game-by-Game/Season Stats	48
2003 Team Roster/Day-by-Day Stats	49
2003 Game-by-Game/Season Stats	50
2002 Team Roster/Day-by-Day Stats	51 52
2002 Game-by-Game/Season Stats 2001 Team Roster/Day-by-Day Stats	53
2001 Tealif Roster/ Day-by-Day Stats 2001 Game-by-Game/Season Stats	54

2000 Team Roster/Day-by-Day Stats

2000 Game-by-Game/Season Stats

1999 Team Roster/Day-by-Day Stats

1000 Cama by Cama (Cassan Chata	EO
1999 Game-by-Game/Season Stats	58 59
All-Time Record vs. Eastern Conference All-Time Record vs. Western Conference	60
	61
Former Player Stats	65
Lynx Draft History	66
All-Time Transactions	
Historical Dates	68
RECORDS —	
Lynx Individual Records	69
Lynx Team Highs	71
Lynx Team Lows	72
Opponents Individual Records	73
Opponents Team Highs/Lows	74
Two-Team Records	75
Target Center Records	76
Miscellaneous Records	78
Year-By-Year Leaders	81
Individual Season Highs	83
Career Leaders	84
Top Games By Lynx/Opponents	85
PLAYOFFS —	
Individual Playoff Records	86
Lynx Playoff Highs/Lows	87
Opponents Individual Playoff Records	88
Opponents Team Playoff Highs/Lows	89
2004 Playoffs	90
2003 Playoffs	91
PRESEASON —	
	92
2010 Preseason Info	92
OPPONENTS —	
Atlanta Dream	93
Chicago Sky	94
Connecticut Sun	95
Indiana Fever	96
Los Angeles Sparks	97
New York Liberty	98
Phoenix Mercury	99
San Antonio Silver Stars	100
Seattle Storm	10:
Tulsa Shock	10:
Washington Mystics	103
140 ID 4	
WNBA	
WNBA Directory/2009 Season Information	104
2009 WNBA Leaders	105
League History & Information	106
League Milestones	107
All-Time WNBA Award Winners	110
All-Time WNBA Leaders/Playoff Format & History	111
2010 WNBA Draft/WNBA Community Relations	112
COMMUNITY —	
	113
Lynx Community Initiatives	113



PLAYERS

2010 Minnesota Lynx Media Guide





SCHEDULE TABLE OF CONTENTS 2010 ROSTER PLAYERS ADMINISTRATION MEDIA 2009 RECAP HISTORY RECORDS PLAYOFFS PRESEASON OPPONENTS WNBA COMMUNITY



- SCHEDULE
- TABLE OF CONTENTS
- **2010 ROSTER**

PLAYERS

- NICKY **ANOSIKE**
- SEIMONE AUGUSTUS
- REBEKKAH **BRUNSON**
- **OUANITRA HOLLINGSWORTH**
- CHARDE **HOUSTON**
- HAMCHÉTOU MAÏGA-BA
- GABRIELA **MARGINEAN**
- NÚRIA **MARTÍNEZ**
- RASHANDA McCANTS
- LINDSAY WHALEN
- CANDICE WIGGINS
- MONICA WRIGHT
- FREE **AGENTS**

SECTIONS

- **ADMINISTRATION**
- MEDIA
- 2009 RECAP
- HISTORY
- RECORDS
- **PLAYOFFS**
- **PRESEASON**
- **OPPONENTS**
- WNBA
- COMMUNITY

NICKY ANOSIKE



FORWARD/CENTER

HEIGHT - 6-3 WEIGHT -208 BIRTHDAY 02/27/86

> TENNESSEE {YEARS - 2}

SEIMONE **AUGUSTUS**



GUARD/FORWARD

HEIGHT · 6-0 WEIGHT · 168 BIRTHDAY 04/30/84 LSU

{YEARS - 4}

REBEKKAH BRUNSON



FORWARD

HEIGHT · 6-3 WEIGHT · 182 BIRTHDAY 12/11/81 GEORGETOWN

{YEARS - 6}

OUANITRA HOLLINGSWORTH



HEIGHT - 6-5 WEIGHT • 201 BIRTHDAY 11/15/88 VIRGINIA COMMONWEALTH

{YEARS - 1}

CHARDE HOUSTON



HEIGHT · 6-0 WEIGHT 193 BIRTHDAY 04/10/86 CONNECTICUT YEARS - 2

HAMCHÉTOU MAÏGA-BA



HEIGHT - 6-2 WEIGHT · 160 BIRTHDAY OLD DOMINION

{YEARS - 8}

NÚRIA **MARTÍNEZ**



GUARD

HEIGHT - 5-9 VEIGHT • 151 BIRTHDAY 02/29/84

> SPAIN {YEARS - 2}

RASHANDA **McCANTS**



FORWARD/GUARD

HEIGHT · 6-1 WEIGHT · 161 BIRTHDAY 11/17/86 NORTH CAROLINA {YEARS - 1}

LINDSAY WHALEN



GUARD

HEIGHT - 5-9 WEIGHT · 165 BIRTHDAY 05/09/82 MINNESOTA {YEARS - 6}

CANDICE WIGGINS



GUARD

HEIGHT • 5-1 1 WEIGHT - 152 BIRTHDAY 02/14/87 SANFORD {YEARS - 2}

MONICA WRIGHT



HEIGHT - 5-11 WEIGHT · 178 BIRTHDAY 07/15/88 VIRGINIA {YEARS - R}

HEAD COACH: Cheryl Reeve (La Salle) **ASSISTANT COACH:** Jim Petersen (Minnesota) ATHLETIC TRAINERS: Chuck Barta (Wisconsin La Crosse), Keith Uzpen (Minnesota State, Mankato)



- SCHEDULE
- TABLE OF CONTENTS
- **2010 ROSTER**

PLAYERS

► NICKY **ANOSIKE**

- SEIMONE **AUGUSTUS**
- REBEKKAH **BRUNSON**
- QUANITRA
 - HOLLINGSWORTH
- CHARDE **HOUSTON**
- MAÏGA-BA
- ▼ GABRIELA **MARGINEAN**
- NÚRIA **MARTÍNEZ**
- RASHANDA McCANTS
- LINDSAY **WHALEN**
- CANDICE **WIGGINS**
- MONICA WRIGHT
- FREE **AGENTS**

SECTIONS

- ADMINISTRATION
- MEDIA
- **7** 2009 RECAP
- HISTORY
- ▼ RECORDS
- **PLAYOFFS**
- PRESEASON
- OPPONENTS
- **WNBA**
- COMMUNITY

ANOSIKE

FORWARD/CENTER

HEIGHT 6-3 **WEIGHT** 208

COLLEGE Tennessee '08

EXPERIENCE WNBA 2 Years

BIRTHDATE February 27, 1986

BIRTHPLACE Brooklyn, N.Y.

HIGH SCHOOL St. Peter's High School (Staten Island, N.Y.)

DRAFTED 2008 2nd Round/ 16th Overall (Minnesota)

ACQUIRED 2008 WNBA Draft



WNBA Stats

			FIL	FIELD GUALS		3	-PUINI	FG	FR	EE IHK	UW5	K	FROOM	JS							
Year	G-GS	MIN	FG	FGA	PCT	FG	FGA	PCT	FT	FTA	PCT	OFF	DEF	TOT	AST	STL	TO	BLK	PTS	PPG	
08/MIN	34-34	920	99	226	.438	0	1	.000	116	166	.699	78	153	231	45	75	42	43	314	9.2	
09/MIN	30-29	896	130	265	.491	1	4	.250	135	194	.696	73	149	222	81	81	61	28	396	13.2	
Totals	64-63	1816	229	491	.466	1	5	.200	251	360	.697	151	302	453	126	156	103	71	710	11.1	

Career Highs

24, (2x) MR: Aug. 9, 2009 vs. San Antonio

Rebounds: 16, Aug. 13, 2009 vs. Indiana
Assists: 8, June 6, 2009 vs. Chicago
Minutes: 39, Sept. 1, 2009 at San Antonio
FGM: 9, Aug. 9, 2009 at San Antonio

FGA: 17, (2X) MR: July 7, 2009 vs. Washington

3-FGA: 1, Aug. 9, 2009 vs. San Antonio **3-FGA:** 1, (5X) MR: Aug. 23, 2009 at New York **12**, (2x), MR: Sept. 1, 2009 at San Antonio

FTA: 17, July 7, 2009 vs. Washington **Off Rebs:** 7 (2x), MR: Sept. 3, 2008 at Phoenix **Def Rebs:** 13, Aug. 13, 2009 vs. Indiana

Steals: 7, June 30, 2009 at Atlanta **Blocks:** 5, June 10, 2009 vs. Los Angeles





- SCHEDULE
- TABLE OF CONTENTS
- **7** 2010 ROSTER

PLAYERS

- NICKY **ANOSIKE**
- SEIMONE **AUGUSTUS**
- REBEKKAH **BRUNSON**
- QUANITRA HOLLINGSWORTH
- CHARDE **HOUSTON**
- MAIGA-BA
- F GABRIELA **MARGINEAN**
- NÚRIA **MARTÍNEZ**
- RASHANDA McCANTS
- LINDSAY WHALEN
- CANDICE WIGGINS
- MONICA WRIGHT
- FREE AGENTS

SECTIONS

- ADMINISTRATION
- MEDIA
- **7** 2009 RECAP
- HISTORY
- **F** RECORDS
- PLAYOFFS
- PRESEASON
- OPPONENTS
- **WNBA**
- COMMUNITY

NICKYANOSIKE#21

Career Transactions

Selected by Minnesota in the 2nd round (16th overall) of the 2008 WNBA Draft... Signed first professional contract on April 20.

WNBA Career Capsule

One of the league's most dominating centers in just her third year in the WNBA... Earned All-Star honors in 2009, becoming along with teammate and 2008 third-round selection Charde Houston - the first later-round draft choice to enter the league since 2001 to make it to the All-Star Game... Among the best rebounders in the WNBA, Anosike finished 7th in the league in rebounds per game in just her second year in the league, averaging a franchise-record 7.4 rog., Improved her scoring from 9.2 ppg her rookie year to a team-leading 13.2 ppg in 2009... Has already set and broken the team record for most steals in a season twice, breaking her own record of 75 set her rookie year in 2009 (81 steals)... 2009: Completed her second season in Minnesota by leading the team in all five major counting categories -- scoring (13.2 ppg), rebounding (7.4 rpg), assists (2.7 apg), steals (2.70 spg) and blocked shots (0.93 bpg) -- while logging 29.9 mpg... She becomes just the second player in WNBA history to accomplish that feat; Tamika Catchings has led Indiana across the board four times (2002, 2003, 2004 and 2006)... Her rebound and steal averages both set club records; she edged out Tamika Williams (7.4 rpg in 2002) on the former and shattered her own mark for steals (2.21 spg in 2008)... Played 30 games, missing the season's final four contests due to soreness in her left knee... Came off the bench Aug. 19 at Los Angeles, the first reserve appearance of her career following 58 starts... Ranked 2nd in the WNBA in steals. 7th in rebounds, 10th in FG accuracy (49.1%), 12th in blocks, 18th in scoring and 23rd in assists (3rd among post players) while shooting 69.6% from the FT line... Posted seven double-doubles on the season, boosting her career total to 12 and breaking franchise records in both categories (previously held by Svetlana Abrosimova and Nicole Ohlde, respectively)... Pulled down a career-high 16 rebounds Aug. 13 vs. Indiana, topping the club single-game record (15) she shared with Abrosimova... Tied her career high with the 24-point effort Aug. 9 vs. San Antonio (also July 7 vs. Washington), her fifth 20+ night of the season and one of seven times she led; she sank a game-tying three-pointer with :20.1 left in the game, the first trey of her career... Represented the Western Conference in the 2009 WNBA All-Star Game (held July 25 in Connecticut)... Went to the line 17 times July 7 vs. Washington, one short of Katie Smith's franchise record (at L.A., July 8, 2001); she led the WNBA in FTs attempted (194), and shot 81,4% (57-for-70) after the All-Star Break... Picked off a careerhigh seven steals June 30 at Atlanta, tying Abrosimova's club single-game record (vs. San Antonio, Aug. 19, 2007)Ö Blocked a career-high five shots June 10 vs. Los Angeles; she finished one steal shy of posting the second "5x5" effort in WNBA history (Candace Parker vs. Indiana, May 29, 2008)... Dealt a career-high eight assists June 6 vs. Chicago, the most by a Lynx center since Ohlde handed out eight vs. Indiana on June 2, 2006.... 2008: Ended her first summer in the WNBA by being named to the league's All-Rookie Team and shattering the franchise single-season mark for steals... Started all 34 games, averaging 9.2 ppg (3rd-best among rookies) and a club-record 6.8 rpg in 27.1 mpg, while shooting 43.8% from the floor and 69.9% from the line... Led the WNBA in steal/turnover ratio (1.79-to-1) and ranked 2nd in steals (2.21 spg), 9th in rebounding and 10th in blocked shots (1.26 bpg); she was the only player in the league to finish among the top 10 in all three of those categories... Her 75 steals match the second-highest total by a center in WNBA history; Yolanda Griffith swiped 83 in 2000 and 75 in 2004... Collected five point/rebound double-doubles, one shy of Svetlana Abrosimova's club single-season record (six in 2001); she was Minnesota's leading rebounder on 19 occasions... Pulled down a season-high 15 rebounds Sept. 3 at Phoenix (one of 15 double-digit board efforts), equaling Abrosimova's franchise single-game mark... Tallied a season-high 20 points and 12 rebounds June 3 at Atlanta, becoming the eighth player in Lynx history with a 20-point/10-rebound night... Also had 20 points (along with a season-high four blocks) May 27 at Houston... Tied her season high with six steals July 25 vs. San Antonio (also July 12 vs. Houston), one of 11 games with 3+ steals... Handed out a season-high five assists June 8 vs. San Antonio, and logged a season-high 37:13 at Los Angeles on July 27... Shot 47.3% (62-for-131) in her final 20 games, after starting the year at 38.9% through 14 contests... Went to the line a season-high 16 times Sept. 3 at Phoenix, and ranked 9th in the WNBA in FT attempts (166).

International

USA Basketball: Member of Team USA's gold-medal-winning FIBA U19 World Championship squad in 2005 (held in Tunis, Tunisia), registering 11.4 ppg and 5.3 rpg while shooting 56.9% in eight contests.

Overseas

2009-10: Spent the off-season in Romania and Poland... Began her off-season competing in the EuroCup with Romanian club Municipal Targoviste, tallying 13.5 ppg, 11.0 rpg, 2.5 apg and 3.5 spg in six outings... Finished out the winter with Polish outfit AZS Gorzow, where in 17 games she averaged 12.3 points, 5.6 rebounds and 1.59 steals in 22.8 milinutes per game... 2008-09: Spent her WNBA offseason playing for Elizur Ramla of the Israeli D1 League before leaving midway through the season to join AZS Gorzow of Poland... In 10 league games for Ramla, tallied 11.8 ppg and 8.3 rpg...Also averaged 18.5 ppg and 13.3 rpg in eight EuroCup contests... Spent the last half of the winter with AZS Gorzow of Poland, where in 18 games she averaged 15.1 ppg and 7.8 rpg... Her club fell to Lotos Gdynia 4-1 in the best-of-seven PLKK Championship Series.

College

Started 133 games in her collegiate career, the third most in Tennessee history behind Chamique Holdsclaw (147) and Kara Lawson (137)... Finished her career at Tennessee ranked second all-time in games played (146), fifth in free throws made (381), free throw attempts (585), and blocks (161), and seventh in total rebounds (914... Is one of only 13 Lady Vols to amass 1.000 points and 800 rebounds in her career and is the 33rd player in Lady Vols history to score more than 1,000 career points... Joins Chamique Holdsclaw, Tamika Catchings and Candace Parker as the only four Lady Vols to amass 600+ points, 500+ rebounds, 100+ blocks, 100+ steals and 125+ assists ... 2007-08: Averaged 8.8 points, 7.3 rebounds, 2.1 assists, 1.7 steals and 1.1 blocks in 38 games ... Posted 12 points and six steals in the NCAA Championship game in leading Tennessee to its eighth NCAA title ... Named to the NCAA Final Four All-Tournament Team ... Selected to the Academic All-American second-team by ESPN the Magazine, making her the eighth Lady Vol to earn the distinction ... 2006-07: Averaged 7.5 points and 6.2 rebounds in her junior season, which ended with Tennessee's seventh national championship ... Named to the NCAA Final Four All-Tournament Team ... Grabbed the third-most rebounds (16) in an NCAA championship game in tournament history to help Tennessee beat Rutgers for its seventh national title ... On Feb. 8, named to the ESPN the Magazine Academic All-District IV first team by CoSIDA ... Earned Dean's List and a perfect 4.0 during the fall semester ... Named to the SEC All-Academic Team ... 2005-06: Finished the year ranked 14th in the UT record books in career blocks (80) ... Grabbed a season-high 12 rebounds against George Washington to help the Lady Vols advance to the Sweet 16 ... Named to the ESPN The Magazine Academic All-District IV Third Team ... Earned SEC All-Academic honors ... 2004-05: Joined teammate Alexis Hornbuckle as a unanimous selection to the SEC All-Freshman Team ... Ranked first on the team in blocked shots (33) and second in rebounding (6.1 rog) ... Through the first two rounds of NCAA Tournament play, she ranked first in steals per game (4.5) and tied for third in blocks per game (3.0) ... Earned Dean's List honors after recording a 3.65 GPA during the fall ... Earned a spot on the SEC All-Academic Freshman Team.

Persona

Born on Feb. 27, 1986 in Brooklyn, NY... Full name is Nkolika Nonyelum Anosike ... The daughter of Ngozi Anosike ... Has seven siblings including: Nneoma, 28, Rotanna, 27, Ikenna, 25, Ifesinachi, 24, Anulika, 22, Oderah, 15, and Ejimofor, 8 ... Was a triple major at Tennessee and graduated in May 2008 with degrees in Criminal Justice, Political Science and Legal Studies ... For her academic and community excellence was named the NCAA's 2008 Woman of the Year at a banquet held on Sunday, Oct. 19, 2008 at the 18th annual NCAA Woman of the Year Awards Dinner held at the Murat Centre Egyptian Room in Indianapolis, Indiana... Was a member of the National Honor Society and a four-year High Honor Roll recipient at St. Peter's for Girls in Staten Island, NY ... Hopes to become a lawyer after her playing career is complete.



- SCHEDULE
- TABLE OF CONTENTS
- **7** 2010 ROSTER

PLAYERS

- NICKY **ANOSIKE**
- SEIMONE AUGUSTUS
- REBEKKAH **Brunson**
- QUANITRA HOLLINGSWORTH
- CHARDE **HOUSTON**
- MAÏGA-BA
- GABRIELA **MARGINEAN**
- NÚRIA **MARTÍNEZ**
- RASHANDA McCANTS
- LINDSAY **WHALEN**
- CANDICE WIGGINS
- MONICA WRIGHT
- FREE **AGENTS**

SECTIONS

- ADMINISTRATION
- MEDIA
- **7** 2009 RECAP
- HISTORY
- **F** RECORDS
- **PLAYOFFS**
- **PRESEASON**
- OPPONENTS
- **WNBA**
- COMMUNITY

SEIMONE AUGUSTUS

O O GUARD

HEIGHT 6-O **WEIGHT** 168

COLLEGE Louisiana State '06

EXPERIENCE WNBA 4 Years


BIRTHDATE April 30, 1984

BIRTHPLACE Baton Rouge, La.

HIGH SCHOOL Capital High School (Baton Rouge, La.)

DRAFTED 2006 1st Round/ 1st Overall (Minnesota)

ACQUIRED 2006 WNBA Draft



WNBA Stats

			FI	FIELD GOALS		3	-POINT	FG	FR	EE THR	OWS	R	EBOUNI	OS							
Year	G-GS	MIN	FG	FGA	PCT	FG	FGA	PCT	FT	FTA	PCT	OFF	DEF	TOT	AST	STL	TO	BLK	PTS	PPG	
06/MIN	34-34	1124	283	620	.456	30	85	.353	148	165	.897	15	113	128	50	21	71	18	744	21.9	
07/MIN	34-34	1093	296	583	.508	26	62	.419	151	173	.873	37	99	136	79	41	83	21	769	22.6	
08/MIN	31-31	1042	233	496	.470	20	63	.317	105	118	.890	28	92	120	83	32	52	12	591	19.1	
09/MIN	6-6	178	`49	86	.570	9	14	.643	19	21	.905	4	21	25	9	12	13	3	126	21.0	
Totals	105-105	3440	861	1785	.482	85	224	.379	423	477	.887	84	325	409	221	106	219	54	2230	21.2	

Career Highs

ts: 39, July 29, 2007 at Sacramento

Rebounds: 9 (4x), MR: June 10, 2009 vs. Los Angeles

Assists: 10, June 10, 2008 at Connecticut
Minutes: 42, June 20, 2008 at Detroit
FGM: 16, July 29, 2007 at Sacramento
FGA: 28, June 24, 2006 vs. New York

3-FGM: 4 (2X), MR: June 10, 2009 vs. Los Angeles **3-FGA:** 7 (2x), MR: June 28, 2006 at Phoenix **FTM:** 14, July 9, 2006 vs. San Antonio **FTA:** 15, July 9, 2006 vs. San Antonio

4 (3x), MR: May 27, 2008 at Houston

Def Rebs: 8, May 29, 2008 at Chicago Steals: 4, July 3, 2008 at Los Angeles Blocks: 3, July 25, 2006 at Charlotte

Off Rebs:





- SCHEDULE
- TABLE OF CONTENTS
- **7** 2010 ROSTER

PLAYERS

- NICKY **ANOSIKE**
- SEIMONE AUGUSTUS
- REBEKKAH **Brunson**
- PQUANITRA Hollingsworth
- CHARDE **HOUSTON**
- MANCHÉTOU **MAÏGA-BA**
- F GABRIELA **MARGINEAN**
- NÚRIA MARTÍNEZ
- RASHANDA McCANTS
- LINDSAY **WHALEN**
- **CANDICE WIGGINS**
- **MONICA WRIGHT**
- FREE **AGENTS**

SECTIONS

- ADMINISTRATION
- MEDIA
- **7** 2009 RECAP
- HISTORY
- **F** RECORDS
- **PLAYOFFS**
- PRESEASON
- OPPONENTS

COMMUNITY

- **WNBA**

SEIMONE AUGUSTUS #33

Career Transactions

Drafted by Minnesota in the first round (1st overall) of the 2006 WNBA Draft ... Signed by Minnesota on April 19, 2006 ... Re-signed by the Lynx to a four-year contract on Feb. 9, 2010.

WNBA Career Capsule

The WNBA's current career scoring average leader (21.2 ppg), Augustus enters her fifth WNBA season as one of the premier players in the WNBA... Only played in 6 games in 2009 after suffering a torn acl in her left knee on June 17, 2009 at Phoenix... An Olympic Gold Medalist in 2008, Augustus holds the third- and fouth-highest single season scoring totals in WNBA history (2007, 769 points; 2006, 744 points)... The sharp-shooter recorded 88 consecutive double-figure scoring nights to start her career, the second-longest run of consecutive double-digit games in WNBA history (Cooper, 92)... Augustus scored her 2000th career point July 27, 2008 vs. Los Angeles. reaching the mark in her 93rd contest; only Cooper (90) accomplished that feat in fewer games... In 105 career games, all starts, Augustus holds averages of 21.2 points, 3.9 rebounds and 2.1 assists, while shooting .482 percent from field, .379 percent from beyond the three-point arc and .887 percent from the free-throw line... A two-time All-WNBA selection (2006, 2007), Augustus has finished no lower than third in the WNBA's scoring race her first three seasons in the league, and her 21.0 ppg in 2009 was third at the time of her season-ending injury: 2006, 21.9 ppg - 3rd; 2007, 22.6 ppg - 2nd; 2008, 19.1 ppg - 3rd... The 2006 WNBA Rookie of the Year, Augustus registered six games with 30 or more points her rookie season, making her the third player in WNBA history to accomplish that feat (Taurasi, Cooper)... Augustus' scoring average of 21.9 ppg that year stands as the highest mark by a rookie in WNBA history... Annually one of the league's most efficient scorers, Augustus, in 2007, became the first player since 1997 (Cooper and Eva Nemcova) to finish among the league's top 10 in scoring and all three shooting categories -- 4th in field-goal accuracy (50.8 percent). 5th in three-point accuracy (41.9 percent) and 7th in free-throw accuracy (87.3 percent)... Augustus finished eighth in the league's Most Valuable Player balloting that year... 2009: Saw her fourth WNBA campaign cut short after suffering a torn anterior cruciate ligament in her left knee June 17 at Phoenix... She underwent surgery on July 7, and was sidelined for the final 28 games... Appeared in six games prior to the injury, averaging 21.0 ppg and 4.2 rpg while shooting a blistering 57.0% from the floor -- including 64.3% (9for 14) from three-point range -- and 90.5% from the FT line while playing 29.7 mpg... Named a member of USA Basketball's 2009-12 Women's National Team on Aug. 17... Racked up a pair of 30-point nights (June 10 vs. Los Angeles, June 16 at Sacramento), boosting her career tally to 12 games with 30+ and matching Katie Smith's franchise record in that category... Also tied her career best with a game-high nine rebounds in the June 10 victory over Los Angeles... Named the Western Conference Player of the Week on June 15, the third such honor of her career... Scored a team-high 23 points on Opening Night (June 6) vs. Chicago, which was also her 100th game in a Lynx uniform; she's scored 20+ points in 61 of 105 WNBA contests... 2008: Wrapped up her third season in a Lynx uniform by ranking as the WNBA's 3rd-leading scorer at 19.1 ppg... It's the first time she's finished below 20 ppg; however, she continues to hold the highest career scoring average in league history (21.3 ppg)... Also averaged 3.9 rpg and a career-best 2.7 apg (good for 24th in the league) in a career-high 33.6 mpg (6th overall)... Shot 47.0% from the field (13th), 31.7% from three-point range and 89.0% from the line (7th), but attempted a career-low 118 free throws... Started all 31 of her appearances, missing the first game of her WNBA career when a sprained toe on her right foot sidelined her June 28 at San Antonio... Also missed the season's final two games (Sept. 12-14) after sustaining a mild concussion Sept. 9 vs. Indiana... Left that contest in the first quarter, snapping her streak of 88 consecutive double-figure scoring nights, the second-longest such run in WNBA history (Cynthia Cooper, 92)... Scored her 2000th career point July 27 vs. Los Angeles, reaching the mark in her 93rd contest; only Cooper (90) accomplished that feat in fewer games... Earned Western Conference Player of the Week honors on June 2, her second career award... Was Minnesota's top scorer 19 times, with 15 games of 20+ points and nine of 25+, and also led in assists on seven occasions... Poured in a season-high 30 points July 19 at San Antonio, her 10th career 30+ night; she sank 11 straight FG attempts during the game, one short of her own franchise record... Swiped a career-best four steals July 3 at Los Angeles, and dished a career-high 10 assists June 10 vs. Connecticut as part of the third point/assist double-double in club history... Played a career-high 42:45 June 20 at Detroit, one of four games logging 40+ minutes... Hauled down a team- and season-high nine rebounds in back-to-back games (May 27 at Houston, May 29 at Chicago); she led the hoard assists) in the Houston game, the first time she's accomplished that feat... 2007: Completed her second season with the Lynx by again earning Second Team All-WNBA honors and finishing eighth in the league's Most Valuable Player balloting ... Started all 34 games, ranking 2nd (behind only Lauren Jackson) in scoring at 22.6 ppg; her 769 total points surpass her own franchise record (744 in 2006) and mark the second-highest total in league annals (Diana Taurasi 860, 2006) ... Became the first player since 1997 (Cynthia Cooper and Eva Nemcova) to finish among the league's top 10 in scoring and all three shooting categories -- 4th in FG accuracy (50.8%), 5th in three-point accuracy (41.9%) and 7th in FT accuracy (87.3%) ... Reached double figures in every game, bumping her run of games with 10+ points to 58 (the third-longest streak in WNBA history); she also tallied 20+ a club-record 23 times, breaking Katie Smith's previous mark (21 in 2001) ... Ranked 13th in minutes (32.1 mgg), 26th in steals (1.21 spg), 27th in blocked shots (a team-best 0.62 bpg) and 33rd in assists (2.3 apg), while also hauling in 4.0 rpg ... Erupted for a career-high 39 points July 29 at Sacramento, her third 30+ effort this season (ninth of her career) and equaling the 9th-best single-game total in WNBA history; the 16 FGM also broke the franchise record she shared with Smith ... Netted 33 points with a career-high six assists July 20 vs. Washington ... Contributed eight points, seven rebounds, two assists and two steals in the 2007 WNBA All-Star Game, played July 15 in Washington, D.C. ... Grabbed a career-best nine rebounds June 29 at San Antonio, and sank the game-winning FG with :05.2 left June 22 vs. Seattle ... Scored her 1000th career point June 16 vs. Los Angeles (doing so in her 46th game), and crossed the 1500-point plateau in the Aug. 19 finale vs. San Antonio ... Set a WNBA single-game record for FG accuracy with her 11-for-11 effort June 8 at Los Angeles ... Finished with 31 points May 25 vs. Chicago; she was Minnesota's top scorer in 29 of 34 starts (56 of 68 for her career) ... 2006: Capped off her first season in Minnesota by garnering Rookie of the Year honors and being named to the All-WNBA Second Team ... Started all 34 games, averaging 21.9 ppg and 3.8 rpg, she was 2nd in the league in scoring, becoming one of 10 players in WNBA history to average 20+ ppg in a season ... Broke Katie Smith's franchise single-season scoring record (739 points, 2001) in the Aug. 13 finale at Los Angeles; she also set club records for FGs made (283) and attempted (620) ... Ranked 5th in the league in FT accuracy (89.7%) and 6th in minutes (33.1 mpg) while hitting 45.6% from the floor and 35.3% from long range ... Registered six games with 30 or more, making her the third player in WNBA history to accomplish that feat (Taurasi, Cooper) ... Scored a season-high 32 points (including a franchise-record 17 in the 3rd quarter) July 30 at New York; she also tallied 32 points vs. San Antonio (July 9), vs. Phoenix (June 18) and vs. Seattle (June 14) ... Was the Western Conference's top scorer with 16 points in the 2006 WNBA All-Star Game, held July 12 in New York. .. Set a club record with her 13-for-13 outing from the line Aug. 10 at Sacramento; her 14 FTMs July 9 vs. San Antonio were a league single-game best ... Hauled in a season-high eight rebounds June 28 at Phoenix, and dealt a season-high five assists June 11 vs. Houston ... Named WNBA Player of the Week on June 5, the first Minnesota player to be honored since Smith in 2001 ... Made her Lynx debut with 21 points and five rebounds May 23 vs. Connecticut.

International

2009: Named to 2009-12 USA Basketball Women's National Team on Aug. 17, 2009... Forced to sit out fall training camp session due to injury...
2008: A member of the gold medal-winning Team USA at the 2008 Summer Olympics in Beijing, China where she averaged 7.9 ppg (.466 percent),
2.3 rpg and 1.4 apg in eight appearances (17.8 mpg)... Appeared in 22 games for USA Basketball during the 2007-08 winter campaign, scoring 11.1
ppg (.559 percent) with 2.8 rpg... 2007: Won a gold medal at the 2007 FIBA Americas Championship last September in Valdivia, Chile, tallying 10.6
ppg (57.1%) and 2.2 rpg in five appearances... 2006: Eamed a bronze medal at the 2006 FIBA World Championships in Sao Paulo, Brazil, scoring 4.9
ppg (51.6%) in eight contests... 2005: Member of USA Basketball's gold-medal-winning 2005 World University Games squad (held in Izmir, Turkey)...
2003: A member of the 2003 United States World Championship for Young Women Gold Medal team... Eamed MVP of the 2003 FIBA World Championship for Young Women by leading the United States to the Gold Medal by averaging 10.6 ppg, 3.8 rpg and 2.4 spg.

Overseas

2009:10: Did not play overseas in order to rehabilitate knee injury suffered during 2009 WNBA season... 2008-09: Appeared in 41 games for Istanbul-based Galatasaray... In 26 games in the Turkish League, averaged 16.2 ppg and 4.1 rpg while shooting .510 percent from the floor... Led Galatasaray to the EuroCup Championship, averaging 20.0 ppg and 4.6 rpg in 15 games... Named EuroCup Player of the Year for her efforts... 2007-08: Played for Dynamo Moscow in the Superleague and EuroLeague, posting 16.8 ppg, 5.0 rpg and 2.1 apg in 11 EuroLeague contests while shooting 49.4% from the floor and 15.5 ppg, 3.7 rpg and 1.9 apg while shooting 50.9% in 17 Superleague games... 2006-07: Played for Dynamo Moscow in the Superleague and EuroCup, tallying 13.6 ppg and 3.7 rpg while shooting 54.6% from the floor and 40.3% from long range in 39 outings ... Sparked Dynamo to the EuroCup championship on Apr. 11. as well as a second-place finish in the Russian Superleague's regular season.

College

Started a school record 140 games in her Louisiana State University career ... Had 72 20-plus point games in her career, including 26 in 2005-06 ... Scored in double digits in 132 of 140 career games, the most in NCAA history ... Scored in double figures in a school record 97 straight games ... Finished second in career field goals made at LSU, second in career field goals attempted, sixth in career field goal percentage, first in career free throw percentage and fourth in career free throws made ... 2005-06: Named the National Player of the Year by the Associated Press ... Won the State Farm Wade Trophy, the Naismith Award and the John R. Wooden Award as the nation's top player ... Received the Senior C.L.A.S.S. Award ... Earned Kodak All-America honors for the third straight year ... Named the Southeastern Conference Player of the Year and earned first-team All-SEC honors by the coaches and the A.P. ... Named to the SEC All-Tournament team for the fourth time ... Named first-team All-American by the AP, the USBWA and the Wooden Award ... Named the San Antonio Regional Most Outstanding Player, her third regional MOP honor ... Became the fourth player in LSU history to reach the 2,000 career points milestone on Dec. 12 against New Orleans ... Ended her career second at LSU in career points with 2,702 ... Her 795 points in 2005-06 ranked as the fourth-best single season in school history ... Ended her career ranked fifth on the SEC's career scoring list, third in field goals made and fifth in field goals attempted ... Finished the season as the NCAA scoring leader with 22.7 ppg ... Four time SEC Player of the Week (Nov. 21, Jan. 23, Feb. 13 & Feb. 27) ... 2004-05: Won the State Farm Wade Trophy, the Naismith Award and the John R. Wooden Women's Award as the nation's top player ... Named National Player of the Year by the United States Basketball Writers Association and the AP ... Was named the 2004-05 Honda Sports Award winner for basketball ... Received the Victor Award as the top female collegiate basketball player ... Earned WBCA/Kodak All-America for the second straight year ... Also a first-team All-America selection by the Wooden Award, the USWBA and the Associated Press ... Named the SEC Player of the Year by the coaches and the AP ... A unanimous first-team All-SEC selection by the coaches and the AP ... Named to the SEC All-Tournament team ... Became the 10th player at LSU to reach 1,500 career points ... Her 734 points were the third most by a junior in LSU history and the eighth most points scored in a single season in school history ... Became the ninth player in LSU history to collect at least 1.500 points and 500 rebounds ... Named Most Outstanding Player of the Chattanooga Regional ... Voted Louisiana Player of the Year and first-team All-Louisiana by the LSWA ... Member of the 2005 United States World University Games Gold Medal Team ... 2003-04: Named Kodak All-American by the WBCA and third-team All-American by the AP ... Earned West Regional Most Outstanding Player ... Named first-team All-SEC by the coaches and the AP ... Named the Louisiana Player of the Year by the LSWA ... On the Wade Trophy Top 21 list ... Naismith Player of the Year finalist ... Women's Wooden Award Finalist ... Named to the SEC All-Tournament team ... Named preseason SEC Player of the Year and first-team All-SEC by the media ... Named the USA Basketball Female Athlete of the Year on Dec. 15 ... Named the Player of the Year in Louisiana ... Ranked fourth in points in a season by a sophomore with 679 ... 2002-03: Selected as a District III Kodak All-American by the WBCA ... SEC Freshman of the Year by both the coaches and the AP ... Second-team All-SEC by both the AP and the coaches ... Named the Freshman of the Year in Louisiana by the Louisiana Sports Writers Association ... Third-team All-American selection by the AP and by Women's Basketball Magazine ... Put together one of the best freshman seasons in LSU history; her 504 points were fifth-most by a freshman and her 64 assists the seventh most by a freshman in school history.

Personal

Born on Apr. 30, 1984, in Baton Rouge, La....The daughter of Kim and Seymore Augustus... Ranked 6th among 214 student in the senior class at Capitol H.S. in Baton Rouge, carrying a 3.71 GPA in accelerated classes... Volunteers at the Gus Young Center in Baton Rouge... Received the "Community Service Award" during the 2001 NAACP Freedom Fund Banquet... Enjoys video games, fashion and classic cars, including Chevy Impalas from the 1960s.



- SCHEDULE
- TABLE OF CONTENTS
- 2010 ROSTER

PLAYERS

- NICKY **ANOSIKE**
- SEIMONE **AUGUSTUS**
- F REBEKKAH **BRUNSON**
- QUANITRA Hollingsworth
- CHARDE **HOUSTON**
- MAÏGA-BA
- GABRIELA **MARGINEAN**
- NÚRIA **MARTÍNEZ**
- RASHANDA McCANTS
- LINDSAY **WHALEN**
- CANDICE **WIGGINS**
- MONICA WRIGHT
- FREE **AGENTS**

SECTIONS

- ADMINISTRATION
- MEDIA
- **2009 RECAP**
- **HISTORY**
- RECORDS
- **PLAYOFFS**
- **PRESEASON**
- **OPPONENTS**
- WNBA
- COMMUNITY

REBEKKAH BRUNSON

FORWARD

HEIGHT 6-3 **WEIGHT** 182

COLLEGE Georgetown 'O4

EXPERIENCE WNBA 6 Years

BIRTHDATE Dec. 11, 1981

BIRTHPLACE Washington, D.C. **HIGH SCHOOL** Oxon Hill High

School (Oxon Hill, MD)

DRAFTED 2004 1st Round/

10th Overall (Sacramento)

ACQUIRED Via a dispersal draf involving former Sacramento

Monarchs players - Dec. 14, 2009



WNBA Stats

		FI	ELD GOA	ALS	3	-POINT	FG	FR	EE THR	OWS	R	EBOUN	DS							
Year	G-GS	MIN	FG	FGA	PCT	FG	FGA	PCT	FT	FTA	PCT	OFF	DEF	TOT	AST	STL	TO	BLK	PTS	PPG
04/SAC	34-1	494	59	140	.421	0	0	.000	33	46	.717	42	80	122	19	23	29	13	151	4.4
05/SAC	34-16	722	105	246	.427	0	0	.000	55	92	.598	75	112	187	16	28	42	15	265	7.8
06/SAC	34-14	603	94	204	.461	0	0	.000	44	75	.587	77	114	191	17	21	40	15	232	6.8
07/SAC	33-29	932	141	298	.473	0	4	.000	96	140	.686	130	165	295	24	44	58	31	378	11.5
08/SAC	30-30	779	135	270	.500	0	0	.000	57	85	.671	87	126	23	13	36	51	20	327	10.9
09/SAC	27-17	665	124	255	.486	0	1	.000	83	106	.783	67	123	190	9	40	45	16	331	12.3
Totals	192-107	4195	658	1413	.466	0	5	.000	368	544	.676	478	720	1198	98	192	265	110	1684	8.8

Playoffs

				LD GO	TLO	•	·		- 110	LL IIIIN	0110	- 11	LDOUIN	,,,,,,,,,,,,,,,,,,,,,,,,,,,,,,,,,,,,,,,							
	Year	G-GS	MIN	FG	FGA	PCT	FG	FGA	PCT	FT	FTA	PCT	OFF	DEF	TOT	AST	STL	TO	BLK	PTS	PPG
	04/SAC	6-0	80	7	20	.350	0	0	.000	5	7	.714	8	9	17	3	2	3	4	19	3.2
	05/SAC	8-8	194	25	56	.446	0	0	.000	5	11	.455	13	31	44	10	5	9	4	55	6.9
	06/SAC	9-0	154	18	54	.333	0	1	.000	18	28	.643	9	23	32	5	3	9	6	54	6.0
	07/SAC	3-3	88	19	31	.613	0	0	.000	7	10	.700	4	15	19	1	3	2	5	45	15.0
	Totals	26-11	516	69	161	.429	0	1	.000	35	56	.625	34	78	112	19	13	23	19	173	6.7

Career Highs

32, Sept. 1, 2009 vs. Connecticut **Rebounds:** 19, Aug. 9, 2007 at San Antonio Assists: 4, May 29, 2007 at Phoenix **Minutes:** 43, June 29, 2007 vs. Chicago FGM: 13, Sept. 1, 2009 vs. Connecticut FGA: 18, Sept. 1, 2009 vs. Connecticut 3-FGM: N/A

1 (5X), MR: Aug. 15, 2009 vs. Los 3-FGA:

Angeles

10, Aug. 19, 2007 at Phoenix FTM: 13, Aug. 19, 2007 at Phoenix FTA: Off Rebs: 9, July 31, 2007 at Seattle 11, Aug. 9, 2007 at San Antonio **Def Rebs:** Steals: 5, Sept. 10, 2009 vs. San Antonio

4 (2X), MR: July 11, 2009 vs.

Phoenix







- SCHEDULE
- ▼ TABLE OF CONTENTS
- **7** 2010 ROSTER

PLAYERS

- NICKY **ANOSIKE**
- SEIMONE AUGUSTUS
- REBEKKAH **BRUNSON**
- P QUANITRA Hollingsworth
- CHARDE **HOUSTON**
- MAÏGA-BA
- ▼ GABRIELA MARGINEAN
- NÚRIA **MARTÍNEZ**
- RASHANDA McCANTS
- LINDSAY WHALEN
- CANDICE **WIGGINS**
- MONICA WRIGHT
- FREE **AGENTS**

<u>SECTIONS</u>

- ADMINISTRATION
- MEDIA
- **7** 2009 RECAP
- HISTORY
- **F** RECORDS
- **PLAYOFFS**
- **PRESEASON**
- OPPONENTS
- WNBACOMMUNITY

REBEKKAHBRUNSON#32

Career Transactions

Acquired by Minnesota via a dispersal draft involving former Sacramento Monarch players on Dec. 14, 2009... Selected 10th overall in the 2004 WNBA Draft by Sacramento...

WNBA Career Capsule

Six-year WNBA veteran Rebekkah Brunson enters her first season with the Lynx after being selected by the team in a dispersal draft involving former Sacramento Monarchs players... One of the premier rebounders in the league, Brunson is one of only two players to finish among the top 10 in rebounds per game each of the last three seasons... Over her six-year career in Sacramento tallied 1,857 points and 1,310 rebounds in more than 4,700 minutes of action... Career rebounding average of 6.2 rpg ranks 20th all-time in WNBA history... Selected to 2007 All-Star Game but could not participate due to injury... A veteran of post-season play, has appeared in 26 career playoff games, making 11 starts... She boasts career playoff averages of 6.7 points and 4.3 rebounds in 19.8 minutes per game... Averaged 15.0 points and 6.3 rebounds per game in the 2007 postseason... 2009: Started 17 of 27 games played, averaging a career-high 12.3 ppg, good for 27th in the league... Hauled in 7.0 rpg (10th best in the league), including five games of 10+ rebounds... Ranked third in the league in offensive rebounds per game (2.5)... Shot a career-best .783 percent from the line and averaged a career-high 1.5 steals per game in 2009... A career .466 percent shooter, Brunson hit on .486 percent of her shots in 2009, the second-highest percentage of her career... Totaled 5 double-doubles. ranking eighth in the league... Poured in a career-high 32 points on Sept. 1, 2009 vs. Connecticut... Also made a career-high 13 field-goals that night... Tallied a career-high 5 steals on Sept. 10, 2009 vs. San Antonio... Scored in double-figure 19 times, including the last 17 contests, in which she averaged 15.3 ppg... Finished the year with a 16-point, 10-rebound performance vs. the Lynx... 2008: Averaged 10.9 ppg (.500 FG%, .000 3FG%, .671 FT%), 7.1 rpg, 0.4 apg, 1.2 spg, 0.7 bpg, and 26.0 mpg in 30 games played (30 started)... Scored in double figures in 19 games and tallied five double-doubles... Season-highs: points - 19 (twice); rebounds - 12 (at Minnesota, 6/26); assists - 2 (vs. Detroit, 6/6); steals - 4 (vs. Seattle, 9/9); blocks - 3 (vs. San Antonio, 5/17)... 2007: Averaged a career-high 11.5 ppg (.473 FG%, .000 3FG%, .686 FT%), 8.9 rpg, 0.7 apg, 1.3 spg, 0.9 bpg, and 28.2 mpg through 33 games played (28 started)... Named as a reserve for the 2007 All-Star Game, but could not participate due to injury... WNBA All-Defensive Second Team honoree... Finished the season ranked first in the WNBA in offensive rebounds (130) and second in rebounds per game... Scored in double figures in 21 games and recorded 10 double-doubles... Led the league in offensive rebounds... Scored a career-high 24 points at Phoenix (8/19)... Grabbed a career-high 19 rebounds at San Antonio (8/9)... Recorded a career-high four blocks at San Antonio (8/15)... 2006: Averaged 6.8 ppg (.461 FG%, ---3FG%, .587 FT%), 5.6 rpg, 0.5 apg, 0.6 spg, 0.4 bpg and 17.6 mpg through 34 games played (14 started)... Scored a seasonhigh 18 points at Detroit (7/30)... Recorded two double-doubles and scored in double figures eight times... 2005; Averaged 7.8 ppg (.427 FG%, --- 3FG%, .598 FT%), 5.5 rpg, 0.5 apg, 0.8 spg, 0.4 bpg and 21.2 mpg through 34 game played (16 started)... Scored a season-high 17 points at Los Angeles (8/16)... Grabbed a season-high 14 rebounds vs. Detroit (7/24)... Recorded four double-doubles and scored in double figures 12 times... 2004: Averaged 4.4 ppg (.421 FG%, --- 3pt%, .717 FT%), 3.6 rpg, 0.6 apg, 0.7 spg, 0.4 bpg, and 14.5 mpg through 34 games played (one started)... Scored a season-high 12 points vs. Washington (7/18)... Pulled down a season-high seven rebounds on four occasions.

Playoffs

2007: Averaged 15 ppg (.613 FG%, --- 3FG%, .700 FT%), 6.3 rpg, 0.3 apg, 1.0 spg, 1.7 bpg and 29.3 mpg through three playoff games (three started)... **2006:** Averaged 6.0 ppg (.333 FG%, .000 3FG%, .643 FT%), 3.6 rpg, 0.6 apg, 0.3 spg, 0.7 bpg and 17.2 mpg in nine playoff games... **2005:** Averaged 6.0 ppg (.333 FG%, .000 3FG%, .643 FT%), 3.6 rpg, 0.6 apg, 0.3 spg, 0.7 bpg and 17.2 mpg in nine playoff games... **2004:** Averaged 3.2 ppg (.350 FG%, --- 3FG%, .714 FT%), 2.8 rpg, 0.5 apg, 0.3 spg, 0.7 bpg and 13.3 mpg in six playoff contests.

Internationa

2008: Helped the USA Women's National Team earn the gold medal and qualify for the 2008 Beijing Olympics during the FIBA Americas Tournament in Chile... 2003: Won a silver medal with the USA team at the 2003 USA Pan American Games in Santo Domingo, Dominican Republic.

Overseas

2009-10: Spent her second off-season with Italian side Cras Basket Taranto... Averaged 14.7 points and 7.6 rebounds per game in 30 Italian League contests... Also appeared in 12 EuroLeague games, averaging 15.7 points and 8.3 rebounds per game in 29.6 mpg... Played in the 2010 EuroLeague All-Star Game, scoring a team-high 15 points... 2008-09: Did not compete overseas while recovering from injury ... 2007-08: Played for Cras Basket Taranto in Italy, averaging 20 ppg, 14 rpg, 1 apg, 2.2 spg, 0.5 bpg and 33.4 mpg... 2006-07: Played for Dynamo in Russia during the 2006-2007 off-season and averaged 11.2 ppg (.462 FG%, .167 3FG%, .686 FT%), 10.0 rpg, 1.1 apg, 1.4 spg, 0.5 bpg and 23.8 mpg... Won the 2007 FIBA Women's EuroCup... 2005-06: Played for Dexia Namur in Belgium for a second season during the 2005-06 off-season, averaging 34.7 mpg, 17.6 ppg (47.6 FG%), 11.0 rpg and 2.5 spg and played in the 2006 FIBA All-Star Game... 2004-05: Played for Dexia Namur in Belgium during the 2004-05 off-season and averaged 16 ppg and 8.9 rpg.

College

Georgetown's all-time leading rebounder (1,093) and single season rebound record holder with 336 (2004)... Ranks second and third in blocked shots for a single season at Georgetown (51 in 2003, 50 in 2004)... Ranks second all-time in career-points (1,762)... **2003-04**: Associated Press All-America honorable mention... BIG EAST Defensive Player of the Year... All-BIG EAST First Team... Candidate for Naismith College Basketball Player of the Year award... Started all 28 games... Led Georgetown in scoring (19.1 ppg), rebounding (12.0 rpg), and blocks (50)... Second on the team in field-goal percentage (.485) and steals (48)... **2002-03**: All-BIG EAST First Team... Led the BIG EAST in rebounding (10.7 rpg), ranked second in blocks (1.8 bpg) and ranked seventh in points (16.6 ppg)... Led Georgetown in scoring 18 times and in rebounding 27 times... Stole the ball a career-high seven times vs. UNH (12/4/02)... **2001-02**: All-BIG EAST honorable mention... Led Georgetown in scoring (15.1 ppg) and rebounds (8.5 rpg)... Started 15 of 18 games... Missed nine games in the middle of the season with a stress fracture in her lower right leg... Led team in scoring 10 times and in rebounding eight times... Third on the team in shooting percentage (.481)... Set two Georgetown records - free throws made and attempted - netting 19-of-20 from the charity stripe vs. GW (12/5/01) and also scored a career-high 29 points in that game... **2000-01**: BIG EAST Rookie of the Year... All-BIG EAST honorable mention... Led the conference with 13 double-doubles... Became the first freshman to win the BIG EAST rebounding title (9.2 rpg)... Started all 30 games... Second on the team in scoring (14.8 ppg) and scored 20-plus points six times.

Personal

Nickname is Bekky... Born in Washington, D.C.. Has a twin brother... Launched 32 Foundation in 2005, a non-profit corporation based in Maryland (but serves the Washington D.C. Metropolitan Area) that provides academic and athletic enrichment programs, awards scholarships, initiates programs to spur amateur play and provides mentoring... Loves to buy and remodel houses... First Team All-Met selection her senior year in high school and a third team selection as a junior... Averaged 20.5 points and 15.2 rebounds per game her senior year at OHHS... Her first job was lifeguard duty (for three years)... Favorite TV show is Court TV... Loves to sleep and watch movies, especially scary ones.



- SCHEDULE
- TABLE OF CONTENTS
- **2010 ROSTER**

PLAYERS

- NICKY **ANOSIKE**
- SEIMONE **AUGUSTUS**
- REBEKKAH **Brunson**

P QUANITRA Hollingsworth

- CHARDE HOUSTON
- MAMCHÉTOU **MAÏGA-BA**
- ▼ GABRIELA **MARGINEAN**
- NÚRIA **MARTÍNEZ**
- RASHANDA McCANTS
- LINDSAY WHALEN
- CANDICE **WIGGINS**
- MONICA WRIGHT
- FREE AGENTS

SECTIONS

- ADMINISTRATION
- MEDIA
- **7** 2009 RECAP
- HISTORY
- **▼** RECORDS
- **PLAYOFFS**
- **PRESEASON**
- OPPONENTS
- **WNBA**
- COMMUNITY

QUANITRA HOLLINGSWORTH

CENTER

HEIGHT 6-5 **WEIGHT** 201

COLLEGE Va. Commonwealth '09

EXPERIENCE WNBA - 1 Year

BIRTHDATE Nov. 15, 1988

BIRTHPLACE Chesapeake, Va.

HIGH SCHOOL Great Bridge High School (Chesapeake, Va.)

DRAFTED 2009 1st Round/ 9th Overall (Minnesota)

ACQUIRED 2009 WNBA Draft

Career Highs

Points: 17, Aug. 1, 2009 vs. Phoenix

Rebounds: 9, Sept. 13, 2009 at Sacramemto

Assists: 1 (5X), MR: Sept. 11, 2009 at Los Angeles

Minutes: 30, Sept. 11, 2009 at Los Angeles

FGM: 4 (4X), MR: Sept. 11, 2009 at Los Angeles

FGA: 9. Sept. 11. 2009 at Los Angeles

3-FGM: N/A

3-FGA: N/A

FTM: 9, Aug. 1, 2009 vs. Phoenix

FTA: 13, Aug. 1, 2009 vs. Phoenix

Off Rebs: 5, Sept. 13, 2009 at Sacramento
Def Rebs: 6, June 23, 2009 vs. New York

Steals: 2 (3X), MR: Sept. 9, 2009 vs. Detroit **Blocks:** 2 (2x). MR: Aug. 19, 2009 at Los Angele



WNBA Stats

			FIE	FIELD GOALS		3	-POINT	FG	FR	EE THR	OWS	R	EBOUNI	OS						
Year	G-GS	MIN	FG	FGA	PCT	FG	FGA	PCT	FT	FTA	PCT	OFF	DEF	TOT	AST	STL	TO	BLK	PTS	PPG
09/MIN	34-1	434	50	120	.417	0	0	.000	64	91	.703	47	63	110	5	12	34	8	164	4.8
Totals 3	4-1	434	50	120	.417	0	0	.000	64	91	.703	47	63	110	5	12	34	8	164	4.8

Career Transactions

Drafted ninth overall by Minnesota in the 2009 WNBA Draft.

WNBA Career Capsule

2009: Appeared in all 34 games of her rookie season in the WNBA, including one starting assignment (Aug. 19 at Los Angeles)... Netted 4.8 ppg and 3.2 rpg (good for 4th among rookies) while playing 12.8 mpg; she shot 41.7% from the field and 70.3% from the FI line... Attempted 91 free throws in 434 minutes overall, ranking 4th in the WNBA on a per-40-minute basis (8.4) behind Shavonte Zellous, Nicky Anosike and DeWanna Bonner... Reached double figures on three occasions, scoring a team- and season-high 17 points Aug. 1 vs. Phoenix; she went to the FT line 13 times in that game (making nine)... Added 13 points (in a season-high 29:48) Sept. 11 at Los Angeles, and pulled down a team- and season-high nine rebounds in the Sept. 13 finale at Sacramento (one of five times she led Minnesota)... Snagged a game-high eight rebounds Aug. 9 vs. Phoenix, and scored 12 points with five rebounds July 31 at Detroit... Became the youngest U.S.-born player in league history (age 20 years, 203 days) with the June 6 outing vs. Chicago.

Overseas

2009-10: Helped Lithuanian side TEO Vilnius win both the LMKL and the BWBL (Baltic) playoffs in April... She averaged 15.3 ppg and 8.0 rpg while shooting 62.6% in 30 Domestic League contests... Also playied in the EuroLeague, registering 10.8 ppg and 7.3 rpg in 10 games while hitting 51.8% from the field.

College

2008-09: Ended her VCU career after a great senior season, in which she averaged 14.2 ppg and 9.7 rpg... Finished fourth in the CAA in scoring, third in rebounding and second in field-goal accuracy (51.8 percent)... Recognized as the CAA Defensive Player of the Year... Saw her collegiate career come to an end after she led VCU to a 26-7 record and a 2009 NCAA Tournament appearance... Matched up against Rutger's star center Kia Vaughn for much of VCU's first-round matchup, totaled 16 points and 11 rebounds in her final game as a Ram... Ended her senior season as VCU's all-time leading rebounder (1,114) and is second in scoring (1,523)... 2007-08: Named Second Team All-CAA... Averaged 13.3 points and 9.5 rebounds per game before suffering a season-ending Achilles injury on Feb. 14... Set a school-record with her 31st career double-double (17 points, 14 rebounds) against Boston University on Dec. 28... Finished the season with 12 double-doubles, giving her 37 for her career... Became the 17th player in VCU history to score at least 1,000 points on Jan. 17 at Old Dominion, doing so on the same night as teammate Krystal Vaughn... 2006-07: Named Second Team All-CAA and Second Team All-State by Virginia Sports Information Directors (VaSID)... Invited to USA Basketball U19 Team Trials in Colorado Springs, Colo... Played in 29 games, making 26 starts while averaging 29.1 minutes... Recorded 11 double-doubles... Led VCU and finished second in the league in rebounds per game (9.4) and field goal percentage (.532)... Field goal percentage was second best in Ramsí history... 2005-06: Named Freshman All-American by Women's Basketball News Service... Won VCU's first CAA Rookie of the Year award... Also named Third Team All-CAA and to the CAA All-Defensive Team... Started all 28 games and led Rams with averages of 14.7 points, 11.1 rebounds and 2.3 blocks, while shooting .515 from the field...Ranked eighth nationally in rebounding, 21st in blocked shots and 48th in field goal percentage... Ranked 10th among the nation's freshmen in shooting, second in rebounds, third in blocked shots and fourth in double-doubles... Was the youngest player in the country during the season.

Personal

Born November 15, 1988... Daughter of Angela and Marvin Pelzer... Majored in operations research with a minor in computer science... Was an excellent student at VCU, who entered high school at the age of 11 after skipping two grades and graduated with honors at the age of 15.

2010 Minnesota Lynx Media Guide



- SCHEDULE
- TABLE OF CONTENTS
- **7** 2010 ROSTER

PLAYERS

- NICKY **ANOSIKE**
- SEIMONE **AUGUSTUS**
- REBEKKAH **BRUNSON**
- QUANITRA HOLLINGSWORTH
- CHARDE **HOUSTON**
- MAMCHÉTOU **MAÏGA-BA**
- GABRIELA **MARGINEAN**
- NÚRIA **MARTÍNEZ**
- RASHANDA McCANTS
- LINDSAY **WHALEN**
- CANDICE **WIGGINS**
- MONICA WRIGHT
- FREE **AGENTS**

SECTIONS

- ADMINISTRATION
- MEDIA
- ▼ 2009 RECAP
- **HISTORY**
- **F** RECORDS
- **PLAYOFFS**
- PRESEASON
- OPPONENTS
- **WNBA**
- COMMUNITY

CHARDE HOUSTON

FORWARD

HEIGHT 6-0 **WEIGHT** 193

COLLEGE Connecticut '08

EXPERIENCE WNBA 2 Years


BIRTHDATE April 10, 1986

BIRTHPLACE Oceanside, Calif.

HIGH SCHOOL San Diego High School (San Diego, Calif.)

DRAFTED 2008 3rd Round/ 30th Overall (Minnesota)

ACQUIRED 2008 WNBA Draft



WNBA Stats

			FIE	ELD GO	ALS	3	-POINT	FG	FR	EE THR	OWS	R	EBOUNI	OS						
Year	G-GS	MIN	FG	FGA	PCT	FG	FGA	PCT	FT	FTA	PCT	OFF	DEF	TOT	AST	STL	TO	BLK	PTS	PPG
08/MIN	33-0	581	116	236	.491	0	0	.000	60	81	.741	27	95	122	28	30	55	13	292	8.80
09/MIN	34-33	792	175	376	.465	23	69	.333	72	98	.727	44	142	186	59	43	64	21	445	13.1
Totals	67-33	1372	291	612	.475	23	69	.333	132	180	.733	71	237	308	87	73	119	34	797	11.0

Career Highs

Points: 26, July 12, 2009 at San Antonio
Rebounds: 13, May 31, 2008 vs. Phoenix
Assists: 5, June 16, 2009 at Sacramento
Minutes: 38, July 17, 2009 vs. Atlanta

FGM: 10 (2X), MR: July 12, 2009 at San Antonio

FGA: 21, June 17, 2009 at Phoenix

3-FGM: 4, July 12, 2009 at San Antonio

3-FGA: 5, July 12, 2009 at San Antonio

FTM: 8, Sept. 5, 2009 vs. Seattle

FTA: 9, Sept. 5, 2009 vs. Seattle

Off Rebs: 4 (2X), MR: July 22, 2009 at Phoenix

 Def Rebs:
 10, May 31, 2008 vs. Phoenix

 Steals:
 5, Aug. 23, 2009 at New York

 Blocks:
 3 (2X), MR: July 22, 2009 at Phoenix



SPALDING.



- SCHEDULE
- TABLE OF CONTENTS
- **7** 2010 ROSTER

PLAYERS

- NICKY **ANOSIKE**
- SEIMONE **AUGUSTUS**
- REBEKKAH **BRUNSON**
- QUANITRA Hollingsworth
- CHARDE **HOUSTON**
- MANCHÉTOU MAÏGA-BA
- ▼ GABRIELA MARGINEAN
- NÚRIA MARTÍNEZ
- RASHANDA McCANTS
- LINDSAY WHALEN
- CANDICE **WIGGINS**
- MONICA WRIGHT
- FREE **AGENTS**

SECTIONS

- ADMINISTRATION
- **MEDIA**
- **7** 2009 RECAP
- HISTORY
- **F** RECORDS
- **PLAYOFFS**
- PRESEASON
- OPPONENTS

COMMUNITY

- WNBA

CHARDE HOUSTON #24

Career Transactions

Drafted by Minnesota in the third round (30th overall) in the 2008 WNBA Draft...

WNBA Career Capsule

One of the all-time steals in WNBA Draft history, the Lynx selected Houston with the 30th overall pick of the 2008 WNBA Draft. and the former UConn Huskie has turned into one of the league's ultimate success stories... In just her second year in the league. Houston averaged 13.1 ppg en route to her first WNBA All-Star Game appearance... With that All-Star apperance, along with teammate Nicky Anosike, Houston became the first later-round draft choice to enter the league since 2001 to make it to the All-Star Game... After not attempting a single three-point shot her rookie season, Houston made 23 three-point shots in 2009, which was good for third on the team... One of the league's most athletic and versatile post players, Houston features a dymanic spin move and a nice post game to go along with a deadly outside jumper... 2009: Celebrated her second season in Minnesota by being selected to play in the 2009 WNBA All-Star Game, held July 25 in Connecticut... She contributed 16 points (on 7-for-10 shooting), six rebounds and three steals for the Western Conference, which took home a 130-118 victory... Played in all 34 games for the Lynx, starting 33; the lone bench appearance came Aug. 19 at Los Angeles... Averaged 13.1 ppg (good for 21st in the league) and 5.5 rpg (23rd) while playing 23.3 mpg; she shot 46.5% from the floor and 72.7% from the FI line... Finished the season 23for-69 (33.3%) from beyond the arc, after not attempting a single trey as a rookie; she ranked 9th in the league in three-point accuracy (45.7%) at the All-Star Break, but tailed off to 20.6% (7-for-34) afterwards... Was Minnesota's leading scorer eight times (including five 20+ efforts) and top rebounder on eight occasions... Pulled in a season-high 12 rebounds July 15 vs. Atlanta: she collected four double-doubles overall, equaling the fourth-best single-season total in franchise history... Scored a game-high 22 points Sept. 5 vs. Seattle, her lone 20+ effort at Target Center; she also dished a game-high four assists (one of five times she led) while getting to the FT line a season-high nine times... Picked off a career-high five steals Aug. 23 at New York, and swiped 22 steals in her final 12 outings; for the year, she ranked 23rd in the WNBA in steals (1.26 spg) as well as 24th in blocked shots (0.62 bpg) and 20th in FG accuracy (46.5%)... Blocked a career-best three shots July 22 at Phoenix (also June 27 vs. Phoenix), and handed out a career-high five assists June 16 at Sacramento... Erupted for a career-high 26 points July 12 at San Antonio; she averaged 14.9 ppg (46.2%) in 17 road outings... Scored 23 points June 7 at Indiana, shooting 8-for-8 from the floor in the first half to match Seimone Augustus' franchise record.... 2008: Concluded her first season in Minnesota as the 4th-leading scorer among WNBA rookies... Averaged 8.8 ppg and 3.7 rpg in 17.6 mpg, and ranked 9th in the league in field-goal accuracy at 49.2%... Saw action in 33 games (all off the bench), missing the July 25 contest vs. San Antonio due to a bone bruise on her left knee: she returned from that injury to tally 15 points July 27 vs. Los Angeles... Topped the Lynx in scoring five times (including three of the final four games) and in rebounding on five occasions, while racking up 13 contests with 10+ points... Debuted with a season-high 21 points (in just 16:28) May 18 vs. Detroit, hitting 9-for-12 from the field... Claimed her lone double-double of the year May 31 vs. Phoenix: her 13 rebounds match the fifth-highest total in franchise history... Tied season bests in steals (three) and blocks (two) Sept. 7 at Sacramento... Handed out a season-high four assists (in a season-high 28:00) June 20 at Detroit. and finished with a game-high nine rebounds June 6 at Connecticut... Tallied 12.5 ppg (on 53.8% shooting) over her final 11 appearances, boosting that to 18.5 ppg and 66.7% accuracy (30-for-45) with 6.0 rpg and 2.00 spg in the last four.

International

Member of the gold medal-winning Pan American Games team in 2007, the first U.S. squad to capture gold since 1997... Averaged 4.8 ppg (39.1%) and 5.0 rpg in four appearances (one start).

Overseas

2009-10: Played in France with Tarbes and the Czech Republic with USK Praha... For Tarbes averaged 16.7 points and 6.2 rebounds in 15 LFB contests... Ended off-season in Prague with USK Praha, tallying averages of 17.8 points, 7.3 rebounds and 1.92 steals while shooting 56.2% from the floor... Saw action in 12 EuroLeague games between the two clubs, averaging 15.3

points and 5.8 rebounds per game... **2008-09:** Starred for Raanana Hertzliya of the Israeli D1 League...In 24 league games, averaged 23.8 ppg, 9.8 rpg and 2.08 spg... For efforts was named the league's most valuable player... In six EuroCup contests averaged 21.5 ppg and 9.5 rpg.

College

Closed out her UConn career with an average of 9.8 points, 5.3 rebounds, and 1.5 assists in 139 games ... Named Associated Press All-America Honorable Mention (2007, 2008) ... Spent the summer of 2007 playing for the USA Pan American Games Team, which became the first U.S. squad to capture the gold medal at the Pan American Games since 1987 ... Finished her career at UConn ranked 22nd among school's career scoring leaders with 1.365 points ... Totaled 132 blocks in her career, which ranks eighth best in UConn career annals ... 2007-08: Finished her senior season with an average of 6.6 points, 4.0 rebounds, and 1.1 assists per game ... Averaged 11.3 points and 7.0 rebounds while shooting a teambest .640 from the field over UConn's three-game run to the 2008 Big East Tournament Championship ... Named 2008 Big East Tournament "Most Outstanding Player"... tallied first double-double of season with 13 points and 11 rebounds vs. Louisville in the Big East Tournament Final (3/11) ... 2006-07; Appeared in all 36 games, making 35 starts ... Posted six double-doubles ... Tallied double-figure points in 25 games, including four 20-point-plus scoring efforts ... Ranked third on the squad with averages of 12.5 points and 7.0 rebounds ... Ranked 26th among Big East scoring leaders at 12.5 ppg ... Her 7.0 rebounding average ranked third on the squad and 16th in the Big East ... Shot .542 from the field, good for fifth-best among Big East leaders ... Also registered totals among the conference leaders in steals (15th/1.89 spg) and blocks (13th/1.08 bpg) ... Second Team All-Big East choice ... Selected to the 2007 Big East All-Tournament Team ... Was a finalist for the Naismith Award ... Became the 28th player in UConn history to reach the 1,000-point milestone... 2005-06: Named a member of the Big East Honorable Mention Team for the 2005-06 season ... Played in 33 games with four of those appearances in a starting role ... Averaged 9.5 points per game as a sophomore while shooting .527 from the field ... Ranked 15th among Big East leaders in blocks (30) ... Named to the Naismith Award Watch List ... Posted double-figure points 16 times ... 2004-05: Appeared in all 33 games of her freshman season while making 12 starts ... Named third Team All-Big East ... Selected to Big East All-Freshman Team ... A three-time Big East Freshman of the Week choice ... Posted double-figure points 20 times, including three 20-plus point efforts ... Led Huskies in blocks (49) and steals (51) ... Ranked second on the team with 78 rebounds ... Ranked fifth among Big East leaders in blocks (1.48) and 15th in steals (1.6).

Personal

Born on Apr. 10, 1986 in San Diego, Calif... Full name is Charde Lakishia Houston... The daughter of Dorothy Green and Terry Houston... Founded Project Youth Opportunities Unlimited (Project Y.O.U.), a non-profit organization dedicated to society's future. The purpose of Project Y.O.U. is to educate, motivate and empower today's youth to uphold the torch of excellence in school and in life... Also founded the Women of Strength organization... Graduated from Uconn in May 2008 with a degree in Sociology... Became the all-time leading scorer in California high school history (3,837 points), breaking Cheryl Miller's previous mark of 3,446... Named to the McDonald's, WBCA and Street & Smith's All-American teams in 2004 after posting a 34.6 ppg scoring average in her senior season at San Diego H.S... Lists "Pursuit of Happiness" as her favorite movie... Her hobbies include reading, writing and cooking.



- SCHEDULE
- TABLE OF CONTENTS
- **7** 2010 ROSTER

PLAYERS

- NICKY **ANOSIKE**
- SEIMONE AUGUSTUS
- REBEKKAH **Brunson**
- QUANITRA **Hollingsworth**
- CHARDE **HOUSTON**
- **MAÏGA-BA**
- ▼ GABRIELA **MARGINEAN**
- NÚRIA **MARTÍNEZ**
- RASHANDA McCANTS
- LINDSAY **WHALEN**
- CANDICE **WIGGINS**
- MONICA WRIGHT
- FREE **AGENTS**

SECTIONS

- ADMINISTRATION
- MEDIA
- **7** 2009 RECAP
- HISTORY
- **▼** RECORDS
- **PLAYOFFS**
- **PRESEASON**
- OPPONENTS
- **WNBA**
- COMMUNITY

HAMCHÉTOU.. MAIGA-BA

FORWARD

HEIGHT 6-2 WEIGHT 160
COLLEGE Old Dominion 'Ol
EXPERIENCE WNBA 8 Years
BIRTHDATE April 25, 1978
BIRTHPLACE Bamako, Mali

DRAFTED 2002 1st Round/ 12th Overall (Sacramento)

ACQUIRED Signed as a free agent on Feb. 17, 2010



WNBA Stats

			FI	FIELD GOALS		3	POINT	FG	FR	EE THR	OWS	R	EBOUNI	OS						
Year	G-GS	MIN	FG	FGA	PCT	FG	FGA	PCT	FT	FTA	PCT	OFF	DEF	TOT	AST	STL	TO	BLK	PTS	PPG
02/SAC	23-3	197	13	53	.245	0	0	.000	14	30	.467	18	19	37	9	15	23	3	40	1.7
03/SAC	22-0	190	17	52	.327	0	0	.000	8	20	.400	13	24	37	14	18	14	2	42	1.9
04/SAC	34-0	480	62	132	.470	0	0	.000	16	29	.552	35	36	71	25	29	49	6	140	4.1
05/SAC	34-0	408	59	131	.450	0	0	.000	11	35	.314	31	36	67	30	24	42	6	129	3.8
06/SAC	34-7	535	75	158	.475	0	1	.000	27	48	.563	35	38	73	30	32	45	9	177	5.2
07/H0U	34-34	1008	122	269	.454	1	5	.200	65	75	.833	39	98	137	77	57	70	3	310	9.1
08/H0U	26-22	590	87	177	.492	1	2	.500	27	39	.692	30	55	85	39	33	57	8	202	7.8
09/SAC	34-5	676	124	255	.486	0	1	.000	55	77	.714	34	55	89	37	31	52	8	303	8.9
Totals	241-71	4085	559	1227	.456	2	9	.222	223	356	.626	235	361	596	261	239	352	45	1343	5.6

Playoffs

			FIE	LD GO	ALS	3	-POINT	FG	FR	EE THR	OWS	R	EBOUND	S						
Year	G-GS	MIN	FG	FGA	PCT	FG	FGA	PCT	FT	FTA	PCT	0FF	DEF	TOT	AST	STL	TO	BLK	PTS	PPG
03/SAC	4-0	15	1	3	.33	0	0	.000	0	0	.000	1	2	3	2	0	5	0	2	0.5
04/SAC	6-0	68	2	13	.154	0	1	.000	1	4	.250	3	3	6	4	7	7	0	5	0.8
05/SAC	8-0	82	13	26	.500	0	0	.000	4	6	.667	5	8	13	4	5	8	3	30	3.8
06/SAC	9-0	118	16	42	.381	0	0	.000	4	5	.800	8	7	15	12	6	10	1	36	4.0
Totals	27-0	283	32	84	0.381	0	1	.000	9	15	.600	17	20	37	22	18	30	4	73	2.7

Career Highs

Points: 20, Aug. 28, 2009 at Minnesota
Rebounds: 10, July 1, 2008 at Connecticut
Assists: 6, June 11, 2007 vs. Sacramento
Minutes: 37, June 16, 2007 at Sacramento
FGM: 9, Aug. 28, 2009 at Minnesota
FGA: 13 (3X), MR: Aug. 29, 2009 at Indiana

3-FGM: 1 (2X)

3-FGA: 1 (9X), MR: Aug. 25, 2009 at Atlanta **FTM:** 7, July 30, 2009 vs. San Antonio **FTA:** 8, July 30, 2009 vs. San Antonio **Off Rebs:** 6, July 1, 2008 at Connecticut

Def Rebs: 6 (3X)

Steals: 8, June 18, 2008 vs. Washington **Blocks:** 2 (6X), MR: Aug. 25, 2009 at Atlanta





- SCHEDULE
- TABLE OF CONTENTS
- 2010 ROSTER

PLAYERS

- NICKY **ANOSIKE**
- SEIMONE AUGUSTUS
- REBEKKAH **BRUNSON**
- OUANITRA **HOLLINGSWORTH**
- CHARDE **HOUSTON**
- **7** HAMCHÉTOU **MAÏGA-BA**
- GABRIELA **MARGINEAN**
- NÚRIA **MARTÍNEZ**
- RASHANDA McCANTS
- LINDSAY WHALEN
- CANDICE WIGGINS
- MONICA WRIGHT
- FREE **AGENTS**

SECTIONS

- **ADMINISTRATION**
- MEDIA
- 2009 RECAP
- HISTORY
- RECORDS
- **PLAYOFFS**
- PRESEASON
- **OPPONENTS**

- WNBA

COMMUNITY

HAMCHÉTOU MAIGA-BA #99

Career Transactions

Signed as a free agent by Minnesota on Feb. 17, 2010... Originally drafted 12th overall in the 2002 WNBA Draft by Sacramento... Signed as a free agent by Houston on March 13, 2007... Signed as a free agent by Sacramento on Jan. 29,

WNBA Career Capsule

Eight-year WNBA veteran joins the Lynx in 2010 after six seasons in Sacramento and two in Houston... In 2007 career games has averaged 5.0 ppg (.448 FG%, .250 3FG%, .602 FT%), 2.4 rpg, 1.1 apg, 1.0 spg, 0.1 bpg and 16.5 mpg... Recorded over 3,400 minutes, 1,000 points, 500 rebounds in addition to over 200 assists and steals through seven years in the WNBA... Considered one of the league's best perimeter defenders, Maiga-Ba has totaled 239 steals over her career, including a career-high 1.7 spg in 2007 with Houston, good for sixth in the league that year... Tallied a career-high eight steals - the third-highest single-game total in WNBA history - on June 18, 2008 vs. Washington.... Over the last three seasons has averaged 1.29 steals per game... Has also enjoyed her best three offensive seasons of her career the last three years, including 2007 with Houston when she averaged 9.1 points, 4.0 rebounds and 2.3 assists per game - All career highs... Was a key member of the Monarchs teams that advanced to the playoffs four consecutive years from 2003 to 2006, including back to back WNBA Finals appearances in 2005 and 2006... In 27 career playoff contests has averaged 2.7 points, 1.4 rebounds and 1.3 assists per contest... 2009: Second year with Sacramento after signing as a free agent in the winter of 2008... In 34 games, 5 starts, averaged 8.9 points, 2.6 rebounds and 1.1 assists per game... Shot .486 percent from the floor, good for 11th best in the league... Scored a career-high 20 points against Minnesota on August 28, 2009 at Target Center... Also made a career-high nine field goals that night... Made a career-high seven free-throws on July 30, 2009 vs. San Antonio... Blocked a career-high-tying two shots on August 25, 2008 at Alanta... Averaged 11.5 points per game over final 11 games in 2009... Scored in double figures 11 times, including five 13+-point outings... 2008: Averaged 7.8 ppg (.492 FG%, .500 3FG%, .692 FT%), 3.3 rpg, 1.5 apg, 1.3 spg, 0.3 bpg and 22.7 mpg through 26 games played (22 starts with Houston)... Played a season-high 34 minutes and recorded a season-high five defensive rebounds vs. Seattle (6/14)... Recorded a season- and career-high eight steals in addition to a season-high 15 points (including a season-high seven field goals made) vs. Washington (6/18)... Tallied a season-high two blocks at Minnesota (6/21), which also tied her career record... Tallied new season- and career-high in total rebounds (10) and offensive rebounds (6) at Connecticut (7/1)... Attempted a season-high six free throws at Atlanta (7/3)... Made a season-high one three-point field goal at Phoenix (7/8), which also tied her career mark... 2007: Averaged 9.1 ppg (.454 FG%, .200 3FG%, .833 FT%), 4.0 rpg, 2.3 apg, 1.7 spg, 0.1 bpg and 29.6 mpg through 34 games... Recorded a season-high seven steals in addition to 16 points, six rebounds and two assists at Phoenix... Tied her season-high 18 points (7-for-10 from the field and 4-for-4 from the free throw line) and also tallied six rebounds, three steals and two assists vs. Washington... Scored a career-high 18 points and led the team in rebounds and assists with five apiece at Seattle... 2006: Averaged 5.2 ppg (.430 FG%, --- 3FG%, .563 FT%), 2.1 rpg, 0.9 apg, 0.9 spg, 0.3 bpg and 15.8 mpg through 34 games played... Recorded a career-high four assists against Indiana (6/25)... Tallied a career-high 29 minutes played against Houston (6/14)... 2005: Averaged 3.8 ppg, (.450 FG%, --- 3FG%, .314 FT%), 2.0 rpg, 0.9 apg, 0.7 spg, 0.2 bpg and 12.0 mpg through 34 games played... Scored a season-high 12 points at Seattle (8/25)... Grabbed a career-high eight rebounds vs. Charlotte (7/26) and tied her career-high with four steals at Seattle (8/25)... 2004: Averaged 4.1 ppg, (.470 FG%, --- 3FG%, .552 FT%), 2.1 rpg, 0.7 apg, 0.9 spg, 0.2 bpg, and 14.1 mpg through 34 games played... Scored a career-high 17 points at Seattle (7/3)... Pulled down a season-high five rebounds at Indiana (6/10)... **2003:** Averaged 1.9 ppg, (.327 FG%, --- 3FG%, .400 FT%), 1.7 rpg, 0.6 apg, 0.8 spg, 0.1 bpg and 8.6 mpg in 22 games... Stole the ball a career-high four times vs. Seattle (7/26)... Scored a season-high six points at San Antonio (8/7)... 2002: Averaged 1.7 ppg (.245 FG%, --- 3PT%, .467 FT%), 1.6 rpg, 0.4 apg, 0.7 spg, 0.1 bpg and 8.6 mpg in 23 games (three started)... Tallied a season-high six points, pulled down a season-high seven rebounds at Houston (6/9).

2006: Averaged 4.0 ppg (.381 FG%, --- 3FG%, .800 FT%), 1.7 rpg, 1.3 apg, 0.7 spg, 0.1 bpg and 13.1 mpg... 2005: Averaged 3.8 ppg, (.500 FG%, --3FG%, .667FT%), 1.6 rpg, 0.5 apg, 0.6 spg, 0.4 bpg and 10.3 mpg through eight playoff games... Scored a career playoff-high 10 points and two blocks at Los Angeles (9/2)... 2004: Averaged 0.8 ppg, (.154 FG%, .000 3FG%, .250 FT%), 1.0 rpg, 0.7 apg, 1.2 spg, --- bpg and 11.3 mpg in six playoff games... 2003: Averaged 0.5 ppg, (.333 FG%, ---3FG%, --- FT%) 0.8 rpg, 0.5 apg, --- spg, --- bpg and 3.8 mpg in four playoff games.

International

Member of the 2008 Mali Women's Olympic Basketball Team in her home country's first-ever Olympic appearance... Recorded 24 points (.458 FG%, --- 3FG%, .400 FT%), 12 rebounds, five assists and one steal in 55 minutes in two games.... Member of the Mali National Team since 1994.

2009-10: Contributed 5.3 points and 2.4 rebounds in 15.9 minutes per game in 14 appearances for Tarbes of the French League... 2008-09: Played for Gambrinus Sika Brna in the Czech Republic during the off-season... Helped her team to an overall record of 27-11 after reaching the ZBL Finals... Recorded 411 points (10.8 ppg), 169 rebounds (4.4 rpg), 73 assists (1.9 apg), 19 steals (1.7 spg) and 10 blocks (0.3 bpg) in 922 minutes (24.5 mpg)... 2005-06 Played for Cavigal Nice Sports Basket in Nice, France and averaged 33.5 mpg, 14.3 ppg (50.4 FG% and 81.4 FT%), 6.2 rpg, 3.0 apg and 2.3 spg... 2004-05 - 2002-03: Played for Yaya Maria Breogan in Spain for three off-seasons... During the 2004-05 off-season averaged 14.5 ppg (45.2 FG%), 7.3 rpg, 2.1 apg, 2.5 spg and 34.1 mpg through 24 games played... During the 2003-04 off-season helped her team advance to the semifinals of the championship tournament in Spain... Through 30 games averaged 15.5 ppg, while shooting 47.5% and averaged 7.1 rpg, 1.3 apg and 3.0 spg... in the 2002-03 off-season averaged 19 ppg and 8.1 rpg... 1997-98: Played on the Senegalese Champion, Dakar Club... Averaged 18 points, 10 rebounds, eight assists and three steals per contest.

2001-02: Basketball Time All-America Honorable Mention... All-CAA First Team, All-Defensive Team, All-Academic Team and All-Tournament Team... Averaged 11.7 points 8.1 rebounds per game... Shot 57% from the floor... Totaled 84 assists and 31 blocks... 2000-01: CAA Player of the Year... An All-CAA First Team, All-Defensive Team and All-Academic Team... Ranked in five different CAA categories... Team's second leading scorer averaging 13.7 points per game and ranking sixth in the CAA... Scored in double figures in all but 25 of 30 games... Netted 20 or more points four times including a career-high 27 points against VCU (2/28/01)... Shot 57.3% (168-of-293) from the floor and ranked 17th in the country in field goal percentage... Led the Lady Monarchs and finished fourth in the league in rebounds averaging 7.4 boards per outing... Recorded six doubledoubles... Fourth on team in assists (82) and third in steals (49)... Tied for second in blocks with 25... Logged a new-career high swatting away four shots against ECU (2/4/01)... Eighth in the CAA in blocked shots... 1999-00: All-CAA First Team, All-Defensive Team and All-Tournament Team... VaSID All-Virginia and Richmond Times Dispatch All-Virginia... Doubled scoring and rebounding efforts averaging 14 points and 7.5 rebounds per game... Scored in double figures 28 times... Seven double-doubles... Second on team in scoring and rebounding... Finished ninth in CAA in scoring, third in rebounding, second in field goal percentage (59.8), and fourth in steals (2.53)... Finished seventh in the nation in field goal percentage... Bested her career-high with 25 points against Richmond (1/14/00)... Joined the elite Lady Monarch 20-rebound club with 20 against Southern Methodist (3/20/00) in the NCAA tournament...1998- 99; Averaged 6.2 points and 4.1 rebounds per game... CAA All-Tournament Team... Finished 13th in the CAA in steals (1.7)... Scored in double figures in eight games... Netted a career-high 16 points against American (1/12) and pulled down 11 rebounds against East Carolina in the CAA Championship game.

Born Bamako, Mali... Daughter of Aminata Fofana and Boubacar Sekou Maiga... Has 18 brothers and sisters... Married long-time boyfriend, Baba Ba on December 31, 2005 in Bamako, Mali... Mother and aunt played on the national team of Mali for many years... Dean's List honoree at Old Dominion... In the summer of 2001 earned bachelors degree in information systems... 2001 John and Mary Alice Peterson Scholarship recipient... Earned her master's degree in business administration from University of Phoenix.



- SCHEDULE
- TABLE OF CONTENTS
- **7** 2010 ROSTER

PLAYERS

- NICKY **ANOSIKE**
- SEIMONE **AUGUSTUS**
- REBEKKAH **BRUNSON**
- OUANITRA

 HOLLINGSWORTH
- CHARDE **HOUSTON**
- MAIGA-BA
- **▼** GABRIELA **MARGINEAN**
- NÚRIA **MARTÍNEZ**
- RASHANDA McCANTS
- LINDSAY **WHALEN**
- CANDICE WIGGINS
- MONICA WRIGHT
- FREE **AGENTS**

<u>SECTIONS</u>

- ADMINISTRATION
- MEDIA
- ▼ 2009 RECAP
- HISTORY
- **F** RECORDS
- **PLAYOFFS**
- **PRESEASON**
- OPPONENTS
- **WNBA**
- COMMUNITY

GABRIELA MARGINEAN

FORWARD

HEIGHT 6-11 WEIGHT 164

COLLEGE Drexel '10

EXPERIENCE Rookie

BIRTHDATE 2/12/1987

BIRTHPLACE Cluj-Napoca,

Romania

HIGH SCHOOL Mt. de Chantel

Academy (Wheeling, West

Virginia)

DRAFTED 2010 3nd Round/ 26th Overall (Minnesota)

ACQUIRED 2010 WNBA Draft



College Stats

			FI	ELD GO	ALS	3	-POINT	FG	FR	EE THR	OWS I	REBOUN	DS					
Year	G	MIN	FG	FGA	PCT	FG	FGA	PCT	FT	FTA	PCT	TOT	AST	STL	TO	BLK	PTS	PPG
2006-07	31	1008	184	434	.424	2	13	.154	145	169	.858	253	33	38	79	4	515	16.6
2007-08	30	1019	213	428	.498	26	75	.347	118	129	.915	214	50	53	87	3	570	19.0
2008-09	33	1134	252	529	.476	22	63	.349	243	271	.897	242	29	52	83	2	769	22.9
2009-10	31	1130	255	539	.481	39	98	.398	178	200	.890	238	60	60	102	5	727	23.5
Totals	125	4291	904	1921	.471	89	249	.357	684	769	.889	947	172	203	351	14	258	20.6

Career Transactions

Drafted 26th overall by Minnesota in the 2010 WNBA Draft... Signed by the Lynx on April 14, 2010.

College

In 125 career games with Drexel, averaged 20.6 points and 7.6 rebounds in 125... Became first player from the Drexel program to be drafted into the WNBA... Tallied 23.5 points per game as a senior, as well as 7.7 rebounds per game... A three-time All-CAA (Colonial Athletic Association) First Team member... Connected on .357 percent (89-of-249) of her three-point attempts for her career, including a .398 percent (39-of-98) clip her senior year... Was named the CAA Player of the Year honors after her junior season... Led the NCAA in free-throw percentage her sophomore year, connecting on .915 percent (118-of-129) of her attempts... Became the fastest player in CAA history to score 1,000 points (58 career games).

Personal

Born on February 2nd, 1987 in Cluj-Naoca, Romania... Daughter of Ioan and Ludit Marginean... FA general humanities and social science major at Drexel... Member of the Romanian Under 20 National Team... Averaged 19.5 points and 7.0 rebounds per game with the Romanian Under 20 National Team in 2006... Chosen as a team captain... Played two seasons at Mt. de Chantal Academy in West Virginia.







- SCHEDULE
- TABLE OF CONTENTS
- **7** 2010 ROSTER

PLAYERS

- NICKY **ANOSIKE**
- SEIMONE **AUGUSTUS**
- REBEKKAH **Brunson**
- QUANITRA Hollingsworth
- CHARDE **HOUSTON**
- MAIGA-BA
- GABRIELA MARGINEAN
- NÚRIA **MARTÍNEZ**
- RASHANDA McCANTS
- LINDSAY **WHALEN**
- CANDICE **WIGGINS**
- MONICA WRIGHT
- FREE **AGENTS**

SECTIONS

- ADMINISTRATION
- MEDIA
- **7** 2009 RECAP
- HISTORY
- **F** RECORDS
- **PLAYOFFS**
- PRESEASON
- **P** OPPONENTS
- **V**WNBA
- COMMUNITY

NÚRIA MARTÍNEZ

GUARE

WEIGHT 5-9 WEIGHT 151

COLLEGE Spain

EXPERIENCE WNBA 2 Years

BIRTHDATE February 29, 1984

BIRTHPLACE Mataro, Barcelona, Spain

DRAFTED 2004 3rd Round/ 36th Overall (Sacramento)

ACQUIRED Signed on April 19, 2010



WNBA Stats

			FII	LD GU	ALS .	3	-PUINI	FG	FK	EE IHK	UWS	K	FROON	15						
Year	G-GS	MIN	FG	FGA	PCT	FG	FGA	PCT	FT	FTA	PCT	OFF	DEF	TOT	AST	STL	TO	BLK	PTS	PPG
05/MIN	1-0	2	0	0	.000	0	0	.000	0	0	.000	0	0	0	0	0	0	0	0	0.0
Totals	1-0	2	0	0	.000	0	0	.000	0	0	.000	0	0	0	0	0	0	0	0	0.0

Transactions

Signed by the Lynx on April 19, 2010... Drafted by the Sacramento Monarchs with the 36th overall pick in the 2004 WNBA Draft... Waived by Sacramento on May 17, 2004... Claimed off of waivers by the Lynx on May 19, 2004... Placed on the injured list by the Lynx on May 19, 2004... Transferred to Minnesota's Suspended List on July 16, 2004... Activated from the Suspended List on July 7, 2005... Placed on the Suspended List on July 8, 2005...

WNBA

2005: Spent most of the year on the team's injured and suspended lists... Appearned in one game for the Lynx, totaling 2 minutes of action without recording a statistic... Returned to Spain to fulfill National Team obigations on July 8, 2005... 2004: Claimed off of waivers by the Lynx on May 19, 2004... Missed the first part of the season with a strained hamstring before being placed on the team's suspended list on July 16, 2004, thus causing her to sit out the rest of the season.

International

Has competed on the world stage with Spain the last two Olympics...Averaged 4.2 points and 2.3 rebounds per game in six games in the 2008 Olympics, including a 10-point, 2-assist, 2-steal performance against Team USA... In the 2004 Athens Games, as a 20-year old, averaged 4.4 points and 1.4 rebounds per game... Also competed in the 2006 World Championships, averaging 5.3 points and 1.1 rebounds per game.

Overseas

Spent this past winter playing in Italy with Bracco Geas San Giovanni where in 26 games averaged 12.3 points, 3.4 rebounds, 2.1 assists and a league-leading 4.73 steals per game... Also shot .376 percent from the floor, including a .341 percent clip from three-point range.... Over the last six years has played professionally in Italy (2009-10, Bracco; 2008-09, Famila Wuber Schio), Russia (2006-08, Dynamo Moscow) and Spain (2003-2006, Perfumerias Avenida)... Was a teammate of Lynx superstar Seimone Augustus in Moscow.

Personal

Born on February 29, 1984 in Matara, Barcelona, Spain... Grandfather, two siblings and mother also played basketball... Hometown is Vilassar de Mar, Barcelona, Spain, a coastal town five miles from El Mansou, home of Timberwolves draft pick Ricky Rubio.





- SCHEDULE
- TABLE OF CONTENTS
- 2010 ROSTER

PLAYERS

- NICKY **ANOSIKE**
- SEIMONE AUGUSTUS
- REBEKKAH **Brunson**
- **OUANITRA HOLLINGSWORTH**
- CHARDE HOUSTON
- MANCHÉTOU **MAÏGA-BA**
- GABRIFI A **MARGINEAN**
- NÚRIA **MARTÍNEZ**

RASHANDA McCANTS

- LINDSAY WHALEN
- CANDICE **WIGGINS**
- MONICA WRIGHT
- FREE **AGENTS**

SECTIONS

- ADMINISTRATION
- MEDIA
- 2009 RECAP
- **HISTORY**
- RECORDS
- **PLAYOFFS**
- **PRESEASON**
- **OPPONENTS**
- WNBA
- COMMUNITY

RASHANDA MCCANTS

FORWARD/GUARD

FTM:

FTA:

FGA:

3-FGA:

HEIGHT 6-1 WEIGHT 161

COLLEGE North Carolina '09

EXPERIENCE WNBA - 1 Year

BIRTHDATE November 17, 1986

BIRTHPLACE Asheville, N.C.

HIGH SCHOOL Asheville High School (Asheville, N.C.)

DRAFTED 2009 2nd Round/ 15th Overall (Minnesota)

ACOUIRED 2009 WNBA Draft

Career Highs

3 (3X), MR: Sept. 9, 2009 vs. Detroit 6 (2X), MR: Sept. 9, 2009 vs. Detroit

Off Rebs: 5. June 19, 2009 at Seattle

Def Rebs: 6, Aug. 19, 2009 at Los Angeles 4, Sept. 13, 2009 at Sacramento Steals:

Blocks: 3. Sept. 13, 2009 at Sacrmento Points:

Rebounds: 8, Aug. 19, 2009 at Los Angeles

4. June 17, 2009 at Phoenix Assists:

Minutes: 31, Aug. 19, 2009 at Los Angeles FGM:

3-FGM: 2 (2X), MR: June 19, 2009 at Seattle



FG FGA PCT

150 .373

482

09/MIN

FG FGA PCT

11

38 .289 39 .564 30 38 68 26 15 36 10 145 4.3 22

FT FTA PCT OFF DEF TOT AST

Career Transactions

Drafted 15th overall by Minnesota in the 2009 WNBA Draft

WNBA Career Capsule

2009: Concluded her rookie season in the WNBA... Appeared in all 34 games for the Lynx, starting the Aug. 19 contest at Los Angeles... Tallied 4.3 ppg and 2.0 rpg in 14.2 mpg; she shot 37.3% from the field and 56.4% from the FT line... Led the Lynx in scoring (12) and rebounding (six) Sept. 9 vs. Detroit, one of three double-figure scoring nights (second against the Shock)... Posted season highs in minutes (31:03) and rebounds (a team-high eight) Aug. 19 at Los Angeles, and contributed season bests in steals (four) and blocked shots (three) in the Sept. 13 finale at Sacramento... Led Minnesota with a season-high 14 points July 31 at Detroit, and added 11 points vs. Phoenix on June 27... Averaged 16.3 mpg after the All-Star Break (12.1 mpg in the first 17 games)... Pulled down five rebounds June 19 at Seattle (all on the offensive end) before fouling out, and paced the Lynx with a season-high four assists June 17 at

Overseas

2009-10: Played in Israel over the twinter (Elizur Holon), averaging 21.9 ppg, 8.1 rpg, 2.6 apg and 2.16 spg in 17 contests.

College

2008-09: A State Farm Honorable Mention All-American selection... Member of ACC All-Academic Team... Averaged 14.9 points and 6.4 rpg... Shot a career high .473 percent from the floor, including a career high .300 percent from beyond the arc... Scored in double figures 23 times her senior year, including five 20+-point games... Scored a season high 24 points in a 79-81 OT loss to Duke on March 1, 2009... Hauled in a season high 13 rebounds Feb. 13, 2009 at Florida State... 2007-08: Started 35 of 36 games, averaging 15.8 points and 6.6 rebounds per contest... Also dished out a team-high 3.3 assists per game... ACC All-Tournament... Second-team All-ACC... Had a breakout junior season during which she established a new career high in every major statistical category... 2006-07: Started all 38 games for the Tar Heels, establishing a new school record for games played and games started in a season... Averaged 9.4 points and 4.3 rebounds in 21.2 minutes per game... Third on the team and eighth in the ACC in steals with 2.16 per game... **2005-06**: An honorable mention selection for the ACC All-Freshman Team... Appeared in 34 games, all but the Wofford contest (Dec. 8), which she missed due to illness... Ranked fifth on the team in scoring and tops among reserves with 5.8 points per game.

The daughter of Brenda and James McCants... Her older brother. Rashad, played basketball for the Tar Heels from 2002-05 and was the 14th pick in the 2005 NBA Draft by Minnesota... Also has a younger sister, Sade and a three-year-old niece, Aiyana... Cousin, Cameron Maybin, was the 10th pick in the 2005 Major League Baseball draft by the Detroit Tigers... Another cousin, John Avery, played football in the NFL and is now in the Canadian Football League.



- SCHEDULE
- TABLE OF CONTENTS
- **7** 2010 ROSTER

PLAYERS

- NICKY **ANOSIKE**
- SEIMONE **AUGUSTUS**
- REBEKKAH **Brunson**
- QUANITRA Hollingsworth
- CHARDE **HOUSTON**
- MANCHÉTOU MAÏGA-BA
- GABRIELA **MARGINEAN**
- NÚRIA **MARTÍNEZ**
- RASHANDA McCANTS
- LINDSAY WHALEN
- CANDICE **WIGGINS**
- MONICA WRIGHT
- FREE **AGENTS**

SECTIONS

- ADMINISTRATION
- MEDIA
- **7** 2009 RECAP
- HISTORY
- **▼** RECORDS
- **PLAYOFFS**
- PRESEASON
- **POPPONENTS**
- **WNBA**
- COMMUNITY

LINDSAY WHALEN

GUARD

HEIGHT 5-9 **WEIGHT** 165

COLLEGE Minnesota '04

EXPERIENCE WNBA 6 Years


BIRTHDATE May 9, 1982

BIRTHPLACE Hutchinson, Minn.

HIGH SCHOOL Hutchinson High School (Hutchinson, Minn.)

DRAFTED 2004 1st Round/ 4th Overall (Connecticut)

ACQUIRED Trade with Connecticut (January 12, 2010)



WNBA Stats

			FI	ELD GOA	ALS	3	-POINT	FG	FR	EE THR	OWS	R	EBOUNI	OS						
Year	G-GS	MIN	FG	FGA	PCT	FG	FGA	PCT	FT	FTA	PCT	OFF	DEF	TOT	AST	STL	TO	BLK	PTS	PPG
04/CONN	31-30	946	83	183	.454	20	57	.351	89	122	.730	21	69	90	148	39	94	0	275	8.9
05/CONN	34-34	1047	135	290	.466	16	46	.348	125	156	.801	29	99	128	172	42	89	2	411	12.1
06/CONN	33-33	861	88	226	.389	8	62	.129	112	124	.903	17	105	122	153	34	79	2	296	9.0
07/CONN	34-34	1040	156	333	.468	18	86	.209	124	158	.785	33	129	162	169	73	75	3	454	13.4
08/CONN	31-31	908	141	306	.461	27	80	.338	126	157	.803	33	141	174	166	45	58	1	435	14.0
09/CONN	34-34	1000	141	328	.430	22	83	.265	115	129	.891	40	116	156	156	43	63	5	419	12.3
Totals	197-196	5801	744	1666	.447	111	414	.268	691	846	.817	173	659	832	964	276	458	13	2290	11.6

Playoffs

			FIE	:LD GO/	ALS	3	-POINT	FG	FR	EE THR	OWS	R	EBOUND	15							
Year	G-GS	MIN	FG	FGA	PCT	FG	FGA	PCT	FT	FTA	PCT	OFF	DEF	TOT	AST	STL	TO	BLK	PTS	PPG	
04/CONN	8-8	255	30	65	.462	4	11	.364	43	53	.811	5	13	18	41	11	17	3	107	13.4	
05/CONN	7-7	220	19	57	.333	3	15	.200	37	48	.771	6	18	24	23	6	20	1	78	11.1	
06/CONN	5-5	154	19	56	.339	7	21	.333	18	25	.720	3	16	19	11	4	18	1	63	12.6	
07/CONN	3-3	110	14	43	.326	3	13	.231	9	10	.900	2	19	21	15	1	11	0	40	13.3	
08/CONN	3-3	90	12	30	.400	1	12	.250	13	15	2867	3	11	14	12	4	7	0	40	13.3	
Totals	26-26	829	94	251	.375	20	72	.278	120	151	.795	19	77	96	102	26	73	5	328	12.6	

Career Highs

33 (2X), MR: July 13, 2008 at Washington Rebounds: 12, June 7, 2009 at New York **Assists:** 13, June 27, 2004 at Detroit **Minutes:** 41, Aug. 14, 2009 at Washington FGM: 13, July 24, 2007 vs. Detroit FGA: 18, July 24, 2007 vs. Detroit 3-FGM: 4, July 26, 2005 vs. Indiana 3-FGA: 7, June 6, 2009 vs. Washington 13, July 13, 2008 at Washington FTM: FTA: 16, July 13, 2008 at Washington Off Rebs: 5, June 7, 2009 at New York **Def Rebs:** 10, June 17, 2007 vs. Chicago 5 (4X), MR: June 16, 2009 at Chicago Steals: **Blocks:** 2, July 22, 2007 vs. Houston





- SCHEDULE
- TABLE OF CONTENTS
- **7** 2010 ROSTER

PLAYERS

- NICKY **ANOSIKE**
- SEIMONE **AUGUSTUS**
- REBEKKAH **BRUNSON**
- P QUANITRA Hollingsworth
- CHARDE **HOUSTON**
- MAÏGA-BA
- CABRIEL A MARGINEAN
- NÚRIA **MARTÍNEZ**
- RASHANDA McCANTS
- LINDSAY WHALEN
- CANDICE WIGGINS
- MONICA WRIGHT
- FREE **AGENTS**

SECTIONS

- ADMINISTRATION
- **MEDIA**
- **7** 2009 RECAP
- HISTORY
- **▼** RECORDS
- **PLAYOFFS**
- PRESEASON
- OPPONENTS
- OI I OINLI
- WNBA
- COMMUNITY

LINDSAY WHALEN#13

Transactions

Acquired by the Lynx, along with the second overall choice in the 2010 WNBA Draft, in a trade with Connecticut on January 12, 2010 in exchange for Renee Montgomery and the first overall pick in the 2010 WNBA Draft... Selected by the Connecticut Sun in the first round (4th overall) of the 2004 WNBA Draft.

WNBA Career Capsule

One of the league's top point guards, Whalen returns to home state to play for the Lynx after six years with the Connecituct Sun... In 197 career WNBA contests, 196 starts has averaged 11.6 points, 4.2 rebounds and 4.9 assists per game... With 2,290 points, 832 rebounds, 964 career assists, is on pace, in 2010, to become just the third player in WNBA history with 2,500+ points, 1,000+ rebounds and 1,000+ assists... Her 4.9 assists per game ranks fifth all-time in WNBA history... A WNBA All-Star in 2004, best season came in 2008 when she averaged 14.0 points, 5.6 rebounds, a league-leading 5.4 assists and 1.5 steals per game en route to finishing runner-up to Candace Parker for league MVP in the closest vote (277-242) in league history... That year became just the second player in league history to average at least 10 points, five rebounds and five assists in a season, joining Nikki Teasley... In 2009, the five-foot-nine guard started all 34 regular-season games for Connecticut, averaging 12.3 points, 4.6 rebounds, and 4.6 assists per game (fifth most in the WNBA) while recording her fewest turnovers per game of her career, 1.85... Whalen's extensive experience carries over to the postseason where she's played in 26 career playoff games, including WNBA Finals apperances in 2004 and 2005 with the Sun... Owns career playoff averages of 12.6 points, 3.7 rebounds and 3.9 assists per game... Averaged 13.4 points and 5.1 assists in eight playoff games her rookie year... 2009: Started all 34 games for the Sun in 2009, averaging 11.6 points, 4.2 rebounds, 4.9 assists and 1.4 steals in 29.4 minutes per game... Connected on .430 percent of her shots; .265 percent of her three-point attempts; and shot .891 percent from the line... With 2,290 points, 832 rebounds 964 career assists, Whalen is on pace, in 2010, to become just the third player in WNBA history with 2,500+ points, 1,000+ rebounds and 1,000+ assists... Her 4.6 assists per game was good for fifth-best in the league... Hauled in career-best 12 rebounds on June 7th, 2009 vs. New York... 2008; Narrowly edged for league MVP (276,79-242,08) by Los Angeles rookie Candace Parker in closest vote ever after most complete season of her career... Became just the second player in league history to average at least 10 points, five rebounds and five assists for a season, joining Nikki Teasley... Led the WNBA in assists average with 5.4 per game... Finished second on the team in scoring average (14.0 ppg.), establishing a new career high... Set new single-season career highs for made field goals (141), made threes (26) and made free throws (126)... Became the all-time franchise assist leader on July 1st, collecting her 738th assist to pass Shannon Johnson... Reached 800 career assists against Chicago (9/5)... Tied her career-high with 33 points at Washington (7/13)... Had 23 double-figure games, including 12 straight to open the season... Matched her career high with 10 rebounds against Atlanta (6/27)... Scored her 1,500th career point against New York (5/30)... 2007: Enjoyed most complete season as a professional... Led the league in total assists (169)... Finished tied for the league lead in assist average (5.0) with Becky Hammon despite playing six more games... Averaged a career-best 13.4 points per game... Set new single-season highs for steals (73), rebounds (162), defensive rebounds (129), offensive rebounds (33) and made field goals (156)... Scored a career-high 33 points against Detroit (7/24), the most points ever scored by a Sun player in regulation... Set a franchise mark for made field goals (13) in the same game... Collected her 500th career assist at Minnesota (6/13), and her 600th against New York (7/26)... Scored her 1000th career point in the season opener at Washington (5/19)... Registered the fourth double-double of her career with 12 points and 10 rebounds against Chicago (6/17)...Narrowly missed a rare triple double with 10 assists, nine points and eight rebounds against New York (6/20).... Finished third in the league in steals per game (2.15)...Finished third in the league in assist-to-turnover ratio (2.25)... Narrowly missed becoming just the second player in WNBA history to average 10 points, five assists and five rebounds per game for a season... Ranked 10th or higher in the WNBA in 12 different statistical categories... 2006: Played limited minutes through the early part of the season after undergoing surgery to repair ligaments in her left ankle on January 10th... Assist average (4.6) was fourth best in the WNBA... Free throw percentage of 90.3 was a career high and the third best in the league... Made all 32 free throws attempted in a sixgame stretch (6/23-7/6)... Reached double figures in 15 games... Made first career start in the WNBA All-Star game... Had a career high 105 defensive rebounds... Played in 33 of 34 games... Sat out the last game of the season... 2005: Followed up a productive rookie season with improvement in almost every statistical category... Raised her scoring average by over three points per game from her rookie season... Led the team with career highs in assists (172), made free throws (125), and free throw attempts (156)... Was third in scoring average (12.1 ppg) and fourth in total rebounds (128)... Assist total was the second best single-season total in franchise history... Established new single-game career highs for points (28) in a game, points in a half (17) and made field goals (9) during a win over Charlotte (8/18)... Became the first Sun player since Nykesha Sales (July of 2004) to have consecutive 20-point games... Led the team in assists 25 times... Earned the first WNBA Player of the Week Award of her career on June 27th... Had a career-high nine rebounds against Detroit (6/18)... Underwent surgical procedure during the 2005

offseason (1/10/06) to tighten ligaments in her left ankle... **2004:** Voted by fans onto the 2004 WNBA All-Star roster... Started 30 of 31 games she played in, missing three due to a strep throat... Ranked fifth in WNBA, first among rookies, in assist average (4.8)... Ranked sixth in WNBA in assist total (148)... Ranked sixth in WNBA in assists per 40 minutes (6.3)... Ranked 12th in the league in field goal percentage (.454), 16th in three-point field goal percentage (.351) and 19th in free throw attempts per 40 minutes (5.16)... Set a single-game franchise record with 13 assists at Detroit (6/27), and also had 10 points for first WNBA double-double... Recorded her second double-double with 16 points and 10 assists vs. Indiana (7/6)... Set franchise records for most assists in two consecutive games (23), three consecutive games (30) and four consecutive games (40)...

Playoffs

2008: Áveraged 13.3 points, 4.6 rebounds and four assists in three games against New York... Led the Sun with 19 points, and also had seven rebounds in Game 3 (9/22)... Made 13-of-15 free throws in the series... 2007: Averaged 13.3 points, 7.0 rebounds and 5.0 assists per game... Recorded bookend double-doubles in the playoffs, collecting 13 points and 10 assists in Game 1 against Indiana (8/23) and 21 points and a team-high 10 rebounds in Game 3 at Indiana (8/27)... Was 9-of-10 from the free throw line during the series... 2006: Averaged 12.6 ppg, 3.8 pg and 2.2 apg... Led the team in scoring during the Eastern Conference Semifinals against Washington, averaging 18.5 points... 2005: Scored 27 points in Game 2 of the Eastern Conference Semifinals against Detroit, tying her own franchise playoff record with 15 made free throws while setting a new mark for free throw attempts (17)... Averaged 16.5 points, 3.5 assists and 4.5 rebounds during sweeps of Detroit and Indiana... Suffered fracture in tibial plateau of her left leg during Game 2 of the Eastern Conference Finals against Indiana... Sprained ankle in Game 1 of WNBA Finals... Averaged just four points and three assists per game in the WNBA Finals, sitting out Game 2 because of her injuries... 2004: Established a WNBA playoff record against Washington Mystics (9/27) with 11 made free throws in a half during the Eastern Conference Semifinals...

International

2009: Named to the U.S. Women's Fall Training Camp roster but could not participate due to injury... 2003: Member of the 2003 USA World Championship for Young Women team that won the gold in Croatia in... 2002: Won gold medal as member of the 2002 USA World Championship for Young Women Qualifying team.

Overseas

2009-10: Spent third-straight winter in Prague, returning to play for USK Praha... Averaged 11.1 points, 3.7 rebounds and 2.8 assists per game in 25 Czech League games... Also led USK to EuroLeague playoffs, tallying 15.6 points, 4.8 rebounds and 2.7 assists in 12 apperacnes... 2008-09: Returned to Prague for the 2008-09 off-season... Was a EuroLeague All-Star... 2007-08: Played for USK Blex Praha in Prague, Czech Republic during the 2007-08 off-season... Named to the EuroLeague All-Star team... 2006-07: Spent the 2006-07 off-season playing for UMMC in Ekaterinburg, Russia.

College

Galvanized state of Minnesota behind the women's program, which rose to national prominence during her storied career... Average attendance at women's basketball games grew from 1,087 during her freshman season to 9,866 her senior year... Became Minnesota's all-time leading scorer on January 25, 2004 against Michigan State, surpassing 1994 Wade Trophy Winner Carol Ann Shudlick... Finished career with 2,285 points, fifth best in Big Ten history... Holds Minnesota career records in points, scoring average, games in double figures, free throws made and free throw percentage... Also among top ten leaders in field goals made, field goal attempts, field goal percentage, three-pointers made, three-pointers attempted, three-point field goal percentage, free throws attempted, assists and steals... Shares Minnesota's single-game record for free throw percentage (14-14 vs. Creighton on 12/4/03)... Only four-time team MVP in school history... Was a two-time Wade Trophy Finalist (2004, 2003)... Two-time Naismith Award Finalist (2004, 2003)... As a senior, was a Kodak All-American First Team, USBWA All-american Second Team and an AP All-American Second Team... First Golden Gopher to earn All-American honors in three different seasons... Led Minnesota to its first-ever Final Four appearance in 2004... Led Minnesota to the NCAA tournament three straight years... Program had been to the tournament just once before her arrival...Named NCAA Mideast Region MVP for the 2004 NCAA tournament... Was unanimous selection for All-Big Ten First Team in 2004, 2003 and 2002... Three-time Academic All-Big Ten (2004, 2003, 2002)... Won the 2004 and 2002 Fast Break Club Award... As a junior, was a Kodak All-American First Team, USBWA All-American First Team, and All-American First Team, and All-American First Team, USBWA All-American First Team, and All-American First Team, USBWA All-America

Persona

Full name is Lindsay Marie Whalen... The daughter of Neil and Kathy Whalen... Married former University of Minnesota All-American golfer Ben Greve on October 6, 2008 at St. Anastasia Catholic Church in Hutchinson, Minn... Oldest of five children, with two sisters (Katie and Annie) and two brothers (Thomas and Casey)... First woman to be named Minneapolis Star Tribune Sportsperson of the Year, beating out Twins' Cy Young Award winner Johan Santana and NBA MVP Kevin Garnett for the honor in December of 2004... Also recognized as Sportsperson of the Year by the St. Paul Pioneer Press... Her No. 13 was retired by the University of Minnesota during a ceremony in January 2005 at Williams Arena... Listed Charles Barkley, Jennifer Capriati, Kirby Puckett and Anthony Carter as her childhood sports heroes... Was the first athlete in University of Minnesota history to have her own bobblehead doll... Voted Favorite Female Athlete in City Pages Best of The Twin Cities readeris poll... Majored in sports management...Was a four-time honorable mention all-state selection at Hutchinson High... Led Hutchinson to Minnesota Conference title three straight years (1997-99)... Averaged 22.8 points, 5.8 rebounds and 4.3 assists as a junior... Won a state title and placed 13th nationally with her club team, the Minnesota Jaguars... Was an All-Conference selection in tennis and track.



- SCHEDULE
- TABLE OF CONTENTS
- 2010 ROSTER

PLAYERS

- NICKY **ANOSIKE**
- SEIMONE **AUGUSTUS**
- REBEKKAH **BRUNSON**
- **QUANITRA HOLLINGSWORTH**
- CHARDE **HOUSTON**
- HAMCHÉTOU **MAÏGA-BA**
- GABRIELA **MARGINEAN**
- NÚRIA **MARTÍNEZ**
- RASHANDA McCANTS
- LINDSAY **WHALEN**
- CANDICE **WIGGINS**
- MONICA **WRIGHT**
- FREE **AGENTS**

SECTIONS

- ADMINISTRATION
- MEDIA
- 2009 RECAP
- HISTORY
- RECORDS
- PLAYOFFS
- PRESEASON
- **OPPONENTS**
- WNBA
- COMMUNITY

CANDICE WIGGINS

GUARD

HEIGHT 5-11 WEIGHT 152

COLLEGE Stanford '08

EXPERIENCE WNBA 2 Years

BIRTHDATE February 14, 1987

BIRTHPLACE Baltimore, Md.

HIGH SCHOOL La Jolla Country Day School (La Jolla, Calif.)

DRAFTED 2008 1st Round/ 3rd Overall (Minnesota)

ACQUIRED 2008 WNBA Draft



WNBA Stats

			FIE	LD GO	ALS	3	-POINT	FG	FR	EE THR	OWS	R	EBOUNI	OS						
Year	G-GS	MIN	FG	FGA	PCT	FG	FGA	PCT	FT	FTA	PCT	OFF	DEF	TOT	AST	STL	TO	BLK	PTS	PPG
08/MIMN	30-1	824	137	340	.403	37	121	.306	161	197	.817	39	58	97	90	54	57	7	472	15.7
09/MINN	34-34	1017	135	360	.375	42	131	.321	134	150	.893	30	70	100	88	41	81	7	446	13.1
Totals	64-35	1841	272	700	.389	79	252	.313	295	347	.850	69	128	197	178	95	138	14	918	14.3

Career Hins

27, July 27, 2008 at Houston 8, June 20, 2008 at Detroit **Assists:** 12, May 31, 2008 vs. Phoenix 41, Sept. 1, 2009 at San Antonio **Minutes:** FGM: 9, Aug. 13, 2009 vs. Indiana FGA: 19 (2X), MR: June 20, 2009 at Atlanta 3-FGM: 4 (5X), MR: Aug. 15, 2009 at Chicago 11, Aug. 19, 2009 at Los Angeles 3-FGA: FTM: 13 (2x), MR: June 21, 2008 vs. Houston 17, June 21, 2008 vs. Houston FTA:

6, June 27, 2009 vs. Phoenix **Def Rebs:** 6 (2X), MR: June 20, 2009 at Atlanta **Steals:** 2, July 12, 2009 at San Antonio **Blocks:**



Off Rebs:



- SCHEDULE
- TABLE OF CONTENTS
- **2010 ROSTER**

PLAYERS

- NICKY **ANOSIKE**
- SEIMONE **AUGUSTUS**
- REBEKKAH **Brunson**
- QUANITRA Hollingsworth
- CHARDE **HOUSTON**
- MANCHÉTOU **MAÏGA-BA**
- F GABRIELA MARGINEAN
- NÚRIA **MARTÍNEZ**
- RASHANDA McCANTS
- LINDSAY **WHALEN**
- CANDICE WIGGINS
- MONICA WRIGHT
- FREE **AGENTS**

SECTIONS

- ADMINISTRATION
- MEDIA
- **7** 2009 RECAP
- HISTORY
- **▼** RECORDS
- **PLAYOFFS**
- PRESEASON
- OPPONENTS
- WNBA
- COMMUNITY

CANDICE WIGGINS #11

Career Transactions

Drafted third overall by Minnesota in the 2008 WNBA Draft...

WNBA Career Capsule

Orginally drafted third overall by the Lynx in the 2008 Draft. Wiggins enters her third season with the Lynx in 2010... In 64 games. owns WNBA averages of 14.3 points, 3.1 rebounds, 2.8 assists and 1.5 steals per game... Despite joining the starting lineup, scoring average decreased from 15.7 points per game her rookie year to 13.1 ppg in 2009... One of the league's most exciting players, gets to the line as well as any player in the league; in 2008 finished fourth in free-throws attempted (197 attempts) and finished 8th in 2009 (150 attempts)... Has shot .389 percent over her career, including .313 percent from three-point range... 2009: Finished her second WNBA season by being the only Lynx player to start all 34 games; she'd come off the bench in 29 of her 30 appearances a year ago... Averaged 13.1 ppg (20th in the league), 2.9 rpg and 2.6 apg while playing a team-high 29.9 mpg; she shot 37.5% from the floor and 32.1% from three-point distance... Ranked 8th in the WNBA in FT accuracy (89.3%) and 8th in FT attempts (150); her percentage is the fourth-highest figure in franchise history... Went to the line 56 times in her final nine contests (33 in the previous 12 games); however, her three-point marksmanship dropped to 20.7% (6-for-29) over the last eight... Tallied a team-high 19 points (in a career-high 41:24) Sept. 1 at San Antonio, one of 10 times she led... The Aug. 23 outing at New York stopped a run of seven straight double-digit scoring nights; she averaged 13.8 ppg after Aug. 1 (15 games), after falling to 9.8 ppg (33.7%) in nine July contests... Pulled in a season-high seven rebounds Aug. 23 at New York, and dished out a seasonhigh six assists Aug. 15 at Chicago... Scored a game-high 21 points Aug. 22 at Connecticut, one of six 20+ nights; she tallied a team-high 23 points Aug. 13 vs. Indiana... Held to a season-low four points (in a season-low 16:01) July 28 vs. Los Angeles, and committed a career-high six TOs July 19 at Seattle... Led Minnesota with 23 points June 30 at Atlanta (third straight 20+ outing) while swiping a career-high six steals... Named the WNBA's Western Conference Player of the Week for June 22-28... Snared six rebounds June 27 vs. Phoenix, and collected a season-high 25 points June 23 vs. New York... 2008: Concluded her first season in Minnesota by being named the WNBA's Sixth Woman of the Year and earning a berth on the All-Rookie Team, having recorded the league's highest scoring average ever for a player off the bench... Named the Hanns-G 'Go Beyond' Rookie of the Month for June... Ranked 15th (2nd among rookies) in scoring at 15.7 ppg, 7th in steals (1.80 spg) and 20th in assists (a team-best 3.0 apg)... Also collected 3.2 rpg in 27.5 mpg, while shooting 40.3% from the field, 30.6% from three-point distance and 81.7% from the FT line (good for 20th); she went to the line 197 times overall (4th in the league)... Appeared in 30 games, missing two (July 25-27) due to a lower back contusion and the season's final two (Sept. 12-14) after suffering a torn lateral meniscus in her right knee Sept. 9 vs. Indiana... Scored 20+ points seven times, eclipsing Chamique Holdsclaw's single-season WNBA mark for 20-point games off the bench (six in 2006); she reached double figures 27 times overall... Was Minnesota's top scorer seven times, and led in assists on 10 occasions... Registered the second point/assist double-double in franchise history May 31 vs. Phoenix; her 12 assists are the second-highest total ever by a Lynx player as well as the WNBA's second-best single-game effort in 2008... Pumped in a season-best 27 points July 17 at Houston, tying the second-highest point total by a non-starter in WNBA history... Made her lone start of the year June 28 at San Antonio; her six steals in that contest were one short of Svetlana Abrosimova's single-game club record... Contributed a season-high eight rebounds June 20 at Detroit, and scored a game-high 26 points June 14 at New York... Attempted a season-high 17 free throws June 21 vs. Houston, one of eight games she went to the line 10+ times... Logged a season-high 37:21 before fouling out June 20 at Detroit, one of her league-leading five DOs... Scored all of her 22 points June 3 at Atlanta in the 2nd half, including 15 in the 4th quarter; she also tallied 15 points in the final period of the July 19 victory at San Antonio.

International

2010: Added to 2010-12 USA Basketball Women's National Team roster... 2008: Helped Team USA garner the silver medal at the Good Luck Beijing Tournament in April 2008, averaging 5.3 ppg in six contests... Chosen as USA Basketball's 2007 Female Athlete of the Year on Jan. 3, 2008... 2007: Earned gold medals at both the FIBA U21 World Championships in Moscow (June 29-July 8) and the 2007 Pan American Games in Rio de Janeiro, Brazil (July 20-24)... Averaged 13.1 ppg (43.8%) and 2.4 rpg in eight contests at the U21 Worlds, highlighted by a 27-point effort in the semifinal win over Russia on July 7... Added 6.0 ppg and a teamhigh 2.0 apg in five Pan Am Games contests... Made her first appearance with the Senior National Team in the two-game exhibition set vs. Australia in September 2007, and was an alternate on the gold-medal-winning 2007 FIBA Americas Championship squad... 2005: Chosen to the all-tournament team at the 2005 FIBA U19 World Championships in Tunis, Tunisia, scoring 15.8 ppg (57.1%) in eight games.

Overseas

2009-10: Completed the winter season in Greece by helping Athinaikos claim three championships: FIBA EuroCup, Greek Cup and Greek A1 League...

Named the 2009-10 EuroCup Player of the Year by Eurobasket.com after tallying 15.1 points, 3.87 rebounds, 2.6 assists and 2.13 steals per game in 16 contests... Part of Athinaikos' 26-0 record in Greek play... 2009: Spent 2009 winter in Spain, playing for Ros Casares of the Liga Femenina...

Averaged 8.3 ppg in 22 games, and helped the Valencia-based squad capture the Spanish League title.

College

Named State Farm Wade Trophy winner (National Player of the Year) on April 5, 2008 ... Named 2007-08 Lowe's Senior CLASS Award winner ... Named a Kodak/WBCA All-American (2005, 2006, 2007, 2008), just the seventh player in Division I history to earn the honor four times ... First-team Associated Press All-American (2005, 2006, 2007) ... Pac-10 Player of the Year Canda Associated Press All-American (2005, 2006, 2007) ... Pac-10 Player of the Year (2005, 2006, 2007) ... Pac-10 Player of the Year (2005, 2006, 2007, 2008), John Wooden Award finalist (2007, 2008), and Naismith Award finalist (2008) ... Pac-10 Tournament Most Outstanding Player (2005, 2007, 2008). Stanford's all-time leader in points per game (19.2 ppg), total points (2,629), career 3-pointers made (295), career free throws made (556), and career steals (281) ... Pac-10's all-time leading scorer on March 2, 2008 ... 2007-08: Led the Cardinal to their first appearance in the NCAA Championship game since 1992 ... Set new Stanford single-season records in points (787), and free throws made (184)... Became the first player to record two 40-point efforts in a single NCAA Tournament ... Scored in double figures 37 times, 20 or more points 18 times, and 30 or more points five times ... 2006-07: Started 28 of the 29 games she appeared in, averaging 30.6 minutes ... Team leader in scoring (16.9 ppg) and 3-pointers (82) while ranking second in assists (96) ... Scored in double figures 25 times ... Led team in scoring 11 times ... 2005-06: Became 26th player in school history to score 1,000 points during the season ... Did so in the second-fastest pace (54 games) ... Led Stanford and ranked fifth in the nation with 21.8 points per game ... Averaged 26.0 ppg in the NCAA Tournament ... Scored in double-figures in all 34 games ... 2004-05: Named USBWA Co-Freshman of the Year ... Led team with 17.5 points per game ... Led club with 85 steals ... Averaged 19.3 points per game during NCAA Tournament.

Personal

Born on Feb. 14, 1987 in Baltimore, Md... Full name is Candice Dana Wiggins... The daughter of Angela Wiggins and the late Alan Wiggins... Father played seven seasons with the San Diego Padres and Baltimore Orioles (MLB)... In 2008 founded the Candice Wiggins Foundation, an organization aimed at reaching out to youth about the AIDS/HIV epidemic... Also very prominent in other AIDS/HIV awareness organizations, including Until There's A Cure and the Minnesota Aids Project... Brother, Alan Jr., was a four-year letter winner with the University of San Francisco men's basketball team... Graduated from Stanford in June 2008 with a degree in Communications... California's Ms. Basketball in 2004... First-Feam All-America selection by Parade Magazine and Student Sports, and McDonald's All-American in 2004... Guided La Jolla Country Day to two state championships (2001, 2002).



- SCHEDULE
- TABLE OF CONTENTS
- **7** 2010 ROSTER

PLAYERS

- NICKY **ANOSIKE**
- SEIMONE **AUGUSTUS**
- REBEKKAH **Brunson**
- PQUANITRA Hollingsworth
- CHARDE **HOUSTON**
- MAMCHÉTOU **MAÏGA-BA**
- MARGINEAN GABRIELA MARGINEAN
- NÚRIA **MARTÍNEZ**
- RASHANDA McCANTS
- LINDSAY WHALEN
- **CANDICE WIGGINS**
- MONICA WRIGHT
- FREE **AGENTS**

SECTIONS

- ADMINISTRATION
- MEDIA
- **7** 2009 RECAP
- HISTORY
- **F** RECORDS
- **PLAYOFFS**
- PRESEASON
- OPPONENTS
- **WNBA**
- COMMUNITY

MONICA WRIGHT

GUARD/FORWARD

HEIGHT 5-11 **WEIGHT** 178

COLLEGE Virginia '10

EXPERIENCE Rookie

BIRTHDATE July 15, 1988

BIRTHPLACE San Antonio, Texas

HIGH SCHOOL Forrest Park High School (Dale City, Va.)

DRAFTED 2010 1st Round/ 2nd Overall (Minnesota)

ACQUIRED 2010 WNBA Draft



Career Transactions

Drafted second overall by Minnesota in the 2010 WNBA Draft... Signed by the Lynx on April 14, 2010.

College

Three-time (2008-2010) Associated Press All-America selection... 2010 ACC Player of the Year... Three-time All-ACC performer... Supplanted Dawn Staley on Jan. 11. 2010 as the school's all-time scoring leader (2.540)... Third on ACCis all-time scoring list... Holds top two single-season scoring marks in Cavalier history (2010 - 734; 2009 - 696)... Increased her scoring average each season over her four-year career, leading the ACC in scoring her senior year with an average of 23.7 points per game, good for seventh nationally... In 2010, joined Dawn Staley as only UVA player with 2,000 points, 700 rebounds, 350 steals and 300 assists... First Cavalier to be named ACC Defensive Player of the Year (2010)... Also named WBCA National Defensive Player of the Year her senior season... Led ACC in steals per game (3.8) in 2010, which ranked second in the nation... Swiped a career-high and school-record 10 steals on Dec. 29, 2009 vs. Liberty... 2008 ACC All-Defensive Team member... A finalist for the Wade Trophy in 2009, and the Naismith Trophy and the Wooden Award in 2009 and 2010... Averaged (19.1) points per game throughout her career... Led Virginia in scoring in three of her four years (freshman year, finished 2nd - 15.1 ppg)... In 2008 set the school's sophomore single-season scoring record (598 points)... ACC Rookie of the Year and ACC All-Freshman Team member in 2007...

International

Named to 2010 US Women's Select Team... Participated in 2010 fall training session with US National Team... Captain of the 2007 U19 World Championship Team, compiling a 9-0 record and the gold medal... Member of the 2005 USA Youth Development Festival White Team, earning a silver medal.

Personal

Born July 15, 1988, in San Antonio, Texas... Full name is Monica Ashante Wright... Daughter of Garry and Lynette Wright... Has an older brother Gerard (31)... Volunteers at church basketball camps... A Boys & Girls Club camp counselor... Logged more that 100 hours of community service in a school year... A sociology major at Virginia... Attended Forest Park High School in Dale City, Virginia... Averaged 22.6 points, 9.0 rebounds, 6.8 assists and 4.0 steals per game her senior year... A McDonald's, USA Today, WBCA and Street & Smith's All-American... The Gatorade Virginia Player of the Year and Associated Press Group AAA Player of the Year in 2006... Ranked the No. 2 guard and No. 11 player overall in the nation coming out of high school... Didn't start playing basketball until 9 years old... Wants to go to law school...



College Stats

228 487 .468 41 114 .360 101 137 .737 169 85 82

132 439 .301 484 630 .768 764

34-34 1156 271 646 420 37 130 285 117 157 745 190 104 96 129

23 96 .240 103 135 .763 205 76 79

270 605 .446 31 99 .313 163 201 .811 195 75 117 116 17 734 23.7

FG FGA PCT

193 469 412

34-34 959

31-31 985

133-133 4158 962 2207 .436



- SCHEDULE
- ▼ TABLE OF CONTENTS
- 2010 ROSTER

PLAYERS

- NICKY **ANOSIKE**
- SEIMONE AUGUSTUS
- REBEKKAH **Brunson**
- QUANITRA

 HOLLINGSWORTH
- CHARDE **HOUSTON**
- HAMCHÉTOU MAÏGA-BA
- **▼** GABRIELA **MARGINEAN**
- NÚRIA **MARTÍNEZ**
- RASHANDA McCANTS
- LINDSAY WHALEN
- CANDICE WIGGINS
- MONICA WRIGHT
- FREE AGENTS

SECTIONS

- ADMINISTRATION
- MEDIA
- 7 2009 RECAP
- HISTORY
- **F** RECORDS
- **PLAYOFFS**
- **PRESEASON**
- OPPONENTS

COMMUNITY

WNBA

FREEAGENTS



JESSICA ADAIR

HEIGHT 6-4 WEIGHT 234
COLLEGE George Washington'09
EXPERIENCE Rookie
BIRTHDATE Dec. 19, 1986
BIRTHPLACE Washington, D.C.
HIGH SCHOOL Anacostia (Washington, D.C.)
DRAFTED 2009 3rd Round/ 34th
Overall (Phoenix)
ACQUIRED Signed to a training camp
contract on April 22, 2010

Career Transactions

Signed by the Lynx to a training camp contract on April 22, 2010... Drafted 34th by Phoenix in the 2009 WNBA Draft... Waived by the Mercury on may 13, 2009.

College

Averaged 12.7 points, 6.6 rebounds and 1.4 blocks per game over her four-year career at George Washington... A three-time All-Atlantic First Team selection... Completed her career ranked 11th on GW's career scoring list (1,475 points), seventh in career rebounds (770 rebounds) and fifth in career blocks (161 blocks)... She led the Colonials in scoring (13.7 ppg), rebounding (7.4 rpg), blocks (1.7 bpg), steals (1.1 spg) and field goal percentage (.584) her senior year.

Personal

Jessica Elizabeth Adair (pronounced `A-dare') ... Born December 19, 1986 in Washington, DC ... Daughter of Angela Monica Adair ... Twin sister, Jazmine, also played at at GW ... Majored in criminal justice.



ASHLEY ELLIS-MILAN

HEIGHT 6-2 WEIGHT 192
COLLEGE Minnesota'10
EXPERIENCE Rookie
BIRTHDATE March 21, 1987
BIRTHPLACE St. Paul, Minn.
HIGH SCHOOL St. Paul Central
(St. Paul, Minn.)
DRAFTED N/A
ACQUIRED Signed to a training camp
contract on April 22, 2010

Career Transactions

Signed by the Lynx to a training camp contract on April 22, 2010...

College

Averaged 10.1 points, 6.8 rebounds and 1.01 steals per game in 127 career games, 123 starts, as a Golden Gopher... A two-year captain (2008-09, 2009-10), totaled 20 career point/rebound double-doubles and finished her career fifth on the University of Minnesota's all-time rebounding list (860 career rebounds)... In 2008-09, averaged 11.9 points and 7.3 rebounds per game on her way to earning All-Big Ten Third Team honors from the conference coaches and media... She was also a 2008 All-Big Ten Honorable Mention selection her sophomore year... Averaged 9.4 points and 5.5 rebounds per game in 2009-10, her senior year.

Personal

Born March 21, 1987... Graduated with a degree in elementary education in May 2009... Pursuing master's degree... Daughter of Leslie Milan and Julius Ellis... Has one younger sister, Julicia... A 2005 graduate of St. Paul Central High School, was a 2004 and 2005 Minnesota Ms. Basketball finalist, earning 2005 Star Tribune Metro Player of the Year and 2005 Associated Press All-State First Team honors her senior year... She led the Minutemen to a third-place finish in the 2005 Minnesota Class 4A State Tournament and the St. Paul City Conference title with a 27-3 record in 2005... Averaged 21.3 points and 11.2 rebounds as a senior.



VANESSA GIDDEN

HEIGHT 6-4 WEIGHT2II
COLLEGE Hofstra '07
EXPERIENCE Rookie
BIRTHDATE July 1, 1985
BIRTHPLACE Montego Bay, Jamaica
HIGH SCHOOL Stamford (Stamford,
Connecticut)
DRAFTED N/A
ACQUIRED Signed to a training camp
contract on April 22, 2010

Career Transactions

Signed by the Lynx to a training camp contract on April 22, 2010... Undrafted out of college, signed to a training camp contract by the Connecticut Sun... Was waived on May 10, 2007.

College

Averaged 12.4 points, 7.6 rebounds and 1.5 blocks per game over her four-year collegiate career at Hofstra... A Stamford, Conn., native, earned All-Colonial Athletic Association Second Team honors her senior year after averaging 14.3 points and 7.5 rebounds per game.

Overseas

Played in Romania this past winter, averaging 20.0 points and 10.9 rebounds per game in 13 contests for Sepsi Sf. Gheorghe.

Personal

Born July 1, 1985 in Montego Bay, Jamaica... Moved to America at age 10... Has two brothers and one sister... Marketing major... Played basket-ball at Stamford High School in Stamford, Connecticut... Second team All-Southern Connecticut Athletic Conference selection as a senior after averaging 15 points, 13 rebounds and five blocks for the 12-9 Lady Knights... Team Most Valuable Player as a senior and junior... All-Southern Connecticut Athletic Conference selection as a junior... Alveraged 13 points and 12 rebounds as a junior... Was the first player in Curtis Tinnin's 12 year tenure as head coach at Stamford to receive a Division I basketball scholarship...



BRITTANY MCCOY

HEIGHT 5-11 WEIGHT 155
COLLEGE Minnesota '10
EXPERIENCE Rookie
BIRTHDATE Nov. 26, 1987
BIRTHPLACE Lincolnwood, Illinois
HIGH SCHOOL Loyola Academy
(Loyola, Illinois)
DRAFTED N/A
ACQUIRED Signed to a training camp
contract on April 22, 2010

Career Transactions

Signed by the Lynx to a training camp contract on April 22, 2010...

Collea

Started all 127 games of her career as a Golden Gopher, setting the school record for most consecutive starts... Minnesota's Defensive Player of the Year and 2010 Golden Gopher MVP, earned 2010 All-Big Ten Honorable Mention honors from the conference coaches and media after averaging 7.0 points, 5.1 assists and 3.8 rebounds per game as a senior... Completed her Golden Gopher career third on the school's assists chart, and became the first player to record triple-digit assist totals all four years... Her 5.1 assists per game her senior year ranked second in the Big Ten... Tallied career averages of 7.4 points, 4.1 assists and 2.9 rebounds per game.

Personal

Born Nov. 26, 1987... Speech-Language-Hearing Science major... Daughter of Patrick and Joanne McCoy... The oldest of six children with siblings: Jonathon, David, Kayla, Jeffrey and Jabarie.



ADMINISTRATION

2010 Minnesota Lynx Media Guide





SCHEDULE TABLE OF CONTENTS 2010 ROSTER PLAYERS ADMINISTRATION MEDIA 2009 RECAP HISTORY RECORDS PLAYOFFS PRESEASON OPPONENTS WNBA COMMUNITY



- SCHEDULE
- TABLE OF CONTENTS
- **2010 ROSTER**

PLAYERS

- NICKY **ANOSIKE**
- SEIMONE **AUGUSTUS**
- REBEKKAH **Brunson**
- QUANITRA Hollingsworth
- CHARDE **HOUSTON**
- MAMCHETOU MAIGA-BA
- **P** RASHANDA **MCCANTS**
- LINDSAY **WHALEN**
- CANDICE **WIGGINS**
- DRAFT PICK
- DRAFT PICK
- DRAFT PICK
- FREE **AGENTS**

SECTIONS

▼ ADMINISTRATION

- MEDIA
- **▶** 2009 RECAP
- **▶** HISTORY
- ▼ RECORDS
- PLAYOFFS
- PRESEASON
- OPPONENTS
- VOLI OINL
- **WNBA**
- COMMUNITY

STAFF DIRECTORY

LYNX TEAM DIRECTORY	
Owner	
Cheif Executive Officer President	
Executive Vice President	Roger Griffith
LYNX DEDICATED STAFF	
Cheif Operating Officer	Conrad Smith
Ticket Sales Manager	Joe Schwei
Business Development Manager	
Corporate Sales Executive	Caitlin Lerfald
Fan Relations Executive	
Public Relations Coordinator	
Lynx Coordinator	Amanda Collins
Ticket Sales Representatives	Olson, Katie Reed, John Cochol, Alex Damlo
LYNX BASKETBALL OPERATIONS	
Head Coach	
Assistant Coach	Jim Petersen
Manager of Advanced Scouting and Player Development	Shelley Patterson
Head Athletic Trainer	
Assistant Athletic Trainer/Head Strength and Conditioning Coach Manager of Basketball Operations and Video	
LYNX BROADCASTERS	
Lynx Radio Broadcaster Lynx Radio Producer	
Lynx Television Play-By-Play	
Lynx Television Analyst	
BUSINESS OPERATIONS	
Executive VP and CFO of the Minnesota Timberwolves/Executive VP of the Minnesota Lynx	
Vice President and General Counsel Manager of Office Services/Executive Assistant to the CEO	Greg Jackson
Manager of Office Services/Executive Assistant to the CEO	Susan Eitel
COLAN II NII CATIONIC CAA DIVETING	
COMMUNICATIONS & MARKETING	Tad Jahrana
Sr. Vice President of Communications, Chief Marketing Officer	Ted Johnson
Sr. Vice President of Communications, Chief Marketing Officer	
Sr. Vice President of Communications, Chief Marketing Officer	Matt Chapman
Sr. Vice President of Communications, Chief Marketing Officer Broadcast Director of Broadcasting Broadcast Production Manager	
Sr. Vice President of Communications, Chief Marketing Officer Broadcast Director of Broadcasting Broadcast Production Manager Radio Producer	
Sr. Vice President of Communications, Chief Marketing Officer Broadcast Director of Broadcasting Broadcast Production Manager Radio Producer Broadcast Coordinator/Associate Producer Video Editor/Designer	
Sr. Vice President of Communications, Chief Marketing Officer Broadcast Director of Broadcasting Broadcast Production Manager Radio Producer Broadcast Coordinator/Associate Producer Video Editor/Designer Videographer	
Sr. Vice President of Communications, Chief Marketing Officer Broadcast Director of Broadcasting Broadcast Production Manager Radio Producer Broadcast Coordinator/Associate Producer Video Editor/Designer Video grapher Motion Graphics/Designer	
Sr. Vice President of Communications, Chief Marketing Officer Broadcast Director of Broadcasting Broadcast Production Manager Radio Producer Broadcast Coordinator/Associate Producer Video Editor/Designer Videographer Motion Graphics/Designer Communications, Chief Marketing Officer Broadcast Coordinator Associate Producer Video Editor/Designer Communications	
Sr. Vice President of Communications, Chief Marketing Officer Broadcast Director of Broadcasting Broadcast Production Manager Radio Producer Broadcast Coordinator/Associate Producer Video Editor/Designer Videographer Motion Graphics/Designer Community Relations Manager of Community Relations	
Sr. Vice President of Communications, Chief Marketing Officer Broadcast Director of Broadcasting Broadcast Production Manager Radio Producer Broadcast Coordinator/Associate Producer Video Editor/Designer Videographer Wotion Graphics/Designer Community Relations Manager of Community Relations Community Relations Community Relations Coordinator	
Sr. Vice President of Communications, Chief Marketing Officer Broadcast Director of Broadcasting Broadcast Production Manager Radio Producer Broadcast Coordinator/Associate Producer Video Editor/Designer Videographer Wotion Graphics/Designer Community Relations Manager of Community Relations Community Relations Community Relations Coordinator	
Sr. Vice President of Communications, Chief Marketing Officer Broadcast Director of Broadcasting Broadcast Production Manager Radio Producer Broadcast Coordinator/Associate Producer Video Editor/Designer Video Editor/Designer Wotion Graphics/Designer Community Relations Manager of Community Relations Community Relations Community Relations Community Relations Coordinator Information Technology Information Systems Manager	
Sr. Vice President of Communications, Chief Marketing Officer Broadcast Director of Broadcasting Broadcast Production Manager Radio Producer Broadcast Coordinator/Associate Producer Video Editor/Designer Video Editor/Designer Wotion Graphics/Designer Community Relations Manager of Community Relations Community Relations Community Relations Coordinator Information Technology Information Systems Manager Information Systems Assistant	
Sr. Vice President of Communications, Chief Marketing Officer Broadcast Director of Broadcasting Broadcast Production Manager Radio Producer Broadcast Coordinator/Associate Producer Video Editor/Designer Video Editor/Designer Wideographer Motion Graphics/Designer Community Relations Manager of Community Relations Linformation Technology Information Systems Manager Information Systems Assistant Linteractive Services	
Sr. Vice President of Communications, Chief Marketing Officer Broadcast Director of Broadcasting Broadcast Production Manager Radio Producer Broadcast Coordinator/Associate Producer Video Editor/Designer Videographer Motion Graphics/Designer Community Relations Manager of Community Relations Community Relations Coordinator Information Technology Information Systems Manager Information Systems Manager Information Systems Manager Information Services Interactive Services Interactive Services Manager	
Sr. Vice President of Communications, Chief Marketing Officer Broadcast Director of Broadcasting Broadcast Production Manager Radio Producer Broadcast Coordinator/Associate Producer Video Editor/Designer Videographer Wideographer Community Relations Manager of Community Relations Community Relations Coordinator Information Technology Information Systems Manager Information Systems Assistant Interactive Services Manager Interactive Services Manager Interactive Services Coordinator	
Sr. Vice President of Communications, Chief Marketing Officer Broadcast Director of Broadcasting Broadcast Production Manager Radio Producer Broadcast Coordinator/Associate Producer Video Editor/Designer Videographer Motion Graphics/Designer Community Relations Manager of Community Relations Community Relations Coordinator Information Technology Information Systems Manager Information Systems Assistant Interactive Services Interactive Services Manager Interactive Services Coordinator Web Editor/Writer	
Sr. Vice President of Communications, Chief Marketing Officer Broadcast Director of Broadcasting Broadcast Production Manager Radio Producer Broadcast Coordinator/Associate Producer Video Editor/Designer Video Editor/Designer Wideographer Motion Graphics/Designer Community Relations Manager of Community Relations Community Relations Community Relations Community Relations Community Relations Community Relations Linformation Technology Information Systems Manager Information Systems Manager Interactive Services Interactive Services Manager Interactive Services Manager Interactive Services Coordinator Web Editor/Writer Marketing Marketing	
Sr. Vice President of Communications, Chief Marketing Officer Broadcast Director of Broadcasting Broadcast Production Manager Radio Producer Broadcast Coordinator/Associate Producer Video Editor/Designer Video Editor/Designer Wideographer Motion Graphics/Designer Community Relations Manager of Community Relations Community Relations Community Relations Community Relations Community Relations Linformation Technology Information Systems Manager Information Systems Manager Interactive Services Interactive Services Manager Interactive Services Coordinator Web Editor/Writer Marketing Director of Marketing	
Sr. Vice President of Communications, Chief Marketing Officer Broadcast Director of Broadcasting Broadcast Production Manager Radio Producer Broadcast Coordinator/Associate Producer Video Editor/Designer Video Editor/Designer Wotion Graphics/Designer Community Relations Manager of Community Relations Community Relations Community Relations Community Relations Community Relations Linformation Technology Information Systems Manager Information Systems Manager Interactive Services Interactive Services Manager Interactive Services Coordinator Web Editor/Writer Marketing Director of Marketing Event Marketing Manager Event Coordinator	
Sr. Vice President of Communications, Chief Marketing Officer Broadcast Director of Broadcasting Broadcast Production Manager Radio Producer Broadcast Coordinator/Associate Producer Video Editor/Designer Video Editor/Designer Wotion Graphics/Designer Community Relations Manager of Community Relations Community Relations Community Relations Community Relations Community Relations Linformation Technology Information Systems Manager Information Systems Manager Interactive Services Interactive Services Manager Interactive Services Manager Interactive Services Monager Interactive Services Manager	
Sr. Vice President of Communications, Chief Marketing Officer Broadcast Director of Broadcasting Broadcast Production Manager Radio Producer Broadcast Coordinator/Associate Producer Video Editor/Designer Video Editor/Designer Wotion Graphics/Designer Community Relations Manager of Community Relations Community Relations Community Relations Community Relations Community Relations Linformation Technology Information Systems Manager Information Systems Manager Interactive Services Interactive Services Manager Interactive Services Coordinator Web Editor/Writer Marketing Director of Marketing Event Marketing Manager Event Coordinator	
Sr. Vice President of Communications, Chief Marketing Officer Broadcast Director of Broadcasting Broadcast Production Manager Radio Producer Broadcast Coordinator/Associate Producer Video Editor/Designer Video Editor/Designer Wideographer Motion Graphics/Designer Community Relations Manager of Community Relations Community Relations Community Relations Community Relations Community Relations Community Relations Linformation Technology Information Systems Manager Information Systems Manager Interactive Services Interactive Services Manager Interactive Services Coordinator Web Editor/Writer Marketing Director of Marketing Event Marketing Manager Database Marketing Manager Database Marketing Manager Database Marketing Goordinator Creative Services	
Sr. Vice President of Communications, Chief Marketing Officer Broadcast Director of Broadcasting Broadcast Production Manager Radio Producer Broadcast Coordinator/Associate Producer Video Editor/Designer Video Editor/Designer Videographer Motion Graphics/Designer Community Relations Manager of Community Relations Community Relations Community Relations Community Relations Unformation Technology Information Systems Manager Information Systems Manager Interactive Services Interactive Services Manager Interactive Services Coordinator Web Editor/Writer Marketing Director of Marketing Event Marketing Manager Event Coordinator Database Marketing Manager Database Marketing Manager Database Marketing Manager Database Marketing Manager Database Marketing Coordinator Creative Services Creative Services Creative Services Manager	
Sr. Vice President of Communications, Chief Marketing Officer Broadcast Director of Broadcasting Broadcast Production Manager Radio Producer Broadcast Coordinator/Associate Producer Video Editor/Designer Video Editor/Designer Wotion Graphics/Designer Community Relations Manager of Community Relations Community Relations Community Relations Community Relations Coordinator Information Technology Information Systems Manager Information Systems Manager Information Systems Manager Interactive Services Manager Interactive Services Coordinator Web Editor/Writer Marketing Director of Marketing Event Marketing Manager Event Coordinator Database Marketing Manager Database Marketing Manager Database Marketing Manager Database Marketing Coordinator Creative Services Orea Manager Creative Services Manager Production & Logistics Manager	
Sr. Vice President of Communications, Chief Marketing Officer Broadcast Director of Broadcasting Broadcast Production Manager Radio Producer Broadcast Coordinator/Associate Producer Video Editor/Designer Video Editor/Designer Videographer Motion Graphics/Designer Community Relations Manager of Community Relations Community Relations Community Relations Community Relations Unformation Technology Information Systems Manager Information Systems Manager Interactive Services Interactive Services Manager Interactive Services Coordinator Web Editor/Writer Marketing Director of Marketing Event Marketing Manager Event Coordinator Database Marketing Manager Database Marketing Manager Database Marketing Manager Database Marketing Manager Database Marketing Coordinator Creative Services Creative Services Creative Services Manager	

Public Relations Director of Public Relations & Community Relations Public Relations Manager Communications Manager	Mark Rosenberg
CORPORATE SALES AND SERVICE Sr. Vice President of Corporate Sales and Services. Corporate Sales Executives Sr. Manager of Corporate Services and Game Presentation Manager of Corporate Services Corporate Sales Coordinator Manager of Activation Account Executive Executive Assistant to President/Sales & Marketing Coordinator	Bush, Nick MaurerGreg VanderwiltRebecca FlueggeKristen HoughKatie TroutmanLisa Bennett
Finance Director of Finance	Peter Stene
Accounting Accounting Manager Sr. Accountant & Payroll Manager Accounts Payable Clerk Payroll & Human Resources Specialist	David Schmid Vicky Reynolds
Box Office Box Office Manager Ticketing Specialists	
HUMAN RESOURCES Human Resources Manager Payroll & Human Resources Specialist Human Resources Assistant/Receptionist	J.T. Hoffman
TICKET SALES, PREMIUM SEATING & CLIENT DEVELOPMENT Sr. Vice President of Ticket Sales and Premium Seating	Ryan Tanke
Group Events Group Event Manager Sr. Youth Basketball Executive Group Event Executive Youth Basketball Representative Group Event Representative Group Event Coordinator Joanna	Matt Bare Erica Noah Mike Amundson a Opitz, Mary Braun
Business Development Business Development Manager Sr. Business Development Executive Business Development Executives	Scott McKone itt, Charlie Romans
Premium Seating Director of Premium Seating Ticket & Premium Seating Supervisior Sr. Premium Seating Account Executive Premium Seating Sales Executive Premium Seating Coordinator Steve B	Laura Meyer Samantha Baugh Jeno, Paul Scholder
Client Development Vice President Client Development Manager of Client Development Sr. Client Development Executive Client Development Executive Client Development Executives Client Development Representatives Client Experience Specialist	Chris Palaia Carrie Schmid George Truehart III Stanley Jackson
Game Presentation Game Presentation Manager	Andrew Young



- SCHEDULE
- TABLE OF CONTENTS
- 2010 ROSTER

PLAYERS

- NICKY **ANOSIKE**
- SEIMONE **AUGUSTUS**
- REBEKKAH **BRUNSON**
- OUANITRA HOLLINGSWORTH
- CHARDE **HOUSTON**
- HAMCHÉTOU **MAÏGA-BA**
- GABRIELA **MARGINEAN**
- NÚRIA **MARTÍNEZ**
- RASHANDA McCANTS
- LINDSAY WHALEN
- CANDICE **WIGGINS**
- MONICA **WRIGHT**
- FREE AGENTS

SECTIONS


ADMINISTRATION

- MEDIA
- 2009 RECAP
- **HISTORY**
- RECORDS
- PLAYOFFS
- **PRESEASON**
- **OPPONENTS**

COMMUNITY

- WNBA

GLENTAYLOR



On March 23, 1995, Glen Taylor closed the deal that made him majority owner of the Minnesota Timberwolves. He added the title of NBA owner to a list that already included international businessman, state senator, entrepreneur, philanthropist and executive of the year. In October 2002, Taylor became the majority owner of the WNBA's Minnesota Lynx after a change in the league's ownership structure. Taylor had served as the operating owner of the Lynx for the previous four seasons of the team's exsistence, beginning with the 1999 inagural campaign.

Before he even completed his first full season as Timberwolves owner, Taylor set in motion his plan for making a mark on the Minnesota sports scene. Prior to the completion of the sale of the team from Mary Wolfenson and Harvey Ratner, Taylor installed Rob-Moor, Roger Griffith and Chris Wright to run the business functions of the franchise. In 1999, Taylor brought women's professional basketball back to the Twin Cities by operating the Lynx and added the duties of Lynx Chief Operating Officer to Griffith's responsibilities. In the winter of 2008, Taylor shifted the balance of power within the Lynx by naming Griffith the company's Executive Vice President and appointing longtime Timberwolves and Lynx Vice President of New Business Development Conrad Smith as the new Chief Operating Officer of the Lynx, During the 2009 off-season, Taylor appointed longtime successful WNBA assistant coach Cheryl Reeve as the franchise's seventh head coach.

Glen Taylor is chairman of the multinational Taylor Corporation, based in Mankato, MN. He earned a Bachelor of Science degree from Minnesota State University, Mankato. During this period, he worked part time at Carlson Wedding Service, a print shop specializing in formal invitations. After graduation he continued to work at the company, developing strategies to cut delivery time, improve service and expand offerings. Taylor purchased the company in 1975, assembled a passionate leadership team and dramatically expanded the firmis capabilities, growing it into one of the largest privately held companies in the United States. Today Taylor Corporation, based in North Mankato, includes more than 80 subsidiaries providing business and personal communications products, technologies and marketing services. Other enterprises owned by Glen are in securities, agricultural, and medical fields.

He continued his education at the Harvard Graduate School of Business. In 1997, Mankato State University awarded Taylor their first honorary doctorate. Taylor received the degree of Honorary Doctor of Laws for his distinguished professional career and volunteer service. In October 2001, Taylor was inducted into the Minnesota State University, Mankato Hall of Distinction.

Taylor's business sawy has been recognized by Corporate Report magazine, which honored him as its Executive of the Year (1987), and the Sales and Marketing Executives of Minneapolis/St. Paul, who awarded him with their Sales Executive of the Year Award (1999). He was also inducted into the Minnesota Hall of Fame (2002) by Twin Cities Monthly Magazine.

Taylor was elected to the Minnesota Senate in 1980, where he served until 1990. He became assistant Senate minority leader in 1982. From 1984 to 1986, he served as Senate minority leader. While in the Senate, Taylor was instrumental in providing leadership in the areas of higher education, child care and economic development policies.

He has served on the NBA Planning Committee and has been Chairman of the Audit Committee. In October of 2008, Taylor was named chairman of the NBA's Board of Governors.

Through personal involvement, Taylor has remained active in many community, civic and charitable causes. He has also has served on his church's board of deacons and board of trustees and on the Mankato State University Foundation board of directors.

Taylor and his family have provided financial assistance and participated in missions to Africa, Turkey, Egypt and Central America to support the Starkey Hearing Foundation and Common Hope.

Nationally, Taylor has provided expert testimony on business and child care issues to the U.S. Senate and House of Representatives and served as a committee chair on the 1991 Commission on Reform and Efficiency (CORE).

Taylor and his wife, Becky, live in Mankato. Their children and grandchildren enjoy attending many of the Timberwolves and Lynx

LIMITED PARTNERS

William F. Bieber

Chairman of Acrometal Management Corporation, Wayzata, Minn. Bieber resides in his native Wayzata, Minn.

Ralph W. Burnet

Chairman Coldwell Banker Burnet, Edina, Minn, Burnet resides in his hometown of Wayzata, Minn.

Owner/CEO of Frandsen Corporation, Forest Lake, Minn, A native of Luck, Wis., Fransden resides in Rush City, Minn.

R. Wynn Kearney, Jr.

Kearney is senior surgeon of the Orthopaedic & Fracture Clinic, Mankato, Minn., and resides in his hometown of Mankato.

Fred Lutz

Lutz, a retired soft drink bottler, resides in North Mankato.

Burton J. McGlynn

Chairman of Decopac, Inc. (a McGlynn family company). A native of Minneapolis, McGlynn resides on Captiva Island, Fla.

John E. Moore

President of Moore G.P. LLC. A native of Edina. Minn.. Moore resides in Minneapolis, Minn.

Richard "Pinky" McNamara

CEO/Owner of Activar, Inc., of Bloomington, Minn. McNamara resides in Edina, Minn.

Senior Vice President Investments at UBS Financial Services Inc. Moore resides in Edina, Minn.

Community volunteer and an attorney residing in Orono, Minn.

William J. (Bill) Popp Owner/President of Popp.com, Inc., Golden Valley, Minn. A native of Minneapolis, Popp resides in Orono, Minn.

President Sexton Family Foundation, Sexton resides in Incline Village, Nev.

William Sexton

Retired President/Owner Old Northwest Company, Sexton resides in Incline Village, Nev.



- **SCHEDULE**
- ▼ TABLE OF CONTENTS
- **7** 2010 ROSTER

PLAYERS

- NICKY **ANOSIKE**
- SFIMONE AUGUSTUS
- REBEKKAH BRUNSON
- **P** QUANITRA **HOLLINGSWORTH**
- CHARDE HOUSTON
- ► HAMCHETOU MAIGA-BA
- RASHANDA MCCANTS
- LINDSAY WHALEN
- CANDICE WIGGINS
- DRAFT PICK
- DRAFT PICK
- DRAFT PICK
- FREE AGENTS

SECTIONS

► ADMINISTRATION

- MEDIA
- ▼ 2009 RECAP
- **MISTORY**
- RECORDS
- PLAYOFFS
- PRESEASON
- OPPONENTS

COMMUNITY

- WNBA



Chief Executive Office


Rob Moor became chief executive officer of the Minnesota Timberwolves in 2004 following 10 years as the team's president. While reorganizing the Timberwolves and building a first-class staff, Moor was also involved in securing a WNBA franchise for Minnesota in 1998 and, in 2004, leading the effort to form Midwest Entertainment Group and manage Target Center until the spring of 2007.

Moor's strategic goals for the Timberwolves and Lynx revolve around customer service and a fan-centered attitude, 'If we provide great customer service and great entertainment we will always be successful.' Moor says.

In a career that began at MGM Studios in Culver City, California, Moor was involved in the merger with United Artists and the subsequent sale of the studio to Ted Turner. Moor worked for Turner Entertainment for two years before moving to 20th Century Fox in film distribution. While at Fox, Moor had the opportunity to join the Los Angeles Kings where he transitioned his entertainment career to sports. Moor was the executive vice president of the Los Angeles Kings when he moved to Minnesota to lead the Timberwolves.

In addition to being on the executive committee of Meet Minneapolis, Convention and Visitors Association, Moor is also active in fundraising efforts for several non-profit organizations. Born in Geneva, Switzerland, Moor was raised in Europe and moved to the United States in 1966.

Moor currently resides in Plymouth, Minn.



CHRIS WRIGHT

This season marks Chris Wright's 20th year with the Timberwolves and Lynx organizations and sixth as the teams' president. Wright is responsible for the day-to-day operations of the teams.

He leads a senior management group that is responsible for setting the strategic direction of the business operations of the franchise. By developing a culture where everyone understands their role and supports each other. Wright and his senior management team are integrating the business and basketball operations to meet the strategic and financial goals of the team.

As president, Wright also articulates the mission of the organization, which is to surround fans with the world-class athleticism and complete entertainment of the NBA and WNBA. Whether coming to the arena, watching a game on television, purchasing a ticket online. or meeting players and staff in the community, Lynx and Timberwolves fans know that they are the sole focus of the organization's efforts. To fulfill this mission, Wright has established company-wide priority around an unwavering work ethic, valuing excellence and being active members of the community.

Wright believes that by developing a culture that emphasizes "one team," "one voice," and "one with our community," the Timberwolves and Lynx will have the ability to achieve great things. He believes in hiring a staff that is genuinely optimistic and passionate about the franchise-a staff that is professional, yet strives for fun with Timberwolves and Lynx fans and clients.

A native of England, Wright came to the United States in 1978, Prior to joining the Timberwolves and Lynx, he spent three years working for the state of Minnesota, first as a consultant working on bids for major national and international events, including the programming of the \$17.4 million National Sports Center in Blaine, Minn. Prior to that, Wright also served as general manager for two Major Indoor Soccer League Teams, the Pittsburgh Spirit (1981-86) and the Minnesota Strikers (1986-87).

Wright, who graduated from Carnegie College of Physical Education in Headingly Leeds, Yorkshire, England, is very involved in and consults with many local charities and youth sports programs. He was elected to and serves on the board of the Minneapolis Downtown Council and the Minneapolis Regional Chamber of Commerce.

He resides in Eden Prairie, Minn., with his wife, Walla, their sons Jeff and Ned, and their daughter, Christy.



- SCHEDULE
- ▼ TABLE OF CONTENTS
- **7** 2010 ROSTER

PLAYERS


- NICKY **ANOSIKE**
- SEIMONE AUGUSTUS
- ▼ REBEKKAH BRUNSON
- PQUANITRA Hollingsworth
- CHARDE HOUSTON
- **MAÏGA-BA**
- **▼** GABRIELA **MARGINEAN**
- NÚRIA **MARTÍNEZ**
- RASHANDA McCANTS
- LINDSAY WHALEN
- **CANDICE WIGGINS**
- MONICA WRIGHT
- FREE **AGENTS**

SECTIONS

► ADMINISTRATION

- MEDIA
- **7** 2009 RECAP
- HISTORY
- **F** RECORDS
- **PLAYOFFS**
- PRESEASON
- OPPONENTS
- WNBA
- COMMUNITY

ROGER GRIFFITH



Executive Vice President

Roger Griffith joined the Timberwolves organization in 1994 as Executive Vice President and CFO. In this role, he is responsible for all accounting, box office, budgeting, finance and personnel operations for the organization.

In 1999, he added the duties of chief operating officer of the WNBA's Minnesota Lynx to his responsibilities, and transitioned to executive vice president of the Lynx prior to the 2009 WNBA season.

Prior to coming to the Timberwolves and Lynx, Griffith gained a variety of experience in public and private industry. He previously worked for Taymark, a Taylor Corporation company, as division manager of the ad specialty direct mail division. He also worked for Northwest Airlines as the director of internal audit and spent time with a public accounting firm.

A native of Shakopee, Minn., Griffith graduated magna cum laude from Augsburg College in 1984 with a degree in business administration with a concentration in accounting. In 1988, he earned his MBA in general management from the University of Minnesota.

Griffith resides in Eagan, Minn., with his wife, Jean, and daughters, Emma and Abby.



CONRAD

Chief Operating Officer

Conrad Smith was named Lynx Chief Operating Officer on November 19, 2008. Smith previously held the position of Vice President of New Business Development with the Minnesota Timberwolves and Lynx.

In his first season as head of business operations, the Lynx finished with the fourth-highest attendance increase in the WNBA, developed new corporate sponsorships and implemented several community initiatives, including Breast Health Awareness, Close the Gap, Read To Achieve, Lynx Fit and Hoops for Hunger.

Smith oversees Lynx ticket sales, corporate sponsorships, marketing, advertising, public relations and other business segments. Additionally, he serves as a community ambassador, helps drive marketing and communications needs for the organization, and operates as the team liaison to the league on marketing and business matters.

Smith has 25 years of professional sports experience, including the last 14 with the Timberwolves and Lynx organization. During that time, Smith was Vice President of Corporate Sales and Services and most recently served as Vice President of Business Development, working with premier sponsors such as Verizon, Best Buy, Pepsi and Target.

A graduate of Emerson College in Boston, Smith first came to the Twin Cities in 1983. Before joining the Timberwolves, he spent four years as the Director of Corporate Sales for the Minnesota Twins. Prior to that, Smith held a similar position with the National Hockey League's Minnesota North Stars.

Smith resides in Eagan, Minn., with his wife, Carla, their daughters, Tara and Christine, and their son, Brent.



- SCHEDULE
- TABLE OF CONTENTS
- **7** 2010 ROSTER

PLAYERS

- NICKY **ANOSIKE**
- SEIMONE **AUGUSTUS**
- REBEKKAH **Brunson**
- PQUANITRA Hollingsworth
- CHARDE HOUSTON
- MAIGA-BA
- **▼** GABRIELA **MARGINEAN**
- NÚRIA **MARTÍNEZ**
- RASHANDA McCANTS
- LINDSAY WHALEN
- CANDICE WIGGINS
- MONICA WRIGHT
- FREE **AGENTS**

SECTIONS

ADMINISTRATION

- MEDIA
- **7** 2009 RECAP
- HISTORY
- **F** RECORDS
- PLAYOFFS
- PRESEASON
- OPPONENTS
- **WNBA**
- COMMUNITY

CHERYLREEVE



Head Coach

Cheryl Reeve was named head coach of the Minnesota Lynx on Dec. 8, 2009, taking over for former head coach Jennifer Gillom. Reeve begins her first season as a head coach in the WNBA after spending the past nine years as an assistant.

Reeve's coaching resume includes 21 years as both an assistant and a head coach at the collegiate and WNBA levels. In 2009, Reeve served as an assistant coach with the WNBA's Detroit Shock, and was promoted to the team's general manager position just three games into the season. Hired by three-time WNBA champion head coach Bill Laimbeer, Reeve joined the Shock coaching staff in 2006 and helped the franchise reach the WNBA Finals in each of her first three years, winning WNBA titles in 2006 and 2008. During her four years with Detroit, the team held an 87-49 win/loss record and won at least 18 games each season, including 24 in 2007. Reeve also served as the Shock's director of player personnel in 2008.

Reeve got her start in the WNBA with the Charlotte Sting in 2001 when she joined Anne Donovan's staff as an assistant coach. After posting an 8-24 record in 2000, Charlotte turned things around in Reeve's first year, going 18-14 en route to advancing to the WNBA Finals. Reeve spent the 2002 season again in Charlotte before joining Dan Hughes' coaching staff in Cleveland for the 2003 season. Reeve returned to the Sting in 2004 and 2005 before joining Detroit in 2006. In Reeve's nine years as an assistant in the WNBA, she's compiled a .543 winning percentage (163-137 W/L), including seven post-season appearances and advancing to the WNBA Finals four times.

Before joining the WNBA coaching ranks, Reeve spent 12 years coaching collegiately, including a five-year stint as head coach at Indiana State from 1995-2000. Reeve guided the Sycamores to the program's first postseason berth in 20 years following the 1998-99 campaign.

Reeve also spent five years as an assistant coach at George Washington. During that time, the Colonials posted five 20win seasons, captured three Atlantic 10 Conference Championships and appeared in four NCAA Tournaments. Reeve got her start in coaching at her alma matter, La Salle, as an assistant coach for two seasons.

As a player at La Salle, Reeve led the nationally-ranked Explorers to a 25-5 record in 1987-1988. She was named All-Metro

Atlantic Conference and was an All-Big 5 selection as a senior. Reeve holds the school record for most games started (110) and ranks fourth on La Salle's career assist leader board (420).

Reeve excelled athletically and academically at La Salle, graduating with a degree in computer science/management information systems. A Rhodes Scholar nominee, Reeve received both a MAAC Scholar-Athlete Post Graduate Award and a NCAA Post-Graduate Scholarship in 1988. She went on to earn her master's degree in business administration from her alma mater while also serving two years as an assistant coach for the Explorers.

WNBA COACHING CAREER

SEASON	TEAM	POSITION
2001	Charlotte Sting	Assistant Coach
2002	Charlotte Sting	Assistant Coach
2003	Cleveland Rockers	Assistant Coach
2004	Charlotte Sting	Assistant Coach
2005	Charlotte Sting	Assistant Coach
2006	Detroit Shock	Assistant Coach
2007	Detroit Shock	Assistant Coach
2008	Detroit Shock	Assistant Coach/Director of Player Personnel
2009	Detroit Shock	Assistant Coach/General Manager
2010	Minnesota Lynx	Head Coach

- SCHEDULE
- TABLE OF CONTENTS
- 2010 ROSTER

PLAYERS

- NICKY **ANOSIKE**
- SEIMONE AUGUSTUS
- REBEKKAH **BRUNSON**
- OUANITRA **HOLLINGSWORTH**
- CHARDE **HOUSTON**
- MANCHÉTOU **MAÏGA-BA**
- GABRIELA **MARGINEAN**
- NÚRIA **MARTÍNEZ**
- RASHANDA McCANTS
- LINDSAY **WHALEN**
- CANDICE **WIGGINS**
- MONICA WRIGHT
- FREE **AGENTS**

SECTIONS

► ADMINISTRATION

- MEDIA
- 2009 RECAP
- **HISTORY**
- **RECORDS**
- PLAYOFFS
- **PRESEASON**
- OPPONENTS

COMMUNITY

- WNBA

IMPETERSEN

SHELLEYPATTERSON

KATIEALSDURF



ssistant Coach

The 2010 season is Jim Petersen's second as Lynx assistant coach. In 2009, Petersen was hired by then head coach Don Zierden as assistant coach, and remained behind the bench when Jen Gillom took over the reigns prior to the start of the season.

With the Lynx, Petersen is responsible for the team's scouting efforts, talent evaluation, and player development with a focus on the post players.

In addition to his coaching duties with the Lynx, Petersen has spent the past 11 seasons with the Minnesota Timberwolves broadcast staff.

Petersen spent his eight-year NBA career (1984-92) with the Houston Rockets, Sacramento Kings and Golden State Warriors. Petersen finished with career averages of 6.9 ppg and 4.8 rpg in 491 games, 208 starts.

A native of Minneapolis, Petersen won the Minnesota Mr. Basketball award as a high school senior in 1980. Prior to his NBA playing and broadcasting careers, Petersen played four seasons for the University of Minnesota Golden Gophers, winning the Big Ten Championship in 1982.

After leaving the NBA, Petersen worked for the NBA Players Association in their player programs division, facilitating seminars in NBA locker rooms on topics such as AIDS awareness, substance abuse and career/financial planning for life after basketball.

Petersen currently resides in Wayzata along with his wife, Tika, and son, Sanjay.



Manager of Advanced Scouting & Player
Development.

The 2010 season will be Patterson's first with the Minnesota Lynx.

A 20-year coaching veteran in both the professional and collegiate ranks. Patterson has spent the past three years on Brian Agler's staff in Seattle. Prior to that, Patterson spent parts of the eight years working in different capacities with five WNBA organizations. Patterson, a native of San Jose, Calif., served as an assistant coach for the Charlotte Sting in 2006 under head coach Muggsy Bogues. Prior to that, Patterson spent the 2005 season on the Los Angeles Sparks bench as assistant coach.

With the Lynx, Patterson will provide support in opponent scout preparation and game planning as well as individual player development.

Patterson began her career in Houston where she served as Director of Basketball Operations and won a WNBA Championship with the Comets during the 1999 WNBA season. She then spent four years (2000-2003) working as an assistant coach with the Indiana Fever before joining the coaching staff of the Phoenix Mercury in 2004.

In addition to her work in the WNBA, Patterson served as head coach for the National Women's Basketball League's Chicago Blaze in 2005 and worked as an assistant coach with the Philadelphia Rage of the ABL during the 1998-99 season. Patterson began her coaching career in 1989 as a recruiting coordinator at Indiana State University and has held positions at Ohio University, the University of Arizona. Wake Forest and Dayton.

As a player, Patterson spent her college career at Washington State University where she still ranks among the school's all-time leaders in assists and steals.



Manager of Basketba Operations & Video

The 2010 season will be Katie Alsdurf's second as the Lynx manager of basketball operations and video. She will also serve as the team's equipment manager in 2010.

Alsdurf originally joined the Lynx staff in September of 2007 as basketball operations coordinator.

In her role, Alsdurf oversees the day-to-day operations of the Lynx front office and assists in the strategic planning processes of player personnel and development.

A native of Forest Lake, Minn., Alsdurf attended Marquette University on a basketball scholarship, where she was named to the Conference USA All-Freshman team in 2002. In 2003. Alsdurf returned to her roots when she transferred to the University of Minnesota, Alsdurf was a member of the 2004 Final Four team, while off the court she was a two-time Academic All Big Ten honoree, Alsudrf recently completed her first season as an assistant coach with the St. Thomas University women's program.

While finishing her basketball career as a Gopher. Alsdurf completed her undergraduate degree in Public Relations, and received her Masters degree in Sports Management.

Alsdurf currently resides in Colombia Heights, Minn.



- **SCHEDULE**
- ▼ TABLE OF CONTENTS
- **7** 2010 ROSTER

PLAYERS

- NICKY **ANOSIKE**
- SEIMONE **AUGUSTUS**
- REBEKKAH **BRUNSON**
- QUANITRA HOLLINGSWORTH
- CHARDE HOUSTON
- P HAMCHÉTOU **MAÏGA-BA**
- ▼ GABRIELA MARGINEAN
- NÚRIA MARTÍNEZ
- RASHANDA McCANTS
- LINDSAY **WHALEN**
- CANDICE **WIGGINS**
- MONICA WRIGHT
- FREE **AGENTS**

SECTIONS


▼ ADMINISTRATION

- MEDIA
- **▼** 2009 RECAP
- **MISTORY**
- **F** RECORDS
- **PLAYOFFS**
- PRESEASON
- **V** OPPONENTS

COMMUNITY

WNBA

MEDICALSTAFF



Dr. Sheldon Burns

Vice President of Team Medical Services

Dr. Sheldon Burns returns for his 12th season as Medical Director for the Minnesota Lynx, and his fourth as Vice President, Team Medical Services. Burns was elevated to the Vice President title on January 17, 2007. A doctor at Edina Family Physicians, Burns is a Board Certified Specialist in Family Practice, Emergency Medicine and Sports Medicine

His duties with the Lynx include serving as team physician, coordinating medical care and assisting in other club medical matters. Burns also serves as the vice president of team medical services for the Timberwolves. For his work with numerous NBA teams, Burns was named the National Basketball Trainers Association 2005 NBA Physician of the Year. He has served as team physician for a total of 11 United States Olympic or World Championship teams, most recently for the gold-medal-winning U.S. men's and women's basketball teams at the 2008 Summer Olympics in Beijing. Additionally, he has served as tournament physician for the Minnesota State High School League.

Burns is a Clinical Professor at the University of Minnesota Medical School and is active in teaching sports medicine at the Minneapolis Sports Medicine Center. He was a deputy medical commissioner of the International Olympic Committee and has worked in eight Olympic Games.

A native of Grand Meadow, Minn., and raised in Nisswa, Minn., Burns received his undergraduate degree from Hamline University and earned his medical degree in 1974 from the University of Minnesota Medical School.

Burns and his wife, Linda, who reside in Minneapolis, have two children, Alicen and Evan.



Chuck Barta

Head Athletic Trainer

Chuck Barta returns for his fourth season as Head Athletic Trainer for the Minnesota Lynx. Barta brings more than two decades of experience as an athletic trainer to the Lynx staff, including 18 seasons with the Minnesota Vikings.

After earning his athletic training degree from the University of Wisconsin-LaCrosse in 1988, Barta worked two years as the Institute for Athletic Medicine's athletic trainer in Eden Prairie, Minn. He volunteered as the Minnesota Junior Olympics' athletic trainer and was interim athletic trainer for the University of Minnesota football in the spring of 1990

Four seasons as a student athletic trainer during Vikings training camps prepared Barta to become the team's fulltime assistant athletic trainer in 1988. In 1996 Barta was honored as the Vikings were named the NFL Athletic Training Staff of the Year. In 2004 Barta was instrumental in developing the Safety Committee for the Vikings and worked to make the organization OSHA compliant. Barta was also a member of the NFL's cardiovascular health subcommittee. In 18 NFL seasons, including seven as the team's Head Athletic Trainer, Barta revolutionized the care and treatment of one of the NFL's most successful franchises.

Barta worked with the Vikings until January 2006 when a coaching change prompted a change in training staffs. Since that time he worked with the USA Gymnastics medical team, as a Triage Coordinator at the Fairview Sports & Orthopedic clinic in Burnsville, Minn and provided athletic training coverage to local high schools through the Institute for Athletic Medicine. Barta also consults for HQ, Inc., makers of the Cortemp core body temperature monitoring system.

A native of Columbia Heights, Minn, Barta is a member of the National Athletic Trainers Association and Minnesota Athletic Trainers Association. He was vice president of the MATA from 1990-92 and served on the MATA Golf Tournament committee from 1993-02. He enjoys traveling, boating and fishing with his family as well as coaching his son and daughter's youth sports teams.

Barta, his wife Chris, son Brandon and daughter Mackenzie reside in Maple Grove.



Keith Uzpen

Head Strength & Conditioning Coach

Keith Uzpen is in his second year as Associate Athletic Trainer for the Lynx. The 2010 season will also be Uzpen's first as Head Strength and Conditioning Coach for the team.

Uzpen is a Lead Athletic Trainer for Institute for Athletic Medicine (IAM) and has been the Head Athletic Trainer at Andover High School through IAM for four years. Uzpen also serves as a casual physician extender for Fairview Sports and Orthopedic Care.

Uzpen received his Bachelor of Science degree in Athletic Training from Minnesota State University, Mankato, in 2005. Uzpen was a graduate assistant for Indiana University before transferring to finish his Masters degree at the University of Minnesota, Twin Cities. In 2008 he received a Masters of Education degree in Applied Kinesiology from the University of Minnesota. Twin Cities.

Uzpen is a member of the National Athletic Trainers Association and Minnesota Athletic Trainers Association. He is also part of the Public Relations Committee and Honors and Awards Committee for Minnesota Athletic Trainers Association.

Uzpen grew up in Hamden, Connecticut and Cottage Grove, Minnesota. He now lives in Richfield with his girlfriend and two dogs.



- SCHEDULE
- TABLE OF CONTENTS
- 2010 ROSTER

PLAYERS

- NICKY **ANOSIKE**
- **SEIMONE AUGUSTUS**
- REBEKKAH **BRUNSON**
- OUANITRA **HOLLINGSWORTH**
- CHARDE HOUSTON
- MANCHÉTOU MAÏGA-BA
- GABRIELA **MARGINEAN**
- NÚRIA **MARTÍNEZ**
- RASHANDA McCANTS
- LINDSAY **WHALEN**
- CANDICE **WIGGINS**
- MONICA WRIGHT
- FREE **AGENTS**

SECTIONS

- **►** ADMINISTRATION
- MEDIA
- 2009 RECAP
- HISTORY
- **RECORDS**
- **PLAYOFFS**
- PRESEASON
- **OPPONENTS**
- WNBA
- COMMUNITY

FRONT OFFICE STAFF



John Cochol Ticket Sales Representitive



Amanda Collins Lynx Coordinator



Al Damlo Ticket Sales Representitive



Erin Henning Carley Knox Fan Relations Coordinator Business Development



Manager



Caitlin Lerfald Corporate Sales Executive



Megan Luebke Marketing Coordinator



Andrea Olson Ticket Sales Representative



Katie Reed Ticket Sales Representative



Joe Schwei Ticket Sales Manager



TARGET CENTER STAFF







- SCHEDULE
- TABLE OF CONTENTS
- 2010 ROSTER

PLAYERS

- NICKY **ANOSIKE**
- SEIMONE **AUGUSTUS**
- REBEKKAH **BRUNSON**
- OUANITRA **HOLLINGSWORTH**
- CHARDE **HOUSTON**
- MAÏGA-BA
- GABRIELA **MARGINEAN**
- NÚRIA **MARTÍNEZ**
- RASHANDA McCANTS
- LINDSAY WHALEN
- CANDICE **WIGGINS**
- MONICA **WRIGHT**
- FREE **AGENTS**

SECTIONS

ADMINISTRATION

- **MEDIA**
- 2009 RECAP
- HISTORY
- RECORDS
- PLAYOFFS
- PRESEASON
- **OPPONENTS**
- WNBA
- COMMUNITY

PROWL



Prowl is a fun-loving character that entertains and energizes the crowd during Lynx games at Target Center. With his zany antics and high-flying dunks, Prowl whips Lynx fans into a frenzy.

Prowl makes countless appearances throughout the year in all corners of Minnesota. Be it a birthday party, a classroom, retail promotions, school fundraiser, corporate events, parades, and even wedding receptions, Prowl is the perfect way to bring life to any event.

If you would like to schedule Prowl, please call the Prowl coordinator at 612.673.8370, or e-mail your questions to prowl@lynxbasketball.com.



Height > 5'12" Weight > 75 lbs.

Vertical Leap **▼** 12' (with trampoline)

Favorite Movie The Lynx movie

Favorite Book Forest Cats of North America

Favorite Dunk <a> Two-handed Windmill!





- SCHEDULE
- TABLE OF CONTENTS
- **2010 ROSTER**

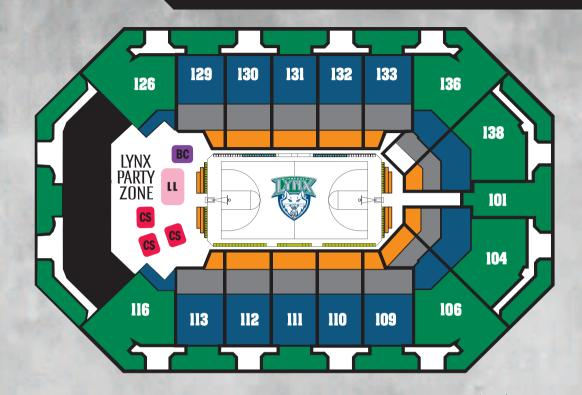
PLAYERS

- NICKY **ANOSIKE**
- SEIMONE AUGUSTUS
- ▼ REBEKKAH **BRUNSON**
- QUANITRA
 - HOLLINGSWORTH
- CHARDE **HOUSTON**
- MAÏGA-BA
- **▼** GABRIELA **MARGINEAN**
- NÚRIA **MARTÍNEZ**
- RASHANDA McCANTS
- LINDSAY WHALEN
- CANDICE **WIGGINS**
- MONICA WRIGHT
- FREE **AGENTS**

SECTIONS

- **►** ADMINISTRATION
- **MEDIA**
- **7** 2009 RECAP
- HISTORY
- **F** RECORDS
- **PLAYOFFS**
- **PRESEASON**
- OPPONENTS
- **WNBA**
- COMMUNITY

ARENA MAP & 2010 PRICING



\$2635 /\$155	\$1600/\$160	\$996 /\$166	\$175
\$1496/\$88	\$900/\$90	\$600 /\$100	\$110
\$714 /\$42	\$450/\$45	\$300 /\$50	\$60
\$527 /\$31	\$340 /\$34	\$240 /\$40	\$45
*\$357 /\$21	\$250 /\$25	\$168 /\$28	\$30
N/Δ	N/A	N/A	\$10

2		PA PA Zu	NX RTY NE
	BC	\$250 package (25 tickets)	BC = Benchwarmer Corner
	CS	Single Per Game \$50	CS = Courtside Suites
l	LL	\$15	LL = Lynx Lounge



* Wheelchair Accessible Seating Available



- SCHEDULE
- TABLE OF CONTENTS
- **7** 2010 ROSTER

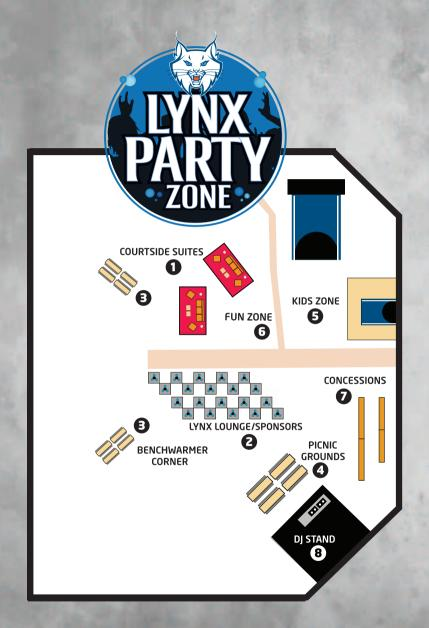
PLAYERS

- NICKY **ANOSIKE**
- SEIMONE AUGUSTUS
- REBEKKAH **BRUNSON**
- PQUANITRA Hollingsw<u>orth</u>
- CHARDE HOUSTON
- ▼ HAMCHÉTOU MAÏGA-BA
- **▼** GABRIELA **MARGINEAN**
- NÚRIA **MARTÍNEZ**
- RASHANDA McCANTS
- LINDSAY WHALEN
- **CANDICE WIGGINS**
- MONICA WRIGHT
- FREE **AGENTS**

SECTIONS

- ADMINISTRATION
- MEDIA
- **7** 2009 RECAP
- HISTORY
- **F** RECORDS
- **PLAYOFFS**
- **PRESEASON**
- OPPONENTS
- **WNBA**
- COMMUNITY

PARTY ZONE



COURTSIDE SUITES

Luxurious mini-suites with couches and recliners to accommodate small groups.

- ⇒ \$50 per ticket
- → 3 suites for groups of 4-8

0

LYNX LOUNGE / SPONSORS

Sports bar atmosphere that is perfect for socializing.

- ⇒ \$15 per ticket
- → 60 general admission seats

3

BENCHWARMER CORNER

Rowdy section by visitors bench for the youth basketball team of the game.

- → \$350 ticket package includes team picture and pregame Kids Zone access
- → 4 sport benches for a group of 25



PICNIC GROUNDS

Open to all fans in the arena that purchase concessions in the Lynx Party Zone.



KIDS ZONE

Fun, interactive activities for kids of all ages.

- → Sport Court
- → Pop-A-Shot



FUN ZONE

Free games for all fans in the arena.

- → Bean Bag Toss
- → Plinko



CONCESSIONS

Happy hour specials for all fans in the arena.



Spinning live tracks to keep the party going.



3:



MEDIA

2010 Minnesota Lynx Media Guide





SCHEDULE TABLE OF CONTENTS 2010 ROSTER PLAYERS ADMINISTRATION MEDIA 2009 RECAP HISTORY RECORDS PLAYOFFS PRESEASON OPPONENTS WNBA COMMUNITY



- SCHEDULE
- TABLE OF CONTENTS
- 2010 ROSTER

PLAYERS

- NICKY **ANOSIKE**
- SEIMONE AUGUSTUS
- REBEKKAH **Brunson**
- **V** OUANITRA HOLLINGSWORTH
- CHARDE HOUSTON
- HAMCHÉTOU MAÏGA-BA
- GABRIELA MARGINEAN
- NÚRIA MARTÍNEZ
- RASHANDA McCANTS
- LINDSAY WHALEN
- CANDICE WIGGINS
- MONICA WRIGHT
- FREE **AGENTS**

SECTIONS

- ADMINISTRATION
- **7** 2009 RECAP
- HISTORY
- RECORDS
- **PLAYOFFS**
- PRESEASON
- OPPONENTS

COMMUNITY

- WNBA

PUBLIC RELATIONS



Aaron Seehusen

Public Relations Coordinator

Aaron Seehusen enters his second season as Lynx public relations coordinator and his third season overall. Seehusen joined the Timberwolves and Lynx organization as an intern in the summer of 2007. In October of 2008, he was promoted to Minnesota Lynx public relations coordinator, and is responsible for handling all local and national media requests involving players, coaches and front office personnel.

Prior to joining the Timberwolves and Lynx, Seehusen served as a marketing and game management intern for the Dubuque Thunderbirds of the Central States Hockey League.

A native of Plymouth, MN, Seehusen graduated from Loras College in Dubuque, IA with a bachelors degrees in Sports Management and Business.

Seehusen currently resides in Brooklyn Park.



Lauren Hazuka

Public Relations Intern

Lauren Hazuka is entering her first season in Public Relations with the Minnesota Lynx. Hazuka will assist the Public Relations Coordinator in handling all local and national media requests for the players, coaches, and front office.

Prior to joining the Lynx, Hazuka was the full-time intern in the Public Relations department with the Minnesota Timberwolves. Additionally, she worked as a game-night intern in the Media Relations department for the Milwaukee Brewers.

A native of Minneapolis, MN, Hazuka graduated from Marquette University in Milwaukee, WI with a bachelor's degree in Public Relations and Broadcasting & Electronic Communication. Hazuka studied abroad her junior year in Madrid, Spain where she embraced the Spanish language and culture. In her spare time, she enjoys spending time on the lake and supporting the Minnesota Twins.

Hazuka currently resides in Minneapolis.



Alan Horton

Radio Play-By-Play Announcer

BROADCAST TEAM

Alan Horton enters his third season as the play-by-play announcer for the Minnesota Lynx. Horton will call every Lynx game this season on the team's radio home, BOB 106.

Horton also handles play-by-play duties for the Minnesota Timberwolves. Horton came to the Timberwolves and Lynx organiation after spending the summer of 2007 calling WNBA games for the Seattle Storm, as well as serving as the executive producer for the Seattle SuperSonics radio networks.

A native of Massachusetts, Horton spent 10 years in Southern California as a sports broadcaster on both radio and television. In addition to his time with the Storm, his play-by-play experience inclues the San Diego Padres, San Diego State University football, men's and women's basketball and baseball, as well as high school football.

Horton lives in Minneapolis with his wife, Amy, and their children, Andre and Alessandra.



John Focke

Studio Host & Radio Producer

John Focke joined the Minnesota Lynx Radio Network as producer and studio host before the start of the 2008 season. Focke also is the producer and studio host for all Timberwolves games.

Prior to joining the Lynx, Focke was the voice of Northern Michigan University Hockey as well as the host of the University's football and basketball pregame, half-time and post game shows, in addition to providing color commentary for the games. A native of St. Paul, Focke graduated from Ohio University in 2002 before starting his career as a sports director at KATE Radio in Albert Lea, MN where he called play by play for the local high school and covered the Wolves, Twins, Vikings, Wild and Gophers.

Focke also spent a year with the MN Wild as a part time producer with their Radio Network.



Marney Gellner

Television Play-By-Play Announcer

Marney Gellner re-joins the Lynx broadcast team in 2010 as the television play-by-play announcer.

Gellner joined FOX Sports North in October 2002 as the pregame show host and courtside reporter for the network's Minnesota Timberwolves telecasts. Gellner is also a sideline reporter and pregame/postgame host for Minnesota Twins and Minnesota Wild broadcasts, as well as Golden Gopher men's hockey telecasts.

Gellner was born and raised in North Dakota, and graduated from the University of Mary in Bismarck, ND where she played volleyball and softball.

She lives in Carver with her husband, Matt and their son, Grady (born in March 2008) and daughter, Finley (born in March 2010.)



Lea B. Olsen

Television Color Analyst

Olsen begins her second year as the Lynx television color analyst for FS North. Olsen previously served as the Wolves sideline reporter on KSTC broadcasts. Olsen also spent seasons working on ESPN's WNBA broadcasts.

A former basketball player and and tri-captain for the Golden Gophers, Olsen received the patty Berg Award fgor Academics as well as the FastBreak Award and Coaches Award for her effort both on and off the court. She graduated with a B.A. in journalism and mass communications from the University of Minnesota in 1990.

A native Minnesotan, Olsen attended Minneapolis south high school and played one year of basketball earning all-city and allconference honors while leading the team in rebounding. Olsen currently resides in southwest Minneapolis with her husband Elliot and their children. Jada and Will.



- SCHEDULE
- TABLE OF CONTENTS
- **7** 2010 ROSTER

PLAYERS

- NICKY **ANOSIKE**
- SEIMONE **AUGUSTUS**
- REBEKKAH **Brunson**
- PQUANITRA Hollingsworth
- CHARDE HOUSTON
- MAMCHÉTOU **MAÏGA-BA**
- **F** GABRIELA **MARGINEAN**
- NÚRIA **MARTÍNEZ**
- RASHANDA McCANTS
- LINDSAY WHALEN
- CANDICE WIGGINS
- MONICA WRIGHT
- FREE AGENTS

SECTIONS

- ADMINISTRATION
- MEDIA
- **7** 2009 RECAP
- HISTORY
- **F** RECORDS
- **PLAYOFFS**
- **PRESEASON**
- OPPONENTS
- **WNBA**
- COMMUNITY

MEDIA INFORMATION

CREDENTIAL S

Press seating at Lynx home games at Target Center is available to accredited media at tables located courtside, in the court-level auxiliary media section. Single-game credentials must be requested no later than noon the day before the game (Friday at 5:00 p.m. for Sunday and Monday games). Requests should be made via e-mail to Lynx public relations coordinator Aaron Seehusen, seehusen@lynxbasketball.com. Fax requests will also be accepted at (612) 673-8407. Credentials are good for admittance to Target Center, the arena floor, the locker rooms, the media work room and the media dining room. Those requesting single-game credentials will be seated on a first-come, first-served basis. Those holding Lynx or WNBA season credentials may enter the building through the Target Center Media Entrance located at the corner of Sixth St. and Second Ave. Single-game credentials may also be picked up at the Media Entrance. ALL MEDIA WILL BE REQUIRED TO PRESENT A PHOTO IDENTIFICATION PRIOR TO RECEIVING THEIR CREDENTIALS. ALL BAGS ARE SUBJECT TO INSPECTION PRIOR TO RECEIVING A CREDENTIAL. Media members holding season passes should notify the public relations department if planning to cover a game in order to reserve seating. A media credential cannot be used to sit in spectator seating areas.

DINING ROOM -

Accredited media is invited to have a complimentary meal before each game in the Minnesota Lynx media dining room located on the arena bowl level. The dining room opens two hours before each game. Dining room usage will be limited to members of the media with valid Lynx or WNBA media passes. It is impossible to accommodate family members, friends, guests or others.

ANY ABUSE OF DINING ROOM PRIVILEGES WILL CAUSE FORFEITURE OF YOUR MEDIA PASS.

SERVICES .

Complete statistics, along with pregame media notes, lineup information regarding injuries and other pertinent facts, will be furnished by the Lynx public relations department. Play-by-play sheets, halftime and final box scores and postgame coach/player quotes will be delivered to working media areas. There are sufficient electrical outlets available, and telephones are located at various points along press row and in the media work room. Preference for telephone use will be given to writers and broadcasters filing stories on deadline. The Lynx also provide one fax machine, which is available for complimentary use by working media.

PHOTOGRAPHERS

Only those photographers on assignment will be allowed space on the floor, and their media credentials must be worn prominently at all times. Credentials are good for admittance to Target Center, the arena floor, media work room and media dining room. Photographers are only allowed within the designated photographers area at each end of the court, unless permission is granted through the Lynx public relations department to shoot in other areas of the arena. Spaces will be reserved for local dailies and wire service photographers. Other spaces are available on a first-come, first-served basis. Positions may be switched or rotated upon agreement of all parties involved. Professional courtesy should apply in all cases. ALL BAGS ARE SUBJECT TO INSPECTION PRIOR TO RECEIVING A CREDENTIAL.

LOCKER ROOM

Both the Lynx and visitors locker rooms will be opened 90 minutes before game time and will remain open until 30 minutes before the contest begins. For example, locker rooms will be open from 5:30 p.m. - 6:00 p.m. for a 7:00 p.m. game. Both locker rooms will re-open 10 minutes after the game. **CELL PHONE USE INSIDE WNBA LOCKER ROOMS IS PROHIBITED.**

COURTESY

Your cooperation is requested in maintaining a working atmosphere in the media room, at courtside and in the locker room areas. During postgame interviews, preference for obtaining players and coaches will be given to game broadcast crews conducting live postgame shows, newspapers writing on deadline and television stations conducting live reports.

2010 WNBA KEY DATES

May 14 Final Roster Cut-down Date, 2:00 PM ET

May 15 Regular Season Begins

July 1 Mid-Season "Cutdown' Date

July 10 WNBA All-Star Game, 3:30 PM ET

July 26 Trade Deadline, 8:00 PM ET

August 22 Regular Season Ends

August 25 Playoffs Begin

September 21 Last Possible Finals Date





2009 RECAP

2010 Minnesota Lynx Media Guide





SCHEDULE TABLE OF CONTENTS 2010 ROSTER PLAYERS ADMINISTRATION MEDIA 2009 RECAP HISTORY RECORDS PLAYOFFS PRESEASON OPPONENTS WNBA COMMUNITY



- SCHEDULE
- TABLE OF CONTENTS
- 2010 ROSTER

PLAYERS

- NICKY **ANOSIKE**
- SEIMONE **AUGUSTUS**
- REBEKKAH **Brunson**
- QUANITRA HOLLINGSWORTH
- CHARDE **HOUSTON**
- MAIGA-BA
- GABRIELA **MARGINEAN**
- NÚRIA **MARTÍNEZ**
- RASHANDA McCANTS
- LINDSAY **WHALEN**
- CANDICE **WIGGINS**
- MONICA WRIGHT
- FREE **AGENTS**

SECTIONS

- ADMINISTRATION
- **MEDIA**
- **►** HISTORY
- RECORDS
- **PLAYOFFS**
- PRESEASON
- OPPONENTS
- WNBA
- COMMUNITY



		_					
No.	Player	Pos	Ht	Wt	Birthdate	College	Yrs
21	Nicky Anosike	F/C	6-3	208	02/27/1986	Tennessee	1
33	Seimone Augustus	F/G	6-0	168	04/30/1984	LSU	3
5	Roneeka Hodges	G	5-10	169	07/19/1982	Florida State	4
9	Quanitra Hollingsworth	C	6-5	201	11/15/1988	Virginia Commonwealth	R
24	Charde Houston	F	6-0	193	04/10/1986	Connecticut	1
34	Tasha Humphrey	F	6-3	200	12/29/1985	Georgia	1
8	Rashanda McCants	F	6-1	161	11/17/1986	North Carolina	R
2	Kelly Miller	G	5-9	145	09/06/1978	Georgia	8
12	Anna Montanana	F	6-1	200	10/24/1980	George Washington	R
20	Renee Montgomery	G	5-7	139	12/02/1986	Connecticut	R
11	Candice Wiggins	G	5-11	152	02/14/1987	Stanford	1

Head Coach: Jennifer Gillom (Mississippi)

Assistant Coaches: Jim Davis (Clemson), Jim Petersen (Minnesota)

Trainers: Chuck Barta (Wisconsin-La Crosse), Kieth Uzpen (Minnesota State-Mankato)

2009 Starting Lineups

ame #s	Forward	Forward	Center	Guard	Guard	Rec
-6	Augustus	Houston	Anosike	Miller	Wiggins	4-2
-15, 26-30	Hodges	Houston	Anosike	Miller	Wiggins	6-8
6-24	Hodges	Houston	Anosike	Montgomery	Wiggins	2-7
5	McCants	Montanana	Hollingsworth	Miller	Wiggins	0-1
1-34	Hodges	Houston	Humphrey	Miller	Wiggins	2-2

2009 REGULAR SEASON PLAYER STATISTCS

				FIE	LD GO	DALS	3	-POINT	FG	FRI	EE THI	ROWS	RE	BOUN	DS								
PLAYER	G	GS	MIN	FG	FGA	PCT	FG	FGA	PCT	FT	FTA	PCT	0FF	DEF	TOT	AST	PF	DQ	STL	TO	BLK	PTS	AVG
Augustus	6	6	178	49	86	.570	9	14	.643	19	21	.905	4	21	25	9	5	0	12	13	3	126	21.0
Anosike	30	29	896	130	265	.491	1	4	.250	135	194	.696	73	149	22	81	88	1	81	61	28	396	13.2
Wiggins	34	34	1017	135	360	.375	42	131	.321	134	150	.893	30	70	100	88	99	0	41	81	7	446	13.1
Houston	34	33	792	175	376	.465	23	69	.33	72	99	.727	44	142	186	59	107	2	43	64	21	445	13.1
Hodges	33	27	902	115	276	.417	68	171	.398	30	33	.909	20	79	99	64	54	0	21	36	15	328	9.9
Montgomery	34	9	764	102	250	.408	42	121	.347	60	72	.833	15	51	66	72	37	0	25	66	9	306	9.0
Humphrey	19	4	340	55	138	.399	19	59	.322	21	26	.808	9	50	59	8	54	0	12	14	6	150	7.9
Hollingsworth	34	1	434	50	120	.417	0	0		64	91	.703	47	63	110	5	65	0	12	34	8	164	4.8
Miller	34	25	675	54	149	.362	22	66	.333	20	22	.909	19	55	74	67	56	0	24	50	2	150	4.4
McCants	34	1	482	56	150	.373	11	38	.289	22	39	.564	30	38	68	26	74	1	15	36	10	145	4.3
Montanana	16	1	169	14	36	.389	5	15	.333	2	21	1.000	15	11	26	19	17	0	9	12	0	35	2.2
Pringle	17	0	159	13	30	.433	0	0		11	15	.733	14	23	37	8	22	0	3	14	14	37	2.2
Thomas	11	0	66	1	21	0.48	0	7	.000	1	2	.500	5	10	15	3	15	0	3	6	5	3	0.3
Lynx	34		6875	949	2257	.420	242	695	.348	591	766	.772	325	762	1087	509	693	4	301	513	128	2731	80.3
Opponents	34		6875	1041	2260	.461	195	510	.382	550	711	.774	317	848	1165	589	694	3	250	543	140	2827	83.1

SEASON STATS

		SING	LE-GA	IIVIE	ни	IHO			1	AVEKA	GE PER	GAIV	E		CAI	KEEK I	11685	(C=51	:1,1=11	ED IN 2	(009)
PLAYER	MIN	REB	AST	ST	TO	BL	PTS	MIN	REB	AST	STL	TO	BLK	PTS	FG	FGA	FT	FTA	REB	AST	PTS
Augustus	37	9	3	3	6	2	30	29.7	4.2	1.5	2.00	2.2	0.50	21.0	16	28	14	15	9T	10	39
Anosike	39	16	8	7	4	5	24	29.9	7.4	2.7	2.70	2.0	0.93	13.2	90	17	120	17C	16C	80	24C
Wiggins	41	7	6	6	6	2	25	29.9	2.9	2.6	1.21	2.4	0.21	13.1	9T	19C	13	17	8	12	27
Houston	38	12	5	5	4	3	26	23.3	5.5	1.7	1.26	1.9	0.62	13.1	10C	210	80	90	13	5C	26C
Hodges	38	8	6	2	4	3	25	27.3	3.0	1.9	0.64	1.1	0.45	9.9	90	15C	6	6T	9	6C	25C
Montgomery	41	6	7	4	5	1	24	22.5	1.9	2.1	0.74	1.9	0.26	9.0	90	16C	90	11C	6C	7C	24C
Humphrey	29	7	3	2	4	2	21	17.9	3.1	0.4	0.63	0.7	0.32	7.9	10	15	60	6C	10	5	28
Hollingsworth	30	9	1	2	3	2	17	12.8	3.2	0.1	0.35	1.0	0.24	4.8	4C	90	90	130	90	10	17C
Miller	31	6	8	3	4	1	18	19.9	2.2	2.0	0.71	1.5	0.06	4.4	8	17	8	9	12	9	23
McCants	31	8	4	4	3	3	14	14.2	2.0	0.8	0.44	1.1	0.29	4.3	60	17C	30	6C	80	4C	14C
Montanana	24	4	4	2	3	0	12	10.6	1.6	1.2	0.56	0.8	0.00	2.2	4C	80	20	2C	4C	4C	12C
Pringle	18	6	2	1	2	4	9	9.4	2.2	0.5	0.18	0.8	0.82	2.2	4T	10	10	10	8	2T	14
Thomas	12	5	1	3	1	2	2	6.0	1.4	0.3	0.27	0.5	0.45	0.3	10	18	6	8	13	3	25
Lynx	250	45	25	17	21	7	109	202.2	32.0	15.0	8.85	15.1	3.76	80.3	39	84T	37	45	49	30	114
Opponents	250	51	26	14	28	10	104	202.2	34.3	17.3	7.35	16.0	4.12	83.1	38	83	42	55	56	28	106



- SCHEDULE
- TABLE OF CONTENTS
- 2010 ROSTER

PLAYERS

- NICKY **ANOSIKE**
- SEIMONE **AUGUSTUS**
- REBEKKAH **Brunson**
- QUANITRA HOLLINGSWORTH
- CHARDE **HOUSTON**
- MAÏGA-BA
- GABRIELA **MARGINEAN**
- NÚRIA **MARTÍNEZ**
- RASHANDA McCANTS
- LINDSAY **WHALEN**
- CANDICE **WIGGINS**
- MONICA WRIGHT
- FREE **AGENTS**

SECTIONS

- ADMINISTRATION
- **MEDIA**
- **►** HISTORY
- **▼** RECORDS
- **PLAYOFFS**
- **PRESEASON**
- OPPONENTS
- WNBA
- COMMUNITY

GAME-BY-GAME STATS

DAY-BY-DAY STATS

20	09 GAI	MI	E-	BY	-G/	١N	1E 9	5T/	ATI	STI	CS.		_		_					_		
Date Jn 6	Opponent CHICAGO	W/W	L G	Min 200	FG 35	FGA 66	Pct .530	FG 5	FGA 12	Pct .417	FT 27	FTA 33	Pct .818	0fi 10		Tot 27	Ast 23	PF 24	Stl 9	TO 14	Blk 5	Pts 102
Jn7	@ Indiana	W	1	200	36	57	.632	7	12	.583	17	19	.895	5	25	30	13	22	13	15	5	96
Jn10	LOS ANGELES	W	1	200	33	66	.500	9	15	.600	12	23	.522	10	22	32	16	18	12	17	7	87
Jn12	SEATTLE	L	1	200	27	62	.435	4	15	.267	13	24	.542	5	21	26	12	15	8	15	6	71
Jn16	@ Sacramento	W	1	200	31	73	.425	6	12	.500	18	24	.750	12	18	30	20	24	10	8	7	86
Jn17	@ Phoenix	L	1	200	29	72	.403	6	19	.316	16	24	.667	5	24	29	9	21	6	16	7	80
Jn19	@ Seattle	L	1	200	17	58	.293	4	19	.211	24	30	.800	14	17	31	8	29	11	21	2	62
Jn23	NEW YORK	W	1	200	27	67	.403	10	23	.435	5	8	.625	9	21	30	14	14	12	17	2	69
Jn27	PHOENIX	W	1	200	37	84	.440	9	24	.375	26	31	.839	12		43	25	26	9	8	5	109
Jn30	@ Atlanta	W	1	200	31	70	.443	13	26	.500	16	17	.941	11	26	37	18	18	17	21	3	91
Jy2	SACRAMENTO	L	1	200	25	61	.410	5	25	.200	13	21	.619	7	25	32	17	23	4	16	5	68
Jy7	WASHINGTON	W	1	225	30	66	.455	5	16	.313	31	42	.738	9	21	30	13	27	7	15	5	96
Jy10	SAN ANTONIO	L	1	200	21	61	.344	5	15	.333	14	19	.737	10		33	7	13	10	21	2	61
Jy12	@ San Antonio	W	1	200	30	57	.526	10	20	.500	13	13	1.000	8	23	31	15	18	6	21	5	83
Jy15	ATLANTA	L	1	200	26	73	.356	5	24	.208	20	25	.800	12		35	18	18	6	13	1	77
Jy19	@ Seattle	L	1	200	26	49	.531	8	22	.364	9	15	.600	4	22	26	13	22	6	21	3	69
Jy22	@ Phoenix	W	1	200	33	68	.485	12	21	.571	21	30	.700	10	22	32	18	17	11	9	5	99
Jy28	LOS ANGELES	L	1	200	26	68	.382	5	18	.278	13	17	.765	8	22	30	13	22	12	11	3	70
Jy31	@ Detroit	L	1	200	31	69	.449	8	20	.400	13	17	.765	11	20	31	18	23	2	10	4	83
A1	PHOENIX	L	1	200	20	70	.286	3	22	.136	31	40	.775	16	18	34	12	18	13	20	5	74
A7	CONNECTICUT	W	1	200	34	67	.507	4	19	.211	23	31	.742	14		45	12	20	4	15	3	95
A9	SAN ANTONIO	L	1	200	35	68	.515	4	13	.308	13	14	.929	9	27	36	16	16	4	12	5	87
A13	INDIANA	L	1	200	29	64	.453	5	15	.333	18	23	.783	9	29	38	12	23	6	17	2	81
A15	@ Chicago	L	1	200	26	66	.394	12	33	.364	12	15	.800	9	23	32	22	22	12	15	5	76
A19	@ Los Angeles	L	1	200	24	70	.343	8	27	.296	7	11	.636	12	22	34	14	11	6	16	2	63
A22	@ Connecticut	L	1	200	32	66	.485	9	20	.450	21	26	.808	8	20	28	23	28	9	14	4	94
A23	@ New York	L	1	200	23	68	.338	3	20	.150	18	19	.947	11	16	27	11	20	14	10	3	67
A28	SACRAMENTO	W	1	200	33	63	.524	16	28	.571	18	21	.857	4	18	22	24	21	6	16	1	100
A30	@ Washington	L	1	200	26	62	.419	6	19	.316	17	21	.810	5	18	23	12	25	9	16	4	75
S1	@ San Antonio	L	1	250	26	80	.325	9	27	.333	21	28	.750	14	28	42	11	20	12	13	0	82
S5	SEATTLE	W	1	200	25	53	.472	6	19	.316	20	22	.909	5	26	31	14	18	7	18	2	76
S9	DETROIT	W	1	200	23	63	.365	9	23	.391	20	27	.741	5	22	27	10	22	8	11	4	75
S11	@ Los Angeles	L	1	200	21	71	.296	2	20	.100	17	18	.944	14	21	35	13	18	8	16	0	61
S13	@ Sacramento	L	1	200	21	79	.266	10	32	.313	14	18	.778	18	20	38	13	17	12	15	6	66
Seaso	n Totals		34	6875	9492		.420	242	695	.348	591	766	.772	325	762	1087	509	693	301	513	128	2731
Seaso	n Averages		:	202.2	27.9	66.4		7.1	20.4		17.4	22.5		9.6	22.4	32.0	15.0	20.4	8.9	15.1	3.8	80.3

GAME LEADERS

	TIME	S LEAD	TEAM		DOUBL	E FIGUR	ES	SEAS	ON H	IGHS	
	Pts	Reb	Ast	10+	20+	10+	10+	Pts	Reb	Ast	
				Pts	Pts	Reb	Ast				
Nicky Anosike	7	21	11	21	5	8	0	24	16	8	
Seimone Augustus	3	2	1	5	3	0	0	30	9	3	
Roneeka Hodges	5	2	7	16	4	0	0	25	8	6	
Quanitra Hollingsworth	1	5	0	3	0	0	0	17	9	1	
Charde Houston	8	8	5	26	5	4	0	26	12	5	
Tahsa Humphrey	1	2	0	6	1	0	0	21	7	3	
Rashanda McCants	2	2	2	3	0	0	0	14	8	4	
Kelly Miller	1	0	8	5	0	0	0	18	6	8	
Anna Montanana	1	0	2	1	0	0	0	12	4	4	
Renee Montgomery	3	0	7	11	2	0	0	24	6	7	
LaToya Pringle	0	0	0	0	0	0	0	9	6	2	
Christi Thomas	0	0	0	0	0	0	0	2	5	1	
Candice Wiggins	0	2	11	25	6	0	0	25	7	6	

BYTHE NUMBERS

11-6	when scoring 80+ points	8-14	when allowing 80+ points
3-14	when scoring less than 80 points	6-6	when allowing less than 80 points
11-5	when shooting 44%+	5-18	when allowing 44%+
3-15	when shooting less than 44%	9-2	when allowing less than 44%
10-4	when outshooting their foe or tied	4-16	when being outshot
8-8	when outrebounding their foe or tied	6-12	when being outrebounded
9-15	when committing <17 TOs	5-5	when committing 17+ turnovers
11-4	when leading or tied after 3 quarters	3-16	when trailing after 3 quarters
6-11	in games decided by 10+ points	4-5	in games decided by <6 points

2009 DAY-BY-DAY STATISTICS

Date Opponent	Team/Opp	Home	Road	Total	High Scoring	High Rebounds	High Assists	Opponent Scoring	Atten.
Jun 6 CHICAGO Jun 7 @Indiana	W102- 85 W 96- 74	1-0 1-0	0-0 1-0	1-0 2-0	Augustus-23 Houston-23	Anosike/Houston-5 Anosike/Augustus/Houston-5	Anosike-8 Houston-4	Perkins-24 Griffith-17	8,708 9,234
Jun 10 LOS ANGELES	W 87- 76	2-0	1-0	3-0	Augustus-30	Augustus-9	Anosike/Miller-5	Lennox-25	7,444
Jun 12 SEATTLE	L 71-88	2-1	1-0	3-1	Houston-18	Anosike-7	Augustus/Montgomery-3	Jackson-22	6,423
Jun 16 @Sacramento	W 86-83	2-1	2-0	4-1	Augustus-30	Anosike/Hollingsworth/Wiggins-	5 Wiggins-6	Powell-19	7,736
Jun 17 @Phoenix	L 80-104	2-1	2-1	4-2	Anosike/Houston-21	Anosike-10	McCants-4	Taurasi-28	6,524
Jun 19 @Seattle	L 62- 90	2-1	2-2	4-3	Wiggins-12	Anosike-7	Houston/Wiggins-2	Jackson-26	7,607
Jun 23 NEW YORK	W 69- 57	3-1	2-2		Wiggins-25	Hollingsworth-7	Wiggins-5	Christon-25	5,620
Jun 27 PHOENIX		4-1	2-2		Hodges/Wiggins-22	Anosike-8	Miller-8	Bonner/Pindexter-19	5,911
Jun 30 @Atlanta	W 91-85	4-1	3-2		Wiggins-23	Anosike-12	Anosike/Houston/Miller-4	Castro Marques-31	7,686
Jul 2 SACRAMENTO	L 68- 74	4-2	3-2	7-4	Hodges-15	Anosike-8	Anosike-7	Powell-21	6,920
Jul 7 WASHINGTON	W 96- 94(0)	T)5-2	3-2	8-4	Anosike-24	Houston-8	Anosike/Miller-4	Harding-27	7,171
Jul 10 SAN ANTONIO	L 61- 77	5-3	3-2	8-5	Wiggins-15	Anosike-12	Hodges/Miller-2	Young-21	7,409
Jul 12 @San Antonio	W 83- 76	5-3	4-2	9-5	Houston-26	Anosike/Houston-8	Anosike/Wiggins-4	Hammon-26	6,568
Jul 15 ATLANTA		5-4	4-2	9-6	Anosike-22	Houston-12	Montgomery-7	Holdsclaw-28	11,245
Jul 19 @Seattle	L 69- 72	5-4	4-3	9-7	3 Tied-12	Anosike-11	McCants-3	Little-18	6,912
Jul 22 @Phoenix	W 99-86	5-4	5-3	10-7	Anosike-21	Houston-9	Anosike-5	Pondexter-28	7,360
Jul 28 LOS ANGELES	L 70- 76	5-5	5-3	10-8	Hodges-14	Anosike-6	Hodges-4	Thompson-30	7,216
Jul 31 @Detroit	L 83- 91	5-5	5-4	10-9	Houston/McCants-1	43 Tied-5	Hodges/Miller/Montanana-	4Nolan-22	9,314
Aug 1 PHOENIX	L 74- 87	5-6	5-4	10-10	Hollingsworth-17	Anosike-10	Anosike-5	Taurasi-20	6,631
Aug 7 CONNECTICUT		6-6	5-4	11-10	Montgomery-24	Anosike-12	Montgomery/Wiggins-3	Gruda-21	8,134
Aug 9 SAN ANTONIO	L 87-89	6-7			Anosike-24	Hodges/Hollingsworth-8	Wiggins-4	Hammon-22	7,764
Aug 13 INDIANA	L 81-91	6-8	5-4	11-12	Wiggins-23	Anosike-16	Hodges-3	Hoffman-24	7,156
Aug 15 @Chicago	L 76- 79	6-8			Hodges-25	Anosike/Hodges-8	Hodges/Wiggins-6	Thorn-17	3,877
Aug 19 @Los Angeles	L 63- 78	6-8	5-6	11-14	Montgomery-16	McCants-8	Montgomery-4	Leslie-28	9,181
Aug 23 @New York	L 67- 80	6-8	5-8	11-16	Anosike-18	Wiggins-7	Fied with-2	Christon-24	8,481
Aug 28 SACRAMENTO	W100-95	7-8	5-8	12-16	Miller-18	Anosike-6	Anosike-5	Maiga-Ba-20	8,782
Aug 30 @Washington		7-8			Houston-20	Anosike-6	Wiggins-4	Langhorne-18	12,241
Sep 1 @San Antonio	L 82- 84(2	OT)7-8	5-10	12-18	3 Wiggins-19	Anosike-11	Anosike-3	Hammon-29	4,881
Sep 5 SEATTLE	W 76- 68	8-8	5-10	13-18	Houston-22	Humphrey-7	Houston-4	Wright-20	8,170
Sep 9 DETROIT	W 75- 72	9-8			3 3 Tied-12	McCants-6	Montanana/Wiggins-3	Ford-16	7,423
SEP 11 @LOS ANGEL	ESL 61-90	9-8	5-11	14-19	Wiggins-15	Houston-8	3 Tied-3	2 Tied-19	13,764
SEP 13 @SACRAMEN	T L 66-88	9-8	5-12	14-20	Houston-18	Hollingsworth-9	Montgomery-5	Powell-27	10,212

MISCELLANEOUS STATISTICS

OVERALL	R	ECO 14-				9-8			OAD 5-12		OT 1-1		T	EAM		NING OVE			NG ST	REAK	S:	un	ME						ROAD						
EASTERN			7-7			5-2			2-5		1-1					Loss.		L					n 3						Loss						
WESTERN			13			4-4			3-7		0-1			ondi		Win-						Wi							Win-2						
WESTERN		1-	13			4-4			3-1		0-1		L	ong:		WIII-	3					VVI		s-6 I	000	a			WIII-2						
																	Las	t.									75-7	2.	Win	09/0	19 vs 1	DET W	in 70	7/22 @ PI	HO 99-86
																	Luc							s 09/										109/13@	
MONTH		W/	′L				0	FFE	NSE			vs. (PP		н	OME	AT	TEND	ANCE																
May		0-0							13-				+ 8-9)	1	7 G	ame	es																	
June		7-3							1-8				< 5-1					Total																	
July		3-6							NSE				-					erage																	
Aug.		2-8							12-							1,24																			
		70					<	2-	0									Ü																	
MARGINS		1 :	2	3	4	5	6	7	8	9	10	11	12	13	14	1	5	16	17	18	19	20	21	22	2	3 2	1 2	25	26	27	28	29	30	0+	
WON BY:			1	2		1	1	2	1			1	1	1					1					1								1			
LOST BY:		:	2	2	1		3		1		1			2	1	l	1	1	1					1			1				1	1			
At Start O	f:			(OVE	RAI	ı				номе			RO	AD				FG%		01	VERAI	L		н	OME			R	OAD					
2nd Qtr	Ahead	i:				11-	9				6-3				5-5				44%			4-1	6			3-6			1	1-10					
	Behin	d:				1-1	2				1-5			()-7			45-	49%			4.	2			2-1				2-1					
	Tied:					2-					2-0				0-0				54%			5-				4-1				1-1					
3rd Qtr	Ahead	i				11-					6-0				5-4			55-	59%			0-	0			0-0				0-0					
	Behin	d				2-1	5				2-8			()-7			+	60%			1-	0			0-0				1-0					
	Tied					1-					1-0)-1																				
4th Qtr	Ahead	i				11-					6-2				5-2																				
	Behin	d				3-1	6				3-6			0-	10																				



- SCHEDULE
- TABLE OF CONTENTS
- 2010 ROSTER

PLAYERS

- NICKY **ANOSIKE**
- SEIMONE **AUGUSTUS**
- REBEKKAH **BRUNSON**
- QUANITRA HOLLINGSWORTH
- CHARDE **HOUSTON**
- ► HAMCHÉTOU **MAÏGA-BA**
- GABRIELA **MARGINEAN**
- NÚRIA **MARTÍNEZ**
- RASHANDA McCANTS
- LINDSAY **WHALEN**
- CANDICE **WIGGINS**
- MONICA WRIGHT
- FREE **AGENTS**

SECTIONS

- ADMINISTRATION
- **MEDIA**
- HISTORY
- RECORDS
- **PLAYOFFS**
- **PRESEASON**
- OPPONENTS
- WNBA

SEASON SUPERLATIVES

LYNX INDIVIDUAL HIGHS

Points	30	Seimone Augustus	vs. Los Angeles (6/10/09)
		Seimone Augustus	at Sacramento (6/16/09)
Field Goals Made	12	Seimone Augustus	vs. Los Angeles (6/10/09)
		Seimone Augustus	at Sacramento (6/16/09)
Field Goals Attempted	22	Seimone Augustus	vs. Los Angeles (6/10/09)
Field Goal Pct. (Min. 8 FGM)	.833	(10-12) Charde Houston	at Indiana (6/7/09)
		(10-12) Charde Houston	at San Antonio (7/12/09)
3-Pt Field Goals Made	5	(4x) MR: Roneeka Hodges	vs. Sacramento (8/28/09)
3-Pt Field Goals Attempted	11	Roneeka Hodges	vs. Sacramento (7/2/09)
		Candice Wiggins	at Los Angeles (8/19/09)
Free Throws Made	12	Nicky Anosike	vs. Washington (7/7/09) OT
		Nicky Anosike	at San Antonio (9/1/09) 20T
Free Throws Attempted	17	Nicky Anosike	vs. Washington (7/7/09) OT
Free Throw Pct. (Min. 8 FTM)	1.000	(10-10) Seimone Augustus	vs. Chicago (6/6/09)
Total Rebounds	16	Nicky Anosike	vs. Indiana (8/13/09)
Offensive Rebounds	6	Nicky Anosike	vs. Connecticut (8/7/09)
Defensive Rebounds	13	Nicky Anosike	vs. Indiana (8/13/09)
Assists	8	Nicky Anosike	vs. Chicago (6/6/09)
		Kelly Miller	vs. Phoenix (6/27/09)
Steals	7	Nicky Anosike	at Atlanta (6/30/09)
Turnovers	6	Seimone Augustus	vs. Los Angeles (6/10/09)
		Candice Wiggins	at Seattle (7/19/09)
Blocked Shots	5	Nicky Anosike	vs. Los Angeles (6/10/09)
Minutes Played	41:24	Candice Wiggins	at San Antonio (9/1/09) 20T

OPPONENTIN	DIVID	UALHIGHS ———	
Points	31	Iziane Castro Marques	at Atlanta (6/30/09)
Field Goals Made	13	Iziane Castro Marques	at Atlanta (6/30/09);
		Lisa Leslie	at Los Angeles (8/19/09)
Field Goals Attempted	24	Tina Thompson	vs. Los Angeles (7/28/09)
Field Goal Pct. (Min. 8 FGM)	.867	(13-15) Lisa Leslie	at Los Angeles (8/19/09)
3-Pt Field Goals Made	7	Diana Taurasi	at Phoenix (6/17/09)
3-Pt Field Goals Attempted	12	Becky Hammon	at San Antonio (7/12/09)
Free Throws Made	10	Shameka Christon	at New York (8/23/09)
Free Throws Attempted	11	(3x) MR: Lindsay Whalen	at Connecticut (8/22/09)
Free Throw Pct. (Min. 8 FTM)	1.000	(10-10) Shameka Christon	at New York (8/23/09)
Total Rebounds	14	(3x) MR: Courtney Paris	at Sacramento (9/13/09)
Offensive Rebounds	6	Chasity Melvin	vs. Washington (7/7/09) OT
		Sophia Young	at San Antonio (7/12/09)
Defensive Rebounds	10	(4x) MR: Nicole Powell	at Sacramento (9/13/09)
Assists	10	Sue Bird	at Seattle (6/19/09)
		Ticha Penicheiro	at Sacramento (9/13/09)
Steals	6	Lauren Jackson	at Seattle (6/19/09)
		Tamika Catchings	vs. Indiana (8/13/09)
Turnovers	9	DeLisha Milton-Jones	vs. Los Angeles (6/10/09)
Blocked Shots	4	Candace Parker	at Los Angeles (8/19/09)
Minutes Played	44.44	Becky Hammon	at San Antonio (9/1/09) 20T

LYNX HIGHS

Points, Game	109	vs. Phoenix (6/27/09)	61	(2x) MR: at Los Angeles (9/11/09)
Points, 1st Half	64	vs. Sacramento (8/28/09)	22	vs. Los Angeles (7/28/09)
Points, 2nd Half	55	vs. Phoenix (6/27/09)	28	(2x) MR: at New York (8/23/09)
Points, 1st Qtr	34	at Indiana (6/7/09)	7	at San Antonio (9/1/09)
Points, 2nd Qtr	35	vs. Chicago (6/6/09)	9	(2x) MR: at New York (8/23/09)
Points, 3rd Qtr	31	vs. Phoenix (6/27/09)	9	at Los Angeles (8/19/09)
Points, 4th Qtr	28	at Chicago (8/15/09)	9	(2x) MR: at Sacramento (9/13/09)
Points, Overtime	15	vs. Washington (7/7/09)	7	at San Antonio (9/1/09) 2nd
Field Goals Made	37	vs. Phoenix (6/27/09)	17	at Seattle (6/19/09)
Field Goals Att	84	vs. Phoenix (6/27/09)	49	at Seattle (7/19/09)
Field Goal Pct	.632 (36-57)	at Indiana (6/7/09)	.266 (21-79)	at Sacramento (9/13/09)
3-Pt FG Made	16	vs. Sacramento (8/28/09)	2	at Los Angeles (9/11/09)
3-Pt FG Att	33	at Chicago (8/15/09)	12	(3x) MR: at Sacramento (6/16/09)
3-Pt FG Pct	.600(9-15)	vs. Los Angeles (6/10/09)	.100 (2-20)	at Los Angeles (9/11/09)
Free Throws Made	31	(2x) MR: vs. Phoenix (8/1/09)	5	vs. New York (6/23/09)
Free Throws Att	42	vs. Washington (7/7/09) OT	8	vs. New York (6/23/09)
Free Throw Pct	1.000 (13-13)at San Antonio (7/12/09)	.522 (12-23)	vs. Los Angeles (6/10/09)
Total Rebounds	45	vs. Connecticut (8/7/09)	22	vs. Sacramento (8/28/09)
Offensive Rebound	ds 18	at Sacramento (9/13/09)	4	(2x) MR: vs. Sacramento (8/28/09)
Defensive Reboun	ds 31	(2x) MR: vs. Connecticut (8/7/09)	16	at New York (8/23/09)
Assists	25	vs. Phoenix (6/27/09)	7	vs. San Antonio (7/10/09)
Steals	17	at Atlanta (6/30/09)	2	at Detroit (7/31/09)
Turnovers	21	(5x) MR: at Seattle (7/19/09)	8	(2x) MR: vs. Phoenix (6/27/09)
Blocked Shots	7	(3x) MR: at Phoenix (6/17/09)	0	(2x) MR: at Los Angeles (9/11/09)
Personal Fouls	29	at Seattle (6/19/09)	11	at Los Angeles (8/19/09)

LYNX LOWS

OPPONENT LOWS

(9/1/09)

(7/28/09)

(9/1/09) 2nd

(7/7/09) OT 8/28/09)

(8/7/09)

(9/1/09) 20T

OPPONENT HIGHS

ints, Game	104	at Phoenix (6/17/09)	57	vs. New York (6/23/09)
ints, 1st Half	55	at Seattle (6/19/09)	27	vs. New York (6/23/09)
ints, 2nd Half	54	at Connecticut (8/22/09)	30	(2x) MR: at San Antonio (9/1/09)
ints, 1st Qtr	31	at Seattle (6/19/09)	5	vs. Seattle (9/5/09)
ints, 2nd Qtr	29	vs. Phoenix (8/1/09)	14	(3x) MR: vs. Los Angeles (7/28/09
ints, 3rd Qtr	34	at Phoenix (7/22/09)	13	vs. New York (6/23/09)
ints, 4th Qtr	30	at Connecticut (8/22/09)	9	vs. Seattle (9/5/09)
ints, Overtime	13	vs. Washington (7/7/09)	9	(2x) MR: at San Antonio (9/1/09)
eld Goals Made	37	(2x) MR: at Sacramento (9/13/09)	20	vs. New York (6/23/09)
eld Goals Att	81	at Phoenix (6/17/09)	52	(2x) MR: at New York (8/23/09)
eld Goal Pct	.565 (35-62)	vs. Seattle (6/12/09)	.343	(23-67) vs. Phoenix (6/27/09)
Pt FG Made	13	vs. San Antonio (8/9/09)	2	(4x) MR: vs. Seattle (9/5/09)
Pt FG Att	33	vs. San Antonio (8/9/09)	7	(2x) MR: vs. Washington (7/7/09)
Pt FG Pct	.778 (7-9)	vs. Atlanta (7/15/09)	.182	(2-11) vs. Sacramento (8/28/09)
Made	30	(2x) MR: vs. Phoenix (6/27/09)	6	vs. San Antonio (7/10/09)
ee Throws Att	38	at Seattle (6/19/09)	8	vs. San Antonio (7/10/09)
ee Throw Pct	.950 (19-20)	at Phoenix (7/22/09)	.545	(12-22) vs. Connecticut (8/7/09)
al Rebounds	51	at Sacramento (9/13/09)	20	vs. Chicago (6/6/09)
ensive Reboun	ids 16	(2x) MR: vs. Washington (7/7/09) OT	3	at San Antonio (9/1/09) 20T
fensive Rebour	nds 36	at Sacramento (9/13/09)	14	at San Antonio (7/12/09)
sists	26	at Los Angeles (8/19/09)	7	vs. New York (6/23/09)
eals	14	at Seattle (6/19/09)	3	(2x) MR: at San Antonio (9/1/09)
rnovers	28	vs. Phoenix (8/1/09)	6	vs. Connecticut (8/7/09)
ocked Shots	10	vs. Phoenix (6/27/09)	1	(3x) MR: at New York (8/23/09)
rsonal Fouls	36	(2x) MR: vs. Phoenix (8/1/09)	312	at San Antonio (7/12/09)



- SCHEDULE
- TABLE OF CONTENTS
- **2010 ROSTER**

PLAYERS

- NICKY **ANOSIKE**
- SEIMONE AUGUSTUS
- REBEKKAH **BRUNSON**
- QUANITRA Hollingsworth
- CHARDE **HOUSTON**
- **▶** HAMCHÉTOU **MAÏGA-BA**
- **▼** GABRIELA **MARGINEAN**
- NÚRIA **MARTÍNEZ**
- RASHANDA McCANTS
- LINDSAY WHALEN
- CANDICE WIGGINS
- MONICA WRIGHT
- FREE AGENTS

SECTIONS

- ADMINISTRATION
- **MEDIA**
- ▼ 2009 RECAI
- HISTORY
- **▼** RECORDS
- **PLAYOFFS**
- **PRESEASON**
- OPPONENTS
- **WNBA**
- COMMUNITY

SEASONSUMMARY

IUNE (7-3, 7-3)

The Lynx opened their 11th season with an 11-player roster after a long and busy off-season. The opening day roster included 11 players, just four of which returned from the 2008 season. The Lynx brought in defense specialist LaToya Pringle and veteran guards Roneeka Hodges and Kelly Miller to compliment a strong draft that included three of the first fifteen picks. Renee Montgomery (4th overall) went first to the Lynx followed by Quanitra Hollingsworth (9th overall) and Rashanda McCants (2nd round, 15th overall). The Lynx opened their 2009 (June 6) season routing the Chicago Sky 102-85 at home, improving to 7-4 all-time on opening day. Seimone Augustus led all scorers with 23 points. The 102 points scored was only the second time in team history the Lynx had scored 100 or more points in a game. Charde Houston scored 23 points the following night (June 7), as the Lynx moved to 2-0, defeating the Indiana Fever 96-74 at Conseco Fieldhouse. The 198 points scored on consecutive night was a franchise record for most points scored on back-to-back nights. Three nights later, the Lynx improved to 3-0 for the second consecutive season, topping the Los Angeles Sparks 87-76 at Target Center, Augustus led all scorers with 30 points. The Lynx would suffer their first loss of the season to the Seattle Storm on June 12. The Storm went on a 10-0 run in the first quarter and never looked back as Lauren Jackson recorded a double-double with 18 points and 11 rebounds in the Storm's 88-71 win. For her efforts through the first week of the season, Augustus was named the Western Conference Player of the Week for games played from June 6 to June 14. The following week the Lynx went west for their first extended road trip of the season, which featured stops in Sacramento, Phoenix and Seattle. The Lynx outlasted the Monarchs 86-83 on June 16. The victory included 18 lead changes. Five Monarchs scored in double figure points but it wasn't enough for Augustus who matched her season high with 30 points on 12-of-18 (.667 FG%) shooting. The season would take a turn for the worse the following night (June 17) however when Augustus, Minnesota's leading scorer and MVP candidate, went down with a torn ACL in a 104-80 loss to the Phoenix Mercury. The Seattle Storm handed the Lynx their second straight loss two days later (June 19) 90-62. Lauren Jackson made her presence felt again recording 26 points and six steals. The Lynx returned home four days later to beat the New York Liberty 69-57 behind Candice Wiggins' 25 points. Nicky Anosike also recorded her 100th career steal in her 42nd career game, making her the fifth fastest player in league history to record 100 career steals. The Lynx would get revenge on Phoenix later that week (June 27) as they routed the Mercury 109-80 scoring 28 points on 19 Mercury turnovers. Wiggins led the Lynx with 22 points, and would be named Western Conference Player of the Week for her efforts. The Lynx closed out the month of June in Atlanta (June 30) on national television (ESPN2. The Lynx, behind double-doubles recorded by both Nicky Anosike (20 points, ten rebounds, and eight steals) and Charde Houston (18 points and 10 rebounds), cruised to a 91-85 victory to improve to 7-3 on the season.

JULY (3-7, 10-10)

The Lynx started July on the wrong foot, losing to the last-place Sacramento Monarchs at home, 74-68 (July 2). The Lynx would rebound quickly the following week (July 7) in a thrilling 96-94 overtime victory over the Washington Mystics. Lynx center Nicky Anosike recotrded a career-high 24 points. Next up for the Lynx was a home-and-home matchup with the San Antonio Silver Stars. In the first contest, the Silver Stars held the Lynx to a season low in scoring en route to claiming a 77-61 victory. The Lynx got revenge two days later back in San Antonio, defeating the Silver Stars 83-76 behind Charde Houston's career-high 26 points. The Lynx came home to play their annual day game against the Atlanta Dream on July 15. Charde Houston recorded her second double-double of the season (15 points, 12 rebounds), but the Dream would outlast the Lynx 91-77 led by Chamique Holdsclaw's 28 points. Four night's later, the Seattle Storm used a late fourth-quarter rally to slip past the Lynx at KeyArena, 72-69. Nicky Ansolike added another double-double (12 points, 11 rebounds) in defeat. With the loss, Minnesota dropped to 9-6. The Lynx finished the first half of the season on a strong note three days later in Phoenix, edging the Mercury 99-86 (July 22). Five Lynx players scored in double-figures, including newly-acquired Tasha Humphrey (17 points). The Lynx kept busy during the All-Star break as well this season. While second year players Charde Houston and Nicky Anosike were representing the Lynx in the All-Star game, the front office was busy making more moves bringing in Spanish veteran Anna Montaðana (Lynx waived LaToya Pringle to make roster space for Montaðana). The Lynx returned home to welcome the Los Angeles Sparks to begin the second half of the season. Both teams struggled throughout the game, until Tina Thompson found her shot, scoring 15 of her 30 points in the fourth quarter as the Sparks went on to win 76-70. Minnesota would close out July in Detroit (July 31), taking on the defending WNBA Champions. Five Lynx pl

AUGUST (2-8, 12-17)

The Lynx began August at home, facing off against the Phoenix Mercury (August 1). The Mercury jumped out early and never looked back, beating the Lynx 87-74 to stretch the Lynx's losing streak to a season-high three games. Six days later, Connecticut and Lindsay Whalen paid a visit to Target Center. The Sun took an early lead, but the Lynx rallied behind Nicky Anosike and Charde Houston to claim a 95-88 victory. For the second time this season Anosike (19 points, 12 rebounds) and Houston (16 points, 10 rebounds) both recorded double-doubles; it's the fifth time in franchise history two Lynx teammates recorded double-doubles in the same game. Two nights (August 9) later the San Antonio Silver Stars came back to Target Center, trailing the Lynx by 1.5 games for third in the Western Conference standings. The Lynx trailed by as much as 17 in the second half before going on a late game run, tying the game on Nicky Anosike's first career three-pointer with 20 seconds to play. The Silver Stars were able to come away with the win 89-87 after Ann Wauters made the game-winning basket as time expired. Anosike led the Lynx that night with 24 points. The Lynx finished their four-game home stretch against the Eastern Conference leaders, the Indiana Fever (August 13). The Fever went on an 18-2 run in the fourth quarter to run away with a 91-81 win. Candice Wiggins led the Lynx with 23 points and Nicky Anosike hauled in a franchise record 16 rebounds. The Lynx hit the road (August 15) for the first time all month to take on the Chicago Sky. Roneeka Hodges scored 25 points shooting 5-10 (.500 F6%) from outside, but it wasn't enough as the Lynx dropped their third straight, 79-76. Minnesota made their first trip to Los Angeles to take on a rejuvenated Sparks team (August 19). The Lynx were able to keep up with the Sparks in the first half, but Lisa Leslie would make her presence felt as Los Angeles outscored the Lynx 25-9 in the third quarter. The Sparks would walk away with a 78-63 victory behind Leslie's season-high 28 points.

back-to-back series of the season. Once again the Lynx jumped out to an early lead scoring 30 points in the first quarter, but could only muscle up 20 points in the second and third quarter combined as the Liberty went on to win 80-67. The Lynx returned home August 28, posting a franchise- and all-time WNBA-high 64 points in the first half of a 100-95 win over the Sacramento Monarchs. The win snapped a six game losing streak. The Lynx closed out August with a trip to Washington. The Lynx held a four-point lead at halftime but couldn't fight back after being outscored 33-16 in the third quarter. The Mystics would go on to win 81-75.

SEPTEMBER (2-3, 14-20)

September began with a crucial game in San Antonio (September 1). The two teams came in to the game tied for the fourth and final playoff in the West, both sitting at 12-17. Both Nicky Anosike and Charde Houston recorded double-doubles, but it wasn't enough as Becky Hammon scored 29 for the Silver Stars to lift them to an 84-82 double-overtime win. Playing without All-Star center Nicky Anosike, the Lynx returned home to host the Seattle Storm (September 5). After allowing a franchise-low five points in the first quarter, the Lynx fell behind in the fourth, only to outscore the Strom 20-9 in the fourth quarter to win 76-68. The playoff hunt continued September 9 as the Lynx hosted the Detroit Shock who came in winning seven of their previous eight games. The Lynx were out-rebounded 43-27 by a physical Detroit team, but would rally behind its bench to win their third straight home game, 75-72. Rookies Rashanda McCants, Renee Montgomery, and Anna Montanana led the Lynx with 12 points each of the bench. Needing to win their two reminaing regular season contests, the Lynx traveled to Los Angeles on September 11 to play the Sparks in Lisa Leslie's final home regular season game. The Sparks jumped on the Lynx quickly and would never look back as they led the entire game, eventually claiming a 90-61 win, which eliminated the Lynx from the playoffs. Two nights later in Sacramento, Charde Houston led the Lynx with 18 points and six rebounds, but it wasn't enough to slow down Nicole Powell as she scored 29 points and grabbed 10 rebounds as the Monarchs won 88-66.





HISTORY

2010 Minnesota Lynx Media Guide





SCHEDULE TABLE OF CONTENTS 2010 ROSTER PLAYERS ADMINISTRATION MEDIA 2009 RECAP HISTORY RECORDS PLAYOFFS PRESEASON OPPONENTS WNBA COMMUNITY



- SCHEDULE
- TABLE OF CONTENTS
- **2010 ROSTER**

PLAYERS

- NICKY **ANOSIKE**
- SEIMONE **AUGUSTUS**
- ▼ REBEKKAH **BRUNSON**
- P QUANITRA HOLLINGSWORTH
- CHARDE **HOUSTON**
- ▼ HAMCHÉTOU MAÏGA-BA
- **▼** GABRIELA **MARGINEAN**
- NÚRIA **MARTÍNEZ**
- ▼ RASHANDA McCANTS
- LINDSAY WHALEN
- CANDICE WIGGINS
- MONICA WRIGHT
- FREE **AGENTS**

SECTIONS

- ADMINISTRATION
- **MEDIA**
- **7** 2009 RECAP
- I HISTOR'
- **F** RECORDS
- **PLAYOFFS**
- PRESEASON
- OPPONENTS
- **MNBA**
- COMMUNITY

TEAM ROSTER

2008



No.	Player	Pos	Ht	Wt	Birthdate	College	Yrs
21	Nicky Anosike	F/C	6-2	210	02/27/1986	Tennessee	R
33	Seimone Augustus	G	6-0	179	04/30/1984	LSU	2
30	Anna DeForge	G	5-10	160	04/14/1976	Nebraska	6
10	Lindsey Harding	G	5-8	139	06/12/1984	Duke	1
55	Vanessa Hayden-Johnson	С	6-4	240	06/05/1982	Florida	3
20	Charde Houston	F	5-11	190	04/10/1986	Connecticut	R
34	Navonda Moore	G	5-9	150	11/04/1984	Alabama	1
3	Nicole Ohlde	F/C	6-5	190	03/13/1982	Kansas State	4
45	Noelle Quinn	G	6-0	172	01/03/1985	UCLA	1
52	Kristen Rasmussen	F	6-4	172	11/01/1978	Michigan State	8
32	LaToya Thomas	F	6-2	175	07/06/1981	Mississippi State	5
11	Candice Wiggins	G	5-11	150	02/14/1987	Stanford	R

Head Coach: Don Zierden (Mount Senario)

Assistant Coaches: Jennifer Gillom (Missisppi), Julie Plank (Ohio State), Ed Prohofsky (Minnesota)

Trainer: Chuck Barta (Wisconsin-La Crosse)

Strength Coach: Tom Conroy

2008 Starting Lineups

Game #s	Forward	Forward	Center	Guard	Guard	Rec
1-14, 16-23	Augustus	Ohlde	Anosike	DeForge	Quinn	11-11
15	Quinn	Ohlde	Anosike	DeForge	Wiggins	0-1
24-32	Augustus	Ohlde	Anosike	DeForge	Harding	4-5
33-34	Quinn	Ohlde	Anosike	DeForge	Harding	1-1

2008 Day-By-Day

Date	Орр	Result	Hm	Rd	TotaL	Hi Scoring	Hi Rebounds	Hi Assists	Opponent	Att.
May 18	DET	W 84-70	1-0	0-0	1-0	Houston-21	3 players - 4	Ohlde-5	K. Smith-17	9,972
May 27	@HOU	W 98-92(0T)	1-0	1-0	2-0	Augustus-25	Augustus-9	2 players - 4	Thompson-20	7,261
May 29	@CHI	W 75-69	1-0	2-0	3-0	Augustus-19	Augustus-9	Wiggins-4	Fowles-16	3,014
May 31	PH0	W 94-83	2-0	2-0	4-0	Augustus-22	Houston-13	Wiggins-12	Pondexter-31	6,914
Jun 3	@ATL	W 85-81	2-0	3-0	5-0	Wiggins-22	Anosike-12	2 players- 4	Lennox-28	5,844
Jun 6	@CON	L 77-78	2-0	3-1	5-1	Augustus-22	Houston-9	Augustus-6	Jones-25	6,327
Jun 8	SA	W 90-78	3-0	3-1	6-1	Augustus-18	Anosike-8	2 players - 5	Wauters-24	5,020
Jun 10	CON	L 66-75	3-1	3-1	6-2	Wiggins-22	Anosike-9	Augustus-10	Jones-20	7,186
Jun 12	SAC	L 78-82	3-2	3-1	6-3	Augustus-21	Anosike-11	Wiggins-5	2 players - 18	4,875
Jun 14	@NY	L 76-77	3-2	3-2	6-4	Wiggins-26	Houston-8	Wiggins-3	2 players - 13	7,452
Jun 20	@DETL	93-98(OT)	3-2	3-3	6-5	Augustus-26	Ohlde-10	Wiggins-5	Nolan-44	8,916
Jun 21	HOU	L 65-72	3-3	3-3	6-6	Wiggins-24	Anosike-7	Wiggins-4	Thompson-18	5,865
Jun 24	NY	W 91-69	4-3	3-3	7-6	Augustus-21	2 players - 6	Augustus-9	Christon-20	6,280
Jun 26	SAC	W 80-76	5-3	3-3	8-6	Augustus-23	Augustus-6	Wiggins-6	Powell-20	5,722
Jun 28	@SA	L 65-73	5-3	3-4	8-7	Anosike-16	Rasmussen-11	Harding-5	Young-20	7,513
Jul 1	CHI	L 71-73	5-4	3-4	8-8	Wiggins-17	Wiggins-6	Quinn-6	Dupree-26	4,765
Jul 3	@LA	W 88-70	5-4	4-4	9-8	Augustus-29	Anosike-10	Quinn-5	Leslie-26	8,587
Jul 5	@SEA	L 71-96	5-4	4-5	9-9	Anosike-15	Anosike-5	Ohlde-5	Jackson-34	7,553
Jul 9	ATL	L 67-73	5-5	4-5	9-10	Augustus-17	Anosike-8	Quinn-8	Lennox-24	5,893
Jul 12	HOU	W 85-71	6-5	4-5	10-10	Augustus-27	Anosike-10	2 players - 4	Snow-14	6,495
Jul 17	@HOU	L 88-96	6-5	4-6	10-11	Wiggins-27	Anosike-6	Harding-7	Thompson-25	7,261
Jul 19	@SA	W 87-74	6-5	5-6	11-11	Augustus-30	Ohlde-7	Harding-2	Hammon-24	8,614
Jul 22	SEA	L 73-76	6-6	5-6	11-12	Houston-16	2 players - 6	Wiggins-6	Bird-22	12,276
Jul 24	@IND	W 84-80(OT)	6-6	6-6	12-12	Augustus-25	Anosike-10	2 players - 3	2 players - 17	6,010
Jul 25	SA	W 78-68	7-6	6-6	13-12	Augustus-20	2 players - 8	Augustus-4	Young-21	7,247
Jul 27	LA	L 84-92(0T)	7-7	6-6	13-13	Augustus-29	Thomas-7	Harding-8	2 players - 23	9,433
Aug 30	WAS	W 92-78	8-7	6-6	14-13	Wiggins-22	Hayden-9	Harding-5	Beard-27	6,980
Sep 1	@LA	L 58-82	8-7	6-7	14-14	Augustus-13	Anosike-7	Wiggins-4	Parker-24	9,072
Sep 3	@PHO	L 96-103	8-7	6-8	14-15	Augustus-27	Anosike-15	2 players - 3	Taurasi-32	7,722
Sep 6	@SEA	L 88-96	8-7	6-9	14-16	Augustus-26	Anosike-7	Harding-10	Bird-23	9,339
Sep 7	@SA	L 71-78	8-7	6-10	14-17	Houston-19	Anosike-10	2 players - 4	Powell-22	7,999
Sep 9	IND	W 86-76	9-7	6-10	15-17	Houston-18	2 players - 5	Quinn-6	White-21	6,706
Sep 12	PHC	L 87-96	9-8	6-10	15-18	Harding-20	Houston-9	2 players - 4	Taurasi-31	8,343
Sep 14	@WAS	W 96-70	9-8	7-10	16-18	Houston-18	Anosike-8	Quinn-7	Beard-17	10,438

	KE	CUP	שו		TUIVI	IE	ĸ	UAD		UI			CAIVI	AILAIA	inu a	LUGI	וע סו	KEAN.).										
OVERALL		16-2	28		9.	-8		7-10		2-2				0	VERA	LL				HOI	ME					ROAD			
EASTERN		8	-6		4-	.3		4-3		1-1				V	/in-1					Los	s-1					Win-1			
WESTERN		8-:			5-			3-7		1-1		L	ong:		/in-5					Win						Win-3			
			_		·	•		٠.					0.1.6.		0							s-5 L	nss-4						
															la	st:								Vac 0	16-70	Win: 09/	na a	NUS ST	6760
															Lu	JL.										Loss: 09/			
																					LUGG	3. 03/	12 10.	1110	01 31	2000.007	LZEVON	TOTAL ED	100
MONTH		W/					DEFE	NSE			vs. ()PP		но	MEA	TENE	ANCE												
May		4-0						16-				+ 7-1	2		Gam		AITOL												
June		4-7						0-5				< 9-6			9,972														
July		5-6						ENSI			.000	- 5 0			057 A														
Aug.		1-0						13-							,276		7												
Sept.		2-5						3-0						12	,210	High													
эсрі.		2-0					101	3-0																					
MARGINS	1	. 2	3	4	5	6	7	8	9	10	11	12	13	14	15	16	17	18	19	20	21	22	23	24	25	26 27	28	29	30+
WON BY:				3		2				2	1	1	1	3				1				1				1			
LOST BY:	2	1	1	1	1	1	3	4	2															1	1				
At Start 0	f:			0١	/ER/	\LL				HOME			RO	AD			FG%		OV	ERALI			HO	ME		ROAD			
2nd Qtr	Ahead	:			10	0-5				7-1	l		3	-4			44%			4-16	3		3	3-8		1-8			
	Behind	1:			6-	12				2-7	7		4	-5		45	49%			8-1	1		4	4-0		4-1			
	Tied:				(0-1				0-0)		0	-1		50-	54%			3-1				2-0		1-1			
3rd Qtr	Ahead				12	2-4				9-3	3		3	-1		55-	-59%			1-0)		(0-0		1-0			
(Behino					12				0-4				-8			60%			0-0				0-0		0-0			
	Tied					1-2				0-1				-1															
4th Qtr	Ahead					1-2				9-2				-0															
	Behino					15				0-5				10															
	T									0 0																			



- SCHEDULE
- TABLE OF CONTENTS
- **2010 ROSTER**

PLAYERS

- NICKY **ANOSIKE**
- SEIMONE **AUGUSTUS**
- REBEKKAH **BRUNSON**
- **V** QUANITRA **HOLLINGSWORTH**
- CHARDE **HOUSTON**
- **MAÏGA-BA**
- ▼ GABRIELA **MARGINEAN**
- NÚRIA **MARTÍNEZ**
- ▼ RASHANDA McCANTS
- LINDSAY WHALEN
- CANDICE WIGGINS
- MONICA WRIGHT
- FREE **AGENTS**

SECTIONS

- ADMINISTRATION
- **MEDIA**
- ▼ 2009 RECAP
- **F** RECORDS
- **PLAYOFFS**
- PRESEASON
- OPPONENTS
- **WNBA**
- COMMUNITY

TEAMSTATISTICS

20	08 OF	FE	N	SI	VE	G/	M	ΕВ	Y	GA	ME S	5T/	ATIS	TIC	S							
Date	Opponent	W	L G	Min	FG	FGA	Pct	FG	FGA	Pct	FT	FTA	Pct	Off	Def	Tot	Ast	PF	Stl	TO	Blk	Pts
M18	DETROIT	W	1	200	32	66	.485	3	11	.273	17	23	.739	6	20	26	20	30	12	12	4	84
M27	@ Houston	W	1	225	35	75	.467	5	12	.417	23	29	.793	14	23	37	17	21	10	12	10	98
M29	@ Chicago	W	1	200	30	63	.476	5	8	.625	10	14	.714	9	30	39	16	24	6	14	6	75
M31	PHOENIX	W	1	200	29	66	.439	3	9	.333	33	40	.825	13	27	40	24	22	8	15	6	94
Jn3	@ Atlanta	W	1	200	31	64	.484	3	14	.214	20	24	.833	12	16	28	17	18	8	18	2	85
Jn6	@ Connecticut	L	1	200	31	75	.413	2	11	.182	13	19	.684	13	22	35	17	23	11	11	3	77
Jn8	SAN ANTONIO	W	1	200	29	61	.475	4	16	.250	28	32	.875	8	24	32	23	24	8	11	2	90
Jn10	CONNECTICUT	L	1	200	25	75	.333	3	8	.375	13	20	.650	9	26	35	18	20	8	9	8	66
Jn12	SACRAMENTO	L	1	200	27	61	.443	4	12	.333	20	27	.741	12	21	33	17	27	6	21	6	78
Jn14	@ NewYork	L	1	200	28	64	.438	6	14	.429	14	16	.875	6	19	25	7	14	11	11	3	76
Jn20	@ Detroit	L	1	225	32	77	.416	0	6	.000	29	42	.690	18	24	42	18	36	6	16	2	93
Jn21	HOUSTON	L	1	200	19	69	.275	3	18	.167	24	36	.667	15	17	32	11	22	7	17	4	65
Jn24	NEW YORK	W	1	200	32	63	.508	4	9	.444	23	29	.793	8	25	33	24	24	11	13	3	91
Jn26	SACRAMENTO	W	1	200	31	69	.449	3	11	.273	15	17	.882	6	23	29	18	23	9	13	4	80
Jn28	@ San Antonio	L	1	200	26	71	.366	3	17	.176	10	13	.769	15	28	43	10	18	8	15	3	65
Jy1	CHICAGO	L	1	200	26	66	.394	2	4	.500	17	25	.680	11	21	32	13	18	10	11	4	71
Jy3	@ Los Angeles	W	1	200	31	62	.500	5	14	.357	21	25	.840	9	26	35	16	20	8	15	4	88
Jy5	@ Seattle	L	1	200	23	55	.418	3	5	.600	22	31	.710	7	16	23	15	23	8	13	4	71
Jy9	ATLANTA	L	1	200	23	63	.365	4	10	.400	17	27	.630	8	25	33	17	19	9	11	4	67
Jy12	HOUSTON	W	1	200	31	67	.463	10	20	.500	13	18	.722	9	24	33	22	21	11	13	3	85
Jy17	@ Houston	L	1	200	34	70	.486	7	15	.467	13	18	.722	11	17	28	18	25	6	13	4	88
Jy19	@ San Antonio	W	1		31	68	.456	2	7	.286	23	27	.852	8	28	36	6	18	8	13	1	87
Jy22	SEATTLE	L	1		27	77	.351	3	9	.333	16	18	.889	12	21	33	21	18	10	12	2	73
jy24	@ Indiana	W	1		26	61	.426	1	4	.250	31	36	.861	12	28	40	10	19	13	18	5	84
Jy25	SAN ANTONIO	W	1	200	29	64	.453	6	16	.375	14	18	.778	13	23	36	16	18	12	14	1	78
Jy27	LOS ANGELES	L	1	225	29	70	.414	3	13	.231	23	27	.852	10	27	37	17	26	10	17	4	84
A30	WASHINGTON	W	1		29	65	.446	6	16	.375	28	37	.757	11	27	38	14	29	9	12	4	92
S1	@ Los Angeles	L	1		23	70	.329	1	12	.083	11	15	.733	8	21	29	14	20	9	13	1	58
S3	@ Phoenix	L	1		31	84	.369	5	27	.185	29	41	.707	17	18	35	13	29	10	13	1	96
S6	@ Seattle	L	1	200	36	71	.507	6	11	.545	10	16	.625	9	20	29	20	26	10	16	2	88
S7	@ Sacramento	L	1	200	29	65	.446	1	11	.091	12	18	.667	11	17	28	14	19	13	21	6	71
S9	INDIANA	W	1	200	31	60	.517	3	8	.375	21	26	.808	5	24	29	17	16	10	17	4	86
S12	PHOENIX	L	1	200	30	83	.361	6	20	.300	21	31	.677	11	32	43	16	20	6	10	5	87
S14	@ Washington	W	1	200	35	63	.556	8	15	.533	18	29	.621	7	32	39	21	21	8	12	6	96
	n Totals		-	6900	9742		.439	161		.331	612	809	.756	350	862		87	748	248	579		2721
Seaso	n Averages			202.9	28.6	65.3		4.7	14.3		18.0	23.8		10.3	25.4	35.6	17.3	22.0	7.3	17.0	4.1	80.0

Date	OpponentW/L	G	Min	FG	FGA	Pct	FG	FGA	Pct	FT	FTA	Pct	Of	Def	Tot	Ast	PF	Stl	TO	Blk	Pts
M18	DETROIT W	1	200	23	56	.411	2	10	.200	22	32	.688	g	24	33	19	24	5	23	4	70
M27	@ Houston W	1	225	33	74	.446	7	18	.389	19	23	.826	13	24	37	21	27	8	17	5	92
M29	@ Chicago W	1	200	24	62	.387	3	7	.429	18	29	.621	11	21	32	14	16	7	11	6	69
M31	PHOENIX W	1	200	33	79	.418	3	20	.150	14	20	.700	14	22	36	13	26	6	18	8	83
Jn3	@ Atlanta W	1	200	33	66	.500	6	14	.429	9	10	.900	9	19	28	21	18	11	20	4	81
Jn6	@ Connecticut L	1	200	31	69	.449	1	14	.071	15	24	.625	14	28	42	20	17	3	20	2	78
Jn8	SAN ANTONIO W	1	200	24	56	.429	6	16	.375	24	28	.857	9	21	30	20	23	7	18	3	78
Jn10	CONNECTICUT L	1	200	25	62	.403	6	17	.353	19	21	.905	6	37	43	14	14	5	19	4	75
Jn12	SACRAMENTO L	1	200	25	61	.410	5	12	.417	27	33	.818	14	21	35	14	28	16	17	4	82
Jn14	@ New York L	1	200	29	60	.483	8	16	.500	11	14	.786	9	24	33	17	13	5	18	2	77
Jn20	@ Detroit L	1	225	29	71	.408	6	16	.375	34	41	.829	15	29	44	16	34	4	17	6	98
Jn21	HOUSTON L	1	200	24	60	.400	5	14	.357	19	22	.864	7	29	36	11	27	9	21	8	72
Jn24	NEW YORK W	1	200	22	59	.373	8	16	.500	17	25	.680	9		30	14	23	8	19	0	69
Jn26	SACRAMENTO W	1	200	26	65	.400	6	14	.429	18	23	.783	13		34	15	20	8	16	2	76
Jn28	@ San Antonio L	1	200	30	65	.462	2	9	.222	11	17	.647	5		29	23	12	8	10	5	73
Jy1	CHICAGO L	1	200	28	63	.444	3	7	.429	14	23	.609	13		37	19	20	5	16	8	73
Jy3	@ Los Angeles W	1	200	25	68	.368	3	20	.150	17	20	.850	15		34	18	21	4	15	3	70
Jy5	@ Seattle L	1	200	38	66	.576	8		.421	12		.800	7	27	34	26	23	4	15	3	96
Jy9	ATLANTA L	1	200	31	69	.449		11	.182	9	18	.500	11		43	11	21	8	15	4	73
Jy12	HOUSTON W	1	200	27	63	.429	3	8	.375	14		.636	9	-	36	17	23	6	17	4	71
Jy17	@ Houston L	1	200	34	70	.486	4	-	.333	24		.960	15		40	19	18	8	13	0	96
Jy19	@ San Antonio W	1	200	26	65	.400	5	18	.278	17	21	.810	7	25	32	15	21	7	17	3	74
Jy22	SEATTLE L	1	200	28	61	.459	4		.400	16	-	.842	10		39	13	18	7	20	5	76
Jy24	@ Indiana W	1	225	31	78	.397	7		.412	11	16	.688	14	_	35	24	27	10	18	6	80
Jy25	SAN ANTONIO W	1	200	23	58	.397	2	-	.167	20		.741	10	-	27	11	20	7	14	1	68
lv27	LOS ANGELES I	1	225	35	73	479	5	14	357	17	25	680	10	27	37	25	21	12	15	Δ	92

Date	OpponentW/L	G	Min	FG	FGA	Pct	FG F	GA	Pct	FT	FTA	Pct	Off	Def	Tot	Ast	PF	Stl	TO	Blk	Pts
A30	WASHINGTON W	1	200	27	65	.415	4	15	.267	20	32	.625	10	28	38	11	33	5	18	1	78
S1	@ Los Angeles L	1	200	30	64	.469	5	20	.250	17	22	.773	11	36	47	23	20	5	16	12	82
S3	@ Phoenix L	1	200	35	64	.547	6	13	.462	27	31	.871	3	30	33	18	32	5	20	7	103
S6	@ Seattle L	1	200	30	57	.526	3	8	.375	33	43	.767	8	21	29	19	18	10	12	4	96
S7	@ Sacramento L	1	200	29	64	.453	8	14	.571	12	12	1.000	12	26	38	18	21	12	27	2	78
S9	INDIANA W	1	200	28	67	.418	4	22	.182	16	18	.889	10	22	32	21	20	10	21	4	76
S12	PHOENIX L	1	200	32	78	.410	5	17	.294	27	37	.730	12	37	49	15	24	7	10	5	96
S14	@ Washington W	1	200	26	62	.419	6	16	.375	12	21	.571	6	24	30	12	25	6	16	1	70
Season	n Totals	34	6900	9742	220	.439	1614	186	.331	612	809	.756	350	862	1212	587	748	248	579	140	2721
Season	n Averages	2	202.9	28.66	55.3		4.71	4.3		18.0	23.8		10.3	25.4	35.6	17.3	22.0	7.3	17.0	4.1	80.0

2008 Final Statistics

				F	ield Go	als	3	-Point	FG	- 1	Free Thi	ows		Rebour	ıds								
PLAYER	G	GS	MIN	FG	FGA	PCT	FG	FGA	PCT	FT	FTA	PCT	OFF	DEF	TOT	AST	PF	DQ	STL	TO	BLK	PTS	AVG
Augustus	31	31	1042	233	496	.470	20	63	.317	105	118	.890	28	92	120	83	46	0	32	52	12	591	19.1
Wiggins	30	1	824	137	340	.403	37	121	.306	161	197	.817	39	58	97	90	113	5	54	57	7	472	15.7
Anosike	34	34	920	99	226	.438	0	1	.000	116	166	.699	78	153	231	45	125	2	75	42	43	314	9.2
Houston	33	0	581	116	236	.492	0	0		60	81	.741	27	95	122	28	70	0	30	55	13	292	8.8
DeForge	34	34	847	106	271	.391	47	129	.364	29	38	.763	24	79	103	59	52	0	27	31	5	288	8.5
Harding	24	11	591	51	139	.367	2	25	.080	50	72	.694	9	47	56	76	56	2	27	55	4	154	6.4
Ohlde	34	34	559	73	161	.453	0	0		51	65	.785	44	68	112	45	88	1	10	50	22	197	5.8
Hayden	30	0	304	65	146	.445	0	0		27	44	.614	42	63	105	12	82	2	14	26	14	157	5.2
Quinn	32	25	533	47	118	.398	10	32	.313	12	18	.667	12	57	69	81	33	0	21	46	2	116	3.6
Moore	16	0	125	15	47	.319	3	9	.333	15	27	.556	7	8	15	5	18	0	4	3	3	48	3.0
Thomas	13	0	147	19	38	.500	5	7	.714	4	9	.44	8	17	25	3	16	0	2	15	0	47	3.6
Rasmussen	31	0	393	27	72	.375	8	23	.348	17	23	.739	32	53	85	27	48	0	12	19	6	79	2.5
Zoll	6	0	30	2	8	.250	1	3	.33	5	6	.833	1	2	3	3	2	0	1	3	0	10	1.7
Murphy	2	0	5	1	5	.200	0	0		0	0		2	0	2	0	2	0	0	0	0	2	1.0
Smith	1	0	0	0	0		0	0		0	0		0	0	0	0	0	0	0	0	0	0	0.0
LYNX	34	-	6900	991	2302	.430	133	413	.322	652	864	.755	353	792	1145	557	751	12	309	472	131	2767	81.4
OPPONENTS	34	-	6900	974	220	.439	161	486	.331	612	809	.756	350	862	1212	587	748	8	248	579	140	2121	80.0

			۰	iiigio u	unic ing	2113					Aire	iugo i oi	duille				Juicoi II	P112 (0	000,1	nou m	3 000	July
PLA	YER	MIN	REB	AST	ST	TO	BL	PTS	MIN	REB	AST	STL	TO	BLK	PTS	F	FGA	FT	FTA	REB	AST	PTS
Aug	ustus	43	9	10	4	5	2	30	33.6	3.8	2.7	1.03	1.7	0.39	19.1	1	28	14	15	9T	10C	39
Wig	gins	37	8	12	6	4	1	27	27.5	3.2	3.0	1.80	1.9	0.23	15.7	9	18C	13C	17C	80	12C	27C
Ano	sike	37	15	5	6	3	4	20	27.1	6.8	1.3	2.21	1.2	1.26	9.2	8	17C	80	16C	15C	5C	20C
Hou	ıston	28	13	4	3	5	2	21	17.6	3.7	0.8	0.91	1.7	0.39	8.8	9	16C	5C	7C	13C	4C	21C
	orge	39	9	5	4	4	1	23	24.9	3.0	1.7	0.79	0.9	0.15	8.5	1:	. 25	8	10	9T	9	31
	ding	45	6	10	5	7	2	20	24.6	2.3	3.2	1.13	2.3	0.17	6.4		17	11C	14C	7	10C	20T
Ohlo	de	24	10	5	2	4	3	14	16.4	3.3	1.3	0.29	1.5	0.65	5.8			13	15	14	8	25
Hay	den	22	9	3	3	4	2	14	10.1	3.5	0.4	0.47	0.9	0.47	5.2			5	8	11	3T	18
Quir	nn	29	6	8	3	5	1	11	16.7	2.2	2.5	0.66	14	0.06	3.6	4	T8	6	8	7	14	11C
Mod	ore	17	4	4	1	1	1	11	7.8	0.9	0.3	0.25	0.2	0.19	3.0	4	110	6	8	5	4C	11C
Tho	mas	23	7	1	1	4	0	13	11.3	1.9	0.2	0.15	1.4	0.00	3.6	1:	. 21	10	10	13	5	26
Ras	mussen	28	11	3	2	3	2	10	12.7	2.7	0.9	0.39	0.6	0.19	2.5		12	11	12	14	6	19
Zoll		11	1	2	1	2	0	5	5.0	0.5	0.5	0.17	0.5	0.00	1.7	1	4C	20	20	10	20	5C
Mur	rphy	3	1	0	0	0	0	2	2.5	1.0	0.0	0.00	0.0	0.00	1.0		10	5	5	12	2	14
Smi	ith	0	0	0	0	0	0	0	0.0	0.0	0.0	0.00	0.0	0.00	0.0		14	4	4	6	6	18
LYN		225	43	24	13	21	10	98	202.9	33.7	16.4	9.09	13.9	3.85	81.4	3		37	45	49	30	114 106
	PONENTS	225	49	26	16	27	12	103	202.9	35.6	17.3	7.29	17.0	4.12	80.0	3	81	8T 83				



- SCHEDULE
- TABLE OF CONTENTS
- **7** 2010 ROSTER

PLAYERS

- NICKY **ANOSIKE**
- SEIMONE AUGUSTUS
- REBEKKAH **BRUNSON**
- P QUANITRA HOLLINGSWORTH
- CHARDE **HOUSTON**
- ▼ HAMCHÉTOU MAÏGA-BA
- **▼** GABRIELA **MARGINEAN**
- NÚRIA **MARTÍNEZ**
- ▼ RASHANDA McCANTS
- LINDSAY WHALEN
- CANDICE WIGGINS
- MONICA WRIGHT
- FREE **AGENTS**

SECTIONS

- ADMINISTRATION
- MEDIA
- **7** 2009 RECAP
- **I**HISTORY
- **F** RECORDS
- **PLAYOFFS**
- **PRESEASON**
- OPPONENTS
- OITOINL
- **WNBA**
- COMMUNITY

TEAM ROSTER

2007



No.	Player	Pos	Ht	Wt	Birthdate	College	Yrs
25	Svetlana Abrosimova	F	6-2	169	07/09/80	Connecticut '01	6
33	Seimone Augustus	G	6-0	179	04/30/84	Louisiana State '06	1
5	Megan Duffy	G	5-7	135	07/13/84	Notre Dame '06	1
10	Lindsey Harding	G	5-8	139	06/12/84	Duke '07	R
55	Vanessa Hayden*	C	6-4	240	06/05/82	Florida '04	3
23	Amber Jacobs	G	5-8	152	06/29/82	Boston College '04	3
44	Kristen Mann	F	6-2	185	08/10/83	UC Santa Barbara '05	2
34	Navonda Moore	G	5-8	145	11/04/84	Alabama '07	R
14	Eshaya Murphy	G	5-11	164	04/15/85	Southern California '07	R
3	Nicole Ohlde	F	6-5	195	03/12/82	Kansas State '04	3
45	Noelle Quinn	G	6-0	175	01/03/85	UCLA '07	R
20	Tamika Raymond	F	6-2	195	04/12/80	Connecticut '02	5
1	Kathrin Ress	F	6-4	208	06/26/85	Boston College '07	R
42	Tiffany Stansbury	F	6-3	183	01/16/83	North Carolina State '06	1
* – Mi	ssed entire 2007 season due	e to pregnanc	y				

Head Coach: Don Zierden (Mount Senario)

Assistant Coaches: Teresa Edwards (Georgia), Carolyn Jenkins (California-Berkeley), Ed Prohofsky (Minnesota)

Trainers: Chuck Barta (Wisconsin-La Crosse), Kristi Meyer (Minnesota)

Strength Coach: Tom Conroy

2007 Starting Lineups

Game #s	Forward	Forward	Center	Guard	Guard	Rec
1-2, 4-5	Ouinn	Mann	Ohlde	Harding	Augustus	0-4
3	Ouinn	Raymond	Ohlde	Harding	Augustus	0-1
6, 8, 10-19	Abrosimova	Mann	Ohlde	Harding	Augustus	5-7
7	Abrosimova	Ress	Ohlde	Harding	Augustus	0-1
9	Abrosimova	Raymond	Ohlde	Harding	Augustus	0-1
20	Abrosimova	Stansbury	Ohlde	Harding	Augustus	0-1
21-33	Abrosimova	Stansbury	Ohlde	Quinn	Augustus	4-9
34	Abrosimova	Mann	Ohlde	Quinn	Augustus	1-0

2007 Day-By-Day

Date	Орр		Result	Hm	Rd	Total	Hi Scoring	Hi Rebounds	Hi Assists	Opponent	Att.	
May 19	@IND	L	64-83	0-0	0-1	0-1	Augustus-16	Ohlde-9	Ohlde-2	White-17	9,210	
May 20	SAC	L	64-74	0-1	0-1	0-2	Augustus-28	Mann-5	Mann-3	Lawson-19	9,831	
May 22	@DET	L	75-85	0-1	0-2	0-3	Augustus-19	Harding-7	Harding-6	Nolan-21	7,421	
May 25	CHI	L	77-82	0-2	0-2	0-4	Augustus-31	Stansbury-13	Harding-9	Dupree-25	4,891	
May 29	IND	L	75-89	0-3	0-2	0-5	Augustus-23	Abrosimova-6	Harding-6	Catchings-21	6,238	
Jun 1	NY	L	60-70	0-4	0-2	0-6	Augustus-18	Murphy-12	Harding/Quinn/ Abrosimova-2	Kraayeveld-21	6,563	
Jun 3	@CHI	L	72-78	0-4	0-3	0-7	Augustus-23	Stansbury-11	Harding-5	Dupree-20	3,477	
Jun 5	@PHO	W	90-85	0-4	1-3	1-7	Augustus-22	Ohlde-13	Abrosimova/Harding/ Abrosimova-3	Ta. Smith-24	6,378	
Jun 8	@LA	L	87-90	0-4	1-4	1-8	Augustus-28	Abrosimova-6	Abrosimova/Harding/ Abrosimova-6	McWilliams-Frank-2	8,962	
Jun 9	@SEA	L	76-90	0-4	1-5	1-9	Abrosimova-15	Augustus-6	4 Tied with-3	Jackson-30	8,105	
Jun 13	CON	W	77-73(OT)	1-4	1-5	2-9	Augustus-28	Ohlde-8	Abrosimova-6	Jones-22	9,382	
Jun 16	LA	W	83-58	2-4	1-5	3-9	Mann-16	Abrosimova/Harding/ Ress-5	Abrosimova-6	L. Thomas-13	5,801	
Jun 20	@SAN	L	73-80	2-4	1-6	3-10	Augustus-27	Mann/Ohlde-7	Harding-4	Young-24	4,070	
Jun 22	SEA	W	78-76	3-4	1-6	4-10	Augustus-23	Abrosimova/Harding/ Ohlde-7	Harding-5	Bird-25	6,482	
Jun 29	@SAN	W	77-66	3-4	2-6	5-10	Augustus-29	Augustus-9	Quinn/Ohlde-4	Young-17	7,627	
Jul 1	@SAC	L	68-76	3-4	2-7	5-11	Augustus-22	Ohlde-9	Jacobs-5	Brunson-17	7,563	
Jul 3	PH0	L	79-95	3-5	2-7	5-12	Augustus-16	Augustus-8	Abrosimova-6	Taylor-26	7,949	
Jul 6	SAC	L	80-85	3-6	2-7	5-13	Augustus-23	Ohlde-8	Jacobs-5	Powell-21	5,061	
Jul 8	HOU	L	67-79	3-7	2-7	5-14	Augustus-22	Ohlde-8	Harding-4	Thompson-23	5,741	
Jul 10	@WAS	L	83-91(OT)	3-7	2-8	5-15	Abrosimova-20	Augustus/Abrosimova-7	Harding-5	Sanford-25	6,147	
Jul 12	@HOU	L	77-87	3-7	2-9	5-16	Augustus-24	Augustus/Abrosimova Stansbury-6	Quinn-9	Snow-24	13,218	
Jul 17	@CON	L	79-84	3-7	2-10	5-17	Augustus-24	Ohlde/Stansbury-7	Quinn-7	Douglas-22	8,253	
Jul 20	WAS	L	87-91(OT)	3-8	2-10	5-18	Augustus-33	Stansbury-9	Augustus-6	Currie-18	5,771	
Jul 22	@PHO	L	93-106	3-8	2-11	5-19	Augustus-23	Abrosimova/Ohlde-8	Quinn-9	Taylor-28	6,602	
Jul 25	PHO	L	79-103	3-9	2-11	5-20	Augustus/Stansbury-13	Ohlde-11	Quinn/Ohlde-6	Taylor-30	13,004	
Jul 27	LA	W	85-76	4-9	2-11	6-20	Augustus/Abrosimova-23	Ohlde-12	Quinn-9	Mabika-14	6,624	
Jul 29	@SAC	W	78-73	4-9	3-11	7-20	Augustus-39	Murphy/Stansbury-6	Quinn-8	Powell-29	7,477	
Aug 2	@NY	L	66-71	4-9	3-12	7-21	Augustus-17	Quinn-6	Quinn-8	Kraayeveld-16	9,233	
Aug 4	HOU	L	77-80	4-10	3-12	7-22	Augustus-24	Ress/Stansbury-6	Quinn-4	Thompson-26	7,462	
Aug 7	SEA	W	95-74	5-10	3-12	8-22	Augustus-21	Ohlde/Stansbury-7	Quinn-8	Lennox-16	5,018	
Aug 12	@LA	L	80-89	5-10	3-13	8-23	Augustus-28	Abrosimova-8	Quinn-9	L. Thomas-23	9,938	
Aug 14	@SEA	L	67-81	5-10	3-14	8-24	Augustus-28	Ohlde-8	Quinn-7	Jackson-18	8,144	
Aug 16	DET	W	87-77	6-10	3-14	9-24	Abrosimova-25	Ohlde-9	Quinn-8	Latta-15	5,318	
Aug 19	SAN	W	81-55	7-10	3-14	10-24	Mann-19	Raymond-11	Quinn-14	Crossley-20	7,377	

2007 Season Summary

Behind Tied

OVERALL EASTERN WESTERN	10-24 2-10 8-14	7-10 2-4 5-6	ROAD 3-14 0-6 3-8	OT 1-2 1-2	TEAM V	VINNING & LOSING STREAKS: OVERALL Win-2 Win-2 Last:	s SAN 81-55	ROAD Loss-3 Win: 1 Win: 08/29 @ SAN 781-755 Loss: 08/04 @ SEPU 077830
MONTH May June July Aug.	W/L 0-5 5-5 2-10 3-4	7(7) D	FFENSE 0+ 10-17 0< 0-7 EFENSE 0+ 7-24 0< 3-0		vs. OPP .500+ 8-10 .500< 2-13	HOME ATTENDANCE 17 Games 118,513 Total 6,971 Average 13,004 High		

1 2 3 4 5 6 7 8 9 10 11 12 13 14 15 16 17 18 19 20 21 22 23 24 25 26 27 28 29 30+

LOST BY:		2 1 4 1 1	2 1 4	1 1 3	1	1	1		
At Start (Of:	OVERALL	HOME	ROAD	FG%	OVERALL	HOME	ROAD	
2nd Qtr	Ahead:	6-3	4-2	2-1	-44%	4-19	4-9	0-10	
	Behind:	4-18	3-8	1-10	45-49%	4-4	3-1	1-3	
	Tied:	0-3	0-0	0-3	50-54%	2-1	0-0	2-1	
3rd Qtr	Ahead	8-2	5-1	3-1	55-59%	0-0	0-0	0-0	
	Behind	2-22	2-9	0-13	+60%	0-0	0-0	0-0	
	Tied	0-0	0-0	0-0					
4th Otr	Ahaad	0.2	6-2	3.0					



- SCHEDULE
- TABLE OF CONTENTS
- **2010 ROSTER**

PLAYERS

- NICKY **ANOSIKE**
- SEIMONE **AUGUSTUS**
- ▼ REBEKKAH **BRUNSON**
- P QUANITRA HOLLINGSWORTH
- CHARDE **HOUSTON**
- **MAÏGA-BA**
- **▼** GABRIELA **MARGINEAN**
- NÚRIA **MARTÍNEZ**
- ▼ RASHANDA McCANTS
- LINDSAY WHALEN
- CANDICE WIGGINS
- MONICA WRIGHT
- FREE **AGENTS**

SECTIONS

- ADMINISTRATION
- **MEDIA**
- **7** 2009 RECAP
- MHS I OK
- **F** RECORDS
- **PLAYOFFS**
- PRESEASON
- OPPONENTS
- OLICIAL
- **WNBA**
- COMMUNITY

TEAMSTATISTICS

20	07 OFFEI	NSI	VE	G/	AM	E	BY	GA	ME	ST	AT	IST	ICS	5 —			_			
Date	OpponentW/LG	Min	FG	FGA	Pct	FG	FGA	Pct	FT	FTA	Pct	Off	Def	Tot	Ast	PF	Stl	TO	Blk	Pts
M19	@ Indiana L 1	200	25	65	.385	0	5	.000	14	20	.700	15	20	35	7	19	4	15	1	64
M20	SACRAMENTO L 1	200	19	61	.311	1	9	.111	25	37	.676	6	17	23	13	23	10	10	3	64
M22	@ Detroit L 1	200	24		.407	6	14	.429	21	23	.913	4	22	26	14	29	5	19	1	75
M25	CHICAGO L 1	200	28	74	.378	4	16	.250	17	20	.850	19	19	38	18	24	7	15	1	77
M29	INDIANA L 1	200	26	65	.400	8	18	.444	15	23	.652	14	18	32	19	19	4	15	2	75
Jn1	NEW YORK L 1	200	20	73	.274	2	18	.111	18	20	.900	16	29	45	7	23	8	19	4	60
Jn3	@ Chicago L 1	200	23	73	.315	0	5	.000	26	36	.722	16	24	40	9	30	2	11	5	72
Jn5	@ Phoenix W 1	200	35	74	.473	6	14	.429	14	19	.737	19	21	40	12	15	7	18	1	90
Jn8	@ Los Angeles L 1	200	34	71	.479	6	14	.429	13	19	.684	13	12	25	22	16	8	12	2	87
Jn9	@ Seattle L 1	200	32	71	.451	4	12	.333	8	11	.727	6	21	27	18	17	7	14	0	76
Jn13	CONNECTICUT W 1	225	30	74	.405	1	13	.077	16	20	.800	8	28	36	24	14	10	17	5	77
Jn16	LOS ANGELES W 1	200	29	59	.492	8	14	.571	17	21	.810	9	19	28	22	19	8	11	0	83
Jn20	@ San Antonio L 1	200	27	65	.415	5	12	.417	14	18	.778	12	20	32	10	20	8	19	5	73
Jn22	SEATTLE W 1	200	28	69	.406	6	11	.545	16	18	.889	8	23	31	12	18	8	13	4	78
Jn29	@ San Antonio W 1	200	31	59	.525	3	7	.429	12	17	.706	5	25	30	17	18	6	13	4	77
Jy1	@ Sacramento L 1	200	29	58	.500	3	10	.300	7	11	.636	5	23	28	16	21	7	21	3	68
Jy3	PHOENIX L 1	200	26	77	.338	9	29	.310	18	22	.818	18	28	46	18	22	6	23	3	79
Jy6	SACRAMENTO L 1	200	32	73	.438	2	10	.200	14	16	.875	14	16	30	21	18	8	19	1	80
Jy8	HOUSTON L 1	200	25	61	.410	2	13	.154	15	22	.682	6	22	28	12	17	5	14	6	67
Jy10	@ Washington L 1	225	32	77	.416	5	18	.278	14	17	.824	12	29	41	17	30	6	18	3	83
Jy12	@ Houston L 1	200	30	77	.390	5	17	.294	12	15	.800	21	17	38	20	22	9	17	4	77
Jy17	@ Connecticut L 1	200	30	73	.411	9	17	.529	10	16	.625	15	27	42	20	19	3	16	2	79
Jy20	WASHINGTON L 1	225	34	70	.486	7	14	.500	12	15	.800	11	31	42	16	35	7	32	1	87
Jy22	@ Phoenix L 1	200	35	75	.467	11	22	.500	12	16	.750	13	29	42	21	21	4	19	3	93
Jy25	PHOENIX L 1	200	30	78	.385	7	25	.280	12	14	.857	13	27	40	25	23	6	18	2	79
Jy27	LOS ANGELES W 1	200	31	72	.431	3	13	.231	20	22	.909	10	30	40	19	15	12	17	4	85
Jy29	@ Sacramento W 1	200	29	57	.509	6	12	.500	14	19	.737	7	21	28	20	25	12	24	3	78
A2	@ New York L 1	200	23	61	.377	4	11	.364	16	18	.889	9	25	34	17	19	10	21	1	66
A4	HOUSTON L 1	200	25	79	.316	2	16	.125	25	28	.893	20	18	38	11	27	8	13	5	77
A7	SEATTLE W 1	200	34	72	.472	6	18	.333	21	26	.808	13	30	43	29	13	3	6	2	95
A12	@ Los Angeles L 1	200	29	74	.392	3	15	.200	19	23	.826	11	23	34	22	22	9	14	4	80
A14	@ Seattle L 1	200	27	73	.370	2	13	.154	11	12	.917	12	18	30	14	26	5	18	0	67
A16	DETROIT W 1	200	27	70	.386	13	27	.481	20	26	.769	10	27	37	24	19	4	14	3	87
A19	SAN ANTONIO W 1	200	32	66	.485	4	14	.286	13	14	.929	7	26	33	30	15	12	16	7	81
Seaso	n Totals 34	6875	971	2355	.412	163	496	.329	531	674	.788	397	785	1182	596	713	238	561	95	2636
Seaso	n Averages	202 2	28 6	69 3		48	146		15.6	19 8		11 7	23 1	34.8	17.5	21 0	7.0	16.5	28	77 5

2007 DEFENSIVE GAME BY GAME STATISTICS

Date	OpponentW,	/LG	Min	FG	FGA	Pct	FG	FGA	Pct	FT	FTA	Pct	Off	Def	Tot	Ast	PF	Stl	TO	Blk	Pts
M19	@ Indiana	L 1	200	31	63	.492	7	12	.583	14	14	1.000	9	19	28	19	25	4	13	4	83
M20	SACRAMENTO	L 1	200	23	60	.383	7	13	.538	21	28	.750	15	27	42	14	32	4	21	3	74
M22	@ Detroit	L 1	200	30	59	.508	2	6	.333	23	31	.742	6	26	32	19	22	10	15	6	85
M25	CHICAGO0	L 1	200	30	56	.536	5	11	.455	17	28	.607	6	21	27	18	22	5	16	11	82
M29	INDIANA	L 1	200	33	64	.516	6	14	.429	17	21	.810	10	23	33	19	21	7	12	5	89
Jn1	NEW YORK	L 1	200	26	60	.433	6	11	.545	12	18	.667	4	29	33	16	20	5	18	7	70
Jn3	@ Chicago	L 1	200	25	60	.417	3	7	.429	25	38	.658	9	26	35	17	28	1	12	3	78
Jn5	@ Phoenix V	V 1	200	35	75	.467	6	23	.261	9	11	.818	12	16	28	21	19	8	12	5	85
Jn8	@ Los Angeles	L 1	200	38	61	.623	2	4	.500	12	17	.706	12	18	30	19	17	4	17	8	90
Jn9	@ Seattle	L 1	200	36	69	.522	6	19	.316	12	16	.750	7	23	30	20	13	10	11	4	90
Jn13	CONNECTICUT V	V 1	225	32	79	.405	3	15	.200	6	7	.857	13	28	41	23	15	8	21	3	73
Jn16	LOS ANGELES V	V 1	200	22	58	.379	3	12	.250	11	14	.786	12	22	34	11	19	7	21	3	58
Jn20	@ San Antonio	L 1	200	31	67	.463	2	9	.222	16	19	.842	11	21	32	17	21	8	13	4	80
Jn22	SEATTLE V	V 1	200	27	58	.466	8	19	.421	14	20	.700	5	23	28	13	22	3	14	5	76
Jn29	@ San Antonio V	V 1	200	26	67	.388	4	19	.211	10	13	.769	11	21	32	16	17	7	12	1	66
Jy1	@ Sacramento	L 1	200	27	64	.422	2	7	.286	20	24	.833	8	24	32	12	13	15	14	2	76
Jy3	PHOENIX	L 1	200	36	71	.507	6	20	.300	17	23	.739	6	26	32	21	23	13	13	6	95
Jy6	SACRAMENTO	L 1	200	33	56	.589	4	8	.500	15	17	.882	6	17	23	18	17	11	23	3	85
Jy8	HOUSTON	L 1	200	31	66	.470	3	3	1.000	14	21	.667	9	29	38	16	22	9	11	5	79
Jy10	@ Washington	L 1	225	26	73	.356	3	15	.200	36	41	.878	12	28	40	14	19	13	13	8	91
Jy12	@ Houston	L 1	200	33	67	.493	4	13	.308	17	21	.810	15	20	35	20	16	8	15	2	87
Jy17	@ Connecticut	L 1	200	31	73	.425	6	15	.400	16	20	.800	9	24	33	17	12	8	10	3	84
Jy20	WASHINGTON	L 1	225	23	59	.390	3	17	.176	42	55	.764	6	20	26	5	25	21	20	5	91
Jy22	@ Phoenix	L 1	200	36	79	.456	14	27	.519	20	25	.800	11	21	32	25	16	5	11	5	106
Jy25	PHOENIX	L 1	200	34	65	.523	10	27	.370	25	28	.893	5	27	32	26	15	10	14	7	103

Date	OpponentW/LG	Min	FG	FGA	Pct	FG	FGA	Pct	FT	FTA	Pct	Off	Def	Tot	Ast	PF	Stl	TO	Blk	Pts
Jy27	LOS ANGELES W 1	200	28	67	.418	6	12	.500	14	16	.875	6	24	30	14	17	10	17	3	76
Jy29	@ Sacramento W 1	200	23	48	.479	4	13	.308	23	36	.639	8	21	29	13	15	12	21	3	73
A2	@New York L 1	200	27	64	.422	2	11	.182	15	18	.833	11	21	32	13	16	12	18	3	71
A4	HOUSTON L 1	200	24	60	.400	2	6	.333	30	35	.857	8	30	38	13	22	9	20	1	80
A7	SEATTLE W 1	200	27	71	.380	4	17	.235	16	17	.941	12	19	31	13	18	3	7	1	74
A12	@ Los Angeles L 1	200	33	66	.500	3	11	.273	20	24	.833	6	30	36	19	16	7	16	5	89
A14	@ Seattle L 1	200	25	56	.446	4	16	.250	27	32	.844	10	25	35	12	16	7	20	5	81
A16	DETROIT W 1	200	27	69	.391	6	11	.545	17	21	.810	11	29	40	17	22	8	17	2	77
A19	SAN ANTONIO W 1	200	19	65	.292	6	18	.333	11	16	.688	17	22	39	15	12	7	21	6	55
Season	1 Totals 34	6875	988	2195	.450	162	461	.351	614	785	.782	318	800	1118	565	645	279	529	147	2752
Season	1 Averages	202.2	29.1	64.6		4.8	13.6		18.1	23.1		9.4	23.5	32.9	16.6	19.0	8.2	15.6	4.3	80.9

2007 Final Statstics

Single-Game Highs

				- 1	Field Go	als	3	-Point	FG	- 1	Free Th	rows		Rebour	ıds									
PLAYER	G	GS	MIN	FG	FGA	PCT	FG	FGA	PCT	FT	FTA	PCT	OFF	DEF	TOT	AST	PF	DQ	STL	TO	BLK	PTS	AVG	
Augustus	34	34	1093	296	583	.508	26	62	.419	151	173	.873	37	99	136	79	58	0	41	83	21	769	22.6	
Harding	20	20	602	86	243	.354	8	35	.229	53	78	.679	15	72	87	78	44	0	20	47	6	233	11.7	
Ohlde	34	34	922	128	342	.374	0	0	-	136	161	.845	69	139	208	56	127	4	17	82	20	392	11.5	
Abrosimova	34	29	843	132	298	.443	45	101	.446	36	43	.837	53	97	150	85	86	0	44	68	4	345	10.1	
Mann	34	17	882	96	256	.375	37	106	.349	29	37	.784	39	83	122	43	81	1	31	27	7	258	7.6	
Murphy	32	0	436	54	145	.372	18	66	.273	39	46	.848	50	54	104	17	48	0	19	20	8	165	5.2	
Stansbury	30	14	437	55	120	.458	0	0	-	20	39	.513	50	80	130	15	78	0	13	29	11	130	4.3	
Brown	3	0	29	2	9	.222	1	3	.333	6	8	.750	2	3	5	2	5	0	1	2	1	11	3.7	
Jacobs	29	0	328	34	102	.333	17	65	.262	8	13	.615	4	16	20	40	31	0	9	41	0	93	3.2	
Ress	28	1	348	31	78	.397	2	4	.500	21	29	.724	39	32	71	16	69	6	8	37	4	85	3.0	
Quinn	34	19	670	37	124	.298	7	38	.184	15	24	.625	18	71	89	148	40	0	29	67	13	96	2.8	
Raymond	21	2	149	12	20	.600	0	0	-	7	11	.636	16	24	40	6	18	0	2	9	0	31	1.5	
Duffy	5	0	48	1	9	.111	1	8	.125	4	4	1.000	2	3	5	7	7	0	1	4	0	7	1.4	
Moore	19	0	87	7	26	.269	1	8	.125	6	8	.750	3	12	15	4	21	0	3	7	0	21	1.1	
LYNX OPPONENTS	34 34	=	6875 6875	971 988	2355 2195	.412 .450	163 162	496 461	.329	531 614	674 785	.788 .782	397 318	785 800	1182 1118	596 565	713 645	11 4	238 279	561 529	95 147	2636 2752	77.5 80.9	

MIN	REB	AST	ST	10	BL	PIS		MIN	REB	AST	SIL	10	BLK	PIS		FG	FGA	- FI	FTA	REB	AST	PIS	
38	9	6	3	8	2	39		32.1	4.0	2.3	1.21	2.4	0.62	22.6		16C	28	14	15	90	6C	39C	
38	7	9	4	6	2	20		30.1	4.3	3.9	1.00	2.4	0.30	11.7		80	17C	7C	10C	7C	90	20C	
36	13	6	2	6	2	21		27.1	6.1	1.6	0.50	2.4	0.59	11.5		9	18	13C	15C	14	8	25	
36	8	7	7	5	1	25		24.8	4.4	2.5	1.29	2.0	0.12	10.1		10	23	12	18	15	9	27	
40	7	4	3	4	1	19		25.9	3.6	1.3	0.91	0.8	0.21	7.6		80	13C	4T	5C	9	8	19T	
25	12	2	3	3	2	14		13.6	3.3	0.5	0.59	0.6	0.25	5.2		5C	10C	5C	5C	12C	20	14C	
29	13	2	2	4	2	13		14.6	4.3	0.5	0.43	1.0	0.37	4.3		6C	10C	4C	80	13C	20	13C	
15	5	1	1	1	1	4		9.7	1.7	0.7	0.33	0.7	0.33	3.7		6	10	8	8	6	7	18	
29	3	5	2	7	0	14		11.3	0.7	1.4	0.31	1.4	0.00	3.2		7	11	7	9	7	9	24	
29	6	4	2	4	1	10		12.4	2.5	0.6	0.29	1.3	0.14	3.0		4C	90	3C	3C	6C	4C	10C	
34	7	14	5	8	3	9		19.7	2.6	4.4	0.85	2.0	0.38	2.8		4C	80	6C	80	7C	14C	90	
20	11	2	2	2	0	6		7.1	1.9	0.3	0.10	0.4	0.00	1.5		9	15	8	11	14	5	22	
12	2	3	1	2	0	3		9.6	1.0	1.4	0.20	0.8	0.00	1.4		3	8	5	8	3	5	13	
15	5	2	1	1	0	8		4.6	0.8	0.2	0.16	0.4	0.00	1.1		20	6C	6C	80	5C	20	80	
225 225	46 42	30 26	12 21	32 23	7 11	95 106			34.8 32.9	17.5 16.6	7.00 8.21	16.5 15.6	2.79 4.32	77.5 80.9		39 38C	79C 83	37 42C	45 55C	49 56			
	38 36 40 25 29 15 29 34 20 12 15	38 9 38 7 36 13 36 8 40 7 25 12 29 13 15 5 29 6 34 7 20 11 12 2 15 5 225 46	38 9 6 38 7 9 6 36 13 6 36 8 7 40 7 2 25 12 2 29 13 2 15 5 5 29 6 4 30 7 20 11 2 12 2 3 15 5 2 225 46 30	38 9 6 3 38 7 9 6 38 7 9 9 36 13 6 2 36 8 7 7 3 40 7 4 3 25 12 2 3 29 13 2 2 29 5 5 1 1 29 3 5 5 1 29 6 4 2 34 7 14 5 29 6 4 2 34 7 14 5 20 11 2 5 21 2 2 3 1 15 5 2 1 225 46 30 12	38	38	38 9 6 3 8 2 29 36 13 6 2 6 2 21 36 8 7 7 5 1 25 40 7 4 3 4 1 19 25 12 2 3 3 2 14 29 13 2 2 4 2 13 15 5 1 1 1 1 4 29 3 5 2 7 0 14 29 6 4 2 4 1 10 34 7 14 5 8 3 9 20 11 2 2 2 0 6 12 2 3 1 2 0 3 15 5 2 1 1 0 3 20 11 1 0 3 22 4 6 12 2 0 6 12 2 3 1 2 0 6 12 2 3 1 2 0 0	38	38 9 6 3 8 2 39 32.1 38 7 9 4 6 2 20 30.1 36 13 6 2 6 2 21 27.1 36 8 7 7 5 1 25 24.8 40 7 4 3 4 1 19 25.9 25 12 2 3 3 2 14 13.6 15 5 1 1 1 1 4 9.7 29 3 5 2 7 0 14 11.3 32 6 4 2 4 1 10 12.4 34 7 14 5 8 3 9 19.7 12 2 3 1 2 0 6 7.1 12 2 3 1 2 0 3 9.6 15 5 2 1 1 0 3 9.6 225 46 30 12 32 7 95 202.2	38 9 6 3 8 2 2 39 32.1 4.0 38 7 9 4 6 2 20 30.1 4.3 36 13 6 2 6 2 21 27.1 6.1 36 8 7 7 5 1 25 24.8 4.4 40 7 4 3 4 1 19 25.9 3.6 25 12 2 3 3 2 14 13.6 3.3 3 2 14 13.6 3.3 15 15 1 1 1 4 9.7 1.7 29 3 5 2 7 0 14 11.3 0.7 2.6 34 7 14 5 8 3 9 19.7 2.6 34 7 14 5 8 3 9 19.7 2.6 36 7 1 <td>38 9 6 3 8 2 39 32.1 4.0 2.3 38 7 9 4 6 2 20 30.1 4.3 3.9 36 13 6 2 6 2 21 27.1 6.1 1.6 40 7 4 3 4 1 19 25.9 3.6 1.3 25 12 2 3 3 2 14 13.6 3.3 0.5 15 5 1 1 1 1 4 9.7 1.7 0.7 29 3 5 2 7 0 14 11.3 0.7 1.7 0.7 29 6 4 2 4 1 10 12.4 2.5 0.6 34 7 14 5 8 3 9 19.7 2.6 4.4 20 11 2 2 2 0 6 7.1 1.9 0.3 34 7 14 5 8 3 9 19.7 2.6 4.4 20 11 2 2 2 0 6</td> <td>38 9 6 3 8 2 39 32.1 4.0 2.3 1.21 38 7 9 4 6 2 20 30.1 4.3 39 1.00 36 13 6 2 6 2 21 27.1 6.1 1.6 0.50 36 8 7 7 5 1 25 2.48 4.4 2.5 1.29 40 7 4 3 4 1 19 25.9 3.6 1.3 0.5 0.59 29 13 2 2 4 2 13 14.6 4.3 0.5 0.59 29 13 2 2 4 2 13 14.6 4.3 0.5 0.59 29 3 5 2 7 0 14 11.3 0.7 1.0 0.3 29 6 4 2 4<td>38 9 6 3 8 2 39 32.1 4.0 2.3 1.21 2.4 36 13 6 2 6 2 21 27.1 6.1 1.6 0.50 2.4 36 8 7 7 5 1 25 24.8 4.4 2.5 1.29 2.0 40 7 4 3 4 1 19 25.9 3.6 1.3 0.91 0.8 25 12 2 3 3 2 14 13.6 3.3 3.5 0.59 0.6 29 13 2 2 4 2 13 14.6 4.3 0.5 0.59 0.6 15 5 1 1 1 4 9.7 1.7 0.7 0.33 0.7 29 3 5 2 7 0 14 11.3 0.7 1.4 0.3 1.7 29 6 4 2 4 1 10 12.4 2.5 0.6 0.29 1.3 34 7 14 5 8 3 9 19.7 2.6 4.4 0.85</td><td>38 9 6 3 8 2 39 32.1 4.0 2.3 1.21 2.4 0.62 36 13 6 2 6 2 21 27.1 6.1 1.6 0.50 2.4 0.59 36 8 7 7 7 5 1 25 24.8 4.4 2.5 1.29 2.0 0.12 40 7 4 3 4 1 19 25.9 3.6 1.3 0.91 0.8 0.21 25 12 2 3 3 2 14 13.6 3.3 0.5 0.59 0.6 0.25 29 13 2 2 4 2 13 14.6 4.3 0.5 0.43 1.0 0.37 15 5 1 1 1 4 9.7 1.7 0.7 0.33 0.7 0.33 29 6 4<</td><td>38 9 6 3 8 2 39 32.1 4.0 2.3 1.21 2.4 0.62 22.6 38 7 9 4 6 2 20 30.1 4.3 3.9 1.00 2.4 0.30 11.7 36 13 6 2 6 2 21 27.1 6.1 1.6 0.50 2.4 0.59 11.5 36 8 7 7 7 5 1 25 24.8 4.4 2.5 1.29 2.0 0.12 10.1 40 7 4 3 4 1 19 2.59 3.6 1.3 0.91 0.8 0.21 10.1 25 12 2 3 3 2 14 13.6 3.3 0.5 0.43 10 0.3 4.3 15 5 1 1 1 4 9.7 1.7 0.7 <</td><td>38 9 6 3 8 2 39 32.1 4.0 2.3 1.21 2.4 0.62 22.6 38 7 9 4 6 2 20 30.1 4.3 3.9 1.00 2.4 0.69 11.7 36 13 6 2 6 2 21 27.1 6.1 1.6 0.50 2.4 0.59 11.5 36 8 7 7 5 1 25 24.8 4.4 2.5 1.29 0.0 0.12 10.1 40 7 4 3 4 1 19 25.9 3.6 1.3 0.91 0.8 0.21 7.6 25 12 2 3 3 2 14 13.6 3.3 3.5 0.59 0.6 0.25 5.2 2 9 13 2 2 4 21 13 14 4.3 0.5</td><td>38 9 6 3 8 2 39 32.1 40 2.3 1.21 2.4 0.62 2.6 16C 38 7 9 4 6 2 20 30.1 4.3 3.9 1.00 2.4 0.69 11.5 9 36 13 6 2 6 2 21 27.1 6.1 1.6 0.50 2.4 0.69 11.5 9 36 8 7 7 5 1 25 24.8 4.4 2.5 1.29 0.0 0.12 10.1 10 40 7 4 3 4 1 19 25.9 3.6 1.3 0.91 0.8 0.21 7.6 2.2 2 5 2.2 2 5 5 2.2 5 5 2.2 5 5 2 5 5 2 5 5 2 5 5 2</td><td>38 9 6 3 8 2 39 32.1 40 2.3 1.21 2.4 0.62 2.6 16C 2.8 38 7 9 4 6 2 20 30.1 4.3 3.9 1.00 2.4 0.62 2.6 16C 2.8 36 13 6 2 6 2 21 27.1 6.1 1.6 0.50 2.4 0.59 1.1.5 9 18 36 8 7 7 5 1 25 24.8 4.2 5 1.29 2.0 0.12 10.1 10 23 40 7 4 3 4 1 19 25.9 3.6 1.3 0.91 0.8 0.21 7.6 8C 13C 25 12 2 3 3 2 14 13.6 3.3 0.5 0.59 0.6 0.25 5.2 5C</td><td>38 9 6 3 8 2 39 32.1 4.0 2.3 1.21 2.4 0.62 2.6 160 2.8 1.4 38 7 9 4 6 2 20 30.1 4.3 3.9 1.00 2.4 0.30 11.7 8C 170 7 7 7 5 1 25 24.8 4.4 2.5 1.29 2.0 0.12 10.1 10 23 13 2 4 0.7 4 3 4 1 19 2.59 3.6 1.3 0.91 0.8 0.21 7.6 8C 13 4 25 12 2 3 3 2 14 13.6 3.3 0.5 0.59 0.6 0.25 5.2 50 10C 50 29 13 2 2 4 2 13 1.4 14 3 0.5 0.43 1.0</td><td>38 9 6 3 8 2 39 32.1 4.0 2.3 1.21 2.4 0.62 22.6 16C 28 14 15 38 7 9 4 6 2 20 30.1 4.3 3.9 1.00 2.4 0.30 11.7 8C 17C 7C 10C 36 13 6 2 6 2 21 27.1 6.1 1.6 0.50 2.4 0.59 11.5 9 18 13C 15C 36 8 7 7 5 1 25 24.8 4.4 2.5 1.29 2.0 0.12 10.1 10 23 12 18 40 7 4 3 4 1 19 25.9 3.6 1.3 0.91 1.8 0.21 7.6 8C 13C 22 10 0.0 0.25 5.2 5C 10C 5C</td><td>38 9 6 3 8 2 39 32.1 40 2.3 12.1 2.4 0.62 22.6 16C 28 14 15 9C 38 7 9 4 6 2 20 30.1 4.3 3.9 1.00 2.4 0.59 11.5 9 18 13C 15C 10C 7C 10.2 2.4 0.59 1.0 1.0 1.0 13 12 12 12 3 3 2 14 13.6 3.3 0.5</td><td>38 9 6 3 8 2 39 32.1 40 2.3 12.1 2.4 0.62 2.6 16C 28 1.4 1.5 9.6 6 2 20 30.1 4.3 3.9 1.00 2.4 0.69 11.7 8C 17C 7C 10C 7C 9C 9.6 3.8 1.8 2 20 30.1 4.3 3.9 1.00 2.4 0.69 11.5 9 18 13C 15C 10C 7C 9C 9C 9.2 0.12 11.1 10 23 12 18 15 9 4 0.7 7 5 1 25 24.8 4.4 2.5 1.29 2.0 0.12 1.0 1 10 23 12 18 15 9 25 12 2 3 3 2 14 13.6 3.3 0.5 0.59 0.6 0.25 5.2</td><td>38 9 6 3 8 2 39 32.1 40 2.3 121 2.4 0.62 2.6 16c 28 14 15 9c 6c 39c 32.1 4.0 2.3 1.21 2.4 0.62 2.6 16c 28 14 15 9c 6c 39c 20c 0.2 4.030 11.7 8c 17c 7c 10c 7c 9c 20c 20c 30.1 4.3 3.9 1.00 2.4 0.59 11.5 9 18 13c 15c 14 8 25 36 8 7 7 5 1 25 24.8 44 2.5 1.29 2.0 0.12 10.1 10 23 2 18 15 9 17 2.7 2.1 1.8 15 9 17 2.7 2.1 1.1 1 1 1.3 1.3 1.0 1.0 1.7 1.0</td></td>	38 9 6 3 8 2 39 32.1 4.0 2.3 38 7 9 4 6 2 20 30.1 4.3 3.9 36 13 6 2 6 2 21 27.1 6.1 1.6 40 7 4 3 4 1 19 25.9 3.6 1.3 25 12 2 3 3 2 14 13.6 3.3 0.5 15 5 1 1 1 1 4 9.7 1.7 0.7 29 3 5 2 7 0 14 11.3 0.7 1.7 0.7 29 6 4 2 4 1 10 12.4 2.5 0.6 34 7 14 5 8 3 9 19.7 2.6 4.4 20 11 2 2 2 0 6 7.1 1.9 0.3 34 7 14 5 8 3 9 19.7 2.6 4.4 20 11 2 2 2 0 6	38 9 6 3 8 2 39 32.1 4.0 2.3 1.21 38 7 9 4 6 2 20 30.1 4.3 39 1.00 36 13 6 2 6 2 21 27.1 6.1 1.6 0.50 36 8 7 7 5 1 25 2.48 4.4 2.5 1.29 40 7 4 3 4 1 19 25.9 3.6 1.3 0.5 0.59 29 13 2 2 4 2 13 14.6 4.3 0.5 0.59 29 13 2 2 4 2 13 14.6 4.3 0.5 0.59 29 3 5 2 7 0 14 11.3 0.7 1.0 0.3 29 6 4 2 4 <td>38 9 6 3 8 2 39 32.1 4.0 2.3 1.21 2.4 36 13 6 2 6 2 21 27.1 6.1 1.6 0.50 2.4 36 8 7 7 5 1 25 24.8 4.4 2.5 1.29 2.0 40 7 4 3 4 1 19 25.9 3.6 1.3 0.91 0.8 25 12 2 3 3 2 14 13.6 3.3 3.5 0.59 0.6 29 13 2 2 4 2 13 14.6 4.3 0.5 0.59 0.6 15 5 1 1 1 4 9.7 1.7 0.7 0.33 0.7 29 3 5 2 7 0 14 11.3 0.7 1.4 0.3 1.7 29 6 4 2 4 1 10 12.4 2.5 0.6 0.29 1.3 34 7 14 5 8 3 9 19.7 2.6 4.4 0.85</td> <td>38 9 6 3 8 2 39 32.1 4.0 2.3 1.21 2.4 0.62 36 13 6 2 6 2 21 27.1 6.1 1.6 0.50 2.4 0.59 36 8 7 7 7 5 1 25 24.8 4.4 2.5 1.29 2.0 0.12 40 7 4 3 4 1 19 25.9 3.6 1.3 0.91 0.8 0.21 25 12 2 3 3 2 14 13.6 3.3 0.5 0.59 0.6 0.25 29 13 2 2 4 2 13 14.6 4.3 0.5 0.43 1.0 0.37 15 5 1 1 1 4 9.7 1.7 0.7 0.33 0.7 0.33 29 6 4<</td> <td>38 9 6 3 8 2 39 32.1 4.0 2.3 1.21 2.4 0.62 22.6 38 7 9 4 6 2 20 30.1 4.3 3.9 1.00 2.4 0.30 11.7 36 13 6 2 6 2 21 27.1 6.1 1.6 0.50 2.4 0.59 11.5 36 8 7 7 7 5 1 25 24.8 4.4 2.5 1.29 2.0 0.12 10.1 40 7 4 3 4 1 19 2.59 3.6 1.3 0.91 0.8 0.21 10.1 25 12 2 3 3 2 14 13.6 3.3 0.5 0.43 10 0.3 4.3 15 5 1 1 1 4 9.7 1.7 0.7 <</td> <td>38 9 6 3 8 2 39 32.1 4.0 2.3 1.21 2.4 0.62 22.6 38 7 9 4 6 2 20 30.1 4.3 3.9 1.00 2.4 0.69 11.7 36 13 6 2 6 2 21 27.1 6.1 1.6 0.50 2.4 0.59 11.5 36 8 7 7 5 1 25 24.8 4.4 2.5 1.29 0.0 0.12 10.1 40 7 4 3 4 1 19 25.9 3.6 1.3 0.91 0.8 0.21 7.6 25 12 2 3 3 2 14 13.6 3.3 3.5 0.59 0.6 0.25 5.2 2 9 13 2 2 4 21 13 14 4.3 0.5</td> <td>38 9 6 3 8 2 39 32.1 40 2.3 1.21 2.4 0.62 2.6 16C 38 7 9 4 6 2 20 30.1 4.3 3.9 1.00 2.4 0.69 11.5 9 36 13 6 2 6 2 21 27.1 6.1 1.6 0.50 2.4 0.69 11.5 9 36 8 7 7 5 1 25 24.8 4.4 2.5 1.29 0.0 0.12 10.1 10 40 7 4 3 4 1 19 25.9 3.6 1.3 0.91 0.8 0.21 7.6 2.2 2 5 2.2 2 5 5 2.2 5 5 2.2 5 5 2 5 5 2 5 5 2 5 5 2</td> <td>38 9 6 3 8 2 39 32.1 40 2.3 1.21 2.4 0.62 2.6 16C 2.8 38 7 9 4 6 2 20 30.1 4.3 3.9 1.00 2.4 0.62 2.6 16C 2.8 36 13 6 2 6 2 21 27.1 6.1 1.6 0.50 2.4 0.59 1.1.5 9 18 36 8 7 7 5 1 25 24.8 4.2 5 1.29 2.0 0.12 10.1 10 23 40 7 4 3 4 1 19 25.9 3.6 1.3 0.91 0.8 0.21 7.6 8C 13C 25 12 2 3 3 2 14 13.6 3.3 0.5 0.59 0.6 0.25 5.2 5C</td> <td>38 9 6 3 8 2 39 32.1 4.0 2.3 1.21 2.4 0.62 2.6 160 2.8 1.4 38 7 9 4 6 2 20 30.1 4.3 3.9 1.00 2.4 0.30 11.7 8C 170 7 7 7 5 1 25 24.8 4.4 2.5 1.29 2.0 0.12 10.1 10 23 13 2 4 0.7 4 3 4 1 19 2.59 3.6 1.3 0.91 0.8 0.21 7.6 8C 13 4 25 12 2 3 3 2 14 13.6 3.3 0.5 0.59 0.6 0.25 5.2 50 10C 50 29 13 2 2 4 2 13 1.4 14 3 0.5 0.43 1.0</td> <td>38 9 6 3 8 2 39 32.1 4.0 2.3 1.21 2.4 0.62 22.6 16C 28 14 15 38 7 9 4 6 2 20 30.1 4.3 3.9 1.00 2.4 0.30 11.7 8C 17C 7C 10C 36 13 6 2 6 2 21 27.1 6.1 1.6 0.50 2.4 0.59 11.5 9 18 13C 15C 36 8 7 7 5 1 25 24.8 4.4 2.5 1.29 2.0 0.12 10.1 10 23 12 18 40 7 4 3 4 1 19 25.9 3.6 1.3 0.91 1.8 0.21 7.6 8C 13C 22 10 0.0 0.25 5.2 5C 10C 5C</td> <td>38 9 6 3 8 2 39 32.1 40 2.3 12.1 2.4 0.62 22.6 16C 28 14 15 9C 38 7 9 4 6 2 20 30.1 4.3 3.9 1.00 2.4 0.59 11.5 9 18 13C 15C 10C 7C 10.2 2.4 0.59 1.0 1.0 1.0 13 12 12 12 3 3 2 14 13.6 3.3 0.5</td> <td>38 9 6 3 8 2 39 32.1 40 2.3 12.1 2.4 0.62 2.6 16C 28 1.4 1.5 9.6 6 2 20 30.1 4.3 3.9 1.00 2.4 0.69 11.7 8C 17C 7C 10C 7C 9C 9.6 3.8 1.8 2 20 30.1 4.3 3.9 1.00 2.4 0.69 11.5 9 18 13C 15C 10C 7C 9C 9C 9.2 0.12 11.1 10 23 12 18 15 9 4 0.7 7 5 1 25 24.8 4.4 2.5 1.29 2.0 0.12 1.0 1 10 23 12 18 15 9 25 12 2 3 3 2 14 13.6 3.3 0.5 0.59 0.6 0.25 5.2</td> <td>38 9 6 3 8 2 39 32.1 40 2.3 121 2.4 0.62 2.6 16c 28 14 15 9c 6c 39c 32.1 4.0 2.3 1.21 2.4 0.62 2.6 16c 28 14 15 9c 6c 39c 20c 0.2 4.030 11.7 8c 17c 7c 10c 7c 9c 20c 20c 30.1 4.3 3.9 1.00 2.4 0.59 11.5 9 18 13c 15c 14 8 25 36 8 7 7 5 1 25 24.8 44 2.5 1.29 2.0 0.12 10.1 10 23 2 18 15 9 17 2.7 2.1 1.8 15 9 17 2.7 2.1 1.1 1 1 1.3 1.3 1.0 1.0 1.7 1.0</td>	38 9 6 3 8 2 39 32.1 4.0 2.3 1.21 2.4 36 13 6 2 6 2 21 27.1 6.1 1.6 0.50 2.4 36 8 7 7 5 1 25 24.8 4.4 2.5 1.29 2.0 40 7 4 3 4 1 19 25.9 3.6 1.3 0.91 0.8 25 12 2 3 3 2 14 13.6 3.3 3.5 0.59 0.6 29 13 2 2 4 2 13 14.6 4.3 0.5 0.59 0.6 15 5 1 1 1 4 9.7 1.7 0.7 0.33 0.7 29 3 5 2 7 0 14 11.3 0.7 1.4 0.3 1.7 29 6 4 2 4 1 10 12.4 2.5 0.6 0.29 1.3 34 7 14 5 8 3 9 19.7 2.6 4.4 0.85	38 9 6 3 8 2 39 32.1 4.0 2.3 1.21 2.4 0.62 36 13 6 2 6 2 21 27.1 6.1 1.6 0.50 2.4 0.59 36 8 7 7 7 5 1 25 24.8 4.4 2.5 1.29 2.0 0.12 40 7 4 3 4 1 19 25.9 3.6 1.3 0.91 0.8 0.21 25 12 2 3 3 2 14 13.6 3.3 0.5 0.59 0.6 0.25 29 13 2 2 4 2 13 14.6 4.3 0.5 0.43 1.0 0.37 15 5 1 1 1 4 9.7 1.7 0.7 0.33 0.7 0.33 29 6 4<	38 9 6 3 8 2 39 32.1 4.0 2.3 1.21 2.4 0.62 22.6 38 7 9 4 6 2 20 30.1 4.3 3.9 1.00 2.4 0.30 11.7 36 13 6 2 6 2 21 27.1 6.1 1.6 0.50 2.4 0.59 11.5 36 8 7 7 7 5 1 25 24.8 4.4 2.5 1.29 2.0 0.12 10.1 40 7 4 3 4 1 19 2.59 3.6 1.3 0.91 0.8 0.21 10.1 25 12 2 3 3 2 14 13.6 3.3 0.5 0.43 10 0.3 4.3 15 5 1 1 1 4 9.7 1.7 0.7 <	38 9 6 3 8 2 39 32.1 4.0 2.3 1.21 2.4 0.62 22.6 38 7 9 4 6 2 20 30.1 4.3 3.9 1.00 2.4 0.69 11.7 36 13 6 2 6 2 21 27.1 6.1 1.6 0.50 2.4 0.59 11.5 36 8 7 7 5 1 25 24.8 4.4 2.5 1.29 0.0 0.12 10.1 40 7 4 3 4 1 19 25.9 3.6 1.3 0.91 0.8 0.21 7.6 25 12 2 3 3 2 14 13.6 3.3 3.5 0.59 0.6 0.25 5.2 2 9 13 2 2 4 21 13 14 4.3 0.5	38 9 6 3 8 2 39 32.1 40 2.3 1.21 2.4 0.62 2.6 16C 38 7 9 4 6 2 20 30.1 4.3 3.9 1.00 2.4 0.69 11.5 9 36 13 6 2 6 2 21 27.1 6.1 1.6 0.50 2.4 0.69 11.5 9 36 8 7 7 5 1 25 24.8 4.4 2.5 1.29 0.0 0.12 10.1 10 40 7 4 3 4 1 19 25.9 3.6 1.3 0.91 0.8 0.21 7.6 2.2 2 5 2.2 2 5 5 2.2 5 5 2.2 5 5 2 5 5 2 5 5 2 5 5 2	38 9 6 3 8 2 39 32.1 40 2.3 1.21 2.4 0.62 2.6 16C 2.8 38 7 9 4 6 2 20 30.1 4.3 3.9 1.00 2.4 0.62 2.6 16C 2.8 36 13 6 2 6 2 21 27.1 6.1 1.6 0.50 2.4 0.59 1.1.5 9 18 36 8 7 7 5 1 25 24.8 4.2 5 1.29 2.0 0.12 10.1 10 23 40 7 4 3 4 1 19 25.9 3.6 1.3 0.91 0.8 0.21 7.6 8C 13C 25 12 2 3 3 2 14 13.6 3.3 0.5 0.59 0.6 0.25 5.2 5C	38 9 6 3 8 2 39 32.1 4.0 2.3 1.21 2.4 0.62 2.6 160 2.8 1.4 38 7 9 4 6 2 20 30.1 4.3 3.9 1.00 2.4 0.30 11.7 8C 170 7 7 7 5 1 25 24.8 4.4 2.5 1.29 2.0 0.12 10.1 10 23 13 2 4 0.7 4 3 4 1 19 2.59 3.6 1.3 0.91 0.8 0.21 7.6 8C 13 4 25 12 2 3 3 2 14 13.6 3.3 0.5 0.59 0.6 0.25 5.2 50 10C 50 29 13 2 2 4 2 13 1.4 14 3 0.5 0.43 1.0	38 9 6 3 8 2 39 32.1 4.0 2.3 1.21 2.4 0.62 22.6 16C 28 14 15 38 7 9 4 6 2 20 30.1 4.3 3.9 1.00 2.4 0.30 11.7 8C 17C 7C 10C 36 13 6 2 6 2 21 27.1 6.1 1.6 0.50 2.4 0.59 11.5 9 18 13C 15C 36 8 7 7 5 1 25 24.8 4.4 2.5 1.29 2.0 0.12 10.1 10 23 12 18 40 7 4 3 4 1 19 25.9 3.6 1.3 0.91 1.8 0.21 7.6 8C 13C 22 10 0.0 0.25 5.2 5C 10C 5C	38 9 6 3 8 2 39 32.1 40 2.3 12.1 2.4 0.62 22.6 16C 28 14 15 9C 38 7 9 4 6 2 20 30.1 4.3 3.9 1.00 2.4 0.59 11.5 9 18 13C 15C 10C 7C 10.2 2.4 0.59 1.0 1.0 1.0 13 12 12 12 3 3 2 14 13.6 3.3 0.5	38 9 6 3 8 2 39 32.1 40 2.3 12.1 2.4 0.62 2.6 16C 28 1.4 1.5 9.6 6 2 20 30.1 4.3 3.9 1.00 2.4 0.69 11.7 8C 17C 7C 10C 7C 9C 9.6 3.8 1.8 2 20 30.1 4.3 3.9 1.00 2.4 0.69 11.5 9 18 13C 15C 10C 7C 9C 9C 9.2 0.12 11.1 10 23 12 18 15 9 4 0.7 7 5 1 25 24.8 4.4 2.5 1.29 2.0 0.12 1.0 1 10 23 12 18 15 9 25 12 2 3 3 2 14 13.6 3.3 0.5 0.59 0.6 0.25 5.2	38 9 6 3 8 2 39 32.1 40 2.3 121 2.4 0.62 2.6 16c 28 14 15 9c 6c 39c 32.1 4.0 2.3 1.21 2.4 0.62 2.6 16c 28 14 15 9c 6c 39c 20c 0.2 4.030 11.7 8c 17c 7c 10c 7c 9c 20c 20c 30.1 4.3 3.9 1.00 2.4 0.59 11.5 9 18 13c 15c 14 8 25 36 8 7 7 5 1 25 24.8 44 2.5 1.29 2.0 0.12 10.1 10 23 2 18 15 9 17 2.7 2.1 1.8 15 9 17 2.7 2.1 1.1 1 1 1.3 1.3 1.0 1.0 1.7 1.0

Average Per Game

Career Highs (C=Set, T=Tied This Season)



- **SCHEDULE**
- ▼ TABLE OF CONTENTS
- **7** 2010 ROSTER

PLAYERS

- NICKY **ANOSIKE**
- SEIMONE **AUGUSTUS**
- REBEKKAH **BRUNSON**
- PQUANITRA
 HOLLINGSWORTH
- CHARDE **HOUSTON**
- MAÏGA-BA
- ▼ GABRIELA **MARGINEAN**
- NÚRIA **MARTÍNEZ**
- ▼ RASHANDA McCANTS
- LINDSAY WHALEN
- CANDICE WIGGINS
- MONICA WRIGHT
- FREE **AGENTS**

SECTIONS

- ADMINISTRATION
- **MEDIA**
- **7** 2009 RECAP
- HISTORY
- **F** RECORDS
- **PLAYOFFS**
- **PRESEASON**
- OPPONENTS
- **WNBA**
- COMMUNITY

TEAM ROSTER

2006



No.	Player	Pos	Ht	Wt	Birthdate	College	Yrs
25	Svetlana Abrosimova	F	6-2	169	07/09/80	Connecticut '01	5
33	Seimone Augustus	G	6-0	179	04/30/84	Louisiana State '06	R
5	Megan Duffy	G	5-7	135	07/13/84	Notre Dame '06	R
55	Vanessa Hayden	С	6-4	235	06/05/82	Florida '04	2
23	Amber Jacobs	G	5-8	150	06/29/82	Boston College '04	2
13	Chandi Jones	G	5-11	154	03/25/82	Houston '04	2
1	Tynesha Lewis	G	5-10	150	05/08/79	North Carolina State '01	5
44	Kristen Mann	F	6-2	180	08/10/83	UC Santa Barbara '05	1
3	Nicole Ohlde	F	6-5	185	03/13/82	Kansas State '04	2
10	Shona Thorburn	G	5-10	149	08/07/82	Utah '06	R
34	Adrian Williams	F	6-4	172	02/15/77	Southern California '99	5
20	Tamika Williams	F	6-2	200	04/12/80	Connecticut '02	4

Head Coach: Carolyn Jenkins (California-Berkeley)
Assistant Coach: Jim Lewis (West Virginia)

2006 Starting Lineups

Game #s	Forward	Forward	Center	Guard	Guard	Rec
1-2, 15 3-13, 16-33	Mann Mann	Ohlde T. Williams	Hayden Ohlde	Jacobs Jacobs	Augustus Augustus	0-3 10-19
14	Abrosimova	T. Williams	Ohlde	Jacobs	Augustus	0-1
34	Abrosimova	Mann	Ohlde	Jacobs	Augustus	0-1

2006 Day-By-Day

Date	Орр		Result	Hm	Rd	Total	Hi Scoring	Hi Rebounds	Hi Assists	Opponent	Att
May 23	CON	L	69-81	0-1	0-0	0-1	Augustus-21	Hayden-7	Jacobs-9	Douglas-28	9,471
May 24	@DET	L	69-78	0-1	0-1	0-2	Augustus-15	Hayden/A. Williams-5	Abrosimova-3	Ford-17	10,814
May 27	@WAS	L	75-90	0-1	0-2	0-3	Augustus-23	A. Williams-7	Jacobs-5	Beard-25	6,598
May 31	LA	W	114-71	1-1	0-2	1-3	Augustus-26	T. Williams-10	Thorbum-7	T. Moore-18	5,765
Jun 2	IND	W	92-87	2-1	0-2	2-3	Augustus-31	Ohlde-14	Ohlde-8	Whitmore-26	6,362
Jun 4	@HOU	L	62-85	2-1	0-3	2-4	Augustus-20	Ohlde-6	Jacobs-3	Snow-24	7,526
Jun 9	@SAN	W	86-79	2-1	1-3	3-4	Augustus-27	Ohlde-12	Jacobs-4	Thomas-17	5,998
Jun 11	HOU	W	75-62	3-1	1-3	4-4	Augustus-19	Ohlde-8	Mann-8	Thompson-19	5,525
Jun 14	SEA	L	66-74	3-2	1-3	4-5	Augustus-32	T. Williams-6	Jacobs-6	Lennox-15	5,273
Jun 16	@SAN	L	60- 90	3-2	1-4	4-6	Abrosimova/Hayden/ Lewis-10	A. Williams-7	Mann-2	S. Johnson-21	6,164
Jun 18	PH0	W	94-82	4-2	1-4	5-6	Augustus-32	T. Williams-12	Jacobs-6	Taurasi-23	5,596
Jun 22	@CON	L	62-79	4-2	1-5	5-7	Ohlde-16	Ohlde-7	Jacobs-6	Whalen/Dydek-16	6,573
Jun 24	NY	L	83-93	4-3	1-5	5-8	Augustus-29	A. Williams-13	Augustus/Ohlde-3	Farris-20	6,937
Jun 28	@PHO	L	78-81	4-3	1-6	5-9	Augustus-24	Augustus/Hayden-8	Jacobs-4	Pondexter-19	11,661
Jun 29	@SAC	L	78-87	4-3	1-7	5-10	Abrosimova/Mann-16	A. Williams-13	Abrosimova-4	Buescher-25	7,395
Jul 1	@SEA		75-92	4-3	1-8	5-11	Augustus-24	T. Williams-6	Jacobs-7	Jackson-25	7,240
Jul 5	WAS		84-74	5-3	1-8	6-11	Augustus-25	Ohlde-10	Jacobs-6	Teasley-20	5,108
Jul 7	DET	L	80-92	5-4	1-8	6-12	Augustus-26	T. Williams-7	Jacobs-3	Cash-19	5,477
Jul 9	SAN		85-80	6-4	1-8	7-12	Augustus-32	T. Williams-6	Jacobs-4	S. Johnson-20	5,718
Jul 16	LA		78-90	6-5	1-8	7-13	Augustus-25	Ohlde-8	Ohlde-5	Leslie-29	5,333
Jul 19	CHI		90-82	7-5	1-8	8-13	Jacobs-24	Abrosimova/Hayden-6	Abrosimova-5	Dupree-14	14,793
Jul 20	@HOU		55-78	7-5	1-9	8-14	Augustus-15	Augustus-6	Jacobs-4	Swoopes-24	7,171
Jul 22	SAC	L	59-86	7-6	1-9	8-15	Augustus-20	T. Williams-5	Lewis-5	Buescher/Powell-12	5,323
Jul 25	@CHA		70-62	7-6	2-9	9-15	Augustus-21	A. Williams-8	Mann-4	Sutton-Brown-22	4,592
Jul 27	CHA		68-81	7-7	2-9	9-16	Augustus-19	Hayden-9	Mann-5	Smith-21	7,318
Jul 28	@CHI		65-79	7-7	2-10	9-17	Hayden-18	Hayden-8	Hayden-3	Dales-20	2,967
Jul 30	@NY		69-78	7-7	2-11	9-18	Augustus-32	Mann/Ohlde-6	Mann-2	Christon/Farris-20	9,014
Aug 1	SEA	L	75-77	7-8	2-11	9-19	Mann-19	Ohlde-6	Jacobs-7	Bird-21	4,704
Aug 3	@IND	L	59-69	7-8	2-12		Augustus-16	T. Williams-10	Jacobs-4	Whitmore-18	6,002
Aug 4	HOU	L	73-77(OT)	7-9	2-12	9-21	Ohlde-25	T. Williams-13	Mann/Jacobs-4	Swoopes-22	5,681
Aug 6	SAN	W	82-68	8-9	2-12	10-21	Augustus-26	A. Williams/Ohlde-10	Mann-7	Young-23	5,138
Aug 8	@PHO	L	68-99	8-9		10-22	Augustus-19	A. Williams/Ohlde-8	Mann-4	Taylor-24	8,240
Aug 10	@SAC	L	66-74	8-9	2-14	10-23	Augustus-31	Ohlde/T. Williams-6	Abrosimova-3	Griffith-18	8,166
Aug 13	@LA	L	59- 78	8-9	2-15	10-24	Augustus-11	Abrosimova-9	Abrosimova-3	Leslie-24	8,653

	RE	COR	D	ŀ	IOM	ΙE	R	OAD		OT		T	EAM 1	WINN	NG &	LOS	SING ST	REAK:	S:											
OVERALL		10-2	24		8.	.9		2-15		0-1				0	VERA	LL				HON	ИE					ROAL	D			
EASTERN		4-1	0		3.	4		1-6	,	0-0				Lo	oss-3					Win	-1					Loss-	6			
WESTERN		6-1			5			1-9		0-1		1	ong:		/in-2					Win	-3					Win-	1			
					·	•		_		• -		_	0116.		-							-6 I	oss-6				-			
															l a	st:								SAN S	22-68	Win	02/0	6@1	SAMIZ	8026528
															Lu	Jt.										Loss:				
																					2000	. 00,		2,00		20001	00, 2			
MONTH		W/I	L			()FFI	ENSI			vs. (PP		HO	ME A	ITE	NDANCE													
May		1-6				7	10+	10-	9		.500	+ 6-1	6	17	Gam	es														
June		4-8				7	70<	0-:	15		.500	< 4-8		10	9,522	Tot	tal													
July		4-7				-	DEFI	ENS	E						142 A															
Aug.		1-3						7-2							,793															
nug.		10						3-1						14	,100	1116														
MARGINS			3	4	5	6	7	8	9	10	11	12	13	14	15	10	6 17	18	19	20	21	22	23	24	25	26	27	20	29	30+
		. 2	3	4	3	0	1	•	9		11	_	13	14	13	10	0 11	10	19	20	21	22	23	24	25	20	21	20	25	30+
WON BY:					2		1	2	0	1		1	1	1			0						_			1				
LOST BY:		1	1	1				2	3	2		3	1	1	1		2		1				2				1			2
At Start Of				OV	ER/	ALL				номі			RO	AD			FG%		OV	ERALI			но	ME		R	OAD			
2nd Half	Ahead				-	7-4				5-4	1		2	2-0			-44%			2-19)			0-6			2-13			
	Behind	1:			3-	19				3-4	1		0-	15		4	5-49%			4-5	5			4-3			0-2			
	Tied:)-1				0-1)-0			0-54%			3-0				3-0			0-0			
																	5-59%			1-0				1-0			0-0			
																	+60%			0-0				0-0			0-0			
																	. 00 70			0-0	,		_	0-0			0-0			



EXPECT **GREAT**

INFORMATION

- SCHEDULE
- TABLE OF CONTENTS
- **7** 2010 ROSTER

PLAYERS

- NICKY **ANOSIKE**
- SEIMONE **AUGUSTUS**
- REBEKKAH **BRUNSON**
- P QUANITRA HOLLINGSWORTH
- CHARDE **HOUSTON**
- ▼ HAMCHÉTOU MAÏGA-BA
- **▼** GABRIELA **MARGINEAN**
- NÚRIA **MARTÍNEZ**
- ▼ RASHANDA McCANTS
- LINDSAY WHALEN
- CANDICE WIGGINS
- MONICA WRIGHT
- FREE **AGENTS**

SECTIONS

- ADMINISTRATION
- **MEDIA**
- **7** 2009 RECAP
- HISTORY
- **F** RECORDS
- **PLAYOFFS**
- **PRESEASON**
- OPPONENTS
- OITOINLI
- **WNBA**
- COMMUNITY

TEAMSTATISTICS

20	O6 OF	FF	NSI	VF	G	AM	IF.	RY	GA	ME	ST	AT	IST	ורי								
Date	OpponentV	_	Min	FG	FGA		FG	FGA	Pct	FT	FTA	Pct	Off	Def	Tot	Ast	PF	StI	TO	Blk	Pts	
M23	CONNECTICUT		200	27			3	13	.231	12	15	.800	15	26	41	15	21	4	12	4	69	
M24	@ Detroit	L 1	200	26	65	.400	5	13	.385	12	17	.706	10	17	27	9	21	7	14	5	69	
M27	@ Washington	L 1	200	24	53	.453	8	14	.571	19	33	.576	9	20	29	16	18	8	25	4	75	
M31	LOS ANGELES	W 1	200	39	70	.557	15	22	.682	21	29	.724	14	27	41	29	27	7	10	2	114	
Jn2	INDIANA	W 1	200	33	62	.532	7	12	.583	19	26	.731	8	17	25	28	15	7	13	3	92	
Jn4	@ Houston	L 1	200	24	64	.375	2	11	.182	12	13	.923	6	22	28	10	22	5	19	1	62	
Jn9	@ San Antonio	W 1	200	30	69	.435	5	9	.556	21	28	.750	18	31	49	11	17	5	16	3	86	
Jn11	HOUSTON	W 1	200	36	73	.493	1	9	.111	2	3	.667	8	28	36	22	13	8	12	2	75	
Jn14	SEATTLE	L 1	200	27	61	.443	5	13	.385	7	12	.583	6	20	26	15	21	11	19	2	66	
Jn16	@ San Antonio	L 1	200	21	72	.292	1	9	.111	17	25	.680	13	26	39	7	21	8	11	5	60	
Jn18	PHOENIX	W 1	200	36	71	.507	3	9	.333	19	28	.679	14	29	43	18	21	6	18	2	94	
Jn22	@ Connecticut	L 1	200	28	78	.359	2	10	.200	4	5	.800	9	22	31	16	17	4	6	2	62	
Jn24	NEW YORK	L 1	200	29	71	.408	10	21	.476	15	21	.714	11	21	32	12	18	2	8	3	83	
Jn28	@ Phoenix	L 1	200	32	71	.451	2	16	.125	12	17	.706	11	21	32	15	20	6	16	0	78	
Jn29	@ Sacramento	L 1	200	30	68	.441	7	15	.467	11	15	.733	14	18	32	13	27	5	20	6	78	
Jy1	@ Seattle	L 1	200	25	65	.385	5	11	.455	20	27	.741	7	18	25	14	21	6	12	2	75	
Jy5	WASHINGTON	W 1	200	28	61	.459	5	13	.385	23	31	.742	8	27	35	15	13	7	14	2	84	
Jy7	DETROIT	L 1	200	28	63	.444	3	11	.273	21	33	.636	11	16	27	13	21	8	15	4	80	
Jy9	SAN ANTONIO	W 1	200	30	66	.455	4	10	.400	21	25	.840	9	19	28	13	16	8	7	2	85	
Jy16	LOS ANGELES	L 1	200	29	59	.492	3	11	.273	17	26	.654	9	21	30	17	18	4	18	6	78	
Jy19	CHICAGO	W 1	200	34		.507	7	13	.538	15	23	.652	10	29	39	18	16	4	19	5	90	
Jy20	@ Houston		200	21			3	10	.300	10	16	.625	6	19	25	15	21	7	17	2	55	
Jy22	SACRAMENTO		200	23		.451	0	7	.000	13	15	.867	8	18	26	11	24	5	24	3	59	
Jy25	@ Charlotte		200	29	-		3	8	.375	9	12	.750	11	31	42	13	22	5	19	9	70	
Jy27	CHARLOTTE		200	26		.448	3	8	.375	13	17	.765	4	27	31	14	22	4	24	8	68	
Jy28	@ Chicago		200	25			3	9	.333	12	16	.750	11	20	31	11	25	4	16	2	65	
Jy30	@ New York		200	21	63		5	19	.263	22	25	.880	10	24	34	4	21	5	16	3	69	
A1	SEATTLE		200	31	-		4	12	.333	9	14	.643	8	20	28	17	15	9	11	2	75	
43	@ Indiana	L 1	200	24		.436	2	8	.250	9	15	.600	7	30	37	15	23	6	24	4	59	
44	HOUSTON	L 1	225	25		.352	5	12	.417	18	26	.692	14	30	44	16	16	2	15	6	73	
46	SAN ANTONIO		200	34			7	17	.412	7	13	.538	9	37	46	19	17	4	16	1	82	
48	@ Phoenix		200	24			6	22	.273	14	25	.560	20	23	43	7	17	2	15	1	68	
A10	@ Sacramento	L 1	200	22		.373	2	13	.154	20	22	.909	5	26	31	11	15	6	14	3	66	
A13	@ Los Angeles	L 1	200	24		.393	2	9	.222	9	13	.692	7	24	31	12	12	4	15	4	59	
Seasor		34	6825		2211	.427		419	.353	485	681	.712	340	804	1144	491	654	193	530			
Seasor	1 Averages		200.7	27.8	65.0		4.4	12.3		14.3	20.0		10.0	23.6	33.6	14.4	19.2	5.7	15.6	3.3	74.2	

2006 DEFENSIVE GAME BY GAME STATISTICS -

Date	OpponentW/LG	Min	FG	FGA Pct	FG	FGA	Pct	FT	FTA	Pct	Off	Def	Tot	Ast	PF	Stl	TO	Blk	Pts	
M23	CONNECTICUT L 1	200	26	64 .406	7	19	.368	22	25	.880	10	28	38	17	16	8	9	2	81	
M24	@ Detroit L 1	200	30	62 .484	2	6	.333	16	25	.640	11	24	35	18	20	6	15	3	78	
M27	@ Washington L 1	200	35	75 .467	7	15	.467	13	16	.813	15	19	34	23	26	16	16	4	90	
M31	LOS ANGELES W 1	200	24	59 .407	5	21	.238	18	29	.621	6	18	24	17	29	6	13	2	71	
Jn2	INDIANA W 1	200	35	69 .507	7	17	.412	10	13	.769	13	18	31	20	22	8	17	1	87	
Jn4	@ Houston L 1	200	31	66 .470	5	13	.385	18	25	.720	10	29	39	20	15	7	11	1	85	
Jn9	@ San Antonio W 1	200	32	78 .410	6	18	.333	9	13	.692	10	16	26	19	25	12	10	4	79	
Jn11	HOUSTON W 1	200	25	64 .391	3	13	.231	9	11	.818	7	22	29	15	9	5	15	7	62	
Jn14	SEATTLE L 1	200	28	66 .424	4	18	.222	14	21	.667	12	24	36	15	17	8	19	6	74	
Jn16	@ San Antonio L 1	200	32	77 .416	6	22	.273	20	23	.870	16	40	56	16	19	6	14	1	90	
Jn18	PHOENIX W 1	200	25	68 .368	6	25	.240	26	29	.897	6	22	28	10	25	11	11	7	82	
Jn22	@ Connecticut L 1	200	31	71 .437	4	15	.267	13	17	.765	15	35	50	18	11	3	11	5	79	
Jn24	NEW YORK L 1	200	35	68 .515	7	13	.538	16	19	.842	8	28	36	23	21	6	13	3	93	
Jn28	@ Phoenix L 1	200	29	69 .420	8	22	.364	15	20	.750	15	21	36	16	20	8	15	1	81	
Jn29	@ Sacramento L 1	200	28	66 .424	4	11	.364	27	36	.750	17	19	36	16	21	12	11	5	87	
Jy1	@ Seattle L 1	200	34	62 .548	3	11	.273	21	21	1.000	4	28	32	20	22	6	16	5	92	
Jy5	WASHINGTON W 1	200	30	72 .417	8	22	.364	6	7	.857	11	21	32	21	26	9	16	2	74	
Jy7	DETROIT L 1	200	32	63 .508	6	9	.667	22	26	.846	6	26	32	19	24	9	16	4	92	
Jy9	SAN ANTONIO W 1	200	30	63 .476	10	24	.417	10	12	.833	6	25	31	22	18	5	14	0	80	
Jy16	LOS ANGELES L 1	200	33	67 .493	0	5	.000	24	32	.750	14	18	32	19	21	12	8	7	90	
Jy19	CHICAGO W 1	200	32	72 .444	5	17	.294	13	19	.684	10	22	32	19	22	16	13	1	82	
Jy20	@ Houston L 1	200	29	58 .500	3	10	.300	17	20	.850	9	27	36	17	16	11	18	1	78	
Jy22	SACRAMENTO L 1	200	33	63 .524	4	15	.267	16	27	.593	12	17	29	23	20	12	11	0	86	
Jy25	@ Charlotte W 1	200	19	69 .275	7	22	.318	17	27	.630	13	21	34	13	13	10	11	3	62	
Jy27	CHARLOTTE L 1	200	30	82 .366	4	18	.222	17	22	.773	15	23	38	18	17	14	12	5	81	
Jy28	@ Chicago L 1	200	26	60 .433	8	18	.444	19	28	.679	10	23	33	16	16	8	10	5	79	

Date	OpponentW	I/LG	Min	FG	FGA	Pct	FG	FGA	Pct	FT	FTA	Pct	Off	Def	Tot	Ast	PF	Stl	TO	Blk	Pts
Jy30	@ New York	L 1	200	27	61	.443	4	14	.286	20	25	.800	8	27	35	17	16	10	17	7	78
A1	SEATTLE	L 1	200	26	56	.464	9	16	.563	16	16	1.000	9	20	29	20	12	5	14	2	77
A3	@ Indiana	L 1	200	25	70	.357	3	15	.200	16	24	.667	11	23	34	16	12	15	12	7	69
A4	HOUSTON	L 1	225	31	83	.373	5	17	.294	10	16	.625	16	30	46	17	21	10	9	4	77
A6	SAN ANTONIO	W 1	200	22	71	.310	2	13	.154	22	28	.786	10	27	37	12	14	6	8	3	68
A8	@ Phoenix	L 1	200	37	76	.487	9	28	.321	16	18	.889	10	36	46	28	17	11	8	5	99
A10	@ Sacramento	L 1	200	28	69	.406	4	8	.500	14	20	.700	13	29	42	19	16	9	13	4	74
A13	@ Los Angeles	L 1	200	34	75	.453	4	12	.333	6	9	.667	14	26	40	26	14	8	12	7	78
Seasor	Totals	34	6825	1004	2314	.434	179	542	.330	548	719	.762	372	832	1204	625	633	308	438	124	2735
Seasor	Averages		200.7	29.5	68.1		5.3	15.9		16.1	21.1		10.9	24.5	35.4	18.4	18.6	9.1	12.9	3.6	80.4

2006 Final Statistics

Single-Game Highs

				Fi	ield Goa	ıls	. ;	3-Poin	t FG		Free Th	rows		Rebour	ıds								
PLAYER	G	GS	MIN	FG	FGA	PCT	FG	FGA	PCT	FT	FTA	PCT	OFF	DEF	TOT	AST	PF	DQ	STL	TO	BLK	PTS	AVG
Augustus	34	34	1124	283	620	.456	30	85	.353	148	165	.897	15	113	128	50	58	0	21	71	18	744	21.9
Ohlde	34	34	870	120	265	.453	0	1	.000	87	131	.664	61	129	190	54	99	0	20	74	25	327	9.6
Jacobs	34	34	861	96	214	.449	40	102	.392	47	57	.825	17	73	90	115	71	0	26	90	2	279	8.2
Abrosimova	34	2	724	99	241	.411	24	65	.369	41	62	.661	44	62	106	54	66	0	34	61	1	263	7.7
Mann	33	33	894	92	238	.387	36	96	.375	25	34	.735	23	90	113	94	71	0	19	50	7	245	7.4
Hayden	33	3	424	68	169	.402	0	0	.000	41	66	.621	41	74	115	19	118	2	6	44	44	177	5.4
A. Williams	32	0	488	60	134	.448	0	1	.000	37	69	.536	40	109	149	8	60	1	25	19	8	157	4.9
T. Williams	31	30	672	65	147	.442	1	9	.111	16	36	.444	73	101	174	21	44	0	16	37	1	147	4.7
Duffy	31	0	387	33	92	.359	12	37	.324	27	39	.692	10	19	29	36	37	0	9	24	0	105	3.4
Jones	6	0	38	5	9	.556	3	4	.750	4	4	.000	2	3	5	3	3	0	1	2	0	17	2.8
Lewis	19	0	202	19	55	.345	1	11	.091	7	10	.700	10	17	27	18	16	0	12	16	5	46	2.4
Thorbum	22	0	141	5	27	.185	1	8	.125	5	8	.625	4	14	18	19	11	0	4	14	2	16	0.8
LYNX	34		6825	945	2211	.427	148	419	.353	485	681	.712	340	804	1144	491	654	3	193	530	113	2523	74.2
OPPONENTS	34		6825	1004	2314	.434	179	542	.330	548	719	.762	372	832	1204	625	633	4	308	438	124	2735	80.4

PLAYER	MIN	REB	AST	ST	TO	BI	PTS	MIN	REB	AST	STL	TO	BLK	PTS	FG	FGA	FT	FTA	REB	AST	PTS	
Augustus	39	8	5	2	6	3	32	33.1	3.8	1.5	0.6	21	0.5	21.9	130	28C	14C	15C	80	5C	32C	
Ohlde	43	14	8	3	6	5	25	25.6	5.6	1.6	0.6	2.2	0.7	9.6	90	18T	10	14	14C	80	25C	
Jacobs	35	7	9	4	6	1	24	25.3	2.6	3.4	0.8	2.6	0.1	8.2	70	110	7C	90	70	90	24C	
Abrosimova	32	9	5	3	5	1	21	21.3	3.1	1.6	1.0	1.8	0.0	7.7	10	23	12	18	15	9	27	
Mann	41	9	8	3	7	1	19	27.1	3.4	2.8	0.6	1.5	0.2	7.4	70	12C	4C	4T	9T	80	19C	
Hayden	28	9	3	2	4	4	18	12.8	3.5	0.6	0.2	1.3	1.3	5.4	8T	18	5T	80	11	3C	18T	
A. Williams	28	13	2	4	2	1	13	15.3	4.7	0.3	0.8	0.6	0.3	4.9	9	18	8	90	16	4	20	
T. Williams	31	13	2	2	6	1	12	21.7	5.6	0.7	0.5	1.2	0.0	4.7	9	15	8	11	14	5	22	
Duffy	29	3	5	1	3	0	13	12.5	0.9	1.2	0.3	0.8	0.0	3.4	30	80	5C	80	30	5C	130	
Jones	9	2	1	1	1	0	6	6.3	0.8	0.5	0.2	0.3	0.0	2.8	7	17	5	8	7	6	17	
Lewis	25	4	5	3	4	3	10	10.6	1.4	0.9	0.6	0.8	0.3	2.4	6	13	5	6	8	5C	19	
Thorburn	20	4	7	1	2	1	3	6.4	0.9	0.9	0.2	0.7	0.1	0.8	1C	4C	3C	4C	4C	7C	30	
			'	1	2	1	_			0.5								40				
LYNX	225	49	29	11	24	9	114	200.7	33.6	14.4	5.7	15.6	3.3	74.2	39C	78C	37	45		29C :		
OPPONENTS	225	56	28	16	17	7	99	200.7	35.4	18.4	9.1	12.9	3.6	80.4	37C	83T	31	37	56C	28C	100	

Average Per Game

Career Highs (C=Set, T=Tied This Season



- SCHEDULE
- TABLE OF CONTENTS
- **2010 ROSTER**

PLAYERS

- NICKY **ANOSIKE**
- SEIMONE **AUGUSTUS**
- REBEKKAH **BRUNSON**
- P QUANITRA HOLLINGSWORTH
- CHARDE **HOUSTON**
- ▼ HAMCHÉTOU MAÏGA-BA
- F GABRIELA **MARGINEAN**
- NÚRIA **MARTÍNEZ**
- ▼ RASHANDA McCANTS
- LINDSAY WHALEN
- CANDICE WIGGINS
- MONICA WRIGHT
- FREE **AGENTS**

SECTIONS

- ADMINISTRATION
- **MEDIA**
- **7** 2009 RECAP
- HISTORY
- **F** RECORDS
- **PLAYOFFS**
- PRESEASON
- ▼ OPPONENTS
- **WNBA**
- COMMUNITY

TEAM ROSTER

2005



No.	Player	Pos	Ht	Wt	Birthdate	College	Yrs
25	Svetlana Abrosimova	F	6-2	169	07/09/80	Connecticut '01	4
21	Jacqueline Batteast	F	6-0	169	03/26/83	Notre Dame '05	R
8	Kristi Harrower	G	5-4	139	03/04/75	Australia	6
55	Vanessa Hayden	C	6-4	235	06/05/82	Florida '04	1
23	Amber Jacobs	G	5-8	150	06/29/82	Boston College '04	1
13	Chandi Jones	G	5-11	154	03/25/82	Houston '04	1
24	Amanda Lassiter	F	6-1	160	06/09/79	Missouri '01	5
1	Tynesha Lewis	G	5-10	150	05/08/79	North Carolina State '01	4
5	Stacey Lovelace	F	6-4	170	12/05/74	Purdue '96	4
44	Kristen Mann	F	6-2	180	08/10/83	UC Santa Barbara '05	R
3	Nicole Ohlde	F	6-5	185	03/13/82	Kansas State '04	1
9	Stacey Thomas	F	5-10	153	08/29/78	Michigan '00	6
20	Tamika Williams	F	6-2	200	04/12/80	Connecticut '02	3

Head Coach: Suzie McConnell Serio (Penn State)

Assistant Coaches: Nancy Darsch (Springfield College), Carolyn Jenkins (California-Berkeley)

2005 Starting Lineups

Game #s	Forward	Forward	Center	Guard	Guard	Rec
1-4, 8, 10	Abrosimova	Williams	Ohlde	Harrower	Smith	2-4
5-7, 9, 11-18,	21-23 Abrosimova	Ohlde	Hayden	Harrower	Smith	8-7
19	Lovelace	Ohlde	Hayden	Harrower	Smith	0-1
20	Lassiter	Ohlde	Hayden	Harrower	Smith	1-0
24-25	Abrosimova	Ohlde	Hayden	Harrower	Lassiter	0-2
26-31	Abrosimova	Ohlde	Hayden	Harrower	Jones	3-3
32-33	Abrosimova	Williams	Óhlde	Harrower	Jones	0-2
34	Lovelace	Williams	Ohlde	Harrower	Jones	0-1

2005 Day-By-Day

Date	Орр		Result	Hm	Rd	Total	Hi Scoring	Hi Rebounds	Hi Assists	Opponent	Att
May 22	@HOU	L	65-79	0-0	0-1	0-1	Ohlde-18	Ohlde/Williams-8	Harrower-4	Swoopes-27	8,250
May 25	LA	W	68-65	1-0	0-1	1-1	Smith-24	Ohlde-7	Ohlde-5	Holdsclaw-14	5,665
May 29	SAC	L	66-67	1-1	0-1	1-2	Smith-23	Hayden-8	Jacobs-4	Griffith-18	4,190
Jun 3	@WAS	L	71-74	1-1	0-2	1-3	Smith-20	Ohlde-8	Jacobs/Lovelace-3	Melvin-17	9,620
Jun 4	CHA	W	73-67	2-1	0-2	2-3	Smith-17	Hayden/Ohlde-6	Smith-6	Sutton-Brown-14	10,974
Jun 7	@HOU	W	62-58	2-1	1-2	3-3	Smith-21	Ohlde-11	Abrosimova-6	Snow-15	4,253
Jun 11	WAS	W	78-60	3-1	1-2	4-3	Smith-27	Ohlde-8	Harrower-6	Beard-19	4,263
Jun 15	@SEA	W	86-81 (OT)	3-1	2-2	5-3	Smith-21	Ohlde-10	Harrower-5	Jackson-26	7,789
Jun 17	@SAC	L	50-67	3-1	2-3	5-4	Abrosimova-13	Abrosimova-9	Abrosimova/Harrower-3	Powell-18	7,780
Jun 18	@LA	L	56-69	3-1	2-4	5-5	Ohlde-10	Williams-7	Williams-3	Holdsclaw/Leslie-17	7,815
Jun 22	PHO	W	75-59	4-1	2-4	6-5	Ohlde-14	Hayden/Lassiter-7	Smith-5	Taurasi-14	4,817
Jun 24	@IND	L	55-57	4-1	2-5	6-6	Smith-17	Ohlde-8	Jacobs/Ohlde-4	Miller/Schumacher-10	8,475
Jun 26	SEA	W	73-70	5-1	2-5	7-6	Smith-22	Harrower-7	Jacobs-4	Batkovic-12	5,352
Jun 28	SAN	W	63-53	6-1	2-5	8-6	Hayden-17	Abrosimova/Ohlde-7	Harrower-6	Feenstra-16	4,808
Jun 30	@CON	L	56-71	6-1	2-6	8-7	Smith-11	Ohlde-7	Ohlde-4	Sales-18	6,869
Jul 7	@CHA	L	58-66	6-1	2-7	8-8	Hayden-13	Hayden-10	Harrower-4	Feaster-19	4,071
Jul 13	DET	W	71-61	7-1	2-7	9-8	Abrosimova-22	Ohlde-8	Smith-4	Nolan-13	12,891
Jul 15	@NY	W	64-60	7-1	3-7	10-8	Hayden-14	Hayden-9	Abrosimova-5	Robinson-13	10,682
Jul 17	CON	L	53-72	7-2	3-7	10-9	Lassiter/Smith-11	Hayden/Ohlde-9	Smith-3	Dydek-17	9,011
Jul 19	IND	W	66-45	8-2	3-7	11-9	Ohlde-15	Hayden/Williams-7	Lovelace-6	Catchings-12	6,219
Jul 24	NY	L	47-59	8-3	3-7	11-10	Ohlde-17	Four Tied-4	Harrower-6	Hammon-13	5,703
Jul 26	@SAN	L	71-78	8-3	3-8	11-11	Ohlde/Williams-12	Hayden-11	Harrower-6	Feenstra-16	6,823
Jul 29	PH0	L	65-69	8-4	3-8	11-12	Abrosimova-20	Ohlde-11	Harrower-5	Taylor-20	5,723
Jul 31	@SAC	L	54-67	8-4	3-9	11-13	Ohlde-10	Ohlde-9	Jacobs-3	Brunson-14	5,708
Aug 3	@PHO	L	64-70	8-4	3-10	11-14	Abrosimova-19	Jones/Ohlde-6	Jacobs-3	Stepanova-18	5,865
Aug 7	LA	W	76-72	9-4	3-10	12-14	Harrower-15	Abrosimova-9	Abrosimova/Ohlde-4	Leslie-20	8,828
Aug 9	SAN	W	76-72	10-4	3-10	13-14	Lovelace-17	Hayden-11	Jacobs-5	Ferdinand/Ngoyisa-17	6,009
Aug 11	@DET	L	66-72 (OT)	10-4	3-11	13-15	Abrosimova-18	Williams-7	Harrower-4	Smith-13	8,845
Aug 12	SEA	L	66-72	10-5	3-11	13-16	Jones-16	Hayden-11	Jones-6	Bird-20	6,352
Aug 16	HOU	W	73-62	11-5	3-11	14-16	Jones-17	Abrosimova/Ohlde/ Williams-6	Jones-6	Swoopes-21	5,920
Aug 18	@SEA	L	60-76	11-5	3-12	14-17	Ohlde-17	Williams-14	Harrower-3	Jackson-18	9.245
Aug 21	@PHO	Ĺ	69-83	11-5	3-13		Abrosimova/Ohlde-14	Mann-9	Jacobs-5	Taurasi-17	6,310
Aug 23	@LA	Ĺ	63-74	11-5	3-14	14-19	Ohlde-16	Williams-5	Jones-4	Holdsclaw-20	8,454
Aug 27	SAC	ī	52+61	11-6	3-14	14-20	Ohlde-18	Lassiter-7	Jacobs/Lovelace/	Griffith-17	6,722
	2.10						omao 20	Edocitor	Ohlde-3		-,

OVERALL EASTERN WESTERN	14-20 5-7 9-13	7	1	ME 1-6 4-2 7-4		3-14 1-5 2-9	;	0T 1-1 0-1 1-0			EAM V	O'	NG & VERA oss-4 in-4	LL	NG ST	REAK	S:	HOI Los Win	s-1 l-6 Loss Wiw	in080/8		HOH	0 0376 2 4-63		7	18 (2)	BAIC450	2361
MONTH May June July Aug.	W/L 3-7 3-6 7-5 1-2				70+	9-2 5-1)PP + 9-1 < 5-7		17 11: 6,6	Gam 3,447	es Total verage														
MARGINS WON BY: LOST BY: At Start Of:	1 2 1 1	1	4 ! 4 : 1	3	3 1	8	9	10 2	11 1 1	1 0	13 2 VERA	14 2 LL	15	1	17 1 OME	18 1	19	20 ROAI	21 1	22	23	24	25	26	27	28	29	30+
2nd Qtr A B	nead: ehind: ed:		1	10-5 3-15 1-0			5	-44% 5-49% 0-54% 5-59%	6		6-: 5 3				4-5 5-0 2-1 0-0			2-1: 0-: 1-! 0-!	1 3 0 0 0									



EXPECT GREAT

INFORMATION

- SCHEDULE
- TABLE OF CONTENTS
- **7** 2010 ROSTER

PLAYERS

- NICKY **ANOSIKE**
- SEIMONE **AUGUSTUS**
- ▼ REBEKKAH **BRUNSON**
- V QUANITRA Hollingsworth
- CHARDE **HOUSTON**
- HAMCHÉTOU MAÏGA-BA
- ▼ GABRIELA **MARGINEAN**
- NÚRIA **MARTÍNEZ**
- ▼ RASHANDA McCANTS
- LINDSAY WHALEN
- CANDICE WIGGINS
- MONICA WRIGHT
- FREE **AGENTS**

SECTIONS

- ADMINISTRATION
- **MEDIA**
- **7** 2009 RECAP
- HISTORY
- **F** RECORDS
- **PLAYOFFS**
- **PRESEASON**
- ▼ OPPONENTS
- OITOINL
- WNBA
- COMMUNITY

TEAMSTATISTICS

200	05 OFFEN	ISIV	EC	JAI	ME	BY	GA	ME	ST	ATI	ST	ICS
Date	OpponentW/LG	Min	FG	FGA	Pct	FG FGA	Pct	FT	FTA	Pct	Off	Def

Season	Averages		201.5	23.6	57.2		5.1	14.5		12.9	17.7		9.1	21.0	30.1	15.6	18.4	7.6	15.8	3.7	65.0	
Season	Totals 3	34	6850	801	1946	.412	172	492	.350	437	601	.727	310	715	1025	531	624	258	536	127	2211	
A27	SACRAMENTO L		200	20	54	.370	2	10	.200	10	12	.833	3	24	27	15	24	9	20	2	52	
A23	@ Los Angeles L		200	23	47	.489	4	13	.308	13	15	.867	4	14	18	15	20	8	15	0	63	
A21	@ Phoenix L	_	200	26	59	.441	4	14	.286	13	19	.684	8	19	27	14	17	5	10	5	69	
A18	@ Seattle 1		200	24	68	.353	2	14	.143	10	15	.667	9	19	28	11	18	9	9	1	60	
A16	HOUSTON W		200	28	61	.459	4	14	.286	13	19	.684	7	23	30	21	20	6	11	2	73	
A12	SEATTLE L		200	26	71	.366	5	16	.313	9	11	.818	14	16	30	15	17	6	11	1	66	
49 411	@ Detroit L	_	225	23	54	.415	7	16	.438	13	20	.650	4	23	27	13	30	7	23	4	66	
47 49	SAN ANTONIO W	_	200	26	63	.413	7	14	.500	17	25	.680	18	13	31	17	21	12	16	8	76	
43 47	LOS ANGFLES W		200	25	59	.458	7	14	.500	15	22	.682	14	22	36	22	23	10	20	1	76	
Jy31 A3	@ Phoenix L		200	25	63	.305	7	20	.280	7	15	.467	13	17	30	10	23	7	15	6	64	
Jy29	@ Sacramento L		200	19	52	.365	4	14	.030	12	21	.571	13	14	29	18	20	11	21	4	54	
,	@ San Antonio L PHOENIX L		200	27	48	.415 .521	4	15	.267	13	15	.867	12	22	29	18	16	7	20	4	65	
Jy24		-		19 27	54 65	.352	0	15		9	15	.818	12	18 22	34	16	18	11	11	3	71	
ly19	NFW YORK I		200				-	13	.462		13	.769	_		26	15		_	12	3	47	
Jy17	CONNECTICUT L INDIANA W		200	17 25	58 54	.293	5	14	.357	14	19	.737	12	20	32	21	10 17	6	15 12	3	53 66	
Jy15	@ New York W		200	27	51	.529	5	13	.385	5	9	.556	10	23	33	19	19	6	17	5	64	
Jy13	DETROIT W		200	28	60	.467	10	15	.667	5	13	.385	6	21	27	22	11	11	17	4	71	
Jy7	@ Charlotte L		200	25	52	.481	3	11	.273	5	6	.833	9	17	26	12	17	2	20	6	58	
	@ Connecticut L		200	22	62	.355	4	15	.267	8	10	.800	11	17	28	15	16	9	14	1	56	
Jn28	SAN ANTONIO W	-	200	27	63	.429	1	13	.077	8	9	.889	11	22	33	21	9	11	15	4	63	
Jn26	SEATTLE W		200	21	59	.356	9	21	.429	22	30	.733	14	21	35	18	21	8	14	7	73	
Jn24	@ Indiana L		200	18	53	.340	9	18	.500	10	12	.833	8	26	34	13	14	6	17	6	55	
Jn22	PHOENIX W		200	25	52	.481	3	8	.375	22	29	.759	7	30	37	18	19	11	18	5	75	
	@ Los Angeles L		200	18	57		3	11	.273	17	24	.708	13	20	33	11	21	8	16	4	56	
	@ Sacramento L		200	18	52	.346	3	15	.200	11	15	.733	2	24	26	13	23	6	20	3	50	
Jn15	@ Seattle W		225	25	68	.368	5	20	.250	31	35	.886	12	22	34	16	22	10	16	3	86	
Jn11	WASHINGTON W		200	27	53	.509	10	17	.588	14	17	.824	7	24	31	22	19	9	13	3	78	
Jn7	@ Houston W		200	20	53	.377	3	11	.273	19	24	.792	7	28	35	11	14	9	16	6	62	
Jn4	CHARLOTTE W	1	200	27	50	.540	5	11	.455	14	20	.700	9	16	25	15	20	6	17	9	73	
Jn3	@ Washington L	1	200	26	57	.456	5	17	.294	14	22	.636	5	23	28	14	19	4	14	3	71	
M29	SACRAMENTO L	1	200	22	58	.379	7	16	.438	15	15	1.000	11	22	33	15	14	8	14	3	66	
M25	LOS ANGELES W	1	200	22	55	.400	8	21	.381	16	20	.800	8	24	32	17	16	7	22	4	68	
M22	@ Houston L	1	200	23	61	.377	4	14	.286	15	22	.682	13	18	31	13	18	4	15	1	65	
vate	Upponentw/I	LG	IVIII	Իև	ruA	PCt	ru	FGA	PCT	FI	FIA	PCT	UIT	Det	101	AST	PF	Sti	10	BIK	Pts	

2005 DEFENSIVE GAME BY GAME STATISTICS

Date	OpponentW/LG	Min	FG	FGA Pct	FG	FGA	Pct	FT	FTA	Pct	Off	Def	Tot	Ast	PF	Stl	TO	Blk	Pts
M22	@ Houston L 1	200	29	64 .453	5	6	.833	16	20	.800	15	20	35	13	21	11	9	3	79
M25	LOS ANGELES W 1	200	26	71 .366	4	11	.364	9	11	.818	12	22	34	16	22	8	16	6	65
M29	SACRAMENTO L 1	200	26	61 .426	3	11	.273	12	16	.750	10	21	31	19	19	6	14	0	67
Jn3	@ Washington L 1	200	28	58 .483	6	12	.500	12	22	.545	6	23	29	15	25	7	12	2	74
Jn4	CHARLOTTE W 1	200	25	63 .397	3	10	.300	14	20	.700	12	14	26	18	23	8	17	2	67
Jn7	@ Houston W 1	200	22	62 .355	1	7	.143	13	19	.684	10	18	28	9	20	9	13	4	58
Jn11	WASHINGTON W 1	200	21	54 .389	7	19	.368	11	15	.733	7	15	22	13	19	9	13	3	60
Jn15	@ Seattle W 1	225	34	70 .486	3	8	.375	10	12	.833	11	21	32	17	27	7	18	8	81
Jn17	@ Sacramento L 1	200	25	59 .424	3	10	.300	14	22	.636	11	26	37	18	20	12	17	3	67
Jn18	@ Los Angeles L 1	200	26	53 .491	4	5	.800	13	22	.591	6	25	31	18	25	7	15	9	69
Jn22	PHOENIX W 1	200	19	72 .264	6	23	.261	15	18	.833	15	21	36	15	27	7	16	2	59
Jn24	@ Indiana L 1	200	23	66 .348	5	17	.294	6	9	.667	10	22	32	16	16	11	9	5	57
Jn26	SEATTLE W 1	200	24	62 .387	2	10	.200	20	21	.952	10	22	32	16	28	7	15	5	70
Jn28	SAN ANTONIO W 1	200	20	52 .385	4	14	.286	9	11	.818	6	20	26	13	15	5	17	2	53
Jn30	@ Connecticut L 1	200	28	56 .500	6	12	.500	9	10	.900	7	25	32	21	14	6	16	4	71
Jy7	@ Charlotte L 1	200	23	52 .442	5	12	.417	15	20	.750	9	15	24	15	15	14	13	5	66
Jy13	DETROIT W 1	200	26	68 .382	3	13	.231	6	10	.600	14	23	37	16	19	9	19	4	61
Jy15	@ New York W 1	200	22	51 .431	5	17	.294	11	16	.688	5	15	20	12	17	13	8	1	60
Jy17	CONNECTICUT L 1	200	32	64 .500	3	9	.333	5	5	1.000	9	27	36	21	22	8	13	7	72
Jy19	INDIANA W 1	200	18	52 .346	2	9	.222	7	10	.700	6	23	29	11	18	4	18	4	45
Jy24	NEW YORK L 1	200	20	47 .426	5	12	.417	14	18	.778	9	21	30	15	12	2	16	4	59
Jy26	@ San Antonio L 1	200	30	61 .492	5	8	.625	13	20	.650	8	22	30	15	19	9	8	4	78
Jy29	PHOENIX L 1	200	26	64 .406	4	11	.364	13	15	.867	12	17	29	14	13	12	11	1	69
Jy31	@ Sacramento L 1	200	27	52 .519	2	6	.333	11	13	.846	8	21	29	16	17	15	19	6	67
A3	@ Phoenix L 1	200	25	55 .455	2	6	.333	18	28	.643	13	21	34	16	17	6	14	7	70

Date	OpponentW	//LG	Min	FG	FGA	Pct	FG	FGA	Pct	FT	FTA	Pct	Off	Def	Tot	Ast	PF	Stl	TO	Blk	Pts
A7	LOS ANGELES	W 1	200	28	67	.418	5	17	.294	11	17	.647	12	19	31	15	21	12	14	4	72
A9	SAN ANTONIO	W 1	200	24	52	.462	4	7	.571	20	24	.833	9	15	24	15	23	8	18	5	72
A11	@ Detroit	L 1	225	26	72	.361	2	8	.250	18	24	.750	19	18	37	12	24	6	13	6	72
A12	SEATTLE	L 1	200	27	55	.491	3	11	.273	15	18	.833	9	25	34	19	17	5	14	7	72
A16	HOUSTON	W 1	200	24	50	.480	0	6	.000	14	20	.700	3	20	23	17	23	7	12	2	62
A18	@ Seattle	L 1	200	27	57	.474	6	14	.429	16	22	.727	8	30	38	18	18	5	17	7	76
A21	@ Phoenix	L 1	200	31	62	.500	6	18	.333	15	19	.789	10	24	34	23	15	4	9	5	83
A23	@ Los Angeles	L 1	200	26	56	.464	5	11	.455	17	20	.850	16	18	34	17	14	6	17	3	74
A27	SACRAMENTO	L 1	200	24	59	.407	0	6	.000	13	25	.520	17	22	39	13	20	10	17	4	61
Seasor	1 Totals	34	6850	862	2019	.427	129	376	.343	435	592	.735	344	711	1055	537	665	275	487	144	2288
Seasor	Averages		201.5	25.4	59.4		3.8	11.1		12.8	17.4		10.1	20.9	31.0	15.8	19.6	8.1	14.3	4.2	67.3

2005 Final Statistics

				F	ield Goa	ıls		3-Poin	t FG		Free Th	rows		Rebour	ıds								
PLAYER	G	GS	MIN	FG	FGA	PCT	FG	FGA	PCT	FT	FTA	PCT	OFF	DEF	TOT	AST	PF	DQ	STL	TO	BLK	PTS	AVG
Smith	23	23	766	100	261	.383	35	104	.337	71	90	.789	12	43	55	61	46	0	25	54	2	306	13.3
Ohlde	34	34	1038	133	292	.455	0	2	.000	116	142	.817	63	131	194	78	92	0	21	84	22	382	11.2
Abrosimova	31	31	777	109	276	.395	33	82	.402	53	73	.726	29	78	107	60	86	0	48	80	6	304	9.8
Jones	10	9	281	29	83	.349	11	32	.344	12	19	.632	10	23	33	30	26	0	13	17	3	81	8.1
Hayden	31	25	595	103	238	.433	0	0	.000	40	72	.556	48	115	163	23	110	0	15	63	68	246	7.9
Lovelace	34	2	594	70	173	.405	26	63	.413	43	54	.796	35	72	107	31	57	0	24	37	11	209	6.1
Williams	34	9	758	86	156	.551	0	3	.000	25	46	.543	76	95	171	39	52	0	30	41	2	197	5.8
Harrower	34	34	832	53	151	.351	22	68	.324	28	36	.778	11	71	82	96	37	0	38	54	1	156	4.6
Jacobs	33	0	478	40	104	.385	20	53	.377	21	29	.724	4	15	19	68	34	0	19	46	4	121	3.7
Lassiter	31	3	388	38	115	.330	24	72	.333	7	11	.636	10	36	46	23	55	0	14	29	4	107	3.5
Mann	24	0	185	30	60	.500	0	9	.000	11	16	.688	11	24	35	11	16	0	8	7	1	71	3.0
Lewis	11	0	90	10	27	.370	1	3	.333	7	9	.778	0	5	5	7	7	0	3	11	1	28	2.5
King Borchardt	3	0	17	0	1	.000	0	0	.000	3	4	.750	0	1	1	1	2	0	0	0	1	3	1.0
Thomas	1	0	3	0	2	.000	0	0	.000	0	0	.000	1	1	2	0	0	0	0	0	0	0	0.0
Batteast	8	0	46	0	6	.000	0	0	.000	0	0	.000	0	5	5	3	4	0	0	3	1	0	0.0
Martinez	1	0	2	0	1	.000	0	1	.000	0	0	.000	0	0	0	0	0	0	0	0	0	0	0.0
LYNX	34		6850	767	1900	.404	177	542	.327	454	640	.709	332	724	1056	526	660	3	257	613	139	2165	63.7
OPPONENTS	34		6850	804	1972	.408	92	330	.279	490	669	.732	323	713	1036	508	676	10	333	502	133	2190	64.4

PLAYER	MIN	REB	AST	ST	TO	BL	PTS	MIN	REB	AST	STL	TO	BLK	PTS	FG	FGA	FT	FTA	REB	AST	PTS
Smith	44	5	6	5	4	1	27	33.3	2.4	2.7	1.1	2.3	0.1	13.3	13	23	18	19	10	8	46
Ohlde	40	11	5	2	6	4	20	30.5	5.7	2.3	0.6	2.5	0.6	11.2	80	18	10C	14C	11T	5T	21
Abrosimova	37	9	6	4	6	1	22	25.1	3.5	1.9	1.5	2.6	0.2	9.8	10	23	12	18	15	9	27
Jones	36	7	6	3	3	1	17	28.1	3.3	3.0	1.3	1.7	0.3	8.1	7C	17C	5C	80	7C	6	17C
Hayden	31	11	2	3	6	6	17	19.2	5.3	0.7	0.5	2.0	2.2	7.9	8	18	5	7	11C	2	18
Lovelace	30	9	6	3	3	1	17	17.5	3.1	0.9	0.7	1.1	0.3	6.1	6	14	7	8	10	6	17
Williams	34	14	4	4	4	1	12	22.3	5.0	1.1	0.9	1.2	0.1	5.8	9	15	6	8	14C	5	22
Harrower	37	7	6	5	5	1	15	24.5	2.4	2.8	1.1	1.6	0.0	4.6	5	11C	12	12	7C	9	20
Jacobs	29	1	5	4	4	1	10	14.5	0.6	2.1	0.6	1.4	0.1	3.7	4C	9	6C	6C	4	5T	11
Lassiter	29	7	2	2	6	1	11	12.5	1.5	0.7	0.5	0.9	0.1	3.5	7	13	4	8	13	7	16
Mann	20	9	3	3	1	1	11	7.7	1.5	0.5	0.3	0.3	0.0	3.0	5C	10C	20	4C	90	30	11C
Lewis	22	2	2	1	2	1	8	8.2	0.5	0.6	0.3	1.0	0.1	2.5	6	13	5	6T	8	4	19
King Borchardt	14	1	1	0	0	1	2	5.7	0.3	0.3	0.0	0.0	0.3	1.0	20	2C	20	2C	10	20	7C
Thomas	3	2	0	0	0	0	0	3.0	2.0	0.0	0.0	0.0	0.0	0.0	6	13	7	8	8	9	14
Batteast	13	3	2	0	3	1	0	5.8	0.6	0.4	0.0	0.4	0.1	0.0	0	2C	0	0	30	20	0
Martinez	2	0	0	0	0	0	0	2.0	0.0	0.0	0.0	0.0	0.0	0.0	0	1C	0	0	0	0	0
LYNX	225	37	22	12	22	9	86	201.5	30.1	15.6	7.6	15.8	3.7	65.0	32	77	37	45	47	25	95
OPPONENTS	225	39	23	15	19	9	83	201.5	31.0	15.8	8.1	14.3	4.2	67.3	35	83	31	37	47	27	100



- SCHEDULE
- ▼ TABLE OF CONTENTS
- **2010 ROSTER**

PLAYERS

- NICKY **ANOSIKE**
- SEIMONE **AUGUSTUS**
- REBEKKAH **BRUNSON**
- PQUANITRA Hollingsworth
- CHARDE **HOUSTON**
- ▼ HAMCHÉTOU MAÏGA-BA
- F GABRIELA **MARGINEAN**
- NÚRIA **MARTÍNEZ**
- ▼ RASHANDA McCANTS
- LINDSAY WHALEN
- CANDICE WIGGINS
- MONICA WRIGHT
- FREE **AGENTS**

SECTIONS

- ADMINISTRATION
- **MEDIA**
- **7** 2009 RECAP
- **I**HISTORY
- **F** RECORDS
- **PLAYOFFS**
- PRESEASON
- OPPONENTS
- OIT OINLINI.
- **WNBA**
- COMMUNITY

TEAM ROSTER

2004



No.	Player	Pos	Ht	Wt	Birthdate	College	Yrs
25	Svetlana Abrosimova	F	6-2	169	07/09/80	Connecticut '01	3
1	Tasha Butts	G	5-11	160	03/10/82	Tennessee '04	R
12	Helen Darling	G	5-6	164	08/29/78	Penn State '00	3
4	Teresa Edwards	G	5-11	155	07/19/64	Georgia '86	1
55	Vanessa Hayden	С	6-4	224	06/05/82	Florida '04	R
23	Amber Jacobs	G	5-8	147	06/29/82	Boston College '04	R
24	Amanda Lassiter	F	6-1	153	06/09/79	Missouri '01	3
5	Stacey Lovelace-Tolbert	F	6-4	170	12/05/74	Purdue '96	2
3	Nicole Ohlde	F	6-5	175	03/13/82	Kansas State '04	R
45	Gwen Slaughter	F	6-2	181	07/01/80	Tulane '03	R
30	Katie Smith	G	5-11	175	06/04/74	Ohio State '96	5
31	Michele Van Gorp	С	6-6	187	05/10/77	Duke '99	5
20	Tamika Williams	F	6-2	192	04/12/80	Connecticut '02	2

Head Coach: Suzie McConnell Serio (Penn State)

Assistant Coaches: Nancy Darsch (Springfield College), Carolyn Jenkins (California-Berkeley)

2004 Starting Lineups

Game #s	Forward	Forward	Center	Guard	Guard	Rec
1-12	Lassiter	Williams	Ohlde	Edwards	Smith	5-7
13-23	Smith	Williams	Ohlde	Darling	Edwards	8-3
24-30, 32-34	Abrosimova	Williams	Ohlde	Darling	Edwards	5-5
31	Abrosimova	Ohlde	Havden	Darling	Edwards	0-1

2004 Day-By-Day

Date	Орр		Result	Hm	Rd	Total	Hi Scoring	Hi Rebounds	Hi Assists	Opponent	Att
May 20	@SEA	L	85-88	0-0	0-1	0-1	Edwards/Smith-17	Ohlde-10	Edwards-7	Jackson-31	6,624
May 22	@SAC	W	69-61	0-0	1-1	1-1	Smith-22	Williams-10	Edwards-7	Walker-19	17,317
May 26	@SA	L	44-56	0-0	1-2	1-2	Ohlde-14	Ohlde-9	Edwards-5	Ferdinand-17	6,517
May 28	WAS	W	73-62	1-0	1-2	2-2	Smith-28	Williams-9	Edwards-5	Holdsclaw-16	6,361
May 30	NY	L	64-68	1-1	1-2	2-3	Smith-20	Williams-9	Lassiter-5	Baranova-16	6,009
Jun 3	SAN	W	55-47	2-1	1-2	3-3	Smith-15	Ohlde-9	Smith-4	Thomas-12	6,011
Jun 5	PHO	W	76-68	3-1	1-2	4-3	Williams-22	Williams-10	Edwards-6	Pierson-15	6,321
Jun 11	@LA	L	55-69	3-1	1-3	4-4	Smith-18	Ohlde-10	Ohlde-4	Leslie-19	9,298
Jun 17	SAC	L	50-60	3-2	1-3	4-5	Smith-16	Smith-5	Edwards-3	Griffith-13	4,122
Jun 19	HOU	W	66-58	4-2	1-3	5-5	Smith-22	Williams-11	Smith/Ohlde-5	Swoopes-18	5,879
Jun 22	@PHO	L	46-69	4-2	1-4	5-6	Hayden-10	Ohlde-7	3 tied with-2	Taurasi-18	6,292
Jun 24	@SAN	L	57-70	4-2	1-5	5-7	Smith-18	Williams-11	Darling-6	3 tied with-13	8,248
Jun 27	LA	L	67-83	4-3	1-5	5-8	Ohlde-19	Ohlde-7	Butts-4	Mabika-20	7,123
Jun 30	HOU	W	58-50(OT)	5-3	1-5	6-8	Smith-23	Williams-9	Edwards-3	Berthieu-11	4,722
Jul 3	DET	W	78-70	6-3	1-5	7-8	Smith-27	Darling/Ohlde-5	Darling-9	M.Jones-16	4,786
Jul 8	@IND	L	56-58	6-3	1-6	7-9	Smith-18	Williams-8	Darling-8	Catchings-17	6,112
Jul 9	PH0	W	61-59	7-3	1-6	8-9	Smith-10	Williams/Lovelace-Tolbert-6	Darling/Jacobs-4	DeForge-25	6,030
Jul 11	SAC	W	83-73(OT)	8-3	1-6	9-9	Smith-34	Hayden-7	3 Tied with-4	Smith-19	6,324
Jul 14	CON	W	66-63	9-3	1-6	10-9	Ohlde-21	Ohlde-11	Darling-5	Whalen-18	16,227
Jul 15	@NY	W	69-66	9-3	2-6	11-9	Smith-12	Hayden/Williams-7	Darling/Edwards-3	Robinson-17	12,799
Jul 18	@PHO	W	63-60	9-3	3-6	12-9	Smith-33	Williams-8	3 tied with-2	P.Taylor-20	6,567
Jul 22	@CON	W	68-52	9-3	4-6	13-9	Smith-27	Williams-10	Jacobs/Ohlde-3	Palmer-10	7,118
Jul 23	@WAS	L	61-65	9-3	4-7	13-10	Smith-19	Ohlde-6	Darling-4	Beard-23	12,648
Jul 28	SAN	W	66-53	10-3	4-7	14-10	Williams-13	Abrosimova-6	Darling-4	Goodson/Randall-10	8,111
Jul 30	SEA	L	55-70	10-4	4-7	14-11	Hayden-12	Abrosimova-9	3 tied with-3	Lennox-23	8,788
Aug 1	@DET	W	59-58	10-4	5-7	15-11	Abrosimova-12	Williams-9	Darling-8	Cash-16	10,568
Sep 1	@HOU	W	72-64	10-4	6-7	16-11	Ohlde-16	Lassiter/Ohlde-5	Darling-8	Swoopes-22	7,160
Sep 3	IND	L	61-69	10-5	6-7	16-12	Ohlde-13	Williams-10	Abrosimova-4	Schumacher-13	13,560
Sep 8	CHA	L	68-72	10-6	6-7	16-13	Ohlde-19	Ohlde-8	Jacobs-5	Feaster/Smith-Taylor-17	4,332
Sep 10	SEA	W	64-61	11-6	6-7	17-13	Edwards-18	Williams-8	Darling-10	Bird-15	11,402
Sep 11	@CHA	L	50-60	11-6	6-8	17-14	Hayden-18	Lovelace-Tolbert-1	Lassiter-5	Smith-Taylor-13	8,043
Sep 14	@HOU	L	59-70	11-6	6-9	17-15	Ohlde-15	Ohlde-8	Abrosimova-6	Thompson-27	6,894
Sep 17	@LA	W	78-66	11-6	7-9	18-15	Ohlde-19	Hayden-9	3 tied with-4	Whitmore-18	9,642
Sep 19	@SAC	L	63-72	11-6	7-10	18-16	Abrosimova-21	Ohlde-7	Darling-7	Griffith-18	9,875

	REC	ORI	D	Н	IOM	E	RO	AD		OT.		1	EAM	WINN	ING &	LOSI	NG ST	REAK	S:											
OVERALL	1	8-1	6		11-	6	7	-10		2-0				0	VERA	LL				HON	ИE					ROA	D			
EASTERN		6-1	6		3-	3		3-3						U	oss-1					Win-	-1					Loss	-1			
WESTERN	1	2-1	0		8-	3		4-7		2-0		L	ong:	W	/in-6					Win-	-6					Win	-3			
																					Loss	-3 L	oss-5							
															La	st:					Win:	09/1	7@	LA 78	-66	Win: (09/10	@.L3	EA866	661
																					Loss	: 09/	19 @	SAC	63-72	Los	s: 09/	08 @	SCHOOL	6687722
MONTH	V	N/L				0	FFFI	NSE			vs. C	PP		но	MF A	ITFNI	DANCE													
May		2-3					0+				.500		-8		Gam															
June		1-5						12-	15		.500				6,108		1													
July		3-3						NSE			.000				110 A															
Aug.		1-0					0+								,227															
nug.	1							16-9						10	,221															
MARGINS	1	2	3	4	5	6	7	Q	9	10	11	12	13	14	15	16	17	18	19	20	21	22	23	24	25	26	27	28	29	30+
WON BY:	1	1	_	7	,	U	•	7	,	1	1	1	1	14	13	1	1.	10	13	20	21	22	23	24	23	20	21	20	23	30.
LOST BY:	1		1	2				1	1	2	1	1	1	1	1	1							1							
LUSI DI.		1	1	3				1	1	2	1	1	1	1	1	1							1							
At Start Of:				0	ERA	LL				HOME			RO	AD			FG%		OV	ERALL			НО	ME			ROAD			
2nd Half A	head:				9	1-2				5-0)			4-2			-44%			12-15	5			7-6			5-9			
В	ehind:				8-	14				5-6	6		;	3-8		45	-49%			5-1				3-0			2-1			
Ti	ied:				1	-0				1-0)		(0-0		50	-54%			1-0)			1-0			0			
																55	-59%			0-0)			0-0			0-0			
																4	60%			0-0)			0-0			0-0			



EXPECT GREAT

INFORMATION

- **SCHEDULE**
- TABLE OF CONTENTS
- **2010 ROSTER**

PLAYERS

- NICKY **ANOSIKE**
- SEIMONE **AUGUSTUS**
- F REBEKKAH **BRUNSON**
- V QUANITRA Hollingsworth
- CHARDE **HOUSTON**
- HAMCHÉTOU MAÏGA-BA
- ▼ GABRIELA **MARGINEAN**
- NÚRIA **MARTÍNEZ**
- RASHANDA McCANTS
- LINDSAY WHALEN
- CANDICE WIGGINS
- MONICA WRIGHT
- FREE **AGENTS**

SECTIONS

- ADMINISTRATION
- **MEDIA**
- **▼** 2009 RECAP
- HISTORY
- **F** RECORDS
- **PLAYOFFS**
- PRESEASON
- OPPONENTS

COMMUNITY

- OLICIAL
- WNBA

TEAMSTATISTICS

Tot Ast PF Stl TO Blk Pts

200	4 OFFEN	121	VE	G/	AΜ	ы	BY	GAN	ИE	51	AΤ	IST	C5
Date	OpponentW/LG	Min	FG	FGA	Pct	FG	FGA	Pct	FT	FTA	Pct	Off	Def
M20	@ Seattle L 1	200	32	65	.492	10	25	.400	11	15	.733	15	20

Seas	on Averages	201.5	22.6	55.9		5.2	15.9		13.4	18.8		9.8	21.3	31.1	15.5	19.4	7.6	18.0	4.1	63.7
Seas		6850	7671		.404	177	542	.327	454	640	.709	332	724	1056	526	660	257	613		2165
S19	@ Sacramento L 1	200	23	54	.426	6	12	.500	11	18	.611	10	16	26	14	21	10	23	5	63
S17	@ Los Angeles W 1	200	27	65	.415	8	15	.533	16	20	.800	6	30	36	21	17	4	15	2	78
S14	@ Houston L 1	200	26	62	.419	3	14	.214	4	9	.444	13	16	29	20	15	9	18	3	59
S11	@ Charlotte L 1	200	20	51	.392	4	14	.286	6	12	.500	13	17	30	15	23	10	25	4	50
S10	SEATTLE W 1	200	24	52	.462	6	16	.375	10	18	.556	8	19	27	16	15	11	26	9	64
S8	CHARLOTTE L 1	200	24	62	.387	3	16	.188	17	26	.654	11	15	26	18	23	8	13	4	68
S3	INDIANA L 1	200	23	66	.348	4	16	.250	11	17	.647	11	23	34	15	22	10	16		61
S1	@ Houston W 1	200	26	54	.481	7	16	.438	13	17	.765	5	21	26	16	26	10	17	2	72
A1	@ Detroit W 1	200	23	53	.434	5	14	.357	8	12	.667	4	26	30	16	27	8	25	1	59
Jy30	SEATTLE L 1	200	17	58	.293	4	16	.250	17	22	.773	9	23	32	15	15	7	18	5	55
Jy28	SAN ANTONIO W 1	200	24	50	.480	3	13	.231	15	27	.556	10	19	29	18	12	15	18	3	66
Jy23	@ Washington L 1	200	18	52	.346	2	13	.154	23	25	.920	8	27	35	12	25	5	21	5	61
Jy22	@ Connecticut W 1	200	25	64	.391	9	18	.500	9	16	.563	14	28	42	14	16	3	12	8	68
Jy18	@ Phoenix W 1	200	21	54	.389	5	14	.357	16	24	.667	8	18	26	13	21	9	16	2	63
Jy15	@ New York W 1	200	24	56	.429	5	15	.333	16	21	.762	12	24	36	13	17	6	15	4	69
Jy14	CONNECTICUT W 1	200	23	53	.434	3	16	.188	17	22	.773	10	23	33	19	20	7	17	4	66
Jy11	SACRAMENTO W 1	225	25	60	.417	10	25	.400	23	31	.742	13	22	35	20	21	2	18	3	83
Jy9	PHOENIX W 1	200	21	55	.382	7	16	.438	12	15	.800	6	24	30	15	18	5	13	3	61
Jy8	@ Indiana L 1	200	23	52	.442	5	14	.357	5	7	.714	8	18	26	16	16	6	13	4	56
Jy3	DETROIT W 1	200	27	60	.450	7	15	.467	17	23	.739	10	19	29	21	15	6	15	6	78
Jn30		225	21	62	.339	5	19	.263	11	19	.579	11	30	41	9	16	9	19	3	58
Jn27	LOS ANGELES L 1	200	20	51	.392	5	16	.313	22	32	.688	11	12	23	16	26	9	18	4	67
Jn24	@ San Antonio L 1	200	22	62	.355	7	17	.412	6	10	.600	12	16	28	15	21	8	16	1	57
Jn22		200	17	41	.386	0	5	.000	12	18	.667	8	20	28	7	20	5	22	2	46
Jn19		200	22	47	.468	4	12	.333	18	22	.818	7	28	35	13	15	2	17	5	66
Jn17	SACRAMENTO I 1	200	15	46	.326	5	16	.313	15	21	.714	9	15	24	11	20	8	25	5	50
Jn11	@ Los Angeles L 1	200	18	48 58	.310	5	23	.217	14	20	.667	9	21	31	12	19	9	15	6	55
Jn3 Jn5	PHOENIX W 1	200	20 24	48	.500	4	12	.333	23	26	.885	8	21	29	16	16	9	16	3	76
	NEW YORK L 1 SAN ANTONIO W 1	200	23	48	.348	9	28	.333	9	19	.579	12	27	39	14	23	8	14 23	7	55
M28 M30	WASHINGTON W 1	200	22	51 66	.431	8	14	.571	21	22 10	.955	7	28	35	18 18	16 16	8	23	8	73 64
M26	@ San Antonio L 1	200	18	56	.321	0	15	.000	8	13	.615	14	15	29	11	22	9	17	0	44
M22	@ Sacramento W 1	200	29	63	.460	4	20	.200	7	10	.700	10	22	32	20	17	7	11	2	69
M20	@ Seattle L 1	200	32	65	.492	10	25	.400	11	15	.733	15	20	35	19	28	12	23	3	85
	-,,,									-						-		-		

200/ DEEENICH	VE CAME BY C	GAME STATISTICS
ZUU4 DEI ENSI	VE CANDED I C	

Date	OpponentW/LG	Min	FG	FGA	Pct	FG	FGA	Pct	FT	FTA	Pct	Off	Def	Tot	Ast	PF	StI	TO	Blk	Pts	
M20	@ Seattle L 1	200	28	59	.475	8	14	.571	24	35	.686	11	17	28	16	19	15	20	2	88	
M22	@ Sacramento W 1	200	26	63	.413	1	10	.100	8	11	.727	12	18	30	7	18	7	12	5	61	
M26	@ San Antonio L 1	200	22	51	.431	2	4	.500	10	18	.556	12	23	35	11	17	12	17	11	56	
M28	WASHINGTON W 1	200	27	74	.365	3	18	.167	5	7	.714	12	19	31	13	21	11	13	5	62	
M30	NEW YORK L 1	200	27	59	.458	4	10	.400	10	13	.769	6	28	34	21	13	7	16	4	68	
Jn3	SAN ANTONIO W 1	200	15	58	.259	1	5	.200	16	22	.727	11	20	31	10	20	14	16	2	47	
Jn5	PHOENIX W 1	200	26	55	.473	1	10	.100	15	20	.750	7	12	19	18	25	10	10	0	68	
Jn11	@ Los Angeles L 1	200	28	68	.412	6	10	.600	7	13	.538	10	30	40	21	20	7	15	4	69	
Jn17	SACRAMENTO L 1	200	22	66	.333	2	13	.154	14	18	.778	13	19	32	13	19	16	16	2	60	
Jn19	HOUSTON W 1	200	23	62	.371	2	7	.286	10	16	.625	8	17	25	14	19	10	7	2	58	
Jn22	@ Phoenix L 1	200	26	58	.448	4	17	.235	13	20	.650	12	18	30	14	20	16	11	6	69	
Jn24	@ San Antonio L 1	200	24	48	.500	3	5	.600	19	25	.760	9	24	33	14	16	12	13	8	70	
Jn27	LOS ANGELES L 1	200	29	57	.509	2	6	.333	23	29	.793	11	21	32	21	27	11	17	4	83	
Jn30	HOUSTON W 1	225	20	62	.323	3	12	.250	7	13	.538	7	28	35	15	20	8	16	7	50	
Jy3	DETROIT W 1	200	26	60	.433	4	7	.571	14	16	.875	9	18	27	20	22	9	13	3	70	
Jy8	@ Indiana L 1	200	18	50	.360	1	10	.100	21	22	.955	11	18	29	15	13	9	10	5	58	
Jy9	PHOENIX W 1	200	21	56	.375	6	13	.462	11	18	.611	6	24	30	17	22	5	13	4	59	
Jy11	SACRAMENTO W 1	225	27	58	.466	1	8	.125	18	24	.750	8	16	24	19	29	9	10	2	73	
Jy14	CONNECTICUT W 1	200	23	66	.348	2	10	.200	15	21	.714	17	18	35	12	20	10	16	3	63	
Jy15	@ New York W 1	200	23	58	.397	4	15	.267	16	19	.842	9	20	29	14	18	8	14	7	66	
Jy18	@ Phoenix W 1	200	19	47	.404	3	15	.200	19	22	.864	7	19	26	7	21	6	17	6	60	
Jy22	@ Connecticut W 1	200	21	66	.318	2	13	.154	8	12	.667	14	20	34	11	14	4	8	4	5	
Jy23	@ Washington L 1	200	21	60	.350	0	2	.000	23	35	.657	14	20	34	8	22	9	13	3	65	
Jy28	SAN ANTONIO W 1	200	23	52	.442	2	6	.333	5	6	.833	4	19	23	13	26	7	20	1	53	

Date	OpponentW/LG	Min	FG	FGA	Pct	FG	FGA	Pct	FT	FTA	Pct	Off	Def	Tot	Ast	PF	Stl	TO	Blk	Pts
Jy30	SEATTLE L 1	200	27	61	.443	4	11	.364	12	14	.857	6	30	36	18	23	11	15	5	70
A1	@ Detroit W 1	200	22	59	.373	0	4	.000	14	26	.538	11	21	32	16	21	8	17	2	58
S1	@ Houston W 1	200	19	51	.373	0	5	.000	26	31	.839	8	25	33	12	19	7	15	1	64
S3	INDIANA L 1	200	22	51	.431	3	7	.429	22	28	.786	9	30	39	18	18	9	23	6	69
S8	CHARLOTTE L 1	200	25	46	.543	4	14	.286	18	28	.643	3	24	27	18	24	6	17	3	72
S10	SEATTLE W 1	200	24	61	.393	2	12	.167	11	12	.917	10	18	28	17	25	16	21	4	61
S11	@ Charlotte L 1	200	22	47	.468	5	11	.455	11	20	.550	6	16	22	15	17	13	17	4	60
S14	@ Houston L 1	200	27	60	.450	4	10	.400	12	16	.750	11	20	31	12	10	9	14	4	70
S17	@ Los Angeles W 1	200	26	69	.377	2	10	.200	12	14	.857	9	24	33	22	20	10	12	2	66
S19	@ Sacramento L 1	200	25	54	.463	1	6	.167	21	25	.840	10	19	29	16	18	12	18	2	72
Seaso	n Totals 34	6850	804	1972	.408	92	330	.279	490	669	.732	323	713	1036	508	676	333	502	133	2190
Seaso	n Averages	201.5	23.6	58.0		2.7	9.7		14.4	19.7		9.5	21.0	30.5	14.9	19.9	9.8	14.8	3.9	64.4

2004 Final Statistics

				Fi	ield Goa	ıls	3	3-Poin	t FG	1	Free Th	rows		Rebour	nds								
PLAYER	G	GS	MIN	FG	FGA	PCT	FG	FGA	PCT	FT	FTA	PCT	OFF	DEF	TOT	AST	PF	DQ	STL	TO	BLK	PTS	AVG
Smith	23	23	800	137	318	.431	60	139	.432	98	109	.899	17	67	84	52	63	1	23	51	6	432	18.8
Ohlde	34	34	1018	136	308	.442	0	2	.000	125	177	.706	83	111	194	60	103	1	16	74	45	397	11.7
Williams	34	33	978	102	189	.540	1	4	.250	49	87	.563	82	123	205	38	65	0	39	66	5	254	7.5
Abrosimova	22	11	462	49	139	.353	20	53	.377	28	46	.609	17	57	74	45	42	0	30	43	2	146	6.6
Edwards	34	34	697	74	200	.370	25	85	.294	21	30	.700	29	61	90	79	37	0	47	93	8	194	5.7
Hayden	29	1	350	66	159	.415	0	0		21	38	.553	23	61	84	7	65	0	7	34	29	153	5.3
Darling	33	22	707	43	130	.331	12	55	.218	42	63	.667	11	56	67	115	83	0	30	74	4	140	4.2
Lassiter	33	12	563	47	135	.348	27	89	.303	6	9	.667	15	65	80	37	74	0	21	40	22	127	3.8
Lovelace-Tolbert	34	0	388	49	122	.402	3	17	.176	20	24	.833	25	41	66	20	47	0	18	45	9	121	3.6
Jacobs	32	0	391	31	100	.310	19	60	.317	20	22	.909	3	33	36	47	36	0	13	45	0	101	3.2
Van Gorp	8	0	66	9	19	.474	0	1	.000	4	8	.500	6	7	13	1	8	0	0	7	1	22	2.8
Butts	30	0	423	24	80	.300	10	37	.270	18	25	.720	21	41	62	25	37	1	13	23	7	76	2.5
Slaughter	3	0	7	0	1	.000	0	0		2	2	1.000	0	1	1	0	0	0	0	0	1	2	0.7
LYNX	34		6850	767	1900	.404	177	542	.327	454	640	.709	332	724	1056	526	660	3	257	613	139	2165	63.7
OPPONENTS	34		6850	804	1972	.408	92	330	.279	490	669	.732	323	713	1036	508	676	10	333	502	133	2190	64.4

PLAYER	MIN	REB	AST	ST	TO	BL	PTS	MIN	REB	AST	STL	TO	BLK	PTS	FG	FGA	FT	FTA	REB	AST	PTS	
Smith	44	7	6	3	5	3	34	34.8	3.7	2.3	1.00	2.2	0.26	18.8	13	23	18	19	10	8	46	
Ohlde	39	11	5	2	5	5	21	29.9	5.7	1.8	0.47	2.2	1.32	11.7	7C	18C	90	14C	11C	5	21C	
Williams	37	11	4	4	5	1	22	28.8	6.0	1.1	1.15	1.9	0.15	7.5	9	15	80	11C	12	5	22C	
Abrosimova	34	9	6	4	5	1	21	21.0	3.4	2.0	1.36	2.0	0.09	6.6	10	23	12	18	15	9	27	
Edwards	34	6	7	4	9	1	18	20.5	2.6	2.3	1.38	2.7	0.24	5.7	6T	13C	5	6	8	8	18C	
Hayden	24	9	2	3	4	4	18	12.1	2.9	0.2	0.24	1.2	1.00	5.3	80	18C	5C	7C	90	2	18C	
Darling	38	5	10	5	7	1	14	21.4	2.0	3.5	0.91	2.2	0.12	4.2	6T	12	8	8T	6	10	18	
Lassiter	31	6	5	3	4	2	15	17.1	2.4	1.1	0.64	1.2	0.67	3.8	7T	13	4	8	13	7	16	
Lovelace-Tolbert	25	10	3	4	6	1	12	11.4	1.9	0.6	0.53	1.3	0.26	3.6	6	14	5	7	10C	4	14	
Jacobs	30	4	5	3	4	0	11	12.2	1.1	1.5	0.41	1.4	0.00	3.2	30	90	30	4C	4C	5	11C	
Van Gorp	19	3	1	0	2	1	13	8.3	1.6	0.1	0.00	0.9	0.13	2.8	8	13	5	6	10	4	18	
Butts	30	6	4	2	3	1	13	14.1	2.1	0.8	0.43	0.8	0.23	2.5	4C	7C	4C	4C	6C	4	13C	
Slaughter	4	1	0	0	0	1	2	2.3	0.3	0.0	0.00	0.0	0.33	0.7	00	1C	20	20	10	0	2C	
LYNX	225	42	21	15	26	9	85	201.5	31.1	15.5	7.56	18.0	4.09	63.7	32T	77	37	45	47	25	95	
OPPONENTS	225	40	22	16	23	11	88	201.5	30.5	14.9	9.79	14.8	3.91	64.4	35	83	31	37	47	27	100	

Career Highs (C=Set T=Tied This Sea



- SCHEDULE
- ▼ TABLE OF CONTENTS
- **2010 ROSTER**

PLAYERS

- NICKY **ANOSIKE**
- SEIMONE **AUGUSTUS**
- REBEKKAH **BRUNSON**
- PQUANITRA Hollingsworth
- CHARDE **HOUSTON**
- ▼ HAMCHÉTOU MAÏGA-BA
- V GABRIELA **MARGINEAN**
- NÚRIA **MARTÍNEZ**
- ▼ RASHANDA McCANTS
- LINDSAY WHALEN
- CANDICE WIGGINS
- MONICA WRIGHT
- FREE **AGENTS**

SECTIONS

- ADMINISTRATION
- **MEDIA**
- **7** 2009 RECAP
- HISTORY
- **F** RECORDS
- **PLAYOFFS**
- **PRESEASON**
- OPPONENTS
- _.....
- WNBACOMMUNITY

TEAM ROSTER

2003



NIa	Discour	Dee	1.16	14/6	Distribute	Callana	V/v-
No.	Player	Pos	Ht	Wt	Birthdate	College	Yrs
25	Svetlana Abrosimova	F	6-2	169	07/09/80	Connecticut '01	2
40	Jordan Adams	C	6-3	180	05/24/81	New Mexico '03	R
33	Janell Burse	С	6-5	199	05/19/79	Tulane '01	2
4	Teresa Edwards	G	5-11	155	07/19/64	Georgia '86	R
32	Shaunzinski Gortman	G	6-1	156	12/07/79	South Carolina '02	1
8	Kristi Harrower	G	5-4	139	03/04/75	Australia	4
55	Sheri Sam	F	6-0	160	05/05/74	Vanderbilt '96	4
23	Georgia Schweitzer	G	6-0	160	01/31/79	Duke '01	2
30	Katie Smith	G	5-11	167	06/04/74	Ohio State '96	4
31	Michele Van Gorp	С	6-6	178	05/10/77	Duke '99	4
20	Tamika Williams	F	6-2	205	04/12/80	Connecticut '02	1

Head Coach: Suzie McConnell Serio (Penn State)

Assistant Coaches: Nancy Darsch (Springfield College), Carolyn Jenkins (California-Berkeley)

2003 Starting Lineups

Game #s	Forward	Forward	Center	Guard	Guard	Rec
1-19	Sam	Abrosimova	Williams	Edwards	Smith	10-9
20	Sam	Williams	Van Gorp	Edwards	Smith	1-0
21-28	Sam	Williams	Burse	Edwards	Smith	4-4
29-34	Ahrosimova	Williams	Burse	Edwards	Smith	3-3

2003 Day-By-Day

Date	Орр		Result	Hm	Rd	Total	Hi Scoring	Hi Rebounds	Hi Assists	Opponent	Att
May 24	SAC	W	72-71	1-0	0-0	1-0	Abrosimova-23	Williams-8	Smith-6	Smith-24	10,967
May 28	LA	L	80-83	1-1	0-0	1-1	Smith-19	Williams-8	Harrower-6	Leslie-28	5,423
May 30	@San	W	75-65	1-1	1-0	2-1	Smith-21	3 Tied with-7	Abrosimova-9	Dydek-20	8,845
Jun 1	HOU	W	68-64 (OT)	2-1	1-0	3-1	Sam-14	Abrosimova-7	Harrower-4	Cooper-22	6,366
Jun 6	NY	L	60-70	2-2	1-0	3-2	Smith-12	Smith-6	Harrower-4	Hammon-33	5,421
Jun 10	@LA	L	75-76	2-2	1-1	3-3	Abrosimova-20	Sam-6	Edwards-6	Leslie-19	7,844
Jun 12	@Sac	L	55-68	2-2	1-2	3-4	Williams-15	Abrosimova-10	Abrosimova-3	Smith-17	6,011
Jun 14	@Sea	W	77-72	2-2	2-2	4-4	Smith-32	Williams-9	Edwards/Sam-4	Jackson-18	6,486
Jun 17	HOU	L	68-77	2-3	2-2	4-5	Smith-27	Williams-6	Edwards-6	Thompson-30	5,543
Jun 20	@Cha	L	72-76	2-3	2-3	4-6	Williams-16	Gortman-5	Edwards-6	Feaster-17	7,558
Jun 21	IND	W	66-58	3-3	2-3	5-6	Smith-19	Sam-9	Edwards-5	Brown-20	5,755
Jun 27	PHO	W	67-59	4-3	2-3	6-6	Smith-18	Smith-7	Edwards-6	Jackson-18	6,237
Jun 29	@Was	W	59-50	4-3	3-3	7-6	Smith-19	Van Gorp-6	Edwards-4	Sanford-10	13,684
Jul 1	@Hou	L	69-71	4-3	3-4	7-7	Abrosimova-21	Smith-6	3 Tied with-3	Swoopes-19	6,848
Jul 5	CLE	L	71-79	4-4	3-4	7-8	Smith-21	3 Tied with-4	Harrower-7	Jackson-30	5,240
Jul 8	SAC	W	77-59	5-4	3-4	8-8	Smith-26	Abrosimova-8	Edwards-6	Griffith-17	5,113
Jul 10	CON	W	83-75	6-4	3-4	9-8	Smith-34	Williams-12	Edwards-8	Wyckoff/Palmer-17	5,444
Jul 16	SAN	W	85-78	7-4	3-4	10-8	Smith-27	Williams-12	Edwards-7	3 Tied with-18	11,192
Jul 17	@Cle	L	61-70	7-4	3-5	10-9	Smith-22	Van Gorp-10	Edwards-5	Taylor-16	6,876
Jul 20	SEA	W	69-58	8-4	3-5	11-9	Smith-19	Smith-6	Sam-8	Jackson-30	6,992
Jul 23	@Con	L	70-84	8-4	3-6	11-10	Smith-20	Adams-10	Edwards/Sam-3	S. Johnson-20	7,099
Jul 25	SAN	W	81-54	9-4	3-6	12-10	Smith-23	Williams-7	Edwards/Harrower-5	Ferdinand-19	7,656
Jul 26	@Ind	W	70-65	9-4	4-6	13-10	Smith-21	Burse-9	Edwards-8	Catchings-20	9,191
Jul 29	@Hou	L	58-73	9-4	4-7	13-11	Sam-16	Burse-9	Edwards-5	Arcain-20	7,179
Aug 2	SEA	W	73-71	10-4	4-7	14-11	Burse-20	Burse-12	Edwards-8	Bird-17	6,555
Aug 4	PHO	W	61-56	11-4	4-7	15-11	Sam-18	Sam-7	3 Tied with-3	Jackson/Harrison-14	5,223
Aug 6	@Pho	L	49-56	11-4	4-8	15-12	Williams-12	Burse-9	Edwards-4	DeForge-15	8,282
Aug 8	@Sea	L	65-68	11-4	4-9	15-13	Smith-20	Williams-12	3 Tied with-1	Jackson-16	8,494
Aug 9	@Sac	W	77-73	11-4	5-9	16-13	Smith-27	Abrosimova/Edwards-6	Edwards-7	Walker-18	10,209
Aug 14	LA	L	83-87	11-5	5-9	16-14	Abrosimova-15	Burse-7	Smith-6	Milton-21	8,379
Aug 16	@San	W	73-64	11-5	6-9	17-14	Smith-17	Abrosimova-10	Edwards-7	Goodson-20	11,890
Aug 20	@Pho	W	69-66	11-5	7-9	18-14	Burse/Smith-16	Williams-7	Edwards/Smith-4	DeForge-18	9,757
Aug 21	@Los	L	65-88	11-5	7-10	18-15	Abrosimova-15	Abrosimova-5	Harrower-6	Teasley-17	8,784
Aug 23	DET	L	77-86 (OT)	11-6	7-10	18-16	Smith-19	Williams-8	Williams-5	Holland-Com-19	12,747

	RE	CO	RD	Н	юм	E	RO	AD	OT			TE	AM V	VINNI	NG &	LOSI	NG ST	REAK	S:												
OVERALL		18-	16		11-	6	7-	10	1-1					01	VERA	LL				НО	ME					RO	AD				
EASTERN		4	-6		2-	3	2	2-3	0-1					Lo	ss-2					Los	s-2					Los	s-1				
WESTERN		14-	10		9-	3	Ę	5-7	1-0			Lo	ng:	W	in-3					Wir	1-7					Win	-3				
																						s-3 L									
															La	st:														6691-6666	
																					Los	s: 08/	23 vs	s. DEI	77-8	6Loss	: 08/2	3 6	LIAEB57	8 86	
MONTH		14/				0.0	FEN	ICE			s. OP	n		шо	ME A	TTENI	DANCE														
		W/ 2-1						13E			5. UP		11				DANCE														
May													11		Gam																
June		5-5						7-9		.5	>000	8-5				Tota															
July		6-5						NSE								verag															
Aug.		5-5				70	+ 6	6-13						12,	747	High															
						70	< 1	12-3																							
MARGINS	4			4	5	c	7	8 9	10		11	12	13	14	15	16	17	18	19	20	21	22	23	24	1 25	26	3 27	2	3 29	30+	
WON BY:	1		. 3	2	3	0	1	3 2			1	12	13	14	13	10	11	10	19	20	21	22	23	24	+ 23	20) 21	2	5 23	307	
	1	1	. 1	-	3		1	1 3	_		1		4	4	4			1					- 1				1				
LOST BY:	1	. 1	. 2	2			1	1 3	1				1	1	1								1								
At Start Of:				ov	ERA	11			HON	1F			RO/	ND.			FG%		01	/ERAL			н	OME			ROAD				
	Ahead:			•	11					-2				-3			-44%			5-1				3-4			2-8				
	Behind				6-					-4				-6			-49%			8-				4-1			4-0				
	Tied:					-1				-0				-1			-54%			5-				4-1			1-2				
	ricd.				1	-1			U	-0			1	-1			-59%			0-				0-0			0-0				
																	-39%			0-				0-0			0.0				



EXPECT **GREAT**

INFORMATION

- SCHEDULE
- TABLE OF CONTENTS
- **2010 ROSTER**

PLAYERS

- NICKY **ANOSIKE**
- SEIMONE **AUGUSTUS**
- REBEKKAH **BRUNSON**
- P QUANITRA HOLLINGSWORTH
- CHARDE **HOUSTON**
- ▼ HAMCHÉTOU MAÏGA-BA
- **▼** GABRIELA **MARGINEAN**
- NÚRIA **MARTÍNEZ**
- ▼ RASHANDA McCANTS
- LINDSAY WHALEN
- CANDICE WIGGINS
- MONICA WRIGHT
- FREE **AGENTS**

SECTIONS

- ADMINISTRATION
- **MEDIA**
- **7** 2009 RECAP
- **I**HISTORY
- **F** RECORDS
- **PLAYOFFS**
- PRESEASON
- OPPONENTS
- **WNBA**
- COMMUNITY

TEAMSTATISTICS

20	03 OFF	E	NSI	VE	GA	M	ΕI	3 Y	GA	ME	ST	AT	ST	ICS	<u> </u>		_	_	_	_	_	
Date	OpponentV	N/LG	Min	FG	FGA	Pct	FG	FGA	Pct	FT	FTA	Pct	Off	Def	Tot	Ast	PF	Stl	TO	Blk	Pts	
M24	SACRAMENTO	W 1	200	26	51	.510	6	13	.462	14	22	.636	6	26	32	18	15	8	21	5	72	
M28	LOS ANGELES	L 1	200	28	64	.438	10	29	.345	14	17	.824	8	18	26	23	18	8	14	1	80	
M30	@ San Antonio	W 1	200	28	72	.389	4	15	.267	15	21	.714	14	21	35	18	13	11	9	1	75	
Jn1	HOUSTON	W 1	225	24	62	.387	6	20	.300	14	18	.778	13	18	31	17	21	12	17	4	68	
Jn6	NEW YORK	L 1	200	24	60	.400	4	24	.167	8	14	.571	13	12	25	18	13	5	13	0	60	
Jn10	@ Los Angeles	L 1	200	30	56	.536	4	10	.400	11	19	.579	7	18	25	23	15	7	12	5	75	
Jn12	@ Sacramento	L 1	200	20	55	.364	2	10	.200	13	21	.619	12	17	29	10	21	3	20	1	55	
Jn14	@ Seattle	W 1	200	30	63	.476	9	17	.529	8	14	.571	13	20	33	14	11	3	8	2	77	
Jn17	HOUSTON	L 1	200	26	58	.448	4	18	.222	12	19	.632	12	13	25	18	18	7	9	5	68	
Jn20	@ Charlotte	L 1	200	28	63	.444	5	16	.313	11	17	.647	14	13	27	16	23	12	15	0	72	
Jn21	INDIANA	W 1	200	21	61	.344	3	14	.214	21	28	.750	15	22	37	14	17	9	15	3	66	
Jn27	PHOENIX	W 1	200	26	51	.510	8	16	.500	7	9	.778	8	23	31	20	15	11	27	4	67	
Jn29	@ Washington	W 1	200	23	50	.460	5	15	.333	8	12	.667	7	27	34	12	16	7	20	8	59	
Jy1	@ Houston	L 1	200	24	45	.533	4	14	.286	17	21	.810	4	21	25	13	16	2	14	0	69	
Jy5	CLEVELAND	L 1	200	24	48	.500	5	11	.455	18	21	.857	5	19	24	21	25	3	19	2	71	
Jy8	SACRAMENTO	W 1	200	28	64	.438	8	16	.500	13	16	.813	12	23	35	21	16	14	12	4	77	
Jy10	CONNECTICUT	W 1	200	32	59	.542	6	15	.400	13	22	.591	9	24	33	23	18	7	13	0	83	
Jy16	SAN ANTONIO	W 1	200	30	63	.476	9	16	.563	16	23	.696	11	29	40	21	18	6	16	5	85	
Jy17		L 1	200	23		.411	3	11	.273	12	13	.923	11	19	30	14	28	5	22	5	61	
Jy20	SEATTLE		200	23			5	11	.455	18	26	.692	5	22	27	15	19	8	18	3	69	
Jy23	@ Connecticut	L 1	200	25	71	.352	9	28	.321	11	13	.846	19	22	41	13	17	7	16	2	70	
Jy25	SAN ANTONIO	W 1	200	32		.471	6	15	.400	11	13	.846	16	19	35	21	13	13	13	2	81	
Jy26	@ Indiana	W 1	200	25	52	.481	7	15	.467	13	15	.867	6	29	35	16	23	2	19	8	70	
Jy29	@ Houston			23	58	.397	6	16	.375	6	8	.750	9	24	33	14	20	7	20	2	58	
A2	SEATTLE		200	29		.468	5	17	.294	10	16	.625	14	22	36	23	16	6	17	6	73	
A4	PHOENIX	W 1	200	19			3	10	.300	20	20	1.000	8	25	33	15	16	7	22	2	61	
A6	@ Phoenix	L 1		19		.358	5	15	.333	6	9	.667	6	24	30	16	20	4	20	4	49	
A8	@ Seattle	L 1		26		.419	1	9	.111	12	18	.667	15	21	36	3	17	6	15	0	65	
A9	@ Sacramento	W 1	200	22		.500	3	12	.250	30	45	.667	6	23	29	15	30	7	17	3	77	
A14	LOS ANGELES	L 1	200	28		.491	11	21	.524	16	21	.762	7	21	28	21	21	5	21	1	83	
A16	@ San Antonio	W 1	200	27		.409	4	12	.333	15	21	.714	16	23	39	19	21	5	14	2	73	
A20	@ Phoenix	W 1	200	26	55	.473	3	9	.333	14	16	.875	14	21	35	16	17	6	17	5	69	
A21	@ Los Angeles	L 1	200	26	69	.377	3	15	.200	10	14	.714	11	15	26	20	21	8	13	0	65	
A23	DETROIT	L 1	225	30	77		4	19	.211	13	22	.591	15	24	39	19	26	11	20	6	77	
Season	n Totals	34	6850	875	1978	.442	180	524	.344	450	624	.721	361	718	1079	580	634	242	558	101	2380	

13.2 18.4

10.6 21.1 31.7 17.1 18.6 7.1 16.4 3.0 70.0

2003 DEFENSIVE GAME BY GAME STATISTICS

Date	OpponentW/LG	Min	FG	FGA	Pct	FG	FGA	Pct	FI	FTA	Pct	011	Det	Tot	Ast	PF	Sti	10	Blk	Pts
M24	SACRAMENTO W 1	200	32	71	.451	5	14	.357	2	7	.286	11	17	28	27	20	11	12	2	71
M28	LOS ANGELES L 1	200	29	62	.468	5	15	.333	20	20	1.000	10	22	32	16	21	4	16	2	83
M30	@ San Antonio W 1	200	26	64	.406	2	7	.286	11	18	.611	14	24	38	13	22	5	16	4	65
Jn1	HOUSTON W 1	225	21	58	.362	4	12	.333	18	19	.947	9	21	30	11	22	8	20	3	64
Jn6	NEW YORK L 1	200	29	53	.547	8	19	.421	4	5	.800	9	22	31	23	18	5	18	3	70
Jn10	@ Los Angeles L 1	200	31	62	.500	4	10	.400	10	14	.714	9	18	27	21	21	6	13	4	76
Jn12	@ Sacramento L 1	200	25	59	.424	5	16	.313	13	19	.684	9	19	28	16	20	9	13	6	68
Jn14	@ Seattle W 1	200	30	62	.484	5	13	.385	7	9	.778	9	17	26	16	18	3	7	4	72
Jn17	HOUSTON L 1	200	26	49	.531	5	7	.714	20	23	.870	8	20	28	20	21	6	16	4	77
Jn20	@ Charlotte L 1	200	25	44	.568	5	10	.500	21	29	.724	8	15	23	14	17	9	21	1	76
Jn21	INDIANA W 1	200	23	61	.377	3	13	.231	9	16	.563	12	22	34	11	23	9	16	5	58
Jn27	PHOENIX W 1	200	23	61	.377	5	17	.294	8	11	.727	7	11	18	12	17	18	16	4	59
Jn29	@ Washington W 1	200	21	62	.339	3	16	.188	5	7	.714	10	18	28	12	16	6	14	2	50
Jy1	@ Houston L 1	200	29	67	.433	3	13	.231	10	12	.833	11	16	27	13	17	4	6	4	71
Jy5	CLEVELAND L 1	200	28	55	.509	5	12	.417	18	27	.667	9	16	25	19	24	11	12	3	79
Jy8	SACRAMENTO W 1	200	22	56	.393	3	14	.214	12	19	.632	10	21	31	13	17	8	18	2	59
Jy10	CONNECTICUT W 1	200	27	68	.397	9	20	.450	12	16	.750	12	19	31	19	19	9	14	1	75
Jy16	SAN ANTONIO W 1	200	29	67	.433	2	7	.286	18	22	.818	7	19	26	19	16	5	10	7	78
Jy17	@ Cleveland L 1	200	20	60	.333	5	16	.313	25	32	.781	15	17	32	12	18	9	15	4	70
Jy20	SEATTLE W 1	200	20	56	.357	3	13	.231	15	17	.882	8	15	23	15	24	6	15	2	58
Jy23	@ Connecticut L 1	200	29	61	.475	4	12	.333	22	26	.846	8	25	33	14	16	11	9	3	84
Jy25	SAN ANTONIO W 1	200	23	60	.383	2	10	.200	6	8	.750	10	17	27	15	14	5	18	4	54
Jy26	@ Indiana W 1	200	21	66	.318	3	22	.136	20	27	.741	12	18	30	13	21	11	12	3	65
Date	OpponentW/LG	Min	FG F	GA	Pct	FG	FGA	Pct	FT	FTA	Pct	Off	Def	Tot	Ast	PF	Stl	TO	Blk	Pts

v29	@ Houston	L	1 :	200	26	62	.419	6	15	.400	15	19	.789	6	27	33	17	10	8	11	3	73
A2	SEATTLE	W	1 :	200	24	70	.343	4	14	.286	19	21	.905	17	19	36	8	20	8	12	2	71
A4	PHOENIX	W	1 :	200	22	60	.367	3	11	.273	9	14	.643	12	10	22	13	22	11	11	3	56
A6	@ Phoenix	L	1 :	200	19	55	.345	1	7	.143	17	24	.708	6	20	26	9	15	11	11	3	56
A8	@ Seattle	L	1 :	200	29	62	.468	1	10	.100	9	15	.600	9	18	27	13	18	7	10	10	68
A9	@ Sacramento	W	1 :	200	25	60	.417	5	17	.294	18	32	.563	8	20	28	17	31	6	13	2	73
A14	LOS ANGELES	L	1 :	200	32	69	.464	5	17	.294	18	23	.783	11	20	31	22	22	14	13	5	87
A16	@ San Antonio	W	1 :	200	23	57	.404	1	8	.125	17	21	.810	7	18	25	9	24	6	15	7	64
A20	@ Phoenix	W	1 :	200	26	60	.433	5	7	.714	9	14	.643	11	13	24	14	18	6	12	2	66
A21	@ Los Angeles	L	1 :	200	31	58	.534	8	18	.444	18	21	.857	10	25	35	23	20	5	16	6	88
A23	DETROIT	L	1 :	225	32	70	.457	4	14	.286	18	26	.692	13	33	46	19	24	11	20	6	86
Seaso	n Totals	3	4 6	850	878	2067	.4251	41	446	.316	473	633	.747	337	652	989	528	666	271	471	126	2370
Seaso	n Averages		20	1.5	25.8	60.8		4.1	13.1		13.9	18.6		9.9	19.2	29.1	15.5	19.6	8.0	13.9	3.7	69.7

2003 Final Statistics

				F	ield Goa	ls	3	Point I	-G	Fre	e Thro	WS	R	eboun	ıds									
PLAYER	G	GS	MIN	FG	FGA	PCT	FG	FGA	PCT	FT	FTA	PCT	OFF	DEF	TOT	AST	PF	DQ	STL	TO	BLK	PTS	AVG	
Smith	34	34	1185	208	455	.457	78	200	.390	126	143	.881	40	98	138	84	112	2	25	67	6	620	18.2	
Sam	34	28	953	138	360	.383	24	73	.329	74	105	.705	46	96	142	88	70	0	38	48	6	374	11.0	
Abrosimova	30	25	792	112	285	.393	25	82	.305	69	98	.704	44	97	141	82	79	0	44	90	11	318	10.6	
Williams	34	34	1121	129	193	.668	0	2	.000	45	93	.484	92	117	209	44	78	0	34	58	10	303	8.9	
Burse	29	14	438	76	155	.490	0	2	.000	54	70	.771	40	68	108	19	81	2	13	42	28	206	7.1	
Van Gorp	31	1	528	70	162	.432	0	1	.000	35	52	.673	32	75	107	17	87	2	10	56	20	175	5.6	
Edwards	34	34	854	63	168	.375	24	80	.300	31	40	.775	24	81	105	148	60	0	41	92	11	181	5.3	
Adams	10	0	96	13	33	.394	5	12	.417	2	2	1.000	10	13	23	4	10	0	2	10	3	33	3.3	
Harrower	31	0	499	32	87	.368	16	43	.372	8	13	.615	9	30	39	72	15	0	18	39	3	88	2.8	
Gortman	25	0	200	21	49	.429	5	20	.250	3	4	.750	9	23	32	14	25	0	11	20	1	50	2.0	
Schweitzer	16	0	118	6	17	.353	3	9	.333	0	0		7	11	18	7	6	0	3	8	1	15	0.9	
LYNX	34		6850	875	1978	.442	180	524	.344	450	624	.721	361	718	1079	580	634	6	242	558	101	2380	70.0	
OPPONENTS	34		6850	878	2067	.425	141	446	.316	473	633	.747	337	652	989	528	666	10	271	471	126	2380	69.7	

PLAYER	MIN	REB	AST	ST	TO	BL	PTS	MIN	REB	AST	STL	TO	BLK	PTS	FG	FGA	FT	FTA	REB	AST	PTS	
Smith	41	8	6	3	6	2	34	34.9	4.1	2.5	0.74	2.0	0.18	18.2	13	23	#	19	10	8	46	
Sam	38	9	8	3	4	2	20	28.0	4.2	2.6	1.12	1.4	0.18	11.0	12	26	7T	10	10	80	27	
Abrosimova	36	10	9	4	7	2	23	26.4	4.7	2.7	1.47	3.0	0.37	10.6	10	23	10	18	15	90	27	
Williams	38	12	5	3	6	2	16	33.0	6.1	1.3	1.00	1.7	0.29	8.9	9	15	6	8T	12T	5C	19	
Burse	34	12	4	4	5	5	21	15.1	3.7	0.7	0.45	1.4	0.97	7.1	90	17C	6T	7	12C	4C	21C	
Van Gorp	31	10	3	1	6	2	17	17.0	3.5	0.5	0.32	1.8	0.65	5.6	8	13C	5T	6T	10C	4	18	
Edwards	32	8	8	6	6	2	15	25.1	3.1	4.4	1.21	2.7	0.32	5.3	6C	10C	5C	6C	80	80	15C	
Adams	30	10	2	1	4	1	13	9.6	2.3	0.4	0.20	1.0	0.30	3.3	4C	10C	20	2C	10C	2C	13C	
Harrower	26	4	7	2	3	1	10	16.1	1.3	2.3	0.58	1.3	0.10	2.8	5	9	10	12	6	9	20	
Gortman	23	5	2	2	3	1	11	8.0	1.3	0.6	0.44	0.8	0.04	2.0	5	11	2T	3	6	2T	14	
Schweitzer	19	6	2	1	3	1	5	7.4	1.1	0.4	0.19	0.5	0.06	0.9	7	14	4	4	8	6	17	
LYNX	225	41	23	14	27	8	85	201.5	31.7	17.1	7.12	16.4	2.97	70.0	32T	77C	37	45C	47	25	95	
OPPONENTS	225	46	27	18	21	10	88	201.5	29.1	15.5	7.97	13.9	3.71	69.7	35	83	31	37	47	27C	100	

Career Highs (C=Set, T=Tied This Season)



- SCHEDULE
- TABLE OF CONTENTS
- **7** 2010 ROSTER

PLAYERS

- NICKY **ANOSIKE**
- SEIMONE **AUGUSTUS**
- REBEKKAH **BRUNSON**
- QUANITRA HOLLINGSWORTH
- CHARDE **HOUSTON**
- ▼ HAMCHÉTOU MAÏGA-BA
- F GABRIELA **MARGINEAN**
- NÚRIA **MARTÍNEZ**
- ▼ RASHANDA McCANTS
- LINDSAY WHALEN
- CANDICE WIGGINS
- MONICA WRIGHT
- FREE **AGENTS**

SECTIONS

- ADMINISTRATION
- **MEDIA**
- **▼** 2009 RECAP
- **I**HISTORY
- **F** RECORDS
- **PLAYOFFS**
- PRESEASON
- OPPONENTS
- **WNBA**
- COMMUNITY

TEAM ROSTER

2002



No.	Player	Pos	Ht	Wt	Birthdate	College	Yrs
25	Svetlana Abrosimova	F	6-2	169	07/09/80	Connecticut '01	1
33	Janell Burse	С	6-5	199	05/19/79	Tulane '01	1
32	Shaunzinski Gortman	G	6-1	156	12/07/79	South Carolina '02	1
8	Kristi Harrower	G	5-4	139	03/04/75	Australia	3
10	Lindsey Meder	G	5-8	135	09/16/79	lowa '02	R
21	Tamara Moore	G	5-11	167	04/11/80	Wisconsin '02	R
34	Lynn Pride	F	6-2	180	10/16/78	Kansas '00	2
23	Georgia Schweitzer	G	6-0	160	01/31/79	Duke '01	1
30	Katie Smith	G	5-11	167	06/04/74	Ohio State '96	3
3	Shanele Stires	F	5-11	208	05/21/72	Kansas St. '95	2
31	Michele Van Gorp	C	6-6	178	05/10/77	Duke '99	3
20	Tamika Williams	F	6-2	205	04/12/80	Connecticut '02	R

Head Coach: Heidi VanDerveer (College of Charleston)
Assistant Coaches: Kelly Kramer (Okla. Baptist)

2002 Starting Lineups

Game #s	Forward	Forward	Center	Guard	Guard	Rec
1	Abrosimova	Williams	Van Gorp	Lennox	Gortman	0-1
2-4	Abrosimova	Williams	Whiting-Ray	Schweitzer	Smith	2-1
5-9	Abrosimova	Pride	Williams	Schweitzer	Smith	2-3
10-11	Abrosimova	Pride	Williams	Harrower	Smith	0-2
12	Gortman	Pride	Williams	Harrower	Smith	0-1
13-14	Abrosimova	Williams	Burse	Moore	Smith	2-0
15, 17-21	Abrosimova	Pride	Williams	Moore	Smith	0-6
16	Abrosimova	Pride	Van Gorp	Moore	Smith	0-1
22-27, 29	Abrosimova	Williams	Van Gorp	Moore	Smith	3-4
28	Schweitzer	Williams	Van Gorp	Moore	Smith	1-0
30-32	Smith	Williams	Van Gorp	Harrower	Moore	0-3

2002 Day-By-Day

Date	Орр		Result	Hm	Rd	Total	Hi Scoring	Hi Rebounds	Hi Assists	Opponent	Att
May 25	UTA	L	75-79 (OT)	0-1	0-0	0-1	Abrosimova-26	Williams-11	Abros./Williams-4	Goodson-20	11,481
May 28	@Mia	W	66-63	0-1	1-0	1-1	Abrosimova-21	Williams-7	Lennox-5	Moore-22	9,130
Jun 1	@Sac	W	63-61	0-1	2-0	2-1	Smith-23	Williams-7	Schweitzer-4	Smith-18	17,317
Jun 4	@Sea	L	68-78 (OT)	0-1	2-1	2-2	Abrosimova-16	Abros./Williams-6	Abros./Schweitzer-4	Bird-27	4,318
Jun 8	LA	L	72-76	0-2	2-1	2-3	Abrosimova-23	Abros./Williams-6	Schweitzer-4	Mabika-21	6,448
Jun 11	SAC	W	72-63	1-2	2-1	3-3	Smith-22	Pride/Williams-7	Smith-5	Holland-Corn-17	5,373
Jun 13	POR	W	60-46	2-2	2-1	4-3	Smith-17	Abrosimova-13	Williams-4	Walker-10	11,217
Jun 15	@Hou	L	50-51	2-2	2-2	4-4	Abros./Williams-17	Pride/Williams-7	Pride-3	Gibson-13	8,774
Jun 18	@Por	L	51-59	2-2	2-3	4-5	Smith-13	Abros./Williams-7	Smith-3	Jackson-14	6,556
Jun 21	@LA	L	64-73	2-2	2-4	4-6	Smith-27	Williams-9	Harrower-6	Leslie-23	9,112
Jun 23	@Pho	L	61-70	2-2	2-5	4-7	Williams-19	Williams-12	Moore/Harrower-3	Harrison-14	7,623
Jun 25	HOU	L	55-73	2-3	2-5	4-8	Moore-16	Williams-8	Moore-5	Thompson/Swoopes-18	6,111
Jun 29	ORL	W	67-59	3-3	2-5	5-8	Smith-25	Abrosimova-10	Abrosimova-5	Douglas-16	5,565
Jul 1	DET	W	85-80 (OT)	4-3	2-5	6-8	Smith-28	Williams-11	Moore-7	Cash-16	5,482
Jul 3	WAS	L	63-64	4-4	2-5	6-9	Smith-18	Moore-7	3 tied with-3	C.Miller-22	5,197
Jul 5	@Uta	L	56-87	4-4	2-6	6-10	Gortman-14	Pride-8	Moore-4	Williams/Ferdinand-14	7,165
Jul 10	POR	L	72-75	4-5	2-6	6-11	Smith-21	Abros./Williams-9	Pride-3	Walker-21	12,108
Jul 12	@Det	L	69-72	4-5	2-7	6-12	Smith-27	Williams-7	Abros./Harrower-4	Cash-18	8,437
Jul 13	@Cha	L	60-63	4-5	2-8	6-13	Abrosimova-17	Pride-7	Pride-5	Sutton-Brown-13	5,619
Jul 17	CLE	L	48-58	4-6	2-8	6-14	Moore-14	Williams-8	Moore-6	Wauters-14	5,087
Jul 19	MIA	L	58-61	4-7	2-8	6-15	Smith-12	VanGorp-6	Moore-6	Brondello/Sam-11	5,370
Jul 24	UTA	W	70-62	5-7	2-8	7-15	Smith-20	Abrosimova-12	Moore-6	Azzi/Ferdinand-13	7,326
Jul 26	@Ind	L	63-73	5-7	2-9	7-16	Moore-19	Abrosimova-11	Pride-4	Catchings-23	8,973
Jul 28	@Sac	L	56-66	5-7	2-10	7-17	Smith-19	Moore-7	Moore-3	Griffith/Smith-21	6,778
Jul 29	@Pho	L	45-57	5-7	2-11	7-18	Abrosimova-13	VanGorp-8	Smith-4	Saunders/Williams-12	9,177
Jul 31	@Sea	L	63-75	5-7	2-12	7-19	Smith-13	3 tied with-6	Moore-4	Bird-22	9,686
Aug 2	PH0	W	75-51	6-7	2-12	8-19	Smith-22	Abrosimova-6	Schweitzer/Smith-5	Gillom-12	12,544
Aug 4	SEA	W	73-60	7-7	2-12	9-19	Schweitzer/Smith-17	Williams-9	Moore/Smith-5	Jackson-19	6,777
Aug 6	@NY	W	52-49	7-7	3-12	10-19	Williams-13	Williams-7	Harrower-3	Phillips-17	14,062
Aug 9	CHA	L	62-68	7-8	3-12	10-20	Smith-24	Williams-8	Harrower-5	Miller-15	7,202
Aug 11	LA	L	58-69	7-9	3-12	10-21	Schweitzer/Smith-13	Williams-6	Smith-6	Mabika-16	11,822
Aug 13	@Hou	L	51-63	7-9	3-13	10-22	Moore-11	Williams-8	Smith-4	Williams-15	11,618

	REC	CORD	Н	юм	E	R	DAD		OT		1	EAM	WINN	ING &	LOS	ING ST	REAK	S:											
OVERALL	1	0-22		7-	9	3	-13		1-2				0	VERA	LL				HOI	ME					ROA	D			
EASTERN		4-7		2-			2-3		1-0					oss-3					Los						Loss				
WESTERN		6-15		5-			-10		0-2		- 1	ong:		/in-3					Win						Win-				
WESTERN		0 10				-	. 10		0 2			ong.	"	1111 0					******	Loss	-7	Loss-	12		******	_			
														l a	st:									-10	Win- (08/06	@ NO	F 5.7.2	1.00.0
														La	ot.														8169 3
																				LUSS	. 00/	13 @	поо	01-03	LUS	S. UO/	12 68	.nue.u.	00-1000
MONTH	١	N/L			0	FFE	NSE			vs. (PP		но	MEA	TTEN	DANCE													
May		l-1			7	0+	5-3			.500	+ 4-	4	16	Gam	es														
June		1-7					5-19	1		.500				5,110		al													
July		211					NSE			.000				310 A															
Aug.		3-3					1-11							,544															
Aug.	,)-3					9-11						12	,544	High														
					- 1	0<	9-11																						
MARGINS	1	2 3	4	5	6	7	8	9	10	11	12	13	14	15	16	17	18	19	20	21	22	23	24	25	26	27	28	29	30+
WON BY:		1 2		1			2	1				1	1										1						
LOST BY:		2	4	2		1	1	2	4	1	3						1												1
																		-											
At Start Of:			OV	ERA					HOME			RO.				FG%		OV	ERAL				ME			ROAD			
2nd Half	Ahead:			6	-6				5-2			1	L-4			-44%			5-17	7			3-7			2-10			
	Behind:			4-:	15				2-7			2	2-8		45	5-49%			3-4	1			3-1			0-3			
	Tied:			0	-1				0-0)		()-1		50)-54%			1-1	1			1-1			0-0			
															55	5-59%			1-0)			0-0			1-0			
																+60%			0.0)			0.0			0.0			



EXPECT GREAT

INFORMATION

- **SCHEDULE**
- TABLE OF CONTENTS
- **2010 ROSTER**

PLAYERS

- NICKY **ANOSIKE**
- SEIMONE **AUGUSTUS**
- F REBEKKAH **BRUNSON**
- V QUANITRA Hollingsworth
- CHARDE **HOUSTON**
- **MAÏGA-BA**
- ▼ GABRIELA **MARGINEAN**
- NÚRIA **MARTÍNEZ**
- ▼ RASHANDA McCANTS
- LINDSAY WHALEN
- CANDICE WIGGINS
- MONICA WRIGHT
- FREE **AGENTS**

SECTIONS

- ADMINISTRATION
- **MEDIA**
- **7** 2009 RECAP
- I HISTOR'
- **F** RECORDS
- **PLAYOFFS**
- **PRESEASON**
- OPPONENTS

COMMUNITY

- WNBA

TEAMSTATISTICS

20	02 OFI	E	NSI	VE	G/	M	ΕŒ	3Y	GA	ME	ST	AT	IST	ICS	_						
Date	Opponent	N/LG	Min	FG	FGA	Pct	FG	FGA	Pct	FT	FTA	Pct	Off	Def	Tot	Ast	PF	Stl	TO	Blk	Pts
M25	UTAH	L 1	225	25	76	.329	6	22	.273	19	32	.594	22	19	41	14	31	12	17	4	75
M28	@ Miami	W 1	200	20	36	.556	6	10	.600	20	27	.741	5	19	24	13	24	4	23	0	Å66
Jn1	@ Sacramento	W 1	. 200	23	57	.404	5	11	.455	12	22	.545	5	22	27	15	21	7	13	2	63
Jn4	@ Seattle	L 1	225	27	61	.443	5	11	.455	9	16	.563	9	20	29	16	27	10	20	4	68
Jn8	LOS ANGELES	L 1	200	25	59	.424	6	23	.261	16	31	.516	8	22	30	17	19	7	12	3	72
Jn11	SACRAMENTO	W 1	200	24	53	.453	5	11	.455	19	24	.792	5	24	29	14	17	7	18	5	72
Jn13	PORTLAND	W 1	200	26	61	.426	2	12	.167	6	15	.400	16	24	40	18	17	6	11	2	60
Jn15	@ Houston			19	54	.352	6	15	.400	6	8	.750	7	21	28	10	15	14	14	4	50
Jn18	@ Portland	L 1		19	50	.380	5	13	.385	8	20	.400	9	18	27	10	15	9	13	7	51
Jn21	@ Los Angeles	L 1		23	57	.404	8	21	.381	10	15	.667	7	23	30	15	27	6	18	2	64
Jn23	@ Phoenix			21	56	.375	5	14	.357	14	26	.538	14	20	34	14	21	10	20	2	61
Jn25	HOUSTON			18	48	.375	9	19	.474	10	11	.909	9	17	26	13	19	4	15	2	55
Jn29	ORLANDO			25	60	.417	8	15	.533	9	16	.563	15	18	33	19	15	8	17	3	67
Jy1	DETROIT			29	66	.439	6	17	.353	21	31	.677	9	15	24	20	17	12	15	2	85
Jy3	WASHINGTON	L 1		24	53	.453	4	13	.308	11	19	.579	9	16	25	15	16	7	14	1	63
Jy5	@ Utah	L 1		19	58	.328	4	16	.250	14	20	.700	4	19	23	11	33	5	15	3	56
Jy10	PORTLAND	L 1		21	40	.525	3	8	.375	27	38	.711	5	28	33	11	18	5	24	2	72
Jy12	@ Detroit	L 1		26	56	.464	5	18	.278	12	18	.667	11	20	31	15	18	5	22	3	69
Jy13	@ Charlotte	L 1		21	45	.467	6	14	.429	12	14	.857	7	17	24	15	16	10	18	5	60
Jy17	CLEVELAND	L 1		20	59	.339	5	23	.217	3	6	.500	11	19	30	15	21	5	16	7	48
Jy19	MIAMI	L 1		21	60	.350	3	19	.158	13	15	.867	11	23	34	15	12	8	13	3	58
Jy24	UTAH			28	61	.459	3	10	.300	11	14	.786	10	26	36	21	19	3	18	5	70
Jy26	@ Indiana	L 1		26	54	.481	7	18	.389	4	10	.400	11	21	32	17	20	6	24	3	63
Jy28	@ Sacramento	L 1		24	62	.387	5	18	.278	3	10	.300	12	14	26	12	22	5	8	1	56
Jy29	@ Phoenix			16	50	.320	2	11	.182	11	14	.786	10	26	36	11	17	8	25	5	45
Jy31		L 1		19	56	.339	3	16	.188	22	28	.786	12	19	31	10	24	9	18	4	63
A2	PHOENIX			31	57	.544	8	14	.571	5	9	.556	10	21	31	20	15	7	15	9	75
A4	SEATTLE		. 200	29	61	.475	6	15	.400	9	14	.643	13	24	37	17	17	5	14	2	73
A6	@ New York		200	15	47	.319	4	17	.235	18	19	.947	9	20	29	8	16	9	17	1	52
A9	CHARLOTTE			22	56	.393	4	19	.211	14	16	.875	9	16	25	17	19	3	13	2	62
A11	LOS ANGELES	L 1		21	52	.404	7	16	.438	9	10	.900	7	16	23	15	9	3	11	2	58
A13	@ Houston	L 1		20	54	.370	5	21	.238	6	10	.600	8	23	31	13	20	7	18	2	51
Season		32			1775	.410	166	500	.332	383	578	.663	309	650	959	466	617	226	529		2003
Season	n Averages		202.3	22.7	55.5		5.2	15.6		12.0	18.1		9.7	20.3	30.0	14.6	19.3	7.1	16.5	3.2	62.6

2002 DE	EEKICIVE	CVIVE BY	GAME ST/	TICTICS -
ZUUZ DE	LLINDIVE	UAIVIL DI	UAIVIE 31/	

Date	OpponentW/LG	Min	FG	FGA	Pct	FG	FGA	Pct	FT	FTA	Pct	Off	Def	Tot	Ast	PF	Sti	TO	Blk	Pts
M25	UTAH L 1	225	25	52	.481	4	8	.500	25	35	.714	9	25	34	16	27	8	28	5	79
M28	@ Miami W 1	200	22	59	.373	3	18	.167	16	26	.615	13	8	21	15	28	13	10	2	63
Jn1	@ Sacramento W 1	200	23	58	.397	1	5	.200	14	19	.737	8	24	32	17	20	4	16	9	61
Jn4	@ Seattle L 1	225	26	62	.419	3	12	.250	23	25	.920	10	22	32	17	20	10	15	1	78
Jn8	LOS ANGELES L 1	200	27	60	.450	5	16	.313	17	24	.708	9	24	33	17	26	5	13	2	76
Jn11	SACRAMENTO W 1	200	19	59	.322	5	11	.455	20	24	.833	12	21	33	15	26	9	17	2	63
Jn13	PORTLAND W 1	200	16	57	.281	4	19	.211	10	15	.667	9	20	29	10	18	7	11	5	46
Jn15	@ Houston L 1	200	19	51	.373	5	14	.357	8	12	.667	10	22	32	16	7	8	17	4	51
Jn18	@ Portland L 1	200	22	60	.367	6	13	.462	9	15	.600	13	23	36	15	19	7	18	3	59
Jn21	@ Los Angeles L 1	200	24	63	.381	4	15	.267	21	27	.778	10	21	31	14	18	10	12	2	73
Jn23	@ Phoenix L 1	200	25	50	.500	2	4	.500	18	22	.818	4	19	23	13	21	10	18	4	70
Jn25	HOUSTON L 1	200	24	54	.444	7	12	.583	18	23	.783	12	14	26	18	18	10	7	4	73
Jn29	ORLANDO W 1	200	22	58	.379	6	17	.353	9	11	.818	12	17	29	13	20	6	18	5	59
Jy1	DETROIT W 1	225	30	57	.526	2	6	.333	18	20	.900	13	25	38	22	26	6	27	2	80
Jy3	WASHINGTON L 1	200	24	55	.436	7	17	.412	9	11	.818	11	20	31	19	19	8	16	5	64
Jy5	@ Utah L 1	200	28	55	.509	3	8	.375	28	36	.778	7	25	32	18	24	4	13	6	87
Jy10	PORTLAND L 1	200	27	64	.422	4	12	.333	17	20	.850	8	17	25	17	29	12	11	1	75
Jy12	@ Detroit L 1	200	24	56	.429	4	10	.400	20	22	.909	7	15	22	17	14	13	15	4	72
Jy13	@ Charlotte L 1	200	21	50	.420	8	20	.400	13	18	.722	7	16	23	14	18	12	14	0	63
Jy17	CLEVELAND L 1	200	22	59	.373	2	8	.250	12	16	.750	13	27	40	11	10	11	13	4	58
Jy19	MIAMI L 1	200	25	56	.446	5	12	.417	6	8	.750	7	20	27	17	16	7	13	2	61
Jy24	UTAH W 1	200	23	67	.343	3	11	.273	13	19	.684	13	13	26	13	19	7	11	4	62

Date	OpponentW/LG	Min	FG	FGA	Pct	FG	FGA	Pct	FT	FTA	Pct	Off	Def	Tot	Ast	PF	Stl	TO	Blk	Pts
Jy26	@ Indiana L 1	200	25	53	.472	6	15	.400	17	24	.708	4	13	17	17	16	16	12	5	73
Jy28	@ Sacramento L 1	200	23	53	.434	5	12	.417	15	20	.750	11	23	34	12	12	5	13	5	66
Jy29	@ Phoenix L 1	200	21	58	.362	2	7	.286	13	16	.813	11	17	28	15	13	11	15	5	57
Jy31	@ Seattle L 1	200	25	60	.417	7	21	.333	18	24	.750	11	23	34	15	21	8	17	7	75
A2	PHOENIX W 1	200	21	59	.356	2	9	.222	7	9	.778	10	12	22	15	16	7	15	2	51
A4	SEATTLE W 1	200	22	54	.407	4	15	.267	12	14	.857	6	16	22	17	21	9	8	8	60
A6	@ New York W 1	200	19	52	.365	2	9	.222	9	13	.692	9	17	26	13	20	9	16	1	49
A9	CHARLOTTE L 1	200	23	48	.479	8	12	.667	14	18	.778	8	16	24	15	25	6	14	3	68
A11	LOS ANGELES L 1	200	27	56	.482	7	12	.583	8	8	1.000	9	18	27	16	16	5	10	3	69
A13	@ Houston L 1	200	23	52	.442	5	9	.556	12	19	.632	6	19	25	16	15	10	12	2	63
Seaso	1 Totals 32	6475	747	1807	.413	141	389	.362	469	613	.765	302	612	914	495	618	273	465	117	2104
Seaso	n Averages	202.3	23.3	56.5		4.4	12.2		14.7	19.2		9.4	19.1	28.6	15.5	19.3	8.5	14.5	3.7	65.8

2002 Final Statistics

				1	Field Go	als	3	-Point	FG	Fr	ee Thro	WS	- 1	Reboun	ds								
PLAYER	G	GS	MIN	FG	FGA	PCT	FG	FGA	PCT	FT	FTA	PCT	0FF	DEF	TOT	AST	PF	DQ	STL	TO	BLK	PTS	AVG
Smith	31	31	1138	162	401	.404	62	188	.330	126	153	.824	24	68	92	79	87	2	32	70	7	512	16.5
Abrosimova	27	27	805	119	316	.377	20	60	.333	56	116	.483	45	101	146	60	73	0	42	92	10	314	11.6
Williams	31	31	1023	124	221	.561	3	11	.273	63	108	.583	96	133	229	51	57	0	44	74	13	314	10.1
Moore (TOT)	31	23	736	71	197	.360	28	77	.364	54	63	.857	23	60	83	88	81	0	30	85	9	224	7.2
Moore (MIN)	26	20	653	63	172	.366	26	68	.382	44	53	.830	20	56	76	78	65	0	23	74	9	196	7.5
Van Gorp	22	13	352	41	90	.456	2	7	.286	16	22	.727	29	35	64	14	53	2	6	20	11	100	4.5
Schweitzer	30	9	509	42	87	.483	14	33	.424	26	30	.867	7	44	51	37	47	1	15	27	5	124	4.1
Pride	31	15	589	57	148	.385	1	10	.100	8	17	.471	25	78	103	43	73	1	25	47	25	123	4.0
Harrower	27	6	481	37	95	.389	18	54	.333	4	10	.400	9	37	46	54	24	0	12	28	0	96	3.6
Gortman	29	2	369	35	97	.361	14	43	.326	7	9	.778	16	45	61	21	42	0	13	25	6	91	3.1
Burse	31	2	344	31	83	.373	0	1	.000	21	36	.583	29	31	60	7	60	0	7	18	13	83	2.7
Stires	9	0	22	2	4	.500	1	2	.500	1	2	.500	4	2	6	1	3	0	0	2	1	6	0.7
LYNX	32		6475	727	1775	.410	166	500	.332	383	578	.663	309	650	959	466	617	7	226	529	102	2003	62.6
OPPONENTS	32		6475	747	1807	.413	141	389	.362	469	613	.765	302	612	914	495	618	4	273	465	117	2104	65.8

	Siligie-Gaille Highs										AVCI	age rei	uaiiic				Gai cci	nigns	(6-36)	, I-IICU	11112 200	ISUII)	
PLAYER	MIN	REB	AST	ST	TO	BL	PTS		MIN	REB	AST	STL	TO	BLK	PTS	FG	FGA	FT	FTA	REB	AST	PTS	
Smith	44	7	6	3	5	1	28		36.7	3.0	2.5	1.03	2.3	0.23	16.5	13	23	18	19	10	8	46	
Abrosimova	42	13	5	5	8	2	26		29.8	5.4	2.2	1.56	3.4	0.37	11.6	10C	23	12	18C	15	5C	27	
Williams	41	12	4	6	6	2	19		33.0	7.4	1.6	1.42	2.4	0.42	10.1	90	15C	6C	80	12C	4C	19C	
Moore (TOT)	41	7	7	3	8	2	22		23.7	2.7	2.8	0.97	2.7	0.29	7.2	7C	13C	80	80	7C	7C	22C	
Moore (MIN)	41	7	7	3	8	2	19		25.1	2.9	3.0	0.88	2.8	0.35	7.5								
Van Gorp	27	8	3	1	3	2	18		16.0	2.9	0.6	0.27	0.9	0.50	4.5	80	11C	5	6	8C	4	18C	
Schweitzer	38	6	5	4	3	3	17		17.0	1.7	1.2	0.50	0.9	0.17	4.1	7C	14	4C	4T	8	6	17C	
Pride	31	8	5	2	4	3	9		19.0	3.3	1.4	0.81	1.5	0.81	4.0	6	11T	6	8	8T	5C	13	
Harrower	34	5	6	3	3	0	9		17.8	1.7	2.0	0.44	1.0	0.00	3.6	5	90	12	12	6	9	20	
Gortman	30	6	2	3	5	2	14		12.7	2.1	0.7	0.45	0.9	0.21	3.1	5C	11C	20	3C	6C	2C	14C	
Burse	24	6	2	2	3	3	10		11.1	1.9	0.2	0.23	0.6	0.42	2.7	4C	80	6	7	6T	2T	12	
Stires	7	3	1	0	1	- 1	5		2.4	0.7	0.1	0.00	0.2	0.11	0.7	4	11	2	2T	7	3	9	
LYNX	225	41	21	14	25	9	85		202.3	30.0	14.6	7.06	16.5	3.19	62.6	32	76C	37	43	47	25	95	
OPPONENTS	225	40	22	16	28	9	87		202.3	28.6	15.5	8.53	14.5	3.66	65.8	35	83	28C	36C	47	24	100	



- SCHEDULE
- TABLE OF CONTENTS
- **2010 ROSTER**

PLAYERS

- NICKY **ANOSIKE**
- SEIMONE **AUGUSTUS**
- REBEKKAH **BRUNSON**
- PQUANITRA
 HOLLINGSWORTH
- CHARDE **HOUSTON**
- ▼ HAMCHÉTOU MAÏGA-BA
- V GABRIELA **MARGINEAN**
- NÚRIA **MARTÍNEZ**
- ▼ RASHANDA McCANTS
- LINDSAY WHALEN
- CANDICE WIGGINS
- MONICA WRIGHT
- FREE **AGENTS**

SECTIONS

- ADMINISTRATION
- **MEDIA**
- **7** 2009 RECAP
- HISTORY
- **F** RECORDS
- **PLAYOFFS**
- PRESEASON
- OPPONENTS
- **WNBA**
- COMMUNITY

TEAM ROSTER

2001



No.	Player	Pos	Ht	Wt	Birthdate	College	Yrs
25	Svetlana Abrosimova	F	6-2	169	07/09/80	Connecticut '01	R
11	Erin Buescher	G	6-2	181	06/05/79	The Master's College '01	R
33	Janell Burse	C	6-5	199	05/17/79	Tulane '01	R
8	Kristi Harrower	G	5-4	139	03/04/75	Australia	2
22	Betty Lennox	G	5-8	145	12/04/76	Louisiana Tech '00	1
13	Maylana Martin	F	6-2	174	04/17/78	UCLA '00	1
7	Kate Paye	G	5-8	150	03/06/74	Stanford '95	1
34	Lynn Pride	F	6-2	180	10/16/78	Kansas '00	1
23	Georgia Schweitzer	G	6-0	160	01/31/79	Duke '01	R
30	Katie Smith	G	5-11	175	06/04/74	Ohio State '96	2
3	Shanele Stires	F	5-11	208	05/21/72	Kansas St. '95	1
31	Michele Van Gorp	С	6-6	187	05/10/77	Duke '99	2
52	Val Whiting-Raymond	F	6-2	190	02/09/72	Stanford '93	1

Head Coach: Brian Agler (Wittenberg)

Assistant Coaches: Kelly Kramer (Okla. Baptist), Heidi VanDerveer (College of Charleston)

2001 Starting Lineups

Game #s	Forward	Forward	Center	Guard	Guard	Rec
1	Smith	Buescher	Whiting	Paye	Lennox	1-0
2	Smith	Whiting	Martin	Harrower	Lennox	0-1
3-4	Smith	Whiting	Martin	Paye	Lennox	0-2
5-6	Stires	Pride	Whiting	Smith	Lennox	1-1
7-8	Stires	Pride	Whiting	Smith	Buescher	1-1
9-11	Abrosimova	Buescher	Whiting	Paye	Smith	2-1
12, 15	Abrosimova	Buescher	Martin	Paye	Smith	0-2
13, 16	Abrosimova	Pride	Martin	Smith	Buescher	1-1
14	Stires	Buescher	Whiting	Paye	Smith	0-1
17-20, 22	Abrosimova	Buescher	Martin	Schweitzer	Smith	1-4
21	Abrosimova	Buescher	Pride	Schweitzer	Smith	0-1
23-24	Abrosimova	Buescher	Whiting	Schweitzer	Smith	0-2
25	Abrosimova	Whiting	Van Gorp	Paye	Smith	1-0
26-30, 32	Abrosimova	Pride	Van Gorp	Paye	Smith	3-3
31	Abrosimova	Pride	Van Gorp	Smith	Lennox	1-0

2001 Day-By-Day

Date	Орр		Result	Hm	Rd	Total	Hi Scoring	Hi Rebounds	Hi Assists	Opponent	Att
May 31	@Por	W	82-65	0-0	1-0	1-0	Smith-31	Pride-7	Harrower-3	Stiles-17	10,315
Jun 2	PHO	L	80-89	0-1	1-0	1-1	Smith-22	Lennox-8	Paye-8	Pettis-2	10,040
Jun 9	LA	L	60-62	0-2	1-0	1-2	Smith-24	Lennox-11	Paye/Smith-4	Leslie-17	10,236
Jun 12	IND	L	60-65	0-3	1-0	1-3	Whiting/Smith-13	Whiting-Raymond-9	Harrower-4	R. Williams-15	6,351
Jun 16	@Ind	L	65-67	0-3	1-1	1-4	Smith-22	Lennox-8	Paye-4	Malcolm-25	8,067
Jun 17	@Det	W	71-63	0-3	2-1	2-4	Smith-40	Lennox-10	Paye-4	Boyd-14	5,076
Jun 22	MIA	W	63-57	1-3	2-1	3-4	Smith-26	Buescher-9	Paye-6	Brondello-13	6,428
Jun 23	@Uta	L	80-87	1-3	2-2	3-5	Smith-27	Abrosimova-8	Paye-4	Starbird-21	5,938
Jun 25	@Was	W	55-51	1-3	3-2	4-5	Smith-22	Abrosimova-10	Paye/Stires-3	Holdsclaw-23	13,823
Jun 28	SEA	W	68-59	2-3	3-2	5-5	Smith-26	Abrosimova-9	Paye-8	Vodichkova-14	7,505
Jun 30	HOU	L	52-59	2-4	3-2	5-6	Smith-18	Abros./Paye-5	Paye-5	Thompson-17	8,756
Jul 1	@Cle	L	47-52	2-4	3-3	5-7	Smith-17	Buescher/Paye-6	Buescher-4	Jones-13	7,045
Jul 3	SAC	L	52-91	2-5	3-3	5-8	Smith-18	Martin/Pride-5	Buescher-4	Holland-Corn-25	5,168
Jul 6	NY	L	57-70	2-6	3-3	5-9	Smith-27	Martin-7	Paye-4	Phillips-20	7,031
Jul 8	@LA	L	95-100 (OT)	2-6	3-4	5-10	Smith-46	3 Tied with-5	Smith-4	Leslie-32	7,658
Jul 10	POR	W	73-52	3-6	3-4	6-10	Smith-28	Abros./Buescher-7	3 Tied with-4	Crawley-15	5,387
Jul 13	@NY	L	64-67	3-6	3-5	6-11	Smith-23	Martin-9	Schweitzer-4	Weatherspoon-14	15,770
Jul 14	PH0	L	67-80	3-7	3-5	6-12	Smith-27	Abrosimova-6	Paye-5	Stepanova-19	6,373
Jul 18	SEA	W	68-58	4-7	3-5	7-12	Abrosimova-21	4 Tied with-5	Smith-8	Jackson-21	5,627
Jul 21	@Orl	L	49-71	4-7	3-6	7-13	Abrosimova-27	Pride-7	3 Tied with-2	Sales-15	7,574
Jul 23	HOU	L	46-51	4-8	3-6	7-14	Abrosimova-20	Abrosimova-11	Abros./Buescher-4	Thompson-24	7,352
Jul 27	WAS	L	60-62	4-9	3-6	7-15	Smith-22	Buescher/Pride-8	Buescher-3	Holdsclaw-22	8,979
Jul 28	@Uta	L	60-68 (OT)	4-9	3-7	7-16	Smith-30	Abros./Buescher-9	Abros./Smith-2	Ferdinand-17	7,808
Jul 30	@LA	L	69-78	4-9	3-8	7-17	Abrosimova-27	Abrosimova-10	3 Tied with-4	Leslie-28	8,637
Aug 1	@Pho	W	68-63	4-9	4-8	8-17	Smith-36	Pride-7	Abros./Paye-4	Gillom/Stepan15	8,927
Aug 3	CHA	L	64-72	4-10	4-8	8-18	Smith-21	Burse-5	Abrosimova-4	Staley/Stinson-16	7,494
Aug 5	SAC	W	79-76 (OT)	5-10	4-8	9-18	Abrosimova-21	Abrosimova-15	Schweitzer-6	Penicheiro-17	7,391
Aug 7	@Sac	L	59-76	5-10	4-9	9-19	Abrosimova-16	Abros./Pride-7	Abrosimova-3	Griffith-27	9,094
Aug 8	@Por	W	70-58	5-10	5-9	10-19	Smith-27	Abros./Smith-10	Paye-4	Stiles-14	8,315
Aug 10	@Sea	W	65-51	5-10	6-9	11-19	Smith-22	Abrosimova-13	Abros./Pride-4	Jackson-13	7,823
Aug 12	UTA	W	69-62	6-10	6-9	12-19	Lennox-18	Abrosimova-12	Smith-5	Williams-18	10,489
Aug 13	@Hou	L	60-74	6-10	6-10	12-20	Smith-29	Schweitzer-6	Abrosimova-3	Arcain-17	10,516

OVERALL EASTERN WESTERN		13	ORD 2-20 3-8 9-12		6	5-10 1-4 5-6				0T 1-2 0-0 1-2			EAM V	O'	NG & VERAL DSS-1 Pin-3	T	NG ST	REAK	S:	HON Win- Win-	2 2 Loss Win:		2 vs.	UTA 6	9-62		1 2 2 2 2 2 2 2 2 2 2 2 2 2 2 2 2 2 2 2			69-5612 69-742	
MONTH May June July Aug.		1 4 2	//L -0 -6 -11				0FI 70- 70- DEI 70- 70-	5 7 FEN:	-3 7-17 SE -11			OPP + 6-1 < 5-8		16 120 7,5	ME AT Gam 0,607 i38 Av ,489	es Tota /erag					2000	. 00/	13 @	1100	30-14	Luss	. 00/	#3 eb	ODE	GC-12	
MARGINS WON BY: LOST BY:		1	2 3	1	4 1	5 1 4	6 7	2 2	9 1 1 2 2	10	11	12 1	13	14 1 1	15	16	17 1 1	18	19	20	21 1	22	23	24	25	26	27	28	29	30+	
At Start Of: 2nd Half	Ahea Behi Tied:	nd:		•		10-1 0-1 2-0	3			#OM 5- 0- 1-	1 9		0	AD i-2 i-6 i-0		45 50 55	FG% -44% -49% -54% -59% -60%		OV	8-20 3-0 1-0 0-0				ME -10 1-0 1-0 0-0			0AD 1-10 2-0 0-0 0-0				



EXPECT GREAT

INFORMATION

- **SCHEDULE**
- TABLE OF CONTENTS
- **2010 ROSTER**

PLAYERS

- NICKY **ANOSIKE**
- SEIMONE **AUGUSTUS**
- F REBEKKAH **BRUNSON**
- V QUANITRA Hollingsworth
- CHARDE **HOUSTON**
- **MAÏGA-BA**
- ▼ GABRIELA **MARGINEAN**
- NÚRIA **MARTÍNEZ**
- RASHANDA McCANTS
- LINDSAY WHALEN
- CANDICE WIGGINS
- MONICA WRIGHT
- FREE **AGENTS**

SECTIONS

- ADMINISTRATION
- **MEDIA**
- **7** 2009 RECAP
- HISTORY
- **F** RECORDS
- **PLAYOFFS**
- **PRESEASON**
- OPPONENTS
- **WNBA**

TEAMSTATISTICS

20	OLOFFEN	121	/E	G /2	M	ĿĿ	3Y (JAI	ИE	51/	AH	511	C5	_	_	_	_	_	_	_	
Date	OpponentW/LG	Min	FG	FGA	Pct	FG	FGA	Pct	FT	FTA	Pct	Off	Def	Tot	Ast	PF	Stl	TO	Blk	Pts	
M31	@ Portland W 1	200	26	60	.433	10	18	.556	20	23	.870	10	19	29	11	28	6	11	4	82	
Jn2	PHOENIX L 1	200	23	58	.397	8	17	.471	26	31	.839	11	21	32	17	25	6	18	1	80	
Jn9	LOS ANGELES L 1	200	24	64	.375	6	21	.286	6	8	.750	6	23	29	17	18	6	9	4	60	
Jn12	INDIANA L 1	200	22	60	.367	1	15	.067	15	22	.682	7	25	32	14	28	5	14	3	60	
Jn16	@ Indiana L 1	200	20	49	.408	8	22	.364	17	27	.630	10	21	31	11	26	4	18	6	65	
Jn17	@ Detroit W 1	200	26	55	.473	9	18	.500	10	13	.769	11	21	32	7	24	6	15	3	71	
Jn22	MIAMI W 1	200	23		.418	5	14	.357	12	16	.750	8	23	31	15	14	5	16	5	63	
Jn23	@ Utah L 1	200	25		.352	8	26	.308	22	29	.759	19	16	35	13	23	12	11	3	80	
Jn25	@ Washington W 1	200	18		.346	6	15	.400	13	16	.813	12	26	38	13	19	8	22	6	55	
Jn28	SEATTLE W 1	200	22		.478	5	12	.417	19	25	.760	10	16	26	16	16	6	10	3	68	
Jn30	HOUSTON L 1	200	17		.279	5	26	.192	13	14	.929	9	22	31	12	22	9	14	4	52	
Jy1	@ Cleveland L 1	200	15			5	18	.278	12	16	.750	8	19	27	13	19	5	13	2	47	
Jy3	SACRAMENTO L 1	200	19	59	.322	1	16	.063	13	21	.619	13	15	28	11	16	4	16	3	52	
Jy6	NEW YORK L 1	200	14	41		3	14	.214	26	34	.765	3	22	25	11	20	4	17	3	57	
Jy8	@ Los Angeles L 1	225	23	60		12	22	.545	37	43	.860	5	24	29	13	31	7	15	8	95	
Jy10	PORTLAND W 1	200	23	60	.383	10	25	.400	17	23	.739	11	21	32	20	21	7	15	2	73	
Jy13	@ New York L 1	200	23	54	.426	5	17	.294	13	19	.684	10	21	31	14	16	8	20	3	64	
Jy14	PHOENIX L 1	200	22	54	.407	3	17	.176	20	24	.833	10	15	25	12	26	8	22	2	67	
Jy18	SEATTLE W 1	200	26		.500	6	8	.750	10	16	.625	5	22	27	19	18	7	15	0	68	
Jy21	@ Orlando L 1	200	16		.254	1	13	.077	16	22	.727	16	18	34	9	22	8	20	1	49	
Jy23	HOUSTON L 1	200	11	55	.200	1	15	.067	23	30	.767	11	20	31	11	19	8	9	5	46	
Jy27	WASHINGTON L 1	200	19	55	.345	4	13	.308	18	22	.818	10	22	32	8	21	5	14	3	60	
Jy28	@ Utah L 1	225	15 24	58 62	.259	3	20	.150	27 17	34 22	.794	10	31	41 35	7 20	34 16	6	18 13	5 5	60	
Jy30 A1	@ Los Angeles L 1 @ Phoenix W 1	200	21	45	.467	4	13	.692	17	21	.810	4	24	25	14	21	6 5	21	4	69 68	
A3	CHARLOTTE L 1	200	22	57	.386	3	15	.200	17	21	.773	10	11	25	15	21	6	8	6	64	
A5	SACRAMENTO W 1	225	24	63	.381	5	11	.455	26	31	.839	14	33	47	17	21	9	22	7	79	
A7	@ Sacramento L 1	200	18		.269	6	24	.455	17	23	.739	13	22	35	11	25	4	23	4	59	
A8	@ Portland W 1	200	23		.442	5	19	.263	19	24	.792	9	28	37	18	22	6	20	7	70	
A10	@ Seattle W 1	200	22		.386	4	16	.250	17	21	.810	9	30	39	18	17	7	13	5	65	
A12	UTAH W 1	200	23		.377	9	17	.529	14	22	.636	7	21	28	19	27	11	18	5	69	
A12	@ Houston L 1	200	23		.386	6	14	.429	10	13	.769	6	20	26	11	19	6	17	5	60	
Seasor		6475		1810	.371	_	552	.319	559	727	.769	308	693	1001	437	695	210	507	_	2077	
Seasor		202.3			.0.1		17.3	.010	17.5	22.7	.100	9.6	21.7	31.3	13.7	21.7		15.8		64.9	
												3.0					3.0				

/ E (. / A N / E K V (. / .	ME STATISTICS

Date	OpponentW/LG	Min	FG	FGA Pct	FG	FGA	Pct	FT	FTA	Pct	Off	Def	Tot	Ast	PF	Stl	TO	Blk	Pts
M31	@ Portland W 1	200	20	60 .333	2	17	.118	23	30	.767	9	14	23	13	21	5	11	2	65
Jn2	PHOENIX L 1	200	31	63 .492	7	16	.438	20	21	.952	6	20	26	22	25	9	12	5	89
Jn9	LOS ANGELES L 1	200	22	55 .400	8	20	.400	10	11	.909	5	28	33	16	18	3	14	4	62
Jn12	INDIANA L 1	200	20	58 .345	2	16	.125	23	30	.767	12	24	36	13	24	4	14	4	65
Jn16	@ Indiana L 1	200	22	58 .379	5	20	.250	18	24	.750	12	18	30	11	25	9	13	6	67
Jn17	@ Detroit W 1	200	23	64 .359	5	16	.313	12	16	.750	12	17	29	12	16	6	10	0	63
Jn22	MIAMI W 1	200	24	66 .364	6	17	.353	3	4	.750	11	18	29	16	18	9	10	9	57
Jn23	@ Utah L 1	200	30	55 .545	4	9	.444	23	26	.885	7	22	29	21	24	5	17	6	87
Jn25	@ Washington W 1	200	16	61 .262	4	14	.286	15	20	.750	14	18	32	11	19	10	15	4	51
Jn28	SEATTLE W 1	200	23	55 .418	4	10	.400	9	10	.900	10	14	24	15	21	4	13	3	59
Jn30	HOUSTON L 1	200	20	51 .392	2	9	.222	17	22	.773	10	25	35	15	21	8	18	3	59
Jy1	@ Cleveland L 1	200	21	54 .389	3	6	.500	7	8	.875	8	18	26	16	20	6	14	3	52
Jy3	SACRAMENTO L 1	200	33	68 .485	14	21	.667	11	14	.786	13	26	39	20	20	9	14	5	91
Jy6	NEW YORK L 1	200	23	56 .411	8	16	.500	16	18	.889	2	20	22	19	27	10	10	2	70
Jy8	@ Los Angeles L 1	225	35	82 .427	7	18	.389	23	28	.821	15	22	37	24	31	9	15	3	100
Jy10	PORTLAND W 1	200	18	53 .340	3	15	.200	13	16	.813	9	21	30	13	26	6	20	5	52
Jy13	@ New York L 1	200	25	52 .481	5	11	.455	12	14	.857	2	17	19	19	17	12	14	3	67
Jy14	PHOENIX L 1	200	29	53 .547	2	6	.333	20	25	.800	7	19	26	18	21	12	21	2	80
Jy18	SEATTLE W 1	200	20	56 .357	2	15	.133	16	23	.696	11	21	32	17	22	9	13	4	58
Jy21	@ Orlando L 1	200	23	53 .434	5	18	.278	20	24	.833	9	29	38	18	24	8	22	8	71
Jy23	HOUSTON L 1	200	18	60 .300	4	13	.308	11	19	.579	19	28	47	16	20	6	16	4	51
Jy27	WASHINGTON L 1	200	26	71 .366	4	24	.167	6	12	.500	20	19	39	18	23	5	14	2	62
Jy28	@ Utah L 1	225	21	62 .339	2	8	.250	24	28	.857	8	28	36	10	30	6	17	1	68

Date	OpponentW/LG	Min	FG	FGA	Pct	FG	FGA	Pct	FT	FTA	Pct	Off	Def	Tot	Ast	PF	Stl	TO	Blk	Pts
Jy30	@ Los Angeles L 1	200	30	69	.435	5	17	.294	13	16	.813	14	21	35	17	23	9	10	5	78
A1	@ Phoenix W 1	200	22	61	.361	4	10	.400	15	17	.882	9	17	26	18	23	14	13	3	63
A3	CHARLOTTE L 1	200	21	53	.396	9	21	.429	21	24	.875	10	21	31	14	23	4	12	4	72
A5	SACRAMENTO W 1	225	31	83	.373	7	19	.368	7	9	.778	13	21	34	23	26	11	16	4	76
A7	@ Sacramento L 1	200	26	59	.441	1	8	.125	23	31	.742	15	24	39	19	28	10	20	5	76
A8	@ Portland W 1	200	20	62	.323	4	19	.211	14	18	.778	10	22	32	13	23	12	14	4	58
A10	@ Seattle W 1	200	18	62	.290	5	14	.357	10	15	.667	9	21	30	11	16	9	10	5	51
A12	UTAH W 1	200	18	50	.360	1	9	.111	25	30	.833	6	29	35	10	28	8	25	4	62
A13	@ Houston L 1	200	23	62	.371	9	20	.450	19	21	.905	11	26	37	13	16	12	13	4	74
Seaso	n Totals 32	6475	752	1927	.390	153	472	.324	499	624	.800	328	688	1016	511	719	259	470	126	2156
Seaso	n Averages	202.3	23.5	60.2		4.8	14.8		15.6	19.5		10.3	21.5	31.8	16.0	22.5	8.1	14.7	3.9	67.4

2001 Final Statistics

					Field Go	als		3-Point	FG		Free T	hrows		Rebo	unds									
PLAYER	G	GS	MIN	FG	FGA	PCT	FG	FGA	PCT	FT	FTA	PCT	0FF	DEF	TOT	AST	PF	DQ	STL	TO	BLK	PTS	AVG	
Smith	32	32	1234	204	519	.393	85	240	.354	246	275	.895	40	82	122	70	94	0	23	87	5	739	23.1	
Abrosimova	26	23	846	114	293	.389	19	76	.250	96	132	.727	43	131	174	53	70	2	42	85	9	343	13.2	
Lennox	11	7	241	41	110	.373	20	52	.385	19	20	.950	13	41	54	16	29	0	10	25	4	121	11.0	
Buescher	32	19	725	64	184	.348	8	29	.276	47	76	.618	42	76	118	62	101	2	27	65	29	183	5.7	
Pride	32	14	713	68	174	.391	1	4	.250	33	55	.600	47	99	146	28	77	2	28	46	20	170	5.3	
Harrower	4	1	72	7	15	.467	3	6	.500	4	4	1.000	1	3	4	11	4	0	3	3	0	21	5.3	
Schweitzer	24	8	423	33	103	.320	8	43	.186	13	17	.765	15	35	50	34	34	1	11	17	6	87	3.6	
Whiting-Raymond	26	15	462	24	90	.267	0	1	.000	40	54	.741	25	58	83	16	62	0	15	34	14	88	3.4	
Martin	31	12	494	35	103	.340	6	18	.333	19	31	.613	27	59	86	19	87	2	17	37	15	95	3.1	
Paye	32	16	652	30	78	.385	20	56	.357	11	16	.688	7	54	61	97	55	0	21	46	0	91	2.8	
Stires	18	5	201	20	53	.377	6	25	.240	5	7	.714	10	17	27	14	26	0	8	19	4	51	2.8	
Burse	20	0	169	16	48	.333	0	1	.000	15	20	.750	23	19	42	5	20	0	2	20	15	47	2.4	
Van Gorp	22	8	243	15	40	.375	0	1	.000	11	20	.550	15	19	34	12	36	0	3	18	6	41	1.9	
LYNX	32		6475	671	1810	.371	176	552	.319	559	727	.769	308	693	1001	437	695	9	210	507	127	2077	64.9	
OPPONENTS	32		6475	752	1927	.390	153	472	.324	499	624	.800	328	688	1016	511	719	7	259	470	126	2156	67.4	

		•	mgie-	vaille	night	•				AVC	Iage Ft	n Gaille	,				al cci	nigns	(6-36)	, 1–1161	111112 2	casuii)	
PLAYER	MIN	REB	AST	ST	TO	BL	PTS	MIN	REB	AST	STL	TO	BLK	PTS		FG	FGA	FT	FTA	REB	AST	PTS	
Smith	45	10	8	2	7	1	46	38.6	3.8	2.2	0.72	2.7	0.16	23.1	1	30	23C	18C	19C	10C	80	46C	
Abrosimova	41	15	4	3	9	2	27	32.5	6.7	2.0	1.62	3.3	0.35	13.2		90	23C	120	16C	15C	4C	27C	
Lennox	36	11	3	3	7	2	18	21.9	4.9	1.5	0.91	2.3	0.36	11.0		11	22	7T	10	12	8	31	
Buescher	37	9	4	3	6	3	16	22.7	3.7	1.9	0.84	2.0	0.91	5.7		60	12C	5C	7C	90	4C	16C	
Pride	35	8	4	6	3	4	13	22.3	4.6	0.9	0.88	1.4	0.63	5.3		60	11C	6	8	80	4T	13C	
Harrower	29	2	4	2	2	0	13	18.0	1.0	2.8	0.75	0.8	0.00	5.3		5	7T	12	12	6	9	20	
Schweitzer	38	8	6	3	4	2	14	17.6	2.1	1.4	0.46	0.7	0.25	3.6		60	14C	20	4C	80	6C	14C	
Whiting-Raymond	29	9	3	2	3	2	13	17.8	3.2	0.6	0.58	1.3	0.54	3.4		6	17	6	10	16	5	130	
Martin	32	9	2	2	3	3	14	15.9	2.8	0.6	0.55	1.2	0.48	3.1		6	12	6C	7C	90	4	14T	
Paye	39	6	8	3	4	0	11	20.4	1.9	3.0	0.66	1.4	0.00	2.8		4C	80	4C	4C	6C	80	11C	
Stires	35	7	3	2	5	3	9	11.2	1.5	0.8	0.44	1.1	0.22	2.8		4T	11C	2T	2T	7C	30	9T	
Burse	21	6	2	1	3	4	12	8.4	2.1	0.3	0.10	1.0	0.75	2.4		30	7C	6C	7C	6C	20	12C	
Van Gorp	29	5	4	1	4	2	8	11.0	1.5	0.5	0.14	0.8	0.27	1.9		7	10	5	6	6	4C	16	
LYNX	225	47	20	12	23	8	95	202.3	31.3	13.7	6.56	15.8	3.97	64.9		32	71T	37C	43C	47C	25	95C	
OPPONENTS	225	47	24	14	25	9	100	202.3	31.8	16.0	8.09	14.7	3.94	67.4	3	5C	83C	25C	31C	47C	24C	100C	



- SCHEDULE
- TABLE OF CONTENTS
- **7** 2010 ROSTER

PLAYERS

- NICKY **ANOSIKE**
- SEIMONE **AUGUSTUS**
- REBEKKAH **BRUNSON**
- QUANITRA HOLLINGSWORTH
- CHARDE **HOUSTON**
- ▼ HAMCHÉTOU MAÏGA-BA
- **▼** GABRIELA **MARGINEAN**
- NÚRIA **MARTÍNEZ**
- ▼ RASHANDA McCANTS
- LINDSAY WHALEN
- CANDICE WIGGINS
- MONICA WRIGHT
- FREE **AGENTS**

SECTIONS

- ADMINISTRATION
- **MEDIA**
- **7** 2009 RECAP
- **I**HISTOR\
- **F** RECORDS
- **PLAYOFFS**
- **PRESEASON**
- OPPONENTS
- OITOINLI
- **WNBA**
- COMMUNITY

EAMROSTER

2000



No.	Player	Pos	Ht	Wt	Birthdate	College	Yrs
12	Angela Aycock	F	6-2	161	02/28/73	Kansas '95	2
25	Marla Brumfield	G	5-8	133	06/06/78	Rice '00	R
4	Grace Daley	G	5-6	147	06/26/78	Tulane '00	R
40	Keitha Dickerson	F	5-11	165	04/20/78	Texas Tech '00	R
24	Kristin Folkl	F	6-2	195	12/19/75	Stanford '98	1
22	Betty Lennox	G	5-8	145	12/04/76	Louisiana Tech '00	R
5	Andrea Lloyd Curry	C	6-2	175	09/02/65	Texas '87	1
13	Maylana Martin	F	6-2	174	04/17/78	UCLA '00	R
14	Kate Paye	G	5-8	150	03/06/74	Stanford '95	R
44	Angie Potthoff	F	6-2	197	06/12/74	Penn State '97	1
30	Katie Smith	G	5-11	175	06/04/74	Ohio State '96	1
3	Shanele Stires	F	5-11	208	05/21/72	Kansas St. '95	R
10	Sonia Tata	G	5-8	150	09/07/71	Arkancas State '03	1

Head Coach: Brian Agler (Wittenberg)

Assistant Coaches: Kelly Kramer (Okla. Baptist), Heidi VanDerveer (College of Charleston)

2000 Starting Lineups

Game #s	Forward	Forward	Center	Guard	Guard	Rec
1, 3-13, 17-18, 20 2 14 15 16 19 21-32	Smith Smith Smith Smith Smith Smith Smith	Dickerson Lloyd Curry Lloyd Curry Martin Dickerson Dickerson Dickerson	Folkl Folkl Folkl Folkl Folkl Martin	Brumfield Brumfield Daley Daley Daley Brumfield Pave	Lennox Lennox Lennox Lennox Daley Lennox	8-7 0-1 1-0 1-0 0-1 0-1 5-7

2000 Day-By-Day

Date	Орр		Result	Hm	Rd	Total	Hi Scoring	Hi Rebounds	Hi Assists	Opponent	Att
May 31	CLE	W	73-62	1-0	0-0	1-0	Smith-32	Smith-7	3 Tied with-3	Nemcova-20	6,948
Jun 1	@Uta	L	74-83	1-0	0-1	1-1	Folkl-20	Folkl-8	Dickerson-3	Williams-18	6,488
Jun 3	LA	L	75-82	1-1	0-1	1-2	Smith-33	Lennox-10	Dickerson/Smith-3	Leslie-21	9,381
Jun 5	DET	W	88-68	2-1	0-1	2-2	Folkl-19	Folkl-12	Folkl-5	Palmer-15	5,816
Jun 8	@Orl	W	71-57	2-1	1-1	3-2	Lennox-24	Lennox-7	Lloyd Curry/Smith-3	McWilliams-18	5,731
Jun 10	@Mia	W	66-55	2-1	2-1	4-2	Smith-28	Dickerson/Lennox-8	Dickerson/Smith-3	Sam-15	7,515
Jun 15	ORL	W	72-66	3-1	2-1	5-2	Lennox-25	Lennox-6	Lloyd Curry-2	Sales-23	7,189
Jun 17	@Pho	W	69-62	3-1	3-1	6-2	Smith-26	Folkl-8	Daley-4	Reed-22	10,498
Jun 18	@Hou	L	66-78	3-1	3-2	6-3	Smith-18	Lennox-5	Brumfield/Lennox-4	Cooper-25	11,315
Jun 20	PHO	L	55-74	3-2	3-2	6-4	Lennox-14	Folkl-6	Folkl-4	Pettis-22	6,461
Jun 22	UTA	W	86-64	4-2	3-2	7-4	Smith-21	Dickerson/Martin-7	Paye-5	Goodson-13	7,128
Jun 24	@Cle	W	60-57 (OT)	4-2	4-2	8-4	Lennox-28	Lloyd Curry-6	Smith-4	Nemcova-15	6,655
Jun 28	@Sac	L	74-82	4-2	4-3	8-5	Smith-22	Folkl-6	Smith-4	Holland-Com-17	6,479
Jun 30	@Sea	W	65-53	4-2	5-3	9-5	Smith-19	Daley-8	Folkl/Lloyd Curry-4	Vodichkova-15	9,131
Jul 2	POR	W	81-75	5-2	5-3	10-5	Smith-32	Folkl-7	Lennox-6	Witherspoon-31	6,661
Jul 5	SEA	L	60-67	5-3	5-3	10-6	Dickerson/Folkl-15	Dickerson-7	Folkl-4	Threatt-24	6,264
Jul 7	NY	L	70-76	5-4	5-3	10-7	Lennox-20	Lennox-12	Dickerson/Smith-5	Phillips-26	7,467
Jul 9	HOU	L	60-70	5-5	5-3	10-8	Smith-18	Folkl-9	Folkl-6	Swoopes-19	8,440
Jul 11	@Pho	L	54-64	5-5	5-4	10-9	Smith-24	3 Tied with-5	Daley-6	Harrison-22	9,674
Jul 14	@Por	L	54-65	5-5	5-5	10-10	Lennox-15	Lennox-12	Paye-4	Crawley-14	8,155
Jul 15	@LA	L	57-58	5-5	5-6	10-11	Lennox-21	3 Tied with-5	Folkl/Smith-3	Leslie-24	6,071
Jul 20	@Sac	L	56-73	5-5	5-7	10-12	Smith-23	Lennox-9	Lennox-7	Bolton-Holifield-23	6,675
Jul 21	@Sea	L	61-67	5-5	5-8	10-13	Smith-20	Folkl-12	Smith-5	Campbell-17	9,246
Jul 23	POR	W	80-63	6-5	5-8	11-13	Lennox-26	Lennox-6	Smith-6	Thomas-14	6,379
Jul 28	MIA	W	68-44	7-5	5-8	12-13	Smith-25	Folkl-8	Daley/Lennox-4	Sam-8	8,622
Jul 29	@Was	W	87-85	7-5	6-8	13-13	Lennox-31	Dickerson/Lennox-6	Daley-7	McCray-24	14,416
Jul 31	LA	L	66-73	7-6	6-8	13-14	Lennox-20	Folkl-8	Dickerson-5	Milton-18	7,313
Aug 2	UTA	L	62-72	7-7	6-8	13-15	Lennox-21	Dickerson/Martin-5	Lennox-3	Azzi-20	7,015
Aug 4	SAC	L	63-74	7-8	6-8	13-16	Smith-24	Dickerson-5	Dickerson/Martin-4	Griffith-24	6,910
Aug 6	IND	W	80-75	8-8	6-8	14-16	Lennox-27	Dickerson/Folkl-8	Lennox-8	R. Williams/Wolters-16	8,644
Aug 8	@Cha	W	76-67	8-8	7-8	15-16	Lennox-27	Dickerson/Lennox-6	Folkl-6	Stinson-15	8,068
Aug 9	@Hou	L	64-77	8-8	7-9	15-17	Smith-22	Lennox-8	Lennox-4	Thompson-25	12,423

OVERALL	RECO	ORD 5-17	1	H OM 8-8			AD 7-9	1	T		T	EAM \		ING &		NG ST	REAK	S:	но	MF					ROAI	0			
								Ī													-1 N	Miss-11							
														LO	ng:							/III-a .oss-3							
														La	st:					Win	: 08/	08 @ (Cha 7		Win: Loss				
MONTH	W	I/L			OF	FEI	ISE			vs. O	PP		нс	MEA	ITEND	ANCE													
June		-5					10-4			.500-		2	16	Gam	es														
July	4-	-9					5-13			.500				6,638															
Aug.	2-	-3			DE	FEI	ISE						7,:	290 A	verage	9													
					70	+ 7	7-24						9,	381 H	ligh														
					70	< 3	3-0																						
MARGINS	1	2 3		5	6	7	8 9	1	LO	11	12	13	14	15	16	17	18	19	20	21	22	23	24	25	26	27	28	29	30+
WON BY:		1 1		1	2		1 1		2	2	1	4	1			1		4	1		1		1						
LOST BY:	1				2 .	3	1 1		3	2	1	1				1		1											
At Start 0	f:		0\	/ERA	LL			НС	ME			RO	AD			FG%		0	VERAL	L		НО	ME		R	OAD			
2nd Qtr	Ahead:			0	-0				0-0			(0-0			44%			7-1	6			3-7			4-9			
	Behind:			0	-0				0-0			(0-0		45-	49%			6-3	1			3-1			3-0			
	Tied:			15-1					8-8				7-9			54%			2-1				2-0			0-0			
3rd Qtr	Ahead			11					7-2				l-1			59%			0-1				0-0			0-0			
	Behind			3-1					0-6				3-8		+	60%			0-1	0			0-0			0-0			
	Tied				-0				1-0)-0																
4th Qtr	Ahead			11					7-2				l-1																
	Behind			3-1					0-6				3-8																
	Tied			1	-0				1-0			(0-0																



EXPECT GREAT

INFORMATION

- SCHEDULE
- TABLE OF CONTENTS
- **7** 2010 ROSTER

PLAYERS

- NICKY **ANOSIKE**
- SEIMONE **AUGUSTUS**
- REBEKKAH **BRUNSON**
- V QUANITRA Hollingsworth
- CHARDE **HOUSTON**
- ▼ HAMCHÉTOU MAÏGA-BA
- ▼ GABRIELA **MARGINEAN**
- NÚRIA **MARTÍNEZ**
- ▼ RASHANDA McCANTS
- LINDSAY WHALEN
- CANDICE WIGGINS
- MONICA WRIGHT
- FREE **AGENTS**

SECTIONS

- ADMINISTRATION
- **MEDIA**
- **7** 2009 RECAP
- **I**HISTORY
- **F** RECORDS
- **PLAYOFFS**
- **PRESEASON**
- OPPONENTS

COMMUNITY

- **MNBA**

TEAMSTATISTICS

2000 OFFENSIVE GAME BY GAME STATISTICS

Date	OpponentV	V/LG	Min	FG	FGA	Pct	FG	FGA	Pct	FT	FTA	Pct	Off	Def	Tot	Ast	PF	Stl	TO	Blk	Pts
M31	CLEVELAND	W 1	200	22	44	.500	6	11	.545	23	33	.697	8	17	25	15	21	11	12	0	73
Jn1	@ Utah	L 1	200	24	57	.421	6	20	.300	20	26	.769	7	15	22	12	30	6	14	2	74
Jn3	LOS ANGELES	L 1	200	23	56	.411	7	18	.389	22	27	.815	8	23	31	11	18	5	16	0	75
Jn5	DETROIT	W 1	200	30	62	.484	6	12	.500	22	25	.880	12	24	36	18	21	8	22	5	88
Jn8	@ Orlando	W 1	200	25	58	.431	8	24	.333	13	16	.813	9	20	29	14	22	6	12	3	71
Jn10	@ Miami	W 1	200	19	52	.365	6	15	.400	22	29	.759	6	20	26	8	23	7	14	2	66
Jn15	ORLANDO	W 1	200	22	63	.349	6	18	.333	22	23	.957	13	17	30	6	18	14	13	0	72
Jn17	@ Phoenix	W 1	200	25	63	.397	9	26	.346	10	12	.833	13	20	33	18	19	6	15	1	69
Jn18	@ Houston	L 1	200	24	65	.369	9	24	.375	9	12	.750	9	17	26	14	20	5	10	2	66
Jn20	PHOENIX		200	22	57	.386	6	21	.286	5	6	.833	8	15	23	17	15	7	18	0	55
Jn22	UTAH	W 1	200	31	68	.456	8	19	.421	16	19	.842	12	25	37	21	27	11	15	1	86
Jn24	@ Cleveland	W 1	225	19	54	.352	8	22	.364	14	18	.778	8	20	28	13	25	12	21	2	60
		L 1	200	30	70		4	22	.182	10	15	.667	11	15	26	14	19	7	10	5	74
Jn30	@ Seattle		200	23	47		8	20	.400	11	13	.846	5	18	23	17	22	7	18	4	65
Jy2	PORTLAND		200	24	55	.436	6	16	.375	27	36	.750	9	14	23	16	26	13	15	2	81
Jy5	SEATTLE		200	22	56	.393	3	9	.333	13	20	.650	6	17	23	16	22	7	16	3	60
Jy7	NEW YORK		200	27		.435	6	20	.300	10	15	.667	10	24	34	19	20	5	16	1	70
Jy9	HOUSTON		200	21	55	.382	7	19	.368	11	17	.647	9	18	27	16	14	7	15	0	60
Jy11	@ Phoenix		200	19	56		4	18	.222	12	17	.706	5	19	24	11	28	5	15	1	54
Jy14	@ Portland		200	23		.442	7	15	.467	1	5	.200	3	21	24	18	21	4	16	3	54
Jy15	@ Los Angeles		200	22	60	.367	6	19	.316	7	10	.700	7	19	26	13	21	5	15	5	57
.,	@ Sacramento		200	23	58	.397	4	15	.267	6	11	.545	5	21	26	17	16	7	17	2	56
Jy21	@ Seattle		200	22	51		7	17	.412	10	11	.909	4	24	28	18	28	6	23	1	61
Jy23	PORTLAND		200	23	50	.460	5	15	.333	29	36	.806	8	18	26	11	19	7	21	3	80
Jy28	MIAMI		200	23	52		8	11	.727	14	19	.737	6	24	30	19	18	8	14	3	68
Jy29	@ Washington		200	28	58	.483	10	18	.556	21	30	.700	10	18	28	19	26	5	13	2	87
Jy31		L 1	200	25	65	.385	4	13	.308	12	20	.600	10	21	31	16	23	10	18	2	66
A2	UTAH		200	22	53	.415	6	17	.353	12	18	.667	4	18	22	11	25	9	13	1	62
A4	SACRAMENTO	L 1	200	26	56	.464	5	17	.294	6	8	.750	7	16	23	17	21	7	14	2	63
A6	INDIANA	-	200	32	64	.500	6	19	.316	10	12	.833	10	19	29	25	19	5	11	3	80
A8	@ Charlotte		200	26	54	.481	6	19	.316	18	22	.818	5	20	25	21	19	3	9	1	76
A9	@ Houston		200	23	58	.397	201	22	.318	11		1.000	11	15	26	14	24	12	26	1	64
Season		32	6425	770	1831	.421		571	.357	449	592	.758	258	612	870	495	690	237	497		2193
Season	Averages		200.8	24.1	57.2		6.4	17.8		14.0	18.5		8.1	19.1	27.2	15.5	21.6	1.4	15.5	2.0	68.5

2000 DEFENSIVE GAME BY GAME STATISTICS

Date	OpponentW/	'LG	Min	FG	FGA	Pct	FG	FGA	Pct	FT	FTA	Pct	Off	Def	Tot	Ast	PF	Stl	TO	Blk	Pts
M31	CLEVELAND W	1	200	24	54	.444	6	19	.316	8	12	.667	7	12	19	14	27	8	16	0	62
Jn1	@ Utah L	. 1	200	24	52	.462	4	12	.333	31	37	.838	9	23	32	12	29	7	18	9	83
Jn3	LOS ANGELES L	. 1	200	29	60	.483	7	15	.467	17	23	.739	9	21	30	18	29	8	13	5	82
Jn5	DETROIT W	1	200	22	60	.367	6	15	.400	18	23	.783	8	16	24	14	27	10	20	3	68
Jn8	@ Orlando W	1	200	19	59	.322	4	18	.222	15	22	.682	15	15	30	10	19	8	15	1	57
Jn10	@ Miami W	1	200	19	53	.358	4	13	.308	13	22	.591	8	24	32	7	34	9	20	0	55
Jn15	ORLANDO W	1	200	25	54	.463	7	16	.438	9	11	.818	11	26	37	11	24	5	24	4	66
Jn17	@ Phoenix W	1	200	22	57	.386	4	19	.211	14	16	.875	9	19	28	13	20	11	13	4	62
Jn18	@ Houston L	. 1	200	28	57	.491	7	14	.500	15	16	.938	7	29	36	17	19	6	15	5	78
Jn20	PHOENIX L	. 1	200	28	52	.538	7	15	.467	11	14	.786	6	22	28	19	9	10	15	5	74
Jn22	UTAH W	1	200	21	54	.389	1	10	.100	21	31	.677	9	21	30	13	26	7	23	5	64
Jn24	@ Cleveland W	1	225	19	51	.373	5	14	.357	14	15	.933	6	21	27	12	25	6	23	3	57
Jn28	@ Sacramento L	. 1	200	32	64	.500	7	17	.412	11	17	.647	12	22	34	22	17	6	17	6	82
Jn30	@ Seattle W	1	200	15	44	.341	4	12	.333	19	28	.679	13	12	25	8	23	7	19	3	53
Jy2	PORTLAND W	1	200	24	50	.480	6	16	.375	21	27	.778	10	20	30	16	35	7	28	1	75
Jy5	SEATTLE L	1	200	24	54	.444	2	10	.200	17	26	.654	8	25	33	14	24	8	19	6	67
Jy7	NEW YORK L	. 1	200	26	59	.441	6	13	.462	18	22	.818	8	22	30	19	18	11	12	3	76
Jy9	HOUSTON L	. 1	200	25	50	.500	5	16	.313	15	15	1.000	5	23	28	13	19	7	16	4	70
Jy11	@ Phoenix L	. 1	200	19	46	.413	2	10	.200	24	31	.774	7	21	28	12	25	11	18	5	64
Jy14	@ Portland L	. 1	200	25	57	.439	6	18	.333	9	18	.500	8	21	29	17	14	6	11	3	65
Jy15	@ Los Angeles L	. 1	200	20	59	.339	2	11	.182	16	16	1.000	14	21	35	15	22	8	17	9	58
Jy20	@ Sacramento L	. 1	200	25	63	.397	7	21	.333	16	22	.727	15	28	43	19	15	12	15	9	73

Date	OpponentW/LG	Min	FG	FGA	Pct	FG	FGA	Pct	FT	FTA	Pct	Off	Def	Tot	Ast	PF	Stl	то	Blk	Pts
	Oppolicity/ La					ru													DIK	
Jy21	@ Seattle L 1	200	22	43	.512	9	13	.692	14	34	.412	5	20	25	16	14	15	15	2	67
Jy23	PORTLAND W 1	200	23	57	.404	5	20	.250	12	15	.800	9	18	27	14	30	15	23	2	63
Jy28	MIAMI W 1	200	18	56	.321	2	11	.182	6	13	.462	8	20	28	9	19	10	15	5	44
Jy29	@ Washington W 1	200	29	56	.518	4	12	.333	23	35	.657	10	22	32	17	25	6	13	7	85
Jy31	LOS ANGELES L 1	200	21	55	.382	6	17	.353	25	31	.806	5	30	35	17	23	9	18	5	73
A2	UTAH L 1	200	22	54	.407	9	14	.643	19	23	.826	11	24	35	16	23	6	19	3	72
A4	SACRAMENTO L 1	200	28	60	.467	5	18	.278	13	21	.619	16	20	36	21	12	10	12	5	74
A6	INDIANA W 1	200	30	63	.476	9	22	.409	6	13	.462	11	19	30	16	22	4	11	3	75
A8	@ Charlotte W 1	200	22	52	.423	5	15	.333	18	22	.818	9	21	30	15	25	3	15	3	67
A9	@ Houston L 1	200	25	53	.472	1	15	.067	26	31	.839	12	19	31	16	14	19	20	2	77
Season	Totals 32	6425	755	1758	.429	164	481	.341	514	702	.732	300	677	977	472	707	275	548	130	2188
Season	Averages	200.8	23.6	54.9		5.1	15.0		16.1	21.9		9.4	21.2	30.5	14.8	22.1	8.6	17.1	4.1	68.4

2000 Final Statistics

					Field Go	als	3	-Point F	G	Fr	ee Thro	WS	1	Reboun	ds								
PLAYER	G	GS	MIN	FG	FGA	PCT	FG	FGA	PCT	FT	FTA	PCT	0FF	DEF	TOT	AST	PF	DQ	STL	TO	BLK	PTS	AVG
Smith	32	32	1193	203	482	.421	88	232	.379	152	175	.869	28	65	93	90	71	0	44	76	7	646	20.2
Lennox	32	31	984	201	471	.427	55	139	.396	84	105	.800	53	125	178	82	112	4	53	97	9	541	16.9
Folkl	32	20	845	86	191	.450	4	19	.211	66	94	.702	38	116	154	67	80	1	23	50	22	242	7.6
Daley	30	4	577	57	147	.388	17	56	.304	42	65	.646	32	40	72	57	49	0	12	50	0	173	5.8
Lloyd Curry	14	2	333	26	68	.382	11	32	.344	12	17	.706	14	29	43	22	32	0	12	24	2	75	5.4
Dickerson	32	29	791	54	142	.380	0	2	.000	34	45	.756	31	110	141	59	107	4	37	70	2	142	4.4
Martin	30	13	456	54	118	.458	5	19	.263	19	32	.594	25	42	67	21	81	1	17	29	13	132	4.4
Brumfield	32	17	613	47	101	.465	1	9	.111	29	42	.690	22	38	60	42	70	1	22	40	2	124	3.9
Tate	8	0	94	10	22	.455	6	11	.545	1	2	.500	6	7	13	5	13	0	3	7	0	27	3.4
Paye	28	12	408	19	58	.328	12	41	.293	6	9	.667	3	27	30	38	49	0	8	28	6	56	2.0
Stires	21	0	117	13	29	.448	5	10	.500	4	6	.667	6	8	14	7	22	0	6	14	0	35	1.7
Aycock (TOT)	4	0	13	0	3	.000	0	2	.000	0	0		1	4	5	4	3	0	0	0	0	0	0.0
Aycock (MIN)	3	0	6	0	0	-	0	0		0	0		0	3	3	4	1	0	0	0	0	0	0.0
Potthoff	3	0	8	0	2	.000	0	1	.000	0	0		0	2	2	1	3	0	0	0	0	0	0.0
LYNX	32		6425	770	1831	.421	204	571	.357	449	592	.758	258	612	870	495	690	11	237	497	63	2193	68.5
OPPONENTS	32		6425	755	1758	.429	164	481	.341	514	702	.732	300	677	977	472	707	8	275	547	130	2188	68.4

		•	migic-	uaille i	nigns					AVCI	age rei	daille				aicci i	iigiio (c	-301, 1	-Heu	1112 20	asuii)	
PLAYER	MIN	REB	AST	ST	TO	BL	PTS	MIN	REB	AST	STL	TO	BLK	PTS	FG	FGA	FT	FTA	REB	AST	PTS	
Smith	44	7	6	4	6	2	34	37.3	2.9	2.8	1.38	2.4	0.22	20.2	10T	21C	14C	16C	7C	6C	34C	
Lennox	43	12	8	5	11	2	31	30.8	5.6	2.6	1.66	3.0	0.28	16.9	11C	22C	7C	10C	12C	80	31C	
Folkl	36	12	6	2	4	4	20	26.4	4.8	2.1	0.72	1.6	0.69	7.6	7C	12T	10C	10C	12C	6C	20C	
Daley	37	8	7	3	6	0	17	19.2	2.4	1.9	0.40	1.7	0.00	5.8	6C	10T	9	14	80	7C	17T	
Lloyd Curry	35	6	4	3	4	1	11	23.8	3.1	1.6	0.86	1.7	0.14	5.4	4C	80	4C	4C	6C	4C	11C	
Dickerson	35	8	5	3	9	1	15	24.7	4.4	1.8	1.16	2.2	0.06	4.4	7C	12C	5C	8	80	5C	15C	
Martin	36	7	4	4	4	3	14	15.2	2.2	0.7	0.57	1.0	0.43	4.4	6C	12C	6	8	7C	4C	14C	
Brumfield	36	4	4	2	5	1	14	19.2	1.9	1.3	0.69	1.3	0.06	3.9	6C	7C	4T	6	4C	4C	14C	
Tate	26	5	2	1	2	0	13	11.8	1.6	0.6	0.38	0.9	0.00	3.4	5C	7C	1T	2T	5C	4	13C	
Paye	33	5	5	2	3	4	9	14.6	1.1	1.4	0.29	1.0	0.21	2.0	30	5C	20	3C	5C	5C	90	
Stires	16	3	2	2	2	0	9	5.6	0.7	0.3	0.29	0.7	0.00	1.7	4C	6C	20	2C	30	2C	90	
Aycock (TOT)	7	3	2	0	0	0	0	3.3	1.3	1.0	0.00	0.0	0.00	0.0	OT.	3T	4	4	30	2C	4	
Aycock (MIN)	3	3	2	0	0	0	0	2.0	1.0	1.3	0.00	0.0	0.00	0.0								
Potthoff	3	1	1	0	0	0	0	2.7	0.7	0.3	0.00	0.0	0.00	0.0	5	10	3	6	8	5	13	
LYNX	225	37	25	14	26	5	88	200.8	27.2	15.5	7.41	15.5	1.97	68.5	32C	70C	29C	41	37C	25C	95	
OPPONENTS	225	43	22	19	28	9	85	200.8	30.5	14.8	8.59	17.1	4.06	68.4	32C	64C	31C	37C	47	22C	85C	



- SCHEDULE
- TABLE OF CONTENTS
- **2010 ROSTER**

PLAYERS

- NICKY **ANOSIKE**
- SEIMONE **AUGUSTUS**
- REBEKKAH **BRUNSON**
- **V** QUANITRA HOLLINGSWORTH
- CHARDE **HOUSTON**
- ▼ HAMCHÉTOU MAÏGA-BA
- V GABRIELA **MARGINEAN**
- NÚRIA **MARTÍNEZ**
- ▼ RASHANDA McCANTS
- LINDSAY WHALEN
- CANDICE WIGGINS
- MONICA WRIGHT
- FREE **AGENTS**

SECTIONS

- ADMINISTRATION
- **MEDIA**
- **2009 RECAP**
- **F** RECORDS
- **PLAYOFFS**
- PRESEASON
- OPPONENTS

COMMUNITY

- **WNBA**



No.	Player	Pos	Ht	Wt	Birthdate	College	Yrs
32	Adia Barnes	F	5-11	163	02/03/77	Arizona '98	1
13	Tonya Edwards	G	5-10	159	03/13/68	Tennessee '90	R
9	Trisha Fallon	F	6-3	165	07/23/72	Australia	R
24	Kristin Folkl	F	6-2	195	12/19/75	Stanford '98	R
35	Annie LaFleur	G	5-7	141	11/03/69	Australia	R
5	Andrea Lloyd Curry	F	6-2	175	09/02/65	Texas '87	R
44	Angie Potthoff	F	6-2	197	06/12/74	Penn State '97	R
3	Brandy Reed	F	6-1	160	02/17/77	Southern Mississippi '98	1
21	Charmin Smith	G	5-10	145	05/02/75	Stanford '97	R
14	Katie Smith	G	5-11	175	06/04/74	Ohio State '96	R
19	Sonja Tate	G	5-8	150	09/07/71	Arkansas State '93	R

Head Coach: Brian Agler (Wittenberg)

Assistant Coaches: Kelly Kramer (Okla. Baptist), Heidi VanDerveer (College of Charleston)

1999 Starting Lineups

Game #s	Forward	Forward	Center	Guard	Guard	Rec
1-3	Reed	Potthoff	Lloyd-Curry	Tate	Edwards	2-1
4, 19, 27-31	K.Smith	Potthoff	Lloyd-Curry	Tate	Edwards	3-4
5-11	K.Smith	Reed	Lloyd-Curry	Tate	Edwards	4-3
12-18, 20-26	Reed	Potthoff	Lloyd-Curry	K.Smith	Edwards	5-9
32	K.Smith	Potthoff	Folkl	Tate	Edwards	1-0

1999 Day-By-Day

Date	Орр		Result	Hm	Rd	Total	Hi Scoring	Hi Rebounds	Hi Assists	Opponent	Att
Jun 12	DET	W	68-51	1-0	0-0	1-0	Edwards-20	Folkl-6	Tate-7	Brondello-15	12,122
Jun 14	UTA	W	78-54	2-0	0-0	2-0	Reed-16	Folkl/Reed-7	Lloyd Curry-6	Williams-18	8,457
Jun 19	HOU	L	55-69	2-1	0-0	2-1	Edwards-19	Lloyd Curry-8	Lloyd Curry-4	Cooper-22	11,056
Jun 22	@Sac	L	62-79	2-1	0-1	2-2	Lloyd Curry-17	Tate-8	Tate-4	Holland-Corn-15	5,038
Jun 24	@LA	W	86-73	2-1	1-1	3-2	Reed-28	Tate-6	Tate-5	Leslie-21	8,376
Jun 26	@Uta	W	72-62	2-1	2-1	4-2	Edwards-23	Tate-5	Reed-4	Dydek-19	5,705
Jun 29	SAC	L	72-86	2-2	2-1	4-3	K. Smith-21	Tate-6	Tate-5	Griffith-30	8,484
Jul 1	LA	L	77-81 (20T)	2-3	2-1	4-4	Reed-23	Folkl/Tate-8	Lloyd Curry-6	Grubin-20	8,536
Jul 3	PHO	W	56-47	3-3	2-1	5-4	Reed-14	Reed-8	Tate-4	Gillom-18	9,560
Jul 6	@Hou	L	54-80	3-3	2-2	5-5	Barnes-9	K. Smith-6	Tate-4	Cooper-21	9,808
Jul 7	@Orl	W	71-66	3-3	3-2	6-5	Edwards-22	Reed-7	Edwards-5	Sam-15	7,229
Jul 11	@NY	W	58-56	3-3	4-2	7-5	Reed-19	Reed-7	Reed-5	Robinson-13	12,975
Jul 12	@Cle	L	55-67	3-3	4-3	7-6	K. Smith-17	Reed-8	Tate/K. Smith-5	Jones-21	7,386
Jul 17	NY	W	60-58	4-3	4-3	8-6	Reed-20	Reed-8	Edwards/Reed-4	Johnson-17	10,290
Jul 19	SAC	W	76-69	5-3	4-3	9-6	Reed-22	Lloyd Curry-8	Reed-6	Griffith-22	9,233
Jul 21	@Cha	W	76-67	5-3	5-3	10-6	Reed-26	Reed/K. Smith-6	Lloyd Curry-11	Mapp-22	4,665
Jul 23	WAS	L	55-60	5-4	5-3	10-7	Reed-28	Reed/Tate-7	K. Smith-5	McCray-19	10,098
Jul 25	HOU	L	57-62	5-5	5-3	10-8	Edwards-25	Potthoff/Reed-4	Lloyd Curry-5	Cooper-20	11,399
Jul 27	@Sac	W	61-59	5-5	6-3	11-8	Edwards-17	Lloyd Curry-8	Edwards-8	Penicheiro-27	5,262
Jul 29	@Pho	L	46-79	5-5	6-4	11-9	Reed-12	Reed-9	Lloyd Curry-3	Gillom-22	12,120
Jul 31	CHA	L	52-56	5-6	6-4	11-10	Reed-21	Reed-13	Edwards-5	Stinson-17	12,690
Aug 2	PHO	W	73-56	6-6	6-4	12-10	Reed-17	Lloyd Curry-9	Tate-5	Askamp-12	9,374
Aug 4	@Det	L	56-59	6-6	6-5	12-11	Reed-19	Lloyd Curry-9	Tate-5	Brondello-21	8,253
Aug 6	LA	L	59-77	6-7	6-5	12-12 l	Edwards/K.Smith-13	Edwards-8	Potthoff/Reed-4	Leslie-29	11,097
Aug 7	@Uta	L	70-80	6-7	6-6	12-13	Reed-24	Lloyd Curry-6	Edwards-5	Dydek-19	7,583
Aug 9	@Pho	L	55-64	6-7	6-7	12-14	Edwards-18	Reed-6	Edwards-4	Gillom-15	11,964
Aug 11	UTA	W	83-73	7-7	6-7	13-14	K. Smith-27	Edwards-7	Lloyd Curry-6	Hlede-20	10,104
Aug 14	@Hou	L	53-71	7-7	6-8	13-15	Tate-15	Folkl-9	LaFleur/Tate-3	Cooper-17	13,859
Aug 16	CLE	W	57-50	8-7	6-8	14-15	K. Smith-15	Folkl-6	LaFleur/K.Smith-3	Nemcova-17	11,230
Aug 18	@LA	L	54-72	8-7	6-9	14-16	Folkl-15	Barnes/LaFleur-5	Tate-5	Feaster-16	8,943
Aug 20	ORL	L	80-83 (OT)	8-8	6-9	14-17	Folkl-21	Folkl-9	LaFleur-7	S. Johnson-20	14,171
Aug 21	@Was	W	48-45	8-8	7-9	15-17 E	dwards/K. Smith-17	Folkl-7	Edwards-4	McCray-19	19,839

	RE	COF	RD		Н	OMI		R	OAE)	OT.		T	EAM \	WINNI	NG &	LOSI	NG ST	REAK	S:												
OVERALL		15-	17			8-8	3		7-9	9	0-2				0	VERA	LL				НО	ME						ROAD				
																Lo	ing:					Win		Vin-2								
																La	ıst:					Win		21 @	Was							58-50 7 2 3
MONTH`		W,	/L				0	FFE	NSI	E		VS.	OPP		IOME	ATTE	NDAN	CE														
June		4-							8-4				+ 8-1		16	Gam	ies															
July		7-					7	'O<	7-	13		.500	< 6-7		16	7.901	Tota															
Aug.		4-							ENS								Avera															
									2-1								High	0-														
									13																							
MARGINS	1	2	:	3	4	5	6	7	8	9	10	11	12	13	14	15	16	17	18	19	20	21	22	23	2	4 2	25	26	27	28	29	30+
WON BY:		3		1		1		2		2	2			1				2								1						
LOST BY:			-	2	2	2				1	1		1		2			1	3									1				1
At Start 0	f:			(OVE	ERA	LL				номі			RO	AD			FG%		0	VERAL	L		Н	OME			R	DAD			
2nd Qtr	Ahead					0	0				0-0)		()-0			-44%			9-1	6			4-7				5-9			
	Behind	i:				0	0				-0-0)		()-0		45	-49%			4-	1			3-1				1-0			
	Tied:				-	15-1	7				8-8	3		7	7-9		50	-54%			2-	0			1-0				1-0			
3rd Qtr	Ahead					10	-5				6-4			4	l-1		55	-59%			0-	0			0-0				0-0			
	Behind	i				3-1	1				1-3	3		2	2-8		4	60%			0-	0			0-0				0-0			
	Tied					2	1				1-1			1	-0																	
4th Qtr	Ahead					10	-5				6-4			4	l-1																	
	Behind	i				3-1	1				1-3	3		2	2-8																	
	Tied					2	1				1-1			1	-0																	



EXPECT GREAT

INFORMATION

- SCHEDULE
- TABLE OF CONTENTS
- **7** 2010 ROSTER

PLAYERS

- NICKY **ANOSIKE**
- SEIMONE **AUGUSTUS**
- ▼ REBEKKAH **BRUNSON**
- V QUANITRA Hollingsworth
- CHARDE **HOUSTON**
- ▼ HAMCHÉTOU MAÏGA-BA
- ▼ GABRIELA **MARGINEAN**
- NÚRIA **MARTÍNEZ**
- ▼ RASHANDA McCANTS
- LINDSAY WHALEN
- CANDICE WIGGINS
- MONICA WRIGHT
- FREE **AGENTS**

SECTIONS

- ADMINISTRATION
- MEDIA
- **7** 2009 RECAP
- HISTORY
- **F** RECORDS
- **PLAYOFFS**
- **PRESEASON**
- OPPONENTS
- **WNBA**
- COMMUNITY

TEAM STATISTICS

199	9 OFFI	EN	ISIV	/E	GA	M	E B	YC	GAN	/E	5T/	ATIS	STI	CS	_			-		_	_
Date	OpponentV	V/LG	Min	FG	FGA	Pct	FG	FGA	Pct	FT	FTA	Pct	Off	Def	Tot	Ast	PF	Stl	TO	Blk	Pts
Jn12	DETROIT	W 1	200	30	62	.484	4	8	.500	4	7	.571	7	28	35	22	20	11	16	4	68
Jn14	UTAH	W 1	200	26	61	.426	5	13	.385	21	26	.808	8	25	33	23	24	9	9	1	78
Jn19	HOUSTON	L 1	200	22	61	.361	2	13	.154	9	13	.692	11	20	31	10	22	4	14	2	55
Jn22	-	L 1	200	21	57		8	22	.364	12	22	.545	6	20	26	16	19	6	18	2	62
Jn24	@ Los Angeles	W 1	200	27	53	.509	4	10	.400	28	33	.848	5	18	23	20	25	3	10	1	86
Jn26	@ Utah	W 1	200	26	62	.419	14	28	.500	6	11	.545	10	16	26	19	22	7	13	4	72
Jn29	SACRAMENTO	_	200	27		.380	11	25	.440	7	8	.875	8	15	23	18	22	6	12	5	72
Jy1	LOS ANGELES	L 1	250	26	71	.366	7	20	.350	18	26	.692	12	29	41	18	27	7	18	4	77
Jy3	PHOENIX	W 1	200	20	60	.333	4	14	.286	12	15	.800	13	22	35	13	15	4	8	2	56
Jy6	@ Houston	L 1	200	22		.310	6	25	.240	4	8	.500	12	15	27	14	21	8	14	0	54
Jy7	@ Orlando	W 1	200	26	62	.419	9	21	.429	10	15	.667	9	16	25	18	21	10	13	1	71
Jy11	@ New York	W 1	200	22	51	.431	5	12	.417	9	14	.643	8	13	21	14	15	6	17	1	58
Jy12	@ Cleveland	L 1	200	20	67		9	27	.333	6	8	.750	10	18	28	16	21	8	10	6	55
Jy17	NEW YORK	W 1	200	22	51	.431	5	18	.278	11	14	.786	8	26	34	15	17	6	19	2	60
Jy19	SACRAMENTO	W 1	200	30	65	.462	6	19	.316	10	12	.833	13	16	29	22	23	6	18	1	76
Jy21	@ Charlotte	W 1	200	27	56	.482	7	17	.412	15	21	.714	7	16	23	22	24	0	6	4	76
Jy23	WASHINGTON	L 1	200	21	64	.328	3	18	.167	10	13	.769	11	21	32	14	23	5	9	2	55
Jy25	HOUSTON	L 1	200	24	68	.353	5	23	.217	4	5	.800	12	13	25	17	18	9	11	1	57
Jy27	@ Sacramento	W 1	200	24	59	.407	7	22	.318	6	7	.857	8	15	23	15	23	5	14	4	61
Jy29	@ Phoenix	L 1	200	18	60	.300	8	24	.333	2	4	.500	13	18	31	14	22	5	24	1	46
Jy31	CHARLOTTE	L 1	200	18	66	.273	6	26	.231	10	15	.667	11	24	35	14	17	5	7	2	52
A2	PHOENIX	W 1	200	22	43	.512	2	11	.182	27	34	.794	5	29	34	18	21	7	18	2	73
A4	@ Detroit	L 1	200	23	53	.434	3	12	.250	7	13	.538	7	24	31	14	22	6	18	2	56
A6	LOS ANGELES	L 1	200	22	55	.400	9	13	.692	6	6	1.000	2	18	20	18	15	5	14	2	59
A7	@ Utah	L 1	200	25	60	.417	6	20	.300	14	17	.824	5	18	23	14	23	5	13	2	70
A9	@ Phoenix	L 1	200	21	57	.368	7	21	.333	6	7	.857	10	13	23	13	26	4	12	1	55
A11	UTAH	W 1	200	26	56	.464	10	19	.526	21	29	.724	12	15	27	21	25	6	12	3	83
A14	@ Houston	L 1	200	18	59	.305	3	22	.136	14	18	.778	13	16	29	11	19	3	15	2	53
A16	CLEVELAND	W 1	200	20	59	.339	6	23	.261	11	14	.786	6	13	19	13	18	15	10	5	57
A18	@ Los Angeles	L 1	200	24	64	.375	4	17	.235	2	7	.286	11	21	32	16	22	8	15	4	54
A20	ORLANDO	L 1	225	32	71	.451	10	28	.357	6	10	.600	13	19	32	22	19	8	15	3	80
A21	@ Washington	W 1	200	16	50	.320	5	12	.417	11	18	.611	12	18	30	11	19	7	15	2	48
Seasor	1 Totals	32	6475	748	1925	.389	200	603	.332	339	470	.721	298	608	906	525	670	204	437	78	2035
Sassar	Average		202.3	23 4	60.2		63	19.9		10.6	14.7		03	19.0	28.3	16.4	20.9	6.4	137	24	63.6

1999 DEFENSIVE GAME BY GAME STATISTICS

Date	OpponentW/LG	Min	FG	FGA Pct	FG	FGA	Pct	FI	FTA	Pct	011	Det	Tot	Ast	PF	Sti	10	BIK	Pts
Jn12	DETROIT W 1	200	20	63 .317	4	16	.250	7	12	.583	11	22	33	14	18	8	16	2	51
Jn14	UTAH W 1	200	18	57 .316	2	15	.133	16	19	.842	9	23	32	9	28	5	18	5	54
Jn19	HOUSTON L 1	200	22	56 .393	4	16	.250	21	26	.808	11	22	33	14	18	10	12	3	69
Jn22	@ Sacramento L 1	200	31	64 .484	5	16	.313	12	18	.667	9	27	36	19	20	5	17	4	79
Jn24	@ Los Angeles W 1	200	25	62 .403	5	18	.278	18	22	.818	11	17	28	14	30	3	15	1	73
Jn26	@ Utah W 1	200	21	48 .438	3	11	.273	17	23	.739	6	27	33	17	21	5	19	5	62
Jn29	SACRAMENTO L 1	200	30	59 .508	10	21	.476	16	23	.696	9	31	40	21	14	6	16	3	86
Jy1	LOS ANGELES L 1	250	27	67 .403	6	22	.273	21	28	.750	7	27	34	17	27	6	14	2	81
Jy3	PHOENIX W 1	200	17	62 .274	2	19	.105	11	17	.647	20	23	43	9	18	6	11	6	47
Jy6	@ Houston L 1	200	31	58 .534	5	15	.333	13	19	.684	11	25	36	20	15	6	16	3	80
Jy7	@ Orlando W 1	200	21	45 .467	6	15	.400	18	23	.783	9	21	30	16	22	6	23	4	66
Jy11	@ New York W 1	200	21	51 .412	5	20	.250	9	9	1.000	7	15	22	16	15	8	16	2	56
Jy12	@ Cleveland L 1	200	23	52 .442	3	10	.300	18	24	.750	5	28	33	14	18	6	13	3	67
Jy17	NEW YORK W 1	200	23	66 .348	5	16	.313	7	11	.636	10	18	28	15	15	7	11	4	58
Jy19	SACRAMENTO W 1	200	22	50 .440	6	16	.375	19	28	.679	11	16	27	16	22	10	21	2	69
Jy21	@ Charlotte W 1	200	22	52 .423	1	8	.125	22	26	.846	7	22	29	15	18	2	12	3	67
Jy23	WASHINGTON L 1	200	22	48 .458	1	8	.125	15	24	.625	7	25	32	15	18	3	13	2	60
Jy25	HOUSTON L 1	200	21	45 .467	3	8	.375	17	21	.810	6	25	31	15	15	6	19	3	62
Jy27	@ Sacramento W 1	200	20	46 .435	4	15	.267	15	22	.682	7	18	25	10	17	5	14	3	59
Jy29	@ Phoenix L 1	200	31	60 .517	4	13	.308	13	18	.722	10	23	33	25	10	16	13	2	79
Jy31	CHARLOTTE L 1	200	21	54 .389	2	12	.167	12	17	.706	7	32	39	18	17	3	13	1	56
12	DUOTNIY W 1	200	20	E0 220		17	20.4	11	1 0	722	7	10	25	16	25	G	1 0	1	EC

Date	OpponentW/	LG	Min	FG	FGA	Pct	FG	FGA	Pct	FT	FTA	Pct	Off	Def	Tot	Ast	PF	Stl	TO	Blk	Pts
A4	@ Detroit L	1	200	20	55	.364	4	9	.444	15	21	.714	8	17	25	7	14	7	11	1	59
A6	LOS ANGELES L	1	200	30	61	.492	6	20	.300	11	14	.786	10	29	39	23	19	6	15	1	77
A7	@ Utah L	1	200	32	63	.508	3	11	.273	13	17	.765	11	28	39	22	22	5	16	1	80
A9	@ Phoenix L	1	200	19	44	.432	4	11	.364	22	26	.846	10	24	34	14	16	2	13	2	64
A11	UTAH W	1	200	23	51	.451	5	14	.357	22	28	.786	10	16	26	16	29	4	13	4	73
A14	@ Houston L	1	200	25	49	.510	4	15	.267	17	20	.850	7	21	28	16	23	6	16	3	71
A16	CLEVELAND W	1	200	18	42	.429	4	7	.571	10	14	.714	9	20	29	14	18	4	26	5	50
A18	@ Los Angeles L	1	200	26	62	.419	5	13	.385	15	24	.625	17	27	44	13	16	9	14	3	72
A20	ORLANDO L	1	225	31	62	.500	9	15	.600	12	16	.750	7	24	31	26	17	7	16	5	83
A21	@ Washington W	1	200	16	50	.320	2	16	.125	11	16	.688	10	21	31	11	19	6	15	3	45
Season	Totals	32	6475	749	1763	.425	137	458	.299	476	641	.743	296	732	1028	507	614	194	492	92	2111
Season	Averages		202.3	23.4	55.1		4.3	14.3		14.9	20.0		9.3	22.9	32.1	15.8	19.2	6.1	15.4	2.9	66.0

1999 Final Statistics

				- 1	ield Go	als	3	3-Point	FG	F	ree Th	rows		Reboun	ds								
PLAYER	G	GS	MIN	FG	FGA	PCT	FG	FGA	PCT	FT	FTA	PCT	OFF	DEF	TOT	AST	PF	DQ	STL	TO	BLK	PTS	AVG
Reed	25	24	757	168	366	.459	13	38	.342	53	70	.757	55	151	64	57	90	0	29	63	17	402	16.1
Edwards	32	32	1031	165	462	.357	66	192	.344	79	98	.806	15	97	112	84	104	6	27	68	13	475	14.8
K. Smith	30	29	971	113	292	.387	52	136	.382	72	94	.766	42	46	88	60	106	3	19	55	10	350	11.7
Lloyd Curry	32	31	899	75	200	.375	30	90	.333	34	45	.756	38	100	138	91	92	1	30	62	12	214	6.7
Folkl	32	1	518	67	140	.479	2	14	.143	21	39	.538	41	75	116	23	68	0	14	23	12	157	4.9
Tate	32	18	828	52	147	.354	16	67	.239	23	30	.767	48	79	127	100	84	0	36	65	3	143	4.5
Potthoff	32	25	710	53	140	.379	3	18	.167	18	33	.545	26	59	85	37	84	0	24	35	5	127	4.0
Fallon	26	0	281	24	80	.300	6	17	.353	23	31	.742	9	13	22	22	30	1	11	16	6	77	3.0
LaFleur	25	0	333	23	66	.348	11	24	.458	2	8	.250	14	24	38	36	19	0	8	20	0	59	2.4
Barnes	19	0	91	7	23	.304	1	3	.333	6	12	.500	8	12	20	6	16	0	5	8	0	21	1.1
C. Smith	13	0	56	1	9	.111	0	4	.000	8	10	.800	2	7	9	2	10	0	1	5	0	10	0.8
LYNX	32		6475	748	1925	.389	200	603	.332	339	470	.721	298	608	906	525	670	11	204	437	78	2035	63.6
OPPONENTS	32		6475	749	1763	.425	137	458	.299	476	641	.743	296	732	1028	507	614	3	194	492	92	2111	66.0

			Sing	le-Gar	ne Hig	hs				Av	erage P	er Gam	9		Care	eer Hig	1s (C=5	et, T=T	ied Thi	s Seas	ion)	
PLAYER	MIN	REB	AST	ST	TO	BL	PTS	MIN	REB	AST	STL	TO	BLK	PTS	FG	FGA	FT	FTA	REB	AST	PTS	
Reed	38	13	6	3	7	3	28	30.3	6.0	2.6	1.16	2.5	0.68	16.1	12C	23C	90	12C	130	6C	28C	
Edwards	39	8	8	3	7	2	25	32.2	3.5	2.6	0.84	2.1	0.41	14.8	10C	22C	90	10C	80	80	25C	
K. Smith	43	6	5	4	4	2	27	32.4	2.9	2.0	0.63	1.8	0.33	11.7	8C	17C	80	90	6C	5C	27C	
Lloyd Curry	40	9	11	3	6	2	17	28.1	4.3	2.8	0.94	1.9	0.38	6.7	6C	12C	30	4C	90	11C	17C	
Folkl	35	9	3	2	6	2	21	16.2	3.6	0.7	0.44	0.7	0.38	4.9	10C	13C	3C	6C	90	30	21C	
Tate	49	8	7	6	6	1	19	25.9	4.0	3.1	1.13	2.0	0.09	4.5	6C	16C	5C	6C	80	7C	19C	
Potthoff	36	8	5	2	3	1	13	22.2	2.7	1.2	0.75	1.1	0.16	4.0	5C	10C	3C	6C	80	5C	130	
Fallon	24	4	4	2	3	2	13	10.8	0.8	0.8	0.42	0.6	0.23	3.0	5C	80	5C	80	4C	4C	130	
LaFleur	32	5	7	2	3	0	9	13.3	1.5	1.4	0.32	0.8	0.00	2.4	4C	11C	10	20	5C	7C	90	
Barnes	20	5	2	2	2	0	9	4.8	1.1	0.3	0.26	0.4	0.00	1.1	90	13C	4C	5C	6C	30	24C	
C. Smith	10	4	1	1	2	0	4	4.3	0.7	0.2	0.08	0.4	0.00	0.8	1C	20	4C	4C	4C	10	4C	
LYNX	250	41	23	15	24	6	86	202.3	28.3	16.4	6.38	13.7	2.44	63.6	32C	71C	28C	34C	41C	23C	86C	
ODDONENTS	250	44	26	16	26	6	98	202.3	22 1	15.8	6.06	15.4	2 88	66.0	330	670	220	280	440	260	286	



- SCHEDULE
- TABLE OF CONTENTS
- **2010 ROSTER**

PLAYERS

- NICKY **ANOSIKE**
- SEIMONE AUGUSTUS
- REBEKKAH **BRUNSON**
- PQUANITRA Hollingsworth
- CHARDE HOUSTON
- MAÏGA-BA
- **▼** GABRIELA **MARGINEAN**
- NÚRIA **MARTÍNEZ**
- RASHANDA **McCANTS**
- LINDSAY **WHALEN**
- CANDICE WIGGINS
- MONICA WRIGHT
- FREE **AGENTS**

SECTIONS

- ADMINISTRATION
- MEDIA
- **7** 2009 RECAP
- **I**HISTORY
- **F** RECORDS
- **PLAYOFFS**
- **PRESEASON**
- OPPONENTS
- OITOINLINI
- **WNBA**
- COMMUNITY

ALL-TIME RECORD VS. EASTERN CONFERENCE

66-72 (OT) The Palace of Auburn Hills

Target Center
The Palace of Auburn Hills
Target Center
Target Center
The Palace of Auburn Hills

Target Center

Target Center

Target Center

Target Center Conseco Fieldhouse

Target Center Conseco Fieldhouse

Conseco Fieldhouse

Conseco Fieldhouse

Conseco Fieldhouse

Conseco Fieldhouse Conseco Fieldhouse

The Palace of Auburn Hills

69-78

80-92

1999: 1-1: 2000: 1-0: 2001: 1-0: 2002: 1-1: 2003: 0-1:

2000: 1-0; **2001:** 0-2; **2002:** 0-1; **2003:** 2-0, **2004:** 0-2; **2005:** 1-1; **2006:** 1-1; **2007:** 0-2; **2008:** 2-0; **2009:** 1-1

W/L Score

2004: 2-0; **2005**: 1-1; **2006**: 0-2; **2007**: 1-1; **2008**: 1-1; **2009**: 1-1

05/24/06

07/07/06

09/09/09

06/16/01

All-Time Series: 10-9

Indiana Fever

All-Time Series: 8-10

Atlanta Dream

/ ttidi ita	alli								
Date	W/L	Score	Site						
06/03/08	W	85-81	Philips Arena						
07/09/08	L	67-73	Target Center						
06/30/09	W	91-85	Phillips Arena						
07/15/09	L	77-91	Target Center						
All-Time Series: 2-2									
2008: 1-1: 2009: 1-1									

Chicago Sky

Date	W/L	Score	Site
07/19/06	W	90-82	Target Center
07/28/06	L	65-79	UIC Pavilion
05/25/07	L	77-82	Target Center
06/03/07	L	72-78	UIC Pavilion
05/29/08	W	75-69	UIC Pavilion
07/01/08	L	71-73	Target Center
06/06/09	W	102-85	Target Center
08/15/09	L	76-79	UIC Pavilion
Time Series:	3-5		

2006: 1-1: 2007: 0-2: 2008: 1-1: 2009: 1-1

Connecticut Sun

(1999-2002 as Orlando Miracle)

(1333-2002 as Offanius Miliacie)										
Date	W/L	Score	Site							
07/07/99	W	71-66	TD Waterhouse Centre							
08/20/99	L	80-83 (OT)	Target Center							
06/08/00	W	71-57	TD Waterhouse Centre							
06/15/00	W	72-66	Target Center							
07/21/01	L	49-71	TD Waterhouse Centre							
06/29/02	W	67-59	Target Center							
07/10/03	W	83-75	Target Center							
07/23/03	L	70-84	Mohegan Sun Arena							
07/14/04	W	66-63	Target Center							
07/22/04	W	68-52	Mohegan Sun Arena							
06/30/05	L	56-71	Mohegan Sun Arena							
07/17/05	L	53-72	Target Center							
05/23/06	L	69-81	Target Center							
06/22/06	L	62-79	Mohegan Sun Arena							
06/13/07	W	77-73 (OT)	Target Center							
07/17/07	L	79-84	Mohegan Sun Arena							
06/06/08	L	77-78	Mohegan Sun Arena							
06/10/08	L	66-75	Target Center							
08/07/09	W	95-88	Target Center							
08/22/09	L	94-98	Mohegan Sun Arena							
All-Time Series	: 9-11									
1999: 1-1; 200	0: 2-0;	2001: 0-1; 2	2002: 1-0; 2003: 1-1;							
2004 : 2-0; 2005 : 0-2; 2006 : 0-2; 2007 : 1-1; 2008 : 0-2; 2009 : 1-1										

Detroit Shock

Date	W/L	Score	Site
06/12/99	W	68-51	Target Center
08/04/99	L	56-59	The Palace of Auburn Hills
06/05/00	W	88-68	Target Center
06/17/01	W	71-63	The Palace of Auburn Hills
07/01/02	W	85-80 (OT)	Target Center
07/12/02	L	69-72	The Palace of Auburn Hills
08/23/03	L	77-86 (OT)	Target Center
07/03/04	W	78-70	Target Center
08/01/04	W	59-58	The Palace of Auburn Hills

New York Liberty

Date	W/L	Score	Site
07/11/99	W	58-56	Madison Square Garden
07/17/99	W	60-58	Target Center
07/07/00	L	70-76	Target Center
07/06/01	L	57-70	Target Center
07/13/01	L	64-67	Madison Square Garden
08/06/02	W	52-49	Madison Square Garden
06/06/03	L	60-70	Target Center
05/30/04	L	64-68	Target Center
07/15/04	W	69-66	Madison Square Garden
07/15/05	W	64-60	Madison Square Garden
07/24/05	L	47-59	Target Center
06/24/06	L	83-93	Target Center
07/30/06	L	69-78	Madison Square Garden
06/01/07	L	60-70	Target Center
08/02/07	L	66-71	Madison Square Garden
06/14/08	L	76-77	Madison Square Garden
06/24/08	W	91-69	Target Center
06/23/09	W	69-57	Target Center
08/23/09	L	67-80	Madison Square Garden
All-Time Serie			
			2; 2002: 1-0; 2003: 0-1;
2004: 1-1; 2	005: 1-1	2006: 0-2	2; 2007: 0-2; 2008: 1-1; 2009:
1.1			

Washington Mystics

Date	W/L	Score	Site					
07/23/99	L	55-60	Target Center					
08/21/99	W	48-45	MCI Center					
07/29/00	W	87-85	MCI Center					
06/25/01	W	55-51	MCI Center					
07/27/01	L	60-62	Target Center					
07/03/02	L	63-64	Target Center					
06/29/03	W	59-50	MCI Center					
05/28/04	W	73-62	Target Center					
07/23/04	L	61-65	MCI Center					
06/03/05	L	71-74	MCI Center					
06/11/05	W	78-60	Target Center					
05/27/06	L	75-90	Verizon Center					
07/05/06	W	84-74	Target Center					
07/10/07	L	83-91 (OT)	Verizon Center					
07/20/07	L	87-91 (OT)	Target Center					
08/30/08	W	92-78	Targbet Center					
09/14/08	W	96-70	Verizon Center					
07/07/09	W	96-94 (OT)	Target Center					
08/30/09	L	75-81	Verizon Center					
All-Time Series	All-Time Series: 8-9							
1999: 1-1; 20	00: 1-0;	2001: 1-1; 2	2002: 0-1; 2003: 1-0;					
2004: 1-1; 2005: 1-1; 2006: 1-1; 2007: 0-2; 2008: 2-0; 2009:								
1.1								

50



EXPECT **GREAT**

INFORMATION

- SCHEDULE
- ▼ TABLE OF CONTENTS
- **7** 2010 ROSTER

PLAYERS

- NICKY **ANOSIKE**
- SEIMONE **AUGUSTUS**
- REBEKKAH **BRUNSON**
- P QUANITRA HOLLINGSWORTH
- CHARDE **HOUSTON**
- ▼ HAMCHÉTOU MAÏGA-BA
- **▼** GABRIELA **MARGINEAN**
- NÚRIA **MARTÍNEZ**
- ▼ RASHANDA McCANTS
- LINDSAY WHALEN
- CANDICE WIGGINS
- MONICA WRIGHT
- FREE **AGENTS**

SECTIONS

- ADMINISTRATION
- MEDIA
- **7** 2009 RECAP
- HISTORY
- **F** RECORDS
- **PLAYOFFS**
- PRESEASON
- OPPONENTS
- **MNBA**
- COMMUNITY

ALL-TIME RECORD VS. WESTERN CONFERENCE

Houstor	n Co	mets	
Date	W/L	Score	Site
06/19/99	Ĺ	55-69	Target Center
07/06/99	L	54-80	Compag Center
07/25/99	L	57-62	Target Center
08/14/99	L	53-71	Compaq Center
06/18/00	L	66-78	Compag Center
07/09/00	L	60-70	Target Center
08/09/00	L	64-77	Compaq Center
06/30/01	L	52-59	Target Center
07/23/01	L	46-51	Target Center
08/13/01	L	60-74	Compaq Center
06/15/02	L	50-51	Compaq Center
06/25/02	L	55-73	Target Center
08/13/02	L	51-63	Compaq Center
06/01/03	W	68-64 (OT)	Target Center
06/17/03	L	68-77	Target Center
07/01/03	L	69-71	Compaq Center
07/29/03	L	58-73	Compaq Center
06/19/04	W	66-58	Target Center
06/30/04	W	58-50 (OT)	Target Center
09/01/04	W	72-64	Toyota Center
09/14/04	L	59-70	Toyota Center
05/22/05	L	65-79	Toyota Center
06/07/05	W	62-58	Toyota Center
08/16/05	W	73-62	Target Center
06/04/06	L	62-85	Toyota Center
06/11/06	W	75-62	Target Center
07/20/06	L	55-78	Toyota Center
08/04/06	L	73-77 (OT)	Target Center
07/08/07	L	67-79	Target Center
07/12/07	L	77-87	Toyota Center
08/04/07	L	77-80	Target Center
05/27/08	W	98-92 (OT)	Reliant Center
06/21/08	L	65-72 85-71	Target Center
07/12/08	W	88-96	Target Center Reliant Center
07/17/08 All-Time Series	_	00-90	Relidiil Celilei
		2001-0-2-4	2002: 0-3; 2003: 1-3;
			2002: 0-3; 2003: 1-3; 2007: 0-3; 2008: 2-2
2004. 3-1, 200	10. Z-I	, 2000. 1-3, 2	2001. 0-3, 2000. 2-2

Los Angeles Sparks

Date	W/L	Score	Site
06/24/99	W	86-73	Great Western Forum
07/01/99	L	77-81 (20T)	Target Center
08/06/99	L	59-77	Target Center
08/18/99	L	54-72	Great Western Forum
06/03/00	L	75-82	Target Center
07/15/00	L	57-58	Great Western Forum
07/31/00	L	66-73	Target Center
06/09/01	L	60-62	Target Center
07/08/01	L	95-100 (OT)	STAPLES Center
07/30/01	L	69-78	STAPLES Center
06/08/02	L	72-76	Target Center
06/21/02	L	64-73	STAPLES Center
08/11/02	L	58-69	Target Center
05/28/03	L	80-83	Target Center
06/10/03	L	75-76	STAPLES Center
08/14/03	L	83-87	Target Center
08/21/03	L	65-88	STAPLES Center
06/11/04	L	55-69	STAPLES Center
06/27/04	L	67-83	Target Center
09/17/04	W	78-66	STAPLES Center
05/25/05	W	68-65	Target Center

00/07/05	141	70.70	T 0 .
08/07/05	W	76-72	Target Center
08/23/05	L	63-74	STAPLES Center
05/31/06	W	114-71	Target Center
07/16/06	L	78-90	Target Center
08/13/06	L	59-78	STAPLES Center
06/08/07	L	87-90	STAPLES Center
06/16/07	W	83-58	Target Center
07/27/07	W	85-76	Target Center
08/12/07	L	80-89	STAPLES Center
07/03/08	W	88-70	STAPLES Center
07/27/08	L	84-92 (OT)	Target Center
09/01/08	L	88-96	STAPLES Center
06/10/09	W	87-76	Target Center
07/28/09	L	70-76	Target Center
08/19/09	L	63-78	STAPLES Center
09/11/09	L	61-90	STAPLES Center
All-Time Serie	s: 9-29		
1999: 1-3; 20	00: 0-3;	2001: 0-3; 2	2002: 0-3; 2003: 0-4;
2004: 1-2; 20	05: 2-2;	2006: 1-2; 2	2007: 2-2; 2008: 1-2; 2009: 1-3

Phoenix Mercury Date W/L Score

Date	44/ L	30016	JILE
07/03/99	W	56-47	Target Center
07/29/99	L	46-79	America West Arena
08/02/99	W	73-56	Target Center
08/09/99	L	55-64	America West Arena
06/17/00	W	69-62	America West Arena
06/20/00	L	55-74	Target Center
07/11/00	L	54-64	America West Arena
06/02/01	L	80-89	Target Center
07/14/01	L	67-80	Target Center
08/01/01	W	68-63	America West Arena
06/23/02	L	61-70	America West Arena
07/29/02	L	45-57	America West Arena
08/02/02	W	75-51	Target Center
06/27/03	W	67-59	Target Center
08/04/03	W	61-56	Target Center
08/06/03	L	49-56	America West Arena
08/20/03	W	69-66	America West Arena
06/05/04	W	76-68	Target Center
06/22/04	L	46-69	America West Arena
07/09/04	W	61-59	Target Center
07/18/04	W	63-60	America West Arena
06/22/05	W	75-59	Target Center
07/29/05	L	65-69	Target Center
08/03/05	L	64-70	America West Arena
08/21/05	L	69-83	America West Arena
06/18/06	W	94-82	Target Center
06/28/06	L	78-81	US Airways Center
08/08/06	L	68-99	US Airways Center
06/05/07	W	90-85	US Airways Center
07/03/07	L	79-95	Target Center
07/22/07	L	93-106	US Airways Center
07/25/07	L	79-103	Target Center
05/31/08	W	94-83	Target Center
09/03/08	Ĺ	96-103	US Airways Center
09/12/08	L	87-96	Target Center
06/17/09	L	80-104	US Airways Center
06/27/09	W	109-80	Target Center
07/22/09	W	99-86	US Airways Center
08/01/09	Ĺ	74-87	Target Center
All-Time Serie	s: 17-22	2	
			2002: 1-2; 2003: 3-1;
			2007: 1-3; 2008: 1-2; 2009: 2-2
- /			

Sacramento Monarchs Date W/L Score Site

Date	W/L	Score	Site
06/22/99	L	62-79	ARCO Arena
06/29/99	L	72-86	Target Center
07/19/99	W	76-69	Target Center
07/27/99	W	61-59	ARCO Arena
06/28/00	L	74-82	ARCO Arena
07/20/00	L	56-73	ARCO Arena
08/04/00	L	63-74	Target Center
07/03/01	L	52-91	Target Center
08/05/01	W	79-76 (OT)	Target Center
08/07/01	L	59-76	ARCO Arena
06/01/02	W	63-61	ARCO Arena
06/11/02	W	72-63	Target Center
07/28/02	L	56-66	ARCO Arena
05/24/03	W	72-71	Target Center
06/12/03	L	55-68	ARCO Arena
07/08/03	W	77-59	Target Center
08/09/03	W	77-73	ARCO Arena
05/22/04	W	69-61	ARCO Arena
06/17/04	L	50-60	Target Center
07/11/04	W	83-73 (OT)	Target Center
09/19/04	L	63-72	ARCO Arena
05/29/05	L	66-67	Target Center
06/17/05	L	50-67	ARCO Arena
07/31/05	L	54-67	ARCO Arena
08/27/05	L	52-61	Target Center
06/29/06	L	78-87	ARCO Arena
07/22/06	L	59-86	Target Center
08/10/06	L	66-74	ARCO Arena
05/20/07	L	64-74	Target Center
07/01/07	L	68-76	ARCO Arena
07/06/07	L	80-85	Williams Arena (U of Minn.)
07/29/07	W	78-73	ARCO Arena
06/12/08	L	78-82	Target Center
06/26/08	W	80-76	Target Center
09/07/08	L	71-78	ARCO Arena
06/06/09	W	86-83 (OT)	ARCO Arena
07/02/09	L	68-74	Target Center
08/28/09	W	100-95	Target Center
09/13/09	L	68-88	ARCO Arena
All-Time Series			200 04 0000 04
1999: 2-2; 20	00: 0-3;	2001: 1-2; 2	2002: 2-1; 2003: 3-1;
	U5: U-4;	2006: 0-3; 2	2007: 1-3; 2008: 1-2; 2009:
2-2			

San Antonio Silver Stars

(1999-2002 Otan Starzz)												
Date	W/L	Score	Site									
06/14/99	W	78-54	Target Center									
06/26/99	W	72-62	Delta Center									
08/07/99	L	70-80	Delta Center									
08/11/99	W	83-73	Target Center									
06/01/00	L	74-83	Delta Center									
06/22/00	W	86-64	Target Center									
08/02/00	L	62-72	Target Center									
06/23/01	L	80-87	Delta Center									
07/28/01	L	60-68 (OT)	Delta Center									
08/12/01	W	69-62	Target Center									
05/25/02	L	75-79 (OT)	Target Center									
07/05/02	L	56-87	Delta Center									
07/24/02	W	70-62	Target Center									
05/30/03	W	75-65	SBC Center									
07/16/03	W	85-78	Target Center									
07/25/03	W	81-54	Target Center									
08/16/03	W	73-64	SBC Center									
05/26/04	L	44-56	SBC Center									

06/03/04	W	55-47	Target Center
06/24/04	L	57-70	SBC Center
07/28/04	W	66-53	Target Center
06/28/05	W	63-53	Target Center
07/26/05	L	71-78	SBC Center
08/09/05	W	76-72	Target Center
06/09/06	W	86-79	AT&T Center
06/16/06	L	60-90	AT&T Center
07/09/06	W	85-80	Target Center
08/06/06	W	82-68	Target Center
06/20/07	L	73-80	AT&T Center
06/29/07	W	77-66	AT&T Center
08/19/07	W	81-55	Target Center
06/08/08	W	90-78	Target Center
06/28/08	Ĺ	65-73	AT&T Center
07/19/08	W	87-74	AT&T Center
07/25/08	W	78-68	Target Center
07/10/09	i.	61-77	Target Center
07/12/09	W	83-76	AT&T Center
08/09/09	i.	89-87	Target Center
09/01/09	ī	82-84 (20T)	
All-Time Series:	2/1-15		AIGI CCIICI
			002. 1 2. 2002. 4 0.
			002: 1-2; 2003: 4-0;
); Z-1;	2006: 3-1; 2	007: 2-1; 2008: 3-1; 2009:
2-2			

Seattle Storm

Date 06/30/00	W/L W	Score 65-53	Site KeyArena
07/05/00	L	60-67	Target Center
07/03/00	Ĺ	61-67	
	W		KeyArena Torgot Contor
06/28/01	W	68-59 68-58	Target Center
07/18/01			Target Center
08/10/01	W	65-51	KeyArena
06/04/02	L	68-78 (OT)	KeyArena
07/31/02	L	63-75	KeyArena
08/04/02	W	73-60	Target Center
06/14/03	W	77-72	KeyArena
07/20/03	W	69-58	Target Center
08/02/03	W	73-71	Target Center
08/08/03	L	65-68	KeyArena
05/20/04	L	85-88	KeyArena
07/30/04	L	55-70	Target Center
09/10/04	W	64-61	Target Center
06/15/05	W	86-81 (OT)	KeyArena
06/26/05	W	73-70	Target Center
08/12/05	L	66-72	Target Center
08/18/05	L	60-76	KeyArena
06/14/06	L	66-74	Target Center
07/01/06	L	75-92	KeyArena
08/01/06	L	75-77	Target Center
06/09/07	L	90-76	KeyArena
06/22/07	W	78-76	Target Center
08/07/07	W	95-74	Target Center
08/14/07	L	81-67	KeyArena
07/05/08	L	71-96	KeyArena
07/22/08	L	73-76	Target Center
09/06/08	L	88-96	KeyArena
06/12/09	L	71-88	Target Center
06/19/09	L	62-90	KeyArena
07/19/09	L	69-72	KeyArena
09/05/09	W	76-68	Target Center
All-Time Serie			
2000: 1-2: 20	001: 3-0	: 2002: 1-2: 2	2003: 3-1, 2004: 1-2;



- SCHEDULE
- TABLE OF CONTENTS
- **7** 2010 ROSTER

PLAYERS

- NICKY **ANOSIKE**
- SEIMONE AUGUSTUS
- REBEKKAH **BRUNSON**
- QUANITRA HOLLINGSWORTH
- CHARDE **HOUSTON**
- MANCHÉTOU MAÏGA-BA
- **▼** GABRIELA **MARGINEAN**
- NÚRIA **MARTÍNEZ**
- RASHANDA McCANTS
- LINDSAY WHALEN
- CANDICE **WIGGINS**
- MONICA WRIGHT
- FREE **AGENTS**

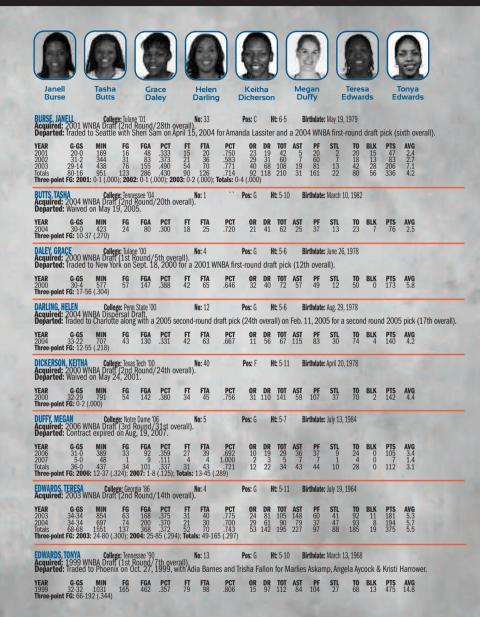
SECTIONS

- **ADMINISTRATION**
- MEDIA
- **7** 2009 RECAP
- ▼ HISTORY
- **F** RECORDS
- **PLAYOFFS**
- PRESEASON
- OPPONENTS
- **WNBA**
- COMMUNITY

FORMER PLAYER STATISTICS

STATISTICS INCLUDE THOSE IN A LYNX JERSEY ONLY







- SCHEDULE
- TABLE OF CONTENTS
- **7** 2010 ROSTER

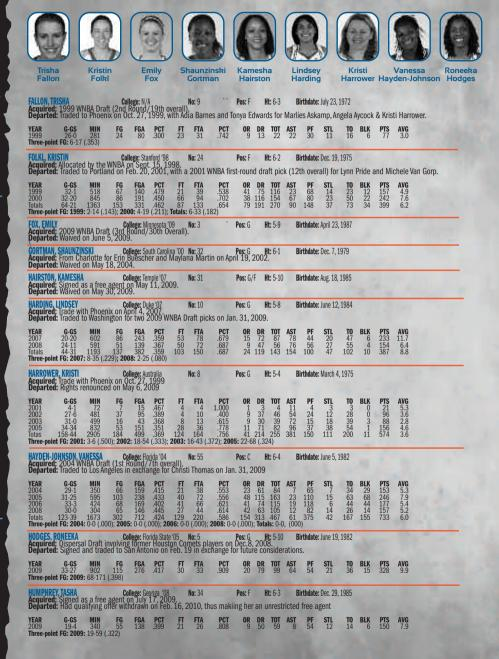
PLAYERS

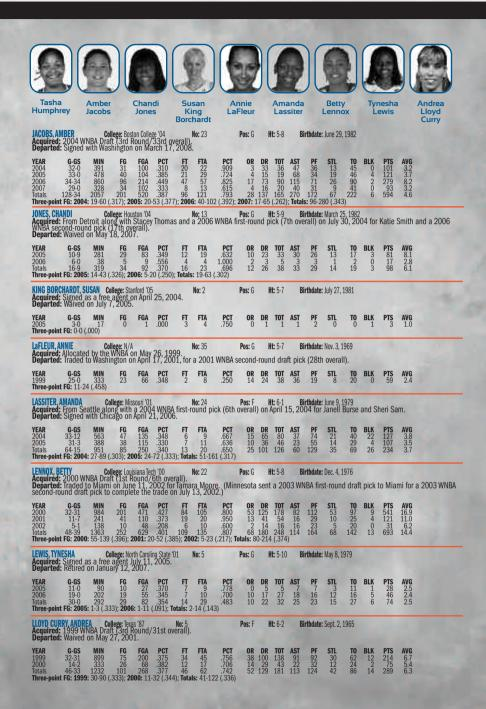
- NICKY **ANOSIKE**
- SEIMONE AUGUSTUS
- REBEKKAH **Brunson**
- QUANITRA HOLLINGSWORTH
- CHARDE **HOUSTON**
- MAIGA-BA
- **▼** GABRIELA **MARGINEAN**
- NÚRIA **MARTÍNEZ**
- RASHANDA McCANTS
- LINDSAY **WHALEN**
- CANDICE WIGGINS
- MONICA WRIGHT
- FREE **AGENTS**

SECTIONS

- ADMINISTRATION
- **MEDIA**
- **7** 2009 RECAP
- ▼ HISTOR\
- **F** RECORDS
- PLAYOFFS
- PRESEASON
- **POPPONENTS**
- **WNBA**
- COMMUNITY

FORMER PLAYER STATISTICS







- SCHEDULE
- TABLE OF CONTENTS
- **7** 2010 ROSTER


PLAYERS

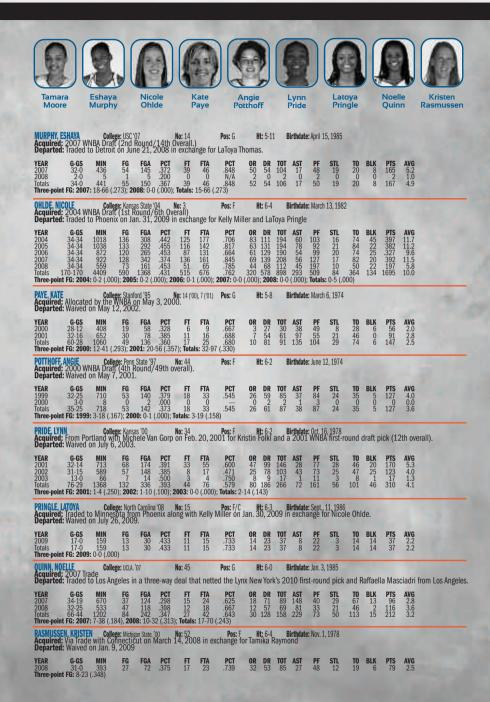
- NICKY **ANOSIKE**
- SEIMONE AUGUSTUS
- REBEKKAH **BRUNSON**
- QUANITRA HOLLINGSWORTH
- CHARDE **HOUSTON**
- MAMCHÉTOU **MAÏGA-BA**
- **▼** GABRIELA **MARGINEAN**
- NÚRIA **MARTÍNEZ**
- RASHANDA McCANTS
- LINDSAY **WHALEN**
- CANDICE WIGGINS
- MONICA WRIGHT
- FREE **AGENTS**

SECTIONS

- ADMINISTRATION
- **MEDIA**
- **7** 2009 RECAP
- ▼ HISTOR\
- **F** RECORDS
- **PLAYOFFS**
- **PRESEASON**
- **V** OPPONENTS
- **WNBA**
- COMMUNITY

FORMER PLAYER STATISTICS







- **SCHEDULE**
- TABLE OF CONTENTS
- **7** 2010 ROSTER

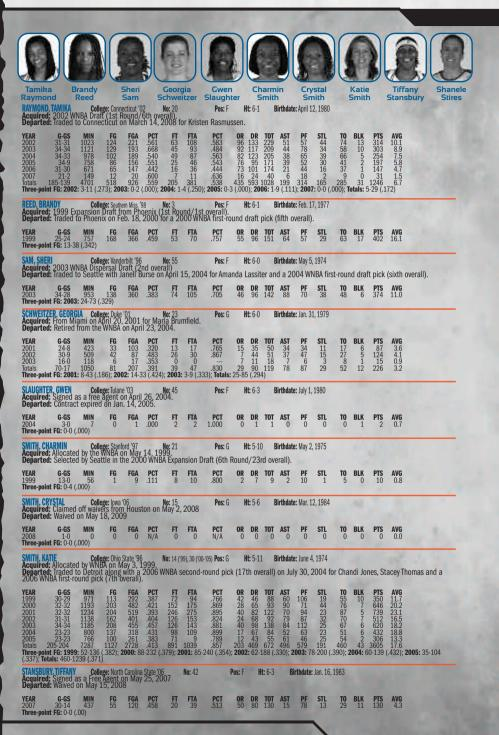
PLAYERS

- NICKY **ANOSIKE**
- SEIMONE **AUGUSTUS**
- ▼ REBEKKAH **BRUNSON**
- P QUANITRA HOLLINGSWORTH
- CHARDE HOUSTON
- ▼ HAMCHÉTOU MAÏGA-BA
- **▼** GABRIELA **MARGINEAN**
- NÚRIA **MARTÍNEZ**
- RASHANDA McCANTS
- LINDSAY **WHALEN**
- **V** CANDICE **WIGGINS**
- MONICA WRIGHT
- FREE **AGENTS**

SECTIONS

- ADMINISTRATION
- MEDIA
- **7** 2009 RECAP
- MHSTOR
- **F** RECORDS
- **PLAYOFFS**
- **PRESEASON**
- OPPONENTS
- **MNBA**
- COMMUNITY

FORMER PLAYER STATISTICS



													THE STATE OF							
Sonja STIRES, SI Acquired Departed	ANELE : 2000 W	Christ Thoma Colle VNBA Drat I from the	ege: Kans ft (4th 1 WNBA	The as State Round/ on Apri	Toya 95 56th ov 1 30, 20	verall).	Stacey Thoma No: 3	/ S	Sho Thor Pos: F	ona burr	t: 5-11		ichele n Corr i rthdate	May 21,		al nond- iting		Adrian Williams		Sharnee Zoll
YEAR 2000 2001 2002 Totals Three-poin	G-GS 21-0 18-5 9-0 48-5	MIN 117 201 22 340	FG 13 20 2 35	FGA 29 53 4 86	PCT .448 .377 .500 .407	FT 4 5 1 10 2002:	FTA 6 7 2 15	PCT .667 .714 .500 .667	OR 6 10 4 20	DR 8 17 2 27	14 27 6 47	AST 7 14 1 22	PF 22 26 3 51	STL 6 8 0 14	10 14 19 2 35	BLK 0 4 1 5	PTS 35 51 6 92	AVG 1.7 2.8 0.7 1.9		
TATE, SON Acquired Departed						_						25, 20	irthdate:	Sept. 7,	1971					
YEAR 1999 2000 Totals	G-GS 32-18 8-0 40-18	MIN 828 94 922 9: 16-67 (FG 52 10 62	FGA 147 22 169	PCT .354 .455 .367	FT 23 1 24	FTA 30 2 32	PCT .767 .500 .750	OR 48 6 54	DR 79 7 86	TOT 127 13 140	AST 100 5 105	PF 84 13 97	STL 36 3 39	T0 65 7 72	BLK 3 0 3	PTS 143 27 170	AVG 4.5 3.4 4.3		
THOMAS, Acquired Departed									Pos: F/ exchan	C H ge fo	t: 6-4 r Van	Bi essa H	irthdate: layden	Aug. 14, -Johns	1982 on.				7	
YEAR 2009 Three-poin	G-GS 11-0	MIN 66	FG 1	FGA 21	PCT .048	FT 1	FTA 2	PCT .500	OR 5		TOT 15		PF 15	STL 3	TO 6	BLK 5	PTS 3	AVG 0.3		
THOMAS, I Acquired Departed	La <mark>TOYA</mark> : From D i : Free-A ₈	Colle etroit on s gency	ege: Missi June 21	ssippi Sta L, 200 8	ite '03 in excl	nange	No: 32 for Esha	ya Mur	Pos: F phy	Н	t: 6-2	Bi	irthdate	June 6,	1981					- 14
YEAR 2008 Three-poin	G-GS 13-0	MIN 147	FG 19	FGA 38	PCT .500	FT 4	FTA 9	PCT .44	OR 8	DR 17	TOT 25	AST 3	PF 16	STL 2	TO 18	BLK 0	PTS 47	AVG 3.6		
THOMAS, S Acquired round pic	STACEY : From D :k (17th	Colle etroit alo overall).	ege: Mich ng with	igan '00 Chandi	i Jones	and a	No: 9 2006 W	NBA fir	Pos: F st-roun	d pic	t: 5-10 k (7th) Bi	irthdate all) on	Aug. 29, July 30	1978), 200	4 for K	atie Si	mith and a	2006 W	NBA second-
YEAR 2005	G-GS 1-0	MIN 3	FG 0	FGA 2	PCT .000)6. FT 0	FTA 0	PCT	OR 1	DR 1	TOT 2	AST 0	PF 0	STL 0	TO 0	BLK 0	PTS 0	AVG 0.0		
THORBUR Acquired Departed			ege: Utah ft (1st F	'06 Round/	7th ove	rall).	No: 10		Pos: G	Н	t: 5-9	Bi	irthdate	Aug. 7, 1	.982					
YEAR 2006	G-GS 22-0	MIN 143	14, 200 FG 5	FGA 27	PCT .185	FT 5	FTA 8	PCT .625	OR 4	DR 14	TOT 18	AST 19	PF 11	STL 4	TO 14	BLK 2	PTS 16	AVG 0.7		
VAN GORP Acquired	_		ege: Duke	'99 th Lynn	Pride o	n Feb.	No: 31 20, 200	1. for k	Pos: C	olki a	t: 6-6	Bi 2001	irthdate: WNB/	May 10,	1977 ound o	draft pi	ick (12	th overall).		
YEAR 2001 2002	G-GS 22-8	MIN 243 352	FG 15	FGA 40 90	005. PCT .375	FT 11		PCT .550 .727	OR	DR	TOT 34 64	AST 12 14	PF 36 53	STL		BLK	PTS 41 100	AVG 1.9 4.5		
2003 2004 Totals	22-13 31-1 8-0 83-22	528 66 1189	41 70 9 135	162 19 311	.456 .432 .474 .434	16 35 4 66	20 22 52 52 8 102	.673 .500 .647	15 29 32 6 82	19 35 75 7 136	107 13 218	1 44	87 8 184	3 6 10 0 19	18 20 56 7 101	6 11 20 1 38	100 175 22 338	4.5 5.6 2.8 4.1		
WHITING- Acquired Departed	nt FG: 200	1: 0-1 (.00 , VAL Colle etroit on	_	_		_	. (.000); 2	2 004: 0-			_	_	_	: April 9, 1	1972					-
Departed YEAR 2001	G-GS 26-15	on June MIN 462 52	25, 200 FG 24	FGA 90 13	PCT .267			PCT .741	OR 25 3	DR	TOT 83	AST	PF 62	STL 15	TO 34	BLK 14	PTS 88 13	AVG 3.4 2.2		
2002 Totals	6-3 32-18	52 514 1: 0-1 (.00	28	103	.308	FT 40 5 45 s: 0-1 (54 12 66 (.000)	.417 .682	3 28	58 6 64	92	16 5 21	10 72	15 2 17	38	14 2 16	13 101	2.2 3.2		
WILLIAMS Acquired Departed	ADRIAN : Signed 1: Traded	as a free to Sacrai	ege: South agent o mento f	em Californ on Feb. or a se	ia '99 1, 200 cond ro	No: 34 6. ound p	ick (23r	Pos: F	II) on F	t: 6-4 ebrua	ary 14	Birthdato	e: Feb. 1 7.							
_		MIN 488 488 6: 0-1 (.00		FGA 134 134	PCT .448 .448	FT 37 37	FTA 69 69	PCT .536 .536	OR 40 40	DR 109 109	TOT 149 149	AST 8 8	PF 60 60	STL 25 25	10 19 19	BLK 8 8	PTS 157 157	AVG 4.9 4.9		
ZOLL, SHA Acquired Departed	RNEE : Claimed I: Waived	Colle d off of Wa on June	ege: Virgir aivers f 26, 200	nia '08 rom Los 08	s Angele	No: 5 es on N	May 18,	Pos: G 2008	Н	t: 5-7	E	Birthdato	e: July 1:	1, 1986						
YEAR 2008 Three-poin	G-GS 6-0 nt FG: 200	MIN 30 6: 1-3 (.33	FG 2	FGA 8	PCT .250	FT 5	FTA 6	PCT .833	OR 1	DR 2	TOT 3	AST 3	PF 2	STL 1	TO 3	BLK 0	PTS 10	AVG 1.7		



- SCHEDULE
- TABLE OF CONTENTS
- 2010 ROSTER

PLAYERS

- NICKY **ANOSIKE**
- SEIMONE AUGUSTUS
- REBEKKAH **BRUNSON**
- OUANITRA **HOLLINGSWORTH**
- CHARDE HOUSTON
- MAMCHÉTOU **MAÏGA-BA**
- GABRIELA MARGINEAN
- NÚRIA MARTÍNEZ
- RASHANDA McCANTS
- LINDSAY WHALEN
- CANDICE WIGGINS
- MONICA WRIGHT
- FREE **AGENTS**

SECTIONS

- ADMINISTRATION
- MEDIA
- 2009 RECAP
- **►** HISTORY
- ▼ RECORDS
- **PLAYOFFS**
- PRESEASON
- OPPONENTS

COMMUNITY

- **WNBA**

LYNX DRAFT HISTORY

Annual Control			777	10 1/5 10	
1999 WNBA DRAFT -					
Player	Pos.	Ht.	Draft Selection		College/Team
Tonya Edwards	G	5-10	1st Round	7th Overall	Columbus Quest (ABL)
Trisha Fallon	F	6-3	2nd Round	19th Overall	Australia (WNBL)
Andrea Lloyd Curry	C	6-2	3rd Round	31st Overall	Columbus Quest (ABL)
Sonja Tate	G	5-8	4th Round	43rd Overall	Columbus Quest (ABL)
Angie Potthoff	F	6-2	4th Round	49th Overall	Columbus Quest (ABL)
2000 WNBA DRAFT -	_				
Player	Pos.	Ht.	Draft Selection		College/Team
Grace Daley*	G	5-6	1st Round	5th Overall	Tulane
Betty Lennox	G	5-8	1st Round	6th Overall	Louisiana Tech
Maylana Martin**	F	6-3	1st Round	10th Overall	UCLA
Marla Brumfield	G	5-9	2nd Round	22nd Overall	Rice
Keitha Dickerson**	F	5-10	2nd Round	24th Overall	Texas Tech Oklahoma
Phylesha Whaley	C	5-10 6-3	3rd Round 4th Round	38th Overall 54th Overall	
Jana Lichnerova Shanele Stires**	E	5-11	4th Round	56th Overall	St. Joseph's
* - from Phoenix for Brandy Rec	ad		ni for Marlies Ask		Columbus Quest (ABL)
2001 WNBA DRAFT	zu	- II OIII WIIdii	III IUI Wallies Ask	amp	
Player	Pos.	Ht.	Draft Selection		College/Team
Svetlana Abrosimova	F	6-2	1st Round	7th Overall	Connecticut
Erin Buescher	F	6-2	2nd Round	23rd Overall	The Master's College
Janell Burse*	C	6-5	2nd Round	28th Overall	Tulane
Tombi Bell	G	5-5	3rd Round	39th Overall	Florida
Megan Taylor	G	5-10	4th Round	55th Overall	Iowa State
* - from Washington for Annie E					
2002 WNBA DRAFT -					
Player	Pos.	Ht.	Draft Selection		College/Team
Tamika Williams	F	6-2	1st Round	6th Overall	Connecticut
Lindsey Meder	G	5-8	3rd Round	38th Overall	lowa
Sharron Francis	G	5-8	4th Round	54th Overall	Old Dominion
2003 WNBA DRAFT -	Dee	114	Duell Calastian		Oallage /Team
Player Teresa Edwards	Pos.	Ht.	Draft Selection		College/Team
Jordan Adams	G	5-11 6-3	2nd Round 2nd Round	14th Overall 18th Overall	Georgia New Mexico
Carla Bennett	C	6-3	3rd Round	29th Overall	Drake
2004 WNBA DRAFT -	C	0-3	Jiu Rouliu	25th Overall	Diake
Player	Pos.	Ht.	Draft Selection		College/Team
Nicole Ohlde*	F	6-5	1st Round	6th Overall	Kansas State
Vanessa Hayden	C	6-4	1st Round	7th Overall	Florida
Tasha Butts	ř	5-11	2nd Round	20th Overall	Tennessee
Amber Jacobs	G	5-8	3rd Round	33rd Overall	Boston College
Kate Bulger**	G	5-11	3rd Round	38th Overall	West Virginia
* - from Seattle for Sheri Sam		oit for Tamara Mo			0
2005 WNBA DRAFT -					
Player	Pos.	Ht.	Draft Selection		College/Team
Kristen Mann	F	6-2	1st Round	11th Overall	UC Santa Barbara
Jacqueline Batteast*	F	6-2	2nd Round	17th Overall	Notre Dame
Monique Bivins	G	5-9	3rd Round	37th Overall	Alabama
* - from Charlotte for Helen Da	rling				
2006 WNBA DRAFT -	Dee	114	Duell Calastian		Oallage /Team
Player Coimono Augustus	Pos.	Ht. 6-1	Draft Selection		College/Team
Seimone Augustus Shona Thorburn*	G G	5-10	1st Round 1st Round	1st Overall 7th Overall	Louisiana State Utah
Megan Duffy	G	5-10	3rd Round	31st Overall	Notre Dame
* - from Detroit for Katie Smith		3-1	Siu Rouliu	31St Overall	Notic Daille
2007 WNBA DRAFT					
Player	Pos.	Ht.	Draft Selection		College/Team
Noelle Quinn	G	6-0	1st Round	4th Overall	UCLA
Eshaya Murphy	Ğ	5-11	2nd Round	15th Overall	Southern California
Brooke Smith*	C	6-3	2nd Round	23rd Overall	Stanford
Kathrin Ress**	F	6-4	2nd Round	24th Overall	Boston College
* - from Sacramento for Adrian	Williams ** - f	rom Detroit for J	acqueline Battea	ast	
2008 WNBA DRAFT -					
Player	Pos.	Ht. 1	Draft Selection		College/Team
Candice Wiggins	G	5-11 /2	1st Round	3rd Overall	Stanford
Nicky Anosike	C	6-4	2nd Round	16th Overall	Tennessee
Charde Houston	F	6-1	3rd Round	30th Overall	Connecticut
2009 WNBA DRAFT —	C	5-7	1st Dours	Ath Overall	Connecticut
Renee Montgomery	G		1st Round	4th Overall	Connecticut
Quanitra Hollingsworth* Rashanda McCants*	C	6-5	1st Round 2nd Round	9th Overall 15th Overall	Virginia Commonwealth
	G	6-1			North Carolina
Emily Fox * - from Washington for Lindsey		5-9	3rd Round	30th Overall	Minnesota
2010 WNBA DRAFT	marung				
Player	Pos.	Ht.	Draft Selection		College/Team
Monica Wright	G	5-11	1st Round	2nd Overall	Virginia
Kelsey Griggin*	F	6-2	1st Round	3rd Overall	Virginia Nebraska
Gabriela Marginean	F	6-1	3rd Round	26th Overall	Drexel
* - traded to Connecticut in exc	ahnge for its 20				

Minnesota Lynx Firsts

FIRST REGULAR-SEASON GAME June 12, 1999 Detroit at Minnesota

FIRST FINAL SCORE Minnesota 68, Detroit 51

FIRST ATTENDANCE 12.122

FIRST STARTING LINE-UP F-Brandy Reed, F-Angie Potthoff C-Andrea Lloyd Curry G-Sonja Tate, G-Tonya Edwards

FIRST SUBSTITUTION Kristin Folkl replaced Angie Potthoff

FIRST POINT/FIELD GOAL Tonya Edwards (layup)

FIRST FIELD GOAL ATTEMPT

Brandy Reed

FIRST FREE THROW Tonya Edwards

FIRST PERSONAL FOLL

Angie Potthoff

FIRST REBOUND Brandy Reed

FIRST STEAL Sonja Tate

FIRST TURNOVER Angie Potthoff

FIRST ASSIST Sonia Tate

FIRST DOUBLE-DOUBLE Andrea Lloyd Curry July 21 at Charlotte

FIRST WIN June 12 vs. Detroit

68-51

55-69

FIRST ROAD WIN June 24 at Los Angeles 86-73

FIRST LOSS June 19 vs. Houston

All-Time College Roster

Includes Lynx players who have appeared on a regular-season roster through 2009

Alabama-1 (Navonda Moore), Arizona-1 (Adia Barnes), Arkansas State-1 (Sonja Tate), Boston College-2 (Amber Jacobs, Kathrin Ress), Connecticut-3 (Svetlana Abrosimova, Renee Montgomery, Tamika Raymond), Duke-3 (Lindsey Harding, Georgia Schweitzer, Michele Van Gorp), Florida-1 (Vanessa Hayden-Johnson), Florida State-1 (Roneeka Hodges), Georgia-5 (Kiesha Brown, Teresa Edwards, Tasha Humphrey, Kelly Miller, Christi Thomas), George Washington-1 (Anna Montanana) Houston-1 (Chandi Jones), Kansas-2 (Angela Aycock, Lynn Pride), Kansas State-2 (Shanele Stires, Nicole Ohlde), Iowa-2 (Lindsey Meder, Crystal Smith), Louisiana State-1 (Seimone Augustus), Louisiana Tech-1 (Betty Lennox), The Master's College-1 (Erin Buescher), Michigan-1 (Stacey Thomas) Michigan State -1 (Kristen Rasmussen), Mississippi State-1 (LaTova Thomas), Missouri-1 (Amanda Lassiter), New Mexico-1 (Jordan Adams), Notre Dame-2 (Jacqueline Batteast, Megan Duffy), North Carolina-2 (Rashanda McCants, LaToya Pringle), North Carolina State-2 (Tynesha Lewis, Tiffany Stansbury), Ohio State-1 (Katie Smith), Penn State-2 (Angie Potthoff, Helen Darling), Purdue-1 (Stacey Lovelace-Tolbert), Rice-1 (Marla Brumfield), South Carolina-1 (Shaunzinski Gortman), Southern California-2 (Shay Murphy, Adrian Williams), Southern Mississippi-1 (Brandy Reed), Stanford-5 (Kristin Folkl, Kate Paye, Charmin Smith, Val Whiting-Raymond, Susan King Borchardt), Tennessee-2 (Tonya Edwards, Tasha Butts), Texas-1 (Andrea Lloyd Curry), Texas Tech-1 (Keitha Dickerson), Tulane-3 (Janell Burse, Grace Daley, Gwen Slaughter), UCLA-2 (Maylana Martin, Noelle Quinn), UC Santa Barbara-1 (Kristen Mann), Utah-1 (Shona Thorburn), Vanderbilt-1 (Sheri Sam), Virginia-1 (Sharnee Zoll), Virginia Commonwealth-1 (Quanitra Hollingsworth), Wisconsin-1 (Tamara Moore), Australia-3 (Trisha Fallon, Annie LaFleur, Kristi Harrower), Spain-1 (Nuria Martinez)

All-Time Numbers -

Includes Lynx players who have appeared on a regular-season roster through 2009

- Tasha Butts/Tynesha Lewis/Kathrin Ress
- Susan King Borchardt/Kelly Miller Brandy Reed/Shanele Stires/Nicole Ohlde
- Grace Daley/Teresa Edwards/Christi Thomas
- Andrea Lloyd Curry/Stacey Lovelace-Tolbert/ Megan Duffy/Sharnee Zoll/Roneeka Hodges
- Kate Pave (also 14)
- Kristi Harrower/Kiesha Brown/Rashanda McCants
- Trisha Fallon/Stacey Thomas/Quanitra Hollingsworth
- Sonja Tate (also 19)/Lindsey Meder/Shona Thorburn/ Lindsey Harding
- 11 Erin Buescher/Nuria Martinez/Candice Wiggins
- 12 Angela Aycock/Helen Darling/Anna Montanana
- Tonya Edwards/Maylana Martin/Chandi Jones
- Katie Smith (also 30)/Kate Paye (also 7)/Shay Murphy
- Sonja Tate (also 10)
- Tamika Raymond/Charde Houston (also 24)/Renee Mont

- 21 Charmin Smith/Tamara Moore/Jacqueline Batteast/Nicky
 - Anosike
 - 22 Betty Lennox
 - 23 Georgia Schweitzer/Amber Jacobs
 - Kristin Folkl/Amanda Lassiter/Charde Houston
 - Marla Brumfield/Svetlana Abrosimova
 - Katie Smith (also 14)/Anna DeForge
 - 31 Michele Van Gorp
 - 32 Adia Barnes/Shaunzinski Gortma/ LaToya Thomas
 - Janell Burse/Seimone Augustus
 - Lynn Pride/Adrian Williams/Navonda Moore/Tasha Humphrey
 - Annie LaFleur
 - Keitha Dickerson/Jordan Adams
 - 42 Tiffany Stansbury
 - 44 Angie Potthoff/Kristen Mann
 - Gwen Slaughter/Noelle Quinn
 - 52 Val Whiting-Raymond/Kristen Rasmussen

 - 55 Sheri Sam/Vanessa Hayden



- SCHEDULE
- TABLE OF CONTENTS
- **2010 ROSTER**

PLAYERS

- NICKY **ANOSIKE**
- SEIMONE **AUGUSTUS**
- ▼ REBEKKAH **BRUNSON**
- **V**OUANITRA **HOLLINGSWORTH**
- CHARDE **HOUSTON**
- ▼ HAMCHÉTOU MAÏGA-BA
- **▼** GABRIELA **MARGINEAN**
- NÚRIA **MARTÍNEZ**
- ▼ RASHANDA McCANTS
- LINDSAY WHALEN
- CANDICE WIGGINS
- MONICA WRIGHT
- FREE **AGENTS**

SECTIONS

- ADMINISTRATION
- **MEDIA**
- **7** 2009 RECAP
- **F** RECORDS
- **PLAYOFFS**
- PRESEASON
- OPPONENTS
- **WNBA**
- COMMUNITY

ALL-TIME TRANSACTIONS

1998	and the second s	11111 02	
SEPT. 15	The WNBA allocated the first player to the Minnesota entry: Stanford forward Kristin Folkl .	MAY 28	Placed forward Angle Potthoff (plantar fasciitis, right foot on the Injured List.
NOV. 17	Hired Brian Agler as head coach and general manager.	JULY 1	Placed forward Andrea Lloyd Curry (torn ACL, left knee) or the Injured List; activated forward Angle Potthoff from the Injured List.
DEC. 3	Hired Kelly Kramer and Heidi VanDerveer as assistant coaches.	JULY 5	Placed guard Sonja Tate (osteoarthritis, right knee) on
1999			the Injured List; signed forward Angela Aycock to a seven-day contract.
APR. 6	Selected four players in the 1999 WNBA Expansion Draft: forward Brandy Reed (Phoenix Mercury), guard Kim Williams (Utah Starzz), forward Octavia Blue (Los Angeles Sparks) and forward Adia Barnes (Sacramento Monarchs).	JULY 19	Signed forward Angela Aycock for the remainder of the season.
MAY 3	The WNBA allocated forward Katie Smith to Minnesota.	SEPT. 18	Traded guard Grace Daley to the New York Liberty for a first-round pick (12th overall) in the 2001 WNBA Draft.
ЛАУ 4	Selected five players in the 1999 WNBA Draft: Columbus		mot round plot (12an oroidin) in the 2001 this is blank
IIAI T	Quest quard Tonya Edwards (first round seventh overall)	2001	T
	WNBL forward Trista Fallon (second round, 19th overall), Columbus Quest forward Andrea Lloyd Curry (third round, 31st overall), Columbus Quest guard Sonja Tate (fourth round, 43rd overall) and Columbus Quest forward	FEB. 20	Traded forward Kristin Folkl and a first-round draft pick (12th overall) in the 2001 WNBA Draft to the Portland Fire for forward Lynn Pride and center Michele Van Gorp .
	Aligie Pottiion (lourun lounu, 49un overali).	APR. 17	Traded guard Annie Burgess (formerly LaFleur) to the Washington Mystics for a second-round draft pick (28th overall) in the 2001 WNBA Draft.
MAY 14	The WNBA allocated guard Jamie Redd, forward Carol Ann Shudlick, forward Charmin Smith, guard Itoro Umoh and forward DeMya Walker to Minnesota.	APR. 20	Selected five players in the 2001 WNBA Draft: Connecticut
WAY 17	Waived guard Jamie Redd and forward Carol Ann Shudlick.		forward Svetlana Abrosimova (first round, seventh overall). The Master's College guard Erin Buescher (second round, 23rd overall), Ildane center Janell Burse (second round, 28th overall), Florida guard Tombi Bell (third round, 39th overall) and lowa State guard Megan Taplor (fourth round, 59th overall); traded guard Marla Brumfield to the Miami Sol for the draft.
MAY 19	Waived guard Itoro Umoh and forward DeMya Walker.		overall), Florida guard Tombi Bell (third round, 39th overall) and
/AY 21	Waived forward Octavia Blue.		traded guard Maria Brumfield to the Miami Sol for the draft rights to guard Georgia Schweitzer (second round, 21st overall):
1AY 26	The WNBA allocated guard Annie LaFleur to Minnesota.		rights to guard Georgia Schweitzer (second round, 21st overall); acquired forward Val Whiting-Raymond from the Detroit Shock for a second-round pick (22nd overall) in the 2002 WNBA Draft
UNE 1	The WNBA allocated guard Shelley Sandie to Minnesota.	APR. 25	Waived forward Angela Aycock.
UNE 8	Waived guard Kim Williams.	APR. 30	The WNBA allocated forward Jo Hill to Minnesota.
UNE 9	Waived guard Shelley Sandie.	MAY 7	Waived guard Tombi Bell and forward Angie Potthoff.
CT. 27	Traded forward Adia Barnes , guard Tonya Edwards and forward Trisha Fallon to the Phoenix Mercury for center Marlies	MAY 18	Placed guard Sonja Tate on the Suspended List.
	Askamp, forward Angela Aycock and guard Kristi Harrower.	MAY 24	Waived forward Keitha Dickerson.
EC. 15	Seattle selected two Lynx players in the 2000 WNBA Expansion Draft: forward Angela Aycock (third round, 10th overall) and forward Charmin Smith (sixth round, 23rd overall).	MAY 25	Waived guard Megan Taylor.
	lorward Charmin Sinut (Sixur round, 25rd overall).	MAY 27	Waived forward Andrea Lloyd Curry and guard Sonja Tate; placed forward Jo Hill on the Suspended List; placed
2000 FEB. 18	Traded forward Brandy Reed to the Phoenix Mercury for a first-round draft pick (fifth overall) in the 2000 WNBA Draft.		placed forward Jo Hill on the Suspended List; placed forward Svetlana Abrosimova (tarsal dislocation of the second metatarsal, left foot) and Shanele Stires (lower back strain) on the Injured List.
APR. 14	Traded center Marlies Askamp to the Miami Sol for a first- round pick (10th overall), a second-round pick (24th overall) and a fourth-round pick (56th overall) in the 2000 WNBA Draft.	JUNE 13	Placed guard Kristi Harrower (torn ACL and sprained MCl left knee) on the Injured List; activated forward Shanele Stires from the Injured List; waived forward Jo Hill.
APR. 25	Selected eight players in the 2000 WNBA Draft: Tulane guard Grace Daley (first round, fifth overall), Louisiana feeh guard Betty Lennox (first round, sith overall), UCLA forward Maylana Martin (first round, 10th overall), Rice guard Marla Brumfled (Second round, 22nd overall), lexas Tech forward Keitha Dickerson (second round,	JUNE 21	Placed guard Betty Lennox (strained left hip capsule) on the Injured List; activated forward Svetlana Abrosimova from the Injured List.
	guard Marla Brumfield (second round, 22nd overall), lexas Eech forward Keitha Dickerson (second round, 24th overall), Oklahoma forward Phylesha Whaley (third round, 38th overall), St. Joseph's center Jana Lichnerova (fourth round, 54th overall) and Columbus Quest forward Shanele Stires (fourth round, 56th overall).	AUG. 4	Placed forward Val Whiting-Raymond (sprained right ankle) on the Injured List; activated guard Betty Lennox from the Injured List.
	Quest forward Shanele Stires (fourth round, 56th overall).	AUG. 12	Placed forward Shanele Stires (plantar fasciitis, right foot) on the Injured List; activated forward Val Whiting-Raymond .
MAY 3	The WNBA allocated center Marta DeSouza Sobral,	2002	Marie Control of the
	forward Dale Hodges, forward Elena Paparazzo, guard Kate Paye and guard Kim Smallwood to Minnesota.	APR. 19	Selected three players in the 2002 WNBA Draft: Connecticut forward Tamika Williams (first round, six overall), lowa guard Lindsey Meder (third round, 38th overall) and Old Dominion guard Sharron Francis (fourth round, 54th overall); traded
MAY 8	Waived forward Dale Hodges and center Jana Lichnerova.		Lindsey Meder (third round, 38th overall) and Old Dominion
WAY 11	Waived center Marta DeSouza Sobral, forward Elena		forward Erin Buescher and forward Maylana Martin to the Charlotte Sting for the draft rights to guard Shaunzinski

APR. 25	The WNBA allocated the following players to Minnesota: forward ShaRae Mansfield; forward Lauri McIntosh, center Chana Perry and guard Sonja Tate.	MAY 20	Tamara Moore. Waived guard Sonia Chase and forward Gwen Slaugher.
MAY 7	Waived guard Shárron Francis, forward ShaRae Mansfield and forward Lauri McIntosh.	MAY 21	Placed guard Georgia Schweitzer (meniscal contusion, right knee) on the Injured List.
MAY 11	The WNBA allocated forward Angelina Wolvert to Minnesota.	JUNE 1	Placed forward Jordan Adams (strained lower back) on the Injured List; activated guard Georgia Schweitzer .
MAY 12	Waived guard Kate Paye.	JULY 6	Waived forward Lynn Pride; activated forward Jordan Adams.
MAY 24	Waived forward Angelina Wolvert: placed guard Kristi Harrower	2004	
	Waived forward Angelina Wolvert, placed guard Kristi Harrower (left knee surgery) and guard Lindsey Meder (form ACL, right knee) on the Injured List; placed center Chana Perry on the Priority Assignment List; placed guard Sonja Tate on the Suspended List.	JAN. 6	Selected guard Helen Darling (Cleveland Rockers) in the 2004 WNBA Dispersal Draft.
JUNE 4	Placed center Michele Van Gorp (tendinitis, left ankle) on the Injured List; activated guard Kristi Harrower from the Injured List.	APR. 15	Traded center Janell Burse and forward Sheri Sam to the Seattle Storm for forward Amanda Lassiter and a first-round draft pick (sixth overall) in the 2004 WNBA Draft.
JUNE 11	Acquired guard Tamara Moore from the Miami Sol in	APR. 16	Re-signed forward Tamika Williams .
	exchange for guard Betty Lennox.	APR. 17	Selected five players in the 2004 WNBA Draft: Kansas State for-
JUNE 13	Acquired the Miami Sol's second-round selection in the 2003 WNBA Draft in exchange for a 2003 first-round draft pick, completing the Tamara Moore-Betty Lennox trade from June 11.		ward Nicole Ohlde (filst round, sixth overall), Florida center Vanessa Hayden (first round, seventh overall), Tennessee guard Tasha Butts (second round, 20th overall), and West Virginia guard Kate Butger (third round, 33th overall) and West Virginia guard Kate Butger (third round, 38th overall).
JUNE 21	Placed forward Val Whiting-Raymond (lower back spasms) on the Injured List; activated center Michele Van Gorp from the Injured List.	APR. 23	Signed 2004 WNRA Draft nicks forward Nicole Ohide
JUNE 25	Waived forward Val Whiting-Raymond.		center Vanessa Hayden, guard Tasha Butts, guard Amber Jacobs and guard Kate Bulger; signed free-agent guard Chanel Wright-Green; guard Georgia Schweitzer announced her retirement from the WNBA.
JULY 16	Relieved Brian Agler of his duties as head coach, while retaining him as general manager; promoted assistant coach Heidi VanDerveer to head coach for the remainder	APR. 24	Re-signed center Michele Van Gorp.
2003	of the 2002 WNBA season.	APR. 27	Re-signed guard Katie Smith; signed guard Helen Darling; signed free agent forward Gwen Slaughter.
JAN. 21	Named Suzie McConnell Serio head coach.	MAY C	
FEB. 21	Named Nancy Darsch assistant coach.	MAY 6	Waived guard Chanel Wright-Green.
APR. 24	Selected forward Sheri Sam (Miami Sol) in the 2003	MAY 7	Signed free-agent forward Stacey Lovelace-Tolbert .
	WNBA Dispersal Draft.	MAY 12	Waived forward Jordan Adams.
APR. 25	Selected three players in the 2003 WNBA Draft: Georgia	MAY 17	Waived guard Kate Bulger.
	guard Teresa Edwards (second round, 14th overall), New Mexico center Jordan Adams (second round, 18th overall)	MAY 18	Waived guard Shaunzinski Gortman.
	and Drake center Carla Bennett (third round, 29th overall); hired Carolyn Jenkins as an assistant coach.	MAY 19	Claimed guard Nuria Martinez off waivers from
APR. 30	Re-signed forward Lynn Pride; signed 2003 WNBA Draft picks: center Jordan Adams and center Carla Bennett; signed free agent Sonia Chase; forward Shanele Stires announced her retirement from the WNBA.	mri 20	Sacramento and placed her on the Injured List (strained hamstring); placed center Vanessa Hayden (fractured right ankle) on the Injured List; placed forward Svetlana Abrosimova on the Suspended List .
BAAV 4		MAY 28	Placed forward Gwen Slaughter on the Injured List;
MAY 1	Re-signed guard Katie Smith and guard Georgia Schweitzer ; signed guard Teresa Edwards , a 2003 WNBA Draft pick; signed free agent forwards LaTonya Sims and forward Gwen Slaughter .	JUNE 7	activated center Vanessa Hayden. Waived forward Gwen Slaughter; placed center Michele Van
MAY 2	Signed free agent center Carolyn Moos.		Gorp (stress reaction, left foot) on the Injured List; activated forward Svetlana Abrosimova from the Suspended List.
MAY 4	Re-signed forward Svetlana Abrosimova .	JULY 16	Transferred guard Nuria Martinez from the Injured List to
MAY 5	Signed forward Sheri Sam.	the	Suspended List.
MAY 7	Waived center Chana Perry (Suspended List), forward LaTonya Sims and guard Sonja Tate (Suspended List).	JULY 28	Placed guard Katie Smith (contusion to the lateral compartment of her right knee) on the Injured List; activated center Michele Van Gorp.
MAY 11	Re-signed center Janell Burse ; waived center Carla Bennett and guard Lindsey Meder .	AUG. 31	Placed center Michele Van Gorp (stress fracture, left foot) on the Injured List.
MAY 15	Re-signed center Michele Van Gorp; waived center Carolyn Moos.	AUG. 31	Signed free-agent forward Gwen Slaughter.
MAY 16	Re-signed guard Kristi Harrower.	2005 MAR. 16	Signed free-agent center Petra Uihelyi .
MAY 19			
mAI 13	Acquired a third round draft choice in the 2004 WNBA Draft from the Detroit Shock in exchange for guard	APR. 1	Signed free-agent guard April McDivitt .



- **SCHEDULE**
- TABLE OF CONTENTS
- **2010 ROSTER**

PLAYERS

- NICKY **ANOSIKE**
- SEIMONE **AUGUSTUS**
- REBEKKAH **BRUNSON**
- **V** QUANITRA **HOLLINGSWORTH**
- CHARDE **HOUSTON**
- HAMCHÉTOU MAÏGA-BA
- ▼ GABRIELA **MARGINEAN**
- NÚRIA **MARTÍNEZ**
- ▼ RASHANDA McCANTS
- LINDSAY WHALEN
- CANDICE WIGGINS
- MONICA WRIGHT
- FREE **AGENTS**

SECTIONS

APR. 21 Named Susan Yow assistant coach.

- ADMINISTRATION
- **MEDIA**
- **7** 2009 RECAP
- **F** RECORDS
- **PLAYOFFS**
- PRESEASON
- OPPONENTS
- **WNBA**
- COMMUNITY

ALL-TIME TRANSACTIONS

APR. 5	Signed free-agent guards Susan King Borchardt and Tamia Williams .	APR. 23	Signed guard Megan Duffy .
APR. 6	Selected three players in the 2005 WNBA Draft: California-	MAY 9	Waived forward Ambrosia Anderson.
	Selected three players in the 2005 WNBA Draft: California- Santa Barbara forward Kristen Mann (first round, 11th overall), Notre Dame forward Jacqueline Batteast (second	MAY 18	Waived forward Brittany Davis and guard Jess Strom.
	round, 17th overall) and Georgia guard Monique Bivins (third round, 37th overall).	JULY 23	Announced the resignations of head coach Suzie McConnell Serio and assistant coach Susan Yow. Named Carolyn Jenkins
PR. 11	Re-signed guard Kristi Harrower.		interim head coach for the remainder of the season.
PR. 28	Waived guard Monique Bivins.	JULY 25	Named Jim Lewis assistant coach.
MAY 12	Re-signed forward Stacey Lovelace ; waived guard Tamia Williams .	DEC. 23	Named Don Zierden head coach. Named Teresa Edwards Carolyn Jenkins and Ed Prohofsky as assistant coaches.
//AY 13	Waived guard April McDivitt.	2007	
MAY 15	Waived center Petra Ujhelyi.	JAN. 8	Select forward/center Tangela Smith in the dispersal draf from the Charlotte Sting.
/AY 19	Waived guard Tasha Butts.	JAN. 12	Guard Tynesha Lewis announces her retirement.
/IAY 20	Placed guards Susan King Borchardt (plantar fasciitis, left foot) and Nuria Martinez (torn plantar fascia, left foot) on the Injured List.	FEB. 14	Acquired a second round pick (23rd overall) in the 2007 WNBA Draft in exchange for Forward Adrian Williams .
UNE 11		FEB. 21	Re-signed forward Svetlana Abrosimova to a one-year contract.
OHL II	Placed forward Jacqueline Batteast (hyperextended left knee) on the Injured List; activated guard Susan King Borchardt .	MAR. 28	Signed free-agent center Katryna Gaither.
UNE 22	Placed guard Susan King Borchardt (plantar fasciitis, left foot) on the Injured List; activated forward Jacqueline Batteast .	APR. 4	Acquired Lindsey Harding , the first pick in the 2007 WNB. Draft, in exchange for forward/center Tangela Smith .
IULY 7		APR. 4	Selected four players in the 2007 WNBA Draft: UCLA guard
OLI I	Waived guard Susan King Borchardt ; placed forward Kristen Mann (anterior tibialis tendinitis, left foot) on the Injured List; activated guard Nuria Martinez .		Noelle Quinn (first round, fourth overall), USC guard Eshaya Murphy (second round, 15th overall), Stanford center Brooke Smith (second round, 23rd overall) and Boston College forward Kathrin Ress (second round, 24th overall).
ULY 8	Placed guard Nuria Martinez on the Suspended List.	ADD 40	
ULY 11	Signed free-agent guard Tynesha Lewis to a seven-day contract.	APR. 19 APR. 23	Signed free agent guard Navonda Moore to a contract. Signed guard Lindsey Harding.
ULY 17	Placed forward Jacqueline Batteast (hyperextended left	APR. 26	Waived guard Megan Duffy and forward Brooke Smith.
	knee) on the Injured List; activated forward Kristen Mann .	MAY 2	Signed free-agent guard Kiesha Brown .
ULY 24	Signed guard Tynesha Lewis for the rest of the season.	MAY 14	
ULY 30	Traded guard Katie Smith and a 2006 second-round pick to the Detroit Shock for guards Chandi Jones and Stacey Thomas and a 2006 first-round pick.	MAY 18	Waived forward Katryna Gaither and guard Shona Thorburn . Waived guard Chandi Jones .
ULY 31	Placed guards Tynesha Lewis (plantar fasciitis, left foot)	MAY 25	Waived guard Kiesha Brown ; signed free-agent forward Tiffany Stansbury .
	and Stacey Thomas (strained right hip flexor) on the Injured List; activated forward Jacqueline Batteast .	AUG. 6	Placed forward Kathrin Ress on the Suspended List.
UG. 10	Placed forward Jacqueline Batteast (hyperextended left knee) on the Injured List; activated guard Tynesha Lewis .	AUG. 7	Signed free-agent guard Megan Duffy.
2006	and of the figured rist, delivated guard typesha rewis.	2008	
EB. 1	Signed free-agent forward Adrian Williams .	JAN. 2	Named Julie Plank assistant coach.
1AR. 2	Re-signed free-agent guard Tynesha Lewis matching an offer sheet tendered by Sacramento.	FEB. 6	Atlanta selected Kristen Mann in the 2008 Expansion Draft
		FEB. 7	Named Jennifer Gillom assistant coach.
IAR. 7	Re-signed free-agent forward Tamika Williams.	FEB. 19	Signed free-agent guard Anna DeForge .
PR. 5	Selected the following players in the 2006 WNBA Draft: Louisiana State guard Seimone Augustus (1st round, 1st overall), Utah guard Shona Thorburn (1st round, 7th overall) and Notre Dame	FEB. 21	Re-signed guard Navonda Moore.
	guard Shona Thorburn (1st round, 7th overall) and Notre Dame guard Megan Duffy (3rd round, 31st overall).	MAR. 3	Re-signed center Nicole Ohlde.
PR. 5	Acquired forward Ambrosia Anderson (2nd round, 17th	MAR. 7	Signed free-agent guard Caroline Williams.
	overall) and a 2nd-round selection in the 2007 WNBA Draft from Detroit in exchange for forward Jacqueline Batteast and a 2007 3rd-round choice.	MAR. 14	Acquired Kristen Rasmussen from Connecticut Sun in exchange for forward Tamika Raymond .
PR. 7	Signed guard Shona Thorburn.	MAR. 14	Signed free-agent guard Ashley Awkward .
PR. 14	Signed forward Ambrosia Anderson.	MAR. 24	Signed free-agent guards Megan Vogel and Monique Martin .
NPR. 17	Signed free-agent forward Brittany Davis .	MAR. 26	Signed free-agent forward Tamara Bowie .
APR. 19	Signed guard Seimone Augustus.	MAR. 28	Signed free-agent forward Chloe Kerr .

APR. 9	Selected the following players in the 2008 WNBA Draft: Guard Candice Wiggins (1st round, 3rd overall), center Nicky Anosike (2nd round, 16th overall) and forward Charde Houston (3rd round, 30th overall).
APR. 16	Re-signed guard Navonda Moore.
APR. 18	Re-signed free-agent center Vanessa Hayden-Johnson.
APR. 20	Signed free-agent forward Alvine Mendeng, free-agent center Marita Payne and free-agent guard Brittney Vaughn.
APR. 29	Waived guard Monique Martin.
MAY 2	Re-signed forward Tiffany Stansbury; claimed guard Crystal Smith off waivers from Houston; waived guard Ashley Awkward, center Marita Payne, guard Megan Vogel and guard Caroline Williams.
MAY 8	Waived center ChloÈ Kerr.
MAY 12	Waived guard Brittney Vaughn.
MAY 13	Waived forward Tamara Bowie.
MAY 15	Waived forwards Alvine Mendeng and Tiffany Stansbury.
MAY 16	Placed forward Kathrin Ress on the Suspended List.
MAY 18	Waived guard Crystal Smith ; claimed guard SharneÈ Zoll off waivers from Los Angeles.
JUNE 22	Acquired forward LaToya Thomas from Detroit in ex change for guard Eshaya Murphy .
JUNE 26	Waived guard SharneÈ Zoll.
NOV. 18	Named Jim Petersen assistant coach.
DEC. 8	Selected guard Roneeka Hodges (4th overall) in the WNBA Dispersal Draft.
2009 JAN. 9	Waived forward Kristen Rasmussen.
JAN. 30	Aquired Guard Kelly Miller and Forward LaToya Pringle from the Phoenix Mercury in exchange for Forward Nicole Ohlde; Traded Center Vanessa Hayden-Johnson to the Los Angeles Sparks in exhange for Forward/Cen ter Christi Thomas; Acquired the number nine and 15 overall picks in the 2009 WNBA Draft from the Washing ton Mystics in exchange for Guard Lindsay Harding, the 20th overall pick in the 2009 WNBA Draft and a sec ond-round pick in the 2010 WNBA Draft and a sec
APR. 9	Drafted the following players in the 2009 WNBA Draft: Guard Renee Montgomery (1st round, 4th overall), cen ter Quanitra Hollingsworth (1st round, 9th overall), for ward Rashanda McCants (2nd round, 15th overall) and guard Emily Fox (3rd round, 30th overall).
APR. 22	Waived guard Navonda Moore.
MAY 5	In a three-way deal, traded Noelle Quinn to Los Angeles in exchange for New York's 2010 first round pick and Raffaella Masciadri from the Sparks.
MAY 6	Renounced the rights to Kristi Harrower .
MAY 7	Signed restricted free-agent Roneeka Hodges.
MAY 7 MAY 11	Signed restricted free-agent Roneeka Hodges. Signed Kamesha Hairston and Aisha Mohammed.
MAY 11	Signed Kamesha Hairston and Aisha Mohammed.
MAY 11 MAY 30	Signed Kamesha Hairston and Aisha Mohammed. Waived Kamesha Hairston and Aisha Mohammed.
MAY 11 MAY 30 JUNE 1	Signed Kamesha Hairston and Aisha Mohammed. Waived Kamesha Hairston and Aisha Mohammed. Signed Tye'sha Fluker. Announced that Don Zierden has stepped down as head coach and Ed Prohofsky as assistant coach;
MAY 11 MAY 30 JUNE 1 JUNE 3	Signed Kamesha Hairston and Aisha Mohammed. Waived Kamesha Hairston and Aisha Mohammed. Signed Tye'sha Fluker. Announced that Don Zierden has stepped down as head coach and Ed Prohofsky as assistant coach; Named Jen Gillom new head coach.

aft:	JULY 17	Signed Tasha Humphrey; Waived Christi Thomas.
iter 1	JULY 26	Signed Anna Montanana; Waived LaToya Pringle.
	DEC. 8	Named Cheryl Reeve head coach.
on.	DEC. 14	Selected Rebekkah Brunson in the Dispersal Draft involving former Sacramento Monarhcs players.
nt	2010 JAN. 12	Acquired Lindsay Whalen and the No. 2 overall selection in the 2010 WNBA Draft from Connecticut in exchange for Renee Montgomery and the first overall choice in the 2010 WNBA Draft.
	FEB. 9	Re-signed Seimone Augustus to a four-year contract.
rd 1	FEB. 16	Withdrew qualifying offer to Tasha Humphrey.
	FEB. 17	Signed free-agent forward Hamchetou Maiga-Ba.
	FEB. 19	Traded Roneeka Hodges to San Antonio in exchange for the right to swap second round picks in the 2011 WNE Draft.
ury.	APR. 8	Drafted the following players in the 2010 WNBA Draft: Guard Monica Wright (1st Round, 2nd Overall) and Fo ward Gabriela Marginean (3rd Round, 26th Overall); Drafted Nebraska's Kelsey Griffin (3rd Overall), then traded her to Connecticut in exchange for 2011 First and Second Round picks.
	APR. 14	Signed guard Monica Wright and forward Gabriela Marginean .
	APR. 19	Signed guard Nuria Martinez.
	APR. 21	Named Shelley Patterson Manager of Advanced Scouting and Player Development.
	APR. 22	Signed free-agent cetner Jessica Adair , free-agent for wards Ashley Ellis-Milan and Vanessa Gidden , and free-agent guard Brittany McCoy .
gle		
on en 5 ing the		



EXPECT GŘEAT

INFORMATION

- SCHEDULE
- TABLE OF CONTENTS
- **2010 ROSTER**

PLAYERS

- NICKY **ANOSIKE**
- SEIMONE AUGUSTUS
- REBEKKAH **BRUNSON**
- **V** OUANITRA **HOLLINGSWORTH**
- CHARDE **HOUSTON**
- ▼ HAMCHÉTOU MAÏGA-BA
- **▼** GABRIELA **MARGINEAN**
- NÚRIA **MARTÍNEZ**
- ▼ RASHANDA McCANTS
- LINDSAY WHALEN
- CANDICE WIGGINS
- MONICA WRIGHT
- FREE **AGENTS**

SECTIONS

- ADMINISTRATION
- **MEDIA**
- 2009 RECAP
- **F** RECORDS
- **PLAYOFFS**
- PRESEASON
- OPPONENTS
- **WNBA**
- COMMUNITY

HISTORIC DATES

1998		JUNE 14	The Lynx defeat the Utah Starzz 78-54 at Target Center. With the victory, the Lynx become the first WNBA expansion
APR. 22	The WNBA announced that the league's Operating Committee voted to add two expansion teams—to be		team in history to start its inaugural season 2-0.
	operated by the Minnesota Timberwolves and Orlando Magic—for the 1999 season. The teams were granted upon the condition that they each secure pledges for at least 5,000 season tickets prior to Sept. 1.	JULY 8	Guard Tonya Edwards is named to the Western Conference team for the inaugural 1999 WNBA All-Star Game at New York's Madison Square Garden on July 14.
JUNE 22	The Minnesota WNBA entry announced it would donate \$1 from every paid ticket from the 1999 season to breast cancer research in Minnesota.	JULY 14	Guard Tonya Edwards scores seven points in 15 minutes at the inaugural 1999 WNBA All-Star Game at New York's Madison Square Garden.
SEPT. 1	The Minnesota WNBA entry announced it surpassed 6,000 season ticket deposits.	SEPT. 29	The Lynx raised \$163,993 in 1999 for Minnesota breast cancer research foundations.
SEPT. 15	The WNBA allocated the first player to the WNBA Minnesota entry: Stanford forward Kristin Folkl .	OCT. 27	Minnesota's six-player trade with Phoenix is the biggest in WNBA history. The Lynx trade guard Tonya Edwards and forwards Adia Barnes , and Trisha Fallon to the Mercury in
NOV. 17	Hired Brian Agler as head coach and general manager.		exchange for center Marlies Askamp, forward Angela Aycock and guard Kristi Harrower.
DEC. 3	Hired Kelly Kramer and Heidi VanDerveer as assistant coaches.	DEC. 15	
DEC. 5	Minnesota Lynx name is unveiled along with the team's logo at the Burnsville (Minn.) Mall. The logo is a sharp-eyed Lynx growl- ing over the WNBA multi-colored basketball. The Lynx logo		Seattle selected two Lynx players in the 2000 WNBA Expansion Draft: forward Angela Ayocok (third round, 10th overall) and forward Charmin Smith (sixth round, 23rd overall).
	shares the same blue, silver and green team colors as the Minnesota Timberwolves.	2000 APR, 25	Selected eight players in the 2000 WNBA Draft: Tulane
1999	willinesota fillibetwoives.	AFR. 25	guard Grace Daley (first round, fifth overall), Louisiana fech guard Betty Lennox (first round, sixth overall), UCLA forward Maylana Martin (first round, 10th overall), Rice
APR. 2	The Minnesota Lynx Blue Ribbon Committee, the Lynx' goodwill ambassadors, announced that the Allina Foundation and the Minnesota Department of Health's Breast and Cervical Cancer Control program would be the recipients of the team's fundraising efforts for breast cancer research.		forward Maylana Martin (first round, 10th overall), Rice guard Maylana Martin (first round, 10th overall), Rice guard Marla Brumfield (second round, 22nd overall), lexas Tech forward Keitha Dickerson (second round, 24th overall), Oklahoma forward Phylesha Whaley (third round, 38th overall), St. Joseph's center Jana Lichnerova (fourth round, 54th overall) and Columbus Quest forward Shanele
APR. 6	Selected four players in the 1999 WNBA Expansion Draft: forward Brandy Reed (Phoenix Mercury), guard Kim		Stires (fourth round, 56th overall).
	forward Brandy Reed (Phoenix Mercury), guard Kim Williams (Utah Starzz), forward Octavia Blue (Los Angeles Sparks) and forward Adia Barnes (Sacramento Monarchs).	MAY 6	The Lynx host the Second Annual Allina Hospitals & Clinics/ Minnesota Lynx "Great Basketball Dribble" in support of Sears WNBA Breast Health Awareness in downtown Minneapolis.
APR. 11	Minnesota Lynx players Kristin Folkl and Kim Williams , along with Lynx broadcast members Lea B. Olsen and Michele Tadoya , unveil the team's home and away jerseys at the Minnesota Timberwolves game against the Detroit Pistons. Single-game and exhibition game tickets go on sale. The Lynx	JUNE 19	Forward Katie Smith is named the WNBA Player of the Week for games played June 12-18. She led the Lynx to a 2-1 record and averaged 22.7 ppg and 3.7 ppg in 38.0 mpg. Smith becomes the first player in team history to garner WNBA Player of the Week honors.
	announced broadcast teams and television schedules. Locally, Midwest Sports Channel will broadcast six games, while ESPN and Lifetime will each nationally broadcast one game. The MSC broadcast team is comprised of Lea B. Olsen and Michele Tafoya . KFAN-AM 1130 will be the radio home for all Lynx games, with Sean Grande serving as the team's broadcaster.	JULY 12	Guard Betty Lennox and forward Katie Smith are named to the Western Conference team for the 2000 WNBA All-Star Game on July 17 at America West Arena in Phoenix. Lennox is the only rookie chosen to play in the game.
MAY 3	The WNBA allocated forward Katie Smith to Minnesota.	JULY 17	Forward Katie Smith started (due to an injury to Cynthia Cooper) and played 18 minutes in the 2000 WNBA All-Star Game at America West Arena in Phoenix. Smith (two
MAY 4	Selected five players in the 1999 WNBA Draft: Columbus Quest guard Tonya Edwards (first round, seventh overall), WNBL forward Trisha Fallon (second round, 19th overall), Columbus Quest for-		assists, two steals) became the first player in team history to start an All-Star Game. Guard Betty Lennox , the game's only rookie, scored three points and grabbed five rebounds
	ward Andrea Lloyd Curry (third round, 31st overall), Columbus Quest guard Sonja Tate (fourth round, 43rd overall) and Columbus Quest forward Angie Potthoff (fourth round, 49th overall).	JULY 29	in 13 minutes off the bench. Forward Katie Smith sank a three-pointer with 7:21 left in the first half at Washington, setting a WNBA single-season record
MAY 10-11	Open team tryouts are held at Concordia University with more than 180 participants.		Forward Katie Smith sank a three-pointer with 7:21 left in the first half at Washington, setting a WNBA single-season record for three-point field goals. She eclipsed New York forward Crystal Robinson's previous record of 76 three-pointers set in 1999. Smith finished the season with 88 three-point field goals. Head
MAY 14	Training camp opens at the 98th Street Northwest Athletic Club.		coach Brian Agler earned his 100th professional victory with the 87-85 win.Agler became the first coach to record 100 reg- ular-season wins in U.S. women's professional basketball history.
JUNE 4	The Lynx host the team's first WNBA contest as they play the Orlando Miracle in a preseason game at the Midwest Wireless Civic Center in Mankato, Minn. Orlando wins 80-76.		He posted a 72-18 record in two-plus seasons with the ABLS Columbus Quest (1996-97 - 1998-99).
JUNE 5	Allina Hospitals & Clinics and the Minnesota Lynx hold the first "Great Basketball Dribble." The event is a walk/dribble fundraiser through downtown Minneapolis with	AUG. 11	Guard Betty Lennox is named the 2000 WNBA Rookie of the Year after receiving 59 of a possible 62 votes from a panel of sports writers and broadcasters. Lennox led all rookies with 16.9 ppg and topped the Lynx with 5.6 rpg.

proceeds benefiting breast cancer research in Minnesota.

JUNE 12 The Lynx opened the 1999 WNBA regular season with a 68-51 victory over the Detroit Shock at Target Center.
Guard Tonya Edwards scored the franchise's first points as 12,122 fans attended the first regular-season Lynx game.

2001		2002	
APR. 20	Selected five players in the 2001 WNBA Draft: Connecticut for- ward Svetlana Abrosimova (first round, seventh overall), The Master's College guard Erin Buescher (second round, 23rd overall), Tulane center Janell Burse (second round, 28th over- all), Horida guard Tombi Bell (third round, 39th overall) and lowa State guard Megan Taylor (fourth round, 55th overall).	APR. 19	Sele forw Line gua Min
MAY 5		IVIAY 28	goa
mai J	Allina Hospitals & Clinics and the Minnesota Lynx teamed up for the Third Annual "Great Basketball Dribble" to raise money for breast cancer research in the state of Minnesota. The Lynx garnered the highest enrollment in three years for the event with over 2,000 registrations.	JUNE 4	Gua Sea the
MAY 31	Minnesota defeated Portland 82-65 at the Rose Garden for the team's third consecutive opening night victory.	JUNE 21	Fon
	Forward Katie Smith scored 31 points and became the 26th WNBA player to score 1,000 career points.	JUNE 27	Gua 14t
JUNE 2	The Phoenix Mercury handed the Lynx their first loss in a home opener, 89-80.	JUNE 29	Forward WNI
JUNE 4	Forward Katie Smith is named WNBA Player of the Week for the week of May 28 - June 3. She averaged a league-best 26.5 ppg, while shooting 82.0% (9-for-11) from three-point range.	JULY 10	Gua
JUNE 17	Forward Katie Smith joins Cynthia Cooper as the only players in WNBA history to reach the 40-point plateau in a game. She tallies 40 points at Detroit in a 71-63 Lynx victory. Smith's 40 points represent 56.3% of the Lynx' offense, the highest single-game ratio in league history.		mar sive Wes July
JULY 8	Forward Katie Smith sets a WNBA single-game scoring record with a 46-point outburst at Los Angeles. Smith broke Cynthia Cooper's previous single-game record of 44 points. Smith finished the game 18-for-19 from the free throw line, second-best in leading bitters. The Jury lett by the Script 100 bit progressing and 100 bit progressing the state of the Script 100 bits progressing the S	JULY 12	Gua Utal in U
	ished the game 18-for-19 from the free throw line, second-best in league history. The Lynx lost to the Sparks 100-95 in over- time. The contest is the highest scoring game of the 2001 WNBA season and the third-highest combined total in league history.	JULY 13	Fon pas sho
JULY 11	Forward Katie Smith is named to the Western Conference team for the 2001 WNBA All-Star Game on July 16 in Orlando, her second consecutive all-star selection.	JULY 15	Gua 200 D.C.
AUG. 1	Forward Katia Smith scored the 3 000th point of her	JULY 16	Reli ing hea
	professional career (ABL/WNBA) in a 68-63 victory at Phoenix. Smith joined Utah forward Natalie Williams as only the second player in U.S. women's professional basketball history to eclipse 3,000 points. Smith scored 1,433 points as a member of the ABL's Columbus Quest.	JULY 29	Forv
AUG. 5	Forward Svetlana Abrosimova broke the Lynx franchise singlegame rebound record with 15 rebounds versus Sacramento. Abrosimova topped Brandy Reed's previous team high of 13.	JULY 31	Wit reco
AUG. 8	Forwards Svetlana Abrosimova (12 points, 10 rebounds) and Katie Smith (27 points, 10 rebounds) each record a double-double at Portland. It marked the first time in team history that two players achieved a double-double in the same game.	AUG. 2	Pho Pho hist sett
AUG. 11	Forward Katie Smith scored 22 points at Seattle to break the WNBA single-season scoring record. Her 697 points eclipsed Cynthia Cooper's previous record of 686 points set in 1999.	AUG. 11	Gua ecli _j Ann
AUG. 13	Forward Katie Smith scored 29 points at Houston and ended the year with a league-best 23.1 ppg. Smith set seven single-season league records: most points (739), highest scoring average (23.1 ppg), free throws made (246), free throws attempted (275), three-point field goals attempted (240), minutes played (1,234) and minutes per game (38.6 mpg).		Park Lynx for k
		AUG. 13	Fon Hou club
AUG. 30	Forward Katie Smith is selected to the 2001 All-WNBA First Team. Smith received 280 points (second only to league MVP Lisa Leslie) by the media voting panel.	AUG. 31	Gua
NOV. 13	The Lynx are one of eight teams to participate in the inaugural WNBA Draft Lottery to determine the top three picks in the 2002 WNBA Draft. The Lynx retain the sixth overall selection in the draft. The team had 24 chances out of 1,000 (2.4%) to receive the first pick.	SEPT. 25	Gua 9-0 Wor Kris Aus

1		2002	
20	Selected five players in the 2001 WNBA Draft: Connecticut forward Svetlana Abrosimova (first round, seventh overall), The Master's College guard Erin Buescher (second round, 23rd overall), Tulane center Janel Burse (second round, 28th overall), Bonda guard Tombi Bell (third round, 39th overall) and	APR. 19	Selected three players in the 2002 WNBA Draft: Connecticut forward Tamika Williams (first round, sixth overall), lowa guard Lindsey Meder (third round, 38th overall) and Old Dominion guard Shárron Francis (fourth round, 54th overall).
	lowa State guard Megan Taylor (fourth round, 55th overall).	MAY 28	Minnesota tied a WNBA single-game record for fewest field goal attempts with 36 at Miami.
,	Allina Hospitals & Clinics and the Minnesota Lynx teamed up for the Third Annual "Great Basketball Dribble" to raise money for breast cancer research in the state of Minnesota. The Lynx garnered the highest enrollment in three years for the event with over 2,000 registrations.	JUNE 4	Guard Katie Smith sank three three-point field goals at Seattle and passed Cynthia Cooper (232) into first place o the WNBA's career leaderboard for three-pointers made.
31	Minnesota defeated Portland 82-65 at the Rose Garden for the team's third consecutive opening night victory.	JUNE 21	Forward Svetlana Abrosimova scored 10 points at Los Angeles becoming the third Lynx player to eclipse 500 career points.
	Forward Katie Smith scored 31 points and became the 26th WNBA player to score 1,000 career points.	JUNE 27	Guard Katie Smith was named to USA Basketball's roster for the 14th FIBA World Championships (Sept. 14-25) in Nanjing, China.
2	The Phoenix Mercury handed the Lynx their first loss in a home opener, 89-80.	JUNE 29	Forward Tamika Williams set a franchise single-game record with 10 offensive rebounds at Phoenix. She also equaled a WNBA mark by grabbing eight offensive boards in a half (second).
4 17	Forward Katie Smith is named WNBA Player of the Week for the week of May 28 - June 3. She averaged a league-best 26.5 ppg, while shooting 82.0% (9-for-11) from three-point range. Forward Katie Smith joins Cynthia Cooper as the only	JULY 10	Guard Katie Smith scored 21 points against Portland, becoming the ninth player in WNBA history to crack the 2,000-point plateau. Forward Tamika Williams broke the club single-season mark of 55 offensive boards (Brandy Reed, 1999) with an offen
	players in WNBA history to reach the 40-point plateau in a game. She tallies 40 points at Detroit in a 71-63 Lynx victory. Smith's 40 points represent 56.3% of the Lynx' offense, the highest single-game ratio in league history.		sive rebound vs. Portland. Guard Katie Smith was named to the Western Conference team for the 2002 WNBA All-Star Game on July 15 at the MCI Center in Washington, D.C.
8	Forward Katie Smith sets a WNBA single-game scoring record with a 46-point outburst at Los Angeles. Smith broke Cynthia Cooper's previous single-game record of 44 points. Smith fin-	JULY 12	Guard Katie Smith scored 27 points at Detroit and surpassed Utah's Natalie Williams (3,461) atop the list of leading scorers in U.S. women's professional basketball history (ABL/WNBA).
	Cooper's previous single-game record of 44 points. Smith fin- ished the game 18-for-19 from the free throw line, second-best in league history. The Lyrx lost to the Sparks 100-95 in over- time. The contest is the highest scoring game of the 2001 WNBA season and the third-highest combined total in league history.	JULY 13	Forward Lynn Pride blocked two shots at Charlotte and supassed Kristin Folkl as the franchise's all-time blocked shots leader (35).
11	Forward Katie Smith is named to the Western Conference team for the 2001 WNBA All-Star Game on July 16 in Orlando, her second consecutive all-star selection.	JULY 15	Guard Katie Smith scored four points in 11 minutes at the 2002 WNBA All-Star Game at the MCI Center in Washington, D.C., Smith's third consecutive All-Star Game appearance.
1	Forward Katie Smith scored the 3,000th point of her professional career (ABL/WNBA) in a 68-63 victory at Phoenix. Smith joined Utah forward Natalie Williams as	JULY 16	Relieved Brian Agter of his head coaching duties, while retaining him as general manager. Promoted Heidi VanDerveer to head coach for the remainder of the 2002 WNBA season.
	only the second player in U.S. women's professional basketball history to eclipse 3,000 points. Smith scored 1,433 points as a member of the ABL's Columbus Quest.	JULY 29	Forward Tamika Williams grabbed seven rebounds at Phoenix, surpassing Betty Lennox' single-season mark of 178 (2000).
5	Forward Svetlana Abrosimova broke the Lynx franchise single- game rebound record with 15 rebounds versus Sacramento. Abrosimova topped Brandy Reed's previous team high of 13.	JULY 31	With a loss at Seattle (75-63), the Lynx dropped a club- record 12 consecutive games away from Target Center, the fourth-longest road losing streak in league history.
8	Forwards Svettana Abrosimova (12 points, 10 rebounds) and Katic Smith (27 points, 10 rebounds) each record a double-double at Portland. It marked the first time in team history that two players achieved a double-double in the same game.	AUG. 2	Guard Katie Smith set a franchise single-game field goal percentage record with her 9-for-10 effort (90.0%) vs. Phoenix. Minnesotals 75-51 win (24 points) against Phoenix equaled the largest margin of victory in club history. The Lynx shot 65.5% (19-for-29) in the second half setting the team record for the best-shooting half.
11	Forward Katie Smith scored 22 points at Seattle to break the WNBA single-season scoring record. Her 697 points eclipsed Cynthia Cooper's previous record of 686 points set in 1999.	AUG. 11	Guard Katie Smith played 35 minutes vs. Los Angeles and eclipsed the 4,500-minute mark in her WNBA career. The Fourth Annual Minnesota Lynx "Great Basketball Dribble" presented by
13	Forward Katie Smith scored 29 points at Houston and ended the year with a league-best 23.1 ppg. Smith set seven single-season league records: most points (739), highest scoring average (23.1 ppg), free throws made (246), free throws attempted (275), three-point field goals attempted (240), minutes played (1,234) and minutes per game (38.6 mpg).		Park Nicollet Jane Brattain Breast Center was held prior to the Lym' game against Los Angeles. The 2002 GBD raised \$15,000 for breast cancer research in the state of Minnesota.
30		AUG. 13	Forward Tamika Williams grabbed six defensive rebounds in Houston, surpassing Svetlana Abrosimova's single-season club record of 131 set in 2001.
30	Forward Katie Smith is selected to the 2001 All-WNBA First Team. Smith received 280 points (second only to league MVP Lisa Leslie) by the media voting panel.	AUG. 31	Guard Katie Smith is selected to the 2002 All-WNBA Second Team, her third consecutive all-league honor.
13	The Lynx are one of eight teams to participate in the inaugural WNBA Draft Lottery to determine the top three picks in the 2002 WNBA Draft. The Lynx retain the sixth overall selection in the draft. The team had 24 chances out of 1,000 (2.4%) to receive the first pick.	SEPT. 25	Guard Katie Smith helped the United States finish with a 9-0 record and win the gold medal at the 14th FIBA Women's World Championships in Nanjing, China, Guard Kristi Harrower won a bronze medal as a member of the Australian team at the World Championships.

Guard **Betty Lennox** and forward **Katie Smith** are selected to the 2000 All-WNBA Second Team. Smith led Minnesota with 20.2 ppg, becoming only the fourth WNBA player to average 20-plus points in a season, and Lennox averaged 16.9 ppg.



EXPECT GREAT

INFORMATION

- SCHEDULE
- ▼ TABLE OF CONTENTS
- **7** 2010 ROSTER

PLAYERS

- NICKY **ANOSIKE**
- SEIMONE AUGUSTUS
- REBEKKAH **Brunson**
- PQUANITRA

 HOLLINGSWORTH
- CHARDE **HOUSTON**
- MAMCHÉTOU **MAÏGA-BA**
- **▼** GABRIELA **MARGINEAN**
- NÚRIA MARTÍNEZ
- RASHANDA McCANTS
- LINDSAY WHALEN
- CANDICE **WIGGINS**
- MONICA WRIGHT
- FREE AGENTS

<u>SECTIONS</u>

- ADMINISTRATION
- MEDIA
- **7** 2009 RECAP
- **►** HISTORY
- RECORDS
- **PLAYOFFS**
- PRESEASON
- OPPONENTS

COMMUNITY

- **WNBA**

. -

APR. 25 Selected three players in the 2003 WNBA Draft: Georgia guard Teresa Edwards (second round, 14th overall), New Mexico center Jordan Adams (second round, 18th overall) and Drake center Carla Bennett (third round, 29th overall); hired Carolyn Jenkins as an assistant coach.

JUNE 1 Minnesota posted its first-ever win over Houston with a

Hired Suzie McConnell Serio as head coach.

Selected forward Sheri Sam (Miami Sol) in the 2003

68-64 overtime triumph, ending a 13-game drought.

FEB. 21 Named Nancy Darsch assistant coach.

JAN. 21

- JUNE 10 Guard Katie Smith connected on a three-pointer with 3:43 to play in the first half at Los Angeles was the 300th of her WNBA career, making her the first player in league history to reach that milestone.
- JUNE 14 Guard Katie Smith matched league records for three-pointers made in a game (seven) and a half (five, first half) at Seattle.
- JUNE 27 Guard Katie Smith recorded the 500th three-pointer of her U.S. professional career (ABL/WNBA) vs. Phoenix.
- JULY 1 Guard Katie Smith scored the 2,500th point of her WNBA career (in her 139th game) at Houston, the seventh player in league history to reach that plateau, only Cynthia Cooper (117 games) achieved 2,500 points faster.
- JULY 2 Guard Katie Smith was named to the Western Conference team for the 2003 WNBA All-Star Game on July 12 at Madison Square Garden in New York, her fourth consecutive selection.
- JULY 12 Guard Katie Smith played in her fourth straight WNBA All-Star Game in New York City, scoring two points in 15 minutes.
- JULY 16 Guard Katie Smith moved past Cynthia Cooper (2,601 points) into fifth place on the WNBA's all-time scoring chart ys. San Antonio.
- JULY 20 The Fifth Annual Minnesota Lynx "Great Basketball Dribble" was held following the Lynx' game against Seattle Storm. The 2003 GBD raised \$15,000 for breast cancer research in the state of Minnesota. In five years, the Lynx have helped raise over \$500 000 for breast cancer research
- JULY 25 The Lynx set a franchise record for largest winning margin with an 81-54 triumph over San Antonio at Target Center.
- JULY 26 Guard Katie Smith became the first player in league history to reach the 350 career trey mark at Indiana.
- AUG. 2 Guard Katie Smith hit a game-winning basket with no time remaining vs. Seattle, marking just the third time in franchise history that the Lynx have won a game in the final five seconds – and the first at Target Center.
- AUG. 4 Guard Katie Smith went 0-for-2 from three-point range vs. Phoenix, snapping her WNBA-record string of 32 consecutive games with a made trey (dating to July 29, 2003 at Phoenix).
- AUG. 4 With a win over Phoenix, Minnesota recorded their club-record seventh straight victory at Target Center. The 11 home wins overall is the best single-season total in franchise history. Minnesota compiled 8-8 records in both 1999 and 2000.
- AUG. 4 The Lynx made all 20 of their free-throw attempts (including 18-for-18 in the second half) vs. Phoenix, equaling the fourth-highest single-game total without a miss in WNBA history.
- AUG. 9 Minnesota established a franchise record by winning its 16th game of the season at Sacramento (77-73).
- AUG. 14 Forward Sheri Sam became the 25th player in league history to score 2,000 points in her WNBA career (vs. Los Angeles).

- AUG. 20 With a 69-66 win at Phoenix, Minnesota clinched its firstever playoff berth. The Lynx also recorded their 18th victory of the season, the most wins in club history.
- AUG. 23 Forward Tamika Williams finished the regular season shooting 66.8%, a WNBA single-season record for FG percentage.
- AUG. 28 Minnesota won its first-ever WNBA Playoff game with a 74-72 win against the L.A. Sparks at Target Center. Tamika Williams' steal and layup with 74 seconds remaining capped a monumental rally for the Lynx. The Lynx set a WNBA Playoff record for largest comeback after trailing by as many as 21 points.
- SEPT. 1 Minnesota falls to Los Angeles 74-64 at STAPLES Center and drops its best-of-three first-round playoff series to the Sparks (1-2).

200

- APR. 17 Selected five players in the 2004 WNBA Draft: Kansas State forward Nicole Ohide (first round, sixth overall), Florida center Vanessa Hayden (first round, seventh overall), Tennessee guard Tasha Butts (second round, 20th overall), Boston College guard Amber Jacobs (third round, 33rd overall) and West Virginia guard Kate Bulger (third round, 38th overall).
- JUNE 5 Forward **Tamika Williams** shot a perfect 7-for-7 from the field in a 76-68 victory over the Phoenix Mercury, setting a franchise single-game record for most field goals with out a miss (one shy of the WNBA mark).
- JUNE 11 Guard Katie Smith became the fastest player to reach 3,000 career points (167 games) with 14:13 left in the first half of a 69-55 loss at Los Angeles.
- JULY 3 Guard Katie Smith, the WNBA's career leader in three-pointers made and attempted, drilled her 400th three-pointer with 15:33 left in the second half of a 78-70 win over Detroit.
- JULY 9 Set a franchise record with the biggest regular-season comeback (down 20 with 6:30 remaining) in team history against Phoenix, winning the game 61-59 at Target Center.
- JULY 14 Defeated the Connecticut Sun 66-63 in front of a franchise-record crowd of 16.227 at Target Center.
- JULY 15 Center Nicole Ohlde blocked three shots against New York to bring her season total to 30 on the season and breaking the franchise single-season record set by Erin Buescher in 2001.
- JULY 22 Defeated the Connecticut Sun 68-52 at the Mohegan Sun Arena, setting a club record with their sixth consecutive win.
- SEPT. 10 Defeated the Seattle Storm 64-61 in the regular-season home finale at Target Center, finishing the season with an 11-6 home record, tying the team record for most home wins in a season.
- SEPT. 7 Defeated Los Angeles at STAPLES Center 78-66 to clinch a second consecutive WNBA playoffs berth and tie a team record with 18 regular season victories. The win also tied a
- SEPT. 19 Lost to Sacramento in the regular season finale 72-63, but secured the No. 3 seed in the Western Conference Playoffs due to holding the tie-breaker advantage over the Monarchs.

franchise record for single-season road victories.

2005

- APR. 16 Selected three players in the 2005 WNBA Draft: UC-Santa Barbara floward Kirtsten Mann (first nund, 11th overall), Notre Dame floward Jacquelline Batteast (second round, 17th overall) and Alabama guard Monique Bivins (third round, 37th overall).
- MAY 29 Lost to Sacramento in what was the 100th regularseason home game in franchise history.
- JUNE 3 Lost to Washington in what was the 100th regular-season road game in franchise history. In the game, the Lynx tied a franchise record as five players reached double-figures in scoring (Katie Smith-20, Stacey Lovelace-13, Svetlana Abrosimova-11, Nicole Ohlde-11, Vanessa Hayden-10).

- JUNE 4 Center Vanessa Hayden blocked six shots in a win over Charlotte, a franchise record.
- JULY 9 Guard Katie Smith played in her fifth straight WNBA All-Star Game in Uncasville, Conn., scoring 16 points on 4-of-9 shooting.
- JULY 13 Guard Katie Smith scored the 5,000-point of her career, becoming the first player in the history of United States women's professional basketball to reach the plateau.
- JULY 17 Center Vanessa Hayden broke Nicole Ohlde's franchise single-season block record with her 46th block of the season. Hayden finished the season with 68.
- AUG. 7 Defeated Los Angeles 76-72 for the 100th regular-season win in franchise history.
- AUG. 9 Head Coach Suzie McConnell Serio won career game 49, moving past Brian Agler for the most coaching victories in franchise history.
- AUG. 16 Head Coach Suzie McConnell Serio became the 11th coach in league history to reach the 50-career win plateau as the Lynx defeated Houston.

2006

HISTORIC DATES

- MAY 19 The Lynx opened the 2006 season with a 69-81 home loss to Connecticut. Seimone Augustus scored a teamhigh 21 points in her regular season debut and center Vanessa Hayden recorded her 100th career block.
- MAY 31 Minnesota scored a league-record 114 points in its first win of the 2006 WINBA campaign, defeating the Los Angeles Sparks by 43 points at Target Center. The final point spread ties the second-largest margin of victory in league history. They also set the WINBA record for points in a quarter with a 33-point explosion in the third and tied the league record for three-pointers made with 15. Seimone Augustus led a team-record six Lynx players in double-figures with 26 points.
- JUNE 5 Guard Seimone Augustus was named WNBA Player of the Week for games played May 29-June 4. She averaged 25.7 ppg. for the week in leading the Lynx to a 2-1 record.
- June 11 The Lynx defeated Houston 75-62 for their third consecutive home win of the season. Their 13-point margin of victory was Minnesota's biggest win vs. the Comets. Forward Adrian Williams scored her 1500th career point.
- JUNE 14 Guard Seimone Augustus scored a career-high 32 points as the Lynx beat the Phoenix Mercury 94-82 at Target Center. The 94-point output is the second highest in team history.
- JUNE 28 Guard Svetlana Abrosimova played in the 150th game of her career in a 78-81 loss at Phoenix.
- JULY 8 Guard Seimone Augustus was named to the Western Conference team for the 2006 All-Star Game at Madison Square Garden.
- JULY 9 In their last game before the All-Star Break, the Lynx rallied to beat the San Antonio Silver Stars 85-80 at home. The second-largest regular-season comeback in team history. Forward Tamika Williams reached 150 games for her career.
- JULY 12 Guard Seimone Augustus scored a team-high 16 points (7-11 FG) for the Western Conference in the 2006 WhBA All-Star Game at Madison Square Garden. Augustus is the fourth Lynx player to appear in the contest. The East won 98-82.
- JULY 16 Forward Nicole Ohlde grabbed her 500th career rebound in a 78-90 home loss to the Los Angeles Sparks.
- JULY 19 Guard Amber Jacobs scored a career-high 24 points on perfect shooting from the field (7-7) and the free-throw line (7-7) to lead the Lynx over the Chicago Sky 90-82. The Lynx annual Kid's Day game was the second-highest attendance in franchise history (14,793).
- JULY 22 Guard Seimone Augustus scored her 500th point in a loss to Sacramento. She became the second-fastest player in WNBA history to reach the mark (23 games). Cynthia Cooper took 22 games in 2001.

- JULY 25 Forward Nicole Ohlde scored her 1000th career point and center Vanessa Hayden tallied her 500th career point in a 70-62 win at Charlotte. The win was also Carolyn Jenkins' first as a head coach.
- AUG. 8 Forward Nicole Ohlde reached 100 games for her career in a 99-68 loss at Phoenix.
- AUG. 10

 Guard Seimone Augustus scored 31 points in a 74-66 loss at Sacramento. It was the sixth time Augustus tallied 30+ points on the season, breaking Katle Smith's club record of Six is 2011.
- AUG. 13

 In the final regular season game, guard Seimone
 Augustus scored 11 points, bringing her season total to
 744 and setting a new club record for points in a sea
 son. The previous high mark was set by Katle Smith who
 scored 739 points in 2001.
- AUG. 20 Seimone Augustus named 2006 WNBA Rookie of the Year with 34 of a possible 56 votes from a national panel of sportswriters and broadcasters to win the award and become the second Lynx player to garner the honor.
- DEC. 13 Hired Don Zierden as fifth head coach in Lynx history. Ed Prohofsky and Teresa Edwards hired as assistant coaches.

2007

- JAN. 8 Selected forward Tangela Smith (Charlotte Sting) in the 2007 WNBA Dispersal Draft.
- JAN. 12 Guard Tynesha Lewis retires.
- MAR. 6 Guard Seimone Augustus selected as a member of the 2007-08 USA Women's Senior National Team.
- APR. 5 Selected four players in the 2007 WNBA Draft: UCLA guard Noelle Quinn (1st round, 4th overall), USC guard Eshaya Murphy (2nd round, 15th overall), Stanford center Brooke Smith, (2nd round, 23rd overall) and Boston College forward Kathrin Ress (2nd round, 24th overall)
- APR. 5 Acquired Duke guard Lindsey Harding, the first-overall selection in the 2007 WNBA Draft, from the Phoenix Mercury in exchange for forward Tangela Smith.
- JUNE 3 The Lynx suffer a 78-72 loss at the Chicago Sky. It was Minnesota's 10th consecutive loss, a franchise-record losing streak that dates back to Aug. 8, 2006.
- JUNE 8 Guard Seimone Augustus set a WNBA record for field-goal accuracy when she made all 11 of her shots for 28 points in a 90-87 loss at the Los Angeles Sparks.
- JUNE 9 Minnesota falls, 90-76, at the Seattle Storm to fall to 1-9, which is the worst start to a season in franchise history.
- UNE 16 Seimone Augustus becomes the second-fastest player in WNBA history to record 1,000 career points in an 83-58 win over Los Angeles. The feat was accomplished in 46 games, one more than Cynthia Cooper.
- JULY 9 Guard Seimone Augustus was named to the Western Conference team for the 2007 WNBA All-Star Game at Verizon Center in Washington, D.C.
- JULY 25 Lynx drop a 103-79 loss to the Phoenix Mercury at Target Center to match a franchise record 10th straight loss.
- AUG. 16 The Lynx made a season-high 13 three-pointers against the Detroit Shock, including a WNBA-record-setting 7-for-7 effort in the first quarter.
- 6. 19 Noelle Quinn handed out a franchise-record 14 assists as the Lynx closed out 2007 with an 81-55 victory over the San Antonio Silver Stars. With her 14 assists, Quinn also tied the franchise record for assists in a season (148), which was held by Teresa Edwards (2003). With her 14 points, Seimone Augustus closed out the season with a Lynx-record 769 points, which was also the second-highest mark in league history (Diana Taurasi, 860, 2006).



EXPECT GREAT

INFORMATION

- **SCHEDULE**
- TABLE OF CONTENTS
- **2010 ROSTER**

PLAYERS

- NICKY **ANOSIKE**
- SEIMONE **AUGUSTUS**
- REBEKKAH **BRUNSON**
- **P** QUANITRA HOLLINGSWORTH
- CHARDE **HOUSTON**
- ▼ HAMCHÉTOU MAÏGA-BA
- V GABRIELA **MARGINEAN**
- NÚRIA **MARTÍNEZ**
- ▼ RASHANDA McCANTS
- LINDSAY WHALEN
- CANDICE WIGGINS
- MONICA WRIGHT
- FREE **AGENTS**

SECTIONS

- ADMINISTRATION
- **MEDIA**
- **7** 2009 RECAP
- **F** RECORDS
- **PLAYOFFS**
- PRESEASON
- **POPPONENTS**

COMMUNITY

- **WNBA**

HISTORIC DATES

2008 JAN. 2	Hired Julie Plank as assistant coach.	SEPT. 3	Nicky Anosike tallies a franchise record-tying 15 re bounds in a 103-96 loss in Phoenix.
FEB. 7	Hired Jennifer Gillom as assistant coach.	SEPT. 12	Minnesota ended its most successful season in four
FEB. 19	Signed free-agent guard Anna DeForge .	0222	years with a 96-70 defeat of the Washington Mystics. The 16-18 finish represents a six-win improvement over last season's squad.
APR. 9	Selected guard Candice Wiggins (1st round, 3rd overall), center Nicky Anosike (2nd round, 16th overall) and forward	NOV. 18	Named Jim Petersen Assistant Coach.
	Charde Houston (3rd round, 30th overall) in the 2008 WNBA Draft.	2009	
	WINDA DIGIL.	JAN. 30	Aquired Guard Kelly Miller and Forward LaToya Pringle
MAY 18	The Lynx kicked off their 10th Anniversary Season in win ning fashion, defeating the defending Eastern Conference champion Detroit Shock, 84-70.		from the Phoenix Mercury in exchange for Forward Nicole Ohlde; Traded Center Vanessa Hayden-Johnson to the Los Angeles Sparks in exhange for Forward/Center Christi Thomas; Acquired the number nine and 15 overall picks in
MAY 27	Minnesota exploded for 98 points in a win over Houston, the second-highest scoring output in franchise history. The win was just the third win in Houston in franchise history.		the 2009 WNBA Draft from the Washington Mystics in ex- change for Guard Lindsey Harding , the 20th overall pick in the 2009 WNBA Draft and a second-round pick in the 2010 WNBA Draft.
MAY 29	The Lynx defeated the Chicago Sky 75- 69 to move to 3-0 on the season, the best in franchise history.	APR. 9	Drafted the following players in the 2009 WNBA Draft: Guard Renee Montgomery (1st round, 4th overall), center
MAY 31	USA Basketball named Seimone Augustus to Team USA that competed in the 2008 Summer Olympics in Beijing, China; The Lynx improved to 4-0 with a 94-83 win over the defording MANA shapering Dispanjie.		Quanitra Hollingsworth (1st round, 9th overall), forward Rashanda McCants (2nd round, 15th overall) and guard Emily Fox (3rd round, 30th overall).
	defending WNBA champion Phoenix.	MAY 5	In a three-way deal, traded Noelle Quinn to
JUNE 3	Improved to 5-0 in defeating the expansion Atlanta Dream 85-81.		Los Angeles in exchange for New York's 2010 first round pick and Raffaella Masciadri from the Sparks.
JUNE 24	Anna DeForge became the 14th player in WNBA history to register 300 career three-pointers.	JUNE 3	Announced that Don Zierden has stepped down as head coach and Ed Prohofsky as assistant coach; Named Jen Gillom new head coach.
JUNE 28	Seimone Augustus sat out the first game of her three-year WNBA career vs. San Antonio due to a sprained toe on her right foot.	JUNE 6	In Jennifer Gillom's head coaching debut, the Lynx defeated the Chicago Sky, 102-85 in the team's Home Opener. At the time, the 102 points were the second most in team history.
JULY 9	Candice Wiggins was named the WNBA's Rookie of the Month for June.	JUNE 7	The Lynx hit on a team-record 63 percent of their shots en route to a 96-74 win a over the Indiana Fever at Conseco Fieldhouse. Charde Houston scored a career-
JULY 13	Assistant coach Jennifer Gillom joined the Women's Basketball Hall of Fame.		high 23 points and the Lynx nearly broke a WNBA record with 60 first-half points.
JULY 17	Candice Wiggins tallied a season-high 27 points in a 96-88 loss at Houston. The 27 points also set a Lynx franchise record for individual single-game points off the bench.	JUNE 10	Minnesota improved to 3-0 for the second consecutive year by defeating the Los Angeles Sparks at Target Center, 87-76. Seimone Augustus tallied 30 points and a careerhigh-tying 9 rebounds, while Nicky Anosike nearly posted a rare 5X5 game, recording 16 points, 6 rebounds, 5 assists, 5 blocks and 4 steals.
JULY 24	Minnesota recorded its sixth road victory of the season, de feating the Indiana Fever 84-80. The six road victories mark the highest total since the 2004 season (seven); Nicky	JUNE 13	Head coach Jennifer Gillom inducted into the Women's Basketball Hall of Fame.
	Anosike tallied five steals on the night, upping her season total to 57, breaking the previous franchise single-season record set by Betty Lennox in 2000.	JUNE 15	Seimone Augustus named WNBA Player of the Week.
	record set by Betty Lennox in 2000.		
JULY 27	Olympian Seimone Augustus eclipsed the 2,000-point barrier in the third quarter of a 92-84 overtime loss to Los	JUNE 19	Announced that Seimone Augustus will undergoe season-ending surgery to repair a torn acl in her left knee.
	Angeles on a 15-foot jumper. Augustus needed only 90 games to reach the 2,000-point mark, becoming second	JUNE 29	Candice Wiggins named WNBA Player of the Week.
	fastest in WNBA history (Cynthia Cooper , 90 games) to do so.	JULY 7	Announced that Seimone Augustus underwent succesful surgery to repair a torn acl in her left knee.
AUG. 23	Seimone Augustus captures the Gold Medal as Team USA defeats Australia 92-65 in the Gold Medal game at the 2008 Summer Olympics in Beijing, China. Augustus came off the bench in all eight games of the Olympics, where she totaled 63 points (7.9 ppg), 18 rebounds (2.3 rpg), 11	JULY 20	The WNBA announced that Lynx second-year forwards Nicky Anosike and Charde Houston have been named to the Western Conference All-Star Team.
	totaled 63 points (7.9 ppg), 18 rebounds (2.3 rpg), 11 assists (1.4 apg), and four steals (0.5 spg) in 142 minutes of action (17.8 mpg) for the USA. She shot 27 for 58 from the floor (46.6 percent) and 9 for 11 from the free-throw line (81.8 percent).	JULY 25	In the ninth WNBA All-Star Game, held at Mohegan Sun Arena iin Uncasville, Conn., Lynx players Nicky Anosike and Charde Houston tallied 2 points, 5 rebounds, 3 steals and 16 points, 6 rebounds and 3 steals respectively.

DEC. 8	Named Cheryl Reeve nead coach.
DEC. 14	Selected Rebekkah Brunson in the Dispersal Draft involving former Sacramento Monarhos players.
2010	
JAN. 12	Acquired Lindsay Whalen and the No. 2 overall selection in the 2010 WNBA Draft from Connecticut in exchange for Renee Montgomery and the first overall choice in the 2010 WNBA Draft.
FEB. 9	Re-signed Seimone Augustus to a four-year contract.
FEB. 17	Signed free-agent forward Hamchetou Maiga-Ba.
MAR. 3	Lynx guards Lindsay Whalen and Candice Wiggins added to 2010-12 USA Basketball Women's National Team
Ros	ter.
APR. 8	Drafted the following players in the 2010 WNBA Draft: Guard Monica Wright (1st Round, 2nd Overall) and For ward Gabriela Marginean (3rd Round, 26th Overall); Drafted Nebraska's Kelsey Griffin (3rd Overall); then traded her to Connecticut in exchange for 2011 First and Second Round picks.
APR. 25	Announced that Seimone Augustus would be out indefi nitely after unergoing surgery to remove benign fibroids; Announced Candice Wiggins would be out approximatel four weeks because of a small meniscus tear in her right knee.
APR. 28	Formally introduced Lindsay Whalen to the media via a press conference held at Target Center.



RECORDS

2010 Minnesota Lynx Media Guide





SCHEDULE TABLE OF CONTENTS 2010 ROSTER PLAYERS ADMINISTRATION MEDIA 2009 RECAP HISTORY RECORDS PLAYOFFS PRESEASON OPPONENTS WNBA COMMUNITY



- SCHEDULE
- ▼ TABLE OF CONTENTS
- **7** 2010 ROSTER

PLAYERS

- NICKY **ANOSIKE**
- SEIMONE **AUGUSTUS**
- REBEKKAH **Brunson**
- QUANITRA **HOLLINGSWORTH**
- CHARDE **HOUSTON**
- MAÏGA-BA
- **▼** GABRIELA **MARGINEAN**
- NÚRIA **MARTÍNEZ**
- RASHANDA McCANTS
- LINDSAY WHALEN
- CANDICE WIGGINS
- MONICA WRIGHT
- FREE **AGENTS**

SECTIONS

- ADMINISTRATION
- MEDIA
- **7** 2009 RECAP
- HISTORY
- **▼** RECORD
- **PLAYOFFS**
- **PRESEASON**
- POPPONENTS

COMMUNITY

- 92
- **WNBA**

INDIVIDUAL RECORDS

MOST POINTS

Season:	769	Seimone Augustus	2007
Game:	46	Katie Smith	@ Los Angeles, 7/8/01 (OT)
Half:	29	Katie Smith	vs. Los Angeles (2nd), 6/3/00
Quarter:	17	Seimone Augustus	@ New York (3rd), 7/30/06
Overtime:	7	Most recently: Katie Smith	@ Seattle, 6/15/05

MOST FIELD GOALS MADE

Season:	296	Seimone Augustus	2007
Game:	16	Seimone Augustus	@ Sacramento, 7/29/07
Half:	9	Seimone Augustus	vs. Seattle (2nd), 6/14/06;
		Seimone Augustus	@ Sacramento (2nd), 7/29/07
Quarter:	7	Svetlana Abrosimova	vs. Seattle (3rd), 8/7/07
Overtime:	3	Katie Smith	@ Los Angeles, 7/8/01;
		Renee Montgomery	vs. Washington, 7/7/09

6/6/09 to 6/7/09

MOST CONSECUTIVE FIELD GOALS MADE

13 Charde Houston

MOST FIELD GOALS ATTEMPTED

Season:	620	Seimone Augustus	2006
Game:	28	Seimone Augustus	vs. New York, 6/24/06
Half:	17	Brandy Reed	@ Phoenix (2nd), 7/29/99;
		Seimone Augustus	@ New York (2nd), 7/30/06
Quarter:	10	Most recently: Seimone Augustus	@ Houston (3rd), 7/12/07
Overtime:	6	Betty Lennox	vs. Utah, 5/25/02;
		Svetlana Abrosimova	vs. Detroit, 8/23/03

HIGHEST FIELD-GOAL PERCENTAGE

Season:	.668	(129-193) Tamika Williams	2003
Game:	1.000	(11-11) Seimone Augustus	@ Los Angeles, 6/8/07
Half:	1.000	(8-8) Seimone Augustus	@ Los Angeles (2nd), 6/8/07;
		(8-8) Charde Houston	@ Indiana (1st), 6/7/09
Quarter:	1.000	(5-5) Most recently: Kelly Miller	vs. Sacramento (1st), 8/28/09

MOST THREE-POINT FIELD GOALS MADE

Season:	88	Katie Smith	2000
Game:	7	Katie Smith	@ Seattle, 6/14/03
Half:	5	Most recently: Anna DeForge	@ Phoenix (2nd), 9/3/08
Quarter:	4	Svetlana Abrosimova	vs. Detroit (1st), 8/16/07;
		Anna DeForge	@ Phoenix (3rd), 9/3/08
Overtime:	1	Most recently: Roneeka Hodges	@ San Antonio (2nd), 9/1/09

MOST CONSECUTIVE THREE-POINT FIELD GOALS MADE

8 Svetlana Abrosimova 6/30/05 to 7/15/05

MOST CONSECUTIVE GAMES WITH A THREE-POINT FIELD GOAL

Katie Smith 7/31/02 to 8/2/03

MOST THREE-POINT FIELD GOALS ATTEMPTED

Season:	240	Katie Smith	2001
Game:	13	Katie Smith	vs. Los Angeles, 6/3/00;
		Anna DeForge	@ Phoenix, 9/3/08
Half:	9	Most recently: Candice Wiggins	@ Los Angeles (1st), 8/19/09
Quarter:	9	Amber Jacobs	vs. Phoenix (4th), 7/3/07

HIGHEST THREE-POINT FIELD-GOAL PERCENTAGE

Season:	.446	(45-101) Svetlana Abrosimova	2007
Game:	1.000	(5-5) Most recently: Svetlana Abrosimova	vs. Los Angeles, 5/31/06

MOST FREE THROWS MADE

Season:	246	Katie Smith	2001
Game:	18	Katie Smith	@ Los Angeles, 7/8/01 (OT)
Half:	12	Katie Smith	@ Miami (2nd), 6/10/00;
		Seimone Augustus	@ Sacramento (2nd), 8/10/06
Quarter:	9	Seimone Augustus	vs. San Antonio (4th), 7/9/06;
		Candice Wiggins	vs. San Antonio (2nd), 6/8/08
Overtime:	4	Most recently: Candice Wiggins	@ Detroit, 6/20/08

MOST CONSECUTIVE FREE THROWS MADE

38	Katie Smith	6/10/00 to 6/24/0

MOST FREE THROWS ATTEMPTED

Season:	275	Katie Smith	2001
Game:	19	Katie Smith	@ Los Angeles, 7/8/01 (OT)
Half:	14	Katie Smith	@ Miami (2nd), 6/10/00
Quarter:	10	Seimone Augustus	vs. San Antonio (4th), 7/9/06;
		Candice Wiggins	vs. San Antonio (2nd), 6/8/08
Overtime:	4	Most recently: C. Houston/C. Wiggins	vs Washington 7/7/09

HIGHEST FREE-THROW PERCENTAGE

Season:	.899	(98-109) varie Sillini	2004
Game:	1 000	(13-13) Seimone Augustus	@ Sacramento 8/10/06



- **SCHEDULE**
- TABLE OF CONTENTS
- 2010 ROSTER

PLAYERS

- NICKY **ANOSIKE**
- SEIMONE **AUGUSTUS**
- REBEKKAH **Brunson**
- QUANITRA HOLLINGSWORTH
- CHARDE **HOUSTON**
- MAÏGA-BA
- GABRIELA **MARGINEAN**
- NÚRIA **MARTÍNEZ**
- RASHANDA McCANTS
- LINDSAY WHALEN
- CANDICE **WIGGINS**
- MONICA WRIGHT
- FREE **AGENTS**

SECTIONS

- **ADMINISTRATION**
- **MEDIA**
- **2009 RECAP**
- **HISTORY**
- **PLAYOFFS**
- **PRESEASON**
- OPPONENTS :

COMMUNITY

- **WNBA**

INDIVIDUAL RECORDS

MOST REBOUNDS

Season:	231	Nicky Anosike	2008
Game:	16	Nicky Anosike	vs. Indiana, 8/13/09
Half:	10	Adrian Williams	vs. New York (1st), 6/24/06;
		Nicky Anosike	vs. Indiana (2nd), 8/13/09
Quarter:	9	Adrian Williams	vs. New York (2nd), 6/24/06
Overtime:	4	Tamika Williams	vs. Houston, 8/4/06

MOST OFFENSIVE REBOUNDS

Season:	96	Tamika Williams	2002
Game:	10	Tamika Williams	@ Phoenix, 6/23/02
Half:	8	Tamika Williams	@ Phoenix (2nd), 6/23/02
Quarter:	4	Most recently: Quanitra Hollingsworth	@ Sacramento (3rd), 9/13/09
Overtime:	3	Tamika Williams	vs. Houston, 8/4/06

MOST DEFENSIVE REBOUNDS

Season:	153	Nicky Anosike	2008
Game:	13	Svetlana Abrosimova	vs. Sacramento, 8/5/01 (OT);
		Nicky Anosike	vs. Indiana, 8/13/09
Half:	8	Nicky Anosike	vs. Indiana (2nd), 8/13/09
Quarter:	6	Most recently: Charde Houston	@ San Antonio (2nd), 9/1/09
Overtime:	3	Nicole Ohlde	vs. Houston, 6/30/04

MOST ASSISTS

Season:	148	Teresa Edwards	2003;
		Noelle Quinn	2007
Game:	14	Noelle Quinn	vs. San Antonio, 8/19/07
Half:	9	Noelle Quinn	vs. San Antonio (2nd), 8/19/07
Quarter:	6	Noelle Quinn	vs. San Antonio (4th), 8/19/07
Overtime:	2	Most recently: Svetlana Abrosimova	vs. Connecticut, 6/13/07

MOST BLOCKED SHOTS

Season:	68	Vanessa Hayden	2005
Game:	6	Vanessa Hayden	vs. Charlotte, 6/4/05
Half:	4	Most recently: Vanessa Hayden	@ Detroit (2nd), 5/24/06
Quarter:	3	Vanessa Hayden	@ Detroit (4th), 5/24/06;
		Nicky Anosike	vs. Sacramento (1st), 6/12/08
Overtime:	1	Most recently: Roneeka Hodges	vs. Washington, 7/7/09

MOST STEALS

Season:	81	Nicky Anosike	2009
Game:	7	Svetlana Abrosimova	vs. San Antonio, 8/19/07;
		Nicky Anosike	@ Atlanta, 6/30/09
Half:	5	Most recently: Candice Wiggins	@ Atlanta (1st), 6/30/09
Quarter:	4	Nicky Anosike	vs. New York (3rd), 6/24/08
Overtime:	2	Lynn Pride	vs Sacramento 8/5/01

MOST PERSONAL FOULS

ocuson.	121	Micolc Office	2001
Game:	6	Several times	
Half:	6	Most recently: Kristen Mann	vs. Washington (2nd), 7/20/07
Quarter:	5	Most recently: Christi Thomas	vs. Phoenix (4th), 6/27/09
Overtime:	3	Katie Smith	@ Los Angeles, 7/8/01;
		Georgia Schweitzer	@ Seattle, 6/4/02

MOST DISQUALIFICATIONS (6 FOULS)

Season:	6	Tonya Edwards	1999;
		Kathrin Ress	2007

Betty Lennox

MOST TURNOVERS

Season:

Game:	11	Betty Lennox	@ Houston, 8/9/00
Half:	8	Betty Lennox	@ Houston (1st), 8/9/00
Quarter:	4	Most recently: Lindsey Harding	@ Indiana (3rd), 7/24/08
Overtime:	3	Amber Jacobs	vs. Washington, 7/20/07

MOST GAMES PLAYED

leason:	34	Edwards, Sam, Smith, Williams	2003;	
		Edwards, Lovelace, Ohlde, Williams	2004;	
		Harrower, Lovelace, Ohlde, Williams	2005;	
		Abrosimova, Augustus, Jacobs, Ohlde	2006;	
		Abrosimova, Augustus, Mann, Ohlde, Quinn	2007;	
		Anosike, DeForge, Ohlde	2008;	
		Hollingsworth, Houston, McCants, Miller, Montgomery, Wiggins	2009	

MOST GAMES STA	RTED		
Season:	34	Edwards, Smith, Williams	2003
		Edwards, Ohlde	2004
		Harrower, Ohlde	2005
		Augustus, Jacobs, Ohlde	2006
		Augustus, Ohlde	2007
		Anosike, DeForge, Ohlde	2008
		Wiggins	2009

MOST MINUTES PLAYED

Season:	1234	Katie Smith	2001
Game (Reg.):	40	Most recently: Nicole Ohlde	@ Houston, 6/7/05
		Katie Smith	@ Houston, 6/7/05
Game (OT):	49	Sonja Tate	vs. Los Angeles, 7/1/99 (2 OT)



- SCHEDULE
- TABLE OF CONTENTS
- 2010 ROSTER

PLAYERS

- NICKY **ANOSIKE**
- SEIMONE **AUGUSTUS**
- REBEKKAH **Brunson**
- QUANITRA HOLLINGSWORTH
- CHARDE **HOUSTON**
- MAÏGA-BA
- GABRIELA **MARGINEAN**
- NÚRIA **MARTÍNEZ**
- RASHANDA McCANTS
- LINDSAY **WHALEN**
- CANDICE **WIGGINS**
- MONICA WRIGHT
- FREE **AGENTS**

SECTIONS

- **ADMINISTRATION**
- ✓ MEDIA
- **2009 RECAP**
- **HISTORY**
- **PLAYOFFS**
- **PRESEASON**
- OPPONENTS
- **WNBA**

EXPECT **GREAT**

MOST POINTS

Game:	114	vs. Los Angeles	5/31/06
1st Half:	64	vs. Sacramento	8/28/09
2nd Half:	70	@ Phoenix	9/3/08
1st Quarter:	34	@ Indiana	6/7/09
2nd Quarter:	35	vs. Chicago	6/6/09
3rd Quarter:	37	vs. Seattle	8/7/07
4th Quarter:	37	@ Phoenix	9/3/08
Overtime:	15	vs. Washington	7/7/09

MOST FIELD GOALS MADE

Game:	39	vs. Los Angeles	5/31/06
Half:	23	MR: vs. Sacramento (1st)	8/28/09
Quarter:	14	vs. Houston (3rd)	6/11/06
Overtime:	5	@ Los Angeles	7/8/01
		vs. Sacramento	7/11/04

MOST FIELD GOALS ATTEMPTED

Game:	84	@ Phoenix	9/3/00
		vs. Phoenix	6/27/0
Half:	48	vs. Phoenix (1st)	6/27/0
Quarter:	25	MR: vs. Phoenix (2nd)	6/27/0
Overtime:	11	@ Los Angeles	7/8/01
		@ Washington	7/10/0

HIGHEST FIELD-GOAL PERCENTAGE

Game:	.632	(36-57) @ Indiana	6/7/0
Half:	.800	(12-15) vs. Phoenix (2nd)	8/4/
Quarter:	.929	(13-14) @ Indiana (1st)	6/7/0
Overtime:	.667	(4-6) @ Houston	5/27/0

MOST THREE-POINT FIELD GOALS MADE

16	vs. Sacramento	8/28/0
10	vs. Los Angeles (2nd)	5/31/0
7	vs. Los Angeles (3rd)	5/31/0
	vs. Detroit (1st)	8/16/0
2	MR: vs. Houston	8/4/0
	10 7	10 vs. Los Angeles (2nd) 7 vs. Los Angeles (3rd) vs. Detroit (1st)

MOST THREE-POINT FIELD GOALS ATTEMPTED

Game:	33	@ Chicago	8/15/09
Half:	20	MR: @ Chicago (2nd)	8/15/09
Quarter:	13	@ Sacramento (4th)	9/13/09
Overtime:	5	@ Utah	7/28/01

HIGHEST THREE-POINT FIELD-GOAL PERCENTAGE

Game:	.750	(6-8) vs. Seattle	7/18/01
Half:	1.000	(5-5) vs. Detroit (2nd)	6/5/00;
		(5-5) @ Seattle (2nd)	7/1/06
Quarter:	1.000	(7-7) vs. Detroit (1st)	8/16/07
Overtime:	1.000	(2-2) vs. Los Angeles (1st)	7/1/99;
		(2-2) vs. Houston	8/4/06

MOST FREE THROWS MADE

Game:	37	@ Los Angeles	7/8/01 (01
	33	vs. Phoenix	5/31/08
Half:	27	vs. Phoenix (2nd)	8/1/09
Quarter:	16	@ Indiana (4th)	7/24/08
		vs. Phoenix (3rd)	8/1/09
Overtime:	7	vs. Washington	7/7/09

MOST FREE THROWS ATTEMPTED

Game:	45	@ Sacramento	8/9/
Half:	34	vs. Phoenix (2nd)	8/1/
Quarter:	20 vs. Phoenix (3rd)	8/1/0	
Overtime:	14	vs. Washington	7/7/0

HIGHEST FREE-THROW PERCENTAGE

Game:	1.000	(20-20) vs. Phoenix	8/4

MOST REBOUNDS

Game:	49	@ San Antonio	6/9/0
Half:	31	vs. Phoenix (1st)	9/12/0
Quarter:	18	vs. Phoenix (1st)	6/18/0
		vs. Phoenix (1st)	9/12/0
Overtime:	8	vs. Houston	6/30/0
		vs. Houston	8/4/0

MOST OFFENSIVE REBOUNDS

22	vs. Utah	5/25/02 (OT)
21	@ Houston	7/12/07
14	@ Houston (2nd)	7/12/07
9	@ Indiana (3rd)	5/19/07
6	vs. Houston	8/4/06
	21 14	21 @ Houston 14 @ Houston (2nd) 9 @ Indiana (3rd)

MOST DEFENSIVE REBOUNDS

Game:	37	vs. San Antonio	8/6/06
Half:	22	vs. Phoenix (1st)	9/12/08
Quarter:	13	vs. San Antonio (1st)	8/6/06;
		vs. Phoenix (1st)	9/12/08
Overtime:	7	vs. Houston	6/30/04

MOST ASSISTS

TEAMHIGHS

Game:	30	vs. San Antonio	8/19/07
Half:	20	vs. San Antonio (2nd)	8/19/07
Quarter:	11	MR: vs. San Antonio (3rd)	8/19/07
Overtime:	4	vs. Sacramento	7/11/04

MOST BLOCKED SHOTS

Game:	10	@ Houston	5/27/08 (01)
	9	MR: @ Charlotte	7/25/06
Half:	7	@ Connecticut (1st)	7/22/04
Quarter:	5	@ Charlotte (1st)	7/25/06
		vs. Connecticut (2nd)	6/10/08
Overtime:	2	@ Houston	5/27/08
		vs. Los Angeles	7/27/08

MOST STEALS

Game:	17	@ Atlanta	6/30/0
Half:	13	vs. San Antonio (1st)	7/28/0
Quarter:	7	@ Atlanta (2nd)	6/3/0
		@ Indiana (3rd)	6/7/0
Overtime:	2	MR: vs. Los Angeles	7/27/0

MOST PERSONAL FOULS

Game:	36	@ Detroit	6/20/08 (0
	33	@ Utah	7/5/0
Half:	22	vs. Washington (2nd)	7/20/0
Quarter:	12	MR: vs. Washington (4th)	8/30/0
Overtime:	8	@ Los Angeles	7/8/03
		@ Detroit	6/20/0

MOST DISQUALIFICATIONS (6 FOULS)

Game:	3	vs. Washington	7/20/07 (OT);
		@ Detroit	6/20/08 (OT)
	2	@ Charlotte	7/21/99;
		@ Seattle	7/21/00;
		@ Utah	7/28/01 (OT);
		@ San Antonio	8/16/03;
		@ Detroit	8/11/05 (OT)

MOST TURNOVERS

Game:	32	vs. Washington	7/20/07 (0
	27	vs. Phoenix	6/27/0
Half:	20	vs. Washington (2nd)	7/20/0
Quarter:	13	vs. Washington (4th)	7/20/0
Overtime:	4	vs. Washington	7/20/0
		vs. Los Angeles	7/27/0



- SCHEDULE
- TABLE OF CONTENTS
- 2010 ROSTER

PLAYERS

- NICKY **ANOSIKE**
- SEIMONE **AUGUSTUS**
- REBEKKAH **Brunson**
- QUANITRA HOLLINGSWORTH
- CHARDE **HOUSTON**
- MAÏGA-BA
- GABRIELA **MARGINEAN**
- NÚRIA **MARTÍNEZ**
- RASHANDA McCANTS
- LINDSAY WHALEN
- CANDICE **WIGGINS**
- MONICA WRIGHT
- FREE **AGENTS**

SECTIONS

- ADMINISTRATION
- ✓ MEDIA
- **7** 2009 RECAP
- **HISTORY**
- **PLAYOFFS**
- **PRESEASON**
- OPPONENTS

- **WNBA**

TEAMLOWS

FEWEST POINTS

Game:	44	@ San Antonio	5/26/04
1st Half:	11	vs. Houston	6/30/01
2nd Half:	19	vs. Los Angeles	8/6/99;
		@ Washington	8/21/99
1st Quarter:	6	vs. Houston	6/21/08
2nd Quarter:	7	@ Phoenix	8/8/06;
		@ Los Angeles	8/13/06
3rd Quarter:	6	vs. Chicago	7/1/08
4th Quarter:	9	Most recently: @ Sacramento	9/13/09
Overtime:	0	vs. Los Angeles	7/27/08

FEWEST FIELD GOALS MADE

Game:	11	vs. Houston	7/23/01
Half:	2	vs. Houston (1st)	6/30/01
Quarter:	1	vs. Houston (1st)	6/21/08
Overtime:	0	vs. Los Angeles	7/27/08

FEWEST FIELD GOALS ATTEMPTED

Game:	36	@ Miami	5/28/02
Half:	15	vs. Portland (1st)	7/10/02;
		vs. Phoenix (2nd)	8/4/03
Quarter:	8	@ Seattle (3rd)	6/19/09
Overtime:	4	@ Detroit	8/11/05

LOWEST FIELD-GOAL PERCENTAGE

Game:	.200	(11-55) vs. Houston	7/23/01
Half:	.069	(2-29) vs. Houston (1st)	6/30/01
Quarter:	.067	(1-15) vs. Houston (1st)	6/21/08
Overtime:	.000	(0-6) vs. Los Angeles	7/27/08

FEWEST THREE-POINT FIELD GOALS MADE

Game:	0	Most recently: @ Detroit	6/20/08 (OT)
Half:	0	Most recently: @ Los Angeles (1st)	9/11/09

FEWEST THREE-POINT FIELD GOALS ATTEMPTED

@ Indiana	
	7/24/08
Half: 1 Most recently: @ Seattle (2nd)	7/5/08
Quarter: 0 Most recently: @ Los Angeles (1st)	9/11/09

LOWEST THREE-POINT FIELD-GOAL PERCENTAGE

Game:	.000	(0-15) @ San Antonio	5/26/04
-------	------	----------------------	---------

FEWEST FREE THROWS MADE

Game:	1	@ Portland	//14/00
Half:	0	Most recently: @ Houston (1st)	7/17/08

FEWEST FREE THROWS ATTEMPTED

Game:	3	vs. Houston	6/11/06
Half:	0	Most recently: vs. Houston (1st)	6/11/06

LOWEST FREE-THRO	W PERCEN	TAGE	
Game:	.200	(1-5) @ Portland	7/14/00
FEWEST REBOUNDS			
Game:	18	@ Los Angeles	8/23/05
Half:	6	vs. Charlotte (1st)	8/3/01;
		vs. Seattle (2nd)	6/14/06
Quarter:	1	@ Los Angeles (2nd)	6/8/07
Overtime:	0	@ Detroit	8/11/05
FEWEST OFFENSIVE	REBOUNDS	S	
Game:	2	vs. Los Angeles	8/6/99;
		@ Sacramento	6/17/05
Half:	0	Most recently: @ Indiana (1st)	6/7/09
Quarter:	0	Most recently: vs. Detroit (3rd)	9/9/09
Overtime:	0	Most recently: vs. Washington	7/7/09
FEWEST DEFENSIVE	REBOUNDS	S	
Game:	11	vs. Charlotte	8/3/01
Half:	3	Most recently: vs. Charlotte (2nd)	6/4/05
Quarter:	1	Most recently: vs. Los Angeles (4th)	7/28/09
Overtime:	0	@ Detroit	8/11/05
FEWEST ASSISTS			
Game:	3	@ Seattle	8/8/03
Half:	0	@ New York (2nd)	7/30/06
Quarter:	0	Most recently: @ Sacramento (4th)	9/13/09
Overtime:	0	Most recently: vs. Washington	7/7/09
FEWEST BLOCKED S	HOTS		
Game:	0	Most recently: @ Los Angeles	9/11/09
FEWEST STEALS			
Game:	0	@ Charlotte	7/21/99
FEWEST PERSONAL	FOULS		
Game:	9	vs. Los Angeles	8/11/02;
		vs San Antonio	6/28/05

@ Los Angeles (1st) @ Los Angeles (1st)

Most recently: vs. Phoenix (1st)

Most recently: @ New York (1st)

Most recently: @ San Antonio (1st)

vs. Houston

vs. Sacramento

8/19/09

8/19/09

6/1/03;

7/11/04

8/7/07

6/27/09

8/23/09

9/1/09

Overtime:



- SCHEDULE
- TABLE OF CONTENTS
- 2010 ROSTER

PLAYERS

- NICKY **ANOSIKE**
- SEIMONE **AUGUSTUS**
- REBEKKAH **Brunson**
- QUANITRA **HOLLINGSWORTH**
- CHARDE **HOUSTON**
- MAÏGA-BA
- GABRIELA **MARGINEAN**
- NÚRIA **MARTÍNEZ**
- RASHANDA McCANTS
- LINDSAY WHALEN
- CANDICE **WIGGINS**
- MONICA WRIGHT
- FREE **AGENTS**

SECTIONS

- ADMINISTRATION
- ✓ MEDIA
- **7** 2009 RECAP
- **HISTORY**
- **PLAYOFFS**
- **PRESEASON**
- OPPONENTS
- WNBA
- COMMUNITY

OPPONENT INDIVIDUAL RECORDS

MOST POINTS 100 Penny Taylor, Phoenix (4 games) 2007

daille.	44	Dealilla Molali	@ Delivit, 0/20/00 (01)
	34	Lauren Jackson	@ Seattle, 7/5/08
Half:	25	Sophia Witherspoon	vs. Portland (2nd), 7/2/00
Quarter:	20	Deanna Nolan	@ Detroit (4th), 6/20/08
Overtime:	10	Sheryl Swoones	vs Houston 8/4/06

MOST FIELD GO	ALS MADE		
Season:	35	Becky Hammon, San Antonio (4 games)	2009
Game:	15	Deanna Nolan	@ Detroit, 6/20/08 (OT);
		Lauren Jackson	@ Seattle 7/5/08

MOST FIELD GOALS ATTEMPTED

Season:	69	Becky Hammon, San Antonio (4 games)	2009
Game:	27	Cappie Pondexter	vs. Phoenix, 5/31/08

HIGHEST FIELD-GOAL PERCENTAGE

Season:	.875	(14-16) Janell Burse, Seattle (4 games)	2009
Game:	.900	(9-10) Korie Hlede	vs. Utah, 8/11/99;
		(9-10) Lauren Jackson	@ Seattle, 7/1/06

MOST THREE-POINT FIELD GOALS MADE

Season:	14	Nicole Powell, Sacramento (4 games)	2009
Game:	7	Diana Taurasi	@ Phoenix, 6/17/09

MOST THREE-POINT FIELD GOALS ATTEMPTED

Season:	34	Becky Hammon, San Antonio (4 games)	2009;
		Nicole Powell, Sacramento (4 games)	2009
Game:	15	Shanna Crossley	vs. San Antonio, 8/19/07

HIGHEST THREE-POINT FIELD-GOAL PERCENTAGE

Season:	1.000	(6-6) Andrea Congreaves, Orlando (2 games)	1999
Game:	1.000	(4-4) Andrea Congreaves	vs. Orlando, 8/20/99 (OT)
		(4-4) Anna DeForge	@ Phoenix, 8/20/03

MOST FREE THROWS MADE

Season:	33	Cynthia Cooper, Houston (4 games)	1999
Game:	14	Lisa Leslie	@ Los Angeles, 7/15/00;
		Tina Thompson	@ Houston, 8/9/00

MOST FREE THROWS ATTEMPTED

Season:	35	Cynthia Cooper, Houston (4 games)	1999;
		Yolanda Griffith, Sacramento (4 games)	1999
Game:	17	Yolanda Griffith	@ Sacramento, 8/7/01

HIGHEST FREE-THROW PERCENTAGE

Season:	1.000	(20-20) Margo Dydek, Utah (3 games)	2002
Same:	1 000	(14-14) Lisa Leslie	@ Los Angeles 7/15/00

MOST REBOUNDS

Season:	40	Michelle Show, Houston (4 games)	2000
Game:	23	Michelle Snow	vs. Houston, 8/4/06 (OT)
	18	Sancho Lyttle	@ Houston, 7/17/08

MOST OFFENSIVE REBOUNDS

Season:	16	Michelle Snow, Houston (4 games)	2006;
		Penny Taylor, Phoenix (4 games)	2007
Game:	9	Latasha Byears	@ Washington, 5/27/06;
		Michelle Snow	vs Houston 8/4/06 (OT)

MOST DEFENSIVE REBOUNDS

Season:	32	Michelle Snow, Houston (4 games)	2004
Game:	15	Lisa Leslie	@ Los Angeles, 6/11/04;
		Michelle Snow	vs Houston 6/30/04 (OT)

MOST ASSISTS

Season:	37	Ticha Penicheiro, Sacramento (4 games)	1999
Game:	14	Most recently: Sue Bird	@ Seattle, 7/1/06

MOST BLOCKED SHOTS

Season.	13	Margo Dydek, San Antonio (4 games)	2003
Game:	9	Margo Dydek	@ San Antonio, 5/26/04

MOST STEALS

Season:	15	Yolanda Griffith, Sacramento (4 games)	2004
Game:	9	Tamika Catchings	@ Indiana, 7/26/02

MOST PERSONAL FOULS

Season:	20	Yolanda Griffith, Sacramento (4 games)	2003

MOST DISQUALIFICATIONS (6 FOULS)

Season:	2	Kamila Vodichkova, Seattle (4 games)	
		Lisa Leslie, Los Angeles (4 games)	
		Kamila Vodichkova, Seattle (3 games)	

MOST TURNOVERS

Scason.	10	ficila i cilicitetto, Sacrattictito (4 gaines)	1333,
		Becky Hammon, San Antonio (4 games)	2008
Game:	9	DeLisha Milton-Jones	vs. Los Angeles, 6/10

2003;

2004; 2004

MOST MINUTES PLAYED

Season:	155	Sheryl Swoopes, Houston (4 games)	2004
Game (Reg.):	40:00	Most recently: Shannon Johnson	vs. Seattle, 9/5/09
Game (OT):	44:52	Deanna Nolan	@ Detroit, 6/20/08 (OT)



- SCHEDULE
- TABLE OF CONTENTS
- 2010 ROSTER

PLAYERS

- NICKY **ANOSIKE**
- SEIMONE **AUGUSTUS**
- REBEKKAH **BRUNSON**
- QUANITRA HOLLINGSWORTH
- CHARDE **HOUSTON**
- MAÏGA-BA
- GABRIELA **MARGINEAN**
- NÚRIA **MARTÍNEZ**
- RASHANDA McCANTS
- LINDSAY **WHALEN**
- CANDICE **WIGGINS**
- MONICA WRIGHT
- FREE **AGENTS**

SECTIONS

- ADMINISTRATION
- **MEDIA**
- **2009 RECAP**
- HISTORY
- **PLAYOFFS**
- **PRESEASON**
- OPPONENTS

COMMUNITY

- **WNBA**

OPPONENT TEAM HIGHS

OPPONENT TEAM LOWS

HOOT DOLLITO			
MOST POINTS	100	Q Dhanaita	7 (00 (07
Game:	106	@ Phoenix	7/22/07
1st Half: 2nd Half:	56 63	@ Phoenix	8/8/06
1st Quarter:	32	@ San Antonio	9/3/08 6/16/06
2nd Quarter:	33	@ Phoenix	8/8/06
3rd Quarter:	34	@ Phoenix	7/22/09
4th Quarter:	35	New York @ Minnesota	6/24/06
Overtime:	19	@ Los Angeles	7/8/01
MOST FIELD GOALS MAI	DE		
Game:	38	@ Los Angeles	6/8/07;
duille.	30	@ Seattle	7/5/08
MOCT FIFTH COALS ATT	CMDTED	Country	., 0, 00
MOST FIELD GOALS ATTI		Comments @ Minnessta	0 /5 /04 /07).
Game:	83	Sacramento @ Minnesota Houston @ Minnesota	8/5/01 (OT);
	82	Charlotte @ Minnesota	8/4/06 (OT)
			7/27/06
HIGHEST FIELD-GOAL PE			
Game:	.623	(38-61) @ Los Angeles	6/8/07
MOST THREE-POINT FIEI	LD GOALS	MADE	
Game:	14	Sacramento @ Minnesota	7/3/01;
		@ Phoenix	7/22/07
MOST THREE-POINT FIEL	LD GOALS	ATTEMPTED	
Game:	33	San Antonio @ Minnesota	8/9/09
			-, -,
HIGHEST THREE-POINT F			7/0/07
	.000	(3-3) Houston @ Minnesota	7/8/07
MOST FREE THROWS MA			
Game:	42	Washington @ Minnesota	7/20/07 (OT)
	33	@ Seattle	9/6/08
MOST FREE THROWS AT	TEMPTED		
Game:	55	Washington @ Minnesota	7/20/07 (OT)
	43	@ Seattle	9/6/08
HIGHEST FREE-THROW F	PERCENTA	GE	
Game: 1.	.000	(21-21) @ Seattle	7/1/06
MOST REBOUNDS			
Game:	56	@ San Antonio	6/16/06
		e dui Aitolio	0/10/00
MOST OFFENSIVE REBO		Dhanain Q Minasaha	7 (2 (00)
Game:	20	Phoenix @ Minnesota	7/3/99;
		Washington @ Minnesota	7/27/01
MOST DEFENSIVE REBO			
Game:	40	@ San Antonio	6/16/06
MOST ASSISTS			
Game:	28	@ Phoenix	8/8/06
MOST BLOCKED SHOTS			
Game:	12	@ Los Angeles	9/1/08
		2 220 1110 2110	-, -,
MOST STEALS	21	Weshington @ Minnesota	7/20/07 (OT)
Game:	21 19	Washington @ Minnesota	7/20/07 (OT)
		@ Houston	8/9/00
MOST PERSONAL FOULS			
Game:	36	Washington @ Minnesota	7/7/09 (OT);
		Phoenix @ Minnesota	8/1/09
MOST TURNOVERS			
Game:	28	Most recently: Phoenix @ Minnesota	8/1/09

FEWEST POINTS		793	119.3
Game:	44	Miami @ Minnesota	7/28/00
1st Half:	16	Detroit @ Minnesota	6/12/99
2nd Half:	16	Portland @ Minnesota	6/13/02
1st Quarter:	5	Seattle @ Minnesota	9/5/09
2nd Quarter:	6	@ Atlanta	6/3/08
	10		
3rd Quarter:	9	Most recently: Chicago @ Minnesota Seattle @ Minnesota	7/1/08
4th Quarter:	0		9/5/09
Overtime:	0	Houston @ Minnesota	6/30/04
FEWEST FIELD GOALS	MADE		
Game:	15	@ Seattle	6/30/00;
		San Antonio @ Minnesota	6/3/04
		Gailtaine e miniceota	0,0,0.
FEWEST FIELD GOALS	ATTEMPTE	D	
Game:	42	Cleveland @ Minnesota	8/16/99
LOWEST FIELD-GOAL P	EDOENTA		
			0/0/04
Game:	.259	(15-58) San Antonio @ Minnesota	6/3/04
FEWEST THREE-POINT	FIELD GO	ALS MADE	
Game:	0	Most recently: Los Angeles @ Minnesota	7/16/06
danie.		most roomay. Econingcios e minicosta	1/10/00
FEWEST THREE-POINT	FIELD GO	ALS ATTEMPTED	
Game:	2	@ Washington	7/23/04
LOWEST THREE-POINT			
Game:	.000	(0-6) Houston @ Minnesota	8/16/05;
		(0-6) Sacramento @ Minnesota	8/27/05
FEWEST FREE THROWS	MADE		
Game:	2	Sacramento @ Minnesota	5/24/03
daile.	2	Sacramento @ Millinesota	3/24/03
FEWEST FREE THROWS	ATTEMPT	ED	
Game:	4	Miami @ Minnesota	6/22/01
LOWEST FREE-THROW	DEDCENT	ACE.	
Game:	.286	(2-7) Sacramento @ Minnesota	E /24 /02
Game:	.280	(2-7) Sacramento @ Minnesota	5/24/03
FEWEST REBOUNDS			
Game:	17	@ Indiana	7/26/02
Carro		C maidia	., 20, 02
FEWEST OFFENSIVE RE	BOUNDS		
Game:	2	New York @ Minnesota	7/6/01;
		@ New York	7/13/01
FEWEST DEFENSIVE RI			
Game:	8	@ Miami	5/28/02
FEWEST ASSISTS			
Game:	5	Washington @ Minnesota	7/20/07 (OT)
Gaille.	3	washington @ willnesota	7/20/07 (OT)
FEWEST BLOCKED SHO	OTS		
Game:	0	Most recently: @ Houston	7/17/08
FEWEST STEALS			
Game:	1	@ Chicago	6/3/07
FEWEST PERSONAL FO	III C		
	7	@ Houston	6/15/00
Game:	- 1	@ Houston	6/15/02
FEWEST TURNOVERS			
Game:	6	@ Houston	7/1/03;
		Connecticut @ Minnesota	8/7/09
			27.700



- **SCHEDULE**
- TABLE OF CONTENTS
- **2010 ROSTER**

PLAYERS

- NICKY **ANOSIKE**
- SEIMONE **AUGUSTUS**
- REBEKKAH **Brunson**
- QUANITRA HOLLINGSWORTH
- CHARDE **HOUSTON**
- MAÏGA-BA
- F GABRIELA **MARGINEAN**
- NÚRIA **MARTÍNEZ**
- RASHANDA McCANTS
- LINDSAY **WHALEN**
- CANDICE **WIGGINS**
- MONICA WRIGHT
- FREE **AGENTS**

SECTIONS

- ADMINISTRATION
- **MEDIA**
- **7** 2009 RECAP
- **HISTORY**
- **PLAYOFFS**
- **PRESEASON**
- OPPONENTS
- **WNBA**
- COMMUNITY

TWO-TEAM RECORDS

MOST POINTS			
Game:	199	Minnesota (93) @ Phoenix (106)	7/22/07;
		Minnesota (96) @ Phoenix (103)	9/3/08
Half:	133	Minnesota (70) @ Phoenix (63), 2nd	9/3/08
Quarter:	70	Minnesota (36) @ Atlanta (34), 4th	6/3/08
Overtime:	33	Minnesota (14) @ Los Angeles (19)	7/8/01
MOST FIELD GOALS MA			
Game:	72	Minnesota (34) @ Los Angeles (38)	6/8/07
MOST FIELD GOALS ATT	EMPTED		
Game:	161	Phoenix (78) @ Minnesota (81)	9/12/08
dame.	101	Thochix (10) e minicota (01)	3/12/00
HIGHEST FIELD-GOAL P	ERCENTA	GE CONTRACTOR OF THE CONTRACTO	
Game: .545 (72-		Minnesota (34-71, .479) @ Los Angeles (38-61, .623)	6/8/07
			-, -, -:
MOST THREE-POINT FIE	LD GOALS	MADE	
Game:	25	Minnesota (11) @ Phoenix (14)	7/22/07
MOST THREE-POINT FIE			
Game:	52	Phoenix (27) @ Minnesota (25)	7/25/07
MOST EDEE TUDOWS M	ADE		
MOST FREE THROWS M		M: (00) O. D (04)	0.100.100.107
Game:	63	Minnesota (29) @ Detroit (34)	6/20/08 (OT)
	56	Minnesota (29) @ Phoenix (27)	9/3/08;
		Phoenix (30) @ Minnesota (26)	6/27/09
MOST FREE THROWS AT	TEMPTED		
Game:	83	Minnesota (42) @ Detroit (41)	6/20/08 (OT)
duino.	77	Minnesota (45) @ Sacramento (32)	8/9/03
			0,0,00
HIGHEST FREE-THROW	PERCENT/	AGE	
Game: .944 (17	7-18)	Los Angeles (8-8, 1.000) @ Minnesota (9-10, .900)	8/11/02
MOST REBOUNDS			
Game:	95	Minnesota (39) @ San Antonio (56)	6/16/06
MOCT OFFENCIVE DEDO	HINDC		
MOST OFFENSIVE REBO		Missouries (04) @ Houseless (45)	7 (40 (07
Game:	36	Minnesota (21) @ Houston (15)	7/12/07
MOST DEFENSIVE REBO	ZINDS		
Game:	69	Phoenix (37) @ Minnesota (32)	9/12/08
danie.	05	Thochix (37) e minicota (32)	3/12/00
MOST ASSISTS			
Game:	51	Phoenix (26) @ Minnesota (25)	7/25/07
			C. Carlo
MOST BLOCKED SHOTS			
Game:	15	Minnesota (10) @ Houston (5)	5/27/08 (OT);
		Phoenix (10) @ Minnesota (5)	6/27/09
MOST STEALS			
Game:	31	Minnesota (12) @ Houston (19)	8/9/00
MOST PERSONAL FOUL			
Game:	70	Minnesota (26) @ Dotroit (24)	6/20/09 (OT)
daille.	62	Minnesota (36) @ Detroit (34)	6/20/08 (OT)
	02	Washington (33) @ Minnesota (29)	8/30/08
MOST TURNOVERS			
Game:	52	Washington (20) @ Minnesota (32)	7/20/07 (OT)
Games .	48	Minnesota (21) @ Sacramento (27)	9/7/08;
		Phoenix (28) @ Minnesota (20)	8/1/09
		(20)	-/ -/ -/

FEWEST POINTS		THE PERSON	2790
Game:	93	Minnesota (48) @ Washington (45)	8/21/99
Half:	33	Houston (22) @ Minnesota (11), 1st	6/30/01
Quarter:	16	Chicago (10) @ Minnesota (6), 3rd	7/1/08
Overtime:	8	Houston (0) @ Minnesota (8)	6/30/04;
		Los Angeles (8) @ Minnesota (0)	7/27/08
FEWEST FIELD GOAL	S MADE		
Game:	29	Houston (18) @ Minnesota (11)	7/23/01
			1, 22, 22
FEWEST FIELD GOAL	S ATTEMPTE	ED .	
Game:	91	Minnesota (47) @ Seattle (44)	6/30/00
LOWEST FIELD-GOAL	. PERCENTA	GE	
Game: .252 ((29-115)	Houston (18-60, .300) @ Minnesota (11-55, .200)	7/23/01
FEWEST THREE-POIN			
Game:	2	Most recently: Sacramento (0) @ Minnesota (2)	8/27/05
FEWEST THREE-POIN			
Game:	11	Chicago (7) @ Minnesota (4)	7/1/08
FEWFAX FREE TURAL	WO		
FEWEST FREE THROV			=
Game:	10	Minnesota (1) @ Portland (9)	7/14/00
FEWEST FREE THROV	NC ATTEMPT	TED.	
			0.444.000
Game:	14	Houston (11) @ Minnesota (3)	6/11/06
LOWEST FREE-THROV	N DEDCENT	ACE	
			7/14/00
Game: .435	(10-23)	Minnesota (1-5, .200) @ Portland (9-18, .500)	7/14/00
FEWEST REBOUNDS			
Game:	43	Minnesota (21) @ New York (22)	7/11/99
dune.	40	Willingsota (21) & New York (22)	1/11/55
FEWEST OFFENSIVE	REBOUNDS		
Game:	5	New York (2) @ Minnesota (3)	7/6/01
		(2)	., -,
FEWEST DEFENSIVE	REBOUNDS		
Game:	27	Minnesota (19) @ Miami (8)	5/28/02
		(4)	., ., .
FEWEST ASSISTS			
Game:	15	Minnesota (8) @ Miami (7)	6/10/00
FEWEST BLOCKED S	HOTS		
Game:	0	Cleveland (0) @ Minnesota (0)	5/31/00
FEWEST STEALS			
Game:	2	Minnesota (0) @ Charlotte (2)	7/21/99
FEWEST PERSONAL I	FOULS		
Game:	22	Minnesota (15) @ Houston (7)	6/15/02;
		Houston (9) @ Minnesota (13)	6/11/06
FEWEST TURNOVERS			
Game:	13	Seattle (7) @ Minnesota (6)	8/7/07



SCHEDULE

TABLE OF CONTENTS

2010 ROSTER

PLAYERS

NICKY **ANOSIKE**

SEIMONE **AUGUSTUS**

REBEKKAH **Brunson**

P QUANITRA Hollingsworth

CHARDE **HOUSTON**

MAMCHÉTOU MAÏGA-BA

▼ GABRIELA **MARGINEAN**

NÚRIA **MARTÍNEZ**

RASHANDA McCANTS

LINDSAY **WHALEN**

CANDICE WIGGINS

MONICA WRIGHT

FREE **AGENTS**

SECTIONS

Game (Reg.):

ADMINISTRATION

MEDIA

7 2009 RECAP

MISTORY

▼ RECORD

PLAYOFFS

PRESEASON

I ILDE/ COL

OPPONENTS

WNBA

COMMUNITY

TARGET CENTER RECORDS

101110	OAL	RECORDS ————	
MOST POINTS			
Game:	34	Most recently: Katie Smith, Minnesota vs. Sacramento	7/11/04 (OT
Half:	29	Katie Smith, Minnesota vs. Los Angeles (2nd)	6/3/00
Quarter:	16	Seimone Augustus, Minnesota vs. Washington (3rd)	7/20/07;
		Svetlana Abrosimova, Minnesota vs. Seattle (3rd)	8/7/07
Overtime:	10	Sheryl Swoopes, Houston	8/4/06
MOST FIELD GO	OALS MAI	DE	
Game:	13	Seimone Augustus, Minnesota vs. Indiana	6/2/06;
		Seimone Augustus, Minnesota vs. Seattle	6/14/06;
		Cappie Pondexter, Phoenix	5/31/08
MOST FIELD GO	OALS ATTI	EMPTED	
Game:	28	Seimone Augustus, Minnesota vs. New York	6/24/06
HIGHEST FIELD	GOAL PE	FRCENTAGE	
Game:	1.000	(8-8) Svetlana Abrosimova, Minnesota vs. Detroit	7/13/05
MOST TUDES D	OINT EIE	LD GOALS MADE	
NUSI IHREE-P Same:	UINI FIEI	Most recently: Shameka Christon, New York	6/23/09
adilie.	0	MOST recently. Shameka Christon, New York	0/23/09
		LD GOALS ATTEMPTED	0.440.40=
Game:	15	Shanna Crossley, San Antonio	8/19/07
MOST FREE TH			
Game:	14	Seimone Augustus, Minnesota vs. San Antonio	7/9/06
OST FREE TH	ROWS AT	TEMPTED	
Game:	18	Svetlana Abrosimova, Minnesota vs. Utah	5/25/02 (OT
	17	Candice Wiggins, Minnesota vs. Houston	6/21/08
HIGHEST FREE	THROW F	PERCENTAGE	
Game:	1.000	(13-13) Tina Thompson, Houston	6/17/03
MOST REBOUN	DS		
Game:	23	Michelle Snow, Houston	8/4/06 (OT)
adillo.	17	Yolanda Griffith, Sacramento	8/4/00
NOST OFFENSI	VE DEDO		-, ,
MUSI UFFENSI Game:	VE KEBU	Michelle Snow, Houston	8/4/06 (OT)
aille.	8	Most recently: Rebekkah Brunson, Sacramento	6/26/08
			0/20/00
MOST DEFENSI Same:	IVE REBO		C (20 (04 (0T
aame:	15	Michelle Snow, Houston	6/30/04 (OT
	14	Lisa Leslie, Los Angeles	6/9/01
WOST ASSISTS			
Same:	14	Noelle Quinn, Minnesota vs. San Antonio	8/19/07
MOST BLOCKE			
Game:	7	Margo Dydek, San Antonio	7/16/03
MOST STEALS			
Game:	7	Stacey Thomas, Portland	7/23/00;
		Svetlana Abrosimova, Minnesota vs. San Antonio	8/19/07
MOST TURNOVI	ERS		
Game:	9	Betty Lennox, Minnesota vs. Utah	5/25/02 (OT
		DeLisha Milton-Jones, Los Angeles	6/10/09
		222.00	0, 10, 00
MOST MINUTES	S PLAYED		

Most recently: Shannon Johnson, Seattle

Sonja Tate, Minnesota vs. Los Angeles

TEAM HIGHS

MOST POIN	TS		
Game:	114	Minnesota vs. Los Angeles	5/31/06
Half:	64	Minnesota vs. Sacramento (1st)	8/28/09
Quarter:	37	Minnesota vs. Seattle (3rd)	8/7/07
Overtime:	15	Detroit	8/23/03;
		Minnesota vs. Washington	7/7/09
MOST FIELD	GOALS MAD	E	
Game:	39	Minnesota vs. Los Angeles	5/31/06
MOST FIELD	GOALS ATTE	MPTED	
Game:	84	Minnesota vs. Phoenix	6/27/09
HIGHEST FI	ELD-GOAL PE	RCENTAGE	
Game:	.565	(35-62) Seattle	6/12/09
MOST THRE	E-POINT FIEL	D GOALS MADE	
Game:	16	Minnesota vs. Sacramento	8/28/09
MOST THRE	E-POINT FIEL	D GOALS ATTEMPTED	
Game:	33	San Antonio	8/9/09
MOST FREE	THROWS MA	DE	
Game:	42	Washington	7/20/07 (OT)
	33	Minnesota vs. Phoenix	5/31/08

9/5/09 7/1/99 (2 OT)



- SCHEDULE
- TABLE OF CONTENTS
- 2010 ROSTER

PLAYERS

- NICKY **ANOSIKE**
- SEIMONE **AUGUSTUS**
- REBEKKAH **Brunson**
- QUANITRA HOLLINGSWORTH
- CHARDE **HOUSTON**
- MAÏGA-BA
- GABRIELA **MARGINEAN**
- NÚRIA **MARTÍNEZ**
- RASHANDA McCANTS
- LINDSAY **WHALEN**
- CANDICE **WIGGINS**
- MONICA WRIGHT
- FREE **AGENTS**

SECTIONS

- ADMINISTRATION
- **MEDIA**
- **2009 RECAP**
- **HISTORY**
- **PLAYOFFS**
- **PRESEASON**
- OPPONENTS
- **WNBA**
- COMMUNITY

TARGET CENTER RECORDS

	THROWS AT		7.00.007.007
Game:	55 40	Washington Minnesota vs. Phoenix	7/20/07 (OT)
	40	Minnesota vs. Phoenix	5/31/08; 8/1/09
U.O.U.FOT FD	FF TUDOW		0/1/09
HIGHEST FR Bame:	1.000	PERCENTAGE (20-20) Los Angeles	5/28/03;
idilic.	1.000	(20-20) Lus Aligeles (20-20) Minnesota vs. Phoenix	8/4/03
10ST REBO	IINDC	(-, ,,
MUSI KEBU Bame:	49	Phoenix	9/12/08
			3/12/00
MUST OFFER Same:	VSIVE REBO	Minnesota vs. Utah	5/25/02 (OT)
iailie.	20	Most recently: Minnesota vs. Houston	8/4/07
NOCT DEEE	NSIVE REBO		
ame:	37	Most recently: Phoenix	9/12/08
ACCT ACCIC	TC		0, 22, 33
NOST ASSIS	30	Minnesota vs. San Antonio	8/19/07
		Milliosota vs. Sali Alitolilo	0/13/01
	KED SHOTS	Chicago	E (0E (07
iame:	11	Chicago	5/25/07
IOST STEAL			
ame:	21	Washington	7/20/07 (OT)
	18	Phoenix	6/27/03
	ONAL FOULS		
ame:	36	Washington	7/7/09 (OT);
		Phoenix	8/1/09
OST TURN		W 1. 2	7,00,107,107)
lame:	32 28	Minnesota vs. Washington Most recently: Phoenix	7/20/07 (OT) 8/1/09
	20	Wost recently. I noema	0/1/09
TEAM I	OWS		
EWEST POI			
Game: Half:	44	Miami Minnocata va Houston (1et)	7/28/00
lair: luarter:	11 5	Minnesota vs. Houston (1st) Seattle (1st)	6/30/01 9/5/09
vertime:	0	Houston	6/30/04;
		Minnesota vs. Los Angeles	7/27/08
EWEST FIE	LD GOALS N	MADE	
Game:	11	Minnesota vs. Houston	7/23/01
EWEST FIE	LD GOALS A	TTEMPTED	
Game:	40	Minnesota vs. Portland	7/10/02
OWEST FIE	LD-GOAL PE	PCENTAGE	
ame:	.200	(11-55) Minnesota vs. Houston	7/23/01
	FF DOINT F		., ==, ==
EWEST THE ame:	(EE-PUINT F	TIELD GOALS MADE Most recently: Minnesota vs. Sacramento	7/22/06
			1/22/00
		TIELD GOALS ATTEMPTED	7,0,07
lame:	3	Houston	7/8/07
OWEST THE	REE-POINT F	FIELD-GOAL PERCENTAGE	
Game:	.000	(0-13) Minnesota vs. New York	7/24/05
dillo.			
EWEST FRE	E THROWS		

Minnesota vs. Houston

FEWEST FRI	EE THROWS A		
Game:	3	Minnesota vs. Houston	6/11/06
LOWEST FR	EE-THROW P	ERCENTAGE	
Game:	.286	(2-7) Sacramento	5/24/03
FEWEST RE	BOUNDS		
Game:	18	Phoenix	6/27/03
FEWEST OF	FENSIVE REE	BOUNDS	
Game:	2	Minnesota vs. Los Angeles	8/6/99;
		New York	7/6/01
FEWEST DE	FENSIVE REE	BOUNDS	
Game:	10	Phoenix	8/4/03
FEWEST ASS	SISTS		
Game:	5	Washington	7/20/07 (0
FEWEST BL	OCKED SHOT	rs	
Game:	0	Most recently: New York	6/24/08
FEWEST STE	EALS		
Game:	2	Most recently: Minnesota vs. Houston	8/4/06 (OT)
FEWEST PE	RSONAL FOU	LS	
Game:	9	Most recently: Houston	6/11/06
FEWEST TUI	RNOVERS		
Game:	6	Minnesota vs. Seattle	8/7/07;
		Connecticut	8/7/09

5/24/03; 6/11/06



- SCHEDULE
- TABLE OF CONTENTS
- 2010 ROSTER

PLAYERS

- NICKY **ANOSIKE**
- SEIMONE **AUGUSTUS**
- REBEKKAH **Brunson**
- OUANITRA **HOLLINGSWORTH**
- CHARDE **HOUSTON**
- MAIGA-BA
- GABRIELA **MARGINEAN**
- NÚRIA **MARTÍNEZ**
- RASHANDA McCANTS
- LINDSAY WHALEN
- CANDICE **WIGGINS**
- MONICA WRIGHT
- FREE **AGENTS**

SECTIONS

- ADMINISTRATION
- MEDIA
- **2009 RECAP**
- **HISTORY**
- **PLAYOFFS**
- **PRESEASON**

COMMUNITY

- WNBA
- **OPPONENTS**

MISCELLANEOUS RECORDS

SINGLE GAME

SITUEL GAME		
Longest game (regulation):	2:14	@ Phoenix, 9/3/08
Longest game (overtime):	2:43	vs. Washington, 7/7/09 (OT)
Shortest game:	1:39	vs. Sacramento, 8/4/00;
		vs. Houston, 6/11/06
Most points scored by Minnesota in a loss:	96	@ Phoenix (103), 9/3/08
Fewest points scored by Minnesota in a victory:	48	@ Washington (45), 8/21/99
Most consecutive points scored, team:	17	vs. Seattle, 2nd half, 9/10/04
Most consecutive points scored to open game, team:	11	@ Charlotte, 7/25/06
Most consecutive points allowed, team:	21	@ Charlotte, 1st half, 9/11/04
Most consecutive points allowed to open game, team:	21	@ Charlotte, 9/11/04
Most players scoring in double figures:	6	Most recently: vs. Detroit, 9/9/09
(McCants 12, Montanana 12, Montgomery 12, Miller 1	1, Houston 10, Wiggins 10)	
Most players scoring 20 or more points:	2	Most recently: @ Connecticut, 8/22/09
(Humphrey 21, Wiggins 21)		
Most points off the bench:	57	@ Houston, 7/17/08
(Wiggins 27, Hayden-Johnson 14, Rasmussen 10, Hous	ton 4, Harding 2)	
Quickest disqualification on personal fouls:	8:21	Vanessa Hayden, vs. Los Angeles, 5/31/0
Earliest disqualification on personal fouls:	9:36, 4th quarter	Nicky Anosike, @ San Antonio, 7/19/08
Most technical fouls, team:	3	@ Phoenix, 7/22/09

SEASON - INDIVIDUAL

Most technical fouls, both teams:

SEASON - INDIVIDUAL		
Most games with 20 or more points:	23	Seimone Augustus, 2007
Most games with 10 or more points:	34	Seimone Augustus, 2007
Most games with 10 or more rebounds:	8	Nicky Anosike, 2009
Most games with 10 or more assists:	1	on 6 occasions
Most consecutive games with 20 or more points:	6	Katie Smith (6/16/01 thru 6/28/01)
		Katie Smith (7/1/03 thru 7/17/03)
Most consecutive games with 10 or more points:	88	Seimone Augustus (6/18/06 thru 9/1
Most times led or shared scoring lead:	29	Seimone Augustus, 2007
Most times led or shared rebounding lead:	21	Tamika Williams, 2002;
		Nicky Anosike, 2009
Most times led or shared assist lead:	22	Teresa Edwards, 2003

MIN: Keitha Dickerson; LA: DeLisha Milton 2, Lisa Leslie, Michael Cooper. (Referees: Sally Bell, Jeneane Pence, Roy Gulbeyan)

Candice Wiggins, Jennifer Gillom, Delay of Game. (Referees: Clarke Stevens, Penny Davis, Shelley Nakasone)

5 @ Los Angeles, 7/15/00

SEASON-TEAM

Most 80-point games:	20	2008
Most consecutive 80-point games:	6	9/9/08 thru 6/10/09
Most games under 60 points:	16	1999
Most consecutive games under 60 points:	4	7/11/00 thru 7/20/00
Most 80-point games allowed:	22	2009
Most consecutive 80-point games allowed:	6	7/10/07 thru 7/25/07
Most games holding the opponent under 60 points:	11	1999
Most consecutive games holding the opponent under 60:	4	6/25/01 thru 7/1/01
Most games to shoot .500+:	8	2003, 2009
Most consecutive games to shoot .500+:	4	9/14/08 thru 6/10/09
Most games to shoot under .400:	22	2001
Most consecutive games to shoot under .400:	6	6/30/01 thru 7/10/01
Most games for the opponent to shoot .500+:	12	2009
Most consecutive games for the opponent to shoot .500+:	3	5/22/07 thru 5/29/07
Most games for the opponent to shoot under .400:	20	2001
Most consecutive games for the opponent to shoot under .400:	5	6/11/02 thru 6/21/02

LYNX HONOR ROLL

COACH OF THE YEAR

Suzie McConnell Serio

ROOKIE OF THE YEAR

2006 Seimone Augustus Betty Lennox

KIM PERROT SPORTSMANSHIP AWARD

Teresa Edwards

SIXTH WOMAN OF THE YEAR

Candice Wiggins

2007	Seimone Augustus (2nd)
2006	Seimone Augustus (2nd)
2003	Katie Smith (1st)
2002	Katie Smith (2nd)
2001	Katie Smith (1st)
2000	Betty Lennox (2nd)
	Katie Smith (2nd)

ALL-DEFENSIVE TEAM

Nicky Anosike (1st)

ALL-ROOKIE TEAM

2009	Renee Montgomery
2008	Nicky Anosike
	Candice Wiggins
2007	Lindsey Harding
2006	Seimone Augustus

HANNS-G 'GO BEYOND' ROOKIE OF THE MONTH

Candice Wiggins (June)

PLAYER OF THE WEEK

2009	Candice Wiggins (June 29)	
	Seimone Augustus (June 15)	
2008	Seimone Augustus (June 2)	
2006	Seimone Augustus (June 5)	
2001	Katie Smith (June 3)	
2000	Katie Smith (June 16)	

ALL-STAR GAME		
2009	Nicky Anosike	
	Charde Houston	
2007	Seimone Augustus	
2006	Seimone Augustus	
2005	Katie Smith	
2003	Katie Smith	
2002	Katie Smith	
2001	Katie Smith	
2000	Betty Lennox	
	Katie Smith*	
1999	Tonya Edwards	
(*denotes st	arter)	

LYNX AMONG LEAGUE LEADERS

1999

Brandy Reed	7th scoring (16.1)
Katie Smith	9th 3FG pct. (.382)
Tonya Edwards	11th scoring (14.8)

2000

Katie Smith	1st minutes (37.3), 2nd scoring (20.2), 9th FT pct. (.869
Betty Lennox	5th 3FG pct. (.396), 10th scoring (16.9)

2001

Katie Smith	1st scoring (23.1), 1st minutes (38.6), 6th FT pct. (.895)
Svetlana Abrosimova	15th scoring (13.2)

2002

Katie Smith	1st minutes (36.7), 8th scoring (16.5)
Tamika Williams	2nd FG pct. (.561), 7th rebounding (7.4)
Tamara Moore	5th FT pct. (.857)

2003

Idillika Williallis	15t ru pct. (.000)
Katie Smith	5th scoring (18.2), 6th minutes (34.9), 7th FT pct. (.88
Teresa Edwards	7th assists (4.4)

2004

Katie Smith	1st FT pct. (.899), 3rd minutes (34.8), 5th 3FG pct. (.432
Tamika Williams	1st FG pct. (.540)
Nicole Ohlde	7th blocks (1.32)

2005

vanessa Hayden	2nd blocks (2.19)
Chandi Jones	7th 3FG pct. (.420)
Stacey Lovelace	10th 3FG pct. (.413

2006

Seimone Augustus	2nd scoring (21.9), 5th FT pct. (.897), 6th minutes (33.1)
Vanessa Hayden	6th blocks (1.33)
Amber Jacobs	8th 3FG pct. (.392)
2007 —	The second second second

Ovetlana Abrosimova	211d 51 d pct. (.++0)
Seimone Augustus	2nd scoring (22.6), 4th FG pct. (.508), 5th 3FG pct. (.419)
	7th FT pct. (.873)
Noelle Quinn	7th assists (4.4)

2008

cky Anosike	2nd steals (2.21
imone Augustus	3rd scoring (19.3
indice Wiggins	7th steals (1.80)
arde Houston	9th FG pct. (.492
arao riodotori	our ra pour (ri

2009

2nd steals (2.70), 7th rebounding (7.4), 10th FG pct. (.491)
8th FT pct. (.893)
9th 3FG pct. (.398)

: 6/30/01 thru 7/6/01

, 9th rebounding (6.8), 10th blocks (1.26) 1), 6th minutes (33.6), 7th FT pct. (.890)

, 15th scoring (15.7)



- SCHEDULE
- TABLE OF CONTENTS
- 2010 ROSTER

PLAYERS

- NICKY **ANOSIKE**
- SEIMONE **AUGUSTUS**
- REBEKKAH **Brunson**
- QUANITRA HOLLINGSWORTH
- CHARDE **HOUSTON**
- MAIGA-BA
- GABRIELA **MARGINEAN**
- NÚRIA **MARTÍNEZ**
- RASHANDA McCANTS
- LINDSAY **WHALEN**
- CANDICE **WIGGINS**
- MONICA WRIGHT
- FREE **AGENTS**

SECTIONS

- ADMINISTRATION
- ✓ MEDIA
- **2009 RECAP**
- **HISTORY**
- **PLAYOFFS**
- **PRESEASON**
- OPPONENTS
- **WNBA**
- COMMUNITY

MISCELLANEOUS RECORDS

IV	NIV	DIV	VEA	RFIN	IICLI
LI		(-B)	- Y C/4	IX FIIN	пэп

Year	Head Coach	Record	West	GB	Home	Road	Attnd.
1999	Brian Agler	15-17	4th (6)	11	8-8	7-9	10,494
2000	Brian Agler	15-17	6th (8)	13	8-8	7-9	7,290
2001	Brian Agler	12-20	6th (8)	16	6-10	6-10	7,538
2002	Agler/VanDerveer	10-22	8th (8)	15	7-9	3-13	7,819
2003	Suzie McConnell Serio	18-16	4th (7)	6	11-6	7-10	7,074
2004	Suzie McConnell Serio	18-16	3rd (7)	7	11-6	7-10	7,418
2005	Suzie McConnell Serio	14-20	6th (7)	11	11-6	3-14	6,673
2006	McConnell Serio/Jenkins	10-24	7th (7)	15	8-9	2-15	6,442
2007	Don Zierden	10-24	6th (7)	13	7-10	3-14	6,971
2008	Don Zierden	16-18	6th (7)	8	9-8	7-10	7,057
2009	Jennifer Gillom	14-20	5th (6)	9	9-8	5-12	7,537
Totals		152-214			95-88	57-126	

RECORDS AT ALL-STAR BREAK AND AT THE HALFWAY POINT

	All-Star	Record	Record	First	Second	Overall
Year	Game	Before	After	Half	Half	Record
1999	July 14	7-6	8-11	10-6	5-11	15-17
2000	July 17	10-11	5-6	10-6	5-11	15-17
2001	July 16	6-12	6-8	6-10	6-10	12-20
2002	July 15	6-13	4-9	6-10	4-12	10-22
2003	July 12	9-8	9-8	9-8	9-8	18-16
2004	Aug. 5	15-11	3-5	8-9	10-7	18-16
2005	July 9	8-8	6-12	9-8	5-12	14-20
2006	July 12	7-12	3-12	6-11	4-13	10-24
2007	July 15	5-16	5-8	5-12	5-12	10-24
2008	_		-	9-8	7-10	16-18
2009	July 25	10-7	4-13	10-7	4-13	14-20

ALL-TIME LYNX RECORD BY MONTH

Year	May	June	July	August	September	Overall
1999		4-3	7-7	4-7		15-17
2000	1-0	8-5	4-9	2-3		15-17
2001	1-0	4-6	2-11	5-3		12-20
2002	1-1	4-7	2-11	3-3		10-22
2003	2-1	5-5	6-5	5-5		18-16
2004	2-3	4-5	8-3	1-0	3-5	18-16
2005	1-2	7-5	3-6	3-7		14-20
2006	1-3	4-7	4-8	1-6		10-24
2007	0-5	5-5	2-10	3-4		10-24
2008	4-0	4-7	5-6	1-0	2-5	16-18
2009		7-3	3-6	2-8	2-3	14-20
Totals	13-15	56-58	46-82	30-46	7-13	153-214

ALL-TIME LYNX RECORD BY CONFERENCE

	W	estern Conferer	ice	Ea	stern Conferen	ce
Year	Home	Road	Total	Home	Road	Total
1999	5-5	3-7	8-12	3-3	4-2	7-5
2000	3-7	2-9	5-16	5-1	5-0	10-1
2001	5-6	4-6	9-12	1-4	2-4	3-8
2002	5-5	1-10	6-15	2-4	2-3	4-7
2003	9-3	5-7	14-10	2-3	2-3	4-6
2004	8-3	4-7	12-10	3-3	3-3	6-6
2005	7-4	2-9	9-13	4-2	1-5	5-7
2006	5-5	1-9	6-14	3-4	1-6	4-10
2007	5-6	3-8	8-14	2-4	0-6	2-10
2008	5-5	3-7	8-12	4-3	4-3	8-6
2009	4-6	3-7	7-13	5-2	2-5	7-7
Totals	61-55	31-86	92-141	34-33	26-40	60-73

GAMES WITH LARGEST MARGINS

BIGGEST W	INS			
Margin	Opponent	Score	Date	Site
43	Los Angeles	114-71	5/31/06	Target Center
29	Phoenix	109-80	6/27/09	Target Center
27	San Antonio	81-54	7/25/03	Target Center
26	San Antonio	81-55	8/19/07	Target Center
26	Washington	96-70	9/14/08	Verizon Center
BIGGEST R	OAD WINS			
Margin	Opponent	Score	Date	Site
26	Washington	96-70	9/14/08	Verizon Center
22	Indiana	96-74	6/7/09	Conseco Fieldhouse
18	Los Angeles	88-70	7/3/08	Staples Center
17	Portland	82-65	5/31/01	Rose Garden
16	Connecticut	68-52	7/22/04	Mohegan Sun Arena
BIGGEST L	OSSES			
Margin	Opponent	Score	Date	Site
39	Sacramento	52-91	7/3/01	Target Center
33	Phoenix	46-79	7/29/99	America West Arena
31	Utah	56-87	7/5/02	Delta Center
31	Phoenix	68-99	8/8/06	US Airways Center
30	San Antonio	60-90	6/16/06	AT&T Center
BIGGEST H	OME LOSSES			
Margin	Opponent	Score	Date	Site
39	Sacramento	52-91	7/3/01	Target Center
27	Sacramento	59-86	7/22/06	Target Center
24	Phoenix	79-103	7/25/07	Target Center
19	Phoenix	55-74	6/20/00	Target Center
19	Connecticut	53-72	7/17/05	Target Center

TOR SCOPING CAMES OFF THE PENCH

101	SCORING GAME	S OFF THE BEING	.п
Lynx			
Pts	Player	Opponent	Date
27	Candice Wiggins	@ Houston	7/17/08
26	Candice Wiggins	@ New York	6/14/08
24	Candice Wiggins	Houston	6/21/08
24	Candice Wiggins	@ San Antonio	7/19/08
22	Candice Wiggins	@ Atlanta	6/3/08
22	Candice Wiggins	Connecticut	6/10/08
22	Candice Wiggins	Washington	8/30/08
Oppone	nts		
Pts	Player	Team	Date
26	Bridget Pettis	Phoenix	6/2/01
25	Tina Thompson	@ Houston	7/17/08
24	Penny Taylor	@ Phoenix	8/8/06
23	LaToya Thomas	@ Los Angeles	8/12/07
21	Merlakia Jones	@ Cleveland	7/12/99
21	DeWanna Bonner	@ Phoenix	6/17/09



- SCHEDULE
- TABLE OF CONTENTS
- **7** 2010 ROSTER

PLAYERS

- NICKY **ANOSIKE**
- SEIMONE **AUGUSTUS**
- REBEKKAH **BRUNSON**
- QUANITRA HOLLINGSWORTH
- CHARDE HOUSTON
- ► HAMCHÉTOU **MAÏGA-BA**
- **▼** GABRIELA **MARGINEAN**
- NÚRIA **MARTÍNEZ**
- RASHANDA McCANTS
- LINDSAY WHALEN
- **CANDICE WIGGINS**
- MONICA WRIGHT
- FREE **AGENTS**

<u>SECTIONS</u>

- ADMINISTRATION
- MEDIA
- **7** 2009 RECAP
- **MISTORY**
- **▼** RECORDS
- **PLAYOFFS**
- **PRESEASON**
- OPPONENTS
- V OF FOREIN
- **WNBA**
- COMMUNITY

MISCELLANEOUS RECORDS

ALL-TIME RECORD STREAKS

LONGEST WINNING STREAKS

- 7 8/16/07-6/3/08
- 6 7/9/04-7/22/04 5 6/5/00-6/17/00
- 4 6/4/05-6/15/05
- 4 9/14/08-6/10/09

LONGEST HOME WINNING STREAKS

- 7 7/8/03-8/4/03
- 6 6/30/04-7/28/04 6 6/4/05-7/13/05
- 6 8/7/07-6/8/08

LONGEST ROAD WINNING STREAKS

- 3 6/8/00-6/17/00
- 3 8/9/03-8/20/03
- 3 7/15/04-7/22/04 3 5/27/08-6/3/08
- 3 5/21/08-6/3/08 3 9/14/08-6/16/09

LONGEST LOSING STREAKS

- 10 8/8/06-6/3/07
- 0 7/1/07-7/25/07
- 8 7/5/00-7/21/00 7 7/3/02-7/19/02
- 8/18/05-5/27/06

LONGEST HOME LOSING STREAKS

- 5 7/3/07-7/25/07
- 4 7/3/02-7/19/02
- 4 7/22/06-8/4/06
- 4 5/20/07-6/1/07 4 7/10/09-8/1/09

LONGEST ROAD LOSING STREAKS

- 12 6/4/02-7/31/02
- 10 7/26/05-6/4/06
- 9 7/28/06-6/3/07 9 7/31/09-9/13/09 (current)

ALL-TIME COMEBACKS

Lead	Score/Time		vs./@ Opponent	Final Score	Date
20	35-55	6:42, 2nd Half	vs. Phoenix	61-59	7/9/04
17	41-58	3:58, 3rd Quarter	vs. San Antonio	85-80	7/9/06
16	16-32	4:43, 1st Half	@ Orlando	71-66	7/7/99
14	29-43	0:32, 1st Half	vs. Phoenix	76-68	6/5/04
14	27-41	2:42, 2nd Quarter	@ Houston	98-92 (OT)	5/27/08
12	21-33	2:05, 1st Half	vs. New York	60-58	7/17/99
12	8-20	10:20, 1st Half	vs. Cleveland	57-50	8/16/99
12	20-32	3:11, 1st Half	@ Phoenix	69-62	6/17/00

LEADS THAT GOT AWAY

Lead	Score	/Time	vs./@ Opponent	Final Score	Date
19	40-21	2:27, 1st Half	vs. Los Angeles	77-81 (2 OT)	7/1/99
17	66-49	8:28, 4th Quarter	vs. Washington	87-91 (OT)	7/20/07
16	37-21	4:57, 1st Half	vs. Phoenix	65-69	7/29/05
16	50-34	4:58, 3rd Quarter	vs. Atlanta	67-73	7/9/08
14	29-15	5:17, 1st Half	@ Houston	64-77	8/9/00
14	16-2	14:59, 1st Half	@ Phoenix	45-57	7/29/02
14	22-8	11:32, 1st Half	@ Houston	69-71	7/1/03
14	37-23	19:13 2nd Half	vs Detroit	77-86 (OT)	8/23/03

YEARLY STATISTICAL RANKINGS

		13		JA 70							
Year	Off	Def	Off	Def	FT%	3Pt%	Reb	Ast	Stl	TO	Blk
1999	11	3	12	9	8	5	12	4	11	1	12
2000	9	9	13	8	5	2	15	9	14	8	16
2001	9	9	16	2	4	11	9	13	15	14	6
2002	16	5	12	6	16	7	6	12	13	15	10
2003	5	9	2	11	11	5	2	2	8	13	12
2004	12	2	12	2	12	10	6	7	9	13	3
2005	10	7	10	6	8	3	8	4	6	12	6
2006	8	13	7	12	11	4	9	13	14	6	8
2007	5	12	9	13	5	12	5	4	12	6	13
2008	2	12	2	11	5	11	10	6	3	1	8
2009	3	12	10	13	8	6	9	12	4	4	6

LYNX ATTENDANCE

	Total Home	Avg. Home	WNBA	Avg. Road	Avg. WNBA
Year	Attendance	Attendance	Rank	Attendance	Attendance
1999	167,901	10,494	5th (12)	9,313	10,207
2000	116,638	7,290	12th (16)	8,659	9,040
2001	120,607	7,538	11th (16)	8,899	9,075
2002	125,110	7,819	11th (16)	9,022	9,228
2003	120,253	7,074	12th (14)	8,532	8,826
2004	126,108	7,418	11th (13)	8,925	8,593
2005	113,447	6,673	12th (13)	7,462	8,171
2006	109,522	6,442	12th (14)	7,340	7,443
2007	118,513	6,971	12th (13)	7,754	7,742
2008	119,972	7,057	12th (14)	7,584	7,943
2009	128,127	7,537	9th (13)	8,199	8,024
Totals	1,366,198	7,466		8,321	8,565

LYNX ALL-TIME LARGEST CROWDS

Home			Road		
16,227	vs. Connecticut	July 14, 2004	19,839	at Washington	Aug. 21, 1999
14,793	vs. Chicago	July 19, 2006	17,317	at Sacramento	June 1, 2002
14,171	vs. Orlando	Aug. 20, 1999	17,317	at Sacramento	May 22, 2004
13,560	vs. Indiana	Sept. 3, 2004	15,770	at New York	July 13, 2001
13,004	vs. Phoenix	July 25, 2007	14,416	at Washington	July 29, 2000

ALL-TIME HOME OPENER RESULTS (7-4)

Date	Score	Site	Attendance
6/12/99	Minnesota 68, Detroit 51	Target Center	12,122
5/31/00	Minnesota 73, Cleveland 62	Target Center	6,948
6/2/01	Phoenix 89, Minnesota 80	Target Center	10,040
5/25/02	Utah 79, Minnesota 75 (OT)	Target Center	11,481
5/24/03	Minnesota 72, Sacramento 71	Target Center	10,967
5/28/04	Minnesota 73, Washington 62	Target Center	6,361
5/25/05	Minnesota 68, Los Angeles 65	Target Center	5,665
5/23/06	Connecticut 81, Minnesota 69	Target Center	9,471
5/20/07	Sacramento 74, Minnesota 64	Target Center	9,831
5/18/08	Minnesota 84, Detroit 70	Target Center	9,972
6/6/09	Minnesota 102, Chicago 85	Target Center	8,708

ALL-TIME OPENING GAME RESULTS (6-5)

Date	Score	Site	Attendance
6/12/99	Minnesota 68, Detroit 51	Target Center	12,122
5/31/00	Minnesota 73, Cleveland 62	Target Center	6,948
5/31/01	Minnesota 82, Portland 65	Rose Garden	10,315
5/25/02	Utah 79, Minnesota 75 (OT)	Target Center	11,481
5/24/03	Minnesota 72, Sacramento 71	Target Center	10,967
5/20/04	Seattle 88, Minnesota 85	KeyArena	6,624
5/22/05	Houston 79, Minnesota 65	Toyota Center	8,250
5/23/06	Connecticut 81, Minnesota 69	Target Center	9,471
5/19/07	Indiana 83, Minnesota 64	Conseco Fieldhouse	9,210
5/18/08	Minnesota 84, Detroit 70	Target Center	9,972
6/6/09	Minnesota 102, Chicago 85	Target Center	8,708



- SCHEDULE
- TABLE OF CONTENTS
- **7** 2010 ROSTER

PLAYERS

- NICKY **ANOSIKE**
- SEIMONE **AUGUSTUS**
- REBEKKAH **BRUNSON**
- PQUANITRA Hollingsworth
- CHARDE **HOUSTON**
- MAÏGA-BA
- **▼** GABRIELA **MARGINEAN**
- NÚRIA **MARTÍNEZ**
- RASHANDA McCANTS
- LINDSAY WHALEN
- CANDICE WIGGINS
- MONICA WRIGHT
- FREE **AGENTS**

SECTIONS

- ADMINISTRATION
- **▼** MEDIA
- **7** 2009 RECAP
- **MISTORY**
- **▼** RECORD
- **PLAYOFFS**
- PRESEASON
- OPPONENTS
- **MNBA**
- COMMUNITY

MISCELLANEOUS RECORDS

YEAR-BY-YEAR LEADERS

LYNX ALL-TIME OVERTIME RECORD

		Home	Road	Total
Year	Games	W-L	W-L	W-L
1999	2	0-2	0-0	0-2
2000	1	0-0	1-0	1-0
2001	3	1-0	0-2	1-2
2002	3	1-1	0-1	1-2
2003	2	1-1	0-0	1-1
2004	2	2-0	0-0	2-0
2005	2	0-0	1-1	1-1
2006	1	0-1	0-0	0-1
2007	3	1-1	0-1	1-2
2008	4	0-1	2-1	2-2
2009	2	1-0	0-1	1-1
Totals	25	7-7	4-7	11-14

OVERTIME SUMMARY

Team	Date	Site	W/L	Min-Opp
Cleveland	6/24/00	Gund Arena	W	60-57
Connecticut	6/13/07	Target Center	W	77-73
Detroit	7/1/02	Target Center	W	85-80
	8/23/03	Target Center	L	77-86
	8/11/05	The Palace	L	66-72
	6/20/08	The Palace	L	93-98
Houston	6/1/03	Target Center	W	68-64
	6/30/04	Target Center	W	58-50
	8/4/06	Target Center	L	73-77
	5/27/08	Reliant Arena	W	98-92
Indiana	7/24/08	Conseco Fieldhouse	W	84-80
Los Angeles	7/1/99	Target Center	L	77-81 (2 OT)
	7/8/01	Staples Center	L	95-100
	7/27/08	Target Center	L	84-92
Orlando	8/20/99	Target Center	L	80-83
Sacramento	8/5/01	Target Center	W	79-76
	7/11/04	Target Center	W	83-73
San Antonio	9/1/09	AT&T Center	L	82-84 (2 OT)
Seattle	6/4/02	KeyArena	L	68-78
	6/15/05	KeyArena	W	86-81
Utah	7/28/01	Delta Center	L	60-68
	5/25/02	Target Center	L	75-79
Washington	7/10/07	Verizon Center	L	83-91
	7/20/07	Target Center	L	87-91
	7/7/09	Target Center	W	96-94

TOTAL POINTS

2009	Candice Wiggins	440
2008	Seimone Augustus	591
2007	Seimone Augustus	769
2006	Seimone Augustus	744
2005	Nicole Ohlde	382
2004	Katie Smith	432
2003	Katie Smith	620
2002	Katie Smith	512
2001	Katie Smith	739
2000	Katie Smith	646
1999	Tonya Edwards	475

SCORING AVERAGE

2009	Nicky Anosike	.13.
2008	Seimone Augustus	.19.
2007	Seimone Augustus	.22.
2006	Seimone Augustus	.21.
2005	Nicole Ohlde	.11.
2004	Nicole Ohlde	.11.
2003	Katie Smith	.18.
2002	Katie Smith	.16.
2001	Katie Smith	.23.
2000	Katie Smith	.20.
1999	Brandy Reed	.16.

FIELD GOALS MADE

2000	Ondrao Hodoton	т
2008	Seimone Augustus	2
2007	Seimone Augustus	2
2006	Seimone Augustus	2
2005	Nicole Ohlde	1
2004	Katie Smith	1
2003	Katie Smith	20
2002	Katie Smith	1
2001	Katie Smith	20
2000	Katie Smith	20
1999	Brandy Reed	1

FIELD GOALS ATTEMPTED

2009	Charde Houston	376
2008	Seimone Augustus	496
2007	Seimone Augustus	583
2006	Seimone Augustus	620
2005	Nicole Ohlde	292
2004	Katie Smith	318
2003	Katie Smith	455
2002	Katie Smith	401
2001	Katie Smith	519
2000	Katie Smith	482
1999	Tonya Edwards	462

FIELD-GOAL PERCENTAGE

2009	Nicky Anosike	(130-265)	.491
2008	Charde Houston	(116-236)	.492
2007	Seimone Augustus	(296-583)	.508
2006	Seimone Augustus	(283-620)	.456
2005	Nicole Ohlde	(133-292)	.455
2004	Tamika Williams	(102-189)	.540
2003	Tamika Williams	(129-193)	.668
2002	Tamika Williams	(124-221)	.561
2001	Katie Smith	(204-519)	.393
2000	Kristin Folkl	(86-191)	.450
1999	Brandy Reed	(168-366)	.459

FREE THROWS MADE

2009	Nicky Anosike	135
2008	Candice Wiggins	161
2007	Seimone Augustus	151
2006	Seimone Augustus	148
2005	Nicole Ohlde	116
2004	Nicole Ohlde	125
2003	Katie Smith	126
2002	Katie Smith	126
2001	Katie Smith	246
2000	Katie Smith	152
1999	Tonya Edwards	79

FREE THROWS ATTEMPTED

2008	Candice Wiggins	197
2007	Seimone Augustus	173
2006	Seimone Augustus	165
2005	Nicole Ohlde	142
2004	Nicole Ohlde	177
2003	Katie Smith	143
2002	Katie Smith	153
2001	Katie Smith	275
2000	Katie Smith	175
1999	Tonya Edwards	98

FREE-THROW PERCENTAGE

Candice Wiggins.

2008	Seimone Augustus	.(105-118)	.89
2007	Seimone Augustus	.(151-173)	.87
2006	Seimone Augustus	.(148-165)	.89
2005	Nicole Ohlde	.(116-142)	.81
2004	Katie Smith	(98-109)	.89
2003	Katie Smith	.(126-143)	.88
2002	Tamara Moore	(44-53)	.83
2001	Katie Smith	.(246-275)	.89
2000	Katie Smith	.(152-175)	.86
1999	Tonya Edwards	(79-98)	.80

..(134-150) .893



THREE-POINT FG MADE

2006 2005

2002

2001

1999

2008

2006

2005

2004

2003

2002

2001

2000

1999

2009

2008

2007

2006

2005

2004

2003

2001

2000

2009

2008 2007

2005

2004

2003 2002 2001

Roneeka Hodges

Tonya Edwards

Anna DeForge.

Katie Smith.

Katie Smith.

Katie Smith.

Katie Smith .

THREE-POINT FG PERCENTAGE

Tonya Edwards.

Anna DeForge...

Amber Jacobs

Katie Smith.

Nicole Ohlde .

Brandy Reed.

Svetlana Abrosimova..

Stacey Lovelace

- SCHEDULE
- TABLE OF CONTENTS
- 2010 ROSTER

PLAYERS

- NICKY **ANOSIKE**
- SEIMONE **AUGUSTUS**
- REBEKKAH **BRUNSON**
- OUANITRA **HOLLINGSWORTH**
- CHARDE **HOUSTON**
- MAÏGA-BA
- GABRIELA **MARGINEAN**
- NÚRIA **MARTÍNEZ**
- RASHANDA McCANTS
- LINDSAY WHALEN
- CANDICE **WIGGINS**
- MONICA WRIGHT
- FREE **AGENTS**

SECTIONS

- ADMINISTRATION
- **MEDIA**
- **7** 2009 RECAP
- **HISTORY**
- **PLAYOFFS**
- PRESEASON
- **OPPONENTS**
- WNBA

DEFENSIVE REBOUNDS

2009	Nicky Anosike	149
2008	Nicky Anosike	153
2007	Nicole Ohlde	139
2006	Nicole Ohlde	129
2005	Nicole Ohlde	131
2004	Tamika Williams	123
2003	Tamika Williams	117
2002	Tamika Williams	133
2001	Svetlana Abrosimova	131
2000	Betty Lennox	125
1999	Andrea Lloyd Curry	100

TOTAL REBOUNDS

..85

.102

.104

.139

..240

.232

192

.(68-171) .398

..(47-129) .364

..(45-101) .446

.(40-102) .392

....(26-63) .413

..(60-139) .432

..(78-200) .390

...(26-68) .382

..(20-52) .385 ..(55-139) .396

.(52-136) .382

...73

...76

....83

...53

2009	Nicky Anosike	222
2008	Nicky Anosike	231
2007	Nicole Ohlde	208
2006	Nicole Ohlde	190
2005	Nicole Ohlde	194
2004	Tamika Williams	205
2003	Tamika Williams	209
2002	Tamika Williams	229
2001	Svetlana Abrosimova	174
2000	Betty Lennox	178
1999	Brandy Reed	151

ASSISTS

2009	Candice Wiggins	8
2008	Candice Wiggins	9
2007	Noelle Quinn	14
2006	Amber Jacobs	11
2005	Kristi Harrower	9
2004	Helen Darling	11
2003	Teresa Edwards	14
2002	Katie Smith	7
2001	Kate Paye	9
2000	Katie Smith	9
1999	Sonja Tate	10

STEALS

2009	Nicky Anosike	81
2008	Nicky Anosike	75
2007	Svetlana Abrosimova	44
2006	Svetlana Abrosimova	34
2005	Svetlana Abrosimova	48
2004	Teresa Edwards	47
2003	Svetlana Abrosimova	44
2002	Tamika Williams	44
2001	Svetlana Abrosimova	42
2000	Betty Lennox	53
1999	Sonia Tate	36

BLOCKED SHOTS

YEAR-BY-YEAR | EADERS

2009	INICKY AIIUSIKE	20
2008	Nicky Anosike	43
2007	Seimone Augustus	21
2006	Vanessa Hayden	44
2005	Vanessa Hayden	68
2004	Nicole Ohlde	45
2003	Janell Burse	28
2002	Lynn Pride	25
2001	Erin Buescher	29
2000	Kristin Folkl	22
1999	Brandy Reed	17

PERSONAL FOULS

2009	Charde Houston	107
2008	Nicky Anosike	125
2007	Nicole Ohlde	127
2006	Vanessa Hayden	118
2005	Vanessa Hayden	110
2004	Nicole Ohlde	103
2003	Katie Smith	112
2002	Katie Smith	87
2001	Erin Buescher	101
2000	Betty Lennox	112
1999	Katie Smith	106

DISQUALIFICATIONS

2009	Charde Houston	
2008	Candice Wiggins	!
2007	Kathrin Ress	6
2006	Vanessa Hayden	
2005	Vanessa Hayden	
2004	Butts, Ohlde, Smith	
2003	Burse, Smith, Van Gorp	
2002	Katie Smith, Michele Van Gorp	
2001	Abrosimova, Buescher, Martin, Pride	
2000	Keitha Dickerson, Betty Lennox	4
1999	Tonya Edwards	6

TURNOVERS

2009	Candice Wiggins
2008	Candice Wiggins
2007	Seimone Augustus
2006	Amber Jacobs
2005	Nicole Ohlde
2004	Teresa Edwards
2003	Teresa Edwards
2002	Svetlana Abrosimova
2001	Katie Smith
2000	Betty Lennox
1999	Tonya Edwards

GAMES PLAYED

2009	Hollingsworth, Houston, McCants, Miller, Montgomery, Wiggins	.34
2008	Anosike, DeForge, Ohlde	.34
2007	Abrosimova, Augustus, Mann, Ohlde, Quinn	.34
2006	Abrosimova, Augustus, Jacobs, Ohlde	.34
2005	Harrower, Lovelace, Ohlde, Williams	.34
2004	Edwards, Lovelace, Ohlde, Williams	.34
2003	Edwards, Sam, Smith, Williams	.34
2002	Burse, Pride, Smith, Williams	.31
2001	Buescher, Paye, Pride, Smith	.32
2000	Brumfield, Dickerson, Folkl, Lennox, Smith	.32
1999	Edwards, Folkl, Lloyd Curry, Potthoff, Tate	.32

GAMES STARTED

2009	Candice Wiggins	.34
2008	Anosike, DeForge, Ohlde	.34
2007	Seimone Augustus, Nicole Ohlde	34
2006	Augustus, Jacobs, Ohlde	.34
2005	Kristi Harrower, Nicole Ohlde	.34
2004	Teresa Edwards, Nicole Ohlde	.34
2003	Edwards, Smith, Williams	34
2002	Katie Smith, Tamika Williams	.31
2001	Katie Smith	.32
2000	Katie Smith	.32
1999	Tonya Edwards	.32

MINUTES PLAYED

2009	Candice Wiggins	.1,0
2008	Seimone Augustus	.1,04
2007	Seimone Augustus	.1,09
2006	Seimone Augustus	.1,1
2005	Nicole Ohlde	.1,0
2004	Nicole Ohlde	.1,0
2003	Katie Smith	.1,18
2002	Katie Smith	.1,1
2001	Katie Smith	.1,2
2000	Katie Smith	.1,1
1000	T	4 0



- **SCHEDULE**
- TABLE OF CONTENTS
- 2010 ROSTER

PLAYERS

- NICKY **ANOSIKE**
- SEIMONE **AUGUSTUS**
- REBEKKAH **BRUNSON**
- QUANITRA HOLLINGSWORTH
- CHARDE **HOUSTON**
- MAÏGA-BA
- GABRIELA **MARGINEAN**
- NÚRIA **MARTÍNEZ**
- RASHANDA McCANTS
- LINDSAY **WHALEN**
- CANDICE **WIGGINS**
- MONICA WRIGHT
- FREE **AGENTS**

SECTIONS

- ADMINISTRATION
- **MEDIA**
- **2009 RECAP**
- **HISTORY**
- **PLAYOFFS**
- **PRESEASON**
- OPPONENTS
- **WNBA**
- COMMUNITY

INDIVIDUAL SEASON HIGHS

TOTAL DOUBLE		
TOTAL POINTS Seimone Augustus	0	2007
Seimone Augustus		2007
Katie Smith		2000
Katie Smith		2001
Katie Smith		2003
Natie Silitii		2003
SCORING AVERAGE		
Katie Smith23.	1	2001
Seimone Augustus		2007
Seimone Augustus21.		2006
Katie Smith		2000
Seimone Augustus		2008
odinione rugustus	-	2000
FIELD GOALS MADE		
Seimone Augustus29	6	2007
Seimone Augustus28		2006
Seimone Augustus23		2008
Katie Smith20		2003
Katie Smith20	4	2001
FIELD GOALS ATTEMPTED		
Seimone Augustus62	0	2006
Seimone Augustus58		2007
Katie Smith51	9	2001
Seimone Augustus49	6	2008
Katie Smith48	2	2000
FIELD-GOAL PERCENTAGE		
Tamika Williams	8	2003
Tamika Williams	1	2002
Tamika Williams54	0	2004
Seimone Augustus	8	2007
Charde Houston	2	2008
FREE THROWS MADE		
Katie Smith24		2001
Candice Wiggins16		2008
Katie Smith		2000
Seimone Augustus15		2007
Seimone Augustus14	8	2006
FREE THROWS ATTEMPTED		

2001 2008

2009

2004 2000

FREE-THROW PERCENTAGE		
	399	2004
Seimone Augustus		2006
Katie Smith		2001
Candice Wiggins		2009
Seimone Augustus		2008
ocinione Augustus	550	2000
THREE-POINT FG MADE		
Katie Smith	88	2000
Katie Smith		2001
Katie Smith		2003
Roneeka Hodges		2009
Tonya Edwards		1999
Tonja Eduardo	.00	1000
THREE-POINT FG ATTEMPTED		
Katie Smith	240	2001
Katie Smith		2000
Katie Smith		2003
Tonya Edwards		1999
Katie Smith		2002
Raue Sillui	100	2002
THREE-POINT FG PERCENTAGE		
	146	2007
Katie Smith		2004
Seimone Augustus		2007
Stacey Lovelace		2005
Svetlana Abrosimova		2005
Svetialia Abiosililova	+02	2003
OFFENSIVE REBOUNDS		
Tamika Williams	96	2002
Tamika Williams		2002
Nicole Ohlde		2003
Tamika Williams		2004
Nicky Anosike		2004
TVICKY ATIOSING	.10	2000
DEFENSIVE REBOUNDS		
Nicky Anosike	152	2008
Nicky Anosike		2009
Charde Houston		2009
Nicole Ohlde		2009
Tamika Williams	133	2002
TOTAL REBOUNDS		
Nicky Anosike	224	2000
		2008
Tamika Williams		2002
Nicky Anosike		2009
Tamika Williams		2003
Nicole Ohlde	208	2007

REBOUNDING AVERAGE		
Nicky Anosike	7.4	2009
Tamika Williams	7.4	2002
Nicky Anosike	6.8	2008
Svetlana Abrosimova	6.7	2001
Tamika Williams	6.1	2003
ASSISTS		
Teresa Edwards	148	2003
Noelle Quinn	148	2007
Helen Darling	115	2004
Amber Jacobs	115	2006
Sonja Tate	100	1999
STEALS		
Nicky Anosike	81	2009
Nicky Anosike	75	2008
Candice Wiggins	54	2008
Betty Lennox	53	2000
Svetlana Abrosimova	48	2005
BLOCKED SHOTS		
Vanessa Hayden	68	2005
Nicole Ohlde		2004
Vanessa Hayden	44	2006
Nicky Anosike	43	2008
Erin Buescher	29	2001
Vanessa Hayden	29	2004
PERSONAL FOULS		
Nicole Ohlde	127	2007
Nicky Anosike	125	2008
Vanessa Hayden	118	2006
Candice Wiggins	113	2008
Betty Lennox	112	2000
Katie Smith	112	2003

DISQUALIFICATIONS		
Tonya Edwards	6	1999
Kathrin Ress	6	2007
Candice Wiggins	5	2008
Keitha Dickerson	4	2000
Betty Lennox	4	2000
Nicole Ohlde	4	2007
TURNOVERS		
Betty Lennox	97	2000
Teresa Edwards		2004
Svetlana Abrosimova	92	2002
Teresa Edwards	92	2003
Svetlana Abrosimova	90	2003
Amber Jacobs	90	2006
MINUTES PLAYED		
Katie Smith		2001
Katie Smith	1,193	2000
Katie Smith	1,185	2003
Katie Smith	1,138	2002
Colonia Australia	1 104	2000



SCHEDULE

▼ TABLE OF CONTENTS

2010 ROSTER

PLAYERS

NICKY **ANOSIKE**

SEIMONE **AUGUSTUS**

REBEKKAH **Brunson**

QUANITRA HOLLINGSWORTH

CHARDE **HOUSTON**

MAÏGA-BA

▼ GABRIELA **MARGINEAN**

NÚRIA **MARTÍNEZ**

RASHANDA McCANTS

LINDSAY **WHALEN**

CANDICE WIGGINS

MONICA WRIGHT

FREE **AGENTS**

SECTIONS

ADMINISTRATION

MEDIA

7 2009 RECAP

HISTORY

▼ RECORD

PLAYOFFS

PRESEASON

OPPONENTS

MNBA

COMMUNITY

CAREER	ΙF	AL)F	RS
		/ \L		

.858

.1,239

....519

....280

....224

.398

.379

.374 .371

...435

....320

....203

...623

....593

...325

....898

...672

TAL POINTS		FREE-THROW PERCENTAGE (Min. 75 FTA)
tie Smith	3,605	Seimone Augustus
mone Augustus	2,230	Katie Smith
etlana Abrosimova	2,033	Candice Wiggins
cole Ohlde	1,695	Stacey Lovelace
nika Raymond	1,246	Betty Lennox
,		
ORING AVERAGE (Min. 25 Games)		THREE-POINT FG MADE
mone Augustus	21.2	Katie Smith
tie Smith		Svetlana Abrosimova
ndy Reed		Amber Jacobs
nya Edwards		Seimone Augustus
tty Lennox		Betty Lennox
		2019 20110/111111111111111111111111111111111
ELD GOALS MADE		THREE-POINT FG ATTEMPTED
tie Smith	1,127	Katie Smith
mone Augustus	861	Svetlana Abrosimova
etlana Abrosimova		Amber Jacobs
cole Ohlde		Candice Wiggins
nika Raymond		Seimone Augustus
,		
ELD GOALS ATTEMPTED		THREE-POINT FG PERCENTAGE (Min. 50 3FGA)
tie Smith	2,728	Roneeka Hodges
etlana Abrosimova	1,848	Tamara Moore
mone Augustus	1,785	Seimone Augustus
cole Ohlde		Betty Lennox
nika Raymond		Katie Smith
ELD-GOAL PERCENTAGE (Min. 150 FGA)		OFFENSIVE REBOUNDS
nika Raymond	559	Tamika Raymond
mone Augustus		Nicole Ohlde
arde Houston		Svetlana Abrosimova
ky Anosike	466	Katie Smith
stin Folkl		Vanessa Hayden
		,
EE THROWS MADE		DEFENSIVE REBOUNDS
tie Smith	891	Svetlana Abrosimova
cole Ohlde	515	Tamika Raymond
mone Augustus	423	Nicole Ohlde
etlana Abrosimova		Katie Smith
ndice Wiggins		Seimone Augustus
		
EE THROWS ATTEMPTED		TOTAL REBOUNDS
tie Smith	1,039	Tamika Raymond
cole Ohlde	676	Svetlana Abrosimova
etlana Abrosimova	570	Nicole Ohlde
mone Augustus		Katie Smith

REDUCTION AVERAGE (WIII. 25 dailes)	
Nicky Anosike	7.1
Brandy Reed	
Tamika Raymond	
Nicole Ohlde	
Betty Lennox	
ASSISTS	
Katie Smith	400
Svetlana Abrosimova	
Nicole Ohlde	
Amber Jacobs	
Kristi Harrower	233
ASSIST AVERAGE (Min. 25 Games)	
Lindsey Harding	
Helen Darling	
Noelle Quinn	
Teresa Edwards	3.3
Tamara Moore	3.0
STEALS	
Svetlana Abrosimova	284
Katie Smith	191
Tamika Raymond	165
Nicky Anosike	156
Seimone Augustus	106
BLOCKED SHOTS	
Vanessa Hayden	155
Nicole Ohlde	
Nicky Anosike	
Janell Burse	
Seimone Augustus	
00.11010718880000	
PERSONAL FOULS	
Katie Smith	579
Nicole Ohlde	
Svetlana Abrosimova	
Vanessa Hayden	
Tamika Raymond	314
DISQUALIFICATIONS	
Katie Smith	Q
Nicole Ohlde	
Tonya Edwards	
Vanessa Hayden	
Kathrin Ress	b

TURNOVERS	
Svetlana Abrosimova	519
Katie Smith	460
Nicole Ohlde	364
Tamika Raymond	285
Amber Jacobs	222
GAMES PLAYED	
Katie Smith	205
Svetlana Abrosimova	
Tamika Raymond	185
Nicole Ohlde	
Amber Jacobs	128
GAMES STARTED	
Katie Smith	204
Nicole Ohlde	170
Svetlana Abrosimova	148
Tamika Raymond	139
Seimone Augustus	105
MINUTES PLAYED	
Katie Smith	7,287
Svetlana Abrosimova	5,249
Tamika Raymond	4,701
Nicole Ohlde	4,407
Caimana Augustus	2.440



- SCHEDULE
- TABLE OF CONTENTS
- 2010 ROSTER

PLAYERS

Katie Smith

Nicky Anosike

Candice Wiggins

- NICKY **ANOSIKE**
- SEIMONE **AUGUSTUS**
- REBEKKAH **BRUNSON**
- OUANITRA **HOLLINGSWORTH**
- CHARDE **HOUSTON**
- MAÏGA-BA
- GABRIELA **MARGINEAN**
- NÚRIA **MARTÍNEZ**
- RASHANDA McCANTS
- LINDSAY WHALEN
- CANDICE **WIGGINS**
- MONICA WRIGHT
- FREE **AGENTS**

SECTIONS

- ADMINISTRATION
- MEDIA
- 2009 RECAP
- **HISTORY**
- **PLAYOFFS**
- **PRESEASON**
- **OPPONENTS**

COMMUNITY

- **WNBA**

TOPGAMESRY | YNX

Katie Smith, @ Los Angeles.





16	Nicky Anosike, vs. Indiana	8/13/0
15	Svetlana Abrosimova, vs. Sacramento	8/5/01 (0
15	Nicky Anosike, @ Phoenix	9/3/0
14	Tamika Williams, @ Seattle	8/18/0
14	Nicole Ohlde, vs. Indiana	6/2/0
13	Brandy Reed, vs. Charlotte	7/31/9
13	Svetlana Abrosimova, @ Seattle	8/10/0
13	Svetlana Abrosimova, vs. Portland	6/13/0
13	Adrian Williams, vs. New York	6/24/0
13	Adrian Williams, @ Sacramento	6/29/0
13	Tamika Williams, vs. Houston	8/4/06 (0
13	Tiffany Stansbury, vs. Chicago	5/25/0
13	Nicole Ohlde, @ Phoenix	6/5/0
13	Charde Houston, vs. Phoenix	5/31/0

9-0	OR-MORE ASSISTS	
14	Noelle Quinn, vs. San Antonio	8/19/07
12	Candice Wiggins, vs. Phoenix	5/31/08
11	Andrea Lloyd Curry, @ Charlotte	7/21/99
10	Helen Darling, vs. Seattle	9/10/04
10	Seimone Augustus, vs. Connecticut	6/10/08
10	Lindsey Harding, @ Seattle	
9	Svetlana Abrosimova, @ San Antonio	5/30/03
9	Helen Darling, vs. Detroit	
9	Amber Jacobs, vs. Connecticut	5/23/06
9	Lindsey Harding, vs. Chicago	
9	Noelle Quinn, @ Houston	
9	Noelle Quinn, @ Phoenix	7/22/07
9	Noelle Quinn, vs. Los Angeles	
9	Noelle Quinn, @ Los Angeles	8/12/07
9	Seimone Augustus vs. New York	6/24/08



Lauren Jackson



Sancho Lyttle



Ticha Penicheiro

30-OR-MORE POINTS

TOP GAMES BY OPPONENTS

77	Dealilla Nolali, @ Detroit	0/ 20/ 00 (01)
34	Lauren Jackson, @ Seattle	7/5/08
33	Becky Hammon, vs. New York	6/6/03
32	Lisa Leslie, @ Los Angeles	
32	Diana Taurasi, @ Phoenix	9/3/08
31	Sophia Witherspoon, vs. Portland	7/2/00
31	Lauren Jackson, @ Seattle	5/20/04
31	Cappie Pondexter, vs. Phoenix	5/31/08
31	Diana Taurasi, vs. Phoenix	9/12/08
31	Iziane Castro Marques, @ Atlanta	6/30/09
30	Yolanda Griffith, vs. Sacramento	6/29/99
30	Tina Thompson, vs. Houston	
30	Deanna Jackson, vs. Cleveland	7/5/03
30	Lauren Jackson, vs. Seattle	7/20/03
30	Lauren Jackson, @ Seattle	6/9/07
30	Penny Taylor, vs. Phoenix	7/25/07
30	Tina Thompson, vs. Los Angeles	7/28/09

14-OR-MORE REBOUNDS

23	Michelle Snow, vs. Houston	8/4/06 (01
18	Sancho Lyttle, @ Houston	7/17/08
17	Yolanda Griffith, vs. Sacramento	8/4/00
17	Lisa Leslie, @ Los Angeles	6/11/04
16	Val Whiting, vs. Detroit	6/12/99
16	Lisa Leslie, vs. Los Angeles	6/9/01
16	Yolanda Griffith, vs. Sacramento	7/8/03
16	Candace Parker, @ Los Angeles	
15	Lisa Leslie, vs. Los Angeles	8/6/99
15	Michelle Snow, vs. Houston	6/30/04 (OT
14	Most recently: Courtney Paris, @ Sacramento	9/13/09

10-OR-MORE ASSISTS 14 Ticha Penicheiro @ Sacramer

14	Ticha Penicheiro, @ Sacramento	
14	Sue Bird, @ Seattle	7/1/0
13	Ticha Penicheiro, vs. Sacramento	6/29/9
11	Ticha Penicheiro, @ Sacramento	6/1/0
11	Shannon Johnson, vs. Connecticut	7/10/0
11	Nikki Teasley, vs. Los Angeles	8/14/0
11	Sue Bird, @ Seattle	7/5/0
10	Ticha Penicheiro, vs. Sacramento	8/4/0
10	Ticha Penicheiro, vs. Sacramento	
10	Nikki Teasley, @ Los Angeles	
10	Dawn Staley, vs. Charlotte	9/8/0
10	Nikki Teasley, @ Los Angeles	9/17/0
10	Ticha Penicheiro, vs. Sacramento	5/29/0
10	Temeka Johnson, @ Washington	6/3/0
10	Shannon Johnson, vs. San Antonio	7/9/0
10	Shannon Bobbitt, vs. Los Angeles	7/27/08 (0
10	Sue Bird, @ Seattle	6/19/0
10	Ticha Panichairo @ Sacramento	



PLAYOFFS

2010 Minnesota Lynx Media Guide





SCHEDULE TABLE OF CONTENTS 2010 ROSTER PLAYERS ADMINISTRATION MEDIA 2009 RECAP HISTORY RECORDS PLAYOFFS PRESEASON OPPONENTS WNBA COMMUNITY



- **SCHEDULE**
- TABLE OF CONTENTS
- **7** 2010 ROSTER

PLAYERS

- NICKY **ANOSIKE**
- SEIMONE **AUGUSTUS**
- **F** REBEKKAH **BRUNSON**
- **V** QUANITRA HOLLINGSWORTH
- **▼** CHARDE **HOUSTON**
- MAÏGA-BA
- **▼** GABRIELA **MARGINEAN**
- NÚRIA **MARTÍNEZ**
- ▼ RASHANDA McCANTS
- **▶** LINDSAY **WHALEN**
- CANDICE WIGGINS
- MONICA WRIGHT
- FREE **AGENTS**

SECTIONS

- ADMINISTRATION
- **MEDIA**
- **7** 2009 RECAP
- **▶** HISTORY
- **▼** RECORDS
- PRESEASON
- OPPONENTS
- **WNBA**

INDIVIDUAL PLAYOFF RECORDS

MOST POINTS -							
3-Game Series:	52	Katie Smith	vs. Los Angeles, 2003				
2-Game Series:	28	Nicole Ohlde	vs. Seattle, 2004				
Game:	23	Katie Smith	vs. Los Angeles, 8/28/03				
Half:	17	Tamika Williams	@ Los Angeles (2nd), 9/1/03				
NOST FIELD GOAL	S MADE —						
3-Game Series:	18	Katie Smith	vs. Los Angeles, 2003				
2-Game Series:	11	Nicole Ohlde	vs. Seattle, 2004				
Game:	8	Katie Smith	vs. Los Angeles, 8/28/03				
MOST FIELD GOAL	S ATTEMPTE	D ————					
3-Game Series:	42	Katie Smith	vs. Los Angeles, 2003				
2-Game Series:	23	Svetlana Abrosimova/Nicole Ohlde	vs. Seattle, 2004				
Game:	16	Katie Smith	@ Los Angeles, 8/30/03				
HIGHEST FIELD-GO	DAL PERCENT	TAGE —	100				
3-Game Series:	.607	(17-28) Tamika Williams	vs. Los Angeles, 2003				
2-Game Series:	.625	(10-16) Tamika Williams	vs. Seattle, 2004				
Game:	.667	(8-12) Katie Smith	vs. Los Angeles, 8/28/03				
MOST THREE-POIN	IT FIELD GOA	ILS MADE					
3-Game Series:	5	Katie Smith	vs. Los Angeles, 2003				
2-Game Series:	3	Amanda Lassiter	vs. Seattle, 2004				
Game:	3	Katie Smith	vs. Los Angeles, 8/28/03;				
		Amanda Lassiter	vs. Seattle, 9/25/04				
MOST THREE-POIN	IT FIELD GOA	ALS ATTEMPTED —					
3-Game Series:	14	Katie Smith	vs. Los Angeles, 2003				
2-Game Series:	8	Svetlana Abrosimova	vs. Seattle, 2004				
Game:	7	Teresa Edwards	@ Los Angeles, 9/1/03				
HIGHEST THREE-P	OINT FIELD-C	GOAL PERCENTAGE					
3-Game Series:	.429	(3-7) Svetlana Abrosimova	vs. Los Angeles, 2003				
2-Game Series:	.667	(2-3) Helen Darling	vs. Seattle, 2004				
Game:	1.000	(1-1) Most recently: Helen Darling	@ Seattle, 9/27/04				
MOST FREE THRO	WS MADE —						
3-Game Series:	16	Tamika Williams	vs. Los Angeles, 2003				
2-Game Series:	6	Nicole Ohlde	vs. Seattle, 2004				
Game:	9	Tamika Williams	@ Los Angeles, 8/30/03				
MOST FREE THRO	WS ATTEMPT	ED —	200				
3-Game Series:	24	Tamika Williams	vs. Los Angeles, 2003				
2-Game Series:	10	Nicole Ohlde	vs. Seattle, 2004				
Game:	13	Tamika Williams	@ Los Angeles, 8/30/03				
HIGHEST FREE-TH	ROW PERCEN	ITAGE —					
3-Game Series:	1.000	(8-8) Svetlana Abrosimova	vs. Los Angeles, 2003				
2-Game Series:	1.000	(4-4) Tamika Williams	vs. Seattle, 2004				
Game:	1.000	(6-6) Svetlana Abrosimova	vs. Los Angeles, 8/28/03				

3-Game Series:	22	Tamika Williams	vs. Los Angeles, 2003					
2-Game Series:	17	Tamika Williams	vs. Seattle, 2004					
Game:	9	Tamika Williams	@ Los Angeles, 9/1/03;					
		Tamika Williams	@ Seattle, 9/27/04					
MOST OFFENSIVE I	REBOUNDS							
3-Game Series:	12	Tamika Williams	vs. Los Angeles, 2003					
2-Game Series:	5	Tamika Williams	vs. Seattle, 2004					
Game:	4	Most recently: Tamika Williams	@ Los Angeles, 9/1/03					
MOST DEFENSIVE	REBOUNDS							
3-Game Series:	11	Sheri Sam	vs. Los Angeles, 2003					
2-Game Series:	12	Tamika Williams	vs. Seattle, 2004					
Game:	7	Tamika Williams	@ Seattle, 9/27/04					
MOST ASSISTS —								
3-Game Series:	19	Teresa Edwards	vs. Los Angeles, 2003					
2-Game Series:	9	Nicole Ohlde	vs. Seattle, 2004					
Game:	9	Teresa Edwards	vs. Los Angeles, 8/28/03					
MOST BLOCKED SI								
3-Game Series:	3	Michele Van Gorp	vs. Los Angeles, 2003					
2-Game Series:	3	Amanda Lassiter	vs. Seattle, 2004					
Game:	2	Most recently: Svetlana Abrosimova	@ Seattle, 9/27/04					
MOST STEALS —	-	The State of the S						
3-Game Series:	7	Tamika Williams	vs. Los Angeles, 2003					
2-Game Series:	3	Helen Darling/Teresa Edwards	vs. Seattle, 2004					
Game:	5	Tamika Williams	vs. Los Angeles, 8/28/03;					
		Sheri Sam	@ Los Angeles, 9/1/03					
MOST PERSONAL F		The second second	-					
3-Game Series:	11	Katie Smith/Michele Van Gorp	vs. Los Angeles, 2003					
2-Game Series:	7	Svetlana Abrosimova	vs. Seattle, 2004					
Game:	5	Michele Van Gorp	@ Los Angeles, 8/30/03					
MOST TURNOVERS		The state of the s	The Part of the Pa					
3-Game Series:	8	Four players	vs. Los Angeles, 2003					
2-Game Series:	11	Helen Darling	vs. Seattle, 2004					
Game:	6	Katie Smith Helen Darling	@ Los Angeles, 8/30/03; @ Seattle, 9/27/04					
MOST MINUTES PL	AYED —							
3-Game Series:	120	Katie Smith	vs. Los Angeles, 2003					
2-Game Series:	74	Nicole Ohlde	vs. Seattle, 2004					
Game:	40	Most recently: Katie Smith	@ Los Angeles, 9/1/03					



- SCHEDULE
- ▼ TABLE OF CONTENTS
- **7** 2010 ROSTER

PLAYERS

- NICKY **ANOSIKE**
- SEIMONE **AUGUSTUS**
- REBEKKAH BRUNSON
- P QUANITRA Hollingsworth
- CHARDE **HOUSTON**
- MAÏGA-BA
- **▼** GABRIELA **MARGINEAN**
- NÚRIA **MARTÍNEZ**
- ▼ RASHANDA McCANTS
- LINDSAY **WHALEN**
- CANDICE **WIGGINS**
- MONICA WRIGHT
- FREE **AGENTS**

SECTIONS

- ADMINISTRATION
- MEDIA
- **7** 2009 RECAP
- **▶** HISTORY
- **▼** RECORDS
- PLAYOFFS
- PRESEASON
- **P**OPPONENTS
- **WNBA**
- COMMUNITY

PLAYOFF HIGHS

MOST POINTS -	_		
Game: Half:	74 43	vs. Los Angeles @ Los Angeles (2nd)	8/28/03 8/30/03
MOST FIFT COME MA	DE		
MOST FIELD GOALS MA	25 25	vs. Los Angeles	8/28/03
danior	20	Tot 2007 ingoloo	0, 20, 00
MOST FIELD GOALS AT			
Game:	65	@ Los Angeles	9/1/03
HIGHEST FIELD-GOAL F	ERCENT/	AGE ———	100000
Game:	.446	(25-56) vs. Los Angeles	8/28/03
MOST THREE-POINT FIL	ID COM	C MADE	
Game:	5	Most recently: vs. Seattle	9/25/04
			0, 20, 0 1
MOST THREE-POINT FIL			
Game:	16	vs. Los Angeles	8/28/03
HIGHEST THREE-POINT	FIELD-GO	DAL PERCENTAGE	Control District
Game:	.385	(5-13) vs. Seattle	9/25/04
MOST FREE TUROWS IN	IADE		
MOST FREE THROWS M Game:	23	@ Los Angeles	8/30/03
danie.	23	@ LOS Aligeies	0/30/03
MOST FREE THROWS A	TEMPTE	0 ———	
Game:	30	@ Los Angeles	8/30/03
HIGHEST FREE-THROW	PERCENT	TAGE —	
Game:	.826	(19-23) vs. Los Angeles	8/28/03
MOST REBOUNDS — Game:	32	@ Loo Angoloo	8/30/03
ddille.	32	@ Los Angeles	0/30/03
MOST OFFENSIVE REBO	OUNDS -		
Game:	11	@ Los Angeles	8/30/03
MOST DEFENSIVE REB	NIINDS -		
Game:	21	@ Los Angeles	8/30/03
MOST ASSISTS	04	Les Audeles	0.400.400
Game:	21	vs. Los Angeles	8/28/03
MOST BLOCKED SHOTS			
Game:	5	@ Seattle	9/27/04
MOST STEALS —			
Game:	13	vs. Los Angeles	8/28/03
			-, -0, 00
MOST PERSONAL FOUL			
Game:	26	@ Los Angeles	8/30/03
MOST TURNOVERS —			
Game:	24	@ Los Angeles	8/30/03

FEWEST POINTS — Game:	54	@ Seattle	9/27/04
Half:	24	vs. Seattle (1st)	9/25/04
FEWEST FIELD GOALS	S MADE		
Game:	20	@ Seattle	9/27/04
FEWEST FIELD GOALS			0.05.04
Game:	50	vs. Seattle @ Seattle	9/25/04; 9/27/04
		@ Seattle	9/21/04
LOWEST FIELD-GOAL	PERCENT	AGE —	
Game:	.354	(23-65) @ Los Angeles	9/1/03
FEWEST THREE-POIN	T FIFI D G	DAIS MADE	
Game:	4	@ Los Angeles	8/30/03;
		@ Seattle	9/27/04
FEWEST THREE-POIN	T FIELD GO		9/20/02•
Game:	13	@ Los Angeles vs. Seattle	8/30/03; 9/25/04
		vo. ocallic	3/23/04
LOWEST THREE-POIN			
Game:	.286	(4-14) @ Seattle	9/27/04
FEWEST FREE THROW	VS MADE	OF THE REAL PROPERTY.	
Game:	9	vs. Seattle	9/25/04
FEWEST FREE THROW			0/25/04
Game:	15	vs. Seattle @ Seattle	9/25/04; 9/27/04
		Cosamo	0/21/01
LOWEST FREE-THROV			
Game:	.600	(9-15) vs. Seattle	9/25/04
FEWEST REBOUNDS			
Game:	22	vs. Los Angeles	8/28/03
			TO THE REAL PROPERTY.
FEWEST OFFENSIVE I			0.400.400
Game:	5	vs. Los Angeles	8/28/03
FEWEST DEFENSIVE I	REBOUND	s	
	REBOUND:	vs. Los Angeles	8/28/03
Game:			8/28/03
Game: FEWEST ASSISTS —	17	vs. Los Angeles	0.030000
Game: FEWEST ASSISTS —			8/28/03 9/27/04
Game: FEWEST ASSISTS — Game:	17	vs. Los Angeles	0.030000
Game: FEWEST ASSISTS — Game: FEWEST BLOCKED SI	17	vs. Los Angeles	0.030000
Game: FEWEST ASSISTS — Game: FEWEST BLOCKED SIGNME:	17 11 HOTS —	vs. Los Angeles @ Seattle	9/27/04
Game: FEWEST ASSISTS — Game: FEWEST BLOCKED SH Game: FEWEST STEALS —	17 11 HOTS	vs. Los Angeles @ Seattle vs. Los Angeles	9/27/04
Game: FEWEST ASSISTS — Game: FEWEST BLOCKED SH Game: FEWEST STEALS —	17 11 HOTS —	vs. Los Angeles @ Seattle	9/27/04
Game: FEWEST ASSISTS — Game: FEWEST BLOCKED SH Game: FEWEST STEALS — Game:	17 11 HOTS	vs. Los Angeles @ Seattle vs. Los Angeles	9/27/04 8/28/03
Game: FEWEST ASSISTS — Game: FEWEST BLOCKED SH Game: FEWEST STEALS — Game: FEWEST PERSONAL F	17 11 HOTS	vs. Los Angeles @ Seattle vs. Los Angeles	9/27/04 8/28/03
Game: FEWEST ASSISTS — Game: FEWEST BLOCKED SH Game: FEWEST STEALS — Game: FEWEST PERSONAL F Game:	17 11 HOTS 0	vs. Los Angeles @ Seattle vs. Los Angeles @ Seattle	9/27/04 8/28/03 9/27/04
FEWEST DEFENSIVE I Game: FEWEST ASSISTS — Game: FEWEST BLOCKED SI Game: FEWEST STEALS — Game: FEWEST PERSONAL F Game: FEWEST TURNOVERS Game:	17 11 HOTS 0	vs. Los Angeles @ Seattle vs. Los Angeles @ Seattle	9/27/04 8/28/03 9/27/04

PLAYOFF

LOWS



- SCHEDULE
- ▼ TABLE OF CONTENTS
- **7** 2010 ROSTER

PLAYERS

- NICKY **ANOSIKE**
- SEIMONE **AUGUSTUS**
- ▼ REBEKKAH **BRUNSON**
- P QUANITRA HOLLINGSWORTH
- CHARDE **HOUSTON**
- MAÏGA-BA
- **F** GABRIELA **MARGINEAN**
- NÚRIA **MARTÍNEZ**
- ▼ RASHANDA McCANTS
- LINDSAY **WHALEN**
- CANDICE **WIGGINS**
- MONICA WRIGHT
- FREE **AGENTS**

SECTIONS

- ADMINISTRATION
- **►** MEDIA
- **7** 2009 RECAP
- HISTORY
- **▼** RECORDS
- PLAYOFFS
- PRESEASON
- **P**OPPONENTS

COMMUNITY

- **MNBA**

OPPONENT INDIVIDUAL PLAYOFF RECORDS

MOCT DOINTS							
MOST POINTS — 3-Game Series:	66	Lisa Leslie	Lee Angelee 2002				
2-Game Series:	32	Lauren Jackson	Los Angeles, 2003				
Game:	24	Lisa Leslie	Seattle, 2004				
Half:	17	Lisa Leslie	Los Angeles @ Minnesota, 8/28/03				
ndii.	17	LISA LESITE	Los Angeles @ Minnesota (1st), 8/28/03				
MOST FIELD GOAL	S MADE —						
3-Game Series:	26	Lisa Leslie	Los Angeles, 2003				
2-Game Series:	12	Lauren Jackson	Seattle, 2004				
Game:	9	Lisa Leslie	Los Angeles @ Minnesota, 8/28/03;				
		Lisa Leslie	@ Los Angeles, 9/1/03				
MOST FIELD GOAL	S ATTEMPTE		500				
3-Game Series:	44	Lisa Leslie	Los Angeles, 2003				
2-Game Series:	23	Sheri Sam	Seattle, 2004				
Game:	15	Most recently: Lauren Jackson	@ Seattle, 9/27/04				
	- 11						
HIGHEST FIELD-GO							
3-Game Series:	.591	(26-44) Lisa Leslie	Los Angeles, 2003				
2-Game Series:	.545	(12-22) Lauren Jackson	Seattle, 2004				
Game:	.643	(9-14) Lisa Leslie	Los Angeles @ Minnesota, 8/28/03				
MOST THREE-POIN	IT FIELD GOA	LS MADE —					
3-Game Series:	2	Four players	Los Angeles, 2003				
2-Game Series:	2	Tully Bevilaqua/Betty Lennox	Seattle, 2004				
Game:	2	Nikki Teasley	@ Los Angeles, 9/1/03;				
		Betty Lennox	Seattle @ Minnesota, 9/25/04				
MOST THREE-POIN	T FIFID GOA	IS ATTEMPTED					
3-Game Series:	15	Nikki Teasley	Los Angeles, 2003				
2-Game Series:	5	Betty Lennox	Seattle, 2004				
Game:	9	Nikki Teasley	@ Los Angeles, 8/30/03				
dunio.	, and the second	Time locatory	e 2007/11g0100, 07 007 00				
		OAL PERCENTAGE	- 10 (0.00)				
3-Game Series:	.667	(2-3) Tamecka Dixon	Los Angeles, 2003				
2-Game Series:	.500	(2-4) Tully Bevilaqua	Seattle, 2004				
Game:	1.000	(1-1) Most recently: Tully Bevilaqua	Seattle @ Minnesota, 9/25/04				
MOST FREE THRO	WS MADE —		72750				
3-Game Series:	14	Lisa Leslie	Los Angeles, 2003				
2-Game Series:	7	Lauren Jackson	Seattle, 2004				
Game:	6	Most recently: Tamecka Dixon/DeLisha Milton	@ Los Angeles, 8/30/03				
MOST FREE THRO	MC ATTEMPT						
S-Game Series:	WS ATTEMPTI	Lisa Leslie	Los Angeles, 2003				
2-Game Series:	7	Lauren Jackson	Seattle, 2004				
z-Game Series: Game:	7	Lisa Leslie	@ Los Angeles, 8/30/03				
	100						
HIGHEST FREE-TH							
3-Game Series:	1.000	(13-13) Tamecka Dixon	Los Angeles, 2003				
2-Game Series:	1.000	(7-7) Lauren Jackson	Seattle, 2004				
Game:	1.000	(6-6) Most recently: Tamecka Dixon/DeLisha Milton	@ Los Angeles, 8/30/03				

MOST REBOUNDS			
3-Game Series:	23	Lisa Leslie/DeLisha Milton	Los Angeles, 2003
2-Game Series:	11	Sheri Sam	Seattle, 2004
Game:	10	DeLisha Milton	@ Los Angeles, 8/30/03;
		Sheri Sam	Seattle @ Minnesota, 9/25/04
MOST OFFENSIVE F	REBOUNDS		
3-Game Series:	9	DeLisha Milton	Los Angeles, 2003
2-Game Series:	5	Janell Burse	Seattle, 2004
Game:	5	DeLisha Milton	@ Los Angeles, 8/30/03;
		Janell Burse	Seattle @ Minnesota, 9/25/04
MOST DEFENSIVE I	REBOUNDS		
3-Game Series:	17	Lisa Leslie	Los Angeles, 2003
2-Game Series:	8	Betty Lennox	Seattle, 2004
Game:	7	Sheri Sam	Seattle @ Minnesota, 9/25/04;
		Betty Lennox	@ Seattle, 9/27/04
MOST ASSISTS —			
3-Game Series:	19	Nikki Teasley	Los Angeles, 2003
2-Game Series:	12	Sheri Sam	Seattle, 2004
Game:	8	Nikki Teasley	@ Los Angeles, 8/30/03;
		Nikki Teasley	@ Los Angeles, 9/1/03
		Time locatory	e 2007111g01003, 0/ 1/ 00
MOST BLOCKED SH			
3-Game Series:	9	Lisa Leslie	Los Angeles, 2003
2-Game Series:	5	Janell Burse	Seattle, 2004
Game:	5	Lisa Leslie	@ Los Angeles, 9/1/03
MOST STEALS —			
3-Game Series:	7	Tamecka Dixon/Nikki Teasley	Los Angeles, 2003
2-Game Series:	5	Janell Burse	Seattle, 2004
Game:	6	Tamecka Dixon	@ Los Angeles, 8/30/03
MOST PERSONAL F	OULS —		
3-Game Series:	15	DeLisha Milton	Los Angeles, 2003
2-Game Series:	8	Janell Burse	Seattle, 2004
Game:	6	DeLisha Milton	@ Los Angeles, 8/30/03
MOST TURNOVERS			The state of the s
3-Game Series:	12	Mwadi Mabika	Los Angeles, 2003
2-Game Series:	5	Lauren Jackson/Betty Lennox	Seattle, 2004
Game:	7	Mwadi Mabika	Los Angeles @ Minnesota, 8/28/03
MOST MINUTES PL	AYFD —	COLUMN TO THE	
3-Game Series:	118	Mwadi Mabika	Los Angeles, 2003
2-Game Series:	66	Sheri Sam	Seattle, 2004
Game:	40	Most recently: Tamecka Dixon/Mwadi Mabika	
duille.	40	most recently. ramecka Dixon/ wwat Wabika	@ Los Angeles, 9/1/03



- **SCHEDULE**
- TABLE OF CONTENTS
- **7** 2010 ROSTER

PLAYERS

- NICKY **ANOSIKE**
- SEIMONE **AUGUSTUS**
- **F** REBEKKAH **BRUNSON**
- **V** QUANITRA HOLLINGSWORTH
- **▼** CHARDE **HOUSTON**
- MAÏGA-BA
- **▼** GABRIELA **MARGINEAN**
- NÚRIA **MARTÍNEZ**
- ▼ RASHANDA McCANTS
- **▶** LINDSAY **WHALEN**
- CANDICE WIGGINS
- MONICA WRIGHT
- FREE **AGENTS**

SECTIONS

- ADMINISTRATION
- **MEDIA**
- **7** 2009 RECAP
- **▶** HISTORY
- **▼** RECORDS
- PRESEASON
- OPPONENTS

COMMUNITY

- **WNBA**

OPPONENT TEAM PLAYOFF HIGHS

OPPONENT TEAM PLAYOFF LOWS

MOST POINTS		THE RESERVE OF THE PARTY OF THE	
Game: Half:	80 49	@ Los Angeles Los Angeles @ Minnesota (1st)	8/30/03 8/28/03
MOST FIELD GOALS MAD	E		
Game:	31	@ Los Angeles	9/1/03
MOST FIELD GOALS ATTE	MPTED		
Game:	64	@ Seattle	9/27/04
HIGHEST FIELD-GOAL PEI	RCENTA	GE	
Game: .5	18	(29-56) Los Angeles @ Minnesota	8/28/03
MOST THREE-POINT FIELD	GOALS	S MADE —	17 17 17 1
Game:	4	@ Seattle	9/27/04
MOST THREE-POINT FIELD	GOALS	S ATTEMPTED —	
Game:	15	@ Los Angeles	8/30/03
HIGHEST THREE-POINT FI	ELD-GO	AL PERCENTAGE	
	75	(3-8) Los Angeles @ Minnesota	8/28/03;
		(3-8) Seattle @ Minnesota	9/25/04
MOST FREE THROWS MAI	DE —		
Game:	23	@ Los Angeles	8/30/03
MOST FREE THROWS ATT	EMPTED		
Game:	28	@ Los Angeles	8/30/03
HIGHEST FREE-THROW PI	ERCENT	AGE —	
Game: 1.0	00	(11-11) Los Angeles @ Minnesota	8/28/03
MOST REBOUNDS —			
Game:	32	Seattle @ Minnesota	9/25/04
MOST OFFENSIVE REBOU	NDS —		
Game:	11	Seattle @ Minnesota	9/25/04
MOST DEFENSIVE REBOU		A STATE OF THE STA	
Game:	23	@ Los Angeles	9/1/03
MOST ASSISTS ———			
Game:	25	@ Los Angeles	9/1/03
MOST BLOCKED SHOTS			
Game:	8	@ Los Angeles	9/1/03
MOST STEALS			
Game:	15	@ Los Angeles	8/30/03
MOST PERSONAL FOULS			
Game:	24	Los Angeles @ Minnesota	8/28/03;
		@ Los Angeles	8/30/03
MOST TURNOVERS -			
Game:	16	Los Angeles @ Minnesota	8/28/03;
		@ Los Angeles	8/30/03

Game:	64	@ Seattle	9/27/04
Half:	23	Los Angeles @ Minnesota (2nd)	8/28/03
FEWEST FIELD GOA	LS MADE -		
Game:	26	@ Seattle	9/27/04
FEWEST FIELD GOA	LS ATTEMP	TED —	
Game:	56	Los Angeles @ Minnesota	8/28/03
LOWEST FIELD-GOA	I DEDCENT	AGF	7
Game:	.406	(26-64) @ Seattle	9/27/04
	ALT PLET		
FEWEST THREE-POI			0.44.00
Game:	2	@ Los Angeles	9/1/03
FEWEST THREE-POI	NT FIELD G	DALS ATTEMPTED —	
Game:	7	@ Los Angeles	9/1/03
LOWEST THREE-PO	NT FIELD-G	OAL PERCENTAGE —	
Game:	.200	(3-15) @ Los Angeles	8/30/03
TEWEST FOR THE	WC MADE		
FEWEST FREE THRO Game:	WS MADE	@ Seattle	9/27/04
			0,2.,0.
FEWEST FREE THRO			0.07.04
Game:	10	@ Seattle	9/27/04
LOWEST FREE-THRO	W PERCEN	TAGE	
Game:	.600	(9-15) Seattle @ Minnesota	9/25/04
FEWEST REBOUNDS	· —		
Game:	26	@ Los Angeles	8/30/03
FEWEST OFFENSIVE	DEDOUND		
FEWEST OFFENSIVE Game:	REBOUND:	@ Los Angeles	9/1/03
FEWEST DEFENSIVI			0./20./02
Game:	16	@ Los Angeles	8/30/03
FEWEST ASSISTS -			100000000000000000000000000000000000000
Game:	16	Los Angeles @ Minnesota	8/28/03
FEWEST BLOCKED	SHOTS —		
Game:	2	Los Angeles @ Minnesota	8/28/03
FEWEST STEALS - Game:	5	Los Angeles @ Minnesota	8/28/03
	3	Los Aligoido e Millilesota	0/20/03
	FOULS -		
FEWEST PERSONAL			
FEWEST PERSONAL Game:	15	@ Seattle	9/27/04
	15	@ Seattle	9/27/04



- SCHEDULE
- **TABLE OF CONTENTS**
- **7** 2010 ROSTER

PLAYERS

- NICKY **ANOSIKE**
- SEIMONE **AUGUSTUS**
- REBEKKAH **Brunson**
- P QUANITRA Hollingsworth
- CHARDE **HOUSTON**
- MAIGA-BA
- ▼ GABRIELA **MARGINEAN**
- NÚRIA **MARTÍNEZ**
- RASHANDA McCANTS
- LINDSAY WHALEN
- CANDICE WIGGINS
- MONICA WRIGHT
- FREE **AGENTS**

SECTIONS

- ADMINISTRATION
- MEDIA
- **7** 2009 RECAP
- **MISTORY**
- ▼ RECORDS
- PLAYOFFS
- PRESEASON
- OPPONENTS
- **V** WNBA

2004 PLAYOFFS VS. SEATTLE

FIRST ROUND: Seattle wins series, 2-0.

GAME 1 - SEPTEMBER 25 AT TARG	ET CE	NTER			Attendance - 4,277		Time - 1:51
	1	2		Final	Hi Scorer	Hi Reb	Hi Assist
Seattle	32	38	-	70	Jackson 14	Sam 10	Sam 7
Minnesota	24	34	-	58	Ohlde 17	Williams 8	Ohlde 6
GAME 2 - SEPTEMBER 27 AT KEYA	ARENA				Attendance - 7,261		Time - 2:01
	1	2		Final	Hi Scorer	Hi Reb	Hi Assist
Minnesota	27	27	_	54	Abrosimova 14	Williams 9	Williams 4
Seattle	28	36	_	64	Jackson 18	Lennox 7	Sam 5

2004 VS. SEATTLE (0-2)

										H	eboun	ds							
Player	G	GS	Min	FG-A	Pct	3FG-A	Pct	FT-A	Pct	Off	Def	Tot	Ast	PF-DQ	Stl	TO	Blk	Pts	Avg
Ohlde	2	2	74	11-23	.478	0-0		6-10	.600	4	6	10	9	5-0	1	6	0	28	14.0
Williams	2	2	72	10-16	.625	0-2	.000	4-4	1.00	5	12	17	6	4-0	1	1	0	24	12.0
Abrosimova	2	2	67	8-23	.348	2-8	.250	2-4	.500	3	6	9	3	7-0	1	3	2	20	10.0
Lassiter	2	0	30	3-7	.429	3-6	.500	0-0		0	4	4	1	5-0	2	4	3	9	4.5
Jacobs	2	0	36	3-5	.600	1-2	.500	1-2	.500	0	1	1	2	0-0	0	4	0	8	4.0
Darling	2	2	44	2-9	.222	2-3	.667	1-2	.500	2	1	3	3	4-0	3	11	0	7	3.5
Edwards	2	2	43	1-6	.167	1-5	.200	3-4	.750	1	4	5	2	5-0	3	4	1	6	3.0
Lovelace-Tolbert	2	0	17	2-4	.500	0-1	.000	2-4	.500	1	2	3	1	0-0	0	1	1	6	3.0
Hayden	2	0	16	2-7	.286	0-0		0-0		0	2	2	0	2-0	0	3	1	4	2.0
Butts	1	0	1	0-0		0-0		0-0		0	0	0	0	1-0	0	2	0	0	0.0
Lynx	2		400	42-100	.420	9-27	.333	19-30	.633	16	38	54	27	33-0	11	40	8	112	56.0
Storm	2		400	55-125	.440	7-20	.350	17-25	.680	20	41	61	40	34-0	24	27	10	134	67.0

Game One at Target Center - Saturday, Sept. 25

Seattle 70, Minnesota 58

Lauren Jackson and Sheri Sam combined to score 23 of their 25 points in the second half as Seattle handed the Lynx a 70-58 defeat in Game 1 of their WNBA Playoff series on Sept. 25 at Target Center. The Storm held Minnesota without a basket for the opening five minutes to grab an eight-point lead. Trailing 15-7 midway through the first half, the Lynx rattled off 13 unanswered points over a four-minute stretch. Amanda Lassiter fueled the outburst with three 3-pointers, but after Tamika Williams' layup made it 22-16, Seattle responded with a 12-0 run of its own. Minnesota committed turnovers on seven consecutive possessions, helping the Storm build a 32-24 halftime lead. Two Svetlana Abrosimova baskets cut Seattle's lead to four early in the second half, and the Lynx were within 40-35 before Jackson erupted for 10 points in a span of 3:30 that doubled the Storm's lead to 54-44. After Nicole Ohlde cut the lead to six, Seattle used an 11-4 spurt to grab its biggest lead of the night at 65-52 with 5:40 to play. Tully Bevilaqua's trey capped the run, and Minnesota could get no closer than nine the rest of the way as the Storm picked up the first playoff victory in franchise history. Jackson finished with 14 points, while Sam tallied 11 points, a playoff-career-high 10 rebounds and seven assists. Ohlde's 17 points and six assists led the Lynx, with Williams adding 16 points and eight rebounds, and Lassiter scoring nine points.

Game Two at KeyArena - Monday, Sept. 27 Seattle 64, Minnesota 54

Lauren Jackson scored 18 points and Seattle advanced to the Western Conference finals with a 64-54 victory over the Lynx on Sept. 27, sweeping the best-of-three series. Nicole Ohlde's three-point play triggered a 7-0 spurt that gave Minnesota a 13-10 lead midway through the first half. The Storm, having lost Sue Bird earlier in the contest due to a broken nose, battled back in front when Alicia Thompson converted a three-point play at the 10:16 mark. The Lynx then used a pair of Stacey Lovelace-Tolbert jumpers to reclaim a four-point margin, but after Vanessa Hayden's layup put Minnesota in front 22-19, Seattle held the Lynx without a basket for more than five minutes and Jackson's basket helped the Storm build a 28-27 halftime edge. Down five early in the second half, Minnesota got nine points from Svetlana Abrosimova in a four-minute stretch to jump ahead 45-41. Seattle rallied to tie before Amber Jacobs struck from 3-point distance for a 48-45 Lynx lead with 9:47 to play, but Minnesota endured a seven-minute drought without a field goal as the Storm took control with a 14-1 run. A Janell Burse layup capped the uprising, which left Seattle ahead 59-49 with 2:51 to play. Abrosimova finally ended the scoring lull, but the Lynx did not threaten down the stretch in suffering their second straight first-round playoff ouster. Abrosimova led Minnesota with 14 points while Ohlde added 11 and Tamika Williams grabbed nine rebounds.





- SCHEDULE
- **TABLE OF CONTENTS**
- **7** 2010 ROSTER

PLAYERS

- NICKY ANOSIKE
- SEIMONE **AUGUSTUS**
- REBEKKAH **Brunson**
- P QUANITRA Hollingsworth
- CHARDE **HOUSTON**
- MAMCHÉTOU **MAÏGA-BA**
- **▼** GABRIELA **MARGINEAN**
- NÚRIA **MARTÍNEZ**
- RASHANDA McCANTS
- LINDSAY WHALEN
- CANDICE **WIGGINS**
- MONICA WRIGHT
- FREE **AGENTS**

SECTIONS

- ADMINISTRATION
- MEDIA
- **7** 2009 RECAP
- HISTORY
- **▼** RECORDS
- PLAYOFFS
- PRESEASON
- OPPONENTS
- ____
- WNBACOMMUNITY

2003 PLAYOFFS VS. LOS ANGELES

FIRST ROUND: Los Angeles wins series, 2-1.

GAME 1 - AUGUST 28 AT TARGET CENTI	ER			Attendance - 3	3,622	Time - 2:01
1	2		Final	Hi Scorer	Hi Reb	Hi Assist
Los Angeles49	23	-	72	Leslie 24	Leslie/Milton 7	Dixon 5
Minnesota32	42	-	74	Smith 23	Burse/Williams 6	Edwards 9
GAME 2 - AUGUST 30 AT STAPLES CENT	TER			Attendance - 8	3,128	Time - 2:10
1	2		Final	Hi Scorer	Hi Reb	Hi Assist
Minnesota26	43	_	69	Smith 18	Williams 7	Harrower/Williams 3
Los Angeles36	44	-	80	Leslie 20	Milton 10	Teasley 8
GAME 3 - SEPTEMBER 1 AT STAPLES C	ENTER			Attendance - 6	5,920	Time - 2:03
1	2		Final	Hi Scorer	Hi Reb	Hi Assist
Minnesota26	38	_	64	Williams 17	Williams 9	Edwards 8
Los Angeles38	36	_	74	Leslie 22	Leslie/Mabika 7	Teasley 8

2003 VS. LOS ANGELES (1-2)

										K	enoun	as							
Player	G	GS	Min	FG-A	Pct	3FG-A	Pct	FT-A	Pct	Off	Def	Tot	Ast	PF-DQ	Stl	TO	Blk	Pts	Avg
Smith	3	3	120	18-42	.429	5-14	.357	11-12	.917	3	10	13	9	11-0	1	8	0	52	17.3
Williams	3	3	116	17-28	.607	0-0		16-24	.667	12	10	22	3	5-0	7	4	1	50	16.7
Sam	3	0	74	10-28	.357	0-4	.000	6-8	.750	5	11	16	8	6-0	6	8	0	26	8.7
Abrosimova	3	3	69	6-22	.273	3-7	.429	8-8	1.00	1	4	5	4	8-0	4	8	1	23	7.7
Edwards	3	3	83	6-19	.316	4-12	.333	4-4	1.00	1	9	10	19	6-0	5	8	1	20	6.7
Burse	3	3	42	6-18	.333	0-0		4-6	.667	2	7	9	2	3-0	4	3	2	16	5.3
Harrower	3	0	65	4-11	.364	2-7	.286	1-2	.500	1	6	7	5	6-0	1	3	0	11	3.7
Van Gorp	3	0	31	2-7	.286	0-0		5-8	.625	0	1	1	3	11-0	1	4	3	9	3.0
Lynx	3		600	69-175	.394	14-44	.318	55-72	.764	25	58	83	53	56-0	29	47	8	207	69.0
Sparks	3		600	87-180	.483	8-30	.267	44-55	.800	25	59	84	61	65-1	27	47	15	226	75.3



Game One at Target Center - Thursday, August 28

Minnesota 74, Los Angeles 72

Tamika Williams' steal and layup with 7.4 seconds remaining capped a monumental comeback as the Lynx handed Los Angeles a 74-72 setback in Game 1 of the best-of-three WNBA Playoff series on Aug. 28 at Target Center. The Sparks stormed out to a 17-6 lead less than five minutes into the contest, hitting eight of their first nine shots. Lisa Leslie poured in 17 points in the first half, which ended with Los Angeles on top 49-32 after Tamecka Dixon's three-pointer in the closing seconds. A jumper by Dixon gave the Sparks a 21-point advantage early in the second half, but Katie Smith ignited a 9-0 burst that sliced Minnesota's deficit to 53-41. Trailing by 10 with under nine minutes remaining, the Lynx outscored Los Angeles 13-2 to take their first lead of the night at 62-61 on a Williams layup. Leslie answered with a three-point play to reclaim the lead for L.A., but Teresa Edwards put Minnesota back in front 69-68 with a three-pointer at the 2:42 mark. Baskets by Mwadi Mabika and Leslie gave the Sparks a three-point edge in the final minute, setting the stage for a game-tying Smith trey that made it 72-72 with 24.4 seconds left. Williams then stole Mabika's inbound pass and drove for the go-ahead score. Edwards and Janell Burse combined to knock the ball loose from Mabika as time expired. Leslie finished with 24 points and Dixon added 18 for Los Angeles, which lost Nikki Teasley to injury midway through the first half. Smith's 23 points and Dixon added 18 for Los Angeles, while Williams chipped in 16 points and Edwards handed out nine assists. Minnesota set a WNBA playoff record for largest comeback after trailing by as many as 21 points.

Game Two at STAPLES Center - Saturday, August 30 Los Angeles 80, Minnesota 69

Lisa Leslie had 20 points and nine rebounds as Los Angeles squared its first-round series by downing the Lynx, 80-69, on Aug. 30 at STAPLES Center. Janell Burse's three-point play gave Minnesota its only lead of the night at 5-3, before Mwadi Mabika sank a three-pointer to put the Sparks on top. Leslie's jumper capped a 10-0 surge that stretched L.A.'s lead to 13 midway through the first half. Trailing 30-15, the Lynx used a 9-2 spurt to close within eight on a Svetlana Abrosimova trey. The half ended with Los Angeles in front 36-26, taking advantage of 15 Minnesota turnovers for 16 points. The Sparks reeled off 10 unanswered points – four each by Leslie and Mabika — to open up the biggest lead of the night at 54-32 with 13:17 remaining. Minnesota battled back to within 73-65 when Teresa Edwards connected from long distance at the 3:05 mark, but the Lynx misfired on a pair of three-point attempts that would have sliced the deficit to five. Leslie answered on L.A.'s next possession, and the Sparks sank five consecutive free throws to seal the win. All five Los Angeles starters reached double figures, with DeLisha Milton and Tamecka Dixon tallying 17 points apiece and Milton grabbing 10 rebounds. Katie Smith's 18 points topped Minnesota, while Tamika Williams added 17 points and seven boards.

Game Three at STAPLES Center - Monday, September 1 Los Angeles 74, Minnesota 64

Lisa Leslie tallied 22 points and five blocks, and all five Los Angeles starters reached double figures in the series-clinching 74-64 win over the Lynx at STAPLES Center. Leslie scored the final two baskets of a 12-2 surge that gave the Sparks a 28-15 lead with 6:06 left in the first half. Minnesota chipped away with a pair of Katie Smith baskets sandwiched around Teresa Edwards' three-pointer to close within seven, but L.A. outscored the Lynx 6-1 down the stretch to take a 38-26 lead at intermission. DeLisha Milton had 12 first-half points to top the Sparks, who shot 50 percent from the floor while holding Minnesota to 32 percent. A three-point play by Leslie in the second half's opening minute gave Los Angeles its biggest lead of the night at 43-28. The Lynx rallied to within eight on a three-point play by Smith with 8:01 remaining, and Kristi Harrower's trey with 6:10 to play narrowed the deficit to 62-55. However, Mwadi Mabika answered on the Sparks' next possession and Leslie followed with a layup to push the margin back to 11, spoiling the second-half effort of Minnesota's Tamika Williams, who scored all 17 of her team-high points after intermission. Smith chipped in 11 points for the Lynx, while Edwards netted eight points and eight assists. Sheri Sam had seven points, eight rebounds and five steals. Tamecka Dixon scored 14 points for Los Angeles, with Milton and Nikki Teasley adding 13 apiece. Teasley also registered eight assists.



PRESEASON

2010 Minnesota Lynx Media Guide





SCHEDULE TABLE OF CONTENTS 2010 ROSTER PLAYERS ADMINISTRATION MEDIA 2009 RECAP HISTORY RECORDS PLAYOFFS PRESEASON OPPONENTS WNBA COMMUNITY



- SCHEDULE
- TABLE OF CONTENTS
- 2010 ROSTER

PLAYERS

- NICKY **ANOSIKE**
- SEIMONE **AUGUSTUS**
- REBEKKAH **BRUNSON**
- OUANITRA **HOLLINGSWORTH**
- CHARDE **HOUSTON**
- MAIGA-BA
- GABRIELA **MARGINEAN**
- NÚRIA **MARTÍNEZ**
- RASHANDA McCANTS
- LINDSAY **WHALEN**
- CANDICE **WIGGINS**
- MONICA **WRIGHT**
- FREE **AGENTS**

SECTIONS

- **ADMINISTRATION**
- MEDIA
- 2009 RECAP
- HISTORY
- RECORDS
- PLAYOFFS
- **▶** PRESEASON
- **OPPONENTS**

COMMUNITY

- WNBA

2010 PRESEASON INFO

2010 Preseason Schedule

Date	Opponent	Site	Time	Result
April 30	Chicago Sky	Gangelhoff Center	12:00 p.m. (CT)	L 78-87
		St. Paul, MN		
May 6	Chicago Sky	Allstate Arena	7:00 p.m. (CT)	L 65-74
		Chicago, III		

2009 Preseason Results (0-1)

Date	Score	Opponent	Site
May 23	L 51-68	Indiana Fever	Claire Lynch Hall, St. Joseph, Minn

2010 Training Camp Information

Training Camp Practices

April 25 - June 14

Media access will be the final 30 minutes of practice. Lynx players and coaches will be available for interviews immediately following practice. Most practices will be held at the Lynx practice facility in Lifetime Fitness located inside Target Center. The Lifetime Fitness entrance is located on the corner of Sixth Street and First Avenue across the street from Butler Square.

PRACTICE LOCATIONS AND TIMES ARE SUBJECT TO CHANGE WITHOUT NOTICE. For day-to-day updates on practice schedules and media availability, please call the Lynx public relations department at 612-673-1602.

Practice Facility - Lifetime Fitness (inside Target Center) Target Center (arena floor) - 600 First Avenue North, Minneapolis Williams Arena - 1925 SE University Ave, Minneapolis

2010 Training Camp Schedule

DAY	DATE	LOCATION	PRACTICE 1
Sunday	April 25	Practice Facility	10:00 a.m 12:00 p.m.
Monday	April 26	Practice Facility	10:00 a.m 12:00 p.m.
Tuesday	April 27	Practice Facility	10:00 a.m 12:00 p.m.
Wednesday	April 28	Practice Facility	10:00 a.m 12:00 p.m.
Thursday	April 29	Practice Facility	10:00 a.m 11:30 a.m.
Friday	April 30	Gangelhoff Center	vs. Chicago - 12:00 p.m.
Saturday	May 1	No Practic	e
Sunday	May 2	Practice Facility	10:00 a.m 12:00 p.m
Monday	May 3	Practice Facility	10:00 a.m 12:00 p.m.
Tuesday	May 4	Practice Facility	10:00 a.m 12:00 p.m.
Wednesday	May 5	Practice Facility	10:00 a.m 11:30 a.m.
Thursday	May 6	Allstate Arena	@ Chicago - 7:00 p.m.
Friday	May 7	No Practice	
Saturday	May 8	U of M Sports Pavilion	9:00 a.m 12:00 p.m. (Open Practice)
Sunday	May 9	Practice Facility	4:00 p.m 6:00 p.m.
Monday	May 10	Practice Facility	10:00 a.m 12:00 p.m.
Tuesday	May 11	Practice Facility	10:00 a.m 12:00 p.m.
Wednesday	May 12	Main Court	4:00 p.m 6:00 p.m. (Scrimmage vs. Chinese National Team)
Thursday	May 13	No Practice	;
Friday	May 14	Practice Facility	10:30 a.m 11:30 a.m.

All-Time Preseason Results

Date	W/L	Score	Opponent	Site
06/04/99	Ĺ	76-80	Orlando Miracle	Mankato, Minn.
06/06/99	L	71-81	Orlando Miracle	Orlando Arena
05 (40 (00		00.70	01 1 11 011 1	0. 1. 0. 0.
05/13/00	L	68-73	Charlotte Sting	Charlotte Coliseum
05/20/00	W	84-65	Charlotte Sting	Target Center
05/24/00	L	65-78	Utah Starzz	Delta Center
05/26/00	W	95-67	Portland Fire	Rochester, Minn.
05/12/01	W	67-63	Charlotte Sting	Spartanburg, S.C.
05/16/01	L	51-53	Portland Fire	Rose Garden
05/18/01	W	81-63	Utah Starzz	Target Center
05/26/01	W	64-58	Charlotte Sting	Target Center
00/20/01		0100	onanotte oting	Talgot contor
05/11/02	W	59-50	Charlotte Sting	Target Center
05/18/02	L	67-76	Charlotte Sting	Charlotte, N.C.
05/21/02	L	57-68	Indiana Fever	Target Center
,,				
05/06/03	W	86-72	Detroit Shock	Target Center
05/09/03	L	46-52	Washington Mystics	Rochester, Minn.
05/14/03	W	72-64	Detroit Shock	Birch Run, Mich.
, , ,				
05/05/04	W	78-60	Sacramento Monarchs	Albuquerque, N.M.
05/11/04	W	74-65	Detroit Shock	Target Center
05/15/04	W	58-56	Detroit Shock	Pittsburgh, Pa.
05/01/05	L	71-76	Connecticut Sun	Uncasville, Conn.
05/07/05	L	70-76	Detroit Shock	Kansas City, Mo.
05/14/05	L	66-91	Connecticut Sun	Williams Arena (U. of Minn.)
05/13/06	W	84-75	Seattle Storm	Sports Pavilion (U. of Minn.)
,,				(
05/05/07	L	56-62	San Antonio Silver Stars	Charles Koch Arena (Wichita State Univ.)
05/13/07	W	63-55	Los Angeles Sparks	Pete Maravich Assembly Center (LSU)
00, 10, 01		00 00	2007iiigoloo opumo	Total maranananananananananananananananananana
05/01/08	W	68-57	Connecticut Sun	Target Center
05/07/08	W	78-64	Indiana Fever	Conseco Fieldhouse
05/11/08	ï	105-106 (20T)	Los Angeles Sparks	Betty Englestad Sioux Center (Grand Forks, ND)
00/11/00	_	100 100 (201)	Loo All Bolos Opullo	betty Englested oloux conten (draine Forms, ND)
05/23/09	L	51-68	Indiana Fever	Claire Lynch Hall (College of St. Benedict; St. Joseph, Minn.)
04/30/10	L	78-87	Chicago Sky	Galgelhoff Arena (Concordia University, St. Paul)
05/06/10	ī	65-74	Chicago Sky	Allstate Arena
00,00,10				

All-Time Preseason Record 15-16

1999: 0-2	2001: 3-1	2003: 2-1	2005: 0-3	2007: 1-1
2000: 2-2	2002: 1-2	2004: 3-0	2006: 1-0	2008: 2-1
2000- 0.1	2010: 0.2			



OPPONENTS

2010 Minnesota Lynx Media Guide





SCHEDULE TABLE OF CONTENTS 2010 ROSTER PLAYERS ADMINISTRATION MEDIA 2009 RECAP HISTORY RECORDS PLAYOFFS PRESEASON OPPONENTS WNBA COMMUNITY



- SCHEDULE
- TABLE OF CONTENTS
- **2010 ROSTER**

PLAYERS

- NICKY ANOSIKE
- SEIMONE AUGUSTUS
- REBEKKAH **BRUNSON**
- **V** QUANITRA **HOLLINGSWORTH**
- CHARDE **HOUSTON**
- ▼ HAMCHÉTOU MAÏGA-BA
- GABRIELA MARGINEAN
- NÚRIA MARTÍNEZ
- RASHANDA McCANTS
- LINDSAY WHALEN
- CANDICE WIGGINS
- MONICA WRIGHT
- FREE **AGENTS**

SECTIONS

- ADMINISTRATION
- MEDIA
- **2009 RECAP**
- HISTORY
- **▼** RECORDS
- **PLAYOFFS**
- **PRESEASON**

- **WNBA**
- COMMUNITY

ATLANTA DREAM



Angel McCoughtry



2010 SEASON

July 1 @ ATL 6 p.m. CT July 14 @ MIN 12 p.m. CT 83 Walton Street, Suite 500 • Atlanta, GA 30303 • (404) 604-2626 • Fax: (404) 954-66668

Owner: Kathy Betty

President & COO: Toby Wyman

General Manager & Head Coach: Marynell Meadors

Assistant Coaches: Fred Williams, Carol Ross

Head Athletic Trainer: Kim Moseley

Director of Basketball Operations: Sue Panek

Director of Media Relations: Tonya Alleyne

Television: TBD

Home Court: Philips Arena (10,039)

Team Colors: Dream Red, Dream Blue, Dream Light Blue, and Dream Navy

2009 Season: 18-16

2009 Postseason: Lost in 1st Round to Detroit Shock

All-Time Record (Founded): 22-46 (2008)

SFRIFS FACTS -

Overall: 1-3 · Home: 1-1 · Road: 0-2 · Preseason: 0-0

Current Streak: L3 · Home: L1 · Road: L2

Last Lynx Win: 90-82 @ Mlinnesota (7/19/06)

Last Lynx Loss: 72-78 @ Chicago (6/3/07)

Last Home Win: 90-82 @ Mlinnesota (7/19/06)

Last Home Loss: 5/25/07 (77-82)

Last Road Win: N/A

Last Road Loss: 6/3/07 (72-78)

Biggest Lynx Win: 8 (90-82 @ Minnesota, 7/19/06)

Biggest Lynx Loss: 14 (65-79 @ Chicago, 7/28/06)

Lynx High Point Total: 90 (90-82 @ Minnesota, 7/19/06)

Lynx Low Point Total: 65 (65-79 @ Chicago, 7/28/06)

Sky High Point Total: 82 (82-90 @ Minnesota, 7/19/06)

Sky Low Point Total: 78 (78-72 @ Chicago, 6/3/07)

2009 LYNX VS. DREAM (1-1)

Date	Site	W/L	Score	Lynx High
06/30/09	ATL	W	91-85	Wiggins-23
07/15/09	MIN	L	77-91	Anosike-22

Attendance Dream High Margues-31 7.686 Holdsclaw-22 11.245

2009 SEASON SERIES STATS

MINNESOTA PLAYER Anosike Houston Wiggins Hodges Montgomery McCants Miller Humphrey (TOT) Hollingsworth Pringle Thomas LYNX	G-GS 2-2 2-2 2-2 2-2 2-0 2-0 2-0 2-0 2-0 1-0 2	MIN 64 70 57 67 46 29 41 34 16 8 1	FG-FGA 11-23 13-32 10-29 10-21 5-18 3-6 3-10 4-15 1-2 1-2 0-0 57-143	PCT .478 .406 .345 .476 .278 .500 .300 .267 .500 .500	3FG-FGA 0-0 1-5 5-13 6-14 4-10 1-3 1-5 3-7 0-0 0-0 18-50	PCT	FT-FTA 17-19 4-5 5-5 1-1 3-4 2-4 2-2 1-3 2-2 0-0 0-0 36-42	PCT .895 .800 1.000 1.000 .750 .500 1.000 .333 1.000	OFF 77 71 11 22 22 21 11 00 00 23	DEF 10 15 2 7 6 0 5 7 4 0 0 49	TOT 17 22 3 8 8 2 7 8 5 0 0 72	AST 58 4 4 5 9 0 5 0 0 0 0 0 36	PF-DQ 8-0 5-0 8-0 5-0 2-0 3-0 7-0 2-0 0-0 0-0	STL 8 2 6 2 1 1 3 0 0 0 0 2 3	TO 5 4 6 7 5 2 1 4 0 1 1 34	BLK 0 0 0 0 0 1 0 1 0 3 0 4	PTS 39 31 30 27 17 9 9 12 4 2 0 168	AVG 19.5 15.5 15.0 13.5 8.5 4.5 4.5 4.0 2.0 1.0 0.0 84.0	HI 222 166 233 15 9 7 7 66 4 2 0 91
ATLANTA PLAYER Castro Marques Holdsclaw Latta Lyttle McCoughtry de Souza Miller Snow Price (TOT) Lacy Lehning Teasley DREAM	G-GS 2-2 2-2 1-0 2-2 2-0 2-0 2-0 2-0 2-1 1-1 2	MIN 566 69 24 59 21 40 31 41 14 21 25 13 400	FG-FGA 19-30 17-34 4-7 8-18 6-10 4-12 6-9 3-6 2-4 1-9 0-1 68-137	PCT .633 .500 .571 .444 .600 .333 .667 .500 .111 .000 .000	3FG-FGA 6-8 1-3 2-3 0-0 0-0 0-0 0-0 0-0 0-1 0-1 9-16	PCT .750 .333 .667	FT-FTA 7-9 7-8 1-2 3-3 3-4 4-7 0-0 4-4 0-0 2-2 0-0 0-0 31-39	PCT .778 .875 .500 1.000 .750 .571 1.000	0FF 2 3 0 3 0 4 2 1 2 1 0 0 0 16	DEF 2 8 0 14 2 11 0 9 0 4 2 0 52	TOT 4 11 0 17 2 15 2 10 2 5 2 0 68	AST 15 3 2 1 1 2 1 0 0 9 9 2 27	PF-DQ 6-0 3-0 2-0 6-0 3-0 2-0 3-0 2-0 3-0 1-0 38-0	STL 4 3 0 6 0 1 1 1 0 0 0 0 1 1 7	77 70 32 31 21 03 22 31	BLK 0 0 3 0 3 0 3 0 0 0 0 0 9	PTS 51 42 11 19 15 12 12 10 4 4 0 0 0 176	AVG 25.5 21.0 11.0 9.5 7.5 6.0 5.0 4.0 2.0 0.0 0.0 88.0	HI 31 28 11 10 12 9 10 6 4 4 0 0

Eastern Conference



- SCHEDULE
- TABLE OF CONTENTS
- **2010 ROSTER**

PLAYERS


- NICKY **ANOSIKE**
- SEIMONE **AUGUSTUS**
- REBEKKAH **BRUNSON**
- **V** QUANITRA **HOLLINGSWORTH**
- CHARDE HOUSTON
- ▼ HAMCHÉTOU MAÏGA-BA
- GABRIELA **MARGINEAN**
- NÚRIA **MARTÍNEZ**
- RASHANDA McCANTS
- **V** LINDSAY **WHALEN**
- CANDICE WIGGINS
- MONICA WRIGHT
- FREE **AGENTS**

SECTIONS

- ADMINISTRATION
- MEDIA
- **2009 RECAP**
- HISTORY
- **F** RECORDS
- **PLAYOFFS**
- **PRESEASON**

- **WNBA**
- COMMUNITY





Sylvia Fowles



2010 SEASON

May 29 (a) MIN 7 p.m. CT Aug. 7 (a) CHI 2 p.m. CT

20 W Kinzie St., Suite 1010 • Chicago, IL 60654 • (312) 828-9550 • Fax: (312) 828-9979

Principle Owner: Michael Alter President/CEO: Margaret Stender

General Manager & Head Coach: Steven Key

Assistant Coach: Stephanie White

Head Athletic Trainer: TBD

Media and Web-Based Communications Manager: Matt Kurnick

Television: CN 1000

Home Court: Allstate Arena (7,000, but expandable to

Team Colors: Light Blue, Yellow and White

2009 Season: 16-18; 5th in the Eastern Conference

2009 Postseason: N/A

All-Time Record (Founded): 47-89 (2006)

SERIES FACTS

Overall: 3-5 · Home: 2-2 · Road: 1-3

Current Streak: Lost 1 Home Streak: Won 1

Road Streak: Lost 1

Last Home Win: 6/06/09 (102-85)

Last Home Loss: 7/1/08 (71-73)

Last Road Win: 5/29/08 (75-69) Last Road Loss: 8/15/09 (76-79)

Lynx largest margin of victory: 17; 6/06/09, Minnesota, 102-85

Lynx high point total: 102; 6/06/09, Minnesota, 102-85

Lynx low point total: 65; 7/28/06, Chicago, 65-79

Sky largest margin of victory: 14; 7/28/06, Chicago, 65-79 Sky high point total: 85; 6/06/09, Minnesota, 85-102

Sky low point total: 69; 5/29/08, Chicago, 75-69

2009 LYNX VS. SKY (1-1)

Date	Site	W/L	Score	Lynx High	Sky High	Attendance
06/06/09	MIN	W	102-85	Augustus-23	Perkins-24	8,708
08/15/09	CHI	L	76-79	Hodges-25	Thorn-17	3,877

2009 SEASON SERIES STATS

MINNESOTA PLAYER Augustus Wiggins Hodges Houston Pringle Montgomery Anosike Hollingsworth Montanana McCants Miller Humphrey (TOT) Humphrey (MIN) Thomas	G-GS 1-1 2-2 2-1 1-0 2-1 2-2 2-0 2-1 3-0 1-0 1-0 2-1	MIN 30 65 46 34 15 46 55 26 16 36 25 18 6	FG-FGA 6-13 10-22 10-18 10-21 4-4 4-12 4-11 5-9 2-3 2-8 2-7 3-6 2-4 0-0 61-132	PCT .462 .455 .556 .476 1.000 .333 .364 .556 .667 .250 .286 .500 .500	3FG-FGA 1-4 5-11 6-12 0-2 0-0 0-0 1-2 0-1 1-3 1-3 1-3 1-3 1-3	.333 .000 .000 .000 .000 .333 .333 .333	FT-FTA 10-10 9-9 2-2 7-11 1-1 5-6 3-6 1-1 0-0 1-2 0-0 0-0 0-0 39-48	PCT 1.000 1.000 1.000 .636 1.000 .833 .500 1.000 .500	0FF 2 1 1 4 1 1 3 1 2 1 1 1 1 1 1 1 1 1 1 1 1 1 1 1	DEF 1 2 7 3 1 3 10 4 0 2 4 3 3 0 40 40	TOT 33887 244135 5235 544 40 0 59	AST 1 9 7 3 1 7 12 0 1 1 2 2 0 1 4 5	PF-DQ 1-0 5-0 3-0 6-0 2-0 2-0 2-0 2-0 7-0 6-0 3-0 0-0 46-0	STL 1 3 1 3 0 3 7 0 0 2 1 0 0 0 2 1	T0 1234 225 403 200 00 29	BLK 0 0 1 2 1 1 4 0 0 0 1 0 0 1 0 0 1 0 0 0 0 0 0 0	PTS 23 34 28 27 9 15 11 11 5 5 7 7 5 0 178	AVG 23.0 17.0 14.0 13.5 9.0 7.5 5.5 5.5 2.5 2.5 2.3 5.0 0.0 89.0	HI 23 20 25 15 9 9 11 6 5 4 3 5 5 0 102
CHICAGO PLAYER Dupree Perkins Fowles Canty Thorn Price Ely Sharp Wyckoff Nan Tollver Young (CHI) Mattera (TOT) SKY	G-GS 2-2 2-2 2-2 2-2 2-0 1-0 1-1 1-1 2-0 2-0 1-0 1-0 2-0 2-0	MIN 67 61 62 58 34 14 31 6 25 24 16 4 4 8 400	FG-FGA 14-30 12-25 11-18 5-11 5-11 2-4 3-10 1-1 1-2 2-3 1-5 1-1 1-1 58-121	PCT .467 .480 .611 .455 .500 .300 .500 .667 .200 .500 .500 .500 .500 .500 .479	3FG-FGA 2-2 4-7 0-0 0-1 3-6 0-0 0-3 1-1 1-2 0-0 0-3 0-0 0-1 11-25	PCT 1.000 .571 .000 .500 .500 1.000 .500 .500	FT-FTA 5-5 7-10 7-8 11-14 4-5 0-0 1-3 0-0 0-0 0-0 2-3 0-0 0-0 37-48	PCT 1.000 .700 .875 .786 .800 	0FF 5 1 4 0 0 0 2 0 0 0 1 1 1 1 1 1 1 1 1 1 1 1 1	DEF 97 9 4 33 0 3 0 2 2 2 3 0 0 1 42	TOT 144 8 13 4 33 2 3 3 1 1 2 56	AST 5 4 3 14 7 0 0 0 0 3 0 0 0 0 0 0 0 0 0 0 0 0 0 0	PF-DQ 4-0 4-0 5-0 0-0 2-0 5-0 1-0 5-0 2-0 3-0 2-0 0-0 40-0	STL 2 2 2 2 2 0 0 0 0 0 0 2 0 0 1 0 0 0 1	TO 5558621510031133 9	BLK 3 2 2 1 0 0 0 0 0 0 0 0 1 1 1 9	PTS 35 35 29 21 17 4 7 3 3 4 4 4 2 2 2 164	AVG 17.5 17.5 14.5 10.5 8.5 4.0 3.5 3.0 2.0 2.0 2.0 2.0 82.0	HI 21 24 15 13 17 4 5 3 3 4 2 2 2 2 85

Eastern Conference



- **SCHEDULE**
- TABLE OF CONTENTS
- **7** 2010 ROSTER

PLAYERS

- NICKY **ANOSIKE**
- SEIMONE AUGUSTUS
- REBEKKAH BRUNSON
- P QUANITRA HOLLINGSWORTH
- CHARDE HOUSTON
- MANCHÉTOU MAÏGA-BA
- **▼** GABRIELA **MARGINEAN**
- NÚRIA **MARTÍNEZ**
- RASHANDA McCANTS
- LINDSAY WHALEN
- CANDICE WIGGINS
- MONICA WRIGHT
- FREE **AGENTS**

SECTIONS

- ADMINISTRATION
- MEDIA
- **7** 2009 RECAP
- HISTORY
- **F** RECORDS
- **PLAYOFFS**
- PRESEASON
- OPPONENTS
- **WNBA**
- COMMUNITY

CONNECTICUT SUN



Kara Lawson



2010 SEASON

May 27 @ CONN 6:30 p.m. CT Aug. 3 @ MINN 7 p.m. CT 1 Mohegan Sun Boulevard • Uncasville, CT • 06382 • (860) 862-4000 • Fax: (860) 862-4010

Owner: The Mohegan Tribe

Chief Executive Officer/Governor: Mitchell Etess

Chief Operating Officer: Jeffery Hartmann

Vice President and General Manager: Christopher Sienko

Head Coach: Michael Thibault

Assistant Coaches: Bernadette Mattox, Scott Hawk

Head Athletic Trainer: Jeremy Norman

Strength and Conditioning Coach: Joanna Hopkins

Media Relations Manager: Bill Tavares

Television: TBD

Radio: www.connecticutsun.com (webcast)

Home Court: Mohegan Sun Arena (9,518)

Team Colors: Navy Blue, Red, Orange, Gold

2009 Season: 16-18; 6th in the Eastern Conference

2009 Postseason: N/A

All-Time Record (Founded): 203-153 (1999 — Orlando)
Miracle)

SERIES FACTS

Overall: 9-11 · Home: 6-4 · Road: 3-7

Current Streak: Lost 1
Home Streak: Won 1

Road Streak: Lost 5

Last Home Win: 8/07/09 (95-88 0T)

Last Home Loss: 6/10/08 (66-75) **Last Road Win:** 7/22/04 (68-52)

Last Road Loss: 8/22/09 (94-98)

Lynx largest margin of victory: 16; 7/22/04, Connecticut, 68-52

Lynx high point total: 95; 8/07/09, Minnesota, 95-88 Lynx low point total: 49; 7/21/01, Orlando, 49-71

Sun largest margin of victory: 22; 7/21/01, Orlando, 49-71 Sun high point total: 98; 8/22/09, Connecticut, 94-98

Sun low point total: 52; 7/22/04, Connecticut, 68-52

(*Includes results as Orlando Miracle)

2009 LYNX VS. SUN (1-1)

Date	Site	W/L	Score	Lynx High	Sun High	Attendance
08/07/09	MIN	W	95-88	Montgomery-24	Gruda-21	8,314
08/22/09	CON	L	94-98	Humphrey/Wiggins-21	Gruda/Whalen-21	7,803

2009 SEASON SERIES STATS

| MINNESOTA | PLAYER | G-GS | MIN | FG-FGA | PCT | 3FG-FGA | PCT | FT-FTA | PCT | OFF | DEF | TOT | AST | PF-DQ | STL | TO | BLK | PTS | AVG | HI | Montgomery | 2-1 | 52 | 15-26 | 5-77 | 5-10 | 5-50 | 7-10 | 7-00 | 3 | 4 | 7 | 7 | 7 | 3-0 | 0 | 7 | 1 | 42 | 21.0 | 24 | Wiggins | 2-2 | 57 | 9-17 | 5-29 | 3-8 | 3-35 | 12-14 | 857 | 14 | 5 | 6 | 7-0 | 2 | 4 | 0 | 33 | 16.5 | 21 | Houston | 2-2 | 48 | 12-21 | 5-71 | 1-3 | 333 | 2-6 | 3-33 | 2 | 13 | 15 | 1 | 8-0 | 1 | 4 | 0 | 27 | 13.5 | 16 | Anosike | 2-2 | 58 | 6-15 | 4-000 | 0-0 | -14-18 | 7-78 | 6 | 9 | 15 | 4 | 5-0 | 7 | 5 | 2 | 26 | 13.0 | 19 | Humphrey (TOT) | 3-0 | 3-2 | 10-17 | 5-88 | 1-6 | 167 | 4-4 | 1.000 | 0 | 8 | 8 | 3 | 7-0 | 2 | 1 | 0 | 25 | 12.5 | 21 | Humphrey (MIN) | 2-0 | 32 | 10-17 | 5-88 | 1-6 | 167 | 4-4 | 1.000 | 0 | 8 | 8 | 3 | 7-0 | 2 | 1 | 0 | 25 | 12.5 | 21 | Humphrey (10-14 | 1-2 | 1-2 | 1-2 | 1-2 | 1-2 | 1-2 | 1-2 | 1-2 | 1-2 | 1-2 | 1-2 | 1-2 | 1-2 | 1-2 | 1-2 | 1-2 | 1-2 | 1-2 | 1-2 | 1-2 | 1-2 | 1-2 | 1-2 | 1-2 | 1-2 | 1-2 | 1-2 | 1-2 | 1-2 | 1-2 | 1-2 | 1-2 | 1-2 | 1-2 | 1-2 | 1-2 | 1-2 | 1-2 | 1-2 | 1-2 | 1-2 | 1-2 | 1-2 | 1-2 | 1-2 | 1-2 | 1-2 | 1-2 | 1-2 | 1-2 | 1-2 | 1-2 | 1-2 | 1-2 | 1-2 | 1-2 | 1-2 | 1-2 | 1-2 | 1-2 | 1-2 | 1-2 | 1-2 | 1-2 | 1-2 | 1-2 | 1-2 | 1-2 | 1-2 | 1-2 | 1-2 | 1-2 | 1-2 | 1-2 | 1-2 | 1-2 | 1-2 | 1-2 | 1-2 | 1-2 | 1-2 | 1-2 | 1-2 | 1-2 | 1-2 | 1-2 | 1-2 | 1-2 | 1-2 | 1-2 | 1-2 | 1-2 | 1-2 | 1-2 | 1-2 | 1-2 | 1-2 | 1-2 | 1-2 | 1-2 | 1-2 | 1-2 | 1-2 | 1-2 | 1-2 | 1-2 | 1-2 | 1-2 | 1-2 | 1-2 | 1-2 | 1-2 | 1-2 | 1-2 | 1-2 | 1-2 | 1-2 | 1-2 | 1-2 | 1-2 | 1-2 | 1-2 | 1-2 | 1-2 | 1-2 | 1-2 | 1-2 | 1-2 | 1-2 | 1-2 | 1-2 | 1-2 | 1-2 | 1-2 | 1-2 | 1-2 | 1-2 | 1-2 | 1-2 | 1-2 | 1-2 | 1-2 | 1-2 | 1-2 | 1-2 | 1-2 | 1-2 | 1-2 | 1-2 | 1-2 | 1-2 | 1-2 | 1-2 | 1-2 | 1-2 | 1-2 | 1-2 | 1-2 | 1-2 | 1-2 | 1-2 | 1-2 | 1-2 | 1-2 | 1-2 | 1-2 | 1-2 | 1-2 | 1-2 | 1-2 | 1-2 | 1-2 | 1-2 | 1-2 | 1-2 | 1-2 | 1-2 | 1-2 | 1-2 | 1-2 | 1-2 | 1-2 | 1-2 | 1-2 | 1-2 | 1-2 | 1-2 | 1-2 | 1-2 | 1-2 | 1-2 | 1-2 | 1-2 | 1-2 | 1-2 | 1-2 | 1-2 | 1

Eastern Conference



- SCHEDULE
- TABLE OF CONTENTS
- **2010 ROSTER**

PLAYERS

- NICKY ANOSIKE
- SEIMONE AUGUSTUS
- REBEKKAH **Brunson**
- P QUANITRA Hollingsworth
- CHARDE **HOUSTON**
- MAÏGA-BA MAÏGA-BA
- **▼** GABRIELA **MARGINEAN**
- NÚRIA MARTÍNEZ
- RASHANDA McCANTS
- LINDSAY WHALEN
- CANDICE WIGGINS
- MONICA WRIGHT
- FREE **AGENTS**

SECTIONS

- ADMINISTRATION
- MEDIA
- **7** 2009 RECAP
- HISTORY
- **F** RECORDS
- **PLAYOFFS**
- PRESEASON
- OPPONENTS
- **WNBA**
- COMMUNITY

INDIANA FEVER



Tamika Catchings



2010 SEASON

June 6 @ MIN 6 p.m. CT Aug. 22 @ IND 4 p.m. CT 125 S. Pennsylvania Street • Indianapolis, IN 46204 • (317) 917-2500 • Fax: (317) 917-2599

Owner, Chairman and CEO, PS&E: Herb Simon

COO& General Manager: Kelly Krauskopf

Head Coach: Lin Dunn

Assistant Coach: Jim Lewis

Assistant Coach/Director of Scouting: Gary Kloppenburg

Head Athletic Trainer: Craig Stull
Strength Coach: Brandon Johnson

Director of Media Relations: Kevin Messenger

Television: Fox Sports Indiana

Radio: 1070 The Fan

Home Court: Conseco Fieldhouse (9,643, 18,165

with balcony)

Team Colors: Red, Blue, Gold

2009 Season: 22-12; 1st Eastern Conference

2009 Postseason: Lost in the WNBA Finals to Phoenix (2-3); Defeated Detroit in Eastern Conference Finals (2-1); Defeated Washington in Eastern Conference Semi-Finals

(2-0)

All-Time Record (Founded): 168-166 (2000)

SERIES FACTS

Overall: 8-10 · Home: 5-4 · Road: 3-6

Current Streak: Loss 1
Home Streak: Loss 1

Road Streak: Won 2

Last Home Win: 9/9/08 (86-76) **Last Home Loss:** 8/13/99 (81-97)

Last Road Win: 6/07/09 (96-74) **Last Road Loss:** 5/19/07 (64-83)

Lynx largest margin of victory: 22; 6/07/09, Indiana, 96-74

Lynx high point total: 96; 6/06/09, Indiana, 96-74

Lynx low point total: 55; 6/24/05, Indiana, 55-57

Fever largest margin of victory: 19; 5/19/07, Indiana, 64-83

Fever high point total: 91; 8/13/09, Minnesota, 81-91 Fever low point total: 45; 7/19/05, Minnesota, 66-45

2009 LYNX VS. FEVER (1-1)

Date	Site	W/L	Score	Lynx High	Fever High	Attendance
06/07/09	IND	W	96-74	Houston-23	Griffith-17	9,234
08/13/09	MIN	L	81-91	Wiggins-23	Hoffman-24	7,156

2009 SEASON SERIES STATS

MINNESOTA PLAYER Augustus Wiggins Anosike Houston Humphrey (IOT) Humphrey (MIN) Miller Hodges McCants Montgomery Hollingsworth Pringle Thomas LYNX	G-GS 1-1 2-2 2-2 2-2 1-0 1-0 2-1 2-1 2-0 2-1 2-0 1-0 1-0	MIN 28 67 60 42 23 23 24 2 35 29 38 21 7 8 400	FG-FGA 9-11 11-20 10-14 14-19 3-10 3-10 3-10 3-10 1-12 3-9 1-1 1-1 0-4 65-121	PCT .818 .550 .714 .737 .300 .300 .333 .333 .429 .167 1.000 .000 .537	3FG-FGA 1-1 2-5 0-0 1-1 1-4 1-4 1-2 3-7 3-4 0-2 0-0 0-1 12-27	PCT 1.000 .400 .250 .250 .500 .429 .750 .000	FT-FTA 0-0 9-9 11-14 2-2 6-6 6-6 2-2 0-0 0-2 2-3 3-4 0-0 0-0 35-42	PCT	0FF 0 4 4 4 0 1 1 1 0 0 0 1 1 0 0 3 1 1 0 0 14	DEF 5 4 17 9 4 4 2 2 2 1 4 2 2 2 5	TOT 5 8 21 9 5 5 2 2 3 1 7 3 2 68	AST 1 3 3 4 1 1 2 3 2 4 0 1 1 2 5	PF-DQ 0-0 6-0 5-0 8-1 4-0 4-0 3-0 7-0 1-0 3-0 4-1	STL 2 1 5 5 0 0 2 1 1 0 0 2 0 0 19	70 17 3 4 11 4 0 3 4 2 2 2 1 32	BLK 0 0 1 3 0 0 0 0 2 1 0 0 0 0 7	PTS 19 33 31 13 15 11 9 8 5 2 0 177	AVGHI 19.0 16.5 15.5 13.0 13.0 7.5 5.5 4.0 2.5 2.0 0.0 88.5	Augustus 19 23 17 23 13 13 10 6 6 5 5 2 0	
FEVER PLAYER Douglas Griffith Hoffman Catchings Bevilaqua Whittington Davenport Dixon Moore January Suttur-Brown Whith With Hoffy With FEVER	G-GS 2-2 1-0 2-2 2-2 2-1 1-0 1-0 2-0 1-1 1-1 1-0 1-0 2	MIN 555 233 555 550 166 12 226 333 338 187 7 3 66 400	FG-FGA 12-28 5-8 9-24 5-15 6-10 4-7 3-4 3-9 3-4 1-5 0-2 0-2 57-131	PCT .429 .625 .375 .333 .600 .571 .750 .333 .250 .200 .000 .435	3FG-FGA 3-10 0-0 5-9 2-6 3-6 0-0 0-0 0-0 1-3 0-1 0-2 14-40	PCT .300 .556 .333 .500	FT-FTA 7-9 10-10 9-10 1-3 0-0 1-2 2-2 0-0 0-0 0-0 0-0 37-45	PCT .778 .778 1.000 .900 .333500 1.000	0FF 0 4 5 1 0 2 0 0 1 0 2 0 1	DEF 5 3 11 6 2 2 2 1 5 1 1 2 0 0 41	TOT 57 16 7 2 4 2 1 6 1 3 2 1 0 57	AST 50 33 44 55 11 00 44 33 44 00 44 00 00 333	PF-DQ 3-0 5-0 4-0 3-0 0-0 5-0 4-0 4-0 4-0 1-0 0-0 40-0	STL 3 0 3 6 3 0 0 0 0 0 0 0 1 18	T0 3 1 4 6 5 0 0 2 0 6 1 0 1 0 29	BLK 0 1 0 0 0 0 0 0 0 1 1 0 0 0 4	PTS 34 17 33 21 16 8 7 12 6 7 2 2 0 0 165	AVG 17.0 17.0 16.5 10.5 8.0 8.0 7.0 6.0 6.0 3.5 2.0 2.0 0.0 0.0 82.5	HI 18 17 24 13 13 8 7 8 6 5 2 2 0 0 91	

Eastern Conference



- SCHEDULE
- TABLE OF CONTENTS
- **7** 2010 ROSTER

PLAYERS

- NICKY ANOSIKE
- SEIMONE **AUGUSTUS**
- REBEKKAH **Brunson**
- P QUANITRA HOLLINGSWORTH
- CHARDE **HOUSTON**
- MAMCHÉTOU MAÏGA-BA
- **▼** GABRIELA **MARGINEAN**
- NÚRIA MARTÍNEZ
- RASHANDA McCANTS
- LINDSAY WHALEN
- CANDICE **WIGGINS**
- MONICA WRIGHT
- FREE **AGENTS**

SECTIONS

- ADMINISTRATION
- MEDIA
- **7** 2009 RECAP
- HISTORY
- **F** RECORDS
- **PLAYOFFS**
- PRESEASON
- ► OPPONENTS
- **WNBA**
- COMMUNITY

LOS ANGELES SPARKS



Candace Parker



2010 SEASON

June 13 (a) LA 7 p.m. CT July 27 (a) MIN 7 p.m. CT Aug. 12 (a) MIN 7 p.m. CT Aug. 20 (a) LA 9:30 p.m. CT

Western Conference

888 S Figueroa Street, Suite 2010 • Los Angeles, CA 90017 • (213) 929-1300 • Fax: (213) 929-1325

Owners: Carla Christofferson, Katherine Goodman

President: Kristin Bernert

Vice President/General Manager: Penny Toler

Head Coach: Jennifer Gillom **Assistant Coach:** Steve Smith

Athletic Trainer: Courtney Watson

Director of Public Relations: Alayne Ingram Home Court: STAPLES Center (13,141)

Team Colors: Purple, Teal, Gold

2009 Season: 18-16; 3rd Western Conference

2009 Postseason: Lost to Phoenix in Western Conference Finals (1-2); Defeated Seattle Storm in Western Conference Semi-Finals (2-1)

All-Time Record (Founded): 266-158 (1997)

SERIES FACTS -

Overall: 9-29 · Home: 6-13 · Road: 3-16 · Playoffs: 1-2

Current Streak: Lost 3
Home Streak: Lost 1
Road Streak: Lost 3

Last Home Win: 6/10/09 (87-76) Last Home Loss: 7/28/09 (70-76) Last Road Win: 7/3/08 (88-70) Last Road Loss: 9/11/09 (61-90)

Lynx largest margin of victory: 43; 5/31/06, Minnesota, 114-71 **Lynx high point total:** 114; 5/31/06, Minnesota, 114-71 **Lynx low point total:** 54; 8/18/99, Los Angeles, 54-72

Sparks largest margin of victory: 29; 9/11/09, Los Angeles, 61-90
Sparks high point total: 100; 7/8/01, Los Angeles, 95-100 (OT)
Sparks low point total: 58; 6/16/07, Minnesota, 83-58

2009 LYNX VS. SPARKS (1-3)

Date	Site	W/L	Score	Lynx High	Sparks High	Attendance
06/10/09	MIN	W	87-76	Augustus-30	Lennox-25	7,444
07/28/09	MIN	L	70-76	Hodges-14	Thompson-30	7,216
08/19/09	LA	L	63-78	Montgomery-16	Leslie-28	9,181
09/11/09	LA	L	61-90	Wiggins-15	Leslie/Thompson-19	13,764

2009 SEASON SERIES STATS

MINNESOTA PLAYER Augustus Wiggins Houston Anosike Monitgomery Humphrey (MIN) Hodges Hollingsworth McCarlis Montanana Miller Pringle LYNX	G-GS 1-1 4-4 4-3 3-2 4-1 3-1 3-1 4-1 3-1 4-3 1-0 4	MIN 37 112 85 81 82 47 47 47 59 75 73 53 89 8	FG-FGA 12-22 16-53 14-42 12-22 9-25 9-22 9-22 8-21 8-22 7-25 4-9 5-12 0-0 104-275	PCT .545 .302 .333 .545 .360 .409 .381 .364 .280 .444 .417	3FG-FGA 4-5 6-21 4-9 0-0 4-13 3-10 3-10 2-9 0-0 0-5 1-4 0-4 0-0 24-80	PCT .800 .286 .444 .308 .300 .222 .000 .250 .000	FI-FIA 2-3 11-11 9-14 2-8 9-9 1-2 1-2 0-0 8-11 5-9 0-0 0-0 2-2 49-69	PCT .667 1.000 .643 .250 1.000 .500	OFF 24543332883532444	DEF 7 6 13 10 5 9 9 7 8 10 4 7 1 87	TOT 9 10 188 144 8 122 122 9 166 13 9 10 3 131	AST 1 10 4 9 8 0 0 6 2 2 12 0 56	PF-DQ 1-0 10-0 13-0 4-0 5-0 8-0 3-0 10-0 6-0 2-0 0-0 69-0	STL 3 4 4 10 4 4 4 3 1 1 1 2 2 0 3 8	T0 6976622134466260	BLK 1 0 0 7 0 0 0 1 2 0 0 1 2 0 0 1 2	PTS 30 49 41 26 31 22 22 18 24 19 9 10 2 281	AVG 30.0 12.3 10.3 8.7 7.8 7.3 7.3 6.0 4.8 3.0 2.5 2.0 70.3	HI 30 17 16 16 16 11 11 11 14 13 7 7 6 2 87
LOS ANGELES PLAYER Leslie Thompson Milton-Jones Parker Lennox Quinn Ferdinand-Harris Harrower Bobbitt Hayden Wisdom-Hylton SPARKS	G-GS 3-3 4-4 4-4 3-3 4-2 4-1 3-0 4-3 4-0 4-0 4-0	MIN 79 1344 135 93 75 93 33 611 344 44 19 800	FG-FGA 27-39 25-59 17-38 13-24 13-31 11-22 5-12 5-11 4-16 4-14 2-7 126-273	PCT .692 .424 .447 .542 .419 .500 .417 .455 .250 .286 .286 .462	3FG-FGA 0-0 9-24 7-17 1-4 0-3 4-10 2-3 1-4 0-7 0-0 0-0 24-72	.375 .412 .250 .000 .400 .667 .250 .000	FT-FTA 4-9 11-13 6-7 7-11 10-10 0-0 0-0 1-2 1-1 1-2 3-6 44-61	PCT .444 .846 .857 .636 1.000 	OFF 7 4 5 9 3 1 1 1 1 2 3 3 7	DEF 12 21 13 25 7 12 1 3 0 6 6 106	19 25 18 34 10 13 2 4 1 8 9 143	AST 5 11 9 10 6 23 2 8 6 1 0 81	PF-DQ 10-1 7-0 10-0 6-0 9-0 3-0 0-0 5-0 9-0 1-0 64-1	STL 4 2 4 1 3 9 3 1 4 0 1 3 2	70 7 12 10 2 8 4 2 4 3 4 2 62	BLK 4 2 0 9 0 1 0 0 0 4 0 0 20	PTS 58 70 47 34 36 26 12 12 9 9 7 320	AVG 19.3 17.5 11.8 11.3 9.0 6.5 4.0 2.3 2.3 1.8 80.0	HI 28 30 16 13 25 13 7 12 5 4 4 90

2010 Minnesota Lynx Media Guide



- SCHEDULE
- ▼ TABLE OF CONTENTS
- **7** 2010 ROSTER

PLAYERS

- **NICKY ANOSIKE**
- SEIMONE AUGUSTUS
- REBEKKAH BRUNSON
- P QUANITRA HOLLINGSWORTH
- CHARDE **HOUSTON**
- MAMCHÉTOU MAÏGA-BA
- **▼** GABRIELA **MARGINEAN**
- NÚRIA **MARTÍNEZ**
- RASHANDA McCANTS
- LINDSAY WHALEN
- CANDICE WIGGINS
- MONICA WRIGHT
- FREE **AGENTS**

SECTIONS

- ADMINISTRATION
- MEDIA
- **7** 2009 RECAP
- HISTORY
- **▼** RECORDS
- **PLAYOFFS**
- PRESEASON
- OPPONENTS
- **MNBA**
- COMMUNITY

NEW YORK LIBERTY



Cappie Pondexter



2010 SEASON

June 22 @ NY 6:30 p.m. CT Aug. 8 @ MIN 6 p.m. CT

Eastern Conference

Madison Square Garden • Two Pennsylvania Plaza • New York, N.Y. 10121 • (212) 564-9622 • Fax: (212) 465-6250

Ownership: Cablevision Systems Corporation

President/Chief Executive Officer: James Dolan

Exec. Chairman; President & CEO, Madison Square

Garden: James Dolan

President & CEO. Madison Square Garden: Hank Ratner

President, MSG Sports: Scott O'Neil

President/GM: Carol Blazejowski

Head Coach: Anne Donovan

Assistant Coach: Laurie Byrd

Head Athletic Trainer/Manager, Basketball Operations:

Lisa White

Coordinator, Communications: Casey Sherman

Television: MSG Network

Home Court: Madison Square Garden (19,763)

Team Colors: Blue, Seafoam Green, Orange, Black

2009 Season: 13-21; 7th Eastern Conference

2009 Postseason: N/A

All-Time Record (Founded): 223-201 (1997)

SERIES FACTS -

Overall: 7-12 · Home: 3-7 · Road: 4-5

Current Streak: Lost 1

Home Streak: Won 2

Road Streak: Lost 4

Last Home Win: 6/23/09 (69-57)

Last Home Loss: 6/01/07 (60-70)

Last Road Win: 7/15/05 (64-60)

Last Road Loss: 8/23/09 (67-80)

Lynx largest margin of victory: 22; 6/24/08, Minnesota, 91-69

Lynx high point total: 91; 6/24/08, Minnesota, 91-69

Lynx low point total: 47; 7/24/05, Minnesota, 47-59

Liberty largest margin of victory: 13; 7/06/01, Minnesota, 57-70

Liberty high point total: 93; 6/24/06, Minnesota, 83-93

Liberty low point total: 49; 8/06/02, New York, 52-49

2009 LYNX VS. LIBERTY (1-1)

Date	Site	W/L	Score	Lynx High	Liberty High	Attendance
06/23/09	MIN	W	69-57	Wiggins-25	Christon-25	5,620
08/23/09	NY	L	67-80	Anosike-18	Christon-24	8,481

2009 SEASON SERIES STATS

MINNESOTA PLAYER Wiggins Anosike Hodges Houston Miller Montgomery McCants Hollingsworth Pringle Humphrey (MIN) Montanana Thomas LYNX	G-GS 2-2 2-2 2-2 2-2 2-0 2-0 2-0 1-0 1-0 1-0 1-0 2	MIN 60 58 64 37 48 38 30 16 10 10 3 7 400	FG-FGA 10-29 8-18 7-22 7-22 5-12 5-9 4-9 3-6 1-3 0-5 0-5 0-0 0-0	PCT .345 .444 .318 .318 .417 .556 .444 .500 .333 .000 .000	3FG-FGA 4-10 0-1 3-14 1-3 2-6 2-4 1-3 0-0 0-0 0-2 0-2 0-0 13-43	PCT .400 .000 .214 .333 .500 .333 .500 .000 .000	FT-FTA 7-7 8-12 0-0 2-2 0-0 0-0 2-2 4-4 0-0 0-0 0-0 0-0 0-0 2-2 23-27	PCT 1.000 .667 1.000 1.000 1.000 	0FF 5 7 0 1 1 0 1 2 2 0 0 0 0 1 1 2 2 2 0	DEF 4 5 8 5 4 2 0 7 1 0 0 0 1 37	10T 9 12 8 6 5 2 1 9 3 0 0 0 2 57	AST 7 4 4 3 5 0 0 0 1 1 1 0 0 0 0 25	PF-DQ 2-0 5-0 3-0 6-0 4-0 3-0 1-0 2-0 2-0 2-0 3-0 3-0	STL 6 8 2 2 8 0 0 0 0 1 1 1 1 0 0 26	70 3 5 0 5 0 5 1 1 2 0 0 0 1 27	BLK 2 1 1 0 0 0 1 0 0 0 0 0 0 0 0 5 5	PTS 31 24 17 17 12 12 11 10 0 0 0 136	AVG 15.5 12.0 8.5 8.5 6.0 5.5 5.0 0.0 0.0 0.0 0.0 68.0	HI 25 18 10 15 8 7 6 6 2 0 0 0 0 69
NEW YORK PLAYER Christon Kraayeveld Jackson Carson McCarville Battle Larkins Vaughn Spencer Mitchell Moore LIBERTY	G-GS 2-2 2-2 2-0 2-2 2-0 2-0 2-0 2-0 2-0 2-0	MIN 64 53 37 32 28 38 21 22 26 21 59 400	FG-FGA 15-34 8-17 5-8 4-14 3-5 3-6 2-4 3-5 2-4 0-8 47-109	PCT .441 .471 .625 .286 .600 .500 .500 .500 .500	3FG-FGA 8-17 5-11 0-0 0-1 0-0 0-0 0-0 0-0 1-2 0-1 0-2 14-34	PCT .471 .455000	FT-FTA 11-12 3-4 4-4 1-2 2-2 1-2 3-4 0-0 0-0 0-0 4-6 29-36	PCT .917 .750 1.000 .500 1.000 .500 .750	0FF 2 2 4 1 0 2 1 1 1 1 0 0 15	DEF 9 3 6 3 8 6 4 3 6 2 4 54	111 5 10 4 8 8 5 4 7 3 4 69	AST 3 1 2 2 1 0 0 1 0 0 4 8 22	PF-DQ 5-0 4-0 2-0 3-0 5-0 3-0 1-0 3-0 2-0 0-0 2-0 30-0	STL 3 0 0 1 2 1 1 0 1 1 2 1 1	TO 355536523016639	BLK 1 0 0 0 3 0 0 0 0 0 0 4	PTS 49 24 14 9 8 7 7 6 5 4 4 137	AVG 24.5 12.0 7.0 4.5 4.0 3.5 3.5 3.0 2.5 2.0 68.5	HI 25 18 10 6 4 4 5 2 2 80



- SCHEDULE
- **TABLE OF CONTENTS**
- **7** 2010 ROSTER

PLAYERS

- NICKY ANOSIKE
- SEIMONE AUGUSTUS
- REBEKKAH **Brunson**
- P QUANITRA Hollingsworth
- CHARDE **HOUSTON**
- MAMCHÉTOU MAÏGA-BA
- **▼** GABRIELA **MARGINEAN**
- NÚRIA MARTÍNEZ
- RASHANDA McCANTS
- LINDSAY WHALEN
- CANDICE WIGGINS
- MONICA WRIGHT
- FREE **AGENTS**

SECTIONS

- ADMINISTRATION
- MEDIA
- **7** 2009 RECAP
- HISTORY
- **F** RECORDS
- **PLAYOFFS**
- PRESEASON
- OPPONENTS
- **WNBA**
- COMMUNITY

PHOENIX MERCURY



Diana Taurasi



2010 SEASON

June 1 @ MIN 6:30 p.m. CT June 10 @ PHO 8 p.m. CT July 24 @ MIN 7 p.m. CT July 29 @ PHO 8 p.m. CT

Western Conference

U.S. Airways Arena • 201 E. Jefferson St. • Phoenix, AZ 85004 • (602) 514-8333 • Fax: (602) 379-7540

Managing Partner: Robert Sarver
President and COO: Jay Parry

General Manager: Ann Meyers Drysdale

Head Coach: Corey Gaines

Assistant Coach: Julie Hairgrove
Head Athletic Trainer: Tamara Poole

Basketball Communications Manager: Eric Barkyoumb

Television: Fox Sports Arizona

Home Court: US Airways Center (9,485)

Team Colors: Chartreuse, Red, Purple, Silver, Black

2009 Season: 23-11; 1st Western Conference

2009 Postseason: Won 2009 WNBA Championship, defeating Indiana (3-2)

All-Time Record (Founded): 215-209 (1997)

SERIES FACTS -

Overall: 17-22 · Home: 11-8 · Road: 6-14

Current Streak: Lost 1
Home Streak: Lost 1
Road Streak: Won 1

Last Home Win: 6/27/09 (109-80) Last Home Loss: 8/01/09 (74-87) Last Road Win: 7/22/09 (99-86) Last Road Loss: 6/17/09 (80-104)

Lynx largest margin of victory: 29; 6/27/09, Minneosota, 109-80 **Lynx high point total:** 109; 6/27/09, Minneosota, 109-80 **Lynx low point total:** 45; 7/29/02, Phoenix, 45-57

Mercury largest margin of victory: 33; 7/29/99, Phoenix, 46-79

Mercury high point total: 106; 7/22/07, Phoenix, 93-106

Mercury low point total: 47; 7/3/99, Minnesota, 56-47

2009 LYNX VS. MERCURY (2-2)

Date	Site	W/L	Score	Lynx High	Mercury High	Attendanc
06/17/09	PHO	L	80-104	Anosike/Houston-21	Taurasi-28	6,524
06/24/09	MIN	W	109-80	Hodges/Wiggins-22	Bonner/Pondexter-18	5,911
07/22/09	PHO	W	99-85	Anosike-21	Pondexter-28	7,360
08/01/09	MIN	L	74-87	Hollingsworth-17	Taurasi-20	6,631

2009 SEASON SERIES STATS

MINNESOTA PLAYER Anosike Hodges Wiggins Houston Augustus Montgomery Humphrey (IDT) Humphrey (MIN) Hollingsworth McCants Miller Pringle Montanana Thomas LYNX	G-GS 4-4 4-3 4-4 1-1 4-2 3-0 2-0 4-0 4-0 4-2 3-0 1-0 2-0 4	MIN 118 108 117 88 13 89 34 32 50 60 72 29 11 12 800	FG-FGA 23-42 18-42 17-46 21-49 4-7 10-27 7-17 7-16 7-16 6-15 3-20 2-5 1-4 0-5 119-294	PCT 548 429 370 429 571 370 412 438 400 150 400 250 000 405	3FG-FGA 0-0 12-28 5-17 3-8 1-2 3-11 3-6 0-0 0-4 3-8 0-0 0-2 0-1 30-86	.429 .294 .375 .500 .273 .500 .600 .375 .000 .000 .349	FT-FTA 19-30 12-14 19-23 6-9 0-0 10-11 4-5 13-18 3-5 5-6 3-4 0-0 0-0 94-125	PCT .633 .857 .826 .667909 .800 .722 .600 .833 .750	0FF 10 4 2 5 0 2 2 2 2 5 3 2 4 4 4 4 2 5 5 0 4 4 4 4 4 4 4 4 4 4 4 4 4 4 4 4 4	DEF 25 9 14 17 1 3 3 8 6 5 5 0 1 95	TOT 355 133 166 222 1 3 5 5 13 8 10 8 2 2 138	AST 13 6 9 8 1 6 1 1 0 5 10 3 1 1 64	PF-DQ 12-0 6-0 16-0 10-0 0-0 2-0 3-0 4-0 9-0 6-0 7-0 2-0 5-0 82-0	STL 9555217721112550110039	T0 6 6 6 12 6 0 5 1 1 4 4 4 5 5 1 1 0 53	BLK 4 3 2 6 0 0 1 1 1 2 0 0 1 1 1 0 0 2 2 2	PTS 65 60 58 51 9 33 21 21 27 15 14 7 2 0 362	AVG 16.3 15.0 14.5 12.8 9.0 10.5 6.8 3.8 3.5 2.3 2.0 0.0 90.5	HI 21 22 22 21 9 15 17 17 17 11 5 7 2 0 109	
PHOENIX PLAYER Pondexter Taurasi Bonner T. Smith Willingham Johnson Swanier Mazzante B. Smith Ohide Quigley Taylor MERCURY	G-GS 4-4 3-3 4-0 4-4 4-4 4-0 4-1 4-0 1-0 2-0 1-0 4	MIN 124 83 92 103 94 99 60 68 44 14 10 10 800	FG-FGA 28-61 19-42 21-44 19-44 14-32 8-24 5-13 5-11 3-4 1-2 1-3 0-1 124-281	PCT .459 .452 .477 .432 .438 .333 .385 .455 .750 .500 .333 .000	3FG-FGA 5-12 8-15 0-1 6-13 0-2 3-10 1-5 4-10 0-0 0-0 0-1 27-69	PCT .417 .533 .000 .462 .000 .300 .200 .400	FT-FTA 14-15 10-11 24-28 4-4 10-14 8-8 4-4 0-0 4-4 0-0 2-2 2-2 82-92	PCT .933 .909 .857 1.000 .714 1.000 1.000 1.000 1.000 1.000 1.000 1.000 1.000 891	0FF 6 5 8 3 9 1 2 0 4 0 0 0 0 3 8	DEF 13 14 21 22 11 11 8 7 9 1 1 11	19 19 29 25 20 12 10 7 13 1 1 1	AST 18 6 2 2 7 18 7 5 0 0 0 1 66	PF-DQ 15-0 10-0 12-0 10-0 11-0 16-0 9-0 7-0 3-0 3-0 1-0 105-0	STL 5 1 1 6 5 3 2 1 1 0 0 0 25	70 16 9 5 6 7 13 11 2 4 0 1 2 77	BLK 2 2 4 6 2 2 1 0 1 2 0 0 2	PTS 75 56 66 48 38 27 15 14 10 2 4 2 357	AVG 18.8 18.7 16.5 12.0 9.5 6.8 3.8 3.5 2.5 2.0 2.0 2.0 89.3	HI 28 28 21 23 13 13 8 6 4 2 2 2 2 104	

2010 Minnesota Lynx Media Guide



- SCHEDULE
- TABLE OF CONTENTS
- **7** 2010 ROSTER

PLAYERS

- **NICKY ANOSIKE**
- **SEIMONE AUGUSTUS**
- ▼ REBEKKAH **BRUNSON**
- P QUANITRA HOLLINGSWORTH
- CHARDE **HOUSTON**
- MAMCHÉTOU MAÏGA-BA
- **▼** GABRIELA **MARGINEAN**
- NÚRIA MARTÍNEZ
- RASHANDA McCANTS
- LINDSAY WHALEN
- CANDICE WIGGINS
- MONICA WRIGHT
- FREE **AGENTS**

SECTIONS

- ADMINISTRATION
- MEDIA
- **7** 2009 RECAP
- HISTORY
- **▼** RECORDS
- **PLAYOFFS**
- PRESEASON
- ► OPPONENTS
- **WNBA**
- COMMUNITY

SAN ANTONIO SILVER STARS



Becky Hammon



2010 SEASON

June 26 @ SA 7 p.m. CT July 8 @ MIN 7 p.m. CT July 22 @ MIN 7 p.m. CT Aug. 10 @ SA 7 p.m. CT Aug. 15 @MIN 6 p.m. CT AT&T Center • One AT&T Center • San Antonio, TX 78219 • (210) 444-5000 • Fax: (210) 444-5090

Ownership: Spurs Sports & Entertainment

Chairman & CEO: Peter Holt

General Manager: Dan Hughes

Head Coach: Sandy Brondello

Associate Head Coach: Olaf Lange

Head Athletic Trainer: LaTonya Holley

Manager of Public Relations: Rachel Askin

Television: FOXSports Southwest

Radio: Ticket 760 AM

Home Court: AT&T Center (9,839)

Team Colors: Silver and Black

2009 Season: 15-19; 4th Western Conference

2009 Postseason: Lost to Indiana in the Easter

Conference Semi-Finals (0-2)

All-Time Record (Founded): 187-237 (1997 -

Utah Starzz)

SERIES FACTS

Overall: 23-16 · Home: 17-4 · Road: 7-12

Current Streak: Lost 2
Home Streak: Lost 2
Road Streak: Lost 1

Last Home Win: 7/25/08 (78-68) **Last Home Loss:** 8/09/09 (87-89)

Last Road Win: 7/12/09 (83-76) **Last Road Loss:** 9/01/09 (82-84 20T)

Lynx largest margin of victory: 27; 7/25/03, Minnesota, 81-54 Lynx high point total: 90; 6/08/08, Minnesota, 90-78

Lynx low point total: 44; 5/26/04, San Antonio, 44-56

Silver Stars largest margin of victory: 31; 7/5/02, Utah, 56-87 Silver Stars high point total: 90; 6/16/06, San Antonio, 60-90 Silver Stars low point total: 47; 6/3/04, Minnesota, 55-47

(*Includes results as Utah Starzz)

2009 LYNX VS. SILVER STARS (1-3)

Date	Site	W/L	Score	Lynx High	Silver Stars High	Attendance
07/10/09	MIN	L	61-77	Wiggins-15	Young-21	7,409
07/12/09	SA	W	83-75	Houston-26	Hammon-26	6,568
08/09/09	MIN	L	87-89	Anosike-24	Hammon-22	7,764
09/01/09	SA	L	82-84 (2	OT)Wiggins-19	Hammon-29	4,481

2009 SEASON SERIES STATS

MINNESOTA PLAYER Anosike Wiggins Houston Montgomery Hodges Humphrey (MIN) Hollingsworth Miller McCants Pringle Montanana Thomas LYNX	G-GS 4-4 4-4 4-4 4-1 4-4 3-0 2-0 4-0 4-3 4-0 2-0 1-0 4	MIN 131 136 104 111 124 51 48 33 74 43 19 21 4 850	FG-FGA 22-51 17-39 21-43 18-39 15-29 6-17 6-16 5-13 4-19 3-9 1-6 0-1 112-266	PCT .431 .436 .488 .462 .517 .353 .375 .385 .211 .333 .167 .000 .000 .421	3FG-FGA 1-1 4-10 5-13 6-17 8-15 2-7 2-7 0-0 2-11 0-1 0-0 0-0 28-75	PCT 1.000 .400 .385 .353 .533 .286 .286 .286 	FT-FTA 23-27 19-24 5-7 5-5 3-3 1-2 1-2 3-4 0-0 2-2 0-0 0-0 61-74	PCT .852 .792 .714 1.000 1.000 .500 .750 1.000	0FF 15 23 33 55 1 1 55 33 33 10 0 0	DEF 21 8 25 10 10 5 5 6 7 6 3 0 0	TOT 36 10 28 13 15 6 6 11 10 9 4 0 0 142	AST 9 10 5 6 8 1 1 6 1 0 2 0 49	PF-DQ 10-0 10-0 9-0 3-0 6-0 7-0 6-0 10-0 5-0 1-0 1-0 67-0	STL 9 5 5 3 1 1 1 2 2 1 1 2 2 3 2 3 2	70 9 8 8 11 7 2 1 5 7 4 1 0 1 67	BLK 4 2 3 1 1 0 0 0 0 0 0 0 1 1 0 0 0 1 2	PTS 68 57 52 47 41 15 13 10 8 2 0 0 313	AVG 17.0 14.3 13.0 11.8 10.3 5.0 7.5 3.3 2.5 2.0 1.0 0.0 0.0 78.3	HI 244 19 266 15 21 8 8 6 4 6 2 0 0 87	
SAN ANTONIO PLAYER Hammon Young Wauters Riley Snell Johnson Lawson-Wade Frazee Darling Crossley Mattera Perpengiou SILVER STARS	G-GS 4-4 4-4 2-2 4-2 3-0 4-4 4-2 2-0 2-0 4-0 4-0	MIN 141 122 68 100 64 106 88 25 74 13 8	FG-FGA 35-69 25-61 9-17 15-30 9-17 14-27 10-20 5-11 1-4 1-8 1-2 2-8 127-274	507 .410 .529 .500 .529 .519 .500 .455 .250 .125 .500 .250 .464	3FG-FGA 12-34 1-6 0-0 0-3 6-13 3-7 6-12 2-5 1-2 0-4 0-0 0-0 31-86	PCT .353 .167	FT-FTA 14-18 6-9 9-13 5-5 2-2 0-0 1-1 1-2 3-6 0-0 0-0 41-56	PCT .778 .667 .692 1.000 1.000 .500 .500	0FF 3 10 0 5 1 2 1 2 2 0 1 3 3 30	DEF 6 14 11 21 6 15 9 4 3 1 1 3 94	707 9 24 11 26 7 17 10 6 5 1 2 6 124	AST 21 9 3 2 2 3 9 9 2 10 1 0 3 72	PF-DQ 5-0 12-0 9-0 13-0 4-0 5-0 4-0 2-0 11-0 2-0 0-0 68-0	STL 82 1 2 2 3 5 1 2 0 0 1 27	TO 12 4 6 5 4 4 2 1 4 0 3 6 56	BLK 2 1 3 7 0 0 1 0 2 0 1 0 1 0 1	PTS 96 57 27 35 26 31 27 13 6 2 2 4 326	AVG 24.0 14.3 13.5 8.8 8.7 7.8 6.8 3.3 1.5 1.0 1.0 81.5	HI 29 21 14 12 10 17 15 6 5 2 2 4 89	

Western Conference



- SCHEDULE
- TABLE OF CONTENTS
- **7** 2010 ROSTER

PLAYERS

- NICKY ANOSIKE
- SEIMONE AUGUSTUS
- REBEKKAH **Brunson**
- P QUANITRA Hollingsworth
- CHARDE HOUSTON
- MAMCHÉTOU MAÏGA-BA
- **▼** GABRIELA **MARGINEAN**
- NÚRIA **MARTÍNEZ**
- RASHANDA McCANTS
- LINDSAY WHALEN
- CANDICE WIGGINS
- MONICA WRIGHT
- FREE **AGENTS**

SECTIONS

- ADMINISTRATION
- MEDIA
- **7** 2009 RECAP
- HISTORY
- **F** RECORDS
- **PLAYOFFS**
- PRESEASON
- ► OPPONENTS
- WNBA
- COMMUNITY

SEATTLE STORM



Sue Bird



2010 SEASON

May 19 @ SEA 9 p.m. CT July 17 @ MIN 2:30 p.m. CT Aug. 1 @ MIN 6 p.m. CT Aug. 17 @ SEA 9 p.m. CT

Western Conference

3421 Thorndyke Ave W. • Seattle, WA 98119 • (206) 217-9622 • Fax: (206) 281-5817

Ownership: Force 10 Hoops LLC

Chairperson: Dawn Trudeau

President & Chief Executive Officer: Karen Bryant

Head Coach/Director of Player Personnel: Brian Agler

Assistant Coach: Nancy Darsch

Head Athletic Trainer: Tom Spencer

Public Relations Manager: Jennifer Carroll

Television: TBD

Radio: 1150 Sportsradio KKNW-AM

Arena: KeyArena at Seattle Center (9,686)

Team Colors: Storm Green, Storm Gold, Storm Red,

Storm Bronze

2009 Season: 20-14; 2nd Western Conference

2009 Postseason: Lost in first round to L.A. Sparks

(1-2)

All-Time Record (Founded): 165-166 (2000)

SERIES FACTS

Overall: 14-20 · Home: 10-7 · Road: 6-11 · Playoffs: 0-2

Current Streak: Won 1

Home Streak: Won 1

Road Streak: Lost 8

Last Home Win: 9/05/09 (76-68)

Last Home Loss: 6/12/09 (71-88)

Last Road Win: 6/15/05 (86-81 0T)

Last Road Loss: 7/15/09 (69-72)

Lynx largest margin of victory: 21; 8/7/07, Minnesota, 95-74

Lynx high point total: 95; 8/7/07, Minnesota, 95-74

Lynx low point total: 55; 7/30/04, Minnesota, 55-70

Storm largest margin of victory: 25; 7/5/08, Seattle, 71-96

Storm high point total: 96; 9/6/08, Seattle, 88-96

Storm low point total: 51; 8/10/01, Seattle, 65-51

2009 LYNX VS. STORM (1-3)

Date	Site	W/L	Score	Lynx High	Storm High	Attendance
06/12/09	MIN	Ĺ	71-88	Houston-18	Jackson-22	6,423
06/19/09	SEA	L	62-90	Wiggins-12	Jackson-26	7,607
07/19/09	SEA	L	69-72	3 Tied-12	Little-18	6,912
09/05/09	MIN	W	76-68	Houston-22	Wright-20	8,170

2009 SEASON SERIES STATS

MINNESOTA PLAYER Housen Housen Housen Housen Housen Housen House H	G-GS 4-4 1-1 4-4 3-3 4-3 4-3 2-1 2-1 4-1 4-3 1-0 3-0 2-0 4	MIN 95 36 117 90 107 56 36 96 58 65 11 18 800	FG-FGA 24-41 6-15 16-34 8-21 11-29 5-12 5-12 5-12 1-2 1-3 0-2 95-222	PCT .585 .400 .471 .381 .379 .667 .417 .273 .412 .267 .500 .333 .000 .428	3FG-FGA 2-6 0-0 3-14 0-0 7-17 0-0 2-6 2-6 3-16 3-6 2-8 0-1 0-0 2-7 2-7 2-7 2-7	PCT .333	FI-FIA 11-12 3-4 14-15 10-20 2-3 14-21 1-2 7-8 0-0 2-2 0-0 1-2 1-2 66-91	PCT .917 .750 .933 .500 .667 .500 .500 .875 1.000 .500 .725	OFF 4 0 1 7 0 4 0 0 1 6 1 0 1 3 28	DEF 15 3 6 18 9 6 9 9 5 2 86	TOT 19 3 7 25 9 10 9 6 8 9 0 4 5	AST 10 3 7 3 5 1 0 0 7 5 3 2 1 0 0 47	PF-DQ 11-0 2-0 11-0 6-0 10-0 4-0 7-0 11-1 6-0 2-0 2-0 84-1	STL 53381222233041100032	TO 13 14 7 26 44 9 5 7 0 2 1 75	BLK 1212021120001112113	PTS 61 15 49 26 31 26 13 13 22 17 12 2 3 1 278	AVG 15.3 15.0 12.3 8.7 7.8 6.5 6.5 5.5 4.3 3.0 2.0 1.05 69.5	HI 22 15 18 12 12 9 7 7 10 8 5 2 2 1 76	
SEATTLE PLAYER Jackson Wright Cash Use Bird Johnson Gearids Robinson Batkovic-Brown Walker STORM	G-GS 2-2 4-4 4-4 4-2 3-3 4-1 3-0 3-0 4-0 3-0	MIN 57 132 134 116 53 88 98 41 49 17 16 800	FG-FGA 15-27 21-44 21-51 19-34 14-16 9-24 7-13 6-13 1-4 1-5 115-235	PCT .556 .477 .412 .559 .875 .375 .538 .462 .250 .250 .200 .489	3FG-FGA 7-12 2-5 2-6 2-4 0-0 3-8 0-3 5-9 0-0 1-2 0-0 22-49	PCT .583 .400 .333 .500	FT-FTA 11-15 15-16 14-19 6-11 9-11 1-2 9-11 0-0 1-2 0-0 0-1 66-88	PCT .733 .938 .737 .545 .818 .500 .818500000 .750	0FF 4 2 6 6 6 2 0 2 1 1 1 0 25	DEF 13 1 17 16 6 3 13 3 9 1 4 86	TOT 17 3 23 22 8 3 15 4 10 2 4 111	AST 1 19 9 5 2 23 11 0 0 0 1 71	PF-DQ 7-0 13-0 14-0 12-0 11-0 4-0 10-0 3-0 6-0 4-0 90-0	STL 66 3 2 3 6 4 1 2 0 1 34		BLK 3 3 2 0 2 0 1 1 3 0 0 15	PTS 48 59 58 46 37 22 23 17 3 3 2 2 3 18	AVG 24.0 14.8 14.5 11.5 9.3 7.3 5.8 5.7 1.0 0.8 0.7 79.5	HI 26 20 19 18 14 15 10 11 2 3 2 90	

2010 Minnesota Lynx Media Guide



- SCHEDULE
- TABLE OF CONTENTS
- **2010 ROSTER**

PLAYERS

- NICKY ANOSIKE
- SEIMONE AUGUSTUS
- REBEKKAH **BRUNSON**
- **V** QUANITRA **HOLLINGSWORTH**
- CHARDE **HOUSTON**
- ▼ HAMCHÉTOU MAÏGA-BA
- GABRIELA MARGINEAN
- NÚRIA MARTÍNEZ
- RASHANDA McCANTS
- LINDSAY WHALEN
- CANDICE WIGGINS
- MONICA WRIGHT
- FREE **AGENTS**

SECTIONS

- ADMINISTRATION
- MEDIA
- **2009 RECAP**
- HISTORY
- **▼** RECORDS
- **PLAYOFFS**
- **PRESEASON**
- **WNBA**
- COMMUNITY

TULSASHOCK



Shavonte Zellous



2010 SEASON

May 15 (a) TUL 7 p.m. CT May 23 (a) MIN 6 p.m. CT June 4 (a) TUL 7 p.m. CT June 18 (a) MIN 7 p.m. CT June 19 @ TUL 7 p.m. CT

Williams Center Tower One • One West Third Street • Suite 1100 • Tulsa, OK 74103 • 918-949-9700

President/Chief Revenue Officer: Steve Swetoha Head Coach/General Manager: Nolan Richardson

Assistant Coach: Wayne Stehlik

Director of Basketball Operations/Assistant Coach: Tammy Bagby

Media Relations Manager: Pardeep Tour

2009 Season: 18-16: 3rd Eastern Conference

2008 Postseason: Lost to Indiana in the Eastern Conference Finals (1-2); Defeated Atlanta in the Eastern Conference Semi-Finals (2-0)

All-Time Record (Founded): 210-186 (1998)

* All records as the Detroit Shock

SFRIFS FACTS

Overall: 10-9 · Home: 8-2 · Road: 2-7

Current Streak: Lost 1 Home Streak: Won 3

Road Streak: Lost 5

Last Home Win: 9/09/09 (75-72) Last Home Loss: 7/7/06 (80-92) **Last Road Win:** 8/1/04 (59-58)

Last Road Loss: 7/31/09 (83-91)

Lynx largest margin of victory: 20; 6/5/00, Minnesota, 88-68

Lynx high point total: 93; 6/20/08, Detroit, 93-98 (OT)

Lynx low point total: 56; 8/4/99, Detroit, 56-59

Shock largest margin of victory: 12; 7/7/06, Minnesota, 80-92 **Shock high point total:** 98; 6/20/08, Detroit, 93-98 (OT)

Shock low point total: 51; 6/12/99, Minnesota, 51-68 * All records as the Detroit Shock

2009 LYNX VS. SHOCK (1-1)

Date	Site	W/L	Score	Lynx High	Shock High	Attendance
07/31/09	DET	L	83-91	Houston/McCants-14	Nolan-22	9,314
09/09/09	MIN	W	75-72	3 Tied-12	Ford-16	7,423

2009 SEASON SERIES STATS

MINNESOTA PLAYER McCants Houston Miller Montgomery Hollingsworth Wiggins Montanana Hodges Humphrey (TOT) Humphrey (MIN) Anosike LYNX	G-GS 2-0 2-2 2-1 2-1 2-0 2-2 2-0 2-2 3-1 1-1 2-1	MIN 39 34 46 43 46 43 36 50 55 44 18 400	FG-FGA 10-17 9-19 6-12 6-13 5-12 3-11 5-10 3-12 6-23 6-19 1-7 54-132	PCT .588 .474 .500 .462 .417 .273 .500 .250 .261 .316 .143 .409	3FG-FGA 2-3 1-4 3-7 5-10 0-0 1-4 2-2 3-9 0-6 0-4 0-0 17-43	PCT .667 .250 .429 .500250 1.000 .333 .000 .000395	FT-FTA 4-8 5-6 6-6 0-0 5-10 8-9 2-2 0-0 1-1 1-1 2-2 33-44	PCT .500 .833 1.000	0FF 3 1 0 0 2 2 3 3 2 1 1 2 16	DEF 5 7 3 3 7 4 4 4 2 4 4 3 42	TOT 8 8 3 3 9 6 7 4 5 5 5 5 5 5 8	AST 2 1 5 3 0 4 7 7 5 2 1 0 28	PF-DQ 4-0 8-0 4-0 4-0 6-0 0-0 5-0 3-0 11-0 9-0 2-0 45-0	STL 1 0 2 1 2 2 1 1 0 0 0 0 10	TO 1 3 3 3 3 1 2 0 3 3 2 21	BLK 1 0 1 1 0 0 2 4 2 0 8	PTS 26 24 21 17 15 15 14 9 13 13 4 158	AVG 13.0 12.0 10.5 8.5 7.5 7.5 7.0 4.5 4.3 6.5 4.0 79.0	HI 14 14 11 12 12 10 12 6 11 11 4 83
SHOCK PLAYER Nolan Ford McWilliams Hornbuckle Zellous Smith Braxton Teasley (IDT) Teasley (IDT) Kelly (TOT) Kelly (TOT) Kelly (DET) Sanni DeForge Haynie SHOCK	G-GS 2-2 2-2 2-2 2-1 2-0 1-1 2-0 2-2 1-1 3-0 1-0 2-0 1-1 1-0 2-0	MIN 67 57 59 54 41 32 32 37 24 29 1 16 15 2	FG-FGA 9-29 11-20 12-22 9-15 7-20 3-9 5-12 3-4 3-3 2-6 0-0 2-5 0-1 0-0 61-136	PCT .310 .550 .545 .600 .350 .333 .417 .750 1.000 .333400 .000449	3FG-FGA 2-5 0-0 0-2 3-4 1-4 0-2 0-0 2-3 2-2 0-0 0-0 0-1 0-0 8-20	PCT .400	FT-FTA 11-15 6-10 2-4 2-3 7-9 4-4 1-1 0-0 0-0 6-7 0-0 0-0 0-0 33-46	PCT	0FF 3 3 4 2 2 0 4 0 0 3 0 2 0 0 0 20	DEF 7 18 8 6 5 0 4 3 3 0 0 0 1 0 5 2	TOT 10 21 12 8 7 0 8 3 3 3 0 2 1 0 7	AST 9 5 8 3 5 4 5 6 4 2 0 1 1 0 0 45	PF-DQ 6-0 9-0 4-0 9-1 3-0 2-0 4-0 3-0 2-0 0-0 0-0 40-1	STL 4 2 2 1 0 0 0 0 0 0 0 0 0 0 0 0 0 0 0 0 0	70 3 1 2 5 5 5 2 1 6 4 0 0 2 1 0 26	BLK 1 1 2 0 1 0 1 0 0 0 0 0 0 0 0 0 0 0 0 0	PTS 31 28 26 23 22 10 11 8 8 10 0 4 0 0 163	AVG 15.5 14.0 13.0 11.5 11.0 10.0 5.5 4.0 8.0 3.3 0.0 2.0 0.0 0.0 81.5	HI 222 166 177 144 155 100 77 88 8 100 00 2 00 91

Western Conference



- SCHEDULE
- ▼ TABLE OF CONTENTS
- **7** 2010 ROSTER

PLAYERS

- NICKY **ANOSIKE**
- SEIMONE **AUGUSTUS**
- REBEKKAH **Brunson**
- P QUANITRA Hollingsworth
- CHARDE **HOUSTON**
- MANCHÉTOU MAÏGA-BA
- **▼** GABRIELA **MARGINEAN**
- NÚRIA **MARTÍNEZ**
- RASHANDA McCANTS
- LINDSAY WHALEN
- CANDICE WIGGINS
- MONICA WRIGHT
- FREE **AGENTS**

SECTIONS

- ADMINISTRATION
- **MEDIA**
- **7** 2009 RECAP
- HISTORY
- **F** RECORDS
- **PLAYOFFS**
- PRESEASON
- OPPONENTS
- ► WNBA
- COMMUNITY

WASHINGTON MYSTICS



Katie Smith



2010 SEASON

May 16 @ MIN 6 p.m. CT Aug. 13 @ WAS @ 6 p.m. CT Verizon Center • 601 F Street NW • Washington, D.C. 20004 • (202) 527-7540 • Fax: (202) 266-2220

Owner: Lincoln Holdings LLC

Chairman and Majority Owner: Ted Leonsis

President, Managing Partner, Owner: Sheila C. Johnson

Chief Operating Officer: Greg Bibb

General Manager: Angela Taylor

Head Coach: Julie Plank

Assistant Coaches: Marianne Stanley, Trudi

Lacey

Head Athletic Trainer: Navin Hettiarachchi

VP Communications: Ketsia Colimon

Radio: www.washingtonmystics.com (webcast)
 2009 Season: 16-18: 4th Eastern Conference

2009 Postseason: Lost in 1st Round to Indiana (0-2)

All-Time Record (Founded): 158-238 (1998)

SERIES FACTS

Overall: 10-9 · Home: 5-4 · Road: 5-5

Current Streak: Lost 1
Home Streak: Won 2

Road Streak: Lost 1

Last Home Win: 7/07/09 (96-94 OT) Last Home Loss: 7/20/07 (87-91) Last Road Win: 9/14/08 (96-70)

Last Road Loss: 8/30/09 (75-81)

Lynx largest margin of victory: 26; 9/14/08, Washington, 96-70

Lynx high point total: 96; 9/14/08, Washington, 96-70

Lynx low point total: 48; 8/21/99, Washington, 48-45

Mystics largest margin of victory: 15; 5/27/06, Washington, 75-90

Mystics high point total: 94; 7/07/09, Minnesota, 98-94 OT

Mystics low point total: 45; 8/21/99, Washington, 48-45

Attendance 7.171

12.241

2009 LYNX VS. MYSTICS (1-1)

Date	Site	W/L	Score	Lynx High	Mystics High	
07/07/09	MIN	W	96-94 (OT)	Anosike-24	Harding-27	
08/30/09	WAS	L	75-81	Houston-20	Langhorne-18	

2009 SEASON SERIES STATS

MINNESOTA PLAYER Houston Anosike Hodges Montgomery Wiggins Humphrey (IOT) Humphrey (MIN) McCants Thomas Hollingsworth Milloranana Pringle LYNX	2-2 2-2 2-2 2-0 2-2 1-0 1-0 2-0 2-0 2-2 1-0	MIN 57 72 71 47 71 11 11 26 10 13 38 2 2 8 425	FG-FGA 14-28 12-19 9-16 8-23 6-19 2-5 2-5 2-5 1-6 1-1 1-5 0-0 0-1	PCT .500 .632 .563 .348 .316 .400 .400 .167 1.000 .200	3FG-FGA 2-7 0-0 5-10 1-6 1-3 2-3 2-3 0-2 0-3 0-0 0-1 1-35	.286 .500 .167 .333 .667 .000 .000	FT-FTA 9-10 13-18 6-6 9-13 8-10 0-0 0-0 2-2 0-0 1-4 0-0 0-0 0-0 48-63	PCT .900 .722 1.000 .692 .800	0FF 4 2 1 0 1 0 0 1 0 0 2 1 1 1	DEF 8 8 7 2 5 1 1 0 3 1 2 0 2 3 9	TOT 12 10 8 2 6 1 1 1 3 3 3 1 3 53	AST 2 5 2 4 6 0 0 1 0 0 4 0 1 25	PF-DQ 11-1 9-1 2-0 3-0 8-0 4-0 4-0 6-0 3-0 1-0 5-0 0-0 52-2	\$TL 4 4 1 2 1 1 1 1 0 0 3 0 0 0 0 0 16	TO 2 6 3 6 3 0 0 2 1 1 4 0 1 31	BLK 2 1 3 0 0 1 1 1 0 2 0 0 0 0 0 0 0 0 0 0 0 0 0	PTS 39 37 29 26 21 6 6 6 2 3 2 0 0 171	AVG 19.5 18.5 14.5 10.5 6.0 6.0 2.0 1.5 1.0 0.0 85.5	HI 20 24 19 21 11 6 6 4 2 3 2 0 0 96
WASHINGTON PLAYER Harding Langhorne Beard Melvin Ajavon Coleman Courrie Mosby Sanford MYSTICS	G-GS 2-2 2-1 2-2 2-2 2-0 2-0 2-2 2-0 2-1 2	MIN 74 66 66 45 30 32 53 18 42 425	FG-FGA 13-28 13-23 9-26 8-14 4-14 3-8 3-9 4-6 4-10 61-138	PCT .464 .565 .346 .571 .286 .375 .333 .667 .400	3FG-FGA 3-6 0-0 1-5 0-0 0-2 1-3 2-2 0-0 0-0 7-18	PCT .500200333 1.000	8-11 4-7 8-12 5-7 8-10 6-7 3-4 2-2 2-3 46-63	PCT .727 .571 .667 .714 .800 .857 .750 1.000 .667	0FF 0 8 3 10 0 2 1 1 3 28	DEF 5 9 2 7 2 2 13 4 4 4 48	TOT 5 17 5 17 2 4 14 5 7 76	AST 6 1 4 0 0 0 2 7 1 1 22	PF-DQ 6-0 6-0 10-1 6-0 8-0 3-0 5-0 7-0 54-1	STL 4 3 1 3 2 2 2 2 0 1 1 18	TO 6 4 6 4 4 2 3 1 4 36	BLK 3 1 1 0 0 0 0 7	PTS 37 30 27 21 16 13 11 10 10 175	AVG 18.5 15.0 13.5 10.5 8.0 6.5 5.5 5.0 5.0 87.5	HI 27 18 14 11 11 11 8 10 6 94

Eastern Conference



WNBA

2010 Minnesota Lynx Media Guide





SCHEDULE TABLE OF CONTENTS 2010 ROSTER PLAYERS ADMINISTRATION MEDIA 2009 RECAP HISTORY RECORDS PLAYOFFS PRESEASON OPPONENTS WNBA COMMUNITY



- SCHEDULE
- TABLE OF CONTENTS
- 2010 ROSTER

PLAYERS

- NICKY **ANOSIKE**
- SEIMONE AUGUSTUS
- REBEKKAH **BRUNSON**
- OUANITRA
- HOLLINGSWORTH
- CHARDE **HOUSTON**
- MAMCHÉTOU **MAÏGA-BA**
- GABRIELA **MARGINEAN**
- NÚRIA **MARTÍNEZ**
- RASHANDA McCANTS
- LINDSAY **WHALEN**
- CANDICE WIGGINS
- MONICA WRIGHT
- FREE **AGENTS**

SECTIONS

- ADMINISTRATION
- MEDIA
- 2009 RECAP
- HISTORY
- RECORDS
- PLAYOFFS
- PRESEASON
- **OPPONENTS**

WNBA



WNBA LEAGUE OFFICE

Olympic Tower, 645 Fifth Avenue, New York, NY 10022 Phone: 212.688.WNBA (9622) Fax: 212.750.WNBA (9622) WNBA.COM

	NT'S		

President	Donna Orender
Administrative Asst. to the President	Donna Collins
Business Coordinator	Erica Bossen

BASKETBALL OPERATIONS AND PLAYER RELATIONS

Chief of Basketball Oper. & Player Relations	Renee Brown
Sr. Director, Basketball Operations	Todd DeMoss
Supervisor of Officials	Dee Kantner
Manager, Player Programs	Bonnie Thurston
Manager, Basketball Operations	David Dorfman
Coordinator, Player Personnel	Nikeisha Plummer

BUSINESS DEVELOPMENT AND MARKETING PARTNERSHIPS

DOGINEOU DETERMINENT AND INVINITE	I / III I I I
Sr. VP, Marketing Partnerships	Mark Tatum
Sr. VP, Business Development	Rachel Jacobson
VP, Marketing Partnerships	Frank Nakano
Sr. Director, Marketing Properties	John Manyo-Plange
Sr. Manager, WNBA Mktg. Partnerships	Cameron Snaith
Sr. Account Executive, WNBA Mktg. Partnershi	psAlanna LeGall
Account Executive, WNBA Mktg. Partnerships	Rachel Weiner
Marketing Specialist, Business Development.	Adrienne Rochetti
Coordinator, Business Development	Stephanie Stamas
Account Executive	Whitney Neil

TEAM MARKETING & RUSINESS OPERATIONS

Chief Operating Office	Christine Godleski
Sr. VP, Team Business Development	Christopher Granger
Sr. VP, Team Mktg. & Business Oper	Christopher Heck
Sr. VP, Team Business Development	Paula Hanson
VP, Team Mktg. & Strategic Planning	Donna Daniels
Dir., WNBA Team Business Devel	Joe Mulford
Sr. Coord., WNBA Team Business Devel	Keia McFadden
Admin. Asst., Mktg. & Business Devel	Scottie Graham
Departmental Associate	

COMMUNICATIONS

oi. VI, Marketing Communications	IVIIGIIaci Das
Sr. VP, Basketball Communications	Brian McIntyro
Sr. Director, Basketball Communications	.Christopher Wallace
Director, WNBA Basketball Communications.	Ron Howard
Director, WNBA Mktg. Communications	Dina Pappa
Sr. Manager, WNBA Basketball Communication	
Assistant, WNBA Basketball Communications	Samantha Tage
Assistant, WNBA Basketball Communications	Peter Axtmar

BROADCASTING

vr, bioducasting	1000	панн

P. Marketing	Hilary Shaev
	Brian Flinn
	Melissa Brenner

VP, Marketing	
Coordinator, Communications	

PRODUCTION AND PROGRAMMING

Sr. VP, Production, Prog. & Broadcast	ingDaniel Meiseles
Sr. Director, Production & Programmi	ngNancy Baldwin
Director, Corporate Services	
Director, Production & Programming	Kathleen Reidy

INTERACTIVE SERVICES

Senior Editor, WIV	IBA.comBrian Martin
Team Site Editor	Mark Bodenrader
Team Site Editor	Scott Stanchak

COMMUNITY RELATIONS

Sr. VP, Community Relations	& Player I	ProgramsKatny	Rente
Manager, WNBA Community	Relations	Nancy	Laroch

FINANCE

Sr. VP, Finance	Steve Richard
Sr. Director, WNBA Finance	Michael Whitehead
Department Assistant, Fina	nceDenise Doucet

LEGAL

WNRA General Counsel	Jamin S. Dershowitz

.Kelley Hardwick Director, Security

EVENTS & ATTRACTIONS

Executive VP, Events & Attractions	Ski Austin
Sr. VP, Events & Attractions	Kenneth Payne
Sr. VP, Events & Attractions	Peter Fink
VP, Events & Attractions	Lou DiSabatino
Sr. Manager, Events & Attractions	Andrea Grumet
Manager, Events & Attractions	Kristina Parente

VP, Apparel, Sport. Goods & Basketball Ops	Christopher Arena
VP, Apparel, Sport. Goods & Basketball Ops	Brian Keegan
VP, Marketing Services	Mary Pat Gillen
Sr. Manager, Trading Cards & Memorabilia	Christina Bove
Coordinator, Team Outfitting & Identity Insura	inceMichael Brady

2009 WNBA FINAL STANDINGS

EASTERN CONFERENCE

	W	L	PCT	GB	HM	RD	L-10	STK
Indiana	22	12	.647		14-3	8-9	3-7	L2
Atlanta	18	16	.529	4	12-5	6-11	5-5	L1
Detroit	18	16	.529	4	11-6	7-10	8-2	W2
Washington	16	18	.471	6	12-5	4-13	4-6	L1
Chicago	16	18	.471	6	12-5	4-13	4-6	L1
Connecticut	16	18	.471	6	12-5	4-13	3-7	W1
New York	13	21	.382	9	8-9	5-12	4-6	W1

WESTERN CONFERENCE

	W	L	PCT	GB	HM	RD	L-10	STK
Phoenix	23	11	.676		12-5	11-6	6-4	L1
Seattle	20	14	.588	3	13-4	7-10	7-3	W1
Los Angeles	18	16	.529	5	11-6	7-10	7-3	W3
San Antonio	15	19	.441	8	10-7	5-12	4-6	L1
Minnesota	14	20	.412	9	9-8	5-12	3-7	L2
Sacramento	12	22	.353	11	7-10	5-12	5-5	W1

2009 WNBA PLAYOFFS

(Home Team Listed In CAPS)

West First Round

SAN ANTONIO 92, Phoenix 91 PHOENIX 106, San Antonio 78 PHOENIX 100, San Antonio 92 (Phoenix wins series 2-1)

LOS ANGELES 70. Seattle 63 SEATTLE 75. Los Angeles 74 Los Angeles 75, SEATTLE 64 (Los Angeles wins series 2-1)

Western Conference Finals

Phoenix 103, LOS ANGELES 94 Los Angeles 87, PHOENIX 76 PHOENIX 85, Los Angeles 74 (Phoenix wins series 2-1)

East First Round

Indiana 88, WASHINGTON 79 INDIANA 81. Washington 74 (Indiana wins series 2-0)

DETROIT 94, Atlanta 89 Detroit 94, ATLANTA 79 (Detroit wins series 2-0)

Eastern Conference Finals

DETROIT 72. Indiana 55 INDIANA 79. Detroit 75 INDIANA 72, Detroit 67 (Indiana wins series 2-1)

WNBA Finals

PHOENIX 120, Indiana 116 Indiana 93, PHOENIX 84 INDIANA 86, Phoenix 85 Phoenix 90, INDIANA 77 PHOENIX 94, Indiana 86 (Phoenix wins series 3-2)

2009 WNBA AWARD WINNERS

WNBA Most Valuable Player WNBA Defensive Player of the Year Tamika Catchings, Indiana WNBA Most Improved Player WNBA Rookie of the Year WNBA Coach of the Year Kim Perrot Sportsmanship Award WNBA Sixth Woman of the Year

Crystal Langhorne, Washington Angel McCoughtry, Atlanta Marynell Meadors, Atlanta Kara Lawson, Sacramento DeWanna Bonner, Phoenix

Diana Taurasi, Phoenix

adidas WNBA All-Rookie Team

Angel McCoughtry	Atlanta D
DeWanna Bonner	Phoenix M
Shavonte Zellous	Detroit Sh

Renee Montgomery Marissa Coleman

Mercury **Minnesota Lynx** Washington Mystics **All-WNBA First Team (selected by position)**

Diana Taurasi Phoenix Mercury Tamika Catchings Indiana Fever F/C Lauren Jackson Seattle Storm

Becky Hammon Cappie Pondexter

Phoenix Mercury

All-WNBA Second Team (selected by position) Los Angeles Sparks

G/F Candace Parker Sophia Young

Lisa Leslie Katie Douglas

Deanna Nolan

Los Angeles Sparks Indiana Fever

San Antonio Silver Stars

San Antonio Silver Stars

Detroit Shock



- SCHEDULE
- TABLE OF CONTENTS
- 2010 ROSTER

PLAYERS

- NICKY **ANOSIKE**
- SEIMONE **AUGUSTUS**
- REBEKKAH **BRUNSON**
- QUANITRA **HOLLINGSWORTH**
- CHARDE **HOUSTON**
- MAMCHÉTOU **MAÏGA-BA**
- GABRIELA **MARGINEAN**
- NÚRIA **MARTÍNEZ**
- RASHANDA McCANTS
- LINDSAY **WHALEN**
- CANDICE **WIGGINS**
- MONICA WRIGHT
- FREE **AGENTS**

SECTIONS

Harding, WASH

Dupree, CHI

Young, SA Smith, DET

- ADMINISTRATION
- MEDIA
- 2009 RECAP
- HISTORY
- RECORDS
- **PLAYOFFS**
- PRESEASON
- OPPONENTS

2009 WNBA LEADERS

INDIVIDUAL

SCORING AVG	G	FG	FT	PTS	AVG	REBOUNDS	G	OFF	DEF	TOT	AV
Taurasi, PHO	31	200	152	631	20.4	Parker, LA	25	60	184	244	9.8
Hammon, SA	31	200	128	604	19.5	de Souza, ATL	34	119	190	309	9.
Jackson, SEA	26	168	114	499	19.2	Dupree, CHI	34	76	192	268	7.5
Pondexter, PHO	34	236	133	648	19.1	Langhorne, WASH	34	101	167	268	7.5
Young, SA	33	219	145	600	18.2	Lyttle, ATL	34	72	182	254	7.
Douglas, IND	31	188	105	547	17.6	Ford, DET	29	71	144	215	7.
Nolan, DET	33	214	91	559	16.9	Anosike, MIN	30	73	149	222	7.4
Powell, SAC	34	198	94	567	16.7	Catchings, IND	34	86	159	245	7.:
Christon, NY	32	154	128	514	16.1	Brunson, SAC	27	67	123	190	7.0
Beard, WASH	31	188	84	492	15.9	Jackson, SEA	26	48	134	182	7.0
ASSISTS	6	AST	AVG			FIELD GOAL PCT		FGM	FGA	PCT	
Bird, SEA	31	179	5.8			Fowles, CHI		103	172	.599	
Penicheiro, SAC	30	155	5.2			Langhorne, WASH		163	284	.574	
Hammon, SA	31	156	5.0			Willingham, PHO		136	255	.533	
Pondexter, PHO	34	171	5.0			de Souza, ATL		170	322	.528	
Johnson, PHO	34	157	4.6			Braxton, DET		106	201	.527	
Whalen, CT	.34	156	4.6			Leslie, LA		144	278	.518	
Harding, WASH	34	154	4.5			Lyttle, ATL		184	363	.507	
Moore, NY	34	133	3.9			McCarville, NY		151	301	.502	
Wright, SEA	33	129	3.9			McWilliams, DET		139	283	.491	
						Anosike, MIN		130	265	.491	
3-PT FG PCT		3FG	3FGA	PCT		FREE THROW PCT		FTM	FTA	PCT	
T. Smith, PHO		42	93	.452		Powell, SAC		94	96	.979	
Toliver, CHI		40	90	.444		Smith, DET		56	61	.918	
Smith, DET		57	132	.432		Wright, SEA		96	106	.906	
Jackson, SEA		49	114	.430		Hammon, SA		128	142	.901	
Kraayeveld, NY		60	144	.417		Hoffman, IND		69	77	.896	
Johnson, PHO		36	87	.414		Taurasi, PHO		152	170	.894	
Taurasi, PHO		79	194	.407		Lennox, LA		59	66	.894	
Thorn, CHI		37	92	.402		Wiggins, MIN		134	150	.893	
Hodges, MIN		68	171	.398		Whalen, CT		115	129	.891	
STEALS PER GAME		G	STL	AVG		BLOCKS PER GAME		G	BLK	AVG	
Catchings, IND		34	99	2.91		Parker, LA		25	53	2.12	
Anosike, MIN		30	81	2.70		Jackson, SEA		26	45	1.73	
Beard, WASH		31	72	2.32		T. Smith, PHO		34	57	1.68	
McCoughtry, ATL		34	74	2.18		Gruda, CONN		26	41	1.58	
Perkins, CHI		34	73	2.15		Sutton-Brown, IND		27	401.	48	
Lyttle, ATL		34	68	2.00		Fowles, CHI		24	35	1.46	
Moore, NY		34	66	1.94		Riley, SA		31	45	1.45	
Bevilagua, IND		34	62	1.82		Taurasi, PHO		31	43	1.39	
Douglas, IND		31	56	1.71		McCarville, NY		32	44	1.38	

TEAM

TEAM STATISTICS

	F	IELD GO	ALS	3-PT F	IELD GO	ALS	FRE	E THROWS	5	REI	BOUNDS		M	ISCELLA	INEOUS				S	CORING
TEAM	G	MADE	ATT.	PCT.	MADE	ATT.	PCT.	MADE	ATT.	PCT.	OFF.	DEF.	TOT.	AST	PF	DQ	STL	TO	BLK	AVG.
PHOE	34	1128	2454	.460	257	665	.386	643	752	.855	284	906	1190	625	740	6	225	500	181	92.8
ATL	34	1089	2428	.449	114	374	.305	569	755	.754	404	855	1259	547	741	5	329	590	121	84.1
MINN	34	949	2257	.420	242	695	.348	591	766	.772	325	762	1087	509	693	4	301	513	128	80.3
DET	34	980	2277	.430	153	436	.351	539	721	.748	373	853	1226	575	766	9	261	546	97	78.0
CONN	34	966	2381	.406	202	639	.316	517	692	.747	358	826	1184	608	677	6	250	453	130	78.0
SA	34	936	2190	.427	256	739	.346	487	626	.778	281	768	1049	598	596	5	257	509	116	76.9
SAC	34	946	2194	.431	132	389	.339	586	744	.788	391	763	1154	540	645	2	289	584	98	76.8
IND	34	890	2212	.402	213	637	.334	613	746	.822	342	780	1122	527	692	6	373	531	117	76.6
WASH	34	933	2205	.423	139	426	.326	580	827	.701	388	803	1191	453	725	6	314	607	118	76.0
CHI	34	930	2136	.435	186	471	.395	527	693	.760	307	776	1083	532	605	1	249	532	138	75.7
SEA	34	909	2116	.430	171	486	.352	555	707	.785	316	788	1104	536	710	10	276	55	150	74.8
LA	34	973	2264	.430	152	512	.297	435	550	.791	365	883	1248	587	583	4	217	568	166	74.5
NY	34	900	2168	.415	254	710	.358	458	582	.787	280	802	1082	526	637	3	276	543	121	73.9

OPPONENTS' STATISTICS

	IELD GO	ALS	3-PI F	IELD GO	IALS	FKE	E THROWS		REE	SUUNDS		M	ISCELLA	NEOUS			SCI	JKING	
TEAM G	MADE	ATT.	PCT.	MADE	ATT.	PCT.	MADE	ATT.	PCT.	OFF.	DEF.	TOT.	AST	PF	DQ	STL	TO	BLK	AVG.
SEA 34	882	2150	.410	202	585	.345	510	671	.760	332	746	1078	517	672	7	275	555	131	72.8
LA 34	903	2262	.399	213	636	.335	479	623	.769	320	730	1050	516	622	6	300	463	115	73.5
IND 34	909	2118	.429	154	483	.319	529	692	.764	318	849	1167	498	700	8	271	638	116	73.6
NY 34	906	2157	.420	192	554	.347	531	673	.789	33	869	1202	482	590	7	269	548	124	74.6
WASH 34	945	2184	.433	162	478	.339	570	755	.755	322	789	1111	524	778	5	315	576	156	77.1
DET 34	902	2201	.410	208	611	.340	632	812	.777	320	781	1101	524	716	7	279	531	110	77.8
CONN 34	953	2236	.426	157	488	.322	591	746	.792	329	945	1274	525	684	7	248	549	125	78.1
SA 34	1000	2279	.439	173	499	.347	488	620	.787	364	824	1188	529	643	2	268	502	120	78.6
SAC 34	994	2221	.448	223	604	.369	479	586	.817	326	702	1028	627	704	5	262	576	147	79.1
CHI 34	1004	2269	.442	206	593	.347	479	612	.781	359	797	1156	610	636	4	273	489	121	79.2
ATL 34	996	2363	.421	181	530	.342	624	807	.773	353	821	1174	615	700	4	347	601	133	82.3
MIN 34	1041	2260	.461	195	510	.382	550	711	.774	317	848	1165	589	694	3	250	543	140	83.1
PHOE 34	1094	2582	.424	205	608	.337	638	851	.750	421	864	1285	607	671	2	260	460	143	89.1

TEAMS' STATISTICS, RANK WITHIN LEAGUE

	ATL	CHI	CT	DET	IND	LAI	MIN	NY	PHO	SAC	SA	SEA	WAS
Points/gm	2	10	5	4	8	12	3	13	1	7	6	11	9
FG pct.	2	3	12	5	13	6	10	11	1	4	8	7	9
FT pct.	10	9	12	11	2	3	8	5	1	4	7	6	13
3-pt FG pct.	12	1	11	5	9	13	6	3	2	8	7	4	10
Off. Reb./gm	1	10	6	4	7	5	8	13	11	2	12	9	3
Def. Reb/gm	3	10	5	4	9	2	13	7	1	12	11	8	6
Rebounds/game	1	11	6	3	8	2	10	12	5	7	13	9	4
Assists/game	6	9	2	5	10	4	12	11	1	7	3	8	13
Steals/game	2	11	10	8	1	13	4	6t	12	5	9	6t	3
Turnovers/gm	12	6	1	8	5	10	4	7	2	11	3	9	13
Blocks/gm	7t	4	5	13	10	2	6	7t	1	12	11	3	9
Pers. Fouls/gm	12	3	6	13	7	1	8	4	11	5	2	9	10
DQ/game	6t	1	8t	12	8t	4t	4t	3	8t	2	6t	13	8t



- SCHEDULE
- TABLE OF CONTENTS
- 2010 ROSTER

PLAYERS

- NICKY **ANOSIKE**
- SEIMONE **AUGUSTUS**
- REBEKKAH **BRUNSON**
- **OUANITRA HOLLINGSWORTH**
- CHARDE **HOUSTON**
- HAMCHÉTOU **MAÏGA-BA**
- GABRIELA **MARGINEAN**
- NÚRIA **MARTÍNEZ**
- RASHANDA McCANTS
- LINDSAY **WHALEN**
- CANDICE WIGGINS
- MONICA WRIGHT
- FREE **AGENTS**

SECTIONS

- **ADMINISTRATION**
- MEDIA
- 2009 RECAP
- **HISTORY**
- **RECORDS**
- PLAYOFFS
- PRESEASON
- **OPPONENTS**

LEAGUE HISTORY & INFORMATION

On April 24, 1996, women's basketball announced "We Got Next" as the NBA Board of Governors approved the concept of a Women's National Basketball Association (WNBA) to begin play in June of 1997

Since that day in 1996 there have been many firsts for the WNBA: Val Ackerman — the first president of the WNBA; Sheryl Swoopes — the first player signed to the WNBA; Cynthia Cooper — the league's first Most Valuable Player; Nouston Comets — the first WNBA Champions; Isa Leslie — the first WNBA player to dunk (7/30/02 vs. Miami); Lauern Jackson — the first first membrational player to win MVP (2007); Candace Parker - the first rookie to earn the league's MVP honor (2008); Sylvia Fowles – the first goallending call (vs. LA

The inaugural WNBA season tipped off on June 21, 1997, with the New York Liberty taking on the Los Angeles Sparks at the Great Western Forum in Inglewood, California. A crowd of 14,284 watched as Sparks' guard Penny Toler scored the first basket in WNBA history. The Liberty defeated the Sparks, 67-57.

A Growing Game:
The influence of the WNBA can be seen in the explosive growth of organized women's basketball over the past 12 seasons. An estimated 100 million women play basketball.

The influence of the WNBA can be seen in the explosive growth of organized women's basketball. worldwide, and our league reflects this trend, featuring 23 international players from 16 countries and terrifories at the end of the 2008 season. Female AU youth basketball participation has increased +277 percent since 1990 (from 28,840 to 108,758 players). Female high school basketball participation has increased 18 percent since 1990 (from 387,802 to 456,967 players). And female NCAA basketball participation has increased 43 percent since 1990 (from 10,551 to 15,096 players).

Key Personnel: Donna Orender - President

Renee Brown - Chief of Basketball Operations and Player Relations
Christopher Granger - Sr. Vice President, Team Marketing & Business Operations

Christine Godleski - COO Jamin Dershowitz - General Counsel

Dee Kantner - Supervisor of Officials Hilary Shaey - Vice President, Marketing

Key Players:

Top veterans: Alana Beard (Mystics), Seimone Augustus (Lynx), Sue Bird (Storm), Tamika Catchings (Fever), Katie Douglas (Fever), Cheryl Ford (Shock), Becky Hammon (Silver), Cheryl Ford (Shock), Becky Hammon Stars), Ebony Hoffman (Fever), Asjhá Jones (Sun), Kara Lawson (Sun), Janel McCarville (Liberty), Cappie Pondexter (Liberty), Nicole Powell (Liberty), Katié Smith (Mystics), Diana Taurasi (Mercury), Tina Thompson (Sparks), Lindsay Whalen (Lynx), Sophia Young (Silver Stars).

Rising young stars: Nicky Anosike (Lynx), DeWanna Bonner (Mercury), Sylvia Fowles (Sky), Lindsey Harding (Mystics), Alexis Hombuckle (Shock), Charde Houston (Lynx), Angel McCoughtry (Dream), Renee Montgomery (Sun), Candace Parker (Sparks), Candice Wiggins (Lynx), Shavonte Zellous (Shock).

Key Stats:

Ball size: 28.5' (high school and NCAA women's) 3-point line: 20'6 1/4' (International) Length of game: Four 10-minute quarters

This summer's marquee event "WNBA vs. USA Basketball: The Stars at the Sun will showcase the world's best female basketball players under one roof when the WNBA's top talent faces the USA Basketball Women's National Team. This special event, hosted by the WNBA and the Connecticut Sun, will take place at the Mohegan Sun Arena in Uncasville, CT on Saturday, July 10. ESPN will broadcast the game with tip-off set for 3:30 p.m. ET. The USA Basketball squad will be coached Geno Auriemma

The 2009 WNBA All-Star Game was held at Mohegan Sun Arena in Uncasville, Conn. on Saturday, July 25. It was the ninth such game in league history, and second played at Mohegan Sun, and was played in front of a sellout crowd of 9,518. The West beat the East 130-118 in the highest scoring All-Star Game in WNBA history. Swin Cash of the Seattle Storm claimed MVP honors. Cash, who tallied an All-Star record 22 points on 10-of-16, was one of five former UConn Huskies who were participating in the game.

Inspiring Coach:

The Inspiring Coach Award is an annual honor introduced in 2007 to honor coaches who have positively influenced athletes across numerous levels and whose achievements leave an indelible mark on sports as a whole. The University of Tennessee's Pat Summitt earned the honor in 2009 for her profound impact on female athletes and her demonstrated commitment, passion, and dedication to work, family, and community. Previous winners include Kay Yow and Jody Conradt

The Inspiring Woman Award is an annual honor that celebrates an individual who, on a daily basis, demonstrates her ability to inspire others through her commitment, passion and dedication to work, family, and community. Past honorees include Emmy-award winning journalist Cokie Roberts, Good Morning Americais Robin Roberts, Secretary of State Condoleezza Rice, and the WNBA All-Decade Team.

The Dawn Staley Community Leadership Award was announced in 2006 and is now presented annually to the player who best exemplifies the characteristics of a leader in the community and reflects Staley's contagious leadership, spirit, charitable efforts and love for the game. Tamika Catchings won the inaugural award in 2007 while Tamika Raymond was named the winner for 2008. A member of the WNBA's All-Decade Team, Staley, who retired following the 2006 season, established herself as one of the greatest ambassadors in women's basketball history, while also demonstrating outstanding leadership qualities as a coach on the collegiate level and as a philanthropist and

Marketing:

The WNBA maintains marketing, promotional, and media partnerships with a variety of top companies, each with varying levels of activation and integration in league opera-

Marketing Partners: adidas, EA SPORTS, Gatorade, HP, Kia Motors, NIKE, Peak, Pitney Bowes, Russell, Southwest, Spalding, Starwood, T-Mobile, Toyota

Promotional Partners: 1-800-Flowers, Booz Allen, Meredith, General Mills, OfficeMax, Protègè

Media Partners: IHOP, Merck, Sanofi Pasteur

New partners in 2008 included such major companies as Kia Motors, IHOP and Pitney Bowes. HP, Starwood Hotels and Resorts and "Got Milk?" all joined the WNBA as part-

The WNBA's marketing partners utilize the league to support women's sports and reach its strong fan base of women, families, and young girls through advertising in WNBA nationally televised games, national promotions, player endorsements, and special events. Through the WNBA's extensive, highly integrated relationship with adidas, the sporting goods and apparel giant not only serves as the official outfitter of the WNBA - having unveiled new uniforms across the league in 2007 - but also as the presenter of the 2007, 2008, and 2009 WNBA bratts and in 2008 became the first-ever presenting partner of the WNBA's entire postseason, including both the playoffs and Finals.

Two WNBA teams entered the 2009 season as forerunners in the league's Marquee Partnership program, which includes multiyear deals featuring branded sponsorship of game jerseys - the Phoenix Mercury partnering with LifeLock, a giant in the identity theft industry, and the Los Angeles Sparks partnering with Farmers Insurance Group.

TV Ratings: The WNBA concluded the 2009 regular season with its third consecutive year of increased attendance and second consecutive year of increased viewership on ESPN2. The WNBA regular season on ESPN2 concluded with an average of 269,000 viewers, up 8 percent versus 2008 (248,000 viewers). Regular-season games on ESPN2 saw increases in key demographics, including men 18-34 (+9 percent), men 18-49 (+14 percent), and men 23-54 (+23 percent).

For the 2009 WNBA Finals presented by adidas, average viewership on ESPN2 jumped 76 percent from 2008. The five-game series featuring the Indiana Fever and Phoenix Mercury also featured three sellouts and the highest total attendance figure (82,018) in WNBA Finals history.

The WNBA has one of the top five Facebook fanbases among sports leagues, with more than 275,000 fans (www.Facebook.com/wnba).

The WNBA's broadcast coverage in 2009 included live national telecasts of 29 regular-season and postseason contests on ESPN2 and ABC, and another 50 games on NBATV, as well as games streamed on ESPN360.com.

In addition, fans watched more than two million streams of live and archived games through WNBA LiveAccess, a new feature on WNBA.com that provided fans with free access to more than 200 live game Webcasts - the league's most comprehensive offering - throughout the season.

In July 2007, the WNBA signed a new, eight-year TV deal with ESPN that tips off in 2009 and runs through 2016, the WNBA's 20th season. The agreement, which calls for ABC, ESPN and ESPN2 to telecast WNBA games, includes rights fees, a first for any women's pro team sports league in the U.S.

Now in its second decade, the WNBA has a wide impact on overseas markets. In 2009, for the third straight year, WNBA games and programming reached a record 203 countries in 32 languages, surpassing the previous total of 198 countries. Included were television agreements in six new countries: Argentina, Bulgaria, Jamaica, Pan Africa, South Korea and China. In addition, for the fourth consecutive year, fans in China were able to view WNBA action via live Webcasts on NBA.com/chin

WNBA rosters for the 2009 season featured 18 international players from 11 countries and territories. Among the league's international contingent are the Seattle Storm's Lauren Jackson (Australia), Indiana Fever's Tammy Sutton-Brown (Canada), San Antonio Silver Stars' Sophia Young (St. Vincent), and Los Angeles Sparks' Ticha Penicheiro

Ownership:

Seven WNBA teams now fall under the independent ownership model: the Atlanta Dream, Chicago Sky, Connecticut Sun, Los Angeles Sparks, Seattle Storm, Tulsa Shock and Washington Mystics.

With the announcement on Oct. 20, 2009 that the Detroit Shock would relocate to Tulsa, Okla., Tulsa Pro Hoops L.L.C. will begin play in 2010 and is led by Bill Cameron and David Box. Force 10 Hoops, LLC., the entity owned by Seattle businesswomen and civic leaders Anne Levinson, Ginny Gilder, Lisa Brummel and Dawn Trudeau, purchased the Seattle Storm on Feb. 28, 2008. In October, 2009, Kathy Betty purchased the Atlanta Dream. In addition, the Los Angeles Sparks opened the 2007 season with new ownership after Kathy Goodman and Carla Christofferson, two long-time season ticket holders, bought the Sparks on Dec. 7, 2006. They joined Sheila Johnson's Washington Mystics, Michael Alter's Chicago Sky, and the Mohegan Tribe's Connecticut Sun as independently owned WNBA franchises.

Seven women serve as owners of WNBA teams: Dr. Sheila Johnson (Washington Mystics); Kathy Goodman and Carla Christofferson (Los Angeles Sparks); Kathy Betty (Atlanta); and Anne Levinson, Ginny Gilder, Lisa Brummel and Dawn Trudeau (Seattle Storm). An eighth, musical artist Michelle Williams, formerly of 'Destiny's Child,' is a minority owner of the Chicago Sky.

Johnson, a co-founder of Black Entertainment Television, became the WNBA's first African-American female owner on May 24, 2005 when she joined Ted Leonsisí Lincoln Holdings LLC, which in turn purchased the Washington Mystics from Washington Wizardsí owner Abe Pollin.

Key Highlights:
Diana Taurasi won both the 2009 WNBA MVP award and the 2009 WNBA Finals MVP award. Lisa Leslie of the Los Angeles Sparks became the first WNBA player to capture the regular-season, All-Star and Finals MVP awards during the 2001 season.

In 2008, Candace Parker became the first WNBA player to win Rookie of the Year and Most Valuable Player of the Year in the same season. The first selection in the 2008 WNBA Draft, she earned both honors after leading the league in double-doubles and rebounds per game, while also ranking second in blocks per game and fourth in points per game. She also became just the second player (Lisa Leslie), to dunk in a WNBA game.

While Diana Taurasi of the Phoenix Mercury won her first WNBA MVP award in 2009, there have been several repeat honorees. Lisa Leslie of the Los Angeles Sparks earned the award in 2006, 2001, and 2004. Leslie joined the Houston Comets' Sheryl Swoopes as the only players in WNBA history to capture MVP honors three times. Two players have won the award twice in a career: Houston's Cynthia Cooper (1997, 1998) and Seattle's Lauren Jackson (2003, 2007). The others to capture MVP honors are Yolanda Griffith (then with Sacramento in 1999) and Los Angelesi Candace Parker (2008, when she became the first rookie in league history to earn the award).

Taurasi rewrote the WNBA scoring records in 2006 when she led the league with 25.3 points per contest, became the first WNBA player to top 800 points in a single season (860), and the single-season mark for three-point field-goals (121) and the single-game mark for points (47, a number later equaled by the Stormis Lauren Jackson in 2007).

There is only one player who has reached 6,000 points in her WNBA career. Lisa Leslie, who retired following the 2009 season, ranks at the top of the WNBA's all-time scoring leaders with 6,263 points. The players who have passed the 5,000 point plateau are Tina Thompson, Katie Smith, and Lauren Jackson.

Lauren Jackson became the youngest (26 years, 77 days) and fastest (209 games) to score her 4,000th career point on July 27, 2007. However, that record was broken when Diana Taurasi reached the same milestone on July 27, 2009 in just 197 games.

Sheryl Swoopes, who earned MVP and Defensive Player of the Year honors in 2000 and 2002, made WNBA history with the league s first triple-double (14 points, 15 rebounds, 10 assists) vs. the Detroit Shock on July 27, 1999.

Through the WNBA Cares initiative, the league is deeply committed to creating programs that improve the quality of life for all people, with a special emphasis on promoting a heating lifestyle and positive body image, breast health awareness, youth and family development, and education. WNBA teams and players donate countiess dollars and hours each year through league programs including Breast Health Awareness, WNBA Green Week, Go Red For Women, WNBA Fit, and Read to Achieve.



- SCHEDULE
- TABLE OF CONTENTS
- 2010 ROSTER

PLAYERS

- NICKY **ANOSIKE**
- SEIMONE **AUGUSTUS**
- REBEKKAH **BRUNSON**
- **OUANITRA HOLLINGSWORTH**
- CHARDE **HOUSTON**
- "HAMCHÉTOU **MAÏGA-BA**
- GABRIELA **MARGINEAN**
- NÚRIA **Martínez**
- RASHANDA **McCANTS**
- LINDSAY **WHALEN**
- CANDICE WIGGINS
- MONICA **WRIGHT**
- FREE **AGENTS**

SECTIONS

- **ADMINISTRATION**
- MEDIA
- 2009 RECAP
- HISTORY
- RECORDS
- PLAYOFFS
- **PRESEASON**
- **OPPONENTS**

LEAGUE MILESTONES

,50		T222	
R. 24	The NBA Board of Governors approved the concept of a WNBA.	APR. 29	The WNBA and WNBPA sign

- Val Ackerman is named the first president of the WNBA.
- **OCT. 23** Sheryl Swoopes became the first player signed by the WNBA.
- WNBA announced eight teams to compete in the inaugural season Charlotte, Cleveland, Houston, Los Angeles, New York, Phoenix, Sacramento and Utah

1997

- The Initial Player Allocation distributed the league's first 16 JAN. 2 players (two per team). Cynthia Cooper, Jennifer Gillom, Lisa Leslie, Sheryl Swoopes and Teresa Weatherspoon were among the
- APR. 19 The WNBA and Spalding introduced the league's official orange-andoatmeal game ball at the WNBA Pre-Draft Camp at Disney's Wide World of Sports complex in Orlando, Fla.
- The Houston Comets selected USC forward Tina Thompson as the No. 1 draft pick in the inaugural WNBA Draft.
- The New York Liberty and Los Angeles Sparks participated in the first WNBA game at the Great Western Forum in Inglewood. Calif. Sparks guard **Penny Toler** scored the league's first basket at 19:01. New York won 67-57.
- JUNE 23 The Utah Starzz became the first team to surpass the 100-point mark in a 102-89 victory against Los Angeles.
- New York forward Rebecca Lobo won her 100th consecutive game when the Liberty defeated Houston 70-67. The streak was composed of Lobo's 35-0 senior season at UConn. 60-0 mark as a member of the U.S. Olympic Team and 5-0 record as a member of the Liberty. The streak ended at 102.
- AUG. 30 The Houston Comets became the first WNBA champion following a 65-51 win over the New York Liberty at The Summit in Houston.
- The WNBA announced that franchises in Detroit and Washington would join the league as expansion teams for the 1998 season.

- The WNBA announced the addition of expansion teams in Orlando and Minnesota for the 1999 season.
- JUNE 19 Los Angeles center Lisa Leslie set a WNBA single-game record with 21 rebounds in the Sparks' 78-75 victory over New York.
- JUNE 21 Los Angeles center Lisa Leslie notched her seventh straight double-double, setting a WNBA record.
- Houston guard **Cynthia Cooper** became the first player to reach 1,000 career points during the Comets' 75-44 rout of
- JULY 29 Sacramento guard Ticha Penicheiro dished out a league single-game record 16 assists in a 75-67 loss vs. Cleveland. Penicheiro led the league in assists per game for six consecutive seasons (1998-2003).
- AUG. 29 In Game 2 of the WNBA Finals, Houston, who trailed Phoenix 1-0 in the best-of-three series, erased a 12-point deficit in the final 7:24, forced overtime and won the game. Houston went on to win the series and claimed its second of four titles.

- ned the league's first collective
- The WNBA announced the addition of four expansion teams to IIINF 7 begin play in 2000 - Indiana, Miami, Portland and Seattle.
- Whitney Houston sang the National Anthem in front of a capacity crowd of 18,649 at New York's Madison Square Garden for the Inaugural WNBA All-Star Game. The West defeated the East 79-61 as Sparks center Lisa Leslie was named MVP.
- Houston forward Sheryl Swoopes recorded the WNBA's first triple-double with 15 points, 14 rebounds and 10 assists in an 85-46 win over Detroit at the Compag Center.
- New York guard Teresa Weatherspoon nailed a shot from beyond the midcourt line with 2.4 seconds remaining to give the Liberty a

68-67 victory over the Houston Comets in Game 2 of the WNBA Championship. The shot sent the series to a decisive Game 3. The Comets won Game 3 and captured their third straight WNBA title.

- JUNE 7 Cleveland forward Eva Nemcova ended her record streak of 66 consecutive free throws made with a miss against Orlando. Nemcova did not miss from the foul line from June 14, 1999 to June 5, 2000.
- The West defeated the East 73-61 at the 2000 WNBA All-Star Game at America West Arena in Phoenix. Houston forward Tina Thompson captured MVP honors.
- AUG. 25 Cleveland guard Suzie McConnell Serio was the recipient of the first Kim Perrot Sportsmanship Award. The award was named in honor of former Houston guard Kim Perrot, who passed away from
- Houston guard **Cynthia Cooper** turned in a clutch performance to earn her fourth WNBA Finals MVP as the Comets claimed AUG. 26 their fourth straight title by defeating the New York Liberty. In Game 1 of the series at Madison Square Garden, Cooper converted a crucial three-point play with 25.4 seconds left to push the Comets' lead to five. In Game 2, she scored six of her 25 points in overtime and nine of Houston's final 18 points. She retired following the season as the WNBA's all-time scoring leader (2,537 points).

2001

- JUNE 2 Houston's Van Chancellor became the first WNBA coach to record 100 victories as the Comets defeated the Detroit Shock
- Utah center Margo Dydek recorded the WNBA's second JUNE 7 triple-double, setting a league record for blocked shots in the process, as her 12 points, 11 rebounds and 10 blocks led Utah to an 82-79 win over Orlando.
- Washington and Seattle battled through four overtime periods - the most in WNBA history - before the Mystics edged the Storm 72-69.
- Minnesota forward Katie Smith set the WNBA single-game scoring record with a 46-point performance, including six 3-pointers, in a 100-95 overtime loss at Los Angeles.
- The West three-peated at the 2001 WNBA All-Star Game in Orlando, Fla., as it defeated the East 80-72. Los Angeles center **Lisa Leslie** earned her second All-Star MVP award.

JULY 30 Los Angeles center Lisa Leslie scored her 2,538th point to become the WNBA's all-time career scoring leader, surpassing Houston guard Cynthia Cooper.

- AUG. 10 Minnesota forward Katie Smith scored 22 points in the Lynx' 65-51 win over Seattle to break the WNBA single-season scoring record of 686 points set by Cynthia Cooper in 1999.
- AUG. 11 The L.A. Sparks were the first WNBA team to go undefeated at home in a season, finishing 16-0 at STAPLES Center.
- AUG. 13 Minnesota forward Katie Smith scored 29 points in a 74-60 loss at Houston, enabling her to set the highest single-season scoring average in WNBA history with 23.1 ppg. Smith rewrote the WNBA record books with seven single-season league records: scoring average, points (739), FTM (246), FTA (275), 3FGA (240), minutes played (1,234) and average minutes (38.6 mpg).
- AUG. 27 The Charlotte Sting, after dropping the opener of the Eastern Conference Finals at home, went into Madison Square Garden and took both games against the Liberty, ending New York's hopes of making a third straight trip to the WNBA Championship. Charlotte advanced to the championship after beginning the season with a 1-
- SEPT. 1 The Los Angeles Sparks claimed their first WNBA Championship and gave Los Angeles a sweep of professional basketball titles, following the L.A. Lakers' second straight NBA Championship. Lisa Leslie became the first WNBA player to capture all three MVP awards in the same season (regular season, All-Star, Finals), and joined NBA greats Shaquille O'Neal, Michael Jordan and Willis Reed as the only professional baskethall players to accomplish that feat. Sparks coach Michael Cooper became the first to claim NBA and WNBA titles, having won five NBA titles with the Lakers.
- SEPT. 1 The WNBA welcomed its 10 millionth fan prior to Game 2 of the WNBA Finals at the STAPLES Center in Los Angeles.
- The Seattle Storm won the first pick in the 2002 WNBA Draft in the inaugural WNBA Draft Lottery, held in New York.

2002

- Minnesota guard Katie Smith became the WNBA's all-time career leader for three-pointers made, surpassing Houston guard Cynthia Cooper (232). Smith set the mark during the Lynx' 78-68 loss to the Seattle Storm.
- JUNE 5 New York guard Teresa Weatherspoon became the first WNBA player to record 1,000 assists during the Liberty's 60-59 win over the Detroit Shock at Madison Square Garden.
- JUNE 8 The Orlando Miracle and Cleveland Rockers squared off in the longest game in WNBA history. The Miracle won 103-99 in the 2:57 contest that spanned three overtimes.
- JUNE 22 Utah forward Natalie Williams recorded the first 20/20 performance in WNBA history when she scored 22 points and grabbed 20 rebounds in Utah's 77-61 win over Sacramento at ARCO Arena.
- JULY 15 The West earned its fourth straight win in the 2002 WNBA All-Star Game in Washington, D.C., edging the East 81-76. Sparks center Lisa Leslie took All-Star MVP honors for the second straight year and third time in her career.
- JULY 22 Los Angeles center Lisa Leslie became the first WNBA player to record 3,000 points during the Sparks' 92-84 win over Orlando at STAPLES Center. Leslie recorded 24 points and 21 rebounds (tying the league record she set on 6/19/98).
- JULY 30 Los Angeles center Lisa Leslie became the first WNBA player to

- dunk in a game when she threw down a one-handed breakaway with 4:44 remaining in the first half in Los Angeles' 82-73 loss
- AUG. 9 Utah center Margo Dydek became the first WNBA player to record 500 career blocks.
- Washington forward Chamique Holdsclaw became the first AUG. 15 player to lead the league in both scoring (19.9 ppg) and rebounding (11.6 rpg) in a single season.
- AUG. 29 Los Angeles rookie guard Nikki Teasley nailed the game-winning shot in the waning seconds of Game 2 of the WNBA Finals, and gave the Los Angeles Sparks their second consecutive WNBA title. New York failed to win in its fourth all-time WNBA Finals appearance (0-4). Lisa Leslie earned Finals MVP honors for the second straight
- The WNBA Board of Governors votes to restructure the WNBA to allow individual team ownership, and to allow teams to be owned by non-NBA owners and located non-NBA markets.
- The WNBA announced the Orlando Miracle will relocate to another city designated by the WNBA prior to the 2003 regular
- NOV. 3 The WNBA announced the addition of a franchise in San Antonio that will begin play in 2003.
- The Miami Sol announced it would not assume ownership of the team after its operating agreement with the WNBA expired.
- DEC. 5 The WNBA announced the Utah Starzz would relocate to San Antonio for the 2003 season and would be owned and operated by Spurs Sports & Entertainment. The franchise was later introduced as the San Antonio Silver Stars
- **DEC. 30** The Portland Fire announced it would not assume ownership of the team after its operating agreement with the WNBA expired.

2003

- San Antonio announced "Silver Stars" as its official team name. JAN. 10
- JAN. 28 The WNBA announced the Orlando Miracle would relocate to Connecticut for the 2003 season and would be owned and operated by the Mohegan Sun. The Sun is the first independently owned and operated WNBA team, and the first team with its home in a non-NBA market.
- APR. 24 The WNBA holds the second annual Draft Lottery and a Dispersal Draft to disseminate players from the Miami Sol and Portland
 - Fire. The Cleveland Rockers win the Lottery, while the Detroit Shock make Ruth Riley, formerly of the Sol, the first selection in the Dispersal Draft.
- APR. 25 The WNBA and WNBPA announced that they signed a new collective bargaining agreement covering four seasons with a league ontion for a fifth year. The agreement introduced the first free agency system in women's professional sports.
- APR. 5 Cleveland selected Mississippi State's LaToya Thomas as the first overall pick in the 2003 draft.
- Houston guard Cynthia Cooper, a two-time WNBA MVP and fourtime WNBA Finals MVP, announced her return (from retirement) to the WNBA and the Comets for the 2003 season.
- MAY 23 Washington Mystics forward Chamique Holdsclaw broke the WNBA record for rebounds in a game, grabbing 24 in a season-opening win over the Charlotte Sting. She also added 22 points

lynxbasketball.com



- SCHEDULE
- TABLE OF CONTENTS
- 2010 ROSTER

PLAYERS

- NICKY **ANOSIKE**
- SEIMONE **AUGUSTUS**
- REBEKKAH **BRUNSON**
- OUANITRA **HOLLINGSWORTH**
- CHARDE **HOUSTON**
- " HAMCHÉTOU **MAÏGA-BA**
- GABRIELA **MARGINEAN**
- NÚRIA **Martínez**
- RASHANDA **McCANTS**
- LINDSAY **WHALEN**
- CANDICE WIGGINS
- MONICA **WRIGHT**
- FREE **AGENTS**

SECTIONS

- **ADMINISTRATION**
- MEDIA
- 2009 RECAP
- HISTORY
- RECORDS
- PLAYOFFS
- **PRESEASON**
- **OPPONENTS**

COMMUNITY

LEAGUE MILESTONES

and became the first WNBA player to record two 20-point, 20rebound performances.

- Washington Mystics forward Chamique Holdsclaw became the third-fastest player to 2.000 points and the fourth-fastest player to 1.000 rebounds, passing both milestones in a 71-60 loss at Indiana.
- Seattle Storm forward Lauren Jackson became the youngest player in WNBA history to reach the 1,000point plateau at 22 years and 27 days old.
- JUNE 10 Minnesota Lynx guard Katie Smith became the first WNBA player to record 300 three-point field goals in her career.
- Minnesota guard Katie Smith became the second-fastest player to reach 2.500 career WNBA points (139 games).
- JULY 12 The West All-Stars captured their fifth straight WNBA All-Star game in New York's Madison Square Garden by defeating the East All-Stars 84-75. Los Angeles guard **Nikki Teasley** earned the
- **JULY 31** Seattle Storm forward **Lauren Jackson** tallied 23 points and 20 rebounds, becoming only the fourth player in WNBA history to record a 20-point, 20-rebound performance.
- AUG. 6 Seattle guard Sue Bird notched her eighth point-assist double-double of the year, adding to her single-season record.
- Seattle's Lauren Jackson streak of consecutive double-doubles (points, rebounds) to extended seven straight games.
- AUG. 25 Los Angeles guard Nikki Teasley finished the year averaging 11.5 points, 6.3 assists and 5.1 rebounds and became the first player in WNBA history to average more than 10 points, five assists and five
- SEPT. 14 Seattle Storm forward Lauren Jackson became the first international player to win the WNBA's Most Valuable Player.
- **SEPT. 16** The Detroit Shock won their first WNBA title by defeating the L.A. Sparks in front of a sell-out crowd of 22,076 (a WNBA single-game record). Detroit's Ruth Riley recorded a career-high 27 points in Game 3 and won the Finals MVP award.
- SEPT. 19 The Cleveland Cavaliers/Gund Arena Company announced it would no longer operate the Cleveland Rockers.
- SEPT. 23 Connecticut's Rebecca Lobo, one of three original players signed by the WNBA, retired after a seven-year career.
- The Phoenix Mercury won the first pick in the 2004 WNBA Draft in the third annual WNBA Draft Lottery.
- **DEC. 17** The Board of Governors announced three rules changes. The three-point line moved from 19'9" to 20' 6\%", and the lane was widened from 12' to the NBA width of 16'. The 30-second shot clock resets to 20 seconds (as opposed to 30 seconds under the previous rule) when a defensive foul or other defensive violation occurs with less than 20 second remaining on the shot clock.

- JAN. 6 The WNBA held a Dispersal Draft to disseminate the players from the Cleveland franchise. The Phoenix Mercury selected forward **Penny Taylor** with the first overall selection.
- APR. 17 Phoenix took University of Connecticut's Diana Taurasi with the first pick of the 2004 WNBA Draft.

- JUNE 17 Ticha Penicheiro passed Teresa Weatherspoon to take over the number one spot in career assists.
- JULY 29 Lisa Leslie scored her 4.000th career point becoming the first WNBA player to reach the milestone.
- AUG. 2-31 The WNBA stopped play to give players the opportunity to compete in the 2004 Olympic Games in Athens, Greece,
- AUG. 5 USA Basketball beat the WNBA All-Stars 74-58 at historic Radio City Music Hall. The game was a send-off for the U.S. National team as they prepared for the Olympics.
- SEPT. 10 Lisa Leslie recorded the WNBA's third triple-double, tying Margo Dydek's record for blocked shots in the process, as her 29 points, 15 rebounds and 10 blocked shots leads Los Angeles to an 81-63 victory over the Detroit Shock.
- The Seattle Storm won their first WNBA title against the Connecticut Sun before a sell-out crowd of 17,072. For the first time in WNBA history, all three games of the WNBA Finals were sell-outs. Seattle guard **Betty Lennox** averaged 22.3 points in the finals and earned
- DEC. 1 The Charlotte Sting beat the odds to win the first pick in the 2005 WNBA Draft in the WNBA Draft Lottery. Charlotte had only a 9.7 percent chance of winning the top pick.

2005

- FEB. 8 NBA Commissioner **David Stern** announced that the WNBA will becoming to Chicago for the 2006 season. The Chicago Sky is the second WNBA team to be owned and run by an entity outside of the NBA. In 2003, the Connecticut Sun became the first independently owned WNBA team.
- APR. 16 Charlotte took University of Minnesota's Janel McCarville with the first pick of the 2005 WNBA Draft.
- Sheila Johnson, co-founder of Black Entertainment Television, became the WNBA's first African-American female owner when she joined Ted Leonsis' Lincoln Holdings LLC, which in turn purchased the Washington Mystics from Washington Wizards'
- MAY 25 The Chicago Sky announced the hiring of former Boston Celtics great and Hall-of-Famer Dave Cowens as head coach.
- Minnesota guard Katie Smith became the first woman in U.S. basketball history to score 5.000 points.
- AUG. 18 Seattle's Anne Donovan became the first female WNBA coach and fourth in the league - to win 100 games.
- Houston forward Sheryl Swoopes became the first three-time WNBA Most Valuable Player in league history.
- SEPT. 20 Sacramento Monarchs clinch the 2005 WNBA title bringing the city of Sacramento its first basketball title.
- The Minnesota Lynx beat the odds to win the first pick in the 2006 WNBA Draft in the fifth annual WNBA Draft Lottery. Minnesota had only a 16.7 percent chance of capturing the first
- NOV. 16 The Chicago Sky selected 13 players in the WNBA Expansion Draft: Jia Perkins (Charlotte), Brooke Wyckoff (Connecticut), Elaine Powell (Detroit), Kiesha Brown (Houston), Deanna Jackson (Indiana), Laura Macchi (Los Angeles), Stacey Lovelace (Minnesota), DeTrina White (New York), Ashley

Robinson (Phoenix), Bernadette Ngoyisa (San Antonio) Chelsea Newton (Sacramento), Francesca Zara (Seattle) and Stacey Dales-Schuman (Washington).

2006

- The WNBA announces the 2006 WNBA Draft and Pre-Draft Camp will be held in Boston. The WNBA events will conclude a weeklong celebration of women's basketball emanating from Boston.
- APR. 5 The league holds the 2006 WNBA Draft, and Minnesota takes Louisiana State University guard **Seimone Augustus** as the No. 1 overall pick. It was the first time the WNBA Draft was held outside of the New York area and it concluded a week-long celebration of women's basketball emanating from Boston.
- JUNE 13 The WNBA All-Decade Team is selected by fans, a panel of national and WNBA-market media and the league's current players and coaches. The team is comprised of the 10 best and most influential players from its first 10 years of play, including Sue Bird, Tamika Catchings, Cynthia Cooper, Yolanda Griffith, Lauren Jackson. Lisa Leslie. Katie Smith. Dawn Staley. Sheryl Swoopes and Tina Thompson. Van Chancellor, who led the Houston Comets to consecutive WNBA championships in the league's first four seasons, was named the WNBA's Coach of Decade.
- JUNE 12 The 2006 WNBA All-Star Game takes place at New York City's Madison Square Garden, Four rookies — Seimone Augustus. Cappie Pondexter, Sophia Young and Candice Dupree - are named All-Stars. The East squad, led by All-Star MVP Katie Douglas of the Connecticut Sun, earns its first-ever victory with a 98-82 decision. Off the court, the inaugural All-Star Salute: Celebrating Inspiration Luncheon is a key highlight of the festivities.
- JUNE 23 In a game vs. San Antonio, L.A. Sparks center Lisa Leslie scores the 5,000th point in her WNBA career, becoming the first player in WNBA history to reach that milestone
- AUG. 10 Diana Taurasi scores a WNBA single-game record 47 points in a triple-overtime game against Houston.
- AUG. 30 As part of the League's 10th Anniversary season, the WNBA Greatest Moment presented by AOL.com is unveiled during Game 1 of the 2006 WNBA Finals. Fans, who were able to log on to www.aol.com/wnba. voted Teresa Weatherspoon's half court, buzzer-beater — a shot that propelled the New York Liberty to victory in Game 2 of the 1999 WNBA Finals and on to a deciding Game 3 against the Houston Comets - as their favorite moment in the WNBA's 10-year history.
- SEPT. 3 Lisa Leslie of the Los Angeles Sparks is named MVP of the league for the third time in her career after having also earned the honor in 2001 and 2004. Leslie joined the Houston Comets Sheryl Swoopes as the only players in WNBA history to capture MVP honors three times.
- SEPT. 9 The 2006 WNBA Finals saw the Detroit Shock earn their second title when they topped the Sacramento Monarchs in the first Finals matchup ever to reach a deciding fifth game. The historic game featured a sellout crowd of 19.671 at Joe Louis Arena in Detroit, the second highest Finals crowd in WNBA history. **Deanna Nolan** is named Finals MVP.
- OCT. 26 The Phoenix Mercury won the sixth annual Draft Lottery and earned the top pick in the 2007 WNBA Draft. It marked the first time that the team whose odds of winning the top pick were mathematically the smallest actually came away with the #1
- The WNBA announces the creation of the Dawn Staley Community Leadership Award. The award will be presented to the player who best exemplifies the characteristics of a leader in the community and will reflect Staley's contagious leadership, spirit, charitable

efforts and love for the game.

- DEC. 7 The WNBA Board of Governors approved the sale of the Los Angeles Sparks to an investment group led by **Katherine E. Goodman** and **Carla J. Christofferson**.
- **DEC. 13** The Charlotte Bobcats Organization announces that it will no longer operate the Charlotte Sting.
- 2007
- The WNBA holds a Dispersal Draft to disseminate the players from the Charlotte franchise. The Chicago Sky select guard **Monique** Currie with the first overall selection.
- JAN. 31 The WNBA Board of Governors approved the sale of the Houston Comets to Hilton Koch/Hilton Acquisitions, LLC.
- Electronic Arts announce that six WNBA players are featured in a new videogame NBA STREET Homecourt. Sue Bird. Tamika Catchings, Lauren Jackson, Lisa Leslie, Sheryl Swoopes and Diana Taurasi are the first female professional athletes to ever be featured and go head-to-head with their male counterparts in a videogame.
- MAR. 31 Former University of Texas Coach Jody Conradt becomes the inaugural recipient of the WNBA Inspiring Coach Award.
- The 2007 WNBA Draft presented by adidas takes place in Cleveland, marking the second straight year that the Draft was held immediately following the NCAA Women's Division I Championship Game and conducted in the same city as the Final Four. The Phoenix Mercury make Lindsey Harding the top overall pick before trading her to the Minnesota Lynx in exchange for **Tangela Smith**. The fast-paced Draft earned a place in league history when Jessica Davenport, the second overall pick, was subsequently traded from San Antonio to New York in exchange for all-star guard Becky Hammon and a future selection. It marked the first time in WNBA history that the top two picks were traded on Draft Day.
- JULY 15 The 2007 WNBA All-Star Game, the league's eighth such contest, was played in front of a sellout audience on July 15 at the Verizon Center in Washington, D.C. A crowd of 19,487 fans witnessed the East defeat the West, 103-99, as Cheryl Ford of the Detroit Shock clinched the MVP honors.
- JULY 15 Signaling a major milestone in its second decade, the WNBA reached an eight-year agreement with ESPN to have ABC, ESPN and ESPN2 televise games through the 2016 season. The agreement extends the WNBA's relationship with ESPN, which began in 1997, to
- Seattle's Lauren Jackson scored 47 points in a 97-96 OT loss to the Washington Mystics, tying Diana Taurasi for the WNBA record for most points in a single game.
- JULY 27 Lauren Jackson scored her 4,000th career point during a 89-75 win over the Indiana Fever, becoming the youngest and fastest player in league history to reach the milestone.
- Lauren Jackson is named WNBA MVP for the second time in her career after having also earned the honor in 2003. Jackson led the WNBA in scoring, rebounding and double-doubles and was also named the WNBA's Player of the Week on five occasions. Jackson joined Lisa Leslie, Sheryl Swoopes and Cynthia Cooper as the only players in WNBA history to capture multiple MVP honors.
- SEPT. 16 The 2007 WNBA Finals saw the Phoenix Mercury win their first-ever championship. Cappie Pondexter was named MVP. The Mercury defeated the defending champion Detroit Shock in five games. It marked the first time the WNBA Championship has been won on the road, and Mercury head coach Paul Westhead became the first head

lynxbasketball.com



- SCHEDULE
- TABLE OF CONTENTS
- 2010 ROSTER

PLAYERS

- NICKY **ANOSIKE**
- SEIMONE **AUGUSTUS**
- REBEKKAH **BRUNSON**
- OUANITRA **HOLLINGSWORTH**
- CHARDE **HOUSTON**
- " HAMCHÉTOU **MAÏGA-BA**
- GABRIELA **MARGINEAN**
- NÚRIA **Martínez**
- RASHANDA **McCANTS**
- LINDSAY **WHALEN**
- CANDICE WIGGINS
- MONICA **WRIGHT**
- FREE **AGENTS**

SECTIONS

- **ADMINISTRATION**
- MEDIA
- 2009 RECAP
- HISTORY
- RECORDS
- PLAYOFFS
- **PRESEASON**
- **OPPONENTS**

COMMUNITY

LEAGUE MILESTONES

coach to win both a WNBA and an NBA title (1980, Los Angeles Lakers). Total attendance for the 2007 WNBA Finals was 74.178. establishing a new all-time WNBA Finals record.

- OCT. 17 WNBA President Donna Orender announced that the city of Atlanta was awarded a WNBA expansion team for the 2008 season. The new team will be owned and operated by Atlanta businessman J.
- OCT. 23 The Los Angeles Sparks won the seventh annual Draft Lottery and earned the top pick in the 2008 WNBA Draft The Sparks won the lottery for the first time in their history, after tying the Minnesota Lynx for fewest wins in 2007.

- JAN. 28 The WNBA and the WNBAPA sign the league's third collective bargaining agreement covering six seasons, commencing with the 2008 season and continuing through 2013.
- Rule changes are announced for the 2008 season and include the following: the inbounding rule will permit a player to pass the ball anywhere (frontcourt or backcourt) on the court during the final minute of the fourth period and any overtime period; players not occupying lane spaces shall remain behind the three-point line
- The WNBA held an Expansion Draft to build the inaugural roster of the Atlanta Dream. The Dream chose one player from each team, including Kristen Mann, Betty Lennox, Katie Feenstra, and Kristin Haynie. Atlanta also orchestrated trades for Iziane Castro Marques and Ivory Latta.
- FEB. 28 Force 10 Hoops, LLC, the entity owned by Seattle business-women and civic leaders Anne Levinson, Ginny Gilder, Lisa Brummel and Dawn Trudeau, purchased the Seattle Storm. Seven WNBA teams now fall under the independent ownership model: Atlanta, Chicago, Connecticut, Houston, Los Angeles, Seattle, and Washington.
- The 2008 WNBA Draft presented by adidas takes place in Tampa, marking the third straight year that the Draft was held immediately following the NCAA Women's Division I Championship Game and conducted in the same city as the Final Four. The Los Angeles Sparks make Candace Parker the top overall pick. Sylvia Fowles was selected No. 2 by Chicago, followed by the selection of Candice Wiggins by the Minnesota
 - Candace Parker of the Los Angeles Sparks nearly posted a triple-double in her pro debut on vs. Phoenix. She had 34 points, 12 rebounds and 8 assists. Her 34 points brokethe record for a rookie in a debut game.
- On May 29 in a double-overtime loss at Indiana, Candace Parker became the first player in WNBA history to record a 5x5, which is total of five or more in five different categories. Parker had 16 points, 16 rebounds, six blocks, five assists and five
- Tina Thompson of the Houston Comets becomes just the second player in WNBA history to reach the 5,000 point milestone, joining Lisa Leslie.
- Candace Parker dunks in back-to-back games, joining Lisa **Leslie** as the only players to have dunked in a WNBA game.
- June 28 Lisa Leslie of the Los Angeles Sparks becomes the first WNBA player to record 3,000 career rebounds.
- Robin Roberts, co-anchor of ABC Newsí Good Morning America, is honored as the recipient of the 2008 WNBA Inspiration Award. Roberts is the keynote speaker at the WNBA Inspiring Women

Luncheon in San Francisco, an event that also honored the U.S. Olympic Women's Basketball Team and served as a final sendoff to the Beijing for the Olympic Games.

- The WNBA stops play to give players the opportunity to compete in the 2008 Olympic Games in Beijing, China. The U.S. Olympic Women's Basketball Team defeated Australia in the gold medal game, while Russia defeated China for the bronze. The United States has now won four consecutive Olympic gold
- Aug. 31 Katie Smith of the Detroit Shock reaches the 5,000 career point milestone, joining Lisa Leslie and Tina Thompson.
- Ticha Penicheiro of the Sacramento Monarchs becomes the first player in WNBA history to record 2.000 career assists.
- Los Angeles Sparks forward **Candace Parker** is named the Hanns-G 'Go Beyond' Rookie of the Year as well as the WNBA Oct. 3 Most Valuable Player presented by T-Mobile. It marks the first time a rookie won both awards in the same year. The top overall pick in the 2008 WNBA Draft. Parker capped a season in which she also earned All-WNBA First Team honors, two Hanns-G 'Go Beyond' Rookie of the Month Awards (May and July), one Player of the Week Award (Aug. 31) and the Peak Performer Rebounding Award.
- The 2008 WNBA Finals saw the Detroit Shock sweep the San Antonio Silver Stars in three games. The Shock earned their third championship in six years. Detroit's Katie Smith was
- The League announced that the Houston Comets, an original member of the WNBA, would suspend operations.
- The WNBA holds a Dispersal Draft of the Houston Comets players. Teams drafted in inverse order of their regular-season finish in 2008. The Atlanta Dream selected Sancho Lyttle with the first pick, the Washington Mystics chose **Matee Ajavon** with the second selection and the Chicago Sky took Mistie Williams with the third pick.
- The Atlanta Dream won the eighth annual WNBA Draft Lottery and earned the top pick in the 2009 WNBA Draft. The winning team had 420 chances out of 1,000 to receive the first overall selection. The lottery went exactly according to odds for the first time in WNBA history.
- The WNBA Board of Governors voted to allow the expanded use of instant replay by game officials. The two modifications will allow referees to use instant replay 1.) to determine at any point during a game whether a field goal was correctly scored as a two- or three-point field goal, and, for the purposes of awarding the correct number of free throws, whether a shooter was fouled while taking a two- or three-point attempt and 2.) when the game clock malfunctions during a play concluding with no time remaining on the clock (0:00) at the end of any quarter or overtime period.
- University of Tennessee head coach Pat Summit was named the recipient of the WNBAis Inspiring Coach Award.
- The 2009 WNBA Draft presented by adidas takes place at the NBA Entertainment studios in Secaucus, NJ. **Angel** McCoughtry, Kristi Toliver and Marissa Coleman were selected as the top three overall picks.
- May 13 WNBA Live Access, a new feature on WNBA.com that provides fans with free access to more than 200 live game Webcasts, is launched and allows fans around the world to access live game Webcasts on individual team Web sites.

- June 1 The Phoenix Mercury announces a groundbreaking marquee partnership with LifeLock to launch the first-ever branded jersey in WNBA or NBA history. The LifeLock name will appear on the front of Phoenix Mercury player jerseys and on warm-up suits through the 2011 season
- The Los Angeles Sparks reach an agreement with the Farmer's Insurance Group of Companies to become the sec ond team to secure a marguee partnership and wear brand ed jerseys. The Farmeris Insurance Group of Companies name and logo will appear on player jerseys.
- Raymond is named the recipient of the 2009 Dawn Staley Community Leadership Award.
- Sue Bird of the Seattle Storm reaches the 3,000-point plateau, becoming just the third player in league history to score 3,000 points and hand out 1.000 career assists. (Shannon Johnson and Vickie Johnson)
- Cokie Roberts, political commentator for ABC News, senior news analyst for NPR News, and bestselling author, is honored as the recipient of the 2009 WNBA Inspiration Award. Roberts served as the keynote speaker at the WNBA Inspiring Women Luncheon
- August 10 Lisa Leslie of the Los Angeles Sparks becomes the first player in WNBA history to record 6,000 career points.
- August 15 Lauren Jackson of the Seattle Storm scores her 5,000th point against the Atlanta Dream, becoming the youngest and fastest player in league history to reach the milestone. Jackson joins Lisa Leslie, Tina Thompson and Katie Smith as the WNBAis 5,000 point scorers.
- Diana Taurasi of the Phoenix Mercury scores her 4,000th point, eclipsing Lauren Jackson as the youngest and fastest player in league history to reach the milestone. Taurasi accomplishes the feat in 197 games.
- Sept. 26 Lisa Leslie tallies 22 points and 9 rebounds in the final game of her WNBA career as the Los Angeles Sparks are defeated by the Phoenix Mercury in the Western Conference Finals. Leslie had previously announced that 2009 would be her final season, and retires as the all-time WNBA leader in points (6,263) and rebounds (3,307).
- The Mercury's Diana Taurasi wins the WNBA Most Valuable Player Award presented by Kia Motors, marking the first MVP honor of her professional career. Taurasi tallied 20.4 points per game and recorded 20+ points in 20 games in 2009.
- October 9 The Phoenix Mercury defeats the Indiana Fever to clinch the WNBA Championship for the second time in three years. Finals MVP Diana Taurasi, Cappie Pondexter and Penny Taylor led the Mercury and held off a late rally by the tenacious Indiana Fever for a 94-86 victory in the deciding Game 5. The 2009 WNBA Finals also featured three sellouts plus the highest total attendance figure (82,018) in WNBA Finals history. Overall, average attendance for the 2009 WNBA Playoffs increased 18.5% over 2008 (9.979 vs. 8.420).
- October 20The Detroit Shock relocates to Tulsa, Oklahoma under the own ership of Bill Cameron, David Box and Tulsa Pro Hoops, LLC. Nolan Richardson is named the teamis general manager and
- **October 29**Kathy Betty becomes managing partner of the Atlanta Dream after the investment group Dream Too, LLC purchases the team

- November 5 The Minnesota Lynx win the ninth annual WNBA Draft Lottery and earned the top pick in the 2010 WNBA Draft. Minnesota had 428 chances out of 1.000 to receive the first overall selection by virtue of owning New Yorkis combi nations (261) in addition to its own (167).
- November 20 The Maloof Family announces that they will no longer oper ate the Sacramento Monarchs.
- **December 4** The WNBA Competition Committee and Board of Governors approves the expanded use of instant replay by game offi cials in the following situations: 1.) To determine at any point during the game whether a 24-second shot clock vio lation occurred prior to the release of a successful field goal attempt or prior to a foul being committed and 2.) To deter mine during the last minute of regulation play and the last minute of any overtime period which player last touched the ball prior to it going out-of-bounds or whether the ball was last touched simultaneously by two opponents.
- December 14 The WNBA holds a Dispersal Draft of the Sacramento

 Monarchs players. The New York Liberty selected Nicole Powell with the first pick while the Minnesota Lynx chose Rebekkah Brunson second and the Connecticut Sun took DeMya Walker with the third selection. The Chicago Sky selected Courtney Paris and the San Antonio Silver Stars took Laura Harper to round out the top five picks. Teams drafted in inverse order of their regular-season finish in

2010

- January 23 The Tulsa franchise unveils their team name, logo and col ors. The Tulsa Shock's color scheme will consist of black, red and gold.
 - The 2010 WNBA Draft presented by adidas takes place at the NBA Entertainment studios in Secaucus, NJ. Tina Charles, Monica Wright, Kelsey Griffin, Epiphanny Prince and Jayne Appel were selected as the top five overall picks.



- SCHEDULE
- TABLE OF CONTENTS
- 2010 ROSTER

PLAYERS

- NICKY **ANOSIKE**
- **SEIMONE AUGUSTUS**
- REBEKKAH **BRUNSON**
- OUANITRA HOLLINGSWORTH
- CHARDE **HOUSTON**
- HAMCHÉTOU **MAÏGA-BA**
- GABRIELA **MARGINEAN**
- NÚRIA **MARTÍNEZ**
- RASHANDA McCANTS
- LINDSAY WHALEN
- CANDICE WIGGINS
- MONICA WRIGHT
- FREE **AGENTS**

SECTIONS

- **ADMINISTRATION**
- MEDIA
- 2009 RECAP
- HISTORY
- RECORDS
- PLAYOFFS
- **PRESEASON**
- **OPPONENTS**

ALL-TIME WNBA AWARD WINNERS

WNRA MVP Award

1997	Cynthia Cooper	Houston Comets
1998	Cynthia Cooper	Houston Comets
1999	Yolanda Griffith	Sacramento Monarci
2000	Sheryl Swoopes	Houston Comets
2001	Lisa Leslie	Los Angles Sparks
2002	Sheryl Swoopes	Houston Comets
2003	Lauren Jackson	Seattle Storm
2004	Lisa Leslie	Los Angeles Sparks
2005	Sheryl Swoopes	Houston Comets
2006	Lisa Leslie	Los Angeles Sparks
2007	Lauren Jackson	Seattle Storm
2008	Candace Parker	Los Angeles Sparks
2009	Diana Taurasi	Phoenix Mercury

WNBA Coach of the Year

997	Van Chancellor	Houston Comets
998	Van Chancellor	Houston Comets
999	Van Chancellor	Houston Comets
000	Michael Cooper	Los Angeles Sparks
001	Dan Hughes	Cleveland Rockers
002	Marianne Stanley	Washington Mystics
003	Bill Laimbeer	Detroit Shock
004	SUZIE MCCONNELL SERIO	MINNESOTA LYNX
005	John Whisenant	Sacramento Monarchs
006	Mike Thibault	Connecticut Sun
007	Dan Hughes	San Antonio Silver Star
800	Mike Thibault	Connecticut Sun
009	Marynell Meadors	Atlanta Dream

WNB.	A Rookie of the Year	
1998	Tracy Reid	Charlotte Sting
1999	Chamique Holdsclaw	Washington Mystics
2000	BETTY LENNOX	MINNESOTA LYNX
2001	Jackie Stiles	Portland Fire
2002	Tamicka Catchings	Indiana Fever
2003	Cheryl Ford	Detroit Shock
2004	Diana Taurasi	Phoenix Mercury
2005	Temeka Johnson	Washington Mystics
2006	SEIMONE AUGUSTUS	MINNESOTA LYNX
2007	Armintie Price	Chicago Sky
2008	Candace Parker	Los Angeles Sparks
2009	Angel McCoughtry	Atlanta Dream

TTITO	A I ACM COILICI OF THE	I Cui
1998	Suzie McConnell Serio	Cleveland Rockers
1999	Yolanda Griffith	Sacramento Monarchs

Defensive Player of the Year

1997	Teresa Weatherspoon	New York Liberty
1998	Teresa Weatherspoon	New York Liberty
1999	Yolanda Griffith	Sacramento Monarchs
2000	Sheryl Swoopes	Houston Comets
2001	Debbie Black	Miami Sol
2002	Sheryl Swoopes	Houston Comets
2003	Sheryl Swoopes	Houston Comets
2004	Lisa Leslie	Los Angeles Sparks
2005	Tamika Catchings	Indiana Fever
2006	Tamika Catchings	Indiana Fever
2007	Lauren Jackson	Seattle Storm
2008	Lisa Leslie	Los Angeles Sparks
2009	Tamika Catchings	Indiana Fever

Kim Perrot Sportsmanship Award

1997	Haixia Zheng	Los Angles Sparks
1998	Suzie McConnell Serio	Cleveland Rockers
1999	Dawn Staley	Charlotte Sting
2000	Suzie McConnell Serio	Cleveland Rockers
2001	Sue Wicks	New York Liberty
2002	Jennifer Gillom	Phoenix Mercury
2003	Edna Campbell	Sacramento Monarchs
2004	TERESA EDWARDS	MINNESOTA LYNX
2005	Taj McWilliams-Franklin	Connecticut Sun
2006	Dawn Staley	Houston Comets
2007	Tully Bevilagua	Indiana Fever
2008	Vickie Johnson	San Antonio Silver Stars
2009	Kara Lawson	Sacramento Monarchs

WNIRA Most Impr

MAIAD	A MOSt Improved	J Player
2000	Tari Phillips	New York Liberty
2001	Janeth Arcain	Houston Comets
2002	Coco Miller	Washington Mystics
2003	Michelle Snow	Houston Comets
2004	Wendy Palmer	Connecticut Sun
	Kelly Miller	Indiana Fever
2005	Nicole Powell	Sacramento Monarchs
2006	Erin Buescher	Sacramento Monarchs
2007	Janel McCarville	New York Liberty
2008	Ebony Hoffman	Indiana Fever
2009	Crystal Langhorne	Washington Mystics

WNBA Sixth Woman of the Year

2007	Plenette Pierson	Detroit Shock
2008	CANDICE WIGGINS	MINNESOTA LYNX
2009	DeWanna Bonner	Phoenix Mercury

All-WNBA First Teams

FCGG	Ina Ihompson Sheryl Swoopes Jennifer Gillom Suzie McConnell Serio Cynthia Cooper
G	Cynthia Cooper

FFCGG	Sheryl Swoopes Natalie Williams Yolanda Griffith Cynthia Cooper
Ğ	Ticha Penicheiro

2000

200	,0
F	Sheryl Swoopes
F	Natalie Williams
C	Lisa Leslie
G	Cynthia Cooper
G	Tícha Penicheiro

KATIE SMITH
Natalie Williams
Lisa Leslie
Janeth Arcain
Merlakia Jones

2002

_0	<i>)</i>
F	Sheryl Swoopes
F	Tamicka Catchings
С	Lisa Leslie
G	Sue Bird
G	Mwadi Mabika

2003

(Tamika Catchings Lisa Leslie Sue Bird KATIE SMITH
2	00	4

F	Lauren Jackson
F	Sheryl Swoopes
C	Yolanda Griffith
G	Sue Bird
G	Deanna Nolan

F	Lauren Jackson
F	Tamika Catchings
C	Lisa Leslie
G	Katie Douglas
G	Diana Taurasi
-	

	Calluace Faiker
F	Sophia Young
C	Lisa Leslie
G	Diana Taurasi
G	Lindsay Whalen
	, , , , , , , , , , , , , , , , , , , ,

F	Diana Taurasi
F	Tamika Catchings
С	Lauren Jackson
G	Becky Hammon
G	Cannie Pondexter

Houston Comets Phoenix Mercury Cleveland Rockers Houston Comets

Houston Comets
Utah Starzz
Sacramento Monarchs
Houston Comets
Sacramento Monarchs

Houston Conners
Utah Starzz
Los Angeles Sparks
Houston Comets
Sacramento Monarchs
ouoramonto monarono

201	J4
F	Lauren Jackson
F	Tina Thompson
C	Lisa Leslie
G	Sue Bird
G	Diana Taurasi

2005

F	Lauren Jackson
F	Sheryl Swoopes
C	Yolanda Griffith
G	Sue Bird
G	Deanna Nolan

2006

ŀ	Lauren Jackson
F	Tamika Catchings
C	Lisa Leslie
G	Katie Douglas
G	Diana Taurasi

2007

ŀ	Diana laurasi
F	Penny Taylor
C	Laurén Jáckson
G	Becky Hammon
G	Deanna Nolan

CGG	Lisa Leslie Diana Taurasi Lindsay Whalen

F	Diana Taurasi
F	Tamika Catching
C	Lauren Jackson
G	Becky Hammon
Ğ	Cannie Pondexte

Houston Comets
Utah Starzz
Sacramento Monarchs
Houston Comets
Sacramento Monarchs

IINNESUIA LYNX	
tah Starzz	
os Angeles Sparks	
ouston Comets	
eveland Rockers	

Houston Comets Indiana Fever Los Angeles Seattle Storm Los Angeles Sparks

Seattle Storm Indiana Fever Los Angeles Sparks MINNESOTA LYNX

Seattle Storm

Houston Comets Los Angeles Sparks Seattle Storm Phoenix Mercury

Seattle Storm Houston Comets Sacramento Monarchs **Detroit Shock**

Seattle Storm Indiana Fever Los Angeles Sparks Connecticut Sun Phoenix Mercury

Phoenix Mercury Phoenix Mercury Seattle Storm San Antonio Silver Stars Detroit Shock

Los Angeles Sparks San Antonio Silver Stars Los Angeles Sparks Phoenix Mercury Connecticut Sun

Priderix Mercury
Indiana Fever
Seattle Storm
San Antonio Silver Stars
Phoenix Mercury

All-WNBA Second Teams

Eva Nemcova	Clev
Cindy Brown	Deti
Lisa Leslie	Los
Teresa Weatherspoon	Nev
Andrea Stinson	Cha

1999

amique Holdsclaw	Washing
na Thompson	Houston
sa Leslie	Los Angl
resa Weatherspoon	New York
Jannon Johnson	Orlando

KATIE SMITH Tina Thompson **Houston Comets** Yolanda Griffith Teresa Weatherspoon New York Liberty Orlando Miracle BETTY LENNOX

Tina Thompson
Chamique Holdsclaw
Yolanda Griffith
Ticha Penicheiro
Tamecka Dixon

2002

F	Tina Thompson
F	Chamique Holdsclav
Ċ	Tari Phillips
Ğ	Shannon Johnson
Ğ	KATIE SMITH
u	TOTAL CHAILING

2003

F	Sheryl Swoopes	
F	Swin Cash	
C	Cheryl Ford	
G	Nikki Teasley	
G	Deanna Nolan	

200	JT
F	Tamika Catchings
F	Swin Cash
C	Yolanda Griffith
G	Nikki Teasley
C	Mykacha Salac

F	Tamika Catchings
F	Taj McWilliams-Frankli
C	Lisa Leslie
G	Becky Hammon
C	Diana Tauraci

F	Cheryl Ford
F	Sheryl Swoopes
C	Taj McWilliams-Franklii
G	Alana Beard
G	SEIMONE AUGUSTUS

	iaiiina catciiiigs
F	Sophia Young
C	Tina Thompson
G	Katie Douglas
G	SEIMONE AUGUSTU

2008 F Asiha Jones

F C G	Deanna Nolan Lauren Jackson Becky Hammon Sue Bird
u	Sue bilu

F Candace Parker

Sophia Young
Lisa Leslie
Katie Douglas
Deanna Nolan

va	Cleveland Rocke
n	Detroit Shock
	Los Angeles Spa
therspoon	New York Liberty
son	Charlotte Sting

gton Mystics Comets les Sparks k Liberty

MINNESOTA LYNX

Sacramento Monarchs MINNESOTA LYNX

Houston Comets Washington Mystics Sacramento Monarchs Sacramento Monarchs Los Angeles Sparks

Houston Comets Washington Mystics New York Liberty MINNESOTA LYNX

Houston Comets Detroit Shock Detroit Shock Los Angeles Sparks Detroit Shock

Indiana Fever Detroit Shock Sacramento Monarchs Los Angeles Sparks Connecticut Sun

Indiana Fever Connecticut Sun Los Angeles Sparks New York Liberty Phoenix Mercury

Detroit Shock **Houston Comets** Connecticut Sun Washington Mystics MINNESOTA LYNX

Indiana Fever San Antonio Silver Stars Houston Comets MINNESOTA LYNX

Connecticut Sun Detroit Shock Seattle Storm San Antonio Silver Stars Seattle Storm

Los Angeles Sparks San Antonio Silver Stars Los Angeles Sparks Indiana Fever Detroit Shock

lynxbasketball.com

110



- SCHEDULE
- TABLE OF CONTENTS
- 2010 ROSTER

PLAYERS

- NICKY **ANOSIKE**
- SEIMONE AUGUSTUS
- REBEKKAH **BRUNSON**
- QUANITRA
 - HOLLINGSWORTH
- CHARDE **HOUSTON**
- MANCHÉTOU **MAÏGA-BA**
- GABRIELA **MARGINEAN**
- NÚRIA **MARTÍNEZ**
- RASHANDA McCANTS
- LINDSAY **WHALEN**
- CANDICE WIGGINS
- MONICA WRIGHT
- FREE **AGENTS**

SECTIONS

- ADMINISTRATION
- MEDIA
- 2009 RECAP
- HISTORY
- RECORDS
- **PLAYOFFS**
- PRESEASON
- **OPPONENTS**

ALL-TIME WNBA LEADERS

PLAYOFF FORMATS HISTORY

POINTS		FIELD GOALS MADE		FIELD GOAL % (400 or more FGM)		
1. Lisa Leslie	6263	1. Lisa Leslie	2332	Tamika Raymond	.549	548
2. Tina Thompson	5865	2. Tina Thompson	2067	2. Ann Wauters	.538	752/
3. Katie Smith	5446	3. Tangela Smith	1838	3. Sancho Lyttle	.523	452
4. Lauren Jackson	5101	4. Lauren Jackson	1783	4. Latasha Byears	.515	822/
5. Sheryl Swoopes	4604	5. Sheryl Swoopes	1727			
5. Lauren Jackson	4602	6. Katie Smith	1703			
6. Tangela Smith	4459	7. Chamique Holdsclaw	1663			
7. Chamique Holdsclaw	4323	8. Vickie Johnson	1625			
8. Vickie Johnson	4243	9. Taj McWilliams-Franklin	1607			
9. Yolanda Griffith	4238	10. Yolanda Griffith	1503			
10. Tai McWilliams-Franklin	4094					

3-POINT FIELD GOAL % (100 or more attempts)

FREE THROW % (200 or more FTM)

3-POINT FIELD GOALS

L. Katie Smith	/31	1. Jenniter Azi	.458	158/345
2. Becky Hammon	558	2. Laurie Koehn	.449	92/205
3. Tina Thompson	547	3. Cathy Joens	.418	46/110
4. Diana Taurasi	502	4. Kristen Rasmussen	.415	59/142
5. Katie Douglas	442	5. Sandy Brondello	.410	114/278
6. Crystal Robinson	426	5. Sidney Spencer	.410	107/261
7. Sue Bird	417	7. Jackie Stiles	.406	65/160
3. Mwadi Mabika	415	7. Jamie Carey	.406	84/207
9. Tamika Catchings	374	9. Shanna Crossley	.402	142/353
). Allison Feaster	372	10. Eva Nemcova	.402	131/326

FREE THROWS MADE

1. Lisa Leslie	1477	1. Eva Nemcova	.897	227/253
2. Katie Smith	1309	2. Nicole Powell	.891	343/385
3. Yolanda Griffith	1232	3. Becky Hammon	.889	866/974
4. Tina Thompson	1184	Seimone Augustus	.887	423/477
5. Lauren Jackson	1173	5. Sue Bird	.874	485/555
6. Tamika Catchings	1133	6. Cynthia Cooper	.871	758/870
7. Shannon Johnson	1017	7. Janeth Arcain	.867	580/669
8. Chamique Holdsclaw	933	8. Kara Lawson	.865	288/333
9. Swin Cash	923			
40.01.1.44.1.1	047			

REBOUNDS

1. Ticha Penicheiro 6	85
2.Sheryl Swoopes 6	32
3. Tamika Catchings 6	31
4. Yolanda Griffith 5	29
5. Tully Bevilagua 4	194
6. Shannon Johnson 4	194
7. Lisa Leslie 4	192
8. Nykesha Sales 4	190
9. DeLisha Milton-Jones 4	181
10. Teresa Weatherspoon 4	165
	2.Shepf Swoopes 6 3. Tamika Catchings 6 4. Yolanda Griffith 5 5. Tully Bevilaqua 4 6. Shannon Johnson 4 7. Lisa Leslie 4 8. Nykesha Sales 4 9. DeLisha Milton-Jones 4

. Margo Dydek	877	1. Tina Thompson	12616
. Lisa Leslie	822	2. Vickie Johnson	12435
. Lauren Jackson	530	3. Katie Smith	12032
. Tangela Smith	509	4. Lisa Leslie	11634
. Ruth Rilev	438	5. Ticha Penicheiro	10905
. Tammy Sutton-Brown	432	6. Tangela Smith	10882
. Taj McWilliams-Franklin	343	7. Taj McWilliams-Franklin	10708
. Yolanda Griffith	323	8. Shannon Johnson	10399
. Elena Baranova	320	9. DeLisha Milton-Jones	10357
Violar Bullett	200	10 Chacity Malyin	0210

The top four teams from each conference will qualify for the 2010 WNBA Playoffs. Teams in each record plays on the road for Game 1 and returns home for Games 2 and 3. In the first round of the WNBA Playoffs, each conference's regular-season champion (#1 seed) will meet the conference's fourth-

place team (#4 seed). The conference's second-place team (#2 seed) will meet the conference's third-place team (#3 seed). The winners of the firstround series advance to the Eastern Conference and Western Conference Finals, with the two conference champions squaring off in the WNBA Finals. In the WNBA Finals, the higher seed plays at home in games 1, 2 and 5. The first round of the playoffs begin Wednesday, Aug. 25, 2010.



Year	Winning Team	Coach	Losing Team	Coach	Series
1997	Houston Comets	Van Chancellor	New York Liberty	Nancy Darsch	1-0
1998	Houston Comets	Van Chancellor	Phoenix Mercury	Cheryl Miller	2-1
1999	Houston Comets	Van Chancellor	New York Liberty	Richie Adubato	2-1
2000	Houston Comets	Van Chancellor	New York Liberty	Richie Adubato	2-0
2001	Los Angeles Sparks	Michael Cooper	Charlotte Sting	Anne Donovan	2-0
2002	Los Angeles Sparks	Michael Cooper	New York Liberty	Richie Adubato	2-0
2003	Detroit Shock	Bill Laimbeer	Los Angeles Sparks	Michael Cooper	2-1
2004	Seattle Storm	Anne Donovan	Connecticut Sun	Mike Thibault	2-1
2005	Sacramento Monarchs	John Whisenant	Connecticut Sun	Mike Thibault	3-1
2006	Detroit Shock	Bill Laimbeer	Sacramento Monarchs	John Whisenant	3-2
2007	Phoenix Mercury	Paul Westhead	Detroit Shock	Bill Laimbeer	3-2
2008	Detroit Shock	Bill Laimbeer	San Antonio Silver Stars	Dan Hughes	3-0
2009	Phoenix Mercury	Cory Gaines	Indiana Fever	Lin Dunn	3-2

Conference Winners (Regular Season)

Year	East	W-L	West	W-I
1997	Houston	18-10	Phoenix	16-12
1998	Cleveland	20-10	Houston	27-3
1999	New York	18-14	Houston	26-6
2000	New York	20-12	Los Angeles	28-4
2001	Cleveland	22-10	Los Angeles	28-4
2002	New York	18-14	Los Angeles	25-7
2003	Detroit	25-9	Los Angeles	24-10
2004	Connecticut	18-16	Los Angeles	25-9
2005	Connecticut	26-8	Sacramento	25-9
2006	Connecticut	26-8	Los Angeles	25-9
2007	Detroit	24-10	Phoenix	23-11
2008	Detroit	22-12	San Antonio	24-10
2009	Indiana	22-12	Phoenix	23-11
All Tip	an Bogular So	acon Pocor	dc (

All Time Regular Season Records (sorted by winning percords)

TEAM	W	L	PCT	TEAM	W	L	PCT
Los Angeles Sparks	266	158	.627	Phoenix Mercury	215	209	.507
Houston Comets	224	132	.629	Cleveland Rockers#	108	112	.491
Connecticut Sun	143	95	.601	Seattle Storm	165	166	.499
Sacramento Monarchs	224	200	.528	Orlando Miracle*	60	68	.469
New York Liberty	223	202	.525	Utah Starzz**	87	99	.468
Detroit Shock	210	186	.530	Charlotte Sting^^	143	179	.444
Miami Sol^	48	48	.500	San Antonio Silver Stars	100	138	.420
Indiana Fever	168	166	.503	MINNESOTA LYNX	152	212	.418

ICAWI	VV		FUI
Washington Mystics	158	238	.399
Portland Fire##	37	59	.385
Chicago Sky	47	89	.346
Atlanta Dream	22	46	.324
* Orlando relocated to Co	nnocticut on	1/28/03	

lynxbasketball.com

STEALS



- SCHEDULE
- TABLE OF CONTENTS
- 2010 ROSTER

PLAYERS

- NICKY **ANOSIKE**
- SEIMONE AUGUSTUS
- REBEKKAH **Brunson**
- QUANITRA
 - **HOLLINGSWORTH**
- CHARDE HOUSTON
- MANCHÉTOU MAÏGA-BA
- GABRIELA **MARGINEAN**
- NÚRIA **MARTÍNEZ**
- RASHANDA Mc**CANTS**
- LINDSAY WHALEN
- CANDICE **WIGGINS**
- MONICA WRIGHT
- FREE AGENTS

SECTIONS

- ADMINISTRATION
- MEDIA
- 2009 RECAP
- **HISTORY**
- **RECORDS**
- PLAYOFFS
- **PRESEASON**
- OPPONENTS

COMMUNITY

WNBA DRAF

WNBA COMMUNITY RELATIONS

FIRST ROUND

No.	Team	
NU.	Icaiii	
1	Connecticut	

- Minnesota Chicago
- San Antonio Connecticut
- Seattle
- Indiana Fever

Player Tina Charles Monica Wright Kelsey Griffin **Ephiphanny Prince**

Danielle McCray

Chanel Mokango

Alison Lacey

Bianca Thomas

G/F

Connecticut

Nebraska Botas/Rutgers Stanford Florida State Oklahoma State Mississipi State Iowa State San Diego State

SECOND ROUND

No.	Team

- 14. 15. 16. 17. 18. 19. 20. 21. 22. 23. 24. Washington Connecticut New York
- San Antonio
- Washington Los Angeles
- Atlanta Seattle
- Indiana Phoenix

Player Kalana Greene

Jenna Smith Allison Hightower Ashley Houts Alysha Clark Shanavia Dowdell Amanda Thompson Angel Robinson Brigitte Ardossi Tanisha Smith

Armelie Lumanu

Tyra Grant

F/C

Illinois LSU Georgia Middle Tennessee State Louisiana Tech Oklahoma Georgia Georgia Tech Texas A&M Mississini State Penn State

THIRD ROUND

Connecticut

- Minnesota Connecticut
- San Antonio Washington
- 25. 26. 27. 28. 29. 30. 31. 32. 33. 34. 35. Seattle Indiana

Cory Montgomery Gabriela Marginean Johannah Leedham

Alexis Rack Alexis Gray-Lawson Tijana Krivacevic

College/Team Nebraska Drevel Franklin Pierce Oklahoma California Hungary





Through WNBA Cares, the WNBA is deeply committed to creating programs that improve the quality of life for all people, with a special emphasis on education, youth and family development and health and wellness.



WNBA FIT

Encourages girls and women of all ages to learn more about their bodies and the importance of physical fitness through programs related to health, fitness, nutrition and self-esteem. Programming inspires girls and women to get started on ibeing fiti through small changes in their daily routine.

The NBA FIT / WNBA FIT Challenge is free for boys and girls ages 14 and under, and encourages participants to maintain healthy, active lifestyles. The competition will offer more than 100,000 youngsters the chance to demonstrate their physical fitness through a time-based fitness course that includes line sprints, jump rope, speed revolutions, wall passes, and defensive shuffles. The challenge tests participantsí speed, strength, agility, and overall physical fitness.

Dribble, Dish & Swish is free for boys and girls ages 7 to 12 and encourages participants to be active and to maintain healthy lifestyles. The competition gives participants the opportunity to showcase their fundamental basketball skills and physical fitness through a time-based, half-court obstacle course. The local champion in each age and gender group will receive an all-expense paid trip to NBA All-Star 2010 in Dallas, Texas, where they will compete in the national finals for the chance serve as a ball kid at a select NBA All-Star event.



READ TO ACHIEVE

A year-round, league-wide initiative that promotes the values of reading and on-line literacy and encourages families and adults to read regularly with young children. The program includes special reading time-outs, the donation of books and literacy materials to schools and community based organizations, and the creation of Reading and Learning Centers and Reading Corners throughout the world.



BREAST HEALTH AWARENESS

The WNBA Breast Health Awareness program has focused on generating awareness and educating women about breast cancer in addition to raising funds for the initiative.



WNBA GREEN

The WNBA is committed to a long-term environmental plan through the implementation of sustainable business practices and procedures that decrease the league's carbon footprint and contribute to a clean, healthy environment. The WNBA Greening Initiative is an innovative program designed to reduce the environmental impact of the leagueis operations and events.

VACCINES FOR TEENS

A national multimedia campaign designed to educate teens and their parents about the importance of vaccination against, potentially life-threatening diseases.



COMMUNITY

2010 Minnesota Lynx Media Guide









- SCHEDULE
- TABLE OF CONTENTS
- 2010 ROSTER

PLAYERS

- NICKY **ANOSIKE**
- SEIMONE **AUGUSTUS**
- REBEKKAH **Brunson**
- OUANITRA **HOLLINGSWORTH**
- CHARDE **HOUSTON**
- HAMCHÉTOU **MAÏGA-BA**
- GABRIELA **MARGINEAN**
- NÚRIA **MARTÍNEZ**
- RASHANDA McCANTS
- LINDSAY WHALEN
- CANDICE **WIGGINS**
- MONICA WRIGHT
- FREE **AGENTS**

SECTIONS

- ADMINISTRATION
- MEDIA
- 2009 RECAP
- **HISTORY**
- RECORDS
- **PLAYOFFS**
- PRESEASON
- OPPONENTS
- **WNBA**

INTHECOMMUNITY



The mission of the Minnesota Lynx Foundation is to raise funds and awareness to support breast cancer research and services in the state of Minnesota.



The Minnesota Lynx Read to Achieve program is a yearround literacy program to help young people develop a lifelong love for reading. Reaching an estimated 50 million children per year, Read to Achieve is the most extensive educational outreach initiative in the history of professional sports. During the season, Lynx players host monthly reading timeouts throughout the Twin Cities area along with monthly book donations and establishing a reading corner at a local school or non-profit organization.





The Minnesota Lynx Tickets for Kids program donates game tickets to over 50 charitable organizations, including nonprofit agencies, schools and shelters throughout the state of Minnesota. Corporate sponsors, season ticket holders and Lynx supporters donate unused tickets, which are distributed to those who may not have otherwise been able to enjoy a Lynx game in person. Ticket donations must be received 72 hours prior to the game date. To donate your tickets, please contact the Lynx Community Relations Department at 612.673.1681.





- SCHEDULE
- TABLE OF CONTENTS
- **7** 2010 ROSTER

PLAYERS

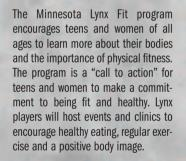
- NICKY **ANOSIKE**
- SEIMONE **AUGUSTUS**
- REBEKKAH **BRUNSON**
- QUANITRA HOLLINGSWORTH
- CHARDE **HOUSTON**
- MANCHÉTOU MAÏGA-BA
- **▼**GABRIELA **MARGINEAN**
- NÚRIA **MARTÍNEZ**
- RASHANDA McCANTS
- LINDSAY **WHALEN**
- CANDICE **WIGGINS**
- MONICA WRIGHT
- FREE **AGENTS**

SECTIONS

- ADMINISTRATION
- ► MEDIA
- **7** 2009 RECAP
- HISTORY
- **F** RECORDS
- **PLAYOFFS**
- PRESEASON
- OPPONENTS
- WNBA
- VVIND/¬

IN THE COMMUNITY











The Minnesota Lynx Go Red initiative aims to educate, engage, and empower women by raising awareness about heart disease and help them take preventative measures by making healthy lifestyle decisions.





- SCHEDULE
- TABLE OF CONTENTS
- **7** 2010 ROSTER

PLAYERS

- NICKY **ANOSIKE**
- SEIMONE **AUGUSTUS**
- REBEKKAH **BRUNSON**
- PQUANITRA HOLLINGSWORTH
- CHARDE **HOUSTON**
- PHAMCHÉTOU **MAÏGA-BA**
- **▼**GABRIELA **MARGINEAN**
- NÚRIA **MARTÍNEZ**
- RASHANDA McCANTS
- LINDSAY WHALEN
- CANDICE **WIGGINS**
- MONICA WRIGHT
- FREE **AGENTS**

SECTIONS

- ADMINISTRATION
- ► MEDIA
- **7** 2009 RECAP
- **MISTORY**
- **F** RECORDS
- **PLAYOFFS**
- PRESEASON
- OPPONENTS
- **WNBA**

IN THE COMMUNITY



New to the Minesota Lynx' breast cancer awareness fundraising efforts this year is "Catwalk For a Cure," an event held at the Mall of America aimed at spreading breast cancer awareness throughout the State. The Lynx will transform the Mall of America rotunda into a fashion show to raise funds to support the Jean Stankoski Scholarship Fund and the Minnesota Lynx Foundation. Jean Stankoski was a longtime Lynx and Timberwolves employee who lost her battle with breast cancer in the fall of 2006. The Minnesota Lynx host Catwalk For a Cure to provide post-secondary education scholarships to Minnesota students directly impacted by breast cancer in their families.





