SACRAMENTO MONARCHS MEDIA GUIDE

MONARCHY 14 MONARCE







MEDIA INFORMATION

- TO THE MEDIA Welcome to the 12th season of Monarchs basketball. The Monarchs media relations department will do everything possible to assist you in your coverage of the team during the 2008 WNBA season. If we can ever be of any assistance, please do not hesitate to call on us. In an effort to continue to provide a professional working environment, we have established the following media guidelines.
- CREDENTIALS Single game press credentials can be reserved by accredited media members via e-mail (Brutlag@arcoarena. com) until 24 hours prior to the requested game and by 5 p.m. Friday for all weekend and Monday games (no exceptions). Media members covering the Monarchs on a regular basis will be issued full season credentials, but are still required to reserve seating for all games via phone (916-928-8112) or e-mail (Brutlag@arcoarena.com) to the media relations office by the above mentioned deadline. Please confirm your request prior to arriving at the game. A request does not guarantee a credential. Credentials will allow working media members entry into ARCO Arena, while also providing reserved press seating and access to both team locker rooms and the media press room. In all cases, credentials are non-transferable and ny unauthorized use will subject the bearer to ejection from ARCO Arena and forfeiture of the credential. All single game credentials may be picked up beginning two hours prior to game time at the media check-in table located at the Southeast security entrance of ARCO Arena.
- PRESS ROOM
 The Monarchs press room is located on the Operations Level, East side of the Arena (next to Monarchs Locker Room).
 Admittance/space is limited to working media members with credentials only. The press room will open two hours before
 the game and will remain open throughout the game until the last working media member has finished his/her gamenight
 duties. The professional intent of the press room is to provide a meeting and working place for writers, reporters, broadcasters
 and game personnel. Family members and guests will not be admitted in the press room. Any abuse of the press room and/
 or press privileges will result in forfeiture of your press pass. Television monitors, telephones and workspace will be provided
 in the press room.
- LOCKER ROOMS The Monarchs locker room is located on the Operations Level, East side of the Arena (under section 121). The visitors locker room is located on the Operations Level, West side of the Arena (under section 108). In accordance with WNBA policy, both locker rooms are open for a 30-minute period ending one hour prior to the start of the game. Locker rooms re-open to the media after the game no later than 10 minutes following the conclusion of the game and remain open for 30 minutes. Following the 30-minute period, locker rooms case for a 20-30 minute period to allow players to shower and dress. If necessary, the locker rooms may re-open. Only those individuals with prominently displayed credentials will gain admittance into the locker rooms. Your cooperation and courtesy is asked in maintaining a proper working atmosphere for all interviews.
 - TELEVISION/ RADIO Television and radio broadcast positions are located along the scorers' table on the North sideline. The Monarchs media relations department will arrange statisticians for all radio and television broadcasters. If statisticians are needed, please contact the media relations department at least 72 hours prior to game time. Once arrangements are made for statisticians, the individual must be paid whether or not they are used. The media relations department will also arrange pregame, halftime and postgame interviews according to WNBA guidelines. Please make arrangements for those interviews as early as possible.
- MEDIA SEATING Reserved media seating has been designated on the scorers' table and behind the team benches. All seats are reserved and marked with place cards for each individual media member. Seating charts are posted at the media check-in desk and in the press room. Individuals are asked to sit in their pre-assigned seats. Electrical outlets and telephones are placed on press row for your convenience. If a media member is in need of an individual phone, please contact the media relations department for assistance. Statistics and out of town scores will be distributed throughout the game.
- PHOTOGRAPHERS Limited designated spaces are available on each baseline for both still photographers and television camera positions. All photographers are required to wear a credential and those without will not be allowed on the Arena floor.
- MEDIA PARKING Media members are asked to enter the Arena parking area via Toll Plaza 9 and park in Lot K.
- MEDIA ENTRANCE The media entrance is located through the security entrance on the Southeast side of the Arena.
 - SERVICES A pregame media meal with beverages will be served in the press room. Game notes and GameTime will be available in the press room before the start of the game. In addition, play-by-play sheets, halftime-quarter box scores and postgame quotes and notes will be available in the press room following the game. Box scores and play-by-play sheets will be delivered in a prompt manner to press row at the end of each quarter. Advance game notes will be delivered to the hotel of all visiting media members. In order to provide this service efficiently, we ask that you contact the Monarchs media relations department if you are not staying at the designated team hotel. If there is anything else that we can do to assist your coverage of the Monarchs this WNBA season, please do not hesitate to ask.

MEDIA RELATIONS STAFF AND CONTACT INFORMATION Rebecca Brutlag, Media Relations Manager Rachel Askin, Media Relations & Marketing Coordinator 916-928-8112 player interviews, credentials 916-928-3624 game information, statistics

TABLE OF CONTENTS

INTRODUCTION/EDITORIAL CREDITS

MALOOF SPORTS & ENTERTAINMENT

Maloot Family	
Limited Partners	
MS&E Directory	11
Monarchs Basketball Operations	15
Monarchs Business Operations	
MS&E Stoff	

MONARCHS PLAYERS

10.0

11 1

BL

101

100

111

1111

111

1111

111

1.0

100

100

Charel Allen.	34
Rebekkah Brunson.	.36
Barbara Farris	
Laura Harper	
Crystal Kelly	
Kara Lawson	
Niao Lilie	
Hamchétov Maïga-Ba	
Chelsea Newton	
Ticha Penicheiro.	
Nicole Powell	
Scholanda Robinson	
DeMya Walker	
Whitney Boddie	
Courtney Paris	
Morgan Warburton	
2009 Monarchs Roster	

2009 SEASON REVIEW

WNBA Standings & Attendance	
Monarchs Regular Season Statistics	71
Game-By-Game Results	72
Regular Season Bests	
Monarchs/Opponents Highs/Lows	
Monarchs Regular Season Miscellaneous Statistics	
Playoff Statistics & Attendance	
WNBA Reg. Season & Playoff Stats (Per Game)	
WNBA Awards	
League Leaders	

MONARCHS HISTORY

Monarchs individual Records	
Monarchs Team Records	
Opponents Individual Records	
Opponents Team Records	
ARCO Arena Records	94
One Team Records	95
Two Team Records	96
Sundry Records	97
Monarchs Regular Season Records	98
Franchise Career Leaders	99
Season Best Performances (Individual)	100
Season Best Performances (Team)	
Monarchs/Opponents Playoff Records	104
Monarchs All-Time Playoff Results	105
Monarchs All-Time Award Winners	106
All-Time Coaching Records	107

Draft History	
All-Time Roster	
All-Time Uniform Numbers & Colleges	114
Monarchs Yearly Transactions	115
Court Diagram	
1997 Monarchs	
1998 Monarchs	
1999 Monarchs	
2000 Monarchs	
2001 Monarchs	
2002 Monarchs	
2003 Monarchs	
2004 Monarchs	
2005 Monarchs	
2006 Monarchs	
2007 Monarchs	142

OPPONENTS

Atlanta Dream	
Chicago Sky	
Connecticut Sun	
Detroit Shock	
Indiana Fever	
Los Angeles Sparks	
Minnesota Lynx	
New York Liberty	
Phoenix Mercury	
San Antonio Silver Stars	164
Seattle Storm	
Washington Mystics	
Former Opponent - Houston Comets	

COMMUNITY SERVICE

WNBA Cares	

GENERAL INFORMATION

ARCO Arena	.178
Training Facility	. 180
Local Information	. 182

MEDIA

Monarchs Broadcast Team	
Maloof Sports & Entertainment Broadcasting	
They Cover The Monarchs	
2009 WNBA Broadcast Schedule	
Monarchs Basketball	
2009 Monarchs Schedule	

2009 SACRAMENTO MONARCHS MEDIA GUIDE EDITORIAL CREDITS


EDITOR: RACHEL ASKIN ASSISTANT EDITORS: LYNN FRANKLIN & IN JA HALCOMB CREATIVE SERVICES: DHON SANTOS, HEATHER VAUGHAN, **CASEY CATLETT** PHOTOGRAPHY: ROCKY WIDNER, NBA PHOTOS **DHON SANTOS** SPECIAL THANKS: DANETTE LEIGHTON, KIMBERLY KNIGHT, **REBECCA BRUTLAG, JILL CULBERTSON**

1

1

1

1









HARD-WORKING CUSTOMER SERVICE-DRIVEN **FAMILY TAKING MALOOF SPORTS & ENTERTAINMENT TO** THE UPPER ECHELON **OF PROFESSIONAL SPORTS & ENTERTAINMENT**

In nine years of ownership, the Maloof family has guided the Sacramento Kings and Monarchs as well as ARCO Arena to unparalleled heights. Under the family's leadership, the Kings and Monarchs have advanced to the NBA and WNBA Playoffs, respectively, and produced entertaining basketball that has been seen throughout the world. The Kings have recorded 50-plus regular season victories five times, won back-to-back Pacific Division titles in 2001-02 and 2002-03, and advanced to the 2002 Western Conference Finals. The Monarchs won the 2005 WNBA Championship and were the Western Conference Champions in 2006.

Even more impressive than the company's competitive accomplishments has been Maloof Sports & Entertainment's significant impact within the community. The Maloof family's business philosophy stronaly incorporates the idea of making a meaningful difference in the lives of families in need and at risk in the Sacramento region by working to advance the cause of literacy in the region through the donation of Kings Reading and Learning Centers. In just nine years, Maloof Sports & Entertainment has donated and distributed more than \$13 million to a variety of charitable needs through cash donations and in-kind aifts.

Each preseason, the Maloofs donate \$100,000 in proceeds from a selected Kings exhibition game to assist area capital improvement projects as a tribute to the family's late father and husband under the name of the Georae J. Maloof Sr. Community Cup. In the past, the annual \$100,000 aift has allowed the Sacramento Airport Little League to completely refurbish its little league sports complex, the Sacramento Unified School District to repair a building in downtown Sacramento to house Hemispheres, an after-school visual and performing arts academy, the Sacramento Asian Sports Foundation to bring a Community Cultural and Youth Sports Center to South Sacramento, the St. Patrick's Home for Children to provide clothina and educational resources for the center's children, the Cathedral of the Blessed Sacrament to make repairs to its structure in downtown Sacramento, the Sacramento Local Conservation Corps to construct a new educational building, and the Kiwanis Family House to provide temporary housing and support to families of seriously ill or injured children and adults being treated at the UC Davis Medical Center. Last year's donation assisted KVIE in promoting the life-long benefits of reading to children throughout the Sacramento region. This season, the annual contribution is going toward the building of the Capital Unity Center.

MALOOF FAMILY

The family's dedication to community service earned Joe and Gavin Maloof the World Sports Humanitarian Hall of Fame's Most Involved Executives award for 2001. In addition, the organization's work was recognized with the Pro Team Humanitarian Award in both 2002 and 2004.

During the summer of 2005, the Kings, Monarchs, and Maloofs helped lead the charge in Sacramento to assist those affected by the destruction suffered from Hurricane Katring in the Gulf Coast region. Through on-line auctions, fan. employee, and player donations, and a 100% matching donation from the Maloofs, the organization helped raise nearly \$300,000 for those in-need

Striving toward the goal of providing complete customer and employee satisfaction, Maloof Sports and Entertainment works under the vision statement of "a championship caliber team of people committed to the highest level of performance, service, quality, innovation, community involvement, and winning relationships."

"Our family lives by two Maloof business philosophies: cater to our customers and take care of our employees." states Joe Maloof. "We have a long-term commitment to our fans and employees that make the entire Sacramento community proud to call this organization their own."

The Kinas and Maloof Sports & Entertainment continue to explore ways to enhance the entertainment value of the nearly two million quests who annually enter through the ARCO Arena gateways. In the 2000-2001 operating budget, the company earmarked \$1 million for training, services, and equipment designed to improve customer service and satisfaction. The investment paid immediate dividends, as the Kinas ranked first in the NBA in overall fan experience in 2001 and 2003 in a league-wide survey conducted every other year by J.D. Powers and Associates.

The Maloofs' strong leadership and innovation in the NBA and WNBA was instrumental in spearheading Las Vegas' successful bid to host the 2007 NBA All-Star Weekend. Having also contributed to promoting several other sports besides basketball, including football, soccer, boxing, horse racing, skateboarding, collegiate athletics, and the mixed martial arts, the Maloof family in 2007 was recognized as one of the 100 Most Influential People in the World of Sports by BusinessWeek. This past summer. Joe and Gavin Maloof spearheaded an innovative effort in the world of action sports, developing and hosting the inaugural Maloof Money Cup. The three-day skateboarding championship and action sports lifestyle festival played to sold out crowds at the Orange County Fairgrounds in Costa Mesa, Calif., and was broadcast nationally on CBS.

CELEBRATED **RETURN TO** PROFESSIONAL **SPORTS**

1101

LCI.

1111

21

1111

1000

100

TH.

101

100

The Maloof family's interest in purchasing the Kings, Monarchs, and ARCO Arena originated in 1997 when they contacted then-Managing General Partner Jim Thomas regarding the availability of the teams and arena. On January 14, 1998, the Maloofs completed the purchase of a minority limited partnership in the organization's franchises and ARCO Arena. Although both the Kings and Monarchs suffered through subpar seasons in 1997-98, the Maloofs continued their pursuit of primary ownership and on January 15, 1999, subsequently purchased controlling interest, effective July 1, 1999. The NBA Board of Governors unanimously approved the ownership transfer on May 7, 1999, in New York, at which time the Board of Governors appointed Joe Maloof to the Board. The official closing of the ownership transaction took place on July 1, 1999.

Their purchase of the Kinas returned the Maloofs to the NBA after a 17-year absence during which the family eagerly pursued an opportunity to rejoin the league. Owners of the Houston Rockets from 1979 through 1982, the Maloofs watched their Rockets rise to elite status, advancing to the NBA Finals for the first time in the team's history in 1981. In fact, Houston's 1981 Finals appearance coupled with the Kinas' advancement to the 2002 Western Conference Finals makes the Maloof family the only ownership group in NBA history to take two different franchises to the Western Conference Finals.

Following the death of their father, George Maloof, Sr., in 1980, Joe and Gavin Maloof, who were only in their mid-20's at the time, took over responsibility for the Rockets along with their mother. Colleen, their two vounger brothers, George, Jr. and Phil, and their sister, Adrienne. The added responsibilities of continuing the growth of the family business forced the Maloofs to sell the Rockets in 1982, but George Maloof's original passion for NBA basketball has remained with the family.

"We waited a long time to get back into the NBA. I remember going to the NBA Finals with the Rockets in 1981, and how exciting that was. We have succeeded in bringing that excitement to Sacramento with the Kings and the Monarchs," Gavin Maloof stated.

A 100-YEAR **MODEL FOR** DIVERSIFIED BUSINESS SUCCESS

The Maloof Companies are a diversified group of business ventures including hotels, casinos, banking, food and beverage, and transportation headquartered in Albuquerque, New Mexico and operated in California, Nevada, New Mexico, and Colorado.

In 1994, the family made a \$10 million investment in a small piece of property in North Las Vegas, building the quaint 30,000-square foot, 100-room Fiesta Casino Hotel. After a pair of expansive renovations, the 75,000-square foot Fiesta became one of the most profitable hotel casinos per saugre foot in the entire state of Nevada. In fact, in an August '99 edition of the USA Today, the Fiesta Casino Hotel was voted one of the world's 10 greatest gambling destinations, ranking with the likes of the Bellagio and Caesars Palace in Las Vegas and the Trump Taj Mahal Casino Resort in Atlantic City.

In July of 2000, the Maloof family sold the operating interest in the Fiesta Hotel Casino for over \$185 million. The family immediately re-invested the money into the construction of the Palms, originally a \$285 million hotel casino just off the Las Vegas strip which opened for business on November 15, 2001. Having grown to three towers and 1,300 guest rooms (including Palms Place) in just seven years, the Palms features outstanding customer service, unique architecture, and award-winning restaurants, entertainment, nightlife, and amenities, becoming the hottest property in Las Vegas with thousands of visitors daily. Anchored by the 2,500-seat, state-of-the-art Pearl concert theatre, the Palms has become an entertainment hotbed having hosted the 2007 MTV Video Music Awards, several World and US movie premiers (including Oceans 13), and numerous high-profile musical and comedy acts. In 2007, the Palms also served as the participant and entertainer hotel for the NBA All-Star Weekend festivities.

In addition to their gaming business, the Maloofs have exclusive proprietorship rights to the distribution of Coors, Miller, Corona, Heineken, Tecate, Boston Beer, and Guinness products throughout New Mexico. The Maloof Companies also is one of the largest single shareholders in Wells Fargo Bank, which operates banks and branches in 23 states throughout the Western United States with over \$200 billion in assets and 15 million customers.

The Maloofs continue to expand their business in the entertainment industry with the development of Maloof Productions and Maloof Music. Maloof Productions is committed to developing and producing quality television and motion picture entertainment. The Maloof Music label debuts as a joint venture with Interscope/Geffen/A&M Records, which is the largest record company in the world under the direction of chairman and legendary music mogul Jimmy Iovine. In fact, Maloof Music is the first joint venture with Interscope/Geffen/A&M without a previous music industry background such as an artist, writer, or producer.

"Our family is extremely excited to broaden our entertainment interests through Maloof Productions and Maloof Music. We look forward to producing quality entertainment in television, motion pictures, and music," states Phil Maloof.

Colleen Maloof serves as Chair of the Board of Directors of the Maloof Companies. Joe Maloof is president of the corporation and oversees the banking and sports and entertainment divisions, while Gavin Maloof is vice chairman, also leading the sports and entertainment daily operation. George Maloof, Jr., is an executive vice president and heads the hotel division, and Adrienne Maloof is the secretary/treasurer of the company. Phil Maloof is an executive vice president and the point person for Maloof Productions and Maloof Music.

The Maloof family history in the United States dates back to 1892 when Joe Maloof I opened a small general store in northern New Mexico. By the 1930's, the Maloof family acquired the distribution rights to Coors Beer and subsequently established Quality Imports, a wholesale fine liquor distribution center, in 1937. When Joe Maloof I suffered a major heart attack in 1944, his son, George J. Maloof, left his studies at the University of Colorado to assume responsibility of the Maloof Companies at the age of 21.

George J. Maloof successfully expanded the family business into a group of diversified companies, moving into the hotel and banking sectors in the 1970's. In 1978, responding to his love for sports and competition, Maloof purchased the majority ownership of the Rockets. However, just two years later during the Rockets' rise to the upper echelon of the NBA, Maloof passed away at the age of 57. His wife, Colleen, assumed control of the entire Maloof operation and rather than selling off the company assets, she enlisted the assistance of her five children. Under Colleen Maloof the family expanded their beer and liquor distribution operations and later opened their first gaming property in 1992. From 1990 to 1992 the family also owned the Birmingham Fire of the World League of American Football.

In the 100-plus years that have defined the Maloof Companies, customer service and a strong work ethic combined with energy and vision are the qualities that have built this one-time general store into a business model for diversified success. "From the days of my grandfather's general store to our entire operation now, the Maloof family business philosophy always has been centered around complete customer and employee satisfaction. In Sacramento, the fans are our customers and providing a great experience for them is our goal," says Gavin Maloof.

Joseph Maloof is President of the Maloof Companies. Joe's business expertise and leadership qualities have helped enhance and diversify the corporation's growth since his father's death in 1980.

Joe manages the Maloof Companies' nearly 3,500 employees with an open door policy, much like his father did nearly 30 years ago. He also believes in treating customers in a first-class manner and with the utmost respect, and is often seen talking and listening to the fans and customers of the various family businesses.

"My father's business philosophy of taking care of our customers and employees was successful long ago, and all of us in the family have chosen to manage with that same style," states Joe.



JOE MALOOF



GAVIN MALOOF

COLLEEN J. MALOOF

OF GEORGE J. MALOOF

CHAIR OF THE BOARD, MALOO COMPANIES TRUSTEE FOR THE ESTATI

GEORGE J. MALOOF, JR.

III.

11.1

THE R

1 CI

1111

1.00

THE R

1111

2.5000

1918

11

11

.

1000

Like all of his family, Joe's charitable efforts are an important aspect of his personal and professional life. He has assisted countless community service groups through the years, including the Boys Club, the University of New Mexico, the American GI Forum, the Airport Little League, and the League of Latin American Citizens, to name just a few.

He has a passion for competition, stemming from his days as a prep and collegiate athlete. He was MVP of his high school basketball team at Lawrenceville Prep School (Lawrenceville, N.J.), and was a two-time letterwinner as a defensive back at the University of New Mexico, where he graduated in 1979 with a degree in business.

Joe resides in Sacramento less than two miles from ARCO Arena. He enjoys working out and is an avid tennis player.

As Vice Chairman of Maloof Companies, Gavin Maloof assists in all aspects of the family's diversified business ventures while overseeing the company's sports and entertainment operation. He is dedicated to maintaining and building the corporation's national and international prominence and spearheading a new era of growth for the company.

Although Gavin is relatively young in terms of professional sports and entertainment ownership, his experience is extensive. Following the death of his father, George J. Maloof, Sr., in 1980, Gavin was named president of the Houston Rockets at the age of 24, making him the youngest owner and operator in major professional sports history. The Rockets enjoyed immediate success under Gavin's leadership, advancing to the NBA Finals for the first time in franchise history in 1981. With the likes of Moses Malone, Calvin Murphy, and Elvin Hayes, the Rockets qualified for postseason play in all three seasons under the Maloof family ownership.

In addition to his front office management with the Rockets, Gavin also served as team president during the Maloof's tenure as owners of the Birmingham Fire of the World League of American Football (WLAF) from 1990-92.

Gavin has always placed an importance on his community service work. Over the years he has served on the board of directors for several charitable causes, including those focusing on the well-being of children.

An active sports fan and participant, Gavin was an outstanding football player at the New Mexico Military Institute in Roswell, N.M., and at Trinity University in San Antonio. He graduated from Trinity in 1979 with a speech and communications degree. Last year he was inducted into the New Mexico Military Institute Hall of Fame as one of the school's most successful graduates, an honor bestowed on only a handful of people in the school's long history.

Gavin resides in Sacramento less than two miles from ARCO Arena. He enjoys playing golf in his spare time.

Colleen J. Maloof is Chair of the Board of the Maloof Companies and trustee for the estate of George J. Maloof. Throughout the key years that George Maloof built the Maloof Companies into the largest group of family-owned enterprises in New Mexico, Colleen was an instrumental partner in their prosperity. Faced with the challenge of carrying on the family tradition of success after her husband's passing, she has grown the Maloof Companies as never before.

Colleen Maloof is a major force behind the family's continued strength and the Maloof's corporate and civic leadership. She is a leader in her community and has received a number of honors and awards, including the Associated Students of University of New Mexico Award for Dedication and Service, Mexican-American Foundation of America Women of the Year Award, and the Image de Albuquerque Award, which was presented to the Maloof family for their significant contributions to Hispanic business development.

Colleen has played a pivotal role in developing the "Maloof style" managerial skills of her children, Joe, Gavin, George Jr., Phil, and Adrienne. She has worked to ensure that company policies and practices remain true to the family motto, "The Customer is King."

Adhering to his father's policy of learning the family business "from the ground up," George J. Maloof, Jr. has successfully established himself as an innovator in the hotel and gaming industries.

George is the leading force behind the building and operation of the hottest property in Las Vegas, the Palms, which is owned by the Maloof family, and has become one of the most sought-after destinations in the entertainment capital of the world.

As President of Maloof Hotels since 1989, George has overseen the operation of hotels throughout the Southwest and California, including the Fiesta Casino Hotel in Las Vegas, the Central Palace Casino in Central City, Colorado, and the Palms. George has very strong ties to the Las Vegas community. He is a UNLV alumnus, where he received his bachelor's degree in business administration (hotel management) in 1987.

In addition to his work in the gaming industry, George is also a member of the Patriarchal Order of the Holy Cross of Jerusalem and the Las Vegas Chapter of Legatus.

His extensive expertise in management, sales, and marketing has been invaluable during the company's expansion into banking, hotels, and gaming over the past 20 years. He currently serves on the Board of the Coors Distributor Council. In May of 1999, he was appointed to the NBA Board of Governors by Commissioner David Stern after the Maloof family was unanimously approved by the Board to assume controlling interest of the Kings.

MALOOF FAMILY

ADRIENNE



Whether it's marketing, fashion design, promotion, or politics, Adrienne Maloof-Nassif is involved in all aspects as well as the overall leadership of the Maloof Companies.

Adrienne's marketing and promotional contributions have been invaluable in the Sacramento Kings becoming one of the most recognizable franchises in all of professional sports. In addition, her lifelong interest in competitive professional dancing has allowed her to lend her expertise to the Kings' widely popular dance team.

Philanthropic work also is a personal passion for Adrienne. Because of her love and concern for animals and children, Adrienne has joined forces with the Sacramento SPCA to serve as an honorary spokesperson. Her financial contributions allowed the SPCA to complete a new shelter in February of 2002 and develop the Adrienne Maloof Camp Kindness program, which allows underprivileged youth to learn the proper care and handling of animals. Her Camp Kindness program was so successful in Sacramento that she is currently in the process of developing a similar program for the Los Angeles SPCA.

MALOOF-NASSIF Growing up in Albuquerque, New Mexico, she was one of the country's top ranked junior tennis players and went on to play collegiate tennis at the University of New Mexico, where she earned a bachelor's degree in political science.

Adrienne resides in Los Angeles with her husband Paul and their three children.

Phil Maloof is an executive vice president with Maloof Companies and the point person for the family's newest business ventures, Maloof Productions and Maloof Music.

A former senator for the state of New Mexico, Phil was one of the youngest elected officials in the country, appointed to the New Mexico State Senate following the election of Mayor Martin Chavez, and subsequently re-elected to a full fouryear term from his west Albuquerque district in 1996, before running for U.S. Congress in 2000.

Phil was known for his tough stance on crime while representing New Mexico, becoming the first state senator in the country to sponsor the Three Strikes, You're Out law, in addition to helping pass several bills aimed at improving school fundina.

An outstanding all-around athlete, Phil played quarterback collegiately at New Mexico State, before earning his postsecondary degree from the University of New Mexico.

Phil resides in Las Vegas and also has a home in Los Angeles, where he works to develop Maloof Productions and the Maloof Music label. In addition, he assists in the other Maloof family businesses, including the Sacramento Kings and the Palms hotel and casino property. He enjoys playing basketball and traveling in his spare time.

LIMITED PARTNERS



JOE BENVENUT



JOHN KEHRIOTIS



BOB COOK



DAVE LUCCHETTI



BOB HERNREICH



SACRAMENTO MONARCHS One Sports Parkway, Sacramento, CA 95834 Front Office (916) 928-0000, Tickets (916) 928-6900, Ticket Sales (916) 419-WNBA, Press Row (916) 928-6918 Fax: (916) 928-8109

John Thom

BASKETBALL/ BUSINESS

OPERATIONS	

1111

10.1

THE .

1et

1.000

HILL

1111

1111

1000

TH

.....

100

OPERATIONS	President	
	Executive Assistant to the President	
	General Manager	
	Administrative Assistant to the General Manager	
	Head Coach	
	Assistant Coaches	
	Video Coordinator	
	Head Athletic Trainer	
	Strength and Conditioning Coach	
	Manager, Basketball Operations	
	Assistant Equipment Managers	E.U.
	Locker Room Attendants	
		,
	Player Development	
	VP, Marketing & Monarchs Business Ops	
	Administrative Assistant, VP Bus. Comm. & VP Mktg. & Mon. Bus. Ops Lynn Franklin	
	Director, Marketing & Monarchs Business Ops Kimberly Knight	
	Manager, Media Relations	
	Manager, Monarchs Fan & Team Relations	
	Media Relations & Marketing Coordinator	
	Media Relations Intern	
	Physicians	lokna
	Dr. Richard Marder, Dr. Jeff Tanji	Lonana,
	Team Counsel	
ARENA SERVICES/	Sr. Director, Arena Operations	
	Admin Asst. to Sr. Dir. of Arena Operations	
FOOD & BEVERAGE		
	Manager, Arena Operations	
	Manager, Janitorial	
	Night Manager	
	Event Manager	
	Chief Engineer	
	Assistant Chief Engineer	
	Engineers	erg,
	Director, Guest Services	
	Manager, Event Services	
	Manager, Parking	
	Director, Security	
	Security Coordinator	
	Vice President, Retail Sales	
	Director, Food and Beverage	
	Manager, Commissary/Warehouse	
	Warehouse Supervisor	
	Manager, Concessions	
	Assistant Manager, Concessions/Charity Group Coordinator	
	Administrative Assistant, Concessions	
	Director, Merchandise	
	Merchandise Analyst	
	Merchandise Supervisor	
	Team Store Supervisor	
	Director, Premium Dining	
	Assistant Manager, Premium Dining	
	Manager, Catering	
	Manager, Suites and In-Seat Service	
	Executive Chef to the Maloofs	
	Executive Chef	
	Sour Chaf	





MS&E DIRECTORY

BUSINESS	
ODEDATIONS	Senior Vice President, Business Operations
OPERATIONS	Administrative Assistant to Sr. VP, Bus. Ops Joann Bagon Administrative Assistant to the VP, Arena Programming Arika Lee
	Director, Event Development
	Vice President, Finance
	Manager, Accounting
	Vault Manager
	Accounts Pavable
	Jr. Accountant
	Payroll Administrators
	Accounting Clerk
	Vice President, Human Resources
	Manager, Human Resources
	Recruiting Coordinator
	Human Resources Assistant
	Sr. Dir., Monarchs Ticket Sales & Services
	Business Development Manager
	Monarchs Sr. Group Sales Account Manager
	Monarchs Season Ticket Sales and Services Account Executives Lauren Brooks, Erika Hampton, Kim Siebert
	Monarchs Group Sales Account Manager James Morris
	Vice President, Retail Sales
	Manager, Shipping and Receiving
	Receiving Coordinator
	Purchasing Coordinator
	Director, Relationship Marketing
	Relationship Marketing Manager
	Relationship Marketing Coordinator
	Director, Ticket Services
	Ticket Services Manager
	Ticket Services Administrator
	Sr. Manager, Box Office
	Assistant Manager, Box Office
MARKETING	Sr. Dir., Marketing & Creative Services
AND BRAND	Manager, Creative Services
DEVELOPMENT	Creative Services Coordinator
	Creative Director of Entertainment
	Production Manager
	Stage Manager
	Special Events Manager
	Sacramento Kings Dance Team Manager Jennifer Santich
	Mascot
	Producer Video Production
DUCINESS	Producer Video Production
BUSINESS	Producer Video Production Ray Jensen Audia Video Technicians Rick Lundquist, Jay Carpenter Lighting Director Brian Chiesa Music Director Dan Spackman Production Designer Charles Allison Legal Consultant Matina Kolokotronis Vice President, Business Communications Mitch Germann
COMMUNICATIONS	Producer Video Production Ray Jensen Audia Video Technicians Rick Lundquist, Jay Carpenter Lighting Director Brian Chiesa Music Director Dan Spackman Production Designer Charles Allison Legal Consultant Matima Kolakotronis Vice President, Business Communications Mitch Germann Director, Community Service Ivete Gonzalez
COMMUNICATIONS & COMMUNITY	Producer Video Production Ray Jensen Audio Video Technicians Rick Lundquist, Jay Carpenter Lighting Director Brian Chiesa Music Director Dan Spackman Production Designer Charles Allison Legal Consultant Matine Kolokotronis Vice President, Business Communications Mitch Germann Director, Community Service Ivette Gonzalez Manager, Business Communications Jaime Morse Mills
COMMUNICATIONS	Producer Video Production Ray Jensen Audio Video Technicians Rick Lundquist, Jay Carpenter Lighting Director Brian Chiesa Music Director Dan Spackman Production Designer Charles Allison Legal Consultant Matina Kolokotronis Vice President, Business Communications Mitch Germann Director, Community Service Ivette Gonzellez Manager, Business Communications Jaime Morse Mills Business Communications Alies Sigue
COMMUNICATIONS & COMMUNITY	Producer Video Production Ray Jensen Audio Video Technicians Rick Lundquist, Jay Carpenter Lighting Director Brian Chiesa Music Director Dan Spackman Production Designer Charles Allison Legal Consultant Matine Kolokotronis Vice President, Business Communications Mitch Germann Director, Community Service Ivette Gonzalez Manager, Business Communications Jaime Morse Mills
COMMUNICATIONS & COMMUNITY	Producer Video Production Ray Jensen Audio Video Technicians Rick Lundquist, Jay Carpenter Lighting Director Brian Chiesa Music Director Dan Spackman Production Designer Charles Allison Legal Consultant Matina Kolokotronis Vice President, Business Communications Mitch Germann Director, Community Service Ivette Gonzelez Manager, Business Communications Jaime Morse Mills Business Communications Aller Sigua New Media Manager Carly Montaya
COMMUNICATIONS & COMMUNITY	Producer Video Production Ray Jensen Audio Video Technicians Rick Lundquist, Jay Carpenter Lighting Director Brian Chiesa Music Director Dan Spackman Production Designer Charles Allison Legal Consultant Matina Kolokotronis Vice President, Business Communications Mitch Germann Director, Community Service Ivette Gonzalez Manager, Business Communications Jaime Morse Mills Business Condinator Alex Sigue New Media Coordinator Laur Hollis New Media Reporter Andrew Nicholson
COMMUNICATIONS & COMMUNITY	Producer Video Production Ray Jensen Audio Video Technicians Rick Lundquist, Jay Carpenter Lighting Director Brian Chiesa Music Director Dan Spackman Production Designer Charles Allison Legal Consultant Matina Kolokatronis Vice President, Business Communications Mitch Germann Director, Community Service Ivete Gonzalez Manager, Business Communications Jaime Mose Mills Business Communications Jaime Mose Mills Business Communications Lagua New Media Manager Carly Montaya New Media Reporter Andrew Nicholson Sr, Vice President, Strategic Alliances Tom Hunt
COMMUNICATIONS & COMMUNITY SERVICE	Producer Video Production Ray Jensen Audio Video Technicians Rick Lundquist, Jay Carpenter Lighting Director Brian Chiesa Music Director Dan Spackman Production Designer Charles Allison Legal Consultant Matima Kolakotonis Vice President, Business Communications Mitch Germann Director, Community Service Ivethe Gonzalez Manager, Business Communications Jaime Morse Mills Business Communications Jaime Morse Mills Business Communications Jaime Morse Mills New Media Manager Carly Montaya New Media Reporter Andrew Nicholson Sr. Vice President, Strategic Alliances Tom Hunt Vice President, Strategic Alliances Jeff David
COMMUNICATIONS & COMMUNITY SERVICE STRATEGIC	Producer Video Production Ray Jensen Audio Video Technicians Rick Lundquist, Jay Carpenter Lighting Director Brian Chiesa Music Director Dan Spackman Production Designer Charles Allison Legal Consultant Matima Kolakotronis Vice President, Business Communications Mitch Germann Director, Community Service Ivette Gonzalez Manager, Business Communications Jaime Morse Mills New Media Manager Laure Holis New Media Coordinator
COMMUNICATIONS & COMMUNITY SERVICE STRATEGIC	Producer Video Production Ray Jensen Audio Video Technicians Rick Lundquist, Jay Carpenter Lighting Director Brian Chiesa Music Director Dan Spackman Production Designer Charles Allison Legal Consultant Matin Kolokotronis Vice President, Business Communications Mitch Germann Director, Community Service Ivette Gonzalez Manager, Business Communications Jaime Morse Mills Business Communications Jaime Morse Mills Business Communications Leage Vice President, Business Controlotor. New Media Manager Carly Montoya New Media Reporter Andrew Nicholson Sr. Vice President, Strategic Alliances Tom Hunt Ver President, Strategic Alliances Tom Hunt Vice President, Strategic Alliances Ray Bathejo, Jodi Haas, Anthony Holman Senior Partner Business Konagers Kai Alexander, Michelle Mitchell
COMMUNICATIONS & COMMUNITY SERVICE STRATEGIC	Producer Video Production Ray Jensen Audio Video Technicians Rick Lundquist, Jay Carpenter Lighting Director Brian Chiesa Music Director Dan Spackman Production Designer Charles Allison Legal Consultant Matina Kolokotronis Vice President, Business Communications Mitch Germann Director, Community Service Ivette Gonzalez Manager, Business Communications Jaime Morse Mills Business Communications Laura Hollis New Medin Manager Carly Montaya New Medin Reporter Andrew Nicholson Sr. Vice President, Strategic Alliances Tom Hunt Vice President, Strategic Alliances Jeff David Corporate Sales Managers Ra Batheia, Jodi Haas, Anthony Holman Senior Pattner Business Managers Kaci Mexander, Michelle Mitchell Pattner Business Managers Liso Herington, Chris Morales, Re
COMMUNICATIONS & COMMUNITY SERVICE STRATEGIC	Producer Video Production Ray Jensen Audio Video Technicians Rick Lundquist, Jay Carpenter Lighting Director Brian Chiesa Music Director Dan Spackman Production Designer Charles Allison Legal Consultant Matima Kolakotonis Vice President, Business Communications Mitch Germann Director, Community Service Ivetle Gonzalez Manager, Business Communications Jaime Morse Mills Business Contrator Laure Hollis New Media Reporter Andrew Nicholson Sr. Vice President, Strategic Allian
COMMUNICATIONS & COMMUNITY SERVICE STRATEGIC	Producer Video Production Ray Jensen Audio Video Technicians Rick Lundquist, Jay Carpenter Lighting Director Brian Chiesa Music Director Dan Spackman Production Designer Charles Allison Legal Consultant Matina Kolokotronis Vice President, Business Communications Mitch Germann Director, Community Service Ivette Gonzalez Manager, Business Communications Joine Morse Mills Bisiness Communications Joine Morse Mills Bisiness Conscributor Leav Sigue New Medio Ranager Carly Montoya New Medio Ranager Joine Morse Mills New Medio Ranager Joine Horse Mills Service Joine Horse Mills New Medio Ranager Laure Holis New Medio Reporter Andrew Nicholson Sr. Vice President, Strategic Alliances Jorn Hunt Vice President, Strategic Alliances Reg Barbier, Joid Haas, Anthony Holman Senior Partner Business Managers Kaci Alexander, Michelle Mitchell Partner Business Managers Lisa Herington, Chris Morales, Reza Wiriaatmadja Strategic Alliance Acount Executive Jennider Granatelli
COMMUNICATIONS & COMMUNITY SERVICE STRATEGIC	Producer Video Production Ray Jensen Audio Video Technicians Rick Lundquist, Jay Carpenter Lighting Director Brian Chiesa Music Director Dan Spackman Production Designer Charles Allison Legal Consultant Matin Kolokotronis Vice President, Business Communications Mitch Germann Director, Community Service Ivette Gonzolez Monager, Business Communications Jaime Morse Mills Business Communications Jaime Morse Mills Business Communications Jaime Morse Mills New Media Manager Carly Montoya New Media Reporter Andrew Nicholson Sr. Vice President, Strategic Alliances Tom Hunt Vice President, Strategic Alliances Tom Hunt Vice President, Strategic Alliances Ray Batheja, Jodi Haas, Anthony Holman Senior Pathere Business Managers Kai Alexander, Michelle Mitchell Pathere Business Managers Kai Alexander, Michelle Mitchell Pathere Business Managers Lisa Hernington, Chris Morales, Reza Winaatmadjo Strategic Alliances Courd Executive Brandon Van Dyck Pathere Business Gourd Executive Brandon Van Dyck
COMMUNICATIONS & COMMUNITY SERVICE STRATEGIC	Producer Video Production Ray Jensen Audio Video Technicians Rick Lundquist, Jay Carpenter Lighting Director Brian Chiesa Music Director Dan Spackman Production Designer Charles Allison Legal Consultant Matin Kolokotronis Vice President, Business Communications Mitch Germann Director, Community Service Ivette Gonzalez Manager, Business Communications Jaime Morse Mills Business Contromunications Jaime Morse Mills Business Continutor Leaver Hollis New Medin Manager Carly Montaya New Media Reporter Andrew Nicholson Sr. Vice President, Strategic Alliances Torn Hunt Vice President, Strategic Alliances Jeff David Corporate Sales Managers Kaci Alexander, Michelle Mitchell Partner Business Managers Liso Herington, (Chris Morales, Reza Wiriaatmadja Strategic Alliances Account Executive Jennifer Granat
COMMUNICATIONS & COMMUNITY SERVICE STRATEGIC	Producer Video Production Ray Jensen Audio Video Technicians Rick Lundquist, Jay Carpenter Lighting Director Brian Chiesa Music Director Dan Spackman Production Designer Charles Allison Legal Consultant Matin Kolokotronis Vice President, Business Communications Mitch Germann Director, Community Service Ivette Gonzolez Monager, Business Communications Jaime Morse Mills Business Communications Jaime Morse Mills Business Communications Jaime Morse Mills New Media Manager Carly Montoya New Media Reporter Andrew Nicholson Sr. Vice President, Strategic Alliances Tom Hunt Vice President, Strategic Alliances Tom Hunt Vice President, Strategic Alliances Ray Batheja, Jodi Haas, Anthony Holman Senior Pathere Business Managers Kai Alexander, Michelle Mitchell Pathere Business Managers Kai Alexander, Michelle Mitchell Pathere Business Managers Lisa Hernington, Chris Morales, Reza Winaatmadjo Strategic Alliances Courd Executive Brandon Van Dyck Pathere Business Gourd Executive Brandon Van Dyck

-	MSGE PIRECT	ORY
	BROADCAST	Vice Pres Sr. Mana
		Associate Broadcas Productio
		Radio/T\ Radio/T\
	TICKET SALES AND SERVICES	Vice Pres Administr Director, Kings Sr.
SIL/		Group Sa Director,
		Sr. Seaso Season T
		Director, Manager,
		Guest Inf Sr. Season Season T
		Manager, Inside Sa
		Manager, Ticket Sa
	GAME NIGHT STAFF	Statistica Statistica
N III/		
		TV Statist Public Ad
		Team Pho Videogra
	KINGS BASKETBALL OPERATIONS	President Vice Pres
1.		Vice Pres Exec. Dir.
		Manager, Manager,
_		Media Re
N HILL		Head Coo Assistant Head Ath
		Assistant Strength
5 11/		Assistant
		Equipmeı Equipmeı
-		Director, Exec. Coo
		Exec. Coo
-		Director, Manager
5-1-1		Director, Director,
		Director,
1 11 1		Assistant Regional
		Video Co Dir., Syst
1		Team Ge
A		

MS&E DIRECTORY

ST	Vice President, Broadcast Operations & Production
	Associate Produces
	Broadcast Manager/Producer MS&E Radio Network
	Production Coordinators
	Radio/TV Play-by-Play
	Radio/TV Color Analyst
ES	Vice President, Ticket Sales
ES	Administrative Assistant to the VP, Ticket Sales Ann Navarro
	Director, Group Sales
	Kings Sr. Group Sales Account Managers
	Group Sales Account Managers
	Sr. Season Ticket Sales Account Executives
	Season Ticket Sales Account Executives
	,
	Director, Season Ticket Services
	Manager, Season Ticket Services
	Guest Information Specialists
	Sr. Season Ticket Services Executives
	Season Ticket Services Executives
	Manager, Inside Sales
	Inside Sales Representatives
	,
	Manager, Ticket Sales & Services Campaigns
	Ticket Sales & Services Campaign Coordinators Jessica Lichau, Mindy Slaughter
нт	Statistical Crew Supervisor
FF	Statistical Crew
	Tim Sheehan, Steve Tebbs, Bob Zedaker
	TV Statisticians
	Team Photographer
	Videographer
LL	President, Basketball Operations
NS	Vice President, Basketball Operations
	Vice President, Media Relations
	Exec. Dir., Media Relations
	Manager, Basketball Information
	Manager, Media Relations/Web Content
	Media Relations Coordinator
	Assistant Coaches
	Head Athletic Trainer
	Assistant Athletic Trainer
	Strength and Conditioning Coach
	Assistant Strength and Conditioning Coach James Duba
	Equipment Manager
	Equipment Assistant
	Director, Basketball Operations
	Exec. Coord. Of Coaching & Scouting Services
	Exec. Coord. Of Basketball Ops/Player App Dayna Simondi Director, Facility Operations/Team Security Joe Nolan
	Urecroi, Facility Operanons/ learn Security Joe Notan Manager of Player Services
	Director, Player Development
	Director, Player Personnel/TV Color Analyst Jerry Reynolds
	Director, Scouting
	Assistant Director, Scouting
	Regional Scouts
	Video Coordinator
	Dir., Systems Development, Maintenance and Research Steve Schmidt
	Team General Counsel/Assistant General Manager Jason Levien

MONARCHS BASKETBALL OPERATIONS



JOHN WHISENANT

John Whisenant returns to the Monarchs for his sixth season as General Manager in 2009 after spending one WNBA season as Assistant General Manager under then-GM Jerry Reynolds and three and a half seasons as Head Coach of the franchise.

Midway through the 2003 WNBA season, Whisenant added the fitle of Head Coach to his Assistant General Manager duties for the Sacramento Monarchs. He finished the season with an impressive 12-4 (75%) regular season record and led the Monarchs to the WNBA Western Conference Finals for the second time in franchise history. In 2004, Whisenant led the Monarchs to the WNBA Western Conference Finals for their second consecutive appearance (third in franchise history) as they finished the year with an 18-16 regular season record. In 2005, Whisenant guided the Monarchs to their first ever WNBA Championship and finished the regular season with a franchise-best 25-9 record (73.5%). He was recognized for his efforts by being named the 2005 WNBA Coach of the Year, as selected by a national panel of broadcasters and sportswriters. In 2006, Whisenant led the team to their second consecutive Western Conference Championship and WNBA Finals appearance. The team finished the regular season with a record of 21-13 (61.9%). Whisenant's overall lecord with the Monarchs is 76-42 (64%) and his playoff record is 19-10 (66%). Combined, Whisenant's overall coaching record sits at 95-52 (65%), setting the best record in the WNBA from 2003 to

2006. Whisenant brings more than 30 years of basketball experience to the Sacramento Monarchs. He delivers a passion for basketball and the knowledge necessary to help the Monarchs reach the next level of excellence.

Whisenant began his basketball career at Connors State College in Warner, Oklahoma (averaged 20.5 ppg) while hitting and leading in baseball with a .377 batting average. He then continued on to New Mexico to play as a starting guard for the Aggies under Coach Fresley Askew. Nicknamed "Whiz," he was NMSU's second leading scorer in his senior season with an average of 13.1 points per game.

Upon completion of his playing days, Whisenant immediately went into coaching at Coffeyville Community Junior College (Kan.). While he was an assistant at Coffeyville for two years, the Red Ravens were 48-10 (83%).

Next, Whisenant spent four years as Head Coach at Arizona Western (Yuma) where his teams won three league championships and also went to nationals all three of those years. His overall record was an impressive 97-30 (76%) and his 1972 squad finished third nationally with a 35-3 record.

After Arizona Western, Whisenant joined the staff of former New Mexico Lobo Coach Norm Ellenberger as Assistant Head Basketball Coach. During his seven years there, the Lobos posted a 137-62 (69%) record which included two WAC Championships and four post-season appearances. The 1977-78 team ended the season leading the country in scoring and was ranked third nationally.

Following his coaching days with the Lobos, Whisenant has gone on to become a successful businessman with interests in commercial real estate, home construction and horse racing. He also worked as a consultant to the Maloof family, advising them on their acquisition of the Sacramento Kings. Whisenant kept his passion for basketball burning, serving as Head Coach of his son's AAU team in Albuquerque, N.M. Even at the AAU level, Whisenant dominated — his team won 176 of 192 games (92%) including six state and regional championships. In 1995, his team won the BCI National Championship and followed that success by finishing fifth in 1996 and third in 1997. In 1999, Whisenant became involved in the new AAA Pro League with the IBL/CBA League as Vice President of Basketball and Head Coach of the New Mexico Slam, posting a 51-35 (60%) overall record over one and a half seasons. In the league's only full season, the Slam finished second, only a half game behind St. Louis (40-22), at 39-23. This league was a forerunner to the current NBA D-League.

A native of Gore, Okla., Whisenant is married to Joyce (Mowery) Whisenant, a former women's basketball player. They have five children: Stan (a doctor and former University of New Mexico basketball player), Daniel (a major and former Air Force Academy basketball player), Johnette, (former women's basketball player and current girls' middle school basketball coach), Justin (former Dartmouth College football and basketball player, a UT doctor and radiology resident) and Jordyn (former women's basketball player and current UNM law school student).

Whisenant holds a Bachelor of Science degree in physical education from New Mexico State and an MA in history from Kansas State University (Pittsburg, Kan.).

JOHN WHISENANT'S WNBA HEAD COACHING CAREER

		Regu	lar Sea	son	Plo	iyoffs		
SEASON	TEAM	W	L	PCT.	W	L	PCT.	PLAYOFF RESULTS
2003	Sacramento	12	4	.750	3	3	.500	Reached Western Conference Finals
2004	Sacramento	18	16	.529	3	3	.500	Reached Western Conference Finals
2005	Sacramento	25	9	.735	7	1	.875	2005 WNBA Champions
2006	Sacramento	21	13	.619	6	3	.500	Reached WNBA Finals
Totals (3	½ seasons)	76	42	.552	19	10	.526	



JENNY BOUCEK

TOM ABATEMARCO

MONIQUE AMBERS

1111

11.1

ILL

I CHI

1111

100

21

1111

TH

.....

1000

Sacramento Monarchs Head Coach Jenny Boucek begins her third season with the franchise after finishing the 2008 season with a final record of 18-16 and a sixth consecutive WNBA Playoff berth for the organization. She was named head coach on November 15, 2006, returning to the WNBA after serving as an advanced scout for the NBA's Seattle SuperSonics since 2006. She is the first person in the WNBA to be a player, assistant coach, and head coach.

Previously, Boucek has seven years of WNBA assistant coaching experience, including the Seattle Storm's 2004 WNBA Championship run. She spent three seasons with the Storm (2003-05), also helping to lead the team to the WNBA Playoffs in 2005. Prior to Seattle, she was an assistant coach for the now defunct Miami Sol for three years (2000-02) and helped the squad advance to the WNBA Playoffs in 2001. She began her coaching career in 1999 as an assistant coach for the Washington Mystics.

Boucek's WNBA career began as a player when she became a member of the Cleveland Rockers in 1997, during the WNBA's inaugural season. In the immediate off-season, she played in the Icelandic Basketball League and earned league MVP honors.

A four-year starter at the University of Virginia (1992-96), Boucek helped lead the Cavaliers to four regular season ACC Championships and three NCAA Elite Eight appearances. She was a two-time GTE Academic All-America team member and two-time ACC selection. Boucek twice earned team Defensive Player of the Year honors and finished her career at Virginia as a member of the 1,000-point club. She also competed in the U.S. Olympic Festival in 1993.

Born in Nashville, Tennessee, Boucek graduated with honors from Virginia in 1997 with a degree in sports medicine and sports management.

Tom Abatemarco returns for his sixth full season as the Monarchs assistant coach after a one-season (2003-04) stint as an assistant coach at the University of Utah. Abatemarco and former Monarchs Head Coach John Whisenant initially teamed up midway through the 2003 season, in which the two guided the team to the WNBA Western Conference Finals, a feat they would reach again in 2004 before winning a championship together in 2005.

Additionally, Abatemarco recently served as an assistant coach for the Reno Bighorns of the NBDL during its 2008-09 season. He helped the team finish with an overall record of 25-25.

Abatemarco brings extensive coaching experience to the Monarchs. Prior to his position at the University of Utah and his time at Maloof Sports & Entertainment, Abatemarco was the head coach of Sacramento State's Men's Basketball team. He has also served as an assistant at Rutgers University under Bob Wenzel. Before that, Abatemarco spent three seasons as an assistant coach at Colorado, Boulder, under Joe Harrington. From 1982-86, Abatemarco served as Jim Valvano's assistant at North Carolina State where he was a member of the Wolfpack staff for the team's 1983 NCAA Championship. Additional coaching experience came as an assistant coach at Virginia Tech (1981-82); Maryland under Lefty Driesell (1979-81); St. John's under Lou Carneseca (1978-79); Davidson (1977-78); Iona (1975-77); the New York Institute of Technology (1974-75) and his alma mater, Dowling College.

In addition to his head coach position at Sacramento State, Abatemarco served two terms as an NCAA Division I head coach at Lamar University (1986-88) and Drake University (1988-90).

Monique Ambers returns for her eighth season as Monarchs assistant coach and is no stranger to the organization having been invited to the Monarchs 2001 Training Camp. She focuses on developing the skills of the post players and advance scouting for the Monarchs.

This is Ambers' second coaching position, having been an assistant coach at George Washington University from 1994-1997. During that time, the Lady Colonials amassed an 80-19 record. The former professional basketball player was initially drafted by the Phoenix Mercury in the fourth round of the 1997 WNBA Draft. Ambers reached the WNBA Semifinals with this team. In 1997, Ambers averaged a .444 field goal percentage, .400 free throw percentage and 1.2 rebounds per game in 19 aames played for Phoenix.

A 1993 graduate of Arizona State University, Ambers holds a bachelor's degree in child development.

MONARCHS BASKETBALL OPERATIONS



Jason Hagan begins his first season as video coordinator for the Monarchs. In his new role, Hagan is responsible for the recording and editing of all video DVDs of Monarchs games and upcoming opponents. In addition to his video coordinator capacity, Hagan is responsible for assisting with scouting and game preparation.

Prior to joining the Monarchs, Hagan was an assistant and head basketball coach at Tri-Unity Christian High School in Michigan (2007-2008). He is a certified personal trainer from the National Academy of Sports Medicine (NASM) and is nearing completion of his bachelor's degree in exercise science and minor in coaching from California State University, Sacramento.

JASON HAGAN

Hagan is a military combat Veteran who served on active duty in the United States Army as a Cavalry Scout, deploying overseas twice (2003-2005). Hagan has been awarded the Military Order of the Purple Heart for his wounds received while in combat (2004).

Jill Culbertson begins her second season as the Manager of Monarchs Basketball Operations after serving three

Culbertson overseas the basketball department's daily operations and is responsible for all off-court player matters,

seasons as the Monarchs Equipment Manager (2005-2007) and four seasons as a Locker Room Attendant (2001-2004).



travel arrangements, and team logisitics. Culbertson also works closely with the General Manager handling player contracts. She is the WNBA contact for all notifications of contract signings and compliance of league deadlines and regulations. In addition, Culbertson maintains various equipment responsibilities, including player and staff inventory maintenance as well as taking on all equipment duties on the road.

JILL CULBERTSON EQUIPMENT MANAGER

A native of the Sacramento Area, Culbertson graduated from California Polytechnic State University, San Luis Obispo in 2008 with a bachelor's degree in Kinesiology with a concentration in Sport Management. Culbertson currently resides in the Natomas area with her Jack Russell Terrier, Taylor,



experience with several professional teams including Arena Football League 2's Amarillo Dusters, Central Hockey League's Amarillo Gorillas, National Football League Europe's Scottish Claymores, the Extreme Football League's New York/New Jersey Hitmen, the American Football League's Carolina Cobras and Grand Rapids Rampage in addition to the WNBA's Portland Fire and Seattle Storm. McDaniel's diverse experience also took her to the set of the 2007 movie. The Game Plan, starring Dwavne "The

Kyla McDaniel enters her first season as the Monarchs Head Athletic Trainer. She has over 20 years of athletic training

Rock" Johnson McDaniel earned her bachelor's degree in health and physical education from Penn State University and her master's

Jimmy Duba returns for his second year as the Monarchs strength and conditioning coach. He is responsible for

off-season. In addition, he works closely with the training staff to monitor rehabilitation on all player injuries. Duba also works

Prior to Maloof Sports & Entertainment, Duba spent two years (2006-2008) as a graduate assistant strength and

A native of Kenosha, Wis., Duba is a 2006 graduate of the UW-La Crosse and received his master's degree from the

conditioning coach at the University of Connecticut assisting men's and women's basketball, men's and women's soccer and

developing and monitoring the players' weight training and conditioning program during the regular season as well as the

degrees from both Columbia University and Long Island University.

as an assistant to Kings strength and conditioning coach, Daniel Shapiro.

KYLA MCDANIEL HEAD ATHIFTIC



also served as the head strength coach for baseball and women's volleyball. Duba also has held stints as a strenath and conditioning intern with the Chicago Bulls and as the strenath and JIMMY DUBA conditioning coach for the University of Wisconsin-La Crosse women's soccer team.

University of Connecticut in 2008.

CONDITIONING COACH MA CSCS LISAM



After two seasons as a scout, Lady Grooms begins her second season in player development for the Sacramento Monarchs and will assist in player evaluation.

Grooms was a member of the Monarchs for seven seasons (1998-2004) and was a member of the Utah Starzz for the first year of the WNBA (1997). In her eight years in the league, Grooms has played in 245 games, has played 4,432 minutes, has scored 1,117 points and has grabbed 503 rebounds. She has advanced to the playoffs with the Monarchs on five occasions and has recorded career-highs of 16 points (twice), eight rebounds (twice), six assists (twice), three steals (several times) and two blocks (twice).

A 1992 graduate of the University of Georgia, Grooms led the Bulldogs to three NCAA Tournament appearances, including the 1991 Southeastern Conference Championship and was named to the All-SEC team all four years.

Grooms resides in Georgia with her husband Windell and their 3-year-old daughter, Valerie (named after Lady's mother).



1111

11-1

1111

.....

100

11.1

THE .

1et

1000

1.00

200

188

100.0

TH

101

100





KIMBERLY KNIGHT MARKETING & MONARCH

BUSINESS OPERATION



REBECCA BRUTLAG

MANAGER, MONARCHS MEDIA RELATIONS

Danette Leighton enters her eighth year with Maloof Sports & Entertainment and fifth as Vice President of Marketing & Brand Development and Monarchs Business Operations after serving as the Senior Director of Marketing for three years. Leighton is responsible for overseeing the marketing efforts of the Kings, Monarchs and ARCO Arena, which includes the areas of creative services, entertainment and partner activations. Additionally, Leighton, who spent her first year with the organization as the Director of Monarchs Business Operations, is responsible for the business operations of the WNBA

franchise

Prior to working at MS&E, Leighton served as the Director of Marketing for Sony Sports Marketing. She was responsible for Sony Tokyo's sport sponsorships, specifically the Sony Open in Hawaii, a PGA TOUR golf event.

Before her time with Sony, Leighton was the Executive Director of the 1999 NCAA Women's Final Four in San Jose, Calif., and spent time at the Pacific-10 Conference and the Fiesta Bowl.

Leighton is a 1993 graduate from the University of Arizona, where she earned a Bachelor of Arts degree in political science and a minor in media arts.

Leighton and her husband, Christopher, and five-year-old daughter, Olivia, reside in Sacramento.

Kimberly Knight is in her second year as Director of Marketing and Monarchs Business Operations for Maloof Sports & Entertainment and her eighth year with the Sacramento Monarchs. She is responsible for analyzing the team business and developing methods to build community and brand awareness, enhancing ticket sales and strengthening strategic alliances. In addition to being responsible for the day-to-day operations of the Monarchs franchise, Knight also oversees the media relations department. Knight previously served three seasons as Manager of Marketing and Monarchs Business Operations before serving as the Manager of Monarchs Media Relations for the previous three years.

Prior to her joining Maloof Sports & Entertainment, Knight spent two years with the United States Golf Association Foundation in Colorado Springs, Colo., where she was responsible for all marketing, public relations and communications. She also was a member of the communications staff for several USGA Championships, including the 2000 U.S. Women's Open, 2001 U.S. Women's Open and the 2001 U.S. Amateur. Knight began her career in sports in public relations for the San Francisco 49ers and has also served as an advertising account executive.

Knight is a graduate of Stanford University and holds a B.A. in English. She resides in Sacramento with her husband, Darren, son, Oliver and bulldoa, Boris,

Rebecca Brutlag begins her seventh season with the Monarchs media relations department and her fifth full season as Manager of Monarchs Media Relations, after being promoted from coordinator in August, 2004.

Brutlag is responsible for maintaining contact with the media, arranging interviews, producing some of the team's publications, all basketball information and on-court publicity of the team. She also handles all media credentials and player appearances. Additionally, Brutlag assists the Monarchs marketing department.

She joined the Monarchs after serving two years as the sports information director for Grand Canyon University, in Phoenix, Ariz., where she was responsible for nine NCAA Division II sports.

Prior to her time at Grand Canyon, Brutlag spent two years as the sports information director at Virginia Wesleyan College in Virginia Beach, Virginia, where she was responsible for 13 NCAA Division III sports.

Originally from Quincy, Calif., Brutlag earned a bachelor's degree in human biology from Grand Canyon University (1999), where she worked as a student assistant and interned in the sports information department.

MONARCHS BUSINESS OPERATIONS



After eight seasons as a fan favorite for the Sacramento Monarchs, Ruthie Bolton enters her third season as Monarchs fan and team relations manager. Her responsibilities include: assisting in the front office, following up with fan and team relations and making frequent appearances out in the community through the many efforts that she and the Monarchs support.

In her eight WNBA seasons, Bolton was a two time All-Star and 1997 All-WNBA First Team selection, scored over 2.000 career-points, including a career-high 34 points three times and is currently eighth all-time in league history for 3-pointers made (314). In addition to her WNBA success, Bolton has two Olympic Gold Medals from the 1996 and 2000 Summer Games.

RUTHIE BOLTON AONARCHS FAN & TE RELATIONS MANAGE

Bolton is a 1989 graduate of Auburn University where she majored in exercise physiology. During her time at Auburn, Bolton guided the Tigers to four consecutive NCAA Tournament appearances and three Southeastern Conference Championships.

Bolton is originally from McClain, Mississippi where she grew up as one of twenty children to the late Reverend Linwood and Leola Bolton. Bolton now resides in Elk Grove with her newborn daughter, Hope.



Rachel Askin retruns for her second season with the Monarchs as the Media Relations & Marketina Coordinator for Maloof Sports & Entertainment.

Askin is responsible for compiling the media quide as well as assisting in the writing, editing and distribution of game notes, press releases, media advisories and additional publications. She also serves as the liaison for all statistical and media guide inquiries, handling player appearances and trafficking MS&E print advertising.

Prior to joining MS&E, Askin spent one school year as the Athletic Media Relations Assistant Director at West Texas A&M University in Canyon, Texas. At West Texas A&M, Askin was responsible for six NCAA Division II programs in addition to assisting with the other seven sports; overall, six of the university's teams reached the NCAA playoffs including three programs that earned the right to host opening rounds.

A native of New Jersey and a 2003 graduate of The Pingry School (Martinsville, N.J.), Askin earned her Bachelor of Arts degree in psychology and English with honors - with a concentration in language, media and communications - from the University of Rochester in 2007. She worked as a student assistant to the sports information director for three years and also was a Yellowiacket softball player for three years.

MS&E STAFF

& MARKETING COOPDINATO



When the Maloof family arrived in Sacramento ten years ago, they needed someone to lead the new management team of Maloof Sports & Entertainment and their search started and ended with John Thomas. Combining a proven successful management style with an energetic work ethic, Thomas is the president of the Sacramento Kings (NBA), Sacramento Monarchs (WNBA) and ARCO Arena.

Thomas brings a wealth of experience to the Maloof Sports & Entertainment team, having worked as a professional sports executive for more than 20 years. As president, his tasks are wide-ranging and include the development and implementation of an annual operating plan while overseeing all aspects of the organization, including team and arena ticket sales and marketing, strategic alliances and brand development, arena operations, food and beverage sales, merchandise sales and the company's customer and community service efforts.

A two-time NBA Executive of the Year award winner, Geoff Petrie has been the key figure behind the success of the

Petrie oversees all aspects of the Kings' basketball operations department, including the coaching and scouting

staffs, team negotiations and player acquisitions. He also serves as the main basketball liaison between the Kings, the NBA

inaugural NBA campaign. In his first season as a professional, he posted Portland team highs in scoring (24.8 ppg), field

Trail Blazers' front office, culminated by a four-year tenure as the team's senior vice president of operations. Petrie and his

wife, Anne-Marie, reside in Sacramento. He has three children: son, Mike, and twin daughters, Anne-Marie and Susanne;

goals made (784) and attempted (1,770), free throws made (463) and attempted (600) and assists (4.8 apg). Following his retirement, Petrie worked in private business and beginning in 1984-85 in various roles within the

Petrie was the first-ever selection of the Portland Trail Blazers in the 1970 NBA Draft (#8 overall), prior to the club's

JOHN THOMAS He is a member of the Board of Directors for the Sacramento Convention & Visitors Bureau, Valley Vision's

Sacramento Kings over the past 15 years.

and the league's 29 other teams.

he also has two arandchildren.

Leadership Council and the Wells Fargo Community Advisory Board (CAB).



GEOFE PETRIE KINGS BASKETBALL OPERATIONS



THE

Hall

1111

111

100

11.1

THE

100

1.00

100

1111

1111

11

1000

TH

.....

100





JOHN RINEHART SR. VICE PRESIDENT, BUSINESS OPERATIONS

Tom Hunt enters his fifth year with Maloof Sports & Entertainment as the Senior Vice President of Strategic Alliances. One of his main responsibilities is building corporate relationships for the company.

Prior to signing on with MS&E, Hunt spent 11 years with Turner Broadcasting in New York and Atlanta, solving client challenges and building strategic alliances with advertising partners for TNT, TBS, Cartoon Network and World Championship Wrestling. He also has previous experience working for the Oakland A's, Miami Dolphins and the World Wrestling Federation.

Hunt earned his bachelor's degree from UC Berkley and a master's degree from Ohio University in sports administration. He and his wife, Kasha, have three girls, Madigan (7), Keely (6) and Ava (4).

John Rinehart enters his ninth season with Maloof Sports & Entertainment and fourth as Senior Vice President, Business Operations. Prior to taking on his current role, Rinehart served as Vice President of Finance for five years. In his role, Rinehart oversees all financial accounting and business operations of the Kings. Monarchs and ARCO Arena, His responsibilities include contract negotiation, player contract compliance and analysis (NBA Tax and Escrow system), financial analysis, financial reporting, budgeting, financing administration, arena programming and services, legal affairs, insurance and tax requirements. Additionally, Rinehart is responsible for the company's human resources, information systems, purchasing, ticket services and box office and relationship marketing departments.

Prior to joining the Kings, Rinehart spent two years as the director of finance for Anaheim Sports, Inc., where he oversaw the finance and accounting functions of the Anaheim Angels (MLB), Anaheim Mighty Ducks (NHL) and Edison International Field of Anaheim. He also spent two seasons as manager of financial reporting for the San Francisco Giants (MLB). Prior to beginning his career in professional sports, Rinehart spent five years with the public accounting firm Price Waterhouse Coopers LLP in San Francisco.

Rinehart graduated with a bachelor's degree in accounting from Villanova University in 1991. He and his wife, Barbara, reside in the Land Park area of downtown Sacramento with their six-year-old daughter, Kaitlyn, and three-year-old dauahter, Meaan.

Craig Amazeen joined the Maloof Sports & Entertainment team in November 2002 to oversee the production and management of all MS&E broadcasting properties. His responsibilities include managing the projection of the Kings and Monarchs brands and images via television, cable and radio. Under his leadership Kings Broadcasting has earned seven Emmy Awards, including the 2005 Emmy for Outstanding Live Broadcast.

Prior to joining MS&E, Amazeen was director of broadcasting for the Arizona Cardinals (NFL) where he oversaw all radio and television properties including two Emmy nominated team shows. His resume also includes a four-year stint as broadcast manager with the Phoenix Coyotes (NHL).

A native of Marlboro, Massachusetts, he graduated from Gettysburg College with a degree in broadcast communications.

Wayne Cooper is in his 31st year in the NBA and just finished his 15th with the Sacramento Kings organization. Cooper has served as the club's Vice President, Basketball Operations since July of 1996. Cooper helps oversee the day-today operation of the Kings' basketball operations department under the direct guidance of President, Basketball Operations Geoff Petrie. In addition to scouting collegiate, professional and international talent, he is in charge of preseason scheduling and overseeing the club's collegiate player data base.

Cooper enjoyed a 14-year playing career in the NBA after being selected by the Golden State Warriors in the second round (#40 overall) of the 1978 NBA Draft. He played collegiately at the University of New Orleans (1974-78). He and his wife, Denise, live in Granite Bay and have three daughters, Lauren, Andrea and Courtney,

WAYNE COOPER VICE PRESIDENT KINGS BASKETBALL OPERATIONS

CRAIG AMAZEEN

VICE PRESIDENT, BROADCAST OPERATIONS &



VICE PRESIDEN

Jeff David is in his third season with Maloof Sports & Entertainment. As Vice President of Strategic Alliances he is responsible for new business growth and directing the strategic alliances business development team, which includes managing the strategic planning and implementation of all corporate partner-related marketing efforts, business plans and co-branded promotional activities in both ARCO Arena and the Sacramento marketplace.

Prior to joining MS&E, Jeff spent two seasons with Major League Soccer's Columbus Crew as the Senior Director of Marketing & Promotions. Prior to the Crew, he spent 10 years within the sport of beach volleyball, overseeing marketing, sales and partner activations for several organizations, including the AVP pro beach volleyball tour.

Jeff's sports business experience also includes sales and marketing for a number of lifestyle sports properties including professional skateboarding and freestyle BMX competitions along with celebrity basketball events and professional athlete JEFF DAVID management. STRATEGIC ALIANCES

A native of Los Angeles, Jeff received his bachelor's degree from Loyola Marymount University and MBA from Pepperdine University.

Mitch Germann is in his second year with Maloof Sports & Entertainment as Vice President of Business

Communications. In that role, Germann oversees MS&E's new media, public relations and community service teams.

Before his stint at the PBA, Germann served as a managing supervisor at Fleishman-Hillard International

Communications, where he was responsible for serving a diverse range of clients including Hallmark, the National Collegiate

Brand Communications, where he oversaw public relations, marketing and community relations.

Prior to working at MS&E, Germann spent two seasons with the Professional Bowlers Association (PBA) as Director of



Germann began his career in the University of Kansas Athletics Department, where he worked in the media relations office for seven seasons. He spent his final four years at KU as the primary media contact for the Jayhawk men's basketball MITCH GERMANN VICE PRESIDEN BUSINESS COMMUNICATIONS team

the annual operating plan.

working in the sports and entertainment industry.

Athletic Association and country music star Clay Walker.

TROY HANSON

KINGS MEDIA RELATIONS

BASKETBALL OPERATIONS

Germann earned his bachelor's degree in political science from the University of Kansas in 1996 and his master's degree in sports administration from Wichita State University in 1998.

Troy Hanson is serving his 17th season in the Kings' basketball operations department. He was promoted to Vice President, Media Relations prior to the 2003-04 season after working since 1998 as the Director, Media Relations. He began with the Kinas organization in 1992 as Assistant Director of Media Relations.

The Kings' media relations department maintains day-to-day contact with the local, national and international media, arranging interviews and producing some of the club's publications. The department also coordinates all player and coach appearances. Hanson's primary day-to-day responsibilities include working with co-owners Joe and Gavin Maloof on various media and entertainment projects.

Prior to joining the Kings, Hanson worked as the sports information director at San Francisco State University (1990-92) and as a media relations intern at the Pac-10 Conference (1989).

The Rockford, Illinois, native earned a communications degree from the University of Arizona (1988), where he worked as a student assistant in the sports information and track and field offices. Hanson and his wife, Annette, reside in Rocklin with their nine-year-old son, Nicholas.

Ruth Hill enters her second season as Vice President of Finance after serving as the Director of Finance for Maloof

Prior to joining Maloof Sports & Entertainment, Hill was the controller for the Utah Jazz/Utah Starzz, She also tauaht accounting at Salt Lake Community College. Hill worked in government, public accounting and for private corporations before

Hill received a bachelor's dearee in accounting followed by an MBA from the University of Utah in May of 2000.

Sports & Entertainment for the previous five seasons. She is responsible for financial accounting, budgeting and forecasting

for the Kings, Monarchs and ARCO Arena. Additionally, Hill assists all departments with financial analysis while maintaining



RUTH HILL VICE PRSIDENT, FINANCE

MS&E STAFF



1111

.....

LCI.

100

100

1111

1111

100

TH

.....

100





DONNA RUIZ HUMAN RESOURCES



KATHLEEN FOLEY SR. DIRECTOR MONARCHS TICKET SALES AND SERVICE



PHILIP MACDOUGALL SR. DIRECTOR, PREMIUM SALES AND SERVICES

Susan Ross enters her ninth season with Maloof Sports & Entertainment, and first season as Vice President of Retail Sales. She is responsible for overseeing the food & beverage and merchandise operations, and company wide purchasing.

Prior to joining the organization, Ross enjoyed a five-year career as the Purchasing Director for Williams-Sonoma, Inc. in San Francisco. She also serves on the Board of Directors for the Sacramento Area Tennis Association.

Ross, who graduated with a bachelor's degree in purchasing management from Miami University of Ohio, resides in Roseville with her husband.

Entering her ninth season leading the Maloof Sports & Entertainment's human resources team, Donna Ruiz's chief responsibility is to ensure that all human resources related strategic objectives are met. Her daily duties include overseeing leadership development, recruiting, employee relations, performance consulting, safety, compensation and benefits administration, legal compliance and training.

Ruiz has more than 25 years of human resource management experience and is certified as a senior professional in human resources with the Society for Human Resource Management (SPHR).

A graduate of Sacramento State University with a bachelor's degree in organizational communications, Ruiz and her husband, Tom, have two grown children, Marianne and Michael.

Kathleen Foley begins her sixth season as senior director of Monarchs ticket sales and service with Maloof Sports & Entertainment. Previously, she was responsible for leading the season ticket and group ticket sales teams efforts to sell season tickets, game plans and group tickets for the Kings, Monarchs and ARCO Arena events.

Prior to joining MS&E, Foley, who has over 20 years of sales and sales management experience, served as vice president of corporate accounts for MEDIQ/PRN. She also spent one season selling luxury suites for the Oakland Raiders in addition to working for an HR consulting firm.

A lifelong Red Sox fan as a result of being a native of Cape Cod, Mass., Foley earned a bachelor's degree in sports administration and communications from California State University. Chico.

Philip MacDougall is beginning his second season in his new role as senior director of premium sales and service and fifth season overall with Maloof Sports & Entertainment. His team is responsible for all premium sales and servicing for the Kings and all ARCO Arena events. Premium seating includes private suites, box seats and Kings Row Season Ticket Holders. MacDougall is responsible for developing unique VIP experiences and excellent customer service.

Prior to joining MS&E, MacDougall worked in the electronics industry as a director of corporate marketing and inside sales. MacDougall has over 18 years of marketing and sales experience.

MacDougall, who has a bachelor's degree, attended Richmond University in London and Bridgewater State College. He lives with his wife, Sheri and three children, Corey, Ashley and Phil Jr. in El Dorado Hills.



DEVON SHEA

SR. DIRECTOR, ARENA OPERATIONS

Devon Shea begins his sixth season as Senior Director of Operations for Maloof Sports & Entertainment. He is responsible for overseeing day-to-day operations of ARCO Arena, including the event coordinating, engineering, utility, changeover, janitorial and landscaping departments.

Before his assignment with MS&E, Shea spent three years working as the Director of Operations at Mellon Arena, home to the NHL's Pittsburgh Penguins where he was responsible for the oversight of the front and back of house staffs.

Prior to his tenure in Pittsburgh. Shea worked as an event manager at Alltel Stadium, home to the NFL's Jacksonville Jaguars. In addition, he held an event manager position at neighboring Veterans Memorial Coliseum in Jacksonville.

Shea grew up in Sacramento, graduating from El Camino High School. He continued on to receive a bachelor's degree in cognitive science from UC San Diego, followed by a master's in sport administration and facility management from Ohio University. Devon lives with his wife, Mia, and their two-year-old son, Caleb.

Heather Vaughan begins her second season as Senior Director of Marketing and Creative services after serving as

Prior to joining the organization, Vaughan worked for several advertising agencies in the Los Angeles area on accounts

the organization's Director of Creative Services the previous seven seasons. She is responsible for managing, branding and

A San Diego native, Vaughan graduated from California State University, Chico, with a bachelor's degree in

communication design. She earned a master's degree in communications from California State University, Fullerton. Vaughan

producing all of the creative materials for the Kings, Monarchs and ARCO Arena.

resides in Lincoln with her husband, five-year-old daughter and two-year-old son.

such as Caesars Palace, Disney, DreamWorks SKG, Kenwood and Taco Bell.



HEATHER VAUGHAN SR. DIRECTO MARKETING AND CREATIVE SERVICES



Kim Conte begins her eighth season in the food and beverage department with Maloof Sports & Entertainment and fourth as the Director of Premium Dining. Her responsibilities include food and beverage service for corporate suites, in-seat service for courtside and box seating, private party catering and the Skyline Restaurant.

Prior to joining MS&E, Conte worked for 11 years with a contract food service company, FanFare Enterprises, at locations throughout California, such as Sears Point Raceway, the Oakland Convention Center and the Orange County Fair. She served as the general manager of the food and beverage operations at the California Exposition and State Fair during her final four years with the company.



Monarchs and ARCO Arena.

(10).

Sacramento

A native of Chico, Calif., Conte, who majored in liberal studies at California State University, Chico, resides in the Natomas area of Sacramento.

Kyle Eichman enters his second season with Maloof Sports & Entertainment as Director of Relationship Marketing. His responsibilities include the development and implementation of the customer relationship marketing plan for the Kings,

Eichman has over 12 years of experience in positions ranging from finance and accounting to operations and

marketing, working for such companies as Pinnacle Entertainment, Harrah's Entertainment, Mirage Resorts and the Venetian

A graduate of Colorado State University, Eichman and his wife, Monica, have two daughters: Taylor (12) and Hunter

Resort Hotel Casino. He most recently served as Corporate Director of Strategic Marketing for Pinnacle Entertainment, Inc.



KYLE EICHMAN DIRECTOR, RELATIONSHIP MARKETING



Gary Gainey enters his seventh season as Maloof Sports & Entertainment's executive chef. He is responsible for overseeing the culinary event team for all arena events, which includes motivating, training and quality control. The various duties of Gainey's staff, under his leadership, include creating menus, preparing food for the Skyline Restaurant, VIP Room, Maloof Team Café, Media Room, In-Seat Services, Premium Suites, specialty concession areas and all catered parties, Prior to joining Maloof Sports & Entertainment, Gainey, who has over 20 years of culinary experience under his belt

was the executive sous chef/restaurant manager for the Hyatt Regency Corporation, where he worked for 16 years. The native of St. Louis has worked for six different hotels in four states and is an active member of the American Culinary Federation (ACF) as well as the Association of African American Chefs (AAAC). He and his wife, Laura, reside in

GARY GAINEY





1011

200

1995

1000

100

TH.

.....

100









COMMUNITY SERVICE

Sheli Gottlieb begins her ninth season as the Kings' Director, Basketball Operations after working the previous five years as the Executive Assistant to Geoff Petrie (Kings President, Basketball Operations).

Gottlieb oversees the basketball department's daily operations and is the point person when the team is traveling. Gottlieb is the NBA contact for all notifications of contract signings and compliance of league deadlines and regulations. In addition, she administers the players' insurance.

Gottlieb has worked most of her professional career in sports, beginning in 1991 as a finance assistant with the Oakland Athletics. She graduated with an organizational communications degree from Sacramento State University in 1990. Gottlieb and her husband, Brett, reside in Roseville with her three children, 12-year-old son, Hayden, 10-year-old daughter, Reagen, and newborn daughter, Gemma,

Ivette Gonzalez begins her first season as the Director of Community Service and fifth season overall in the Community Service department at Maloof Sports & Entertainment. She is responsible for the organization's community service outreach and projects.

Gonzalez began her career at MS&E in 2004 as Community Service/Public Relations Assistant and was promoted in 2005 to Community Service Coordinator and in 2007 to Community Service Programs Manager. Gonzalez' recent responsibilities include managing all external community service events, managing the Kings Women's Organization and serving as the organization's Spanish-language spokesperson.

Prior to joining Maloof Sports & Entertainment, Gonzalez spent two years in public relations and marketing for FOXSports.com in Los Angeles.

Gonzalez received her bachelor's degree in communication studies and Spanish from Loyola Marymount University.

Stephanie Henderson completed her first season as Director of Season Ticket Services for Maloof Sports & Entertainment. She is responsible for servicing the daily needs of Kings season ticket holders as they relate to Kings, Monarchs and ARCO Arena events. Henderson also oversees the reception and welcome centers.

Henderson comes to Maloof Sports & Entertainment with over 10 years of sales and marketing experience, having most recently worked in sales for Weverhaeuser for five years. Prior to that, Henderson spent five years with AEG at STAPLES Center in Los Angeles where she worked in sales and fan development for the LA Kings for three years and spent the other two years in premium seating.

A native of Sunbury, Pennsylvania, Henderson, who is a certified Pilates instructor, attended college in Southern California. She currently resides in Sacramento.

Jason Hill enters his second season as Director of Merchandise for Maloof Sports & Entertainment. He is responsible for servicing all aspects of the Sacramento Team Store as it relates to Kings, Monarchs, ARCO Arena events and Online Merchandise.

Hill comes to Maloof Sports & Entertainment with 10 years of merchandise sales and store management having worked in merchandise sales for the University of Texas, University of Oklahoma, University of Nebraska and The Ohio State University.

A native of Columbus, Ohio, Hill resides in North Natomas with his wife Heather and daughter Olivia.

Susan Laudi begins her third season as Director of Guest Services after having worked the previous 10 years as the Director of Event Services. From 2003 to 2006, she held a dual role of Director of Event Services and Director of Parking for Maloof Sports & Entertainment. Having worked in the organization for over 18 years, Laudi is responsible for supervising the event staff for all ARCO Arena events which includes the ushers, ticket takers, medical team, ambassadors and elevator operators. Laudi is also responsible for customer service and Mission, Vision, Values training for event staff.

Prior to joining the organization, Laudi's experience ranged from working in after school programs with children to assisting in a real estate office.

Laudi received her bachelor's degree in liberal arts from Sacramento State University. She resides in Sacramento with her husband, Mike. They have four children, Brandi, Zachary, Hannah and Eli.

SUSAN LAUDI

DIRECTOR, GUEST SERVICES

JASON HILL DIRECTOR



LAFAYETTE "FAT" LEVER

KINGS PLAYER DEVELOPMEN

Lafayette Lever enters his second season with the Kings as Director of Player Development after years of being involved with NBA-based programs such as NBA Cares and Legends of Basketball.

As the team's player development director, Lever is responsible for helping younger players with the transition from college to the NBA. As part of his duties, Lever helps coordinate with NBA representatives of the Rookie Transition Program (RTP) in which a team's draft selections travel to New York to help acclimate them to the league. Lever also works on the Kings' broadcast team as a studio co-host.

An 11-year NBA veteran, Lever, who was originally selected by the Portland Trail Blazers in the first round of the 1982 NBA Draft (11th overall) out of Arizona State, was considered one of the league's best point guards in the late 80's while playing for the Deriver Nuggets. His last three NBA seasons were spent playing for the Dallas Mavericks (1990-92 and 1993-94). He played in two NBA All-Star Games (1988 and 1990) and was selected to the All-NBA Second Team in 1987 and All-Defensive Second Team in 1988.



DARRIN MAY,

KINGS MEDIA RELATIONS/ BASKETBALL OPERATIONS Darrin May enters his sixth season as Executive Director, Media Relations/Basketball Operations for the Kings after spending the previous three years as the department's assistant director. In his role as a liaison between the media, players and team, he is responsible for assisting Kings Vice President, Media Relations Troy Hanson in all phases of the department, which includes maintaining daily contact with the local, national and international media, arranging interviews and acting as the team's primary point-person to the media at both Kings' games and practices.

May spent 10 years in the Atlanta Hawks' media relations department in a similar capacity prior to joining the Kings. A 1989 graduate from Sacramento State University with a bachelor's degree in communications, May, a Santa Rosa native, gained valuable experience as an intern in the Kings' public relations department during his senior year. He also worked in the Sacramento State sports information department for one year.



Joe Nolan begins his ninth year as Director of Kings Facility Operations/Team Security. He is responsible for all security dealings with the Kings, both at home and on the road. Additionally, Nolan is responsible for the day-to-day operations of the Kings/Monarchs Training Facility and gameday operations for ARCO Arena.

Prior to assuming his current post with the Kings' basketball operations department, Nolan spent four years as ARCO Arena's Director of Arena Operations where his duties included overseeing the engineering, utility, changeover, janitorial and landscaping departments.

A native of Fairfield, Calif., Nolan graduated from Portland State University in 1989 with a degree in administration of justice. He was a member of PSU's 1987 NCAA Division II championship runner-up football team. Nolan resides in the Natomas area with wife Kelsey and daughters Madison and Courtney.



JOE NOLAN

Jack Peirson enters his 10th season as Director of Security after joining the organization in January 2000. He is responsible for managing ARCO Arena's security department. Peirson is also the security contact person with the NBA and WNBA league offices in New York.

Before joining Maloof Sports & Entertainment, Peirson served for over 20 years in a variety of management positions at the Great Western Forum in Inglewood, Calif. Most recently, he was the Director of Guest Services for the Forum.

Peirson graduated from Shippensburg University in 1978 with a degree in journalism and is a native of Phoenixville,

Pa. He resides in Sacramento with his wife, Pamela, and their two sons, Daniel (16) and Matthew (14).

JACK PEIRSON DIRECTOR



II.

111

THE .

11.1

THE .

Ici

1111

THE R

211

.....

1000



JERRY REYNOLDS DIRECTOR, PLAYER PERSONNEL

DIRECTOR, GROUP SALES

20

KIRK RHINEHART DIRECTOR, EVENT DEVELOPMENT AND



Bobby Phillips is in his seventh season with Maloof Sports & Entertainment. As Director of Group Sales he is responsible for renewing, servicing and generating new business for Kings and Monarchs along with select ARCO Arena events

Throughout his tenure at Maloof Sports & Entertainment he has served in several roles including Group Sales Manager, Group Sales Account Manager and Season Ticket Service Account Executive.

Formally a professional basketball player, he spent time playing in Europe and is originally from North Carolina. A graduate of Western Carolina University, Phillips holds a bachelor's degree in communication.

In his 23rd season with the Kings organization, Jerry Reynolds serves as the club's Director, Player Personnel. He was named to the position in July 1994 after serving two seasons as the team's General Manager. Reynolds is responsible for keeping abreast of both the professional and collegiate talent pools available to the Kings, while also helping to oversee the club's scouting efforts.

Reynolds, who wears many hats within the organization, retired from his post as the general manager of the Sacramento Monarchs following the 2003 season. In his seven seasons as the team's general manager, the Monarchs qualified for the WNBA playoffs on four occasions. Reynolds was a member of the USA Basketball Women's Senior National Team Committee for 2001-04, where he helped select the USA Senior National Teams and the corresponding coaching staffs. He is also a member of the Kings Broadcasting Network talent team, working as a color analyst for all the organization's televised contests.

A native of French Lick, Indiana, and a graduate of Oakland City College (Indiana), Reynolds received his master's degree in physical education from Indiana State University in 1970. Reynolds and his wife, Dodie, reside in Roseville and have a daughter, Danielle, a graduate of Santa Monica College, and a son, Jay, a 1992 graduate of California State University, Sacramento.

Entering his sixth season as Director, Event Development and Marketing, Kirk Rhinehart is responsible for developing marketing and promotional strategies for events at ARCO Arena and the development of new events. He is also responsible for media placement for ARCO Arena events and marketing implementation for the Kings and Monarchs.

Before joining Maloof Sports & Entertainment, Rhinehart spent seven seasons with the Houston Rockets, Houston Comets and Houston ThunderBears of the Arena Football League as manager of events and promotions.

A native of Virginia, Rhinehart received his bachelor's degree in business administration from the University of Kentucky where he also lettered in soccer.

Entering his tenth season with Maloof Sports & Entertainment, Jeff Risley is responsible for coordinating and overseeing all ticket operations (season and group) for the Kings and Monarchs in his role as Director of Ticket Services.

Having been in the sports ticket services business for over 21 years, Risley served as the ticket manager for the Los Angeles Clippers for five years before signing on with MS&E. Prior to that, he was the assistant ticket manager for the San Diego Chargers (NFL) for two seasons and was the ticket manager for the San Diego Sockers (professional indoor soccer) for five years.

Risley, a San Diego native, earned a bachelor's of science degree in marketing from Humboldt State University. He resides in El Dorado Hills with his wife, Kari, daughters, Jordan (14), Josie Frances (12), Ally (10), Lilly (6) and the family dog "Choncho" (2).

JEFF RISLEY DIRECTOR, TICKET SERVICES



Steve Schmidt enters his ninth season as the Director of Systems Maintenance, Development and Research of Basketball Operations. He is responsible for overseeing operational and technology issues at the Kings Practice Facility, including the computer network, phone, audio-visual and security systems. Additionally, Schmidt performs other projects for Kings President of Basketball Operations Geoff Petrie, such as salary cap analysis and special team-related database programs.

Prior to joining the Kings' basketball operations department. Schmidt spent 10 seasons as a member of the Kings' management team. As the club's vice president of finance, he oversaw all financial and accounting operations, while also managing the company's computer network system. His previous work experience includes time spent as an audit manager with Ernst & Young, an international public accounting firm.

STEVE SCHMIDT DIRECTOR SYSTEMS MAINTAINANCE DEVEL OPMENT & RESEARCH OF BASKETBALL OPERATINS

Schmidt and his wife, Merrie, live in Granite Bay. They have three children, John, Gretchen and Danny and a granddaughter, Madeleine.



Matt Smith enters his second season as Director of Kings Ticket Sales for Maloof Sports & Entertainment. His duties include overseeing the day-to-day responsibilities of the Kings ticket sales account executives.

Prior to joining Maloof Sports & Entertainment, he spent five years working with Kroenke Sports Enterprises where he was Director of Ticket Sales and Service, overseeing the day-to-day ticket sales and service responsibilities for the Colorado Mammoth Indoor Lacrosse Organization. Smith spent his previous years in sales with the Denver Nuggets, Colorado Avalanche and the Colorado Rapids.

Originally from Logan, Utah, Smith earned a bachelor's degree in communications with an emphasis in public relations from Utah State University. He resides in Roseville with his wife, Michelle, six-year-old daughter, Daphne, and three-year-old son, Cole.



SCOTTY STIRLING

KINGS SCOUTING

MATT SMITH

Having worked in the Kings organization for the past 22 years, Scotty Stirling is in his 20th season as the club's Director of Scouting. In his current role, Stirling is responsible for coordinating the club's collegiate scouting efforts Prior to joining the Kings. Stirling served as Vice President and General Manager of the New York Knicks from January

1986 through May 1987. For three seasons (1982-85) he held the position of Vice President of Operations with the NBA where he supervised referees, administered rule implementation, supervised game scheduling and headed the league's collegiate scouting service.

From 1976 through 1982, Stirling was the assistant to the president of the Golden State Warriors, responsible for the club's day-to-day operation and player personnel decisions. He also was the general manager of the Oakland Oaks of the American Basketball Association when the team won the 1968 ABA title.

Stirling's pro sports experience included five seasons with the Oakland Raiders of the National Football League, first as the club's assistant general manager, then as the general manager, working closely with current Raiders owner Al Davis. In his final year with the club, the Raiders won the AFL Championship and met Green Bay in Super Bowl II.

A graduate of the University of San Francisco, Stirling earned a master's degree from Adelphi University. Stirling resides in Newark, Calif., with his wife, Pam.

Roger Toy begins his 21st year as a food and beverage director. Toy is responsible for overseeing the operations,

Toy joined the ARCO Arena organization when the Kings first came to Sacramento in 1985 and was instrumental in

With over 26 years of experience in the food service business, Toy's career began upon his graduation from the

accounting and development of ARCO Arena's concessions, beverage and warehouse divisions.

University of California, Davis in 1979, where he earned a dearee in natural resources.

the design and set-up of the food service operation in the original ARCO Arena as well as the current facility.



ROGER TOY CONCESSIONS







111

11 1

111

1 CI

THE P

THE .

111

111

1 STATE

1000

THE

1000

MATINA KOLOKOTRONIS

Tom Vannucci enters his second season as Creative Director of Event Presentation for Maloof Sports & Entertainment. He is responsible for overseeing all aspects of the pregame, halftime and postgame entertainment

Vannucci's background in the entertainment industry is supported by 25 years of varied experience such as choreographing, directing, writing and subsequently creative conceptualizing at the professional level, including film, television and themed entertainment areas.

Vannucci has created and produced events for Dubai Holdinas. Paramount. Fox Broadcastina. The Walt Disney Company, Warner Bros., Twentieth Century Fox, Universal Studios, MGM, Comedy Central, Buena Vista Home Video, The Dollywood Co., Knott's Berry Farm, Princess Cruise Lines, Renaissance Entertainment and Thinkwell Design & Production to name a few. Vannucci has collaborated and/or directed high profile celebrities such as Jennifer Aniston, Eric McCormick, John Landis, John Ritter, Ray Ramono, Elizabeth Taylor, Barry Manilow, Dolly Parton, Judith Light, Wayne Gretzkey and Elvira.

Vannucci's directorial, conceptual and choreographic theatricality has garnished him awards for "Mystic Rhythms"-Tokyo Disney Seas, "Jesus Christ Superstar"-Performance Riverside and most recently "Jurassic Park Institute Tour" for Thinkwell Design and Production.

Matina Kolokotronis beains her 12th year as an independent leaal consultant and advisor to Maloof Sports & Entertainment. She brings her strong background in sports and government law and community affairs and her expertise in contract negotiations. Kolokotronis previously served as Foundation Director for MS&E for six years, overseeing the strategic development and fund raising activities of the Maloofs & You Foundation. She also has served as a consultant for the Group Seven Vlade Divac Children's Foundation and Governor Gray Davis Committee.

Prior to her independent consulting, Kolokotronis was an associate with Miller, Owen & Trost and practiced contract and sports law. Clients included the Sacramento Kings and various National Basketball Association players. She was also previously an associate with Carpenter, Snodgrass & Associates and practiced in legislative representation for businesses, governmental agencies and individuals.

Kolokotronis has a bachelor of arts in English from Loyola University and obtained her law degree from McGeorge Law School at the University of Pacific where she currently teaches Sports Law as an adjunct faculty member.



JENNIFER AAKER

INSIDE SALES REPRESENTATIVE

KHRISTINE ANDROY

VAULT MANAGER

RAJ BATHEJA

CORPORATE SALES MANAGERS

TARA BUIZOMI

MANAGER, EVENT SERVICES

ANTOINETTE CLAY

ALEX DINDAY SEASON TICKET SALES ACCOUNT EXECUTIVE



SHAREEF

ABDUR-RAHIM

KINGS ASSISTANT COACH

-

ASH ANUNSEN MANAGER, INSIDE SALES

SHARON BENITEZ

SECURITY COORDINATOR

CAPPIE CAMMACK

ASSISTANT MANAGER BOX OFFICE

KACI ALEXANDER

SENIOR PARTNER BUSINESS MANAGER

LYNN APARICIO JUNIOR ACCOUNTANT

LILLI BEWLEY

SEASON TICKET SERVICES EXECUTIVE

-

IAY CAPPENTER

AUDIO VIDEO TECHNICIAN

--

CHARLES ALLISON PRODUCTION DESIGNER

DARRYL ARATA

MANAGER, BASKETBALL INFORMATION

40.

DEVIN BLANKENSHIP

MANAGER, MEDIA RELATIONS/WEB CONTENT

-

ADAM CASARES

SEASON TICKET SERVICES EXECUTIVE

10.

ROGER CRNKOVIC

RELATIONSHIP MARKETING COORDINATOR

NICK ALLRED SEASON TICKET SALES ACCOUNT EXECUTIVE

0.7

JOANN BAGON

ADMINISTRATIVE ASSISTANT TO SENIOR VP,

Q. 10

DA.

MAURICE BRAZELTON PRODUCTION MANAGER

CASEY CATLETT

MANAGER, CREATIV SERVICES

JOHN DEGRACE

MANAGER, ARENA OPERATIONS

BUSINESS OPERATIONS



ANTHONY BARTOLINO

NETWORK ADMINISTRATOR

AF

LAUREN BROOKS

MONARCHS SEASON TICKET SALES AND SERVICES ACCOUNT EXECUTIVE

CHRIS CLARK

MEDIA RELATIONS COORDINATOR

A 16

CHRIS DENIZ

SEASON TICKET SALES ACCOUNT EXECUTIVE



....

111

Ш -

Ici

1000

THE

111

1111

11

181

111

1 7

ALC: NO.

INC

C I

C I

с.



KATIE FLANIGAN

MONARCHS SENIOR GROUP SALES ACCOUNT

MANAGER

MS&E STAFF







TRACI GEMMELI ALMA GODINES ASSISTANT MANAGER PREMIUM DINING

SENIOR MANAGER, BROADCAST OPERATIONS



GERALDINE GUZMAN

MANAGER,

ACCOUNTING

GUEST INFORMATION SPECIALIST

EAN JONES SENIOR SEASON TICKET SALES ACCOUNT EXECUTIVE















JODI HAAS

CORPORATE SALES MANAGER

2

TORIBIO FLORES

SOUS CHEF





CHRIS FOGARTY

CHIEF ENGINEER

JOSHUA GOLDEN

MERCHANDISE SUPERVISOR

LYNN FRANKLIN

ADMINISTRATIVE ASSISTANT, VP BUSINESS

COMMUNICATIONS AND VP, MARKETING AND MONARCHS BUSINESS

OPERATIONS

JENNIFER GRANATELLI

STRATEGIC ALLIANCES ACCOUNT EXECUTIVE

10





BETH GELENDER

INSIDE SALES REPRESENTATIVE

100

CHARLES GUNN

RECRUITING COORDINATOR



LISA HERRINGTON PARTNER BUSINESS MANAGER







KIMBERLY KELLEY

ACCOUNTS PAYABLE

JOHN HORNSBY

STEPHANIE HOWELLS TEAM STORE SUPERVISOR MANAGER, CONCESSIONS



PREMIUM SERVICE EXECUTIVE



SEAN DOCKRY

EVENT MANAGER

NICK COOPER

SENIOR SEASON TICKET SALES ACCOUNT

EXECUTIVE





LARYSSA DOTSON

COORDINATOR

PARTNER BUS

CHRISTOPHE CORNET EXECUTIVE CHEF TO THE MALOOFS









KEITHA ENEA

SEASON TICKET SALES ACCOUNT EXECUTIVE











ANALISE LANGFORD ADMINISTRATIVE ASSISTANT TO SENIOR DIRECTOR OF ARENA OPERATIONS

STEVEN LEANDRES SEASON TICKET SERVICES EXECUTIVE

ARIKA LEE ADMINISTRATIVE ASSISTANT TO THE VP, ARENA PROGRAMMING

LANAIA LEWIS GUEST INFORMATION SPECIALIST







JESSICA LANG



LAURA HOLLIS

NEW MEDIA COORDINATOR

ROBERT KINGSTON

MANAGER, SEASON TICKET SERVICES





MONA KLOTZ EXECUTIVE ASSISTANT TO THE OWNERS



JOHN KRIVACIC

TICKET SERVICES ADMINISTRATOR



28



29



IN JA HALCOMB EXECUTIVE ASSISTANT TO THE PRESIDENT

-

-









SCOTT FRESHOUR

STAGE MANAGER

-

LES GROSCUP EVENT MANAGER















NANCY MAHONEY MANAGER, HUMAN RESOURCES

JAMES MORRIS

MONARCHS GROU

SALES ACCOUNT

JENNIFER NORRIS

EXECUTIVE

SEASON TICKET SERVICES



ED MININGER KINGS SENIOR GROUP SALES ACCOUNT MANAGER





NICOLE NELSON

SENIOR SEASON TICKET

SERVICES EXECUTIVE

NINA PADILLA

DELACRUZ

HUMAN RESOURCES ASSISTANT

DAN PONZIO

MANAGER, COMMISSARY, WAREHOUSE

CARLY MONTOYA NEW MEDIA MANAGER

MICHELLE MITCHELL SENIOR PARTNER BUSINESS MANAGER

ANN NAVARRO

ADMINISTRATIV

ASSISTANT TO THE VP, TICKET SALES

STEPHANIE OLIVER

MERCHANDISE ANALYST



JAIME MORSE MILLS MANAGER, BUSINESS

COMMUNICATIONS

ROBIN NORTHEY

MANAGER, CATERING

MICHAEL PEYTON

SEASON TICKET SERVICES EXECUTIVE





BENNY PARLAN

SEASON TICKET SALES ACCOUNT EXECUTIVE

TODD PURVES

KINGS VIDEO COORDINATOR

AARON MORALES KINGS SENIOR GROUP SALES ACCOUNT MANAGER





KEN NIWA NEW MEDIA REPORTER MANAGER

RELATION SHIP MARKETING

DESIREE PAXTON

SENIOR SEASON TICKET SERVICES EXECUTIVE

100

DEREK RAPHAEL GROUP SALES ACCOUNT MANAGER

CHRIS MORALES PARTNER BUSINESS MANAGER



INC

-

111

1111

111

1000

100

1111

1 21

111



с і

с.

Ε.

Π.







MANAGER, TICKET SALES AND SERVICES CAMPAIGNS

TONY WHITEFORD

SENIOR MANAGER, BOX OFFICE

EDWIN ZYGMUNT INSIDE SALES REPRESENTATIVE

- TIFFANY VALDEZ

SUITE CONCIERGE MANAGER





RICK BROWN - PREMIUM SEATING MANAGER

ERIKA HAMPTON - MONARCHS SEASON TICKET

ANTHONY HOLMAN - CORPORATE SALES MANAGER

MICHAEL RAMOS - GROUP SALES ACCOUNT MANAGER IASON LEVIEN - KINGS TEAM GENERAL COUNSEL ASSISTANT GENERAL MANAGER

TODD MAROLDO - SPECIAL APPEARANCES COORDINATOR/MASCOT

SALES AND SERVICES ACCOUNT EXECUTIVE

DON HYDE - ASSISTANT CHIEF ENGINEER

MICHAEL TREADWELL - NIGHT MANAGER

BRIAN CHIESA - LIGHTING DIRECTOR BUTCH DESIN - ENGINEER GARY ELIAS-BURG - ENGINEER

PARTNER BUSINESS MANAGER

NOT PICTURED

STEVE BARKER - ENGINEER

MIKE ROGERS - ENGINEER

DEWEY SANTOS - ENGINEER







ANTHONIA WITT MANAGER, JANITORIAL

STEPHANIE WONG SPECIAL EVENTS MANAGER

MONTY TEAM MASCOT

Willi

91



MIKE PETRIE

KINGS REGIONAL SCOUT





MELISSA RICHARDS

PURCHASING

STEVEN ROSE

ASSOCIATE PRODUCER



LEE ROBERTS

PREMIUM SEATING MANAGER

ANDY RYGG

SEASON TICKET SALES ACCOUNT EXECUTIVE

ROBERT PIMENTA KINGS EQUIPMENT MANGER

SHAWNTE ROBINSON SEASON TICKET SERVICES PAYROLL ADMINISTRATOR EXECUTIVE



JENNIFER SANTICH

SACRAMENTO KINGS DANCE TEAM MANAGER





DHON SANTOS

CREATIVE SERVICES COORDINATOR

ALMA RODRIGUEZ

DANIEL SHAPIRO

KINGS STRENGTH AND CONDITIONING COACH





KEVIN SHERRETS BROADCAST MANAGER/ PRODUCER MS&E RADIO NETWORK





HART .

ALC: NOT THE OWNER OF









PETE YOUNGMAN HEAD ATHLETIC TRAINER





TRACI WESTMORELAND

BUSINESS DEVELOPMENT MANAGER



30

31



ALEX SIGUA

BUSINESS COMMUNICATIONS

COORDINATOR

3 1



DAYNA SIMONDI

EXECUTIVE COORDINATOR OF BASKETBALL

OPERATIONS/PLAYER

APPEARANCES

PHIL STOAKLEY RECEIVING COORDINATOR



MINDY SLAUGHTER

TICKET SALES AND SERVICES CAMPAIGN

COORDINATOR

MELANIE STOCKING

ADMINISTRATIVE ASSISTANT TO THE GENERAL MANAGER



DAN SPACKMAN

MUSIC DIRECTOR



TRACY SPIKER

MANAGER, SHIPPING AND RECEIVING

KEN THOMAS NETWORK ADMINISTRATOR

CHRYSTAL STARLING INSIDE SALES REPRESENTATIVE SEAN STERNER GROUP SALES ACCOUNT MANAGER

MS&E STAFF

KIM SIEBERT

MONARCHS SEASON TICKET SALES AND

SERVICES ACCOUNT

EXECUTIVE

KYLE TRINOSKY

KINGS EXECUTIVE COORDINATOR OF COACHING & SCOUTING SERVICES

BRANDON VAN DYCK JUNIOR ACCOUNT EXECUTIVE

CHRISTINA VASQUEZ TICKET SERVICES MANAGER

HAKEEM SYLVER MANAGER OF PLAYER SERVICES

LYNDSI WEICHERT



















TAMMY WISTERMAN PAYROLL ADMINISTRATOR


ALL LOWER LEVEL TICKETS ARE JUST \$10!

1

.

Ci





CHAREL ALLEN

#12



Position: Guard Height: 5-11 Weight: 135

WINBA
TRANSACTIONS
2008
WNBA SEASON
NATIONAL TEAM
EXPERIENCE
EXI ENTERGE
INTERNATIONAL
EXPERIENCE
EAFERIENCE
COLLECE

MAND A

Birthdate: 7/23/86 High School: Monessen College: Notre Dame '08 Experience: 2nd WNBA Season How Acquired: Selected in the third round (43rd overall) of the 2008 WNBA Draft

4/9/08: Selected in the third round (43th overall) of the 2008 WNBA Draft.

Averaged 2.7 ppg (.438 FG%, .333 3FG%, .000 FT%), 1.0 rpg, 0.5 apg, 0.2 spg, 0.0 bpg, and 6.5 mpg in 6 games played... Season-highs: points – 6 (at San Antonio, 9/13); rebounds – 1 (at San Antonio, 9/13); assists – n/a; steals – 1 (at San Antonio, 9/13); blocks - n/a... PLAYOFFS: Played in three minutes during two games of the 2008 WNBA Playoffs.

One of 14 finalists for the 2007 USA Basketball U21 World Championships Team.

Played for Ceyhan Belediye in Adana, Turkey, during the 2008-09 off-season... Helped her team reach the Turkey league playoffs and finish the season with an overall record of 9-13 by tallying 184 points (8.8 ppg), 92 rebounds (4.4 rpg), 23 assists (1.1 apg), 20 steals (1.0 spg) and six blocks (0.3 bpg) in 492 minutes (23.4 mpg)...Recorded a double-double on Nov. 23 against Monarchs teammate Laura Harper's Besiktas Cola Turka, posting a season-high 27 points and a season-high 12 rebounds.

Finished her career at Notre Dame as the first women's basketball player in school history to record 1,500 points, 500 rebounds, COLLEGE 200 assists and 200 steals...Ranks eighth all-time with 1,566 career points...2007-08: Associated Press All-America Honorable Mention and First Team All-BIG EAST honoree...Started all 34 aames and ranked 11th in the BIG EAST in scoring (15.1 ppg). fourth in free throw percentage (.815) and 13th in steals (1.85)...Recorded two double-doubles and scored in double figures 30 times...2006-07: WCBA All-America Honorable Mention and First Team All-BIG EAST...Started all 32 games...Averaged team-highs of 17.0 points (seventh - BIG EAST) and 6.2 rebounds per game, with 2.0 steals per game (tie-seventh - BIG EAST) and .838 free throw percentage (fourth - BIG EAST)...BIG EAST Player of the Week, twice (2/12 and 2/22)...2005-06: Appeared in all 30 games...Averaged 8.5 points and 4.3 rebounds per game, ranking fourth on team in scoring and third in rebounding for second year in a row... 2004-05: BIG EAST All-Freshman Team... Ranked fourth on team in scoring and third in rebounding... BIG EAST Freshman of the Week (2/7)...Suffered season-ending left knee injury (torn ACL) in NCAA second-round loss vs. Arizona State.



1111

1111

5111

THE R.

1000

111

MONARCHS PLAYERS

Daughter of Rotina and Lee Johnson...Oldest of four children...Fourth Pennsylvania native to play for Notre Dame...Enrolled in College of Arts and Letters as double major in sociology and computer applications... Averaged 26.1 points, 10.5 rebounds, 5.0 assists and 6.4 steals per game with .351 three-point field goal percentage during outstanding prep career... Two-time Associated Press Pennsylvania Class A Player of the Year (2003, 2004)...Three-time Associated Press First-Team All-State selection (2002, 2003, 2004) ... Four-time Street & Smith's Honorable Mention All-American (2001, 2002, 2003, 2004) ... Two-time Pittsburgh Post-Gazette and Pittsburgh Tribune-Review Class A Player of the Year (2003, 2004)...Two-time Valley Independent Mid-Mon Valley Player of the Year (2003, 2004)...Second-highest scorer in Western Pennsylvania Interscholastic Athletic League (WPIAL) history and fifth-highest scorer in state annals with 3,110 points...One of eight players in Pennsylvania high school history with 3,000 career points...Rated No. 27 in nation by Blue Star Index.

WNBA REGULAR SEASON STATISTICS

								ullus-											
SEASO	I TEAM	G	MIN	FGM	FGA	PCT	FTM	FTA	PCT	OFF	DEF	TOT	AST	PF	DQ	STL	BLK	PTS	AVG
2008	Sacramento	6	39	7	16	.438	0	0	.000	2	4	6	3	5	0	1	0	16	2.7
Totals		6	39	7	16	.438	0	0	.000	2	4	6	3	5	0	1	0	16	2.7
Three-P	pint Field Goa	ls: 2	008: 2-	6 (.333	3); Tot	als: 2-6 ((.333)												

WNBA REGULAR SEASON CAREER-HIGHS

POINTS	6, twice	FTA	n/a
MIN	10 at San Antonio, 9/13/08	OFF. REB.	2 at Houston, 9/15/08
FGM	3 at Houston, 9/15/08	DEF. REB.	3 at Houston, 9/15/08
FGA	7 at Houston, 9/15/08	REB	5 at Houston, 9/15/08
3PM	2 at San Antonio, 9/13/08	AST	3 at Houston, 9/15/08
3PA	3 at San Antonio, 9/13/08	STL	1 at San Antonio, 9/13/08
FTM	n/a	BLK	n/a

	-KEDOONUS-																		
SEASON	TEAM	G	MIN	FGM	FGA	PCT	FTM	FTA	PCT	OFF	DEF	TOT	AST	PF	DQ	STL	BLK	PTS	AVG
2008	Sacramento	2	3	0	0	-	0	0	-	0	0	0	0	1	0	0	0	0	0.0
Totals		2	3	0	0		0	0		0	0	0	0	1	0	0	0	0	0.0
Three-Po	int Field Goa	s: 2	008: 0	-0 ();	Totals:	0-0 ()													

REBEKKAH BRUNSON



WNBA 4/ TRANSACTIONS 2008 AV WNBA SEASON of

Position: Forward Height: 6-3 Weight: 175 Birthdate: 12/11/81 High School: Oxon Hill College: Georgetown '04 Experience: 6th WNBA Season How Acquired: Selected in the first round (10th overall) of the 2004 WNBA Draft

4/17/04: Selected in the first round (10th overall) of the 2004 WNBA Draft.
Averaged 10.9 ppg (.500 F6%, .000 3F6%, .671 FT%), 7.1 rpg, 0.4 gpg, 1.2 spg, 0.7 bpg, and 26.0 mpg in 30 games played (30

started) ... Scored in double figures in 19 games and tallied five double-doubles... Season-Highs: points – 19 (twice); rebounds – 12 (at Minnesota, 6/26); assists – 2 (vs. Detroit, 6/6); steals – 4 (vs. Seattle, 9/9); blocks – 3 (vs. San Antonio, 5/17).

Averaging 8.2 ppg (.461 FG%, - 3FG%, .651 FT%), 6.1 rpg, 0.5 apg, 0.9 spg, 0.5 bpg and 21.4 mpg in 165 games and five WNBA CAREER HIGHLIGHTS WNBA seasons with Sacramento...Has played over 3,500 minutes in a Monarchs uniform...Has scored over 1,300 career points and grabbed over 1,000 rebounds after tallying 270 points and 213 rebounds in 2008...2007: Averaged a career-high 11.5 ppg (.473 FG%, .000 3FG%, .686 FT%), 8.9 rpg, 0.7 apg, 1.3 spg, 0.9 bpg, and 28.2 mpg through 33 games played (28 started)... Named as a reserve for the 2007 All-Star Game, but could not participate due to injury... WNBA All-Defensive Second Team honoree... Finished the season ranked first in the WNBA in offensive rebounds (130) and second in rebounds per game... Scored in double figures in 21 games and recorded 10 double-doubles...Led the league in offensive rebounds...Scored a career-high 24 points at Phoenix (8/19)...Grabbed a career-high 19 rebounds at San Antonio (8/9)...Recorded a career-high four blocks at San Antonio (8/15)... PLAYOFFS: Averaged 15 ppg (.613 FG%, - 3FG%, .700 FT%), 6.3 rpg, 0.3 apg, 1.0 spg, 1.7 bpg and 29.3 mpg through three playoff games (three started) ... 2006: Averaged 6.8 ppg (.461 FG%, - 3FG%, .587 FT%), 5.6 rpg, 0.5 apg, 0.6 spg, 0.4 bpg and 17.6 mpg through 34 game played (14 started)...Scored a season-high 18 points at Detroit (7/30)...Recorded two double-doubles and scored in double figures eight times. . . PLAYOFFS: Averaged 6.0 ppg (.333 FG%, .000 3FG%, .643 FT%), 3.6 rpg, 0.6 apg, 0.3 spg, 0.7 bpg and 17.2 mpg in nine playoff games... 2005: Averaged 7.8 ppg (.427 FG%, - 3FG%, .598 FT%), 5.5 rpg, 0.5 apg, 0.8 spq, 0.4 bpg and 21.2 mpg through 34 game played (16 started)...Scored a season-high 17 points at Los Angeles (8/16)... Grabbed a season-high 14 rebounds vs. Detroit (7/24)...Recorded four double-doubles and scored in double figures 12 times... PLAYOFFS: Averaged 6.9 ppg (.446 FG%, - 3FG%, .455 FT%), 5.5 rpg, 1.3 apg, 0.6 spg, 0.5 bpg and 24.3 mpg in eight playoff games (eight started) ... 2004: Averaged 4.4 ppg (.421 FG%, - 3pt%, .717 FT%), 3.6 rpg, 0.6 apg, 0.7 spg, 0.4 bpg, and 14.5 mpa through 34 games played (one started)...Scored a season-high 12 points vs. Washington (7/18)...Pulled down a season-high seven rebounds on four occasions ... PLAYOFFS: Averaged 3.2 ppg (.350 FG%, - 3FG%, 714 FT%), 2.8 rpg, 0.5 apg, 0.3 spg, 0.7 bog and 13.3 mpg in six playoff games.

MONARCHS PLAYERS

NATIONAL TEAM EXPERIENCE Helped the USA Women's National Team earn the gold medal and qualify for the 2008 Beijing Olympics during the FIBA Americas Tournament in Chile. . . Won a silver medal with the USA team at the 2003 USA Pan American Games in Santo Domingo, Dominican Republic.

INTERNATIONAL EXPERIENCE

LCI.

1111

111

111

1 H

USE

10.00

1000

11

Played for Cras Basket Taranto in Italy during the 2007-08 off-season, averaging 20 ppg, 14 rpg, 1 apg, 2.2 spg, 0.5 bpg and 33.4 mpg...Played for Dynamo in Russia during the 2006-2007 off-season and averaged 11.2 ppg (.462 FG%, .167 3FG%, .686 FT%), 10.0 rpg, 1.1 apg, 1.4 spg, 0.5 bpg and 23.8 mpg...Won the 2007 FIBA Women's EuroCup...Played for Dexina Narrur in Belgium for a second season during the 2005-60 off-season, averaging 34.7 mpg, 17.6 ppg (47.6 FG%), 11.0 rpg and 2.5 spg and played in the 2006 FIBA All-Star Game. ..Played for Dexina Narrur in Belgium during the 2004-05 off-season and averaged 16 ppg and 8.9 rpg.

 COLLEGE
 Georgetown's all-time leading rebounder (1,093) and single season rebound record holder with 336 (2004)...Ranks second and third in blocked shots for a single season at Georgetown (S1 in 2003, S0 in 2004)...Ranks second all-time in career-points (1,762)...2003-04: Associated Press All-America honorable mention...BIG EAST Defensive Player of the Year...All-BIG EAST First Team...Condidate for Naismith College Basketholl Player of the Year avard...Started all 28 games...Led Georgetown in scoring (19,1 ppg), rebounding (12.0 rpg), and blocks (50)...Second on the team in field-goal percentage (.485) and steals (48)...2002-03: All-BIG EAST First Team...Led the BIG EAST in rebounding (10.7 rpg), ranked second in blocks (1.8 bpg) and ranked seventh in points (16.6 ppg)...Led Georgetown in scoring 18 times and in rebounding 27 times...Stole the ball a career-high seven times vs. UNH (12/4/02)...2001-02: AlBIG EAST honorable mention...Led Georgetown in scoring (15.1 ppg) and rebounds (6.5 rpg)...Started 15 of 18 games...Missed nine games in the middle of the season with a stress fracture in her lower right leg...Led team in scoring 10 times and in rebounding eight times...Third on the team in shooting percentage (.481)...Set two Georgetown records – free throws mode and attempted – netting 19of-20 from the charity stripe vs. GW (12/5/01) and also scored a career-high 29 points in that game...2000-01: BIG EAST Rooke of the Year...All-BIG EAST honorable mention...Led the conference with 13 double-doubles... Became the first freshman to win the BIG EAST rebounding title (9.2 rpg)...Started all 30 games...Second on the team in scoring (14.8 pp) and scored 20-plus points in times.

PERSONAL Nickname is Bekky...Born in Washington, D.C...Has a twin brother...Launched 32 Foundation in 2005, a non-profit corporation based in Maryland (but serves the Washington D.C. Metropolitan Area) that provides academic and athletic enrichment programs, awards scholarships, initiates programs to spur anatteur play and provides mentoring...Loves to buy and remodel houses...First Team All-Met selection her senior year in high school and a third team selection as a junior...Averaged 20.5 points and 15.2 rebounds per game her senior year at 0HHS... Her first job was lifeguard duty (for three years)...Favorite TV show is Court TV...Loves to sleep and watch movies, especially sary ones.

WNBA REGULAR SEASON STATISTICS

	-KEDODIUS-																				
S	EASON	TEAM	G	MIN	FGM	FGA	PCT	FTM	FTA	PCT	OFF	DEF	TOT	AST	PF	DQ	STL	BLK	PTS	AVG	
2	2004	Sacramento	34	494	59	140	.421	33	46	.717	42	80	122	19	48	0	23	13	151	4.4	
2	2005	Sacramento	34	722	105	246	.427	55	92	.598	75	112	187	16	61	0	28	15	265	7.8	
2	2006	Sacramento	34	597	94	204	.461	44	75	.587	77	114	191	17	65	0	21	15	232	6.8	
2	2007	Sacramento	33	932	141	298	.473	96	140	.686	130	165	295	24	78	0	44	31	378	11.5	
2	2008	Sacramento	30	779	135	270	.500	57	85	.671	87	126	213	13	82	0	36	20	327	10.9	
T	OTALS		165	3,530	534	1,158	.461	285	438	.651	411	597	1,008	89	334	0	152	94	1,353	8.2	
T	hree-Pr	int FG: 2004	· 0-0	(-) - 2	005-0	·() ·	2006	0-0(-)	2007.	0-4 (00	0) · 200	R· ∩-∩ (-	-). Totals	0.4(0	001						

WNBA REGULAR SEASON CAREER-HIGHS

POINTS	24 at Phoenix 8/19/07	FTA	13 at Phoenix 8/19/07
MIN	43 vs. Chicago, 6/29/07	OFF. REB.	9 at Seattle, 7/31/07
FGM	9 vs. San Antonio, 6/5/07	DEF. REB.	11 at San Antonio 8/9/07
FGA	17 vs. San Antonio, 8/18/05	REB	19 at San Antonio 8/9/07
3PM	n/a	AST	4 at Phoenix, 5/29/07
3PA	1, several times	STL	4, several times
FTM	10 at Phoenix 8/19/07	BLK	4 vs. San Antonio 8/15/07

WNBA CAREER PLAYOFF STATISTICS

	-venouid>-																		
SEASON	I TEAM	G	MIN	FGM	FGA	PCT	FTM	FTA	PCT	OFF	DEF	TOT	AST	PF	DQ	STL	BLK	PTS	AVG
2004	Sacramento	6	80	7	20	.350	5	7	.714	8	9	17	3	5	0	2	4	19	3.2
2005	Sacramento	8	194	25	56	.446	5	11	.455	13	31	44	10	27	0	5	4	55	6.9
2006	Sacramento	9	155	18	54	.333	18	28	.643	9	23	32	5	16	0	3	6	54	6.0
2007	Sacramento	3	88	19	31	.613	7	10	.700	4	15	19	1	3	0	3	5	45	15.0
2008	Sacramento		DNP -	Injured															
Totals		26	516	69	161	.429	35	56	.625	34	78	112	19	51	14	13	19	173	6.7
Three-Po	oint Field Goal	s: 2	004: O	-0 ();	2005:	0-0 ();	2006:	0-1 (.0	00); 200	7:0-0 (-); 200	8: DNP; 1	fotals: 0-	(.000)					

BARBARA FARRIS



Position: Center/Forward Height: 6-3 Weight: 200 Birthdate: 9/10/76 High School: St. Martin's College: Tulane '98 Experience: 10th WNBA Season How Acquired: From Phoenix in exchange for A'Quonesia Franklin and Kim Smith (3/20/09)

WNBA TRANSACTIONS 2008 WNBA SEASON

WNBA CAREER

HIGHLIGHTS

5/2/00: Signed by the WNBA and assigned to Detroit ...2/27/06: Signed by New York...3/14/08: Signed as a free agent with Phoenix...3/20/09 Traded by Phoenix to Sacramento for K'Quonesia Franklin and Kim Smith.

Averaged 3.5 ppg (.473 F6%, – 3F6%, .698 FT%), 3.8 rpg, 0.2 apg, 0.6 spg, 0.1 bpg and 16.3 mpg through 34 games played (eight starts)...In ninh WNBA season, was one of five Mercury players to appear in all 34 games in 2008...Set season-highs for points (11) and field goals attempted (5) and made (5) at Chicago on June 26, 2008...Grabbed five ar more rebounds 15 times... Scored 10 ar more points twice...Led team in rebounds once, steals five times, blocks twice and minutes once...Averaged 4.4 points and 5.1 rebounds in eight starts.

Averaging 4.0 ppg (.435 FG%, - 3FG%, .678 FT%), 3.0 rpg, 0.6 apg, 0.4 spg, 0.1 bpg and 16.4 mpg through 267 games played... 2007: Appeared in 28 games for the Liberty, averaging 8.5 minutes per game and 2.0 ppg...Recorded a season-high 11 points against Washington on May 24...2006: Started every game, averaging 27.7 mpg with 7.7 ppg and 5.2 rpg...Earned two double-doubles...Led the team in assists three times and scored ten plus points seven times...Scored a season-high 20 points twice (last vs. Minnesota, 7/30)...Recorded a season-high 12 rebounds against Phoenix (7/9)...Dished a season-high 5 assists against Washington (8/13)...2005: Recorded her first career double-double at Washington on August 27, scoring 10 points and grabbing 10 rebounds...Appeared in all 34 regular season games for the Shock averaging 2.4 ppg, 2.5 rpg, and 13.1 mpg...Recorded a season-high ten points and 10 rebounds at Washington (8/27)...2004: First in minutes off the Shock bench...Scored a season-high 15 points vs. Charlotte on 9/19...Led team in field goal percentage (.513)...Appeared in 26 games averaging 4.5 points and 3.2 rebounds...2003: Played in 34 games, all off the bench...Led team in assists on one occasion...First among bench players in both offensive and defensive rebounds...In her 34 games, averaged 3.7 points and 2.4 rebounds...PLAYOFFS: Helped Detroit win the 2003 WNBA Championship by averaging 3.9 points, 2.5 rebounds, 0.5 assists in 16.6 minutes while coming off the bench in all eight games...Detroit was 2-0 when Farris played 20 minutes or more in the playoffs...2002: In 32 games, 16 as a starter, averaged 4.5 ppg and 2.9 rpg in 17.6 mpg...One of five Shock players to play in all 32 games (Cash, Ndiaye-Diatta, Nolan, Walker)...Third on team in FG percentage (.419), FTA's (61), FTM (45)...Fourth on team in games started (16), defensive rebounds (65), 2.0 drpg, total rebounds (94), 2.9 rpg...Tied for fourth on team in offensive rebounds (29)...Fifth on team in minutes played (564), FT percentage (.738), FG percentage (.419), personal fouls (62)... Tied for fifth on team in blocks (9)... Scored 10-plus points four times...2001: Played 31 games, starting 10...Second on team with 31 games played and in FG percentage (.469, 46-98)...Third on team with 109 total rebounds and 41 offensive rebounds...Led team in rebounds on three occasions and assists once...Tallied 10-plus points once and five-plus rebounds seven times...2000: Played in 14 games, starting two...Made WNBA career debut vs.

MONARCHS PLAYERS

OTHER PROFESSIONAL

EXPERIENCE

WNBA CAREER HIGHLIGHTS(CONT.) Seattle (7/12)...Scored first WNBA point when hitting free throw 7/12 vs. Seattle...Made first WNBA career start 7/26 vs. Miami, scoring then WNBA career-high nine points with 10 rebounds in 23 minutes of action...Activated from the injured list on July 11...Saw action in all 14 games once activated from the injured list...Second on team in field goal percentage (.500).

INTERNATIONAL EXPERIENCE 2007-08: Played for Athinaikos in Greece...2001-02: Played in France.

Played in 13 games for the New England Blizzard of the ABL in 1998-99... New England's 1998 First Round Draft Pick... Made 25-of-74 (.338) shots from the floor and 45-of-65 (.692) shots from the free throw line... Averaged 8.0 points per game, 6.0 rebounds per game, 7.3 assists per game and 0.5 rebounds per game.

COLLEGE First Team All-Conference USA and C-USA All-Tournament Team as a junior (1997)...Second Team All-Conference USA as a senior... Metro Conference Rookie of the Year in 1995...Ranks in the top-five of six Tulone coreer statistical categories...Recorded 34 career double-doubles...Averaged double-digit scoring in each of her four years, while shooting a career.637 percent from the floor...Placed in the top-To in the NCAA in field goal percentage as a senior (719, second), junior (.623, eighth) and as a sophomore (.627, sixth).

PERSONAL

LCI.

1111

111

- 1111

1111

21

1918

TI

1000

L Enjoys painting and drawing....Majored in sociology....Won two Louisiana state high school championships at St. Martin's.

WNBA REGULAR SEASON STATISTICS

-Rehounds SEASON TEAM G MIN FGM FGA PCT FTM FTA PCT OFF DEF TOT AST PF DO STL **RIK** PTS 2000 Detroit 14 130 15 30 .500 15 27 .556 16 16 32 2 30 ٥ 45 3.2 2001 Detroit 31 559 46 98 .469 37 58 .638 41 68 109 16 68 129 4.2 32 564 49 117 .419 45 2002 Detroit 61 .738 29 65 94 16 62 1/13 4.5 12 2003 34 522 43 99 .434 41 63 .651 29 53 82 23 62 127 3.7 Detroit 10 26 422 41 80 .513 36 54 .667 33 61 46 4.5 2004 Detroit 28 7 118 34 444 25 73 .342 33 54 .611 31 53 84 19 55 2005 Detroit 0 83 2.4 New York 34 944 95 221 .430 71 98 .724 56 122 178 105 2006 51 21 261 77 58 .345 13 16 .813 16 13 2007 New York 28 237 20 27 43 32 0 53 19 Phoenix 34 553 44 93 .473 30 43 .698 38 92 130 87 118 3.5 2008 8 0 20 267 4374 378 869 .435 321 474 .677 284 529 813 155 547 2 TOTALS 98 32 1077 40 Three-Point Field Goals: 2000: 0-1 (.000); 2001: 0-0 (--); 2002: 0-1 (.000); 2003: 0-0 (--); 2004: 0-0 (--); 2005: 0-0 (--); 2006: 0-3 (.000); 2007: 0-0 (--); 2008: 0-0 (--): Totals: 0-5 (.000)

WNBA REGULAR SEASON CAREER-HIGHS

POINTS	20, twice	FTA	10, twice
MIN	40 at Washington, 8/27/05		6 vs. Miami, 7/26/00
FGM	8, twice	DEF. REB.	9 at Washington, 8/27/05
FGA	13 at Orlando, 8/11/02	REB	12 vs. Phoenix, 7/9/06
3PM	n/a	AST	5 vs. Washington, 8/13/06
3PA	1, several times	STL	3, twice
FTM	8, twice	BLK	2, twice

	-vepoolids-																			
5	EASON	TEAM	G	MIN	FGM	FGA	PCT	FTM	FTA	PCT	OFF	DEF	TOT	AST	PF	DQ	STL	BLK	PTS	AVG
2	2003	Detroit	8	133	10	25	.400	11	17	.647	8	12	20	4	14	0	1	0	31	3.9
2	2004	Detroit	3	78	6	17	.353	6	8	.750	8	7	15	2	5	0	1	0	18	6.0
2	2005	Detroit	2	12	0	1	.000	0	0		0	1	1	0	0	0	0	0	0	0.0
2	2007	New York	3	12	3	5	.600	0	0	-	0	0	0	0	3	0	0	0	6	2.0
1	otals		16	235	19	48	.396	17	25	.680	16	20	36	6	22	0	2	0	55	3.4
1	hree-Po	int Field Goa	ls: 20	003: 0-	1 (.000); 200	4: 0-0 (); 2005	: 0-0 (-	-); 2007	: 0-0 (); Totals:	0-1 (.00)0)						

LAURA HARPER



Position: Forward/Center Height: 6-5 Weight: 190 Birthdate: 4/11/86 High School: Cheltenham College: Maryland '08 Experience: 2nd WNBA Season How Acquired: Selected in the first round (10th overall) of the 2008 WNBA Draft

WNBA TRANSACTIONS	4/9/08: Selected in the first round (10th overall) of the 2008 WNBA Draft.
2008 WNBA SEASON	Averaged 5.5 ppg (.474 F6%, .000 3F6%, .583 F1%), 4.0 rpg, 0.4 apg, 0.4 spg, 0.6 bpg and 16.5 mpg in 34 games played (one start)Scored a career-high 11 points on several occasionsPulled down a career-high 12 rebounds at Atlanta on 7/22 Season-highs: points – 11 (several times); rebounds – 12 (at Atlanta, 7/22); assists – 3 (at Chicago, 5/22); steals – 3 (vs. Indiana, 7/26); blocks – 3 (vs. Houston, 5/30).
WNBA CAREER HIGHLIGHTS	Finished the 2008 season ranked 15th in the WNBA in offensive rebounds (68.0) and 17th in the WNBA in offensive rebounds per game (2.0).
NATIONAL TEAM EXPERIENCE	Named to the USA U21 National Team, where she helped the team capture a gold medal at the 2007 FIBA U21 World Championship in RussiaThe U21 team went 8-0 at the tournament, after winning three-straight exhibition games against the U21 French National TeamMember of the 2004 USA Basketball Junior World Championship Qualifying team which went 5-0 and won a gold medal in Mayaguez, Puerto Rico, capturing a berth to the 2005 FIBA Junior World ChampionshipStarted all five games of the tournament, averaging 12.8 points and 4.8 rebounds per game, while shooting .632 from the field.
INTERNATIONAL	Played for Resiktas Cola Turka in Istanbul Turkey, during the 2008-09 off-season

INTERNATIONAL Played for Besiktas Cola Turka in Istanbul, Turkey, during the 2008-09 off-season... In 30 games, averaged 17.0 points (.519 FG%, **EXPERIENCE** - 3FG%, .674 FT%), 11.0 rpg, 1.2 apg, 1.2 spg, 1.3 bpg and 35.1 mpg...Recorded a double-double in 15 games...Scored a season-high 31 points on two occasions... Named to the EuroLeague Women All-Star Team... Tallied four points, three rebounds and one assist in the All-Star Game on March 8, in Paris, France.

COLLEGE Scored over 1,400 points while at Maryland (ranks 14th all-time) and ranks fourth all-time in career rebounds, with 873...Broke the school record for career blocks (198)...2007-08: Associated Press Honorable Mention All-American...Third Team All-ACC honoree...Started all 37 games averaging a career-leading 14.1 points and 8.5 rebounds per game, while shooting .603 from the floor...2006-07: A preseason candidate for the Naismith Award...On the finalist list for the national player of the year honor... Preseason Street & Smith's Honorable Mention All-American and was ranked the No. 2 forward in the nation by ESPN.com...Earned a spot on the Junkanoo Jam All-Tournament team after averaging 16.5 points per game over the two games, while shooting 66.7 percent



111

1000

TH

100

MONARCHS PLAYERS

COLLEGE (CONT.)

from the floor...Ranked third in blocks per game (1.91), fourth in field goal percentage and 17th in rebounds per game in the ACC... Also ranked in the top 50 in the country in blocks per game...65 blocks was the third-highest single-season total in school history and the most by a Terrapin junior all-time....2005-06: The season after tearing her Achilles' tendon, went on to be named NCAA Tournament Final Four Most Outstanding Player...Started 17 games, playing in all but two...In the NCAA Tournament Championship game, tied for a team-high 16 points and hauled down seven rebounds to lead the Terps to their first national title in school history... Five double-doubles on the season...Reached double figures in 24 games...Ranked 25th in the ACC in scoring, eighth in rebounding, eighth in field goal percentage and third in blocks per game (1.94)...70 blocks are the second-most in a season in school history....2004-05: Suffered an Achilles tendon rupture at practice on Dec. 26. 2004. and underwent surgery in early January. sitting out the final 23 games of the segson, including the entire ACC slate...ACC Rookie of the Week on Nov. 29 after averaging 12.5 ppg, 12.5 rpg and 3.0 bpg at the Coors Classic in Boulder, Colo...Also garnered all-tournament honors in Colorado...Posted three double-doubles in nine games...Grabbed at least seven rebounds in all nine games before being sidelined...9.8 rpg average prior to being sidelined was tops in the ACC.

PERSONAL

Daughter of Maria and Haviland Harper...Father, Haviland, played basketball at George Washington University from 1973-76...Has an older brother, Will (25)...Majored in communications at Maryland...A 2004 McDonald's and WBCA All-American...Second Team Parade All-American as a senior...Third Team All-American by Street & Smith's, twice...Also named to 2004 All-USA Basketball Third Team by USA Today...2004 Pennsylvania Gatorade Player of the Year...A 4A All-State honoree...Scored 2,009 points and hauled down 1,403 rebounds over her career at Cheltenham HS...Ranked in the top three among high school centers in the nation in 2004 and the 15th-best senior overall by the All-Star Girls Report...Ranked No. 14 among 2004 seniors by Blue Star Report.

WNBA REGULAR SEASON STATISTICS

										-veno	ullus-								
SEASON	TEAM	G	MIN	FGM	FGA	PCT	FTM	FTA	PCT	OFF	DEF	TOT	AST	PF	DQ	STL	BLK	PTS	AVG
2008	Sacramento	34	560	64	135	.474	60	103	.583	68	69	137	12	80	0	15	20	188	5.5
Totals		34	560	64	135	.474	60	103	.583	68	69	137	12	80	0	15	20	188	5.5
Three-Po	int Field Goa	ls: 20	0:800	0 ();	Totals:	0-0 ()													

WNBA REGULAR SEASON CAREER-HIGHS

POINTS	11, several	FTA 16 vs. Houston, 5/30/08
MIN	24 vs. Detroit, 6/6/08	OFF. REB. 4 at Washington, 6/11/08
FGM	5 vs. Indiana, 7/26/08	DEF. REB. 7, twice
FGA	7 vs. Houston, 8/30/08	REB 12 at Atlanta, 7/22/08
3PM	n/a	AST 3 at Chicago, 5/22/08
3PA	n/a	STL 3 vs. Indiana, 7/26/08
FTM	9 vs. Houston, 5/30/08	BLK 3 vs. Houston, 5/30/08

									-Kebo	unds-								
SEASON	I TEAM (6 MI	FGM	FGA	PCT	FTM	FTA	PCT	OFF	DEF	TOT	AST	PF	DQ	STL	BLK	PTS	AVG
2008	Sacramento 3	42	3	8	.375	3	6	.500	5	4	9	2	11	0	2	1	9	3.0
Totals	3	42	3	8	.375	3	6	.500	5	4	9	2	11	0	2	1	9	3.0
Three-Po	oint Field Goals	2008	: 0-0 ()	; Totals:	0-0 ()													

CRYSTAL Kelly



Position: Forward Height: 6-2 Weight: 190 Birthdate: 9/15/86 High School: Sacred Heart Academy College: Western Kentucky '08 Experience: 2nd WNBA Season How Acquired: Acquired via waivers (5/18/08)

 WNBA
 5/18/09: Acquired by Sacramento via waivers...5/15/09: Waived by Houston...4/9/08: Selected in the third round (31st overall) of the 2008 WNBA Draft.

2008 WNBA SEASON Averaged 7.4 ppg (.449 F6%, .000 3F6%, .850 FT%), 3.3 rpg, 0.5 apg, 0.5 spg, 0.2 bpg and 15.5 mpg in 33 games played (three starts)...Scored a career-high 18 points at Minnesota on 6/12...Led all Sacramento rookies and was second on the team in free throw percentage...Season-highs: points – 18 (at Minnesota, 6/12); rebounds – 7 (twice); assists – 3 (at Houston, 9/15); steals – 2 (twice); blacks – 1 (several time).

INTERNATIONAL EXPERIENCE Played for Club Basquet (C.B.) Olsea in Barcelona, Spain, during the 2008-09 off-season...Helped her team reach the 5-8th place playoffs and finish with an overall record of 20-10...Averaged 10.0 ppg (.492 F6%, .333 3F6%, .759 FT%), 6.2 rpg, 0.8 apg, 1.5 spg, 0.2 bpg and 31.5 mpg in 30 games played...Recorded two double-doubles and scored a season-high 21 points.

Rewrote the record books during her Lady Topper career, finishing with a school-record 2,803 points and 1,258 rebounds...Scoring COLLEGE total also stands as a Sun Belt Conference record, and made her the 12th leading scorer in NCAA Division I history...Sits atop nine Lady Topper career record lists, also setting new marks for games started (130), field goals made (953), field goal percentage (.617), free throws made (886), free throw attempts (1,137), points per game (21.6) and rebounding average (9.7)... 2007-08: Earned State Farm Coaches' All-America honors, and was also named an All-American by the Associate Press and cbssportsline.com...Earned Sun Belt Conference Player-of-the-Year accolades after averaging 22.6 points and 10.5 rebounds per game in her final year on the Hill... Led the nation with a school-record .644 field-goal percentage...Earned first-team all-Sun Belt honors for the fourth straight year, and was named to the all-Sun Belt Tournament team after leading the Lady Toppers to their league-record ninth conference tournament title...Scored a school-record 42 points in her final home game against Louisiana-Monroe — the same day a jersey was retired in her honor into the E.A. Diddle Arena rafters... 2006-07: Was named a WBCA/Kodak honorable mention All-American and also earned All-America honors from the Associated Press... Named to the all-Sun Belt Conference first team for the third straight year... Broke WKU's single-season scoring record with her 28-point effort against Hofstra; previous mark was 736 set by Natalie Powers in 2000-01... Finished the year with 770 points... Also eclipsed 2,000 career points against Hofstra... Ended the season as the Sun Belt leader in scoring (24.1 ppg) and field-goal percentage (.611), while ranking third in rebounding (9.4 rpg) and seventh in free throw percentage (.774)...Became the first Lady Topper to score 500 points in each of her first three seasons on the Hill, and eclipsed 600 points for the second straight season...Eclipsed 1.800 career points, and jumped to third on the scoring list with a 34-point effort at Troy...Set a new WKU record when she went 14-for-14 at the free throw line on her way to 32 points against Minnesota in the second round



1111

21

THE P

100

MONARCHS PLAYERS

COLLEGE (CONT.) of the WNIT... 2005-06: Earned first-team all-Sun Belt honors for the second straight year, and was the youngest player on any of the three all-conference squads...Named to the Sun Belt all-tournament team after averaging 16.7 points and 8.0 rebounds in WKU's three games...Earned a spot on the WNIT all-tournament team after averaging 23.5 points during WKU's run to the semifinals...Broke WKU's sophomore scoring record with her 17-point performance against Middle Tennessee in the Sun Belt Tournament championship game... Finished the year with 687 points — the third-highest season total in school history... Became the fastest player in Lady Topper history to reach 1,000 career points, reaching the mark in her 51st game as a Lady Topper on Feb. 4 against Florida International...Eclipsed 600 points for the year against Tennessee Tech in the WNIT First Round, making her just the seventh player in Lady Topper history to score 600 or more points in a season....Set a new school record with 285 free throw attempts, with her 217 made free throws ranking second all time.... Led the Sun Belt in field-goal percentage, while ranking second in scoring, fourth in rebounding, fifth in free-throw percentage and 10th in blocked shots...Stood eighth in the nation in field goal percentage and 13th in scoring...Earned Sun Belt Player-of-the-Week honors for the third time during the season after her performances at New Orleans and Louisiana-Lafayette... 2004-05: Named the Sun Belt Conference Freshman of the Year, and was the only freshman named to the 2005 all-Sun Belt team...Earned a spot on the gballmag.com Young All-America team...Led the Sun Belt in scoring (19.3 ppg), rebounding (10.4 rpg) and field-goal percentage (.611), while also ranking seventh in the league in blocked shots (1.13) and ninth in free-throw percentage (.737)...Broke WKU's freshman scoring record early in the first half at Middle Tennessee, finishing the night with a team-high 15 points en route to finishing the season with 579 points, breaking the previous freshman record by 91 points...Pulled down a league best 11.4 rebounds per game in conference games...Scored in double figures in every game during her freshman season...Led the nation in field-goal percentage through 11 games as she was connecting on 71.7 percent of her shot attempts.

PERSONAL

Daughter of Clarence and Henrietta Kelly...Enjoys shopping...Majored in Public Relations...Has plans of becoming a coach or having a career in Public Relations for a professional team after playing career is over.

WNBA REGULAR SEASON STATISTICS

										-Kebo	unds-								
SEASON	I TEAM	G	MIN	FGM	FGA	PCT	FTM	FTA	PCT	OFF	DEF	TOT	AST	PF	DQ	STL	BLK	PTS	AVG
2008	Sacramento	33	511	62	138	.449	119	140	.850	47	62	109	15	61	0	18	5	243	7.4
Totals		33	511	62	138	.449	119	140	.850	47	62	109	15	61	0	18	5	243	7.4
Three-Po	oint Field Goa	ls: 20	008: 0-	1 (-);	Totals:	0-0 ()													

WNBA REGULAR SEASON CAREER-HIGHS

POINTS	18 at Minnesota, 6/12/08	FTA	14 vs. Phoenix, 9/5/08
MIN	25 vs. Houston, 7/30/08	OFF. REB.	3 at Indiana, 6/24/08
FGM	5, several	DEF. REB.	6 at Seattle, 7/27/08
FGA	9 vs. Minnesota, 6/12/08	REB	7, twice
3PM	n/a	AST	3 at Houston, 9/15/08
3PA	n/a	STL	2, twice
FTM	12 vs. Phoenix, 9/5/08	BLK	1, several

										-Kebo	unas-								
SEASON	I TEAM	G	MIN	FGM	FGA	PCT	FTM	FTA	PCT	OFF	DEF	TOT	AST	PF	DQ	STL	BLK	PTS	AVG
2008	Sacramento	3	80	14	20	.700	9	10	.900	4	6	10	4	8	0	1	0	37	12.3
Totals		3	80	14	20	.700	9	10	.900	4	6	10	4	8	0	1	0	37	12.3
Three-Po	oint Field Goal	s: 2	008: 0-	0 (-);	Totals:	0-0 ()													



KARA

#20

LAWSON

Position: Guard Height: 5-9 Weight: 165 Birthdate: 2/14/81 High School: West Springfield College: Tennessee '03 Experience: 7th WNBA Season How Acquired: From Detroit for Kedra Holland-Corn (4/29/03) and a 2004 second round draft pick

WNBA TRANSACTIONS

2008 WNBA SEASON 4/29/03: Traded by Detroit to Sacramento for Kedra Holland-Corn and a 2004 second round draft pick...4/24/03: Selected by Detroit in the first round (fifth overall) of the 2003 WNBA Draft.

Averaged 12.2 ppg (.405 F6%, .432 3F6%, .914 F1%), 2.6 rpg, 2.1 apg, 0.9 spg, 0.1 bpg, and 24.7 mpg in 32 games played (31 started)... Scored in double figures in 24 games... Led Sacramento in free throw percentage (.914)...Season-highs: points – 23 (at San Antonio, 9/13); rebounds – 6 (at Seattle, 7/27); assists – 5 (twice); steals – 3 (at Seattle, 7/27); blacks – 1 (twice)... PLAYOFFS: Averaged 9.7 ppg (.478 F6%, .375 3F6%, .800 FT%), 5.0 rpg, 4.3 apg, 0.7 spg and 27.0 mpg through three playoff games.

WNBA CAREER HIGHLIGHTS Averaging 9.3 ppg (.401 FG%, .396 3FG%, .857 FT%), 2.3 rpg, 1.8 apg, 0.7 spg, 0.1 bpg and 23.2 mpg through 192 regular season games...Played over 4,400 minutes and scored over 1,700 career points... 2007: Averaged a career-high 11.0 ppg, (.376 FG%, .338 3FG%, .841 FT%), 2.4 rpg, 2.0 apg, 0.9 spg, 0.2 bpg and 22.8 mpg through 34 games played. ...Named as a replacement player for the 2007 All-Star Game...Scored in double figures in 17 games...Tied a career-high 24 points at Houston (6/11)... Grabbed a season-high eight rebounds at Los Angeles (6/22)...Dished out a season-high six assists at Los Angeles (6/27)... PLAYOFFS: Averaged 12.3 ppg (.500 FG%, .385 3FG%, .857 FT%), 2.3 rpg, 3.0 apg, 1.0 spg, 0.7 bpg and 25.0 mpg through three playoff games...2006: Averaged 8.1 ppg (.397 FG%, .398 3FG%, .923 FT%), 1.9 rpg, 1.6 apg, 0.6 spg, 0.1 bpg and 22.0 mpg through 34 games played (six starts)... Finished seventh in the WNBA in three-point field goal percentage... Scored a season-high 19 points at Phoenix (8/13)...Pulled down a season-high six rebounds at San Antonio (8/3)...PLAYOFFS: Averaged 12.2 ppg (.448 FG%, .438 3FG%, .786 FT%), 3.4 rpq, 1.6 apg, 1.0 spq, 0.1 bpq and 31.9 mpq in nine playoff games (nine started)... Recorded a post-season career-high 22 points at Detroit (8/30), 10 rebounds at Los Angeles (8/26) and a WNBA Finals record six three-pointers at Detroit (8/30) ... 2005: Averaged 8.0 ppg (.439 FG%, .444 3FG%, .839 FT%), 1.4 rpg, 1.5 apg, 0.5 spg, 0.1 bpg and 21.2 mpg through 24 games played (one start)...Sat out seven games at the beginning of season (5/27-6/11) due to an ankle sprain and also sat out the final two games of the regular season (8/25-8/27) due to a left shoulder subluxation. . . Finished third in the WNBA in three-point field goal percentage...Scored a season-high 18 points vs. Seattle (8/20)...Pulled down a season-high six rebounds at Los Angeles (8/16)...PLAYOFFS: Averaged 11.3 ppg (.433 FG%, .517 3FG%, .944 FT%), 3.6 rpg, 2.3 apg, 1.0 spg, 0.1 bpg and 26.0 mpg in eight playoff games (two started)...Recorded a post-season-high 18 points and post-season-high nine rebounds and seven assists vs. Houston (9/10)...2004: Averaged 8.6 ppg (.420 FG%, .381 FG%, .841 FT%), 2.3 rpg, 2.0 apg, 0.6 spg, 0.2 bpg and 24.3 mpg through 34 games played (10 started)...Tied a franchise-high and a career-high twice, most recently when she netted six, three-pointers (6-of-9) in the double overtime loss to Los Angeles (7/29)...Had a perfect game at Connecticut (7/9) as she shot 8-of-8 from the floor and 5-of-5 from behind the arc, scoring a season-high 21 points...Grabbed a season-high seven

MONARCHS PLAYERS

NATIONAL

EXPERIENCE

LCI.

1111

111

1111

USE

TH

101

TEAM

WNBA CAREER HIGHLIGHTS (CONT.) rebounds vs. New York (7/1)... Dished out a career-high eight assists vs. Minnesota (9/19)... PLAYOFFS: Averaged 9.7 ppg (.370 F6%, .417 3F6%, .889 F7%), 2.5 rpg, 1.8 apg, 1.3 spg, 0.2 bpg and 2.5 mpg in six playoff games... Scored a post-season-high f17 points at Los Angeles (9/28) and dished out a post-season-high five assists at Seattle (10/3)... **2003**: Averaged 7.7 ppg (.392 F6%, .400 F6%, .75 F7%), 3.1 rpg, 1.6 apg, 0.4 spg, 0.1 bpg and 2.2.6 mpg in 34 games... Tied of fanchise-high and set a career-high when she scored six three-pointers (6-6F8) in the win over Los Angeles (7/31) and also scored a career-high 24 points... Grabbed a career-high 11 rebounds at Houston (8/5)... **PLAYOFFS**: Averaged 5.3 ppg (.214 F6%, .304 3F6%, .875 FT%), 3.8 rpg, 2.7 apg, 0.2 spg, 0.3 bpg and 25.8 mpg in six playoff games... Scored a post-season-high 12 points and grabbed a post-season-high eight boards vs. Houston (8/29).

Named to the 2008 U.S. Women's Olympic Basketball Team, becoming the third Monarchs player in franchise history to do so...Led the team with 15 points (5-of-5 shooting from the field, 4-of-4 shooting from the free throw line) off the bench as the U.S. beat Australia, 92-65, in the gold medal game in Beijing, China...Helped the team to an unbecten 8-0 record in the 2008 Olympics by finishing with 56 points (7.0 ppg), a team-high 24 assists (3.0 apg), 16 rebounds (2.0 rpg), eight steals (1.0 spg) and one black (0.1 spg)... Participated with the 2007-080 USA Basketball Women's National Team and was a member of the 2007 FIBA Americs Championship Team...Through 20 games, overaged 7.4 ppg, 2.9 rpg, 2.1 apg, 1.3 spg and 19.1 mpg with the 07-08 team...Invited to play with the 2006 USA Basketball Women's National Team during their Spring Training...Played five games with the 2003 WIBA Select Team that participated in the FIBA Women's World Cup where they finished second, averaged 8.4 points, 5.8 rebounds, 1.2 assists and 20.8 minutes per game while shooting 51.9% (14-27) from the floar...Captain of the gold-medu durining U.S. World University Games ream in 2001... Member of branze-medul wining U.S. World Youth Games Team

COLLEGE Ranks second all-time at Tennessee in career three-pointers made (256) and three-point field goal percentage (.415) and also ranks third all-time in career free throw percentage (.347) ... Averaged 13.6 and 4.3 rebounds per game during her four-year college career, oppeoring in all 143 games and making 137 starts. ...Led the SEC in three-point field-goal percentage (.4.6%) her freshman year. ...Scored a career-high 12 rebounds versus DePaul (12/19/01)... Recorded a career-high 132 points vs. Mississippi State (.3/8/03) ...Pulled down a career-high 12 rebounds versus DePaul (12/19/01)... Recorded a career-high nine assists ogainst DOU...Snagged a career-high five steals against LSU ...Led the Lady Vols from the chartly stripe for three seasons (2000-2002) and was among the team's top three scorers all four years ...2003 Kodok All-American, Associated Press All-America Second Team and Arthur Ashe Jr. Fermele Student-Athlete of the Year...Four-time All-SEC first team honoree (2000-2003) ... Two-time Naismith Player of the Year finalist (2002-03) ... Two-time U.S. Basketball Writers of America All-America honoree (2000-2003) ... 2003 Kodok All-America nominee and District Finalist ... 2001 AP Honorable Mention All-America and CoSIDA/ Verizon Academic All-America nominee and District Finalist ... 2001 AP Honorable Mention All-America and CoSIDA/ Verizon Academic All-America selection Ifon selection and SEC All-Freshman Team.

WNBA REGULAR SEASON STATISTICS

										-ven	Julius-								
SEASON	TEAM	G	MIN	FGM	FGA	PCT	FTM	FTA	PCT	OFF	DEF	TOT	AST	PF	DQ	STL	BLK	PTS	AVG
2003	Sacramento	34	769	89	227	.392	31	40	.775	30	77	107	56	45	0	15	5	263	7.7
2004	Sacramento	34	827	103	245	.420	37	44	.841	12	65	77	68	41	0	21	8	294	8.6
2005	Sacramento	24	508	65	148	.439	36	31	.839	7	26	33	37	28	0	13	3	192	8.0
2006	Sacramento	34	749	96	242	.397	36	39	.923	11	54	65	56	37	0	20	4	277	8.1
2007	Sacramento	34	774	128	340	.376	74	88	.841	24	56	80	67	49	0	29	8	375	11.0
2008	Sacramento	32	189	139	343	.405	53	58	.914	16	66	82	67	41	0	28	2	391	12.2
Totals		192	3,817	620	1,545	.401	257	300	.857	100	344	444	351	241	0	126	30	1,792	9.3
Throo-Po	int EG+ 2003	. 54.	135 (1001-	2004- 4	1.13/	(381)-	2005-	36.81	(111)- 2	004-10	122 (3	081-200	7. 45.13	2 / 228	1. 2008	. 60.13	0 (132)	

ImeePoint H5: 2003: 54-135 (.400); 2004: 51-134 (.381); 2005: 36-81 (.444); 2006: 49-123 (.398); 2007: 45-133 (.338); 2008: 60-139 (.432); Totals: **295-745 (.396)**

WNBA REGULAR SEASON CAREER-HIGHS

POINTS	24, twice	FTA	9, twice
MIN	39 vs. Washington, 8/5/06	OFF. REB.	4, several
FGM	9, several	DEF. REB.	8 [°] at Houston, 8/5/03
FGA	17, twice	REB	11 at Houston, 8/5/03
3PM	6, twice	AST	8 vs. Minnesota, 9/19/04
3PA	9, twice	STL	3, several
FTM	9´vs. Minnesota, 9/19/04	BLK	2, several

WNBA CAREER PLAYOFF STATISTICS

										-ICCDOL	JIIU3-								
SEASON	TEAM	G	MIN	FGM	FGA	PCT	FTM	FTA	PCT	OFF	DEF	TOT	AST	PF	DQ	STL	BLK	PTS	AVG
2003	Sacramento	6	155	9	42	.214	7	8	.875	2	21	23	16	8	0	1	2	32	5.3
2004	Sacramento	6	153	20	54	.370	8	9	.889	3	12	15	11	10	0	8	1	58	9.7
2005	Sacramento	8	208	29	67	.433	17	18	.944	2	27	29	18	9	0	8	1	90	11.3
2006	Sacramento	9	289	39	87	.448	11	14	.786	14	17	31	14	14	0	9	1	110	12.2
2007	Sacramento	3	75	13	26	.500	6	7	.857	1	6	7	9	5	0	3	2	37	12.3
2008	Sacramento	3	81	11	23	.478	4	5	.800	1	14	15	13	5	0	2	0	29	9.7
Totals		35	959	121	299	.405	53	61	.869	23	97	120	81	51	0	31	7	356	10.2
Three-Po	int FG: 200	3: 7-	23 (.30	4); 20	04: 10)-24 (.41)	7); 200	5: 15-	29 (.517	7); 2006	: 21-48	(.438);	2007: 5	-13 (.385)	; 2008	: 3-8 (.)	375); To	tals: 58	137 (.423)

Pahaunda

LIJIE

MIAO



Position: Guard Height: 5-11 Weight: 153 Birthdate: 6/3/81 High School: Harbin No. 5 College: China Experience: 2nd WNBA Season How Acquired: Training Camp Invitee

3/7/05: Signed as a free agent with Sacramento.

WNBA TRANSACTIONS

WNBA CAREER HIGHLIGHTS

NATIONAL

EXPERIENCE

TEAM

Averaged 1.7 ppg (.300 FG%, .300 3FG%, 1.000 FT%), 0.2 rpg, 0.7 apg, 0.3 spg and 7.5 mpg through 18 career games played with Sacramento in 2005... PLAYOFFS: Member of the 2005 WNBA Championship team.

MONARCH

.

Member of the 2008 China Women's Olympic Basketball Team. . . Olympic leader in points per game with 17.9 (.550 FG%, .500 3FG%, .889 FT%) ... Also averaged 3.4 rpg, 2.6 apg, 0.8 spg and 32.5 mpg through eight games played for China ... Recorded double-digit points in all eight games in Beijing, included 28 points against Belarus and 25 against Mali. . . Second in scoring on the Chinese National Team during the 2004 Olympic Games in Athens, Greece... Has been a member of the Chinese National Team for over 10 years... Named MVP as the Chinese National Team took first place at the Asian Basketball Championship (Japan) ... Played for Heilonjiang in the WCBA for four seasons (2001-05) ... Led the WCBA in scoring all four seasons...Led the WCBA in three-point shooting for two seasons (2001-03).

AVG

PERSONAL Nickname is Miao Miao... Likes music, dancing, surfing the web and food.

WNBA REGULAR SEASON STATISTICS

										-IVENO	uiius=									
SEASON		G	MIN	FGM	FGA	PCT	FTM	FTA	PCT	OFF	DEF	TOT	AST	PF	DQ	STL	BLK	PTS	AVG	
	Sacramento	18		9	30	.300	7	7	1.000	0	4	4	13	13		5	1	31	1.7	
TOTALS		18	135	9	30	.300	7	7	1.000	0	4	4	13	13		5	1	31	1.7	
Throo-Po	int Field Goal	c. 20	105.6	20 (30	0) · Tot	ale: 6 20	(300)													

 WNBA REGULAR SEASON CAREER-HIGHS

 POINTS 6 at Los Angeles, 6/11/05
 FTA
 2, three ti

 MIN
 14 vs. Los Angeles, 6/4/05
 OFF. REB.
 2, three times FGM FGA 2, twice 5 vs. Los Angeles, 6/4/05 DEF. REB. 1, twice REB l, twice 3PM 2 at Los Angeles, 6/11/05 AST 3, twice 3PA FTM 5 vs. Los Angeles, 6/4/05 STL BLK 1, four times 1 vs. Los Angeles, 6/4/05 2. three times

WNBA CAREER PLAYOFF STATISTICS

									-Rebo	unds-							
SEASON TEAM	G	MIN	FGM	FGA	PCT	FTM	FTA	PCT	OFF	DEF	TOT	AST	PF	DQ	STL	BLK	PTS
200E Sacram	onto Ini	nctivo															




MONARCHS PLAYERS

MONARCHS IN THE 2008 OLYMPICS

KARA LAWSON

The leading scorer in the Gold Medal Game – she tallied 15 points (5-of-5 shooting from the field; 4-of-4 shooting from the free throw line) off the bench as the U.S. beat Australia, 92-65



HAMCHÉTOU MAÏGA-BA



Position: Forward/Guard Height: 6-1 Weight: 160 Birthdate: 4/25/78 College: Old Dominion '01 Experience: 7th WNBA Season How Acquired: Signed as a free agent (1/29/09)

WNBA TRANSACTIONS 1/29/09: Signed as a free agent with Sacramento...3/13/07: Signed as a free agent with Houston...4/19/02: Selected by Sacramento in the first round (12th overall) of the 2002 WNBA Draft.

Averaged 7.8 ppg (.492 F6%, .500 3F6%, .692 F7%), 3.3 rpg, 1.5 apg, 1.3 spg, 0.3 bpg and 22.7 mpg through 26 games played (22 starts with Houston)...Played a season-high 34 minutes and recorded a season-high five defensive rebounds vs. Seattle (6/14)...Recorded a season- and career-high hight steads in addition to a season-high 15 points (including a season-high seven field goals made) vs. Washington (6/18)...Tallied a season-high two blacks at Minnesota (6/21), which also tied her career record...Tallied new season- and career-high in total rebounds (10) and offensive rebounds (6) at Connecticut (7/1)...Attempted a season-high six free throws at Atlanta (7/3)...Made a season-high one three-point field goal at Phoenix (7/8), which also tied her career mark.

WNBA CAREER HIGHLIGHTS Averaging 5.0 ppg (. .448 FG%, .250 3FG%, .602 FT%), 2.4 rpg, 1.1 apg, 1.0 spg, 0.1 bpg and 16.5 mpg in 207 games played with Sacramento and Houston...Recorded over 3,400 minutes. 1,000 points. 500 rebounds in addition to over 200 assists and steals through seven years in the WNBA...2007: Averaged 9.1 ppg (.454 FG%, .200 3FG%, .833 FT%), 4.0 rpg, 2.3 apg, 1.7 spg, 0.1 bpg and 29.6 mpg through 34 games...Recorded a season-high seven steals in addition to 16 points, six rebounds and two assists at Phoenix...Tied her season-high 18 points (7-for-10 from the field and 4-for-4 from the free throw line) and also tallied six rebounds, three steals and two assists vs. Washington... Scored a career-high 18 points and led the team in rebounds and assists with five apiece at Seattle...2006: Averaged 5.2 ppg (.430 FG%. - 3FG%. .563 FT%). 2.1 rpg. 0.9 ppg. 0.9 spg. 0.3 bpg and 15.8 mpg through 34 games played...Recorded a career-high four assists against Indiana (6/25)...Tallied a career-high 29 minutes played against Houston (6/14)...PLAYOFFS: Averaged 4.0 ppg (.381 FG%, - 3FG%, .800 FT%), 1.7 rpg, 1.3 apg, 0.7 spg, 0.1 bpg and 13.1 mpa...2005: Averaged 3.8 ppg, (.450 FG%, - 3FG%, .314 FT%), 2.0 rpg, 0.9 apg, 0.7 spg, 0.2 bpg and 12.0 mpg through 34 games played...Scored a season-high 12 points at Seattle (8/25)...Grabbed a career-high eight rebounds vs. Charlotte (7/26) and tied her career-high with four steals at Seattle (8/25)...PLAYOFFS: Averaged 3.8 ppg, (.500 FG%, --3FG%, .667FT%), 1.6 rpg, 0.5 apg, 0.6 spg, 0.4 bpg and 10.3 mpg through eight playoff games...Scored a career playoff-high 10 points and two blocks at Los Angeles (9/2)...2004: Averaged 4.1 ppg, (.470 FG%, - 3FG%, .552 FT%), 2.1 rpg, 0.7 apg, 0.9 spg, 0.2 bpg, and 14.1 mpg through 34 games played...Scored a career-high 17 points at Seattle (7/3)...Pulled down a season-high five rebounds at Indiana (6/10)...PLAYOFFS: Averaged 0.8 ppg, (.154 FG%, .000 3FG%, .250 FT%), 1.0 rpg, 0.7 apg, 1.2 spg, -- bpg and 11.3 mpg in six playoff games... 2003: Averaged 1.9 ppg, (.327 FG%, - 3FG%, .400 FT%), 1.7 rpg, 0.6 apg, 0.8 spg, 0.1 bpg and 8.6 mpg in 22 games...Stole the ball a career-high four times vs. Seattle (7/26)...Scored a season-high six points at San Antonio (8/7)...PLAY-OFFS: Averaged 0.5 ppg, (.333 FG%, -3FG%, - FT%) 0.8 rpg, 0.5 apg, - spg, - bpg and 3.8 mpg in four playoff games...2002: Averaged 1.7 ppg (.245 FG%, - 3PT%, .467 FT%), 1.6 rpg, 0.4 apg, 0.7 spg, 0.1 bpg and 8.6 mpg in 23 games (three started)... Tallied a season-high six points, pulled down a season-high seven rebounds at Houston (6/9).

MONARCHS PLAYERS

NATIONAL TEAM EXPERIENCE

Member of the 2008 Mali Women's Olympic Basketball Team in her home country's first-ever Olympic appearance... Recorded 24 points (.458 F6%, – 3F6%, .400 FT%), 12 rebounds, five assists and one steal in 55 minutes through two games.

INTERNATIONAL EXPERIENCE Played for Gambrinus Sika Brna in the Czech Republic during the 2008-09 offseason...Helped her team to an overall record of 27-11 after reaching the ZBL Finals...Recorded 411 points (10.8 ppg). 169 rebounds (4.4 rgp), 73 assits (1.9 qpg), 19 stedls (1.7 spg) and 10 blocks (0.3 bpg) in 922 minutes (24.5 mpg)... During the 2005-06 offseason played for Cavigal Nice Sports Basket in Nice, France and averaged 33.5 mpg, 14.3 ppg (50.4 F6% and 81.4 FF%), 6.2 rgg, 3.0 apg and 2.3 spg...Played for Yaya Maria Breagan in Spain for three offseasons...During the 2004-05 offseason averaged 14.5 ppg (45.2 F6%), 7.3 rgg, 2.1 apg, 2.5 spg and 3.4 mpg through 24 games played...During the 2003-04 offseason averaged 17.5 mg, 1.3 apg and 3.0 spg...In the 2002-03 offseason averaged 19 ppg and 8.1 rgg...In 1997-98 played on the Senegalese Champion, Dark Club...Averaged 18 points, 10 rebounds, eight assists and three steals per contest... Nemete of the Mali National Team since 1994...Nared MVP of club league in MVP of club league in Senegal...Name "Que on fBasketball" in both Mali and Senegal.

COLLEGE

LCI.

1111

111

1111

21

1111

1000

THE

101

100

2001-02: Basketball Time All-America Honorable Mention. . . All- CAA First Team, All-Defensive Team, All-Academic Team and All-Tournament Team. . . Averaged 11.7 points 8.1 rebounds per game. . . Shot 57% from the floor . . . Totaled 84 assists and 31 blocks. . . 2000-01: CAA Player of the Year... An All-CAA First Team. All-Defensive Team and All-Academic Team... Ranked in five different CAA categories... Team's second leading scorer averaging 13.7 points per game and ranking sixth in the CAA...Scored in double figures in all but 25 of 30 games...Netted 20 or more points four times including a career-high 27 points against VCU (2/28/01)...Shot 57.3% (168-of-293) from the floor and ranked 17th in the country in field goal percentage...Led the Lady Monarchs and finished fourth in the league in rebounds averaging 7.4 boards per outing...Recorded six double-doubles...Fourth on team in assists (82) and third in steals (49)... Tied for second in blocks with 25...Logged a new-career high swatting away four shots against ECU (2/4/01)...Eighth in the CAA in blocked shots...1999-00: All-CAA First Team, All-Defensive Team and All-Tournament Team...VaSID All-Virginia and Richmond Times Dispatch All-Virginia...Doubled scoring and rebounding efforts averaging 14 points and 7.5 rebounds per game...Scored in double figures 28 times...Seven double-doubles...Second on team in scoring and rebounding...Finished ninth in CAA in scoring, third in rebounding, second in field goal percentage (59.8), and fourth in steals (2.53)... Finished seventh in the nation in field goal percentage...Bested her career high with 25 points against Richmond (1/14/00)....Joined the elite Lady Monarch 20-rebound club with 20 against Southern Methodist (3/20/00) in the NCAA tournament... 1998-99: Averaged 6.2 points and 4.1 rebounds per game... CAA All-Tournament Team...Finished 13th in the CAA in steals (1.7)...Scored in double figures in eight games...Netted a career-high 16 points against American (1/12) and pulled down 11 rebounds against East Carolina in the CAA Championship game.

PERSONAL Born Bamako, Mali...Daughter of Aminata Fofana and Boubacar Sekou Maïga...Has 18 brothers and sisters...Married long-time boyfriend, Baba Ba on December 31, 2005 in Bamako, Mali...Mother and aunt played on the national team of Mali for many years Dean's List honoree at Old Dominion...In the summer of 2001 earned bachelors degree in information systems...2001 John and Mary Alice Peterson Scholarship recipient...Earned her master's degree in business administration from University of Phoenix.

WNBA REGULAR SEASON STATISTICS

										-Kebo	unas-								
SEASON	TEAM	G	MIN	FGM	FGA	PCT	FTM	FTA	PCT	OFF	DEF	TOT	AST	PF	DQ	STL	BLK	PTS	AVG
2002	Sacramento	23	197	13	53	.245	14	30	.467	18	19	37	9	37		15	3	40	1.7
2003	Sacramento	22	190	17	52	.327	8	20	.400	13	24	37	14	27		18	2	42	1.9
2004	Sacramento	34	480	62	132	.470	16	29	.552	35	36	71	25	63		29	6	140	4.1
2005	Sacramento	34	408	59	131	.450	11	35	.314	31	36	67	30	69		24	6	129	3.8
2006	Sacramento	34	535	75	158	.475	27	48	.563	35	38	73	30	80		32	9	177	5.2
2007	Houston	34	1008	122	269	.454	65	78	.833	39	98	137	77	113		57	3	310	9.1
2008	Houston	26	590	87	177	.492	27	39	.692	30	55	85	39	64		33	8	202	7.8
TOTALS		207	3408	435	972	.448	168	279	.602	201	306	507	224	453		208	37	1040	5.0
Three-Po	int Field Goa	ls: 20	02: 0-0) ();	2003:	0-0 ();	2004: 0)-0 ();	2005: 0	-0 ();	2006: 0-	1 (.000)	; 2007:	1-5 (.200); 2008:	1-2 (.	500); To	otals: 2-	8 (.250)

WNBA REGULAR SEASON CAREER-HIGHS

POINTS	18, twice	FTA	6, several times
MIN	37 at Sacramento, 6/16/07	OFF. REB.	6 at Connecticut, 7/1/08
FGM	7, several times	DEF. REB.	6, several times
FGA	13, twice	REB	10 at Connecticut, 7/1/08
3PM	1, twice	AST	6 vs. Sacramento, 6/11/07
3PA	1, several times	STL	8 vs. Washington, 6/18/07
FTM	6 at Minnesota, 8/4/07	BLK	2, several times

WNBA CAREER PLAYOFF STATISTICS

										Robo	onus									
SEASON	TEAM	G	MIN	FGM	FGA	PCT	FTM	FTA	PCT	OFF	DEF	TOT	AST	PF	DQ	STL	BLK	PTS	AVG	
2003	Sacramento	4	15	1	3	.333	0	0		1	2	3	2	4	0	0	0	2	0.5	
2004	Sacramento	6	68	2	13	.154	1	4	.250	3	3	6	4	11		7	0	5	0.8	
2005	Sacramento	8	82	13	26	.500	4	6	.667	5	8	13	4	16		5	3	30	3.8	
2006	Sacramento	9	118	16	42	.381	4	5	.800	8	7	15	12	23		6	1	36	4.0	
TOTALS		27	283	32	84	.381	9	15	.600	17	20	37	22	54		18	4	73	2.7	
Three-Po	int Field Goa	s: 21	003: 0-0) ():	2004:	0-1 (.000): 2005	: 0-0 (-): 2006	5:0-0 (-	-): Totals	: 0-1 (.0	000)							

-Rehounds

CHELSEA NEWTON

Position: Guard Height: 5-11 Weight: 154 Birthdate: 2/17/83 High School: Carroll College: Rutgers '05 Experience: 5th WNBA Season How Acquired: From Chicago in exchange for the Monarchs 2007 first round draft pick

WNBA TRANSACTIONS

2008 WNBA SEASON 3/23/07: Acquired from Chicago in exchange for the Monarchs 2007 first round draft pick...11/16/05: Selected by the Chicago Sky in the 2005 WNBA Expansion Draft...4/16/05: Selected by Sacramento in the second round (22nd overall) of the 2005 WNBA Draft.

Averaged 4.5 ppg (.400 F6%, .286 3F6%, .765 F1%), 1.3 rpg, 1.1 apg, 1.2 spg, 0.0 bpg and 15.1 mpg in 26 games played... Recorded a new coreer-high 18 points in the Monarchs 105-97 win over Phoenix on 7/12...Season-highs: points – 18 (vs. Phoenix, 7/12); rebounds – 5 (vs. Indiana, 6/24); assists – 6 (vs. Detroit, 7/20); steals – 5 (at Los Angeles, 8/28); blocks – 1 (at Minnesota, 6/12).

WNBA CAREER HIGHLIGHTS
Averaging 5.5 ppg (.376 F6%, .281 3F6%, .735FT%), 1.9 rpg, 1.5 apg, 1.0 spg, 0.1 bpg and 20.3 mpg through four WNBA seasons and 121 career games (.79 starts) with Sacramento and Chicago...Started all 34 regular season games in 2005 and all eight playoff games as a rookie with the Sacramento Monarchs...2007: Averaged 6.4 ppg (.376 F6%, .333 3F6%, .769 FT%), 1.8 rpg, 1.4 apg, 0.9 spg, 0.2 bpg and 20.5 mpg through 34 games played (34 started)...WNBA All-Defensive Sacond Team honorea...Scored in double figures in seven games...Scored a career-high 17 points vs. Houston (6/16)...Grabbed a season-high fiber rebounds at Indiana (8/5)...Dished out a season-high four assists at Houston (8/10)....PLAYOFFS: Averaged 3.0 ppg (.250 F6%, 1.000 3F6%, 1.000 FT%), 2.3 rpg, 1.0 apg, 0.3 bpg and 15.3 mpg through 14 games played (14 started)...U006: Averaged 6.5 ppg (.335 F6%, .265 3F6%, .738 FT%), 2.6 rpg, 2.1 apg, 1.3 spg, 0.3 bpg and 24.0 mpg through 27 games played (11 starts)... Scored a season-high 15 points at Washington (.79)...Pulled down a career-high nine rebounds at Indiana (8/13)...Stole the ball a career-high six times vs. San Antonio (6/17)...2005: Averaged 4.4 ppg (.403 F6%, .240 3F6%, .611 FT%), 1.9 rpg, 1.6 apg, 0.7 spg, 0.3 bpg and 21.0 mpg through 34 games played (34 games started)...Dished out a career-high six casists vs. San Antonio (6/13)... PLAYOFFS: Averaged 5.8 ppg (.429 F6%, .500 3F6%, .667 FT%), 1.8 rpg, 1.0 apg, 0.3 spg and 22.8 mpg in eight playoff games (eight started).



TI

101

MONARCHS PLAYERS

INTERNATIONAL EXPERIENCE

Played for Carispe La Spezia in Italy during the 2007-08 off-season, averaging 15.8 ppg, 4.9 rpg, 1.5 apg, 3.0 spg, 0.6 bpg, and 34.1 mpg through 26 games...During the 2005-06 off-season played for Raanana Hertzliya in Israel averaging 14.3 ppg, 4.7 rpg, 2.6 apg, 1.6 spg, 0.1 bpg and 32.4 mpg.

COLLEGE

2.6 apg, 1.6 spg, 0.1 bpg and 32.4 mpg.
Started 95 of 104 games at Rutgers. ...Averaged 9.5 points, 4.3 rebounds, 2.3 assists and 1.8 steals per contest...Scored in doubledigits in 50 games (four 20+ points) with two 10+ rebounding games and two double-doubles...2004-05: 2005 BIG EAST Conference Defensive Player of the Year....All BIG EAST Third Team...All-Met First Team honoree...Averaged 9.4 points, 4.1 rebounds, 2.3 assists and 2.1 steaks...Started 32 of 33 games...Recorded 15 challe-firsure arcning names. Second on the team with 70

ence Defensive Player of the Year...All BIG EAST Third Team...All-Met First Team honorea...Averaged 9.4 points, 4.1 rebounds, 2.3 assists and 2.1 steals...Started 32 of 33 games...Recorded 15 double-figure scoring games...Second on the team with 70 steals...2003-04: Named Rutgers Most Valuable Player...Averaged 11 points, 2.9 rebounds and 3.1 assists per game...Scored in double digits in 11 games (two 20+ points)...Battled through injuries to appear in 21 games for the Scorlet Knights, making 20 starts...Ranked 13th in steals per game (1.69) in the BIG EAST Conference-only statistics...Named BIG EAST Player of the Week (2/2)...2002-03: Started all 29 games ...Recorded 12.8 points, 4.9 rebounds, 2.5 assists and 1.9 steals per game...Recorded 22 double-digit scoring games, one double-figure rebounding game and one double-double...2001-02: Played in 21 games, making 14 starts...Averaged 6.5 points, 4.9 rebounds and 1.2 steals per game...Tallied three 10+ scoring games (one 20+ point game), one double-digit rebounding game and one double-duble...2001-02: Played in 21 games, making 14 starts...

PERSONAL

Parents are Waymond and Mary Newton...Has an older sister, Keidra and a nephew, Eric...Director of Player Development for alma mater, Rutgers University, during the 2006-2007 season...Played in the Phoenix/Women's Basketball Coaches Association (WBCA) High School All-America Game...Named a Phoenix/WBCA All-American, a Parade Third-Team All-American and an All-Star Girk Report Fourth-Team All-American as a senior...Averaged 26.8 points, 12.0 rebounds, 3.5 assists, 4.2 steals and 2.1 blocked shots per game as a senior a Carroll High School...Three-time First-Team All-State selection and earned Honorable Mention status as a freshnan... Two-time Northeast Louisiana Player of the Year...Honored as her district's Most Valuable Player her final three seasons...Named a Nike and Adidas All-American and also was an Honorable Mention All-American according to both Street & Smith's and USA Today in 2000.... Played for the Monroe Magic club team that reached the 1999 semifinals and the 1998 championship game at the AAU National Tournament...Competed in the high jump and long jump on the Carroll High School track and field team... A straight-A student at CHS in addition to being the class valedictoria and loss treasurer.

WNBA REGULAR SEASON STATISTICS

Rebounds SEASON TEAM G MIN FGM FGA PCT FTM FTA PCT OFF DEF TOT AST PF STI DO **BIK** PTS AVG 2005 Sacramento 34 715 60 149 .403 22 36 .611 32 66 55 102 24 34 0 9 148 4.4 71 58 2006 Chicago 27 648 52 155 .335 59 80 .738 19 52 69 0 36 176 6.5 7 2007 Sacramento 34 696 74 197 .376 60 73 .769 28 34 62 46 96 0 31 6 219 6.4 2008 Sacramento 26 393 38 95 .400 39 51 .765 13 22 35 28 56 0 30 1 117 4.5 Totals 121 2.453 224 596 .376 180 245 .735 92 142 234 187 323 0 121 23 660 5.5 Three-Point FG: 2005: 6-25 (.240); 2006: 13-49 (.265); 2007: 11-33 (.333); 2008: 2-7 (.286); Totals: 32-114 (.281)

WNBA REGULAR SEASON CAREER-HIGHS

POINTS	5 18 vs. Phoenix, 7/12/08	FTA	10, twice
MIN	34 at Charlotte, 8/12/06	OFF. REB.	4 at San Antonio, 7/1/06
FGM	6, twice	DEF. REB.	7 at Indiana, 8/13/06
FGA	12 vs. Seattle 6/7/07	REB	9 at Indiana, 8/13/06
3PM	2 at Phoenix, 5/21/05	AST	6 vs. Houston, 6/13/05
3PA	5 at Washington, 7/9/06	STL	6 vs. San Antonio, 6/17/06
FTM	10 vs. Phoenix, 7/12/08	BLK	3 at Los Angeles, 8/12/06

SEASON	TEAM	G	MIN	FGM	FGA	PCT	FTM	FTA	PCT	OFF	DEF	TOT	AST	PF	DQ	STL	BLK	PTS	AVG
2005	Sacramento	8	182	18	42	.429	8	12	.667	4	10	14	8	19	0	2	0	46	5.8
2007	Sacramento	3	46	3	12	.250	1	1	1.000	4	3	7	3	13	0	5	1	9	3.0
2008	Sacramento	3	44	5	7	.714	2	2	1.000	0	2	2	3	8	1	2	0	13	4.3
Totals		14	272	26	61	.426	12	16	.750	8	15	23	14	40	1	9	1	68	4.9
Three-Po	int FG: 200	5: 2-4	4 (.500); 200	7: 1-1 ((1.000);	2008: 1	-1 (1.0)00); Tot o	ıls: 4-6	(.667)								

TICHA PENICHEIRO #21



Position: Guard Height: 5-11 Weight: 145 Birthdate: 9/18/74 High School: Figueira da Foz, Portugal College: Old Dominion '98 Experience: 12th WNBA Season How Acquired: Selected in the first round (second overall) of the 1998 WNBA Draft

WNBA TRANSACTIONS 2008 WNBA SEASON 4/29/98: Selected in the first round (second overall) of the 1998 WNBA Draft

Averaged 8.6 ppg (.374 F6%, .286 3F6%, .809 FT%), 3.0 rpg, 5.2 apg, 2.0 spg, 0.1 bpg and 24.7 mpg in 33 games played (32 started), ...Became the first player in WNBA history to record 2,000 career assists. ...Also became the WNBA's all-time leader in steals with a career total of 655....Season-highs: points – 18 (at New Yark, 6/8); rebounds – 7 (vs. Minnesota, 6/12); blacks – 9 (twice); steals – 5 (vs. Minnesota, 6/12); blacks – 2 (at Phoenix, 9/5).

MONARCE.

WNBA CAREER Averaging 6.5 ppg (.339 FG%, .242 3PT%, .714 FT%), 3.4 rpg, 6.0 apg, 1.9 spg, 0.1 bpg and 30.0 mpg through 339 regular season HIGHLIGHTS games and 11 WNBA seasons with Sacramento...All-time WNBA leader in both assists (2,023) and steals (655)...Played over 10,000 minutes in a Monarchs uniform...Scored over 2,200 points, dished out more than 2,000 assists and grabbed over 1,100 rebounds, ... Received Honorable Mention honors for the WNBA's All-Decade Team. ... 2007: Averaged 5.7 ppg. (.314 FG%, .214 3FG%) .822 FT%), 2.6 rpg, 4.5 apg, 1.5 spg, 0.0 bpg and 23.7 mpg through 32 games played (32 started)...Scored in double figures in six games...Led the Monarchs in assists 22 times...Season-high 19 points and six rebounds vs. Los Angeles (7/24)...Dished out a season-high 10 assists at Houston (6/11)...PLAYOFFS: Averaged 6.0 ppg (.273FG%, .000 3FG%, .600 FT%), 2.3 rpg, 5.0 apg, 2.3 spg, - bpg and 23.0 mpg through three playoff games (three starts)...2006: Averaged 5.4 ppg (.339 FG%, .194 3FG%, .792 FT%), 2.7 rpg, 3.4 apg, 1.7 spg, 0.1 bpg, and 24.9 mpg through 34 games played (34 started)...Ranked ninth in the WNBA in steals per game and total steals (58)... Scored a season-high 15 points twice... Dished out a season-high eight assists at San Antonio (8/3)...Pulled down a season-high nine boards at Washington (7/7)...PLAYOFFS: Averaged 5.0 ppg (.294 FG%, .286 3FG%, .647 FG%), 2.3 rpg, 3.8 apg, 1.2 spg, -- bpg and 23.8 mpg in nine playoff games played (nine started)...Grabbed a playoff career-high seven rebounds vs. Los Angeles (8/24)...2005: Averaged 5.7 ppg (.314 FG%, .195 3FG%, .790 FT%), 2.9 rpg, 4.4 apg, 1.4 spg, 0.2 bpg, and 27.3 mpg through 34 games played (33 started)...Ranked sixth in WNBA in total assists (149) and seventh in assists per game...Scored a season-high 15 points vs. Indiana (6/7)...Dished out a season-high 10 assists at Minnesota (5/29)...Pulled down a season-high eight boards vs. Los Angeles (6/4)...PLAYOFFS: Averaged 5.3 ppg (.323 FG%, .000 3FG%, .800 FG%), 4.0 rpg, 5.2 apg, 1.0 spg, 0.2 bpg and 27.0 mpg in six playoff games started...Sat out the two playoff games in the Houston series due to a sprained left ankle...2004: Averaged 6.0 ppg (.354 FG%, .338 3FG%, .714 FT%), 3.1 rpg, 4.9 apg, 1.9 spg, 0.1 bpg and 29.4 mpg through 33 games played (32 started)...Ranked fourth in WNBA in total assists (163) and assists per game, fifth in steals per game and sixth in total steals (64)... Scored a season-high 15 points vs. Phoenix (7/22)... Dished out a season-high 10

MONARCHS PLAYERS

WNBA CAREER HIGHLIGHTS (CONT.) assists at Connecticut (7/9)...PLAYOFFS: Averaged 4.2 ppg (.222 FG%, .292 3FG%, .688 FG%), 3.3 rpg, 5.3 apg, 2.5 spg, 0.3 bpg and 32.2 mpg in six playoff games started...Stole the ball a playoff career-high four times vs. Seattle (10/1)...2003: Averaged 5.4 ppg (.302 FG%, .250 3FG%, .579 FT%), 3.5 rpg, 6.7 apg, 1.8 spg, 0.0 bpg and 32.1 mpg in 34 games (all started)...Two double-doubles...Set a new WNBA/career-high record with 10 steals as the Monarchs defeated the San Antonio Silver Stars, 89-76 (7/10)...Recipient of the 2003 WNBA Cascade Dish & Assist Award...Scored a season-high 16 points vs. Indiana (6/14)...Dished out a season-high 15 assists at Cleveland (7/15)...PLAYOFFS: Averaged 4.2 ppg (.333 FG%, .250 3FG%, .875 FT%), 2.3 rpg, 3.0 apg, 1.0 spg, 0.5 bpg and 24.0 mpg in six playoff games started...2002: Averaged 8.5 ppg (.377 FG%, .242 3PT%, .750 FT%), 4.3 rpg, 8.0 apg, 2.7 spg, 0.04 bpg and 35.5 mpg in 24 games (all started) . . . All-WNBA Second Team honoree... Missed eight regular season games due to a right shoulder sprain...Led the WNBA in assists per game, setting a new league record for highest average in a season...Ranked first in WNBA with 192 total assists, despite missing eight games...Penicheiro has now led the league in assists per agme for five consecutive seasons... She also passed the 1,000 mark in total assists in her career (1,050)... Tied her career-high and a WNBA record of 16 assists in a game vs. Los Angeles (8/16)...Set a career-high in minutes played in a game with 48 versus New York (6as...Ranked first in WNBA in assists per game, 10th in steals per game...Two double-doubles...PLAYOFFS: Averaged 6.2 ppg (.250 FG%, .368 3 PT%, 1.00 FT%), 3.8 rpg, 6.6 apg, 0.60 spg, 0.80 bpg and 32.6 mpg in five playoff games started...2000: Averaged 6.9 ppg (.368 FG%, .200 3PT%, .579 FT%), 3.0 rpg, 7.9 apg, 2.3 spg, 0.2 bpg and 31.2 mpg in 30 games (all started)... Led the WNBA in assists and finished fourth in steals...Tallied 10-plus points seven times and 10-plus assists 11 times...Led the team in scoring once and assists 25 times...Four double-doubles...Recorded her 500th career assist at Seattle (6/15)...Scored a season-high 17 points and seven steals at Houston (6/6)...Named to the 2000 Western Conference All-Star Team as a starter and recorded three points, two rebounds, four assists and one steal in 18 minutes... Missed two games with plantar fasciitis in the right foot... PLAYOFFS: Averaged 8.0 ppg, 3.5 rpg, 7.0 apg and 38.5 mpg in 2 games...1999: Named First-Team All-WNBA after averaging 7.3 ppg (.320 FG%, .158 3PT%, .664 FT%), 4.8 rpg, 7.1 apg, 2.1 spg, 0.16 bpg and 35.0 mpg, starting all 32 games...Led the WNBA in assists for the second straight season... Also ranked third in minutes and sixth in steals... Led the team in scoring twice, rebounding twice and assists 30 times...Dished out 10 or more assists six times (Monarchs 4-2)...Scored in double figures seven times...Selected to play in the Inaugural WNBA All-Star Game (7/14)...Scored a career-high 27 points vs. Minnesota (7/27)...Recorded a season-high 14 assists vs. Minnesota (6/22)...Tied a career-high with 14 rebounds in the season opener at Los Angeles (6/10)...PLAYOFFS: Averaged 4.0 ppg, 4.0 rpg and 3.0 apg through one game and 20 minutes...1998: Finished third in Rookie of the Year balloting after averaging 6.3 ppg (.333 FG%, .233 3PT%, .642 FT%), 4.7 rpg (23rd in league, second among guards), and a team-high 7.5 apg (first in league), 2.2 spg (fourth in league), 0.1 bpg and 36.0 mpg (first in league) in 30 games (started 30)...Led the team in scoring once, rebounding six times and assists 29 times...Dished out a WNBA-record 16 assists at Cleveland (7/29)...Recorded 10 or more assists eight times...In mid-July. tallied 10 or more assists in five of six agmes...Registered three or more steals 10 times...Grabbed a season-high 14 rebounds vs. Utah (8/15)... Two double-doubles...Scored in double figures in seven games (Monarchs were 6-1)... Only Monarchs player to start in all 30 games.

INTERNATIONAL

THE

LCI.

1111

1111

1111

1111

199.0

1000

TH

.....

100

Played for GEAS Sesto San Giovanni in Milan, Italy, during the 2008-09 off-season... Helped her team reach the quarter-finals in the Italian league playoffs and tallied 18 points, nine steals, seven rebounds and five assists during playoff games... Finished the season with 319 points (11.8 ppg), 135 rebounds (5.0 rgg), 113 steals (4.2 spg), 106 assists (3.9 gpg) and five blacks (0.2 bpg) in 949 minutes (35.1 mpg)...For the second off-season played for Spartak in Moscow, Russia in 2006/2007 averaging 6.2 ppg (.386 F6%, .286 3F6%, .807 FF%), 502 rgg, 4.6 apg, 2.1 spg, 0.1 bpg and 27.2 mpg...Won the 2006 FIBA Women's Euroleague Championship...During the 2005-06 off-season played for Spartak, averaging 34.3 mpg, 10.0 ppg, 4.3 rpg, 5.9 apg and 2.5 spg and helped her team win the FIBA EuroCup...During the 2004-05 off-season played for LSDV in Valenciennes Cedex, France, with fellow Monarchs teammate Chantelle Anderson, averaging 5.5 ppg, 4.4 rpg and 5.2 apg ...During the 2003-04 off-season, played 40 games for UMMC Exteriniburg in Russia where the team finished second in the tournament for the Russian Championship....Averaged 5.3 pg, while shooting 44.6% form the floor and averaging 2.6 rpg, 3.4 apg and 2.7 spg...Played for Team Roverts in Italy during the 2001-2002 off-season...Led Polpharmo VBW Clima to the Polish Championship in 1999-2000...Played professionally in Portugal during the 1998-99 season....one of 12 WNBA players who participated on the 1998 WNBA Razil Touring Team that competed in exhibition games against club teams from Brazil...Member of the Portuguese National Team and represented her country for the first time when she was just 14.

COLLEGE Currently ranks 4th all-time in the NCAA with 161 steals for a season (1998 - nation leading and 1997)...Ranks 2nd all-time in the NCAA with 591 career steals and 5th all-time in the NCAA with 939 career assists...Two-time Kodak and Associated Press First-Feam All-CAA (Colonial Athletic Association) and two-time (CAA All-Tournament Team...Averaged 9.8 ppg (.440 F6%, .275 3PT%, .628 Ff%), 4.7 rpg, 7.1 apg and 4.44 spg in 133 games during her four-year collegiate career...During her tenure, ODU posted a record of 119-14 (.895), won four conference titles and made four postseason tournament appearances...Set an NCAA Final Four record with eight steals in the 1997 Championship Game loss to Tennessee...Two-time CAA Player of the Year winner (1996-97, 1995-96)...Named to the CAA All-Defensive Team three times (1995-96, 1996-97, 1997-98)....1994-95 CAA Rookie of the Year...Finished career as the conference's all-time leader in steals (591) and ranked second in assists (939)...Led the CAA in assists and steals during all four collegiate secons...Scored a career-high 25 points vs. Tennessee (1/7/97)....Provided with an additional year of eligibility under Proposition 68 which allowed partial qualifiers a fourth season of competition if they received an undergraduate degree prior to their fifth academic year.

PERSONAL

Full name is Patricia Nunes Penicheiro (Pen-a-CHAIR-o)...Goes by Ticha (TEE-sha)...Completed degrees in communications and interdisciplinary studies at Old Dominion...Father, Joao, was a former basketball player and now coaches her older brother, Paulo, who plays professionally in Portugal...Became an aunt during the 2008-09 off-season as her brother and his wife welcomed their first child, Joao Miguel ... Collects watches and clothes...Speaks fluent Portuguese and conversational Italian...Enjoys listening to R&B music... Would like a career in broadcasting when playing days are over ... An ardent supporter of the Special Olympics and supports ovarian cancer research, to honor one of her best friends who was diagnosed with the disease...Interned in college at WTIKR-TV3, WGH Radio and Old Dominion's Teletechnet program.

TICHA PENICHEIRO #21

WNBA REGULAR SEASON STATISTICS

SEASON	TEAM	G	MIN	FGM	FGA	PCT	FTM	FTA	PCT	OFF	DEF	TOT	AST	PF	DQ	STL	BLK	PTS	AVG
1998	Sacramento	30	1080	55	165	.333	70	109	.642	13	128	141	224	90	1	67	3	190	6.3
1999	Sacramento	32	1120	71	222	.320	87	131	.664	29	126	155	226	87	1	67	5	235	7.3
2000	Sacramento	30	936	68	185	.368	62	107	.579	12	77	89	236	71	0	70	6	208	6.9
2001	Sacramento	23	744	42	124	.339	49	64	.766	6	80	86	172	58	1	40	8	144	6.3
2002	Sacramento	24	853	60	159	.377	75	103	.728	7	95	102	192	49	0	64	1	203	8.5
2003	Sacramento	34	1089	62	205	.302	44	76	.579	29	90	119	229	76	0	61	1	183	5.4
2004	Sacramento	33	970	63	178	.354	50	70	.714	14	88	102	163	64	0	64	2	199	6.0
2005	Sacramento	34	927	54	172	.314	79	100	.790	8	89	97	149	64	0	48	6	195	5.7
2006	Sacramento	34	846	58	171	.339	61	77	.792	10	81	91	116	56	0	58	2	183	5.4
2007	Sacramento	32	757	59	188	.314	60	73	.822	18	65	83	144	59	0	49	1	181	5.7
2008	Sacramento	33	816	83	222	.374	110	136	.809	19	80	99	172	80	1	67	4	284	8.6
Totals		339	10,14	1 675	1,991	.339	747	1,046	.714	165	999	1,164	2,023	754	4	655	39	2,205	6.5
3FG: 199	8: 10-43 (.2)	33); 1	1999:6-	38 (.15	B); 2000	: 10-50	(.200); 2	001:11	42 (.26	2); 2002:	8-32 (.2	50); 2003:	15-60 (.	250); 2004	: 23-68	(.338);	2005:	8-41 (.19	5); 200
103 13		1110			1000	ALC: 1 1													

-Rebounds-

6-31 (.194); 2007:3-14 (.214), 2008: 8-28 (.286); Totals: 108-447 (.242)

WNBA REGULAR SEASON CAREER-HIGHS

POINTS	27 vs. Minnesota, 7/27/99	FTA	15 vs. Detroit, 7/1/00
MIN	48 vs. New York, 6/13/02	OFF. REB.	4 at New York, 7/8/07
FGM	9 vs. Minnesota, 7/27/99	DEF. REB.	12, twice
FGA	17 vs. Indiana, 6/14/03	REB	14, twice
3PM	3, several	AST	16, twice
3PA	7 vs. Indiana, 6/14/03	STL	10 vs. San Antonio, 7/10/03
FTM	12 vs. New York, 6/13/02	BLK	3 vs. Portland, 7/27/01

WNBA CAREER PLAYOFF STATISTICS

										-venc	Julius-								
SEASON	TEAM	G	MIN	FGM	FGA	PCT	FTM	FTA	PCT	OFF	DEF	TOT	AST	PF	DQ	STL	BLK	PTS	AVG
1999	Sacramento	1	20	1	5	.200	2	2	1.000	0	4	4	3	1	0	1	0	4	4.0
1999	Sacramento	1	20	1	5	.200	2	2	1.000	0	4	4	3	1	0	1	0	4	4.0
2000	Sacramento	2	77	4	16	.250	5	6	.833	2	5	7	14	10	1	4	0	16	8.0
2001	Sacramento	5	163	10	40	.250	4	4	1.000	3	16	19	33	4	0	3	4	31	6.2
2003	Sacramento	6	144	8	24	.333	7	8	.875	1	13	14	18	12	0	6	3	25	4.2
2004	Sacramento	6	193	6	27	.222	11	16	.688	4	16	20	32	17	0	15	2	25	4.2
2005	Sacramento	6	162	10	31	.323	12	15	.800	2	22	24	31	9	0	6	1	32	5.3
2006	Sacramento	9	213	15	51	.294	4	14	.647	0	21	21	34	14	0	11	0	45	5.0
2007	Sacramento	3	69	6	22	.273	6	10	.600	3	4	7	15	9	0	7	0	18	6.0
2008	Sacramento	3	94	18	37	.486	2	3	.667	2	10	12	19	7	0	7	1	41	13.7
Totals		41	1134	78	253	.308	60	81	.741	17	111	128	199	88	1	60	11	237	5.8
	799: 0-0 (.000	1); 20	00: 3-6	(.500);	2001:7	-19 (.368)); 2003:	2-8 (.	250); 2004	4: 2-15	5 (.133); 2	005: 0-4	(.000); 2	006: 4-14	(.286); 1	2007: 0-	3 (.000);	2008: 3	-4 (.750);
Totals: 2	21-73 (.288)																		

-Rohounds

WNBA GEOGRAPHY



11

NICOLE POWELL

Position: Forward Height: 6-2 Weight: 175 Birthdate: 6/22/82 High School: Mountain Pointe College: Stanford '04 Experience: 6th WNBA Season How Acauired: From Charlotte, alona with Olympia Scott-Richardson and Erin Buescher, for Tanaela Smith and a 2006 second round draft pick (3/3/05)

WNBA TRANSACTIONS

WNBA CAREER

HIGHLIGHTS

3/3/05: Traded by Charlotte to Sacramento, along with Olympia Scott-Richardson and Erin Buescher for Tangela Smith and a 2006 second round draft pick...4/17/04: Selected by the Charlotte Sting in the first round (third overall) of the 2004 WNBA Draft.

2008 Averaged 13.6 ppg (.377 FG%, .411 3FG%, .740 FT%), 4.4 rpg, 1.4 apg, 1.2 spg, 0.2 bpg and 26.6 mpg in 34 games played... WNBA SEASON Led the team in scoring with her 463 points (13.6 ppg)...Second on the team in steals (40)...Third on the team in rebounds (150)... Season-highs: points - 28 (at Washington, 6/11); rebounds - 9 (several times); assists - 5 (vs. Phoenix, 7/12); steals - 5 (vs. Seattle, 9/9); blocks - 1 (several times).

> Averaging 10.3 ppg (.377 FG%, .393 3FG%, .862 FT%), 4.0 rpg, 1.5 apg, 1.1 spg, 0.3 bpg and 25.1 mpg through five WNBA seasons and 167 career games with the Sacramento Monarchs and Charlotte Sting...Played over 4,000 minutes in the WNBA...2005 WNBA Most Improved Plaver...Scored over 1,700 points in the WNBA...Made over 250 three-pointers...Grabbed over 650 rebounds...2007: Averaged 12.8 ppg, (.376 FG%, .380 3FG%, .964 FT%), 5.6 rpg, 1.7 apg, 1.4 spg, 0.4 bpg and 29.0 mpg through 34 games played (34 started) ... Finished the season ranked first in the WNBA in free-throw percentage and sixth in three-point fieldaoals made (62)....Scored in double fiaures in 23 aames....Led the Monarchs in scoring six times and in rebounds seven times.... Recorded three double-doubles...Scored a career-high 29 points vs. Minnesota (7/29)...Grabbed a career-high 12 rebounds at Los Angeles (6/22)...PLAYOFFS: Averaged 15.3 ppg (.457 FG%, .300 3FG%, 1.000 FT%), 5.7 rpg, 1.7 apg, 1.3 spg, 0.3 bpg and 26.7 mpg through three playoff games... 2006: Averaged 9.6 ppg (.375 FG%, .353 3FG%, .816 FT%), 3.9 rpg, 1.8 apg, 1.2 spg, 0.4 bpg, and 26.1 mpg through 34 games played (34 started)...Finished tied-sixth in the WNBA for most three-point field goals made (55)...Grabbed a season-high nine rebounds at Houston (6/14)...Dished out a career-high tving six assists at Los Angeles (6/18)... Scored in double figures 16 times and was the Monarch's high scorer eight times... PLAYOFFS: Averaged 11.8 ppg (.527 FG%. 500 3FG%. 846 FT%). 4.6 rpg. 1.6 apg. 1.6 spg. 0.1 bpg and 28.3 mpg through nine games played (nine started)... Tallied a playoff-high 21 points, four assists and three steals at Detroit (8/30)... 2005: Averaged 10.7 ppg (.379 FG%, .415 3FG%, .806 FT%), 3.6 rpg, 1.8 apg, 1.1 spg, 0.5 bpg, and 29.1 mpg through 34 games played (34 started)...Recipient of the WNBA's Most Improved Award...Finished the season ranked first in the WNBA in three-point field goals made (66)...Scored a season-high 25



1111

1000

1.000

TI

.....

MONARCHS PLAYERS

WNBA CAREER HIGHLIGHTS (CONT.) points vs. Detroit (7/24)...Grabbed a season-high six rebounds, five times...Dished out a career-high six assists, twice...Recorded a career-high three blocks at Phoenix (6/12)...PLAYOFFS: Averaged 11.0 ppg (.385 FG%, .476 3FG%, .800 FT%), 2.5 rpg, 1.9 apg, 0.9 spq, 0.1 bpg and 32.1 mpg through eight games played (eight started)...Scored a playoff-high 18 points, twice...2004: Averaged 4.3 ppg (.413 RG%, .414 3FG%, .800 FT%), 2.3 rpg, 0.5 apg, 0.5 spg, 0.1 bpg, and 12.4 mpg during her rookie campaign with Charlotte...Appeared in 31 games, missing three due to an ankle injury...Tallied 13 points and seven rebounds in the double overtime win over Los Angeles (6/20), including the three-pointer at the end of regulation to send the game into OT...Scored in double-digits in four consecutive games prior to the Olympic break...Scored a career-high 14 points on three occasions during that stretch...Led the team in scoring twice and in rebounding on four occasions... Named the recipient of the WNBA's Community Assist Award for the month of July for her work in the community.

A member of the USA Basketball Team that won a silver medal at the 2003 Pan Am Games...Won a bronze medal with Team USA at the 2001 FIBA Junior World Championships in the Czech Republic and a gold medal at the Women's Junior World Qualifying Tournament in Argenting.

EXPERIENCE

TEAM

Played for Fenerbahce in Istanbul, Turkey, during the 2008-09 off-season... Helped her team win the Turkish league title as she tallied 42 points, 19 rebounds, seven steals and four assists during the playoffs...Finished the season with 175 points (17.0 ppg), 65 rebounds (4.1 rpg), 30 assists 1.9 apg), 25 steals (1.6 spg) and one block (0.1 bpg) in 451 minutes (28.2 mpg), including both league and FIBA games...Played for CSKA in Moscow, Russia, during the 2007-08 off-season and averaged 8.3 ppg, 3.7 rpg, 1.5 apg, 0.9 spg, 0.2 bpg and 22.4 mpg...Played for Perfumerias Avenida in Spain during the 2006-2007 off-season, averaging 15.8 ppg (.435 FG%, .430 3F6%, .823 FT%), 7.2 rpg, 1.8 apg, 1.6 spg, 0.3 bpg and 34.2 mpg...During the 2005-06 off-season, played for Fenerbahce in Istanbul, Turkey, averaging 34.1 mpg, 20.8 ppg (48.0 FG%, 44.5 3FG%, 85.8 FT%), 8.4 rpg, 2.1 apg and 1.5 spg...Played for Basket Spezia Club in LaSpezia, Italy, during the 2004-05 off-season and averaged 16.9 ppg and 7.0 rpg.

COLLEGE Averaged 17.3 points, 9.6 rebounds and 4.8 assists during her college career...Stanford's all-time leader in career rebounds (1,143) and third all-time leading scorer (2,062)... Also ranked second in free throws made (457) and attempted (551), third in three-pointers attempted (518), fourth in three-pointers made (201), and fifth in assists (577)...Holds Stanford's single season (346) and single agme (21) rebounding records...Named to the Associated Press All-America First Team in 2004...Received Associated Press Second-Team nominations in 2003 and 2002...Earned Kodak First Team All-America honors in 2004, 2003, and 2002, becoming the only three-time Kodak All-American in Stanford's history... Averaged 20.2 points and 11.2 rebounds in 31 games as a senior while guiding her team to the Elite Eight, where she was named the Most Outstanding Player in the NCAA Tournament Midwest Region ... In 2004, was selected as a finalist for the Naismith Award (third nomination), the State Farm Wade Trophy and the inauaural Wooden Award... Recorded six triple-doubles and 51 double-doubles in her collegiate career...The only player in Pac-10 history to have recorded more than one career triple-double...Earned the Pac-10 Player of the Year Award twice (2003-04; 2001-02) and was named to First-Team All-Pac 10 in each of her four seasons...Named the Pac-10 Freshman of the Year in 2001.

PERSONAL Full name is Nicole Kristen Powell...Maiored in urban studies at Stanford...In high school, was named a 2000 Parade Magazine First Team All-American and the Arizona Player of the Century by the Arizona Republic... An all-region selection in both tennis and track...

WNBA REGULAR SEASON STATISTICS

										-Kebo	unas-								
SEASON	I TEAM	G	MIN	FGM	FGA	PCT	FTM	FTA	PCT	OFF	DEF	TOT	AST	PF	DQ	STL	BLK	PTS	AVG
2004	Charlotte	31	384	50	121	.413	8	10	.800	10	61	71	16	37	0	15	4	132	4.3
2005	Sacramento	34	988	120	317	.379	58	72	.806	32	92	124	62	83	0	39	16	364	10.7
2006	Sacramento	34	886	116	309	.375	40	49	.816	25	106	131	61	82	0	42	15	327	9.6
2007	Sacramento	34	986	147	391	.376	80	83	.964	65	126	191	58	63	0	48	12	436	12.8
2008	Sacramento	34	904	161	437	.368	63	75	.740	41	109	150	46	78	2	40	6	463	13.6
Totals		167	4,152	594	1,575	.377	249	289	.862	173	494	667	243	343	2	184	53	1,722	10.3
Three-po	oint FG: 2004	1: 24	-58 (.4]	14): 20	05: 66-	159 (415): 20	06: 55	-156 (.3	53): 20	07: 62-1	63 (.38)): 2008	: 78-190	(.411):	Totals:	285-72	6 (.393)	

WNBA REGULAR SEASON CAREER-HIGHS

POINTS	29 vs. Minnesota 7/29/07	FTA	11 vs. Washington, 8/12/07
MIN	43, twice	OFF. REB.	6 at Los Angeles, 6/22/07
FGM	12 at Washington, 6/11/08	DEF. REB.	9 at Seattle, 6/7/07
FGA	19, several	REB	12 at Los Angeles, 6/22/07
3PM	5, several	AST	6, several
3PA	10 vs. Phoenix, 7/12/08	STL	5 vs. Seattle, 9/9/08
FTM	11 vs. Washington, 8/12/07	BLK	3 at Phoenix, 6/12/05

WNBA CAREER PLAYOFF STATISTICS

SEASON	TEAM	G	MIN	FGM	FGA	PCT	FTM	FTA	PCT	OFF	DEF	TOT	AST	PF	DQ	STL	BLK	PTS	AVG	
2005	Sacramento	8	257	30	78	.385	8	10	.800	2	18	20	15	16	0	7	1	88	11.0	
2006	Sacramento	9	254	39	74	.527	11	13	.846	8	33	41	14	26	0	14	1	106	11.8	
2007	Sacramento	3	80	16	35	.457	11	11	1.000	4	13	17	5	7	0	4	1	46	15.3	
2008	Sacramento	3	90	20	39	.513	10	10	1.000	5	13	18	8	11	0	3	1	54	18.0	
Totals		23	682	105	226	.465	40	44	.909	19	77	96	42	60	0	28	4	294	12.8	
Three-Poi	int FG: 2005	: 20-	42 (.4)	76): 20	06:17	-34 (.50)): 200	7: 3-10) (.300):	2008: 4	4-16 (.2	50): Tota	ls: 44-10)2 (.431)						

-Rehounds





Position: Guard Height: 5-11 Weight: 155 Birthdate: 1/9/83 High School: Miami Edison College: Louisiana State '06 Experience: 4th WNBA Season How Acquired: Selected in the first round (14th overall) of the 2006 WNBA Draft

WNBA TRANSACTIONS

4/5/06: Selected in the first round (14th overall) of the 2006 WNBA Draft.

2008 WNBA SEASON Averaged 6.8 ppg (.405 F6%, .367 3F6%, .696 F7%), 1.1 rpg, 0.9 apg, 1.1 spg, 0.2 bpg and 18.4 mpg in 29 games played...Set a new career-high in points, with her 17 at Atlanta on 7/22...Season-highs: points – 17 (at Atlanta, 7/22); rebounds – 3 (twice); assists – 3 (several times); steals – 3 (several times); blocks – 1 (several times).

WNBA CAREER HIGHLIGHTS HIGHLIGHTS Averaging 5.9 ppg (.394 F6%, .299 3F6%, .719 FT%), 1.2 rpg, 0.7 apg, 1.0 spg, 0.2 bpg and 16.2 mpg through 96 games ployed (24 storted)...Ployed over 1,500 minutes and scored over 550 points in a Monarchs uniform...2007: Averaged 5.8 ppg, (.406 F6%, .250 3F6%, .714 FT%), 1.4 rpg, 0.9 apg, 1.1 spg, 0.3 bpg and 15.4 mpg through 34 regular season games played.... Scored in double figures in five games...Scored a season-thigh 13 points vs. Detroit (6/23)...Grabed a caree-high five rebounds at Washington (5/22)...PLAYOFFs: Averaged 3.3 ppg (.273 F6%, .000 3F6%, .667 FT%), 1.7 rpg, 0.7 apg, 1.0 spg, 0.7 bpg and 18.3 mpg through three playoff games...2006: Averaged 5.2 ppg (.372 F6%, .294 3F6%, .818 FT%), 1.1 rpg, 0.5 apg, 0.9 spg, 0.1 bpg and 15.2 mpg in 33 games played (21 started)...Scored a season-high 15 points vs. Los Angeles (6/23)...Recorded a season-high four steals vs. Connecticut (7/15)...PLAYOFFS: Averaged 3.3 ppg (.417 F6%, .375 3F6%, .875 FT%), 1.0 rpg, 0.4 apg, 0.7 spg, -- bpg and 8.2 mpg in nine playoff games.

INTERNATIONAL EXPERIENCE Played for Vomero Basket Napoli in Naples, Italy during the 2008-09 off-season...Averaged 12.8 ppg (.474 FG%, .256 3FG%, .578 FT%), 3.6 rpg, 0.4 apg, 2.9 spg, 0.3 bpg and 31.8 mpg in 11 games played...Played her first season overseas with AB Contern in Luxembourg during the 2006-2007 off-season...Averaged 37.5 mpg, 25.0 ppg (.438 FG%, .194 3FG%, .696 FT%), 7.8 rpg, 2.3 apg and 5.3 spg in six games played.

MONARCHS PLAYERS

COLLEGE Finished her collegiate career ranked 15th all-time on LSU's career scoring list and seventh all-time in steals (231)...2005-2006: Started all 35 games averaging 8.6 points (41.0 FG%), 2.5 rebounds, 2.2 assists, 0.6 blocks and 1.8 steals per game...Earned Second-Team All-SEC honors... Became the 25th player in school history to reach the 1,000 point milestone... Also became the seventh player in school history to record over 200 steals and the fifth player to make over 100 three-pointers...2004-05: Started all 36 games, averaging 8.9 points, 2.5 rebounds, 2.1 assists, 0.9 blocks and 2.2 steals per game...Scored a season-high 22 points in LSU's victory over Liberty in the Regional semifinals in Chattanooga, TN...Led the team with 78 steals, the 10th best single-season total in school history...Ended the season ranked fifth in the SEC in steals. 15th in 3-point field and percentage and 14th in blocked shots...Voted thirdteam All-Louisiana by the LSWA...2003-04: Returned to the team after missing the 2002-03 season to give birth to her daughter... Played in all 35 aames and started four averaging 8.5 points, 2.3 rebounds, 0.6 assists, 0.4 blocks and 1.3 steals per game... Finished fourth on the team in scoring and second in three pointers made...Poured in a career-high 25 points in just 23 minutes at Alabama in a 103-68 victory on Feb. 5...Led LSU in scoring in four games...Scored in double figures in 14 games, including two games with 20 or more points...2002-03: Did not play...2001-02: Played in 29 games and started in nine, averaging 10.6 points, 4.2 rebounds, 1.7 assists, 0.4 blocks and 1.6 steals...Started the first eight games of her career at LSU and poured in a then-career-best 22 points in her collegiate debut against Grambling on Nov. 20... Finished the season fourth on the team in scoring with a 10.6 average... Scored in double figures in 15 games and led the team in scoring twice.

PERSONAL

LCI.

1111

111

111

1111

1111

100

T

.....

100

Full name is Scholanda Michelle Robinson (Dorrell)...Married Frederick Robinson on June 15, 2002...The couple has one daughter, Aishida, born Jan. 29, 2003...Daughter to Jennifer Boothe-Byer...Has two siblings, Lathanza Williams and G. Jelani Frederick... Majored in kinesiology...Led her high school team to the Florida State Title her senior year scoring 25 points in the championship garme...Named a Street and Smith High School All-American...USA Today honorable mention All-USA selection...Ranked in the Blue Star Report as the sixth best high school player in the nation...Rated as one of the top-10 high school guards in the country by All-Star Girl's Report.

WNBA REGULAR SEASON STATISTICS

									-Kepo	unas-								
SEASO	N TEAM G	MIN	FGM	FGA	PCT	FTM	FTA	PCT	OFF	DEF	TOT	AST	PF	DQ	STL	BLK	PTS	AVG
2006	Sacramento 3	3 502	64	172	.372	18	22	.818	9	27	36	17	43	0	29	4	171	5.2
2007	Sacramento 3	4 525	69	170	.406	50	70	.714	23	25	48	30	55	0	37	10	196	5.8
2008	Sacramento 2	9 535	66	163	.405	55	79	.696	10	22	32	24	53	0	32	6	198	6.8
Totals	9	6 1,5	58 199	505	.394	123	171	.719	42	74	116	71	151	0	98	20	565	5.9
Three-p	oint FG: 2006:	25-85	(.294); 2	007:8-	32 (.250); 2008	8: 11-30) (.367)	; Totals:	44-147	(.299)							

WNBA REGULAR SEASON CAREER-HIGHS

POINTS	17 at Atlanta, 7/22/08	FTA	14 vs. Washington 8/12/07
MIN	27 at Houston, 7/2/06	OFF. REB.	3 vs. Seattle 8/3/07
FGM	6, twice	DEF. REB.	4 vs. Los Angeles, 6/23/06
FGA	11 at Atlanta, 7/22/08	REB	5 at Washington 5/22/07
3PM	3 vs. Los Angeles, 6/23/06	AST	3, several
3PA	7, twice	STL	4, three
FTM	8 vs. Washington 8/12/07	BLK	1, several

										-Kebo	unds-								
SEASON	TEAM	G	MIN	FGM	FGA	PCT	FTM	FTA	PCT	OFF	DEF	TOT	AST	PF	DQ	STL	BLK	PTS	AVG
2006	Sacramento	9	8.0	10	24	.417	7	8	.875	4	5	9	4	6	0	6	0	30	3.3
2007	Sacramento	3	55	3	11	.273	4	6	.667	2	3	5	2	3	0	3	2	10	3.3
2008	Sacramento	3	59	6	14	.429	1	2	.500	1	0	1	0	9	0	7	2	15	5.0
Totals		15	186	19	49	.388	12	16	.750	7	8	15	6	18	0	16	4	55	3.7
Three-Po	int FG: 200	6: 3-	8 (.37	5); 200	7: 0-1	(.000); 2	2008: 2	-3 (.66	7); Totals	: 5-12 (.417)								

DEMYA Walker



Position: Forward Height: 6-3 Weight: 170 Birthdate: 11/28/77 High School: Rancocas Valley College: Virginia '99 Experience: 10th WNBA Season How Acquired: Selected as the fifth overall pick in the 2003 WNBA Dispersal Draft

WNBA TRANSACTIONS 2008 WNBA SEASON 4/24/03: Selected by Sacramento as the fifth overall pick in the 2003 WNBA Dispersal Draft...5/1/00: Assigned to the Portland Fire as a free agent...5/18/99: Waived by the Minnesota Lynx...5/14/99: Assigned to the Lynx. Played in her first game of the season on Aug. 28 at Los Angeles after undergoing successful right knee surgery...Averaged 1.6 ppg (.455 F6%, .000 3F6%, .500 FT%), 0.9 rpg, 0.1 apg, 0.7 spg, 0.0 bpg and 7.4 mpg in 7 games played...Season-highs: points – 4

(twice); rebounds - 2 (twice); assists - 1 (vs. Seattle, 9/9); steals - 2 (at San Antonio, 9/13); blocks - n/a.

WNBA CAREER HIGHLIGHTS Averaging 8.3 ppg (.459 F6%, .163 3F6%, .604 FT%), 3.8 rpg, 1.4 apg, 0.7 spg, 0.5 bpg and 20.6 mpg through 10 WNBA seasons and 207 games with Portland and Sacramento...Scored over 1,700 career points, grabbed over 700 career rebounds, played over 4,200 minutes, blocked over 100 shots and made over 600 field goals...Named as a reserve for the 2005 WNBA All-Star game....2003 WNBA Off-Season Community Assist Award recipient....2007: Averaged 8.8 ppg, (.405 FG%, - 3FG%, .714 FT%), 5.0 ppg, 1.2 apg, 0.6 spg, 0.6 spg and 21.0 mpg through five regular season games played....Started only five games before ending her season with a torn patellar tendon...PLAYOFFS: Did not play due to injury...2006: Averaged 9.3 ppg (.436 FG%, - 3FG%, .655 FT%), 4.0 rpg, 1.4 apg, 0.7 spg, 0.3 bpg and 19.0 mpg through 23 games played (8 started)... Sat out 11 games after giving birth to her daughter in April (5/20-6/21)...Recorded a season-high 16 points vs. Houston (8/1) and nine rebounds at Seattle (7/18)...PLAYOFFS: Averaged 10.6 ppg (.441%, – 3FG%, .565%), 4.1 rpg, 2.6 apg, 0.7 spg, 0.6 bpg and 24.6 mpg through nine playoff games (nine started)...Tied a playoff career-high 17 points at Detroit (8/30) and seven rebounds vs. Los Angeles (8/24)... 2005: Averaged 14.1 ppg (.534 FG%, 1.000 3FG%, .645 FT%), 5.3 rpg, 2.2 apg, 1.3 spg, 0.6 bpg and 27.2 mpg through 22 games played (19 started)...Sat out 12 games due to a right knee injury (7/22-8/7 and 8/20-27)...Scored a career-Indig 24 points project (7) and (3). "Of the registration of th mpg through six playoff games...Missed two playoff games due to a right knee injury (8/31-9/2)...Scored a playoff-high 14 points at Connecticut (9/15)...**2004**: Averaged 8.4 ppg (.416 FG%, .000 3FG%, .602 FT%), 4.2 rpg, 2.5 apg, 0.7 spg, 0.4 bpg and 26.0 mpg through 34 games played (all started)...Dished out a career-high seven assists against Washington (7/18/04)...Dished out a career-high seven assists vs. Washington (7/18)...Scored a season-high 19 points vs. Minnesota (5/22)...Grabbed a season-high eight rebounds on three occasions...Recipient of the 2003 WNBA Off Season Community Assist Award...**PLAYOFFS:** Averaged 11.8 ppg (.556 FG%, - 3FG%, .647 FT%), 3.3 rpg, 2.3 apg, 1.0 spg, 1.3 bpg and 28.8 mpg in six playoff games started...Scored a playoff career-high 17 points at Los Angeles (9/28)...Blocked a playoff career-high five shots vs. Seattle (10/1)... 2003: Averaged 9.0 ppg (.459 FG%, .133 3FG%, .580 FT%), 4.4 rpg, 1.4 apg, 0.7 spg, 0.7 bpg and 21.7 mpg in 34 games played (21 started)... One double-double...Scored in double figures in 15 games...Scored a season-high 21 points against Seattle (7/26)...Grabbed a season-high 12 rebounds vs. Minnesota (8/9)... PLAYOFFS: Averaged 9.8 ppg (.436 FG%. - 3FG%. .550 FT%), 4.5 rpg, 1.7 apg, 0.2 spg, 0.5 bpg and 28.0 mpg in six playaff games started...Scored a playaff high 15 points at Houston (9/2)...2002: Averaged 10.9 ppg (.484F6%, .166 3PT%, .621 FT%), 5.0 rpg, 1.6 apg, 0.84 spg, 1.06 bpg and 27.4 mpg in 31 games (29 started)...

MONARCHS PLAYERS

WNBA CAREER HIGHLIGHTS (CONT.) Led team in both scoring and rebounding. ..Ranked 10th in the WNBA in field goal percentage, 12th in blocks per game and 13th in total blocks (154)... Recorded three double-doubles and scored in double figures 19 times...Scored a secon-high 21 points against Minnesota (7/10)...Secon-high: Rebounds: 14 versus Orlando (6/26); Blocks: four against Phoenix (7/21); Minutes: 39 versus Los Angeles (7/12)...Condidate for the WNBAS Most Improved Player Award...2001: Played in 21 games while averaging 14.1 mg, 5.4 ppg and 2.8 rpg...Missed 11 games with a tarm left Medial Collateral Ligament (MCL)...Shot .440 from the field...Didh't miss a shot in a loss to Sacramento an 8/8 (33-66, 1-1 31F6, 22-F1)...Scored a season-high 12 points versus Phoenix (6/4)...2000: Appeared in 30 of 32 games, overaging 3.1 ppg and 1.6 rgg and totated seven hocks, 17 steats and 19 assists on the season...Shot .398 from the field and .468 from the line...Started one game for the Fire at Los Angeles (7/11), scoring three points and grabbing one rebound in seven minutes of play due to foul trouble...Dished out a season-high five assists against Washington (7/9)...Averaged 3.8 ppg and 1.3 rgg while shooting...426 from the floor in the month of July...Averaged 4.6 ppg and 3.0 rgg while playing in 13.6 mgp in the find five games of the season.

INTERNATIONAL EXPERIENCE

LCI.

1111

111

USE

1000

1000

TH

101

Played for CCC Polkowice in Poland during the 2008-09 off-season. .. In three games and 55 minutes played, Walker tallied 15 points, nine rebounds, six steels and two assists. ...Played for Nodezhda in Russia during the 2007-08 off-season, averaging 8.4 ppg, 3.4 rpg, 1.3 apg, 0.9 spg, 0.4 bpg and 19.4 mpg. ...Played with CSK4 in Somaror, Russia for the third off-season in 2006-07, averaging 8.2 ppg (.471 FG%, .000 3FG%, .579 FT%), 4.8 rpg, 1.3 apg, 1.0 spg, 0.4 bpg and 18.0 mpg. ...Played seven games with VBM-SGAU during the 2005-06 off-season, averaging 1.1 apg, (.56.1 FG%) and 3.7 rpg. ...Played for two different teams during the 2004 off-season, first for Shoargong in Beijing, China, where she averaged 20.6 ppg (56.7 FG%) and 10.4 rpg, and was also named a WGLB All-Star, then for VBM-SGAU in Samara, Russia, during the latter part of the 2004 off-season, averaging 10 ppg (51.7 FG%) and 4.8 rpg. ... Played for Baltiskya Zevzda in St. Petersburg, Russia, during the 2003 off-season. ... Earned MVP honors as she helped her team win the 2004 FIBA Europe Cup and helped her team take third place in the Russian Basketball Championship. ... Averaged 17.6 ppg while shooting 51.8% from the floor and averaged 8.6 rpg, 3.3 apg and 1.6 spg through 30 games Also during the 2003 off-season, played four games with Woothank Hanse in Seoul, Koree, for the 2003 FIBA Women's Wold Cup and averaged 25 ppg, 47 FG%, 15 rpg, 4.3 apg... In addition, during the 2003-off season, played four games with Houston-based Everyone's Internet, a college exhibition team, averaging 14 ppg, 55 FG%, 7.3 rpg, 2.0 opg, 2.5 bpg.

COLLEGE Holds the top four spots in the Virginia record books for blocked shots in a season, including 95 in 1998 to place her in the No. 1 spot. . Also is Virginia's all-time leader with 330 career blocks which currently ranks 20th in the NCAA record books. . . Averaged 13.0 ppg and 6.9 rpg for her career. . . Virginia's all-time leader in career field goal percentage (.557). . . . Her 1,583 points ranks her ninth in school history. . Currently ranked among the ACC's all-time career leaders in three statistical categories: blocks (first), rebounds (21st) and field goal percentage (17th). . . Named the Cavalier of the Year in her senior year (1998-99 season) after leading the team in scoring, rebounding, field goal percentage and blocked shots. . . . Nomed an Honorable Mention All-American by the Associated Press (1999) . . . Kodak District All-America (1998 and 1999) . . . All-State selection by VaSID (1998) and Richmond Times-Dispatch (1998 and 1999) . . . Selected to the All-ACC First Team (1998 and 1999) . . . Named to the All-ACC Second Team (1997) An ACC All-Freshman team honoree (1996).

PERSONAL Full name is DeMya (de-My-a) Chakheia Walker...Her daughter, Zachara Catherine, was born on April 11, 2006...Earned her degree from Virginia in government...Named to the 1995 All-American first team by Stneet & Smith's, New Jersey High School Fernale Athlete of the Year, and Parade Mogziane All-America Second Team as a high school senior...Established a Ranccas Valley High School record for coreer rebounds (851), rebound average (14.2 rgg), most rebounds in a game (29), points in a season (675), and career points (1,546)...Daughter of Karolyn Charisse Sheppard and Reginald Walker, Sr...Has four borthers and ane Jean. Also has seven nieces (Keya, Taejah, Ayadele, Taeha, Kemi, Laila, & Olivia), and three nephews (Raason, Regie Ir., & El)...Member of Zeta Phi Beto Saroity, Inc...Wants to be an attomery in mergers & acquisitions after her playing days are over.

WNBA REGULAR SEASON STATISTICS

SEASON	TEAM	G	MIN	FGM	FGA	PCT	FTM	FTA	PCT	OFF	DEF	TOT	AST	PF	DQ	STL	BLK	PTS	AVG
2000	Portland	30	311	35	88	.398	22	47	.468	29	18	47	19	69	0	17	7	92	3.1
2001	Portland	21	297	44	100	.440	23	40	.575	29	29	58	10	51	0	7	12	113	5.4
2002	Portland	31	848	139	287	.484	59	95	.621	55	99	154	51	97	0	26	33	339	10.9
2003	Sacramento	34	737	111	242	.459	83	143	.580	61	88	149	47	95	0	25	23	307	9.0
2004	Sacramento	34	884	111	267	.416	62	103	.602	72	71	143	86	109	1	26	13	284	8.4
2005	Sacramento	22	598	125	234	.534	60	93	.645	47	70	117	48	66	1	28	13	311	14.1
2006	Sacramento	23	438	79	181	.436	55	84	.655	55	37	92	32	53	1	15	7	213	9.3
2007	Sacramento	5	105	17	42	.405	10	14	.714	17	8	25	6	11	0	3	3	44	8.8
2008	Sacramento	7	52	5	11	.455	1	2	.500	4	2	6	1	10	0	5	0	11	1.6
Totals		207	4.270	666	1.452	.459	375	621	.604	369	422	791	300	561	3	152	111	1.714	8.3
Three-poi	nt FG: 2000: ()-2 (.0	DOÓ); 20	01: 2-3	(.667);	2002:	2-12 (.167); 2003	: 2-15 (.	133); 2004	4: 0-10	(.000);	2005: 1-1	(1.000); 2	2006: 0-	0 (.000);	2007:0-) (.ÓOO);	
2008:0-	0 (.000); Toti	als: 7-	43 (.16	3)															

WNBA REGULAR SEASON CAREER-HIGHS

POINTS	24 at Washington, 6/26/05	FTA	12, twice
MIN	39 vs. Los Angeles, 7/12/02	OFF. REB.	7, twice
FGM	11 at Washington, 6/26/05	DEF. REB.	12 vs. Orlando, 6/26/02
FGA	18, twice	REB	14 vs. Orlando, 6/26/02
3PM	1, several	AST	7 vs. Washington, 7/18/04
3PA	2, several	STL	4 vs. Seattle, 7/26/03
FTM	8 vs. Phoenix, 6/10/05	BLK	4 at Phoenix, 7/21/02

WNBA CAREER PLAYOFF STATISTICS

SEASON	TEAM	G	MIN	FGM	FGA	PCT	FTM	FTA	PCT	OFF	DEF	TOT	AST	PF	DQ	STL	BLK	PTS	AVG
2003	Sacramento	6	168	24	55	.436	11	20	.550	14	13	27	10	17	0	1	3	59	9.8
2004	Sacramento	6	173	30	54	.556	11	17	.647	11	9	20	14	12	0	6	8	71	11.8
2005	Sacramento	6	165	26	52	.500	9	12	.750	7	11	18	21	19	0	3	0	61	10.2
2006	Sacramento	9	220	41	93	.441	13	23	.565	22	15	37	23	24	0	6	5	95	10.6
2007	Sacramento	DNP																	
2008	Sacramento	3	47	8	16	.500	4	5	.800	4	10	14	1	8	0	2	0	20	6.7
Totals		30	776	129	270	.478	48	77	.623	58	58	116	69	80	0	18	16	306	10.2
Three-poir	nt FG: 2003:	0-0 (-	-): 2004	1:0.0(): 200	5: 0-0 (-	-): 2006:	0-0 ()	2007:1	ONP: 2008	3: 0-0 ()	: Totals: C	-0 ()						

Rohounde

MONARCHS PLAYERS



WHITNEY BODDIE #44

Position: Guard Height: 5-9 Weight: 148 Birthdate: 1/23/87 High School: Florence College: Auburn '09 Experience: Rookie How Acquired: Selected in the second round (20th overall) of the 2009 WNBA Draft

4/9/09: Selected in the second round (20th overall) of the 2009 WNBA Draft.

WNBA TRANSACTIONS

COLLEGE

2008-09: State Farm/WBCA All-America Honorable Mention...Honorable Mention AP All-American...Nancy Lieberman Point Guard of the Year leader in the NCAA Tournament; her nine assists gave her 600, pushing her past Renae Halbrooks (1978-82) and her 593 assists...Set the all-time career assist record in just 3.5 years after sitting out half of her junior season because of academic issues... Finished her career at Auburn with 603 assists, averaging 5.9 per game over the four-year period... Tallied 262 assists this season thereby ranking her 5th all-time in the SEC in single-season assists and second all-time at Auburn...Recorded SEC Tournament personal-bests of 19 points against Vanderbilt and 10 assists against Ole Miss... Scored the 900th point of her career on Feb. 5 against Ole Miss... Auburn finished the past two seasons with an overall record of 39-5 with Boddie in the lineup...Recorded her first career triple-double and just the second ever at Auburn (on either the men's or women's teams) with 13 points. 10 rebounds and 12 assists vs. Sam Houston State on Dec. 5, 2008...Led the nation in assists with 7.9 per game: also ranked first in assist-to-turnover ratio at 2.65... Led the SEC in assists and assist-to-turnover ratio... Ranked 20th in the SEC in scoring with 11.2 points and 6th in steals with 1.9 per game... Averaged 13.0 points per game in SEC-only games, ranking her 12th in the conference; also ranked second in field goal percentage at 53.0 percent and tied for ninth in steals with 1.5 per game... Scored 20 or more points twice this season after doing it only once in the previous three seasons... Her 18 points at Mississiopi State gave her 857 on her career, moving her into 30th all-time in career scoring; finished her collegiate career with 951 points thereby ranking 29th all-time at Auburn...With her 603 assists and 951 points, Boddie is responsible for no fewer than 2,157 points during her time at Auburn...Led Auburn in scoring for the first time this season with 20 points against Kentucky...Tallied eight or more assists in 13 of her last 17 games...Dished out double-digit assists in 11 games this season...Owns eight of the top-24 single-game assist performances all-time at Auburn...Recorded seven of the top-13 single-game assist performances in the SEC this season, including a tie for the lead with 13 vs. Duquesne in the Miami Holiday Classic...Led the team in double-doubles this season with nine. a mark that ranks third in the SEC...Tallied a SEC-leading five doubles in conference games...Named preseason All-SEC Second Team by the media and coaches polls... Named SEC Player of the Week on Dec. 9, 2008 after averaging 10.7 points, 10.3 assists and 7.0 rebounds against North Carolina A&T, Sam Houston State and Liberty; also recorded a triple-double during the week...Named MVP of the Miami Holiday Classic after averaging 11.5 points, 10.5 assists and 7.5 rebounds against Duguesne and Miami...Tied her career high with 21 points at South Carolina... 2007-08: Scored in 67 of 70 career aames... Assisted on at least one play in 69 of 70 aames on career (assisted on five or more plays in 35 career games); led Auburn in assists in 45 career games... Voted SEC Player of the Week after Buckeye Classic (Nov. 26)... Named MVP of Buckeye Classic after averaging 16.5 points, 9.5 rebounds and 4.5 assists... Grabbed a career-best six steals vs. Detroit... Turned in sixth straight double-digit scoring effort vs. Ohio State with a season high 20 points; led team with season best 10 rebounds...Earned second double-double of the season, third of career, vs. Ohio State with 20 points and 10 rebounds... 2006-07: Led Auburn in assists with a 4.8 average... Second on the sophomore record books with 158 assists and fourth on the career record books for assist average (4.7)... Averaged 10.0 points, 4.8 rebounds and 3.5 assists in post-season play...Scored in 57 of 59 career games...Assisted on at least one play in all 59 games in her career...Dished out a career best 12 assists versus Alabama, marking the first time since Jan. 2, 1991, that an Aubum player had 12 assists (Chantel Tremitiere vs. New Hampshire)...Led Auburn for the second time this year at No. 8 LSU with 14 points, six rebounds and five assists: the only player to score in double figures...Returned to the starting lineup at Florida and netted a career-high 21 points; 11 from the free-throw line...Turned in a thencareer-best 11 assists at Miami; Earned spot on Miami Holiday All-Tournament team after averaging 8.0 assists, 5.0 points, 3.5 rebounds and 2.0 steals per game...Grabbed a career best 11 rebounds against Jacksonville State...2005-06: Scored 10 points in win over South Carolina in SEC Tournament...Tallied six assists and five rebounds in loss at Georgia...Returned to the team to contribute 10 points, six assists and no turnovers in win over Florida... Recorded seven rebounds and four assists in loss to Vanderbilt... Grabbed seven rebounds in loss at Florida... Posted five points and seven assists in win over Alabama... Scored 14 points and added five rebounds and five assists in win at Kentucky... Dished out eight assists in loss at Arkansas... Tallied eight points and six assists in loss to LSU... Scored 13 points and added eight assists in win over Loyola... Contributed a career-high 18 points, eight rebounds and five steals in win over Louisiana-Lafayette...Scored 16 points in win over Western Carolina...Scored 15 points in loss at Chattanooaa...Grabbed six rebounds and had four assists in first four minutes vs. Xavier...Scored 10 first-half points and dished out a career-best seven assists in win over Jacksonville State... Named to the Duke Classic All-Tournament Team... Earned first career start and scored 10 points in loss at Duke...Scored 11 points and added five rebounds in win over George Mason...Scored six points and added three assists in win at Buffalo...Played 25 minutes in collegiate debut scoring two points and two assists in loss at Kent State.

WHITNEY BODDIE #44

PERSONAL Full name is Whitney Erinn Boddie...Parents are Otis and the late Daphne Boddie...Siblings are Aftan, Stedman and Chynna...Father played backethall at North Alabama...Majored in psychology...Named the 2005 Miss Alabama where laphying for Florence High School...Honored as the Alabama Sports Writers Association 6A Player of the Year in 2004...Honored by the ASWA as a member of the Super Five and was a member of the SAIIState First Farm...In 2004, she was also named to the AlBourth Honorable Mention team by the Olrando Sentinel...Averaged 20.2 points, 11.0 rebounds and 10.0 assists per game playing for Norman Lemaster at Florence...Also played tennis, soccer and softball.

COLLEGE STATISTICS

1111

THE

1ct

1000

100

111

21

1915

10.00

THE .

										-kebo	unas-								
SEASON	TEAM	G	MIN	FGM	FGA	PCT	FTM	FTA	PCT	OFF	DEF	TOT	AST	PF	DQ	STL	BLK	PTS	AVG
05-06	Auburn	26	770	73	175	.417	50	58	.862	15	93	108	119	48	0	44	5	196	7.5
06-07	Auburn	33	984	96	240	.400	77	100	.770	14	128	142	158	50	0	53	6	269	8.2
07-08	Auburn	11	310	43	103	.417	31	41	.756	19	51	70	64	15	0	23	0	117	10.6
08-09	Auburn	33	1102	154	324	.475	61	83	.735	28	125	153	262	47	0	63	8	369	11.2
TOTALS		103	3166	366	842	.435	219	282	.777	76	397	473	603	160	0	183	19	951	9.2
Three-Point Field Goals: 2005-06: 0-2 (.000); 2006-07: 0-3 (.000); 2007-08: 0-1 (.000); 2008-09: 0-3 (.000); Totals: 0-9 (.000)																			

MONARCHS PLAYERS



COURTNEY PARIS #3

Position: Center Height: 6-4 Weight: 240 Birthdate: 9/21/87 High School: Piedmont College: Oklahoma '09 Experience: Rookie How Acquired: Selected in the first round (7th overall) of the 2009 WNBA Draft

WNBA TRANSACTIONS

COLLEGE

2008-09: Averaged 15.9 points, 13.6 rebounds and 2.9 blocks in 37 games started as a senior...Career numbers were 19.9 points, 14.8 rebounds and 3.3 blocks...First four-time Associated Press and USBWA All-American...Winner of Lowe's Senior CLASS Award...Finalist for Naismith Trophy. Wade Trophy and Wooden Award...Named to ESPN.com All-America First Team...Earned record three consecutive Bia 12 Player of the Year awards...Four-time Bia 12 All-Defensive Team member...Named to 2009 All-Bia 12 Championship Team...Academic All-Bia 12 Second Team in 2008 and 2009 Five-time WBCA National Player of the Month Named to 2009 Presenson WNIT All-Tournament Team and was Most Outstanding Player of 2009 NCAA Women's Championship Oklahoma City Regional. ... Farned 20 NCAA Division L records, including career rebounds, most career double-figure scoring games and career double-doubles as a senior...NCAA record consecutive double-double streak ended at 112 games...First college basketball player in history - any gender, any membership, any division - to reach 2,500 points and 2,000 rebounds...Finished regular season as the NCAA's second leading rebounder (13.7 per game)...Left college owning 57 Big 12 Conference records and 66 Oklahoma program records... 2007-08: Consensus first team All-American... Voted Big 12 Player of the Year for second consecutive season and Big 12 Defensive Player of the Year for third season by league's coaches...Led the nation in rebounds (466) and rebounds per game (15.3)...Ranked fourth in blocks per game (3.5), 16th in field goal percentage (.571) and 26th in points per game (18.6)...Was the only player in Division I to rank in the top 50 individuals in more than three of the eight major statistical categories measured by the NCAA... Moved to No. 3 on OU's all-time scoring list with 2,141 career points scored... Became the OU career leader in field goals made (888), defensive rebounds (997), total rebounds (1,531) and blacks (338)... Moved to No. 10 on OU's career starts list (99)... Set an OU single-season record with 3.48 blocks per game...Recorded a double-double in all 31 games, giving her 92 consecutive and 97 total in 100 career games played...Recorded the second best single-season rebounding average (15.3) by a Sooner...Led Sooners in scoring (21.4), rebounds (15.3), blocks (3.5), field goal percentage (.561) and minutes played (33.2)... Moved to No. 4 on OU's all-time free throws made and free throws attempted lists with 365 and 679. respectively...Led NCAA Division I with 31 double-doubles...Earned first-team All- America honors from Associated Press. Wooden Award. Sports Illustrated, ESPN.com and CBSSports.com...Earned 31st and 32nd Big 12 Conference records when she passed 2,000 career points faster than any player in league and Oklahoma history in her 94th game (previously held by Baylor's Sophia Young who accomplished the feat in 118 games) and became the league's career offensive rebounds leader... Defensively, held opposing team's starting post player to 7.7 points, 5.5 rebounds and 35 percent field goal shooting (only six players reached their individual season scoring average and four their rebounding average against Paris)...Set a Big 12 Tournament single-game record with seven blocks versus Missouri (March 11)...Also scored a season-high 30 points against Mizzou and versus Colorado (Feb. 9)... With 27 points against Kansas State (Feb. 20), recorded her sixth consecutive game scoring 20 points or more...Had a near triple-double with 20 points, 14 rebounds and eight blocks in a win at Texas (Feb. 3)...Grabbed a season-high 24 rebounds versus South Carolina (Dec. 30)...Had a career high 11 offensive rebounds in wins versus Oklahoma State (Feb. 23) and Texas Tech (Feb. 27)... 2006-07: AP National Player of the Year, consensus first team All-American, consensus Big 12 Player of the Year...Set OU single season records with averages of 23.5 points, 15.9 rebounds and 3.36 blocks... A lso posted .570 field goal percentage, .574 free throw percentage while playing 30.3 minutes per game...Recorded a double-double in an NCAA record 61 straight games...66 double-doubles in 69 career aames...Reached a double-double in a single half on 13 occasions in 2006-07. 23 times in career...Improved in nearly every statistical category from freshman season...Led Division I with 33 double-doubles...Also ranked second in reboundina. third in scorina. fourth in blocks and 14th in field agal percentage...Owned 10 NCAA records by the end of sophomore season...Garnered first team All-America honors from Associated Press. ESPN.com, Kodak/WBCA , USBWA and Wooden Finalist for Naismith Trophy, Wade Trophy and Wooden Award... Became the first player ever to win WBCA National Player of the Month honor three times in a season (December, February, March)...Voted by Big 12 Coaches as Player of the Year. Defensive Plaver of the Year. All-Bia 12 First Team and All-Bia 12 Defensive Team...Named to All-Davton Reaional team...Reached 700 points, 500 rebounds and 100 blocks for the second consecutive season with her fourth board against Marguette (M19)...Took Big 12 Championship MVP honors for a second straight year making her the first player in Big 12 history to win the award twice...Averaged 20 points and 17.7 points during Big 12 Championship...Broke the NCAA record for games needed - 65 - to reach 1,000 career rebounds with her 11th board against Baylor (M8)...Broke OU career offensive rebounds record with seven against Missouri (F25)...Set OU single game scoring record with 43 points and 25 rebounds against New Mexico (D30)... Also set OU and Big 12 single game field goals record...with 20-26 effort... Became only the second Big 12 player to post a 40 points and 20 rebounds in the game ... Tied OU single game record by shooting 12-13 and posting .923 shooting percentage against Arkansas-Pine Bluff (D10) ... 2005-06: Freshman campaign was arguably the best in NCAA history ... Became the first player in NCAA history to collect 700 points, 500 rebounds and 100 blocks in a season. Consensus All-American. Averaged 21.9 points, 15.0 rebounds, 3.2 blocks...Also shot .614 from the field while starting all 36 games...Gamered first team All-America honors from the Associated Press. Kodak. Wooden, USBWA, ESPN.com, GBallMaa.com and HoopScoop.com,...SI on Campus National Plaver of the Year... United States Basketball Writers Association National Freshman of the Year... One of five finalists for Women's Wooden Award and the Naismith Trophy...Phillips 66 Big 12 Freshman of the Year and co-Defensive Player of the Year...Dallas Morning News Big 12 Player of the Year...WBCA A II-Region 5 Team...Garnered Big 12 Tournament MVP honor after averaging 25.7 points and 17.3 rebounds in leading team to title...Consensus

COURTNEY PARIS #3

Al-Big 12 First Team selection, also voted to Coaches Al-Big 12 Freshman and Defensive Teams...Named WBCA National Player of the Month for December and March...Won 12 Big 12 weekly awards, three Player of the Week and nine Rookie of the Week...Finished rookie campaign with 55 OU records, 16 Big 12 records and four NCAA records...Set NCAA single season and freshman rebounding record with a total of 539 boards... Also set NCAA freshman single season block record with 119...Callected NCAA high and Big 12 record 33 double-doubles, including an active streak af 28...Set Big 12 and OU record for single season points (788), rebounds (539), rebound average (15.0) and blocks (119)...Set OU record for consecutive double figuring scoring games (36) by reaching the mark in every game...Posted 26 points and 16 boards in loss to Stanford in the Sweet 16...Set Big 12 Championship record with 36 points against lowo State in quarterfinals...Callected a triple-double in the season finale with 18 points, 13 rebounds and 10 blocks in a win at Texas Tech...The triple-double was the third in OU history and the seventh in Big 12 history....Her 10 blocks were a Big 12 single-game record....24 points and 10 rebounds against Wisc-Milwaukee were OU freshman debut records.

PERSONAL

1000

10.0

111

I.C.L

1000

1000

1111

111

SHEET.

1000

100

100

Full name is Courtney Lynne Paris...Daughter of Lynne Harris and William "Bubba" Paris...Stepfather, Larry Harris, played football at Stanford.. Has four brothers (Wayne, David, Austin and Brandon) and one sister (Ashley)...Father was an All-Pro for the San Francisco 49ers and is a currently a motivational speaker... Brother Wayne played football at New Mexico State; brother David played basketball at Cal and Bowie State; brother Austin was a 6-3 wide receiver at St. Mary's (Calif.); brother Brandon attends UCLA... Uncle, Leonard Gray, played in the NBA for the Seattle Supersonics...Majored in journalism...Averaged 27.4 points, 18.9 rebounds, 5.0 blocks and 2.5 assists per game as a senior...Named 2005 national player of the year by USA Today and the Naismith Trophy Foundation. . . A 2005 Parade Magazine first team All-American and 2004 second team All-American... MVP of the 2005 McDonald's All-American Game after scoring 16 points and grabbing 12 rebounds... 2005 EA Sports National Player of the Year... 2005 California Miss Basketball... 2003 and 2004 San Francisco Chronicle Player of the Year... 2003 Oakland Tribune Player of the Year...Also named Northern California Plaver of the Year and Oakland City Plaver of the Year...2003 All-Northern California first team and All-State second team...2003 Modesto Bee Player of the Year...2002 USA Today All-Freshman team...Averaged 27.2 points, 18.1 rebounds, 4.6 blocks and 2.0 assists per game while leading team to state title as a junior...Guided sophomore team to 30-4 record and final ranking of No. 10 in the state... Averaged 25.4 points, 18.3 rebounds, 4.0 assists and 4.2 blocks steals as a sophomore... Tallied 25 points, 13 rebounds and 3 assists per game as a freshman at Modesto HS... Won gold medals with the 2005 USA U19 World Championship Team, 2004 Junior World Championship Qualifying Team and 2004 USA Basketball Youth Development Festival West Team. ... Averaged 12.1 points per game and 7.4 rebounds per game in 12 games for the USA U19 team during 2005 summer...Coached by Bryan Gardere at Piedmont High School...Helped Piedmont win three Bayshore Conference Championships and two (2004, 2005) Division IV State Championships...Also won conference championship during her freshman year at Modesto Christian HS... Played five years of club ball for the East Bay Explosion for head coach Mark Anger... Also played two seasons for head coach Jerry Gatewood of the West Coast All-Stars... Won travel ball national championship at the age of 14.

COLLEGE STATISTICS

SEASON		G	MIN	FGM	FGA	PCT	FTM	FTA	PCT	OFF	DEF	TOT	AST	PF	DQ	STL	BLK	PTS	AVG
05-06	Oklahoma	36	1043	331	539	.614	126	262	.481	169	370	539	60	97	3	38	119	788	21.9
06-07	Oklahoma	33	1000	318	558	.570	139	242	.574	187	339	526	55	92	3	33	111	775	23.5
07-08	Oklahoma	31	1028	239	426	.561	100	175	.571	178	288	466	46	81	0	28	108	578	18.6
08-09	Oklahoma	37	1072	236	418	.565	116	201	.577	208	295	503	57	99	3	34	108	588	15.9
TOTALS		137	4143	1124	1941	.579	481	880	.547	742	1292	2034	218	369	9	133	446	2729	19.9
Three-Point Field Goals: 2005-06: 0-1 (.000): 2006-07: 0-4 (.000): 2007-08: 0-3 (.000): 2008-09: 0-0 (): Totals: 0-8 (.000)																			

MONARCHS PLAYERS



MORGAN WARBURTON #4
Position: Guard
Height: 5-11

Weight: 150 Birthdate: 4/27/87 High School: Carbon College: Utah '09 Experience: Rookie How Acquired: Selected in the third round (33rd overall) of the 2009 WNBA Draft

WNBA TRANSACTIONS

COLLEGE

2008-09: WBCA honorable mention All-American... WBCA Regional All-America Finalist... Candidate for Naismith Award... Honorable Mention Associated Press All-America...Mountain West Conference Player of the Year...Three-time First Team All-MWC (2007, 2008 and 2009) ... Candidate for Lowe's Senior Class Award ... MWC Tournament MVP... Two-time Homorable Mention WBCA Player of the Month...Eight-time MWC Player of the Week...Three-year starter...Four-year letterwinner...Tallied 66 consecutive double-figure scoring games...Finished her career at Utah ranked fourth all-time in points with 1,886...Tallied a school record 439 career free throws made; recorded a career free-throw percentage of .883 (439-of-497)... Finished in the top 30 nationally in points per game (18.5)...Ranked second in the country in free-throw shooting (.904)...Tallied a school record 161 free throws made...Made 16-of-16 free throws against USC (Dec. 30) which tied the best performance in the country and also set a school record...Led Utah in scoring in 17 games...Scored 20-plus points in 13 games...Recorded three double-doubles...Named MWC Player of the Week four times... Finished the season with a .425 shooting percentage from the field, a .375 shooting percentage from three-point range and a team-high 185 defensive rebounds...Averaged 6.2 rebounds per game and 3.42 assists per game...2007-08: Starter in all 32 games, averaging over 33 minutes per game...Named honorable mention All-America by AP...Became Utah's 20th 1,000-point scorer against San Diego State on Jan. 16...First-team All-Mountain West Conference...Led conference in free throw percentage (.861), ranking 18th in the nation...Topped the team, second in the MWC with 17.2 points per game...Headed MWC in shots attempted (422), second in shots made (192), seventh in shooting percentage (.455)...Tallied double-digit scoring numbers in all 32 games, the longest streak in the conference...Also averaged 5.4 rebounds and 2.16 assists...One double-double (18 points, 12 rebounds at Wyoming)... Eight 20-plus point efforts, including a season-best 25 against Colorado State... Tallied 24 points in win over BYU, and 23 points vs. SDSU...Two 21-point games and three 20-point outings...Career-high 12 rebounds at Wyoming...Nine-rebound games at Air Force, South Dakota State and against Marist...Recorded 11 games of seven or more rebounds...Season-high six assists versus Weber State...Five helpers against South Dakota State...Three games with four assists...Season-high five steals against New Mexico... Two four-steal games and three, three-steal outings... 2006-07: First-Team All-MWC....Started all 33 games...Averaged 33 minutes per game, playing in double-digit minutes each outing... Averaged a team-best 15.8 points and led the team (ninth nationally) with an .882 free throw percentage...Collected 4.8 rebounds per game and dished out 4.0 assists...Shot .410 from the floor, .338 from beyond the arc...Double-digit scoring in all but four games, and one double-double (19 points, 10 rebounds against UNLV)...Eiaht 20-point games, including a career-high 26 at Wyoming...Scored 25 gaginst BYU and 23 gaginst TCU and Pittsburgh...Grabbed 10 rebounds at UNLV which set a career high...Nine rebounds against BYU...Two games with a career-high seven assists (against Montana and Colorado State)...Four steals against UNLV and three, three-steal efforts...2005-06: Saw action in all 34 games as a true freshman...Made three starts...Made 50 percent (24-of-48) of her three-point attempts after Jan. 1, after opening the season 1-of-18 from behind the arc...Scored a season-high 14 points against Air Force on Jan. 18...Reached double-figure scoring eight times...Pulled down eight rebounds twice...Scored 11 points against Maryland in the Elite Eight, including back-to-back layups with less than three minutes left to pull Utah within one point.

PERSONAL Morgan Warburton is the doughter of John and Stacy Warburton...Mother and father both played basketball at Snow College... Sister Cassie played for the Southern Utah women's basketball team and sister Chelsey played at Weber State...Earned all-state and all-region honors in basketball, volleyball and softball during her high school carer...Led Carbon High School to state basketball championship in 2005...Paced team in scoring for three seasons...Named Class 3A MVP in 2005...Led her team to a Utah Class 3A state championship in volleyball in 2004 and was the Class 3A MVP.

COLLEGE ST	COLLEGE STATISTICS																	
SEASON	G	MIN	FGM	FGA	PCT	FTM	FTA	PCT	OFF	DEF	TOT	AST	PF	DQ	STL	BLK	PTS	AVG
05-06 Utah	34	614	67	168	.399	44	51	.863	31	78	109	31	56	1	12	7	203	6.0
06-07 Utah	33	1079	168	410	.410	135	153	.882	33	126	159	103	92	1	40	8	522	15.8
07-08 Utah	32	1063	192	422	.455	99	115	.861	21	152	173	69	90	1	51	10	550	17.2
08-09 Utah	33	1178	195	459	.425	161	178	.904	18	185	203	113	91	2	40	11	611	18.5
TOTALS	132	3934	622	1459	.426	439	497	.883	103	541	644	316	329	5	143	36	1886	14.3
Three-Point Field Go	nls: 21	005-06	25-66	(379)	· 2006-	07.51-	151 (3	38) · 20	07-08	67-158 (424)	2008-09	60-160	(375)	Totals: 2	03-535	(379)	

	2007	Sm	CNAPICA I O PA	un	nens	1051	cn		
ş		NO.	PLAYER	POS.	HT.	WT.	BIRTHDATE	COLLEGE WNBA	EXP.
		12	Charel Allen	G	5-11	135	07/23/86	Notre Dame '08	1
		32	Rebekkah Brunson	F	6-3	175	12/11/81	Georgetown '04	5
		54	Barbara Farris	C/F	6-3	200	9/10/76	Tulane '97	9
9		15	Laura Harper	F/C	6-5	190	04/11/86	Maryland '08	1
		42	Crystal Kelly	F	6-2	190	9/15/86	Western Kentucky '08	1
		20	Kara Lawson	G	5-9	165	02/14/81	Tennessee '03	6
1		8	Miao LiJie	G	5-11	153	6/3/81	China	1
1		9	Hamchétou Maïga-Ba	F/G	6-1	160	4/25/78	Old Dominion 'O1	7
L		2	Chelsea Newton	G	5-11	154	02/17/83	Rutgers '05	4
1		21	Ticha Penicheiro	G	5-11	145	09/18/74	Old Dominion '98	11
L		14	Nicole Powell	F	6-2	175	06/22/82	Stanford '04	5
L		5	Scholanda Robinson	G	5-11	155	01/09/83	Louisiana State '06	3
Ľ,		22	DeMya Walker	F	6-3	170	11/28/77	Virginia '99	9
6		44	Whitney Boddie	G	5-9	148	1/23/87	Auburn '09	R
5		3	Courtney Paris	С	6-4	240	9/21/87	Oklahoma '09	R
4	2	4	Morgan Warburton	G	5-11	150	4/27/87	Utah 'O9	R

2007 SACRAMENTO MONARCHS ROSTER

COACHING STAFFF

1111

111

ICI

1111

1111

111

191

100

.....

100

General Manager	John Whisenant (wiz-NIT) (New Mexico State '66)
 Head Coach	Jenny Boucek (Boo-SEC) (Virginia '97)
Assistant Coach	
Assistant Coach	Monique Ambers (Arizona State '93)
Video Coordinator	Jason Hagan
Head Athletic Trainer	

NUMERICAL ROSTER

No.	Player	No.	Player	No.	Play
2	Chelsea Newton	12	Charel Allen	32	Rebe
3	Courtney Paris	14	Nicole Powell	42	Crys
4	Morgan Warburton	15	Laura Harper	44	Whit
5	Scholanda Robinson	20	Kara Lawson	54	Barb
8	Miao LiJie	21	Ticha Penicheiro		
9	Hamchétou Maïga-Ba	22	DeMya Walker		

No.	Player
32	Rebekkah Brunson
42	Crystal Kelly
44	Whitney Boddie
54	, Barbara Farris

Exclusive Access:

"Kings and Monarchs Practice Facility Tour"

Opening Day

13 SEASONS - JUNE 6, 2009

vs. Seattle Storm

AT 1PM

- ONLY available through an MS&E Team Member!

MONARCHS

*

-

ŵ

- Get a behind-the-scenes tour of the Kings and Monarchs Practice Facility
- Check out the Weight Room, Training Room, and Practice Court ALSO
- Win great prizes all day! "Lucky 13"

1

1

1

1

1

1


1

ci

1

-

- Celebrate the tip-off of the Monarchs 13th season
- Every fan will receive a Monarchs Opening Day Pin and Thunderstix



2008 WNBA FINAL STANDINGS AND ATTENDANCE

EASTERN CONFERENCE

EASTERN CO	JNFER	INCE						
	W	L	PCT	GB	HOME	ROAD	LAST-10	STREAK
Detroit	22	12	.647	-	14-3	8-9	6-4	Won 5
Connecticut	21	13	.618	1	13-4	8-9	7-3	Won 1
New York	19	15	.559	3	11-6	8-9	5-5	Lost 1
Indiana	17	17	.500	5	11-6	6-11	6-4	Won 2
Chicago	12	22	.353	10	8-9	4-13	4-6	Lost 2
Washington	10	24	.294	12	6-11	4-13	1-9	Lost 9
Atlanta	4	30	.118	18	1-16	3-14	1-9	Lost 1
WESTERN C	ONFER	ENCE						
	W	L	PCT	GB	HOME	ROAD	LAST-10	STREAK
San Antonio	24	10	.706	-	15-2	9-8	8-2	Won 5
Seattle	22	12	.647	2	16-1	6-11	6-4	Lost 1
Los Angeles	20	14	.588	4	12-5	8-9	6-4	Won 1
SACRAMENTO	18	16	.529	6	13-4	5-12	5-5	Lost 2
Houston	17	17	.500	7	13-4	4-13	5-5	Won 3
Minnesota	16	18	.471	8	9-8	7-10	4-6	Won 1
Phoenix	16	18	.471	8	10-7	6-11	5-5	Lost 1

MONARCHS VS. WNBA

WESTERN (9-	11)	EASTERN (9-5	5)
Houston	2-2	Atlanta	2-0
Los Angeles	1-2	Chicago]-]
Minnesota	2-1	Connecticut	0-2
Phoenix	2-1	Detroit]-]
San Antonio	1-2	Indiana]-]
Seattle	1-3	New York	2-0
		Washington	2-0

2008 WNBA FINAL R	EGULA	R SEASON	ATTENDANCE			
	H	OME ATTENDAN	ICE	R	DAD ATTENDAM	ICE
TEAM	G	ATT	AVG	G	ATT	AVG
Atlanta Dream	7	141,829	8,343	17	126,090	7,417
Chicago Sky	17	62,146	3,656	17	139,841	8,226
Connecticut Sun	17	129,951	7,644	17	121,240	7,132
Detroit Shock	17	162,669	9,569	17	130,760	7,692
Houston Comets	17	111,951	6,585	17	141,729	8,337
Indiana Fever	17	130,941	7,702	17	134,243	7,897
Los Angeles Sparks	17	161,639	9,508	17	165,776	9,752
Minnesota Lynx	17	119,972	7,057	17	128,922	7,584
New York Liberty	17	153,772	9,045	17	133,045	7,826
Phoenix Mercury	17	144,867	8,522	17	144,604	8,506
SACRAMENTO MONARCHS	17	139,066	8,180	17	122,813	7,224
San Antonio Silver Stars	17	136,501	8,029	17	137,228	8,072
Seattle Storm	17	140,503	8,265	17	141,234	8,308
Washington Mystics	17	154,637	9,096	17	122,919	7,231
TOTALS	238	1,890,444	7,943	238	1,890,444	7,943

	2
-	
A	DI AI
	PLA Pow
-	Laws
	Brun
	Peni Peni
	Kelly
-	Robi Willi
-	Willi Horp
1.	New
-	Atkir
-	
	Smit Walk
	Fran
-	MON
	OPP
-	
	1.2
-	PLA"
24	Pow
100	Law
2	Brur
-	reili
	Kelly
10	Robi
-	Harp
-	N.
2.11	Atki
10.0	Aller
-	Smit Wall
21	
	Fran MOI
1	OPP
2	
2	M
	PLAY
	Char La'T
100	Lui
	Reb
	A'Qu Laur
1	Crys
- 1	Kara
E 10	Chel
ALC: H	Tich
C.1	Nico Scho
	Kim
	DeN
1	Adrie
1	1
1994	1.15
1	

1000

2008 MONARCHS REGULAR SEASON STATISTICS

					FIE	D G	OALS	3-	POIN	T FG	FRE	E TH	ROWS	REB	OUN	DS							
PLAYER	G	GS	MI	N	FG	FG	A PCT	FG	FG/	A PCT	FT	FTA	PCT	OFF	DEF	TOT	AST	PF	DQ	STL	TO	BLK	PTS
Powell	34	33	94	4	161	43	7.368	78	190	.411	63	75	.840	41	109	150	46	78	2	40	62	6	463
Lawson	32	32	82	9	139			60	139	.432	53	58	.914	16	66	82	67	41	0	28	48	2	391
Brunson	30	30	77	9	135	270	.500	0	() –	57	85	.671	87	126	213	13	82	0	36	51	20	327
Penicheiro	33	33	85	6	83	222	2.374	8	28	.286	110	136	.809	19	80	99	172	80	1	67	87	4	284
Kelly	33	4	55	1	62	138	3 .449	0	1		119	140	.850	47	62	109	15	61	0	18	41	5	243
Robinson	29	3	53	5	66	163	3 .405	11	30	.367	55	79	.696	10	22	32	24	53	0	32	66	6	198
Williams-Strong		33	68		86		5 .439	0	() –	35	57	.614	68	99	167	20	73	0	19	54	8	207
Harper	34	1	56		64		5.474	0	() –	60	103	.583	68	69	137	12	80	0	15	48	20	188
Newton	26	0	39		38		5.400	2	7		39	51		13	22	35	28	56	0	30	25	1	117
Atkinson	5	1	7		6	10	5.375	0	1		2	4	.500	3	11	14	8	5	0	5	10	2	14
Allen	6	0		9	7	10		2			0	0	-	2	4	6	3	5	0	1	6	0	16
Smith	21	0	14		12			1			8	12	.667	5	9	14	5	22	0	7	9	2	33
Walker	7	0	5		5	11		0			1	2		4	2	6	1	10	0	5	10	0	11
Franklin	34	0	35		19		.271	6	24		9	14	.643	5	40	45	59	44	0	16	26	1	53
MONARCHS	34	-	680			2159		168			611			388			473		-	319		77 2	
OPPONENTS	34	•	680	0	958	2128	3 .450	186	542	.343	469	622	.754	308	767	1075	581	759	7	267	624	206 2	2571
	SING	LE-GA	ME	HIG	HS			AVER	AGE	PER GAM	F			c	ARFF	R HIG	GHS ((C=SET	. T=	TIF) TH	IS SEA	SON
-		LE-GA				DI	ртс			PER GAM			DTC				• •					IS SEA	SON
PLAYER	MIN	REB	AST	ST	TO	BL		MIN	REB	AST ST	TO B		PTS	F	G FG	A F	T FL	A RE	, B A:	ST	PTS	IS SEA	SON
PLAYER Powell	MIN 32	REB 9	AST 5	ST 5	T0 6	1	28	MIN 27.8	REB 4.4	AST ST 1.4 1.18	TO B 1.8 0.	18 1	13.6	F 12	G FG C 19	A F	FI.	A RE	, B A! 2	ST 6	PTS 29	IS SEA	SON
PLAYER Powell Lawson	MIN 32 30	REB / 9 6	AST 5 7	ST 5 3	TO 6 5	1 1	28 23	MIN 27.8 25.9	REB 4.4 2.6	AST ST 1.4 1.18 2.1 0.88	TO B 1.8 0. 1.5 0.0	18 1 06 1	13.6 12.2	F 12 9	G FG C 19 T 17	AF 111 11	FT.	A RE 1 1 9 1	, В А. 2 1	5T 6 8	PTS 29 24	IS SEA	SON
PLAYER Powell Lawson Brunson	MIN 32 30 32	REB 9 6 12	AST 5 7 2	5 3 4	TO 6 5 5	1 1 3	28 23 19	MIN 27.8 25.9 26.0	REB 4.4 2.6 7.1	AST ST 1.4 1.18 2.1 0.88 0.4 1.20	TO B 1.8 0. 1.5 0.0 1.7 0.0	18 1 06 1 67 1	13.6 12.2 10.9	F 12 9	G FG C 19 T 17 9 1	A F PT 11 PT 9 7 10	FT. 1 1	A RE 1 1 9 1 3 1	ран 2 1 9	ST 6 8 4	PTS 29 24 24	IS SEA	SON
PLAYER Powell Lawson Brunson Penicheiro	MIN 32 30 32 31	REB / 9 6 12 7	AST 5 7 2 9	ST 5 3 4 5	TO 6 5 5 6	1 1 3 2	28 23 19 18	MIN 27.8 25.9 26.0 25.9	REB 4.4 2.6 7.1 3.0	AST ST 1.4 1.18 2.1 0.88 0.4 1.20 5.2 2.03	TO B 1.8 0. 1.5 0.0 1.7 0.0 2.6 0.	18 1 06 1 67 1 12	13.6 12.2 10.9 8.6	F 12 9	G FG C 19 T 17 9 1 9 1	A F PT 11 PT 9 7 10 7 12	F FL 1 1 2 15	A RE 1 1 9 1 3 1 T 1	B A: 2 1 7 4 1	ST 6 8 4	PTS 29 24 24 24 27	IS SEA	SON
PLAYER Powell Lawson Brunson Penicheiro Kelly	MIN 32 30 32 31 28	REB / 9 6 12 7 7	AST 5 7 2 9 3	ST 5 3 4 5 2	TO 6 5 5 6 5 5	1 1 3 2 1	28 23 19 18 18	MIN 27.8 25.9 26.0 25.9 16.7	REB 4.4 2.6 7.1 3.0 3.3	AST ST 1.4 1.18 2.1 0.88 0.4 1.20 5.2 2.03 0.5 0.55	TO B 1.8 0. 1.5 0.0 1.7 0.0 2.6 0. 1.2 0.	18 1 06 1 67 1 12 15	13.6 12.2 10.9 8.6 7.4	F 12 9 5	G FG C 19 T 17 9 1 9 1 C 9	A F PT 11 PT 9 7 10 7 12 7 12	FT. 1 1 2 15 2 14	A RE 1 1 9 1 3 1 T 1 C 7	B A' 2 1 7 4 1 C 3	ST 6 8 4 16 30	PTS 29 24 24 27 18C	IS SEA	SON
PLAYER Powell Lawson Brunson Penicheiro Kelly Robinson	MIN 32 30 32 31 28 27	REB 9 6 12 7 7 3	AST 5 7 2 9 3 3	ST 5 3 4 5 2 3	TO 6 5 5 6	1 3 2 1 1	28 23 19 18 18 18 17	MIN 27.8 25.9 26.0 25.9 16.7 18.4	REB 4.4 2.6 7.1 3.0 3.3 1.1	AST ST 1.4 1.18 2.1 0.88 0.4 1.20 5.2 2.03 0.5 0.55 0.8 1.10	TO B 1.8 0. 1.5 0.0 1.7 0.0 2.6 0. 1.2 0. 2.3 0.2	18 1 06 1 67 1 12 15 21	13.6 12.2 10.9 8.6	F 12 9 5 6	G FG C 19 T 17 9 1 9 1	A F PT 11 PT 9 7 10 7 12 C 120 C 8	FIL 1 1 2 15 2 15 2 14 3 1	A RE 1 1 9 1 3 1 T 1 C 7	B A 2 1 9 4 1 5 3	ST 6 8 4 16 30	PTS 29 24 24 27 18C	IS SEA	SON
PLAYER Powell Lawson Brunson Penicheiro Kelly Robinson Williams-Strong	MIN 32 30 32 31 28 27	REB / 9 6 12 7 7	AST 5 7 2 9 3	ST 5 3 4 5 2	TO 6 5 5 6 5 5 5 5	1 3 2 1 1 1	28 23 19 18 18	MIN 27.8 25.9 26.0 25.9 16.7	REB 4.4 2.6 7.1 3.0 3.3 1.1 4.9	AST ST 1.4 1.18 2.1 0.88 0.4 1.20 5.2 2.03 0.5 0.55 0.8 1.10 0.6 0.56	TO B 1.8 0. 1.5 0.0 1.7 0.0 2.6 0. 1.2 0.	18 1 06 1 67 1 12 15 21 24	13.6 12.2 10.9 8.6 7.4 6.8	F 12 9 5 6	G FG C 19 T 17 9 1 9 1 C 9 T 11 9 1	A F PT 11 PT 9 7 10 7 12 7 12 7 12 7 12 8 8	F FL 1 1 2 15 2 15 2 14 3 1 3	A RE 1 1 9 1 3 1 T 1 C 7 4 9 1	B A 2 1 7 4 1 5 3 6	ST 6 8 4 16 30	PTS 29 24 24 27 18C 17C 20	IS SEA	SON
PLAYER Powell Lawson Brunson Penicheiro Kelly Robinson	MIN 32 30 32 31 28 27 26	REB / 9 6 12 7 7 3 14	AST 5 7 2 9 3 3 2	ST 5 3 4 5 2 3 2	TO 6 5 5 6 5 5 5 5 5 5	1 3 2 1 1 3	28 23 19 18 18 17 15	MIN 27.8 25.9 26.0 25.9 16.7 18.4 20.2	REB 4.4 2.6 7.1 3.0 3.3 1.1 4.9 4.0	AST ST 1.4 1.18 2.1 0.88 0.4 1.20 5.2 2.03 0.5 0.55 0.8 1.10 0.6 0.56 0.4 0.44	TO B 1.8 0. 1.5 0.0 1.7 0.0 2.6 0. 1.2 0. 2.3 0.2 1.6 0.2	18 1 06 1 67 1 12 15 21 24 59	13.6 12.2 10.9 8.6 7.4 6.8 6.1	Fi 12 9 5 6	G FG C 19 T 17 9 1 9 1 C 9 T 11 9 1 C 7	A F PT 11 PT 9 7 10 7 12 C 120 C 8	FIA 1 1 2 15 2 15 2 14 3 14 3 14 3 16	A RE 1 1 9 1 3 1 T 1 C 7 4 9 1 C 12	B AS 2 1 7 7 4 1 5 3 5 3 6 3	ST 8 4 16 30 31 4 30	PTS 29 24 24 27 18C 17C 20	IS SEA	SON
PLAYER Powell Lawson Brunson Penicheiro Kelly Robinson Williams-Strong Harper	MIN 32 30 32 31 28 27 26 24	REB 9 6 12 7 7 3 14 12	AST 5 7 2 9 3 3 2 3 2 3	ST 5 3 4 5 2 3 2 3 2 3	TO 6 5 6 5 6 5 5 5 4	1 3 2 1 1 3	28 23 19 18 18 17 15 11	MIN 27.8 25.9 26.0 25.9 16.7 18.4 20.2 16.5	REB 4.4 2.6 7.1 3.0 3.3 1.1 4.9 4.0 1.3	AST ST 1.4 1.18 2.1 0.88 0.4 1.20 5.2 2.03 0.5 0.55 0.8 1.10 0.6 0.56 0.4 0.44 1.1 1.15	TO B 1.8 0. 1.5 0.0 1.7 0.0 2.6 0. 1.2 0. 2.3 0. 1.6 0. 1.4 0. 1.0 0.0	18 1 06 1 67 1 12 15 21 24 59 04	13.6 12.2 10.9 8.6 7.4 6.8 6.1 5.5	Fi 12 9 5 6 5	G FG C 19 T 17 9 1 9 1 C 9 T 11 9 1 C 7 6 1	A F PT 11 T 9 7 10 7 10 7 10 7 10 7 10 7 10 7 10 7 10	FI. 1 1 1 1 1 1 1 1 1 1 1 1 1 1 1	A RE 1 1 9 1 3 1 T 1 C 7 4 9 1 C 12 T	B A 2 1 7 7 7 7 7 7 7 7 7 7 7 7 7 7 7 7 7 7	ST 8 4 16 30 31 4 30	PTS 29 24 24 27 18C 17C 20 11C	IS SEA	SON
PLAYER Powell Lawson Brunson Penicheiro Kelly Robinson Williams-Strong Harper Newton Atkinson	MIN 32 30 32 31 28 27 26 24 22 24 22	REB / 9 6 12 7 7 3 14 12 5 5	AST 5 7 2 9 3 3 2 3 6 3	ST 5 3 4 5 2 3 2 3 5	TO 6 5 6 5 5 5 4 3 4 3	1 3 2 1 1 3 1 1	28 23 19 18 18 17 15 11 18 6	MIN 27.8 25.9 26.0 25.9 16.7 18.4 20.2 16.5 15.1 14.6	REB 4.4 2.6 7.1 3.0 3.3 1.1 4.9 4.0 1.3 2.8	AST ST 1.4 1.18 2.1 0.88 0.4 1.20 5.2 2.03 0.5 0.55 0.8 1.10 0.6 0.56 0.4 0.44 1.1 1.15 1.6 1.00	TO B 1.8 0. 1.5 0.0 1.7 0.0 2.6 0. 1.2 0. 2.3 0. 1.6 0. 1.4 0. 1.0 0.0 2.0 0.4	18 1 06 1 67 1 12 15 21 24 59 04 40	13.6 12.2 10.9 8.6 7.4 6.8 6.1 5.5 4.5 2.8	Fi 12 9 5 6 5	G FG C 19 T 17 9 1 9 1 C 9 T 11 9 1 C 7 6 1 6	A F T 11 T 9 T 12 T 12 C 12 C 12 C 8 8 8 C 90 2 100 8 5	FI. 1 1 1 1 1 1 1 1 1 1 1 1 1 1 1	A RE 1 1 9 1 3 1 T 1 C 7 4 9 1 C 12 T 6	B A: 2 1 7 7 7	ST 6 8 4 16 30 31 4 4 61 4	PTS 29 24 27 18C 17C 20 11C 18C 15	IS SEA	ASON
PLAYER Powell Lawson Brunson Penicheiro Kelly Robinson Williams-Strong Harper Newton	MIN 32 30 32 31 28 27 26 24 22	REB 9 6 12 7 7 3 14 12 5	AST 5 7 2 9 3 3 2 3 6	ST 5 3 4 5 2 3 2 3 5 2	TO 6 5 6 5 5 5 5 4 3	1 3 2 1 1 3 1	28 23 19 18 18 17 15 11 18	MIN 27.8 25.9 26.0 25.9 16.7 18.4 20.2 16.5 15.1	REB 4.4 2.6 7.1 3.0 3.3 1.1 4.9 4.0 1.3 2.8 1.0	AST ST 1.4 1.18 2.1 0.88 0.4 1.20 5.2 2.03 0.5 0.55 0.8 1.10 0.6 0.56 0.4 0.44 1.1 1.15	TO B 1.8 0. 1.5 0.0 1.7 0.0 2.6 0. 1.2 0. 2.3 0. 1.6 0. 1.4 0. 1.0 0.0	18 1 06 1 67 1 12 15 21 24 59 04 40 00	13.6 12.2 10.9 8.6 7.4 6.8 6.1 5.5 4.5	Fi 12 9 5 6 5 3	G FG C 19 T 17 9 1 9 1 C 9 T 11 9 1 C 7 6 1 6 1 6 7	A F PT 11 PT 9 7 10 7 12 C 12 C 8 8 8 C 90 2 100	FI. 1 1 2 15 2 15 1 4 3 1 5 16 5 0 5 0	A RE 1 1 9 1 3 1 T 1 C 7 4 9 1 C 12 T 6 C 5	B A! 2 1 1 7 5 3 6 3 7 3 7 3	ST 6 8 4 16 3C 3T 4 3C 5C 6T	PTS 29 24 24 27 18C 17C 20 11C 18C	IS SEA	ASON
PLAYER Powell Lawson Brunson Penicheiro Kelly Robinson Williams-Strong Horper Newton Atkinson Allen	MIN 32 30 32 31 28 27 26 24 22 24 18	REB / 9 6 12 7 7 3 14 12 5 5 5 5	AST 5 7 2 9 3 2 3 6 3 3 3 3 3 3 3 3 3 3	ST 5 3 4 5 2 3 2 3 5 2 1	TO 6 5 6 5 5 4 3 4 3 4 3	1 3 2 1 1 3 1 1 0	28 23 19 18 18 17 15 11 18 6 6	MIN 27.8 25.9 26.0 25.9 16.7 18.4 20.2 16.5 15.1 14.6 8.2	REB 4.4 2.6 7.1 3.0 3.3 1.1 4.9 4.0 1.3 2.8 1.0 0.7	AST ST 1.4 1.18 2.1 0.88 0.4 1.20 5.2 2.03 0.5 0.55 0.8 1.10 0.6 0.56 0.4 0.44 1.1 1.15 1.6 1.00 0.5 0.17	TO B 1.8 0. 1.5 0.0 1.7 0.0 2.6 0. 1.2 0. 2.3 0. 1.6 0. 1.0 0.0 2.0 0.4 1.0 0.0	18 1 06 1 12 15 21 24 59 04 40 00 10	13.6 12.2 10.9 8.6 7.4 6.8 6.1 5.5 4.5 2.8 2.7	Fi 12 9 5 6 5 3	G FG C 19 T 17 9 1 9 1 9 1 C 9 T 11 F C 7 6 1 6 C 7 4	A F T 11 T 9 T 12 T 12	FI. 1 1 2 152 152 143 3 14 3 16 10 5 0 10 5 0 2 10 5 0 2 10	A RE 1 1 9 1 3 1 T 1 C 7 4 4 9 1 C 12 T C 12 T 6 C 5 T	B A! 2 1 7 3 6 3 6 3 7 3 7 3	ST 6 8 4 16 31 31 4 8C 4 8C 4 8C	PTS 29 24 24 27 18C 17C 20 11C 18C 15 6C	IS SEA	ASON
PLAYER Powell Lawson Brunson Penicheiro Kelly Robinson Williams-Strong Horper Newton Atkinson Allen Smith Walker	MIN 32 30 32 31 28 27 26 24 22 24 22 24 18 19 16	REB / 9 6 12 7 7 3 14 12 5 5 5 5 4	AST 5 7 2 9 3 2 3 6 3 3 3 3 3 3 3 3 3 3	ST 5 3 4 5 2 3 2 3 5 2 3 5 2 1 2 2	TO 6 5 5 6 5 5 5 4 3 4 3 4 3 2 3	1 3 2 1 1 1 3 1 1 0 1	28 23 19 18 18 17 15 11 18 6 6 6 4	MIN 27.8 25.9 26.0 25.9 16.7 18.4 20.2 16.5 15.1 14.6 8.2 6.8 7.4	REB 4.4 2.6 7.1 3.0 3.3 1.1 4.9 4.0 1.3 2.8 1.0 0.7 0.9	AST ST 1.4 1.18 2.1 0.88 0.4 1.20 5.2 2.03 0.5 0.55 0.8 1.10 0.6 0.56 0.4 0.44 1.1 1.15 1.6 1.00 0.5 0.17 0.2 0.33 0.1 0.71	TO B 1.8 0. 1.5 0.0 1.7 0.0 2.6 0. 1.2 0. 2.3 0. 1.6 0. 1.4 0. 1.0 0.0 2.0 0. 1.0 0.0 0.4 0. 1.4 0.0	18 1 06 1 67 1 12 15 21 24 59 04 40 00 10 00	13.6 12.2 10.9 8.6 7.4 6.8 6.1 5.5 4.5 2.8 2.7 1.6 1.6	Fi 12 9 5 6 5 3 3	G FG 1 17 1 17 9 1 9 1 9 1 9 1 10 1 10 1 11 1	A F T 11 T 2 T 10 T 12 T 1	I FI. 1 1 2 15 2 15 2 14 3 14 3 14 3 16 5 10 5 0 5 0 5 13 13 13	A RE 1 1: 9 1 1 3 1' 1 1 1 1 1 1 1 1 1 1 1 1 1 1	B A ¹ 2 1 9 9 4 1 5 5 5 5 6 5 6 6 7 7 7 7 7 4	ST 6 8 4 16 31 4 31 4 31 4 31 4 32 5 6 7 8 7	PTS 29 24 24 27 18C 17C 20 11C 18C 15 6C 10 24	IS SEA	ASON
PLAYER Powell Lawson Brunson Penicheiroo Kelly Robinson Williams-Strong Harper Newton Atkinson Allen Smith Walker Franklin	MIN 32 30 32 31 28 27 26 24 22 24 18 19	REB / 9 6 12 7 7 3 14 12 5 5 5 4 2 4	AST 5 7 2 9 3 2 3 6 3 2 3 6 3 2 1	ST 5 3 4 5 2 3 2 3 5 2 1 2 1 2	TO 6 5 5 6 5 5 5 4 3 4 3 4 3 2	1 3 2 1 1 1 3 1 1 0 1 0 1	28 23 19 18 18 17 15 11 18 6 6 6	MIN 27.8 25.9 26.0 25.9 16.7 18.4 20.2 16.5 15.1 14.6 8.2 6.8 7.4 10.3	REB 4.4 2.6 7.1 3.0 3.3 1.1 4.9 4.0 1.3 2.8 1.0 0.7 0.9 1.3	AST ST 1.4 1.18 2.1 0.88 0.4 1.20 5.2 2.03 0.5 0.55 0.8 1.10 0.6 0.56 0.4 0.44 1.1 1.15 1.6 1.00 0.5 0.17 0.2 0.33	TO B 1.8 0. 1.5 0.0 1.7 0.0 2.6 0. 1.2 0. 2.3 0.2 1.6 0.2 1.4 0.2 1.0 0.0 2.0 0.4 1.0 0.0 0.4 0.1 1.4 0.0	18 1 06 1 67 1 12 15 21 24 59 04 40 00 10 00 00 00 03	13.6 12.2 10.9 8.6 7.4 6.8 6.1 5.5 4.5 2.8 2.7 1.6 1.6 1.6	Fi 12 9 5 6 5 3	G FG C 19 T 17 9 1 9 1 9 1 10 1 11 1 6 1 1 1 1 1 1 1 1 1	A F T 11 T 9 T 12 T 12	Fill 1 1 1 1 1 1 2 155 15 12 2 15 14 14 3 1 1 1 1 5 100 100 100 100 5 100 100 100 100 100 5 100	A RE 1 1 9 1 3 1' 7 1 C 7 4 7 6 5 7 1 6 5 7 7 6 2 1 7 2 1 7 4	B A ¹ 22 1 9 7 4 1 5 5 5 5 5 6 6 7 7 7 7 7 4 4 7 7	ST 6 8 4 16 30 31 4 30 4 4 4 8 6 7 8	PTS 29 24 24 27 18C 17C 20 11C 18C 15 6C 10 24 5C	IS SEA	ASON

NONARCHS OFFENSIVE LEADERS

	E LEADER							
	POINTS		REBOUNDS	ASSISTS	DOUBLE-		INDIV. GAME LI	ADERS
G-GS	10+	20+	10+	10+	DOUBLE	PTS	REBS	ASTS
6-0								
5-1								
30-30	19		5		5	18	18	
34-0							2	3
34-1	4		2				3	
33-4	11					4	2	
32-32	24	3				3	1	5
26-0	2					1		1
33-33	14					3	1	27
34-33	26	7				13	3	2
29-3	5					2		
21-0								
6-0								
34-33	6		1				5	
	6-0 5-1 30-30 34-0 34-1 33-4 32-32 26-0 33-33 34-33 29-3 21-0 6-0	$\begin{array}{c c} & \text{POINTS} \\ \hline 665 & 10+ \\ 600 \\ 5-1 \\ 30-30 & 19 \\ 34-0 \\ 34-1 \\ 33-4 & 11 \\ 32-32 & 24 \\ 26-0 \\ 2 \\ 33-33 & 14 \\ 34-33 & 26 \\ 29-3 & 5 \\ 21-0 \\ 6-0 \\ \end{array}$	$\begin{array}{c c c c c c c c c c c c c c c c c c c $	POINTS REBOUNDOS G6S 10+ 20+ 10+ 60 - - - 5-1 - - - 30-30 19 5 - - 34-1 4 2 - - - 33-32 24 3 - - - - 33-33 14 - <td>POINTS REBOUNDS ASSISTS G6S 10+ 20+ 10+ 10+ 60 - - - - 5-1 - - - - 30-30 19 5 - - - 34-1 4 2 -</td> <td>POINTS REBOUNDS ASSISTS DOUBLE- 66S 10+ 20+ 10+ 10+ DOUBLE- 60 5 340 5 344 344 1 3242 24 3 3242 24 3 260 2 3333 14 3433 26 7 29-3 5 21-0 60 14 10 10 10 10 10 10 10 10 10 10 10</td> <td>POINTS REBOUNDS ASSISTS DOUBLE 66S 10+ 20+ 10+ 10+ DOUBLE 60 - - - - PTS 60 - - - - - - 3030 19 5 5 18 - - - 3040 - <</td> <td>$\begin{array}{c c c c c c c c c c c c c c c c c c c$</td>	POINTS REBOUNDS ASSISTS G6S 10+ 20+ 10+ 10+ 60 - - - - 5-1 - - - - 30-30 19 5 - - - 34-1 4 2 -	POINTS REBOUNDS ASSISTS DOUBLE- 66S 10+ 20+ 10+ 10+ DOUBLE- 60 5 340 5 344 344 1 3242 24 3 3242 24 3 260 2 3333 14 3433 26 7 29-3 5 21-0 60 14 10 10 10 10 10 10 10 10 10 10 10	POINTS REBOUNDS ASSISTS DOUBLE 66S 10+ 20+ 10+ 10+ DOUBLE 60 - - - - PTS 60 - - - - - - 3030 19 5 5 18 - - - 3040 - <	$\begin{array}{c c c c c c c c c c c c c c c c c c c $

2008 MONARCHS GAME-BY-GAME RESULTS

DATE May 17	OPPONENT San Antonio	W/L W	SCORE 73- 64	HOME 1-0	ROAD 0-0	total 1-0	HIGH SCORING Williams-Strong-13	HIGH REBOUNDS Brunson-9	HIGH ASSISTS Penicheiro-7	OPPONENT SCORING Young-22
May 20	@ Seattle	L	62-74	1-0	0-1	1-1	Powell-13 Brunson-15	Brunson-6 Powell-6	Penicheiro-6	Cash-17 Bird-17 Jackson-17
May 22	@ Chicago	L	77-87	1-0	0-2	1-2	Brunson-16	Brunson-7	Penicheiro-5	Dupree-22 Price-22
May 24	@ Connecticut	L	64-87	1-0	0-3	1-3	Brunson-19	Brunson-7	Penicheiro-5	Whalen-21
May 30	HOUSTON	W	73-66	2-0	0-3	2-3	Powell-16	Williams-Strong-6	Franklin-3	Thompson-14
.,								5		Ajavon-14
June 6	DETROIT	L	70-84	2-1	0-3	2-4	Powell-17	Lawson-5	Franklin-4	K. Smith-30
June 8	@ New York	W	70-63	2-1	1-3	3-4	Penicheiro-18	Williams-Strong-9	Lawson-3 Penicheiro-3	Willis-11
June 11	@ Washington	W	79-76	2-1	2-3	4-4	Powell-28	Brunson-8	Lawson-4	McWilliams-Frank-2
June 12	@ Minnesota	W	82-78	2-1	3-3	5-4	Kelly-18	Brunson-9	Lawson-4	Augustus-21
							Powell-18		Penicheiro-4	0
June 14	LOS ANGELES	L	66-74	2-2	3-3	5-5	Brunson-16	Brunson-8	Lawson-5	Parker-15
June 20	CONNECTICUT	L	56-72	2-3	3-3	5-6	Brunson-19	Brunson-10	Penicheiro-8	Jones-14
June 22	CHICAGO	W	82-70	3-3	3-3	6-6	Kelly-13	Kelly-7	Penicheiro-6	Perkins-22
June 24	@ Indiana	L	73-78	3-3	3-4	6-7	Penicheiro-15	Brunson-8	Penicheiro-4	Hoffman-23
June 26	@ Minnesota	L	76-80	3-3	3-5	6-8	Powell-20	Brunson-12	Penicheiro-8	Augustus-23
June 28	NEW YORK	W	82-78	4-3	3-5	7-8	Lawson-21	Brunson-7	Penicheiro-7	Christon-17
July 1	WASHINGTON	W	87-81	5-3	3-5	8-8	Penicheiro-17	Williams-Strong-8	Penicheiro-8	Beard-31
July 3	@ San Antonio	L	67-68	5-3	3-6	8-9	Brunson-18	Brunson-9	Penicheiro-8	Young-20
July 5	@ Houston	L	65-73	5-3	3-7	8-10	Powell-18	Brunson-8	Penicheiro-4	Thompson-19
July 8	SEATTLE	L	64-79	5-4	3-7	8-11	Kelly-12	Brunson-5	Powell-4	Jackson-17
July 10	LOS ANGELES	W	87-69	6-4	3-7	9-11	Powell-24	Williams-Strong-6	Penicheiro-9	Spencer-14 Parker-14
July 12	PHOENIX	W	105-97		3-7	10-11	Newton-18	Brunson-11	Penicheiro-6	Pondexter-33
July 18	ATLANTA	W	77-73	8-4	3-7	11-11	Kelly-15	Harper-10	Penicheiro-9	Haynie-12
July 20	@ Detroit	W	88-85	8-4	4-7	12-11	Brunson-18	Brunson-7	Newton-6	Nolan-27
July 22	@ Atlanta	W	79-66	8-4	5-7	13-11	Robinson-17	Harper-12	Penicheiro-4	Latta-15 Terry-15
July 24	PHOENIX	W	83-74	9-4	5-7	14-11	Brunson-18	Williams-Strong-14	Lawson-7	Pondexter-23
July 26	INDIANA	W	70-62	10-4	5-7	15-11	Brunson-15	Brunson-10	Penicheiro-4	Douglas-23
July 27	@ Seattle	L	71-77	10-4	5-8	15-12	Robinson-13	Kelly-7	Franklin-2 Powell-2 Penicheiro-2	Bird-24
Aug. 28	@ Los Angeles	L	63-78	10-4	5-9	15-13	Powell-12	Harper-7	Penicheiro-7	Parker-19
Aug. 30	HOUSTON	W	80-65	11-4	5-9	16-13	Powell-20	Powell-9	Penicheiro-6	Johnson-12 Thompson-12
Sept. 5	@ Phoenix	L	69-81	11-4	5-10	16-14	Lawson-19	Williams-Strona-8	Penicheiro-5	Taurasi-26
Sept. 7	MINNESOTA	W	78-71	12-4	5-10	17-14	Powell-22	Brunson-8	Penicheiro-8	Houston-19
Sept. 9	SEATTLE	W	77-74	13-4	5-10	18-14	Powell-20	Powell-6	Franklin-3	Gearlds-17
								1111111	Penicheiro-3	Wright-17
Sept. 13	@ San Antonio	L	69-77	13-4	5-11	18-15	Lawson-23	Powell-9	Franklin-4 Penicheiro-4	Wauters-18
Sept. 15	@ Houston	L	81-90	13-4	5-12	18-16	Powell-20	Williams-Strong-6	Penicheiro-6	Thompson-31

EASTERN CONFERENCE ROUND 1

Detroit 81, INDIANA 72

Indiana 89, DETROIT 82 (OT) DETROIT 80, Indiana 61

NEW YORK 72, Connecticut 63

CONNECTICUT 73, New York 70

New York 66, CONNECTICUT 62

NEW YORK 60, Detroit 56

DETROIT 64, New York 55

DETROIT 75, New York 73

Detroit vs. Indiana (Detroit wins 2-1)

Connecticut vs. New York (New York wins 2-1)

EASTERN CONFERENCE FINALS Detroit vs. New York (Detroit wins 2-1)

Sept. 19

Sept. 21

Sept. 23

Sept. 18

Sept. 20

Sept. 22

Sept. 26

Sept. 28

Sept. 29

2008 WNBA PLAYOFFS

WESTERN CONFERENCE ROUND 1

Seattle vs. Los	Angeles (Los Angeles wins 2-1)	
Sept. 19	LOS ANGELES 77, Seattle 69	
Sept. 21	SEATTLE 64, Los Angeles 50	
Sept. 23	Los Angeles 71, SEATTLE 64	

San Antonio vs. Sacramento (San Antonio wins 2-1)

- Sept. 18 SACRAMENTO 78, San Antonio 85 Sacramento 84, SAN ANTONIO 67 Sept. 20
- Sept. 22 SAN ANTONIO 86, Sacramento 81 (OT)

WESTERN CONFERENCE FINALS

Sull Allollo V	S. LOS ANGENES (SUIT ANIONIO WINS Z*T)	
Sept. 25	LOS ANGELES 85, San Antonio 70	
Sept. 27	SAN ANTONIO 67, Los Angeles 66	
Sept. 28	SAN ANTONIO 76, Los Angeles 72	

WNBA FINALS

San Antonio vs. Detroit (Detroit wins 3-0) Oct. 1 Detroit 77, SAN ANTONIO 69 Oct. 3 Detroit 69, SAN ANTONIO 61 Oct. 5 DETROIT 76, San Antonio 60

2008 REGULAR SEASON BESTS

	REG	ULAI	R SEI	ason	BEST	5					
PLAYER CHAREL ALLEN	MINUTES 18C SEP. 15 at Hou.	FGS 3C SEP. 15 at Hou.	FTS OC	OFF REB 2C SEP. 15 at Hou.	DEF REB 3C SEP. 15 at Hou.	TOT REB 5C SEP. 15 at Hou.	ASSISTS 3C SEP. 15 at Hou.	STEALS 1C SEP. 13 at S.A.	TO 3C MAY 17 vs S.A.	BLOCKS OC	POINTS 6C(2) SEP. 15 at Hou.
LA'TANGELA Atkinson	24 MAY 17 vs S.A.	3 MAY 22 at Chi.	2 MAY 17 vs S.A.	1 (3) MAY 22 at Chi.	4 MAY 20 at Sea.	5 MAY 20 at Sea.	3 MAY 20 at Sea.	2T MAY 20 at Sea.	4 MAY 17 vs S.A.	1T(2) MAY 22 at Chi.	6 MAY 22 at Chi.
REBEKKAH Brunson	32 JUN. 14 vs L.A.	8 (2) JUL. 3 at S.A.	7 MAY 24 at Conn.	8 JUN. 26 at Minn.	8 JUL. 24 vs Phoe.	12 JUN. 26 at Minn.	2 JUN. 6 vs Det.	4T SEP. 9 vs Sea.	5 MAY 20 at Sea.	3 MAY 17 vs S.A.	19 (2) JUN. 20 vs Conn.
A'QUONESIA Franklin	17C MAY 17 vs S.A.	2C(5) SEP. 9 vs Sea.	3C AUG. 30 vs Hou.	1C(5) SEP. 9 vs Sea.	3C(4) SEP. 13 at S.A.	4C JUL. 18 vs Atl.	4C(2) SEP. 13 at S.A.	3C SEP. 5 at Phoe.	3C MAY 17 vs S.A.	1C JUN. 14 vs L.A.	5C(5) SEP. 9 vs Sea.
LAURA Harper	24C JUN. 6 vs Det.	5C JUL. 26 vs Ind.	9C MAY 30 vs Hou.	5C(3) AUG. 30 vs Hou.	7C(2) JUL. 22 at Atl.	12C JUL. 22 at Atl.	3C MAY 22 at Chi.	3C JUL. 26 vs Ind.	4C(2) SEP. 7 vs Minn.	3C MAY 30 vs Hou.	11C(3) JUL. 26 vs Ind
CRYSTAL Kelly	28C SEP. 15 at Hou.	5C(3) AUG. 30 vs Hou.	12C SEP. 5 at Phoe.	5C(2) SEP. 13 at S.A.	6C JUL. 27 at Sea.	7C(2) JUL. 27 at Sea.	3C SEP. 15 at Hou.	2C(2) SEP. 15 at Hou.	5C SEP. 7 vs Minn.	1C(5) JUL. 10 vs L.A.	18C JUN. 12 at Minn.
KARA Lawson	30 JUL. 26 vs Ind.	9T SEP. 13 at S.A.	6 JUN. 14 vs L.A.	3 SEP. 5 at Phoe.	5 (2) SEP. 9 vs Sea.	6 JUL. 27 at Sea.	7 JUL. 24 vs Phoe.	3T JUL. 27 at Sea.	5T JUL. 26 vs Ind.	1 (2) SEP. 9 vs Sea.	23 SEP. 13 at S.A.
CHELSEA NEWTON	22 JUN. 6 vs Det.	4 (2) JUL. 12 vs Phoe.	10C JUL. 12 vs Phoe.	2 (3) SEP. 9 vs Sea.	4 JUL. 3 at S.A.	5 JUN. 24 at Ind.	6T JUL. 20 at Det.	5 AUG. 28 at L.A.	3 AUG. 28 at L.A.	1 JUN. 12 at Minn.	18C JUL. 12 vs Phoe.
TICHA Penicheiro	31 (2) JUL. 5 at Hou.	5 (4) JUL. 1 vs Wash.	10 JUL. 24 vs Phoe.	2 (3) SEP. 7 vs Minn.	5 (5) SEP. 7 vs Minn.	7 SEP. 7 vs Minn.	9 (2) JUL. 18 vs Atl.	5 JUN. 12 at Minn.	6 (2) JUN. 20 vs Conn.	2 SEP. 5 at Phoe.	18 JUN. 8 at N.Y.
NICOLE POWELL	32 JUL. 26 vs Ind.	12C JUN. 11 at Wash.	8 JUL. 10 vs L.A.	5 JUL. 12 vs Phoe.	8 AUG. 30 vs Hou.	9 (3) SEP. 13 at S.A.	5 JUL. 12 vs Phoe.	5C SEP. 9 vs Sea.	6C MAY 22 at Chi.	1 (6) SEP. 7 vs Minn.	28 JUN. 11 at Wash.
SCHOLANDA Robinson	27T JUL. 3 at S.A.	6T JUL. 27 at Sea.	6 (2) AUG. 28 at L.A.	3T JUN. 20 vs Conn.	2 (6) SEP. 13 at S.A.	3 (2) AUG. 28 at L.A.	3T(4) SEP. 15 at Hou.	3 (3) AUG. 30 vs Hou.	5T JUN. 6 vs Det.	1T(6) SEP. 13 at S.A.	17C JUL. 22 at Atl.
KIM SMITH	19 JUL. 26 vs Ind.	3 MAY 17 vs S.A.	2C(2) JUL. 8 vs Sea.	2T MAY 17 vs S.A.	2 (3) JUL. 5 at Hou.	4 MAY 17 vs S.A.	2 JUL. 26 vs Ind.	2T MAY 24 at Conn.	2 JUL. 27 at Sea.	1C(2) JUN. 12 at Minn.	6 MAY 17 vs S.A.
DEMYA WALKER	16 SEP. 13 at S.A.	2 (2) SEP. 15 at Hou.	1 AUG. 28 at L.A.	2 SEP. 13 at S.A.	1 (2) SEP. 7 vs Minn.	2 (2) SEP. 13 at S.A.	1 SEP. 9 vs Sea.	2 SEP. 13 at S.A.	3 (2) SEP. 15 at Hou.	0	4 (2) SEP. 15 at Hou
ADRIAN WILLIAMS-STROP	26 NG JUL. 3 at S.A.	7 SEP. 15 at Hou.	5 JUN. 22 vs Chi.	8C JUL. 24 vs Phoe.	7 JUN. 8 at N.Y.	14 JUL. 24 vs Phoe.	2 (2) SEP. 5 at Phoe.	2 (4) SEP. 15 at Hou.	5T(2) SEP. 15 at Hou.	1 (8) AUG. 30 vs Hou.	15 SEP. 15 at Hou
MONARCHS High Games	200 (34) SEP. 15 at Hou.	35 SEP. 15 at Hou.	39 JUL. 12 vs Phoe.	15 (5) JUL. 24 vs Phoe.	31 JUL. 24 vs Phoe.	46 JUL. 24 vs Phoe.	22 SEP. 15 at Hou.	16 JUN. 12 at Minn.	27 SEP. 7 vs Minn.	8 MAY 17 vs S.A.	105 JUL. 12 vs Phoe.
MONARCHS	200 (34) SEP. 15 at Hou.	18 (2) SEP. 5 at Phoe.	4 JUN. 11 at Wash.	4 JUL. 8 vs Sea.	14 JUL. 10 vs L.A.	20 JUL. 8 vs Sea.	8 (3) JUL. 27 at Sea.	5 (2) JUN. 8 at N.Y.	9 JUL. 3 at S.A.	0 (2) MAY 24 at Conn.	56 JUN. 20 vs Conn.
Low Games	ui iiuu.				00 (0)	40	26	13 (4)	27	15	97
Low Games OPPONENTS High Games	200 (34) SEP. 15 at Hou.	36 JUN. 6 vs Det.	28 JUL. 12 vs Phoe.	17 JUN. 6 vs Det.	32 (2) JUL. 8 vs Sea.	SEP. 5 at Phoe.	SEP. 13 at S.A.	SEP. 7 vs Minn.	JUL. 10 vs L.A.	AUG. 28 at L.A.	JUL. 12 vs Phoe.

2008 MONARCHS/OPPONENTS HIGHS/LOWS REGULAR SEASON

		SACRAMENTO MONARCHS	
POINTS	28	Nicole Powell, June 11 at WAS	33
FGM	12	Nicole Powell, June 11 at WAS	12
FGA	19	several, last – Nicole Powell, July 18 vs. ATL	24
FTM	12	Crystal Kelly, Sept. 5 at PHX	10
FTA	16	Laura Harper, May 30 vs. HOU	11
3-FGM	4	several, last – Nicole Powell, Sept. 15 at HOU	7
3-FGA	10	Nicole Powell, July 12 vs. PHX	12
RBDS	12	twice, last — Laura Harper, July 22 at ATL	13
O RBDS	8	twice, last – Adrian Williams-Strong, July 24 vs. PHX	6
D RBDS	8	twice, last — Nicole Powell, Aug. 30 vs. HOU	11
ASTS	9	twice, last — Ticha Penicheiro, July 18 vs. ATL	9
STLS	5	several, last — Nicole Powell, Sept. 9 vs. SEA	5
TO	6	several, last — Ticha Penicheiro, June 20 vs. CON	7
BLKS	3	twice, last — Laura Harper, May 30 vs. HOU	8
MIN	32	twice, last — Nicole Powell, July 26 vs. IND	40

2008 SACRAMENTO MONARCHS TEAM HIGHS AND LOW

		HIGHS	
Points	105	July 12 vs. PHX	56
FGM	35	Sept. 15 at HOU	18
FGA	77	twice, last — July 24 vs. PHX	54
FG%	.517	July 1 vs. WAS	.290
FTM	39	July 12 vs. PHX	4
FTA	45	July 24 vs. PHX	6
FT%	1.000	Sept. 7 vs. MIN	.385
3-FGM	8	several, last — Sept. 7 vs. MIN	1
3-FGA	19	July 12 vs. PHX '	4
3-FG%	.636	June 24 at IND	.154
RBDS	46	July 24 vs. PHX	20
OFF RBDS	15	several, last — July 24 vs. PHX	4
DEF RBDS	31	July 24 vs. PHX	14
ASTS	22	Sept. 15 at HOU	8
FOULS	30	June 24 at IND	12
STLS	16	June 12 at MIN	5
TO	25	Sept. 7 vs. MIN	7
BLKS	8	May 17 vs. SA	0
1st Half Pts	54	July 20 at DET	27
2nd Half Pts	54	Julý 12 vs. PHX	22
Quarter Pts	31	June 24 at IND (1st)	5 3
Win Margin	18	July 10 vs. LA	
Loss Margin	23	May 24 at CON	1
2008 00			
2000 011		HIGHS	
Points	97	July 12 vs. PHX	62
FGM	36	June 6 vs. DET	20
FGA	74	May 17 vs. SA	51
FG%	.588	Sept. 13 at SA	.294
FTM	28	July 12 vs. PHX	2
FTA	34	June 24 at IND	6
FT%	1.000	Sept. 5 at PHX	.333
3-FGM	13	May 24 at CON	0
3-FGA	31	May 24 at CON	5
3-FG%	.667	June 14 vs. LA	.000
RBDS	40	Sept. 5 at PHX	23
OFF RBDS	17	June 6 vs. DET	2
DEF RBDS	32	twice, last — July 8 vs. SEA	14
ASTS	26	Sept. 13 at SA	9
FOULS	33	July 12 vs. PHX	16
STLS	13	several, last — July 18 vs. ATL	1
TO	26	July 10 vs. LA	8
BLKS	15	Aug. 28 at LA	1
1st Half Pts	47	Sept. 15 at HOU	23
2nd Half Pts	52	July 12 vs. PHX	27
Quarter Pts	35	May 20 at SEA (4th)	8
Win Margin	22	May 24 at CON	ĩ

33 12 24 10 11 7 12 13 6 6 11 9 5 7 8 40 56 18 54 6 56 18 54 20 4 6 56 18 54 20 4 6 57 7 8 40 57 7 8 40 57 7 8 40 57 7 8 40 57 7 8 40 57 7 8 40 57 7 8 40 57 7 8 40 57 7 8 40 57 7 8 40 57 7 8 40 57 7 8 40 57 7 8 40 57 7 8 40 57 7 8 40 57 7 7 8 40 57 7 7 8 40 57 7 7 8 40 57 7 7 8 40 57 7 7 8 10 11 12 13 10 10 10 10 10 10 10 10 10 10	OPPONENTS Cappie Pondexter, July 12 vs. PHX Tina Thompson, Sept. 15 at HOU Deanna Nolan, July 20 vs. DET twice, last – Saphia Young, July 3 at SA Katie Smith, June 6 vs. DET Katie Smith, June 6 vs. DET twice, last – Sancho Lyttle, July 5 at HOU twice, last – Sancho Lyttle, July 22 at ATL twice, last – Saphia Young, July 3 at SA twice, last – Saphia Young, July 3 at SA twice, last – Sue Bird, July 8 vs. SEA several, last – Yolanda Griffith, Sept. 9 vs. SEA Swin Cash, July 8 vs. SEA Lisa Leslie, Aug. 28 at LA twice, last – K. Smith/D. Nolan, July 20 at DET LOWS June 20 vs. CON Sept. at PHX June 11 at WAS June 11 at WAS June 11 at WAS June 11 at WAS June 20 vs. CON June 6 vs. DET July 8 vs. SEA July 8 vs. SEA July 10 vs. LA twice, last – June 8 at NY July 3 at SA twice, last – May 24 at CON June 14 vs. LA June 11 at WAS June 11 at WAS July 3 vs. SEA July 3 vs. SEA June 11 vs. LA June 11 vs. LA June 11 vs. JA June 11 vs. JA
62 20 51 .294 2 6 .333 0 5 5 000 23 2 14 9 16 1 8 123 27	LOWS July 26 vs. IND May 30 vs. HOU Sept. 13 at SA May 30 vs. HOU June 6 vs. DET June 6 vs. DET June 6 vs. DET June 6 vs. DET May 22 at CHI May 22 at CHI twice, last – Sept. 13 at SA May 17 vs. SA May 30 vs. HOU several, last – July 5 at HOU July 3 at SA July 20 at DET twice, last – Sept. 9 vs. SEA July 18 vs. ATL June 8 at NY

June 8 at NY

July 3 at SA

3 June 11 at WAS

1

June 14 vs. LA (1st)

2008 WNBA MISCELLANEOUS STATISTICS

MONARC	HS REGUL	AR SEAS	ON RECO	ORDS
	RECORD	HOME	ROAD	OT
OVERALL	18-16	13-4	5-12	-
EASTERN	9-5	5-2	4-3	-
WESTERN	9-11	8-2	1-9	-

110

110

100

111

1000

11.1

111

1 1 1

1000

.....

100

15-7 0-1

6-6

13-9

5-5

MONARCHS STREAKS THROUGH THE REGULAR SEASON

LONGEST WINNING:	LONGEST LOSING:
Overall: 7 games, 7/10-7/26	Overall: 3 games (twice), 7/3-7/8
Home: 8 games, 7/10-9/9	Home: 3 games, 6/6-6/20
Road: 3 games, 6/8-6/12	Road: 5 games, 7/27-9/15

MONARCHS WIN-LOSS MARGINS

	MARGINS	1	2	3	4	5	6	7	8	9	10	11	12	13	14	15	16	17	18	19	20	21	22	23
	WON BY:			3	3		1	3	2	2			1	1		1			1					
	LOST BY:	1			1	1	1		3	1	1		2		1	2	1							1
	HOME AN	D A	WA	r															0	PPON	ENTS			
	GAMES	FC	6%	3P	Γ%	FT%	P	PPG	RP	G	APG	SPC	6 B	PG	TPG			FC	G %	PPG	RPG	TP	G	
r	Home (13-4)	.4	10	.37	3	.759	7	7.1	43	.4	14.0	9.8	2	.7	17.2			.4	39	73.7	40.6	19	.7	

UAMLJ	10/0	JI 1/0	11/0	110	NI U	AIU	510	DIO	110
Home (13-4)	.410	.373	.759	77.1	43.4	14.0	9.8	2.7	17.2
Away (5-12)	.408	.393	.735	72.6	40.9	13.8	8.9	1.8	17.3

MONARCHS MONTHLY BREAKDOWN

	GAMES	FG%	3PT%	FT%	PPG	RPG	APG	SPG	BPG
	May (2-3)	.423	.327	.720	69.8	44.2	12.4	9.5	2.8
2	June (5-5)	.411	.423	.767	73.6	42.1	13.2	9.0	2.3
Ľ	July (8-4)	.405	.333	.771	78.6	42.6	14.8	9.8	2.1
	Aug. (1-1)	.363	.444	.695	71.5	46.0	12.0	11.0	2.0
r	Sept. (2-3)	.419	.459	.704	74.8	39.6	15.4	10.2	2.2

when shooting =/+20 free throws

when bench is outscored by opp. bench

when shooting .500 or better in 3pt FG%

when outshooting opp. in 3pt FG%

when tied at the half

2008 MONARCHS STARTING LINEUPS

LINEUP		RECORD	DATE OF G	SAMES STARTED				
Atkinson,	Brunson, Williams-Strong, Lawson, Penicheiro	1-0	5/17					
Powell, B	Brunson, Williams-Strong, Lawson, Penicheiro	16-10	5/20, 5/22, 5/24, 5/30, 6/8, 6/11, 6/12,					
			6/14,6/	20, 6/22, 6/24, 6/26, 6/28, 7/1, 7/8,				
1				12, 7/18, 7/20, 7/22, 7/24, 7/26,				
·			7/27, 9/5, 9/7, 9/9					
Powell, B	Brunson, Harper, Robinson, Lawson	0-1	6/6					
Powell, B	Brunson, Williams-Strong, Penicheiro, Robinson	0-2	7/3,7/5					
Powell, K	Celly, Williams-Strong, Lawson, Penicheiro	1-3	8/28, 8/30, 9/13, 9/15					
IN THE	2008 REGULAR SEASON THE MONA	RCHS WERE						
15-6	when leading/tied at the half		3-10	when trailing at the half				
9-2	when outshooting opponent		9-14	when outshot by opponent				
11-9	when outrebounding opponent		7-7	when outrebounded by opponent				
3-2	when shooting $=/+.500$	15-14	when shooting500					
18-6	when scoring $=/+70$ points	7-0	when holding opp. under 70 pts.					
15-9	when committing =/- 18 turnovers	3-7	when committing +18 turnovers					
2-6	when opp. shoots $=/+.500$	15-10	when opp. shoots500					

12-10 when bench outscores opp. bench ---

--

12-2

4-7

when tied with opponent in rebounds when benches are tied in scoring when outshot by opp. in 3pt FG% when outshooting opp. in FT%

.462 77.5 39.0 17.0

Win Margin

23 May 24 at CON 18 July 10 vs. LA

2008 MONARCHS FINAL PLAYOFF STATISTICS

				FIE	D GO	DALS	3-P(OIN	T FG	FRE	E TH	ROWS	RE	BOUN	DS								
PLAYER	G	GS	MIN	FG	FGA	PCT	FG F	GA	PCT	FT	FTA	PCT	OFF	DEF	TOT	AST	PF	DQ	STL	T0	BLK	PTS	AVG
Powell	3	3	90	20	39	.513	4	16	.250	10	10	1.000	5	13	18	8	11	0	3	7	1	54	18.0
Penicheiro	3	3	94	18	37	.486	3	4	.750	2	3	.667	2	10	12	19	7	0	7	5	1	41	13.7
Kelly	3	3	80	14	20	.700	0	0	-	9	10	.900	4	6	10	4	8	0	1	2	0	37	12.3
Lawson	3	3	81	11	23	.478	3	8	.375	4	5	.800	1	14	15	13	5	0	2	7	0	29	9.7
Williams-Strong	3	3	67	11	20	.550	0	0		1	2	.500	3	7	10	4	6	0	2	4	1	23	7.7
Walker	3	0	47	8	16	.500	0	0	-	4	5	.800	4	10	14	1	8	0	2	6	0	20	6.7
Robinson	3	0	59	6	14	.429	2	3	.667	1	2	.500	1	0	1	0	9	0	7	11	2	15	5.0
Newton	3	0	44	5	7	.714	1	1	1.000	2	2	1.000	0	2	2	3	8	1	2	2	0	13	4.3
Harper	3	0	42	3	8	.375	0	0	-	3	6	.500	5	4	9	2	11	0	2	10	1	9	3.0
Franklin	3	0	19	1	6	.167	0	4	.000	0	0	-	0	1	1	1	2	0	1	2	0	2	0.7
Allen	2	0	3	0	0	-	0	0	-	0	0	-	0	0	0	0	1	0	0	1	0	0	0.0
MONARCHS	3	-	625	97	190	.511	13	36	.361	36	45	.800	25	67	92	55	76	1	29	60	6	243	81.0
OPPONENTS	3		625	79	174	.454	19	45	.422	61	75	.813	23	58	81	56	53	0	22	61	10	238	79.3

	1	SING	LE-G/	ME	HIG	HS			A١	/ERA	GE PI	R GA	ME		CA	REER I	HIGH	is (c	=SET,	T=TII	D THI	S SEASON)
PLAYER	MIN	REB	AST	ST	TO	BL	PTS	MIN	REB	AST	ST	TO	BLK	PTS	FG	FGA	FT	FTA	REB	AST	PTS	
Powell	33	7	4	2	4	1	21	30.0	6.0	2.7	1.00	2.3	0.33	18.0	9	170	9	9	8	4T	22	
Penicheiro	35	7	9	3	3	1	19	31.3	4.0	6.3	2.33	1.7	0.33	13.7	90	16C	5	6	7T	10	19T	
Kelly	30	5	2	1	1	0	19	26.7	3.3	1.3	0.33	0.7	0.00	12.3	70	90	50	5C	5C	2C	19C	
Lawson	32	7	7	2	3	0	16	27.0	5.0	4.3	0.67	2.3	0.00	9.7	7	13	6	6	10	7T	22	
Williams-Stron	g 25	5	2	2	2	1	11	22.3	3.3	1.3	0.67	1.3	0.33	7.7	50	8T	2	2T	7	2C	110	
Walker	21	7	1	2	3	0	8	15.7	4.7	0.3	0.67	2.0	0.00	6.7	7	14	6	9	7T	6	17	
Robinson	22	1	0	4	5	2	7	19.7	0.3	0.0	2.33	3.7	0.67	5.0	31	6	2	4	4	2	8	
Newton	19	1	1	1	1	0	6	14.2	0.7	1.0	0.67	0.7	0.00	4.3	4	8	4	6	6	3	9	
Harper	17	7	1	2	5	1	8	14.0	3.0	0.7	0.67	3.3	0.33	3.0	30	5C	20	4C	70	10	8C	
Franklin	10	1	1	1	1	0	2	6.3	0.3	0.3	0.33	0.7	0.00	0.7	10	30	00	00	10	10	2C	
Allen	2	0	0	0	1	0	0	1.5	0.0	0.0	0.00	0.5	0.00	0.0	00	00	00	00	00	0C	00	
MONARCHS	225	41	25	13	24	4	84	208.3	30.7	18.3	9.67	20.0	2.00	81.0	38	74	39	47	41T	25C	95	
OPPONENTS	225	35	22	10	23	6	86	208.3	27.0	18.7	7.33	20.3	3.33	79.3	37	74	310	34C	44	26	93	

2008 WNBA PLAYOFF ATTENDANCE

	нс		IDANCE	RO	AD ATTEN	DANCE
TEAM	G	ATT	AVG	G	ATT	AVG
CONNECTICUT SUN	2	13,245	6,623	1	7,649	7,649
DETROIT SHOCK	5	40,861	8,172	4	47,716	11,929
INDIANA FEVER	1	7,613	7,613	2	16,515	8,258
LOS ANGELES SPARKS	2	16,703	8,352	4	30,861	7,715
NEW YORK LIBERTY	2	22,360	11,180	4	28,639	7,160
SACRAMENTO MONARCHS	1	7,740	7,740	2	12,054	6,027
SAN ANTONIO SILVER STARS	6	52,272	8,712	3	23,794	7,931
SEATTLE STORM	2	16,035	8,018	1	9,601	9,601
TOTALS	21	176,829	8,420	21	176,829	8,420

2008 REGULAR SEASON AND PLAYOFF STATISTICS (PER GAME)

		FIELD (GOALS		3-	PT. F.G		FRE	E THRO	OWS	R	BOUN	DS			MISC	CELLA	NEOUS		
TEAM	G	MADE	ATT.	PCT.	MADE	ATT.	PCT.	MADE	ATT.	PCT.	OFF.	DEF.	TOT.	AST	PF	DQ	STL	TO	BLK	
Atl.	34	26.32	66.41	.396	5.94	17.59	.338	15.94	21.32	.748	10.00	21.68	31.68	14.47	23.41	0.24	8.38	17.44	4.18	7
Chi.	34	26.44	61.76	.428	3.24	10.03	.323	16.59	23.88	.695	10.50	22.65	33.15	16.12	18.79	0.12	7.91	15.44	4.38	7
Conn.	34	28.38	67.24	.422	6.50	19.68	.330	15.85	21.26	.746	10.88	25.56	36.44	17.85	18.50	0.09	6.21	14.32	2.85	į
Det.	34	28.65	67.50	.424	4.94	14.00	.353	16.35	21.88	.747	11.91	24.79	36.71	17.76	21.29	0.18	8.18	14.59	3.47	į
Hou.	34	27.15	65.09	.417	4.47	14.15	.316	16.56	21.65	.765	11.06	23.62	34.68	16.35	21.41	0.21	8.68	17.62	3.53	
Ind.	34	25.76	64.09	.402	6.65	19.47	.341	14.56	19.29	.755	10.26	22.88	33.15	14.71	21.38	0.18	9.53	17.21	4.85	
L.A.	34	28.06	66.12	.424	4.44	14.26	.311	15.85	21.09	.752	11.35	26.35	37.71	18.03	20.97	0.12	7.38	17.88	6.35	
Minn.	34	29.15	67.74	.430	3.91	12.15	.322	19.18	25.41	.755	10.38	23.29	33.68	16.38	22.09	0.35	9.09	13.88	3.85	
N.Y.	34	26.82	63.76	.421	7.62	20.76	.367	14.41	19.21	.750	9.62	22.88	32.50	16.21	19.26	0.12	8.53	16.09	3.44	
Phoe.	34	31.44	73.09	.430	6.76	20.62	.328	18.88	22.74	.831	11.03	25.03	36.06	16.47	23.35	0.32	6.82	14.38	4.59	
SAC.	34	25.97	63.50	.409	4.94	12.88	.384	17.97	24.00	.749	11.41	21.21	32.62	13.91	20.29	0.09	9.38	17.24	2.26	
S.A.	34	26.50	61.18	.433	5.38	15.85	.340	16.50	20.41	.808.	7.24	24.91	32.15	17.68	17.71	0.15	8.00	15.44	4.41	
Sea.	34	26.44	62.12	.426	4.21	13.32	.316	16.24	21.41	.758	10.00	24.18	34.18	15.59	20.12	0.12	7.91	15.47	4.12	
Wash.	34	26.03	62.68	.415	4.79	13.53	.354	12.79	19.38	.660	10.65	22.65	33.29	14.21	22.26	0.24	7.09	18.74	2.74	

1111

11.1

111

a let

1111

100

1111

111

.

. .

100

1.11

	l	FIELD (GOALS		3-	PT. F.G	•	FRE	E THRO	ws	R	BOUN	DS Í			MISC	ELLA	NEOUS		
TEAM	G	MADE	ATT.	PCT.	MADE	ATT.	PCT.	MADE	ATT.	PCT.	OFF.	DEF.	TOT.	AST	PF	DQ	STL	TO	BLK	
Atl.	34	29.82	66.29	.450	5.06	14.76	.343	19.97	27.00	.740	11.79	25.41	37.21	20.12	21.35	0.06	9.12	16.50	3.94	8
Chi.	34	26.97	64.79	.416	5.00	14.94	.335	14.88	19.26	.773	10.76	23.35	34.12	15.62	20.03	0.21	7.50	15.35	3.65	
Conn.	34	28.09	67.18	.418	4.68	14.59	.321	13.88	18.76	.740	10.59	24.71	35.29	16.29	20.68	0.26	7.41	14.68	3.06	
Det.	34	25.65	63.26	.405	6.32	18.12	.349	16.56	21.76	.761	9.53	22.38	31.91	15.29	22.41	0.24	6.74	16.82	3.50	
Hou.	34	26.56	64.29	.413	6.41	17.06	.376	17.12	22.97	.745	10.26	21.85	32.12	15.94	21.88	0.26	9.21	16.32	4.85	
Ind.	34	26.21	62.56	.419	3.97	12.21	.325	15.88	20.76	.765	9.94	24.50	34.44	14.03	19.38	0.06	8.65	17.88	3.82	
L.A.	34	26.12	67.94	.384	5.44	16.09	.338	16.53	22.09	.748	10.56	22.59	33.15	15.09	21.09	0.21	8.91	15.38	4.15	
Minn.	34	28.65	65.29	.439	4.74	14.29	.331	18.00	23.79	.756	10.29	25.35	35.65	17.26	22.00	0.24	7.29	17.03	4.12	
N.Y.	34	27.18	63.62	.427	5.12	14.26	.359	15.18	19.82	.766	10.35	24.21	34.56	14.59	18.38	0.09	8.38	16.44	3.21	
Phoe.	34	30.47	72.35	.421	7.15	20.44	.350	20.41	27.41	.745	12.94	25.24	38.18	19.12	21.09	0.06	6.88	14.71	3.79	
SAC.	34	28.18	62.59	.450	5.47	15.94	.343	13.79	18.29	.754	9.06	22.56	31.62	17.09	22.32	0.21	7.85	18.35	6.06	
S.A.	34	26.59	66.79	.398	4.09	14.21	.288	13.85	18.65	.743	11.44	24.03	35.47	14.71	19.59	0.26	8.18	15.53	3.21	
Sea.	34	25.32	63.65	.398	5.06	15.85	.319	15.06	20.00	.753	9.76	22.35	32.12	14.65	19.82	0.21	7.74	15.15	3.38	
Wash.	34	27.32	61.65	.443	5.29	15.53	.341	16.56	22.35	.741	9.00	23.15	32.15	15.94	20.82	0.15	9.24	15.59	4.29	
ONE TEAM		27.37	65.16	.420	5.27	15.59	.338	16.26	21.64	.752	10.45	23.69	34.14	16.12	20.78	0.18	8.08	16.12	3.93	
BOTH TEA	MS	54.73	130.32	.420	10.54	31.18	.338	32.53	43.28	.752	20.90	47.38	68.28	32.25	41.55	0.36	16.16	32.25	7.86	1

THE P	2008	WN	BA	PLAY	OFF	TEAM	STAT	FISTI	CS (PEI	R GA	ME)										
1000		FIE	ELD G	GOALS		3-	PT. F.G		FRE	E THRC	WS	R	BOUN	DS			MISC	ELLAN	EOUS		
-	TEAM	GΜ	ADE	ATT.	PCT.	MADE	ATT.	PCT.	MADE	ATT.	PCT.	OFF.	DEF.	TOT.	AST	PF	DQ	STL	TO	BLK	PTS
100	Conn.	3 24	4.33	67.67	.360	4.00	18.33	.218	13.33	16.67	.800	11.67	22.67	34.33	13.67	15.67	0.00	7.33	12.67	1.67	66.0
1	Det.	9 27	7.44	64.00	.429	4.33	12.44	.348	14.11	17.56	.804	9.33	25.56	34.89	14.44	19.89	0.11	7.00	13.56	3.67	73.3
1911	Ind.	3 23	3.67	62.33	.380	6.33	21.67	.292	20.33	22.67	.897	7.33	23.33	30.67	15.00	22.00	0.00	7.00	17.00	3.67	74.0
HILL /	L.A.	6 20	6.67	64.00	.417	4.50	13.83	.325	12.33	17.00	.725	10.50	23.50	34.00	17.67	21.50	0.33	6.50	16.67	6.67	70.2
1	N.Y.	6 2	5.33	60.50	.419	7.33	19.33	.379	8.00	13.00	.615	7.33	23.67	31.00	13.83	17.50	0.00	6.00	15.83	3.50	66.0
ALC: NOT THE OWNER.	SAC.	3 33	2.33	63.33	.511	4.33	12.00	.361	12.00	15.00	.800	8.33	22.33	30.67	18.33	25.33	0.33	9.67	20.00	2.00	81.0
	S.A.	9 2	5.00	59.33	.421	5.11	14.44	.354	16.11	20.00	.806	6.11	20.56	26.67	15.89	15.89	0.11	6.44	15.67	3.33	71.2
	Sea.	3 22	2.33	59.00	.379	3.67	13.00	.282	17.33	21.00	.825	8.67	20.33	29.00	10.67	20.67	0.33	11.00	15.67	2.67	65.7

		FIELD (GOALS		3-	PT. F.G		FRE	E THRO	OWS	R	EBOUN	DS			MISC	ELLAN	IEOUS		
TEAM	G	MADE	ATT.	PCT.	MADE	ATT.	PCT.	MADE	ATT.	PCT.	OFF.	DEF.	TOT.	AST	PF	DQ	STL	TO	BLK	P
Conn.	3	27.00	60.33	.448	8.67	20.00	.433	6.67	11.00	.606	7.00	25.67	32.67	16.33	18.67	0.00	6.67	18.67	5.00	69
Det.	9	23.89	62.00	.385	5.00	17.78	.281	13.89	17.67	.786	7.00	22.44	29.44	13.67	17.89	0.00	6.22	14.22	3.00	66.
Ind.	3	28.67	66.33	.432	5.33	14.33	.372	18.33	20.00	.917	11.00	24.67	35.67	14.33	23.67	0.33	8.33	16.67	3.00	81.
L.A.	6	23.33	58.00	.402	5.00	14.17	.353	16.67	20.33	.820	6.67	20.17	26.83	12.50	17.67	0.33	8.33	14.83	3.00	68.
N.Y.	6	24.17	63.33	.382	3.83	15.83	.242	13.33	17.50	.762	8.83	24.17	33.00	12.33	16.50	0.00	6.83	11.83	2.33	65.
SAC.	3	26.33	58.00	.454	6.33	15.00	.422	20.33	25.00	.813	7.67	19.33	27.00	18.67	17.67	0.00	7.33	20.33	3.33	79
S.A.	9	30.44	66.11	.461	4.56	12.33	.369	11.00	14.56	.756	10.33	24.33	34.67	18.78	22.00	0.22	7.89	15.67	4.44	76.
Sea.	3	24.00	59.67	.402	3.67	12.33	.297	14.33	19.67	.729	9.33	22.67	32.00	15.33	21.00	0.33	5.33	19.33	7.00	66.
one team		26.00	62.24	.418	5.02	15.14	.332	13.88	17.71	.784	8.43	22.95	31.38	15.12	19.21	0.14	7.17	15.57	3.67	70
BOTH TEA/	MS	52.00	124.48	.418	10.05	30.29	.332	27.76	35.43	.784	16.86	45.90	62.76	30.24	38.43	0.29	14.33	31.14	7.33	141.

2008 WNBA AWARDS

ALL-WNBA FIRST TEAM (SELECTED BY POSITION)

Forward	Candace Parker	Los Angeles Sparks
Forward	Sophia Young	San Antonio Silver Stars
Center	Lisa Leslie	Los Angeles Sparks
Guard	Lindsay Whalen	Connecticut Sun
Guard	Diana Taurasi	Phoenix Mercury

ALL-WNBA SECOND TEAM (SELECTED BY POSITION)

Forward	Asjha Jones	Connecticut Sun
Forward	Deanna Nolan	Detroit Shock
Center	Lauren Jackson	Seattle Storm
Guard	Sue Bird	Seattle Storm
Guard	Becky Hammon	San Antonio Silver Stars

WNBA MOST VALUABLE PLAYER: Candace Parker (Los Angeles Sparks)

WNBA ALL-DEFENSIVE FIRST TEAM (SELECTED BY POSITION)

Forward	Tamika Catchings	Indiana Fever
Forward	Sophia Young	San Antonio Silver Stars
Center	Lisa Leslie	Los Angeles Sparks
GUARD	TICHA PENICHEIRO	SACRAMENTO MONARCHS
Guard	Tully Bevilaaua	Indiana Fever

WNBA ALL-DEFENSIVE SECOND TEAM (SELECTED BY POSITION)

FORWARD	REBEKKAH BRUNSON	SACRAMENTO MONARCHS
Forward	Lauren Jackson	Seattle Storm
Center	Sylvia Fowles	Chicago Sky
Guard	Deanna Nolan	Detroit Shock
Guard	Katie Smith	Detroit Shock

WNBA DEFENSIVE PLAYER OF THE YEAR: Lisa Leslie (Los Anaeles Sparks)

HANNS-G "GO BEYOND" WNBA ALL-ROOKIE TEAM (SELECTED BY WNBA HEAD COACHES) rks

Forward	Candace Parker	Los Angeles Spark
Forward	Amber Holt	Connecticut Sun
Center	Sylvia Fowles	Chicago Sky
Center	Nicky Anosike	Minnesota Lynx
Guard	Candice Wiggins	Minnesota Lynx
Guard	Matee Ajavon	Houston Comets

WNBA ROOKIE OF THE YEAR:

Candace Parker (Los Angeles Sparks)

KIM PERROT SPORTSMANSHIP AWARD: Vickie Johnson (San Antonio Silver Stars)

WNBA COACH OF THE YEAR: Mike Thibault (Connecticut Sun)

WNBA MOST IMPROVED PLAYER OF THE YEAR: Ebony Hoffman (Indiana Fever)

WNBA SIXTH WOMAN OF THE YEAR: Candice Wiggins (Minnesota Lynx)

PEAK PERFORMERS:

Leading Scorer – Diana Taurasi (Phoenix Mercury) Top Rebounder – Candace Parker (Los Angeles Sparks) Assist Leader - Lindsay Whalen (Connecticut Sun)

2008 WNBA TOP 10 INDIVIDUAL LEADERS G FG FT PTS AVG

			-			
	SCORING AVERAGE	G	FG	FT	DTC	AVG
		34	258	215		
	Taurasi, Pho.					24.1
	Pondexter, Pho.		234	170	679	
	Augustus, Min.	31	233	105	591	19.1
	Parker, L.A.	33	231	137	610	18.5
- 7	Thompson, Hou.	30	188	110	542	18.1
	Hammon, S.A.	33	171	163	582	17.6
	Lennox, Atl.	34	207	118	595	17.5
S	Young, S.A.		207	162	576	
	Jones, Ct.		223	110	561	17.0
1. 1. 1. 1.	Perkins, Chi.	34	213	106	577	17.0
-						
-	REBOUNDS PER GAN			DEF		AVG
1. 1. 1	Parker, L.A.	33	84	229	313	9.5
	Leslie, L.A.	33	84	209	293	8.9
	Dupree, Chi.	34	77	193	270	7.9
1	Hoffman, Ind.	33	94	164	258	7.8
	Wauters, S.A.	32	47	192	239	7.5
	McWilliams-Franklin, ALL	33	76	162	238	7.2
A State of the second s	BRUNSON, SAC.	30	87	126	213	7.1
	Thompson, Hou.	30	48	160	208	6.9
A statements	Anosike, Min.	34	78	153	231	6.8
	Snow, Hou.	34	75	155	230	6.8
1.11		_				
	ASSISTS PER GAME		AST			
Common and a second	Whalen, Ct.	31	166	5.4		
10 M M	PENICHEIRO, SAC.	33	172	5.2		
	Bird, Sea.	33	169	5.1		
	Johnson, Hou.	33	168	5.1		
2010	Hammon, S.A.	33	161	4.9		
	Moore, N.Y.	29	132	4.6		
	Nolan, Det.	34	150	4.4		
-	Pondexter, Pho.		135	4.2		
	Canty, Chi.		115	4.1		
	K. Smith, Det.	34	137	4.0		
	K. Miller, Pho.	34	135	4.0		
S	K. Millol, 1110.	04	105	4.0		
1 1 1 1 1 1 1 1 1 1 1 1 1 1 1 1 1 1 1	FIELD GOAL PCT.	10	FGA	DCT		
			244			
ALL A	Willingham, Pho.					
	McCarville, N.Y.		314			
1918	Wauters, S.A.		366			
HILL	Snow, Hou.		238			
- HI -	Parker, L.A.	231		.523		
	McWilliams-Franklin, ALL	174	344			
1. 1. 1. 1. 1.	BRUNSON, SAC.	135	270			
S	Sutton-Brown, Ind.	143	289	.495		
	Houston, Min.	116	236	.492		
ALC: NO P	Jones, Ct.	223	461	.484		
S	·					
1	3-PT FG PCT.	3FG	3GA	PCT		
A 11/	Willis, N.Y.	44		.468		
	Hoffman, Ind.	26		.456		
1 11 /	Catchings, Ind.	38		.430		
-		60		.432		
	LAWSON, SAC.					
A HIN	Buescher, S.A.	28		.431		
	POWELL, SAC.	78		.411		
Same and	Carey, Ct.	34		.410		
100	Christon, N.Y.	71		.406		
	Thompson, Hou.	56		.403		
1	Gearlds, Sea.	36	92	.391		
1000						

FREE THROW PCT. Hammon, S.A. Jackson, Sea. LAWSON, SAC. White, Hou. Ferdinand-Harris, L.A. Perkins, Chi. Augustus, Min. K. Smith, Det. Bird, Sea. Taurasi, Pho.	FT FTA PCT 163 174 .937 99 106 .934 53 58 .914 70 78 .897 82 92 .891 106 119 .891 105 118 .890 110 124 .887 74 85 .871 215 247 .870
STEALS PER GAME Hornbuckle, Det. Anosike, Min. PENICHEIRO, SAC. Bevilaqua, Ind. Catchings, Ind. Perkins, Chi. Wiggins, Min. Beard, Was. Douglas, Ind. Young, S.A.	G STL AVG 34 79 2.32 34 75 2.21 33 68 2.03 30 59 1.97 25 49 1.96 34 64 1.88 30 54 1.80 33 55 1.67 33 53 1.61 33 53 1.61
BLOCKS PER GAME Leslie, L.A. Parker, L.A. Fowles, Chi. Sutton-Brown, Ind. Pringle, Pho. Bales, IndAtl. Riley, S.A. Taurasi, Pho. Dupree, Chi. Anosike, Min.	G BLK AVG 33 97 2.94 33 75 2.27 17 36 2.12 33 57 1.73 29 44 1.52 31 43 1.39 30 41 1.37 34 46 1.35 34 45 1.32 34 43 1.26
MINUTES PER GAME Thompson, Hou. Douglas, Ind. K. Smith, Det. Bird, Sea. Nolan, Det. Augustus, Min. Parker, L.A. Hammon, S.A. Beard, Was. Dupree, Chi.	G MIN AVG 30 1074 35.8 33 1134 34.4 34 1152 33.9 33 1111 33.7 34 1144 33.6 31 1042 33.6 33 1109 33.6 33 1101 33.4 33 1092 33.1 34 1119 32.9



.

I

1

1

-

1

-

21

I



MONARCHS INDIVIDUAL RECORDS

MOST POINTS	24	deserved as D ata D to the field	an well the test	
Game	34	three times; last: Ruthie Bolton-Holifield	at Washington	July 2, 1999
Half	26	Linda Burgess	vs. Utah (2nd)	Aug. 15, 1998
Overtime	12	Kedra Holland-Corn	vs. Washington (20T)	June 25, 2002
Season	545	Yolanda Griffith		1999
MOST FIELD GO				
Game	14	three times; last: Tangela Smith	vs. Utah	Aug. 14, 1999
Half	14		vs. Utah (2nd)	
		Linda Burgess		Aug. 15, 1998
Overtime	6	Ruthie Bolton	vs. Portland (20T)	July 25, 2002
Season	200	Yolanda Griffith		1999
MOST FIELD GC	ALS ATTEM			
Game	24	twice; last: Ruthie Bolton-Holifield	vs. Orlando	July 27, 2000
Half	16	Ruthie Bolton-Holifield	vs. Orlando (2nd)	July 27, 2000
Overtime	6	Ticha Penicheiro	vs. Chicago (20T)	June 29, 2007
Season	437	Nicole Powell	Ū	2008
MOST FREE THR	OWS MAD		at Phoenix	May 22 2002
Game		several times; last: Yolanda Griffith Puthia Palton Halifield		May 22, 2003
Half Our diana	13	Ruthie Bolton-Holifield	at Washington (2nd)	July 2, 1999
Overtime	4	three times; last: Ticha Penicheiro	vs. Portland (20T)	July 25, 2002
Season	147	Yolanda Griffith		2003
MOST FREE THR		MPTED		
Game	19	Yolanda Griffith	vs. Phoenix	June 12, 1999
Half	14	Ruthie Bolton-Holifield	at Washington (2nd)	July 2, 1999
Overtime	8	Kedra Holland-Corn	vs. Washington (20T)	June 25, 2002
Season	235	Yolanda Griffith	·····g···· (=•·)	1999
MOST REBOUN				
Game	20	Yolanda Griffith	at Washington	June 5, 2001
Half	12	twice; last: Yolanda Griffith	vs. Utah (2nd)	July 15, 2000
Overtime	5	Yolanda Griffith	vs. Houston (10T)	July 10, 2001
Season	357	Yolanda Griffith		2001
MOST OFFENSI		IDS		
Game	11	twice; last: Yolanda Griffith	vs. Houston	Aug. 6, 2000
Half	7	three times; last: Rebekkah Brunson	at San Antonio (2nd)	Aug. 9, 2007
Overtime	3	Adrian Williams	vs. Chicago (20T)	June 29, 2007
Season	162	Yolanda Griffith	v3. chicugo (2017	2001
5005011	102			2001
MOST DEFENSIV				
Game	13	Yolanda Griffith	vs. Portland	June 16, 2001
Half	8	twice; last: Rebekkah Brunson	at San Antonio (1st)	Aug. 9, 2007
Overtime	3	twice; last: Rebekkah Brunson	vs. Chicago (20T)	June 29, 2007
Season	195	Yolanda Griffith		2001
MOST ASSISTS				
Game	16	twice; last: Ticha Penicheiro	vs. Los Angeles	Aug. 3, 2002
Half	11	twice: last: Ticha Penicheiro	vs. Los Angeles (2nd)	Aug. 3, 2002
Overtime	2	several times; last: Ticha Penicheiro	vs. Connecticut (10T)	July 12, 2007
Season	236	Ticha Penicheiro	S. comornor (101)	2000
	11111			
MOST THREE-PO			ve Los Angeles	luby 20 2004
Game	6	several times; last: Kara Lawson	vs. Los Angeles	July 29, 2004
Half	5	several times; last: Nicole Powell	at Connecticut (2nd)	June 28, 2006
Overtime]	several times; last: Nicole Powell	vs. Washington (10T)	Aug. 12, 2007
Season	78	Nicole Powell		2008

MONARCHS INDIVIDUAL RECORDS **MOST THREE-POINT FIELD GOALS ATTEMPTED** Ruthie Bolton-Holifield at Cleveland July 10, 1997 Game 15 Half 9 Ruthie Bolton-Holifield at Cleveland (2nd) July 10, 1997 July 25, 2002 Overtime 3 twice; Bolton & Kedra Holland-Corn vs. Portland (20T) Ruthie Bolton-Holifield 1997 192 Season **MOST PERSONAL FOULS** Game several times: last: Ticha Penicheiro at Houston Sept. 15, 2008 6 Half twice; Smith & Griffith at Utah (2nd) June 26, 2000 6 twice: last: Ticha Penicheiro June 22, 2007 Overtime 3 at Los Anaeles (20T) 126 Tanaela Smith 2002 Season **MOST STEALS** Game 10 Ticha Penicheiro vs. San Antonio July 10, 2003 Half twice: last: Ticha Penicheiro vs. San Antonio (2nd) July 10, 2003 6 2 twice; last: Kara Lawson vs. Washington (20T) Aug. 5, 2006 Overtime 83 Yolanda Griffith 2000 Season MOST BLOCKED SHOTS Game 6 several times; last: Tangela Smith vs Seattle Aug. 9, 2000 Half several times: last: Tanaela Smith vs. Portland (1st) June 6, 2002 4 Overtime 2 Tanaela Smith vs. Washington (20T) June 25, 2002 Season 64 Tangela Smith 2000 MOST TURNOVERS 10 Game DeMva Walker at Phoenix Aug. 13, 2006 Half three times; last: DeMya Walker at Phoenix (2nd) Aug. 13, 2006 6 Overtime 2 several times; last: Ticha Penicheiro vs. Connecticut (10T) July 12, 2007 Season 135 Ticha Penicheiro 1999 MOST MINUTES 50 June 13, 2002 La'Keshia Frett Game vs. New York (20T) Season 1,120 Ticha Penicheiro 1999 MOST DOUBLE-FIGURE SCORING GAMES Yolanda Griffith Season 28 2000 183 Yolanda Griffith 1999-present Career 25 **Ruthie Bolton-Holifield** June 21, 1997 - June 16, 1998 Consecutive **MOST DOUBLE-FIGURE REBOUNDING GAMES** Season 20 Yolanda Griffith 2001 1999-present Yolanda Griffith 87 Career -5 twice; last: Yolanda Griffith June 12, 2001 - June 21, 2001 Consecutive MOST DOUBLE-FIGURE ASSIST GAMES Season 11 Ticha Penicheiro 2000 49 Ticha Penicheiro 1998-present Career Ticha Penicheiro August 2, 2001 – August 7, 2001 Consecutive 4 MOST DOUBLE-DOUBLES POINTS/REBOUNDS 18 Yolanda Griffith 2001 Season Career 81 Yolanda Griffith 1999-present Yolanda Griffith, twice: most recent June 21, 2003 – June 28, 2003 Consecutive 3 MOST DOUBLE-DOUBLES **POINTS/ASSISTS** Season Ticha Penicheiro 2000 4

Hall

1111

III.

0.1

100

11.1

THE

Ici

1111

1000

100

1111

111

115

181

11

11

100

100

1.8.8

Career

8

Ticha Penicheiro

1998-present

MONARCHS TEAM RECORDS (MOST)

MOST DOINTS

MOST POINT	S		
Game	108	vs. Detroit	July 1, 2000
Half	59	vs. Utah (2nd)	June 24, 1999
Overtime	24	vs. Portland (20T)	July 25, 2002
Season	2,545		2008
MOST FIELD	GOALS MADE		
Game	37	vs. Phoenix	May 20, 2006
Half	22	twice; last: vs. Detroit (2nd)	July 1, 2000
Overtime	6	vs. Washington (20T)	June 25, 2002
Season	919		2006
MOST FIELD	GOALS ATTEN	IPTED	
Game	88	at Los Angeles	July 15, 1998
Half	49	at Los Angeles (2nd)	Aug. 22, 1997
Overtime	19	vs. Chicago (20T)	June 29, 2007
Season	2,214		2007
MOST FREE T	HROWS MAD	E	
Game	39	vs. Phoenix	July 12, 2008
Half	25	twice; last: vs. Detroit (2nd)	July 1, 2000
Overtime	14	vs. Portland (20T)	July 25, 2002
Season	611		2008
MOST FREE T	HROWS ATTE		
Game	48	vs. Phoenix	June 12, 1999
Half	38	at Detroit (2nd)	July 4, 1999
Overtime	16	vs. Portland (20T)	July 25, 2002
Season	847		1999
MOST REBOU			
Game	51	vs. Los Angeles	July 29, 2004
Half	34	vs. Los Angeles (2nd)	June 7, 2003
Overtime	11	vs. Chicago (20T)	June 29, 2007
Season	1,175		2007
MOST OFFEN			
Game	25	at Washington	May 22, 2007
Half	15	at San Antonio (2nd)	Aug. 9, 2007
Overtime	7	vs. Chicago (20T)	June 29, 2007
Season	452		2007
MOST DEFEN			
Game	34	vs. Los Angeles	June 7, 2003
Half	19	vs. Portland (1st)	July 27, 2001
Overtime	6	three times; last: vs. Portland (20T)	July 25, 2002
Season	723	twice	last: 2007

MONARCHS TEAM RECORDS (MOST)

MOST AS			
Game	27	at Minnesota	May 24, 2003
Half	17	at Cleveland (2nd)	July 29, 1998
Overtime	4	vs. Washington (20T)	June 25, 2002
Season	568		2003
MOST TH		GOALS MADE	
Game	14	at Minnesota	July 3, 2001
Half	8	twice; last: at Houston (2nd)	June 11, 2007
Overtime	2	vs. Washington (20T)	June 25, 2002
Season	168		2008
MOST TH		GOALS ATTEMPTED	
Game	25	twice; last: vs. Phoenix	June 9, 2007
Half	16	at New York (2nd)	June 17, 2003
Overtime	4	vs. Washington (20T)	June 25, 2002
Season	473		2003
MOST PE	RSONAL FOULS		
Game	32	twice; last: at Minnesota	May 20, 2007
Half	20	at Minnesota (2nd)	May 20, 2007
Overtime	8	at Los Angeles (20T)	June 22, 2007
Season	690	· · · · · · · · · · · · · · · · · · ·	2008
MOST ST	FALS		
Game	19	twice; last: at San Antonio	Sept. 4, 2004
Half	12	twice; last: at San Antonio (2nd)	Sept. 4, 2004
Overtime	2	three times; last: vs. Washington (20T)	Aug. 5, 2006
Season	332		2000 2000
Jeuson	002		2000
	OCKED SHOTS		1 1 21 2002
Game	11	twice; last: vs. Los Angeles	July 31, 2003
Half	7	twice; last: vs. Los Angeles (1st)	July 31, 2003
Overtime	3	vs. Washington (20T)	June 25, 2002
Season	158		2001
	RNOVERS		
Game	29	vs. Washington	Aug. 12, 2007
Half	16	three times; last: at Seattle (1st)	May 20, 2008
Overtime	4	three times; last: vs. Connecticut (10T)	July 12, 2007
Season	586		2008
HIGHEST	FIELD GOAL PERC		
Game	.600 (36-60)	at San Antonio	Aug. 7, 2003
Season	.440 (876-1993)		2000
HIGHEST	FREE THROW PER	CENTAGE	
Game	1.000 (12-12)	several times; last: vs. Minnesota	Sept. 7, 2008
Season	.768 (572-745)		2007

.....

11.1

ICL

.....

1.88

MONARCHS TEAM RECORDS (FEWEST)

FEWEST POIN	ITS		
Game	41	vs. Detroit	Aug. 11, 1998
Half	13	vs. Houston (1st)	July 18, 1998
Overtime	2	vs. Los Angeles (20T)	July 29, 2004
Season	1,902		1997
FEWEST FIELD			
Game	16	twice; last: at Charlotte	July 19, 2002
Half	5	twice; last: vs. New York (1st)	July 22, 2005
Overtime	1	vs. Los Angeles (20T)	July 29, 2004
Season	704		1997
FEWEST FIELD			
Game	43	three times; last: at Seattle	June 30, 2001
Half	18	twice; last: at Seattle (2nd)	June 30, 2001
Overtime	4	vs. Washington (10T)	Aug. 12, 2007
Season	1,732		1997
FEWEST FREE			
Game	1	at Seattle	Aug. 25, 2003
Half	0	several times; last: at Seattle (1st)	Aug. 25, 2003
Overtime	0	four times; last: vs. Los Angeles (20T)	July 29, 2004
Season	376		1998
FEWEST FREE			
Game	2	at Phoenix	July 20, 1998
Half	0	four times; last: at Utah (1st)	Aug. 8, 2002
Overtime	0	four times; last: vs. Los Angeles (20T)	July 29, 2004
Season	536		1997
FEWEST REBO			
Game	19	at Houston	July 18, 1997
Half	4	at Los Angeles (1st)	July 5, 2002
Overtime]	at Phoenix (10T)	Aug. 16, 2003
Season	879		1997
FEWEST OFFE			
Game	3	vs. Cleveland	June 2, 2001
Half	0	vs. Seattle (1st)	July 8, 2008
Overtime	0	several times; last: vs. Connecticut (10T)	July 12, 2007
Season	301		2001
FEWEST DEFE			
Game	10	at Miami	July 7, 2001
Half	3	vs. Los Angeles (2nd)	June 16, 1998
Overtime	[twice; last: at Phoenix (10T)	Aug. 16, 2003
Season	538		1997

FEWEST ASSIST	S		
Game	4	vs. Connecticut	June 24, 200
Half	1	twice; last: at Houston (2nd)	May 25, 200
Overtime	0	twice; last: at Houston (10T)	June 14, 200
Season	404		199
FEWEST THREE		D GOALS MADE	
Game	0	several times; last: at Minnesota	Aug. 27, 200
Season	72		199
FEWEST THREE	POINT FIEL	D GOALS ATTEMPTED	
Game	1	at Washington	July 26, 199
Season	277		199
FEWEST PERSO	NAL FOULS		
Game	9	twice; last: vs. Portland	July 27, 200
Half	2	twice; last: vs. Portland (1st)	July 27, 200
Overtime	1	vs. Washington (10T)	July 12, 200
Season	571		200
FEWEST STEALS	5		
Game	3	four times; last: at Los Angeles	Aug. 16, 200
Half	0	three times; last: vs. Houston (1st)	Sept. 18, 200
Overtime	0	several times; last: vs. Washington (10T)	July 12, 200
Season	247		200

111

THE

11.1 THE R

Ici **HEAD** 111

HU

111

111

8111

101

.....

.....

- 88

.....

Game	0	several times; last: at Connecticut	May 24, 2008
Half	0	several times; last: at Houston (2nd)	Sept. 15, 2008
Overtime	0	several times; last: vs. Connecticut (10T)	July 12, 2007
Season	60		1997
FEWEST	TURNOVERS		
Game	6	four times; last: vs. Seattle	Aug. 20, 2005
Half	1	vs. Cleveland (2nd)	July 11, 2002
Overtime	0	vs. Los Angeles (10T)	July 29, 2004
Season	456		2002
LOWEST	FIELD GOAL PER	CENTAGE	
Game	.273 (18-66)	vs. Houston	July 18, 1998
Season	.401 (780-1945)		2002

LOWEST FREE THROW PERCENTAGE 250 (1 4)

C	Game	.250 (1-4)	at Seattle
5 11 7	Season	.671 (568-847)	twice, most recent

Aug. 25, 2003 1999

OPPONENT INDIVIDUAL RECORDS (MOST)

MOST POINTS	
-------------	--

MOST POINTS				
Game	44	Cynthia Cooper	vs. Houston	July 25, 1997
Half	31	Cynthia Cooper	vs. Houston (2nd)	July 25, 1997
Overtime	10	twice; last: Jia Perkins	vs. Chicago (20T)	June 29, 2007
MOST FIELD GO	OALS MADE			
Game	17	Jia Perkins	vs. Chicago	June 29, 2007
Half	10	Tamecka Dixon	vs. Los Angeles (2nd)	June 16, 1998
Overtime	5	Jia Perkins	vs. Chicago	June 29, 2007
MOST FIELD GO	OALS ATTEN	IPTED		
Game	28	Mwadi Mabika	vs. Los Angeles	July 29, 2004
Half	15	twice; last: Tina Thompson	at Houston (1st)	June 23, 2001
Overtime	7	twice; last: Jia Perkins	vs. Chicago	June 29, 2007
MOST FREE TH	ROWS MAD	E		
Game	22	Cynthia Cooper	at Houston	July 3, 1998
Half	14	Tina Thompson	at Houston (2nd)	June 11, 2007
Overtime	5	twice; last: Ukari Figgs	vs. Portland (20T)	July 25, 2002
MOST FREE TH	ROWS ATTE	MPTED		
Game	24	Cynthia Cooper	at Houston	July 3, 1998
Half	14	twice; last: Tina Thompson	at Houston (2nd)	June 11, 2007
Overtime	6	twice; last: Ukari Figgs	vs. Portland (20T)	July 25, 2002
MOST REBOUN	IDS			
Game	21	Chamique Holdsclaw	vs. Washington	June 25, 2002
Half	14	twice; last: Jennifer Gillom	at Phoenix	June 14, 1999
Overtime	5	Chamique Holdsclaw	vs. Washington (20T)	June 25, 2002
MOST OFFENS		NDS		
Game	10	twice; last: Natalie Williams	vs. Utah	June 22, 2002
Half	8	Tausha Mills	vs. Washington (2nd)	July 8, 2000
Overtime	3	Chamique Holdsclaw	vs. Washington (20T)	June 25, 2002
MOST DEFENSI		IDS		
Game	14	Chamique Holdsclaw	vs. Washington	June 25, 2002
Half	10	Jennifer Gillom	at Phoenix (2nd)	June 14, 1999
Overtime	3	twice; last: Michelle Snow	at Houston (10T)	June 14, 2006

OPPONENT INDIVIDUAL RECORDS (MOST)

HEAL

.....

H

11.1

111

I CH

1111

100

1111

111

111

1988

11

.....

.....

MOST ASSISTS				
Game	13	Shannon Johnson	vs. San Antonio	Aug. 18, 2005
Half	10	Michele Timms	vs. Phoenix (1st)	June 12, 1999
Overtime	4	Teresa Weatherspoon	vs. New York (20T)	June 13, 2002
MOST THREE-P	OINT FIELD	GOALS MADE		
Game	7	several times; last: Katie Smith	vs. Detroit	June 6, 2008
Half	4	several times; last: Diana Taurasi	vs. Phoenix (1st)	Aug. 17, 2007
Overtime	3	Tamecka Dixon	vs. Los Angeles (10T)	June 15, 2002
MOST THREE-P	OINT FIELD	GOALS ATTEMPTED		
Game	15	Diana Taurasi	vs. Phoenix	Aug. 17, 2007
Half	8	several times; last: Katie Smith	vs. Detroit (2nd)	June 6, 2008
Overtime	4	Ukari Figgs	vs. Portland (20T)	July 25, 2002
MOST PERSON	AL FOULS			
Game	6	several times; last: Ruth Riley	at San Antonio	Sept. 13, 2008
Half	5	several times; last: Sue Bird	at Seattle (2nd)	July 27, 2008
Overtime	4	twice; last: Nikki Teasley	vs. Washington (20T)	Aug. 5, 2006
MOST STEALS				
Game	7	twice; last: Rita Williams	at Washington	July 26, 1998
Half	5	twice; last: Rita Williams	at Washington (1st)	July 26, 1998
Overtime	2	twice; last: Taj McWilliams-Franklin	at Los Angeles (20T)	June 22, 2007
MOST BLOCKE	D SHOTS			
Game	8	three times; last: Lisa Leslie	at Los Angeles	Aug. 28, 2008
Half	5	three times; last: Lisa Leslie	at Los Angeles	Aug. 28, 2008
Overtime	2	twice; last: Lisa Leslie	vs. Los Angeles (20T)	July 29, 2004
MOST TURNO				
Game	11	Michelle Edwards	at Cleveland	Aug. 2, 1997
Half	8	Michelle Edwards	at Cleveland (1st)	Aug. 2, 1997
Overtime	2	three times; last: Alana Beard	vs. Washington (10T)	Aug. 12, 2007

OPPONENT TEAM RECORDS (MOST)

MOST POINT	s		
Game	101	vs. Phoenix	Aug. 17, 2007
Half	57	at Phoenix (2nd)	July 20, 1998
Overtime	23	twice; last: vs. Portland (20T)	July 25, 2002
Season	2,571	All Opponents Total	2008
MOST FIELD C			1 00 0007
Game	37	vs. Chicago	June 29, 2007
Half	26	twice; last: at Los Angeles (2nd)	July 19, 2001
Overtime	7	several times; last: vs. Chicago (20T)	June 29, 2007
Season	958	All Opponents Total	2008
MOST FIELD C	GOALS ATTEN	IPTED	
Game	93	at Los Angeles	June 22, 2007
Half	47	vs. Utah (1st)	June 24, 1999
Overtime	19	twice; last: vs. Portland (20T)	July 25, 2002
Season	2,128	All Opponents Total	2008
MOST FREE T		E.	
Game	HROWS MAD 35	at Phoenix	Aug. 4, 1997
Half	25	vs. Utah (2nd)	- ·
Overtime	25 9	twice; last: vs. Connecticut (10T)	June 26, 2000
Season	515	All Opponents Total	July 12, 2007 2002
Seuson	212	All Opponents total	2002
MOST FREE T	HROWS ATTE	MPTED	
Game	45	at Phoenix	Aug. 4, 1997
Half	29	at Phoenix (2nd)	Aug. 4, 1997
Overtime	12	vs. Washington (20T)	June 25, 2003
Season	681	All Opponents Total	2002
MOST REBOU	INDS		
Game	51	vs. Washington	June 25, 2002
Half	27	twice; last: vs. Seattle (2nd)	Aug. 25, 2005
Overtime	11	vs. Washington (20T)	June 25, 2002
Season	1,096	All Opponents Total	2003
MOST OFFEN			L.L. 20, 2007
Game Half	20 14	vs. Detroit	July 30, 2006
		vs. Utah (1st)	June 24, 1999
Overtime	6	twice; last: vs. Washington (20T)	June 25, 2002
Season	352	All Opponents Total	2002
MOST DEFEN	SIVE REBOUN	IDS	
Game	38	vs. Los Angeles	July 27, 1997
Half	19	several times; last: at Phoenix (1st)	Sept. 5, 2008
Overtime	5	twice; last: vs. Washington (20T)	June 25, 2002
Season	767	All Opponents Total	2008
MOST ASSIST	s		
Game	26	vs. Washington	Aug. 5, 2006
Half	15	twice; last: at San Antonio (1st)	Aug. 9, 2007
Overtime	5	vs. Washington (20T)	June 25, 2002
Season	581	All Opponents Total	2008
000001	501	in opponents fordi	2000

and make	orron ch
	MOST THREE-POI
-	Game
1 3	Half
	Overtime
	Season
-	MOST THREE-POI
NI 7	Game
	Half
	Overtime
100	Season
	5005011
	MOST PERSONAL
1111	Game
_	Half
1.1	Overtime
	Season
	5003011
	MOST DISQUALIE
	Game
	ouno
ICI I	MOST STEALS
111	Game
111	Half
	Overtime
	Season
-	5605011
III A	MOST BLOCKED
-	Game
	Half
110	Overtime
1111	Season
	5005011
111	MOST TURNOVER
-	Game
Sec. Par	Half
200	Overtime
HI C	Season
1	HIGHEST FIELD G
1	Game
	Season .450 (95
	HIGHEST FREE TH
177	Game 1.000
	Season .771 (5
117	
11	
-	
100 miles	

100

OPPONENT TEAM RECORDS (MOST)

NOST TH	IREE-POINT FIELD	GOALS MADE		
ame	15	vs. Phoenix	Aug. 17, 2007	
alf	10	at Connecticut (2nd)	May 24, 2008	
vertime	4	vs. Washington (20T)	June 25, 2002	
eason	186	All Opponents Total	twice; last: 2008	
AOST TH	REE-POINT FIELD	GOALS ATTEMPTED		
ame	32	vs. Phoenix	Aug. 17, 2007	
alf	19	twice; last: at Connecticut (2nd)	May 24, 2008	
vertime	9	twice; last: vs. Portland (20T)	July 25, 2002	
eason	547	All Opponents Total	2007	
	ERSONAL FOULS			
ame	38	vs. Washington	Aug. 5, 2006	
alf	24	at Detroit (2nd)	July 4, 1999	
vertime	10	twice; last: vs. Washington (20T)	Aug. 5, 2006	
	759			
eason	/ 3/	All Opponents Total	2008	
NOST D	SQUALIFICATIONS		600110	
ame	4	vs. Washington (20T)	Aug. 5, 2006	
NOST ST	EALS			
ame	17	twice; last: at Washington	July 26, 1998	
alf	10	twice; last: vs. New York (1st)	June 26, 2007	
vertime	3	vs. Washington (20T)	Aug. 5, 2006	
eason	290	All Opponents Total	1997	
	OCKED SHOTS			
ame	15	at Los Angeles	Aug. 28, 2008	
alf	10	twice, last: at Los Angeles (2nd)	Aug. 28, 2008	
vertime	2	twice; last: vs. Washington (20T)	Aug. 5, 2006	
eason	206	All Opponents Total	2008	
NOST TU	JRNOVERS			
ame	28	twice; last: vs. Houston	June 16, 2007	
alf	16	vs. Washington	July 29, 1999	
vertime	3	several times; last: Washington (10T)	Aug. 12, 2007	
eason	649	All Opponents Total	2007	
IIGHES	FIELD GOAL PERC	ENTAGE		
ame	.588	at San Antonio	Sept. 13, 2008	
eason	.450 (958-2128)	All Opponents Total	2008	
IIGHES	FREE THROW PER	CENTAGE		
ame	1.000 (13-13)	several times; last: at Phoenix	Sept. 5, 2008	
eason	.771 (512-664)	All Opponents Total	2007	

OPPONENT TEAM RECORDS (FEWEST)

FEWEST POINTS

FEWEST POINT	rs		
Game	45	vs. Houston	Aug. 7, 2005
Half	13	vs. New York (1st)	July 1, 2004
Overtime	6	three times; last: at Phoenix (10T)	Aug. 16, 2003
Season	2,082	All Opponents Total	1998
FEWEST FIELD			
Game	14	vs. Phoenix	July 29, 2001
Half	4	vs. Phoenix (1st)	July 29, 2001
Overtime	1	vs. Utah (10T)	July 2, 1997
Season	733	All Opponents Total	1998
FEWEST FIELD			
Game	43	at Houston	May 30, 2004
Half	17	at Houston (2nd)	June 11, 2007
Overtime	1	vs. Utah (10T)	July 2, 1997
Season	1,738	All Opponents Total	1997
FEWEST FREE T		ADE	
Game	2	vs. Detroit	June 6, 2008
Half	0	several times; last: vs. Houston (2nd)	Aug. 30, 2008
Overtime	0	twice; last: at Houston (10T)	June 14, 2006
Season	410	All Opponents Total	2000
FEWEST FREE T	HROWS AT	TEMPTED	
Game	4	at Phoenix	Aug. 17, 1999
Half	0	several times; last: vs. Houston (2nd)	Aug. 30, 2008
Overtime	0	four times; last: at Houston (10T)	June 14, 2006
Season	544	All Opponents Total	2000
FEWEST REBOI	UNDS		
Game	15	vs. Seattle	Aug. 9, 2000
Half	6	vs. Cleveland (1st)	June 19, 2000
Overtime	0	vs. New York (20T)	June 17, 2002
Season	918	All Opponents Total	1997
FEWEST OFFEN			
Game	1	at New York	June 17, 2003
Half	0	several times; last: vs. Los Angeles (1st)	June 14, 2008
Overtime	0	several times; last: vs. Connecticut (10T)	July 12, 2007
Season	273	All Opponents Total	2005
FEWEST DEFEN	ISIVE REBOL	JNDS	
Game	10	vs. Seattle	Aug. 9, 2000
	4	three times; last: at Seattle (1st)	May 20, 2008
Half	4		
Half Overtime	4 0	twice; last: vs. New York (20T) All Opponents Total	June 17, 2002 1997

	ottone
	FEWEST ASSIS
	Game
	Half
	Overtime
	Season
	boason
	FEWEST PERSC
	Game
	Half
	Overtime
	Season
	FEWEST STEAL
1111	Game Half
	Overtime
	Season
	Season
	FEWEST BLOCK
	Game
	Half
ICI I	Overtime
	Season
	FEWEST TURN
	Game
	Half
10110	Overtime
	Season
201 2	
	LOWEST FIELD Game .2
1117	Season .401
	Jeuson .401
	LOWEST FREE
No. 1 State	Game .
	Season .718
S. 11.	
H	
S	
10 H H H /	
1. 1.	
the second se	
1 11 /	
100	
-	

OPPONENT TEAM RECORDS (FEWEST)

FEWEST	ASSISTS			
Game	6	at New York	June 9, 2000	
Half	1	three times; last: vs. Los Angeles (2nd)	June 4, 2005	
Overtime	0	at Phoenix (10T)	Aug. 16, 2003	
Season	463	All Opponents Total	2005	
FEWEST	PERSONAL FOULS			
Game	8	at Houston	July 12, 2000	
Half	1	vs. Seattle (2nd)	Aug. 9, 2000	
Overtime	1	three times; last: vs. Los Angeles (20T)	July 29, 2004	
Season	519	All Opponents Total	1997	
FEWEST	STEALS			
Game	1	at San Antonio	July 3, 2008	
Half	0	several times; last: at San Antonio (2nd)	July 3, 2008	
Overtime	0	several times; last: vs. Washington (10T)	Aug. 12, 2007	
Season	224	All Opponents Totals	2003	
FEWEST	BLOCKED SHOTS			
Game	0	several times; last: at Houston	June 11, 2007	
Half	0	several times; last: vs. Seattle (1st)	Sept. 9, 2008	
Overtime	0	several times; last: vs. Washington (10T)	Aug. 12, 2007	
Season	114	All Opponents Totals	1997	
FEWEST	TURNOVERS			
Game	7	at Indiana	June 28, 2002	
Half	1	at Los Angeles (1st)	June 7, 2003	
Overtime	0	several times; last: vs. Los Angeles (20T)	July 29, 2004	
Season	481	All Opponents Totals	2001	
LOWEST	FIELD GOAL PERCE	INTAGE		
Game	.255 (14-55)	vs. Phoenix	July 29, 2001	
Season	.401 (804-2003)	All Opponents Totals	2001	
LOWEST	FREE THROW PERC	CENTAGE		
Game	.300 (3-10)	vs. Minnesota	July 28, 2002	
Season	.718 (415-578)	All Opponents Totals	2001	

ARCO ARENA RECORDS (INDIVIDUAL RECORDS)

MOST POINTS Game	44	Cynthia Cooper	Houston at Monarchs	July 25, 1997
Half	31	Cynthia Cooper	Houston at Monarchs (2nd)	lulv 25 1997
Overtime	12	Kedra Holland-Corn	Monarchs vs. Washington (20T)	June 25, 2002
MOST FIELD GOALS	MADE			
Game	17	Jia Perkins	Chicago at Monarchs	June 29, 2007
Half	11	Linda Burgess	Utah at Monarchs (2nd)	Aug. 15, 1998
Overtime	5	Jia Perkins	Chicago at Monarchs (20T)	June 29, 2007
MOST FIELD GOALS				
Game	28	Mwadi Mabika	Los Angeles at Monarchs	July 29, 2004
Half Overtime	16 7	Ruthie Bolton-Holifield twice; last: Jia Perkins	Monarchs vs. Orlando (2nd) Chicago at Monarchs (20T)	July 27, 2000 June 29, 2007
				Julie 27, 2007
Game	5 MADE 13	Yolanda Griffith	Monarchs vs. Los Angeles	Aug. 10, 1999
Half	11	Katie Smith	Minnesota at Monarchs (2nd)	Aug. 9, 2003
Overtime	5	three times; last: Ukari Figgs	Portland at Monarchs (20T)	July 25, 2002
MOST FREE THROW	S ATTEMI			, ,
Game	19	Yolanda Griffith	Monarchs vs. Phoenix	June 12, 1999
Half	12	Katie Smith	Minnesota at Monarchs (2nd)	Aug. 9, 2003 June 25, 2002
Overtime	8	Kedra Holland-Corn	Monarchs vs. Washington (20T)	June 25, 2002
MOST REBOUNDS				
Game	21	Chamique Holdsclaw	Washington at Monarchs	June 25, 2002
Half Overtime	13 5	twice; last: Chamique Holdsclaw Yolanda Griffith	Washington at Monarchs (1st) Monarchs vs. Houston (20T)	June 18, 2003 July 10, 2001
				JUIY 10, 2001
MOST OFFENSIVE R		s Yolanda Griffith	Manarsha ugʻHaustan	Aug. (2000
Game Half	11 8	Tausha Mills	Monarchs vs. Houston Washington at Monarchs (2nd)	Aug. 6, 2000 July 8, 2000
Overtime	3	twice; last: Adrian Williams	Monarchs vs. Chicago (20T)	June 29, 2007
MOST DEFENSIVE R	ROUND		0	
Game	14	Chamique Holdsclaw	Washington at Monarchs	June 25, 2002
Half	8	several times: last: Holdsclaw	Washington at Monarchs (1st)	June 18, 2003
Overtime	3	three times; last: Rebekkah Brunson	Monarchs vs. Chicago (20T)	June 29, 2007
MOST ASSISTS				
Game	16	Ticha Penicheiro	Monarchs vs. Los Angeles	Aug. 3, 2002
Half	11	Ticha Penicheiro	Monarchs vs. Los Angeles (2nd) New York at Monarchs (20T)	Aug. 3, 2002 June 13, 2002
Overtime	1777	Teresa Weatherspoon	New Tork of Monurchs (201)	Julie 13, 2002
MOST THREE-POINT			Dottoit at Monarche	lung 4 2009
Game Half	7 5	three times; last: Katie Smith Ruthie Bolton	Detroit at Monarchs Monarchs vs. Los Angeles (2nd)	June 6, 2008 Aug. 3, 2002
Overtime	3	Tamecka Dixon	Los Angeles at Monarchs (10T)	June 15, 2002
MOST THREE-POINT		DALS ATTEMPTED	0	
Game	15	Diana Taurasi	Phoenix at Monarchs	Aug. 17, 2007
Half	8	five times; last: Diana Taurasi	Phoenix at Monarchs (2nd)	Aug. 17, 2007
Overtime	4	Ukari Figgs	Portland at Monarchs (20T)	July 25, 2002
MOST PERSONAL FO	DULS	1111111		
Game	6	several times		
Half Overtime	5 4	several times twice; last: Nikki Teasley	Washington at Monarchs (20T)	Aug. 5, 2006
	4	IWICE, IUSI. WIKKI IEUSIEY	wushingion ur monuichs (201)	AUY. 3, 2000
MOST STEALS	10	Ticha Panichaira	Monarche ve San Antonio	July 10, 2002
Game Half	10 6	Ticha Penicheiro Ticha Penicheiro	Monarchs vs. San Antonio Monarchs vs. San Antonio (2nd)	July 10, 2003 July 10, 2003
Overtime	2	three times; last: Kara Lawson	Monarchs vs. Washington (201)	Aug. 5, 2006
MOST BLOCKED SHO		,		J ,
Game	7	Margo Dydek	Utah at Monarchs	July 12, 2001
Half	4	several times, last: Michelle Snow	Houston at Monarchs	Aug. 30, 2008
Overtime	2	three times; last: Lisa Leslie	Los Angeles at Monarchs (20T)	July 29, 2004
MOST TURNOVERS				
Game	9	Diana Taurasi	Phoenix at Monarchs	Aug. 23, 2005
Half	6	several times, last: Shannon Johnson		Aug. 30, 2008
Overtime	3	Alana Beard	Washington at Monarchs (10T)	Aug. 12, 2007

one team r	ECORPS	
MOST POINTS		
Game	108	Monarchs vs. Detroit
Half	59	Monarchs vs. Utah (2nd)
Overtime	24	Monarchs vs. Portland (20T)
MOST FIELD GOALS MA		tuine last Chinese at Managha
Game	37	twice; last: Chicago at Monarchs
Half	22	Monarchs vs. Detroit (2nd)
Overtime	7	twice; last: Chicago at Monarchs (20T)
MOST FIELD GOALS ATT	EMPTED	
Game	93	Los Angeles vs. Monarchs
Half	49	Monarchs at Los Angeles (2nd)
Overtime	19	three times; last: Monarchs vs. Chicago (20T)
MOST FREE TUROWS M		
MOST FREE THROWS MA		Manarche ve Dhaaniy
Game	39 25	Monarchs vs. Phoenix
Half	25	twice; last: Monarchs vs. Detroit (2nd)
Overtime	14	Monarchs vs. Portland (20T)
MOST FREE THROWS AT	TEMPTED	
Game	48	Monarchs vs. Phoenix
Half	38	Monarchs vs. Detroit (2nd)
Overtime	16	three times; last: Monarchs vs. Portland (20T)
MOST REBOUNDS	/ 5	
Game	65	Monarchs vs. Los Angeles
Half	34	Monarchs vs. Los Angeles (2nd)
Overtime	11	twice; last: Monarchs vs. Chicago (20T)
MOST OFFENSIVE REBO	UNDS	
Game	25	Monarchs at Washington
Half	15	Monarchs at San Antonio (2nd)
Overtime	7	Monarchs vs. Chicago (20T)
MOST DEFENSIVE REBOIL		
Game	38	Los Angeles vs. Monarchs
Half	20	Monarchs vs. Atlanta (1st)
Overtime	6	twice; last: Monarchs vs. Portland (20T)
MOST ASSISTS		
Game	27	Monarchs at Minnesota
Half	17	Monarchs at Cleveland (2nd)
Overtime	5	Washington at Monarchs (20T)
		_
MOST THREE-POINT FIEL		
Game	15	Phoenix at Monarchs
Half	9	Phoenix at Monarchs (2nd)
Overtime	4	Washington at Monarchs (20T)
MOST THREE-POINT FIEL	D GOALS ATTE	MPTED
Game	32	Phoenix at Monarchs
Half	19	Phoenix at Monarchs (2nd)
Overtime	9	Portland at Monarchs (20T)
	·	
MOST PERSONAL FOULS		W It is a marked by
Game	38	Washington at Monarchs
Half	24	twice; last: Chicago at Monarchs (2nd)
Uvortimo	10	twice: last: Washington at Monarche (2011)

10

twice; last: Washington at Monarchs (20T)

II. ...

1000

0.1

THE .

ALC: NOT THE OWNER OF

III

Int. Int.

100

111

111

111

.....

.....

1000

A STATE OF

Overtime

July 1, 2000 June 24, 1999 July 25, 2002

June 29, 2007

July 1, 2000 June 29, 2007

June 22, 2007

Aug. 22, 1997 June 29, 2007

July 12, 2008 July 1, 2000

July 25, 2002

June 12, 1999

July 1, 2000

July 25, 2002

July 29, 2004

June 7, 2003 June 29, 2007

May 22, 2007 Aug. 9, 2007

June 29, 2007

July 27, 1997 July 18, 2008

July 25, 2002

May 24, 2003 July 29, 1998

June 25, 2002

Aug. 17, 2007 Aug. 17, 2007

June 25, 2002

Aug. 17, 2007 Aug. 17, 2007 July 25, 2002

Aug. 5, 2006 June 10, 2006

Aug. 5, 2006

TWO TEAM RECORDS

MOST DOINTS

MOST POINTS			
Game	204	Monarchs 108 vs. Detroit 96	July 1, 2000
Half	111	Monarchs 51 at Utah 60 (2nd)	June 26, 2000
Overtime	47	Monarchs 24 vs. Portland 23 (20T)	July 25, 2002
MOST FIELD GOALS			
Game	70	Monarchs 34 at Los Angeles 36	June 22, 2007
Half	39	several times; last: Monarchs 19 vs. Detroit 20 (1st)	June 6, 2008
Overtime	12	twice; last: Monarchs 14 at Los Angeles 17 (20T)	June 22, 2007
MOST FIELD GOALS			
Game	163	twice; last: Monarchs 70 at Los Angeles 93	June 22, 2007
Half	85	Monarchs 40 vs. Los Angeles 45 (2nd)	Aug. 5, 2006
Overtime	31	Monarchs 14 at Los Angeles (20T)	June 22, 2007
MOST FREE THROW			
Game	67	Monarchs 39 vs. Phoenix 28	July 12, 2008
Half	44	Monarchs 25 vs. Detroit 19 (2nd)	July 1, 2000
Overtime	20	Monarchs 14 vs. Portland 6 (20T)	July 25, 2003
MOST FREE THROW			
Game	77	Monarchs 32 vs. Minnesota 45	Aug. 9, 2003
Half	51	Monarchs 32 vs. Detroit 19 (2nd)	July 1, 2000
Overtime	25	Monarchs 16 vs. Portland 9 (20T)	July 25, 2002
MOST REBOUNDS			
Game	97	Monarchs 46 vs. Los Angeles 51	July 29, 2004
Half	60	Monarchs 26 vs. Los Angeles 34 (2nd)	June 7, 2003
Overtime	21	Monarchs 11 vs. Portland 10 (20T)	Jun 25, 2002
MOST OFFENSIVE F			
Game	33	twice; last: Monarchs 13 at Detroit 20	July 30, 2006
Half	21	twice; last: Monarchs 9 at Detroit 12 (2nd)	July 30, 2006
Overtime	9	twice; last: Monarchs 7 vs. Chicago 2 (20T)	June 29, 2007
MOST DEFENSIVE R	EBOUNDS		
Game	64	twice; last: Monarchs 31 vs. Los -Angeles 33	July 29, 2004
Half	34	several times; last: Monarchs 17 vs. Phoenix 17 (1st)	July 24, 2008
Overtime	8	twice; last: Monarchs 4 vs. Chicago 4 (20T)	June 29, 2007
MOST ASSISTS			
Game	50	Monarchs 25 vs. Phoenix 25	Aug. 17, 2007
Half	29	Monarchs 14 at Minnesota 15 (1st)	May 24, 2003
Overtime	6	Monarchs 2 vs. Portland 4 (20T)	July 25, 2002
MOST THREE-POIN	T FIELD GOALS M		
Game	24	Monarchs 9 vs. Phoenix 15	Aug. 17, 2007
Half	14	Monarchs 5 vs. Phoenix 9 (2nd)	Aug. 17, 2007
Overtime	3	Monarchs 1 vs. Washington 2 (20T)	June 25, 2002
MOST THREE-POIN	T FIELD GOALS AT		
Game	49	Monarchs 25 vs. Phoenix 24	June 9, 2007
Half	28	Monarchs 9 vs. Phoenix 19 (2nd)	Aug. 17, 2007
Overtime	10	Monarchs 1 vs. Phoenix 9 (20T)	July 25, 2002
	0.00		
Game	64	Monarchs 29 vs. Phoenix 35	June 12, 1999
MOST PERSONAL F Game Half		Monarchs 29 vs. Phoenix 35 Monarchs 18 vs. Phoenix 20 (2nd) Sacramento 7 vs. Portland 8 (201)	June 12, 1999 June 12, 1999 July 25, 2002

MC	NARCH	S SUNDRY REC	ord.	5
LARG	EST WIN MAR	GINS	но	
40	91-51	vs. Detroit, July 24, 2005	12	June 2
39	91-52	at Minnesota, July 3, 2001	9	July 3
38	107-69	vs. Utah, June 24, 1999	9	July 2
33	79-46	vs. Seattle, Aug. 9, 2000	8	June 2
33	94-61	vs. Detroit, July 30, 2006	7	May 3
LARG	EST LOSS MAR	GINS	RO	AD WII
31	62-93	at Los Angeles, Aug. 27, 2001	4	July 2
31	44-75	vs. Houston, July 18, 1998	4	June 2
28	61-89	at Houston, July 12, 1997	4	July 1
27	47-74	at Houston, Aug. 5, 2003	4	Sept.
			4	July 6
	EST SCORING			
108	108-96	vs. Detroit, July 1, 2000		ERALL
107	107-69	vs. Utah, June 24, 1999	9	July 1
105	105-78	vs. Phoenix, May 20, 2006	8	June 2
105	105-97	vs. Phoenix, July 12, 2008	6	July 1
99	99-95 (20T)	vs. Washington, Aug. 5, 2006	5	June 1
LOWE		GAMES	но	
41	41-50	vs. Detroit, Aug. 11, 1998	5	July 1
44	44-75	vs. Houston, July 18, 1998	4	July 1
47	47-74	at Houston, Aug. 5, 2003	3	June 6
48	48-62	at New York, June 26, 1998	3	June 5
48	48-64	vs. New York, June 18, 1998	2	severo
OVER	ALL WIN STRE	AKS	RO	AD LOS
7	July 10, 200	8 to July 26, 2008	10	June 6
7	July 6, 2006	to July 22, 2006	10	July 1
7	July 24, 200	5 to Aug. 7, 2005	6	July 2
6	July 21, 200	2 to Aug. 1, 2002	5	severo
5		01 to July 6, 2001		
5	July 26, 200	0 to Aug. 4, 2000		
5		9 to Aug. 13, 1999		

111

III III

11

111

ICI I ACCRETED IN COLUMN 111 100

100

111

200

.....

....

100

A STREET,

IN STREAKS

12	June 25, 2006 to June 7, 2007
9	July 31, 2004 to June 17, 2005
9	July 24, 2005 to May 20, 2006
8	June 22, 2008 to Sept. 9, 2008
7	May 31, 2000 to July 1, 2000

IN STREAKS

26, 2000 to June 4, 2001 e 24, 2001 to July 6, 2001 12, 2004 to Sept. 4, 2004 . 16, 2004 to May 29, 2005 6, 2006 to July 22, 2006

LOSING STREAKS

- 16, 1997 to Aug. 4, 1997 e 22, 2002 to July 7, 2002
- 10, 1998 to July 24, 1998
- e 18, 1998 to June 27, 1998

OSING STREAKS

5	July 10, 1998 to Aug. 4, 1998
4	July 18, 1997 to July 27, 1997
3	June 6, 2008 to June 20, 2008
3	June 5, 2004 to June 19, 2004
2	several times

SING STREAKS

- e 6, 2002 to July 7, 2002
- 10, 1997 to Aug. 22, 1997
- 29, 1998 to June 10, 1999
- ral times

MONARCHS REGULAR SEASON RECORDS

MONARCHS RECORD BY MONTH

YEAR	MAY	JUNE	JULY	AUGUST	SEPTEMBER	RECORD
1997	0-0	2-2	3-9	5-7	0-0	10-18
1998	0-0	2-6	4-10	2-6	0-0	8-22
1999	0-0	6-3	8-6	5-4	0-0	19-13
2000	1-0	9-5	8-5	3-1	0-0	21-11
2001	0-0	8-6	7-4	5-2	0-0	20-12
2002	0-0	2-12	7-4	5-2	0-0	14-18
2003	2-1	4-7	7-4	6-3	0-0	19-15
2004	1-3	4-4	7-6	0-0	6-3	18-16
2005	3-0	7-4	7-3	8-2	0-0	25-9
2006	3-1	5-6	9-4	4-2	0-0	21-13
2007	2-2	8-4	5-4	4-5	0-0	19-15
2008	2-3	5-5	8-4	1-1	2-3	18-16
Totals	14-10	62-64	80-63	48-35	8-6	212-178
Pct.	.583	.492	.559	.578	.571	.544

MONARCHS VS. CONFERENCES

	WESTERN	CONFERENCE	EASTERN CO	NFERENCE
YEAR	W – L	PCT.	W – L	PCT.
1997	4-8	.333	6-10	.375
1998	5-11	.313	3-11	.214
1999	9-11	.450	10-2	.833
2000	13-8	.619	8-3	.727
2001	13-8	.619	7-4	.636
2002	8-13	.381	6-5	.545
2003	13-11	.542	6-4	.600
2004	12-10	.545	6-6	.500
2005	17-5	.773	8-4	.667
2006	10-10	.500	11-3	.786
2007	12-10	.545	7-5	.583
2008	9-11	.450	9-5	.643
Totals	125-116	.519	87-62	.584

MONARCHS REGULAR SEASON RECORD VS. OPPONENTS

EAM	TOTAL	PCT.	HOME	PCT.	ROAD
TLANTA	2-0	1.000	1-0	1.000	1-0
HARLOTTE	14-7	.667	9-1	.900	5-6
HICAGO	4-2	.667	2-1	.667	2-1
LEVELAND	7-7	.500	5-1	.833	2-6
ONNECTICUT	3-8	.273	1-4	.200	2-4
ORLANDO	5-2	.714	2-1	.667	3-1
CON./ORL. TOTAL	8-10	.444	3-5	.375	5-5
ETROIT	11-9	.550	7-3	.700	4-6
IOUSTON	16-27	.372	12-9	.571	4-18
NDIANA	8-7	.533	7-1	.875	1-6
OS ANGELES	17-26	.395	12-10	.545	5-16
MAMI	2-2	.500	1-1	.500	1-1
AINNESOTA	23-12	.657	13-5	.722	10-7
IEW YORK	13-12	.520	8-5	.615	5-7
HOENIX	21-21	.500	13-7	.650	8-14
ORTLAND	6-3	.667	3-1	.750	3-2
AN ANTONIO	14-7	.667	8-2	.800	6-5
UTAH	10-11	.476	7-4	.636	3-7
S.A./UTAH TOTAL	24-18	.571	15-6	.714	9-12
EATTLE	19-12	.613	13-3	.813	6-9
VASHINGTON	17-3	.850	9-1	.900	8-2
OTALS	212-178	.544	133-60	.689	79-118
NONARCHS)		
'EAR	TOTAL	HOME	ROAD	OPPONENT	W – L
997	0-2	0-1	0-1	CHICAGO	0-1
	0-1	0-0	0-1	CHARLOTTE	1-0
998					
					0-1
799	0-0	0-0	0-0	CONNECTICUT	0-1 1-1
999 000			0-0 0-0	CONNECTICUT HOUSTON	
999 000 001	0-0 0-0 2-2	0-0 0-0 1-1	0-0 0-0 1-1	CONNECTICUT HOUSTON LOS ANGELES	1-1 0-4
999 000 001 002	0-0 0-0 2-2 2-2	0-0 0-0 1-1 2-2	0-0 0-0 1-1 0-0	CONNECTICUT HOUSTON LOS ANGELES MINNESOTA	1-1 0-4 0-2
999 000 001 002 003	0-0 0-0 2-2 2-2 1-0	0-0 0-0 1-1 2-2 0-0	0-0 0-0 1-1 0-0 1-0	CONNECTICUT HOUSTON LOS ANGELES MINNESOTA NEW YORK	1-1 0-4 0-2 1-1
999 000 001 002 003 004	0-0 0-0 2-2 2-2 1-0 0-3	0-0 0-0 1-1 2-2 0-0 0-0	0-0 0-0 1-1 0-0 1-0 0-3	Connecticut Houston Los Angeles Minnesota New York Phoenix	1-1 0-4 0-2 1-1 1-0
999 000 001 002 003 004 005	0-0 0-0 2-2 2-2 1-0 0-3 0-0	0-0 0-0 1-1 2-2 0-0 0-0 0-0	0-0 0-0 1-1 0-0 1-0 0-3 0-0	CONNECTICUT HOUSTON LOS ANGELES MINNESTA NEW YORK PHOENIX PORTLAND	1-1 0-4 0-2 1-1 1-0 1-1
998 999 000 001 002 003 004 005 006 007	0-0 0-0 2-2 2-2 1-0 0-3 0-0 1-1	0-0 0-0 1-1 2-2 0-0 0-0 0-0 0-0 1-0	0-0 0-0 1-1 0-0 1-0 0-3 0-0 0-1	CONNECTICUT HOUSTON LOS ANGELES MINNESOTA NEW YORK PHOENIX PORTLAND UTAH	1-1 0-4 0-2 1-1 1-0 1-1 0-1
999 000 001 002 003 004 005 006 007	0-0 0-0 2-2 2-2 1-0 0-3 0-0 1-1 1-3	0-0 0-0 1-1 2-2 0-0 0-0 0-0 1-0 1-2	0-0 0-0 1-1 0-0 1-0 0-3 0-0 0-1 0-1	CONNECTICUT HOUSTON LOS ANGELES MINNESDTA NEW YORK PHOENIX PORTLAND UTAH WASHINGTON	1-1 0-4 0-2 1-1 1-0 1-1 0-1 2-2
999 000 001 002 003 004 005 006	0-0 0-0 2-2 2-2 1-0 0-3 0-0 1-1	0-0 0-0 1-1 2-2 0-0 0-0 0-0 0-0 1-0	0-0 0-0 1-1 0-0 1-0 0-3 0-0 0-1	CONNECTICUT HOUSTON LOS ANGELES MINNESOTA NEW YORK PHOENIX PORTLAND UTAH	1-1 0-4 0-2 1-1 1-0 1-1 0-1

COLUMN I	FRANCHISE
	GAMES PLAYED 1. Ticha Penicheiro 2. Yolanda Griffith 3. Tangela Smith 4. Ruthie Bolton (BOLTON-HOL 5. Lady Grooms (HARDMON) MINUTES 1. Ticha Penicheiro 2. Yolanda Griffith 3. Tangela Smith 4. Ruthie Bolton (BOLTON-HOL
	 Kuthie Bolton (BULION-HUL Kara Lawson POINTS Yolanda Griffith Tangela Smith Ticha Penicheiro Ruthie Bolton (BOLTON-HOL Kara Lawson
	REBOUNDS 1. Yolanda Griffith 2. Ticha Penicheiro 3. Tangela Smith 4. Rebekkah Brunson 5. Latasha Byears
	FIELD GOALS MADE 1. Yolanda Griffith 2. Tangela Smith 3. Ruthie Bolton (BOLTON-HOL 4. Ticha Penicheiro 5. Kara Lawson
	FIELD GOAL ATTEMPTS 1. Yolanda Griffith 2. Tangela Smith 3. Ruthie Bolton (BOLTON-HOL 4. Ticha Penicheiro 5. Kara Lawson
	FREE THROWS MADE 1. Yolanda Griffith 2. Ticha Penicheiro 3. Tangela Smith 4. Ruthie Bolton (BOLTON-HOL 5. Lady Grooms (HARDMON)
	FREE THROW ATTEMPTS 1. Yolanda Griffith 2. Ticha Penicheiro 3. Tangela Smith 4. Ruthie Bolton (BOLTON-HOL 5. DeMya Walker

PCT. 1.000 .455 .667 .250 .333

.750 .500 .400

.182 .143 .238 .500 .588 .417 .364 .600 .545 .300

.429 .400 .800 .401

FRANCHISE CAREER LEADERS

The and can	
ES PLAYED a Penicheiro Inda Griffith Jela Smith nie Bolton (BOLTON-HOLIFIELD) y Grooms (HARDMON)	339 278 223 218 217
TES a Penicheiro Inda Griffith Jela Smith nie Bolton (BOLTON-HOLIFIELD) 1 Lawson	10,171 8,259 6,133 5,093 4,417
ts Inda Griffith Jela Smith a Penicheiro Nie Bolton (BOLTON-HOLIFIELD) 1 Lawson	4,002 2,552 2,205 2,183 1,792
UNDS Inda Griffith a Penicheiro Jela Smith ekkah Brunson sha Byears	2,248 1,164 1,118 1,108 685
GOALS MADE Inda Griffith jela Smith iie Bolton (BOLTON-HOLIFIELD) a Penicheiro 1 Lawson	1,430 1,078 767 675 620
GOAL ATTEMPTS Inda Griffith gela Smith nie Bolton (BOLTON-HOLIFIELD) a Penicheiro 1 Lawson	2,814 2,500 2,088 1,991 1,545
THROWS MADE Inda Griffith a Penicheiro gela Smith iie Bolton (BOLTON-HOLIFIELD)	1,142 747 357 335

HROW ATTEMPTS

	1.	Yolanda Griffith	1,591
	2.	Ticha Penicheiro	1,046
	3.	Tangela Smith	472
	4.	Ruthie Bolton (BOLTON-HOLIFIELD)	449
i	5.	DeMya Walker	439

299

 Ruthie Bolton (BOLTON-HOLIFIELD) Kara Lawson 	353 351
5. Tangela Smith	274
STEALS	
1. Ticha Penicheiro	655
2. Yolanda Griffith	486
3. Ruthie Bolton (BOLTON-HOLIFIELD)	254
4. Tangela Smith	215
5. Kedra Holland-Corn	203
BLOCKED SHOTS	
1. Tangela Smith	306
2. Yolanda Griffith	292
3. Rebekkah Brunson	94
4. DeMya Walker	59
5. Nicole Powell	49

2,023

408

PERSONAL FOULS

ASSISTS 1. Ticha Penicheiro

2. Yolanda Griffith

1. Yolanda Griffith	878
2. Tangela Smith	678
3. Ticha Penicheiro	754
4. Ruthie Bolton (BOLTON-HOLIFIELD)	437
5. Latasha Byears	392

DISQUALIFICATIONS

1. Latasha Byears	1
2. Tangela Smith	
3. Yolanda Griffith	
4. Ticha Penicheiro	
5. Cindy Blodgett	

THREE-POINT FIELD GOALS MADE

1. Ruthie Bolton (BOLTON-HOLIFIELD)	314
2. Kara Lawson	295
3. Nicole Powell	261
4. Kedra Holland-Corn	198
5. Ticha Penicheiro	108

THREE-POINT FIELD GOAL ATTEMPTS

	Ruthie Bolton (BOLTON-HOLIFIELD)	984
2.	Kara Lawson	745
3.	Nicole Powell	668
4.	Kedra Holland-Corn	596
5.	Ticha Penicheiro	447
3. 4.	Nicole Powell Kedra Holland-Corn	66 59

SEASON BEST PERFORMANCES (INDIVIDUAL)

minute NO.	s Season	PLAYER	G	MIN	AVG	WNBA RK
1.	1997	Chantel Tremitiere	28	1,051	37.5	1
2.	1998	Ticha Penicheiro	30	1,080	36.0]
3. 4.	2002 1999	Ticha Penicheiro Ticha Penicheiro	24 32	853 1,120	35.5 35.0	6 3
4. 5.	1999	Yolanda Griffith	29	979	33.8	11
6.	2001	Yolanda Griffith	32	1,077	33.7	9
7.	2002	Tangela Smith	32	1,063	33.2	
8. 9.	1999 2000	Kedra Holland-Corn Yolanda Griffith	32 32	1,034 1,026	32.3 32.1	20 22
7. 10.	2003	Ticha Penicheiro	34	1,089	32.0	22
SCORIN						
NO.	SEASON	PLAYER	G	PTS	AVG	WNBA RK
1. 2.	1997 1999	Ruthie Bolton-Holifield Yolanda Griffith	23 29	447 545	19.4 18.8	2 2
3.	2000	Yolanda Griffith	32	523	16.3	13
4.	2001	Yolanda Griffith	32	518	16.2	6
5.	2002	Tangela Smith	32	469	14.7	14
6. 7.	2004 1998	Yolanda Griffith Latasha Byears	34 30	494 427	14.5 14.2	8
8.	2005	DeMya Walker	22	311	14.1	9 9
9.	2005	Yolanda Griffith	34	469	13.8	12
	2003	Yolanda Griffith	34	469	13.8	11
REBOUN NO.	NDS SEASON	PLAYER	G	REB	AVG	WNBA RK
NU.].	1999	Yolanda Griffith	29	329	11.3	
2.	2001	Yolanda Griffith	32	357	11.2	i
3.	2000	Yolanda Griffith	32	331	10.3	2 2
4. 5.	2007 2003	Rebekkah Brunson Yolanda Griffith	33 34	295 248	8.9 7.3	11
5. 6.	2003	Yolanda Griffith	34	240	7.3	5
7.	2008	Rebekkah Brunson	30	213	7.1	7
8.	1997	Latasha Byears	28	193	6.9	6
9.	2005 1998	Yolanda Griffith Latasha Byears	34 30	223 199	6.6 6.6	11
		Luiusiiu Dyeuis	30	1//	0.0	
ASSISTS NO.	SEASON	PLAYER	G	AST	AVG	WNBA RK
1.	2002	Ticha Penicheiro	24	192	8.0	
2.	2000	Ticha Penicheiro	30	236	7.9	i
3.	1998	Ticha Penicheiro	30	224	7.5	1
5.	2001 1999	Ticha Penicheiro Ticha Penicheiro	23 32	172 226	7.5 7.1	1
5. 6.	2003	Ticha Penicheiro	34	229	6.7	1
7.	2008	Ticha Penicheiro	33	172	5.2	2 4
8.	2004	Ticha Penicheiro	33	163	4.9	4
9.	1997 2007	Chantel Tremitiere Ticha Penicheiro	28 32	135 144	4.8 4.5	4 6
FIELD G	OAL PERCEN	ITAGE (MINIMUM 85 FO	€M)			
NO.	SEASON	PLAYER	FGM	FGA	PCT	WNBA RK
1. 2.	1999 1999	Yolanda Griffith Latasha Byears	200 130	370 242	.541 .537	2 4
Ζ.	2006	Erin Buescher	130	242	.537	1
4.	2000	Yolanda Griffith	191	361	.535	3
5.	2005	DeMya Walker	125	234	.534	3
6. 7.	2001 2002	Yolanda Griffith Yolanda Griffith	192 93	368 179	.522 .520	3
7. 8.	2002	Yolanda Griffith	177	341	.520	2
	2007	Yolanda Griffith	107	213	.502	3 3 5 2 5 7
10.	2008	Rebekkah Brunson	135	270	.500	7

SEASON BEST PERFORMANCES (INDIVIDUAL)

HEAL

ICI

10.00

TI

NO.	SEASON	NTAGE (MINIMUM 45 F PLAYER	Í FTM	FTA	РСТ	WNBA RK
1.	2007	Nicole Powell	80	83	.964	C 1
2.	2008	Kara Lawson	53	58	.914	3
3.	2002	Lady Grooms	71	83	.855	l
4.	2002	Tangela Smith	86	101	.851	8
5.	2002	Crystal Kelly	119	140	.850	14
6	2000	Kara Lawson	74	88	.841	12
o 7.	2007	Nicole Powell	63	75	.840	17
	2008		60	73	.822	19
8.		Ticha Penicheiro			.022	
9.	2008	Ticha Penicheiro	110	136	.809	21
10.	2005	Nicole Powell	58	72	.806	15
THREE-		GOAL PERCENTAGE (MI	NIMUM 25 F	GM)		
NO.	SEASON	PLAYER	FGM	FGA	РСТ	WNBA RK
1.	2001	Edna Campbell	43	94	.457	3
2.	2005	Kara Lawson	36	81	.444	3
3.	2008	Kara Lawson	60	139	.432	4
4.	2005	Nicole Powell	66	159	.415	9
5.	2003	Edna Campbell	46	iii	.414	7
5. 6.	2008	Nicole Powell	78	190	.411	6
o. 7.	2000	Ruthie Bolton	32	79	.405	10
7. 8.	2004		52 54	135	.405	11
		Kara Lawson		135	.400	
9.	2006	Kara Lawson	49	123	.398	7
10.	2001	Kedra Holland-Corn	59	150	.393	
STEALS						
NO.	SEASON	PLAYER	G	STL	AVG	WNBA RK
1.	2002	Ticha Penicheiro	24	64	2.7	3
2.	2000	Yolanda Griffith	32	83	2.6	2
3.	1999	Yolanda Griffith	29	73	2.5	
4.	1997	Ruthie Bolton-Holifield	23	54	2.3	5
	2000	Ticha Penicheiro	30	70	2.3	4
6.	1998	Ticha Penicheiro	30	67	2.2	4
0.	2004	Yolanda Griffith	34	75	2.2	1
0	1999	Ticha Penicheiro	32	67	2.1	
8.						6
9.	2001	Yolanda Griffith	32	63	2.0	5
	1999	Kedra Holland-Corn	32	63	2.0	7
	2008	Ticha Penicheiro	33	67	2.0	3
BLOCKE	D SHOTS					
NO.	SEASON	PLAYER	G	BLK	AVG	WNBA RK
1.	2000	Tangela Smith	32	64	2.0	3
2.	1999	Yolanda Griffith	29	54	1.9	
	2000	Yolanda Griffith	32	61	1.9	35
4.	2001	Tangela Smith	32	55	1.7	7
5.	1998	Tangela Smith	28	46	1.6	7 3 5
5. 6.	2002		32	40	1.0	5
	1999	Tangela Smith			1.4	3
7.		Tangela Smith	31	38		8
	2001	Yolanda Griffith	32	37	1.2	11
10.	2004	Yolanda Griffith	34	41 39	1.2	10
	2003	Yolanda Griffith	34		1.1	9

SEASON BEST PERFORMANCES (TEAM)

		-	-	•	
SCORING					
NO.	SEASON	PTS	AVG	WNBA RK	
1.	2008	2545	74.9	8	
2.	1999	2392	74.8	2	
3.	2006	2537	74.6	6	
4.	2007	2527	74.3	8	
5.	2000	2343	73.2	4	
6.	2001	2294	71.1	2	
7.	2005	2329	68.5	4	
8.	2004	2312	68.0	6	
9.	1997	1902	67.9	6	
10.	2002	2166	67.7	7	
	. PERCENTAGE				
NO.	SEASON	FGM	FGA	PCT	WNBA RK
1.	2000	876	1993	.440	6
2.	2005	853	1986	.430	5
3.	2001	837	1974	.424	5
4.	1999	849	2006	.423	6
5.	2004	874	2072	.422	7
6.	2006	919	2190	.420	8
7.	2003	862	2107	.409	10
	2008	883	2159	.409	12
9.	1998	734	1802	.407	9
	2007	901	2214	.407	11
	2007	,,,,	2211		
	W PERCENTAGE				
NO.	SEASON	FTM	FTA	PCT	WNBA RK
1.	2007	572	745	.768	10
2.	2002	494	653	.757	7
3.	2008	611	816	.749	9
4.	2001	457	618	.739	9
5.	1997	393	536	.733	3
6.	2006	542	741	.731	10
7.	2004	435	604	.720	10
8.	2000	449	650	.691	14
9.	2005	494	721	.685	12
10.	2003	425	626	.679	14
	NT FIELD GOAL PER	CENTAGE			
NO.	SEASON	FGM	FGA	РСТ	WNBA RK
1.	2001	163	423	.385]
2.	2008	168	438	.384	1
3.	2005	129	360	.358	1
4.	2005	153	429	.357	3
5.	2004	129	365	.353	6
5. 6.	2004	157	461	.341	5
o. 7.	2008	157	401	.317	12
8.	2003	130	473	.309	12
o. 9.	1999	142	439	.299	7
	1999	126	42 I 345	.299	6
10.					

INC. INC.	SCASUN	PLAI	1 CIVEN MIN		11.1/
	REBOUNDING				
	NO.	SEASON	REB	AVG	WNBA RK
1	1.	1999	1112	34.8	1
-	2.	2007	1175	34.6	4
-	3.	2001	1097	34.3	2
1.1	4.	2006	1138	33.5	8
	5.	2008	1109	32.6	11
	6.	2000	1038	32.4	
	7.	1998	945	31.5	3 5
	8.	1997	879	31.4	7
	9.	2003	1067	31.4	
	10.	2005	1043	30.7	9 5
11	10.	2005	1043	50.7	
	ASSISTS				
1.7	NO.	SEASON	AST	AVG	WBNA RK
	1.	2000	567	17.7	2
1 1	2.	2001	558	17.4	2
	3.	2003	568	16.7	3
-	4.	2007	537	15.8	9
	5.	1999	500	15.6	7
		2002	500	15.6	4
	7.	2005	527	15.5	5
	8.	1998	463	15.4	7
-	9.	2004	519	15.3	8
	10.	2006	309	15.0	10
	10.	2000	007	15.0	10
	STEALS				///
	NO.	SEASON	STL	AVG	WNBA RK
12	1.	2000	332	10.4	1
	2.	1999	329	10.3	1
III T	3.	2006	330	9.7	2
	4.	2007	325	9.6	1
-	5.	1997	263	9.4	4
al Francis		2008	319	9.4	2
	7.	2004	314	9.2	1
II	8.	2005	304	8.9	2
	9.	1998	263	8.8	7
-7	10.	2003	297	8.7	3
- 21	1				
III /	BLOCKED SHOT NO.	r s Season	BLK	AVG	WNBA RK
	1.	2000	157	4.9	
100	2.	2000	158	4.7	
11/2		1999	123		1
III I	3.			3.8	4
11	4.	1998	107	3.6	3
2		2003	122	3.6	8
	6.	2004	118	3.5	10
	7.	2002	109	3.4	8
	8.	2005	108	3.2	9
H		2007	101	3.0	12
2	10.	2006	88	2.6	12

MONARCHS/OPPONENTS PLAYOFF RECORDS

ALL-TIME	E PLAYOFF INDIV	SACRAMENTO MONARCHS		OPPONENTS
Points	30	Yolanda Griffith, Aug. 19, 2001, vs. UT	35	Lisa Leslie, Aug. 27, 2001,
FGM	11 (twice)	Yolanda Griffith, Sept. 14, 2005, at CON	15	Lisa Leslie, Aug. 27, 2001, Lisa Leslie, Aug. 27, 2001,
FGA	11 (Iwice)		23 (twice)	
		Ruthie Bolton, Aug. 14, 2000, at HOU		Deanna Nolan, Sept. 9, 20
FTM	18	Yolanda Griffith, Aug. 19, 2001, vs. UT	11 (twice)	Sophia Young, Sept. 22, 2
FTA	24	Yolanda Griffith, Aug. 19, 2001, vs. UT	14	Marie Ferdinand, Aug. 19,
3-FGM	6	Kara Lawson, Aug. 30, 2006, at DET	6 (three times)	Becky Hammon, Aug. 27, 1
3-FGA	9 (twice)	Nicole Powell, Sept. 15, 2005, at CON	9 (three times)	Becky Hammon, Aug. 27,
RBDS	17	Yolanda Griffith, Sept. 2, 2003, at HOU	16 (twice)	Taj McWilliams-Franklin, Se
OFF RBDS	7	Yolanda Griffith, Aug. 19, 2001, vs. UT	7	Lisa Leslie, Aug. 27, 2001,
DEF RBDS	11 (twice)	Yolanda Griffith, Aug. 2, 2003, at HOU	12	Taj McWilliams-Franklin, Se
ASTS	10	Ticha Penicheiro, Aug. 14, 2000, at HOU	14	Sue Bird, Oct. 5, 2005, at
STLS	5 (twice)	Kristin Haynie, Aug. 30, 2006, at DET	6	Mwadi Mabika, Aug. 4, 20
TO	6 (twice)	DeMya Walker, Sept. 10, 2005, vs. HOU	8	Sophia Young, Sept. 18, 2
BLKS	5	DeMya Walker, Oct. 1, 2004, vs. SEA	7	Lisa Leslie, Aug. 27, 2001,
MIN	40 (twice)	Yolanda Griffith, Aug. 19, 2001, vs. UT	43	Sheryl Swoopes, Sept. 8, 2
ALL-TIME	MONARCHS PL	AYOFF HIGHS AND LOWS		
		HIGHS		LOWS
Points	95	Aug. 30, 2006, at DET	48	Aug. 31, 2003, at HOU
FGM	38	Aug. 19, 2006, vs. HOU	15	Aug. 19, 2001, vs. UT
FGA	74	Aug. 19, 2006, vs. HOU	46	Aug. 31, 2001, at LA
FG%	.630	Aug. 31, 2005, at LA	.268	Aug. 19, 2001, vs. UT
FTM	39	Aug. 19, 2001, vs. UT	4	Aug. 31, 2003, at HOU
FTA	47	Aug. 19, 2001, vs. UT	6	Aug. 31, 2003, at HOU
FT%	.938	Aug. 12, 2000, vs. HOU	.571	Aug. 24, 2006, vs. LA
3-FGM	10 (twice)	Aug. 30, 2006, at DET	1	Oct. 3, 2004, at SEA
3-FGA	23	Aug. 26, 2001, at LA	7 (twice)	Sept. 20, 2005, vs. CON
3-FG%	.583	Aug. 17, 2001, at UT	.100	Oct. 3, 2004, at SEA
RBDS	54	Sept. 26, 2004, at LA	25 (four times)	Sept. 18, 2008, vs. SAN
OFF RBDS	19	Sept. 26, 2004, at LA	3	Sept. 20, 2008, vs. SAN
DEF RBDS	29 (twice)	Sept. 22, 2008, at SAN	13 (twice)	Oct. 5, 2004, at SEA
ASTS	25	Sept. 20, 2008, at SAN	8	Sept. 26, 2004, at LA
FOULS	26	Sept. 22, 2008 at SAN	10	Sept. 14, 2005, at CON
STLS	14 (three times)	Sept. 25, 2007, at SAN	2	Aug. 31, 2003, at HOU
TO	22 (twice)	Sept. 22, 2008, at SAN	6 (twice)	Aug. 19, 2006, vs. HOU
BLKS	10	Oct. 1, 2004, vs. SEA	0 (twice)	Sept. 3, 2006, vs. DET
1st Half Pts	58	Aug. 17, 2006, at HOU	19	Aug. 31, 2003, at HOU
2nd Half Pts	49	Sept. 18, 2008, vs. SAN	15	Sept. 6, 2006, vs. DET
Win Margin	28	Aug. 19, 2006, vs. HOU	2 (twice)	Oct. 1, 2004, vs. SEA
loss Margin	31	Aug. 27, 2001, at LA	1	Aug. 24, 2001, vs. LA
ALL-TIME	OPPONENTS P	LAYOFF HIGHS AND LOWS		
		HIGHS		LOWS
Points	93	Aug. 27, 2001, at LA	52	Sept. 24, 2004, vs. LA
FGM	37	Aug. 27, 2001, at LA	19 (twice)	Sept. 2, 2005, vs. LA
FGA	74	Aug. 4, 1999, at LA	46	Aug. 19, 2001, vs. UT
FG%	.600	Sept. 18, 2008, vs. SAN	.328	Aug. 25, 2001, at LA
FTM	31	Sept. 22, 2008, at SAN	6	Sept. 8, 2003, at LA
FTA	34	Sept. 22, 2008, at SAN	10 (twice)	Sept. 14, 2005, at CON
FT%	1.000	Sept. 26, 2004, at LA	.500	Sept. 8, 2003, at LA
3-FGM	12	Oct. 5, 2004, at LA	0 (twice)	Sept. 3, 2006, vs. DET
3-FGA	23	Aug. 26, 2001, at LA	5	Sept. 3, 2006, vs. DET
3-FG%	.667	Oct. 5, 2004, at SEA	.000 (twice)	Sept. 3, 2006, vs. DET
RBDS	52	Aug. 31, 2003, at HOU	20	Sept. 18, 2008, vs. SAN
OFF RBDS	16	Sept. 6, 2006, vs. DET	3	Sept. 18, 2008, vs. SAN
DEF RBDS	33	Aug. 27, 2001, at LA	9	Aug. 31, 2005, at LA
ASTS	26	Aug. 27, 2001, di LA Sept. 7, 2003, at LA	7	Aug. 31, 2005, ui LA Sept. 18, 2005, vs. CON
FOULS	20 31		10	Aug. 12, 2000, vs. CON
STLS	15	Aug. 19, 2001, vs. UT Aug. 4, 1999, et 14	10	
		Aug. 4, 1999, at LA		Aug. 19, 2006, vs. HOU
TO	24	Aug. 30, 2006, at DET	8	Sept. 2, 2003, at HOU
BLKS	13	Aug. 27, 2001, at LA	0	Sept. 2, 2003, at HOU
1st Half Pts 2nd Half Ptr	49	Sept. 27, 2007, at SAN	20	Sept. 24, 2004, vs. LA
7nd Holt Ptc	51	Aug 77 7001 at 1A	-73	Aug 76 7001 at A

OPPONENTS
Lisa Leslie, Aug. 27, 2001, at LA
Lisa Leslie, Aug. 27, 2001, at LA
Deanna Nolan, Sept. 9, 2006, at DET
Sophia Young, Sept. 22, 2008, at SAN
Marie Ferdinand, Aug. 19, 2001, vs. UT
Becky Hammon, Aug. 27, 2007, vs. SAN
Becky Hammon, Aug. 27, 2007, vs. SAN
Taj McWilliams-Franklin, Sept. 15, 2005, at CON
Lisa Leslie, Aug. 27, 2001, at LA
Taj McWilliams-Franklin, Sept. 15, 2005, at CON
Sue Bird, Oct. 5, 2005, at SEA
Mwadi Mabika, Aug. 4, 2001, at LA
Sophia Young, Sept. 18, 2008, vs. SAN
Lisa Leslie, Aug. 27, 2001, at LA
Sheryl Swoopes, Sept. 8, 2005, at HOU
,

23

1

2 (twice)

Aug. 26, 2001, at LA

Aug. 24, 2001, vs. LA

Oct. 1, 2004, vs. SEA

1111 111 1111 111 III ICI I 111 Ε. 1001 Ш 100 111 2111 1918 100 .

H.L

10.00

9/22

L

81-86

San Antonio

AT&T Center

. . .

100

MONARCHS ALL-TIME PLAYOFF RESULTS

1999 Round	SACRAM Date	NENTO MON	ARCHS—THIR Score		STERN CONFERENCE (19-13)) Att.
First Round	8/24	w/L	58-71	Opponent Los Angeles	The Great Western Forum	8,569
2000	SACRAM		ARCHS—THIR		STERN CONFERENCE (21-11)	
Round	Date	W/L	Score	Opponent	Site	Att.
First Round	8/12	Ĺ	64-72	Houston	ARCO Arena	8,053
	8⁄14	L	70-75	Houston	Compaq Center	11,664
2001	SACRAM		ARCHS—SECO	OND PLACE V	VESTERN CONFERENCE (20-	12)
Round	Date	W/L	Score	Opponent	Site	Att.
First Round	8/17	W	89-65	Utah	Delta Center	9,362
	8/19	W	71-66	Utah	ARCO Arena	7,294
Western Conference	8/24	L	73-74	Los Angeles	ARCO Arena	8,502
Finals	8/26	W	80-60	Los Angeles	STAPLES Center	11,972
	8/27	L	62-93	Los Angeles	STAPLES Center	7,174
2003				D PLACE WE		
Round First Round	Date	W/L W	Score 69-65	Opponent Houston	Site ARCO Arena	Att. 10,612
FIISI KOUIIU	8/29 8/31	Ľ	48-69	Houston	Compaq Center	7,178
	9/2	Ŵ	70-68	Houston	Compaq Center	6,594
Wostern Conference	, 9/5	W	77.40	Loc Angoloc		13,986
Western Conference Finals	9/5 9/7	Ľ	77-69 54-79	Los Angeles Los Angeles	ARCO Arena STAPLES Center	7,982
TITUS	9/8	Ĺ	63-66	Los Angeles	STAPLES Center	6,955
	,					1.1
2004 Round	SACRAM Date	NENTO MON W/L	ARCHS—FOU Score	RTH PLACE V	VESTERN CONFERENCE (18-1 Site	
First Round	9/24	W	72-52	Opponent Los Angeles	ARCO Arena	Att. 8,426
	9/26	ï	57-71	Los Angeles	STAPLES Center	7,471
	9/28	W	73-58	Los Angeles	STAPLES Center	7,008
Western Conference	10/1	W	74-72 OT	Seattle	ARCO Arena	10,662
Finals	10/3	ï	54-66	Seattle	KeyArena	8,737
	10/5	1	62-82	Seattle	KeyArena	8,826
2005	SACRAN	NENTO MON	ARCHS-WNI		NS	
	FIRST PL	ACE WESTER	N CONFEREN	ICE (25-9)		
Round	Date	W/L	Score	Opponent	Site	Att.
First Round	8/31	W	75-72	Los Angeles	STAPLES Center	6,760
	9/2	W	81-63	Los Angeles	ARCO Arena	10,193
Western Conference	9/8	W	73-69 OT	Houston	Toyota Center	6,280
Finals	9/10	W	74-65	Houston	ARCO Arena	8,635
WNBA Finals	9/14	W	69-65	Connecticut	Mohegan Sun Arena	8,157
	9/15	L	70-77 OT	Connecticut	Mohegan Sun Arena	8,444
	9/18	W	66-55	Connecticut	ARCO Arena	14,073
	9/20	W	62-59	Connecticut	ARCO Arena	15,002
2006		NENTO MON			RENCE CHAMPIONS -	
Round	SECOND Date	W/L	Score	RENCE (21-1; Opponent	3) Site	Att.
First Round	8/17	Ŵ	93-78	Houston	Toyota Center	6,019
	8⁄19	W	92-64	Houston	ÁRCO Arena	9,994
Western Conference	8/24	W	64-61	Los Angeles	ARCO Arena	9,285
Finals	8/26	Ŵ	72-58	Los Angeles	Arrowhead Pond	6,852
WAIDA Finale	,		05.71	Datasit	The Delace at Ashered Utile	-
WNBA Finals	8/30	W	95-71 63-73	Detroit Detroit	The Palace at Auburn Hills The Palace at Auburn Hills	9,581 15,218
	9/3	Ŵ	89-69	Detroit	ARCO Arena	14,253
	9/3 9/6	ï	52-72	Detroit	ARCO Arena	14,213
	9/9	L	75-80	Detroit	Joe Louis Arena	19,671
2007	SACRAM		ARCHS-THIR	D PLACE WF	STERN CONFERENCE (19-15)
Round	Date	W/L	Score	Opponent	Site	· Att.
First Round	8/23 8/25	Ŵ	86-65	San Antonio	ARCO Arena	10,126
		L	61-86	San Antonio	AT&T Center	5,735
	8/27	L	78-80	San Antonio	AT&T Center	7,126
2008			ARCHS-FOU		VESTERN CONFERENCE (18-1	
Round	Date	W/L	Score	Opponent San Antonio	Site ARCO Arena	Att.
First Round	9/18 9/20	L W	78-85 84-67	San Antonio San Antonio	Arco Arend AT&T Center	7,740 7,807
	0/20		010/	Sun Antonio	AT &T Center	1,007

2nd Half Pts

Win Margin

Loss Margin

51

31

28

Aug. 27, 2001, at LA

Aug. 27, 2001, at LA

Aug. 19, 2006, vs. HOU

4,247

MONARCHS ALL-TIME AWARDS WINNERS

2008

		OFF-SEASON COMMUNITY ASSIST AWA	
First Team	1997	Ticha Penicheiro 2003	
First Team	1999	DeMya Walker 2004	
First Team	1999		
First Team	2000	WNBA ALL-STARS	
Second Team	2000	Ruthie Bolton, Yolanda Griffith, Ticha Penicheiro	1999
Second Team	2001	Yolanda Griffith, Ticha Penicheiro*	2000
Second Team	2001	, Ruthie Bolton*, Yolanda Griffith*, Ticha Penicheiro*	2001
Second Team	2004	Ticha Penicheiro*	2002
First Team	2005	Yolanda Griffith	2003
		Yolanda Griffith*, DeMya Walker	2005
VE TEAM		Yolanda Griffith*, Monarchs Coaching Staff	2006
First Team	2005	Yolanda Griffith*, Rebekkah Brunson, Kara Lawson,	
Second Team	2006	Monarchs Coaching Staff	2007
Second Team	2007	*Starter	
Second Team	2007		
First Team	2008	WNBA PLAYER OF THE WEEK	

Ruthie Bolton

21-Jun-97 through 29-Jun-97 Yolanda Griffith 21-Jun-99 through 27-Jun-99 Yolanda Griffith 19-Jul-99 through 25-Jul-99 Ruthie Bolton 9-Aug-99 through 15-Aug-99 Yolanda Griffith 31-Jul-00 through 6-Aug-00 Yolanda Griffith 29-Jul-02 through 4-Aug-02 4-Jun-07 through 10-Jun-07

2006 WNBA ALL-DECADE TEAM Ticha Penicheiro

2006 SACRAMENTO MONARCHS ALL-DECADE

Ruthie Bolton Edna Campbell Yolanda Griffith Lady Grooms Kedra Holland-Corn Kara Lawson Hamchétou Maïga-Ba Ticha Penicheiro Tangela Smith DeMya Walker

Rebekkah Brunson Yolanda Griffith **Honorable Mention Ruthie Bolton**

TEAM

ALL-TIME COACHING RECORDS					
SEASON	COACH	REGU	LAR SEAS	ОЛ	
		W	L	PCT.	
1997	Mary Murphy	5	10	.333	
	Heidi VanDerveer	5	8	.385	
1998	Heidi VanDerveer	8	22	267	

C 1

1

ε.

110

1000

111

THE .

11.1

111

I.C.L

1111

1000

100

1111

111

THE .

11

100

.....

1.8.8

1.8.8

		W	L	PCT.	W	- A .	PCT.
1997	Mary Murphy	5	10	.333	- / - / -	14	1
	Heidi VanDerveer	5	8	.385			
1998	Heidi VanDerveer	8	22	.267	174	1.4	1
1999	Sonny Allen	19	13	.594	7.47	1	.000
2000	Sonny Allen	21	11	.656	0	2	.000
2001	Sonny Allen	6	6	.500			
	Maura McHugh	14	6	.700	3	2	.600
2002	Maura McHugh	14	18	.438	17-7	1-9	-
2003	Maura McHugh	7	11	.389			
	John Whisenant	12	4	.750	3	3	.500
2004	John Whisenant	18	16	.529	3	3	.500
2005	John Whisenant	25	9	.735	7	1	.875
2006	John Whisenant	21	13	.618	6	3	.667
2007	Jenny Boucek	19	15	.559	1	2	.333
2008	Jenny Boucek	18	16	.529	1	2	.333
TOTALS		212	178	.544	24	19	.558
NAME	TENURE	TOTAL GAMES	WON	LOST	PCT.		
Mary Murphy	1997	15	5	10	.333		
Heidi VanDerveer	1997 through 1998	43	13	30	.302		
Sonny Allen	1999 through 2001	76	46	30	.605		
Maura McHugh	2001 through 2003	70	35	35	.500		
John Whisenant	2003 through 2006	118	76	42	.644		
Jenny Boucek	2007 through present	68	37	31	.544		
TOTALS		390	212	178	.544		

WNBA PLAYOFFS

ALL-WNBA TEAM

Ruthie Bolton

Yolanda Griffith

Ticha Penicheiro

Ticha Penicheiro

Yolanda Griffith

Yolanda Griffith

Ticha Penicheiro

Yolanda Griffith

Yolanda Griffith

Yolanda Griffith

Yolanda Griffith

Rebekkah Brunson

Chelsea Newton

Ticha Penicheiro

Chelsea Newton

John Whisenant

Nicole Powell

Erin Buescher

Yolanda Griffith

Rebekkah Brunson

WNBA ALL-DEFENSIVE TEAM

WNBA ALL-ROOKIE TEAM

WNBA COACH OF THE YEAR

WNBA MOST IMPROVED PLAYER

WNBA MOST VALUABLE PLAYER

Second Team

2005

2005

2005

2006

1999

2005

Yolanda Griffith

WNBA DEFENSIVE PLAYER OF THE YEAR Yolanda Griffith 1999

WNBA NEW COMER OF THE YEAR Yolanda Griffith 1999

KIM PERROT SPORTSMANSHIP AWARD Edna Campbell 2003

CASCADE DISH & ASSIST AWARD Ticha Penicheiro 2003

MONARCHS DRAFT HISTORY

INITIAL PLAYER ALLOCATIONS Ruthie Bolton-Holifield Bridgette Gordon

1997 WNBA ELITE DRAFT

6.	(1st)	Judy Mosley-McAfee
14.	(2nd)	Mikiko Hagiwara

1997 WNBA DRAFT

- Pamela McGee 2. (1st) 15. (2nd) Deniaue Graves (3rd) Chantel Tremitiere 18.
- (4th) 31. Tajama Abraham

1998 WNBA DRAFT

Ticha Penicheiro (Old Dominion) 2. (1st) 12. (2nd) Tangela Smith (Iowa) 22. (3rd) Quacy Barnes (Indiana) 32. (4th) Adia Barnes (Arizona)

1999 WNBA DRAFT

2.	(1st)	Yolanda Griffith (Chicago Condors)
14.	(2nd)	Kedra Holland-Corn (San Jose Lasers
26.	(3rd)	Kate Starbird (Seattle Reign)

(4th) Amy Herriq (Iowa) 38.

2000 WNBA DRAFT

14.	(1st)	Katy	Steding	(Pc	ortland F	ower)	
~ ~	(n)	~	C 1.				

- Stacy Clinesmith (UC Santa Barbara) 30. (2nd) Rhonda Smith (Portland Power)
- 46. (3rd) 62. (4th) Jess Zinobile (St. Francis)

2001 WNBA DRAFT

30.	(2nd)	Jackie Moore (Long Beach State)
46.	(3rd)	Maren Walseth (Penn State)

62. (4th) Katie Smrcka-Duffy (Georgetown)

2002 WNBA DRAFT

- Hamchétou Maïaa (Old Dominion) 12. (]st) (3rd) Alayne Ingram (Michigan) 44.
- 51. (4th) Jermisha Dosty (St. Mary's College)
 - Elizabeth Pickney (Arizona) (4th)
- 2003 WNBA DRAFT

60.

- (Dispersal) DeMya Walker (Portland Fire) 5.
- 2. Chantelle Anderson (Vanderbilt) (1st)

2004 WNBA DRAFT

- (Dispersal) Jennifer Butler (Cleveland Rockers) 10.
- 10. (1st) Rebekkah Brunson (Georgetown)
- Núria Martínez (Perfumerias Avenida, Spain) 36. (3rd)

2005 WNBA DRAFT

Kristin Haynie (Michigan State) 9. (1st) 22. (2nd) Chelsea Newton (Rutgers) 30. Anne O'Neil (Iowa State) (3rd) 35. (3rd) Cisti Greenwalt (Texas Tech)

2006 WNBA DRAFT

13.

41.

(1st)	Kim	Smith	(Utah)	

- Scholanda Dorrell [Hoston] (Louisiana State) 14. (1st)
 - (3rd) Lamisha Augustine (San Jose State)

2007 WNBA DRAFT

(Dispersal) LaToya Bond (Charlotte Sting) 10.

Jessica Dickson (University of South Florida) 21. (2nd)

2008 WNBA DRAFT

- Laura Harper (Maryland) 10. (1st)
- A'Quonesia Franklin (Texas A&M) 38. (3rd)
- (3rd) Izabela Piekarska (UTEP) 40.
- Charel Allen (Notre Dame) 43. (3rd)

2009 WNBA DRAFT

7.	(1st)	Courtney Paris (Oklahoma)
20.	(2nd)	Whitney Boddie (Auburn)
33.	(3rd)	Morgan Warburton (Utah)

NAME			PO	SITION	SCHOO	L			
SEASON G	MIN	FGM	FGA	PCT	3M	3A	PCT	FTM	FTA
TAJAMA ABRA	HAM		С		George	Vashing	ton		
1997 28	422	48	126	.381	Ó	0	-	26	38
CHAREL ALLEN	I		G		Notre Do	ime			
2008 6	39	7	16	.438	2	6	.333	0	0
MONIQUE AM	BERS		F		Arizona	State			
2002 2	4	0	0	_	0	0	_	0	0

1011

0.1

THE R

111

THE

I CI

1.000

1111

1111

200

1915

2006

2007

HT — 6-4 WT-169 Born — December 21, 1970 ٥ 2 0 0 0 0 0.0 _ ٥ HT - 6-6 WT-192 Born — January 22, 1981 2003 26 171 19 44 .432 .333 0 _ 4 12 24 5 33 0 5 5 42 1.6 0 2004 30 231 25 64 .391 ٥ ٥ _ 27 37 .730 34 5 46 0 3 6 77 2.6 Totals 56 402 44 108 .407 0 _ 31 49 .633 58 10 79 8 11 119 2.1 0 0 G HT-5-8 WT-160 Born - October 14, 1963 YVFTTF ANGEL Ohio State 1997 5 90 7 16 .438 0 5 .000 0 3 .000 9 11 0 4 1 14 2.8 6 LA'TANGELA ATKINSON WT-172 Born-March 22, 1984 G/F North Carolina HT - 6-0 2007 28 226 22 47 .468 0 2 .000 19 .737 44 15 14 15 0 10 5 58 2.1 RHONDA BANCHERO Washington WT-185 Born-May 1, 1973 HT-6-3 6 0.7 2000 9 21 2 .286 2 .000 2 4 .500 3 0 0 0 7 0 1 3 ADIA BARNES HT-5-11 WT-165 Born — February 3, 1977 Arizona 14 47 .298 1998 29 619 88 223 .395 29 39 .744 84 22 70 1 14 10 219 7.6 QUACY BARNES HT-6-5 WT-185 Born - September 26, 1976 C Indiana 1998 17 90 6 15 .400 0 0 4 11 .364 8 2 20 1 6 16 0.9 _ 0 WT-180 CASS BAUER-BILODEAU F Montana State HT-6-4 Born — June 27, 1972 2002 25 233 17 15 .600 37 34 0 2 5 43 1.7 57 .298 0 0 _ 9 1

.000

.286

.533

.273

5 9 .556

4

0

9 15 PCT REB AST

WT-190

HT - 6-2

HT - 5-11

HT - 5-9

.667 9

.611

6

0 -9 6 6 0 6

1 1 4 0 1 0

19 10 19

WT-130

WT-150

52

45 0 23 0 160 4.7

437

3 9

59 71 3 54

6 12 0 6

73 68 0 31 0 421 13.6

57 60 0 34

55 55

37 74 0 45

35

Born — December 23, 1975

1

0

2

2

8

15 2

28

33

3 254

Born — May 25, 1967

0

0

0

0

11 0.9

2.6

2.2

52

34 3.1

97

447 19.4

55 11.0

380 13.1

222 7.2

349 10.9

149 4.5

151 4.4

265 7.8

232 6.8

378 115

327 10.9

7 2183 10.0

.684 67 13 70

.000 6 3 5

PF DQ STL BLK PTS AVG

Born - September 27, 1975

WT-135 Born-July 23, 1986

0 1 0

0 12 12 122 4.4

16 2.7

CINDY BLODGETT G Maine 1999 12 34 3 13 .231 7 0 2000 20 133 .400 20 50 8 28 2001 11 72 13 29 .448 15 8 Totals 43 239 36 92 .359 8 50

RUTHIE BOLTON (HOLIFIELD) G Auburn HT - 5-9 1997 23 813 164 408 .402 66 192 .344 53 17 69 .768 134 58 .293 1998 5 133 17 4 26 .154 28 .607 11 31 970 143 393 .364 187 .321 75 94 .798 1999 60 132 2000 29 868 133 368 .361 50 160 .313 64 84 .762 106 582 216 .338 93 2001 31 73 40 110 .364 36 52 .692 32 2002 737 125 316 .396 43 132 .326 56 77 .727 94 2003 33 521 57 55 175 .314 19 98 .194 20 26 .769 49 2004 34 469 57 154 .370 32 79 .405 14 19 .737 31 Totals 218 5093 767 2088 .367 314 984 .319 335 449 .746 676 353

REBEKKAH BRUNSON HT - 6-3 WT-180 Born - December 11, 1981 Georgetown 2004 34 494 59 140 .421 33 46 .717 122 48 23 13 Ó 0 _ 19 0 2005 34 722 105 246 .427 _ 55 92 .598 187 16 61 28 15 0 0 0 34 597 94 204 .461 0 0 _ 44 75 .587 191 17 65 0 21 15 96 33 932 141 298 .473 0 4 .000 140 .686 295 24 78 0 44 31 2008 30 779 135 .000 57 85 .671 213 13 82 270 .500 0 0 0 36 20 000 285 438 .651 1108 89 Totals 165 3530 534 1158 .461 0 4 334 0 152 94 1353 8.2

	ERIN BI	JESCHE	R		F/([The Maste	rs Col	lege			HT —	6-3	WT	-170	Born -	— June	5, 197	9	
	2005	23	209	28	40	.700	0	0	-	20	34	.588	29	14	29	0	16	5	76	3.3
St. 11 11/2	2006	34	663	117	218	.537	0	2	.000	96	128	.750	134	35	92	0	33	14	330	9.7
	Totals	57	872	145	258	.562	0	2	.000	116	162	.716	163	49	121	0	49	19	406	7.1
	НЕЛТНЕ		GE (QUELI	14)	F		Virginia					HT —	4.5	w	- 195	Rom	- Novo	mhar 1	2, 1971	
	1999	13	28	3	7	.429	0	0	_	1	5	.200	5	0	- 175	00111	2	111061 1. 2	2, 1771	0.5
	1///	15	20	J	'	.427	U	U			J	.200	J	U	J	U	2	2	'	0.5
H	LINDA E	BURGES	S		F		Alabama					HT —	6-1	W	-173	Born -	— July 2	27, 196	59	
-	1998	30	692	90	189	.476	1	8	.125	45	59	.763	146	28	81	0	42	11	226	7.5
	1999	27	233	33	76	.434	0	1	.000	31	41	.756	55	3	42	0	6	2	97	3.6
	2000	5	41	3	15	.200	0	0	_	6	9	.667	17	2	8	0	1	0	12	2.4
and the second second	Totals	62	966	126	280	.450	1	9	.111	82	109	.752	218	33	131	0	49	13	335	5.4
ALC: NOT OF																				

ALL-TIME ROSTER

NAME	POSITION	SCHOOL					
SEASON G MIN FGM	FGA PCT	3M 3A	PCT	FTM FTA	PCT REB	AST PF	DQ STL BLK PTS AVG
LATASHA BYEARS	F	DePaul			HT — 5-11	WT-206	Born — August 12, 1973
1997 28 656 96	209 .459	1 5	.200	51 69	.739 193	48 98	4 39 8 244 8.7
1998 30 828 181	400 .453	4 18	.200	61 92	.663 199	29 121	4 43 13 427 14.2
1999 32 705 130	242 .537	0 1	.000	35 62	.565 171	31 101	1 36 6 295 9.2
2000 32 521 75	143 .524	1 2	.500	30 49	.612 122	21 72	0 30 5 181 5.7
Totals 122 2710 482	994 .485	6 26	.231	177 272	.651 685	129 392	9 148 32 1147 9.4
EDNA CAMPBELL	G	Texas			HT — 5-8	WT-152	Born — November 26, 1968
2001 32 854 92	244 .377	43 94	.457	33 43	.767 85	74 45	0 19 9 260 8.1
2002 1 12 2	5 .400	0 2	.000	0 0	- 1	1 0	0 0 0 4 4.0
2003 34 724 98	244 .402	46 111	.414	25 33	.758 70	43 42	0 21 5 267 7.9 0 5 2 74 3.4
2004 22 332 29 Totals 89 1922 221	76 .382 569 .388	16 39 105 246	.410 . 427	0 2 58 78	.000 19 . 744 175	16 24 134 111	0 5 2 74 3.4 0 45 16 605 6.8
101UIS 07 1722 221	JU7 .JU0	103 240	.427	J0 /0	./44 1/3	134 111	0 45 10 005 0.8
MARGO CLARK	F	Arizona			HT — 6-3	WT — 165	Born — January 1, 1971
1997 5 46 3	8.375	0 1	.000	1 2	.500 6	1 10	0 1 1 7 1.4
STACY CLINESMITH	G	UCSB			HT — 5-5	WT — 125	Born — April 28, 1978
2000 26 285 20	57 .351	12 41	.293	14 17	.824 30	49 19	0 12 1 66 2.5
2001 16 75 4	14 .286	2 10	.200	0 0	- 3	14 10	1 6 0 10 0.6
Totals 42 360 24	71 .338	14 51	.275	14 17	.824 33	63 29	1 18 1 76 1.8
NADINE DOMOND	G	lowa			HT — 5-7	WT 140	Para Contombor 29, 1075
1998 9 92 10	33 .303	lowa 3 16	.188	4 4	1.000 9	WT — 148 9 13	Born — September 28, 1975 0 7 1 27 3.0
1770 7 72 10	00 .000	5 10	.100	4 4	1.000 7	/ 15	0 / 1 2/ 3.0
STACEY FORD	F	Georgia			HT - 6-2	WT-180	Born — January 14, 1969
2002 5 12 1	2 .500	0 0	_	0 2	.000 2	1 1	0 0 0 2 0.4
A'QUONESIA FRANKLIN	G	Texas A&M			HT — 5-4	WT-154	Born — September 29, 1985
2008 34 351 19	70 .271	6 24	.250	9 14	.643 45	59 44	0 16 1 53 1.6
	-						D 10 1075
LA'KESHIA FRETT	F	Georgia			HT-6-3	WT-170	Born — June 12, 1975
2001 30 403 49	126 .389	0 0	-	30 35	.857 55	18 30	0 10 32 128 4.3
2002 32 648 84	187 .449	5 15	.333	14 17	.824 95	23 70	2 5 19 187 5.8
2003 24 150 17 Totals 86 1201 150	47 .362 360 .412	1 2 6 17	.500 .333	1 2 45 54	.500 23 .805 173	12 16 53 116	0 2 3 36 1.5 2 17 54 351 4.1
	500 .412	0 17	.555	4J J4	.005 175	55 110	2 17 54 551 4.1
LINDA FRÖHLICH	F	UNLV			HT - 6-3	WT-185	Born — June 23, 1979
2007 10 51 4	13 .308	2 3	.667	4 4	1.000 9	2 10	0 1 1 14 1.4
	111000						
MOLLY GOODENBOUR	G	Stanford			HT - 5-6	WT-130	Born — February 8, 1972
1999 DNP — Missed the	entire season after	undergoing surgery	to repair torn i	IETT ALL SUTTERED	during training Can	ıp	
BRIDGETTE GORDON							
	F	Tannassaa			HT 6-0	WT-172	Born — Anril 27, 1967
1997 /8 981 1.35	F 312 433	Tennessee	275	84 107	HT-6-0 785 135	WT-172	Born — April 27, 1967 0 39 9 365 13.0
1997 28 981 135 1998 22 253 24	312 .433	11 40	.275	84 107 9 16	.785 135	78 58	0 39 9 365 13.0
		11 40	.275 .000 .229			78 58	0 39 9 365 13.0
1998 22 253 24	312 .433 63 .381 375 .424	11 40 0 8	.000	9 16	.785 135 .563 30	78 58 9 27 87 85	0 39 9 365 13.0 0 8 0 57 2.6
1998 22 253 24 Totals 50 1234 159 DENIQUE GRAVES	312 .433 63 .381 375 .424 C	11 40 0 8 11 48 Howard	.000	9 16 93 123	.785 135 .563 30 . 756 165 HT6-3	78 58 9 27 87 85 WT-212	0 39 9 365 13.0 0 8 0 57 2.6 0 47 9 422 8.4 Born — September 16, 1975
1998 22 253 24 Totals 50 1234 159	312 .433 63 .381 375 .424	11 40 0 8 11 48	.000	9 16	.785 135 .563 30 . 756 165	78 58 9 27 87 85	0 39 9 365 13.0 0 8 0 57 2.6 0 47 9 422 8.4
1998 22 253 24 Totals 50 1234 159 DENIQUE GRAVES 1997 22 86 6	312 .433 63 .381 375 .424 C 27 .222	11 40 0 8 11 48 Howard 0 0	.000 . 229	9 16 93 123	.785 135 .563 30 . 756 165 HT 6-3 .500 15	78 58 9 27 87 85 WT-212 0 15	0 39 9 365 13.0 0 8 0 57 2.6 0 47 9 422 8.4 Born-September 16, 1975 0 0 6 16 0.7
1998 22 253 24 Totals 50 1234 159 DENIQUE GRAVES 1997 22 86 6 YOLANDA GRIFFITH 100 100 100 100	312 .433 63 .381 375 .424 C 27 .222 C/F	11 40 0 8 11 48 Howard 0 0 Florida Atlantic	.000 .229 —	9 16 93 123 4 8	.785 135 .563 30 .756 165 HT6-3 .500 15 HT6-4	78 58 9 27 87 85 WT-212 0 15 WT-180	0 39 9 365 13.0 0 8 0 57 2.6 0 47 9 422 8.4 Born — September 16, 1975 0 0 6 16 0.7 Born — March 1, 1970
1998 22 253 24 Totals 50 1234 159 DENIQUE GRAVES 1997 22 86 6 YOLANDA GRIFFITH 1999 29 979 200	312 .433 63 .381 375 .424 C 27 .222 C/F 370 .541	11 40 0 8 11 48 Howard 0 0 Florida Atlantic 0 1	.000 .229 .000	9 16 93 123 4 8 145 235	.785 135 .563 30 . 756 165 HT−6-3 .500 15 HT¬−6-4 .617 329	78 58 9 27 87 85 WT-212 0 15 WT-180 45 91	0 39 9 365 13.0 0 8 0 57 2.6 0 47 9 422 8.4 Born-September 16, 1975 0 0 6 16 0.7 Born-March 1, 1970 0 73 54 545 18.8
1998 22 253 24 Totals 50 1234 159 DENIQUE GRAVES 1997 22 86 6 YOLANDA GRIFFITH 1999 29 979 200 2000 32 1026 193	312 .433 63 .381 375 .424 C 27 .222 C/F 370 .541 361 .535	11 40 0 8 11 48 Howard 0 0 Florida Atlantic 0 1 0 0	.000 .229 .000	9 16 93 123 4 8 145 235 137 194	.785 135 .563 30 . 756 165 HT−6-3 .500 15 HT¬−6-4 .617 329 .706 331	78 58 9 27 87 85 WT-212 0 15 WT-180 45 91 47 110	0 39 9 365 13.0 0 8 0 57 2.6 0 47 9 422 8.4 Born — September 16, 1975 0 6 16 0.7 Born — March 1, 1970 0 73 54 545 18.8 1 83 61 523 16.3
1998 22 253 24 Totals 50 1234 159 DENIQUE GRAVES 1997 22 86 6 YOLANDA GRIFFITH 1999 29 979 200 22 1026 2000 32 1026 193 2001 32 1077 192	312 .433 63 .381 375 .424 C 27 .222 C/F 370 .541 361 .535 368 .522	11 40 0 8 11 48 Howard 0 0 Florida Atlantic 0 1 0 0 0 0	.000 .229 .000 	9 16 93 123 4 8 145 235 137 194 134 186	.785 135 .563 30 .756 165 HT−6-3 .500 15 HT−6-4 .617 329 .706 331 .720 357	78 58 9 27 87 85 WT-212 0 15 WT-180 45 91 47 110 54 114	$\begin{array}{c ccccccccccccccccccccccccccccccccccc$
1998 22 253 24 Totals 50 1234 159 DENIQUE GRAVES 1997 22 86 6 YOLANDA GRIFFITH 1999 29 979 200 2001 32 1027 193 2007 192 2001 32 1077 192 32 1077 193	312 .433 63 .381 375 .424 C 27 .222 C/F 370 .541 361 .535 368 .522 179 .520	11 40 0 8 11 48 Howard 0 0 Florida Atlantic 0 1 0 0 0 0 0 0	.000 .229 .000 	9 16 93 123 4 8 145 235 137 194 134 186 102 127	$\begin{array}{cccc} .785 & 135 \\ .563 & 30 \\ .756 & 165 \\ \mbox{HT}6.3 \\ .500 & 15 \\ \mbox{HT}6.4 \\ .617 & 329 \\ .706 & 331 \\ .720 & 357 \\ .803 & 148 \\ \end{array}$	78 58 9 27 87 85 WT-212 0 15 WT-180 45 91 47 110 54 114 19 70	$\begin{array}{c ccccccccccccccccccccccccccccccccccc$
1998 22 253 24 Totals 50 1234 159 DENIQUE GRAVES 1997 22 86 6 YOLANDA GRIFFITH 1999 29 979 200 2000 32 1026 193 2000 32 1077 192 2002 17 777 93 2003 34 1015 161 161	312 .433 63 .381 375 .424 C 27 .222 C/F 370 .541 361 .535 368 .522 179 .520 332 .485	11 40 0 8 11 48 Howard 0 0 Florida Atlantic 0 1 0 0 0 0 0 0 0 0 0 2	.000 .229 .000 .000	9 16 93 123 4 8 145 235 137 194 134 186 102 127 147 190	$\begin{array}{cccc} .785 & 135 \\ .563 & 30 \\ .756 & 165 \\ HT6.3 \\ .500 & 15 \\ HT6.4 \\ .617 & 329 \\ .706 & 331 \\ .720 & 357 \\ .803 & 148 \\ .774 & 248 \\ \end{array}$	78 58 9 27 87 85 WT-212 0 15 WT-180 45 91 47 110 54 114 19 70 46 125	$\begin{array}{c ccccccccccccccccccccccccccccccccccc$
1998 22 253 24 Totals 50 1234 159 DENIQUE GRAVES 1997 22 86 6 YOLANDA GRIFFITH 1999 29 979 200 2000 32 1026 193 2001 32 107 192 2001 32 107 77 93 2003 34 1015 161 2004 34 1031 177 504 174 174	312 .433 63 .381 375 .424 C 27 .222 C/F 370 .541 361 .535 368 .522 179 .520 332 .485 341 .519	11 40 0 8 11 48 Howard 0 0 Florida Atlantic 0 0 0 0 0 0 0 0 0 0 0 0 0 0 0 0 0 0 0	.000 .229 .000 	9 16 93 123 4 8 145 235 137 194 134 186 102 127 147 190 140 186	$\begin{array}{ccccc} .785 & 135 \\ .563 & 30 \\ .756 & 165 \\ HT6\cdot 3 \\ .500 & 15 \\ HT6\cdot 4 \\ .617 & 329 \\ .706 & 331 \\ .720 & 357 \\ .803 & 148 \\ .753 & 246 \\ \end{array}$	78 58 9 27 87 85 WT-212 0 15 WT-180 45 91 47 110 54 114 19 70 46 125 42 99	$\begin{array}{c ccccccccccccccccccccccccccccccccccc$
1998 22 253 24 Totals 50 1234 159 DENIQUE GRAVES 1997 22 86 6 YOLANDA GRIFFITH 1999 29 979 200 2000 32 1026 193 2000 32 1077 192 2002 17 777 93 2003 34 1015 161 161	312 .433 63 .381 375 .424 C 27 .222 C/F 370 .541 361 .535 368 .522 179 .520 332 .485	11 40 0 8 11 48 Howard 0 0 Florida Atlantic 0 1 0 0 0 0 0 0 0 0 0 2	.000 .229 .000 .000	9 16 93 123 4 8 145 235 137 194 134 186 102 127 147 190	$\begin{array}{cccc} .785 & 135 \\ .563 & 30 \\ .756 & 165 \\ HT6.3 \\ .500 & 15 \\ HT6.4 \\ .617 & 329 \\ .706 & 331 \\ .720 & 357 \\ .803 & 148 \\ .774 & 248 \\ \end{array}$	78 58 9 27 87 85 WT-212 0 15 WT-180 45 91 47 110 54 114 19 70 46 125	$\begin{array}{c ccccccccccccccccccccccccccccccccccc$
1998 22 253 24 Totols 50 1234 159 DENIQUE GRAVES 1997 22 86 6 YOLANDA GRIFFITH 1999 29 979 200 2000 32 1026 193 2001 32 107 192 2002 17 577 93 2003 34 1015 161 2004 34 1031 177 2006 34 62 173 2005 32 738 107 122 173 107	312 .433 63 .381 375 .424 C 27 .222 C/F 370 .541 361 .535 368 .522 179 .520 332 .485 341 .519 357 .485	11 40 0 8 11 48 Howard 0 0 Florida Atlantic 0 1 0 0 0 0 0 0 0 0 0 0 0 2 0 1 0 0 0 0 1 0 0 0 0 1 0 0 0 0 0 0 0 0	.000 .229 	9 16 93 123 4 8 145 235 137 194 134 186 123 184 124 186 123 174 134 186 123 174 134 186 123 174 139 185 75 114	.785 135 .563 30 .756 165 HT6-3 500 .500 15 HT6-4 311 .720 357 .803 148 .753 246 .707 223 .751 219 .658 147	78 58 9 27 87 85 WT—212 0 15 WT—180 45 91 47 110 54 114 19 70 46 125 42 99 52 98	$\begin{array}{c ccccccccccccccccccccccccccccccccccc$
1998 22 253 24 Totals 50 1234 159 DENIQUE GRAVES 1997 22 86 6 YOLANDA GRIFFITH 1999 29 979 200 2000 32 1026 193 2001 32 1077 192 2002 17 777 93 2003 34 1015 161 2005 34 042 173 2005 34 854 134	312 .433 63 .381 375 .424 C 27 .222 C/F 370 .541 361 .535 368 .522 179 .520 332 .485 341 .519 357 .485 293 .457	11 40 0 8 11 48 Howard 0 0 Florida Atlantic 0 1 0 0 0 0 0 0 0 0 0 2 0 1 0 0 0 0 0 2 0 1 0 0 0 1	.000 .229 .000 .000 .000 .000 .000 .000	9 16 93 123 4 8 145 235 137 194 134 186 102 127 147 190 140 186 123 174 139 185	$\begin{array}{ccccc} .785 & 135 \\ .563 & 30 \\ .756 & 165 \\ HT 6-3 \\ .500 & 15 \\ HT 6-4 \\ .617 & 329 \\ .706 & 331 \\ .720 & 357 \\ .720 & 357 \\ .720 & 357 \\ .723 & 246 \\ .774 & 248 \\ .773 & 246 \\ .707 & 223 \\ .751 & 219 \\ \end{array}$	78 58 9 27 87 85 WT-212 0 15 WT-180 45 91 47 110 54 114 19 70 46 125 42 99 52 98 56 74	$\begin{array}{c ccccccccccccccccccccccccccccccccccc$
1998 22 253 24 Totals 50 1234 159 DENIQUE GRAVES 1997 22 86 6 YOLANDA GRIFFITH 1999 29 979 200 2001 32 1026 193 2001 32 1077 192 2003 34 1015 161 2004 34 1031 177 2005 34 462 173 2006 34 854 134 2007 32 738 107 Totals 278 8258 1430	312 .433 63 .381 375 .424 C 27 .222 C/F 370 .541 361 .535 368 .522 179 .520 332 .485 341 .519 357 .485 293 .457 213 .502 2814 .508	11 40 0 8 11 48 Howard 0 0 Florida Atlantic 0 1 0 0 0 0 0 0 0 0 0 2 0 1 0 0 0 0 0 2 0 1 0 0 0 0 0 5	.000 .229 .000 .000 .000 .000 .000 .000	9 16 93 123 4 8 145 235 137 194 134 186 123 184 124 186 123 174 134 186 123 174 134 186 123 174 139 185 75 114	$\begin{array}{ccccc} .785 & 135 \\ .563 & 30 \\ .756 & 165 \\ HT 6-3 \\ .500 & 15 \\ HT 6-4 \\ .617 & 329 \\ .706 & 331 \\ .720 & 357 \\ .803 & 148 \\ .774 & 248 \\ .774 & 248 \\ .774 & 248 \\ .773 & 246 \\ .707 & 223 \\ .751 & 219 \\ .658 & 147 \\ .718 & 2248 \\ \end{array}$	78 58 9 27 87 85 WT-212 0 15 WT-180 45 91 47 110 54 114 19 70 46 125 47 99 52 98 56 74 47 97 408 878 878 878 878 878	
1998 22 253 24 Totals 50 1234 159 DENIQUE GRAVES 1997 22 86 6 YOLANDA GRIFFITH 1999 29 979 200 2000 32 1026 193 2001 32 1077 192 2002 17 757 93 2003 34 1015 161 2004 34 1031 177 2006 34 845 134 2007 32 738 107 160 34 1031 177 Totals 278 8258 1430 143 1430 1430	312 .433 63 .381 375 .424 C 27 .222 C/F 370 .541 361 .535 368 .522 179 .520 332 .485 341 .519 357 .485 293 .457 213 .502 2814 .508 6	11 40 0 8 11 48 Howard 0 0 Florida Atlantic 0 1 0 0 0 0 0 0 0 2 0 1 0 0 0 1 0 0 0 5 Georgia	.000 .229 	9 16 93 123 4 8 145 235 137 194 134 186 102 127 147 190 140 186 123 174 139 185 75 114 1142 1591	.785 135 .563 30 .756 165 HT−−6-3 .500 .500 15 HT−−6-4 .313 .720 .357 .803 148 .753 .246 .707 .223 .751 .219 .658 .147 .718 .2248 HT−−5-10	78 58 9 27 87 85 WT-212 0 15 WT-180 45 91 47 110 54 114 19 70 46 125 42 99 52 98 56 74 47 97 408 878 WT-160	
1998 22 253 24 Totals 50 1234 159 DENIQUE GRAVES 1997 22 86 6 YOLANDA GRIFFITH 1999 29 979 200 2001 32 1026 193 2001 32 1026 193 2002 17 577 93 2002 17 577 93 2003 34 1031 177 2005 34 962 173 2007 32 738 107 2007 27 738 107 Totals 278 8258 1430 LADY GROOMS (HARDMON) 1998 30 792 75 5	312 .433 63 .381 375 .424 C 27 .222 C/F 370 .541 361 .535 368 .522 179 .520 332 .485 293 .457 213 .502 2814 .508 6 154 .487	11 40 0 8 11 48 Howard 0 0 Florida Atlantic 0 1 0 0 0 0 0 0 0 0 0 0 0 0 0 0	.000 .229 .000 .000 .000 .000 .000 .000	9 16 93 123 4 8 145 235 137 194 134 186 123 174 140 186 123 174 139 185 75 114 1142 1591 63 94	.785 135 .563 30 .756 165 HT−-6-3 .500 .500 15 HT−-6-4 .617 .617 .329 .706 331 .720 .357 .803 148 .774 .248 .753 .246 .707 .233 .751 .219 .658 .147 .718 .2248 HT−-5-10 .670	78 58 9 27 87 85 WT-212 0 15 WT-180 45 91 47 110 54 114 19 70 46 125 42 99 52 98 56 74 47 97 408 878 WT-160 48 35	
1998 22 253 24 Totals 50 1234 159 DENIQUE GRAVES 1997 22 86 6 YOLANDA GRIFFITH 1999 29 979 200 2001 32 1026 193 2001 2007 192 2002 17 577 93 2003 34 1015 161 2004 34 1031 177 2005 34 662 173 2005 34 662 173 2006 34 854 134 2007 32 738 1031 177 704 205 34 662 173 7006 34 854 134 2007 32 738 107 Totals 278 8258 1430 143 143 LADY GROMS (HARDMON) 1998 30 792 755 1999 32 450 27	312 .433 63 .381 375 .424 C 27 .222 C/F 370 .541 361 .535 368 .522 179 .520 322 .485 243 .519 357 .485 293 .457 213 .502 2814 .508 6 154 .487 72 .375	11 40 0 8 11 48 Howard 0 0 Florida Atlantic 0 1 0 0 0 0 0 0 0 2 0 1 0 0 0 0 0 2 0 1 0 0 0 0 0 5 6 6 0 2 0 2 0 1 0 0 0 5 6 0 0 0 0 0 0 0 0 0 0 0 0 0 0	.000 .229 	9 16 93 123 4 8 145 235 137 194 134 186 102 127 147 190 140 186 123 174 139 185 75 114 1142 1591 63 94 44 63	$\begin{array}{ccccc} .785 & 135 \\ .563 & 30 \\ .756 & 165 \\ HT 6-3 \\ .500 & 15 \\ HT 6-4 \\ .617 & 329 \\ .720 & 357 \\ .803 & 148 \\ .774 & 248 \\ .774 & 248 \\ .707 & 223 \\ .751 & 219 \\ .658 & 147 \\ .718 & 2248 \\ HT 5-10 \\ .670 & 80 \\ .698 & 54 \\ \end{array}$	78 58 9 27 87 85 WT - 212 0 15 WT - 180 45 91 47 110 54 114 19 70 46 125 99 52 98 56 74 47 97 408 878 WT - 160 48 35 39 21	$\begin{array}{cccccccccccccccccccccccccccccccccccc$
1998 22 253 24 Totals 50 1234 159 DENIQUE GRAVES 1997 22 86 6 YOLANDA GRIFFITH 1999 29 979 200 2000 32 1026 193 2001 32 1077 192 2002 17 577 93 2003 34 1015 161 2004 34 1031 177 2005 34 462 173 2005 34 462 173 2006 34 854 134 2007 32 738 107 Totals 278 8258 1430 LADY GROOMS (HARDMONN) 1998 30 792 75 1999 32 450 27 2000 30 401 39 450 37	312 .433 63 .381 375 .424 C .277 277 .222 C/F .368 368 .522 179 .520 332 .485 341 .519 357 .452 293 .457 213 .502 2814 .508 6 154 6 .443	11 40 0 8 11 48 Howard 0 0 Florida Atlantic 0 1 0 0 0 0 0 0 0 0 0 2 0 1 0 0 0 1 0 0 0 5 Georgia 1 6 2 0 2 0 1	.000 .229 .000 .000 .000 .000 .000 .000	9 16 93 123 4 8 145 235 137 194 134 186 102 127 147 190 140 186 123 174 139 185 75 114 1142 1591 63 94 44 63 46 61	$\begin{array}{ccccc} 785 & 135 \\ 563 & 30 \\ 756 & 165 \\ HT63 \\ 500 & 15 \\ HT64 \\ 617 & 329 \\ 706 & 331 \\ 720 & 357 \\ 803 & 148 \\ 753 & 246 \\ 707 & 223 \\ 774 & 248 \\ 753 & 246 \\ 707 & 223 \\ 774 & 248 \\ 753 & 246 \\ 707 & 223 \\ 774 & 248 \\ 753 & 246 \\ 707 & 223 \\ 774 & 248 \\ 775 & 248 \\ HT-510 \\ 670 & 80 \\ 698 & 54 \\ 775 & 44 \\ \end{array}$	78 58 9 27 87 85 WT—212 0 15 WT—180 45 91 47 110 45 91 47 110 54 114 19 70 46 125 42 99 52 98 56 74 47 97 408 878 WT—160 48 35 39 21 13 27	
1998 22 253 24 Totals 50 1234 159 DENIQUE GRAVES 1997 22 86 6 YOLANDA GRIFFITH 1999 29 979 200 2001 32 1026 193 2001 32 1026 193 2003 34 1015 161 2004 34 1031 177 703 2005 34 4962 173 2005 34 962 173 1007 6702 173 1005 34 962 173 2007 32 738 107 Totals 278 8258 1430 LADY GROOMS (HARDMON) 1998 30 792 75 1999 32 450 27 1999 32 450 27 2000 30 39 2001 31 543 49 201 31 543 39	312 .433 63 .381 375 .424 C 27 .222 C/F 370 .541 361 .535 368 .522 179 .520 332 .485 293 .457 213 .502 2814 .508 6 154 .487 72 .375 6 .487 72 .375 8 .443 114 .430	11 40 0 8 11 48 Howard 0 0 Florida Atlantic 0 1 0 0 0 0 0 0 0 0 0 0 0 0 0 0	.000 .229 	9 16 93 123 4 8 145 235 137 194 134 186 102 127 147 190 140 186 123 174 140 186 123 174 141 189 185 75 114 1142 1591 63 94 44 63 46 61	.785 135 .563 30 .756 165 HT−−6-3 .500 .500 15 HT−−6-4 .617 .700 351 .700 357 .803 148 .774 248 .753 246 .707 223 .751 219 .658 147 .718 2248 HT−−5-10 .670 .678 54 .754 .47 .741 .78	78 58 9 27 87 85 ₩T—212 0 15 ₩T—180 45 91 47 110 54 114 19 70 46 125 42 99 52 98 56 74 47 97 408 878 ₩T—160 48 35 39 21 13 27 38 43	
1998 22 253 24 Totals 50 1234 159 DENIQUE GRAVES 1997 22 86 6 YOLANDA GRIFFITH 1999 29 979 200 2001 32 1026 193 2001 32 1071 192 2002 17 577 93 2003 34 1015 161 2004 34 1031 177 2005 34 862 173 2006 34 854 134 2007 32 788 137 2006 34 854 134 2007 32 738 107 Totals 278 8258 1430 143 1430 1430 LADY GROOMS (HARDMON) 1998 30 792 75 1999 32 450 27 2000 30 401 37 2001 31 543 49 2001 31 </td <td>312 .433 63 .381 375 .424 C 27 .222 C/F 370 .541 361 .535 368 .522 179 .520 332 .485 293 .457 213 .502 2814 .508 6 154 .487 72 .375 88 .443 114 .430</td> <td>11 40 0 8 11 48 Howard 0 0 Florida Atlantic 0 1 0 0 0 0 0 0 0 0 0 0 0 0 0 0</td> <td>.000 .229 </td> <td>9 16 93 123 4 8 145 235 137 194 134 186 102 127 147 190 140 186 75 114 1142 1591 63 94 44 63 46 61 43 58 71 83</td> <td>$\begin{array}{ccccc} .785 & 135 \\ .563 & 30 \\ .756 & 165 \\ HT 6-3 \\ .500 & 15 \\ HT 6-4 \\ .617 & 329 \\ .700 & 357 \\ .803 & 148 \\ .774 & 248 \\ .707 & 223 \\ .751 & 219 \\ .658 & 147 \\ .718 & 2248 \\ HT 5-10 \\ .670 & 80 \\ .698 & 54 \\ .754 & 44 \\ .741 & 78 \\ .855 & 99 \\ \end{array}$</td> <td>78 58 9 27 87 85 WT-212 0 15 WT-180 45 91 47 110 54 114 19 70 46 125 42 99 52 98 56 74 47 97 408 878 WT-160 48 35 39 21 13 27 38 43 39 69</td> <td>$\begin{array}{cccccccccccccccccccccccccccccccccccc$</td>	312 .433 63 .381 375 .424 C 27 .222 C/F 370 .541 361 .535 368 .522 179 .520 332 .485 293 .457 213 .502 2814 .508 6 154 .487 72 .375 88 .443 114 .430	11 40 0 8 11 48 Howard 0 0 Florida Atlantic 0 1 0 0 0 0 0 0 0 0 0 0 0 0 0 0	.000 .229 	9 16 93 123 4 8 145 235 137 194 134 186 102 127 147 190 140 186 75 114 1142 1591 63 94 44 63 46 61 43 58 71 83	$\begin{array}{ccccc} .785 & 135 \\ .563 & 30 \\ .756 & 165 \\ HT 6-3 \\ .500 & 15 \\ HT 6-4 \\ .617 & 329 \\ .700 & 357 \\ .803 & 148 \\ .774 & 248 \\ .707 & 223 \\ .751 & 219 \\ .658 & 147 \\ .718 & 2248 \\ HT 5-10 \\ .670 & 80 \\ .698 & 54 \\ .754 & 44 \\ .741 & 78 \\ .855 & 99 \\ \end{array}$	78 58 9 27 87 85 WT-212 0 15 WT-180 45 91 47 110 54 114 19 70 46 125 42 99 52 98 56 74 47 97 408 878 WT-160 48 35 39 21 13 27 38 43 39 69	$\begin{array}{cccccccccccccccccccccccccccccccccccc$
1998 22 253 24 Totals 50 1234 159 DENIQUE GRAVES 1997 22 86 6 YOLANDA GRIFFITH 1999 29 979 200 2001 32 1077 192 2003 34 1015 161 2004 34 1031 177 2005 34 462 173 2006 34 854 134 2007 32 738 1031 2006 34 854 134 2007 32 738 1031 1075 728 8258 1430 1430 1430 1430 LADY GROOMS (HARDMON) 1998 30 792 75 1999 2450 27 1999 22 450 27 2000 30 401 39 2001 31 543 49 2002 32 50 78 2003 34 470 </td <td>312 .433 63 .381 375 .424 C .277 277 .222 C/F .368 368 .522 179 .520 332 .485 341 .519 357 .452 293 .457 213 .502 2814 .508 6 .443 14 .430 181 .431 112 .402</td> <td>11 40 0 8 11 48 Howard 0 0 Florida Atlantic 0 1 0 0 0 0 0 0 0 0 0 0 0 0 0 0</td> <td>.000 .229 </td> <td>9 16 93 123 4 8 145 235 137 194 134 186 102 127 147 190 140 186 123 174 140 186 123 174 141 189 185 75 114 1142 1591 63 94 44 63 46 61</td> <td>$\begin{array}{cccccc} 785 & 135 \\ 563 & 30 \\ 756 & 165 \\ HT6-3 \\ 500 & 15 \\ HT6-3 \\ 500 & 15 \\ HT6-3 \\ 500 & 15 \\ 15 \\ 706 & 331 \\ 720 & 357 \\ 803 & 148 \\ 753 & 246 \\ 774 & 248 \\ 753 & 246 \\ 777 & 223 \\ 774 & 248 \\ 753 & 246 \\ 777 & 223 \\ 774 & 248 \\ 775 & 246 \\ 777 & 223 \\ 774 & 248 \\ 177 & 2248 \\ HT-5-10 \\ 670 & 80 \\ 54 \\ 754 & 44 \\ 741 & 78 \\ 855 & 99 \\ 808 & 46 \\ \end{array}$</td> <td>78 58 9 27 87 85 WT—212 0 15 WT—180 45 91 47 10 45 91 47 110 54 114 19 70 46 125 42 99 52 98 56 74 47 97 408 878 WT—160 48 35 39 21 13 27 38 43 39 69 29 27 77</td> <td></td>	312 .433 63 .381 375 .424 C .277 277 .222 C/F .368 368 .522 179 .520 332 .485 341 .519 357 .452 293 .457 213 .502 2814 .508 6 .443 14 .430 181 .431 112 .402	11 40 0 8 11 48 Howard 0 0 Florida Atlantic 0 1 0 0 0 0 0 0 0 0 0 0 0 0 0 0	.000 .229 	9 16 93 123 4 8 145 235 137 194 134 186 102 127 147 190 140 186 123 174 140 186 123 174 141 189 185 75 114 1142 1591 63 94 44 63 46 61	$\begin{array}{cccccc} 785 & 135 \\ 563 & 30 \\ 756 & 165 \\ HT6-3 \\ 500 & 15 \\ HT6-3 \\ 500 & 15 \\ HT6-3 \\ 500 & 15 \\ 15 \\ 706 & 331 \\ 720 & 357 \\ 803 & 148 \\ 753 & 246 \\ 774 & 248 \\ 753 & 246 \\ 777 & 223 \\ 774 & 248 \\ 753 & 246 \\ 777 & 223 \\ 774 & 248 \\ 775 & 246 \\ 777 & 223 \\ 774 & 248 \\ 177 & 2248 \\ HT-5-10 \\ 670 & 80 \\ 54 \\ 754 & 44 \\ 741 & 78 \\ 855 & 99 \\ 808 & 46 \\ \end{array}$	78 58 9 27 87 85 WT—212 0 15 WT—180 45 91 47 10 45 91 47 110 54 114 19 70 46 125 42 99 52 98 56 74 47 97 408 878 WT—160 48 35 39 21 13 27 38 43 39 69 29 27 77	
1998 22 253 24 Totals 50 1234 159 DENIQUE GRAVES 1997 22 86 6 YOLANDA GRIFFITH 1999 29 979 200 2001 32 1077 192 2003 34 1015 161 2004 34 1031 177 2005 34 462 173 2006 34 854 134 2007 32 738 1031 2006 34 854 134 2007 32 738 1031 1075 728 8258 1430 1430 1430 1430 LADY GROOMS (HARDMON) 1998 30 792 75 1999 2450 27 1999 22 450 27 2000 30 401 39 2001 31 543 49 2002 32 50 78 2003 34 470 </td <td>312 .433 63 .381 375 .424 C 27 .222 C/F 370 .541 361 .535 368 .522 179 .520 332 .485 293 .457 213 .502 2814 .508 6 154 .487 72 .375 88 .443 114 .430</td> <td>11 40 0 8 11 48 Howard 0 0 Florida Atlantic 0 1 0 0 0 0 0 0 0 0 0 0 0 2 0 1 0 0 0 0 0 5 Georgia 1 6 2 0 1 0 0 0 1 0 0 0 0 0 1 0 0 0 0</td> <td>.000 .229 </td> <td>9 16 93 123 4 8 145 235 137 194 134 186 102 127 147 190 140 186 123 174 139 185 75 114 1142 1591 63 94 44 63 46 61 43 58 71 83 21 26</td> <td>$\begin{array}{ccccc} 785 & 135 \\ 563 & 30 \\ 756 & 165 \\ HT6-3 \\ 500 & 15 \\ HT6-3 \\ 500 & 15 \\ HT6-3 \\ 500 & 15 \\ 706 & 331 \\ 720 & 357 \\ 803 & 148 \\ 753 & 246 \\ 774 & 248 \\ 753 & 246 \\ 777 & 223 \\ 774 & 248 \\ 753 & 246 \\ 777 & 223 \\ 774 & 248 \\ 753 & 246 \\ 777 & 223 \\ 774 & 248 \\ 775 & 246 \\ 777 & 223 \\ 774 & 248 \\ 775 & 246 \\ 775 & 246 \\ 775 & 44 \\ 741 & 78 \\ 855 & 99 \\ 808 & 46 \\ \end{array}$</td> <td>78 58 9 27 87 85 WT—212 0 15 WT—180 45 91 47 10 45 91 47 110 54 114 19 70 46 125 42 99 52 98 56 74 47 97 408 878 WT—160 48 35 39 21 13 27 38 43 39 69 29 27 77</td> <td></td>	312 .433 63 .381 375 .424 C 27 .222 C/F 370 .541 361 .535 368 .522 179 .520 332 .485 293 .457 213 .502 2814 .508 6 154 .487 72 .375 88 .443 114 .430	11 40 0 8 11 48 Howard 0 0 Florida Atlantic 0 1 0 0 0 0 0 0 0 0 0 0 0 2 0 1 0 0 0 0 0 5 Georgia 1 6 2 0 1 0 0 0 1 0 0 0 0 0 1 0 0 0 0	.000 .229 	9 16 93 123 4 8 145 235 137 194 134 186 102 127 147 190 140 186 123 174 139 185 75 114 1142 1591 63 94 44 63 46 61 43 58 71 83 21 26	$\begin{array}{ccccc} 785 & 135 \\ 563 & 30 \\ 756 & 165 \\ HT6-3 \\ 500 & 15 \\ HT6-3 \\ 500 & 15 \\ HT6-3 \\ 500 & 15 \\ 706 & 331 \\ 720 & 357 \\ 803 & 148 \\ 753 & 246 \\ 774 & 248 \\ 753 & 246 \\ 777 & 223 \\ 774 & 248 \\ 753 & 246 \\ 777 & 223 \\ 774 & 248 \\ 753 & 246 \\ 777 & 223 \\ 774 & 248 \\ 775 & 246 \\ 777 & 223 \\ 774 & 248 \\ 775 & 246 \\ 775 & 246 \\ 775 & 44 \\ 741 & 78 \\ 855 & 99 \\ 808 & 46 \\ \end{array}$	78 58 9 27 87 85 WT—212 0 15 WT—180 45 91 47 10 45 91 47 110 54 114 19 70 46 125 42 99 52 98 56 74 47 97 408 878 WT—160 48 35 39 21 13 27 38 43 39 69 29 27 77	

	ALL-T	IME	ros	TER										
	NAME	P	OSITION	SCHOO										
-	SEASON G MIN	FGM FGA		3M	3A	PCT	FTM	FTA	PCT REB	AST PF	DQ STI	BLK	PTS	AVG
	MIKIKO HAGIWARA 1997 14 174	G 15 47		Japan 9	33	.273	4	6	HT — 5-9 .667 9	WT—160 10 6		ril 27, 197 2 2	70 43	3.1
117	LAURA HAPRER 2008 34 560	F 64 135	/C 5 .474	Maryland O	0	.000	60	103	HT — 6-5 .583 137	WT-190	Born — Ap 0 15	ril 11, 198 5 20	36 188	5.5
	KRISTIN HAYNIE	6		Michigan		157	10	00	HT-5-9	WT-147		ne 17, 19		
	2005 30 434 2006 34 476 2007 34 545 Totals 98 1450	40 117 55 151 48 136 143 40 4	.364 .353	5 9 22 36	32 30 45 107	.156 .300 .489 . 336	19 21 8 48	23 25 10 58	.826 62 .840 67 .800 37 .828 166	43 41 68 50 70 43 181 134	0 33 0 27 0 18 0 78	2 3 6	104 140 126 370	3.5 4.1 3.7 3.8
	KEDRA HOLLAND-CORN 1999 32 1034 2000 32 934 2001 32 874 2002 32 902 Totals 128 3744	I G 123 321 111 253 111 251 111 251 102 299 447 112 4	.383 3 .439 .442 9 .341	44 59 38	167 122 150 157 596	.341 .361 .393 .242 . 332	76 46 41 54 217	108 66 60 72 306	HT-5-8 .704 68 .697 70 .683 75 .750 90 .709 303	WT-132 51 100 81 63 69 62 63 74 264 299	Born — No 2 63 1 43 0 56 1 41 4 203	5 5 5 5	1974 379 312 322 296 1309	11.8 9.8 10.1 9.3 10.2
	TIFFANI JOHNSON 1998 6 32	0 6		Tennesse O	e O	_	2	4	HT-6-4 .500 10	WT-245 0 5	Born — De 0 2	cember 27 ? 0	7, 1975 2	0.3
	PAULINE JORDAN 1998 18 247	F 21 61	/C .344	UNLV O	1	.000	17	28	HT — 6-3 .607 44	WT-205 16 44	Born — Ap 1 14	ril 27, 190 I 12	68 59	3.3
	CRYSTAL KELLY 2008 33 511	F 62 138		Western I O		/ .000	119	140	HT — 6-2 .850 109	WT-190 15 61	Born — Se 0 18	ptember 1 3 5	5, 1986 243	7.4
	KARA LAWSON	G		Tennesse		100	01	10	HT - 5-8	WT-165		bruary 14,		
	2003 34 769 2004 34 827	89 227 103 245			135 134	.400 .381	31 37	40 44	.775 107 .841 77	56 45 68 41	0 15		263 294	7.7 8.6
	2005 24 508	65 148		36	81	.444	26	31	.839 33	37 28	0 13		192	8.0
ACT IN	2006 34 749 2007 34 774	96 242 128 340			123 133	.398 .338	36 74	39 88	.923 65 .841 80	56 37 67 49	0 20		277 375	8.1 11.0
	2008 32 789	139 343	.405	60	139	.432	53	58	.914 82	67 41	0 28	3 2	391	12.2
	Totals 192 4417	620 1545	5 .401	295	745	.396	257	300	.857 444	351 241	0 126	5 30	1792	9.3
	MIAO LIJIE 2005 18 135	G 9 30		China 6	20	.300	7	7	HT — 5-11 1.000 4	WT-153 13 13	Born — Ju 0 5	ne 3, 198 5 1	1 31	1.7
1. 1. 1.	HAMCHÉTOU MAÏGA-BA	A 6	i/F	Old Domi	nion				HT-6-1	WT-160	Born — An	ril 25, 197	78	
	2002 23 197	13 53		0	0	-	14	30	.467 37	9 37	0 15		40	1.7
A 11/1	2003 22 190 2004 34 480	17 52 62 132		0	0	-	8	20 29	.400 37 .552 71	14 27 25 63	0 18		42	1.9
S-11-2	2004 34 400 2005 34 408	62 132 59 131		0	0	-	16 11	35	.552 71 .314 67	25 63 30 69	0 24		140 129	4.1 3.8
III	2006 34 537	75 158		0	1	.000	27	48	.563 73	30 80	1 32		177	5.2
	Totals 147 1812	226 526	5 .430	0	0	.000	76	162	.469 285	108 276	1 118	3 26	528	3.6
NTT/	PAMELA MCGEE 1997 27 691	0 102 222		USC 2	7	.286	79	112	HT — 6-3 .705 120	WT-180 20 113	Born — De 5 27	ecember 1, 7 14	1962 285	10.6
	GIULIANA MENDIOLA 2004 6 39	G 4 8		Washingt 2	on 5	.400	0	0	HT — 5-11 — 5	WT-152 3 2		nuary 8, 1) 0	982 10	1.7
R	JUDY MOSLEY-MCAFEE 1997 12 265	F F 22 48		Hawaii O	0	_	11	11	HT — 6-1 1.000 47	WT-170 10 30		arch 17, 1 3 2	968 55	4.6
5-1-1	ANDREA NAGY	6	i	Florida In	ternatio	nal			HT — 5-7	WT-147	Born — No	ovember 10	6, 1971	
11/	2002 24 409	12 24	.273	3	14	.214	7	16	.438 29	73 51	1 10) 4	34	1.4
	CHELSEA NEWTON	6 14		Rutgers	25	.240	22	36	HT-5-11	WT-150		bruary 17, 1 9		4.4
1 1/	2005 34 715 2007 34 696	60 149 74 197		6 11	25 33	.240	60	30 78	.611 66 .769 62	55 102 46 96	0 24 2 31		148 219	4.4 6.4
S-1-2	2008 26 393	38 95	.400	2	7	.286	39	51	.765 35	28 56	0 30) 1	117	4.5
1000	Totals 94 1804	172 441	.390	19	65	.292	121	165	.733 163	129 254	2 8	5 16	484	5.1

ALL-TIME ROSTER

<mark>NAME</mark> Season g	MIN	FGM	PO: Fga	SITION PCT	SCHOO 3M	IL 3A	PCT	FTM	FTA	PCT	REB	AST	PF	DQ	STL	BLK	PTS	AVG	
TICHA PENICH 1998 30 1999 32	1080 1120	55 71	G 165 222	.333 .320	Old Dom 10 6	43 38	.233 .158	70 87	109 131	.642 .664	-5-11 141 155	224 226	-149 90 87	1	67 67	3 5	18, 1974 190 235	6.3 7.3	
2000 30 2001 23	936 744	68 42	185 124	.368 .339	10 11	50 42	.200	62 49	107 64	.579 .766	89 86	236 172	71 58	1	70 40	6 8	208 144	6.9 6.3	
2002 24 2003 34 2004 33	853 1089 970	60 62 63	159 205 178	.377 .302 .354	8 15 23	32 60 68	.250 .250 .338	75 44 50	103 76 70	.728 .579 .714	102 119 102	192 229 163	49 76 64	0 1 0	64 61 64	1 1 2	203 183 199	8.5 5.4 6.0	
2004 33 2005 34 2006 34	927 846	54 58	170 172 171	.314 .314 .339	23 8 6	41 31	.195 .194	79 61	100 77	.790	97 91	149 116	64 56	0	48 58	6	195 183	5.7 5.4	
2007 32 2008 33	757 846	59 83	188 222	.314 .374	3 8	14 28	.214 .286	60 110	73 136	.822	83 99	144 172	59 80	1	49 67	1	181 284	5.7 8.6	
Totals 339	10,171	675	1991	.339	108	447	.242	747	1046	.714	1164	2023	754	7	655	39	2205	6.5	
NICOLE POWE	988	120	F 317	.379	Stanford 66	159	.415	58	72	HT — .806	124	62	-170 83	Born - O	– June 39	ĺ6	364	10.7	
2006 34 2007 34	886 986	116 147	309 391	.375 .376	55 62	156 163	.353 .380	40 80	49 83	.816 .964	131 191	61 58	82 63	0 0	42 48	15 12	327 436	9.6 12.8	
2008 34 Totals 1 36	904 3764	161 544	437 1 454	.368 . 374	78 261	190 668	.411 . 391	63 241	75 279	.840 . 864	150 596	46 227	78 306	2 2	40 1 69	6 49	463 1 590	13.6 11.7	
FRANTHEA PR 1998 26	ICE 379	43	G 115	.374	lowa 28	78	.359	13	18	HT — .722	- 5-9 44	WT 35	— 178 29	Born - O	— April 1 20	28, 19 2	68 127	4.9	
SCHOLANDA F				Louisian		70	.057	10	10		-5-11		-150		— Janua			1.7	
2006 33 2007 34	502 525	64 69	172 170	.372 .406	25 8	85 32	.294 .250	18 50	22 70	.818 ,714	36 48	17 30	43 55	0 0	29 37	4 10	171 196	5.2 5.8	
2008 29 Totals 96	535 1 558	66 1 99	163 506	.405 . 393	11 44	30 147	.367 . 299	55 123	79 171	.696 . 719	32 116	24 71	53 151	0 0	32 98	6 20	198 565	6.8 5.9	
LAURE SAVAS			G		Washing					HT-			— N/A		— Marcl				
1997 14	157	11	45	.244	4	20	.200	7	9	.778	6	12	14	0	4	1	33	2.4	
OLYMPIA SCO 2005 18)TT (RICH 170	ARDSON) 14	C 39	.359	Stanford O	0	-	10	20	HT — .500	- 6-3 33	WT 5	-191 27	Born - O	– Augus 4	st 5, 1 2	976 38	2.1	
KIM SMITH			F		Utah					HT-			— 155		— May				
2006 31 2007 3	313 6	28 0	84 0	.333	13 0	32 0	.406	5	9 0	.556	39 2	20 0	33	0	9 0	0	74 0	2.4	
2008 21	143	12	47	.255	1	12	.083	8	12	.667	14	5	22	0	7	2	33	1.6	
Totals 45	462	40	131	.305	14	44	.318	13	21	.619	55	25	56	0	16	2	107	2.4	
TANGELA SMI 1998 28	TH 707	113	F 279	.405	lowa 5	14	.357	40	54	HT- .741	-6-4 129	WT 31	-160 78	Born - O	– April 17	1, 197 46	7 271	9.7	
1999 31	632	104	235	.403	1	2	.500	40	72	.653	119	17	72	0	26	38	256	8.3	
2000 32	925	176	371	.474	0	0	-	36	46	.783	178	43	107	1	30	64	388	12.1	
2001 32 2002 32	912 1063	148 184	352 435	.420	0 15	2 42	.000 .357	62 86	85 101	.729	179 188	41 40	106 126	2	34 27	55 46	358 469	11.2 14.7	
2002 32	986	188	427	.440	13	49	.265	41	58	.707	187	52	103	2	43	32	430	12.6	
2004 34	908	165	401	.411	5	29	.172	45	56	.804	138	50	86	0	38	25	380	11.2	
Totals 223	6133	1078	2500	.431	39	138	.283	357	472	.756	1118	274	678	9	215	306	2552	11.4	
KATE STARBIR 1999 24	215	12	G 55	.218	Stanford 2	15	.133	22	27	HT- .815	- 6-2 23	WT 14	- 150 23	Born - O	— July 3 13	30, 19 4	75 48	2.0	
KATY STEDING 2000 29	G 309	36	F 95	.379	Stanford 17	53	.321	2	7	HT — .286	- 6-0 39	WT 14	-160 22	Born - O	— Decei 11	nber 1 10	1, 1967 91	3.1	
REHEMA STEF 1998 8		11	G/F 41	.268	UCLA 2	12	.167	2	4	HT — .500	- 5-10 10	WT 4	-172 8				8, 1969 26	3.3	
SUI FEIFEI 2005 5	24	1	G 6	.167	China 1	1	1.000	4	4	HT — 1.000	- 6-1 1		—162 3		— Janua O		1979 7	1.4	
CHANTEL TRE 1997 28		69	G 196	.352	Auburn 7	37	.189	67	90	HT — .744	-5-6 114	WT 135	-142 80		— Octoł 54		1969 212	7.6	
DANIELLE VIG	LIONE		G		Texas					HT —	- 5-10	WT	-157	Born -	— Marcl	5 10	076		

-	ALL-	TIM	EK	05	TER														
	<mark>NAME</mark> Season g mi	N FGM	POS Fga	SITION PCT	SCHOO 3M	L 3A	PCT	FTM	FTA	PCT	REB	AST	PF	DQ	STL	BLK	PTS	AVG	
	DEMYA WALKER		F		Virginia					HT —	6-3	w	T—168	Born	— Nove	omher 2	28, 1977		
11. 1	2003 34 73	7 111	242	.459	2	15	.133	83	143	.580	149	47	95	0	25	23	307	9.0	
-	2004 34 88		267	.416	0	10	.000	62	103	.602	143	86	109	i	26	13	284	8.4	
	2005 22 59	8 125	234	.534	1	1	1.000	60	93	.645	117	48	66	1	28	13	311	14.1	
	2006 23 43	8 79	181	.436	0	0	_	55	84	.655	92	32	53	1	15	7	213	9.3	
	2007 5 10	15 17	42	.405	0	0	-	10	14	.714	25	6	11	0	3	3	44	8.8	
	2008 7 5	2 5	11	.455	0	0	.000	1	2	.500	6	1	10	0	5	0	11	1.6	
	Totals 125 281	4 448	977	.459	3	26	.115	271	439	.617	532	220	344	3	102	59	1170	9.4	
	BRITTANY WILKINS		F/C		lowa Sta	ite				HT —	6-4	W	T-180	Born	— June	15, 19	783		
	2006 4 1	4 3	Ź	.429	0	0	-	0	0	-	0	1	5	0	0	0	6	1.5	
	ADRIAN WILLIAMS-	STRONG	F/C	USC	HT — 6-9	5				WT-	170	Bo	orn — Febri	Jary 15,	, 1977				
	2007 34 60	9 85	179	.457	0	0	_	41	52	.788	152	28	65	1	22	6	211	6.2	
	2008 34 65	7 86	196	.439	0	0	_	35	57	.614	167	20	73	0	19	8	207	6.1	
	Totals 68 126	6 171	375	.456	0	0	—	76	109	.697	319	48	138	1	41	14	418	6.1	
	KARA WOLTERS		C		Connecti	cut				HT —	6-7	W	T-225	Born	— Augu	ıst 15,	1975		
	2001 31 37	8 63	134	.470	0	0	_	25	31	.806	74	17	55	0	4	25	151	4.9	
	2002 14 7	8 9	28	.321	0	0	_	6	10	.600	23	3	18	0	0	3	24	1.7	
	Totals 45 45	6 72	162	.444	0	0	—	31	41	.756	97	20	73	0	4	28	175	3.8	
	DANA WYNNE		F		Seton Ho	ıll				HT —	6-2	W	T-175	Born	— Febr	uary 2,	1975		
	2001 1	3 0	0	-	0	0	-	2	2	1.000	1	0	2	0	0	1	2	2.0	
	CORISSA YASEN		G/F		Purdue					HT —	6-0	W	T-160	Born	— Augu	ıst 5. 1	973		
	1997 19 18	88 23			0	1	.000	6	12	.500	20	6	17		18	2		2.7	
1																			
T																			
"																			

111

111

111

191

.....

11

.....

100

с.

ALL-TIME UNIFORM NUMBERS & COLLEGES

- 00 Quacy Barnes, La'Keshia Frett
- Olympia Scott (Richardson) 0
- Chelsea Newton
- Nadine Domond, Rehema Stephens, Chantel Tremitiere
- Kristin Haynie, Tiffani Johnson
- Cindy Blodgett, Scholanda Robinson (Dorrell), Pamela McGee
- Ruthie Bolton (Holifield)
- Chantelle Anderson, Erin Buescher (2006), Margo Clark, Judy Mosley-McAfee
- Miao Liiie, Kim Smith
- Hamchétou Maïga-Ba
- Laure Savasta, Sui Feifei, Dana Wynne, A'Quonesia Franklin 10
- 11 Yvette Angel, Erin Buescher (2005), Pauline Jordan, Andrea Nagy, Katy Steding
- 12 Edna Campbell, Charel Allen
- 13 Linda Fröhlich, Giuliana Mendiola, Danielle Vialione
- 14 Nicole Powell
- 15 Molly Goodenbour, Laura Harper
- 20 Stacey Ford, Kara Lawson, Corissa Yasen
- 21 Ticha Penicheiro
- 22 DeMva Walker
- 23 La'Tangela Atkinson
- 24 Stacy Clinesmith, Mikiko Haqiwara
- 25 Kedra Holland-Corn, Franthea Price
- 27 Lady Grooms (Hardmon)
- 30 Bridaette Gordon, Kate Starbird
- 31 Heather Burge (Quella)
- 32 Adia Barnes, Rebekkah Brunson
- 33 Denique Graves, Yolanda Griffith
- 34 Cass Bauer-Bilodeau, Adrian Williams-Strona
- 40 Taiama Abraham, Rhonda Banchero
- 42 Linda Burgess, Crystal Kelly
- 44 **Monique Ambers**
- 50 Tangela Smith
- 51 Latasha Byears, Brittany Wilkins
- 52 Kara Wolters

TIME DOSTED BY U.S. COLLEGE

	ALL-TIME ROSTE	R BY U.S. COLLEGES	Montaria State	Cass Baber-Bilodeau	hung 0 1000	Weined averal Danielle Visitians and averal (featured Casing Varia
	Alabama	Linda Burgess	North Carolina	La'Tangela Atkinson	June 9, 1998	Waived guard Danielle Viglione and guard/forward Corissa Yasen.
	Arizona	Adia Barnes, Margo Clark	Notre Dame	Charel Allen	June 25, 1998	Placed guard Ruthie Bolton Holifield on the injured list (torn anterior cruciate ligament and sprained
	Arizona State	Monique Ambers	Ohio State	Rhonda Banchero		medial collateral and lateral collateral ligament, left knee).
	Auburn	Ruthie Bolton (Holifield), Chantel Tremitiere	Old Dominion	Hamchétou Maïga-Ba, Ticha Penicheiro	June 30, 1998	Added guard/forward Rehema Stephens to roster.
	Connecticut	Kara Wolters	Purdue	Corissa Yasen	July 6, 1998	Acquired forward/center Pauline Jordan from Phoenix for Monarchs center Tiffani Johnson.
					July 24, 1998	Waived quard/forward Rehema Stephens.
	DePaul	Latasha Byears	Rutgers	Chelsea Newton	July 27, 1998	Added guard Nadine Domond to roster.
	Florida Atlantic	Yolanda Griffith	Seton Hall	Dana Wynne		
	Florida International	Andrea Nagy	Stanford	Molly Goodenbour, Nicole Powell,	Sept. 30, 1998	Opted not to renew the contracts of head coach Heidi VanDerveer and assistant coaches Yvette Angel
	George Washington	Tajama Abraham		Olympia Scott (Richardson), Kate Starbird,		and Drew Peterson.
	Georgetown	Rebekkah Brunson		Katy Steding	1000	
	Georgia	Stacy Ford, La'Keshia Frett,	Tennessee	Bridgette Gordon, Tiffani Johnson,	1999:	
		Lady Grooms, Kedra Holland-Corn	1011100000	Kara Lawson	Feb. 9, 1999	Named Sonny Allen as head coach and Maura McHugh and Jim Les as assistant coaches.
	Hawaii	Judy Mosley-McAfee	Texas	Edna Campbell, Danielle Viglione	April 6, 1999	Minnesota selected Monarchs forward Adia Barnes (seventh overall) in the 1999 WNBA Expansion Draft.
	Howard		Texas A&M	A'Quonesia Franklin	May 3, 1999	Waived forward Bridgette Gordon, center Pauline Jordan and guards Nadine Domond and Franthea Price.
		Denique Graves			May 4, 1999	Selected forward/center Yolanda Griffith (second overall), guard Kedra Holland-Corn (14th overall),
	Indiana	Quacy Barnes	UCLA	Rehema Stephens		quard/forward Kate Starbird (26th overall), and forward/center Amy Herriq (38th overall)
	lowa	Nadine Domond, Franthea Price,	UC Santa Barbara	Stacy Clinesmith		in the 1999 WNBA Draft.
		Tangela Smith	UNLV	Linda Fröhlich, Pauline Jordan	4. 11 1000	
	Iowa State	Brittany Wilkins	USC	Pamela McGee, Adrian Williams-Strong	May 11, 1999	Added forward Monique Ambers, guards Molly Goodenbour and DeAngela Minter and guard/forward Kristy
	Louisiana State	Scholanda Robinson (Dorrell)	Utah	Kim Smith		Ryan to roster as training camp invitees.
	Maine	Cindy Blodgett	Vanderbilt	Chantelle Anderson	May 24, 1999	Acquired guard Cindy Blodgett from Cleveland for Monarchs center Quacy Barnes and waived forward
	Maryland	Laura Harper	Virginia	Heather Burge, DeMya Walker		Monique Ambers, guard DeAngela Minter, and guard/forward Kristy Ryan.
	The Masters College	Erin Buescher	Washington	Giluiana Mendiola, Laure Savasta	June 7, 1999	Waived center Amy Herria and placed guard Molly Goodenbour (torn ACL, left knee) on the injured list.
1			U			
4	Michigan State	Kristin Haynie	Western Kentucky	Crystal Kelly		

MONARCHS YEARLY TRANSACTIONS

Named Mary Murphy first head coach/general manager.

Guard Ruthie Bolton-Holifield and forward Bridgette Gordon assigned to Sacramento in the

Selected forward Judy Mosley-McAfee (sixth overall) and guard Mikiko Hagiwara (14th overall)

Selected center/forward Pamela McGee (second overall), center Denique Graves (15th overall), guard

Chantel Tremitiere (18th overall) and center Tajama Abraham (31st overall) in the 1997 WNBA Draft.

Added guard Yvette Angel, forward Latasha Byears and guard Danielle Viglione to developmental roster.

Guard Eliza Sokolowska and forward/quard Corissa Yasen added to roster in final roster allocations.

WNBA franchise awarded to Sacramento.

initial WNBA player allocations.

in WNBA Elite Draft.

Monarchs logo and colors unveiled.

1996-1997: Oct. 30, 1996

Jan. 22, 1997

Feb. 13, 1997

Feb. 27, 1997

April 14, 1997

April 8, 1997

May 22, 1997

May 27, 1997

June 19, 1997

July 15, 1997

July 18, 1997

July 20, 1997

July 27, 1997

July 28, 1997

July 31, 1997

Aug. 6, 1997

Aug. 11, 1997

Sept. 16, 1997

Feb. 18, 1998

April 9, 1998

April 29, 1998

May 5, 1998

May 8, 1998

May 11, 1998

May 25, 1998

June 1, 1998

1998:

THE R

11.1

III

I.C.L

THE

1000

110

1111

.

Case Rayor Dilada

Waived auard Eliza Sokolowska and elevated forward Latasha Byears to the active roster. Placed quard Ruthie Bolton-Holifield on the injured list (mild left knee strain) and elevated quard Yvette Angel to the active roster. Waived guard/forward Corissa Yasen and activated guard Laure Savasta. Waived Forward Judy Mosley-McAfee, activated forward Margo Clark, and added guard/forward Corissa Yasen to the developmental roster. Waived guard Yvette Angel and activated Ruthie Bolton-Holifield Relieved General Manager and Head Coach Mary Murphy of her duties and named Jerry Reynolds as general manager, Heidi VanDerveer as head coach, and Yvette Angel as assistant coach. Traded quard Mikiko Hagiwara to Phoenix for future considerations and elevated quard Danielle Viglione to the active roster. Waived forward Margo Clark and elevated guard/forward Corissa Yasen to the active roster. Added forward Margo Clark to the developmental roster. Re-signed Jerry Reynolds as general manager, Heidi VanDerveer as head coach, and Yvette Angel as assistant coach. Detroit selected Monarchs center Tajama Abraham (third overall) in the 1998 WNBA Expansion Draft. Acquired forward Linda Burgess from Los Angeles for center Pamela McGee. Selected quard Ticha Penicheiro (second overall), forward Tangela Smith (12th overall), center Quacy Barnes (22nd overall), and forward Adia Barnes (32nd overall) in the 1998 WNBA Draft. Acquired guard Lady Hardmon from Utah for Monarchs guard Chantel Tremitiere. Added guard Tine Freil, center Tiffani Johnson, guard Franthea Price and center Sharon Stewart to roster as training camp invitees. Named Drew Peterson assistant coach. Waived centers Denique Graves and Sharon Stewart Waived forward Margo Clark and guard Tine Freil. nft ρ

MONARCHS YEARLY TRANSACTIONS

2000:		
April 12, 2000	Signed head coach Sonny Allen and assistant coach Maura McHugh to contract extensions; Named Steve	
April 25, 2000	Shuman as assistant coach/video coordinator. Selected forward Katy Steding (14th overall), guard Stacy Clinesmith (30th overall), center Rhonda Banchero	
April 25, 2000	(46th overall) and forward Jess Zinobile (62nd overall) in the 2000 WNBA Draft.	
May 1, 2000	Added guard Tara Williams to roster as a training camp invitee.	
May 15, 2000	Waived guard Tara Williams.	
May 23, 2000	Waived center Heather Quella and forward Jess Zinobile.	
May 28, 2000	Placed forward/center Linda Burgess on injured list (right knee surgery).	
July 10, 2000	Activated forward/center Linda Burgess and waived forward Rhonda Banchero.	
Oct. 11, 2000	Acquired forward La'Keshia Frett from Los Angeles for forward Latasha Byears.	
2001:		
April 11, 2001	Acquired center Kara Wolters from Indiana in exchange for the Monarchs 2001 first round	
	(14th overall) draft pick.	
April 20, 2001	Selected center Jackie Moore (30th overall), forward Maren Walseth (46th overall) and guard Katie Smrcka-	
	Duffy (62nd overall) in the 2001 WNBA Draft.	
April 24, 2001	Acquired guard Edna Campbell and a 2002 fourth round draft pick from Seattle for Monarchs forward Katy	
A: 20, 2001	Steding and a 2002 second round draft pick.	
April 30, 2001	Added Monique Ambers, Ryneldi Becenti, Maxann Resse, Felisha Wright and Dana Wynne to the training camp roster.	
May 9, 2001	Naining Camp Toster. Waived Maxann Resse, Katie Smrcka-Duffy and Felisha Wright.	
May 11, 2001	Waived forward Linda Burgess.	
May 24, 2001	Waived Ryneldi Bencenti, Jackie Moore and Dana Wynne.	
May 27, 2001	Placed guard Ticha Penicheiro on the injured list and forward/center Yolanda Griffith on the suspended list.	
May 31, 2001	Placed Forward Monique Ambers on the injured list and activated forward/center Yolanda Griffith.	
June 6, 2001	Waived forward Monique Ambers.	
June 15, 2001	Activated guard Ticha Penicheiro and waived forward Maren Walseth.	
June 21, 2001	Named Michele Cherry as Monarchs assistant coach.	
June 25, 2001	Sonny Allen announces his resignation as head coach.	
	Monarchs promote assistant coach Maura McHugh to head coach.	
Aug. 9, 2001	Placed guard Stacy Clinesmith on the injured list and added forward Dana Wynne the roster.	
2002:		
0	Selected forward/guard Hamchétou Maïga (12th overall), guard Alayne Ingram (44th overall), center	
2002: April 19, 2002	Selected forward/guard Hamchétou Maïga (12th overall), guard Alayne Ingram (44th overall), center Jermisha Dosty (51st overall) and forward Elizabeth Pickney (60th overall) in the 2002 WNBA draft.	
2002: April 19, 2002 April 22, 2002	Selected forward/guard Hamchétou Maïga (12th overall), guard Alayne Ingram (44th overall), center Jermisha Dosty (51st overall) and forward Elizabeth Pickney (60th overall) in the 2002 WNBA draft. Acquired guard Andrea Nagy from New York in exchange for the Monarchs 2003 second round draft pick.	
2002: April 19, 2002 April 22, 2002 April 25, 2002	Selected forward/guard Hamchétou Maïga (12th overall), guard Alayne Ingram (44th overall), center Jermisha Dosty (51st overall) and forward Elizabeth Pickney (60th overall) in the 2002 WNBA draft. Acquired guard Andrea Nagy from New York in exchange for the Monarchs 2003 second round draft pick. Monique Ambers hired as assistant coach.	
2002: April 19, 2002 April 22, 2002	Selected forward/guard Hamchétou Maïga (12th overall), guard Alayne Ingram (44th overall), center Jermisha Dosty (51st overall) and forward Elizabeth Pickney (60th overall) in the 2002 WNBA draft. Acquired guard Andrea Nagy from New York in exchange for the Monarchs 2003 second round draft pick. Monique Ambers hired as assistant coach. Waived guard Alayne Ingram, center Jermisha Dosty, forward Elizabeth Pickney, center Kristi Rose and	
2002: April 19, 2002 April 22, 2002 April 25, 2002 May 6, 2002	Selected forward/guard Hamchétou Maïga (12th overall), guard Alayne Ingram (44th overall), center Jermisha Dosty (51st overall) and forward Elizabeth Pickney (60th overall) in the 2002 WNBA draft. Acquired guard Andrea Nagy from New York in exchange for the Monarchs 2003 second round draft pick. Monique Ambers hired as assistant coach. Waïved guard Alayne Ingram, center Jermisha Dosty, forward Elizabeth Pickney, center Kristi Rose and forward/center Darla Simpson.	
2002: April 19, 2002 April 22, 2002 April 25, 2002 May 6, 2002 May 7, 2002	Selected forward/guard Hamchétou Maïga (12th overall), guard Alayne Ingram (44th overall), center Jermisha Dosty (51st overall) and forward Elizabeth Pickney (60th overall) in the 2002 WNBA draft. Acquired guard Andrea Nagy from New York in exchange for the Monarchs 2003 second round draft pick. Monique Ambers hired as assistant coach. Waived guard Alayne Ingram, center Jermisha Dosty, forward Elizabeth Pickney, center Kristi Rose and forward/center Darla Simpson. Acquired center Cass Bauer-Bilodeau from Washington in exchange for the Monarchs 2003 third round draft pick.	
2002: April 19, 2002 April 22, 2002 April 25, 2002 May 6, 2002	Selected forward/guard Hamchétou Maïga (12th overall), guard Alayne Ingram (44th overall), center Jermisha Dosty (51st overall) and forward Elizabeth Pickney (60th overall) in the 2002 WNBA draft. Acquired guard Andrea Nagy from New York in exchange for the Monarchs 2003 second round draft pick. Monique Ambers hired as assistant coach. Waived guard Alayne Ingram, center Jermisha Dosty, forward Elizabeth Pickney, center Kristi Rose and forward/center Darla Simpson. Acquired center Cass Bauer-Bilodeau from Washington in exchange for the Monarchs 2003 third round draft pick. Traded Monarchs guard Stacy Clinesmith to Detroit in exchange for the Shocks's 2003 fourth round draft pick,	
2002: April 19, 2002 April 22, 2002 April 25, 2002 May 6, 2002 May 7, 2002	Selected forward/guard Hamchétou Maïga (12th overall), guard Alayne Ingram (44th overall), center Jermisha Dosty (51st overall) and forward Elizabeth Pickney (60th overall) in the 2002 WNBA draft. Acquired guard Andrea Nagy from New York in exchange for the Monarchs 2003 second round draft pick. Monique Ambers hired as assistant coach. Waived guard Alayne Ingram, center Jermisha Dosty, forward Elizabeth Pickney, center Kristi Rose and forward/center Darla Simpson. Acquired center Cass Bauer-Bilodeau from Washington in exchange for the Monarchs 2003 third round draft pick. Traded Monarchs guard Stacy Clinesmith to Detroit in exchange for the Shocks's 2003 fourth round draft pick, originally acquired from Phoenix (Claudia Maria das Neves, 5/3/02).	
2002: April 19, 2002 April 22, 2002 April 25, 2002 May 6, 2002 May 7, 2002 May 10, 2002	Selected forward/guard Hamchétou Maïga (12th overall), guard Alayne Ingram (44th overall), center Jermisha Dosty (51st overall) and forward Elizabeth Pickney (60th overall) in the 2002 WNBA draft. Acquired guard Andrea Nagy from New York in exchange for the Monarchs 2003 second round draft pick. Monique Ambers hired as assistant coach. Waived guard Alayne Ingram, center Jermisha Dosty, forward Elizabeth Pickney, center Kristi Rose and forward/center Darla Simpson. Acquired center Cass Bauer-Bilodeau from Washington in exchange for the Monarchs 2003 third round draft pick. Traded Monarchs guard Stacy Clinesmith to Detroit in exchange for the Shocks's 2003 fourth round draft pick,	
2002: April 19, 2002 April 22, 2002 April 25, 2002 May 6, 2002 May 7, 2002 May 10, 2002 May 14, 2002	Selected forward/guard Hamchétou Maïga (12th overall), guard Alayne Ingram (44th overall), center Jermisha Dosty (51st overall) and forward Elizabeth Pickney (60th overall) in the 2002 WNBA draft. Acquired guard Andrea Nagy from New York in exchange for the Monarchs 2003 second round draft pick. Monique Ambers hired as assistant coach. Waived guard Alayne Ingram, center Jermisha Dosty, forward Elizabeth Pickney, center Kristi Rose and forward/center Darla Simpson. Acquired center Cass Bauer-Bilodeau from Washington in exchange for the Monarchs 2003 third round draft pick. Traded Monarchs guard Stacy Clinesmith to Detroit in exchange for the Shocks's 2003 fourth round draft pick, originally acquired from Phoenix (Claudia Maria das Neves, 5/3/02). Waived guard Cindy Blodgett and guard Beverly Williams. Waived guard Maxann Rese, forward Stacey Ford and forward Dana Wynne. Placed guard Edna Campbell on the injured list (breast cancer).	
2002: April 19, 2002 April 22, 2002 April 25, 2002 May 6, 2002 May 7, 2002 May 10, 2002 May 14, 2002	 Selected forward/guard Hamchétou Maïga (12th overall), guard Alayne Ingram (44th overall), center Jermisha Dosty (51st overall) and forward Elizabeth Pickney (60th overall) in the 2002 WNBA draft. Acquired guard Andrea Nagy from New York in exchange for the Monarchs 2003 second round draft pick. Monique Ambers hired as assistant coach. Waived guard Alayne Ingram, center Jermisha Dosty, forward Elizabeth Pickney, center Kristi Rose and forward/center Darla Simpson. Acquired center Cass Bauer-Bilodeau from Washington in exchange for the Monarchs 2003 third round draft pick. Traded Monarchs guard Stacy Clinesmith to Detroit in exchange for the Shocks's 2003 fourth round draft pick, originally acquired from Phoenix (Claudia Maria das Neves, 5/3/02). Waived guard Clindy Blodgett and guard Beverly Williams. Waived guard Clandy Blodgell on the injured Bist (cervical disc bulge) and activated forward 	
2002: April 19, 2002 April 22, 2002 April 25, 2002 May 6, 2002 May 7, 2002 May 10, 2002 May 14, 2002 May 14, 2002 May 24, 2002 June 5, 2002	Selected forward/guard Hamchétou Maïga (12th overall), guard Alayne Ingram (44th overall), center Jermisha Dosty (51st overall) and forward Elizabeth Pickney (60th overall) in the 2002 WNBA draft. Acquired guard Andree Nagy from New York in exchange for the Monarchs 2003 second round draft pick. Monique Ambers hired as assistant coach. Waived guard Alayne Ingram, center Jermisha Dosty, forward Elizabeth Pickney, center Kristi Rose and forward/center Darla Simpson. Acquired center Cass Bauer-Bilodeau from Washington in exchange for the Monarchs 2003 third round draft pick. Traded Monarchs guard Stacy Clinesmith to Detroit in exchange for the Shocks's 2003 fourth round draft pick, originally acquired from Phoenix (Claudia Maria das Neves, 5/3/02). Waived guard Cindy Blodgett and guard Beverly Williams. Waived guard Maxann Reese, forward Stacey Ford and forward Dana Wynne. Placed guard Edna Campbell on the injured list (creast cancer). Placed forward Yolanda Griffith on injured list (crevical disc bulge) and activated forward Monique Ambers.	
2002: April 19, 2002 April 22, 2002 April 25, 2002 May 6, 2002 May 7, 2002 May 10, 2002 May 14, 2002 May 14, 2002 May 24, 2002 June 5, 2002 June 12, 2002	Selected forward/guard Hamchétou Maïga (12th overall), guard Alayne Ingram (44th overall), center Jermisha Dosty (51st overall) and forward Elizabeth Pickney (60th overall) in the 2002 WNBA draft. Acquired guard Andree Nagy from New York in exchange for the Monarchs 2003 second round draft pick. Monique Ambers hired as assistant coach. Waived guard Alayne Ingram, center Jermisha Dosty, forward Elizabeth Pickney, center Kristi Rose and forward/center Data Simpson. Acquired center Cass Bauer-Bilodeau from Washington in exchange for the Monarchs 2003 third round draft pick. Traded Monarchs guard Stacy Clinesmith to Detroit in exchange for the Shocks's 2003 fourth round draft pick, originally acquired from Phoenix (Claudia Maria das Neves, 5/3/02). Waived guard Cindy Blodgett and guard Beverly Williams. Waived guard Maxann Reese, forward Stacey Ford and forward Dana Wynne. Placed goard Campbell on the injured list (crevical disc bulge) and activated forward Monique Ambers. Acquired forward Stacey Ford as a free agent and waived forward Monique Ambers.	
2002: April 19, 2002 April 22, 2002 April 25, 2002 May 6, 2002 May 7, 2002 May 10, 2002 May 14, 2002 May 14, 2002 May 24, 2002 June 5, 2002 June 5, 2002 June 12, 2002 July 11, 2002	 Selected forward/guard Hamchétou Maïga (12th overall), guard Alayne Ingram (44th overall), center Jermisha Dosty (51st overall) and forward Elizabeth Pickney (60th overall) in the 2002 WNBA draft. Acquired guard Andree Nagy from New York in exchange for the Monarchs 2003 second round draft pick. Monique Ambers hired as assistant coach. Waived guard Alayne Ingram, center Jermisha Dosty, forward Elizabeth Pickney, center Kristi Rose and forward/center Darla Simpson. Acquired center Cass Bauer-Bilodeau from Washington in exchange for the Monarchs 2003 third round draft pick. Traded Monarchs guard Stocy Clinesmith to Detroit in exchange for the Shocks's 2003 fourth round draft pick, originally acquired from Phoenix (Claudia Maria das Neves, 5/3/02). Waived guard Edna Campbell on the injured list (breast cancer). Placed goard Edna Campbell on the injured list (cervical disc bulge) and activated forward Monique Ambers. Acquired forward Stacey Ford as a free agent and waived forward Monique Ambers. Acquired forward Yolanda Griffith and waived forward Stacey Ford. 	
2002: April 19, 2002 April 22, 2002 April 25, 2002 May 6, 2002 May 7, 2002 May 10, 2002 May 14, 2002 May 24, 2002 June 5, 2002 June 12, 2002 July 11, 2002 Aug. 12, 2002	Selected forward/guard Hamchétou Maïga (12th overall), guard Alayne Ingram (44th overall), center Jermisha Dosty (51st overall) and forward Elizabeth Pickney (60th overall) in the 2002 WNBA draft. Acquired guard Andree Nagy from New York in exchange for the Monarchs 2003 second round draft pick. Monique Ambers hired as assistant coach. Waived guard Alayne Ingram, center Jermisha Dosty, forward Elizabeth Pickney, center Kristi Rose and forward/center Data Simpson. Acquired center Cass Bauer-Bilodeau from Washington in exchange for the Monarchs 2003 third round draft pick. Traded Monarchs guard Stacy Clinesmith to Detroit in exchange for the Shocks's 2003 fourth round draft pick, originally acquired from Phoenix (Claudia Maria das Neves, 5/3/02). Waived guard Cindy Blodgett and guard Beverly Williams. Waived guard Maxann Reese, forward Stacey Ford and forward Dana Wynne. Placed goard Campbell on the injured list (crevical disc bulge) and activated forward Monique Ambers. Acquired forward Stacey Ford as a free agent and waived forward Monique Ambers.	
2002: April 19, 2002 April 22, 2002 April 25, 2002 May 6, 2002 May 7, 2002 May 10, 2002 May 14, 2002 May 14, 2002 May 14, 2002 June 5, 2002 June 5, 2002 June 12, 2002 July 11, 2002 Aug. 12, 2002 2003:	 Selected forward/guard Hamchétou Maïga (12th overall), guard Alayne Ingram (44th overall), center Jermisha Dosty (51st overall) and forward Elizabeth Pickney (60th overall) in the 2002 WNBA draft. Acquired guard Andree Nagy from New York in exchange for the Monarchs 2003 second round draft pick. Monique Ambers hired as assistant coach. Waived guard Alayne Ingram, center Jermisha Dosty, forward Elizabeth Pickney, center Kristi Rose and forward/center Darla Simpson. Acquired center Cass Bauer-Bilodeau from Washington in exchange for the Monarchs 2003 third round draft pick. Traded Monarchs guard Stacy Clinesmith to Detroit in exchange for the Shocks's 2003 fourth round draft pick, originally acquired from Phoenix (Claudia Maria das Neves, 5/3/02). Waived guard Chay Bodgett and guard Beverly Williams. Waived guard Adana Reese, forward Stacey Ford and forward Dana Wynne. Placed forward Yolanda Griffith on injured list (cervical disc bulge) and activated forward Monarch Stacey Ford as a free agent and waived forward Monique Ambers. Activated forward Stacey Ford as a free agent and waived forward Monique Ambers. Activated forward Yolanda Griffith and waived forward Stacey Ford. Placed center Kara Wolters on injured list (plantar fasciitis, left foot) and activated guard Edna Campbell. 	
2002: April 19, 2002 April 22, 2002 April 25, 2002 May 6, 2002 May 7, 2002 May 10, 2002 May 14, 2002 May 14, 2002 May 14, 2002 June 5, 2002 June 5, 2002 June 12, 2002 July 11, 2002 Aug. 12, 2002 2003: April 24, 2003	 Selected forward/guard Hamchétou Maïga (12th overall), guard Alayne Ingram (44th overall), center Jermisha Dosty (51st overall) and forward Elizabeth Pickney (60th overall) in the 2002 WNBA draft. Acquired guard Andree Nagy from New York in exchange for the Monarchs 2003 second round draft pick. Monique Ambers hired as assistant coach. Waived guard Alayne Ingram, center Jermisha Dosty, forward Elizabeth Pickney, center Kristi Rose and forward/center Data Simpson. Acquired center Cass Bauer-Bilodeau from Washington in exchange for the Monarchs 2003 third round draft pick. Traded Monarchs guard Stocy Clinesmith to Detroit in exchange for the Shocks's 2003 third round draft pick, originally acquired from Phoenix (Claudia Maria das Neves, 5/3/02). Waived guard Cindy Blodgett and guard Beverly Williams. Waived guard Andana Reese, forward Stacey Ford and forward Dana Wynne. Placed gourd Ghanda Griffith on injured list (cervical disc bulge) and activated forward Monique Ambers. Activated forward Stacey Ford as a free agent and waived forward Monique Ambers. Activated forward Yolanda Griffith and waived forward Stacey Ford. Placed center Kara Wolters on injured list (plantar fasciitis, left foot) and activated guard Edna Campbell. Selected forward DeMya Walker (fifth overall) in the 2003 WNBA Dispersal Draft. 	
2002: April 19, 2002 April 22, 2002 April 25, 2002 May 6, 2002 May 7, 2002 May 10, 2002 May 10, 2002 May 14, 2002 May 24, 2002 June 5, 2002 June 5, 2002 June 12, 2002 2003: April 24, 2003 April 25, 2003	 Selected forward/guard Hamchétou Maïga (12th overall), guard Alayne Ingram (44th overall), center Jermisha Dosty (51st overall) and forward Elizabeth Pickney (60th overall) in the 2002 WNBA draft. Acquired guard Andrea Nagy from New York in exchange for the Monarchs 2003 second round draft pick. Monique Ambers hired as assistant coach. Waived guard Alayne Ingram, center Jermisha Dosty, forward Elizabeth Pickney, center Kristi Rose and forward/center Darla Simpson. Acquired center Cass Baue-Bilodeau from Washington in exchange for the Monarchs 2003 third round draft pick. Traded Monarchs guard Stocy Clinesmith to Detroit in exchange for the Shocks's 2003 third round draft pick, originally acquired from Phoenix (Claudia Maria das Neves, 5/3/02). Waived guard Cindy Blodgett and guard Beverly Williams. Waived guard Guard Bodgett and guard Beverly Williams. Maived guard Alana Reese, forward Stacey Ford and forward Dana Wynne. Placed guard Glona Gariffith on injured list (creast cancer). Placed forward Yolanda Griffith and waived forward Stacey Ford. Placed center Kara Wolters on injured list (plantar fasciitis, left foot) and activated guard Edna Campbell. Selected forward DeMya Walker (fifth overall) in the 2003 WNBA Dispersal Draft. Selected center Chantelle Anderson (second overall) in the 2003 WNBA Draft. 	
2002: April 19, 2002 April 22, 2002 April 25, 2002 May 6, 2002 May 7, 2002 May 10, 2002 May 14, 2002 May 14, 2002 May 14, 2002 June 5, 2002 June 5, 2002 June 12, 2002 July 11, 2002 Aug. 12, 2002 2003: April 24, 2003	 Selected forward/guard Hamchétou Maïga (12th overall), guard Alayne Ingram (44th overall), center Jermisha Dosty (51st overall) and forward Elizabeth Pickney (60th overall) in the 2002 WNBA draft. Acquired guard Andrea Nagy from New York in exchange for the Monarchs 2003 second round draft pick. Monique Ambers hired as assistant coach. Waived guard Alayne Ingram, center Jermisha Dosty, forward Elizabeth Pickney, center Kristi Rose and forward/center Darla Simpson. Acquired center Cass Bauer-Bilodeau from Washington in exchange for the Monarchs 2003 third round draft pick. Traded Monarchs guard Stacy Clinesmith to Detroit in exchange for the Shocks's 2003 third round draft pick, originally acquired from Phoenix (Claudia Maria das Neves, 5/3/02). Waived guard Cindy Blodgett and guard Beverly Williams. Waived guard Kanan Reese, forward Stacey Ford and forward Dana Wynne. Placed guard Edna Campbell on the injured list (cervical disc bulge) and activated forward Monique Ambers. Activited forward Stacey Ford as a free agent and waived forward Monique Ambers. Activited forward Volanda Griffith and waived forward Stacey Ford. Placed center Kara Wolters on injured list (plantar fasciitis, left foot) and activated guard Edna Campbell. Selected forward DeMya Walker (fifth overall) in the 2003 WNBA Dispersal Draft. Selected center Chantelle Anderson (second overall) in the 2003 WNBA Disft. Traded Monarchs guard Kedra Holland-Carn and a 2004 second round draft pick to Detroit in exchange for 	
2002: April 19, 2002 April 22, 2002 April 25, 2002 May 6, 2002 May 7, 2002 May 10, 2002 May 14, 2002 May 14, 2002 June 5, 2002 June 12, 2002 June 12, 2002 July 11, 2002 Aug. 12, 2002 2003: April 24, 2003 April 29, 2003	 Selected forward/guard Hamchétou Maïga (12th overall), guard Alayne Ingram (44th overall), center Jermisha Dosty (51st overall) and forward Elizabeth Pickney (60th overall) in the 2002 WNBA draft. Acquired guard Andrea Nagy from New York in exchange for the Monarchs 2003 second round draft pick. Monique Ambers hired as assistant coach. Waived guard Alayne Ingram, center Jermisha Dosty, forward Elizabeth Pickney, center Kristi Rose and forward/center Darlo Simpson. Acquired center Cass Bauer-Bildeau from Washington in exchange for the Monarchs 2003 third round draft pick. Traded Monarchs guard Stacy Clinesmith to Detroit in exchange for the Monarchs 2003 third round draft pick. Traded Monarchs guard Stacy Clinesmith to Detroit in exchange for the Shocks's 2003 fourth round draft pick, originally acquired from Phoenix (Claudia Maria das Neves, 5/3/02). Waived guard Cindy Blodgett and guard Beverly Williams. Waived guard Gampbell on the injured list (breast cancer). Placed gorward Yolanda Griffith on injured list (cervical disc bulge) and activated forward Monique Ambers. Activated forward Stacey Ford as a free agent and waived forward Monique Ambers. Activated forward Volanda Griffith and waived forward Stacey Ford. Placed center Kara Wolters on injured list (plantar fasciitis, left foot) and activated guard Edna Campbell. Selected forward DeMya Walker (fifth overall) in the 2003 WNBA Dispersal Draft. Selected forward DeMya Walker (fifth overall) in the 2003 WNBA Dispersal Draft. Selected forward DeMya Walker (forth overall) in the 2003 WNBA Draft. Traded Monarchs guard Kedra Holland-Corn and a 2004 second round draft pick to Detroit in exchange for guard Kara Lawson. 	
2002: April 19, 2002 April 22, 2002 April 25, 2002 May 6, 2002 May 7, 2002 May 10, 2002 May 10, 2002 May 14, 2002 May 24, 2002 June 5, 2002 June 12, 2002 June 12, 2002 2003: April 24, 2003 April 29, 2003	 Selected forward/guard Hamchétou Maïga (12th overall), guard Alayne Ingram (44th overall), center Jermisha Dosty (51st overall) and forward Elizabeth Pickney (60th overall) in the 2002 WNBA draft. Acquired guard Andrea Nagy from New York in exchange for the Monarchs 2003 second round draft pick. Monique Ambers hired as assistant coach. Waived guard Alayne Ingram, center Jermisha Dosty, forward Elizabeth Pickney, center Kristi Rose and forward/center Darla Simpson. Acquired center Cass Bauer-Bildeau from Washington in exchange for the Monarchs 2003 third round draft pick. Traded Monarchs guard Stacy Clinesmith to Detroit in exchange for the Shocks's 2003 fourth round draft pick, originally acquired from Phoenix (Claudia Maria das Neves, 5/3/02). Waived guard Cindy Blodgett and guard Beverly Williams. Waived guard Alayna Rese, forward Stacey Ford and forward Dana Wynne. Placed guard Edna Campbell on the injured list (cervical disc bulge) and activated forward Monique Ambers. Activated forward Yolanda Griffith on injured list (cervical disc bulge) and activated forward Edna Campbell. Selected forward Polenky Walker (fifth overall) in the 2003 WNBA Dispersal Draft. Selected forward DeMya Walker (fifth overall) in the 2003 WNBA Dispersal Draft. Selected forward DeMya Walker (fifth overall) in the 2003 WNBA Dispersal Draft. Selected center Chantelle Anderson (second overall) in the 2003 WNBA Draft. Traded Monarchs guard Kedra Holland-Corn and a 2004 second round draft pick to Detroit in exchange for guard Kena Holland-Corn and a 2004 second round draft pick to Detroit in exchange for guard Kana Lawso. Waived forward Gretchen Becker. 	
2002: April 19, 2002 April 22, 2002 April 25, 2002 May 6, 2002 May 7, 2002 May 10, 2002 May 14, 2002 May 14, 2002 June 5, 2002 June 12, 2002 June 12, 2002 July 11, 2002 Aug. 12, 2002 2003: April 24, 2003 April 29, 2003	 Selected forward/guard Hamchétou Maïga (12th overall), guard Alayne Ingram (44th overall), center Jermisha Dosty (51st overall) and forward Elizabeth Pickney (60th overall) in the 2002 WNBA draft. Acquired guard Andrea Nagy from New York in exchange for the Monarchs 2003 second round draft pick. Monique Ambers hired as assistant coach. Waived guard Alayne Ingram, center Jermisha Dosty, forward Elizabeth Pickney, center Kristi Rose and forward/center Darlo Simpson. Acquired center Cass Bauer-Bildeau from Washington in exchange for the Monarchs 2003 third round draft pick. Traded Monarchs guard Stacy Clinesmith to Detroit in exchange for the Monarchs 2003 third round draft pick. Traded Monarchs guard Stacy Clinesmith to Detroit in exchange for the Shocks's 2003 fourth round draft pick, originally acquired from Phoenix (Claudia Maria das Neves, 5/3/02). Waived guard Cindy Blodgett and guard Beverly Williams. Waived guard Gampbell on the injured list (breast cancer). Placed gorward Yolanda Griffith on injured list (cervical disc bulge) and activated forward Monique Ambers. Activated forward Stacey Ford as a free agent and waived forward Monique Ambers. Activated forward Volanda Griffith and waived forward Stacey Ford. Placed center Kara Wolters on injured list (plantar fasciitis, left foot) and activated guard Edna Campbell. Selected forward DeMya Walker (fifth overall) in the 2003 WNBA Dispersal Draft. Selected forward DeMya Walker (fifth overall) in the 2003 WNBA Dispersal Draft. Selected forward DeMya Walker (forth overall) in the 2003 WNBA Draft. Traded Monarchs guard Kedra Holland-Corn and a 2004 second round draft pick to Detroit in exchange for guard Kara Lawson. 	
2002: April 19, 2002 April 22, 2002 April 25, 2002 May 6, 2002 May 7, 2002 May 10, 2002 May 10, 2002 May 14, 2002 May 24, 2002 June 5, 2002 June 12, 2002 June 12, 2002 Aug. 12, 2003 April 24, 2003 April 29, 2003 May 2, 2003 May 7, 2003	 Selected forward/guard Hamchétou Maïga (12th overall), guard Alayne Ingram (44th overall), center Jermisha Dosty (51st overall) and forward Elizabeth Pickney (60th overall) in the 2002 WNBA draft. Acquired guard Andrea Nagy from New York in exchange for the Monarchs 2003 second round draft pick. Monique Ambers hired as assistant coach. Waived guard Alayne Ingram, center Jermisha Dosty, forward Elizabeth Pickney, center Kristi Rose and forward/center Darla Simpson. Acquired center Cass Bauer-Bildodeu from Washington in exchange for the Monarchs 2003 third round draft pick. Traded Monarchs guard Stacy Clinesmith to Detroit in exchange for the Shocks's 2003 fourth round draft pick, originally acquired from Phoenix (Claudia Maria das Neves, 5/3/02). Waived guard Cindy Blodgett and guard Beverly Williams. Waived guard Gana Rese, forward Stacey Ford and forward Dana Wynne. Placed guard Edna Campbell on the injured list (cervical disc bulge) and activated forward Monique Ambers. Activated forward Yolanda Griffith on injured list (cervical disc bulge) and activated forward Edna Campbell. Selected forward DeMya Walker (fifth overall) in the 2003 WNBA Dispersal Draft. Selected forward DeMya Walker (fifth overall) in the 2003 WNBA Dispersal Draft. Selected forward Budrek Holland-Corn and a 2004 second round draft pick to Detroit in exchange for guard Kara Lawson. Waived forward Gretchen Becker. Waived forward Gretchen Becker. 	
2002: April 19, 2002 April 22, 2002 April 25, 2002 May 6, 2002 May 7, 2002 May 10, 2002 May 10, 2002 May 14, 2002 May 24, 2002 June 12, 2002 June 12, 2002 June 12, 2002 June 12, 2003 April 24, 2003 April 29, 2003 May 7, 2003 May 7, 2003 May 16, 2003	 Selected forward/guard Hamchétou Maïga (12th overall), guard Alayne Ingram (44th overall), center Jermisha Dosty (51st overall) and forward Elizabeth Pickney (60th overall) in the 2002 WNBA draft. Acquired guard Andree Nagy from New York in exchange for the Monarchs 2003 second round draft pick. Monique Ambers hired as assistant coach. Waived guard Alayne Ingram, center Jermisha Dosty, forward Elizabeth Pickney, center Kristi Rose and forward/center Darla Simpson. Acquired center Cass Bauer-Bildodeu from Washington in exchange for the Monarchs 2003 third round draft pick. Traded Monarchs guard Stacy Clinesmith to Detroit in exchange for the Shocks's 2003 fourth round draft pick, originally acquired from Phoenix (Claudia Maria das Neves, 5/3/02). Waived guard Cindy Blodgett and guard Beverly Williams. Waived guard Edna Campbell on the injured list (breast cancer). Placed forward Yolanda Griffith on injured list (cervical disc bulge) and activated forward Monique Ambers. Activated forward Stacey Ford as a free agent and waived forward Monique Ambers. Activated forward DeMya Walker (fifth overall) in the 2003 WNBA Dispersal Draft. Selected forward DeMya Walker (fifth overall) in the 2003 WNBA Dispersal Draft. Selected forward DeMya Walker (fifth overall) in the 2003 WNBA Dispersal Draft. Selected forward DeMya Walker (fifth overall) in the 2003 WNBA Dispersal Draft. Selected forward DeMya Walker (fifth overall) in the 2003 WNBA Dispersal Draft. Selected forward DeMya Walker (fifth overall) in the 2003 WNBA Dispersal Draft. Selected forward DeMya Walker (fifth overall) in the 2003 WNBA Dispersal Draft. Selected forward DeMya Walker (fifth overall) in the 2003 WNBA Dispersal Draft. Selected forward DeMya Walker (fifth overall) in the 2003 WNBA Dispersal Draft. Selected forward DeMya Walker (fifth overall) in the 2003 WNBA Dispersal Draft. Selected forward D	

MONARCHS YEARLY TRANSACTIONS

HILL.

	July 9, 2003	Maura McHugh relieved of head coaching duties.
ALL DO		Monarchs promote assistant general manager John Whisenant as interim head coach and Tom
		Abatemarco as assistant coach.
	Sept. 9, 2003	Jerry Reynolds retired from general manager duties.
11	Jupi. 7, 2000	John Whisenant promoted as general manager.
2003	Cont 20 2002	Monarchs name John Whisenant as head coach.
	Sept. 30, 2003	
	2004:	
	Jan. 6, 2004	Selected center Jennifer Butler (tenth overall) in the 2004 WNBA Dispersal Draft.
	Feb. 3, 2004	Tom Abatemarco hired as assistant coach.
	March 18, 2004	Signed Chelsea Greer as a free agent.
	April 17, 2004	Selected forward Rebekkah Brunson (10th overall) and guard Núria Martínez (30th overall) in the
and the second sec	Арш 17, 2004	2004 WNBA Draft.
	A 101 0004	
	April 21, 2004	Waived center Jennifer Butler.
	April 22, 2004	Signed guard Valerie King as a free agent.
	April 24, 2004	Traded Monarchs forward La'Keshia Frett to Charlotte in exchange for the Sting's 2005
		third round draft pick.
	April 25, 2004	Signed Constance Jinks and Giuliana Mendiola as free agents.
	April 30, 2004	Waived guard Constance Jinks.
1000	May 6, 2004	Waived guard Valerie King.
	May 10, 2004	Signed forward Christelle Jouandon as a free agent.
		Signed roward Challers Crear forward Christelle Journdon and gward Nivía Martínez
	May 17, 2004	Waived guard Chelsea Grear, forward Christelle Jouandon and guard Nuría Martínez.
101	May 19, 2004	Placed guard Giuliana Mendiola on the injured list (lumbar strain).
	June 11, 2004	Placed guard Edna Campbell on the injured list (strained left hamstring) and activated
10 B B B		guard Giuliana Mendiola.
1111	July 8, 2004	Placed guard Giuliana Mendiola on the injured list (post surgery recovery) and activated
		guard Edna Campbell.
	July 25, 2004	Placed guard Edna Campbell on the injured list (strained left hamstring) and activated
	50.7 20, 200 .	quard Giuliana Mendiola.
	Aug. 31, 2004	Placed guard Giuliana Mendiola on the injured list (lumbar strain) and activated guard Edna Campbell.
No. 1 Star	Sept. 8, 2004	Placed guard Lady Grooms on the injured list (stomach flu illness) and activated guard Giuliana Mendiola.
	Sept. 16, 2004	Placed guard Giuliana Mendiola on the injured list (lumbar strain) and activated guard Lady Grooms.
	Sept. 20, 2004	Submitted 11-player playoff roster to league, Giuliana Mendiola was omitted from roster.
	2005:	
10 C C C C C C C C C C C C C C C C C C C	Feb. 11, 2005	Signed guard Sui Feifei as a free agent.
C	March 3, 2005	Traded forward Tangela Smith and the Monarchs 2006 second draft round pick to Charlotte in exchange for
	March 0, 2005	guard/forward Nicole Powell, center Olympia Scott-Richardson and forward/guard Erin Buescher.
ALC: NOT THE OWNER	March / 200E	
	March 6, 2005	Signed guard Miao Lilie as a free agent.
1000	March 9, 2005	Signed guard Carly Wilson and center Hollie Grima as free agents.
No. 2 Contraction	April 16, 2005	Selected guard Kristin Haynie (ninth overall), guard Chelsea Newton (22nd overall), guard Anne O'Neil (30th
1911		overall) and center Cisti Greenwalt (35th overall) in the 2005 WNBA Draft.
111	May 3, 2005	Waived guard Anne O'Neil.
ALC: NOT THE OWNER OF	May 9, 2005	Waived guards Ruthie Bolton and Giuliana Mendiola.
	May 11, 2005	Waived guard Carly Wilson.
	May 13, 2005	Waived centers Cisti Greenwalt and Hollie Grima.
ALC: NOT THE REAL OF	May 18, 2005	Traded Monarchs center Chantelle Anderson to San Antonio in exchange for the Silver Stars 2006 first round
		draft pick, originally acquired from Connecticut (Dydek and Feenstra, 4/16/05).
	May 20, 2005	Placed center Olympia Scott-Richardson (left thigh contusion) and guard Sui Feifei (left knee contusion/
	Muy 20, 2005	sprain) on injured reserve.
A	June 26, 2005	Placed forward/center Erin Buescher (lumbar strain) on injured reserve and activated center
		Olympia Scott-Richardson.
	July 17, 2005	Placed center Olympia Scott-Richardson (left knee strain) and guard Miao LiJie (lumbar strain) on injured
A 10 10		reserve and activated forward/center Erin Buescher and guard Sui Feifei.
2	July 25, 2005	Placed forward DeMya Walker (right medial collateral sprain) and guard Sui Feifei (left Achilles strain) on
Sec. Sec.		injured reserve and activated center Olympia Scott-Richardson and guard Miao LiJie.
1. 1. 1. 1. 1. 1. 1. 1. 1. 1. 1. 1. 1. 1	Aug. 1, 1005	Placed guard Miao Lilie (lumbar strain) on injured reserve and activated guard Sui Feifei.
	Aug. 12, 2005	Placed forward/center Erin Buescher (lumbar strain) and guard Kristin Haynie (illness) on injured reserve and
1	nug. 12, 2005	activated guard Miao Lilie and forward DeMya Walker.
1. 1. 1. 1. 1. 1. 1. 1. 1. 1. 1. 1. 1. 1	Aug. 10, 2005	uchivated youra milao Lute and forward beinga water. Discod forward Do Mus walkes (right know engin) and sweet Cut Fethet (right Askilles et al.)
	Aug. 19, 2005	Placed forward DeMya walker (right knee sprain) and guard Sui Feifei (right Achilles strain) on injured reserve
1.		and activated forward/center Erin Buescher and guard Kristin Haynie.
N. 1. 1.	Aug. 26, 2005	Placed guard Kara Lawson (left shoulder subluxation) on injured reserve and activated guard Sui Feifei.

MONARCHS YEARLY TRANSACTIONS

Aug. 28, 2005 Nov. 15, 2005	Submitted 11-player playoff roster to league, both Miao LiJie and Sui Feifei were omitted from roster. Chicago selected guard Chelsea Newton in the 2005 WNBA Expansion Draft.
2006:	
Feb. 9, 2006	Signed center Cisti Greenwalt and guard Dionnah Jackson as free agents.
Feb. 14, 2006	Signed guard Anne O'Neil as a free agent.
Feb. 23, 2006	Signed center LaToya Turner as a free agent.
April 5, 2006	Selected forward Kim Smith (13th overall), guard Scholanda Dorrell (14th overall) and forward Lamisha
	Augustine (41st overall) in the 2006 WNBA Draft.
April 14, 2006	Signed forward/center Brittany Wilkins and guard Chameka Scott as free agents.
May 3, 2006	Waived center LaToya Turner.
May 6, 2006	Waived guard Lamisha Augustine.
May 18, 2006	Waived guard Dionnah Jackson and center Cisti Greenwalt.
May 19, 2006	Waived guard Anne O'Neil.
June 29, 2006	Waived guard Chameka Scott.
July 31, 2006	Signed guard Chameka Scott to a seven-day contract.
Aug. 6, 2006	Signed guard Chameka Scott to a second seven-day contract.
Aug. 16, 2006	Submitted 11-player playoff roster to league, both Chameka Scott and Brittany Wilkins were
Aug. 10, 2000	omitted from roster.
Oct. 25, 2006	Head Coach John Whisenant steps down from coaching duties, remains general manager.
Nov. 15, 2006	Monarchs announce Jenny Boucek as new head coach.
100.15,2000	Multuris ultioutice jettity doucek us tiew field coucit.
2007:	
Jan. 8, 2007	Selected quard LaToya Bond (10th overall) in the 2007 WNBA Dispersal Draft.
Feb. 8, 2007	Re-signed guard Kara Lawson and center Brittany Wilkins.
Feb. 14, 2007	Acquired forward/center Adrian Williams from the Minnesota Lynx in exchange for the Monarchs 2007
	second round draft pick.
March 23, 2007	
Multil 20, 2007	Sacramento's 2007 first round draft pick. Acquired guard/forward La'Tangela Atkinson from the Indiana Fever
	in exchange for the Monarchs 2008 second round draft pick.
April 4, 2007	Selected forward Jessica Dickson (21st overall) in the 2007 WNBA Draft.
April 13, 2007	Acquired the Indiana Fever's 2008 third round draft pick in exchange for forward Jessica Dickson.
April 18, 2007	Signed center Antionette Wells as a free agent.
May 1, 2007	Signed centers Erin Batth and Leslie Dubois as free agents.
May 5, 2007	Waived center Leslie Dubois.
May 12, 2007	Waived guard LaToya Bond.
May 14, 2007	Waived centers Antionette Wells and Erin Batth.
June 4, 2007	Signed forward Linda Fröhlich and waived center Brittany Wilkins.
2008:	
Feb. 6, 2008	Atlanta selected guard Kristin Haynie in the 2008 WNBA Expansion Draft.
March 3, 2008	Re-signed forwards Rebekkah Brunson and Nicole Powell to four-year contracts.
Multil J, 2000	Resigned forward Linda Fröhlich.
March 4, 2008	Resigned guard Ticha Penicheiro.
March 31, 2008	
April 9, 2008	Selected forward/center Laura Harper (10th overall), guard A'Quonesia Franklin (38th overall), center Izabela
	Piekarska (40th overall) and guard Charel Allen (43rd overall) in the 2008 WNBA Draft.
April 17, 2008	Signed forwards Dionne Marsh and Janie Mitchell as free agents.
April 18, 2008	Signed guard Amy Sanders as a free agent.
April 29, 2008	Waived guard Amy Sanders.
May 1, 2008	Waived forward Janie Mitchell.
May 12, 2008	Waived forward Dionne Marsh; signed center Valeriya Berezhynska as a free agent.
May 15, 2008	Waived forward DeMya Walker.
May 16, 2008	Waived center Valeriya Berezhynska and forward Linda Fröhlich.
May 18, 2008	Waived center Izabela Piekarska; signed forward Crystal Kelly.
June 28, 2008	Waived guard/forward La'Tangela Atkinson.
July 21, 2008	Resigned forward DeMya Walker.
3017 21, 2000	no signou to multi bornya manon.
2009:	
Jan. 29, 2009	Signed guard/forward Hamchétou Maïga-Ba; re-signed Chelsea Newton, Ticha Penicheiro, DeMya Walker.
March 20, 2009	
march 20, 200.	Kim Smith.
April 0 2000	NIII JIIIII. Salactad contex Courtney Daric (7th overall), award Whitney Poddie (20th overall) and award Meran Warburton

Selected center Courtney Paris (7th overall), guard Whitney Boddie (20th overall) and guard Moran Warburton (33rd overall) in the 2009 WNBA Draft.

18 FEET 15. MIDE SE INCHE SO LEEL COACHING BOX 28 FT THE COLORS OF THE LANE SPACE MARKS AND NEUTRAL ZONE MARK SHALL CONTRAST WITH THE COLOR OF THE BOUNDRY LINES 14 IN LINES AND SPACES 6 FT RADIUS OUTSIDE 6 FT RADIUS MUM LENGTH 94 FEET WNBA LOGO 2 100 DIVISION 2 FT RADIUS FT RADIUS HOH SIN Ē ----X 30IW z 20 COACHING BOX 28 FT 11 1 of 3FT ucted (MINIMUM o ably 10ft unobstru 20 FEET 6.25 INCHES 54 72" WIDE -16 FEET OPTIMUM WIDTH 50 FEET INSIDE SIDELINES

II.I.

.

1011

111

1111

11 1

THE

Ict

1111

100

1111

8111

.

100

-

OFFICIAL WNBA COURT DIAGRAM

118

April 9, 2009



FRONT ROW — from left to right, Corissa Yasen, Mikiko Hagiwara, Chantel Tremitiere, Ruthie Bolton-Holifield, Danielle Viglione, Yvette Angel. BACK ROW — from left, Assistant Coach Heidi VanDerveer, Bridgette Gordon, Judy Mosley-McAfee, Tajama Abraham, Denique Graves, Pamela McGee, Latasha Byears, Head Coach Mary Murphy.

				FI	ELD GOALS	s	3	-POINT	FG		FREE 1	HROWS	RE	BOUNDS			м	ISCELLA	NEOUS			so	ORING
PLAYER	G	GS	MIN	FG	FGA	PCT	FG	FGA	PCT	FT	FTA	PCT	OFF	DEF	TOT	AST	PF	DQ	STL	TO	BLK	PTS	AVG
Bolton-Holifield	23	23	813	164	408	.402	66	192	.344	53	69	.768	31	103	134	59	71	3	54	58	1	447	19.4
Gordon	28	28	981	135	312	.433	11	40	.275	84	107	.785	67	68	135	78	58	0	39	83	9	365	13.0
McGee	27	23	691	102	222	.459	2	7	.286	79	112	.705	54	66	120	20	113	5	27	73	14	285	10.6
Byears	28	19	656	96	209	.459	1	5	.200	51	69	.739	87	106	193	49	98	4	39	67	8	244	8.7
Tremitiere	28	28	1051	69	196	.352	7	37	.189	67	90	.744	25	89	114	135	80	2	54	122	1	212	7.6
Mosley-McAfee	12	9	265	22	48	.458	0	0	-	11	11	1.000	24	23	47	10	30	0	8	25	2	55	4.6
Abraham	28	5	422	48	126	.381	0	0	-	26	38	.684	32	35	67	13	70	0	12	49	12	122	4.4
Hagiwara	14	2	174	15	47	.319	9	33	.273	4	6	.667	2	7	9	10	6	0	2	9	2	43	3.1
Angel	5	3	90	7	16	.438	0	5	.000	0	3	.000	2	7	9	11	6	0	4	8	1	14	2.8
Yasen	19	0	188	23	57	.404	0	1	.000	6	12	.500	12	8	20	6	17	0	18	16	2	52	2.7
Savasta	14	0	157	11	45	.244	4	20	.200	7	9	.778	1	5	6	12	14	0	4	21	1	33	2.4
Clark	5	0	46	3	8	.375	0	1	.000	1	2	.500	0	6	6	1	10	0	1	2	1	7	1.4
Viglione	7	0	30	3	11	.273	1	4	.250	0	0	-	1	3	4	1	5	0	1	0	0	7	1.0
Graves	22	0	86	6	27	.222	0	0	-	4	8	.500	3	12	15	0	15	0	0	12	6	16	0.7
MONARCHS	28		5650	704	1732	.406	101	345	.293	393	536	.733	341	538	879	404	593	14	263	562	60	1902	67.9
OPPONENTS	28		5650	775	1738	.446	107	315	.340	455	628	.725	331	587	918	514	519	4	290	508	114	2112	75.4

TEAM NOTES

- On June 21, 1997, the Monarchs lost to the Utah Starzz, 70-60 at the Delta Center in the franchise's first game in the WNBA.
- In the team's first-ever home game at ARCO Arena on June 23, 1997, the Monarchs hosted a season-high crowd of 15,259 versus New York, but fell to the Liberty 73-62.
- Guard Ruthie Bolton-Holifield was named First-Team All-WNBA after averaging 19.4 points (2nd in WNBA), 5.8 rebounds, 2.6 assists, and 2.35 steals.
- On July 28, 1997, the team's first general manager and head coach, Mary Murphy, was relieved of her duties after a 5-10 start. Jerry Reynolds was named general manager and assistant coach Heidi VanDerveer was elevated to head coach, posting a 5-8 record the rest of the season.

1997 GAME-BY-GAME RESULTS

	DATE	SCORE	OPPONENT	W/L	REC	ATT	MONARCHS HI PTS/REBS	OPP. HI PTS/REBS
	6/21	70-60	at Utah	W	1-0	9,858	BHolifield 18/BHolifield 11	Reiss 14/three with 7
	6/23	62-73	vs. New York	L	1-1	15,259	BHolifield 27/BHolifield 12	Witherspoon 15/Lobo 9
	6/26	78-70	vs. Charlotte	W	2-1	6,248	McGee 23/Gordon 8	Stinson 17/Stinson 5
	6/27	73-93	at Los Angeles	L	2-2	6,670	BHolifield 20/BHolifield 6	Haixia 28/Haixia 10
-	7/2	68-73*	vs. Utah	L	2-3	6,156	BHolifield 20/ Mos-McAfee 9	Palmer 18/Palmer 11
	7/6	70-67	vs. Cleveland	W	3-3	7,420	BHolifield 23/Gordon 8	Jones 15/Fijalkowski 9
	7/7	79-69	at Utah	W	4-3	5,783	BHolifield 22/four with 7	Palmer 20/Palmer 6
	7/10	61-77	at Cleveland	L	4-4	5,629	BHolifield 25/BHolifield 8	Braxton 19/Braxton 11
1 7	7/12	61-89	at Houston	L	4-5	7,751	BHolifield 14/BHolifield 8	Cooper 20/Thompson 10
HILL .	7/15	78-73	vs. Los Angeles	W	5-5	8,420	Gordon 22/Byears 10	Leslie 17/Burgess & Leslie 5
	7/16	67-84	at Phoenix	L	5-6	12,636	Gordon 19/Byears 8	Gillom 19/Pettis 7
	7/18	60-82	vs. Houston	L	5-7	6,270	Gordon 18/Gordon 6	Cooper 30/Jackson 12
H H	7/21	57-70	vs. Phoenix	L	5-8	5,913	Byears 21/Byears 17	Gillom 19/Foster 11
	7/25	76-86	vs. Houston	L	5-9	6,402	Byears&McGee 17/Byears 17	Cooper 44/Guyton 7
	7/27	62-84	vs. Los Angeles	L	5-10	8,629	BHol. & McGee 16/B.Hol & McG. 8	Dixon 20/Leslie 9
	7/30	68-73*	at New York	L	5-11	11,934	Gordon 23/Byears 10	Witherspoon 26/Lobo 12
I I I I I I I I I I I I I I I I I I I	8/1	61-85	at Charlotte	L	5-12	6,871	BHolifield 18/BHolifield 9	Mapp 20/Manning & Mapp 8
	8/2	51-72	at Cleveland	L	5-13	7,541	BHolifield 19/Byears 11	Fijalkowski 22/Edwards & Fij. 9
11.7	8/4	60-83	at Phoenix	L	5-14	10,898	BHolifield 22/Byears 12	Pettis 23/Foster 8
11.1	8/6	77-64	vs. Charlotte	W	6-14	5,795	BHolifield 24/Gordon 9	Bullett 19/Bullett 9
	8/8	93-78	vs. Utah	W	7-14	6,150	BHolifield 34/Byears 11	Palmer 25/Palmer 9
	8/10	76-69	vs. New York	W	8-14	10,162	Byears 23/Byears 8	Hampton 17/Hampton 6
111	8/12	81-76	vs. Cleveland	W	9-14	6,706	BHolifield 34/Byears 11	Nemcova 16/Brown&Fijal. 9
MIL 7	8/14	51-68	at Charlotte	L	9-15	6,045	BHolifield 13/Byears 11	Stinson 16/Bullett&Mapp 9
	8/15	63-79	at New York	L	9-16	15,855	McGee 17/Byears 8	Witherspoon 21/Hampton 8
Lot a	8/20	54-69	vs. Phoenix	L	9-17	10,484	BHolifield 12/Yasen 5	Pettis 18/Foster 11
-	8/22	77-88	at Los Angeles	L	9-18	10,975	Byears 19/BHolifield 8	Haixia 21/Leslie 12
	8/24	68-58	at Houston	W	10-18	14,252	Gordon & McGee 16/Gordon 9	Cooper 16/Thompson 9
	* Denotes	overtime game					///////////////////////////////////////	/////
		-						

1997	WESTERN CONFERENCE						
VNBA FINAL		W	L	PCT	GB	HOME	ROAD
STANDINGS	Phoenix	16	12	.571	-	11-3	5-9
	Los Angeles	14	14	.500	2	8-6	6-8
	SACRAMENTO	10	18	.357	6	7-7	3-11
	Utah	7	21	.250	9	5-9	2-12
	EASTERN CONFERENCE						
		W	L	PCT	GB	HOME	ROAD
	Houston	18	10	.643	-	9-5	9-5
	New York	17	11	.607	1	10-4	7-7
	Charlotte	15	13	.536	3	12-2	3-11
	Cleveland	15	13	.536	3	8-6	7-7

WNBA PLAYOFFS (HOME TEAM LISTED IN CAPS)

1111

211

THE P

101

C III

.....

1000

SEMIFINALS Aug. 28

HOUSTON 70, Charlotte 54 Aug. 28 New York 59, PHOENIX 41

CHAMPIONSHIP GAME HOUSTON 65, New York 51 Aug. 30



FRONT ROW — from left to right, Bridgette Gordon, Lady Hardmon, Ticha Penicheiro, Ruthie Bolton-Holifield, Nadine Domond, Franthea Price. BACK ROW — from left, Assistant Coach Yvette Angel, Head Coach Heidi VanDerveer, General Manager Jerry Reynolds, Latasha Byears, Adia Barnes, Tangela Smith, Quacy Barnes, Pauline Jordan, Linda Burgess, Trainer Jill Jackson, Assistant Coach Drew Peterson.

				FI	ELD GOAL	s	3-	POINT F	G	FF	EE THRO	WS	RE	BOUNDS			N	ISCELL	ANEOUS	5		sco	RING
PLAYER	G	GS	MIN	FG	FGA	PCT	FG	FGA	PCT	FT	FTA	PCT	OFF	DEF	TOT	AST	PF	DQ	STL	TO	BLK	PTS	AVG
Byears	30	26	828	181	400	.453	4	18	.222	61	92	.663	85	114	199	29	121	4	43	71	13	427	14.2
Bolton-Holifield	5	4	133	17	58	.293	4	26	.154	17	28	.607	5	6	11	6	12	0	6	7	0	55	11.0
Smith	28	10	707	113	279	.405	5	14	.357	40	54	.741	45	84	129	31	78	0	17	46	46	271	9.7
Barnes	29	16	619	88	223	.395	14	47	.298	29	39	.744	35	49	84	22	70	1	14	53	10	219	7.6
Burgess	30	29	692	90	189	.476	1	8	.125	45	59	.763	53	93	146	28	81	0	42	61	11	226	7.5
Hardmon	30	29	792	75	154	.487	1	6	.167	63	94	.670	37	43	80	48	35	0	20	52	3	214	7.1
Penicheiro	30	30	1080	55	165	.333	10	43	.233	70	109	.642	13	128	141	224	90	1	67	116	3	190	6.3
Price	26	1	379	43	115	.374	28	78	.359	13	18	.722	7	37	44	35	29	0	20	32	2	127	4.9
Stephens (TOT)	8	0	81	11	41	.268	2	12	.167	2	4	.500	7	3	10	4	8	0	2	11	0	26	3.3
Stephens (SAC)	8	0	81	11	41	.268	2	12	.167	2	4	.500	7	3	10	4	8	0	2	11	0	26	3.3
Jordan (TOT)	24	0	277	26	69	.377	0	1	.000	22	35	.629	15	34	49	20	48	1	14	25	12	74	3.1
Jordan (SAC)	18	0	247	21	61	.344	0	1	.000	17	28	.607	14	30	44	16	44	1	14	24	12	59	3.3
Domond (TOT)	9	0	92	10	33	.303	3	16	.188	4	4	1.000	6	3	9	9	13	0	7	11	1	27	3.0
Domond (SAC)	9	0	92	10	33	.303	3	16	.188	4	4	1.000	6	3	9	9	13	0	7	11	1	27	3.0
Gordon	22	5	253	24	63	.381	0	8	.000	9	16	.563	11	19	30	9	27	0	8	30	0	57	2.6
Barnes	17	0	90	6	15	.400	0	0	-	4	11	.364	5	3	8	2	20	0	1	9	6	16	0.9
Johnson	6	0	32	0	6	.000	0	0	-	2	4	.500	3	7	10	0	5	0	2	3	0	2	0.3
MONARCHS	30		6025	734	1802	.407	72	277	.260	376	560	.671	326	619	945	463	633	7	263	533	107	1916	63.9
OPPONENTS	30		6025	733	1752	.418	107	366	.292	509	674	.755	307	646	953	493	556	5	239	500	134	2082	69.4

TEAM NOTES • Guard Ticha Penicheiro finished third in Rookie of the Year balloting after leading the league in assists (7.5 apg) and minutes (36.0 mpg) and finishing fourth in steals (2.23 spg).

- Guard Ruthie Bolton-Holifield missed 25 games after undergoing surgery to repair a torn anterior cruciate ligament and a partially torn lateral meniscus in her left knee. The team's starting shooting guard suffered the injury in the fifth game of the season at Detroit (6/23/98) with :30.6 seconds remaining in the first half.
- With Bolton-Holifield injured, forward Latasha Byears picked up the slack, leading the team in both scoring (14.2 ppg) and rebounding (6.6 rpg).

1998 GAME-BY-GAME RESULTS

7	DATE	SCORE	OPPONENT	W/L	REC	ATT	MONARCHS HI PTS/REBS	OPP. HI PTS/REBS
-	6/11	70-73	vs. Phoenix	L	0-1	7,816	Bolton-Holifield 15/Burgess 10	Gillom 20/Reed 8
	6/16	73-69	vs. Los Angeles	W	1-1	5,818	Byears 21/Burgess & Byears 6	Dixon 21/Leslie 11
.	6/18	48-64	vs. New York	L	1-2	6,053	Byears 10/Smith 5	Weatherspoon 13/Lobo 8
-	6/20	68-79	vs. Houston	L	1-3	7,101	Bolton-Holifield 17/Byears 6	Cooper 22/Thompson 9
	6/23	57-61	at Detroit	L	1-4	7,258	Burgess 13/Burgess & Penicheiro 6	Hlede 18/Brown 12
77	6/26	48-62	at New York	L	1-5	13,877	Penicheiro 10/Penicheiro & Smith 7	Hampt. 13/John. & Lobo 7
-	6/27	50-58	at Charlotte	L	1-6	8,362	Gordon 12/Hardmon 8	Bullett 17/Stinson 9
- 1	6/30	58-56	vs. Los Angeles	W	2-6	6,081	Byears 13/Byears 11	Leslie 21/Leslie 8
77	7/3	67-84	at Houston	L	2-7	10,607	Byears 15/Byears 7	Cooper 34/Thompson 10
	7/5	70-66	vs. Utah	W	3-7	5,396	Byears 21/Burgess 7	Baranova 14/Baranova 10
- 1	7/6	64-68	at Utah	L	3-8	7,005	Price 14/Burgess 8	Baranova 22/Baranova 13
7	7/8	76-71	at Los Angeles	W	4-8	4,851	Smith 20/three with 6	Dixon 20/Leslie 11
	7/10	55-63	vs. Charlotte	L	4-9	5,985	Byears 16/Byears 11	Stinson 18/Reid 12
- 1	7/14	58-61	vs. Cleveland	L	4-10	5,918	Byears 16/Smith 7	Nem. 15/Brax. & Fijalkowski 5
2	7/15	76-81*	at Los Angeles	L	4-11	5,774	Byears 16/Byears 13	Dixon 22/Leslie 7
	7/18	44-75	vs. Houston	L	4-12	8,720	Byears 16/Hardmon 8	Cooper 23/Thompson 11
1	7/20	67-88	at Phoenix	L	4-13	13,257	Byears 28/Byears 8	Pettis 18/three with 6
-	7/24	54-76	vs. New York	L	4-14	8,023	Byears 13/Byears 5	Witherspoon 15/Lobo 8
	7/26	79-65	at Washington	W	5-14	12,430	A. Barnes 15/Byears 10	McCray 27/Burge & Page 8
	7/27	76-70	at Charlotte	W	6-14	5,447	Byears 18/Smith 10	Stinson 15/Bullett 8
9	7/29	67-75	at Cleveland	L	6-15	8,418	Byears 23/Byears & Penicheiro 6	Fijalkowski 17/Fijalkowski 8
8	7/31	77-78	at Detroit	L	6-16	10,248	Smith 26/Byears 8	Brondello 20/Brown 10
	8/2	53-70	at Houston	L	6-17	10,940	Byears 15/Byears & Smith 6	Swoopes 20/Lamb 8
5	8/4	60-72	vs. Cleveland	L	6-18	6,543	Smith 17/Byears 9	Fijalkowski 17/Fijalkowski 11
<i>n</i> :	8/7	76-55	vs. Washington	W	7-18	5,847	Smith 19/Byears 10	McCray 11/McCray & Page 6
-	8/11	41-50	vs. Detroit	L	7-19	5,527	Byears 16/Byears 8	Brondello 15/Brown 12
	8/12	71-81	at Utah	L	7-20	7,153	Hardmon 14/Hardmon 6	Palmer 31/Palmer 11
	8/15	82-55	vs. Utah	W	8-20	7,061	Burgess 33/Penicheiro 14	Baranova 13/Palmer 12
-	8/16	69-85	vs. Phoenix	L	8-21	6,788	A. Barnes 24/Penicheiro 8	Gillom 25/Griffiths 8
5.	8/19	62-71	at Phoenix	L	8-22	14,189	Byears 18/Byears 11	Gillom 18/Gillom 8
		overtime game				11/1	///////////////////////////////////////	11-1-1

1998 WESTERN CONFERENCE WNBA FINAL W PCT GB HOME ROAD 1 **STANDINGS** 13-2 Houston 27 3 .900 14-1 .633 7-8 Phoenix 19 11 8 12-3 4-11 Los Angeles 12 18 .400 15 8-7 SACRAMENTO 22 .267 19 5-10 3-12 8 Utah 8 22 .267 19 5-10 3-12 EASTERN CONFERENCE W PCT GB HOME ROAD 1 20 10 .667 11-4 9-6 Cleveland _ Charlotte 18 12 .600 2 9-6 9-6 12-3 New York 18 12 .600 2 6-9 Detroit 17 13 .567 3 11-4 6-9 3-12 .100 17 0-15 Washington 27 3

WNBA PLAYOFFS (HOME TEAM LISTED

1111

111

TEL

10

1111

1000

110

1111

1111

211

1911

1111

T

.....

SEMIFINALS

 PLAYOFFS
 Houston wins 2-0

 AM LISTED
 Aug. 22
 Houston 85, CHARLOTTE 71

 IN CAPS)
 Aug. 24
 HOUSTON 77, Charlotte 61

Aug. 24 HOUSTON 77, Charlotte 61
Phoenix wins 2-1

Aug. 22 PHOENIX 78, Cleveland 68 Aug. 24 CLEVELAND 67, Phoenix 66 Aug. 25 Phoenix 71, CLEVELAND 60


WNBA FINALS

 Houston wins 2-1

 Aug. 27
 PHOENIX 54, Houston 51

 Aug. 29
 HOUSTON 74, Phoenix 69 (OT)

 Sept. 1
 HOUSTON 80, Phoenix 71



FRONT ROW — from left to right, Yolanda Griffith, Lady Hardmon, Ticha Penicheiro, Ruthie Bolton-Holifield, Heather Burge, Tangela Smith. BACK ROW — from left, Head Coach Sonny Allen, Assistant Coach Maura McHugh, Linda Burgess, Kate Starbird, Kedra Holland-Corn, Cindy Blodgett, Latasha Byears, General Manager Jerry Reynolds.

				F	IELD GOA	LS	3	-POINT FO	6	FR	E THRON	VS	R	EBOUNI	DS			MISCEL	LANEC	US		sc	ORING
PLAYER	G	GS	MIN	FG	FGA	PCT	FG	FGA	PCT	FT	FTA	PCT	OFF	DEF	TOT	AST	PF	DQ	STL	TO	BLK	PTS	AVG
Griffith	29	29	979	200	370	.541	0	1	.000	145	235	.617	141	188	329	45	91	0	73	66	54	545	18.8
Bolton-Holifield	31	30	970	143	393	.364	60	187	.321	75	94	.798	46	86	132	73	68	0	31	44	0	421	13.6
Holland-Corn	32	32	1034	123	321	.383	57	167	.341	76	108	.704	24	44	68	51	100	2	63	72	10	379	11.8
Byears	32	32	705	130	242	.537	0	1	.000	35	62	.565	77	94	171	31	101	1	36	60	6	295	9.2
Smith	31	3	632	104	235	.443	1	2	.500	47	72	.653	46	73	119	17	72	0	26	38	38	256	8.3
Penicheiro	32	32	1120	71	222	.320	6	38	.158	87	131	.664	29	126	155	226	87	1	67	135	5	235	7.3
Burgess	27	0	233	33	76	.434	0	1	.000	31	41	.756	17	38	55	3	42	0	6	20	2	97	3.6
Hardmon	32	1	450	27	72	.375	0	2	.000	44	63	.698	23	31	54	39	21	0	11	36	2	98	3.1
Starbird	24	1	215	12	55	.218	2	15	.133	22	27	.815	9	14	23	14	23	0	13	17	4	48	2.0
Blodgett	12	0	34	3	13	.231	0	7	.000	5	9	.556	0	1	1	1	4	0	1	5	0	11	0.9
Burge	13	0	28	3	7	.429	0	0	-	1	5	.200	0	5	5	0	5	0	2	5	2	7	0.5
MONARCHS	32		6400	849	2006	.423	126	421	.299	568	847	.671	412	700	1112	500	614	4	329	508	123	2392	74.8
OPPONENTS	32		6400	829	1981	.418	161	474	.340	439	590	.744	310	665	975	535	718	8	226	569	152	2258	70.6

TEAM NOTES

- With their 19th win of the season on August 13, 1999, the Monarchs clinched a playoff spot for the first time in franchise history.
- Head Coach Sonny Allen led the Monarchs to more victories this season (19) than the two previous Sacramento seasons combined (8-22 record in 1998 and a 10-18 record in 1997).
- The Monarchs led the league in offensive (12.9 rpg) and total rebounds (34.8 rpg) and steals (10.3 spg).
- Yolanda Griffith led the team in double-doubles (17) and tallied a team-high 27, 10-plus point games.
- The Monarchs were 9-1 when shooting more than 30 free throws in a game.
- The Monarchs were 15-6 when leading/tied at the half.
- The Monarchs were 18-5 when scoring more than 70 points.

	DATE	SCORE	OPPONENT	W/L	REC.	ATT.	MONARCHS HIGH PTS/REB/AST	OPPONENT HIGH PTS/REB/AST
	6/10	78-100	at Los Angeles	L	0-1	8,262	Byears 19/Penicheiro 14/Penicheiro 6	Leslie 19/Mabika 6/Dixon 5
	6/12	96-85	vs. Phoenix	W	1-1	11,221	Griffith 31/Griffith 9/Penicheiro 6	Gillom 23/Gillom 9/Timms 10
	6/14	74-64	at Phoenix	W	2-1	13,228	Bolton & Holland-Corn 16/Griffith 18/Penicheiro 7	Gillom 29/Gillom 15/Gillom 4
	6/17	70-50	vs. Cleveland	W	3-1	5,833	Holland-Corn 16/Griffith 19/Penicheiro 7	Brown & Mel. 10/Mel. 4 /McCon. 6
	6/19	75-85	at Utah	L	3-2	6,147	Griffith 28/Griffith 19/Penicheiro 6	Williams 26/Williams 8/Black 7
	6/22	79-62	vs. Minnesota	W	4-2	5,038	Holland 15/Griffith 9/Penicheiro 14	Lloyd 17/Tate 8/Tate 4
	6/24	107-69	vs. Utah	W	5-2	7,306	Bolton 27/Griffith 14/Penicheiro 10	Palmer 18/Williams 10/Black 4
	6/26	73-76	vs. Los Angeles	L	5-3	9,216	Griffith 25/Griffith 15/Penicheiro 9	Milton 20/Milton 9/Dix. & Mil. 4
	6/29	86-72	at Minnesota	W	6-3	8,484	Griffith 30/Griffith 13/Penicheiro 13	Smith 21/Tate 6/Tate 5
	7/2	79-74	at Washington	W	7-3	14,176	Bolton 34/Griffith 11/Bolton 7	Holds. 22/Holds. 9/Holds. 7
	7/4	92-78	at Detroit	W	8-3	6,827	Griffith 21/Griffith 10/Penicheiro 6	Bro. 18/Whit. 10/Bro. & Hle. 4
	7/5	63-76	at New York	L	8-4	10,940	Griffith 23/Griffith & Byears 8/Penicheiro 7	John. 20/Wicks 9/Weatherspoon 9
	7/8	74-63	vs. Houston	W	9-4	9,505	Bolton 20/Griffith 13/Penicheiro 6	Tho. 17/Tho., Jac & Arc. 5/Hen. 5
	7/9	77-72	at Los Angeles	W	10-4	5,436	Griffith 24/Griffith 11/Penicheiro 8	Les. & Mab. 16/Les. 9/Fea. & Tol. 3
	7/11	63-68	at Houston	L	10-5	12,255	Bolton 20/Griffith 11/Penicheiro 4	Cooper 31/Swoopes 10/Cooper 6
	7/16	85-71	at Cleveland	W	11-5	9,943	Griffith 22/Griffith 13/Penicheiro 9	Jones 17/Melvin 10/McConnell 3
Ľ	7/17	76-70	at Orlando	W	12-5	10,194	Griffith 20/Griffith 9/Penicheiro 5	Sales 20/McWilliams 10/Johnson 9
	7/19	69-76	at Minnesota	L	12-6	9,233	Griffith 22/Griffith 6/Bolton & Penicheiro 4	Reed 22/Lloyd 8/Reed 6
	7/22	71-55	vs. New York	W	13-6	9,467	Griffith 29/Griffith 19/Penicheiro 5	Johnson 17/Wicks 6/Wea. 7
1	7/24	64-73	vs. Orlando	L	13-7	9,810	Griffith 18/Griffith 11/Penicheiro 9	S. John. 31/McWill. 10/S. John. 5
2	7/27	59-61	vs. Minnesota	L	13-8	5,262	Penicheiro 27/Griffith 7/Penicheiro 6	Edwards 17/Lloyd 8/Edwards 8
	7/29	70-54	vs. Washington	W	14-8	7,909	Griffith 19/Griffith 9/Penicheiro 5	McCray 16/Enis 8/Nagy 6
ţ.	7/31	59-63	at Utah	L	14-9	8,155	Griffith 20/Griffith 13/Penicheiro 4	Dydek 25/Black 6/Johnson 4
5	8/2	70-75	at Houston	L	14-10	10,668	Bolton 16/Griffith 10/Penicheiro 13	Swoopes 26/Swoopes 6/Cooper & S
	8/4	68-62	at Charlotte	W	15-10	7,913	Griffith 21/Griffith 11/Penicheiro 4	Staley 12/Mapp 9/Staley 6
r	8/6	71-58	vs. Detroit	W	16-10	6,893	Holl. & Pen. 15/Griffith & Pen. 9/Pen. 6	Brondello 13/Whiting 12/Azzi 3
ļ.,	8/7	71-60	vs. Phoenix	W	17-10	7,590	Holland 21/Griffith 13/Penicheiro 10	Step. 19/Step. 10/Timms 7
	8/10	82-80	vs. Los Angeles	W	18-10	7,649	Griffith 23/Griffith 5/Hardmon 4	Mab. 20/Mil. & Leslie 8/Grubin 8
ŕ.	8/13	78-64	vs. Charlotte	W	19-10	8,406	Bolton 25/Bolton, Byears & Smith 7/Pen. 7	Mapp 14/Mapp 14/Mapp & Sta. 5
١.	8/14	89-97	vs. Utah	L	19-11	11,215	Smith 28/Smith 9/Penicheiro 10	Goodson 23/Williams 10/Hlede 7
	8/17	59-71	at Phoenix	L	19-12	11,328	Smith 20/Bolton & Smith 8/Penicheiro 6	Gil.28/Har. & Step. 9/Timms 10
	8/21	65-74	vs. Houston	L	19-13	15,689	Bolton 16/Smith 10/Penicheiro 6	Cooper 27/Arcain 8/Cooper 10

1999 WESTERN CONFERENCE WNBA FINAL

STANDINGS	
JIANDINOS	

1101

ICH

1010

100

1111

211

I SHE

1111

COLUMN STATE

T

.....

1000

HOUSTON	26	6	.013		12-1	11-5	0-Z	won
Los Angeles	20	12	.625	6	13-3	7-9	4-6	Lost
SACRAMENTO	19	13	.594	7	11-5	8-8	5-5	LOST 3
Minnesota	15	17	.469	11	8-8	7-9	3-7	Won
Phoenix	15	17	.469	11	12-4	3-13	5-5	Lost 2
Utah	15	17	.469	11	11-5	4-12	7-3	Won 2
	THE T							
EACTEDN CONCED	INCE							

GB

PCT

EASTERN CONFE	KENCE							
	W	L	PCT	GB	HOME	ROAD	LAST-10	STREAK
New York	18	14	.563	•	12-4	6-10	6-4	Lost 1
Detroit	15	17	.469	3	7-9	8-8	5-5	Won 2
Charlotte	15	17	.469	3	8-8	7-9	3-7	Lost 5
Orlando	15	17	.469	3	8-8	7-9	6-4	Lost 1
Washington	12	20	.375	6	6-10	6-10	6-4	Lost 3
Cleveland	7	25	.219	11	5-11	2-14	2-8	Won 1

WESTERN CONFERENCE ROUND 1 **WNBA PLAYOFFS**

(HOME TEAM LISTED

IN CAPS)

Los Angeles wins 1-0 Aug. 24 LOS ANGELES 71, Sacramento 58

WESTERN CONFERENCE FINALS

Houston wins 2-1

W

EASTERN CONFERENCE ROUND 1 Charlotte wins 1-0

Charlotte 60, DETROIT 54 Aug. 24

ROAD

HOME

LAST-10

EASIE	KN (ONFE	RENCE
New	York	wins	2-1

Aug. 26	LOS ANGELES 75, Houston 60	
Aug. 29	HOUSTON 83, Los Angeles 55	
Aug. 30	HOUSTON 72, Los Angeles 62	

FINALS Aug. 27 CHARLOTTE 78, New York 67 NEW YORK 74, Charlotte 70 Aug. 29 NEW YORK 69, Charlotte 54 Aug. 30

WNBA FINALS

Houston wins 2-1 Houston 73, NEW YORK 60 Sept. 2 Sept. 4 Sept. 5 NEW YORK 68, Houston 67 HOUSTON 59, New York 47

124

Swoopes 6

STREAK



FRONT ROW — from left to right, Cindy Blodgett, Lady Hardmon, Ticha Penicheiro, Ruthie Bolton-Holifield, Kedra Holland-Corn, Stacy Clinesmith. BACK ROW — from left, Head Coach Sonny Allen, Assistant Coaches Maura McHugh, Jim Les, Steve Shuman, Latasha Byears, Tangela Smith, Yolanda Griffith, Katy Steding, Linda Burgess, Trainer Jill Jackson, Strength Coach Al Biancani, General Manager Jerry Reynolds.

		FIELD GOALS		3-	POINT F	G	FRE	E THRO	WS	R	EBOUNE)S	٨	NISCELL	ANEOU	S			SCORING					
PLAYER	G	GS	MIN	FG	FGA	PCT	FG	FGA	PCT	FT	FTA	PCT	OFF	DEF	TOT	AST	PF	DQ	STL	TO	BLK	PTS	AVG	
Griffith	32	32	1026	193	361	.535	0	0	-	137	194	.706	148	183	331	47	110	1	83	82	61	523	16.3	
Bolton-Holifield	29	29	868	133	368	.361	50	160	.313	64	84	.762	42	64	106	57	60	0	34	45	1	380	13.1	
Smith	32	32	925	176	371	.474	0	0	-	36	46	.783	61	117	178	43	107	1	30	60	64	388	12.1	
Holland-Corn	32	32	934	111	253	.439	44	122	.361	46	66	.697	28	42	70	81	63	1	43	74	5	312	9.8	
Penicheiro	30	30	936	68	185	.368	10	50	.200	62	107	.579	12	77	89	236	71	1	70	71	6	208	6.9	
Byears	32	0	521	75	143	.524	1	2	.500	30	49	.612	42	80	122	21	72	1	30	35	5	181	5.7	
Hardmon	30	3	401	39	88	.443	0	1	.000	46	61	.754	27	17	44	13	27	0	10	21	3	124	4.1	
Steding	29	0	309	36	95	.379	17	53	.321	2	7	.286	11	28	39	14	22	0	11	17	10	91	3.1	
Blodgett	20	0	133	20	50	.400	8	28	.286	4	6	.667	1	8	9	3	9	0	8	13	1	52	2.6	
Clinesmith	26	2	285	20	57	.351	12	41	.293	14	17	.824	7	23	30	49	19	0	12	25	1	66	2.5	
Burgess	5	0	41	3	15	.200	0	0	-	6	9	.667	7	10	17	2	8	0	1	4	0	12	2.4	
MONARCHS	32		6400	876	1993	.440	142	459	.309	449	650	.691	388	650	1038	567	571	5	332	458	157	2343	73.2	
OPPONENTS	32		6400	811	1918	423	144	418	.344	410	544	.754	320	631	951	503	600	2	226	524	116	2176	68.0	

TEAM NOTES • The Monarchs went 21-11 overall (13-3 home, 8-8 road) in 2000.

- Sacramento was 17-0 when holding their opponents under 70 total points, while 4-11 when allowing 70 or more points.
- Monarchs were 17-1 when out shooting their opponents from the field, while only 4-10 when they were out shot.
- Sacramento finished the season tied for first in the league in blocked shots, rejecting 4.91 shots per game.
- Sacramento ranked first in the league in steals, averaging 10.38 per game.

2000 GAME-BY-GAME RESULTS

DATE	SCORE	OPPONENT	W/L	REC.	ATT.	MONARCHS HIGH PTS/REB/AST	OPPONENT HIGH PTS/REB/AST
5/31	I 76-60	vs. Seattle	W	1-0	9,013	Byears 17/Byears 8/Penicheiro 10	Camp. 22/Vodichkova 9/Hibbert 3
6/3	77-74	at Detroit	L	1-1	9,835	Griffith 24/Griffith 8/HCorn 5	Tornikidou 18/NDiatt 12/Canty 6
6/5	75-68	at Orlando	L	1-2	7,043	HCorn 21/Smith 12/Penicheiro 6	Sales 22/McWilliams 12/S. Johns. 8
6/6	78-70	at Houston	L	1-3	10,209	Griffith 22/Griffith 10/Penicheiro 9	Swoopes 22/Thomp. 10/Cooper 8
6/9	77-56	at New York	W	2-3	12,800	Griffith 24/Griffith 8/Penicheiro 9	Phillips 25/Wicks 12/two with 2
6/11	75-68	vs. Los Angeles	W	3-3	8,160	HCorn 23/Griffith 8/Penicheiro 7	Leslie 19/ Leslie 11/Mabika 6
6/15	5 54-50	at Seattle	W	4-3	7,656	Griffith & H-Corn. 13/Griffith 13/ Pen. 5	Campb. 17/Vodichk. 9/three with 2
6/17	7 74-63	vs. Charlotte	W	5-3	8,964	Smith 19/Smith 9/Penicheiro 10	Staley 18/Staley&Smith 4/Mapp 10
6/19	81-70	at Cleveland	L	5-4	5,289	Smith 19/Byears 7/Penicheiro 11	Nemc. 21/Andr.&Brwn. 4/Jones 6
6/21	I 70-58	at Indiana	W	6-4	9,638	Smith 19/Griffith 16/HCorn 7	Strkyte. 15/Max.&Stre. 6/two with 4
6/23	3 84-69	at Washington	W	7-4	14,235	Smith 22/Smith & Griffith 8/Penicheiro 12	McCray 19/Mills & Page 4/Nagy 10
6/25	5 92-76	vs. Portland	W	8-4	7,127	HCorn 20/Griffith 5/Penicheiro 10	Wither. 17/Burras 7/Bvl & Prd 4
6/26	5 89-80	at Utah	L	8-5	5,275	B-Holi. 25/Griffith 10/Penicheiro 13	Williams 21/Williams 14/Ivanyi 6
6/28	8 82-74	vs. Minnesota	W	9-5	6,479	HCorn 17/Griffith 9/Clinesmith 8	Smith 22/Folkl 6/Smith 4
6/30		vs. Utah	W	10-5	6,763	B-Holi. 19/Griffith & Byears 8/Pen. 9	Williams 19/Dydek 9/Ivny. & Will. 3
7/1	108-96	vs. Detroit	W	11-5	6,965	Smith & HCorn 19/Griffith 11/Peni. 14	Palmer 20/Palmer 9/Tornikidou 6
7/5	76-61	vs. Los Angeles	L	11-6	6,949	Griffith 19/Griffith 9/Penicheiro 5	Mabika 23/Leslie 9/Mabik.&Figgs 5
1/7	63-60	at Portland	W	12-6	7,703	B-Holi. 28/Griffith 7/Penicheiro 6	Crawley 16/Crawley 8/Thomas 6
7/8	78-56	vs. Washington	W	13-6	7,816	Griffith & B-Holi. 14/Griff. 13/Penicheiro 8	Holdsclaw 16/Mills 12/McCray 3
7/12	2 77-62	at Houston	L	13-7	11,751	Griffith 22/Griffith 9/Penicheiro 8	Swps. 25/Swps.&Thomp. 8/Coop. 7
7/13	3 72-64	at Phoenix	L	13-8	9,747	HCorn 19/Griffith 16/three with 3	Reed 25/Reed 10/Reed 5
7/15	5 75-69	vs. Utah	L	13-9	8,348	Griffith 29/Griffith 17/Penicheiro 11	Williams 29/Williams 13/Azzi 8
7/20) 73-56	vs. Minnesota	W	14-9	6,675	BHolifield 23/Smith 11/HCorn 5	Smith 23/Lennox 9/Lennox 7
7/22	2 61-60	vs. Phoenix	W	15-9	9,480	Griffith 21/Griffith 17/Smith 4	Reed 22/Harrison 8/Edwards 4
7/23	3 73-68	at Los Angeles	L	15-10	8,482	Griffith 19/BHolifield 7/HCorn 4	Leslie 20/Milton 11/Dixon 7
7/26	5 73-70	at Portland	W	16-10	7,478	Smith 20/Griffith 14/Penicheiro 9	Witherspn. 22/Crawley 10/Bevil 7
7/27	7 73-66	vs. Orlando	W	17-10	7,196	BHolifield/Griffith 11/Penicheiro 13	Sales 25/Johnson 10/Johnson 9
7/30) 70-63	at Phoenix	W	18-10	11,337	Griffith 16/Griffith 14/Penicheiro 11	Gillom 23/Gillom 9/Pettis 5
8/2	73-55	vs. Miami	W	19-10	7,608	Penicheiro 15/Smith 8/Clinesmith 4	Three with 8/Owens 4/Webb 4
8/4	74-63	at Minnesota	W	20-10	6,910	Griffith 24/Griffith 17/Penicheiro 10	Smith 24/Dicker. 5/Dicker. & Mart. 4
8/6	76-63	vs. Houston	L	20-11	12,142	Griffith 30/Griffith 19/Penicheiro 7	Swoopes 25/Thomps. 13/Cooper 6
8/9	79-46	vs. Seattle	W	21-11	7,156	Bolton-Holifield 17/Griffith 12/Penicheiro 6	Redd 14/Edwards 4/Smith 3

WESTERN CONFERENCE WNBA FINAL ROAD LAST-10 PCT GB HOME STREAK W **STANDINGS** Los Angeles 28 .875 _ 15-1 13-3 9-1 Lost 1 27 21 .844 1 14-2 13-3 13-3 8-2 Houston 5 Won 5 .656 SACRAMENTO 11 7 8-8 8-2 WON 1 20 .625 .563 11-5 9-7 6-4 Phoenix 12 8 Won 1 12-4 6-10 10 6-4 Utah 18 14 Won 2 Minnesota 15 17 .469 13 8-8 7-9 5-5 Lost 1 10 22 .313 18 6-10 4-12 3-7 Portland Lost 4 Seattle 26 .188 22 4-12 2-14 3-7 Lost 2 6 EASTERN CONFERENCE PCT GB HOME ROAD LAST-10 STREAK W New York 12 12-4 8-8 7-3 20 .625 Lost 1 Cleveland 17 15 .531 3 13-3 4-12 4-6 Lost 2 .500 .438 11-5 5-11 2-8 Orlando 16 16 Lost 1 6-10 Detroit 14 18 8-8 4-6 Won 2 Washington .438 14 18 7-9 7-9 4-6 Won 1 .406 4-12 5-5 Miami 13 19 9-7 Won 3 Indiana 23 .281 11 5-11 4-12 3-7 Won 1 3-7 Charlotte 24 .250 12 5-11 3-13 Lost 2 8 **WNBA** WESTERN CONFERENCE ROUND 1 EASTERN CONFERENCE ROUND 1

Cleveland wins 2-1

New York wins 2-0

New York wins 2-1

EASTERN CONFERENCE FINALS

Aug. 11

Aug. 13

Aug. 15

Aug. 12

Aug. 14

Aug. 17 Aug. 20

Aug. 21

ORLANDO 62, Cleveland 55

CLEVELAND 63, Orlando 54 CLEVELAND 72, Orlando

NEW YORK 72, Washington 63

NEW YORK 78, Washington 57

CLEVELAND 56, New York 43

NEW YORK 51, Cleveland 45 NEW YORK 81, Cleveland 67

PLAYOFFS	Los Angele.	s wins 2-0
(HOME TEAM LISTED	Aug. 11	LOS ANO
IN CAPS)	Aug. 13	LOS AN

TEL

ICI

1111

1111

1111

1111

2111

191

1111

TH.

101

100

Houston wi	ins 2-0
Aug. 12	HOUSTON 72, Sacramento 64
Aug. 14	HOUSTON 75, Sacramento 70

LOS ANGELES 86, Phoenix 71

LOS ANGELES 101, Phoenix 76

WESTERN CONFERENCE FINALS

Houston wins 2-0Aug. 17HOUSTON 77, Los Angeles 69Aug. 20Houston 74, LOS ANGELES 69

WNBA FINALS

WNBA FINALS Houston Wins 2-0 Aug. 24 Houston 59, NET

Aug. 24 Houston 59, NEW YORK 52 Aug. 26 HOUSTON 79, New York 73 (OT)



FRONT ROW — from left to right: La'Keshia Frett, Lady Grooms, Ticha Penicheiro, Yolanda Griffith, Kara Wolters, Tangela Smith. BACK ROW — from left: General Manager Jerry Reynolds, Assistant Coach Michele Cherry, Head Coach Maura McHugh, Edna Campbell, Kedra Holland-Corn, Ruthie Bolton-Holifield, Stacy Clinesmith, Cindy Blodgett, Trainer Jill Jackson, Strength Coach Al Biancani, Assistant Coach Steve Shuman.

				FIELD GOALS		3-POINT FG			F	FREE THROWS		REBOUNDS		MISCELLANEOUS				SCORI					
PLAYER	G	GS	MIN	FG	FGA	PCT	FG	FGA	PCT	FT	FTA	PCT	OFF	DEF	TOT	AST	PF	STL	TO	BLK	PTS	AVG	
Griffith	32	31	1077	192	368	.522	0	0	-	134	186	.720	162	195	357	54	114	63	75	37	518	16.2	
Smith	32	32	912	148	352	.420	0	2	.000	62	85	.729	48	131	179	41	106	34	66	55	358	11.2	
Holland-Corn	32	32	874	111	251	.442	59	150	.393	41	60	.683	33	42	75	69	62	56	66	5	322	10.1	
Campbell	32	32	854	92	244	.377	43	94	.457	33	43	.767	11	74	85	74	45	19	64	9	260	8.1	
Bolton	1	0	582	73	216	.338	40	110	.364	36	52	.692	34	59	93	55	55	28	39	1	222	7.2	
Penicheiro	23	22	744	42	124	.339	11	42	.262	49	64	.766	6	80	86	172	158	40	64	8	144	6.3	
Wolters	31	1	378	63	134	.470	0	0	-	25	31	.806	21	53	74	17	55	4	33	25	151	4.9	
Grooms	31	0	543	49	114	.430	0	0	-	43	58	.741	32	46	78	38	43	15	25	10	141	4.5	
Frett	30	10	403	49	126	.389	0	0	-	30	35	.857	23	32	55	18	30	10	32	6	128	4.3	
Blodgett	11	0	72	13	29	.448	8	15	.533	0	0	-	1	8	9	6	6	6	11	1	34	3.1	
Wynne	1	0	3	0	0	-	0	0	-	2	2	1.000	1	0	1	0	2	0	0	1	2	2.0	
Clinesmith	16	0	75	4	14	.286	2	10	.200	0	0	-	0	3	3	14	10	1	6	0	10	0.6	
MONARCHS	32		6525	837	1974	.424	163	423	.385	457	618	.739	374	723	1097	558	586	276	494	158	2294	71.7	
OPPONENTS	32		6525	804	2003	.401	116	400	.290	415	578	.718	343	662	1005	496	616	261	481	143	2139	66.8	

- TEAM NOTES The Monarchs clinched a playoff spot for the third time in franchise history and advanced to the Western Conference Finals for the first time.
 - The Monarchs went 20-12 overall (12-4 home, 8-8 road) in 2001.
 - Sacramento was 6-1 when out shooting their opponents and 12-6 when they were out-shot.
 - Sacramento was 17-4 when holding their opponents under 70 total points.
 - The Monarchs were 14-4 when scoring 70 or more points.
 - Sacramento was 17-2 when out rebounding their opponents.

2001 GAME-BY-GAME RESULTS

THE

ICH

THE R

110

1111

. . . .

211

THE .

111

STATE OF

T

....

DATE	SCORE	OPPONENT	W/L	REC.	ATT.	MONARC	HS HIGH PTS	/REB/AST		OPPONENT HI	GH PTS/REB/AS	T
6/2	70-65	vs. Cleveland	W	1-0	12,689	Campbell	15/Smith 6,	/Clinesmith	4	Taylor 19/Jon.	& Mel. 7/Andro	ud &Taylor 4
6/4	80-63	at New York	W	2-0	12,262	Griffith 2	2/Griffith 10,	/Bolton 4		Phillips 19/Phi	lips 7/Weathers	poon 5
6/5	75-72	at Washington	L	2-1	11,302		2/Griffith 20/				Holdsclaw 16/L	.uz 5
6/7	77-65	vs. Charlotte	W	3-1	5,866		0/Griffith 18,				ster 7/Staley 9	
6/9	71-67	vs. Miami	L	3-2	7,870		iorn 16/Griffit			Sam 21/Barar		AL-10
6/12 6/14	78-64 81-59	at Phoenix vs. Phoenix	L W	3-3 4-3	7,113 5,611		7/Griffith 13, 5/Griffith 18,				anova & Tuvic 7 epanova 5/Veal	
6/16	81-74*	vs. Portland	I.	4-3 4-4	7,514		7/Griffith 17,				13/Witherspoo	
6/19	65-56	vs. New York	I	4-5	7,646		/Griffith 10/C		GINCHOID J		ohnson11/Weat	
6/21	87-75	at Utah	W	5-5	6,541		orn 26/Griffit		obell 8		ams 14/Azzi 6	
6/23	70-56	at Houston	L	5-6	10,722		5/Penicheiro 3				Thompson 9/We	ashington 5
6/24	85-82*	at Charlotte	W	6-6	4,077		3/Griffith 16,				nson 9/Staley 8	
6/28	64-54	vs. Houston	W	7-6	6,820		8/Griffith 12		4		Washington 8/V	
6/30	65-59	at Seattle	W	8-6	7,048		5/Smith 9/P				ckson 5/Randall	
7/3	91-52 75-68	at Minnesota at Orlando	W	9-6 10-6	5,168 11,068		orn 25/Holla 13/Holland-I				e & Martin 5/BL	
7/6 7/7	66-54	at Miami	L	10-0	8,328		0/Griffith 11,				ell 8/Williams-Fr Baranova 7/Barc	
7/10	78-76*	vs. Houston	Ŵ	11-7	7,170		9/Griffith 15,				Lassiter 13/Arco	
7/12	69-67	vs. Utah	W	12-7	7,524		//Griffith 12/				lek 20/Dydek 1	
7/14	69-57	at Utah	L	12-8	5,923		, 8/Griffith 9/1			Azzi 8/Dydek		/
7/19	83-68	vs. Los Angeles	L	12-9	8,364	Campbell	18/Griffith 7,	/Bolton & P	enicheiro 5	Leslie 23/Lesli	e 14/several wit	th 4
7/21	66-52	vs. Detroit	W	13-9	9,365		9/Griffith 13,				ingi 13/Brown	
7/25	80-78	at Los Angeles	L		11,819		orn 21/Griffit				ears 16/Figgs 8	
7/27 7/29	85-62	vs. Portland vs. Phoenix	W W	14-10 15-10			iorn 17/Smitt 5/Griffith 17,					Witherspoon 3
8/2	63-47 67-62	at Los Angeles	W I	15-10			21/Griffith 9				anova 8/Timms e & Mabika 9/N	
8/3	81-69	vs. Indiana	Ŵ	16-11	.,		Griffith 18/Sm				/Braziel 7/Willin	
8/5	79-76*	at Minnesota	Ľ	16-12			o 17/Griffith				/Abrosimova 15	
8/7	76-59	vs. Minnesota	W	17-12	9,094	Griffith 2	7/Griffith 11,	/Penicheiro	14	Abrosimova 16	/Pride & Abros.	7/Abros. 3
8/11	81-61	vs. Seattle	W		13,873		5/Bolton 8/F				es 8/Marciniak S	
8/12	64-58	at Portland	W	19-12			1/Griffith 15/				l 6/Bevilaqua 5	
8/14 *Denotes	72-62	at Seattle	W	20-12	7,668	Griffith 1	9/Griffith 16,	/Penicheiro	4	Lovelace & Rec	d 14/Edwards 7	/Henning 3
Delinies	overtime game											
	200	1 WESTER	RN CON	FERENCI								
	WNBA FINA		-		W	Ļ	PCT	GB	HOME	ROAD	LAST-10	STREAK
	STANDING				28	4	.875		16-0	12-4	9-1	Won 1
		SACRA/ Houstor			20 19	12 13	.625 .594	8 9	12-4 11-5	<mark>8-8</mark> 8-8	7-3 4-6	WON 4 Lost 1
		Utah			19	13	.594	9	9-7	10-6	8-2	Won 1
		Phoenix			13	19	.406	15	10-6	3-13	3-7	Won 2
		Minnes			12	20	.375	16	6-10	6-10	5-5	Lost 1
		Portland	ł		11	21	.344	17	6-10	5-11	0-10	Lost 10
		Seattle			10	22	.312	18	5-11	5-11	2-8	Lost 3
		EASTER	N CONF	ERENCE								
		<i>c</i> L L			W	L	PCT	GB	HOME	ROAD	LAST-10	STREAK
		Clevelar New Yo			22 21	10 11	.687 .656	11	14-2 3-3	8-8 8-8	5-5 5-5	Lost 3 Won 1
		Miami	IK		20	12	.625	2	10-6	10-6	7-3	Lost 1
		Charlott	e		18	14	.562	4	11-5	7-9	9-1	Won 7
		Orlanda			13	19	.406	9	10-6	3-13	4-6	Won 1
		Detroit			10	22	.312	12	6-10	4-12	4-6	Won 1
		Indiana Washin	aton		10 10	22 22	.312 .312	12 12	7-9 8-8	3-13 2-14	3-7 4-6	Lost 1 Lost 1
		WUSHIN	yiuii		10	22	.312	12	0-0	2-14	4-0	LUSI I
	WNB				ROUND 1					ERENCE ROUND	1	
	PLAYOFI E TEAM LISTE		teles wii	7 <i>5 2-0</i> Loc Ango	loc 6.1 HC	USTON 59			<i>nlotte wins</i> . 16	2-7 CHARLOTTE, Cle	voland 16	
(HOM	IN CAP			LOS ANG	ELES 70, H	louston 58		Aug	. 18	CLEVELAND 69,	Charlotte 51	
								Aug	. 20	Charlotte 72, Ćl	EVELAND 64	
		<i>Sacram</i> Aug. 17	ento wii	<i>15 2-0</i> Sacramo	nto 89, UT	AH 65		Na	v York win.	c 2-1		
		Aug. 19			ENTO 71, I			Aug	. 17	New York 62, A	NAMI 46	
				ERENCE				Aug	. 19	Miami 53, NEW	YORK 50	
			n CONF Teles wii		MALS			Aug	. 21	NEW YORK 72,	muulii 0 i	
		Aug. 24	JUJ WI	Los Anne	les 74, SA	CRAMENTO 7	/3	EAS	TERN CONF	ERENCE FINALS		


Aug. 24 Aug. 26 Aug. 27 Los Angeles 74, SACRAMENTO 73 Sacramento 80, LOS ANGELES 60 LOS ANGELES 93, Sacramento 62

WNBA FINALS

Los Angeles wins 2-0 Los Angeles 75, CHARLOTTE 66 LOS ANGELES 82, Charlotte 54 Aug. 3Ö Sept. 1

EASTERN CONFERENCE FINALS Charlotte wins 2-1

Aug. 24 Aug. 26 New York 61, CHARLOTTE 57 Charlotte 62, NEW YORK 53



FRONT ROW — from left to right, La'Keshia Frett, Cass Bauer-Bilodeau, Ticha Penicheiro, Yolanda Griffith, Kara Wolters, Tangela Smith. BACK ROW — from left to right, Assistant Coaches Monique Ambers and Michele Cherry, Head Coach Maura McHugh, Hamchétou Maïga, Andrea Nagy, Ruthie Bolton, Kedra Holland-Corn, Edna Campbell, Lady Grooms, Trainer Jill Jackson, General Manager Jerry Reynolds, Assistant Coach Steve Shuman.

				F	IELD GO	ALS	3											SCORING					
PLAYER	G	GS	MIN	FG	FGA	PCT	FG	FGA	PCT	FT	FTA	PCT	OFF	DEF	TOT	AST	PF	DQ	STL	TO	BLK	PTS	AVG
Griffith	17	17	577	93	179	.520	0	0	-	102	127	.803	66	82	148	19	70	0	16	45	13	288	16.9
Smith	32	32	1063	184	435	.423	15	42	.357	86	101	.851	56	132	188	40	126	4	27	59	46	469	14.7
Bolton	32	1	737	125	316	.396	43	132	.326	56	77	.727	31	63	94	37	74	0	45	35	2	349	10.9
Holland-Corn	32	32	902	102	299	.341	38	157	.242	54	72	.750	28	62	90	63	74	1	41	81	5	296	9.3
Penicheiro	24	24	853	60	159	.377	8	32	.250	75	103	.728	7	95	102	192	49	0	64	69	1	203	8.5
Grooms	32	26	850	78	181	.431	0	1	.000	71	83	.855	38	61	99	39	69	0	21	46	8	227	7.1
Frett	32	15	648	84	187	.449	5	15	.333	14	17	.824	30	65	95	23	70	2	5	27	19	187	5.8
Campbell	1	0	12	2	5	.400	0	2	.000	0	0	-	0	1	1	0	0	0	1	0	0	4	4.0
Maïga	23	3	197	13	53	.245	0	0	-	14	30	.467	18	19	37	9	37	0	15	23	3	40	1.7
Bauer-Bilodeau	25	2	233	17	57	.298	0	0	-	9	15	.600	14	27	41	1	34	0	2	25	5	43	1.7
Wolters	14	0	78	9	28	.321	0	0	-	6	10	.600	8	15	23	3	18	0	0	6	3	24	1.7
Nagy	24	8	409	12	44	.273	3	14	.214	7	16	.438	3	26	29	73	51	1	10	31	4	34	1.4
Ambers	2	0	4	0	0	-	0	0	-	0	0	-	0	0	2	0	2	0	0	0	0	0	0
MONARCHS	32		6575	780	1945	.401	112	395	.284	494	653	.757	301	648	949	500	675	8	247	456	109	2166	67.7
OPPONENTS	32		6575	815	1944	.419	149	453	.329	515	681	.756	352	723	1075	493	633	8	233	496	128	2294	71.7

• The Monarchs went 14-18 overall (10-6 home, 4-12 road) in 2002.

- After a 3-15 start and a first half riddled with injuries the Monarchs came back in the second half of the season to win 11 of their final 14 games (11-3).
- Sacramento was 10-4 when scoring 70 or more points.
- Sacramento was 9-2 when holding their opponents under 70 points.

2002 GAME-BY-GAME RESULTS

1101

ICH

1111

111

211

111

TH.

.

1000

		- 4	11-12-	21	- 91	1110	n Lo	001						
	DATE	SCORE	OPPONENT	W/L	REC.	ATT.	MONARCH	IS HIGH PTS/	/REB/AST		OPPONENT HI	GH PTS/REB/A	ST	
	6/1	63-61	vs. Minnesota	L	0-1	17,317		/Smith 8/Pen			Smith 23/Will			
	6/6	86-73	at Portland	L	0-2	6,441		/Smith & H(cheiro 6	Jackson 15/Bu			
	6/9	75-62	at Houston	L	0-3	10,245		/Maïga 7/Pe			Thompson 23/			
	6/11	72-63	at Minnesota	L	0-4	5,373		7/Maïga 7/H		icheiro 5	Smith 22/Prid			
	6/13	78-77*	vs. New York	W	1-4	6,661		23/Frett 7/I			Mabika 19/Le		/Westherspoon 12	-
	6/15	72-66* 78-63	vs. Los Angele at Phoenix	s L L	1-5 1-6	11,658 7,199		/Penicheiro & S orn 19/Penich			Gillom 17/Gillo)	
	6/18 6/20	72-64	vs. Seattle	Ŵ	2-6	7,259		/Frett 7/Penic		IIEIIO 7	Jackson 15/Ja		un 11 /Vod 4	
	6/22	77-61	vs. Utah	Ľ	2-0	11,208		four with 5/1					on &Ferdinand 4	
	6/23	86-60	at Seattle	Ĺ	2-8	6,138		Wolters 5/N			Vodichkova 15			
	6/25	87-86*	vs. Washingto		2-9	6,627		rn 28/Frett 1					Holds. & Sauret 4	
	6/27	73-50	at Cleveland	L	2-10	8,521		/HCorn & Sn		11	Taylor 24/Mel			
	6/28	67-60	at Indiana	L	2-11	6,556		/Frett 8/Nagy			Catchings 21/	Cat. 12/SRich	ard & Williams 3	
	6/30	71-60	at Detroit	L	2-12	5,962	Smith 13	/Frett & Smith	h 7/Frett &	Nagy 3	Cash 19/Cash			
	7/5	87-65	at Los Angeles		2-13	12,219		orn 18/Wolter			Leslie 16/Lesli			
	7/7	74-59	at Portland	L	2-14	7,342		/Smith 10/N			Walker 15/Fol			
	7/11	71-69	vs. Cleveland	W	3-14	8,551		/Griffith 10/F			Wauters 18/To			
	7/12	74-60	vs. Houston	L	3-15	11,081		/Bolton 5/Per			Swoopes 15/T			
	7/17	78-62	at Miami	W	4-15	15,519		/Griffith 9/Pe					(imbrough & Len. 1	2
	7/19 7/21	70-51 62-60	at Charlotte vs. Orlando	L	4-16 5-16	7,246 7,564		/Griffith 10/I /Smith 13/Pe			Miller 16/Stins Johnson 21/Jo		on & Salar A	
	7/25	81-80*	vs. Portland	W	6-16	7,398		/Griffith 14/I			Figgs 22/Folk		on & Jules 4	
	7/27	79-64	at Phoenix	Ŵ	7-16	9,344		/Griffith 6/th			Christensen 10		E Ine	
	7/28	66-56	vs. Minnesota		8-16	6,778		hith 21/Grif. 1		& Pen. 3	Smith 19/Mod		5010	
	7/30	74-65	vs. Indiana	Ŵ	9-16	6,482		/three with 5			Catchings 24/		atchinas 5	
	8/1	80-71	vs. Utah	W	10-16	6,905		/Smith 12/P			Dydek 27/Dyd		3	
	8/3	81-71	vs. Los Angele	s L	10-17	11,408	Griffith 28	/Griffith 15/I	Penicheiro 16	5	Mabika 20/Le	alie 9/Mabika	9	
	8/6	73-70	vs. Phoenix	W	11-17	6,591	Penicheiro	21/Griffith 7	/Penicheiro	10	Gillom 22/Will	iams 7/Moises	4	
	8/8	82-72	at Orlando	W	12-17	5,735		rn 20/Griffith		eiro 12	Palmer 17/Pal			
	8/10	61-59	at Houston	W	13-17	14,638		/Griffith 9/Pe			Swoopes 32/S			
	8/12	81-79	at Utah	L	13-18	10,985		/Griffith 13/P			Dydek 19/Goo			
	8/13	69-61	vs. Seattle	W	14-18	10,691	Grittith 19	/Smith 8/Pe	nicheiro 5		Edwards 18/Jo	ickson 9/tour v	vith 2	
	"Denotes o	vertime game												
			2002	WESTERN	CONFEREN	ICE								
		WNBA F				W	L	PCT	GB	HOME	ROAD	LAST-10	STREAK	
		STAND		os Angele: Iouston	5	25 24	7 8	.781 .750	1	12-4 14-2	13-3 10-6	7-3 8-2	Won3 Won1	
				Jtah		24	12	.625	5	12-4	8-8	5-5	Won1	
				Seattle		17	15	.531	8	10-6	7-9	7-3	Lost1	
			F	Portland		16	16	.500	9	9-7	7-9	3-7	Lost4	
				SACRAMEN	ITO	14	18	.437	11	10-6	4-12	8-2	WON1	
				hoenix		11	21	.344	14	10-6	1-15	3-7	Lost1	
			1	Winnesota		10	22	.312	15	7-9	3-13	3-7	Lost3	
			F	ASTERN C	ONFEREN	CF								
					.om Enen	W	L	PCT	GB	HOME	ROAD	LAST-10	STREAK	
			(Charlotte		18	14	.562		11-5	7-9	5-5	Won4	
				New York		18	14	.562		10-6	8-8	5-5	Lost2	
				Nashingtor	1	17	15	.531	1	9-7	8-8	2-8	Lost1	
				ndiana Drlando		16 16	16 16	.500 .500	2 2	10-6 10-6	6-10 6-10	7-3 6-4	Won2 Won2	
				Miami		10	10	.469	3	9-7	6-10	0-4 5-5	Won12 Won1	
				leveland		10	22	.312	8	4-12	6-10	2-8	Lost6	
				Detroit		9	23	.281	9	7-9	2-14	5-5	Lost2	
		w	/NBA	WESTERN (CONFEREN	CE ROUND 1			EASTE	RN CONF	ERENCE ROUND	1		
				Los Angele						York wins				
1	(HOME	TEAM L		\ug. 15́		les 78, SEATT			Aug. 1		w York 55, IND			
		IN C	CAPS) A	lug. 17	LOS ANG	ELES 69, Sea	ittle 59		Aug. 1		W YORK 84, Inc			
									Aug. 2	20 NE	W YORK 75, In	liana 60		
í.				Utah wins					11/		20			
				lug. 16 lug. 18		66, UTAH 59 N 83, Utah 7			Aug. 1	<i>hington wi</i> 15 Wi	<i>ns 2-0</i> Ashington 74,	Charlotte 62		
				lug. 20		1 72, Utah 7			Aug. 1		ashington 62, Cl			
1				-					-					
				VESTERN C							ERENCE FINALS			
				Los Angele.			17			York wins				
				lug. 22		les 75, UTAH			Aug. 2		W York 74, WAS			
			μ	lug. 24	LUS ANG	ELES 103, Ut			Aug. 2 Aug. 2		W YORK 96, W W YORK 64, W			
							WNBA FINAL	S	MUY. 2		IONA 04, W	10110101		

Los Angeles wins 2-0 Aug. 29 Los Angeles 71, NEW YORK 63 Aug. 31 LOS ANGELES 69, New York 66



FRONT ROW - from left to right: General Manager Jerry Reynolds, DeMya Walker, Hamchétou Maïga, Yolanda Griffith, Ticha Penicheiro, Chantelle Anderson, Tangela Smith, Assistant General Manager John Whisenant. BACK ROW - from left: Assistant Coaches Steve Shuman, Monique Ambers & Michele Cherry, Head Coach Maura McHugh, Lady Grooms, Edna Cambell, Ruthie Bolton, Kara Lawson, La'Keshia Frett, Equipment Manager Marcella Valdez, Strength & Conditioning Coach Al Biancani, Head Trainer Jill Jackson.

				F	IELD GOA	LS	3-	POINT I	G	F	REE THRO	OWS	R	EBOUND	S	м	SCELLA	NEOU	s			s	CORING
PLAYER	G	GS	MIN	FG	FGA	PCT	FG	FGA	PCT	FT	FTA	PCT	OFF	DEF	TOT	AST	PF	DQ	STL	TO	BLK	PTS	AVG
Griffith	34	34	1015	161	332	.485	0	2	.000	147	190	.774	92	156	248	46	125	3	57	75	39	469	13.8
Smith	34	34	986	188	427	.440	13	49	.265	41	58	.707	61	126	187	52	103	2	43	56	32	430	12.6
Walker	34	21	740	111	242	.459	2	15	.133	83	143	.580	61	88	149	47	95	0	25	69	23	307	9.0
Campbell	34	34	724	98	244	.402	46	111	.414	25	33	.758	17	53	70	43	42	0	21	43	5	267	7.9
Lawson	34	0	769	89	227	.392	54	135	.400	31	40	.775	30	77	107	56	4	0	15	42	5	263	7.7
Penicheiro	34	34	1089	62	205	.302	15	60	.250	44	76	.579	29	90	119	229	76	1	61	81	1	183	5.4
Bolton	33	0	521	55	175	.314	19	98	.194	20	26	.769	15	42	57	35	52	0	33	21	2	149	4.5
Grooms	34	9	470	45	112	.402	0	1	.000	21	26	.808.	15	31	46	29	27	0	17	21	5	111	3.3
Maïga	22	0	190	17	52	.327	0	0	-	8	20	.400	13	24	37	14	27	0	18	14	2	42	1.9
Anderson	26	0	171	19	44	.432	0	0	-	4	12	.333	7	17	24	5	33	1	5	17	5	42	1.6
Frett	24	4	150	17	47	.362	1	2	.500	1	2	.500	9	14	23	12	16	0	2	10	3	36	1.5
MONARCHS	34		6825	862	2107	.409	150	473	.317	425	626	.679	349	718	1067	568	641	7	297	461	122	2299	67.6
OPPONENTS	34		6825	816	1991	.410	149	467	.319	435	597	.729	345	751	1096	516	640	9	224	576	141	2216	65.2

- TEAM NOTES • The Monarchs went 19-15 overall (12-5 at home, 7-10 road) in 2003.
 - After an 8-11 start the Monarchs finished the second half of the season with a league best 11-4 post-All-Star break record.
 - Sacramento proceeded to the WNBA playoffs for the fourth time in five seasons and advanced to the WNBA Western Conference Finals for the second time in franchise history.

2003 GAME-BY-GAME RESULTS

DATE	SCORE	OPPONENT	W/L	REC.	ATT.	N	NONARCHS HIGH I	PTS/REB/AST		OPPONENT H	IGH PTS/R	EB/AST
5/22	65-56	at Phoenix	W	1-0	9,303	G	riffith 27/Griffith 1	11/Penicheiro 3		Brown 15/Ch	ristensen 7	/Brown 4
5/24	71-72	at Minnesota	L	1-1	10,967	S	mith 24/Smith &	Griffith 8/Penich	eiro 5	Abrosimova 23	3/Williams	8/Smith 6
5/30	69-49	vs. Phoenix	W	2-1	17,317	G	riffith 22/Smith &	Griffith 9/Penich	neiro 14	Pierson 13/W	illiams 8/.	lackson 6
5/3	56-70	at Seattle	L	2-2	4,528	S	mith 14/Griffith 1	1/Penicheiro 7		Jackson 22/Ja	ackson 13,	/Bird 5
5/5	61-63	at Los Angeles	L	2-3	10,219	V	Valker 15/Griffith 1	7/Penicheiro 9		Dixon & Mabi	ka 15/Les	lie 12/Milton 5
5/7	61-79	vs. Los Angeles	L	2-4	10,481	S	mith 12/Smith 11	/Grooms 3		Leslie 21/Lesl	ie 13/Teas	sely 7
5/10	66-71	at Houston	L	2-5	7,174	S	mith 17/Smith &	Griffith 6/Penich	eiro 6	Thompson 22,	/Canty 10	/Canty & Figgs 6
6/12	68-55	vs. Minnesota	W	3-5	6,011	S	mith 17/Griffith 7	/Penicheiro 4		Williams 15/4	brosimova	10/Abrosimova 3
6/14	67-79	vs. Indiana	L	3-6	6,982	S	mith 17/Campbell	& Walker 7/Per	n. 10	Williams 24/	Nilliams 11	I/Ivey & Catchings 4
6/17	61-70	at New York	L	3-7	10,711	G	riffith 21/Griffith 1	16/Penicheiro 7		Johnson 18/B	aranova 7	/Hammon 4
6/18	69-61	at Washington	W	4-7	14,056	G	riffith 22/Griffith 8	B/Penicheiro 6		Holdsclaw 17	/Holds. 17	/Burgess & DalShum.4
6/21	69-64	vs. Seattle	W	5-7	9,269	G	riffith 22/Griffith 1	12/Penicheiro 9		Jackson 19/Ja	ackson 9/F	Bird 6
6/24	57-60	vs. San Antonia	l L	5-8	6,029	S	mith 12/Griffith 1	1/Penicheiro 8		Ferdinand 17/	Goodson 9	/Ferdinand 5
6/28	69-60	at Los Angeles	W	6-8	10,102	G	riffith 24/Griffith 1	10/Penichiero 5		Dixon 20/Milt	ton 9/Dixe	in 4
1/2	83-62	vs. Washington	W	7-8	6,336	G	riffith 20/Walker	5/Penicheiro 5		Miller 15/Hol	dsclaw 8/F	Burgess 3
7/4	67-69	at Connecticut	L	7-9	4,038	G	riffith 15/Griffith 1	10/Penicheiro 8		Sales 22/Dou	glas &Wyc	koff 9/Johnson 8
7/5	65-67	at Charlotte	L	7-10	6,386	G	riffith 17/Lawson	7/Penicheiro 5		Enis & Feaster	19/Sutto	n-Brown 11/Staley 8
7/8	59-77	at Minnesota	L	7-11	5,113	G	riffith 17/Griffith 1	16/Penicheiro 4		Smith 26/Abr	osimova 8,	/Edwards 6
7/10	89-76	vs. San Antonia	W	8-11	9,635	G	iriffith 18/Smith 1	2/Penicheiro 11		Quick 22/Dyd	ek 8/Azzi	& Ferdinand 3
7/15	66-57	at Cleveland	W	9-11	11,940	S	mith 22/Walker 7	/Penicheiro 15		Taylor 18/Tho	mas 9/Da	rling 6
7/17	62-60	at San Antonio	W	10-11	8,383	G	riffith 17/Walker	& Pen. 6/Peniche	eiro 10	Three with 13	/Crawley &	& Dydek 7/Azzi 5
7/19	71-74	vs. Houston	L	10-12	9,019	S	mith 15/Griffith &	Smith 5/Penich	eiro 7	Swoopes 29/	Swoopes 8	/Swoopes 7
7/24	67-53	vs. New York	W	11-12	7,402	S	mith 12/Smith 5/	/Penicheiro 5		Johnson 11/J	ohnson 8/	Weatherspoon 3
7/26	76-63	vs. Seattle	W	12-12	7,411	V	Valker 21/Grif. &	Lawson 6/Penich	eiro 10	Jackson 23/Ja	ackson 10,	/Brondello & Bird 5
7/31	83-75	vs. Los Angeles	W	13-12	8,671	L	awson 24/Griffith	& Smith 7/Penic	heiro 5	Teasley 23/M	ilton & Teo	isley 8/Teasley 9
B/3	76-60	vs. Charlotte	W	14-12	7,085	T	hree with 15/Wall	ker 6/Penicheiro	9	Stinson 21/Si	utton-Brown	n 8/Staley 5
B/5	47-74	at Houston	L	14-13	7,493	C	amp. & Walker 9/	Lawson 11/Peni	cheiro 4	Thompson 18,	/Snow 11,	/Swoopes 5
B/7	86-61	at San Antonio	W	15-13	9,573	B	olton & Walker 13	3/Walker 8/Penio	theiro 10	Jackson 15/G	oodson 6/	'Goodson & Azzi 4
B/9	73-77	vs. Minnesota	L	15-14	10,209	٧	Valker 18/Walker	12/Penicheiro 5		Smith 27/Abr	osimova &	Edwards 6/Edwards 7
8/15	75-63	vs. Detroit	W	16-14	8,766	S	mith 20/Smith 8/	/Penicheiro 4		Cash 19/Riley	11/Nolar	14
8/16	65-61*	at Phoenix	W	17-14	10,203	G	riffith 16/Griffith 1	12/Griffith & Pen	icheiro 4	DeForge 15/D)eForge 9/	'DeForge 7
8/21	62-54	vs. Houston	W	18-14	9,173	S	mith 14/Walker 8	Smith 6/Penich	eiro 5	Thompson 17,	/Arcain &	Snow 7/Arcain 4
8/23	61-54	vs. Phoenix	W	19-14	15,782	G	riffith 15/Smith 9	/Smith & Penich	eiro 3	DeForge 14/V	Villiams 7/	Jackson 4
8/25	57-70	at Seattle	L	19-15	7,295	S	mith 13/Griffith 1	0/Penichiero 7		Jackson 18/Ja	ackson 9/F	Bird 8
*Denotes	overtime game											
			TERN CON			DCT	CD	HONE			CT 10	CTDEAK
	WNBA FI		ngeles	W 24	L 10	PCT .706	GB	HOME 11-6	ROA 13-		ST-10 6-4	STREAK Won 5
	STANDI											WUII J
		Hous	ton	20	14	.588	4	14-3	6-1	1	5-5	Lost 3

110031011	20	17			140	011	55	LUSI U
SACRAMENTO	19	15	.559	5	12-5	7-10	7-3	LOST 1
Minnesota	18	16	.529	6	11-6	7-10	5-5	Lost 2
Seattle	18	16	.529	6	13-4	5-12	4-6	Won 2
San Antonio	12	22	.353	12	9-8	3-14	4-6	Lost 2
Phoenix	8	26	.235	16	6-11	2-15	3-7	Lost 1
EASTERN CONF	ERENO	E						
	W	_ L	PCT	GB	HOME	ROAD	LAST-10	STREAK
Detroit	25	9	.735		13-4	12-5	7-3	Won 4
Charlotte	18	16	.529	7	13-4	5-12	5-5	Lost 1
Connecticut	18	16	.529	7	10-7	8-9	5-5	Won 3
Cleveland	17	17	.500	8	11-6	6-11	6-4	Won 1
Indiana	16	18	.471	9	11-6	5-12	3-7	Lost 1
New York	16	ið	.471	9	11-6	5-12	5-5	Lost 2
Washinaton	9	25	.265	16	3-14	6-11	4-6	Lost 4
3								

WNBA PLAYOFF

1101

LCI.

1111

1111

211

111

111

TH.

101

WNBA	WESTERN CON	IFERENCE ROUND 1
PLAYOFFS	Los Angeles v	vins 2-1
(HOME TEAM LISTED	Aug. 28	MINNESOTA 74, I
IN CAPS)	Aug. 30 Sept. 1	LOS ANGELES 80, LOS ANGELES 74,

ug. 28	MINNESOTA 74, Los Angeles 72
ug. 30	LOS ANGELES 80, Minnesota 69
ept. 1	LOS ANGELES 74, Minnesota 64

Sacramento wins 2	2-1
Aug. 29	SACRAMENTO 65, Houston 59
Aug. 31	HOUSTON 69, Sacramento 48
Sept. 2	SACRAMENTO 70, Houston 68

WESTERN CONFERENCE FINALS

Los Angeles w	vins 2-1
Sept. 5	SACRAMENTO 77, Los Angeles 69
Sept. 7	LOS ANGELES 79, Sacramento 54
Sept. 8	LOS ANGELES 66, Sacramento 63

LOS ANGELES 66, Sacramento 63
WNBA FINALS
Detroit wins, 2-1
Sept. 12
Sept. 14
Sept. 16

oit wins, 2-1	
12	LOS ANGELES 75, Detroit 63
14	DETROIT 62, Los Angeles 61
16	DETROIT 83, Los Angeles 78

EASTERN CONFERENCE ROUND 1

Connecticut wins 2-0 CONNECTICUT 68, Charlotte 66 Connecticut 68, CHARLOTTE 62 Aug. 28 Aug. 30


EASTERN CONFERENCE FINALS

Detroit wins 2-0

Sept. 5 Sept. 7

Detroit 73, CONNECTICUT 63 DETROIT 79, Connecticut 73

2004 MONARCHS



FRONT ROW - from left to right, Rebekkah Brunson, Chantelle Anderson, Ticha Penicheiro, Yolanda Griffith, DeMya Walker, Tangela Smith BACK ROW - from left to right, Assistant Coach Monique Ambers, Assistant Coach Tom Abatemarco, Head Coach/General Manager John Whisenant, Hamchétou Maïga, Giuliana Mendiola, Ruthie Bolton, Kara Lawson, Edna Campbell, Lady Grooms, Trainer Jill Jackson, Strength Coach Al Biancani, Equipment Manager Marcella Valdez, Assistant Coach Steve Shuman.

				F	IELD GO	ALS	3	-POINT	FG	FF	REE THRO	OWS	R	EBOUN	DS	М	ISCELLAI	NEOUS				SC	ORING
PLAYER	G	GS	MIN	FG	FGA	PCT	FG	FGA	PCT	FT	FTA	PCT	OFF	DEF	TOT	AST	PF	DQ	STL	TO	BLK	PTS	AVG
Griffith	34	34	1031	177	341	.519	0	1	.000	140	186	.753	122	124	246	42	99	2	75	59	41	494	14.5
Smith	34	33	908	165	401	.411	5	29	.172	45	56	.804	46	92	138	50	86	0	38	53	25	380	11.2
Lawson	34	10	827	103	245	.420	51	134	.381	37	44	.841	12	65	77	68	41	0	21	53	8	294	8.6
Walker	34	34	884	111	267	.416	0	10	.000	62	103	.602	72	71	143	86	109	1	26	86	13	284	8.4
Penicheiro	33	32	970	63	178	.354	23	68	.338	50	70	.714	14	88	102	163	64	0	64	72	2	199	6.0
Bolton	34	4	469	57	154	.370	32	79	.405	14	19	.737	17	32	49	31	45	0	23	15	0	160	4.7
Brunson	34	1	494	59	140	.421	0	0	-	33	46	.717	42	80	122	19	48	0	23	29	13	151	4.4
Maïga	34	0	480	62	132	.470	0	0	-	16	29	.552	35	36	71	25	63	0	29	49	6	140	4.1
Campbell	22	22	332	29	76	.382	16	39	.410	0	2	.000	3	16	19	16	24	0	5	15	2	74	3.4
Anderson	30	0	231	25	64	.391	0	0	-	27	37	.730	14	20	34	5	46	0	3	25	6	77	2.6
Grooms	28	0	235	19	66	.288	0	0	-	11	12	.917	10	8	18	11	14	0	7	2	2	49	1.8
Mendiola	6	0	39	4	8	.500	2	5	.400	0	0	-	2	3	5	3	2	0	0	3	0	10	1.7
MONARCHS	34		6900	874	2072	.422	129	365	.353	435	604	.720	389	635	1024	519	641	3	314	485	118	2312	68.0
OPPONENTS	34		6900	803	1872	429	161	458	352	474	631	751	310	676	986	513	646	5	241	593	117	2241	65.9

TEAM NOTES • The team finished 18-16 overall (10-7 home, 8-9 road) in 2004.

- The Monarchs were ranked first in the WNBA in steals per game (9.2).
- Sacramento ranked third in the league in offensive rebounds per game (11.4).
- The Monarchs were ranked first in the WNBA forcing opponent's turnovers per game (17.4).

2004 GAME-BY-GAME RESULTS

1101

ICL

1111

1111

1.11

2111

111

100

.

1000


				-										
	DATE	SCORE	OPPONE	NT	W/L	REC.	ATT.	MONA	RCHS HIGH	I PTS/RE	B/AST	OPPONE	ENT HIGH PTS/REB//	AST
	5/20	72-66	at Phoen		W	1-0	10,493		17/Griffith				2/Taylor 5/DeForge	
	5/22	69-61	vs. Minn		Ĺ	1-1	17,317		19/Bruns				2/Williams 10/Edwa	
	5/28	72-63	at San A		Ĺ	1-2	8,054				th & Penicheiro 3		17/Dydek 10/John	
	5/30	63-57	at Houst		ī	1-3	7,317		13/Giffith				on 27/Snow 7/HCo	
	6/3	68-51	vs. Los A		W	2-3	7,625				er & Penicheiro 3		11/Milton-Jones 8/Te	
	6/5	65-63	vs. Seatt		L	2-4	7,094		20/Griffith				/Jackson 8/Sam 8	
	6/12	83-76	vs. Conn	ecticut	L	2-5	7,770		15/Griffith				/McWilliams-Franklin	11/Sales 5
	6/16	63-50	at Indian		L	2-6	6,422		17/Griffith				s 18/Williams 7/Cat	
	6/17	60-50	at Minne	sota	W	3-6	4,122		13/Griffith				6/Smith 5/Edwards	
	6/19	84-74	vs. Detro	it	L	3-7	8,065		21/Griffith				/Riley 6/Powell 8	
	6/25	61-55	vs. Hous		W	4-7	7,536		22/Griffith				s 25/Snow 10/Canty	16
	6/27	63-57	vs. Phoe	nix	W	5-7	7,453				neiro 7/Penicheiro		6/Taylor 7/Moore 4	
	7/1	73-47	vs. New	York	W	6-7	7,826	Smith	, 17/Lawsor	n 7/Penic	heiro 7	Johnson	17/Baranova 9/Joh	nson & Hammon 3
	7/3	75-61	at Seattle	e	L	6-8	7,467		17/Griffith				32/Jackson 12/Bird	
	7/6	73-66	at New Y	/ork	L	6-9	9,691		17/Brunso				1 26/Christon & Whit	
	7/9	85-70	at Conne	cticut	W	7-9	6,771	Lawsor	1 21/Walk	er 8/Peni	icheiro 10	McWillia	ms-Franklin 18/Palm	er 8/Whalen 5
	7/11	83-73*	at Minne	sota	L	7-10	6,324				er & Penicheiro 4		4/Hayden 7/Smith, .	
	7/12	67-51	at Detroi	t	W	8-10	8,852	Bolton	11/Anders	on 7/Per	nicheiro 5	Nolan &	Riley 11/Nolan 10/	Nolan 4
	7/15	66-63	vs. Seatt	le	L	8-11	11,275	Bolton	14/Griffith	7/Penic	heiro 3	Jackson	18/Vodichkova 7/Le	nnox 6
	7/17	79-70	at Los Ar	ngeles	W	9-11	13,836	Griffith	15/Griffith	n 7/Penic	heiro 6	Leslie 22	2/Leslie 12/Teasley (5
	7/18	81-71	vs. Wash	ington	W	10-11	7,020	Smith	17/Smith	8/Walker	r 7	Beard 2	7/Holdsclaw 10/Bea	rd 3
	7/22	71-69	vs. Phoe	nix	L	10-12	7,021	Peniche	eiro 15/Wo	lker 7/S	mith 4	Taurasi 2	2/Taurasi 8/Taylor 6	i i
	7/25	71-62	vs. India	na	W	11-12	7,621	Griffith	20/Griffith	n 8/Walk	er 5	Williams	17/Williams 8/Whi	te 5
	7/29	85-80*	vs. Los A	ngeles	L	11-13	9,552	Lawsor	n 20/Griffit	h 16/Pe	nicheiro 8	Mabika	24/Leslie 12/Dixon	5
	7/31	62-61	vs. Charl	otte	W	12-13	7,904	Smith	13/Griffith	& Walke	r 5/Walker 4	Feaster	16/Sutton-Brown 8/	Staley 8
	9/1	73-65	at Seattle	e	W	13-13	8,408	Griffith	18/Griffith	n 8/Penic	cheiro 6	Lennox	19/Vodichkova 7/Ba	rnes 4
	9/2	66-64	vs. San A		W	14-13	9,136		16/Griffith				24/Randall 7/Johnso	
	9/4	80-70	at San A	ntonio	W	15-13	9,246	Griffith	17/Griffith	n 6/Penic	cheiro 9	Dydek, (Good. & Thomas 12/	Dydek 6/Johnson 9
	9/7	67-63*	at Washi		L	15-14	9,205		n 14/Bruns				D/Sanford 13/Beard	
	9/9	74-69	at Charlo		L	15-15	5,321		16/Griffith				23/Smith-Taylor 7/S	taley 9
	9/12	65-52	at Los Ar		L		10,195		17/Griffith				3/Dixon 8/Dixon 7	1. 1
	9/16	71-62	at Houst		W	16-16	8,500		17/Smith				on 28/Blue 7/Thomp	
	9/18	68-48	vs. Hous		W		11,374		23/Brunso				on 18/Snow 9/Canty	
	9/19	72-63	vs. Minn	esota	W	18-16	9,875	Griffith	18/Griffith	n //Laws	ion 8	Abrosimo	ova 21/Ohlde 7/Darl	ing /
	*Denotes over	rime game												
		20	004	WESTERN										
	w	NBA FI		WLJILKI	COM	W	1		PCT	GB	HOME	ROAD	LAST-10	STREAK
		TANDIN		Los Ange	les	25	5		735		15-2	10-7	8-2	Won 1
				Seattle		20			588	5	13-4	7-10	4-6	Lost 1
				Minnesot		18			529 529	7	11-6 10-7	7-10 8-9	4-6 7-3	Lost 1
				SACRAM Phoenix	CIVIO	18			500	8	10-7	7-10	5-5	WON 3 Won 1
				Houston		13			382	12	9-8	4-13	3-7	Lost 3
				San Anto	nio	9			265	16	6-11	3-14	3-7	Won 1
				EASTERN	CONE	EDENCE								
				LAJILKI	COM	W	1	L	PCT	GB	HOME	ROAD	LAST-10	STREAK
				Connectio		18			529	-	10-7	8-9	6-4	Won 1
				New York		18		6.	529		11-6	7-10	6-4	Won 3
				Detroit		17			500 500		8-9	9-8	6-4 7-3	Won 3
1				Washingt Charlotte	011	16			471	2	11-6 10-7	6-11 6-11	4-6	Lost 1 Lost 3
				Indiana		15			441	3	10-7	5-12	3-7	Lost 4
t.			IBA			ERENCE RO	UND 1				EASTERN CONFE		IND 1	
		PLAYO		Sacrame	nto wii	7 <i>5 2</i> -7 CACDAMEN	10 72 1.		0		New York wins			
	(HOME T			Sept. 24 Sept. 26		LOS ANGEI	ITO 72, Los LES 71, Sa	ramento ⁴	57		Sept. 24 Sept. 26	Detroit 76	'5, DETROIT 62 NEW YORK 66	
1		IN CA	(PS)	Sept. 28			o 73, LOS				Sept. 28		66, Detroit 64	
				Contil	vine 2	n					Connecticut	21		
1				Seattle w Sept. 25		Seattle 70	, MINNESO				Connecticut win Sept. 25	WASHINGT	DN 67, Connecticut 5	9
				Sept. 27			4, Minneso				Sept. 27	CONNECTIC	DN 67, Connecticut 5 UT 80, Washington 7	0
				WESTERN	CONF	ERENCE FIN	AIS				Sept. 29	CONNECTIC	UT 76, Washington 5	0
1				Seattle w							EASTERN CONFE	RENCE FIN	ALS	
				Oct. 1		SACRAMEN	ITO 74, Se	attle 72 O	T		Connecticut win			
				Oct. 3		SEATTLE 6	6, Sacrame 2, Sacrame	nto 54			Oct. 1		61, NEW YORK 51	
1				Oct. 5		SEALLE 8	z, Sacrame	nto 62			Oct. 3	CONNECTIC	UT 60, New York 57	

WNBA FINALS Seattle wins, 2-1

Oct. 8 Oct. 10 Oct. 12 CONNECTICUT 68, Seattle 64

SEATTLE 67, Connecticut 65 SEATTLE 74, Connecticut 60

2005 MONARCHS



FRONT ROW: Olympia Scott, Erin Buescher, DeMya Walker, Yolanda Griffith, Nicole Powell, Rebekkah Brunson, Sui Feifei. BACK ROW: Assistant Coach Monique Ambers, Head Coach/General Manager John Whisenant, Assistant Coach Tom Abatemarco, Chelsea Newton, Kristin Haynie, Kara Lawson, Ticha Penicheiro, Miao Li Jie, Hamchétou Maïga-Ba, Head Athletic Trainer Jill Jackson, Equipment Manager Jill Culbertson.

				F	IELD GO	ALS	3	POINT F	G	FR	REE THRO	WS	R	BOUND	s	м	ISCELLAI	NEOUS				S	CORING
PLAYER	G	GS	MIN	FG	FGA	PCT	FG	FGA	PCT	FT	FTA	PCT	OFF	DEF	TOT	AST	PF	DQ	STL	TO	BLK	PTS	AVG
Walker	22	19	598	125	234	.534	1	1	1.000	60	93	.645	47	70	117	48	66	1	28	69	13	311	14.1
Griffith	34	33	962	173	357	.485	0	0	.000	123	174	.707	87	136	223	52	98	0	42	68	31	469	13.8
Powell	34	34	988	120	317	.379	66	159	.415	58	72	.806	32	92	124	62	83	0	39	44	16	364	10.7
Lawson	24	1	508	65	148	.439	36	81	.444	26	31	.839	7	26	33	37	28	0	13	22	3	192	8.0
Brunson	34	16	722	105	246	.427	0	0	.000	55	92	.598	75	112	187	16	61	0	28	42	15	265	7.8
Penicheiro	34	33	927	54	172	.314	8	41	.195	79	100	.790	8	89	97	149	64	0	48	67	6	195	5.7
Newton	34	34	715	60	149	.403	6	25	.240	22	36	.611	32	34	66	55	102	0	24	37	9	148	4.4
Maïga	34	0	408	59	131	.450	0	0	.000	11	35	.314	31	36	67	30	69	0	24	42	6	129	3.8
Haynie	30	0	434	40	117	.342	5	32	.156	19	23	.826	19	43	62	43	41	0	33	35	1	104	3.5
Buescher	23	0	209	28	40	.700	0	0	.000	20	34	.588	14	15	29	14	29	0	16	26	5	76	3.3
Scott-Richards	on 18	0	170	14	39	.359	0	0	.000	10	20	.500	17	16	33	5	27	0	4	22	2	38	2.1
Feifei	5	0	24	1	6	.167	1	1	1.000	4	4	1.000	0	- 1	1	3	3	0	0	2	0	7	1.4
Miao	18	0	135	9	30	.300	6	20	.300	7	7	1.000	0	4	4	13	13	0	5	15	1	31	1.7
MONARCHS	34		6800	853	1986	.430	129	360	.358	494	721	.685	369	674	1043	527	684	0	304	500	108	2329	68.5
OPPONENTS	34		6800	751	1823	.412	113	376	.301	478	653	.732	273	694	967	463	723	0	235	622	132	2093	61.6

TEAM NOTES

- Sacramento finished the 2005 regular season with a franchise-best 25-9 overall record (15-2 home, 10-7 road).
- The Monarchs were ranked first in the WNBA in 3-point field goal percentage (.358).
- Sacramento held opponents to the fewest points per game (61.6) in the league.
- The Monarchs were ranked first in the WNBA forcing opponent's turnovers per game (18.3).
- Sacramento was ranked first in the league in opponent's 3-point percentage (.301).
- The Monarchs won the 2005 WNBA Championship, defeating the Connecticut Sun 3 games to 1.

20	05	GAN	1E-1	BY	-GAI	ME	KL	<u>S</u>	π	-75	
----	----	-----	------	----	------	----	----	----------	---	-----	--

THE

Let.

THE P

1111

1111

21

191

1000

11

.....

....

1000

-													
DATE	SCORE	OPPONE	π	W/L	REC	ATT	MONARCHS H	II PTS/REB	S/AST	OPP.	HI PTS/REBS/AST		
5/21	77-72	at Phoeni	х	W	1-0	10,503	Powell & Walke	er 13/ Griffitl	h & Powell 6/Pow	ell 6 DeFo	rge & Taurasi 20/Ro	binson 8/	Taurasi 3
5/27	71-67	at San Ar	itonio	W	2-0	7,550	Griffith 21/Gr				nand 17/Ferdinand		
5/29	67-66	at Minnes	ota	W	3-0	4,190	Griffith 18/Gr	iffith 11/Pe	enicheiro 10	Smit	h 23/Hayden 8/Jac	obs 4	
6/1	60-61	at Indiana	1	L	3-1	7,037	Walker 12/G	iffith 9/Grit	fith 3	Catch	nings 18/Catch. & H	offman 5/	'Catch. 3
6/4	81-53	vs. Los Ai	igeles	W	4-1	17,317	Powell 22/ Pe	nicheiro & V	/alker 8/Penicheir	o 9 Holds	sclaw 11/Holdsclaw	10/Hodge	es 3
6/7	65-51	vs. Indiar	a	W	5-1	7,725	Griffith 22/Gr	iffith 9/Pen	icheiro 4	Catch	nings 13/Williams 7,	/Catchings	& Paige 4
6/10	73-61	vs. Phoer	ix	W	6-1	7,524	Griffith 16/W	alker 8/Nev	wton 4	Taylo	r 25/Taylor 8/DeFo	rge 6	
6/11	74-81	at Los An	geles	L	6-2	8,461	Griffith 16/W	alker 7/Grit	fith 5	Holds	sclaw 25/Holdsclaw	7/Teasley	6
6/13	74-68	vs. Houst	on	W	7-2	6,658	Powell 18/Gr	iffith 10/Ne	ewton 6	Swoo	opes 20/Lyttle 6/Sw	voopes 4	
6/17	67-50	vs. Minne		W	8-2	7,780	Powell 18/W				simova 13/Abros. 9,		
6/24	50-61	vs. Conne	cticut	L	8-3	10,067	Walker 16/G				'illiams-F. 15/ McWil		
6/26	62-57	at Washir		W	9-3	11,081	Walker 24/W				d 15/Milton-Jones 7		
6/28	66-70	at Conne		L	9-4	6,789			ker 12/Walker 6		s 19/McWilliams-Fra		
6/30	61-50	at New Y	ork	W	10-4	9,603			enicheiro & Powe		mon 13/Wauters 7/		& Moore 3
7/1	80-63	at Detroit		W	11-4	10,923	Powell 17/Pc				on 22/Ford 12/Pow		
7/3	67-74	at Seattle		L	11-5	8,371			ell 6/Pen. & Walk		son 31/Jackson 13/		
7/14	72-61	vs. San A		W	12-5	10,831	Penicheiro 13				er-Daniel 20/Palmer		
7/16	73-59	vs. Washi	•	W	13-5	7,803			h & Walker 5/Per		d 15/Milton-Jones 6		
7/19	54-58	at Housta		L	13-6	6,375	Walker 21/G				opes 22/Lyttle & Phi		
7/22	63-73	vs. New '		L	13-7	6,490	Griffith 18/Br				mon 15/Baranova 8		& Johnson 4
7/24	91-51 64-54	vs. Detroi vs. Charlo		W	14-7 15-7	7,297 6.264	Powell 25/Br				ton 11/Ford 8/Cash		
7/26 7/29	64-54 79-59			W	16-7	6,264 7,502	Griffith 20/Gr		ewton & Penichei		h 19/Smith 10/Stal e 14/Whitmore 6/C		
7/31	67-54	vs. Los Ar vs. Minne		W	10-7	5,708	Brunson 14/8				e 10/Ohlde 9/Jacob		
8/2	67-57	at San Ar		W	18-7	6,310	Griffith 21/Gr				stra 12/three with 7		5
8/4	76-58	at Charlot		W	19-7	4,030	Brunson 16/0				on-Brown 13/Goodso		
8/7	55-45	vs. Houst		w	20-7	7,471	Lawson 13/G				n & Swoopes 10/Ar		
8/12	62-76	at Phoeni		Ľ	20-8	7,512	Powell 20/Br				r 23/Stepanova 7/1		псу т
8/16	72-63	at Los An		Ŵ	21-8	9,205			unson 12/Pen. 5		ka 12/Holdsclaw &		/Holdsclaw 4
8/18	64-57	vs. San A		Ŵ	22-8	6,767			riffith & Penicheiro		son 14/Four with 3/		
8/20	75-65	vs. Seattl		Ŵ	23-8	13,027	Griffith 26/Br				son 16/Jackson 15/		
8/23	76-70	vs. Phoer		Ŵ	24-8	8,982			enicheiro & Powel		isi 19/Vodichkova 1		5
8/25	63-76	at Seattle		i.	24-9	9,686	Powell 17/Br				e 17/Castro Marques		
8/27	61-52	at Minnes		W	25-9	6,722	Griffith 17/Br				e 18/Lassiter 7/thre		
*Denotes	overtime game												
	20		WESTERN	CONF	ERENCE		DCT	CD	HOME	BOAD	1457 10	стог	W
	WNBA FIN		SACRAME	OTIN	W 25	L 9	PCT .735	GB	HOME 15-2	ROAD 10-7	LAST-10 8-2	STRE/ WON	1
	STANDIN		Seattle	MIU	20	14	.588	5.0	14-3	6-11	6-4	Won	3
			Houston		19	15	.559	6.0	11-6	8-9	5-5	Won	ž
			Los Angel	es	17	17	.500	8.0	11-6	6-11	5-5 5-5	Lost	1
			Phoenix		16	18	.471	9.0	11-6	5-12	5-5 3-7	Lost	3
			Minnesota San Antor		14	20 27	.412 .206	11.0 18.0	11-6 5-12	3-14 2-15	3-7 1-9	Lost Lost	4 9
			JUIT AITIUI	110		21	.200	10.0	J-12	2-13	1-7	LUSI	/
			EASTERN	CONFE									
			· .		W	L	PCT	GB	HOME	ROAD	LAST-10	STRE	
			Connectic Indiana	UT	26 21	8 13	.765	5.0	14-3 14-3	12-5 7-10	8-2 6-4	Won Won	2
			New York		18	16	.529	8.0	10-7	8-9	6-4	Lost	3
			Detroit		16	18	.471	10.0	12-5	4-13	6-4	Lost	ĩ
			Washingto	on	16	18	.471	10.0	10-7	6-11	4-6	Won	1
			Charlotte		6	28	.176	20.0	5-12	1-16	3-7	Lost	1
	WN	βA	WESTERN	CONFE	RENCE RO	UND 1			EASTERN CONFE	RENCE RO	DUND 1		
	PLAYOF		Houston (wins 3-	0				Indiana wins 2	-0			
(HOME	E TEAM LIST	ED	Aug. 30	9	Seattle 75,	HOUSTON 67	7		Aug. 30	Indiana 6	3, NEW YORK 51		
	IN CAF	' S)	Sept. 1	ł	louston 67	, SEATTLE 64 , SEATTLE 58			Sept. 1	INDIANA S	58, New York 50		
			Sept. 3	ſ		, SEATTLE DO			Connacticut wi	20			
			Carrama	ta wia	- 20				Connecticut wir				
			<i>Sacramer.</i> Aug. 31		S Z-V Sacramente	75, LOS ANG	GELES 72		Aug. 31 Sept. 2	CONNECT	ut 73, DETROIT 62 ICUT 75, Detroit 67		
			Sept. 2	Ģ	SACRAMEN	TO 81, Los Ar	igeles 63						
			ИЕСТГОН						EASTERN CONFE		MAIS		
			western <i>Sacramen</i>		RENCE FIN	ALD			Connecticut wit		MALS		
			Sacramen Sept. 8			73, HOUSTO	N 69 (OT)		Sept. 8		ut 73, INDIANA 68		
			Sept. 10	ġ	SACRAMEN	TO 74, Houst	on 65		Sept. 10		ICUT 77, Indiana 67	(OT)	

WNRA FINAIS

Sacramento v	
Sept. 14	Sacramento 69, CONNECTICUT 65
Sept. 15	CONNECTICUT 77, Sacramento 70 (OT)
Sept. 18	SACRAMENTO 66, Connecticut 55
Sept. 20	SACRAMENTO 62, Connecticut 59

136

"The 2005 WNBA Champions are your Sacramento Monarchs! Rejoice Capitol City, rejoice!" - Jim Kozimor, Radio and Television Play-By-Play Announcer

CHAMPIONS

2005 WNBA

ORLD

1111

H

1 Ici

CHIEF

100

HIL

100

1111

100

11

1.00

PALDING

"What a night, what a series, what a season!... It is with great pleasure to present Coach Whisenant and the entire Sacramento Monarchs team with the 2005 WNBA Trophy!" - Donna Orender, WNBA President

Adecco

50

2006 MONARCHS



FRONT ROW: Brittany Wilkins, Erin Buescher, DeMya Walker, Yolanda Griffith, Nicole Powell, Rebekkah Brunson, Kim Smith. BACK ROW: Assistant Coach Monique Ambers, Head Coach/General Manager John Whisenant, Assistant Coach Tom Abatemarco, Scholanda Robinson, Kara Lawson, Ticha Penicheiro, Kristin Haynie, Hamchétou Maïga-Ba, Equipment Manager Jill Culbertson, Head Athletic Trainer Jill Jackson, Jeff Boe-Hagelis

				F	IELD GO	ALS	3	-POINT FG		FR	EE THRO	NS	R	BOUND	S	M	ISCELLAN	IEOUS				S	CORING
PLAYER	G	GS	MIN	FG	FGA	PCT	FG	FGA	PCT	FT	FTA	PCT	OFF	DEF	TOT	AST	PF	DQ	STL	TO	BLK	PTS	AVG
Griffith	34	34	854	134	293	.457	0	1	.000	139	185	.751	87	132	219	56	74	0	44	66	16	407	12.0
Buescher	34	12	663	117	218	.537	0	2	.000	96	128	.750	78	56	134	35	92	0	33	55	14	330	9.7
Powell	34	34	886	116	309	.375	55	156	.353	40	49	.816	25	106	131	61	82	0	42	47	15	327	9.6
Walker	23	8	438	79	181	.436	0	0	-	55	84	.655	55	37	92	32	53	1	15	36	7	213	9.3
Lawson	34	6	749	96	242	.397	49	123	.398	36	39	.923	11	54	65	56	37	0	20	43	4	277	8.1
Brunson	34	14	597	94	204	.461	0	0	-	44	75	.587	77	114	191	17	65	0	21	40	15	232	6.8
Penicheiro	34	34	846	58	171	.339	6	31	.194	61	77	.792	10	81	91	116	56	0	58	67	2	183	5.4
H. Maïga-Ba	34	7	537	75	158	.475	0	1	.000	27	48	.563	35	38	73	30	80	1	32	45	9	177	5.2
Dorrell	33	21	502	64	172	.372	25	85	.294	18	22	.818	9	27	36	17	43	0	29	39	4	171	5.2
Haynie	34	0	476	55	151	.364	9	30	.300	21	25	.840	20	47	67	68	50	0	27	46	2	140	4.1
Smith	31	0	313	28	84	.333	13	32	.406	5	9	.556	11	28	39	20	33	0	9	22	0	74	2.4
Wilkins	- 4	0	14	3	7	.429	0	0	-	0	0	-	0	0	0	1	5	0	0	2	0	6	1.5
MONARCHS	34		6875	919	2190	.420	157	461	.341	542	741	.731	418	720	1138	509	670	2	330	542	88	2537	74.6
OPPONENTS	34		6875	872	2021	.431	156	507	.308	504	661	.762	294	725	1019	507	687	9	244	633	143	2404	70.7

TEAM NOTES • The Monarchs clinched their fourth consecutive playoff berth, finishing second in the Western Conference with a 21-13 overall record.

- Sacramento ranked first in the WNBA in offensive rebounds per game (12.3).
- The Monarchs finished the season ranked first in forcing opponents turnovers (18.62).

2006 GAME-BY-GAME RESULTS

1101

ICL

1000

1111

1111

. . . .

211

191

111

11

101

-00	10 44	116-0	7-4	m		2300	13					
DATE	SCORE	OPPONENT	W/L	REC	ATT	MONARCHS	HI PTS/RER	5/AST	OPP H	II PTS/REBS/AST		
5/20	105-78	vs. Phoenix	Ŵ	1-0	17,317	Buescher 18				i & Jackson 14/P		
5/23	76-63	at Chicago	Ŵ	2-0	5,112			fith & Penicheiro		ce 11/Robinson &		
5/25	66-81	vs. Houston	Ľ	2.1	6,231	Powell 9/Bru					& Thompson 7/Staley 7	
5/31	87-66	vs. Seattle	Ŵ	3-1	6,055			rson & Penicheiro		n 20/Jackson 8/		
6/2	71-74	vs. San Antoni		3-2	7,123	Lawson 15/I				on 22/Thomas 9/		
6/6	76-90	at Phoenix	L	3-3	7,123			rell 7/three with			odichkova 14/three with 4	e.
6/10	80-70	vs. Chicago	Ŵ	4-3	10.416			9/Buescher & Pov			goysia 10/Perkins 7	'
,	66-73*	at Houston		4-3				rell 9/Haynie & P			Dixon & Thompson 4	
6/14	76-74		L W	4-4 5-4	5,627 7,331							
6/17	76-74 69-80	vs. Seattle		5-5	7,331	Lawson 16/1				x 23/Jackson 9/		
6/18		at Los Angeles						aynie & Powell (a 27/Thomas 9/		
6/21	75-69	vs. San Antoni		6-5	6,902	Buescher 16,				16/Thomas 9/Ja		
6/23	63-77	vs. Los Angele		6-6	7,737			owson & Powell			/Hodges-Lewis 6	
6/25	82-61	vs. Indiana	W	7-6	12,947	Three with 1					Catchings & Sharp 4	
6/27	53-68	at Seattle	L	7-7	7,961	Buescher 12,				8/Jackson 12/Tu		
6/29	87-78	vs. Minnesota	W	8-7	7,395	Buescher 25,					/Williams 13/Abro. 4	
7/1	65-57	at Charlotte	W	9-7	5,493			3/Penicheiro 6		17/Sutton-Brown		
7/2	62-77	at Houston	L	9-8	6,845	Griffith 14/G					woopes 6/Staley 9	
7/6	79-58	at New York	W	10-8	7,751	Buescher 19,					ammon 6/Christon 3	
7/7	73-60	at Washington		11-8	7,847			ith & Pen. 9/Per		15/Melvin 8/thr		
7/9	70-61	vs. Charlotte	W	12-8	6,762	Lawson 16/I				14/Sutton-Brown		
7/15	69-63	vs. Connecticu		13-8	7,997	Griffith 21/P					illiams-F. 10/Phillips 4	
7/18	74-61	at Seattle	W	14-8	11,221	Brunson 15/					5/Lawson-Wade 4	
7/20	71-62	vs. New York	W	15-8	12,876			scher & Haynie		20/Moore 7/Mo		
7/22	86-59	at Minnesota	W	16-8	5,323			e with 5/Peniche		tus 20/Williams 5		
7/25	60-75	at Indiana	L	16-9	5,554	Walker 14/G					& DeForge 6/Catchings 5	
7/26	71-91	at Detroit	L	16-10	9,829	Powell 14/B	runson 8/W	alker 4	Ford 2	4/Ford 11/Nolar	17	
7/28	68-75	at Connecticut	L	16-11	7,558	Powell 17/B	runson 9/La	wson 4	Dougle	as 19/McWilliams	-F. 14/Douglas 6	
7/30	94-61	vs. Detroit	W	17-11	7,369	Brunson 18/1	Burnson 8/H	aynie & Penicheir	o 4 Ford &	Nolan 12/Ford	15/Powell 2	
8/1	74-62	vs. Houston	W	18-11	6,775	Griffith & Wa	lker 16/thre	e with 7/Pen. 6	Snow	18/Swoopes 12/	/Staley 8	
8/3	87-69	at San Antonia	o W	19-11	7,039	Griffith 23/B	runson 9/Pe	enicheiro 8	Bibrzy	cka 19/Feenstra	& Young 8/Johnson 4	
8/5	99-95*	vs. Washingto	n W	20-11	8,340	Griffith & Lav	vson 17/Grit	fith 13/Powell 4	l Beard	23/Beard & Milte	on-J. 6/Beard 9	
8/9	58-69	at Los Angeles	i L	20-12	12,289	Lawson 18/0	Griffith 7/Bu	escher & Haynie	3 Leslie	18/Leslie 10/Ho	ldsclaw 5	
8/10	74-66	vs. Minnesota	W	21-12	8,166	Griffith 18/B	runson 11/t	hree with 4	August	tus 31/Ohlde & V	Villiams 6/Abrosimova 5	
8/13	71-81	at Phoenix	L	21-13	8,150	Lawson 19/1	Powell 7/thr	ee with 3	Tauras	i 29/three with 6	/four with 3	
*Denotes of	overtime game											
			TERN CON	FERENCE	-	PCT	GB	HOME	ROAD	LAST-10	STREAK	
	WNBA FI		Angeles	25	9	.735	UD	15-2	10-7	6-4	Won 2	
	STANDIN	IGS LOSI	RAMENTO	21	13	.618	4.0	14-3	7-10	5-5	LOST 1	
		Hous		18	16	.529	7.0	12-5	6-11	5-5	Won 1	
		Seat		18	16	.529	7.0	9-8	9-8	6-4	Lost 2	
		Phoe		18	16	.529	7.0	10-7	8-9	7-3	Won 7	
			Antonio	13	21	.382	12.0	6-11	7-10	2-8	Lost 1	
		Minr	nesota	10	24	.294	15.0	8-9	2-15	1-9	Lost 3	
		EAS	TERN CONF	ERENCE								
				W	L	PCT	GB	HOME	ROAD	LAST-10	STREAK	
			necticut	26	8	.765	2.0	14-3	12-5	8-2	Lost 2	
		Detro Indic		23 21	11 13	.676 .618	3.0 5.0	14-3 12-5	9-8 9-8	6-4 6-4	Won 1 Lost 1	
			hington	18	16	.010	8.0	12-5	5-12	6-4	Lost 1 Lost 1	
			York	iĭ	23	.324	15.0	7-10	4-13	7-3	Won 2	
			lotte	ii	23	.324	15.0	7-10	4-13	4-6	Won 1	
		Chio		5	29	.147	21.0	3-14	2-15	2-8	Won 1	
	WN	IBA WES	TERN CONFE	RENCE RO	UND 1			EASTERN CONF	ERENCE RO	UND 1		
	PLAYO		Angeles win	is 2-1				Connecticut w				
(HOME	TEAM LIS	TED Aug.	18	SEATTLE 84	, Los Angeles	72		Aug. 18	Connecticu	t 76, WASHINGTO	N 61	
	IN CA	PS) Aug. Aug.	20 22		ÉS 78, Seattl ES 68, Seattl			Aug. 20	CUNNECTIO	CUT 68, Washingto	ל ס חכ	
		AUY.	~~	LUD ANUEL	LJ 00, JGUIII	0.00						
		Saci	ramento win	rs 2-0				Detroit wins 2	0			
		Aug.	17	Sacramento	93, HOUSTO			Aug. 17	Detroit 68	INDIANA 56		
		Aug.	19	SACRAMEN	TO 92, Houst	on 64		Aug. 19	DETROIT 9	8, Indiana 83		

EASTERN CONFERENCE FINALS

Sacramento v	wins 2-0
Aug. 24	SACRAMENTO 64, Los Angeles 61
Aug. 26	Sacramento 72, LOS ANGELES 58

WESTERN CONFERENCE FINALS

WNBA FINALS

Detroit wins 3-2 Aug. 30 Sept. 1 Sept. 3 Sept. 6 Sept. 9 Sacramento 95, DETROIT 71 DETROIT 73, Sacramento 63 SACRAMENTO 89, Detroit 69 Detroit 72, SACRAMENTO 52 DETROIT 80, Sacramento 75

Detroit wins 3-0 Aug. 24 Aug. 26 Aug. 27

DETROIT 70, Connecticut 59 CONNECTICUT 77, Detroit 68 Detroit 79, CONNECTICUT 55

2007 MONARCHS



FRONT ROW: La'Tangela Atkinson, Linda Frölich, Rebekkah Brunson, Yolanda Griffith, Nicole Powell, Adrian Williams, Kim Smith. BACK ROW: Assistant Coach Steve Shuman, Assistant Coach Monique Ambers, Assistant Coach Tom Abatemarco, Head Coach Jenny Boucek, Scholanda Robinson, Kara Lawson, Ticha Penicheiro, Kristin Haynie, Chelsea Newton, Equipment Manager Jill Culbertson, Head Athletic Trainer Jill Jackson, General Manager John Whisenant.

				F	IELD GO	ALS	3	-POINT FG		FR	EE THRO	WS	RI	BOUND	s	м	ISCELLAN	IEOUS				S	CORING
PLAYER	G	GS	MIN	FG	FGA	PCT	FG	FGA	PCT	FT	FTA	PCT	OFF	DEF	TOT	AST	PF	DQ	STL	TO	BLK	PTS	AVG
Powell	34	34	986	147	391	.376	62	163	.380	80	83	.964	65	126	191	58	63	0	48	64	12	436	12.8
Brunson	33	29	932	141	298	.473	0	4	.000	96	140	.686	130	165	295	24	78	0	44	58	31	378	11.5
Lawson	34	0	774	128	340	.376	45	133	.338	74	88	.841	24	56	80	67	49	0	29	49	8	375	11.0
Griffith	32	32	738	107	213	.502	0	0	-	75	114	.658	63	84	147	47	97	1	33	65	12	289	9.0
Walker	5	5	105	17	42	.405	0	0	-	10	14	.714	17	8	25	6	11	0	3	15	3	44	8.8
Newton	34	34	696	74	197	.376	11	33	.333	60	78	.769	28	34	62	46	96	2	31	42	6	219	6.4
Williams	34	2	609	85	179	.475	0	0	-	41	52	.788	61	91	152	28	65	1	22	57	6	211	6.2
Robinson	34	0	525	69	170	.406	8	32	.250	50	70	.714	23	25	48	30	55	0	37	46	10	196	5.8
Penicheiro	32	32	757	59	188	.314	3	14	.214	60	73	.822	18	65	83	144	59	1	49	60	1	181	5.7
Haynie	34	2	545	48	136	.353	22	45	.489	8	10	.800	8	29	37	70	43	0	18	68	6	126	3.7
Atkinson	28	0	226	22	47	.468	0	2	.000	14	19	.737	13	31	44	15	15	0	10	33	5	58	2.1
Fröhlich	10	0	51	4	13	.308	2	3	.667	4	4	1.000	2	7	9	2	10	0	1	12	1	14	1.4
Smith	3	0	6	0	0	-	0	0	-	0	0	-	0	2	2	0	1	0	0	1	0	0	0.0
MONARCHS	34	-	6950	901	2214	.407	153	429	.357	572	745	.768	452	723	1175	537	642	5	325	611	101	2527	74.3
OPPONENTS	34		6950	891	2081	.428	186	547	.340	512	664	.771	308	718	1026	542	689	3	274	649	141	2480	72.9

TEAM NOTES • The Monarchs clinched a playoff spot for the fifth consecutive season.

- Sacramento finished the season ranked first in the WNBA in offensive rebounds per game (13.3).
- As a team the Monarchs ranked first in the WNBA in steals per game (9.56).
- Sacramento finished the season ranked first in the WNBA in opponents turnovers per game (19.1).

2007 GAME-BY-GAME RESULTS

1101

ICH

1000

1111

1111

211

1918

11

101

1000

Ε.

DATE	SCORE		NENT	W/L	REC	ATT	MONARCHS H				PP. HI PTS/REBS/AS	
5/19	68-75	at Det		L	0-1	13,689					ierson 22/Pierson 8/	
5/20	74-64	at Mir	nnesota	W	1-1	9,831	Lawson 19/W				ugustus 28/Mann 5/	
5/22	70-52	at Wa	ishington	W	2-1	7,553			on & Walker 8/Pe		eard 17/Sanford 6/	
5/29	75-76	at Pho		L	2-2	7,026	Brunson 16/B				ondexter 23/Schuma	
6/2	88-85		s Angeles	W	3-2	17,317	Powell 19/Po				pencer 22/three with	
6/5	74-57		in Antonio	W	4-2	6,307					ohnson 12/Young 7/	
6/7	81-72	vs. Se		W	5-2	6,600					ird 21/Palmer 13/C	
6/9	70-74	vs. Ph		L	5-3	6,956	Brunson 17/B				urasi 26/Taylor 7/T	
6/11	82-67	at Ho		W	6-3	5,709	Lawson 24/Br				nompson 33/Lyttle 9	
6/16	75-63	vs. Ho		W	7-3	7,434	Newton 17/Bi				nompson 24/Lytt. &	
6/19	54-52	at Chi		W	8-3	2,505					upree 21/Dupree 14	
6/22	88-96**		Angeles	L	8-4	7,926			aynie & Lawson		IcW-F. 21/McW-F. 10	
6/23	85-75	vs. De		W	9-4	11,309			Powell & Peniche		olan 23/Braxton 9/	
6/26	59-46		ew York	W	10-4	6,464			'owell & Penicher		/illis 15/McCarville 8	
6/27	66-74		Angeles	L	10-5	7,857	Powell 14/Po				ernandez 26/Thomas	
6/29	84-92**	vs. Ch	0	L	10-6	6,862			lliams 10/Penichie		erkins 39/Price 9/Pe	
7/1	76-68		innesota	W	11-6	7,563	Brunson 17/B				ugustus 22/Ohlde 9,	
7/6	85-80		nnesota	W	12-6	5,061	Powell 21/Bru				ugustus 23/Ohlde 8/	
7/8	61-71		w York	L	12-7	8,839	Brunson 18/B				raayeveld & Thorn 13	
7/12	78-82*		onnecticut	L	12-8	6,498			owell 7/Peniche		ales 23/Dydek 9/W	
7/20	71-81		n Antonio	L	12-9	7,567	Lawson 16/Br				ammon 18/Young 7	
7/24	67-59		s Angeles	W	13-9	7,196	Penicheiro 19/				cW-F. 11/McW-F. &	
7/26	60-50	vs. In		W	14-9	13,320	Brunson 17/G				/hite 14/Hoffman 8/	
7/29	73-78		innesota	L	14-10	7,477			well 6/Penicheir		ugustus 39/Murphy	
7/31	78-74	at Sec		W	15-10	7,568	Powell 28/Bru				ackson 30/Jackson 8	
8/3	82-76	vs. Se		W	16-10	8,013	Brunson 14/B				ennox 18/Burse 11/	
8/5	55-63	at Ind		L	16-11	6,645	Griffith 11/Bru				/hitmore 16/three w	
8/7	81-79		nnecticut	W	17-11	8,930	Lawson 21/Br				ones & Whalen 17/J	
8/9	61-72		n Antonio	L	17-12	6,491	Griffith 15/Bru				ros. & You. 19/Ham	
8/10	75-83	at Ho		L	17-13	8,812			ewton & Lawsor		10mpson 25/Snow 1	
8/12	86-82*		ashington	W	18-13	7,695			lewton & Lawso		eard 25/Sanford 12,	
8/15	81-74		in Antonio	W	19-13	7,172	Haynie 14/Bru				ammon & Young 19,	
8/17	91-101	vs. Ph		L	19-14	8,831	Brunson 17/W				Jurasi 32/Smith 7/P	
8/19	73-87	at Pho	Denix	L	19-15	8,935	Brunson 24/B	runson 14/	Penicheiro 6	10	u. 24/five with 5/F	ondexter & Idu. 3
Denotes o	vertime game											
		007	WESTER	N CONF			11		///			
1	WNBA FIN		DI .		W	L	PCT	GB	HOME	ROA		STREAK
	STANDIN	GS	Phoenix San Anto	nio	23 20	11 14	.676 .588	3	12-5 9-8	11-	6 9-1 6 4-6	Won 5
			SACRAM		19	14	.500	4	12-5	7-1		Lost 3 LOST 2
			Seattle	LIIIO	17	17	.500	6	12-5	5-1		Won 3
			Houston		13	21	.382	10	7-10	6-1	1 5-5	Won 1
			Los Ange		10	24	.294	13	5-12	5-1		Lost 3
			Minneso	ta	10	24	.294	13	7-10	3-1-	4 5-5	Won 2
			EASTERN	I CONF								
					W	L	PCT	GB	HOME	ROA		STREAK
			Detroit		24 21	10	.706	-	12-5	12-	5 6-4	Lost 4
			Indiana Connecti	cut	18	13 16	.618 .529	3 6	12-5 8-9	9- 10-		Won 2 Lost 2
			New Yor		16	18	.471	8	10-7	6-1		Won 3
			Washing		16	18	.471	8	8-9	8-		Won 1
			Chicago		14	20	.412	10	6-11	8-	9 3-7	Lost 1
	WN	BA	WESTERN	I CONFE	RENCE RO	UND 1			EASTERN CONF	ERENCE	ROUND 1	
	PLAYO		Phoenix						Detroit wins 2			
(HOME	TEAM LIS		Aug. 24			1, SEATTLE 8			Aug. 24		YORK 73, Detroit 51	
	IN CA	PS)	Aug. 26		rhuenix 9	5, Seattle 89	1		Aug. 26 Aug. 28	DELKO)1T 76, New York 73)1T 71, New York 70	(OT)
									MUY. 20	DEIKU	71 7 1, NGW 101K 70	(01)
			San Anti	onio wii	ns 2-1				Indiana wins 2			
			Aug. 23		SACRAMEN	TO 86, San A			Aug. 23	CONN	ECTICUT 93, Indiana	
			Aug. 25 Aug. 27			110 86, Sacra 110 80, Sacra			Aug. 25 Aug. 27	INDIA	NA 78, Connecticut 5 NA 93, Connecticut 8	y 8 (OT)
			MUY. 21		JAN ANTUP	10 00, 3000			nuy. 21	mUIAI	na 70, connecticul 0	0 (01)

> EASTERN CONFERENCE FINALS Detroit

Detroit wins 2	-7
Aug. 31	INDIANA 75, Detroit 65
Sept. 2	DETROIT 77, Indiana 63
Sept. 3	DETROIT 81, Indiana 65

Phoenix 102, SAN ANTONIO 100

PHOENIX 98, San Antonio 92

WESTERN CONFERENCE FINALS

Phoenix wins 2-0

Aug. 30 Sept. 1

WNBA FINALS	
Phoenix wins,	3-2
Sept. 5	DETROIT 108, Pho
Sept. 8	Phoenix 98, DETRO
Sept. 11	Detroit 88, PHOEN

penix 100 OIT 70 NIX 83 PHOENIX 77, Detroit 76

Sept. 13 Sept. 16 Phoenix 108, DETROIT 92

13 ondexter 5 indez 4 ques 5 3a 6 Maïga-Ba 5 dez 4 encer 5 Moore 6 & Ham. 6 Nabika 5 2 6/Quinn 8 Castro M. 6 arques 6 & DeF. 4 Vhalen 7 /Ham. 8 s 4 Milton-J. 3 Johnson 6 & Tau. 3



omen of

NARCHS IS

1

1

I

1

1


-

 Special guest appearance by US Olympian Misty May-Treanor





SacramentoMonarchs.com



ATLANTA DREAM



MARYNELL MEADORS HEAD COACH



ATLANTA DREAM 83 Walton Street NW. Suite 500 Atlanta, GA 30303 Phone: 404-604-2626 Fax: 404-954-6666

Owner President & COO **Executive Vice President** General Manager & Head Coach Assistant Coach Assistant Coach Assistant Coach/Dir. of Basketball Operations Manager of Business Operations Executive Assistant Athletic Trainer Team Physicians Vice President of Marketing and Business Development Executive Director of Business Development Vice President of Media Relations Community Relations Manager TV & Radio Play-by-Play TV Analyst Radio Analyst Team Photographer Director of Game Entertainment Vice President of Ticket Sales & Services Senior Ticket Operations Manager Senior Account Executive

GENERAL INFORMATION

Philips Arena (11,186) Comcast Sports Southeast (CSS) Dream Blue, Dream Red, Dream Light Blue, Dream Navy Home Court TV Team Colors Founded

Ron Terwilliger

Danielle Donehew

Marynell Meadors

Fred Williams

Carol Ross

Sue Panek

Ambree Stancil

Tommy Francis

Brandon Mines, John Xerogeanes Paige Blankenship

Kim Moseley

Dave Biggar

Tonya Alleyne

Tameka Garrett

Teresa Edwards

LaChina Robinson

Scott Cunningham

Art Eckman

Sarah Davis

Allison Fillmore

Kenneth Suffern

Eric Schirmer

2008

1111

THE

I.C.L

1001

100

21

1111

THE R. LEWIS CO.

11

-

1000

Bill Bolen

2008 SEASON SERIES (2-0) ATLANTA DREAM VS. SACRAMENTO MONARCHS

G	MIN	FG-FGA	PCT	3FG-FGA	PCT	FT-FTA	PCT	OFF	DEF	TOT	AST	PF	STL	TO	BLK	PTS	AVG	HI	
2	44	9-17	.529	2-4	.500	7-10	.700	0	2	2	1	2	5	2	0	27	13.5	17	
2	48	9-22	.409	4-9	.444	3-3	1.000	2	3	5	4	3	0	1	0	25	12.5	13	
2	36	4-13	.308	0-0	-	14-16	.875	4	6	10	0	7	0	3	0	22	11.0	15	
2	50	9-28	.321	2-13	.154	1-2	.500	4	7	11	5	4	4	4	0	21	10.5	12	
2	39	5-10	.500	0-0	-	6-7	.857	5	5	10	2	5	1	3	1	16	8.0	10	
2	39	6-10	.600	0-0	-	0-1	.000	1	8	9	1	4	0	5	0	12	6.0	8	
2	22	4-6	.667	0-0	-	4-4	1.000	0	0	0	2	4	1	2	0	12	6.0	8	
2	39	4-11	.364	0-0	-	1-2	.500	8	14	22	4	3	0	4	1	9	4.5	5	
2	49	3-11	.273	0-1	.000	2-2	1.000	0	4	4	13	5	7	5	0	8	4.0	6	
2	10	1-5	.200	0-0	-	1-2	.500	0	1	1	0	0	0	1	0	3	1.5	6	
2	24	0-4	.000	0-2	.000	1-2	.500	1	4	5	3	6	2	3	0	1	0.5	1	
2	400	54-137	.394	8-29	.276	40-51	.784	25	54	102	35	43	20	35	2	156	78.0	79	
2	400	49-138	.355	11-40	.275	30-45	.667	20	52	96	24	50	18	39	19	139	69.5	73	
	2 2 2 2 2 2 2 2 2 2 2 2 2	2 44 2 48 2 36 2 50 2 39 2 39 2 22 2 39 2 22 2 39 2 49 2 10 2 24 2 400	2 44 9.17 2 48 9.22 2 36 4.13 2 50 9.28 2 39 6.10 2 29 6.10 2 22 4.6 2 39 6.10 2 20 39 2 10 1.11 2 10 1.5 2 24 0.4 2 400 54.137	2 44 9-17 .529 2 48 9-22 .409 2 36 4-13 .308 2 50 9-28 .321 2 39 5-10 .500 2 22 4-6 .667 2 39 4-11 .364 2 49 3-11 .273 2 10 1-5 .200 2 24 0-4 .000 2 24 0-4 .000 2 24 0-4 .000	$\begin{array}{cccccccccccccccccccccccccccccccccccc$	$\begin{array}{cccccccccccccccccccccccccccccccccccc$	$\begin{array}{cccccccccccccccccccccccccccccccccccc$	$\begin{array}{cccccccccccccccccccccccccccccccccccc$	$ \begin{array}{cccccccccccccccccccccccccccccccccccc$	$\begin{array}{cccccccccccccccccccccccccccccccccccc$	$ \begin{array}{cccccccccccccccccccccccccccccccccccc$	$\begin{array}{cccccccccccccccccccccccccccccccccccc$	$\begin{array}{cccccccccccccccccccccccccccccccccccc$	$ \begin{array}{cccccccccccccccccccccccccccccccccccc$	$ \begin{array}{cccccccccccccccccccccccccccccccccccc$				

PLAYER	G	MIN	FG-FGA	PCT	3FG-FGA	PCT	FT-FTA	PCT	OFF	DEF	TOT	AST	PF	STL	TO	BLK	PTS	AVG	HI
Latta	2	55	8-25	.320	4-16	.250	6-8	.750	0	2	2	5	5	6	6	0	26	13.0	15
Terry	2	35	9-12	.750	0-0	-	4-8	.500	7	8	15	1	5	0	4	3	22	11.0	15
Castro Marques	2	44	6-24	.250	1-8	.125	4-6	.667	0	6	6	4	5	1	7	0	17	8.5	13
Haynie	2	50	6-11	.545	2-5	.400	0-0	-	1	6	7	8	6	3	8	1	14	7.0	12
Lennox	2	43	3-15	.200	2-6	.333	4-5	.800	1	3	4	2	9	3	0	0	12	6.0	11
Bales	2	46	3-10	.300	0-0	-	5-5	1.000	2	9	11	2	5	1	1	7	11	5.5	7
Lacy	2	37	4-10	.400	0-1	.000	3-4	.750	3	3	6	1	5	1	4	0	11	5.5	7
Young	2	27	4-17	.235	0-1	.000	2-4	.500	4	5	9	1	4	2	4	0	10	5.0	7
Feenstra	2	41	4-8	.500	0-0	-	1-3	.333	1	9	10	0	5	0	2	8	9	4.5	5
Strother	2	22	2-6	.333	2-3	.667	1-2	.500	1	1	2	0	1	1	2	0	7	3.5	6
DREAM	2	400	49-138	.355	11-40	.275	30-45	.667	20	52	96	24	50	18	39	19	139	69.5	73
MONARCHS	2	400	54-137	.394	8-29	.276	40-51	.784	25	54	102	35	43	20	35	2	156	78.0	79

ATLANTA DREAM

Aug. 25 SEPT. 4	Tuesday FRIDA				, 4:30 p.m. PDT ANTA, 7:00 P.M. PDT	
MONARCHS V SEASON 2008 (2-0)	'S. ATLANTA AI DATE July 18 July 22	LL-TIME SERI SCORE 77-73 79-66	ES RESULTS: W/L W W	2-0 (HOME SITE Sac Atl	1-0, ROAD 1-0) MONARCHS HIGH PTS Kelly 15 Robinson 17	DREAM HIGH PT Haynie 12 Latta/Terry 15
SERIES NOTES Largest Sacramenta Largest Atlanta vict Most points, Sacram Fewest points, Sacram Fewest points, Atlan Longest winning sh Monarchs last hom Monarchs last norad Current streak:	ory: nento: ramento: a: nta: reak, Sacramento: reak, Atlanta: e win:			N/A 79-66, 77-73, 73-77, 66-79, 2 game N/A 7-18-0 7-22-0	7-22-08 @ Atlanta (13) 7-22-08 @ Atlanta 7-18-08 @ Sacramento 7-18-08 @ Sacramento 7-22-08 @ Atlanta es, 7-18-08 through present 8, 77-73 8, 79-66 hs won 2, last loss N/A	

CHICAGO SKY



STEVEN KEY HEAD COACH



CHICAGO SKY 20 W. Kinzie Street Suite 1010 Chicago, IL 60610 Phone: 312-828-9550 Fax: 312-828-9979

Principal Owner President/CEO General Manager/Head Coach Assistant Coach Head Athletic Trainer/Director of Basketball Operations Head Strength and Conditioning Coach Head Team Physician Team Physician

Director of Marketing Partnership Sales Community Relations Manager Marketing Manager Marketing Manager- Partner Sponsorships Public Relations Manager Marketing Assistant-Broadcast and CR/PR Marketing Assistant Chief Operating Officer Director of Ticket Sales/Services Finance Manager Game Operations Manager Office Manager

GENERAL INFORMATION Home Court TV Team Colors Founded

UIC Pavilion (6.500) WTTW Channel 11, WCIU TV Chicago Sky Yellow, Chicago Sky Blue 2006

Michael Alter

Steven Key

Nick Rubel

Ann Crosby

Trisha Burgan

Kristi Faulkner

Michelle Henstock

Jessica Maimone

Ronnie Ramirez

Sarah Kwasinski

Bobby Mengler

Gail Raghunanan

Marge Dobrofsky

Brian Obiala

Adam Fox

Eric Olton

Margaret Stender

Stephanie White

Dr. Mark Hutchinson, M.D.

Dr. William Briner, Jr., M.D. Dr. Tracy Irwin, M.D.

Dr. Terry Nicola, M.D.

2008 SEASON SERIES (1-1) CHICAGO SKY VS. SACRAMENTO MONARCHS

PLAYER	G	MIN	FG-FGA	PCT	3FG-FGA	PCT	FT-FTA	PCT	OFF	DEF	TOT	AST	PF	STL	TO	BLK	PTS	AVG	HI
Brunson	2	55	9-18	.500	0-0	-	5-8	.625	1	12	13	1	4	6	4	1	23	11.5	16
Lawson	2	52	8-19	.421	4-7	.571	3-3	1.000	1	2	3	4	4	0	3	0	23	11.5	13
Penicheiro	2	51	7-15	.467	0-1	.000	8-9	.889	2	8	10	11	6	3	3	0	22	11.0	12
Williams-Strong	2	41	8-14	.571	0-0	-	5-7	.714	3	3	6	1	3	2	3	1	21	10.5	11
Powell	2	48	8-21	.381	4-8	.500	0-0	-	5	6	11	2	9	0	7	0	20	10.0	12
Kelly	2	28	3-7	.429	0-0	-	9-10	.900	4	6	10	2	3	2	2	0	15	7.5	13
Robinson	1	17	3-8	.375	0-0	-	0-0	-	0	0	0	2	3	1	0	0	6	6.0	6
Atkinson	1	16	3-5	.600	0-0	-	0-0	-	1	3	4	1	1	1	1	1	6	6.0	6
Newton	1	16	3-6	.500	0-1	.000	0-0	-	0	1	1	0	1	3	0	0	6	6.0	6
Harper	2	30	4-7	.571	0-0	-	0-0	-	3	2	5	3	6	1	1	0	8	4.0	6
Smith	2	14	2-6	.333	0-3	.000	0-0	-	0	1	1	0	3	1	2	0	4	2.0	2
Allen	1	8	1-3	.333	0-2	.000	0-0	-	0	0	0	0	1	0	2	0	2	2.0	2
Franklin	2	25	1-4	.250	1-2	.500	0-0	-	1	2	3	6	1	0	2	0	3	1.5	3
MONARCHS	2	400	60-133	.451	9-24	.375	30-37	.811	21	46	82	33	45	20	31	3	159	79.5	82
SKY	2	400	60-111	.541	3-12	.250	34-50	.680	9	42	65	40	38	19	33	10	157	78.5	87

PLAYER	G	MIN	FG-FGA	PCT	3FG-FGA	PCT	FT-FTA	PCT	OFF	DEF	TOT	AST	PF	STL	TO	BLK	PTS	AVG	HI
Dupree	2	61	14-20	.700	0-0	_	10-12	.833	2	10	12	4	3	2	3	3	38	19.0	22
Perkins	2	67	11-26	.423	2-5	.400	5-5	1.000	1	6	7	7	2	6	2	1	29	14.5	22
Price	2	58	11-14	.786	0-0	-	6-10	.600	1	3	4	5	4	3	4	1	28	14.0	22
Canty	2	53	7-14	.800	0-0	-	8-11	.727	1	4	5	14	7	3	7	0	22	11.0	14
Fowles	1	27	5-8	.625	0-0	-	1-1	1.000	1	6	7	1	1	2	2	4	11	11.0	11
Melvin	2	44	5-9	.556	0-0	-	3-8	.375	2	7	9	1	8	1	3	0	13	6.5	10
Sharp	2	30	4-7	.571	0-0	-	1-3	.333	0	2	2	1	1	0	2	0	9	4.5	5
Chaney	1	9	1-3	.333	0-2	.000	0-0	-	0	1	1	2	0	1	1	0	2	2.0	2
Joens	2	21	1-7	.143	1-5	.200	0-0	-	1	0	1	1	2	0	4	0	3	1.5	3
Wyckoff	2	19	1-1	1.000	0-0	-	0-0	-	0	3	3	2	7	0	3	0	2	1.0	2
Fluker	1	10	0-2	.000	0-0	-	0-0	-	0	0	0	2	3	1	0	1	0	0.0	0
SKY	2	400	60-111	.541	3-12	.250	34-50	.680	9	42	65	40	38	19	33	10	157	78.5	87
MONARCHS	2	400	60-133	.451	9-24	.375	30-37	.811	21	46	82	33	45	20	31	3	159	79.5	82

CH	ICAGO	o sky
----	-------	-------

2009 VS. SKY June 30 JULY 7	Tuesday TUESD				o, 5:00 p.m. PDT I CAGO, 7:00 P.M. PDT	
MONARCHS VS.	SKY ALL-TIN	AE SERIES RESU	LTS: 4-2	(HOME 2-1,	ROAD 2-1)	
SEASON	DATE	SCORE	W/L	SITE	MONARCHS HIGH PTS	SKY HIGH PTS
2006	May 25	76-63	Ŵ	Chi	Powell 19	Lovelace 11
(2-0)	June 10	80-70	W	Sac	Penicheiro 13	Dupree/Perkins 17
2007	June 19	54-52	W	Chi	Lawson 19	Dupree 21
(1-1)	June 29	84-92 (20T)	L	Sac	Powell 29	Perkins 39
2008	May 22	87-77	L	Chi	Brunson 16	Dupree/Price 22
(1-1)	June 22	82-70	W	Sac	Kelly 13	Perkins 22

SERIES NOTES

1000

111

HILE

11.1

Ш

1111

ICI I

C 1

1111

111

200

1111

Largest Sacramento victory: Largest Chicago victory: Most points, Sacramento: Fewest points, Sacramento: Most points, Chicago: Fewest points, Chicago: Longest winning streak, Sacramento: Longest winning streak, Chicago: Monarchs last home win: Monarchs last road win: Current streak:

76-61, 5-25-06 @ Chicago (13) 87-77, 5-22-08 @ Chicago 84-92 (20T), 6-29-07 @ Sacramento 54-52, 6-19-07 @ Chicago 92-84, 6-29-07 @ Sacramento 52-54, 6-19-07 @ Chicago 3 games, 5-25-06 through 6-19-07 2 games, 6-29-07 through 5-22-08 6-22-08, 82-70 6-19-07, 54-52 Monarchs won 1, last win 6-22-08 (82-70)

CONNECTICUT SUN



MIKE THIBAULT

HEAD COACH



CONNECTICUT SUN 1 Mohegan Sun Boulevard Uncasville, CT 06382 Phone: 860-862-4000 Fax: 860-862-4010

Owner Chief Executive Officer/Governor Chief Operating Officer/Alternate Governor President/Alternate Governor General Manager Head Coach Assistant Coaches Scott Hawk, Bernadette Mattox Head Athletic Trainer Strength and Conditioning Coach Director of Marketing Director of Business Operations Media Relations Manager Community Relations Manager Game Operations Manager Sales Manager Account Executives Matt Edwards, Chris Sommer, Katie Berube Publicist Jennifer Hildebrand Administrative Assistant **Basketball Operations Coordinator** Video Coordinator Equipment Manager/Travel Coordinator Team Physicians Diana Heiman, M.D., Ammar Anbari, M.D. Director of Box Office Operations Vice President Sponsorship/Sales Jenna Miller-Wassell Event Production Supervisor Radio Play-by-Play TV Play-by-Play TV Color Analyst **GENERAL INFORMATION** Mohegan Sun Arena (9,518) Home Court Radio www.connecticutsun.com

The Mohegan Tribe

Jeffrev Hartmann

Christopher Sienko Mike Thibault

Jeremv Norman

Joanna Hopkins

Dave Martinelli

Bill Tavares

Dallas Pride

Tanea Hill

Bill Tinnel

Jon Whitkin

Abby Gordon

Frank Pavlich

Bob Heussler

Mike Gorman

Rebecca Lobo

April Paris

100

111

1111

11.1

THE

ICI

1111

1111

200

1111

11 21

.....

10000

Gwendolyn Pointer

Brennan Galloway

Annmarie Gengo

Mitchell Etess

Ýaul Munick

MyTV9 (WCTX) Navy Blue, Red, Orange, Gold TV Colors 2003 (Relocated from Miami, founded in 2000) Founded

2008 SEASON SERIES (0-2) SACRAMENTO MONARCHS VS. CONNECTICUT SUN

PLAYER	G	MIN	FG-FGA	PCT	3FG-FGA	PCT	FT-FTA	PCT	OFF	DEF	TOT	AST	PF	STL	TO	BLK	PTS	AVG	HI	
Brunson	2	56	14-22	.636	0-0	-	10-15	.667	10	7	17	0	5	3	4	2	38	19.0	19	
Lawson	2	52	7-20	.350	2-6	.333	0-0	-	0	3	3	1	3	1	1	0	16	8.0	12	
Penicheiro	2	53	5-15	.333	0-0	-	5-6	.833	2	7	9	13	2	5	11	0	15	7.5	10	
Kelly	2	28	3-7	.429	0-0	-	9-10	.900	3	2	5	0	2	1	1	0	15	7.5	8	
Williams-Strong	2	45	4-9	.444	0-0	-	4-6	.667	2	7	9	0	5	2	2	0	12	6.0	6	
Robinson	1	19	1-6	.167	0-1	.000	2-2	1.000	3	0	3	0	2	1	1	0	4	4.0	4	
Newton	1	16	2-3	.667	0-0	-	0-2	.000	0	0	0	1	2	0	1	0	4	4.0	4	
Powell	2	58	3-20	.150	1-6	.167	0-0	-	0	4	4	4	1	1	4	0	7	3.5	5	
Harper	2	26	2-8	.250	0-0	-	1-4	.250	4	1	5	0	4	0	4	0	5	2.5	3	
Franklin	2	20	1-2	.500	0-0	-	0-0	-	1	2	3	1	4	0	1	0	2	1.0	2	
Smith	2	15	0-4	.000	0-1	.000	2-2	1.000	0	2	2	0	4	2	1	0	2	1.0	2	
Atkinson	1	11	0-1	.000	0-0	-	0-0	-	0	2	2	1	1	1	2	0	0	0.0	0	
Allen	1	3	0-1	.000	0-1	.000	0-0	-	0	0	0	0	0	0	0	0	0	0.0	0	
MONARCHS	2	400	42-118	.356	3-15	.200	33-47	.702	25	37	77	21	35	17	33	2	120	60.0	64	
SUN	2	400	59-122	.484	22-49	.449	19-23	.826	18	50	80	41	42	12	37	9	159	79.5	87	

2008 S	EASON	SEF	RIES (2	2-0) C	ONNE	CTICU	T SUN	VS.	SACRA	ME	NTO	мо	NAR	CHS					
PLAYER	G	MIN	FG-FGA	PCT	3FG-FGA	PCT	FT-FTA	PCT	OFF	DEF	TOT	AST	PF	STL	TO	BLK	PTS	AVG	HI
Whalen	2	57	8-14	.571	3-3	1.000	11-13	.846	1	10	11	10	4	1	4	0	30	15.0	21
Turner	2	50	9-21	.429	8-16	.500	3-4	.750	1	5	6	3	6	0	4	0	29	14.5	17
Jones	2	62	11-21	.524	0-2	.000	4-5	.800	4	6	10	6	9	2	3	5	26	13.0	14
Holt	2	43	12-21	.571	0-4	.000	1-1	1.000	4	5	9	4	3	2	2	0	25	12.5	15
Whitmore	2	63	7-19	.368	5-12	.417	0-0	-	3	7	10	6	7	2	5	0	19	9.5	11
Anderson	2	37	5-10	.500	5-8	.625	0-0	-	0	7	7	5	2	0	3	0	15	7.5	9
Carey	2	21	3-4	.750	1-1	1.000	0-0		0	2	2	1	1	1	5	0	7	3.5	5
Raymond	2	24	2-4	.500	0-1	.000	0-0	-	3	1	4	0	5	1	2	0	4	2.0	4
Gruda	1	8	1-1	1.000	0-0	-	0-0	-	0	1	1	0	1	0	0	2	2	2.0	2
Gardin	2	31	1-6	.167	0-2	.000	0-0	-	2	5	7	6	4	3	5	2	2	1.0	2
Swanier	1	2	0-0	-	0-0	-	0-0	-	0	0	0	0	0	0	0	0	0	0.0	0
Page	1	2	0-1	.000	0-0	-	0-0	-	0	1	1	0	0	0	1	0	0	0.0	0
SUN	2	400	59-122	.484	22-49	.449	19-23	.826	18	50	80	41	42	12	37	9	159	79.5	87
MONARCHS	2	400	42-118	.356	3-15	.200	33-47	.702	25	37	77	21	35	17	33	2	120	60.0	64

CONNECTICUT SUN

9	2009 VS. SUN July 22 SEPT. 1	Wednesdo TUESDAY				cut, 4:00 p.m. PDT NECTICUT, 7:00 P.M. PDT	
3	MONARCHS VS. SEASON 1999 (1-1)	SUN ALL-TIME DATE July 17 July 24	SERIES RESU SCORE 76-70 64-73	JLTS: 8-10 (W/L W L	HOME 3-5 SITE Orl Sac	6, ROAD 5-5) MONARCHS HIGH PTS Griffith 22 Griffith 18	SUN HIGH PTS Sales 20 S. Johnson 31
3	2000	June 5	68-75	L	Orl	Holland-Corn 21	Sales 22
	(1-1)	July 27	73-66	W	Sac	Bolton 24	Sales 25
9	2001 (1-0)	July 6	75-68	W	Orl	Grooms 13	Sales 16
1	2002	July 21	62-60	W	Sac	Smith 16	Johnson 21
	(2-0)	Aug. 8	82-72	W	Orl	Holland-Corn 20	Palmer 17
2	2003 (0-1)	July 4	67-69	L	Con	Griffith 15	Sales 22
4	2004	June 12	76-83	L	Sac	Smith 15	Sales 22
	(1-1)	July 9	85-70	W	Con	Lawson 21	McWilliams-Franklin 18
	2005	June 24	50-61	L	Sac	Walker 16	McWilliams-Franklin 15
	(0-2)	June 28	66-70	L	Con	Griffith/Walker 16	Sales 19
	2006	July 15	69-63	W	Sac	Griffith 21	McWilliams-Franklin 13
	(1-1)	July 28	68-75	L	Con	Powell 17	Douglas 19
-	2007	July 12	78-82 (OT)	L	Sac	Powell/Williams 15	Sales 23
	(1-1)	Aug. 7	81-79	W	Con	Lawson 21	Jones/Whalen 17
1	2008	May 24	64-87	L	Con	Brunson 19	Whalen 21
	(0-2)	June 20	56-72	L	Sac	Brunson 19	Jones 14
	SERIES NOTES						

Largest Sacramento victory: Largest Connecticut victory: Most points, Sacramento: Fewest points, Sacramento: Most points, Connecticut: Fewest points, Connecticut: Longest winning streak, Sacramento: Longest winning streak, Connecticut: Monarchs last home win: Monarchs last road win: Current streak:

85-70, 7-9-04 @ Connecticut (15) 87-64, 5-24-08 @ Connecticut (23) 85-70, 7-9-04 @ Connecticut 50-61, 6-24-05 @ Sacramento 87-64, 5-24-08 @ Connecticut 60-62, 7-21-02 @ Sacramento 4 games, 7-27-00 through 8-8-02 2 games, five times, most recent, 5-24-08 through present 7-15-06, 69-63 8-7-07, 81-79 Monarchs lost 2, last win 8-7-07 (81-79)

<i>PETROIT SHOCK





DETRIOT SHOCK Five Championship Drive Auburn Hills, MI 48326-1752 Phone: 248-377-010 Fax: 248-377-3260

Pierson

Powell

Braxton

Sanni

Murphy

Thomas

Lovelace

SHOCK

MONARCHS

Sam

Hornbuckle

Humphrey

2

2 22 6-9 .667

2 18 4-8 .500

2 30

1

2

0

0

53

26 3-4 .750

12

4

19

0 0-0

0 0-0 -0-0

2 400 69-141 .489

2 400 57-121 .471

5-12 .417

2-6 .333

1-1 1.000

1-4 .250

0-1 .000

-

0-1 .000

2-4 .500 0-0 _

0-0

0-0 _ 1-2

0-1 .000 0-0

0-0

0-2 .000 0-0

0-0

0-0

17-39

10-27 .370 34-40 .850

-

-

_

-

.436

5-8 .625

0-0

0-0

0-0 ---

0-0 ---

0-0 -

14-22

-2

.500

-3 2

-2 0

.636

1 2

0 0 0 0 0 0

0 0 0 0 0 0

28 35 81 39

14 37

PCING	~ `	31	100	\sim															
BILL T BILL T BILL T BILL T DETRIC Five Champio burn Hills, MI 4 Phone: 244 Fax: 244	HEA	HOC p Driv 5-175 7-01(R R H	Legal Č Preside Chief O Executii Execut	nt and CE perating (ve Vice Pr ve Vice Pr ve Vice Pr ve Vice Pr ve Vice Presi Vice Presi Vice Presi Vice Presi	0 Dfficer esident esident esident esident dent, E dent, E dent, L s Brand ess Ope coordin Assistan bell Op Shock ting Co Coordi nager Braad	, Corpor , Facility , Bookir , Broadd & Chie vents egal Managee erations iness Of ator at retations ordinata nators	ate Mar y Operat ng & Mo casting & f Finance Market Market Sement, S & Branc beration	rketing tions arketing & Multir ial Offic ting Shock CO	nedia er 00	nt	la Jac	kson, S	Cha	Ma eryl Re M tha Hii K łuff, Ju	A John Irrio Ete Mar Peter Jc J Susar B Susar B Susar Susar Ali Don C (cks, Rc Cr Susar Don C (cks, Rc Cr Susar Don C Don C Don C Don Don Don Don Don Don Don Don Don Don	H. Fel Iom V Ion Cisz Dan H Mand (ilyn H M. Si Ann M Stu I Kon M Stu I Greee Si Sec Carley Lairey Carley Jon Ha Berga yn Bein Matt Sh	dman tilson tilson auser c.E.C. auser corich Reilly elnyk Mayer nfield nbeer ahorn amus rmbull ffreys Huff mann yundo Smith Knox Wyers ndiano Street nstrein	
				GENE	RAL IN	FORM		N											
				Home (The Po	lace o	f Aubu	ırn Hills			
				Radio Colors										Por	Pove	al Blue,			
				Founde	d									NGU	, KUYU			1998	
2008 SEA: PLAYER Penicheiro Powell Brunson Kelly Lawson Harper Newton Robinson Williams-Strong Franklin Atkinson Smith MONARCHS SHOCK 2008 SEA:	G 1 2 2 2 2 2 2 2 2 2 2 2 2 2 2 2 2 2 2 2	MIN 29 59 56 33 53 37 39 42 27 19 4 2 27 19 4 2 400 400	F6-FGA 4-9 10-25 10-19 8-12 6-16 5-7 4-6 3-10 4-11 2-4 1-1 0-1 57-121 69-141 RIES (1)	PCT .444 .400 .526 .667 .375 .714 .667 .300 .364 .500 1.000 .000 .471 .489	3F6-F6A 3-4 4-13 0-0 0-0 1-3 0-0 1-1 0-4 0-0 1-2 0-0 10-27 17-39 DETROIT	PCT .750 .308 	FI-FTA 6-8 4-4 4-4 6-6 5-5 5-6 2-3 2-4 0-0 0-0 0-0 0-0 0-0 0-0 0-0 0-0 0-0 0	PCT .750 1.000 1.000 1.000 1.000 1.000 .833 .667 .500 - -	0FF 0 0 1 3 1 6 0 0 1 2 0 0 0 0 0 0 14 28	DEF 3 6 7 4 5 3 2 1 4 2 0 0 37 35 INTC	TOT 3 6 8 7 6 9 2 2 6 2 0 0 69 81 0 0 69	AST 2 1 2 0 6 1 6 5 2 4 1 0 30 39	PF 2 4 8 6 1 8 5 4 1 0 0 0 39 44 RCHS	STL 1 4 1 2 0 2 2 1 2 0 0 16 14	TO 1 3 6 3 5 2 1 5 2 3 0 1 34 30	BLK 0 1 0 2 0 1 0 0 0 0 0 4 9	169	AVG 17.0 14.0 12.0 11.0 9.0 7.5 5.5 4.0 4.0 2.5 2.0 0.0 79.0 84.5	HI 17 17 12 12 9 6 6 6 6 6 6 5 2 0 88 85
PLAYER Nolan	G 2	MIN 79	FG-FGA 22-47	РСТ .468	3FG-FGA 5-12	PCT .417	FT-FTA 2-2	PCT 1.000	0FF 2	DEF 5	TOT 7	AST 14	PF 3	STL 4	T0 4	BLK	PTS 51	AVG 25.5	HI 27
Smith	2	76	15-36	.417	10-19	.417	3-4	.750	0	3	3	7	3	4	6	Ö	43	21.5	30
Ford	2	62	10-13	.769	0-0	-	3-6	.500	6	10	16	2	6	2	2	0	23	11.5	18

<i>betroits</i>	HOCK	
2009 VS. SHOCK	C	
June 28	Sunday	

11-1-1

1000

THE R

11.1

THE

I CI

1111

1111

1111

200

AND -

11

15 7.5 11

14 7.0 11

9 4.5

4

2

2 2.0

0

0

0 0.0 0 85

0

3 Λ 6

0

0

30 9 169 84.5

16 34 4 158 79.0

2 Λ

44 14

30 39

69

6.0

2.0

2.0

0.0

0.0

6

88

100

JULY 19 SUNDÁY SACRAMENTO VS. DETROIT, 6:00 P.M. PDT MONARCHS VS. SHOCK ALL-TIME SERIES RESULTS: 11-9 (HOME 7-3, ROAD 4-6) SEASON DATE SCORE W/L MONARCHS HIGH PTS SHOCK HIGH PTS SITE 57-61 Det 1998 June 23 L Burgess 13 Hlede 18 (0-3) Julv 31 77-78 L Det Smith 26 Brondello 20 41-50 Brondello 15 Aug. 11 L Sac Byears 16 1999 July 4 W Griffith 21 92-78 Det Brown 18 W (2-0)Aug. 6 71-58 Sac Holland-Corn/Penicheiro 15 Brondello 13 2000 Griffith 24 Tornikidou 18 June 3 74-77 Det L (1-1) July 1 108-96 W Sac Smith/Holland-Corn 19 Palmer 20 2001 July 21 66-52 W Griffith 19 Ndiaye-Diatta/Kingi 13 Sac (1-0) 2002 June 30 60-71 Smith 13 Cash 19 Det (0-1) 2003 August 15 75-63 W Sac Smith 20 Cash 19 (1-0)2004 74-84 Smith 21 Cash 29 June 19 Sac W Det Bolton 11 (1-1) July 12 67-51 Nolan/Riley 11 2005 July 1 80-63 W Det Powell 17 Pierson 29 91-51 W Powell 25 (2-0) July 24 Sac Braxton 11 с. 2006 July 26 71-91 Det Powell 14 Ford 24 L (1-1)July 30 94-61 W Sac Brunson 18 Ford/Nolan 12 2007 May 19 68-75 Det lawson 14 Pierson 22 W Nolan 23 June 23 85-75 Sac Robinson 13 (1-1) 2008 June 6 70-84 Sac Powell 17 Smith 30 Julv 20 88-85 W Nolan 27 (]-]) Det Brunson 18

Sacramento at Detroit, 3:00 p.m. PDT

SERIES NOTES

Largest Sacramento victory: Largest Detroit victory: Most points, Sacramento: Fewest points, Sacramento: Most points, Detroit: Fewest points, Detroit: Longest winning streak, Sacramento: Longest winning streak, Detroit: Monarchs last home win: Monarchs last road win: Current streak:

91-51, 7-24-05 @ Sacramento (40) 91-71, 7-26-06 @ Detroit (20) 108-96, 6-1-00 @ Sacramento 41-50, 8-11-98 @ Sacramento 96-108, 8-1-00 @ Sacramento 50-41, 8-11-98 @ Sacramento 3 games, 7-12-04 through 7-24-05 3 games, 6-23-98 through 8-11-98 6-23-07, 85-75 7-20-08, 88-85 Monarchs won 1, last loss 6-6-08 (70-84)

INDIANA FEVER



HEAD COACH

INDIANA FEVER

125 S. Pennsylvania Street

Indianapolis, IN 46204

Phone: 317-917-2500

Fax: 317-917-2599

Herbert Simon, Melvin Simon Pacers Sports & Entertainment Ownership Chairman and Chief Executive Officer, PS&E Herbert Simon President, PS&E lim Morris President, Pacers Basketball Larrv Bird Chief Operating Officer, PS&E **Rick Fuson** General Manager/Basketball Operations David Morway Chief Operating Officer & General Manager, Fever Basketball Kelly Krauskopf Senior VP/Chief Financial Officer Kevin Bower Senior VP/Marketing Larry Mago Head Coach Lin Dunn Assistant Coaches Gary Kloppenburg, Jim Lewis Athletic Trainer Craig Stull Strength Coach Brandon Johnson **Operations Coordinator** Allison Hawkins Video Coordinator Hansen Wona Administrative Assistant Ashley Floyd Rehabilitation and Medical Consultant Holly Heitzman Team Physician David Harsha, M.D. Stephen Kollias, M.D., Scott A. Lintner, M.D. Team Orthopedists Vice President of Business Operations Julie Graue Vice President of Corporate Partnerships Terry Tiernon Vice President of Ticket Sales & Services Jake Vernon Director of Game Operations/Fan Development Dean Heaviland Director of Inside Sales and Fever Ticket Sales Kris Kovatovic Director of Media Relations Kevin Messenger Assoc. Director of Game Operations/Fan Development Doug Morgan Assoc. Director of Promotions Karen Atkeson Manager of Community Relations and Special Projects Roberta Courtright Corporate Partnerships Service Coordinators Sarah Baird, Emily Cornforth, Heather Elrod Senior Fever Ticket Services Coordinator Darla Jo Parker Senior Fever Ticket Sales Consultant Carly Venick Fever Sales Consultants Zach Bonvillian, Beth Coppin, Lynn Miller Fever Group Event Specialist Jackie Magnuson Public Information Assistant Tim Edwards **GENERAL INFORMATION** Conseco Fieldhouse (18,345) 1070 AM The Fan Home Court Radio TV FSIndiana

2008 SEASON SERIES (1-1) SACRAMENTO MONARCHS VS. INDIANA FEVER

Colors

Founded

PLAYER	G	MIN	FG-FGA	PCT	3FG-FGA	PCT	FT-FTA	PCT	OFF	DEF	TOT	AST	PF	STL	TO	BLK	PTS	AVG	HI	
Lawson	2	51	8-18	.444	5-9	.556	3-3	1.000	1	5	6	1	5	2	7	0	24	12.0	12	
Powell	2	63	8-16	.500	4-7	.571	2-2	1.000	1	3	4	3	6	3	3	1	22	11.0	11	
Brunson	2	49	9-19	.474	0-0	-	3-4	.750	6	12	18	1	8	1	4	1	21	10.5	15	
Penicheiro	2	56	4-16	.250	1-2	.500	11-13	.846	1	5	6	8	5	6	9	0	20	10.0	15	
Newton	1	13	4-5	.800	0-0	-	2-3	.667	2	3	5	2	3	1	1	0	10	10.0	10	
Kelly	2	35	3-9	.333	0-0	-	8-9	.889	4	4	8	1	4	2	1	1	14	7.0	7	
Robinson	1	16	2-5	.400	1-1	1.000	2-2	1.000	0	0	0	0	2	1	2	0	7	7.0	7	
Harper	2	30	5-7	.714	0-0	-	2-5	.400	3	3	6	0	3	3	2	0	12	6.0	11	
Williams-Strong	2	44	4-10	.400	0-0	-	2-5	.400	2	7	9	1	3	1	1	1	10	5.0	6	
Franklin	2	23	0-7	.000	0-1	.000	2-2	1.000	0	1	1	3	5	0	1	0	2	1.0	2	
Smith	2	22	0-5	.000	0-1	.000	1-2	.500	0	0	0	2	2	0	0	0	1	0.5	1	
Allen	0	0	0-0	-	0-0	-	0-0	-	0	0	0	0	0	0	0	0	0	0.0	0	
MONARCHS	2	400	47-117	.402	11-21	.524	38-50	.760	20	43	83	22	46	20	36	4	143	71.5	73	
FEVER	2	400	49-124	.395	12-42	.286	30-44	.682	22	42	88	25	46	17	37	13	140	70.0	78	

INDIANA FEVER

1111

TEO

ICH

THE

100

- 21

111

111

.....

100

1000

Monarchs last road win:

Current streak:

Blue, Red, Gold

2000

	SON SERIES (1-1) IN					
YER glas	G MIN FG-FGA PCT 2 70 16-38 .421	3FG-FGA PCT 6-13 .462	FT-FTA PCT 5-9 .556	OFF DEF TOT		BLK PTS AVG 3 43 21.5
man	2 69 12-17 .706	1-3 .333	5-6 .833	7 14 21	3 8 4 5	3 30 15.0
laqua	1 33 3-8 .375	1-4 .250	4-8 .500	0 4 4		0 11 11.0
hings	2 54 5-19 .263	0-4 .000	4-5 .800	3 6 9		0 14 7.0
te on-Brown	1 29 3-10 .300 2 61 3-10 .300	1-5 .200 0-0	0-0 7-10 .700	0 3 3		3 7 7.0 3 13 6.5
ster	2 36 4-13 .308	3-10 .300	0-0 -	1 2 3		0 11 5.5
Itington	1 5 2-3 .667	0-0	0-0	2 0 2		0 4 4.0
er	1 4 0-1 .000	0-0	3-4 .750	0 0 0		0 3 3.0
yisa	2 13 1-1 1.000	0-0	2-2 1.000	0 1 1		0 4 2.0
d	2 23 0-4 .000	0-3 .000	0-0	1 1 2		1 0 0.0
s	1 3 0-0 0 0 0-0	0-0 0-0	0-0 0-0			0 0 0.0 0 0 0.0
in ER	2 400 49-124 .395	12-42 .286	30-44 .682	22 42 88		0 0 0.0 13 140 70.0
NARCHS	2 400 47-117 .402	11-21 .524	38-50 .760	20 43 83		4 143 71.5
09 vs. f G. 20	EVER THURSDAY				INDIANA, 7:00 P.M. PDT	
. 29	Saturday		S	acramento at Ind	iana, 4:00 p.m. PDT	
<mark>onarch</mark> SON	I <mark>s vs. fever all-ti</mark> Date					
)0	June 21	SCORE 70-58	W/L W	SITE Ind	MONARCHS HIGH PTS Smith 19	FEVER HIGH PTS Streimikyte 15
)))	JUIIE Z I	70-30	VV	IIIu	JIIIIII 17	Sheinikyle 13
)1	Aug. 3	81-69	W	Sac	Frett/Griffith 18	Streimikyte 14
))	Aug. 0	0107	**	Juc		JIIGIIIIKYIC 14
)2	June 28	60-67	L	Ind	Smith 24	Catchings 21
1)	July 30	74-65	Ŵ	Sac	Bolton 21	Catchings 24
	3019 30	7405	**	Juc		ů.
)3	June 14	67-79	L	Sac	Smith 17	Williams 24
1)						
)4	June 16	50-63	L	Ind	Griffith 17	Catchings 18
1)	July 25	71-62	Ŵ	Sac	Griffith 20	Williams 17
'/	JULY 2.5	7102		Juc	ommi 20	
)5	June 1	60-61	L	Ind	Griffith 12	Catchings 18
1)	June 7	65-51	W	Sac	Griffith 22	Catching 13
٠ <i>٢</i>	h	00 / 1	W/	C	Thurs /11	WL:10
)6	June 25	82-61	W	Sac	Three w/11	White 18
1)	July 25	60-75	L	Ind	Walker 14	Whitmore 20
17	L.L. 2/	/ 0 E 0	W	Cas	Drungen 17	White 14
)7	July 26	60-50	W	Sac	Brunson 17	White 14
1)	Aug. 5	55-63	L	Ind	Griffith 11	Whitmore 16
08	June 24	73-78	L	Ind	Penicheiro 15	Hoffman 23
1)	July 26	70-62	Ŵ	Sac	Brunson 15	Douglas 23
						0
				82-61 6-1	25-06 @ Sacramenta (21)	
						hrough 6-24-08
narchs last	home win:					
gest Indianc st points, So vest points, st points, In vest points, gest winnin	nento victory: a victory: acramento: Sacramento: Indiana: Indiana: ug streak, Sacramento: ug streak, Indiana:			75-60, 7-2 82-61, 6-2 50-63, 6- 79-67, 6- 50-60, 7-2 2 games,		hrough 6-25-

6-21-00, 70-58

Monarchs won 1, last loss 6-24-08 (73-78)

LOS ANGELES STARKS

	-
	54
	ET
-	

MICHAEL COOPER



LOS ANGELES SPARKS 888 S. Figueroa Street #2010 Los Angeles, CA 90017 Phone: 213-929-1300 Fax: 213-929-1325

Carla Christofferson, Katherine Goodman Owners President Kristin Bernert Vice President/General Manager Penny Toler Head Coach Michael Cooper Assistant Coach Marianne Stanlev Team Physicians Dr. John Moe, Dr. Stephen Lombardo Athletic Trainer Equipment Manager Thomas Archie Assistant Equipment Manager Specelle Williams Strength & Conditioning Coach Video Coordinator Michael McIntyre Director of Marketing & Event Production Libby Berlacher Director of Public Relations Alayne Ingram Director of Corporate Sponsorships Director of Ticket Sales Jim Herrmann Director of Finance Aaron McClennan Sr. Manager of Marketing & Promotions Christopher Forrest Community & Fan Relations Manager Denise Herron Ticket Operations Manager lason Recacho Executive Assistant/Office Manager Anaela Brvant Senior Account Executive Senior Account Executive Pati Freund Announcer Roger Gitlin **GENERAL INFORMATION** Home Court STAPLES Center (13,141) Radio **KTLK AM 1150** FOX Sports West and FSN Prime Ticket TV Colors Royal Purple, Teal Green, Gold Founded

TBD

TBD

TBD

Joe Śucz

1997

Ш

100

.....

1111

11.1

THE

ICH

1111

1111

1111

211

111

100

111

100

111

.....

1000

2008 SEA	SON	I SEI	KIES (I	-z) s	ACKAN	LEINIC	J MOI	NAKCH	2 4 2	. 10	5 AL	AGEL	E2 21	PAKK	2				
PLAYER	G	MIN	FG-FGA	PCT	3FG-FGA	PCT	FT-FTA	PCT	OFF	DEF	TOT	AST	PF	STL	TO	BLK	PTS	AVG	HI
Powell	3	84	14-44	.318	7-16	.438	14-17	.824	4	10	14	1	7	4	2	0	49	16.3	24
Lawson	3	71	10-27	.370	6-10	.600	6-7	.857	2	4	6	8	5	4	5	0	32	10.7	13
Brunson	2	58	8-19	.421	0-0	-	4-4	1.000	6	5	11	1	2	2	3	1	20	10.0	16
Penicheiro	3	79	9-21	.429	1-4	.250	7-9	.778	2	5	7	20	7	6	6	0	26	8.7	15
Harper	3	54	5-16	.313	0-0	-	10-17	.588	9	3	12	0	8	0	4	2	20	6.7	8
Robinson	3	57	5-14	.357	0-2	.000	9-13	.692	2	3	5	0	4	2	12	0	19	6.3	8
Williams-Strong	3	62	7-17	.412	0-0	-	3-4	.750	7	6	13	2	7	2	7	1	17	5.7	8
Newton	3	46	3-13	.231	0-1	.000	6-8	.750	2	0	2	2	8	8	6	0	12	4.0	6
Kelly	3	48	3-8	.375	0-0	-	4-6	.667	2	8	10	2	6	1	1	1	10	3.3	6
Walker	1	11	1-3	.333	0-0	-	1-2	.500	1	1	2	0	2	1	2	0	3	3.0	3
Franklin	3	28	3-5	.600	0-0	-	2-4	.500	0	4	4	3	3	1	2	1	8	2.7	4
Smith	1	1	0-0	-	0-0	-	0-0	-	0	0	0	0	0	0	0	0	0	0.0	0
Allen	0	0	0-0	-	0-0	-	0-0	-	0	0	0	0	0	0	0	0	0	0.0	0
MONARCHS	3	600	68-187	.364	14-33	.424	66-91	.725	37	49	127	39	59	31	54	6	216	72.0	87
SPARKS	3	600	85-180	.472	14-38	.368	37-50	.740	29	72	125	59	76	27	69	30	221	73.7	78
2008 SEA	SON	SEI	RIES (2	-1) L	OS AN	GELES		RKS VS	. SAC	RA/	MEN	ro N		ARCH	s				
PLAYER	G	MIN	FG-FGA	PCT	3FG-FGA	PCT	FT-FTA	PCT	OFF	DEF	TOT	AST	PF	STL	TO	BLK	PTS	AVG	HI
Parker	3	92	21-40	.525	0-1	.000	6-7	.857	9	20	29	9	6	5	14	10	48	16.0	19
Leslie	3	82	13-30	.433	0-0	-	9-15	.600	4	12	16	7	13	7	8	12	35	11.7	14
Milton-Jones	3	92	10-19	.526	2-5	.400	5-6	.833	3	13	16	4	10	2	8	3	27	9.0	13
c .	•	F 1	0.00	450	(10	4/0	0.0	1 000			•	•	10	0	•	,	0/	0.7	14

2008 SEASON SERIES (1-2) SACRAMENTO MONARCHS VS. LOS ANGELES SPARKS

Spencer 3 51 9-20 .450 6-13 .462 2-2 1.000 26 8.7 14 . Ferdinand-Harris 5-14 .357 1-2 .500 9-11 .818 12 3 54 2 20 6.7 4-9 .444 1-3 .333 Brown 41 2-2 1.000 5.5 2 11 1 19 2-5 .400 1-3 .333 0-0 Jacobs _ 5.0 Bobbitt 3 59 5-8 .625 2-2 1.000 2-4 .500 4.7 Masciadri 3 30 6-14 .429 1-7 .143 0-0 -13 4.3 Moore 2 19 3-3 1.000 0-0 ----1-2 .500 3.5 1 17 1-4 .250 .000 1-1 1.000 Johnson 0-2 3.0 3 22 4-8 .500 Page 0-0 -0-0 _ 8 2.7 2 24 2-6 .333 0-0 0-0 2.0 Thomas --4 5 0 5 0 4 Gissendanner 0 0-0 -0-0 0-0 _ 0 0 0 0 0.0 0 0 0 0 0 0 0 3 600 85-180 .472 .740 29 72 125 59 76 27 69 30 221 73.7 78 SPARKS 14-38 .368 37-50 MONARCHS 3 600 68-187 .364 14-33 .424 66-91 .725 37 49 127 39 59 31 54 6 216 72.0 87

June 21 AUG. 1 Aug. 14 AUG. 15	Sunday SATUR Friday SATUR	DAY	SACRAM Sacrame	ENTO VS. LOS nto at Los Ange	ələs, 6:30 p.m. PDT ANGELES, 7:00 P.M. PDT ələs, 7:30 p.m. PDT ANGELES, 7:00 P.M. PDT	
MONARCHS V SEASON 1997 (1-3)	5. SPARKS AL DATE June 27 July 15 July 27 Aug. 22	L-TIME SERIES SCORE 73-93 78-73 62-84 77-88	RESULTS: 1 W/L U W L L L	7-26 (HC SITE LA Sac Sac LA	ME 12-10, ROAD 5-16 MONARCHS HIGH PTS Bolton-Holifield 20 Gordon 22 Bolton-Holifield/McGee 16 Byears 19) SPARKS HIGH P Haixia 28 Leslie 17 Dixon 20 Haixia 21
1998 (3-1)	June 16 June 30 July 8 July 15	73-69 58-56 76-71 76-81 (OT)	W W W L	Sac Sac LA LA	Byears 21 Byears 13 Smith 20 Byears 16	Dixon 21 Leslie 21 Dixon 20 Dixon 22
1999 (2-2)	June 10 June 26 July 9 Aug. 10	78-100 73-76 77-72 82-80	L L W W	LA Sac LA Sac	Byears 19 Griffith 25 Griffith 24 Griffith 23	Leslie 19 Milton 20 Leslie/Mabika 1 Mabika 20
2000 (1-2)	June 11 July 5 July 23	75-68 61-76 68-73	W L L	Sac Sac LA	Holland-Corn 23 Griffith 19 Griffith 19	Leslie 19 Mabika 23 Leslie 20
2001 (0-3)	July 19 July 25 Aug. 2	68-83 78-80 62-67	L L L	Sac LA LA	Campbell 18 Holland-Corn 21 Campbell-21	Leslie 23 Mabika 18 Leslie-23
2002 (0-3)	June 15 July 5 Aug. 3	66-72 65-87 71-87	L L L	Sac LA Sac	Bolton 17 Holland-Corn 18 Griffith 28	Mabika 19 Leslie 16 Mabika 20
2003 (2-2)	June 5 June 7 June 28 July 31	61-63 61-79 69-60 83-75	L L W W	LA Sac LA Sac	Walker 15 Smith 12 Griffith 24 Lawson 24	Dixon/Mabika 1 Leslie 21 Dixon 20 Teasley 23
2004 (2-2)	June 3 July 17 July 29 Sept. 12	68-51 79-70 80-85 (20T) 52-65	W W L L	Sac LA Sac LA	Griffith 20 Griffith 15 Lawson 20 Griffith 17	Mabika 11 Leslie 22 Mabika 24 Leslie 23
2005 (3-1)	June 4 June 11 July 29 Aug. 16	81-53 74-81 79-59 72-63	W L W W	Sac LA Sac LA	Powell 22 Griffith 16 Griffith 17 Brunson/Walker 17	Holdsclaw 11 Holdsclaw 25 Leslie 14 Mabika 12
2006 (0-3)	June 18 June 23 Aug. 9	69-80 63-77 58-69	L L L	LA Sac LA	Powell 15 Dorrell 15 Lawson 18	Mabika 27 Mabika 24 Leslie 18
2007 (2-2)	June 2 June 22 June 27 July 24	88-85 88-96 (OT) 66-74 67-59	W L L W	Sac LA LA Sac	Powell 19 Lawson 20 Powell 14 Penicheiro 19	Spencer 22 McWilliams-Frank Fernandez 26 McWilliams-Frankl
2008 (1-2)	June 14 July 10 Aug. 28	66-74 87-69 63-78	L W L	Sac Sac LA	Brunson 16 Powell 24 Powell 12	Parker 15 Parker/Spencer Parker 19

Largest Sacramento victory: Largest Los Angeles victory: Most points, Sacramento: Fewest points, Sacramento: Most points, Los Angeles Fewest points, Los Angeles: Longest winning streak, Sacramento: Longest winning streak, Los Angeles: Monarchs last home win: Monarchs last road win: Current streak:

LOS ANGELES SPARKS

81-53, 6-4-05 @ Sacramento (28) 87-65, 7-5-02 @ Los Angeles (22, three times, most recent) 88-96 (OT), 6-22-07 @ Los Angeles (twice, most recent) 52-65, 9-12-04 @ Los Angeles 100-78, 6-10-99 @ Los Angeles 51-68, 6-3-04 @ Sacramento 4 games, 6-28-03 through 7-17-04 10 games, 7-5-00 through 6-7-03 7-10-08, 87-69 8-16-05, 72-63 Monarchs lost 1, last win 7-10-08 (87-69)

MINNESOTA LYNX



DON ZIERDEN HEAD COACH



MINNESOTA LYNX Target Center 600 First Avenue North Minneapolis, MN 55403 Phone: 612-673-1600 Fax: 612-673-8407

Owner	Glen Taylor
Chief Executive Officer	Rob Moor
President	Chris Wright
Executive Vice President	Roger Griffith
Chief Operating Officer	Conrad Smith
Sr. VP, Marketing & Communications/CMO	Ted Johnson
Sr. VP, Corporate Sales & Service	Ethan Casson
Sr. VP, Ticket Sales & Premium Seating	Ryan Tanke
VP, Business Operations	Greg Jackson
VP, Client Development	Jeff Munneke
VP, Team Medical Services	Dr. Sheldon Burns
Head Coach	Don Zierden
Assistant Coaches	Jennifer Gillom, Jim Petersen, Ed Prohofsky
Head Athletic Trainer	Chuck Barta
Assistant Athletic Trainer	Keith Uzpen
Strength and Conditioning Coach	Tom Conroy
Manager of Basketball Operations and Video	Katie Alsdurf
Equipment Manager	Matt Wilson
Director of Marketing	John O'Commell
Director of Broadcasting	Matt Chapman
Director of Public Relations	Mike Cristaldi
Public Relations Coordinator	Aaron Seehusen
Lynx Radio Broadcaster	Alan Horton
TV Play-by-Play	TBD
TV Color	TBD
GENERAL INFORMATION	
Home Court	Target Center (9,181)
TV	Fox Sports North
Colors Founded	Blue, Green, Silver, Light Blue, Red 1999
I VUIIUEU	1999

2008 SEASON SERIES (2-1) SACRAMENTO MONARCHS VS. MINNESOTA LYNX

G	MIN	FG-FGA	PCT	3FG-FGA	PCT	FT-FTA	PCT	OFF	DEF	TOT	AST	PF	STL	TO	BLK	PTS	AVG	HI	
3	83	20-45	.444	12-21	.571	8-9	.889	2	12	14	7	8	5	5	2	60	20.0	22	
3	60	8-15	.533	0-0	-	17-18	.944	5	6	11	1	7	2	7	0	33	11.0	18	
3	73	10-28	.357	3-9	.333	6-6	1.000	2	5	7	6	3	5	4	0	29	9.7	17	
3	78	6-15	.400	0-2	.000	13-16	.813	3	12	15	20	12	8	11	0	25	8.3	12	
3	81	9-27	.333	0-0	-	2-4	.500	15	14	29	0	8	1	6	1	20	6.7	12	
3	46	8-18	.444	2-4	.500	2-2	1.000	0	2	2	4	9	4	6	1	20	6.7	9	
3	46	8-12	.667	0-0	-	1-1	1.000	3	8	11	1	7	1	8	2	17	5.7	9	
3	45	4-14	.286	1-1	1.000	4-6	.667	3	2	5	3	7	4	2	1	13	4.3	5	
3	49	3-8	.375	0-0	-	4-6	.667	6	3	9	1	4	3	5	0	10	3.3	5	
3	30	3-5	.600	1-2	.500	0-0	-	0	3	3	4	3	2	1	0	7	2.3	5	
1	4	1-3	.333	0-1	.000	0-0	-	0	0	0	0	0	1	0	1	2	2.0	2	
1	4	0-0	-	0-0	-	0-0	-	0	1	1	0	1	0	1	0	0	0.0	0	
3	600	80-190	.421	19-40	.475	57-68	.838	39	69	133	47	69	36	60	8	236	78.7	82	
3	600	87-195	.446	8-34	.235	47-62	.758	29	61	111	49	69	28	55	16	229	76.3	80	
	3 3 3 3 3 3 3 3 3 3 3 3 3 3 3 3 3 3 3 3	3 83 3 60 3 73 3 78 3 81 3 46 3 46 3 46 3 45 3 49 3 30 1 4 1 4 3 600	3 83 20-45 3 60 8-15 3 73 10-28 3 78 6-15 3 78 6-15 3 78 6-15 3 46 8-12 3 46 8-12 3 46 8-12 3 45 4-14 3 49 3-8 3 30 3-5 1 4 1-00 3 600 80-190	$\begin{array}{cccccccccccccccccccccccccccccccccccc$	3 83 20.45 .444 12.21 3 60 8-15 .533 0.0 3 73 10.28 .357 .39 7 8 6-15 .400 0.2 3 81 9-27 .333 0.0 3 46 8-18 .444 2.4 3 46 8-12 .667 0.00 3 45 8-14 .286 1-1 3 49 3.8 .375 0.0 3 30 3.5 .600 1-2 1 4 1-3 .333 0.0 3 60 80-190 .421 19.40	$\begin{array}{cccccccccccccccccccccccccccccccccccc$	$ \begin{array}{cccccccccccccccccccccccccccccccccccc$	$ \begin{array}{cccccccccccccccccccccccccccccccccccc$	$\begin{array}{cccccccccccccccccccccccccccccccccccc$	$ \begin{array}{cccccccccccccccccccccccccccccccccccc$	$ \begin{array}{cccccccccccccccccccccccccccccccccccc$	$\begin{array}{cccccccccccccccccccccccccccccccccccc$	$ \begin{array}{cccccccccccccccccccccccccccccccccccc$	$\begin{array}{cccccccccccccccccccccccccccccccccccc$	$ \begin{array}{cccccccccccccccccccccccccccccccccccc$	$\begin{array}{cccccccccccccccccccccccccccccccccccc$	$\begin{array}{cccccccccccccccccccccccccccccccccccc$	$ \begin{array}{cccccccccccccccccccccccccccccccccccc$	$\begin{array}{cccccccccccccccccccccccccccccccccccc$

2008	2008 SEASON SERIES (1-2) MINNESOTA LYNX VS. SACRAMENTO MONARCHS																		
PLAYER	G	MIN	FG-FGA	PCT	3FG-FGA	PCT	FT-FTA	PCT	OFF	DEF	TOT	AST	PF	STL	TO	BLK	PTS	AVG	HI
Augustus	3	106	25-50	.500	1-5	.200	7-7	1.000	1	12	13	9	5	3	7	0	58	19.3	23
Wiggins	3	85	15-41	.366	4-15	.267	13-17	.765	6	5	11	14	12	10	8	2	47	15.7	17
Houston	3	52	10-20	.500	0-0	-	5-6	.833	3	2	5	0	7	5	7	2	25	8.3	19
Anosike	3	98	7-15	.467	0-0	-	8-10	.800	6	20	26	8	6	5	4	9	22	7.3	10
DeForge	3	66	6-18	.333	2-9	.222	3-5	.600	1	3	4	4	4	1	2	1	17	5.7	13
Quinn	3	43	7-14	.500	1-2	.500	2-2	1.000	2	2	4	5	3	1	7	1	17	5.7	11
Harding	2	43	5-10	.500	0-1	.000	1-3	.333	1	2	3	4	6	2	5	0	11	5.5	8
Ohlde	3	47	5-10	.500	0-0	-	5-6	.833	2	8	10	2	10	0	6	1	15	5.0	8
Moore	1	10	1-3	.333	0-1	.000	1-2	.500	0	0	0	0	1	0	0	0	3	3.0	3
Hayden	3	16	3-5	.600	0-0	-	1-2	.500	3	4	7	1	8	0	4	0	7	2.3	4
Thomas	1	4	1-1	1.000	0-0	-	0-0	-	1	0	1	0	0	0	0	0	2	2.0	2
Murphy	1	3	1-4	.250	0-0	-	0-0	-	1	0	1	0	1	0	0	0	2	2.0	2
Rasmusser	ı 2	24	1-3	.333	0-0	-	0-0	-	2	3	5	2	6	1	2	0	2	1.0	2
Zoll	1	3	0-1	.000	0-1	.000	1-2	.500	0	0	0	0	0	0	1	0	1	1.0	1
LYNX	3	600	87-195	.446	8-34	.235	47-62	.758	29	61	111	49	69	28	55	16	229	76.3	80
MONARCH	IS 3	600	80-190	.421	19-40	.475	57-68	.838	39	69	133	47	69	36	60	8	236	78.7	82

MINNESOTA LYNX

IIII III

	2009 VS. LYNX JUNE 16 July 2 Aug. 28 SEPT. 13	TUESDAY Thursday Friday SUNDAY		Sacrament Sacrament	o at Minnes o at Minnes	NNESOTA, 7:00 P.M. PDT ota, 5:00 p.m. PDT ota, 5:00 p.m. PDT NNESOTA, 6:00 P.M. PDT	
	MONARCHS VS. L SEASON 1999 (2-2)	YNX ALL-TIMI DATE June 22 June 29 July 19 July 27	SERIES RESU SCORE 79-62 86-72 69-76 59-61	JLTS: 23-12 W/L W W L L	SITE Sac Min Min Sac	13-5, ROAD 10-7) MONARCHS HIGH PTS Holland-Corn 15 Griffith 30 Griffith 22 Penicheiro 27	LYNX HIGH PTS Lloyd-Curry 17 Smith 21 Reed 22 Edwards 17
	2000 (3-0)	June 28 July 20 Aug. 4	82-74 73-56 74-63	W W W	Sac Sac Min	Holland-Corn 17 Bolton-Holifield 23 Griffith 24	Smith 22 Smith 23 Smith 24
	2001 (2-1)	July 3 Aug. 5 Aug. 7	91-52 76-79 76-59	W L W	Min Min Sac	Holland-Corn 25 Penicheiro 17 Griffith 27	Smith 18 Abrosimova 21 Abrosimova 16
	2002 (1-2)	June 1 June 11 July 28	61-63 63-72 66-56	L L W	Sac Min Sac	Smith 18 Holland-Corn 17 Griffith/Smith 21	Smith 23 Smith 22 Smith 19
	2003 (1-3)	May 24 June 12 July 8 Aug. 9	71-72 68-55 59-77 73-77	L W L L	Min Sac Min Sac	Smith 24 Smith 17 Griffith 17 Walker 18	Abrosimova 23 Williams 15 Smith 26 Smith 27
	2004 (2-2)	May 22 June 17 July 11 Sept. 19	61-69 60-50 73-83 (OT) 72-63	L W L W	Sac Min Min Sac	Walker 19 Griffith 13 Smith 19 Griffith 18	Smith 22 Smith 16 Smith 34 Abrosimova 21
	2005 (4-0)	May 29 June 17 July 31 Aug. 27	67-66 67-50 67-54 61-52	W W W W	Min Sac Sac Min	Griffith 18 Powell 18 Brunson 14 Griffith 17	Smith 23 Abrosimova 13 Ohlde 10 Ohlde 18
	2006 (3-0)	June 29 July 22 Aug. 10	87-78 86-59 74-66	W W W	Sac Min Sac	Buescher 25 Buescher/Powell 12 Griffith 18	Abrosimova/Mann 16 Augustus 20 Augustus 31
Ŧ	2007 (3-1)	May 20 July 1 July 6 July 29	74-64 76-68 85-80 73-78	W W W L	Min Sac Min Sac	Lawson 19 Brunson 17 Powell 21 Powell 29	Augustus 28 Augustus 22 Augustus 23 Augustus 39
I.	2008 (2-1)	June 12 June 26 Sept. 7	82-78 76-80 78-71	W L W	Min Min Sac	Kelly/Powell 18 Powell 20 Powell 22	Augustus 21 Augustus 23 Houston 19
	SERIES NOTES Largest Sacramento victo Most points, Sacrament Fewest points, Minnesota: Fewest points, Minnesota: Fewest points, Minnesota: Gongest winning streak, Longest winning streak, Monarchs last home wir Monarchs last road win: Current streak:	y: o: nto: a: Sacramento: Minnesota: :			77-59, 91-52, 59-77, 83-73, 50-67, 8 games 3 games 9-7-08, 6-12-08) ce, most recent) twice, most recent)

NEW YORK LIBERTY



PAT COYLE HEAD COACH



NEW YORK LIBERTY Madison Sauare Garden Two Pennsylvania Plaza New York, NY 10121-0091 Phone: 212-564-WNBA

Pres. & CEO, Cablevision Systems Corp.; Chairman, MSG Vice Chairman, Cablevision Systems Corp. & MSG President, MSG Sports President & General Manager, New York Liberty Senior Vice President, Sales Senior Vice President, Finance & Controller Senior Vice President, Marketing Partnerships Senior Vice President, Sports Marketing - Teams & Ticket Sales Senior Vice President, Sports Team Operations Deputy Gen. Counsel Senior Vice President, Legal & Business Affairs Vice President, Suite Sales Vice President, Marketing and Communications, New York Liberty Vice President, Sports Team Operations President, MSG Media President, MSG Entertainment Senior Vice President, Communications Coordinator, Communications Head Coach Assistant Coach Manager, Scouting & Video Operations Head Athletic Trainer/Manager, Basketball Operations Team Physician Equipment Manager Vice President, Event Presentation Vice President, Team Sponsorships Vice President, Publicity - Teams Director, Marketing & Ticket Sales Promotions Director, Entertainment Marketina **Television Announcers** Mike Crispino (Play-by-Play) Mary Murphy (Color) Kenny Albert (Play-by-Play)

James L. Dolan

Hank J. Ratner

Carol Blazeiowski

Scott O'Neil

Sean Barror

Greg Elliott

John Cudmore

Howard Jacobs Mark Piazza

Marc Schoenfeld

Mike Ondrejko

Amy Scheer

Jason Voge

Michael Bair

Jay Marciano

Barry Watkins

Casey Sherman

Anne Donovan

Catherine Proto

Dr. Jo A. Hannafin

Pat Coyle

Lisa White

Rob Manaan

Rob Scolaro

Melissa Abbe

Michelle Harris

MSG Network

1997

Shawn Bennett

Sammy Steinlight

111

10.0

THE

ICH

100

100

111

1000

100

11

100

Most points, New York:

Fewest points, New York:

Monarchs last home win:

Monarchs last road win: Current streak:

Longest winning streak, Sacramento: Longest winning streak, New York:

GENERAL INFORMATION Madison Square Garden (19,763) Home Court TV Blue, Seafoam Green, Orange, Black Colors Founded

2008 SEASON SERIES (2-0) SACRAMENTO MONARCHS VS. NEW YORK LIBERTY

PLAYER	G	MIN	FG-FGA	PCT	3FG-FGA	PCT	FT-FTA	PCT	OFF	DEF	TOT	AST	PF	STL	TO	BLK	PTS	AVG	HI	
Lawson	2	56	12-31	.387	6-13	.462	2-3	.667	0	3	3	3	3	2	4	0	32	16.0	21	
Powell	2	58	10-25	.400	4-11	.364	7-9	.778	4	9	13	1	2	3	5	1	31	15.5	17	
Penicheiro	2	51	9-14	.643	0-1	.000	12-14	.857	0	6	6	10	5	5	7	0	30	15.0	18	
Brunson	2	55	12-20	.600	0-0	-	0-1	.000	7	8	15	1	9	1	4	2	24	12.0	14	
Williams-Strong	2	46	8-14	.571	0-0	-	1-4	.250	5	9	14	1	5	0	1	1	17	8.5	11	
Harper	2	32	2-5	.400	0-0	-	4-4	1.000	1	6	7	0	5	2	0	1	8	4.0	4	
Robinson	2	28	2-5	.400	0-0	-	2-2	1.000	0	1	1	1	0	0	4	1	6	3.0	6	
Newton	2	31	1-2	.500	0-0	-	0-0	-	0	3	3	2	3	0	3	0	2	1.0	2	
Kelly	2	26	1-6	.167	0-0	-	0-0	-	1	3	4	1	3	1	2	0	2	1.0	2	
Franklin	2	9	0-0	-	0-0	-	0-0	-	0	0	0	2	1	0	0	0	0	0.0	0	
Smith	1	8	0-2	.000	0-1	.000	0-0	-	1	0	1	1	4	0	0	0	0	0.0	0	
MONARCHS	2	400	57-124	.460	10-26	.385	28-37	.757	19	48	84	23	40	14	32	6	152	76.0	82	
LIBERTY	2	400	51-122	.418	13-43	.302	26-44	.591	18	43	81	27	36	22	25	6	141	70.5	78	

2008 SE/	2008 SEASON SERIES (0-2) NEW YORK LIBERTY VS. SACRAMENTO MONARCHS																		
PLAYER	G	MIN	FG-FGA	PCT	3FG-FGA	PCT	FT-FTA	PCT	OFF	DEF	TOT	AST	PF	STL	TO	BLK	PTS	AVG	HI
Christon	2	59	9-30	.300	3-12	.250	3-8	.375	4	4	8	1	4	4	1	1	24	12.0	17
Willis	2	31	7-14	.500	4-8	.500	3-4	.750	1	3	4	0	2	2	2	0	21	10.5	11
Jackson	2	41	8-11	.727	0-0	-	3-7	.429	5	11	16	1	1	3	0	1	19	9.5	10
Kraayeveld	2	57	6-14	.429	2-9	.222	4-6	.667	3	8	11	2	4	1	3	2	18	9.0	10
McCarville	2	43	7-13	.538	0-0	-	2-3	.667	2	9	11	2	7	1	3	2	16	8.0	13
Thorn	2	30	4-10	.400	3-6	.500	4-4	1.000	0	1	1	3	1	1	2	0	15	7.5	8
Carson	2	34	5-13	.385	0-0	-	2-4	.500	1	1	2	2	3	5	2	0	12	6.0	8
Duffy	1	10	1-2	.500	1-2	.500	2-2	1.000	0	1	1	1	2	0	2	0	5	5.0	5
Moore	1	28	2-5	.400	0-3	.000	0-0	-	0	1	1	5	3	0	3	0	4	4.0	4
Larkins	2	19	2-4	.500	0-0	-	0-0	-	2	1	3	1	3	0	2	0	4	2.0	4
Mitchell	2	42	0-5	.000	0-3	.000	3-4	.750	0	3	3	9	5	3	3	0	3	1.5	2
Battle	2	7	0-1	.000	0-0	-	0-2	.000	0	0	0	0	1	2	0	0	0	0.0	0
LIBERTY	2	400	51-122	.418	13-43	.302	26-44	.591	18	43	81	27	36	22	25	6	141	70.5	78
MONARCHS	2	400	57-124	.460	10-26	.385	28-37	.757	19	48	84	23	40	14	32	6	152	76.0	82

NEW YORK LIBERTY

2009 VS. LIE July 23 AUG. 7	Thursd FRIDA				rk, 4:30 p.m. PDT N YORK, 7:00 P.M. PDT	
monarchs SEASON 1997	VS. LIBERTY ALL DATE June 23	-TIME SERIES R SCORE 62-73	W/L	SITE	NE 8-5, ROAD 5-7) MONARCHS HIGH PT Bolton-Holifield 27	
(1-3)	July 30 Aug. 10 Aug. 15	62-73 68-73 (OT) 76-69 63-79	L L W L	Sac NY Sac NY	Gordon 23 Byears 23 McGee 17	Witherspoon 15 Witherspoon 26 Hampton 17 Witherspoon 21
1998 (0-3)	June 18 June 26 July 24	48-64 48-62 54-76	L L L	Sac NY Sac	Byears 10 Penicheiro 10 Byears 13	Weatherspoon 13 Hampton 13 Witherspoon 15
1999	July 5	63-76	L	NY	Griffith 23	Johnson 20
(1-1)	July 22	71-55	W	Sac	Griffith 29	Johnson 17
2000 (1-0)	June 9	77-56	W	NY	Griffith 24	Phillips 25
2001	June 4	80-63	W	NY	Griffith 22	Phillips 19
(1-1)	June 19	56-65	L	Sac	Frett 17	Whitmore 23
2002 (1-0)	June 13	78-77 (20T)	W	Sac	Penicheiro 23	Whitmore 21
2003	June 17	61-70	L	NY	Griffith 21	Johnson 18
(1-1)	July 24	67-53	W	Sac	Smith 12	Johnson 11
2004	July 1	73-47	W	Sac	Smith 17	Johnson 17
(1-1)	July 6	66-73	L	NY	Griffith 17	Hammon 26
2005	June 30	61-50	W	NY	Walker 20	Hammon 13
(1-1)	July 22	63-73	L	Sac	Brunson 18	Hammon 15
2006	July 6	79-58	W	NY	Buescher 19	Baker/Christon 11
(2-0)	July 20	71-62	W	Sac	Powell 13	Thorn 20
2007	June 26	59-46	W	Sac	Brunson 15	Willis 15
(1-1)	July 8	61-71	L	NY	Brunson 18	Kraayeveld/Thorn 1
2008	June 8	70-63	W	NY	Penicheiro 18	Willis 11
(2-0)	June 28	82-78	W	Sac	Lawson 21	Christon 17
SERIES NOTE Largest Sacramer Largest New York Most points, Sacr Fewest points, Sa	nto victory: < victory: ramento: acramento:			76-54, 82-78, 48-62,	7-1-04 @ Sacramento (26 7-24-98 @ Sacramento (2 6-28-08 @ Sacramento 6-26-98 @ New York (twi	(2)

48-62, 6-26-98 @ New York (twice, most recent) 79-63, 8-15-97 @ New York 46-59, 6-26-07 @ Sacramento 3 games, 7-6-06 through 6-26-07 (twice, most recent) 5 games, 8-15-97 through 7-5-99 6-28-08, 82-78 6-8-08, 70-63 Monarchs won 2, last loss 7-8-07 (61-71)

PHOENIX MERCURY



COREY GAINES HEAD COACH



PHOENIX MERCURY 201 East Jefferson Street Phoenix, AZ 85004 Phone: 602-514-8333 Fax: 602-379-7540

Managing Partner President and COO, Phoenix Suns President and COO, Phoenix Mercury General Manager Sr. Vice President, Marketing Partnerships Director of Marketing and Promotions Head Coach Assistant Coaches Head Athletic Trainer Equipment Manager Basketball Communications Manager Public/Community Relations Manager Vice President, Game Entertainment Game Entertainment Manager Marketing Partnerships Account Executive Director, Sales & Development Director, Group Sales Vice President, Interactive Services Ticket Manager Team Photographer

GENERAL INFORMATION Home Court Radio TV

Colors

Founded

US Airways Center (9,473) www.phoenixmercury.com Fox Sports Arizona Chartreuse, Black, Purple, Red, Silver

Robert Sarver

Ann Meyers Drysdale

Julie Hairgrove, Bridget Pettis

Rick Welts

Jay Parry

Lynn Agnello

Corey Gaines

Tamara Poole

Denise Romero

Eric Barkyoumb

Shaun Stanhibel

Jeramie McPeek

Adam Somers

Barry Gossage

1997

Carlissa Henry

Jeff Ianello

Eric Kussin

Lesley Factor

Kip Helt

.....

1111

THE

ICH

1111

100

100

111

1000

Current streak:

Amber Cox

2008 SEASON SERIES (2-1) SACRAMENTO MONARCHS VS. PHOENIX MERCURY

PLAYER	G	MIN	FG-FGA	PCT	3FG-FGA	PCT	FT-FTA	PCT	OFF	DEF	TOT	AST	PF	STL	TO	BLK	PTS	AVG	HI	
Lawson	3	85	17-40	.425	9-20	.450	6-8	.750	4	5	9	10	3	3	3	1	49	16.3	19	
Brunson	3	77	15-28	.536	0-0	-	12-15	.800	10	18	28	0	7	1	4	3	42	14.0	18	
Powell	3	80	12-43	.279	7-23	.304	3-4	.750	5	6	11	5	5	1	1	1	34	11.3	15	
Kelly	3	51	2-11	.182	0-0	-	24-28	.857	3	6	9	2	4	1	6	0	28	9.3	14	
Penicheiro	3	79	4-18	.222	1-2	.500	17-22	.773	1	5	6	16	10	3	5	2	26	8.7	14	
Newton	3	43	7-12	.583	0-1	.000	10-10	1.000	1	5	6	3	10	4	1	0	24	8.0	18	
Robinson	3	61	4-16	.250	2-3	.667	11-18	.611	1	2	3	3	6	3	8	1	21	7.0	8	
Williams-Strong	3	58	6-23	.261	0-0	-	4-7	.571	12	12	24	4	9	1	1	0	16	5.3	8	
Harper	3	42	4-12	.333	0-0	-	7-14	.500	6	7	13	1	2	0	4	1	15	5.0	7	
Franklin	3	23	1-2	.500	0-1	.000	0-0	-	0	3	3	3	2	5	2	0	2	0.7	2	
Walker	1	0	0-0	-	0-0	-	0-0	-	0	0	0	0	0	0	0	0	0	0.0	0	
Smith	0	0	0-0	-	0-0	-	0-0	-	0	0	0	0	0	0	0	0	0	0.0	0	
MONARCHS	3	600	72-205	.351	19-50	.380	94-126	.746	43	69	150	47	58	22	40	9	257	85.7	105	
MERCURY	3	600	88-203	.433	17-59	.288	59-68	.868	30	80	139	49	90	14	56	22	252	84.0	97	

2008 SE	2008 SEASON SERIES (1-2) PHOENIX MERCURY VS. SACRAMENTO MONARCHS																		
PLAYER	G	MIN	FG-FGA	PCT	3FG-FGA	PCT	FT-FTA	PCT	OFF	DEF	TOT	AST	PF	STL	TO	BLK	PTS	AVG	HI
Pondexter	3	101	25-57	.439	5-15	.333	20-22	.909	1	7	8	14	12	3	7	1	75	25.0	33
Taurasi	3	98	19-46	.413	7-21	.333	18-21	.857	2	17	19	6	12	4	13	5	63	21.0	26
Smith	2	64	7-16	.438	1-1	1.000	6-6	1.000	5	9	14	1	8	2	3	7	21	10.5	11
Miller	3	87	9-25	.360	1-6	.167	5-6	.833	4	9	13	15	8	0	11	2	24	8.0	13
Willingham	3	64	10-17	.588	0-1	.000	3-3	1.000	3	10	13	2	14	1	5	0	23	7.7	9
Mazzante	3	49	5-17	.294	3-13	.231	1-2	.500	1	2	3	3	9	1	2	1	14	4.7	7
Pringle	3	39	6-8	.750	0-0	-	0-0	-	6	4	10	1	11	0	3	6	12	4.0	6
Scott	1	15	2-5	.400	0-0	-	0-0	-	1	5	6	1	4	0	2	0	4	4.0	4
Farris	3	39	3-4	.750	0-0	-	4-6	.667	5	14	19	1	9	1	2	0	10	3.3	4
Smith	1	20	1-2	.500	0-0	-	0-0	-	2	2	4	1	3	0	1	0	2	2.0	2
Oga	3	23	1-6	.167	0-2	.000	2-2	1.000	0	1	1	4	0	2	5	0	4	1.3	2
Derevjanik	1	1	0-0	-	0-0	-	0-0	-	0	0	0	0	0	0	0	0	0	0.0	0
Quigley	0	0	0-0	-	0-0	-	0-0	-	0	0	0	0	0	0	0	0	0	0.0	0
MERCURY	3	600	88-203	.433	17-59	.288	59-68	.868	30	80	139	49	90	14	56	22	252	84.0	97
MONARCHS	3	600	72-205	.351	19-50	.380	94-126	.746	43	69	150	47	58	22	40	9	257	85.7	105

PHOENIX MERCURY

2009 VS. MERCUR			CACDANE			
JUNE 12	FRIDAY				DENIX, 7:00 P.M. PDT	
June 13	Saturday				, 7:00 p.m. PDT	
JULY 11	SATURDA		SACRAME	NTO VS. PHC	DENIX, 7:00 P.M. PDT	
July 15	Wednesd	ау	Sacramen	to at Phoenix	, 12:30 p.m. PDT	
<mark>MONARCHS VS. N</mark> SEASON	MERCURY AL	L-TIME SERIES	RESULTS: W/L	21-21 (I SITE	HOME 13-7, ROAD 8-1 Monarchs high PTS	4) MERCURY HIGH PTS
1997	July 16	67-84	L	Pho	Gordon 19	Gillom 19
(0-4)	July 21	57-70	ĩ	Sac	Byears 21	Gillom 19
	Aug. 4	60-83	L	Pho	Bolton-Holifield 22	Pettis 23
	Aug. 20	54-69	L	Sac	Bolton-Holifield 12	Pettis 18
1998	June 11	70-73	L	Sac	Bolton-Holifield15	Gillom 20
(0-4)	July 20	67-88	L	Pho	Byears 28	Pettis 18
	Aug. 16	69-85	L	Sac	A. Barnes 24	Gillom 25
	Aug. 19	62-71	L	Pho	Byears 18	Gillom 18
1999	June 12	96-85	W	Sac	Griffith 31	Gillom 23
(3-1)	June 14	74-64	W	Pho	Bolton-H./Holland-Corn 16	Gillom 29
	Aug. 7	71-60	W	Sac	Holland-Corn 21	Stepanova 19
	Aug. 17	59-71	L	Pho	Smith 20	Gillom 28
2000	July 13	64-73	L	Pho	Holland-Corn 19	Reed 25
(2-1)	July 22	61-60	W	Sac	Griffith 21	Reed 22
	July 30	70-63	VV	Pho	Griffith 16	Gillom 23
2001	June 12	64-78	L	Pho	Griffith17	Gillom 24
(2-1)	June 14	81-59	W	Sac	Griffith15	Harrison 13
	July 29	63-47	W	Sac	Griffith 25	Fallon 18
2002	June 18	63-78	L	Pho	Holland-Corn 19	Gillom 17
(2-1)	July 27	79-64	W	Pho	Griffith 22	Christensen 10
	Aug. 6	73-70	W	Sac	Penicheiro 21	Gillom 22
2003	May 22	65-56	W	Pho	Griffith 27	Brown 15
(4-0)	May 30	69-49	W	Sac	Griffith 22	Pierson 13
	Aug. 16	65-61 (OT)	W	Pho	Griffith 16	DeForge 15
	Aug. 23	61-54	W	Sac	Griffith 15	DeForge 14
2004	May 20	72-66	W	Pho	Griffith 17	Taurasi 22
(2-1)	June 27	63-57	W	Sac	Lawson 13	Taurasi 16
	July 22	69-71	L	Sac	Penicheiro 15	Taurasi 22
2005	May 21	77-72	W	Pho	Powell/Walker 13	DeForge/Taurasi 20
(3-1)	June 10	73-61	W	Sac	Griffith 16	Taylor 25
	Aug. 12	62-76	L	Pho	Powell 20	Taylor 23
	Aug. 23	76-70	W	Sac	Griffith 25	Taurasi 19
2006	May 20	105-78	W	Sac	Buescher 18	Jackson/Taurasi 14
(1-2)	June 6	76-90	L	Pho Pho	Griffith 21 Lawson 19	Pondexter/Taurasi 30 Taurasi 29
	Aug. 13	71-81	L	FIIO	LUWSOII 19	IUUIUSI 29
2007	May 29	75-76	L	Pho	Brunson 16	Pondexter 23
(0-4)	June 9	70-74	L	Sac	Brunson 17	Taurasi 26
	Aug. 17	91-101	L	Sac	Brunson 17	Taurasi 32
	Aug. 19	73-87	L	Pho	Brunson 24	Taurasi 24
2008	July 12	105-97	W	Sac	Newton 18	Pondexter 33
(2-1)	July 24	83-74	W	Sac	Brunson 18	Pondexter 23
	Sept. 5	69-81	L	Pho	Lawson 19	Taurasi 26
SERIES NOTES Laraest Sacramento victory:				105-7	78, 5-20-06 @ Sacramento (27)	
Largest Phoenix victory:	•), 8-4-97 @ Phoenix (23)	
Most points, Sacramento:					7, 7-12-08 @ Sacramento (twice	, most recent)
Fewest points, Sacramento:					, 8-20-97 @ Sacramento	,,
Most points, Phoenix:					4, 8-17-07 @ Sacramento	
Fewest points, Phoenix:				47-63	3, 7-29-01 @ Sacramento	
Longest winning streak, Sac					nes, 7-27-02 through 6-27-04	
Longest winning streak, Pho	oenix:				nes, 7-16-97 through 8-19-98	
Monarchs last home win:					08, 83-74	
Monarchs last road win:					05, 77-72 rehe lost 1 last win 7-24-08 (83-7	

Monarchs lost 1, last win 7-24-08 (83-74)

SAN ANTONIO SILVER STARS



DAN HU



SAN AN SILVER AT& One AT& San Antonio, T) Phone: 210-44 Fax: 210-44

2008 SEASO

PLAYER

lawson

Brunson Powell

Robinson

Harper

Smith

Allen

Walker Newton

Franklin

PLAYER

Young

Wauters

Hammon

Buescher

Johnson

Riley

Irvin

Ross

Wilkins

Crossley

Anderson

SILVER STARS

MONARCHS

Atunrase Darling

Lawson-Wade

Piekarska

MONARCHS

SILVER STARS

2008 SEASO

Atkinson

Penicheiro Kelly

Williams-Strona

NTC ER S T&T T&T T&T -444	Center 7821 500	SS P P P P P P P P P P	Presider Presider Executiv Sr. Vice Vice Pre Vice Pre Vice Pre Vice Pre Vice Pre Vice Pre Vice Pre Vice Pre Vice Pre Vice Pre Seneral Sasistant Head S Some C Game D Forength Equipmo Kedia S Some C Some C Net A Susines NNBA S Susines NNBA S Susines NNBA S Susines NNBA S	n & CEO tt Busineser te Vice Pr President President President President Manager to coaches the Coach	Franchi: esident, //Marki //Marki //Internet cket Sa commun cket Sa commun d GM/1 /Sss Ope nistrativ //Head 6 intern Manag Manag Manag Play-by y	ses/Spu /Corpor eting & ca (cations) les and ity Relac AT&T Ca rations, re erations, re es Assist Coach ug Coach ger er nager er ager -Play	ate Par Sales srporate & Corp Service tions enter WNBA ant Richard	Adminis porate Da	stratic	on pment	ıl Saeı)., Timo Canning, M	r Bror othy S L Alma arsha	F Lawre Fi La Russel Hanr La To Mił La To Mił Eva Ar Sc Sc Mił Andre Sharp, Ar Center Tickk KMY	Peter Rick R.C. B Prank / Jori W Leo Go Joe Alisor bhn Sp Joe Alisor bhn Sp Joe Alisor bhn Sp Joe Clar Will (nnya H nonga H nnya H Na Olaf L Nya H Na Clar Bonia D Josh V Aaron Ae Kiclew Mac , Tai D ndy Ev	r Holt Pych Viceli Vice		
G 2 2 3 2 3 2 2 2 2 2 1 2 1 2 1 3 0 3 3 3	SEF MIN 49 57 82 44 69 55 78 33 18 24 17 16 17 42 0 600 600	I	Founder -2) S	J ACRAN 3FG-F6A 5-9 0-0 5-16 1-4 0-0 0-2 0-0 0-0	PCT .556 	MOP FI-FTA 3-3 6-10 4-5 5-6 1-1 6-8 6-6 4-4 0-0 0-0 0-0 0-0 0-0 0-0 0-0 0-0 0-0	PCT 1.000 .600 .833 1.000 .750 1.000 1.000 1.000 .500 	HS VS OFF 0 5 5 3 6 2 2 1 0 2 0 0 0 0 39 20	. SA				from U SILVER SIL 2 3 1 3 3 7 1 1 1 2 0 2 0 30 19		oundec	1 in 1 PTS 32		HI 23 18 13 9 13 10 8 6 6 4 6 4 2 0 0 73 77	
G 3 2 2 2 3 3 3 3 2 2 3 3 3 3 2 2 3 3 3 3 2 2 3 3 3 3 2 2 3 3 3 3 3 2 2 3		RIES (2 F6-FGA 19-34 15-19 10-30 6-11 7-16 6-15 6-14 5-14 4-15 3-88 0-1 0-0 0-0 0-0 0-0 81-177 79-198	2-1) S. PCT .559 .789 .333 .545 .438 .400 .429 .357 .267 .357 .267 .375 .000 	AN AN 3FG-FGA 0-0 5-16 3-6 1-3 0-3 1-3 3-6 1-7 0-0 0-0 0-0 0-0 0-0 0-0 0-0 0-0 0-0 0	PCT - .313 .500 .333 .500 .333 .500 .143 - - .318 .359	SILV FI-FIA 11-15 0-0 2-2 2-3 5-5 0-0 4-5 2-2 5-6 2-2 0-0 0-0 0-0 0-0 33-40 37-47	/ER S1 PCT .733 1.000 .667 1.000 .800 1.000 .833	CARS V OFF 3 1 0 0 0 7 2 0 0 0 2 5 5 0 0 0 0 0 0 0 20 39		5ACR TOT 17 9 4 2 12 9 8 7 10 10 0 0 0 0 110 122	AME AST 4 5 5 5 6 11 4 3 13 13 13 1 0 0 0 0 0 57 44	PF 7 3 4 8 2 14 3 4 5 2 0 0 0 55 43	MON SIL 2 1 2 2 1 1 2 2 1 1 2 2 4 4 0 0 0 0 0 0 0 0 19 30	IARC TO 2 7 7 6 7 3 3 7 7 3 0 0 0 0 56 52	CHS BLK 1 0 1 0 9 4 0 2 0 0 0 0 0 0 0 21 12	PTS 49 30 27 17 20 12 17 15 14 8 0 0 0 209 209	AVG 16.3 15.0 13.5 6.7 6.0 5.7 5.0 4.7 2.7 0.0 0.0 0.0 0.0 0.0 69.7 69.7	HI 22 18 16 14 11 8 8 8 7 6 0 0 0 0 0 77 73	

SAN ANTONIO SILVER STARS

1111

ALC: N

....

111

11.1

H.

THE .

1et

1000

THE .

2.5000

AND .

11

11

100

1000

Γ.

2009 VS. SILVER STARS June 26 Friday Sacramento at San Antonio, 5:00 p.m. PDT JULY 30 THURSDAY SACRAMENTO VS. SAN ANTONIO, 11:30 A.M. PDT Aug. 11 Sacramento at San Antonio, 5:00 p.m. PDT Tuesday SEPT. 10 THURSDAY SACRAMENTO VS. SAN ANTONIO, 7:00 P.M. PDT MONARCHS VS. SILVER STARS ALL-TIME SERIES RESULTS: 24-18 (HOME 15-6, ROAD 9-12) SEASON SCORE W/L SITE MONARCHS HIGH PTS STARS HIGH PTS DATE 1997 June 21 70-60 Ŵ Utah Bolton-Holifield 18 Reiss 14 (3-1) July 2 68-73 (OT) L Sac Bolton-Holifield 20 Palmer 18 79-69 Utah Bolton-Holifield 22 Julý 7 W Palmer 20 Aug. 8 93-78 W Sac Bolton-Holifield 34 Palmer 25 July 5 1998 70-66 W Sac Byears 21 Baranova 14 (2-2) 64-68 Utah July 6 Т Price 14 Baranova 22 Aug. 12 71-81 Utah Hardmon 14 Palmer 31 Aug. 15 82-55 W Sac Burgess 33 Baranova 13 1999 June 19 75-85 Т Utah Griffith 28 Williams 26 107-69 Bolton-Holifield 27 (1-3) June 24 Sac Palmer 18 W July 31 59-63 Utah Griffith 20 Dydek 25 Т 89-97 Aug. 14 Т Sac Smith 28 Goodson 23 Utah 2000 June 26 80-89 Bolton-Holifield 25 Williams 21 Т (1-2) 85-62 Bolton-Holifield 19 June 30 Sac Williams 19 W July 15 69-75 Sac Griffith 29 Williams 29 1 2001 June 21 87-75 W Utah Holland-Corn 26 Hlede 17 (2-1) July 12 69-67 W Sac Smith 27 Dydek/Goodson 20 57-69 Utah Griffith-18 July 14 L Azzi 17 61-77 2002 June 22 Sac Smith 27 Williams 22 (1-2) Aug. 1 80-71 W Sac Bolton 20 Dvdek 27 Utah Smith 23 Dydek 19 Aug. 12 79-81 Т 2003 June 24 57-60 Sac Smith 12 Ferdinand 17 (3-1) 89-76 Ŵ Sac Griffith 18 Dillard 22 July 10 July 17 62-60 W SA Griffith 17 Azzi/Ferdinand/Goodson 13 SA 86-61 Bolton 13 Aug. 7 W Jackson 15 SA Griffith 19 2004 May 28 63-72 Goodson 17 Т W (2-1) Sac SA Smith 16 Thomas 24 Sept. 2 66-64 Sept. 4 80-70 W Griffith 17 Dydek 12 2005 May 27 71-67 W SA Griffith 21 Ferdinand 17 July 14 72-61 W Sac Penicheiro 13 Palmer-Daniel 20 (4-0) Aug. 4 76-58 W SA Griffith 21 Feenstra 12 Aug. 18 64-57 W Sac Lawson 17 Johnson 14 2006 71-74 June 2 L Sac Lawson 15 Johnson 22 Sac SA (2-1) June 21 75-69 W Buescher 16 Young 16 Aug. 3 87-69 W Griffith 23 Bibrzycka 19 2007 74-57 W Sac Johnson 12 June 5 Brunson 21 (2-2) July 20 71-81 SA SA Lawson 16 Hammon 18 61-72 Crossley/Young 19 Aug. 9 L Griffith 15 Aug. 15 81-74 W Sac Havnie 14 Hammon/Young 19 2008 May 17 73-64 W Sac Powell/Williams-Strong 13 Young 22 (1-2)July 3 67-68 Т SA SA Brunson 18 Young 20 Sept. 13 69-77 Wauters 18 L Lawson 23

SERIES NOTES Largest Sacramento victory:

Largest San Antonio victory: Most points, Sacramento: Fewest points, Sacramento: Most points, San Antonio: Fewest points, San Antonio: Longest winning streak, Sacramento: Longest winning streak, San Antonio: Monarchs last home win: Monarchs last road win: Current streak:

07-69, 6-24-99 @ Sacramento (38)
9-57, 7-14-01 @ Utah (12)
07-69, 6-24-99 @ Sacramento
7-60, 6-24-02 @ Sacramento (twice, most recent)
7-89, 8-14-99 @ Sacramento
5-82, 8-15-98 @ Sacramento
games, 9-2-04 through 9-18-05
games, 7-31-99 through 6-26-00
-17-08, 73-64
-3-06, 87-69
Nonarchs lost 2, last win 5-17-08 (73-64)

SEATTLE STORM

Ownership







SEATTLE STORM 3421 Thorndyke Avenue West Radio Seattle, WA 98119 TV Colors Phone: 206-217-WNBA

Fax: 206-281-5817

GENERAL INFORMATION Home Court

Founded

Ownership Chairperson President & Chief Executive Officer, Storm Head Coach & Director of Player Personnel Assistant Coaches Director of Basketball Operations Head Athletic Trainer Strength & Conditioning Coach Equipment Manager/Video Coordinator Public Relations Manager

KeyArena at Seattle Center (9,686) SportsRadio KKNW 1150 AM FSN Northwest Storm Green, Storm Gold, Storm Red, Storm Bronze 2000

					ACRAN														
PLAYER	G	MIN	FG-FGA		3FG-FGA	PCT	FT-FTA	PCT	OFF	DEF	TOT	AST	PF	STL	TO	BLK	PTS	AVG	
Powell	4	113	17-45	.378	8-20	.400	11-11	1.000	4	17	21	8	14	9	11	0	53	13.3	
awson	4	106	13-38	.342	4-16	.250	11-11	1.000	1	14	15	5	5	5	5	1	41	10.3	
Brunson	4	93	18-35	.514	0-0	-	4-11	.364	7	11	18	2	9	7	7	4	40	10.0	
Robinson	3	53	8-16	.500	1-1	1.000	6-9	.667	2	4	6	1	6	2	7	0	23	7.7	
(elly	4	69	8-15	.533	0-1	.000	13-16	.813	2	10	12	1	6	4	6	0	29	7.3	
enicheiro	4	101	7-27	.259	0-5	.000	9-13	.692	1	9	10	12	8	4	7	0	23	5.8	
ranklin	4	48	7-18	.389	3-6	.500	1-1	1.000	2	4	6	7	6	1	3	0	18	4.5	
Villiams-Strong	4	68	7-23	.304	0-0	-	2-4	.500	10	5	15	2	11	0	6	0	16	4.0	
larper	4	63	4-11	.364	0-0	-	6-13	.462	4	5	9	0	13	3	6	1	14	3.5	
mith	3	30	3-10	.300	0-2	.000	3-4	.750	2	0	2	1	3	2	3	0	9	3.0	
lewton	2	28	1-5	.200	0-0	-	4-5	.800	3	1	4	3	3	2	2	0	6	3.0	
tkinson	1	18	1-5	.200	0-1	.000	0-0	_	1	4	5	3	3	2	3	0	2	2.0	
Valker	i	7	0-1	.000	0-0		0-0	_	0	0	0	ĩ	1	0	1	0	0	0.0	
llen	i	4	0-0	.000	0-0	_	0-0	_	0	0	0	0	i	0	0	0	0	0.0	
IONARCHS	4	800	94-249	.378	16-52	.308	70-98	.714	39	84	164	46	89	41	73	6	274	68.5	
TORM	4		109-235	.464	24-55	.436	62-77	.805	24	101	160	72	93	36	78	14	304	76.0	
JUNN	4	000	107-200	.404	24-33	.400	02-11	.005	24	101	100	12	/5	30	70	14	304	70.0	
2008 SEA	SON	I SEI	RIES (3	3-1) S	EATTLE	STOR	M VS	. SACR		NTO	мо	NAR	снѕ						
LAYER	G	MIN	FG-FGA		3FG-FGA	PCT	FT-FTA	PCT	OFF	DEF	TOT	AST	PF	STL	TO	BLK	PTS	AVG	
ackson	2	61	13-27	.481	3-7	.429	5-6	.833	1	11	12	2	8	3	3	3	34	17.0	
ird	4	139	21-46	.457	7-17	.412	14-14	1.000	3	13	16	21	12	6	11	1	63	15.8	
ash	3	85	14-29	.483	0-1	.000	16-22	.727	3	10	13	8	6	4	11	4	44	14.7	
Gearlds	4	80	14-27	.519	12-18	.667	2-2	1.000	2	8	10	5	9	1	1	0	42	10.5	
Vright	4	113	16-35	.457	0-3	.000	8-9	.889	4	12	16	16	13	4	18	1	40	10.0	
	3	82	14-22	.636	1-1	1.000	1-1	1.000	1	9	10	3	9	2	6	0	30	10.0	
little	4	96	9-20	.450	0-0	-	11-14	.786	4	18	22	10	15	10	8	3	29	7.3	
	•	56	4-20	.200	1-7	.143	3-7	.429	3	10	13	6	3	3	26	0	12	4.0	
Griffith	3		0-0	-	0-0	-	2-2	1.000	0	0	0	0	0	0	0	0	2	2.0	
Griffith Swoopes	3 1	6			0-0		0-0	-	3	8	11	1	6	2	5	0	4	1.0	
Griffith Gwoopes Beck		6 38	2-6	.333	0-0							0	7	1	2	0			
oriffith Swoopes Beck Ily	1	-		.333 1.000	0-0	-	0-0	-	0	1	1	0	/		2	2	4	1.0	
iriffith woopes leck ly lobinson	1 4	38	2-6				0-0 0-0	-	0 0	1 0	0	0	3	0	1	2	4 0	1.0 0.0	
Griffith Gwoopes Beck Ely Robinson Gantos	1 4 4	38 31	2-6 2-2	1.000	0-0	-			-			-					•		
Little Griffith Swoopes Beck Ely Robinson Santos D'Neill STORM	1 4 4 3	38 31 9 4	2-6 2-2 0-0	1.000	0-0 0-0	-	0-0	-	0	0	0	0	3	0	1	0	0	0.0	

SEA	TTL	ST	orm
-----	-----	----	-----

Current streak:

1000

INC

Force 10 Hoops L.L.C. Dawn Trudeau

Brian Agler Shelley Patterson, Nancy Darsch

Karen Brvant

Missy Bequette Tom Spencer TBD Danielle Yellam Jennifer Carroll

	009 VS. STORM						
	UNE 6	SATURDAY		SACRAME	ENTO VS. SEAT	TLE, 1:00 P.M. PDT	
	une 7	Sunday			ito at Seattle, é		
Ju Ju	Jly 9	Thursday				5:00 p.m. PDT on ESPN2	
	UĹY 17	FRIDAY				TLE, 7:00 P.M. PDT	
					SITE	E 13-3, ROAD 6-9) MONARCHS HIGH PTS	STORM HIGH PTS
				Ŵ	Sac	Byears 17	Campbell 22
		June 15		Ŵ	Sea	Griffith/Holland-Corn 13	
				W	Sac	Bolton-Holifield 17	Redd 14
2	001	June 30	65-59	W	Sea	Griffith 15	Jackson 18
				W		Griffith 25	Redd 24
(.					Sac		
		Aug. 14	72-62	W	Sea	Griffith 19	Lovelace/Redd 14
2	002	June 20	72-64	W	Sac	Smith 20	Jackson 15
				Ľ	Sea	Smith 14	Vodichkova 15
5				Ŵ	Sac	Griffith 19	Edwards 18
		nuy. 10	1,11		Juc	Viiiiiii 17	Luwulus TU
2	003	June 3	56-70	L	Sea	Smith 14	Jackson 22
()	2-2)	June 21	69-64	W	Sac	Griffith 22	Jackson 19
-				W	Sac	Walker 21	Jackson 23
		Aug. 25		Ľ	Sea	Smith 13	Jackson 18
		-					
				L	Sac	Griffith 20	Sam 17
(1-3)	July 3	61-75	L	Sea	Maïga 17	Jackson 32
-		July 15	63-66	L	Sac	Bolton 14	Jackson 18
				W	Sea	Griffith 18	Lennox 19
2	005	July 3	67-74	L	Sea	Walker 14	Jackson 31
				Ŵ	Sac	Griffith 26	Jackson 16
		0		L	Sea	Powell 17	Burse 17
				W	Sac	Griffith 21	Jackson 20
• (3			76-74	W	Sac	Lawson 16	Lennox 23
		June 27	53-68	L	Sea	Buescher 12	Bird 18
				W	Sea	Brunson 15	Lennox 16
2 2	007	June 7	81-72	W	Sac	Lawson 16	Bird 21
		,		W	Sea	Powell 28	Jackson 30
ſ		Aug. 3	82-76	W	Sac	Brunson 14	Lennox 18
2	008	May 20	62-74	L	Sea	Brunson 15	Bird/Cash/Jackson 17
				Ĺ	Sac	Kelly 12	Jackson 17
				Ī.	Sea	Robinson 13	Bird 24
		,		Ŵ	Sac	Powell 20	Gearlds/Wright 17
							-
	ERIES NOTES argest Sacramento victor	rv.			79-46	8-9-00 @ Sacramento (3	(3)
	argest Seattle victory:	· ·				6-23-02 @ Seattle (26)	,
	lost points, Sacramento:					5-31-06 @ Sacramento	
	ewest points, Sacramen					6-15-00 @ Seattle	
	lost points, Seattle:					6-23-02 @ Seattle	
	ewest points, Seattle:					8-9-00 @ Sacramento	
	ongest winning streak, S	Sacramento:				s, 5-31-00 through 6-20-0	02
	ongest winning streak, S					s, 8-25-03 through 7-15-0	
	Ionarchs last home win:				9-9-08,		
N	Nonarchs last road win:				7-31-07	, 78-74	
	urrent strenk.				Monarch	ns won 1 Inst loss 7-27-0	8 (71-77)

166

Monarchs won 1, last loss 7-27-08 (71-77)

WASHINGTON MYSTICS



WASHINGTON MYSTICS

PLAYER

Powell

Inwson

Penicheiro

Brunson

Rohinson

Williams-Strong

Kelly

Harper

Newton

Smith

Franklin

MONARCHS

MYSTICS

601 F Street NW. 3rd Floor

Washington D.C., 20004

Phone: (202) 527-7540

Fax: (202) 527-7539

2 55

2

2

2

2

2

2

2

2 5

2

53

58

57

29

23

46

32

28

2 14

HEAD COACH

Lincoln Holdings, LLC Ownership Chairman and Majority Owner Ted Leonsis President, Managing Partner, Owner Sheila C. Johnson Chief Operating Officer Greg Bibb Office Administrator & Executive Assistant to the COO Sheila Robinson VP, Ticket Sales & Guest Services Michael Ragan VP, Communications Ketsia Colimon Director, Corporate Partnerships Marty Lerner Director, Community Relations Nicole Boden Director, Group Sales Darren Montgomery Director, Ticket Marketing & Promotions Dana Simonelli Vice President of Finance Keith Burrows Accounting Manager Jill Ruehle Staff Accountant Marta Sokol Game Operations & New Media Manager Crystal Hudson Marketing Manager Rebecca Hunt Customer Service Manager Eboni Tvler Ticket Operations Manager Lauren Lafavette Senior Account Executive Maria Giovannetti Information Technology Manager Brian McPartland Public Relations Assistant Jonathan Akman Vice President & General Manager Anaela Tavlor Head Coach Julie Plank Assistant Coaches Lubomyr "Luby" Lichonczak, Trudi Lacey, Vicky Bullett Strength & Conditioning Coach Lisa Ciaravella Head Athletic Trainer Navin Hettiarachchi Team Physicians Dr. Marc Connell, Dr. Gary Fisher, Dr. Greg Rusedski Equipment Manager Cassaundra Lockett **Basketball Operations Coordinator** Natalia Isaac Mikhail Ovechkin Team Operations Manager Video Coordinator Joey Levins Play-by-Play Announcer Frank Hanrahan Public Address Announcer Kevin Heilbrenner **GENERAL INFORMATION** Verizon Center (20,173) Home Court Radio www.washingtonmystics.com Comcast SportsNet TV Blue, Black, Bronze Colors Founded 2008 SEASON SERIES (2-0) SACRAMENTO MONARCHS VS. WASHINGTON MYSTICS G MIN FG-FGA PCT 3FG-FGA PCT FT-FTA PCT OFF DEF TOT AST PF STL TO RIK PTS AVG 15-28 .536 7-10 .700 0-0 2 3 0 3 0 37 18.5 13-23 .565 4-12 .333 5-6 .833 35 17.5 6 4 2 0 6 .556 .000 7-8 .875 10-18 0-1 27 13.5 2 5 7 11 2 10 8-13 .615 1-2 .500 8.5 0-0 6 15 2 17 ----7-13 .538 1-2 .500 1-1 1.000 8.0 16 Λ Λ 4-9 .444 0-0 2-3 .667 5.0 -2 10 2-11 .182 0-0 ---4-4 1.000 13 4.0 5 8 4-5 .800 0-0 -0-0 4.0 ----8 1-6 .167 0-1 .000 .833 5-6 ۵ ٥ 3.5 0-1 .000 0-1 .000 1-2 .500 0.5 Λ 0 Λ ٥ 0-3 .000 0-2 .000 0-0 0 0.0 -0 5 5 6 0 0 1 0 450 64-130 .492 .813 12-29 .414 26-32 23 38 75 29 38 17 35 5 166 83.0 2 450 62-134 .463 12-31 .387 21-28 .750 26 34 76 30 39 15 36 14 157 78.5 2008 SEASON SERIES (0-2) WASHINGTON MYSTICS VS SACRAMENTO MONARCHS

Beard 2 75 18.34 .529 5-12 .417 7-8 .875 1 5 6 10 6 1 9 1 48 24.0 3 Gurrie 2 68 12.29 .414 2-7 .286 7-8 .875 3 3 6 7 5 2 3 1 33 16.5 1 McWilliomsFronklin 2 70 1.420 .700 1-2 .500 2-6 .333 6 6 12 1 3 5 4 9 31 15.5 .5 Sanford 2 39 6-10 .60 00 - -11 1.000 5 9 14 0 2 3 1 0 13 6.5 1 Miller 2 34 32-6 .333 2-3 .667 0 - 0 2 2 6 3 1 4	2008 SEASON SERIES (0-2) WASHINGTON MISTICS VS. SACRAMENTO MONARCHS																			
	PLAYER	G	MIN	FG-FGA	PCT	3FG-FGA	PCT	FT-FTA	PCT	OFF	DEF	TOT	AST	PF	STL	TO	BLK	PTS	AVG	HI
$ \begin{array}{cccccccccccccccccccccccccccccccccccc$	Beard	2	75	18-34	.529	5-12	.417	7-8	.875	1	5	6	10	6	1	9	1	48	24.0	31
Sanford 2 41 58 .625 0-0 - 3-3 1.000 6 2 8 1 9 0 4 1 13 6.5 1 Langhorne 2 39 6-10 .600 0-0 - 1-1 1.000 5 9 14 0 2 3 1 0 13 6.5 1 Miler 2 34 3.18 1.67 14 .250 12 .500 5 2 7 1 3 1 2 0 8 4.0 Blue 2 31 2.6 .333 2.3 .667 0-0 - 0 2 2 6 3 1 4 0 2 2.0 3 5 1 4 1 3 1.5 Moshy 1 4 0 0 0 0 0 0 0 0 0 0 0	Currie	2	68	12-29	.414	2-7	.286	7-8	.875	3	3	6	7	5	2	3	1	33	16.5	17
$ \begin{array}{cccccccccccccccccccccccccccccccccccc$	McWilliams-Franklin	2	70	14-20	.700	1-2	.500	2-6	.333	6	6	12	1	3	5	4	9	31	15.5	23
$ \begin{array}{cccccccccccccccccccccccccccccccccccc$	Sanford	2	41	5-8	.625	0-0	-	3-3	1.000	6	2	8	1	9	0	4	1	13	6.5	10
$ \begin{array}{cccccccccccccccccccccccccccccccccccc$	Langhorne	2	39	6-10	.600	0-0	-	1-1	1.000	5	9	14	0	2	3	1	0	13	6.5	13
Gardner 1 4 1-2 .500 0-0 - 0-0 0 0 0 1 1 1 0 2 2.0 Smith 2 1.6 1-5 .200 1-2 .500 0-0 - 0 2 2 3 5 1 4 1 3 1.5 Masby 1 4 0-1 .000 0-0 - 0 0 1 1 0 0 0 1 0 0.0 1 0 0.0 1 1 0	Miller	2	44	3-18	.167	1-4	.250	1-2	.500	5	2	7	1	3	1	2	0	8	4.0	7
Smith 2 16 1-5 .200 1-2 .500 0-0 - 0 2 2 3 5 1 4 1 3 1.5 Mosby 1 4 0-1 .000 0-0 - 0 1 1 0 0 0 1 0 0 0 1 0 0 0 1 0 <t< td=""><td>Blue</td><td>2</td><td>31</td><td>2-6</td><td>.333</td><td>2-3</td><td>.667</td><td>0-0</td><td>-</td><td>0</td><td>2</td><td>2</td><td>6</td><td>3</td><td>1</td><td>4</td><td>0</td><td>6</td><td>3.0</td><td>3</td></t<>	Blue	2	31	2-6	.333	2-3	.667	0-0	-	0	2	2	6	3	1	4	0	6	3.0	3
Mosby 1 4 0-1 .000 0-0 - 0-0 1 1 0 0 0 1 0 0.0 Keehn 2 3 0-1 .000 0-0 - 0 0 1 1 0<	Gardner	1	4	1-2	.500	0-0	-	0-0	-	0	0	0	0	1	1	1	0	2	2.0	2
Koehn 2 3 0-1 .000 0-0 - 0 0 1 1 0 0 0 0.0 Wecker 1 3 0-0 - 0-0 - 0-2 2 0 1 0 0 0 0 0.0 Weighn 1 2 0-0 - 0-0 - 0	Smith	2	16	1-5	.200	1-2	.500	0-0	-	0	2	2	3	5	1	4	1	3	1.5	3
Wecker 1 3 0-0 - 0-0 - 0 2 2 0 1 0	Mosby	1	4	0-1	.000	0-0	-	0-0	-	0	1	1	0	0	0	0	1	0	0.0	0
Voughn 1 2 0-0 - 0-0 - 0 0 0 0 2 0 0 0 0 0 0 2 0	Koehn	2	3	0-1	.000	0-1	.000	0-0	-	0	0	0	1	1	0	0	0	0	0.0	0
MYSTICS 2 450 62-134 .463 12-31 .387 21-28 .750 26 34 76 30 39 15 36 14 157 78.5 8	Wecker	1	3	0-0	-	0-0	-	0-0	-	0	2	2	0	1	0	0	0	0	0.0	0
	Vaughn	1	2	0-0	-	0-0	-	0-0	-	0	0	0	0	0	0	2	0	0	0.0	0
MONARCHS 2 450 64-130 492 12-29 414 26-32 813 23 38 75 29 38 17 35 5 166 83 0 8	MYSTICS	2	450	62-134	.463	12-31	.387	21-28	.750	26	34	76	30	39	15	36	14	157	78.5	81
	MONARCHS	2	450	64-130	.492	12-29	.414	26-32	.813	23	38	75	29	38	17	35	5	166	83.0	87

WASHINGTON MYSTICS

111

.....

1000

HI

28 22 17

12

12

0

87

81

	2009 VS. MYSTIC						
- 3	July 26 AUG. 22	Sunday SATURDA	Υ			ngton, 1:00 p.m. PDT ASHINGTON, 7:00 P.M. PDT	
	MONARCHS VS. / SEASON 1998 (2-0)	MYSTICS ALL- DATE July 26 Aug. 7	FIME SERIES F SCORE 79-65 76-55	RESULTS: 1 W/L W W	7-3 (HON SITE Was Sac	AE 9-1, ROAD 8-2) MONARCHS HIGH PTS A. Barnes 15 Smith 19	MYSTICS HIGH PTS McCray 27 McCray 11
	1999	July 2	79-74	W	Was	Bolton-Holifield 34	Holdsclaw 22
	(2-0)	July 29	70-54	W	Sac	Griffith 19	McCray 16
	2000	June 23	84-69	W	Was	Smith 22	McCray 19
	(2-0)	July 8	78-56	W	Sac	Griffith/Bolton-Holifield 14	Holdsclaw 16
	2001 (0-1)	June 5	72-75	L	Was	Smith 22	Holdsclaw 19
	2002 (0-1)	June 25	86-87	L	Sac	Holland-Corn 28	Holdsclaw 29
	2003	June 18	69-61	W	Was	Griffith 22	Holdsclaw 17
	(2-0)	July 2	83-62	W	Sac	Griffith 20	Miller 15
	2004	July 18	81-71	W	Sac	Smith 17	Beard 27
	(1-1)	Sept. 7	63-67 (OT)	L	Was	Lawson 14	Beard 20
	2005	June 26	62-57	W	Was	Walker 24	Beard 15
	(2-0)	July 16	73-59	W	Sac	Griffith/Powell 17	Beard 15
	2006	July 7	73-60	W	Was	Lawson/Powell 12	Beard 15
	(2-0)	Aug. 5	99-95 (OT)	W	Sac	Griffith/Lawson 17	Beard 23
	2007	May 22	70-52	W	Was	Griffith/Walker 11	Beard 17
	(2-0)	Aug. 12	86-82 (OT)	W	Sac	Powell 28	Beard 25
	2008	June 11	79-76	W	Was	Powell 28	McWilliams-Franklin 23
	(2-0)	July 1	87-81	W	Sac	Penicheiro 17	Beard 31
	SERIES NOTES Largest Sacramento vict Largest Washington vict Most points, Sacrament Fewest points, Sacrame Most points, Washingto	ory: o: nto:			67-63 99-95 62-57	r, 7-8-00 @ Sacramento (22) (01), 9-7-04 @ Washington (01), 8-5-06 @ Sacramento ', 6-26-05 @ Washington (01), 8-5-06 @ Sacramento	(4)

Most points, Washington: Fewest points, Washington: Longest winning streak, Sacramento: Longest winning streak, Washington: Monarchs last home win: Monarchs last road win: Current streak:

95-99 (OT), 8-5-06 @ Sacramento 52-70, 5-22-07 @ Washington 8 games, 6-26-05 through present 2 games, 6-5-01 through 6-25-02 7-1-08. 87-81 6-11-08, 79-76 Monarchs won 8, last loss 9-7-04 (67-63 OT)

FORMER OPPONENT - HOUSTON COMETS



MONARCHS	VS. COMETS ALL	-TIME SERIES		: 16-27 (H	OME 12-9, ROAD 4-18	3)
SEASON	DATE	SCORE	W/L	SITE	MONARCHS HIGH PTS	MYSTICS HIGH PTS
1997	July 12	61-89	L	Hou	Bolton-Holifield 14	Cooper 20
(1-3)	July 18	60-82	Ĺ	Sac	Gordon 18	Cooper 30
(1-5)		76-86	L	Sac		
	July 25		-		Byears/McGee 17	Cooper 44
	August 24	68-58	W	Hou	Gordon/McGee 16	Cooper 16
1998	June 20	68-79	L	Sac	Bolton-Holifield 17	Cooper 22
(0-4)	July 3	67-84	L	Hou	Byears 15	Cooper 34
(0.1)	July 18	44-75	Ī	Sac	Byears 16	Cooper 23
	,	53-70	Ĺ	Нои	Byears 15	Swoopes 20
	August 2	22-70	L	1100	byeuis 15	Swoopes 20
1999	July 8	74-63	W	Sac	Bolton-Holifield 20	Thompson 17
(1-3)	July 11	63-68	L	Hou	Bolton-Holifield 20	Cooper 31
	August 2	70-75	1	Hou	Bolton-Holifield 16	Swoopes 26
	August 21	65-74	L	Sac	Bolton-Holifield 16	Cooper 27
	August 21	0371	-	Juc	Denon Honnoid To	
2000	June 6	70-78	L	Hou	Griffith 22	Swoopes 22
(0-3)	July 12	62-77	L	Hou	Griffith 22	Swoopes 25
	August 6	63-76	L	Sac	Griffith 30	Swoopes 25
2001	June 23	56-70	L	Hou	Bolton-Holifield 15	Thompson 21
(2-1)	June 28	64-54	Ŵ	Sac	Wolters 18	Thompson 24
(2-1)		78-76	W	Sac	Griffith 29	
	July 10	/0-/0	VV	200	Grimm 29	Thompson 26
2002	June 9	62-75	L	Нои	Bolton 18	Thompson 23
(1-2)	July 12	60-74	1	Sac	Smith 15	Swoopes 15
	August 10	61-59	W	Hou	Smith 17	Swoopes 32
2003	June 10	66-71	1	Нои	Smith 17	Thompson 22
			-			Thompson 22
(1-3)	July 19	71-74	L	Sac	Smith 15	Swoopes 29
	August 5	47-74	L	Hou	Campbell/Walker 9	Thompson 18
	August 21	62-54	W	Sac	Smith 14	Thompson 17
2004	May 30	57-63	L	Hou	Bolton 13	Thompson 27
(3-1)	June 25	61-55	Ŵ	Sac	Griffith 22	Swoopes 25
(01)	Sept. 16	71-62	Ŵ	Нои	Smith 17	Thompson 28
	Sept. 18	68-48	Ŵ	Sac	Griffith 23	Thompson 18
	Sehir 10	00-40	vv	Suc	01111111 23	mompson to
2005	June 13	74-68	W	Sac	Powell 18	Swoopes 20
(2-1)	July 19	54-58	L	Hou	Walker 21	Swoopes 22
	August 7	55-45	W	Sac	Lawson 13	Arcain/Swoopes 10
2006	May 25	66-81	L	Sac	Powell 9	Swoopes 22
				Нои		
(1-3)	June 14	66-73 (OT)	L		Maïga-Ba/Griffith 14	Thompson 26
	July 2	62-77	L	Hou	Griffith 14	Snow/Swoopes 14
	August 1	74-62	W	Sac	Griffith/Walker 16	Snow 18
2007	June 11	82-67	W	Нои	Lawson 24	Thompson 33
(2-1)	June 16	75-63	Ŵ	Sac	Newton 17	Thompson 24
(21)	August 10	75-83	Ľ	Hou	Lawson 14	Thompson 25
0000		70 / /		C	D 1/	A1. /TI
2008	May 30	73-66	W	Sac	Powell 16	Ajavon/Thompson 14
(2-2)	July 5	65-73	L	Hou	Powell 18	Thompson 19
	Aug. 30	80-65	W	Sac	Powell 20	Johnson/Thompson 12
	Sept. 12	81-90	L	Hou*	Powell 20	Thompson 31

FORMER OPPONENT - HOUSTON COMETS

SERIES NOTES

1

H

.....

THE .

11 THE

I CHANNEL 111

1000

100

1111

. .

11

100

1.8.8

с.

Largest Sacramento victory: Largest Houston victory: Most Points, Sacramento: Fewest Points, Sacramento: Most Points, Houston: Fewest Points, Houston: Longest winning streak, Sacramento: Longest winning streak, Houston: Monarchs last home win: Monarchs last road win: Current streak:

68-48, 9-18-04 @ Sacramento (20) 75-44, 7-18-98 @ Sacramento (31) 82-67, 6-11-07 @ Houston 44-75, 7-18-98 @ Sacramento 90-81, 9-12-08 @ Houston 45-55, 8-7-05 @ Sacramento 4 games, 6-25-04 through 6-13-05 7 games, 7-11-99 through 6-23-01 8-30-08, 80-65 6-11-07, 82-67 Monarchs lost 1, last win 8-30-08 (80-65)

2008 SEAS	SON	I SEI	RIES (2	-2) 5	ACRAN	AENTO		NARCH	is vs	. нс	DUST	ON	сом	ETS					
PLAYER	G	MIN	FG-FGA	PCT	3FG-FGA	PCT	FT-FTA	PCT	OFF	DEF	TOT	AST	PF	STL	TO	BLK	PTS	AVG	H
Powell	4	111	26-57	.456	13-26	.500	9-12	.750	3	16	19	5	5	8	12	0	74	18.5	2
Lawson	3	79	14-39	.359	7-16	.438	0-0	-	1	7	8	8	2	1	4	0	35	11.7	1
Williams-Strong	4	92	16-24	.667	0-0	-	5-8	.625	8	18	26	3	9	4	12	1	37	9.3	1
Harper	4	76	9-20	.450	0-0	-	17-29	.586	11	9	20	1	10	2	7	6	35	8.8	1
Kelly	4	81	11-16	.688	0-0	-	9-14	.643	8	4	12	3	8	2	3	2	31	7.8	ī
Brunson	2	45	7-18	.389	0-0	-	0-0	-	5	8	13	0	7	2	1	0	14	7.0	
Penicheiro	4	96	8-18	.444	2-3	.667	7-10	.700	2	6	8	17	13	6	8	1	25	6.3	
lobinson	4	80	9-23	.391	1-4	.250	6-10	.600	1	3	4	6	9	4	8	0	25	6.3	
Allen	1	18	3-7	.429	0-0	-	0-0	-	2	3	5	3	0	0	1	0	6	6.0	
Newton	3	49	3-13	.231	0-1	.000	2-4	.500	2	1	3	1	4	3	3	0	8	2.7	
Walker	2	14	2-3	.667	0-0	-	0-0	-	1	0	1	0	4	2	3	0	4	2.0	
Franklin	4	46	1-10	.100	0-2	.000	3-5	.600	0	6	6	9	11	1	3	0	5	1.3	
Smith	2	13	0-2	.000	0-1	.000	0-0		0	3	3	1	4	0	1	0	0	0.0	
riekarska	0	0	0-0	-	0-0	-	0-0	-	0	0	0	0	0	0	0	0	0	0.0	
NONARCHS	4	800	109-250	.436	23-53	.434	58-92	.630	44	84	175	57	86	35	71	10	299	74.8	
COMETS	4	800	109-246	.443	19-56	.339	57-69	.826	35	87	149	69	81	26	73	23	294	73.5	
2008 SEAS	SON																		
PLAYER	G	MIN	FG-FGA	PCT	3FG-FGA	PCT	FT-FTA	PCT	OFF	DEF	TOT	AST	PF	STL	TO	BLK	PTS	AVG	
Thompson	4	140	28-61	.459	8-17	.471	12-14	.857	4	19	23	2	10	7	12	5	76	19.0	
Dixon	3	95	12-24	.500	0-0	-	6-6	1.000	4	6	10	12	8	2	7	0	30	10.0	
Snow	4	99	14-21	.667	0-0	-	4-7	.571	7	15	22	7	14	1	7	8	32	8.0	
Ajavon	4	66	13-32	.406	2-7	.286	1-2	.500	2	5	7	10	8	2	5	0	29	7.3	
lohnson	3	76	8-18	.444	2-6	.333	3-3	1.000	2	6	8	13	7	1	8	2	21	7.0	
Naiga-Ba	2	46	7-12	.583	0-0	-	0-1	.000	1	2	3	6	5	2	6	1	14	7.0	
White	4	69	2-13	.154	1-2	.500	19-20	.950	2	5	7	9	6	2	11	0	24	6.0	
yttle	2	36	5-13	.385	0-0	-	2-2	1.000	8	11	19	3	8	2	4	3	12	6.0	
Hodges	3	45	6-17	.353	5-14	.357	0-0	-	0	2	2	4	2	1	2	0	17	5.7	
						0.5.0	0.5	100				•	•						

A STATE OF THE OWNER	Hodges	3	45	6-17	.353	5-14	.357	0-0	-	0	2	2	4	2	1	2	0	17	5.7
E1 1	Holmes	3	31	5-11	.455	1-4	.250	3-5	.600	0	4	4	2	2	1	2	1	14	4.7
ALL C	Williams	4	56	5-10	.500	0-0	-	2-4	.500	3	7	10	1	6	4	4	3	12	3.0
ALL PROPERTY.	Mabika	3	31	2-11	.182	0-6	-	5-5	1.000	1	4	5	0	3	1	1	0	9	3.0
101	Byears	3	9	2-3	.667	0-0	-	0-0	-	1	1	2	0	2	0	0	0	4	1.3
	Shields	0	0	0-0	-	0-0	-	0-0	-	0	0	0	0	0	0	0	0	0	0.0
	COMETS	4	800 1	09-246	.443	19-56	.339	57-69	.826	35	87	149	69	81	26	73	23	294	73.5
	MONARCHS	4	800 1	09-250	.436	23-53	.434	58-92	.630	44	84	175	57	86	35	71	10	299	74.8

* Game relocated to Strahan Coliseum in San Marcos, Texas.



1

1

RCHS

areness

Raley's and BEL AIR

d Group, Inc.


Presented By

Saturday, August 22nd at 7:00 p.m. vs. Washington Mystics

- Attend the Exclusive Survivor's Reception sponsored by Raley's and Bel Air.
 *(Limited to first 100 survivors and their guests. Preregistration is required.)
 - Buy 250+ tickets and get a table on the concourse - this game only!
 *[Limited to first FIVE cancer/women's health related nonprofits. Based on first come, first served basis.]

The largest group will be recognized in the Gametime program!

SacramentoMonarchs.com



WNBA CARES



Through WNBA Cares, the WNBA is deeply committed to creating programs that improve the quality of life for all people, with a special emphasis on programs which promote a healthy lifestyle and positive body image. increase breast and women's **IWNBA** health awareness, support youth and family development, and focus on education. (ares



WNBA Fit encourages girls and women of all ages to learn more about their bodies and the importance of physical fitness through programs related to health, fitness, nutrition and self-esteem. Programming inspires girls and women to get started on **IWNBA** "being fit" through small changes in their daily routine. The content of the program (ares is communicated and delivered through a 'Team' of Spokespeople and National and Local Events

GO RED FOR WOMEN

The WNBA and the American Heart Association have formed an alliance to promote the Go Red for Women campaian. GRFW encourages women to learn more about heart health and raises awareness of the risks of heart disease in women.



For twelve years, the WNBA Breast Health Awareness program has focused on Preast 7 generating awareness and educating women about breast cancer in addition to areness raising funds for the initiative. The WNBA and its teams have raised over \$2 million to aid in the fight against breast cancer.

WNBA GREEN

The WNBA is committed to a long-term environmental plan through the implementation of sustainable business practices and procedures that decrease the league's carbon footprint and contribute to a clean, healthy environment. The WNBA Greening Initiative is an innovative program designed to reduce the environmental impact of the league's operations and events.



Read to Achieve is a vear-round, league-wide initiative supported by NBA. WNBA and NBA D-League teams that promotes the values of reading and on-line literacy and encourages families and adults to read regularly with young children. The program includes special reading time-outs, the donation of books and literacy materials to schools and community based organizations, and the creation of Reading and Learning Centers and Reading Corners throughout the world.

Encyclopedia Britannica

Girl Scouts of America

Jack & Jill Foundation

Prevent Child Abuse America

• Reading Is Fundamental, Inc.

• Susan G. Komen Foundation

March of Dimes

Nothing But Nets

 UN Foundation UNICEF

YMCA

Ir. 7 winha By stressing fundamental skill development, teamwork, sportsmanship and JR. WNBA positive adult participation, the Jr. WNBA gims to develop a life-long passion for the game of basketball by providing a support structure that not only encourages participation, but also makes the game fun and rewarding for players, coaches, officials and parents. The Jr. WNBA believes that lessons learned on- and off-the-court as a member of a team are lessons that are useful in building relationships at school, home and work.

PARTNERSHIPS

In reaching our community relations goals, the WNBA is proud to partner with the following organizations:

- American Cancer Society
- American Red Cross
- Feed the Children

TO ACHIFUR

- Girls Inc.
- Habitat for Humanity
- KaBOOM!
- Make-A-Wish Foundation
- National Osteoporosis Foundation
- American Diabetes Association
- American Heart Association
- Boys & Girls Clubs of America
- Centers for Disease Control



COMMUNITY SERVICE

COMMUNITY The Sacramento Monarchs have the unique opportunity to inspire and empower both young girls and women SERVICE to reach for their dreams. The team has created a number of outreach programs primarily focused on literacy, vouth basketball and breast health awareness to reach local vounasters and families in need and at risk and make a positive and meaninaful difference in their lives.

jr. 7 wnba The Sacramento Monarchs recognize the youth of our community is the future of the

program provides an opportunity for teams and groups of kids (ages 18 and under) to attend a Sacramento

Monarchs game this season and receive a number of other exciting benefits! The Jr. Monarchs program is a

tion about the Jr. Monarchs program, please call 916-419-WNBA.

great way for youngsters in the Sacramento region to unite and interact with the Monarchs. For more informa-

WNBA. With that in mind, we developed the Jr. Monarchs program. The Jr. Monarchs

JR. MONARCHS



ACHIEVE

Read to Achieve is a year-round, league-wide initiative supported by WNBA, NBA and NBA D-League teams that promotes the values of reading and on-line literacy and encourages families and adults to read regularly with young children. This season, the Monarchs are teaming up with Wells Fargo to donate a Monarchs Reading and Learning Center. Monarchs players also participate in Reading Time Outs at local schools, community centers and libraries around the Sacramento region encouraging children to make reading a daily habit.

BREAST HEALTH AWARENESS

Preast 🛎 For the 13th consecutive year, the Monarchs will adopt Breast Health Awareness as a a community initiative and designate the Aug. 22. Monarchs vs. Washington Mystics game as Monarchs "Breast Health Awareness Night." Information will be distributed about breast health to all fans in attendance that evening. The game also will be marked by a special in-game recognition ceremony of breast cancer survivors.

> For more information about the Monarchs community activities, please contact the Community Service department at 916-928-0000 or visit SacramentoMonarchs.com


The Monarchs Thank You Sacramento!

MONTYS

Ci

September 13, 2009 at 6PM vs. Minnesota Lynx

- Win MP3 Players, Game Consoles, Digital Cameras and More!
- Special Offer for Repeat Groups This Game Only! (Ack a Group Sales Rep for more info)
- Every Fan gets the 2009 Monarchs Team Poster!
- The Monarchs Thank You Sacramento for a great 13th WNBA Season!



ARCO ARENA



The Sacramento Monarchs played their first basketball game at ARCO Arena on June 23, 1997, before a crowd of 15,259. Since that inaugural game, fans have continued to flock to ARCO Arena, which seats 17,317 for Monarchs basketball.

Conveniently located near the intersection of I-5 and I-80, ARCO Arena is only five minutes from downtown Sacramento and 90 miles from the San Francisco Bay area.

There are approximately 3,900 trees and over 8,000 shrubs on the 105 acres surrounding ARCO Arena with parking for up to 12,000 vehicles in the fully lighted parking lot. Among the indoor amenities are concession stands throughout, featuring 80 service lines, four lounges overlooking the Arena interior, eight locker rooms, 297 public toilets and 24-hour security.

ARCO Arena adds to the local economy by employing as many as 1,200 full- and part-time workers throughout each year. Arena patrons have come to the events hungry, consuming 5,000 gallons of soda and 170,000 hot dags a year!

One of the busiest buildings of its kind in the United States, ARCO Arena hosts nearly 200 events and two million spectators annually. The facility has been home to numerous premier concert events, including nine sellout shows by country music superstar, Garth Brooks, who has attracted over 144,000 fans to his ARCO Arena concerts. Other top acts that have played ARCO Arena have included Paul McCartney, Eric Clapton, Pearl Jam, Elton John, Prince, Reba McEntire and the Rolling Stones. In addition, more than 170,000 people attended the five-day Billy Graham Crusade in October of 1995 in the Crusade's only United States stop.

Other highlighted events at ARCO Arena have included the Ringling Bros. & Barnum and Bailey Circus, NHL Hockey, Arena Football, and the 1994, 1998, 2002 and 2007 First and Second Round Western Regional NCAA Men's Division I Basketball Tournaments. The versatile facility has hosted monster trucks, professional wrestling and ice shows featuring the world's finest figure skaters. Most recently, ARCO Arena hosted the 2007 NCAA Women's Division I Volleyball Championships, boasting the second-best attendance record in NCAA history; next year, ARCO Arena will host the 2010 Division I NCAA Women's Basketball Regional Championships.

ADDRESS AND TELEPHONE	The Sacramento Monarchs offices are located at ARCO Arena, One Sports Parkway, Sacramento, CA 95834. The phone number for the Monarchs executive office is (916) 928-0000.
ADVANCE TICKET WINDOW	Tickets to upcoming ARCO Arena events may be purchased at the advance ticket window located on the concourse level next to the guest services desk behind section 122/223.
CASH MACHINES	Patrons of ARCO Arena are able to obtain cash from three cash machines located on the main concourse level (behind sections 110 and 124).
GUEST SERVICES DESK	The guest services desk is located on the concourse level behind section 122/223 for fans who have any ques- tions regarding that evening's event. Also located at the guest services desk is the advance ticket sales window where tickets for upcoming Monarchs games and ARCO Arena events may be purchased. Additionally, assisted

listening devices are available upon request for hearing impaired patrons.

ARCO ARENA

DAKTRONICS VIDEO BOARD

LIGHTING

AND VIDEO

PROJECTION

THE

11.1

III

Ici

1000

100

1111

100

11

181

100

TH

.....

100

Manufactured by Daktronics, the four-sided color video board is comprised of four Light Emitting Diode (LED) boards that are capable of all television functions — live action from four remote television cameras, instant replay and commercials. The latest in digital technology, the video board offers greater viewing angles and a clearer picture.

Joe and Gavin Maloof invested more than half a million dollars into a new lighting and video projection system that debuted during the Kings 2008-09 home opener. The Maloof family made this significant investment to enhance the entertainment value of Kings and Monarchs games for the teams' loyal fans. Maloof Sports & Entertainment is the only organization in the Western Conference of the National Basketball Association using this system. The system features two types of lighting instruments — one that can project full motion and real-time video on any surface (such as the court), and one designed specifically to cut through ambient and bright light, so fans can still see moving light even when the lights are up.

DISABLED Designated disabled parking stalls are located in Lot H and can be reached by entering the parking lot through Toll Plaza 5.

DISABLED SEATING Disabled seating at ARCO Arena is available in different locations throughout the building. Arrangements for disabled seating can be made through the ARCO Arena Box Office at (916) 928-6900. A brochure regarding accommodations for disabled guests can be obtained by contacting the ARCO Arena Box Office.

FIRST AID Fans who are injured or become ill while attending Monarchs games can receive emergency treatment at the guest services desk located at the southeast corner on the concourse level. A patron in need of assistance can ask an usher or security guard for help.

MONARCHS TEAM STORE The Sacramento Monarchs Team Store is located at the southeast entrance on the concourse level of ARCO Arena. The team store carries a full line of Monarchs and Kings merchandise including adult- and children-size clothing and other souvenirs. The team store is open Monday through Saturday from 10 a.m. to 6 p.m. Also, the store is open to ticket holders during all Sacramento Monarchs and Kings games when the doors open and remains open a half hour after each event. Additional hours will be announced for holidays. Visa, MasterCard, Discover and American Express are accepted. For more information, contact the Team Store at (916) 928-3673.

LOST AND FOUND During Monarchs games, the lost and found is located at the guest services desk at the southeast corner of the concourse level. After the game, any unclaimed items will be held at the security desk located at the southeast security entrance on the maintenance level of ARCO Arena.

SUITES AND BOXES ARCO Arena houses 30 suites featuring brass and oak furnishings, state-of-the-art video and sound, electronic technology and glass retractable sliding brass-lined fronts. Each suite includes both inside and outside seating and comes with sliding windows and plush amenities at the mid-level of the building's seating area. Additionally, there are 46 club boxes above the suite area featuring cushioned seats, tray areas, and special catered services unique to ARCO Arena. For more information regarding ARCO Arena suites, please call (916) 928-0000. For more information regarding ARCO club boxes, please call (916) 928-3650.

PARKING Parking lots for Monarchs games are open two-and-a-half hours prior to the start of the game. For non-Monarchs events, the parking lot opens two hours prior to the start of the event. The parking facilities at ARCO Arena consist of spaces for 12,000 vehicles. The parking spaces are equally distributed around all sides of the arena and consist of separate lots for employees, VIPs, pre-paid, and general parking.

SKYLINE RESTAURANT Experience the excitement of the Monarchs and the elegance of fine cuisine all under one roof. The Skyline Restaurant offers a wonderful upscale buffet-style dinner featuring a variety of cuisines, including innovative fresh pasta, sauté and carving stations, delicious desserts and a full-service bar. Located on the fourth floor above sections 202 and 203, the restaurant is open for all Monarchs home Thursday, Friday and Saturday evening games. Restaurant reservations can be made by calling the Skyline Restaurant at (916) 928-8183.

TRAINING FACILITY



The Kings/Monarchs Training Facility opened its doors in December 2000. The state-of-the-art, \$9.1 million, 38,500 square foot facility stands adjacent to the team's home, ARCO Arena.

Ten months after the groundbreaking ceremonies on February 23, 2000, the Kings held their first practice in the facility on December 26, 2000. DPR Construction (Sacramento) was contracted to build the facility that Boora Architects (Portland) had designed.

The facility includes a number of first-class amenities. With 24-hour dedicated access for players, coaches, and basketball staffs, the structure features two full-size basketball courts, locker room facilities for the Kings and Monarchs, and office suites for the coaches and the entire basketball operation staffs of both teams.

Additionally, the facility includes a spacious weight room with the latest in training and fitness equipment and a separate treatment and rehabilitation area. The structure also houses a video scouting room with the latest in video editing technology, a practice viewing area for VIPs and the media, staff locker rooms, and a player's lounge.

- CONSTRUCTION
 - CTION The 10-month fast-track construction project was built in two main sections: a precast tilt panel structure with a steel joist roof that encases two full-size basketball courts, while the balance of the building, containing offices, locker rooms, and training areas, is wood frame construction.
- **OFFICE SPACE** 24 offices for Kings coaches and staff with an additional five open-air workspaces.
 - Motion sensor security system, utilizing key and thumb print access from exterior.
 - Motion sensitive lighting system to reduce power usage.
 - Each office equipped with custom-made, wood-based furniture to fit the needs of the individual.
 - Televisions provided in all offices with VCR and DVD players in most offices.
 - Spacious reception area, featuring a basketball-themed reception desk.
 - Conference room with a 12-person, solid maple conference table and a 61-inch high definition projection television and in-house sound system.
 - Owners, management, and coaches offices have window views of basketball courts.
- TRAINING ROOM Offices for the trainer, assistant trainer, strength coach, and team physicians for both the Kings and Monarchs.
 - Two taping chairs and three treatment tables.
 - Three whirlpools for ice treatment, heat massage, and aqua rehabilitation.
 - 10-person steam room.

TRAINING FACILITY

111

I CI

1111

100

5111

1111

1000

100

TH

.....

- Two full-size basketball courts designed as exact replicas to the Kings and Monarchs floor at ARCO Arena.
 - Permanent hardwood flooring, hand-crafted and painted with Kings and Monarchs logos.
 - Five basketball stanchions.
 - Fully-functional scoreboard and possession clocks.
 - Court area also includes a stereo system powered by six speakers connected to the centralized audio system.
- Five separate locker rooms for Kings players, Monarchs players, Kings and Monarchs coaches, and basketball staff.
 - Kings and Monarchs locker rooms include 18 locker stalls, 63-inch high definition projection television with VCR and DVD, a 10-speaker stereo system connected to the centralized audio system, and custom-made heightened sinks.
 - 2,300 square foot area featuring 37 pieces of the latest high-tech cardio and weight training equipment as well as an extensive selection of free weights.
 - Four wall-mounted 55-inch HD plasma TVs and two 42-inch HD plasma TVs.
 - Stereo and television audio system is designed with individual wireless headphones to personalize television and stereo selection.
 - EQUIPMENT 36x36 foot area with built-in storage for all the Kings and Monarchs shoes and apparel.
 - Industrial washers and dryers.
 - Inside loading and unloading dock.

LOCAL INFORMATION

SACRAMENTO RESTAURANTS

BISTRO 33

4TH STREET GRILLE (NEW AMERICAN) 400 L St, (916) 448-2847, Mon 11 a.m.-9 p.m.; Tues-Thurs 11am-10pm; Fri 11am-11pm; Sat 5pm-11pm. 1020 16th St, (916) 233-3633, Mon-Wed 11am-2am; Thu-Fri 11am-3am; Sat 9am-3am; Sun 9am-2am. BJ'S (AMERICAN) 3531 N. Freeway Blvd, (916) 570-1327, Sun-Thu 11am-12am; Fri-Sat 11am-1am. CENTER COURT WITH CWEBB (SPORTS BAR) 3600 N. Freeway Blvd. (916) 419-4667, Sun-Thu 11am-12am; Fri-Sat 11am-1am. CENTRO COCINA MEXICANA (MEXICAN) 2730 J St, (916) 442-2552, Mon-Wed 11:30 am-10 pm; Thurs-Fri 11:30am-11 pm; Sat 4:30pm-11pm; Sun 4:30-9 pm. CHILI'S (AMERICAN) 3870 Truxel Rd, (916) 285-8703, Sun-Thurs 11am-10pm; Fri-Sat 11am-11pm. CHOPS STEAKS SEAFOOD & BAR 1117 11th St, (916) 447-8900, Mon-Fri 11am-10pm, Sat 4:30-10pm. DRAGONFLY 1809 Capitol Ave, (916) 498-9200, Mon-Wed 11am-9pm; Thu-Sat 11am-11pm; Sun 9am-9pm. ESQUIRE GRILL (CLASSIC AMERICAN) 1213 K St, (916) 448-8900, Mon-Thu 11am-9pm; Fri 11am-10pm; Sat 4:30pm-10pm; Sun 4:30pm-9pm. FRANK FAT'S (ASIAN) 806 L St, (916) 442-7092, Mon-Fri 11am-10 pm; Sat-Sun 11am-11pm. HARD ROCK CAFÉ (AMERICAN) 545 Downtown Plaza, Suite C #103 (7th & K St), (916) 441-5591, Sun-Sat 11am-10pm. HOT ITALIAN 1627 16th St, (916) 444-3000, Sun-Sat 11am-12pm. IL FORNAIO (ITALIAN) 400 Capital Mall, (916) 446-4100, Mon-Fri 11am-10 pm; Sat 5pm-10pm; Sun 4-9pm. JOHNNY CARINO'S (ITALIAN) 3860 Truxel Rd, (916) 419-4049, Mon-Fri 11am-9:30pm; Fri-Sat-Sun 11am-10pm. LUCCA RESTAURANT (ITALIAN) 1615 J St, (916) 669-5300, Mon-Thu 11:30am-10 pm; Fri 11:30am-11pm; Sat 12pm-11pm; Sun 4-9pm. MALABAR (AMERICAN) 2960 Del Paso Road, (916) 574-9074, Sun-Sat 11am-10pm. MASONS AT THE PARK 1116 15th St, (916) 492-1960 Tues-Fri 11:30am-2pm, Tues-Sat 5:30pm. MIKUNI'S (SUSHI) 1530 J St, (916) 447-2112, Mon-Thu 11:30am-10pm; Fri 11:30am-12am; Sat 12pm-12am; Sun 12pm-9:30pm. **MORTON'S THE STEAKHOUSE** 621 Capitol Mall, (916) 442-5091, Dinner: Mon-Sat 5:30-11pm; Sun 5-10pm. P.F. CHANG'S (CHINESE) 1530 J St #100, (916) 288-0970, Sun-Sat 11am-11pm. PAESANO'S (ITALIAN) 1806 Capitol Ave, (916) 447-8646, Mon-Thu 11:30am-9:30pm, Fri 11:30am-11pm, Sat 12pm-11am, Sun 12pm-9:30pm. PARAGARY'S (ITALIAN/FRENCH) 1401 28th St, (916) 457-5737, Mon-Thu 5pm-9pm; Fri 5pm-10pm; Sat 4:30pm-10pm; Sun 4:30-9pm. **PYRAMID ALE BREWHOUSE** 1029 K St, (916) 498-9800, Mon-Thu 11:30am-10pm; Fri 11:30am-11pm; Sat 12pm-11pm; Sun 12pm-8pm. **RUTH'S CHRIS** 501 Pavilions Lane, (916) 286-2702, Sun-Sat 5pm-10pm. SPATARO (ITALIAN) 1415 L St, (916) 440-8888, Mon-Thu 11:30am-4pm, 5-10pm; Fri 11:30am-4pm, 5pm-11pm; Sat 5pm-11pm. TAPA THE WORLD (SPANISH) 2115 J St, (916) 442-4353, Daily: 11:30am-12am. ZOCALO (MEXICAN) 1801 Capitol Ave, (916) 441-0303, Mon-Wed 11am-10pm; Thu 11am-11pm; Fri 11am-12am; Sat 9am-12am; Sun 9am-10pm.

LOCAL HOTELS

Courtyard by Marriott Doubletree Embassy Suites Hawthorn Suites Hilton Holiday Inn Homestead Village Hyatt Regency Radisson Red Lion Inn Hotel **Residence Inn** Sheraton Grand

TAXICAB COMPANIES

916-444-7777
916-443-3333
916-444-9999
916-444-2222

2101 River Plaza Dr., 916-922-1120 2001 Point West Way, 916-929-8855 100 Capitol Mall, 916-326-5000 321 Bercut Drive, 916-441-1200 2200 Harvard St., 916-922-4700 300 J Street, 916-446-0100 2810 Gateway Oaks Dr., 916-564-7500 1209 L Street, 916-443-1234 500 Leisure Lane, 916-922-2020 1401 Arden Way, 916-922-8041 2410 W. El Camino Ave., 916-649-1300 1230 J Street, 916-447-1700

CAR RENTAL COMPANIES

CAR REITIAL CON	
Alamo	916-646-6020
Avis	916-922-5601
Budget	916-922-7317
Dollar	916-338-4455
Enterprise	916-922-1700
Hertz	916-920-6400
National	916-568-2415

MAJOR AIRLINES SERVICING SACRAMENTO INTERNATIONAL AIRPORT

1

1

1

п

I


1

I

1

-1

Alaska	800-426-0333
American	800-433-7300
Continental	800-523-3273
Delta	800-221-1212
Jet Blue	800-538-2583
Northwest	800-225-2525
Southwest	800-435-9792
United	800-241-6522



MONARCHS BROADCAST TEAM



JASON ROSS

Jason Ross enters his first season as the Monarchs play-by-play announcer after spending the past seven seasons as the Monarchs pre-game, halftime and post-game host.

Ross has been a member of the Maloof Sports & Entertainment team in a variety of capacities since 1994. Ross has worked as the pre-game, halftime, and post-game host for the Sacramento Kings radio network, as well.

Ross currently serves as the sports director for Sports 1140 KHTK AM which is the flagship station for both the Kinas and the Monarchs. Additionally, he is the play-by-play voice of Sacramento State Football and has held that position since 1997. Ross' résumé also includes a year of play-by-play for the San Francisco Demons during the only season of the XFL.

A native of Southern California, Ross graduated from UC Davis in 1994 with a degree in rhetoric communications. He currently resides in Sacramento with his wife, Alva, and their son, Jackson, who will celebrate his seventh birthday in August.



Krista Blunk returns for her 13th season as the color analyst for the Monarchs broadcasts. Her first season with the Monarchs was in 1997, which also marks the first WNBA season. Since joining the Monarchs 13 seasons ago, Blunk has Co-Hosted "Monarchs Talk" on Sports 1140 AM KHTK and has been a WNBA Playoffs analyst for both NBA TV and Oxygen.

1111

11.1

III

LCI.

1111

1000

100

111

1111

1000

1.100

THE

100

100

In addition to working with the Monarchs. Blunk was a sideline reporter in the Fall of 2007 with Versus, covering NCAA football. She also contracted with ESPN, doing play-by-play and color analysis for NCAA volleyball and men's and women's NCAA basketball.



Blunk has spent the last ten seasons as an analyst and reporter for the women's NCAA basketball Tournament with ESPN, Westwood One and NCAA Productions. She has also worked as an analyst and play-by-play announcer with ESPN, Fox Sports Net, Comcast SportsNet, the Mountain West Conference and CSTV, for men's and women's basketball, volleyball, soccer and softball regular season and NCAA Tournament coverage. Additionally, during the 2006-07 season, she was an analyst for the Kings House Party Live on Comcast SportsNet.

Blunk aot her start in California as the radio and television analyst for the San Jose Lasers of the American Basketball League (1997-99) and as the television analyst for the Stanford Women's Basketball team (1997-99). Before moving to California, she anchored at the Evansville, Indiana, FOX Affiliate in 1996 and produced and broadcasted for local stations WEVV-TSN (Fox affiliate) and WFIE-TV (NBC affiliate).

Blunk graduated with honors in telecommunications/public relations in 1993 at the University of Evansville where she was a four-year starter on the basketball team. As a senior, she was named the NCAA "Sportswoman of the Year" for her athletic and academic achievements. Blunk also played professionally for two seasons with the Kentucky Marauders of the Women's Basketball Association (1996) and in Australia (1994-95). In 2004, Blunk, a three-sport athlete and four-year letter winner at Tell City High School, was inducted into the Tell City High School Hall of Fame.

MALOOF SPORTS & ENTERTAINMENT BROADCASTING

Monarchs fans this season will be able to view more than 90 percent of the team's 2009 games through an innovative new platform called WNBA LiveAccess. which will webcast games on SacramentoMonarchs com

This innovative approach will make it possible to webcast 31 Sacramento Monarchs games this season and will replace the eight local television broadcasts available in most recent seasons.

The Monarchs, along with many other WNBA teams, will utilize TriCaster, a portable live production and virtual set system, to stream all home games at ARCO Arena to a worldwide audience. The TriCaster technology used to create the live webcasts has already been proven in the NBA Development League the last two seasons, and provides a quality viewing experience by using existing cameras in the arena

WNBA.com will webcast more than 200 games via WNBA LiveAccess during the 2009 WNBA season. This comprehensive slate of webcasts complements national TV coverage of up to 29 games on ESPN2 and ABC and another 50 games on NBA TV. Some blackouts of live games will apply. All of the WNBA LiveAccess aames will then be archived for on-demand viewing.

MONARCHS ON WNBA LIVEACCESS

DATE	OPPONENT	TIME (PDT)	SITE
Saturday, June 6 (&)	Seattle Storm	1:00 p.m.	ARCO Arena
Sunday, June 7	@ Seattle Storm	6:00 p.m.	KeyArena
Friday, June 12	Phoenix Mercury	7:00 p.m.	ARCO Arena
Saturday, June 13	@ Phoenix Mercury	7:00 p.m.	US Airways Center
Tuesday, June 16	Minnesota Lynx	7:00 p.m.	ARCO Arena
Sunday, June 21	@ Los Angeles Sparks	6:30 p.m.	STAPLES Center
Sunday, June 28	@ Detroit Shock	3:00 p.m.	The Palace of Auburn Hills
Tuesday, June 30 (&)	@ Chicago Sky	5:00 p.m.	UIC Pavilion
Thursday, July 2	@ Minnesota Lynx	5:00 p.m.	Target Center
Tuesday, July 7	Chicago Sky	7:00 p.m.	ARCO Arena
Thursday, July 9 (E2)	@ Seattle Storm	6:00 p.m.	KeyArena
Saturday, July 11	Phoenix Mercury	7:00 p.m.	ARCO Arena
Wednesday, July 15	@ Phoenix Mercury	12:30 p.m.	US Airways Center
Friday, July 17	Seattle Storm	7:00 p.m.	ARCO Arena
Sunday, July 19	Detroit Shock	6:00 p.m.	ARCO Arena
Wednesday, July 22	@ Connecticut Sun	4:00 p.m.	Mohegan Sun Arena
Thursday, July 23 (&)	@ New York Liberty	4:30 p.m.	Madison Square Garden
Sunday, July 26	@ Washington Mystics	1:00 p.m.	Verizon Center
Thursday, July 30	San Antonio Silver Stars	11:30 a.m.	ARCO Arena
Saturday, Aug. 1	Los Angeles Sparks	7:00 p.m.	ARCO Arena
Friday, Aug. 7	New York Liberty	7:00 p.m.	ARCO Arena
Friday, Aug. 14	@ Los Angeles Sparks	7:30 p.m.	STAPLES Center
Saturday, Aug. 15	Los Angeles Sparks	7:00 p.m.	ARCO Arena
Thursday, Aug. 20	Indiana Fever	7:00 p.m.	ARCO Arena
Saturday, Aug. 22	Washington Mystics	7:00 p.m.	ARCO Arena
Tuesday, Aug. 25	@ Atlanta Dream	4:30 p.m.	Philips Arena
Friday, Aug. 28	@ Minnesota Lynx	5:00 p.m.	Target Center
Saturday, Aug. 29	@ Indiana Fever	4:00 p.m.	Conseco Fieldhouse
Tuesday, Sept. 1	Connecticut Sun	7:00 p.m.	ARCO Arena
Friday, Sept. 4	Atlanta Dream	7:00 p.m.	ARCO Arena
Thursday, Sept. 10	San Antonio Silver Stars	7:00 p.m.	ARCO Arena
Sunday, Sept. 13	Minnesota Lynx	6:00 p.m.	ARCO Arena

All game times are local to Sacramento (Times Tentative and Subject to Change) Home games are in BOLD

All games will be webcast on SacramentoMonarchs.com except where noted $F_2 = F_{SPN2}$

& = Delayed broadcast/Archived for on-demand viewing

THEY COVER THE MONARCHS



KECIA BAILEY SPORTS PAGE MAGAZINE SPORTS WRITER



JASON JONES

SACRAMENTO BEE

BEAT WRITER

DANNY POMMELLS

KCRA-TV (NBC)

SPORTS REPORTER

JEFF WEIDEL

ASSOCIATED PRESS SPORTS WRITER



SACRAMENTO BEE SPORTS EDITOR



SPORTS DIRECTOR





ANTONIO HARVEY

SPORTS WRITER

BRYAN MAY KXTV-TV (ABC) SPORTS DIRECTOR



AILENE VOISIN SACRAMENTO BEE COLUMNIST

NOT PICTURED

GUSTAVO ORTIZ - UNIVISION ANCHOR/REPORTER RENE NAVA - UNIVISION ANCHOR/REPORTER



CLAY KALLAM WOMEN'S BASKETBALL MAGAZINE SPORTS WRITER



TONY RENTERIA SPORTS RADIO SERVICE REPORTER



RYAN YAMAMOTO KXTV-TV (ABC) SPORTS REPORTER





LINDA KINGSLEY OUTWORD MAGAZINE WRITER



DEL RODGERS KCRA-TV (NBC) SPORTS DIRECTOR



111

100

1111

. .

....

100

1.8.8

۳.

2009 WNBA BROADCAST SCHEDULE

WNBA ON ABC

DATE Saturday, June 6 Saturday, July 25 WNBA ON ESPN2 DATE Tuesday, June 9 Tuesday, June 23 Tuesday, June 30 THURSDAY, JULY 9 Tuesday, July 14 Thursday, July 23 Tuesday, July 28 Tuesday, Aug. 4 Tuesday, Aug. 11 Tuesday, Aug. 25 Saturday, Aug. 29 Sunday, Sept. 13

GAME	GAME TIME (EDT)
Detroit at Los Angeles	11:30 a.m.
All-Star Game (Connecticut)	3:30 p.m.
GAME	GAME TIME (EDT)
Seattle at Indiana	7:00 p.m.
Phoenix at San Antonio	7:30 p.m.
Minnesota at Atlanta	7:00 p.m.
SACRAMENTO AT SEATTLE	9:00 P.M.
Los Angeles at Connecticut	7:00 p.m.
Chicago at Washington	7:00 p.m.
Phoenix at Connecticut	7:30 p.m.
New York at Detroit	7:30 p.m.
New York at Los Angeles	9:00 p.m.
Chicago at Los Angeles	10:00 p.m.

3:00 p.m.

3:00 p.m.

Detroit at San Antonio

Los Angeles at Phoenix

MONARCHS BASKETBALL

PLAYERS



CHAREL ALLEN

#12

KARA LAWSON

#20

NICOLE POWELL

#14











WHITNEY

BODDIE

#44

MIAO LIJIE

#8

SCHOLANDA

ROBINSON

#5



REBEKKAH BARBARA BRUNSON FARRIS

LAURA HARPER **CRYSTAL KELLY** #15

PARIS

#3







HAMCHÉTOU

MAÏGA-BA

#9

DEMYA WALKER

#22

MONIQUE

AMBERS

ASSISTANT COACH

#32

CHELSEA

NEWTON

#2

MORGAN

WARBURTON

#4

#54



PENICHEIRO #21

JIMMY DUBA

CONDITIONING COACH

#42



1111

1 7

.....

- 88

100

II.

110

1111



HOME GAME AWAY GAME GPORTO KHTK-AM NEWSTO... 🕎 Indicates a special event game. Comcast SPORTSNET SUN MON TUE WED THU FRI SAT SEA 11AM PHX





SUN MON TUE WED THU FRI SAT **B** LA 7PM ST NY AUGUS 7:30PM 5PM SA LA 14 IND 23 24 4:30PM 2 5PM 4PM 2 ATL



189

JENNY BOUCEK





BASKETBALL OPERATIONS



том

ABATEMARCO

STANT C

JOHN WHISENANT GENERAL MANAGER

MELANIE JILL CULBERTSON STOCKING MANAGER ASSISTANT TO THE GENERAL MANAGER BASKETBALL OPERATIONS

BUSINESS OPERATIONS



DANETTE

LEIGHTON

VP, MARKETING & MONARCHS

BUSINESS OPERATIONS

188



REBECCA

BRUTLAG

MANAGER, MEDIA RELATIONS





AGER MONA

JASON HAGAN KYLA MCDANIEL

HEAD ATHLETIC TRAINER

RUTHIE BOLTON RACHEL ASKIN FAN & TEAM RELATIONS RELATIONS & MARKETING

KIMBERLY KNIGHT DIRECTOR, MARKETING & MONARCHS

2009 MONARCHS SCHEDULE



-							
	NA4	SUN	MON	TUE	WED	THU	F
1			1	2	3	4	
7	4	6PM 7 SEA	8	9	10	11	РН
	JUNE	WLA 14	15	7PM 16 MIN	17	18	WLA
		6:30PM 21	22	23	24	25	spm S/
4		3PM 28 DET	29	SPM 30 CHI			



Your Home of the Monarchs



5AM - 9AM 9AM - Noon 12PM - 4PM 4PM - 7PM

7рм - 9рм 9рм - Midnight The Rise Guys Jim Rome The Mike O'Meara Show Sportsline 1140 with Grant Napear & Mike Lamb The Show with Jason Ross The Carmichael Dave Show

ONAR