





2014 NEW YORK LIZARDS REGULAR SEASON SCHEDULE

WEEK	DAY	DATE	VISITOR	HOME	RESULT	LOCATION
1	Sunday	April 27	Rochester	New York	W 18-15	Shuart Stadium (Hofstra)
2	Saturday	May 3	New York	Chesapeake	L 12-11*	Navy Marine Corp Stadium
3	Friday	May 9	New York	Rochester	L 15-9	Sahlen Stadium
4	Saturday	May 17	New York	Ohio	W 9-11	Selby Stadium
5	Friday	May 30	Boston	New York	W 11-10	Shuart Stadium (Hofstra)
6	Saturday	June 7	New York	Florida	L 11-8	Florida Atlantic University Stadium
7	Saturday	June 14	New York	Denver	L 16-11	Sports Authority Field
8	Saturday	June 21	Charlotte	New York	W 14-12	Shuart Stadium (Hofstra)
	Thursday	June 26	MLL All-Star C	Same		Harvard Stadium
9	Saturday	June 28	Ohio	New York	W 19-13	Shuart Stadium (Hofstra)
10	Thursday	July 3	Florida	New York	W 20-11	Shuart Stadium (Hofstra)
11	Saturday	July 19	New York	Boston	W 15-16	Harvard Stadium
12	Sunday	July 27	Chesapeake	New York	L 11-12	LaValle Stadium (Stony Brook)
13	Saturday	August 2	New York	Charlotte		ALM Stadium
14	Saturday	August 9	Denver	New York		Shuart Stadium (Hofstra)



CONTENTS

Covering the Lizards	4
Front Office	5
Ownership Group	6
Office Staff	8
Coaching Staff	9
Coaches	. 10
Medical Staff	12
Player Biographies	. 15
Roster	53
Pronunciation Guide	55
Opponents	. 56
Records and Statistics	61
2014 Season Recap	. 62
Lizards Records	. 65
Major League Lacrosse	. 69
2014 Composite Schedule	. 71
League Overview	. 73
Year-by-Year League Recap	. 79
League Records	. 94
Miscellaneous	100
Venue Information	101
Lizards Dance Team	102



COVERING THE LIZARDS

LIZARDS PR CONTACT

Marie Letterii
Director of Public Relations and Youth Lacrosse

Office (M-F, 9-5): 516-742-1180 x305 Cell (Camp/Game days): 845-706-0079

MLetterii@NYLizards.com

NEW YORK LIZARDS

648 Franklin Ave. 1st Floor Garden City, NY 11530

REQUESTING CREDENTIALS

Season passes will be issued to those members of the media covering the team on a regular basis. All others will be issued single game passes. To request game credentials, please go to NYLizards.com/Media-Contact.

Please note credential requests must be received 48 hours prior to the start of the game.

JOIN THE LIZARDS PR LIST

To be added to the press release distribution list, please contact Marie Letterii via email at MLetterii@NYLizards.com.

MEDIA ACCESS AND MLL LOCKER ROOM POLICY

Media may have access to locker rooms for a period of up to 45 minutes ending 60 minutes before the game. Media wishing to access locker rooms prior to a game must make a request with Marie Letterii, Director of PR, who will make arrangements with the team(s). Media is prohibited to access the locker rooms starting 60 minutes before the game and ending no more than ten minutes following the completion of the game. Violations of this policy may result in fines to the offending parties.

MLL PHOTOGRAPHY GUIDELINES

All photographers must stay on the sideline opposite the team benches. All photographers must be credentialed and either be team/league photographers or a member of the working media.



FROM OFFICE



LIZARDS OWNERSHIP GROUP

ANDREW MURSTEIN | PRESIDENT, MEDALLION FINANCIAL GROUP



Andrew Murstein is the founder, president and largest shareholder of the Medallion Financial Corporation, NASDAQ: Taxi. In mid-2012 Murstein became the majority owner of the Lizards as Medallion Financial was one of several parties involved in the purchase of the professional lacrosse team.


Murstein was born in Roslyn, N.Y. Andrew's introduction into the taxicab industry came early. His father, employed by his grandfather in his Queens-based taxi business, took a young Andrew to the taxi garage, where he was assigned the task of collecting rentals for the use of the medallions from the drivers at the end of their shifts.

Andrew's family eventually owned more than 500 medallions and made the decision to sell some of them in the 1970s. In 1996, Murstein suc-

cessfully launched Medallion Financial Corporation, which was established to be the parent company of Medallion Funding, as a public company trading on the NASDAQ under the symbol TAXI. The company owns and leases several hundred medallions and has financed the purchase of thousands more. The company is also involved in investing in hundreds of businesses and also owns its own bank, Medallion Bank.

Murstein graduated cum laude from Tufts University and also from N.Y.U Graduate School where he received his M.B.A.

RICHARD MACK | NORTH AMERICA CEO, MACK REAL ESTATE GROUP



Mr. R. Mack is the Chief Executive Officer of AREA's North American business responsible for new investments and investment management. Mr. Mack was one of the founding Principals of AREA in 1993 and is a member of the firm's Investment Committees in the U.S. and Europe.

Mr. Mack had been a member of the Real Estate Investment Banking Department at Shearson Lehman Hutton. Mr. Mack serves as a Director of the VERA Institute of Justice, as President of the non-profit HES Community Center, which serves the residents of Canarsie, Brooklyn, and is a Board Member of both the Wharton School of Business Undergraduate Executive Board and the Randall's Island Sports Foundation Board of Trustees.

Mr. Mack graduated from the Wharton School of Business with a BS in Economics and from the Columbia University School of Law with a JD.



DEAN PALIN | PRINCIPAL, PALIN ENTERPRISES

IVAN WOLPERT | PRINCIPAL, BELLE HARBOUR CAPITAL, LLC

ALBERT MAIONE | MANAGING MEMBER, INTERCOUNTY PAVING, ASSOC.



Albert Maione was born in Brooklyn, New York. He moved to West Islip, Long Island when he was young with his mother, father, and two siblings. After graduating from West Islip High School, Albert attended Westchester College, where he studied business and played football.

Albert Maione is the owner of several road construction companies based in Hicksville, New York. He has been involved with many charitable organizations throughout the years, which include St. Jude's Children's Hospital, Angel's on the Bay, Breast Cancer Coalition and American Diabetes Association. He also served on the Board for the Cooley's Anemia Foundation.

Albert married his childhood sweetheart, Lucy. They have two children, Albert Jr. and Alicia, both born & raised in West Islip.

"Big Al", a nickname he wears with pride, has always been passionate about sports. He spent many, many years coaching football, baseball, basketball & lacrosse in West Islip. The fast growth of lacrosse and his competitive nature sparked his interest and involvement with the Long Island Lizard organization.

JOHN LIZZA | MANAGING MEMBER, INTERCOUNTY PAVING, ASSOC.



LIZARDS FRONT OFFICE STAFF



Jeffrey Rudnick
CEO
JRudnick@NYLizards.com | 516-742-1180 x306



Casey Hilpert
Vice President
CHilpert@NYLizards.com 516-742-1180 x301



Marie Letterii
Director of Public Relations and Youth Lacrosse
MLetterii@NYLizards.com | 516-742-1180 x305



Tom Dissette
Director of Corporate Sales

<u>TDissette@NYLizards.com</u> | 516-742-1180 x307



Andrew Scalama
Senior Sales Executive

<u>AScalama@NYLizards.com</u> | 516-742-1180 x304



COACHING STAIF





JOE SPALLINA
Head Coach

Adelphi University, 1996
2012 Brine Coach of the Year

Joe Spallina is in his third year as the Head Coach of both the New York Lizards and the Stony Brook Women's Lacrosse Team. During his first season with the Seawolves, the Stony Brook women celebrated their first ever win against a ranked opponent, defeating No. 20/17 Johns Hopkins. The following week the team received their first ever national ranking, coming in at 19 in the Inside Lacrosse/deBeer Media Poll. Prior to Stony Brook, Spallina spent his previous four seasons at Adelphi University, where he posted a 73-2 record and recorded three consecutive Division II national championships (2009, 2010, 2011 respectively). He has been named the IWLCA National Coach of the Year three times and the Field Turf NCAA Division II Coach of the Year in 2009.

Joe is entering his fifth season with the Lizards, serving as the assistant coach for two seasons before being named the head coach in 2012. During his first season as head coach of the Lizards, Joe led the team to a playoff spot, before a heartbreaking 13-12 loss to the Denver Outlaws during the semi-final matchup. Spallina resides in Rocky Point with his wife, Marybeth, and their four children.



KEITH CROMWELL
Associate Head Coach

Keith Cromwell is a 12 year veteran of the MLL, playing for the Bridgeport / Philadelphia Barrage and Long Island Lizards and was named MLL Rookie of the Year in 2001. He was also an 8 year veteran of the NLL playing for the Philadelphia Wings and Minnesota Swarm.

As a high school varsity assistant coach at Manhasset HS from 2007-2011, he guided the Indians to NYS Championships in 2009 and 2010. After Manhasset, returned to his alma mater, Rutgers University, coaching the Scarlet Knight offense in 2011 & 2012.

Cromwell's awards include: 1998-2001 Rutgers University-All Time Leading Scorer in RU History, 266 Career Points (152 Goals/114 Assists), 3x All-American, 2001 MLL Rookie of the Year, 2004 MLL Championship, Ranked #5 MLL All Time Assist Record (127), Former Asst. Coach Yale University, Offensive Asst. Coach Manhasset HS (2x State Championship), Offensive Asst. Coach Rutgers University, and 2013 Inductee Long Island Metro Hall of Fame.





STEVE DUFFY Defensive Coordinator

Steve Duff is currently the Housemaster at Waltham High School where was a teacher and lacrosse coach for 18 years. While at Waltham, he was named Metro West Coach of the Year in 2001 and 2005 when he led his team to the state semifinals and finals, respectively. In 1999 he received the Boston Globe and Eastern Massachusetts Lacrosse Coaches Association Coach of the Year Awards. For these accolades and long dedication to the Waltham HS program, Duffy was inducted into the Waltham High School Hall of Fame.

Duffy was named an Assistant Coach for the Boston Cannons in 2009. In 2011, his final year as an Assistant with the Cannons, they were crowed MLL Champions and awarded the Steinfeld Cup. In 2012, he was named the Head Coach of the Cannons and led them to the playoffs in his inaugural season. He finished his stint with Cannons in 2013 with a recorded of 10-10.



TOMMY SUSKO Assistant Coach

Tommy Susko, an assistant coach of the Adelphi men's lacrosse team, is starting his second season with the Lizards. Prior to joining the coaching staff three years ago, Susko was a member of the team.

As a midfielder, he played in 18 games and was first on the team in and in the Northeast-10 conference in goals (41) and tied for third in points (48). In just one year, he earned honors in the form of NE-10 All-Championship Team, Donald E. Kohart Memorial Award (presented to the most outstanding offensive player on Adelphi's lacrosse team), NE-10 and ECAC Player of the Week and National Student-Athlete Award for achieving excellence in academics and athletics. He also ranks tied for ninth in the record books in single season goals.

Before transferring to Adelphi, Tommy attended Molloy College. At Molloy, Susko was a four-year started and received his bachelor of arts in history. Currently, Tommy is pursuing his second masters in Sports Management at Adelphi.

DARRIN SCHIRTZER

Equipment Manager

Darrin is entering his third season with the Lizards. In addition to serving as the equipment manager for the Lizards, Darrin also coaches Team 91's Crush with head coach, Joe Spallina. Last year, The Crush won the Dicks U-11 National Championship. Darrin grew up in Bohemia and attended Connetquot High School.

DR. NICHOLAS SGAGLIONE Co-Head Team Physician

Dr. Nicholas Sgaglione is Professor and Chairman of the North Shore - Long IslandJewish Medical Center Department of Orthopedic Surgery and at the Hofstra North Shore-LIJ School of Medicine. He also serves as the Senior Vice President for Orthopaedics for the North Shore Long Island Jewish Health System and Executive Director of the Orthopaedic Institute. He is currently a Professor of Orthopaedic Surgery at the Hofstra North Shore LIJ School of Medicine.

Dr. Nicholas Sgaglione has been in clinical practice for more than 24 years in Great Neck, New York. He graduated from the Mount Sinai School of Medicine and completed his residency in orthopaedic surgery at the Hospital for Special Surgery in New York followed by a fellowship in sports medicine at the Southern California Orthopaedic Institute in Los Angeles.

Dr. Sgaglione was elected as president of the Arthroscopy Association of North America for 2012- 2013 and has served on its Board of Directors since 2008. Dr. Sgaglione was elected by his peers to the American Orthopaedic Association in 2006, a prestigious national society for leadership, education and research. He has also served as the New York State delegate for the American Orthopaedic Society of Sports Medicine. He is an active member of the American Academy of Orthopaedic Surgeons, American Orthopaedic Society of Sports Medicine, International Cartilage Repair Society and New York Society of Orthopaedic Surgeons.

Dr. Sgaglione serves on the Board of Trustees of the Arthroscopy Journal as well as the editorial board of several medical journals and is the author of two orthopaedic textbooks and more than 65 published articles and book chapters on knee, shoulder, ankle and cartilage surgery. Dr. Sgaglione specializes in sports medicine and has served as the Team Orthopaedist for numerous Long Island High Schools and the United States Merchant Marine Academy for the past 24 years.



DR. KEVIN PLANCHER

Co-Head Team Physician

KEVIN D. PLANCHER, MD graduated from Trinity College with a BS in Biochemistry and Chemistry, and then went on to obtain an MS Physiology from Georgetown University. He earned his MD cum laude from Georgetown and completed his residency at the Harvard Combined Orthopaedic program. He completed his first Fellowship at The Indiana Hand Center in hand and microvascular surgery, and a second Fellowship at the world-renowned Steadman-Hawkins Clinic in Vail, CO in sports medicine and shoulder and knee reconstruction. Dr. Plancher is an Associate Clinical Professor of Orthopaedics at Albert Einstein College of Medicine in New York.

Dr. Plancher is a leading Orthopaedic surgeon and sports medicine expert with extensive practice in knee, shoulder, elbow, and hand injuries. He specializes in treating ACL tears and shoulder injuries, which he sees frequently as a physician for the U.S. Ski Team and head team physician for Manhattanville College. His minimally invasive arthroscopic procedures include: partial knee replacements and arthroscopic rotator cuff surgeries, instability in shoulders, total shoulder replacements and arthroscopic elbow release for severe tennis elbow. Dr. Plancher also developed the release of a nerve arthroscopically for posterior shoulder pain in overhead throwers and volleyball players. He has a keen interest in adolescent sports injuries and injury prevention for young athletes.

Dr. Plancher lectures internationally as well as extensively in the U.S. on issues related to orthopaedic procedures and sports medicine injury management. He is Fellowship Director for an ACGME accredited sports medicine program in NYC and CT. In 2001, he founded the "Orthopaedic Foundation," a non-profit 501(c)(3) foundation focused on maintaining and enhancing the physical well-being of active individuals through the development and promotion of research and supporting technologies. The FDN runs health-education programs for people who suffer from arthritis; seminars on preventing sports injuries; and rehabilitation programs for "weekend warriors."

DR. JOE GELDWERT Team Podiatrist

Dr. Josef Geldwert is an authority on podiatric surgery and sports medicine. He has written and lectured extensively on the surgical correction of bunions, the management of athletic injuries, the use of orthotic devices and children's foot disorders.

Dr. Geldwert is a graduate of Yeshiva University and received his degree in Podiatric Medicine with honors from the New York College of Podiatric Medicine and completed his residency in reconstructive foot and ankle surgery. After completing his training, Dr. Geldwert opened up his Manhattan practice and taught foot surgery at the New York College of Podiatric Medicine. He is presently a Clinical Instructor in the Department of Orthopedics at the Mount Sinai School of Medicine and is very active in the foot and ankle surgical residency program at Beth Israel Hospital.

He is Board Certified in Foot and Ankle Surgery and is a fellow of the American College of Foot and Ankle Surgeons, American Society of Podiatric Surgeons and American Academy of Podiatric Sports Medicine.

Dr. Geldwert has extensive experience in sports medicine. He is the Medical Director of the New York City Triathlon and Hamptons Marathon. He has served as the Co-Chief of Lower Extremities for the New York City Marathon, as the podiatrist for numerous professional tennis tournaments and an expert analyst in Sports Medicine for Foot and Ankle Quarterly. Dr. Geldwert has also been a member of the U.S. Olympic Track and Field Advisory Committee, a podiatrist for Women's Cup Soccer and was the Podiatric consultant to the N.Y. Power (women's professional soccer team) and the N.Y. Liberty (WNBA).

MIKE SPRECKLES

Head Athletic Trainer

Michael Spreckels has been the Head Athletic Trainer for the Lizards since 2006. Mike (AKA Sprecks) graduated from Manhattan College in 1998 with a Bachelor's degree in Athletic Training/Physical Education and received his Master's Degree in Physical Education from Hofstra University in 2002. Michael completed an Advanced Certificate Degree in Educational Leadership at Stony Brook University in 2011.

Mike has been teaching Physical Education in the Seaford School District since 2003 and has served as the district athletic trainer since 2001. He is a New York State Education Department Instructor for the Coaching Certification Program. He is a member of the Seaford School District Safety Committee and Concussion Management Team.

He is a member of the National Athletic Trainers Association (NATA); New York State Athletic Trainers Association (NYSATA); Eastern Athletic Trainers Association (EATA); National Association for Sport and Physical Education (NASPE); American Alliance for Health, Physical Education, Recreation, and Dance (AAHPERD); and the National Strength and Conditioning Association (NSCA). He is a Certified Athletic Trainer (ATC); Licensed New York State Athletic Trainer; New York State Emergency Medical Technician; Certified American Red Cross Instructor; and studying to become a Certified Strength and Conditioning Specialist.

ALI CASTELLANO Assistant Athletic Trainer

Ali Castellano has been with the Lizards organization since 2008 when she started as an athletic training intern. She graduated from SUNY Cortland in 2009 with a Bachelors degree in Athletic Training and previously worked at Nassau Community College. Ali is currently working as the Assistant Athletic Trainer at SUNY Old Westbury.

Ali achieved her NATA-BOC certification to be an Athletic Trainer in August of 2012. She is a member of the National Athletic Trainers Association (NATA), New York State Athletic Trainers Association (NYSATA), District 2 Athletic Trainer, Eastern Athletic Trainers Association (EATA).



PLAYER BIOGRAPHIES



Drew Adams Goalie

14

6'0 | 205 lbs. | August 19, 1986 | Penn State, 2009 | 5 years pro | Springfield High School Hometown: Springfield, PA | Currently resides in New York City

Drafted: 2009 in the 3rd round (19th overall) by the Long Island Lizards

PROFESSIONAL CAREER

2014: Played in 13 regular season games... Won silver at FIL World Lacrosse Championship with Team USA... Recorded season-high 22 saves vs. Denver on 8/9

2013: Played in all 14 games... Recorded League best 209 saves... Played League highest 836 minutes... MLL All-Star Team

2012: Started all 14 regular season games and the playoff game... 2012 Warrior Goalie of the Year... MLL All-Star Team... GAA of 11.91... Allowed only eight 2-point goals... Save percentage of .520

2011: Played in 12 games, started six... Recorded five wins and only one loss... GAA of 11.75...Save percentage of .561

2010: Started all 12 games in played... GAA of 11.53... Save percentage of .519... Ranked tenth all-time for lowest GAA in a single season (11.53)

2009: Played in one game, recording seven minutes... Saved both shots taken at him

Major League Lacrosse Regular Season Career Statisticts

Year	Team	GP	MIN	W	L	GA	2ptGA	GAA	SV
2014	New York	13	760:48	8	5	148	7	11.67	167
2013	New York	14	836:10	4	10	172	7	12.34	209
2012	Long Island	14	831:32	8	6	165	8	11.91	179
2011	Long Island	12	704:44	5	7	138	10	11.72	176
2010	Long Island	12	707:51	7	5	136	11	11.53	147
2009	Long Island	1	6:57	0	0	0	0	0	2
Total		66	3848:02	32	33	759	43	11.83	880

Major League Lacrosse Post-Season Career Statisticts

Year	Team	GP	MIN	W	L	GA	2ptGA	GAA	SV
2012	Long Island	1	60:00	0	1	13	0	13	14
2010	Long Island	2	120:00	1	1	25	0	12.5	26
2009	Long Island	0	0:00	0	0	0	0	0	0
Total		3	180:00	1	2	38	0	12.67	40

COLLEGE CAREER

Three-time ECAC Goalie of the Year and was an Honorable Mention All-American in 2009. .. Holds the record for the most saves all-time by a Penn State goalie (694)... Served as team captain his senior year... Started every game his freshman year, playing all but three minutes.

PERSONAL

Member of the 2014 US Men's National Team... Two-time first team all-state selection in high school (junior and senior years)... First team All-American as a high school senior... Son of Steve and Barb Adams, two brothers, Brian and Steven, and one sister, Aly... Studied Communications at Penn State... Currently works for Maverik Lacrosse.





John Austin Midfield

71

6'3 | 205 lbs. | July 4, 1989 | Delaware, 2011 | 3 years pro | Shoreham-Wading River High School

Hometown: Shoreham, NY| Currently resides in St. James, NY

Drafted: 2012 in the 6th round (48th overall) by the Chesapeake Bayhawks

Acquired: 2013 with 14th overall pick in 2014 Collegiate Draft via trade with Ohio Machine for Stephen

Peyser

PROFESSIONAL CAREER

2014: Played in four games... Scored 7/27 v. Chesapeake and 7/19 at Boston

2013 (Hamilton): Played in six games with the Nationals before being traded to Ohio... Scored three goals and added

three assists on 18 shots.

2012 (Chesapeake): Did not play in any games

Major League Lacrosse Regular Season Career Statisticts

Year	Team	GP	G	2ptG	Α	Pts	PIM	PPG	GB	S
2014	New York	4	2	0	0	2	2:00	0	4	6
2013	Ohio	0	0	0	0	0	0:00	0	0	0
2013	Hamilton	6	3	1	3	7	0:00	0	3	18
2012	Chesapeake	0	0	0	0	0	0:00	0	0	0
Total		10	5	1	3	9	2:00	0	7	24

Major League Lacrosse Post-Season Career Statisticts

Year	Team	GP	G	2ptG	Α	Pts	PIM	PPG	GB	S
2012	Chesapeake	0	0	0	0	0	0:00	0	0	0
Total		0	0	0	0	0	0:00	0		0

COLLEGE CAREER

Played four seasons at the University of Delaware... Was the team's co-captain... Was drafted No. 48 overall by the Chesapeake Bayhawks in the 2012 MLL Collegiate Draft... Played in 46 career games and notched 26 goals and eight assists... In 2010, he enjoyed the finest season of career, leading Delaware to the CAA title and an NCAA Tournament berth... Played in all 17 games and ranked No. 4 on the team and second among midfielders in scoring with 18 points.

PERSONAL

Sociology major at Delaware...Three-sport standout in lacrosse, football, and basketball at Shoreham-Wading River High School...Four-year letterwinner and three-year starter at midfield in lacrosse for coaches Tom Rotanic and Mike Delva... Led team to three straight Suffolk County championships and to the Long Island title and state championship as a senior in 2007...earned All-Suffolk County and all-division honors and was game Most Valuable Player of the state title game.





Sean Brady Goalie

7

6'0 | 195 lbs. | October 24, 1988 | Stony Brook, 2012 | 2 years pro | Huntington High School

Hometown: Huntington, NY | Currently resides in Huntington, NY

Acquired: 2013 from Player Pool

PROFESSIONAL CAREER

2014: Played first complete game 7/19 at Boston (15-16 OT W)... Made 13 saves and allowed 15 goals... Allowed no

2-point goals

2013: Did not play in any games

Major League Lacrosse Regular Season Career Statisticts

Year	Team	GP	MIN	W	L	GA	2ptGA	GAA	SV
2014	New York	3	84:49	1	0	18	0	12.73	16
2013	New York	0	0:00	0	0	0	0	0	0
Total		3	84:49	1	0	18	0	12.73	16

COLLEGE CAREER

Played three years at Duke before transferring to Stony Brook for his senior season... Played 16 games senior year, starting 12 of them... Finished the season with 148 saves... America East Player of the Week... 2013 America East All-Tournament Team and Most Outstanding Player

PERSONAL

Played two years of varsity lacrosse at Huntington High School for coach Paul McDermott ... helped team to 42-1 record and a state title as a junior ... only loss came in state semifinals ... 2006 Empire State gold medal team ... Under Armour All-American Team as a senior ... also played football. Son of Sean and Deborah Brady... father played lacrosse at Alfred University.





Shamel Bratton

11

Midfield

6'1 | 195 lbs. | June 26, 1989 | Virginia, 2011 | 3 years pro (LXM Pro Tour) | Huntington High School

Hometown: Huntington Station, NY | Currently resides in Ft. Lauderdale, FL

Drafted: 2011 in the 1st round (4th overall) by the Boston Cannons

Acquired: 2014 from Player Pool

PROFESSIONAL CAREER

2014: Played in first three games of the season... 1 assist (Maione goal 4/27 v. Rochester)

Major League Lacrosse Regular Season Career Statisticts

Year	Team	GP	G	2ptG	Α	Pts	PIM	PPG	GB	S
2014	New York	3	0	0	1	1	0	0	2	4
Total		3	0	0	1	1	0	0	2	4

COLLEGE CAREER

Played for the University of Virginia Cavaliers from 2008 to 2011. At UVA.... two-time first-team All-America and currently holds the record as Virginia's all-time points leader for a midfielder.

PERSONAL

Shamel Bratton grew up on Long Island, where he played lacrosse for Huntington High School. After leading the Blue Devils to back-to-back New York State Class B Championships in 2005 and 2006.



Brendan Buckley

66

Defense

6'1 | 192 lbs. | August 30, 1990 | West Point, 2013 | 2 years pro | Massapequa High School

Hometown: Plainview, NY | Currently resides in Massapequa, NY Drafted: 2013 in the 7th round (54th overall) by the Boston Cannons Acquired: 2014 in the 1st round (4th overall) of the Supplemental Draft

PROFESSIONAL CAREER

2014: Did not play in any games due to military commitments

2013: Played in 3 games... picked up five ground balls

Major League Lacrosse Regular Season Career Statisticts

Year	Team	GP	G	2ptG	Α	Pts	PIM	PPG	GB	S
2014	New York	0	0	0	0	0	0:00	0	0	0
2013	Boston	3	0	0	0	0	0:30	0	5	0
Total		3	0	0	0	0	0:30	0	5	0

COLLEGE CAREER

Served as a senior team tri-captain for the 2013 season ... was preseason All-Patriot League defenseman ... and honorable mention preseason All-America. In 2012, was named with first team All-Patriot League honors, first team Academic All-America honors and the 2012 Patriot League Scholar-Athlete of the Year trophy. Held a 3.99 cumulative grade-point average to rank No. 16 in the West Point Class of 2013 ... named to the Academic All-Patriot League Team for the second-straight year.

PERSONAL

Parents are Thomas and Young BuckleyFather served in the U.S. Navy, brother, James, in the U.S. Marine Corps ... Brother, John, is currently serving in the U.S. Marine Corps ... Dean's Pentathlete in the fall after achieving at least an A-minus grade in all courses in academic, military science, military development and physical education





Martin Cahill

33

Midfield

6'2 | 200 lbs. | February 16, 1987 | Delaware, 2010 | 5 years pro | Malden Catholic High School

Hometown: Malden, MA | Currently resides in Boston, MA

Drafted: 2010 9th overall by the Chicago Machine

Acquired: 2014 from the Player Pool

PROFESSIONAL CAREER

2014: Played in one game... Scored one goal and a 2-point goal 7/19 at Boston

2014 (Boston): Played in one game for the Cannons

2013 (Boston): with Hamilton Nationals - played in 10 games, scoring 14 goals including 2 two-point goals and 1 as-

sist.

2012 (Boston/Rochester): Played in six games for Boston, five for Rochester...scored two goals

2011 (Rochester): Played in 11 games... had 18 points... collected six ground balls

2010 (Chicago): Played in three games... had three goals... collected three ground balls

Major League Lacrosse Regular Season Career Statisticts

Year	Team	GP	G	2ptG	Α	Pts	PIM	PPG	GB	S
2014	New York	1	1	1	0	2	0:00	0	0	4
2014	Boston	1	0	0	0	0	0:00	0	0	3
2013	Hamilton	10	14	2	1	17	0:00	4	3	48
2013	Rochester	0	0	0	0	0	0:00	0	0	0
2012	Boston	6	2	0	0	2	0:00	0	2	14
2012	Rochester	5	0	0	0	0	0:00	0	2	30
2011	Rochester	11	16	0	2	18	0:30	3	6	72
2010	Chicago	3	3	0	0	3	0:00	1	3	11
Total		37	36	3	3	42	0:30	8	16	182

Major League Lacrosse Post-Season Career Statisticts

Year	Team	GP	G	2ptG	Α	Pts	PIM	PPG	GB	S
2013	Hamilton	1	2	0	1	3	1:00	2	1	4
2012	Boston	1	0	0	0	0	0:00	0	0	0
Total		2	2	0	1	3	1:00	2	1	4

COLLEGE CAREER

One of the top midfielders in the nation. Was named a third team USILA All-American as a senior when he was the team's top scoring threat from the midfield spot with 34 goals and 3 assists for 37 points. He was also named to the All-CAA team three times. He scored 92 goals with 17 assists for 109 points in 64 career games. He was two-time captian of the Blue Hens.

PERSONAL



Ned Crotty Attack/Midfield

22

6'2 | 185 lbs. | September 26, 1986 | Duke, 2010 | 5 years pro | Delbarton High School

Hometown: Mount Vernon, NJ | Currently resides in New York City

Drafted: 1st overall pick in the 2010 Collegiate Draft by the Chicago Machine

Acquired: 2013 via trade with Rochester for 2014 and 2015 1st round Collegiate Draft picks and Grant

Catalino

PROFESSIONAL CAREER

2014: New York's fourth leading scorer (behind Pannell, Palasek, Marasco)... Season high five points 5/30 v. Boston (3g, 2a)... Won silver at FIL World Lacrosse Championship with Team USA

2013 (Rochester): Rochester's leading scorer with 15 goals, 20 assists and a 2-point goal... Member of the MLL All-Star Team

2012 (Rochester): Played in 12 games... Scored 15 goals and added 16 assists for 31 points... picked up 11 ground balls... Rochester's second leading scorer behind Matt Striebel

2011 (Rochester): Slected to the All-MLL Team for the first time in his career... Won MLL statistical scoring and assists title with 29 goals and 21 assists... Scoring total was third best in the League... Member of the MLL All-Star Team... Rochester's leading scorer

2010 (Chicago): Cascade Rookie of the Year... Won gold medal with Team USA at World Games... Scored 11 goals and added 13 assists in seven games... Chicago's third leading scorer

Major League Lacrosse Regular Season Career Statisticts

Year	Team	GP	G	2ptG	Α	Pts	PIM	PPG	GB	S
2014	New York	12	18	0	7	25	1:00	1	12	58
2013	Rochester	13	15	1	20	36	0:00	1	12	63
2012	Rochester	12	15	0	16	31	1:00	1	11	52
2011	Rochester	12	29	0	21	50	3:00	0	13	86
2010	Chicago	7	11	0	13	24	0:00	2	9	9
Total		56	88	1	77	166	5:00	5	57	298

COLLEGE CAREER

2010 Tewaaraton Award winner... Helped lead Duke to its first ever Division I NCAA Men's Lacrosse Championship... Holds the Duke University record for assists in a season with 63... Finished his career with 92 goals and 147 assists... 147 career assists ranks him second all-time at Duke and 18th in NCAA history.

PERSONAL

Member of 2014 US Men's National Team... Two-time All-American at Delbarton... State Player of the Year after his senior season... Helped lead Delbarton to three straight state championships... Son of Gerald and Lucille... Bother Joe and sisters Sarah, Martha, Virginia, and Alexandra





Vito DeMola Attack

26

5'9 | 175 lbs. | March 11, 1989 | Dowling College, 2012 | 2 years pro | Sachem East High School

Hometown: Holtsville, NY | Currently resides in Smithtown, NY

Acquired: 2013 in the 9th round (66th overall) of the Supplemental Draft

PROFESSIONAL CAREER

2014: Did not play in any games, spent entire season Physicall Unable to Perform

2013: Played in 2 games...Scored twice with 15 shots on goal...Picked up 3 groundballs

Major League Lacrosse Regular Season Career Statisticts

Year	Team	GP	G	2ptG	Α	Pts	PIM	PPG	GB	S
2014	New York	0	0	0	0	0	0:00	0	0	0
2013	New York	2	2	0	0	2	0:00	0	3	15
Total		2	2	0	0	2	0:00	0	3	15

COLLEGE CAREER

Played two years at Hartwick College before transferring to Dowling in 2010... Named Freshman Athlete of the Year, Conference Rookie of the Year, Team Offensive MVP East Coast DIII Rookie of the Year, and Empire 8 All-Conference at Hartwick... Ranked fourth at Dowling in 2010 with 20 goals... Named East Coast Conference Second Team in 2011... Honorable Mention All-American in 2012.

PERSONAL

Son of Vito and Lisa... Brother Michael and sister Danielle... Graduated with a major in Business Management and minor in Spanish... Currently working as a Shinjitsu self-defense instructor... Role Models are his father and grand-parents...Favorite sports movie is Miracle.





Steve DeNapoli

Midfield

5'9 | 165 lbs. | June 24, 1989 | Hofstra, 2011 | 3 years pro | G. W. Hewlett High School

Hometown: Hewlett, NY | Currently resides in Lynbrook, NY

Drafted: 5th round (30th overall) in 2011 Collegiate Draft by the Chesapeake

Acquired: 2013 via trade with Rochester for Mark Matthews

PROFESSIONAL CAREER

2014: One of only three players to play in all 14 regular season games... Member of the MLL All-Star Team... Scored four goals and added six assists

2013 (Rochester): Played in all 14 regular season games... scored four goals and picked up 29 ground balls 2012 (Rochester): Played in 13 games... Scored 11 goals and added four assists... picked up 43 groundballs

2011 (Chesapeake): Played in five regular season games... Scored one assist... picked up 16 groundballs

Major League Lacrosse Regular Season Career Statistics

Year	Team	GP	G	2ptG	Α	Pts	PIM	PPG	GB	S
2014	New York	14	4	0	6	10	1:30	0	31	19
2013	Rochester	14	4	0	0	4	0:30	0	29	20
2012	Rochester	13	11	1	4	16	2:30	0	42	27
2011	Chesapeake	5	0	0	1	1	1:30	0	16	7
Total		46	19	1	11	31	6:00	0	118	73

Major League Lacrosse Post-Season Career Statistics

Year	Team	GP	G	2ptG	Α	Pts	PIM	PPG	GB	S
2011	Chesapeake	0	0	0	0	0	0:00	0	0	0
Total		0	0	0	0	0	0:00	0	0	0

COLLEGE CAREER

Four year starter on lacrosse team and Named to CAA All-Rookie Team freshman year... 2009 All CAA Second Team... 2009 and 2010 Team Captain. Lead the team with 49 ground balls during his senior year... Tied for second with 13 caused turnovers.

PERSONAL

Earned letters in lacrosse, winter track and football at Hewlett High School...Earned High School All-America accolades as a senior in 2007 after recording 48 goals and 24 assists...All-Nassau County selection in lacrosse and football... Tallied 28 goals and 32 assists as a junior...Helped team to a county championship in 2005 Has one sister and one brother Dominick who played at St. Johns University.





Steve Dircks Defense

5

6'1 | 195 lbs. | February 28, 1988 | Loyola, 2011 | 3 years pro | Mountain Lakes High School

Hometown: Mountain Lakes, NJ | Currently resides in New York City Acquired: 2013 in the 10th round (74th overall) of the Supplemental Draft

PROFESSIONAL CAREER

2014: Played in four regular season games... Picked up eight ground balls

2013 (Charlotte): Played in five games... Tallied two assists and picked up 12 ground balls

2012 (Rochester): Played in two games

Major League Lacrosse Regular Season Career Statistics

Year	Team	GP	G	2ptG	Α	Pts	PIM	PPG	GB	S
2014	New York	4	0	0	0	0	0:00	0	8	1
2013	Charlotte	5	0	0	2	2	0:00	0	12	0
2012	Rochester	2	0	0	0	0	0:00	0	0	0
Total		11	0	0	0	2	0:00	0	20	1

Major League Lacrosse Post-Season Career Statistics

Year	Team	GP	G	2ptG	Α	Pts	PIM	PPG	GB	S
2013	Charlotte	0	0	0	0	0	0:00	0	0	0
Total		0	0	0	0	0	0:00	0	0	0

COLLEGE CAREER

2011 Team co-captain..Earned Preseason All-ECAC honors..Preseason All-American Honorable Mention from Face-off Yearbook. in 2010, returned to the field after missing the 2009 season (Knee Injury) and played in all 14 games, starting the final 11... Finished the season with 34 ground balls and 11 caused turnovers on a team that was tied for third nationally in scoring defense

PERSONAL

Was a two-year letterwinner at Mountain Lakes... Named 2006 New Jersey Player of the Year... Earned First-Team All-America and First-Team All-State honors his senior year... Set school record for most groundballs in a season with 274 as a senior... Selected as Inside Lacrosse "Young Gun" in 2005... Led team to 2005 Morris County Championship... Parents are Tom and Annette Dircks... Has three siblings, Curt, Lauren and Eric.





Luke Duprey Defense

91

6'5" | 210 lbs. | June 26, 1989 | Duke, 2013 | 1 years pro | Phillips Andover High School

Hometown: Concord, N.H | Currently resides in New Hampshire Acquired: 2014 in the 1st round (4th overall) by New York Lizards

COLLEGE CAREER

Has played in every game since becoming a Blue Devil in 2011. In three seasons he caused 66 tunovers, causing a career high five turnovers against Notre Dame in 2013. His senior year he ranked third in the ACC and 24th nationally in caused turnovers, averaging 1.76 per game.

PERSONAL

Son of Steve and Susan Duprey. Brother Sam was a member of the Yale men's lacrosse team and grafuated in 2010. Brother Thad was a member of the Pennsylvania rowing team. Earned All-American as a senior in High School. Team captian senior year in High School. Excelled in football and hockey as well.





Joe Fletcher Defense

17

6'2" | 185 lbs. | July 10, 1992 | Loyola, 2014 | 1 years pro | West Genesee High School Hometown: Syracuse, NY | Currently resides in Syracuse, New York

Acquired: 2014 in the 1st round (3rd overall) by the New York Lizards

PROFESSIONAL CAREER

2014: Played in 11 regular season games... Member of the Team USA 30-man training roster (only college player/rookie named to the roster)... Two-time Warrior Defensive Player of the Week (weeks 4 and 14)... Scored first career goal 8/1 in Charlotte... Held Ryan Young to zero goals for the first time in 30 games in Charlotte on 8/1

Major League Lacrosse Regular Season Career Statistics

Year	Team	GP	G	2ptG	Α	Pts	PIM	PPG	GB	S
2014	New York	11	1	0	0	1	0:00	0	35	2
Total		11	1	0	0	1	0:00	0	35	2

COLLEGE CAREER

Named to the U.S. Mens National Team training roster for the 2014 World Cup, the only college player on the team. Earned United STates Intercollegiate Lacrosse Association (USILA) All-America First Team honors in 2013. Named the ECAC Defensive Player of the year in 2013. Earned ECAC Defensive Player of the Week 2 weeks in a rom in 2013. USILA All-America Honerable Mention and All-ECAC Second Team honors in 2012. Was named the teams co-defensive player of the year in 2012. Earned spots on the NCAA and ECAC All-Tournament Teams in 2012.

PERSONAL

Son of Chris and Lori Fletcher. Has 2 younger brothers Tim and Mike. Earned 5 lettersin high school 4 in lacrossse, 1 in basketball. Team captain as a high school senior. Named a scholar athlete in 2008 and 2009. Member of the National Honor Society.



Matt Gibson Attack

66

5'10 | 170 lbs. | January 19, 1990 | Yale, 2012 | 2 years pro | Chaminade High School

Hometown: Long Beach, NY | Currently resides in Los Angeles, CA

Drafted: 2012 in the 5th Round (38th overall) by the Chesapeake Bayhawks

Acquired: 2014 from the player pool

PROFESSIONAL CAREER

2014: Played in six games for New York after being released from Denver... Scored seven goals and added one assist for New York on 18 shots

2013: Played in six games before suffering season-ending injury... Scored four goals and added five assists in six games

2012: Played in 12 regular season games... Scored 18 goals... 15 assists... Plcked up 15 ground balls... Cascade Rookie of the Year... MLL All-Star Team... Cascade Rookie of the Week for week of 5/21/12 and 6/25/12... Ranked fifth for all-time assists by a rookie, ninth for points by a rookie

Major League Lacrosse Regular Season Career Statistics

Year	Team	GP	G	2ptG	Α	Pts	PIM	PPG	GB	S
2014	New York	6	7	0	1	8	0:30	0	7	18
2014	Denver	2	0	0	3	3	0:00	0	2	5
2013	New York	6	4	0	5	9	0:00	0	9	13
2012	Long Island	12	18	0	15	33	1:00	1	15	44
Total		26	29	0	24	53	1:30	1	44	80

Major League Lacrosse Post-Season Career Statistics

Year	Team	GP	G	2ptG	Α	Pts	PIM	PPG	GB	S
2012	Long Island	1	1	0	1	2	0:00	0	0	1
Total		1	1	0	1	2	0:00	0	0	1

COLLEGE CAREER

Two time USILA All-American Honorable Mention...Two Time All-Ivy Selection (first team in 2011, second team in 2010)... First team All-New England, and New England Player of the Year... Graduated with 94 goals (6th in school history), 78 assists (7th in school history), and 172 points (4th in school history).

PERSONAL

Plays with the Minnesota Swarm of the NLL.. Attended Chaminade High School.. Served as captain and two year letter winner in lacrosse... Son of James and Rosemary Gibson... Has four brothers, including Brendan Gibson who also played lacrosse at Yale... Currently lives in Santa Monica, CA.. Works for Easton-Bell Sports





Greg Gurenlian

32

Face-off/Midfield

6'1 | 225 lbs. | March 23, 1984 | Penn State, 2006 | 8 years pro | Springfield High School

Hometown: Springfield, PA | Currently resides in New York City Drafted: 2006 in the 3rd round (23th overall) by the Denver Outlaws

Acquired: 5th round of the 2010 Supplemental Draft

PROFESSIONAL CAREER

2014: Won silver at FIL World Lacrosse Championship with Team USA... Named MLL FOGO of the Year, presented by The Faceoff Academy... Won season-high 20 faceoffs 4/27 v. Rochester

2013: Played in all 14 regular season games... Scored three goals and added five assists... Made first MLL All-Star appearance... Named Warrior Defensive Player of the Week for weeks 1 and 7... Served as team captain... Finished the season with the highest face-off win percentage in the history of the MLL... Named to All-MLL Team

2012: Played in all 14 regular season games... Scored four goals... three assists... Picked up 124 ground balls... FO 230-382... All MLL Team... MLL Defensive Player of the Week for the week of 6/4/12... Ranked second all-time in the MLL for ground balls in a single season (124), fourth for face-off wins in a season (230), and third for face-off win percentage (.602)

2011: Played in three regular season games before suffering a season-ending knee injury... Scored one goal... Picked up 18 ground balls... Went 35-58 at the X

2010: Selected by the Lizards in the 5th round of the 2010 Supplemental Draft... Played in 10 regular season games. Scored eight goals... Picked up 50 ground balls... FO 84-174

2008 (San Francisco): Played in 12 regular season games with San Francisco... Scored six goals... Seven assists... Picked up 75 ground balls... FO 193-353

2007 (San Francisco/Rochester): Played in eight regular season games with San Francisco... Scored seven goals... Picked up 36 goals... FO 100-191... Played in four games with Rochester Rattlers... Scored three goals... Picked up 12 ground balls... FO 42-82

2006 (Rochester): Played in nine regular season games with Rochester Rattlers... Scored four goals... Seven assists... Picked up 24 ground balls... FO 113-288

Major League Lacrosse Regular Season Career Statistics

Year	Team	GP	G	2ptG	Α	Pts	PIM	PPG	GB	S	FO
2014	New York	13	2	0	5	7	1:30	0	101	8	201-329
2013	New York	14	3	0	5	8	3:00	0	109	9	232-362
2012	Long Island	14	4	0	3	7	1:00	0	124	20	230-382
2011	Long Island	3	1	0	0	1	0:30	0	18	9	35-58
2010	Long Island	10	8	0	0	8	0:30	0	50	21	84-174
2009	Toronto/Chicago	0	0	0	0	0	0:00	0	0	0	0-0
2008	San Francisco	12	6	0	7	13	5:00	0	75	22	193-353
2007	San Francisco	8	7	0	0	7	2:00	0	36	19	100-191
2007	Rochester	4	3	0	0	3	0:30	0	12	6	42-82
2006	Rochester	9	4	0	7	11	2:00	0	24	17	113-233
Total		87	38	0	27	65	16:00	0	549	132	1228-2164



Major League Lacrosse Post Season Career Statistics

Year	Team	GP	G	2ptG	Α	Pts	PIM	PPG	GB	S	F-O
2012	Long Island	1	0	0	0	0	0:00	0	7	2	15-27
2010	Long Island	2	1	0	1	2	0:00	0	8	2	13-29
Total		3	1	0	1	2	0:00	0	15	4	28-56

COLLEGE CAREER

All-time career leader in face-off wins at Penn State, winning 508 of 875 face-offs...Ranks second all-time in ground balls with 305...Pre-season All-American his senior year... Served at co-captain his senior year... Four year varsity letter-winner.

PERSONAL

Invited to tryout for 2014 US Men's National Team, but withdrew from contention... Nicknamed "Beast"... Owner and Head Strength Coach of Brawlic Strength LLC... Part owner of The Faceoff Academy... Earned two team MVP awards, All-State, All-League, and All-Country recognition at Springfield High School... Currently lives in New York City with his wife, Jenny... Family includes "Papa Beast, Mama Beast, Mikey Beast, Bumpy Beast, and Georgie Beast."





Kyle Hartzell

81

Defense

6'2 | 180 lbs. | October 9, 1985 | Salisbury University, 2007 | 7 years pro | Archbisiop High School

Hometown: Baltimore, MD| Currently resides in Plano, TX

Drafted: 2008 in the 7th round (62nd overall) by the San Francisco Dragons

Acquired: 2013 via trade with Ohio Machine for Justin Cooper, Matt Dolente and 13th overall pick in

2014 Collegiate Draft

PROFESSIONAL CAREER

2014: Won silver at FIL World Lacrosse Championship with Team USA... Named Coca-Cola Player of the Game 8/9 v. Denver after scoring game winning goal in OT

2013 (Ohio): Played in all 14 regular season games

2012 (Ohio): Played in fourteen games...Eleven goals and added one assist on thirty-three shots...Had a nine game point streak...Picked up sixty ground balls...Set record for most points in a season by a defenseman

2011 (Chesapeake): Played in eleven games...Three goals on nine shots...Picked up twenty-seven ground balls

2010 (Chesapeake): Played in nine games...One goal...Picked up nineteen ground balls

2009 (Washington): Played in nine games...Picked up twenty-five ground balls

2008 (San Francisco): Played in ten games...Two assists...Picked up thirty-one ground balls

Major League Lacrosse Regular Season Career Statistics

Year	Team	GP	G	2ptG	Α	Pts	PIM	PPG	GB	S
2014	New York	13	9	2	1	13	3:30	0	50	26
2013	Ohio	14	6	0	3	9	4:00	0	55	33
2012	Ohio	14	11	9	1	21	3:00	0	60	42
2011	Chesapeake	11	3	2	0	5	4:30	0	27	9
2010	Chesapeake	9	1	0	0	1	3:00	0	19	1
2009	Washington	9	0	0	0	0	5:30	0	25	2
2008	San Francisco	10	0	0	2	2	6:00	0	31	3
Total		80	30	13	7	51	29:30	0	267	116

Major League Lacrosse Post-Season Career Statistics

Year	Team	GP	G	2ptG	Α	Pts	PIM	PPG	GB	S
2011	Chesapeake	1	0	0	0	0	0:00	0	4	1
2010	Chesapeake	2	0	0	0	0	0:30	0	1	0
Total		3	0	0	0	0	0:30	0	5	1

COLLEGE CAREER

Won two NCAA Division III National Championships. He was selected First Team and Third Team All-American and All-League, as well as named SSU 2007 Most Valuable Defenseman. Hartzell also played at Community College Baltimore County – Essex where he won two NJCAA National Championships during his 2004 and 2005 seasons.

PERSONAL

Was a member of the Washington Stealth (NLL) in 2012.... Coaches numerous lacrosse camps, and enjoys playing basketball and working out in his off time... Currently the Head Coach and Program Athletic Director at Plano West High School in Plano, TX.





Tim Henderson

21

Defense

6'3 | 225 lbs. | April 6, 1989 | West Point Military Academy, 2012 | 3 years pro | Tully High School

Hometown: Otisco, NY | Currently resides in Otisco, NY

Drafted: 2012 in the 5th round (35th overall) by the Rochester Rattlers

Acquired: 2012 via trade with Rochester for Collegiate and Supplemental Draft picks

PROFESSIONAL CAREER

2014: Played in only three games due to military commitments... Picked up two ground balls

2013: Inactive due to military commitments

2012: Played in 11 regular season games... Scored one goal... Picked up 30 ground balls

Major League Lacrosse Regular Season Career Statistics

Year	Team	GP	G	2ptG	Α	Pts	PIM	PPG	GB	S
2014	New York	3	0	0	0	0	1:00	0	2	2
2013	New York	0	0	0	0	0	0:00	0	0	0
2012	Long Island	11	1	0	0	1	2:00	0	30	12
Total		14	1	0	0	1	3:00	0	32	14

Major League Lacrosse Post-Season Career Statistics

Year	Team	GP	G	2ptG	Α	Pts	PIM	PPG	GB	S
2012	Long Island	1	1	0	0	1	0:00	0	2	2
Total		1	1	0	0	1	0:00	0	2	2

COLLEGE CAREER

USILA All-America Honorable Mention... Patriot League top long stick midfielder... Three-time Patriot League Player of the Week in 2011...2010 All-Patriot League first team... Patriot League Player of the Week in 2010... Named a Patriot League second team All-Conference after freshman year... Served as team's primary LSM in all 16 games during freshman campaign.

PERSONAL

Plays with the Washington Stealth of the NLL... All-American and three-time All-Central New York honoree at Tully High School... Member of 2007 Under Armor All-American Team... Two-time captain... Also played football and basketball... Son of Shawn and Chris Henderson ... Brother, Bill, graduated from West Point and was the only two-time team captain in the 95-year history of Army lacrosse... majored in Management... Currently serving as a second lieutenant in the US Army (Field Artillery).





Steve Holmes Defense

80

6'0 | 200 lbs. | November 25, 1982 | Virginia, 2005 | 8 years pro | Germantown Academy

Hometown: Gwynedd Valley, PA | Currently Resides in West Chester, PA

Drafted: 2006 in the 3rd Round (22nd Overall) by the San Francisco via Chicago

Acquired: 2014 from the Player Pool

PROFESSIONAL CAREER

2014: Played in ten games... Picked up season-high four ground balls 8/9 vs. Denver

2013 (Denver): Did not play in any game

2012 (Denver): Played in 11 games...2 goals...Picked up 14 ground balls

2011 (Denver): Played in 10 games...2 goals...Picked up 13 ground balls

2009 (Chicago): Played in 3 games...2 shots on goal..Picked up 4 ground balls

2008 (San Francisco): Played in 11 games...2 goals...Picked up 16 ground balls

2007 (San Francisco): Played in 12 games...1 assist...Picked up 36 ground balls

2006 (San Francisco): Played in 9 games...3 goals...Picked up 15 ground balls

Major League Lacrosse Regular Season Career Statistics

Year	Team	GP	G	2ptG	Α	Pts	PIM	PPG	GB	S
2014	New York	10	0	0	0	0	3:00	0	20	0
2013	Denver	0	0	0	0	0	0:00	0	0	0
2012	Denver	11	2	0	0	2	1:00	0	14	6
2011	Denver	10	2	0	1	3	2:00	0	13	5
2009	Chicago	3	0	0	0	0	4:00	0	4	2
2008	San Francisco	11	2	0	3	5	2:00	0	16	7
2007	San Francisco	12	0	0	1	1	6:00	0	36	5
2006	San Francisco	9	3	0	1	4	3:30	0	15	8
Total		66	9	0	6	15	21:30	0	118	33

Major League Lacrosse Post-Season Career Statistics

Year	Team	GP	G	2ptG	Α	Pts	PIM	PPG	GB	S
2006	San Francisco	1	0	0	0	0	0:00	0	2	0
Total		1	0	0	0	0	0:00	0	2	0

COLLEGE CAREER

2004 returned after a year away from school and stared 12 games.... led the team with 45 groundballs and was third in the ACC.... 2002 played major role on national semifinalist.... started every game despite missing fall ball while playing for the football team as a Wide Reciever.... Had 41 ground which was good for 5th in the ACC.

PERSONAL

Son of Joy and Tony Holmes ... has a younger sister, Kristyn... was active in a project with his high school's football team to raise money for children's cancer patients.... Two-sport standout in lacrosse and football ... four-year starter in lacrosse ... All-American as a senior ... first-team All-State as a junior and senior ... three-time All-League on defense ... four letters in football as quarterback and wide receiver ... first-team All-League three times ... holds school's career and single-season receiving record.

33



Brian Karalunas Defense

25

6'0 | 185 lbs. | September 23, 1989 | Villanova, 2011 | 4 years pro | Jamesville-Dewitt High School Hometown: Jamesville, NY | Currently resides in New York City

Drafted: 2011 in the 6th round (35th overall) by the Long Island Lizards

PROFESSIONAL CAREER

2014: Member of the Team USA 30-man training roster... One of only three players to play in all 14 regular season games... Scored only point of the season 8/9 v. Denver (assisted DeNapoli goal)... Picked up season-high six ground balls 5/17 at Ohio

2013: Played in all 14 regular season games... Two assists... Picked up 33 ground balls... MLL All-Star Team

2012: Played in all 14 regular season games... Two assists... Picked up 33 ground balls... MLL All-Star Team... Defensive Player of the Week for the week of 6/11/12

2011: Played in 11 regular season games... One assist... Picked up 34 ground balls

Major League Lacrosse Regular Season Career Statistics

Year	Team	GP	G	2ptG	Α	Pts	PIM	PPG	GB	S
2014	New York	14	0	0	1	1	3:00	0	35	1
2013	New York	14	0	0	2	2	0:00	0	33	0
2012	Long Island	14	0	0	2	2	4:00	0	33	1
2011	Long Island	11	0	0	1	1	1:00	0	34	0
Total		53	0	0	6	6	8:00	0	135	2

Major League Lacrosse Post-Season Career Statistics

Year	Team	GP	G	2ptG	Α	Pts	PIM	PPG	GB	S
2012	Long Island	1	0	0	0	0	0:00	0	1	0
Total		1	0	0	0	0	0:00	0	1	0

COLLEGE CAREER

2011 Lowes Senior CLASS Award Winner... 2011 USILA First Team All-American... 2009 First Team All-CAA... 2009 CAA All-Tournament Team... Most decorated Villanova Men's Lacrosse player of all-time... Appeared in all 63 games of his four-year career... Tallied 213 ground balls, 153 caused turnovers, and two assists while at Villanova... Leads the NCAA and Villanova all-time with 153 caused turnovers... 2010 and 2011 team captain

PERSONAL

Member of 2014 US Men's National Team... Two-time captain at Jamesville-Dewitt High School... Son of George and Deborah Karalunas... Youngest of three children... Has a sister, Sarah, and a brother Evan... Studied philosophy at Villanova... Currently working for Maverik Lacrosse.





Michael Kimmel

15

Midfield

6'0 | 195 lbs. | October 10, 1987 | Johns Hopkins, 2010 | 4 years pro | Loyola High School

Hometown: Towson, MD | Currently resides in Towson Maryland

Drafted: 2010 in the 1st round (2nd overall) by the Chesapeake Bayhawks

Acquired: 2014 via trade with Chesapeake for David Earl

PROFESSIONAL CAREER

2014: Played in six games after being acquired from Chesapeake... Scored eight goals, one 2-point goal, and seven

assists with NY... Season high five points (2g, 3a) 7/3 v. Florida

2013 (Chesapeake): Played in 13 regular season games... 23 Points... 53 Shots **2012 (Chesapeake):** Played in all 14 regular season games... 36 Points... 66 shots **2011 (Chesapeake):** Played in 11 regular season games... 13 Points... Had 44 shots

Major League Lacrosse Regular Season Career Statistics

Year	Team	GP	G	2ptG	Α	Pts	PIM	PPG	GB	S
2014	New York	6	8	1	7	16	1:00	0	2	30
2014	Chesapeake	4	1	1	0	2	0:00	0	0	12
2013	Chesapeake	13	12	4	7	23	1:30	0	16	53
2012	Chesapeake	14	22	3	11	36	0:00	0	11	66
2011	Chesapeake	11	8	0	5	13	1:30	0	10	44
2010	Chesapeake	7	7	0	5	12	0:00	1	4	25
Total		55	58	9	35	102	4:00	1	43	230

Major League Lacrosse Post-Season Career Statistics

Year	Team	GP	G	2ptG	Α	Pts	PIM	PPG	GB	S
2013	Chesapeake	2	3	1	1	5	1:30	0	2	12
2012	Chesapeake	2	4	0	0	4	0:00	0	2	11
2011	Chesapeake	1	1	0	0	1	0:00	0	0	3
2010	Chesapeake	2	1	0	2	3	0:30	0	1	4
Total		7	9	1	3	13	2:00	0	5	30

COLLEGE CAREER

Four year starter at John Hopkins, named 1st and 2nd team USILA All-American. He was only the third midfielder in Hopkins history to net 30 points in all four years with the Blue Jays joining Paul Rabil and Del Dressell. Recorded 74 goals and 69 assists totaling 143 points. 110 ground balls in 63 games. Helped Blue Jays to NCAA National Chamionship in 2007.

PERSONAL

Son of Peter and Patty Kimmel. Graduated Johns Hopkins with a degree in Writing Seminars. Currently works in Towson as a Commercial Real Estate Broker. Totaled 175 points in high school, Under Armour All-American as a senior.







Chris Laurita Midfield

12

5'9 | 170 lbs. | February 20, 1989 | Stevens Tech, 2011 | 1 year pro | South Brunswick High School Hometown: Kendall Park, NJ | Currently resides in Timber Ponds, NJ

Acquired: 2014 from the Player Pool

COLLEGE CAREER

PERSONAL



Chris Madalon Goalie

19

6'3 | 210 lbs. | April 12, 1988 | North Carolina, 2011 | 1 year pro | Darien High School

Hometown: Darien, CT | Currently resides in Darien, CT

Acquired: 2014 from the Player Pool

COLLEGE CAREER

Earned the starting goalkeeper job for the Tar Heels after redshirting in 2009...an All-ACC selection...started all 16 games, playing 900 plus minutes...made 145 saves and allowed 133 goals for a save percentage of .522...finished with a goalie record of 12-3 while facing 473 shots...finished third on the team in ground balls with 45...had a goals against average of 8.86...reached double digits in saves seven times, including a career high 14 against both Virginia and Delaware

PERSONAL

Was one of the best goalkeeper recruits in the nation in 2006...Helped lead Darien High School teams to 63-4 overall record during his time there...Squad was ranked as high as No. 4 nationally...Helped lead team to undefeated home season his junior and senior years...Was a defenseman on the ice hockey team for three years and a goalkeeper on the lacrosse team for four years...High school All-America as a senior...Son of Joe and Donna Madalon...Two sisters, Danielle and Melissa, and two brothers, Matt and Mike... Brother Matt played for the Lizards in 2011 and 2012.





Albert Maione Midfield

0

6'1 | 220 lbs. | July 17, 1987 | Molloy, 2010 | 5 years pro | West Islip High School

Hometown: West Islip, NY | Currently resides in West Islip, NY

Drafted: 2010 in the 7th round (40th overall) by the Long Island Lizards

Acquired: Via trade in 2010 from Chesapeake Bayhawks

PROFESSIONAL CAREER

2014: Played in 11 regular season games... Scored career-high three goals 4/27 v. Rochester and had career-high two assists 7/3 v. Florida

2013: Played in five games before suffering season-ending injury... Scored two goals on ten shots

2012: Played in 13 regular season games... Scored nine goals... three assists... Picked up seven ground balls

2011: Played in two regular season games... Scored one goal... one assist... Picked up one ground ball

2010: Maione played in one game for the Lizards in 2010, scoring one goal in that game and recording one groundball

Major League Lacrosse Regular Season Career Statistics

Year	Team	GP	G	2ptG	Α	Pts	PIM	PPG	GB	S
2014	New York	11	8	0	3	11	0:00	1	2	31
2013	New York	5	2	0	0	2	0:00	0	2	10
2012	Long Island	13	9	0	3	12	6:00	0	7	14
2011	Long Island	2	1	0	1	2	0:00	0	1	1
2010	Long Island	1	1	0	0	1	0:00	0	1	1
Total		32	21	0	7	28	6:00	1	13	57

Major League Lacrosse Post-Season Career Statistics

Year	Team	GP	G	2ptG	Α	Pts	PIM	PPG	GB	S
2012	Long Island	1	0	0	0	0	0:00	0	0	0
Total		1	0	0	0	0	0:00	0	0	0

COLLEGE CAREER

Chosen to the 2009 United States Intercollegiate All-America Second-Team...Garnered All-East Coast Conference First-Team accolades... Transferred to Molloy from New York Institute of Technology in 2008... won NCAA Division II Championship with NYIT in 2008.

PERSONAL

Son of Albert and Lucy Maione... Has one younger sister, Alicia... Majored in business at Molloy... Currently owns Liberty Trucking, LLC... Father Albert is part owner of the Lizards.





Brandon Mangan Attack

16

6'2" | 185 lbs. | July 2, 1992 | Yale, 2014 | 1 year pro | Wantagh High School

Hometown: Wantaugh, NY | Currently resides in Wantagh, NY

Drafted: 2014 in the 5th round (34th overall) by the New York Lizards

PROFESSIONAL CAREER

2014: Played in four games during rookie season... Scored three goals and added one assist... Had one point in each game played

Major League Lacrosse Regular Season Career Statistics

Year	Team	GP	G	2ptG	Α	Pts	PIM	PPG	GB	S
2014	New York	4	3	0	1	4	0	0	2	7
Total		4	3	0	1	4	0	0	2	7

COLLEGE CAREER

First-team All-New England in 2014. USILA Norht-South All-Star in 2014. All-Ivy Honorable Mention in 2014. Scored 23 goals and had 45 points in 2014. Tewaaraton Trophy Canidate in 2013. HM USILA All-American in 2013. Second-team All-Ivy League in 2013. First-team All-New England in 2013. Two-time Ivy Player of the week in 2013. Walter T. Collins Award as Yale's offensive MVP in 2013. Led team with 39 goals and 64 points, both records for a junior at Yale in 2013.

PERSONAL

Son of Carol and Richard Mangan. Brother, Brian, plays lacrosse at New York Institute of Technology. Had 333 points in high school. 2010 First team All-American in high school. 2010 Nassau Player of the Year. 2010 Nassau Attackman of the Year. National Honor Societies for business, marketing, and forign language.





JoJo Marasco Midfield

5'10 | 193 lbs. | January 12, 1991 | Syracuse, 2013 | 2 years pro | Somers High School

Hometown: Mt. Kisco, NY | Currently resides in Windermere, FL Drafted: 2013 in the 5th round (37th overall) by the New York Lizards

PROFESSIONAL CAREER

2014: Member of the Team USA 30-man training roster... One of only three players to play in all 14 regular season games... New York's 3rd leading scorer with 28 points (behind Pannell and Palasek)... Named Coca-Cola Player of the Game Weeks 9 v. Ohio and 11 at Boston... Had at least one point in every game played... Career-high five goals 6/28 v. Ohio

2013: Played in eight games... Career high three goals and two assists against Ohio on August 10... Named MVP of the Game for five point performance against Ohio

Major League Lacrosse Regular Season Career Statistics

Year	Team	GP	G	2ptG	Α	Pts	PIM	PPG	GB	S
2014	New York	14	22	0	6	28	1:00	3	10	65
2013	New York	8	6	0	3	9	1:30	0	8	21
Total		22	28	0	9	37	2:30	3	18	86

COLLEGE CAREER

2013 Big East Midfielder of the Year and unanimous selection to the All- Big East First Team... In 2013 he became Syracuse Universities leading Midfielder single season assist holder, surpassing Paul Gait's record of 34... 2011 and 2012 All-Big East second team selection... Named team co-captain in 2012 and 2013... Had a 24 game point scoring streak in 2012. In 2013, JoJo was a Top 5 finalist for the Tewaaraton Award in 2013... Also named to the All-Big East team in 2013.

PERSONAL

Full name is Joseph Michael Marasco... Son of Anna Marie and Richard Marasco... Three brothers, one sister... Brother, Matt, was a defenseman on the Army lacrosse team from 2008-11... Sister, Katie is a midfielder for the La Salle women's lacrosse team... Majored in Physical Education... Currently serves as head coach for the Windermere Academy head boy's lacrosse coach in Windermere, FL





Tommy Palasek Attack

84

5'11 | 175 lbs. | January 23, 1990 | Syracuse, 2012 | 3 years pro | Rocky Point High School

Hometown: Rocky Point, NY | Currently resides in Rocky Point, NY Drafted: 2012 in the 4th round (28th overall) by the Long Island Lizards

PROFESSIONAL CAREER

2014: Played in 13 regular season games... New York's 2nd leading scorer with 29 points (behind Rob Pannell)... Named Coca-Cola Player of the Game weeks 4 (at Ohio) and 10 (v. Florida)... Had at least one point in every game played except 5/3 at Chesapeake... Scored season-high five goals 7/3 v. Florida

2013: Played in all 14 regular season games... Scored 18 goals and added six assists...Named game MVP April 28th against Boston Cannons and July 13th against Hamilton Nationals... MLL All-Star Team

2012: Played in 11 regular season games... Scored 21 goals... Five assists... Picked up eight ground balls... Cascade Rookie of the Week for the week of 7/23/12 and the week of 6/18/12

Major League Lacrosse Regular Season Career Statistics

Year	Team	GP	G	2ptG	Α	Pts	PIM	PPG	GB	S
2014	New York	13	26	0	3	29	0:30	3	8	61
2013	New York	14	18	0	6	24	0:30	0	10	55
2012	Long Island	11	21	0	5	26	0:00	0	8	47
Total		38	65	0	14	79	1:00	3	26	163

Major League Lacrosse Post-Season Career Statistics

Year	Team	GP	G	2ptG	Α	Pts	PIM	PPG	GB	S
2012	Long Island	1	1	0	0	1	0:00	0	0	3
Total		1	1	0	0	1	0:00	0	0	3

COLLEGE CAREER

Played two years at Johns Hopkins before transferring to Syracuse... 2012 All-Big East Second Team... USILA North-South Senior All-Star Game...Led the team in points (54), assists (30), and was second in goals (24)... Named BIG EAST Championship's Most Outstanding Player and selected to the all-tournament team after posting 10 points (four goals, six assists) in two games, including tying a career-high with six points (three goals, three assists) in the championship game against St. John's...All-BIG EAST Second Team selection.

PERSONAL

Holds Rocky Point High School record for points and assists (181 goals, 217 assists for 398 points)... 2008 Under Armour and U.S. Lacrosse All-American... 2008 Long Island Player of the Year... Led Rocky Point Lacrosse to the 2008 New York State Class B Title and a 4 year record of 54-19...2008 State Championship MVP... Totaled 181 goals and 217 assists, including 50 goals and 92 assists en route to the state championship... Played football and basketball for three seasons...2-time All-County in football... Son of Tom and Catherine Palasek ... Father, Tom, graduated from Syracuse in 1987 and played two years of JV lacrosse ... Three brothers, Matt, Christopher, and Ryan, and three sisters, Kristin, Megan, and Elizabeth ... Studied history at Syracuse.





Rob Pannell Attack

3

5'10 | 195 lbs. | December 11, 1989 | Cornell, 2013 | 2 years pro | Smithtown West High School

Hometown: Smithtown, NY | Currently resides in New York City

Drafted: 1st overall by the Long Island Lizards in the 2012 Collegiate Draft

PROFESSIONAL CAREER

2014: Won silver at FIL World Lacrosse Championship with Team USA... New York's leading scorer with 56 points... Named Coca-Cola Player of the Game weeks 1 (v. Rochester), 8 (v. Charlotte), and 13 (at Charlotte)... Named Warrior Offensive Player of the Week for weeks 10 (v. Florida) and 14 (v. Denver)... Career-high six goals 4/27 v. Rochester and 6/21 v. Charlotte... Career-high four assists and eight points 7/3 v. Florida... Held to zero points for the first time in his career 6/7 at Florida

2013: Played in 10 games... Scored 42 points on 25 goals and 17 assists... Scored career-high six points against Ohio on 8/10 (3g, 3a)... Named Cascase Rookie of the Week for week five... Named Cascade Rookie of the Year... MLL All-Star Team... Finished the season as fourth all-time leading rookie scorer with 25 goals... Third all-time rookie assist leader with 17 assists

Major League Lacrosse Regular Season Career Statistics

Year	Team	GP	G	2ptG	Α	Pts	PIM	PPG	GB	S
2014	New York	13	33	0	23	56	0:00	1	16	124
2013	New York	10	25	0	17	42	1:30	1	18	107
Total		23	58	0	40	98	1:30	2	34	231

COLLEGE CAREER

Named one of five finalists for 2013 Tewaaraton Award, second Cornell player to be nominated for the award twice... 2013 Ivy League Player of the Year for the Third time and was a unanimous first team All- Ivy honoree... NCAA all-time scoring leader with 354 points... Holds the Cornell and Ivy League all-time scoring records... Third and fourth in the nation in points (5.44) and assists (2.93) per game, respectively... 2011 first-team All-American, first-team All-Ivy League selection, Ivy League Player of the Year and the USILA's Jack Turnbull Award winner as the outstanding attackman in Division I - all repeat awards/recognitions from 2010... Voted the National Player of the Year by the coaches of the United States Intercollegiate Lacrosse Association and presented with the Lt. Raymond Enners Award as the NCAA's most outstanding player in men's college lacrosse... Nominated for a 2011 ESPY for Best Male College Athlete, he was 1 of 5 finalists in the category and the only lacrosse player to ever be nominated... 2010 first-team All-American, a first-team All-Ivy League selection, Ivy League Player of the Year and USILA's Jack Turnbull Award winner as the outstanding attackman in Division I... 2009 Ivy League Rookie of the Year and set the Cornell rookie record for points in a season, finishing with a team-high 67 points... Earned third-team All-American honors after his first college season and was also on the first-team All-Ivy League team.

PERSONAL

Member of the 2014 US Men's National Team... Son of Robert and Susan Pannell... One older sister and a younger brother... Father Robert played baseball and football at Brown, his uncle Jim Metzger was an All-American attackman at Hofstra in 1980... Brother, James, plays attack for the Virginia Cavaliers.





Jerry Ragonese Midfield

37

5'8| 204 lbs. | August 21, 1986 | RIT, 2010 | 8 years pro | High School Hometown: Summit, NJ | Currently resides in Beckeley Heights, NJ Drafted: 2004 in the 1st round (6th overall) by the Boston Cannons Acquired: 2014 in the 7th round (50th overall) of the Supplemental Draft

PROFESSIONAL CAREER

2014: Played in three games... Took every faceoff 7/19 in Boston... Career-high six ground balls 7/19 at Boston

2013: Did not play in any games

2012 (Charlotte): Played in three games...One shot on goal...Picked up eleven ground balls

2011 (Rochester): Played in three games...Three shots on goal

Major League Lacrosse Regular Season Career Statistics

Year	Team	GP	G	2ptG	Α	Pts	PIM	PPG	GB	S	FO
2014	New York	3	0	0	1	1	0:00	0	11	2	27-60
2013	New York	0	0	0	0	0	0:00	0	0	0	0-0
2012	Charlotte	3	0	0	0	0	0:00	0	11	1	28-67
2011	Rochester	3	0	0	0	0	0:00	0	0	3	14-40
Total		9	0	0	1	1	0:00	0	22	6	69-167

COLLEGE CAREER

In 58 games at Rochester Institute of Technology, Ragonese went 329-548 at the X for a .600 faceoff percentage. In addition, he tallied five goals and two assists for seven points.... Suffered a Season ending injury during senior season in 2010 but still managed to win .55 of his face-offs and 26 total.

PERSONAL

Three years of varsity lacrosse at Governor Livingston High School ... played in the New Jersey All-Star Game ... scored 20 goals and eight assists in his senior season ... led team to 15-5 record in 2005 ...won 17-of-24 face-offs ... also played varsity football and hockey...Photography Major...Parents are Alison and Jerry Ragonese





Max Seibald Midfield

42

6'1 | 215 lbs. | August 14, 1987 | Cornell, 2009 | 5 years pro | G.W. Hewlett High School

Hometown: Hewlett, NY| Currently resides in New York City

Drafted: 2nd overall by the Denver Outlaws in the 2009 Collegiate Draft

Acquired: 2012 via trade with Denver for 2012 4th overall Collegiate Draft pick, 2013 4th round Colle-

giate Draft pick, and Christian Pastirik

PROFESSIONAL CAREER

2014: Won silver at FIL World Lacrosse Championship with Team USA... Scored career-high two 2-point goals and four total goals 6/21 v. Charlotte

2013: Played in six games in 2013, missing eight games due to injury... Scored nine points on five goals, two assists, and two 2-point goals... Served as team captain

2012: Played in 13 regular season games... Scored 24 goals... Scored four two-point goals... 11 assists... Picked up 31 ground balls... Named to the MLL All-Star Team and All MLL Team

2011 (Denver): Played in nine Outlaws games... Ranked first for Outlaws with three two-point goals... Totaled 17 points with 12 goals, three two-point-goals, and two assists... Recovered 13 groundballs... Played in one playoff game with Denver, adding one goal and two groundballs... Represented Team Authority in MLL All-Star game, adding two goals of four shots on goal

2010 (Denver): Ranked third on Denver in goals (20), including two from two-point distance, and in points (30) in nine games... Finished fifth on the club with eight assists... Picked up 22 ground balls and fourth on the team in shooting percentage (20-65, .308), among players with at least 30 shots... Scored twice and scooped up one ground ball in Denver's playoff game... Finished the season as one of the top scorers in the League

2009 (Denver): Scored nine goals, including two from two-point range, and added one assist to finish with 12 points in 10 games as a rookie with Denver... Named Bud Light MVP Honoree (5/30)... Appeared in two postseason contests and registered one assist and 11 ground balls... Member of the MLL All-Star Team... Selected by the Outlaws with the second overall choice in the 2009 MLL Collegiate Draft

Major League Lacrosse Regular Season Career Statistics

Year	Team	GP	G	2ptG	Α	Pts	PIM	PPG	GB	S
2014	New York	11	17	2	2	21	1:30	1	10	84
2013	New York	6	5	2	2	9	2:30	1	13	22
2012	Long Island	13	24	4	11	39	3:00	1	31	87
2011	Denver	9	12	3	2	17	1:30	2	13	43
2010	Denver	9	20	2	8	30	4:00	2	22	65
2009	Denver	10	9	2	1	12	2:00	1	28	38
Total		47	70	13	24	107	13:00	7	107	255



Major League Lacrosse Post-Season Career Statistics

Year	Team	GP	G	2ptG	Α	Pts	PIM	PPG	GB	S
2012	Long Island	1	2	0	1	3	0:00	0	1	7
2011	Denver	1	1	0	0	1	1:00	0	2	2
2010	Denver	1	2	0	0	2	0:00	0	1	3
2009	Denver	2	0	0	1	1	0:30	0	11	8
Total		5	5	0	2	7	1:30	0	15	20

COLLEGE CAREER

Four-time All-American... 2009 Tewaaraton Award winner... Named 2009 outstanding player and midfielder by USILA... 2009 first-team All-Ivy League... Received Lowe's Senior Class Award... 2009 team captain... Became only eighth junior in Cornell's history to reach 100 points... First Cornell men's lacrosse player to be named a Tewaaraton Award finalist during his sophomore season... Set Cornell's single-season record for assists by a freshman

PERSONAL

Member of the 2014 US Men's National Team... Plays with the Philadelphia Wings of the NLL... Two-time All-American at G.W. Hewlett High School... Led team to county championship as a senior, and earned county player of the year... Named to the Newsday All-Long Island Lacrosse Team... Member of the 2004 Long Island Empire State team... Lettered four times in soccer, three times in track, twice in football to and three times in lacrosse... Received G.W. Hewlett's Male Athlete of the Year as a senior... Son of Jack and Stephanie Seibald... Two older sisters, Alix and Amanda... Currently resides in New York City... Director of Maximum Lacrosse Camps.





Michael Skudin Defense

92

6'2 | 205 lbs. | December 21, 1988 | Hofstra, 2011 | 3 years pro | Long Beach High School

Hometown: Long Beach, NY | Currently resides in Long Beach, NY

Acquired: 2nd round (13th overall) of 2012 Supplemental Draft

PROFESSIONAL CAREER

2014: Played in nine regular season games... Scored first goal of the season 8/9 v. Denver

2013: Played in 12 games... scored career high two goals on three shots, adding one assist for career high three points... Picked up career high 20 ground balls

2012: Played in 11 regular season games... two assists... Picked up 17 ground balls

Major League Lacrosse Regular Season Career Statisticts

Year	Team	GP	G	2ptG	Α	Pts	PIM	PPG	GB	S
2014	New York	9	1	0	0	1	2:00	0	6	2
2013	New York	12	2	0	1	3	2:30	0	20	3
2012	Long Island	11	0	0	2	2	1:00	0	17	4
Total		32	3	0	3	6	5:30	0	43	9

Major League Lacrosse Post-Season Career Statisticts

Year	Team	GP	G	2ptG	Α	Pts	PIM	PPG	GB	S
2012	Long Island	1	0	0	0	0	1:30	0	1	0
Total		1	0	0	0	0	1:30	0	1	0

COLLEGE CAREER

2010 All-CAA second team... 2011 team captain... Started all 14 games as a junior... Started five games as a freshman, playing in 15 games total.

PERSONAL

Lettered in lacrosse and swimming at Long Beach High School... Two-time All-Nassau County selection for lacrosse (2006 and 2007)... Served as captain of the lacrosse and swim teams... Two-time swimming All-American... Twin brother, Ian... Majored in physical education... Currently working as a physical education teacher





Ari Sussman Attack

5'8 | 175 lbs. | March 30, 1988 | Dartmouth, 2010 | 3 years pro | Loomis Chaffee School

Hometown: New York, NY| Currently resides in New York City

Acquired: 6th round (31st overall) of 2012 Supplemental Draft to Chicago Machine

PROFESSIONAL CAREER

2014: Did not play in any games for New York 2013 (Boston): Played in 4 games... Had 7 points

2012 (Boston): Played in 8 games..had 25 points...had 37 shots 2011 (Rochester): Played in 1 game.. had 2 goals and 1 assist

Major League Lacrosse Career Statisticts

Year	Team	GP	G	2ptG	Α	Pts	PIM	PPG	GB	S
2014	New York	0	0	0	0	0	0	0	0	0
2013	Boston	4	6	0	1	7	0	0	4	15
2012	Boston	8	20	0	5	25	1	3	8	37
2011	Rochester	1	2	0	1	3	0	0	3	3
2010	Chicago	0	0	0	0	0	0	0	0	0
Total		13	28	0	7	35	1	3	15	55

COLLEGE CAREER

Started every game he played in. Second team All-lvy in 2010. Graduated ninth in the lvy League in goals per game. First team All-Ivy honoree in 2008. Team and Ivy League Rookie of the Year honors in 2007. Honorable mention All-Ivy and second team All-New England in 2007.

PERSONAL

Son of Richard Sussman and Nine Horowitz. Captian of lacrosse and soccer teams in high school/ Earned four letters in lacrosse and hockey. Earned the Junior Athlete Award in 2005. Named All-State in soccer and first team All-New England in lacrosse as a junior.





Kevin Unterstein

86

Midfield

5'11 | 190 lbs. | June 5, 1986 | Hofstra, 2008 | 7 years pro | Shoreham Wading-River High School

Hometown: Shoreham, NY| Currently resides in North Babylon, NY Drafted: 2008 in the 2nd round (20th overall) by the New Jersey Pride

Acquired: 2012 via trade with Denver for Peter Mezzanotte and 44th overall 2012 Collegiate Draft pick

PROFESSIONAL CAREER

2014: Played in 12 regular season games... Scored only goal of the season 5/30 v. Boston... Named to the MLL All-Star Team

2013: Played in 13 games... Scored career high five points... Scored game high two goals agains Denver on 8/4...

Picked up 49 ground balls... Served as team captain

2012: Played in 12 regular season games... Picked up 40 ground balls

2011(Denver): Played in nine regular season games with Denver Outlaws... Scored one goal... One assist... Picked up 30 ground balls

2010 (Denver): Played 11 regular season games with Denver Outlaws... Scored one goal... One assist... Picked up 26 ground balls... Joined the Outlaws as the 11th overall selection of the 2010 MLL Supplemental Draft

2009: Played in three regular season games... Scored one goal... Picked up two ground balls

2008 (New Jersey): Played in seven regular season games with New Jersey Pride... Scored one goal...Picked up six ground balls... Selected with the 20th overall choice in the 2008 MLL Collegiate Draft

Major League Lacrosse Regular Season Career Statisticts

Year	Team	GP	G	2ptG	Α	Pts	PIM	PPG	GB	S
2014	New York	12	1	0	0	1	2:00	0	15	2
2013	New York	13	5	0	0	5	5:30	0	49	15
2012	Long Island	12	0	0	0	0	4:00	0	40	21
2011	Denver	9	1	0	1	2	7:00	0	30	6
2010	Denver	11	1	0	1	2	3:00	0	26	3
2009	Long Island	3	1	0	0	1	1:00	0	2	1
2008	New Jersey	7	1	0	0	1	1:00	0	6	3
Total		55	10	0	2	12	23:30	0	168	51

Major League Lacrosse Post-Season Career Statisticts

Year	Team	GP	G	2ptG	Α	Pts	PIM	PPG	GB	S
2012	Long Island	1	2	0	0	2	0:00	0	4	2
2011	Denver	1	0	0	0	0	0:00	0	2	0
2010	Denver	1	1	0	0	1	0:00	0	4	1
2009	Long Island	1	0	0	0	0	1:00	0	1	0
Total		4	3	0	0	3	1:00	0	11	3



COLLEGE CAREER

Named 2008 CAA Defensive Player of the Year... Named CAA Championship Tournament MVP... Recorded team-leading 70 ground balls senior year... Appeared in 19 games as a junior, finishing with three goals and two assists for a total of five points, to go along with 85 ground balls... Earned USILA All-American honorable mention honors... Named to the All-CAA second team as well as the All-CAA Tournament team... Played 16 games as a sophomore and registered 36 ground balls... Teamed with his twin brother Mike, and older brother Chris to help lead Hofstra to a 17-2 record, a No. 2 national ranking and a No. 3 seed in the NCAA tournament... Named to the All-CAA Rookie Team as a freshman

PERSONAL

Earned All-America honors at Shoreham-Wading River High School.... Won four Suffolk County championships and one state championship... Son of Linda and Bob... Has a twin brother Mike, who also plays for the Lizards, older brother Chris who also played at Hofstra and oldest brother, Bob played at Penn... Studied sociology at Hofstra... ... Spent the 2009-10 seasons as an assistant coach at the University of Denver and 2008-09 seasons as an assistant coach for Princeton University ... Currently serving as Associate Head Coach at Hofstra, in his 4th season with the Pride.





Michael Unterstein 65 Midfield

5'11 | 190 lbs. | June 5, 1986 | Hofstra, 2008 | 7 years pro | Shoreham Wading-River High School

Hometown: Shoreham, NY| Currently resides in Happauge, NY

Drafted: 2008 in the 4th round (35th overall) by the Long Island Lizards

PROFESSIONAL CAREER

2014: Played in eight regular season games...

2013: Played in all 14 games... Scored two goals (tying career high)... Picked up 18 ground balls

2012: Played in 13 regular season games... Scored two goals... Picked up 16 ground balls

2011: Played in 11 regular season games... Scored one goal... 1 assist... Picked up 26 ground balls

2010: Played in seven regular season games... Picked up four groundballs

2009 (Denver): Did not play in any games **2008 (Denver):** Did not play in any games

Major League Lacrosse Regular Season Career Statistics

Year	Team	GP	G	2ptG	Α	Pts	PIM	PPG	GB	S
2014	New York	8	0	0	0	0	4:30	0	5	1
2013	New York	14	2	0	0	2	6:30	0	18	9
2012	Long Island	13	2	0	0	2	12:00	0	16	8
2011	Long Island	11	1	0	1	2	6:30	0	26	2
2010	Long Island	7	0	0	0	0	0:30	0	4	2
2009	Denver	0	0	0	0	0	0:00	0	0	0
2008	Denver/LI	0	0	0	0	0	0:00	0	0	0
Total		53	5	0	1	6	29:30	0	303	22

Major League Lacrosse Post-Season Career Statistics

Year	Team	GP	G	2ptG	Α	Pts	PIM	PPG	GB	S
2012	Long Island	1	1	0	0	1	0:00	1	1	1
2010	Long Island	2	0	0	0	0	1:30	0	2	0
2008	Denver/LI	0	0	0	0	0	0:00	0	0	0
Total		3	1	0	0	1	1:30	1	3	1

COLLEGE CAREER

One of four team captains in 2008... 2007 All-Colonial Athletic Association second team selection...Named CAA Player of the Week after a four-assist performance in the overtime win at Towson...Started all 14 games at midfield as a junior...Was tied for second on the team in points with 25 and led the Pride in assists with 18...Ranked third in the conference in assists per game...Recorded a career-high four assists at Towson, including two in the final minute and one on the overtime goal... Recorded a career-high five points (2-3) at Sacred Heart... Notched at least one point in all but two games... Played in all 19 games as a sophomore...Was sixth on the team in scoring with 13 goals and 11 assists for 24 points... Voted the Colonial Athletic Association Rookie of the Year in 2005...Named to the CAA All-Rookie Team... Became Hofstra's second CAA Lacrosse Rookie of the Year following Brett Moyer...Played in all 16 games and started three as a freshman midfielder.

PERSONAL

Son of Linda and Bob... Has three brothers, twin brother Kevin is also on the Lizards...Older brother, Chris, was a first team All-American as a senior at Hofstra in 2006 and twin brother, Kevin, was also a captain on the Hofstra Lacrosse team, while another older brother, Bob, played at Penn... Management major at Hofstra... Currently working as a search consultant.





Devon WillsGoalie

13

5'9 | 143 lbs. | March 28, 1984 | Dartmouth, 2006 | 1 year pro | High School Hometown: Denver, CO | Currently resides in Hermosa Beach, CA

Acquired: 2013 from Player Pool

COLLEGE CAREER

A four year starter for the Big Green...Second team All-American in 2004, 2005 and 2006..Ranks second all time at Dartmouth in saves with 538..Started 70 of 71 possible games...7.14 GAA average...also earned first team All-Ivy honors three years and second team once and leading her team to the 2005 NCAA Championship Game.

PERSONAL

Two-time recipient of the Women's Lacrosse Award from the Sportswomen of Colorado (2006 and 2009)...Wills received a bachelor's degree in sociology from Dartmouth College in 2006... She currently resides in Hermosa Beach, Calif.



Alex Zomerfeld Attack

30

5'10 | 185 lbs. | September 4, 1992 | Bryant, 2014 | 1 year pro | Comsewogue High School

Hometown: Port Jefferson, NY | Currently resides in Comsewogue, NY Drafted: 2014 in the 8th round (58th overall) by the New York Lizards

PROFESSIONAL CAREER

2014: Played in first career game 7/19 at Boston... Picked up two ground balls 7/19 at Boston

Major League Lacrosse Regular Season Career Statistics

Year	Team	GP	G	2ptG	Α	Pts	PIM	PPG	GB	S
2014	New York	2	0	0	0	0	0	0	2	0
Total		2	0	0	0	0	0	0	2	0

COLLEGE CAREER

NEILA All-New England First Team in 2013. All NEC First Team in 2013. USILA/LaxWorld North/South Game participant in 2013. NEILA East/West Game participant in 2013. Finished the season ranked top five in points in 2013. Ranked in the NEC top 10 in assists per game in 2013. All-NEC First Team selection in 2012. Northeast Conference All-Tournament Team pick in 2012.

PERSONAL

Three year varsity letter winner in high school. 2010 High School All-American. Team MVP as junior and senior. Led team to back-to-back league titles in 2009 and 2010. Won county championship in 2009. Varsity track letter and two varsity football letters. Recieved all-county football honors in 2009. First and second academic honors. Son of Thomas and Deborah.



ALPHABETICAL ROSTER

25-Mar

	DI AVED	D00	1.17	10/7	0011505	HOMETOWA
#	PLAYER	POS	HT	WT	COLLEGE	HOMETOWN
14	Adams, Drew	G	6'0	205 lbs.	Penn State	Springfield, PA
71	Austin, John	M	6'3	205 lbs.	Delaware	Shoreham, NY
7	Brady, Sean	G	6'0	195 lbs.	Stony Brook	Huntington, NY
22	Crotty, Ned	A/M	6'2	185 lbs.	Duke	Mount Vernon, NJ
70	DeNapoli, Steve	M	5'9	165 lbs.	Hofstra	Hewlett, NY
5	Dircks, Steve	D	6'1	195 lbs.	Loyola	Mountain Lakes, NJ
17	Fletcher, Joe	D	6'2	185 lbs.	Loyola	Syracuse, NY
66	Gibson, Matt	Α	5'10	170 lbs.	Yale	Long Beach, NY
32	Gurenlian, Greg	FO	6'1	225 lbs.	Penn State	Springfield, PA
81	Hartzell, Kyle	D	6'2	180 lbs.	Salisbury	Baltimore, MD
80	Holmes, Steve	D	6'0	200 lbs.	Virginia	Gwynedd Valley, PA
25	Karalunas, Brian	D	6'0	185 lbs.	Villanova	Jamesville, NY
15	Kimmel, Michael	M	6'0	195 lbs.	Johns Hopkins	Towson, MD
0	Maione, Albert	M	6'1	220 lbs.	Molloy	West Islip, NY
1	Marasco, JoJo	M	5'10	190 lbs.	Syracuse	Somers, NY
16	Mangan, Brandon	Α	6'2	175 lbs.	Yale	Wantagh, NY
84	Palasek, Tommy	Α	5'11	175 lbs.	Syracuse	Rocky Point, NY
3	Pannell, Rob	Α	5'10	195 lbs.	Cornell	Smithtown, NY
37	Ragonese, Jerry	FO/M	5'8	205 lbs.	RIT	Summit, NJ
42	Seibald, Max	M	6'1	215 lbs.	Cornell	Hewlett, NY
92	Skudin, Mike	D	6'2	205 lbs.	Hofstra	Long Beach, NY
43	Sussman, Ari	Α	5'8	175 lbs.	Dartmouth	New York, NY
86	Unterstein, Kevin	M	5'11	195 lbs.	Hofstra	Shoreham, NY
65	Unterstein, Mike	M	5'11	190 lbs.	Hofstra	Shoreham, NY
30	Zomerfeld, Alex	Α	5'10	185 lbs.	Bryant	Comseqogue, NY
	Practice Squad					
#	PLAYER	POS	HT	WT	COLLEGE	HOMETOWN
11	Bratton, Shamel	M	6'0	195 lbs.	Virginia	Huntington Station, NY
33	Cahill, Martin	M	6'2	200 lbs.	Delaware	Malden, MA
24	Laurita, Chris	A/M	5'9	190 lbs.	Stevens	Timber Ponds, NJ
19	Madalon, Chris	G	6'3	210 lbs.	North Carolina	Darien, CT
13	Wills, Devon	G	5'9	140 lbs.	Dartmouth	Denver, CO
	Military Inactive					
#	PLAYER	POS	HT	WT	COLLEGE	HOMETOWN
	Buckley, Brendan	D	6'1	190 lbs.	Army	Plainview, NY
21	Henderson, Tim	D	6'3	225 lbs.	Army	Otisco, NY



NUMERICAL ROSTER

<u>25-Man</u>

#	PLAYER	POS	HT	WT	COLLEGE	HOMETOWN
0	Albert Maione	M	6'1	220 lbs.	Molloy	West Islip, NY
1	JoJo Marasco	M	5'10	193 lbs.	Syracuse	Somers, NY
3	Rob Pannell	Α	5'10	195 lbs.	Cornell	Smithtown, NY
5	Steve Dircks	D	6'1	195 lbs.	Loyola	Mountain Lakes, NJ
7	Sean Brady	G	6'0	195 lbs.	Stony Brook	Huntington, NY
14	Drew Adams	G	6'0	205 lbs.	Penn State	Springfield, PA
15	Michael Kimmel	M	6'0	195 lbs.	Hopkins	Towson, MD
16	Brandon Mangan	Α	6'2	175 lbs.	Yale	Wantagh, NY
17	Joe Fletcher	D	6'2	185 lbs.	Loyola	Syracuse, NY
22	Ned Crotty	Α	6'2	185 lbs.	Duke	Mount Vernon, NJ
25	Brian Karalunas	D	6'0	185 lbs.	Villanova	Jamesville, NY
30	Alex Zomerfeld	M	5'10	185 lbs.	Bryant	Comeswague, NY
32	Greg Gurenlian	M/FO	6'1	225 lbs.	Penn State	Springfield, PA
37	Jerry Ragonese	M/FO	5'8	204 lbs.	RIT	Summit, NJ
42	Max Seibald	M	6'1	215 lbs.	Cornell	Hewlett, NY
43	Air Sussman	Α	5'8	175 lbs.	Dartmouth	New York, NY
65	Mike Unterstein	M	5'11	195 lbs.	Hofstra	Shoreham, NY
66	Matt Gibson	Α	5'10	170 lbs.	Yale	Long Beach, NY
70	Steve DeNapoli	M	5'9	165 lbs.	Hofstra	Hewlett, NY
71	John Austin	M	6'3	205 lbs.	Delaware	Shoreham, NY
80	Steve Holmes	D	6'0	200 lbs.	Virginia	Gwynedd Valley, PA
81	Kyle Hartzell	D	6'2	180 lbs.	Salisbury	Baltimore, MD
84	Tommy Palasek	Α	5'11	175 lbs.	Syracuse	Rocky Point, NY
86	Kevin Unterstein	M	5'11	190 lbs.	Hofstra	Shoreham, NY
92	Mike Skudin	D	6'2	205 lbs.	Hofstra	Long Beach, NY
	Practice Squad					
#	PLAYER	POS	HT	WT	COLLEGE	HOMETOWN
11	Shamel Bratton	M	6'0	195 lbs.	Virginia	Huntington Station, NY
13	Devon Wills	G	5'9	140 lbs.	Dartmouth	Denver, CO
19	Chris Madalon	G	6'3	210 lbs.	North Carolina	Darien, CT
24	Chris Laurita	A/M	5'9	190 lbs.	Stevens	Timber Ponds, NJ
33	Martin Cahill	M	6'2	200 lbs.	Delaware	Malden, MA
	Military Inactive					
#	PLAYER	POS	HT	WT	COLLEGE	HOMETOWN
21	Tim Henderson	D	6'3	225 lbs.	Army	Otisco, NY
	Brendan Buckley	D	6'1	190 lbs.	Army	Plainview, NY

PLAYER PRONOUNCIATION GUIDE

Greg Gurenlian	GUR-en-lee-an
Albert Maione	May- OWN -knee
Tommy Palasek	PAL-ugh-sek
Jerry Ragonese	Rag- O -knees
Michael Skudin	Sk- U -din
Matt Striebel	STREE-bal
Kevin and Michael Unterstein	Unter-STINE



OPPONENTS



LIZARDS ALL-TIME VS. MLL TEAM RESULTS (REGULAR SEASON)

Boston Cannons	20-18
Bridgeport/Philadelphia Barrage	11-9
Charlotte Hounds	4-2
Chesapeake/Washington/Baltimore Bayhawks	12-20
Denver Outlaws	3-15
Florida Launch	1-1
Hamilton/Toronto Nationals	5-7
Los Angelese Rip Tide	1-0
New Jersey Pride	10-8
Ohio/Chicago Machine	12-0
Rochester Rattlers	12-13
San Francisco Dragons	2-0

BOSTON CANNONS

Friday, May 30 | James M. Shuart Stadium, Hofstra University | 7:30 PM | W 11-10 Saturday, July 19 | Harvard Stadium, Harvard University | 6:00 PM | W 16-15 OT

Team Information						
Location	Boston, MA					
Colors	Red, White, and Blue					
President	Matt Dwyer					
Home Field	Harvard Stadium					
Head Coach	John Tucker					

Series Notes
Regular Season
Lizards lead, 18-17
Post Season
Lizards lead, 2-0

2013 Results		lts
DATE	OPPONENT	RESULT
4/28	@ Lizards	L 11-14
5/4	Nationals	L 8-15
5/11	Outlaws	L 10-14
5/18	Bayhawks	W 15-14
5/31	@ Outlaws	L 14-24
6/7	@ Rattlers	L 14-16
6/15	@ Hounds	W 15-13
6/21	Lizards	W 16-12
6/29	@ Machine	W 13-10
7/6	Hounds	W 17-16
7/18	@ Bayhawks	L 12-13
7/27	@ Nationals	L 12-17
8/3	Machine	L 12-16
8/10	Rattlers	L 14-23

0.00 F	101 VV 10-13 O	
2014 Results		
DATE	OPPONENT	TIME
4/27	Chesapeake	W 15-9
5/2	@ Rochester	L 8-7
5/10	Denver	L 9-10
5/17	Charlotte	W 14-6
5/30	@ New York	L 11-10
6/6	@ Ohio	W 16-17
6/14	@ Chesapeake	L 16-15
6/21	Ohio	W 16-16
6/28	@ Charlotte	L 15-12
7/4	@ Denver	W 13-17
7/19	New York	L 15-16
7/26	@ Florida	L 23-17
8/2	Florida	W 16-15
8/9	Rochester	L 8-18



CHARLOTTE HOUNDS

Saturday, June 21 | James M. Shuart Stadium, Hofstra University | 7:00 PM | W 14-12 Friday, August 1 | American Legion Memorial Stadium | 7:00 PM | W 12-11

Team Information		
Location	Charlotte, NC	
Colors	Blue and Gold	
President	Jim McPhilliamy	
Home Field	American Legion Memorial Stadium	
Head Coach	Mike Cerino	

Series Notes
Regular Season
Lizards lead 4-2
Post Season
Never played in post-season

2013 Results		ts
DATE	OPPONENT	RESULT
4/27	Denver	L 16-21
5/5	@ Rochester	W 15-8
5/11	Rochester	L 10-13
5/17	@ Nationals	L 15-16
5/31	@ New York	W 14-12
6/6	Ohio	W 13-7
6/15	Boston	L 13-15
6/22	Chesapeake	W 16-15
6/29	@ Denver	L 11-17
7/6	@ Boston	L 16-17
7/20	New York	W 13-11
7/27	@ Ohio	W 13-10
8/3	Nationals	W 14-11
8/10	Chesapeake	L 14-16

2014 Results		
DATE	OPPONENT	TIME
4/26	Ohio	L 8-15
5/3	@ Florida	L 11-8
5/10	Chesapeake	W 12-7
5/17	@ Boston	L 14-6
5/30	@ Denver	L 13-11
6/7	Denver	W 18-15
6/14	Florida	W 14-13
6/21	@ New York	L 14-12
6/28	Boston	W 15-12
7/5	Rochester	L 13-15
7/19	@ Ohio	L 13-12
7/26	@ Rochester	L 13-9
8/1	New York	L 11-12
8/9	@ Chesapeake	L 19-13

CHESAPEAKE BAYHAWKS

Saturday, May 3 | Navy-Marine Corps Memorial Stadium | 1:00 PM | L 12-11 OT Sunday, July 27 | Kenneth P. LaValle Stadium, Stony Brook University | 3:00 PM | L 12-11

Team Information		
Location	Annapolis, MD	
Colors	Blue and White	
President	Brendan Kelly	
Home Field	Navy- Marine Corps	
	Memorial Stadium	
Head Coach	Dave Cottle	

2013 Results		lts
DATE	OPPONENT	RESULT
4/27	@ Rochester	W 17-14
5/4	New York	W 9-3
5/11	Ohio	W 14-5
5/18	@ Boston	L 14-15
6/1	Nationals	L 11-12
6/6	@ New York	W 21-8
6/15	Denver	L 9-13
6/22	@ Charlotte	L 15-16
6/29	@ Nationals	W 17-10
7/6	@ Ohio	W 13-12
7/18	Boston	W 13-12
7/27	@ Denver	L 14-12
8/3	Rochester	W 12-8
8/10	Charlotte	W 16-14

2014 Results		
DATE	OPPONENT	TIME
4/27	@ Boston	L 15-9
5/3	New York	W 12-11
5/10	@ Charlotte	L 12-7
5/17	Florida	L 12-15
5/31	Ohio	L 11-15
6/5	Rochester	L 8-7
6/14	Boston	W 16-15
6/21	@ Denver	L 9-6
6/28	@ Florida	W 11-18
7/4	@ Ohio	L 16-14
7/17	Rochester	L 7-10
7/27	@ New York	W 11-12
7/31	Denver	L 16-18
8/9	Charlotte	W 19-13



DENVER OUTLAWS

Saturday, June 14 | Sports Authority Field At Mile High | 7:00 PM | L 16-11 Saturday, August 9 | James M. Shuart Stadium, Hofstra University | 3:30 PM | W 12-11 OT

Team Information		
Location	Denver, CO	
Colors	Orange and Black	
President	Tony Seaman	
Home Field	Sports Authority Field	
Head Coach	B.J O'Hara	

Series Notes
Regular Season
Outlaws lead 2-12
Post Season
Series tied, 1-1

2013 Results		
DATE	OPPONENT	RESULT
4/27	@ Charlotte	W 21-16
5/4	@ Ohio	W 13-8
5/11	@ Boston	W 14-10
5/18	Rochester	W 20-7
5/31	Boston	W 24-14
6/8	Nationals	W 22-9
6/15	@ Chesapeake	W 13-9
6/22	Ohio	W 19-5
6/29	Charlotte	W 17-11
7/4	New York	W 16-7
7/20	Rochester	W 12-9
7/27	Chesapeake	W 14-12
8/4	@ Lizards	W 13-10
8/10	@ Nationals	W 18-12

	2014 Result	:S
DATE	OPPONENT	TIME
4/26	@ Florida	W 14-10
5/4	Machine	W 14-12
5/10	@ Boston	W 9-10
5/17	Rochester	W 14-8
5/30	Charlotte	W 13-11
6/7	@ Charlotte	L 18-15
6/14	New York	W 16-11
6/21	Chesapeake	W 9-6
6/29	@ Rochester	L 19-14
7/4	Boston	L 13-17
7/20	Florida	W 13-10
7/26	@ Ohio	L 23-22
7/31	@ Chesapeake	W 16-18
8/9	@ New York	L 12-11

FLORIDA LAUNCH

Saturday, June 7 | Florida Atlantic University | 5:30 PM | L 11-8 Thursday, July 3 | James M. Shuart Stadium, Hofstra University | 7:30 PM | W 20-11

Team Information	
Location	Boca Raton, FL
Colors	Blue and Yellow
Home Field	FAU Stadium
Head Coach	Stan Ross

2014 Results		
DATE OPPONENT		TIME
4/26	Denver	L 10-14
5/3	Charlotte	W 11-8
5/10	Ohio	W 10-9
5/17	@ Chesapeake	W 12-15
6/1	@ Rochester	L 18-11
6/7	New York	W 11-8
6/14	@ Charlotte	L 14-13
6/20	Rochester	L 13-18
6/28	Chesapeake	L 11-18
7/3	@ New York	L 20-11
7/20	@ Denver	L 13-10
7/26	Boston	W 23-17
8/2	@ Boston	L 16-15
8/9	@ Ohio	L 14-10



OHIO MACHINE

Saturday, May 17 | James M. Shuart Stadium, Hofstra University | 8:00 PM | W 9-11 Saturday, June 28 | Selby Stadium | 7:00 PM | W 19-13

Team Information	
Location	Delaware, OH
Colors	Blue and White
President	John Algie
Home Field	Selby Stadium
Head Coach	Bear Davis

Series Notes
Regular Season
Lizards undefeated, 11-0
Post Season
Never played in post-season

2013 Results		
DATE	OPPONENT	RESULT
5/4	Denver	L 8-13
5/11	@ Chesapeake	L 5-14
5/18	New York	L 8-14
5/23	Nationals	L 9-16
6/2	@ Rochester	L 7-9
6/8	@ Charlotte	L 7-13
6/15	Rochester	W 13-11
6/22	@ Denver	L 10-13
6/29	Boston	L 10-13
7/6	Chesapeake	L 12-13
7/20	@ Nationals	L 12-13
7/27	Charlotte	L 10-13
8/3	@ Boston	W 16-12
8/10	@ Lizards	L 11-14

1		
	2014 Results	5
DATE	OPPONENT	TIME
4/26	@ Charlotte	W 15-8
5/4	@ Denver	L 14-12
5/10	@ Florida	L 10-9
5/17	New York	L 9-11
5/31	@ Chesapeake	W 11-15
6/6	Boston	L 16-17
6/14	Rochester	W 18-13
6/21	@ Boston	L 17-16
6/28	@ New York	L 19-13
7/4	Chesapeake	W 16-14
7/19	Charlotte	W 13-12
7/26	Denver	W 23-22
8/2	@ Rochester	W 15-17
8/9	Florida	W 14-10
-		

ROCHESTER RATTLERS


Sunday, April 27 | James M. Shuart Stadium, Hofstra University | 6:00 PM | W 18-15 Friday, May 9 | Sahlen's Stadium | 7:30 PM | L 15-9

Team Information	
Location	Rochester, NY
Colors	Orange and Black
President	Rob Clark
Home Field	Sahlen's Stadium
Head Coach	Tim Soudan

Series Notes
Regular Season
Rattlers lead, 7-6
Post Season
Lizards lead, 1-0

	S	
DATE	OPPONENT	RESULT
4/27	Chesapeake	L 14-17
5/5	Charlotte	L 8-15
5/11	@ Charlotte	W 13-10
5/18	@ Denver	L 7-20
6/2	Ohio	W 9-7
6/7	@ Boston	W 16-14
6/15	@ Ohio	L 11-13
6/22	@ Nationals	L 11-17
6/30	New York	W 13-10
7/7	Nationals	L 6-10
7/20	Denver	L 9-12
7/27	@ New York	W 13-12
8/3	@ Chesapeake	L 8-12
8/10	@ Boston	W 23-14

	2014 Result	:S
DATE	OPPONENT	TIME
4/27	@ New York	L 15-18
5/2	Boston	W 8-7
5/9	New York	W 15-9
5/17	@ Denver	L 14-8
6/1	Florida	W 18-11
6/5	Chesapeake	W 8-7
6/14	@ Ohio	L 18-13
6/20	@ Florida	W 13-18
6/29	Denver	W 19-14
7/5	@ Charlotte	W 13-15
7/17	@ Chesapeake	W 7-10
7/26	Charlotte	W 13-9
8/2	Ohio	L 15-17
8/9	@ Boston	W 8-18







2014 LIZARDS REGULAR SEASON RECAP

2014 SCHEDULE AND RESULTS

WEEK	DATE	OPPONENT	TIME	SCORE
1	April 27	v. Rochester	6:00 PM	W 15-18
2	May 3	@ Chesapeake	7:00 PM	L 11-12 OT
3	May 9	@ Rochester	7:30 PM	L 15-9
4	May 17	@ Ohio	8:00 PM	W 11-9
5	May 30	v. Boston	7:30 PM	W 11-10
6	June 7	@ Florida	5:30 PM	L 11-8
7	June 14	@ Denver	9:00 PM	L 16-11
8	June 21	v. Charlotte	7:00 PM	W 14-12
9	June 28	v. Ohio	7:00 PM	W 19-13
10	July 3	v. Florida	7:30 PM	W 20-11
11	July 19	@ Boston	6:00 PM	W 16-15 OT
12	July 27	v. Chesapeake	3:00 PM	L 12-11
13	August 1	@ Charlotte	7:00 PM	W 12-11
14	August 9	v. Denver	5:30 PM	W 12-11 OT

2014 Honors and Awards

NED CROTTY

Coca-Cola Player of the Game, Week 5

JOE FLETCHER

Warrior Defensive Player of the Week, Weeks 4 and 13

GREG GURENLIAN

FOGO of the Year

KYLE HARTZELL

Coca-Cola Player of the Game, Week 13

JOJO MARASCO

Coca-Cola Player of the Game, Weeks 9 and 11

TOMMY PALASEK

Coca-Cola Player of the Game, Weeks 4 and 10

ROB PANNELL

Coca-Cola Player of the Game, Weeks 1, 8, and 13

Warrior Offensive Player of the Week, Weeks 10 and 14



2014 LIZARDS STATISTICS

2014 Team Statistics

<u>GP</u>	<u>GB</u>	<u>s</u>	<u>s%</u>	<u>SOG</u>	SOG%	<u>FO</u>	<u>FO%</u>	<u>W-L</u>
14	425	619	.286	379	.6123	232-394	.5888	9-5

2014 Individu	ıal Leaders
Points	Pannell, 56
Goals	Pannell, 33
2-Point Goals	Seiblad, 2
	Hartzell, 2
Assists	Pannell, 23
Ground Balls	Gurenlian, 101
Shots	Pannell, 124
Shot Percentage (min. 25)	Palasek, .426
Power Play Goals	Palasek, 3
	Marasco, 3
Short Handed Goals	Gurenlian, 1
Game Winning Goals	Seibald, 2
Penalty Minutes	M. Unterstein, 4.5
Face-Offs	Gurenlian, 329
Goals Allowed Average	Adams, 11.67
Saves	Adams, 167
Save Percentage	Adams, .530

2014 Highs and Lows
Most Goals Scored
7/3 v. Florida, 20
Fewest Goals Scored
6/7 at Florida, 8
Most Goals Allowed
4/27 v. Rochester, 15
7/19 at Boston, 15
Fewest Goals Allowed
5/17 at Ohio, 9



2014 INDIVIDUAL STATISTICS

#	PLAYER	POS	GP	G	2ptG	Α	PTS	PIM	PPG	PPA	SHG	SHA	GWG	GB	S	S%	SOG	FO
14	Adams, Drew	G	13	0	0	0	0	0	0	0	0	0	0	9	1	0	1	0-0
71	Austin, John	М	4	2	0	0	2	2	0	0	0	0	0	4	6	0.333	4	0-0
7	Brady, Sean	G	3	0	0	0	0	0	0	0	0	0	0	1	0	0	0	0-0
11	Bratton, Shamel	М	3	0	0	1	1	0	0	0	0	0	0	2	4	0	2	0-0
33	Cahill, Martin	М	3	1	1	0	2	0	0	0	0	0	0	0	4	0.25	2	0-0
8	Costabile, CJ	D	3	0	0	0	0	2	0	0	0	0	0	3	0	0	0	0-0
22	Crotty, Ned	Α	3	18	0	7	25	1	1	2	0	0	1	12	58	0.31	31	0-0
70	DeNapoli, Steve	М	3	4	0	6	10	1.5	0	0	0	0	0	31	19	0.211	13	0-0
5	Dircks, Steve	D	3	0	0	0	0	0.5	0	0	0	0	0	8	1	0	1	0-0
33	Earl, David	М	3	4	0	0	4	0	0	0	0	0	0	3	16	0.25	10	0-0
17	Fletcher, Joe	D	3	1	0	0	1	0	0	0	0	0	0	35	2	0.5	1	0-0
66	Gibson, Matthew	Α	3	7	0	1	8	0.5	0	0	0	0	1	7	18	0.389	14	0-0
	Guadagnolo, Tom	D	3	0	0	0	0	0	0	0	0	0	0	0	0	0	0	0-0
32	Gurenlian, Greg	М	3	2	0	5	7	1.5	0	0	1	0	0	101	8	0.25	4	201-329
81	Hartzell, Kyle	D	3	9	2	1	12	3.5	0	0	0	0	1	50	26	0.346	16	2-4
21	Henderson, Tim	D	3	0	0	0	0	1	0	0	0	0	0	2	2	0	1	0-0
80	Holmes, Steven	D	3	0	0	0	0	3	0	0	0	0	0	24	0	0	0	0-0
25	Karalunas, Brian	D	3	0	0	1	1	3	0	0	0	0	0	35	1	0	0	0-0
15	Kimmel, Michael	М	3	8	1	7	16	1	0	1	0	0	1	2	30	0.267	20	0-0
24	Laurita, Chris	М	3	0	0	0	0	0	0	0	0	0	0	0	0	0	0	0-0
19	Madalon, Chris	G	3	0	0	0	0	0	0	0	0	0	0	0	0	0	0	0-0
0	Maione, Albert	М	3	8	0	3	11	0	1	0	0	0	1	2	31	0.258	19	0-0
16	Mangan, Brandon	Α	3	3	0	1	4	0	0	0	0	0	0	2	7	0.429	5	0-0
1	Marasco, Jo-Jo	М	3	22	0	6	28	1	3	1	0	0	1	10	65	0.338	45	0-0
6	Mock, Stephen	Α	3	3	0	0	3	0	2	0	0	0	0	2	13	0.231	9	0-0
84	Palasek, Tommy	Α	3	26	0	3	29	0.5	3	0	0	0	1	8	61	0.426	52	0-0
3	Pannell, Rob	Α	3	33	0	23	56	0	1	3	0	0	0	16	124	0.266	66	0-0
37	Ragonese, Jerry	М	3	0	0	1	1	0	0	0	0	0	0	13	2	0	1	29-60
42	Seibald, Max	М	3	17	2	2	21	1.5	1	0	0	0	2	10	84	0.202	40	0-0
92	Skudin, Michael	D	3	1	0	0	1	2	0	0	0	0	0	6	2	0.5	1	0-0
9	Striebel, Matt	М	3	6	0	3	9	0	1	0	0	0	0	3	28	0.214	17	0-0
43	Sussman, Ari	Α	3	0	0	0	0	0	0	0	0	0	0	0	0	0	0	0-0
86	Unterstein, Kevin	М	3	1	0	0	1	2	0	0	0	0	0	15	2	0.5	1	0-1
65	Unterstein, Mike	М	3	0	0	0	0	4.5	0	0	0	0	0	5	1	0	0	0-0
24	Waldeck, Steven	D	3	1	0	0	1	0	0	0	0	0	0	2	3	0.333	3	0-0
30	Zomerfeld, Alex	Α	3	0	0	0	0	0	0	0	0	0	0	2	0	0	0	0-0

TOTALS: - 14 177 6 71 254 32 9 425 619 0.286 379 232-394

#	GOALIE	GP	MIN	W	L	GA	2ptGA	GAA	SV	SV%
14	Adams, Drew	13	760:48:00	8	5	148	7	11.67	167	0.53
7	Brady, Sean	3	84:49:00	1	0	18	0	12.73	16	0.471
19	Madalon, Chris	0	0:00	0	0	0	0	0	0	0
	TOTALS:	14	_	9	5	166	7	11.86	183	0.524



LIZARDS ALL-TIME RECORDS

	Games Pl	aved		Goals				2-Point Goal	c
	Gaines Pi	ayeu		Guais				2-Point Goal	5
1.	Tim Goettlemann	143	1.	Tim Goettlemann		286	1.	Rob Mulligan	15
2.	John Gagliardi	104	2.	Stephen Berger		170	2.	Stephen Peyser	14
3.	Stephen Berger	89	3.	A.J. Haugen		106	3.	Matt Danowski	12
4.	Pat McCabe	80	4.	Blake Miller		97	4.	Keith Cromwell	9
5.	Nicky Polanco	79	5.	Chris Massey		94		Max Seibald	9
6.	Dan Cocchi	72	6.	Jay Jalbert		91	6.	Chris Fiore	8
7.	A.J. Haugen	62	7.	Stephen Peyser		79		Adam Borcz	8
8.	Keith Cromwell	59	8.	Casey Powell		73	8.	Jay Jalbert	6
9.	Peter Vlahakis	58		Terry Riordan		73	9.	Stephen Berger	3
10.	Greg Gurenlia	ın 57	10.	Keith Cromwell		69		Connor Denihan	3
	Assist	c		Points	=			Penalties in Min	utes
	ASSIST	.5		Politics	•			renaides in wiin	utes
1.	Tim Goettlemann	100	1.	Tim Goettlemann		386	1.	Nicky Polanco	54:00
2.	Keith Cromwell	79	2.	Stephen Berger		217	2.	Stephen Berger	48:00
3.	Casey Powell	61	3.	A.J. Haugen		150	3.	Tim Goettlemann	45:00
4.	Kevin Lowe	52	4.	Keith Cromwell		148	4.	Jay Jalbert	44:00
5.	Stephen Berger	47	5.	Jay Jalbert		144	5.	John Gagliardi	40:30
6.	A.J. Haugen	44	6.	Casey Powell		134	6.	Mike Unterstein	31:30
	Jay Jalbert	44	7.	Blake Miller		124	7.	Frank D'Agostino	29:00
8.	Matt Danowski	43	8.	Chris Massey		121	8.	Dan Cocchi	24:00
9.	Rob Pannell	40	9.	Matt Danowski		109	9.	Parker McKee	16:00
10.	Kevin Finneran	29	10.	Rob Pannell		98	10.		15:00
								Pat McCabe	15:00
		Groun	d Balls				Shots		
	4	0	- 11	407	4	Ti O1	(I	000	
	1	•		427	1.	Tim Goet		690 617	
	2. 3.	0		335	2.	Stephen I	•	617	
				292	3.	A.J. Haug		438	
	4.	,)	274	4. 5	Stephen I	•	367	
	^	Jay Jalbert		274	5.	Jay Jalbe		331	
	6.		ann	270	6. 7	Blake Mill		328	
	7.			212	7. o	Matt Dan		315	
	8.		C I	174	8.	Keith Cro		232	
	9.	Dan Cocchi		163	9.	Rob Pa	nnell	231	

Players listed in bold are currently on the Lizard's roster

10. Chris Fiore

227

146

10. Matt McMonagle

LIZARDS ALL-TIME RECORDS, CONTINUED

All- Star Appearances

2004: Greg Cattrano, Coach Jim Mulé

2005: Greg Cattrano, Jay Jalbert, John Gagliardi, Blake Miller, Tim Goettelmann, Nicky Polanco, Coach Jim Mulé

2006: Greg Cattrano, Coach Jim Mulé

2007: Dan Cocchi, Peter Vlahakis, Nicky Polanco, Stephen Berger

2008: Spencer Ford, Chris Fiore, Stephen Berger, Peter Vlahakis, Nicky Polanco

2009: Stephen Berger, Chris Fiore, Nicky Polanco, Matt Danowski, Zack Greer, Ricky Pages

2010: Matt Danowski, Stephen Berger, Nicky Polanco, Brian Spallina

2011: Drew Adams, Stephen Berger, Matt Danowski, Stephen Peyser, Nicky Polanco, Brian Spallina, Mike Ward

2012: Drew Adams, Matt Gibson, Max Seibald, Brian Langtry, Brian Karalunas

2013: Drew Adams, Greg Gurenlian, Brian Karalunas, Tommy Palasek, Rob Pannell

2014: Steve DeNapoli, Kevin Unterstein, Coach Joe Spallina (Assistant Coach)

Most Goals Allowed

In a Win: 20 - vs. Bridgeport (6/28/02)

vs. San Francisco (7/26/08)

In a Loss: 26 - vs. New Jersey (7/30/08)

Fewest Goals Allowed

In a Win: 6 - vs. Baltimore (6/23/06)

vs. Rochester (7/28/11)

In a Loss: 9 - @ Chesapeake (5/4/13)

Post-Season

8 post-season appearances (2001, 2002, 2003, 2005, 2009, 2010, 2012, 2014)

13 post-season games (Tied with Denver for second in the League, Chesapeake leades with 16)

7 Post season wins (Second in the League behind Chesapeake with 12)

5 Championship Game Appearances (2001, 2002, 2003, 2005, 2010. Second in the League behind Chesapeake with 5)

6-5 record in post-season play

Overtime

9-7 record in overtime games



YEAR-BY-YEAR RESULTS

	2001	
DATE	<u>OPPONENT</u>	RESULT
7-Jun	@ Baltimore	L 13-16
14-Jun	Rochester	W18-13
21-Jun	Boston	W 17-14
23-Jun	New Jersey	W 15-14
29-Jun	@ Bridgeport	W 17-16
6-Jul	@ Boston	W 11-10
14-Jul	Baltimore	L 10-16
22-Jul	Boston	W 23-14
28-Jul	@ Boston	W 20-15
5-Aug	Bridgeport	W 17-14
11-Aug	@ Bridgeport	W 18-17
17-Aug	@ New Jersey	L 13-14
23-Aug	@ Rochester	W 12-10
1-Sep	Rochester **	W 13-12
3-Sep	Baltimore **	W 15-11

	2002	
DATE	<u>OPPONENT</u>	RESULT
2-Jun	Bridgeport	W 21-8
9-Jun	Boston	L 14-16
15-Jun	@ New Jersey	W 18-11
22-Jun	@ Boston	W 15-13
28-Jun	@ Bridgeport	W 21-20!
5-Jul	@ Rochester	W 13-12
14-Jul	Baltimore	W 18-12
20-Jul	Rochester	W 14-10
27-Jul	@ Baltimore	W 18-13
31-Jul	@ Bridgeport	L 13-15
4-Aug	Boston	L 17-18
10-Aug	New Jersey	L 18-15
15-Aug	@ Boston	L 17-18
17-Aug	Bridgeport	W 18-11
24-Aug	New Jersey**	W19-11
1-Sep	Baltimore**	L 13-21

	2003	
DATE	<u>OPPONENT</u>	RESULT
31-May	@ Baltimore	W 14-12
6-Jun	Rochester	W 16-8
14-Jun	@ Rochester	W 17-14
21-Jun	Baltimore	L 12-13
27-Jun	Bridgeport	W 23-19
6-Jul	@ Boston	L 13-17
12-Jul	@ Bridgeport	W 17-16
16-Jul	New Jersey	L 11-18
24-Jul	@ Boston	W 18-12
2-Aug	@ New Jersey	W 13-10
10-Aug	New Jersey	W 23-16
22-Aug	Boston**	W 20-14
24-Aug	Baltimore**	W 15-14!

2004				
<u>DATE</u>	<u>OPPONENT</u>	RESULT		
22-May	@ Boston	L 16-17		
27-May	New Jersey	W 18-17		
6-Jun	Philadelphia	W 14-12		
12-Jun	Boston	L 17-20		
19-Jun	@ Boston	W 19-16		
10-Jul	@ New Jersey	W 20-18		
15-Jul	@ Philadelphia	L 17-18		
23-Jul	Baltimore	L 13-15		
24-Jul	@ Baltimore	W 17-16!		
30-Jul	Rochester	W OT		
7-Aug	Philadelphia	L 12-18		
14-Aug	@ Rochester	L 14-21		

2005			
DATE	<u>OPPONENT</u>	RESULT	
20-May	New Jersey	L 14-15!	
27-May	Rochester	W 17-14	
4-Jun	@ Philadelphia	W 19-14	
18-Jun	@ Boston	L 16-20	
25-Jun	Philadelphia	W 18-12	
30-Jun	Baltimore	L 15-21	
10-Jul	@ Baltimore	L 8-19	
14-Jul	@ New Jersey	W 19-14	
23-Jul	@ Rochester	L 14-15!	
28-Jul	@ Philadelphia	L 14-16	
4-Aug	@ Boston	L 9-10	
12-Aug	Boston**	W 16-19	
19-Aug	Baltimore**	L 9-15	

	2006	
DATE	<u>OPPONENT</u>	RESULT
20-May	Baltimore	W 17-11
26-May	Boston	L 12-16
3-Jun	@ Boston	L 13-15
10-Jun	@ Rochester	L 12-18
17-Jun	Philadelphia	L 12-13
23-Jun	@ Baltimore	W 9-6
1-Jul	@ Chicago	W 18-11
8-Jul	Rochester	W 19-7
20-Jul	@ Philadelphia	L 8-10
29-Jul	Denver	L 11-12
5-Aug	@ New Jersey	L 13-15
12-Aug	New Jersey	W 15-14!

[!] Overtime

^{**} Playoffs



2007						
<u>DATE OPPONENT RESUL</u>						
25-May	Boston	W 16-12				
2-Jun	@ San Francisco	W 14-12				
9-Jun	@ Washington	L 15-18				
16-Jun	Philadelphia	W 16-11				
23-Jun	Washington	W 13-9				
30-Jun	@ Philadelphia	L 13-14!				
5-Jul	Rochester	L 7-13				
14-Jul	@ Rochester	L 10-17				
21-Jul	@ New Jersey	L 19-15				
28-Jul	Denver	L 12-14!				
2-Aug	@ Boston	L 17-16				
11-Aug	New Jersey	W 15-14				

2008				
DATE	<u>OPPONENT</u>	RESULT		
17-May	Rochester	L 10-16		
25-May	@ Barrage	L 12-18		
31-May	Boston	W 20-19!		
5-Jun	Barrage	W 22-12		
14-Jun	@ Washington	W 15-11		
21-Jun	@ Los Angeles	W 19-18		
28-Jun	@ New Jersey	W 16-9		
3-Jul	New Jersey	L 20-26		
12-Jul	@ Boston	L 12-13		
26-Jul	San Francisco	W 21-20		
1-Aug	@ Rochester	L 17-13		
9-Aug	Washington	L 15-22		

	2009		
DATE	<u>OPPONENT</u>	RESULT	
16-May	@ Boston	W 9-8	
21-May	Washington	L 13-14!	
29-May	@ Toronto	W 13-9	
5-Jul	Boston	W 14-13	
13-Jul	@ Denver	L 9-16	
20-Jul	Chicago	W 15-14	
4-Jul	@ Washington	L 7-14	
9-Jul	Boston	W 11-10	
18-Jul	Toronto	L 9-19	
25-Jul	@ Denver	L 7-12	
1-Aug	Denver	L 9-13	
8-Aug	@ Chicago	W 13-11	
22-Aug	@ Toronto **	L 13-14	

2010			
DATE	<u>OPPONENT</u>	RESULT	
15-May	@ Chesapeake	L 8-16	
22-May	@ Denver	L 10-13	
27-May	Boston	L 11-13	
5-Jun	Denver	L 10-15	
12-Jun	@ Chicago	W 13-12!	
19-Jun	Toronto	L 9-11	
26-Jun	@ Boston	L 14-17	
3-Jul	Chicago	W 13-12!	
10-Jul	@ Chicago	W 17-15	
22-Jul	Chesapeake	W 14-11	
31-Jul	Toronto	W 16-11	
7-Aug	@ Toronto	W 13-7	
21-Aug	@ Denver **	W 16-12	
22-Aug	Chesapeake **	L 9-13	

	2011	
DATE	<u>OPPONENT</u>	RESULT
14-May	@ Boston	L 12-15
21-May	@ Rochester	W 13-9
3-Jun	Denver	L 10-11
11-Jun	@ Boston	L 8-19
16-Jun	Chesapeake	W 14-11
25-Jun	@ Denver	L 11-18
1-Jul	@ Hamilton	L 9-15
16-Jul	Boston	W 12-11
23-Jul	@ Chesapeake	W 15-8
28-Jul	Rochester	W 15-6
6-Aug	Denver	L 11-14
13-Aug	Hamilton	L 8-14
22-Aug	@ Toronto **	L 13-14

	2012	
DATE	<u>OPPONENT</u>	RESULT
28-Apr	Chesapeake	L 11-13
12-May	@ Denver	L 11-19
19-May	@ Charlotte	W 10-9
1-Jun	Ohio	W 20-10
9-Jun	@ Boston	W 13-10
16-Jun	@ Ohio	W 16-12
23-Jun	Denver	W 14-8
6-Jul	@ Rochester	L 8-13
7-Jul	Rochester	L 15-17
14-Jul	Boston	W 14-11
21-Jul	Hamilton	W 19-12
28-Jul	Charlotte	W 13-9
4-Aug	@ Chesapeake	L 6-13
11-Aug	@ Hamilton	L 8-18
25-Aug	@ Denver**	L 12-13

[!] Overtime

^{**} Playoffs




	2013			
DATE	<u>OPPONENT</u>	RESULT		
28-Apr	Boston	W 14-11		
4-May	@ Chesapeake	L 9-3		
11-May	@ Hamilton	L 12-11		
18-May	@ Ohio	W 8-14		
31-May	Charlotte	L 12-14		
6-Jun	Chesapeake	L 8-21		
13-Jun	Hamilton	W 12-10		
20-Jun	@ Boston	L 16-12		
30-Jun	@ Rochester	L 13-10		
4-Jul	@ Denver	L 16-7		
20-Jul	@ Charlotte	L 13-11		
27-Jul	Rochester	L 12-13		
4-Aug	Denver	L 10-13		
10-Aug	Ohio	W 14-11		

	2014	
DATE	<u>OPPONENT</u>	RESULT
27-Apr	Rochester	W 15-18
34-May	@ Chesapeake	L 11-12!
9-May	@ Rochester	L 9-15
17-May	@ Ohio	W 11-9
30-May	Boston	W 10-11
7-Jun	@ Florida	L 8-11
14-Jun	@ Denver	L 11-16
21-Jun	Charlotte	W 12-14
28-Jun	Ohio	W 13-19
3-Jul	Florida	W 11-20
19-Jul	@ Boston	W 16-15!
27-Jul	Chesapeake	L 12-11
1-Aug	@ Charlotte	W 12-11
9-Aug	Denver	W 11-12!

[!] Overtime

^{**} Playoffs



MAJOR LEGUE LACROSSE



2014 MLL NATIONAL TELEVISION SCHEDULE

Day	Date	Game	Time	Network
Sunday	4/27	Rochester Rattlers at New York Lizards	6:00 PM	CBS Sports
Friday	5/9	New York Lizards at Rochester Rattlers	7:30 PM	CBS Sports
Saturday	5/10	Chesapeake Bayhawks at Charlotte Hounds	3:30 PM	CBS Sports
Saturday	5/17	Rochester Rattlers at Denver Outlaws	9:00 PM	CBS Sports
Friday	5/30	Charlotte Hounds at Denver Outlaws	9:30 PM	CBS Sports
Saturday	5/31	Ohio Machine at Chesapeake Bayhawks	7:00 PM	CBS Sports
Thursday	6/5	Chesapeake Bayhawks at Rochester Rattlers	7:30 PM	CBS Sports
Friday	6/6	Boston Cannons at Ohio Machine	8:00 PM	CBS Sports
Saturday	6/7	New York Lizards at Florida Launch	5:30 PM	CBS Sports
Saturday	6/14	Boston Cannons at Chesapeake Bayhawks	7:30 PM	CBS Sports
Friday	6/20	Rochester Rattlers at Florida Launch	7:30 PM	CBS Sports
Thursday	6/26	MLL All-Star Game	7:30 PM	CBS Sports
Sunday	6/29	Denver Outlaws at Rochester Rattlers	1:00 PM	CBS Sports
Friday	7/4	Chesapeake Bayhawks at Ohio Machine	4:00 PM	CBS Sports
Friday	7/4	Boston Cannons at Denver Outlaws	9:00 PM	CBS Sports
Saturday	7/19	Charlotte Hounds at Ohio Machine	7:00 PM	CBS Sports
Sunday	7/20	Florida Launch at Denver Outlaws	3:00 PM	CBS Sports
Saturday	7/26	Denver Outlaws at Ohio Machine	4:30 PM	CBS Sports
Sunday	7/27	Chesapeake Bayhawks at New York Lizards	3:00 PM	CBS Sports
Thursday	7/31	Denver Outlaws at Chesapeake Bayhawks	7:30 PM	CBS Sports
Friday	8/1	New York Lizards at Charlotte Hounds	7:00 PM	CBS Sports
Saturday	8/16	Semifinal #1	4:00 PM	CBS Sports
Saturday	8/16	Semifinal #2	6:30 PM	CBS Sports
Saturday	8/23	Championship Game	7:00 PM	CBS Sports



2014 MLL COMPOSITE SCHEDULE

WEEK 1		WEEK 5	
Saturday, April 26, 2014		Friday, May 30, 2014	
Ohio Machine at Charlotte Hounds	7:00 PM	Boston Cannons at New York Lizards	7:30 PM
American Legion Memorial Stadium, Charlotte, NC		James M. Shuart Stadium, Hempstead, NY	
Denver Outlaws at Florida Launch	7:00 PM	Charlotte Hounds at Denver Outlaws	9:30 PM
FAU Stadium, Boca Raton, FL		Sports Authority Field at Mile High, Denver, CO	
Sunday, April 27, 2014		Saturday, May 31, 2014	
Chesapeake Bayhawks at Boston Cannons	1:00 PM	Ohio Machine at Chesapeake Bayhawks	7:00 PM
Harvard Stadium, Boston, MA		Navy-Marine Corps Memorial Stadium, Annapolis, MD	
Rochester Rattlers at New York Lizards	6:00 PM	Sunday, June 1, 2014	
James M. Shuart Stadium, Hempstead, NY		Florida Launch at Rochester Rattlers	1:00 PM
WEEK 2		Sahlen's Stadium, Rochester, NY	
Friday, May 2, 2014		WEEK 6	
Boston Cannons at Rochester Rattlers	7:30 PM	Thursday, June 5, 2014	
Sahlen's Stadium, Rochester, NY		Chesapeake Bayhawks at Rochester Rattlers	7:30 PM
Saturday, May 3, 2014		Sahlen's Stadium, Roo	
Charlotte Hounds at Florida Launch	7:00 PM	Friday, June 6, 2014	
FAU Stadium, Boca	Raton, FL	Boston Cannons at Ohio Machine	8:00 PM
New York Lizards at Chesapeake Bayhawks	7:00 PM	Selby Stadium, Delaware, OH	
Navy-Marine Corps Memorial Stadium, Anna	apolis, MD	Saturday, June 7, 2014	
Sunday, May 4, 2014		New York Lizards at Florida Launch	5:30 PM
Charlotte Hounds at Florida Launch	7:00 PM	FAU Stadium, Boca	Raton, FL
FAU Stadium, Boca Raton, FL		Denver Outlaws at Charlotte Hounds	7:30 PM
WEEK 3		American Legion Memorial Stadium, Charlotte, NC	
Friday, May 9, 2014		WEEK 7	
New York Lizards at Rochester Rattlers	7:30 PM	Saturday, June 14, 2014	
Sahlen's Stadium, Rochester, NY		Rochester Rattlers at Ohio Machine	5:30 PM
Saturday, May 10, 2014		Selby Stadium, Delaware, OH	
Chesapeake Bayhawks at Charlotte Hounds	3:30 PM	Florida Launch at Charlotte Hounds	7:00 PM
American Legion Memorial Stadium, Charlotte, NC		American Legion Memorial Stadium, Charlotte, NC	
Denver Outlaws at Boston Cannons	6:00 PM	Boston Cannons at Chesapeake Bayhawks	7:30 PM
Harvard Stadium, Boston, MA		Navy-Marine Corps Memorial Stadium, Annapolis, MD	
Ohio Machine at Florida Launch	7:00 PM	New York Lizards at Denver Outlaws	9:00 PM
FAU Stadium, Boca	Raton, FL	Sports Authority Field at Mile High, I	Denver, CO
WEEK 4			
Saturday, May 17, 2014			
Charlotte Hounds at Boston Cannons	6:00 PM		
Harvard Stadium, B	oston, MA		
Florida Launch at Chesapeake Bayhawks	7:00 PM		
Navy-Marine Corps Memorial Stadium, Annapolis, MD			
New York Lizards at Ohio Machine 8:00 PM			
Selby Stadium, Delaware, OH			
Rochester Rattlers at Denver Outlaws	9:00 PM		
Sports Authority Field at Mile High, D			
72	,	1	1



WEEK 8		WEEK 11 (continued)				
Friday, June 20, 2014		Saturday, July 19, 2014				
Rochester Rattlers at Florida Launch	7:30 PM	Charlotte Hounds at Ohio Machine	7:00 PM			
FAU Stadium, Boca	Raton, FL	Selby Stadium, Delaware, OH				
Saturday, June 21, 2014		Sunday, July 20, 2014				
Chesapeake Bayhawks at Denver Outlaws	7:00 PM	Florida Launch at Denver Outlaws	3:00 PM			
Sports Authority Field at Mile High, D	enver, CO	WEEK 12				
Charlotte Hounds at New York Lizards	7:00 PM	Saturday, July 26, 2014				
James M. Shuart Stadium, Hemp	stead, NY	Denver Outlaws at Ohio Machine	4:30 PM			
Ohio Machine at Boston Cannons	8:00 PM	Selby Stadium, De	laware, OH			
Harvard Stadium, B	Boston, MA	Boston Cannons at Florida Launch	7:00 PM			
		FAU Stadium, Boca	Raton, FL			
Thursday, June 26, 2014		Charlotte Hounds at Rochester Rattlers	7:00 PM			
MLL All-Star Game	7:30 PM	Sahlen's Stadium, Roo	hester, NY			
Harvard Stadium, B	Boston, MA	Sunday, July 27, 2014				
WEEK 9		Chesapeake Bayhawks at New York Lizards	3:00 PM			
Saturday, June 28, 2014		Kenneth P. LaValle Stadium, Stony	Brook, NY			
Ohio Machine at New York Lizards	7:00 PM	WEEK 13				
James M. Shuart Stadium, Hemp	stead, NY	Thursday, July 31, 2014				
Chesapeake Bayhawks at Florida Launch	7:00 PM	Denver Outlaws at Chesapeake Bayhawks	7:30 PM			
FAU Stadium, Boca	Raton, FL	Navy-Marine Corps Memorial Stadium, Annapolis, MD				
Boston Cannons at Charlotte Hounds	7:00 PM	Friday, August 1, 2014				
American Legion Memorial Stadium, Cha	arlotte, NC	New York Lizards at Charlotte Hounds	7:00 PM			
Sunday, June 29, 2014		American Legion Memorial Stadium, Charlotte, NC				
Denver Outlaws at Rochester Rattlers	1:00 PM	Saturday, August 2, 2014				
Sahlen's Stadium, Rock	hester, NY	Florida Launch at Boston Cannons	3:00 PM			
WEEK 10		Harvard Stadium, Boston, MA				
Thursday, July 3, 2014		Ohio Machine at Rochester Rattlers	7:00 PM			
Florida Launch at New York Lizards	7:30 PM	Sahlen's Stadium, Rochester, N				
James M. Shuart Stadium, Hemp	stead, NY	WEEK 14				
Friday, July 4, 2014		Saturday, August 9, 2014				
Chesapeake Bayhawks at Ohio Machine	4:00 PM	Denver Outlaws at New York Lizards	5:30 PM			
Selby Stadium, Dela	aware, OH	James M. Shuart Stadium, Hem	pstead, NY			
Boston Cannons at Denver Outlaws	9:00 PM	Rochester Rattlers at Boston Cannons	7:00 PM			
Sports Authority Field at Mile High, D	enver, CO	Harvard Stadium, I	3oston, MA			
Saturday, July 5, 2014		Charlotte Hounds at Chesapeake Bayhawks	7:00 PM			
Rochester Rattlers at Charlotte Hounds	7:00 PM	Navy-Marine Corps Memorial Stadium, Anr	apolis, MD			
American Legion Memorial Stadium, Cha	arlotte, NC	Florida Launch at Ohio Machine	7:00 PM			
WEEK 11		Selby Stadium, De	aware, OH			
Thursday, July 17, 2014		Playoffs				
Rochester Rattlers at Chesapeake Bayhawks	7:00 PM	Saturday, August 16, 2014	ļ			
Navy-Marine Corps Memorial Stadium, Anna	apolis, MD	Semifinal #1	4:00 PM			
Saturday, July 19, 2014		Semifinal #2	6:30 PM			
New York Lizards at Boston Cannons	6:00 PM	Saturday, August 25, 2014	<u> </u>			
Harvard Stadium, B	Boston, MA	MLL Championship	7:00 PM			

LEAGUE OVERVIEW

Background

During the summer of 1998, Jake "Body By Jake" Steinfeld was inspired to start a professional outdoor lacrosse league after reading a magazine article about the growth of the sport of lacrosse. Steinfeld sought out a contributor to the article, Owner and President of Warrior Lacrosse Dave Morrow, a leading lacrosse equipment manufacturer, to discuss the formation of such a league.

In February 1999, Steinfeld and Morrow joined forces with Steinfeld's friend and business associate Tim Robertson, Chairman of Bay Shore Enterprises and former CEO of the Family Channel, to form Major League Lacrosse, LLC, a Virginia limited liability company. In 2003, New Balance Athletic Shoe Inc. came on board as a Founding Member of Major League Lacrosse, as well as an Anchor Level League Sponsor.

Major League Lacrosse began play in 2001 to capitalize on the growing demand for world-class field lacrosse driven by dramatic growth in the U.S. lacrosse market. The MLL was praised and heralded for its on-field play, regarded as the best ever seen. With a year-on-year attendance increase, Major League Lacrosse has continued to lead the sport of lacrosse into the mainstream of competitive team sports.

Our Teams

MLL is comprised of eight teams across the U.S. and Canada. The Boston Cannons, Chesapeake Bayhawks (formerly Baltimore and Washington), New York Lizards (formally Long Island) and Rochester Rattlers are original teams starting in 2001. The Denver Outlaws began play in 2006 as part of the League's western expansion. The Hamilton Nationals (formerly Toronto) joined MLL in 2009 as the League's first international team. The Charlotte Hounds and Ohio Machine began play in 2012 as a part of the League's expansion initiative to have 16 teams in the next decade. In 2013, the League announced the placement of a team in South Florida that will begin play in 2014, replacing the Hamilton Nationals who are sitting out the season.

Current teams include:

Boston Cannons
 Charlotte Hounds
 Chesapeake Bayhawks
 Denver Outlaws
 Florida Launch
 New York Lizards
 Ohio Machine
 Rochester Rattlers

Our Players

Major League Lacrosse boasts the best 230 lacrosse players in the world. They hail from some of the top academic institutions including Princeton, Johns Hopkins, Syracuse, Duke, and Virginia. MLL icons include Casey Powell, Jesse Hubbard, John Grant Jr., Mark Millon and Brodie Merrill.

The League also features current stars in lacrosse such as Paul Rabil, Ned Crotty, Brendan Mundorf, Brodie Merrill, Rob Pannell, Steele Stanwick and Matt Danowski.



Our Season

The 2014 Major League Lacrosse season consists of a total of 56 regular season games running from April to August with the following league-run special events: The Major League Lacrosse Collegiate Draft (January 10), MLL All-Star Weekend (June 26), and the MLL Championship Game (August 23). The fourteenth season of MLL action begins April 26, 2014.

Our Game

Major League Lacrosse has implemented some innovative dynamics to the traditional game of field lacrosse that bring the sport into the next millennium. MLL rule changes include the addition of a two-point goal line located 16 yards from each goal and a 60-second shot clock.

Sponsorship

A full range of integrated sponsorship packages are available. Partnerships can include league/team category exclusivity, special events rights, corporate branding on player uniforms, national TV commercial units and in-game TV features, field signage, SLASH Magazine ads, web site banners, tickets/hospitality, game footage, photo usages, player appearances, customized activation, and cross-promotional programs.

Television

Past Seasons

ESPN2 has been the national television home of Major League Lacrosse since 2003, when the two parties agreed on a two-year commitment. In 2004, ESPN aired the New Balance Championship Game, making it the first live national telecast of a Major League Lacrosse competition. Today, MLL and ESPN's relationship is the longest commitment that any television outlet has given to a lacrosse entity.

The partnership between the MLL and ESPN continued to grow when on June 9, 2007, ESPN360.com, ESPN's signature broadband network, streamed its first MLL game live from Sports Authority Field at Mile High. ESPN360.com went on to stream five more MLL events that season. In 2008, all 64 MLL games, including the All-Star game, both, Semi-Finals, and the NB ZIP MLL Championship Game were streamed live on ESPN360.com. After airing live, the games were archived on the website for a period of one week.

In 2008, MLL licensed its broadcast and digital media rights to Lax United Marketing (LUM). The 2008 season also marked the first time in League history that every regular season MLL game was broadcast live on regional sports networks throughout the country. Lax United Marketing syndicated every game not available on ESPN2, including the second MLL Semi-Final from Boston to top regional sports networks such as Comcast Sports Net, Fox Sports Net, Cox Sports, Time Warner Cable, Charter Communications, Brighthouse, Charter Sports and CN8.

In 2010, ESPN2 aired a total of 6 MLL games, including live broadcasts of the All-Star Game (July 8) from Boston, as well as the first Semi-Final game (August 21) and the MLL Championship Game presented by Warrior (August 22) from Annapolis

In 2011, all 36 regular season games in addition to the 2011 Sports Authority MLL All-Star Game (July 9) and the 2011 Sports Authority MLL Championship Weekend presented by Warrior (August 27 and 28), were broadcast in syndication. Every MLL game was streamed live on ESPN3.com in HD, and a total of six MLL games including the All-Star Game and the Championship Weekend were broadcast live on ESPN2.



In 2012, MLL announced a major television agreement with CBS Sports Network that brought 14 live games in HD to CBS along with all 18 episodes of "Inside the MLL." Six games also aired live on ESPN2, bringing the total number of nationally televised live games to 20 last season. ESPN3 also streamed 46 live games on ESPN3.com.

In, 2013, MLL recently announced an increase to their television agreement with CBS Sports Network that brought 20 live games, up from 14 in 2012, in HD to CBS along with all 18 episodes of "Inside the MLL," the league's 30-minute magazine show. Additionally, six games were aired live on ESPN2, which brought the total number of nationally televised live games to 26 in the 2013 season.

This Season

In 2014, MLL announced a record-high 24 live games to the CBS Sports Network. The league will also broadcast 20 games on ESPN3 and 16 games on YouTube.



MLL OFFICE DIRECTORY

Major League Lacrosse Corporate Office

Major League Lacrosse Phone: 617-746-2233 20 Guest Street, Suite 125 Fax: 617-746-9988

Boston, MA 02135 Website: MajorLeagueLacrosse.com

League Directory

Dave Gross Commissioner

Kerry Pucillo Sponsorship Fulfillment, Special Events & IP Manager

Chris Day

Colin Keane

Marco Rosa

Ryan Sweeney

Amy Saulen

Alex Fitzpatrick

Cassie Watson

Broadcast & Digital Media Manager

Lacrosse Operations Manager

Marketing & PR Manager

Multimedia Specialist

League Accountant

Marketing Consultant

Graphic Designer

Team Public Relations Directory

MLL Office Marco Rosa, Marco.Rosa@MajorLeagueLacrosse.com, 617-787-6634

Boston Cannons Katherine Donnelly, KDonnelly@BostonCannons.com

Charlotte Hounds Jillian Fay, <u>JFay@CharlotteHounds.com</u>

Chesapeake Bayhawks
Denver Outlaws

Heidi Evans, Heidi.Evans@SmartLinkLLC.com
Liz Mannis, Liz.Mannis@DenverOutlaws.com

Florida Launch
New York Lizards
Ohio Machine

Megan Danner, Megan.Danner@FloridaLaunchLacrosse.com
Marie Letterii, Marie@NYLizards.com, 516-742-1180 x305
Noah Sharfman, NSharfman@TheOhioMachine.com

Rochester Rattlers Brad Ford, <u>Brad.Ford@RochesterRattlers.com</u>



MLL TEAM DIRECTORY

Boston Cannons

Office Address: 214 Lincoln Street, Suite 320, Allston, MA 02134 | Phone: (617) 746-9933

Stadium Address: Harvard Stadium, 65 North Harvard Street, Boston, MA 02163

Kevin Barney Vice President & General Manager
Katherine Donnelly Marketing & Communications Manager

John Tucker Head Coach
Jim Murphy Assistant Coach
Tom Slate Assistant Coach



Charlotte Hounds

Office Address: 210 E. Trade Street, Suite E-482, Charlotte, NC 28202 | Phone: (704) 206-1515 Stadium Address: American Legion Memorial Stadium, 310 N. Kings Drive, Charlotte, NC 28204

Jim McPhilliamy President/Managing Partner
Wade Leaphart Vice President/General Manager
Jillian Fay Game Day Communications/PR

Mike Cerino Head Coach
Tom Carmean Assistant Coach
Brad Touma Assistant Coach
Chris Schiller Assistant Coach
Jim Galloway Equipment Manager



Chesapeake Bayhawks

Office Address: 1997 Annapolis Exchange Parkway, Suite 200, Annapolis, MD 21401 | Phone: (443) 486-6094

Stadium Address: Navy-Marine Corps Stadium, 550 Taylor Avenue, Annapolis, MD 21401

Brendan Kelly Owner

Dave Cottle President/Head Coach Spencer Ford General Manager



Denver Outlaws

Office Address: 1701 Bryant Street, Suite 700, Denver, CO 80284 | Phone: (303) 688-5297 Stadium Address: Authority Field at Mile High, 1701 Mile High Stadium Circle, Denver, CO 80204

Ted Tseng Director of Marketing & Sales

Tony Seaman General Manager
Liz Mannis PR Coordinator
BJ O'Hara Head Coach
Regy Thorpe Assistant Coach

Jon Cohen Assistant Coach/General Manager





Florida Launch

Office Address: 141 NW 20th Street, Suite G-4, Boca Raton, FL33431 | Phone: (905) 768-2225

Stadium Address: Florida Atlantic University, 777 Glades Road, Boca Raton, FL 33431

Megan Danner Director of PR and Operations

Stan Ross Head Coach
Jim Stagnitta Assistant Coach
George Harris Assistant Coach
Jason Carlstrom Equipment Manager



New York Lizards

Office Address: 648 Franklin Avenue, 1st Floor, Garden City, NY 11530 | Phone: (516) 742-11

Stadium Address: Shuart Stadium, Hofstra University, Hempstead, NY 11549

Jeff Rudnick CEO

Casey Hilpert Vice President

Joe Spallina Head Coach/General Manager
Marie Letterii Director of Youth Lacrosse & PR



Ohio Machine

Office Address: 3811 Attucks Drive, Powell, OH 43065 | Phone: (617) 754-1973 Stadium Address: Selby Stadium, 45 South Henry Street, Delaware, OH 43015

John Algie President & General Manager Noah Sharfman Director of PR & Operations

Bear Davis Head Coach
Tom Mariano Assistant Coach
Bill Wolford Assistant Coach
Dom Marzano Assistant Coach



Rochester Rattlers

Office Address: 1100 University Avenue, Suite 120, Rochester, NY 14607 | Phone: (585) 340-6905

Stadium Address: Sahlen's Stadium, 460 Oak Street, Rochester, NY 14608

Brad Ford Chief Operating Officer

Tim Soudan Head Coach
Jacques Monte Assistant Coach
Bill Warder Assistant Coach





2014

2014 FINAL MLL STANDINGS								
<u>Team</u>	W	L	<u>GB</u>	<u>W%</u>	<u>GF</u>	<u>GA</u>	<u>H</u>	<u>A</u>
Rochester	10	4		.714	188	161	6-1	4-3
Denver	9	5	1	.643	188	176	6-1	3-4
New York	9	5	1	.643	177	166	6-1	3-4
Ohio	8	6	2	.571	200	189	5-2	3-4
Boston	6	8	4	.429	187	185	4-3	2-5
Chesapeake	5	9	5	.357	160	173	3-4	2-5
Florida	5	9	5	.357	172	193	4-3	1-6
Charlotte	4	10	6	.286	153	182	4-3	0-7

2014 MLL PLAYOFFS

Semi-Finals

#1 Rochester vs. #4 Ohio #2 Denver vs. **#3 New York**

2014 MLL INDIVIDUAL LEADERS

Points C. Powell (FLA), 63
Goals M. Holman (OH), 37
2-Point Goals J. Sieverts (DEN), 7
Assists C. Powell (FLA), 33
P. Rabil (BOS),33

Ground Balls G. Gurenlian (NY), 101
Shots R. Pannell (NY), 124

Power Play Goals L. Shuss (OH), 6

Short Handed Goals B. Adams (BOS)/M. Abbott (CHE)/

G. Gurenlian (NY), 1

Game Winning Goals
Penalty Minutes

Face-Offs
Goals Allowed Avgerage
Saves

J. Sieverts (DEN), 4
B. Spallina (CHE), 16
G. Gurenlian (NY), .611
J. Galloway (ROC), 11.16
J. Galloway (ROC), 194

2014 MLL AWARD WINNERS

MVP:

Defensive Player of the Year: Offensive Player of the Year: Goalkeeper of the Year: Coach of the Year:

Most Inproved Player of the Year: Rookie of the Year: Kieran McArdle (FLA) FOGO of the Year: Greg Gurenlian (NY)

Sportsmanship Award:

All-MLL Team

Attack: Midfield: Defense:

Face-Off Specialist:

Goalkeeper:

2014 ATTENDANCE						
<u>Team</u>	<u>Total</u>	<u>Avg</u>				
Denver	72,686	10,383				
Boston	52,317	7,473				
Chesapeake	44,313	6,330				
New York	30,904	4,414				
Charlotte	26,062	3,723				
Ohio	22,539	3,219				
Rochester	9,303	1,329				
Florida	8,433	1,204				
TOTALS	266,557	4,759				

2014 MLL TEAM STATISTICS								
<u>Team</u>	<u>GB</u>	<u>Shots</u>	Shot%	<u>SOG</u>	<u>FO</u>	FO%		
Boston	410	616	0.304	380	231-424	0.545		
Charlotte	405	619	0.247	369	176-386	0.456		
Chesapeake	420	628	0.255	375	182-387	0.47		
Denver	369	582	0.323	377	196-414	0.473		
Florida	399	563	0.306	346	202-417	0.484		
New York	425	619	0.286	379	232-394	0.589		
Ohio	397	622	0.322	402	216-437	0.494		
Rochester	469	592	0.318	375	196-403	0.486		



2013

2013 FINAL MLL STANDINGS								
<u>Team</u>	W	L	<u>GB</u>	<u>W%</u>	<u>GF</u>	<u>GA</u>	<u>H</u>	<u>A</u>
Denver	14	0		1.000	226	136	7-0	7-0
Chesapeake	9	5	5	.643	181	149	5-2	4-3
Hamilton	9	5	5	.643	170	168	5-2	4-3
Charlotte	7	7	7	.500	178	179	4-3	3-4
Rochester	6	8	8	.429	152	171	3-4	3-4
Boston	5	9	9	.357	178	202	3-4	2-5
New York	4	10	10	.286	144	173	3-4	1-6
Ohio	2	12	12	.143	130	181	1-6	1-6

2013 MLL INDIVIDUAL LEADERS

Points	C. Bocklet (DEN), 55
	K. Crowley (HAM), 55
Goals	C. Bocklet (DEN), 42
2-Point Goals	M. Striebel (ROC), 8
Assists	J. Walters (HAM), 26
Ground Balls	C. Eck (BOS), 113
Shots	P. Rabil (BOS), 142
Power Play Goals	D. Westervelt (CHE), 10
Short Handed Goals	Several tied at 1
Game Winning Goals	Several tied at 2
Penalty Minutes	B. Spallina (CHE), 15.5
Face-Offs	G. Gurenlian (NY), .641
Goals Allowed Avgerage	J. Schwartzman (DEN), 9.67
Saves	D. Adams (NY), 209

2013 A	NCE	
<u>Team</u>	<u>Total</u>	<u>Avg</u>
Denver	66,263	9,466
Chesapeake	60,172	8,596
Boston	57,079	8,154
Charlotte	26,706	3,815
New York	23,498	3,356
Ohio	21,183	3,026
Hamilton	15,031	2,147
Rochester	13,943	1,991
TOTALS	283.875	5.099

2013 MLL PLAYOFFS

Semi-Finals

#1 Denver vs. #4 Charlotte (14-17) #2 Chesapeake vs. #3 Hamilton (12-13)

Championship

#2 Chesapeake vs #4 Charlotte (10-9)

2013 Steinfeld Cup Champions -

Chesapeake Bayhawks

2013 MLL AWARD WINNERS

MVP: Kevin Crowley (HAM)

Defensive Player of the Year: Lee Zink (DEN)
Offensive Player of the Year: Kevin Crowley (HAM)
Goalkeeper of the Year: Jesse Schwartzman (DEN)

Coach of the Year: Jim Stagnita (DEN)

Most Inproved Player of the Year: Drew Snider (DEN)

Rookie of the Year: Rob Pannell (NY)

All-MLL Team

Attack: Chris Bocklet (DEN), Matt Dinowski (CHA), Brendan Mundorf (DEN) Midfield: Kevin Crowley (HAM), Paul Rabil (BOS), Jeremy Sieverts (DEN) Defense: Tucker Durkin (HAM), Mike Evans (CHE), Brodie Merrill (HAM),

Lee Zink (DEN)

Face-Off Specialist: Greg Gurenlian (NY)

Goalkeeper: Jesse Schwartzman (DEN)

2013 MLL TEAM STATISTICS								
<u>Team</u>	<u>GB</u>	<u>Shots</u>	Shot%	<u>SOG</u>	<u>FO</u>	<u>F0%</u>		
Boston	461	601	.296	391	248-431	.575		
Charlotte	443	607	.293	379	192-411	.467		
Chesapeake	389	630	.287	405	178-381	.467		
Denver	461	657	.344	413	219-415	.528		
Hamilton	482	595	.286	363	190-390	.487		
New York	441	561	.257	315	234-370	.632		
Ohio	348	540	.241	332	140-360	.389		
Rochester	430	560	.271	345	166-378	.439		



2012

201	12 F	INA	L ML	LL STA	NDI	NG	5	
<u>Team</u>	<u>W</u>	L	<u>GB</u>	<u>W%</u>	<u>GF</u>	<u>GA</u>	<u>H</u>	<u>A</u>
Denver	11	3		.786	216	157	5-2	6-1
Chesapeake	10	4	1	.714	174	142	5-2	5-2
Boston	9	5	2	.643	207	159	5-2	4-3
Long Island	8	6	3	.571	165	166	5-2	3-4
Rochester	7	7	4	.500	157	171	5-2	2-5
Charlotte	5	9	6	.357	146	200	3-4	2-5
Hamilton	4	10	7	.286	167	193	2-5	2-5
Ohio	2	12	9	.143	160	204	1-6	1-6

2012 MLL INDIVIDUAL LEADERS

Points	P. Rabil (BOS), 72
Goals	M. Poskay (BOS), 38
2-Point Goals	K. Dixon (CHE), 15
Assists	R. Boyle (BOS), 39
Ground Balls	G. Gurenlian (LI), 124
Shots	P. Rabil (BOS), 137
Power Play Goals	M. Poskay (BOS), 9
Short Handed Goals	K. Buchanan (BOS)/S. Keogh (HAM)/
	J. Sims (DEN)/M. Abbott (CHE), 2
Game Winning Goals	P. Rabil (BOS), 4
	M. Kimmel (CHE), 4
Penalty Minutes	B. Spallina (CHE), 18
Face-Offs	G. Gurenlian (LI), .602
Goals Allowed Avgerage	K. Turner (CHE), 10.51
Saves	A. Ghitelman (CHA), 185

2012 ATTENDANCE						
<u>Team</u>	<u>Total</u>	<u>Avg</u>				
Boston	67,534	9,647				
Chesapeake	66,668	9,524				
Denver	59,471	8,495				
Charlotte	39,988	5,412				
Rochester	25,548	3,649				
Ohio	24,876	3,553				
Long Island	17,147	2,449				
Hamilton	12,864	1,837				
TOTALS	314,096	5,608				

2012 MLL PLAYOFFS

Semi-Finals

#1 Denver vs. **#4 Long Island** (13-12) #2 Chesapeake vs. #3 Boston (16-10)

Championship

#1 Denver vs. #2 Chesapeake (6-16)

2012 Steinfeld Cup Champions -

Chesapeake Bayhawks

2012 MLL AWARD WINNERS

MVP: Brendan Mundorf (DEN)

Defensive Player of the Year: Lee Zink (DEN) Offensive Player of the Year: Paul Rabil (BOS) Goalkeeper of the Year: Drew Adams (LI) Coach of the Year: Joe Spallina (LI)

Most Inproved Player of the Year: Jeremy Sieverts (DEN)

Rookie of the Year: Matt Gibson (LI)

All-MLL Team

Attack: Ned Crotty (ROC), Brendan Mundorf (DEN), Ryan Boyle (BOS) Midfield: Paul Rabil (BOS), Kyle Dixon (CHE), Max Seibald (LI) **Defense:** Brodie Merrill (HAM), Kyle Hartzell (OH), Michael Evans (CHE),

Lee Zink (DEN)

Face-Off Specialist: Greg Gurenlian (LI)

Goalkeeper: Drew Adams (LI)

2012 MLL TEAM STATISTICS							
<u>Team</u>	<u>GB</u>	<u>Shots</u>	Shot%	<u>SOG</u>	<u>FO</u>	FO%	
Boston	485	687	.301	421	245-417	.588	
Charlotte	423	577	.253	335	146-401	.362	
Chesapeake	430	643	.271	391	196-369	.531	
Denver	482	621	.348	385	205-430	.477	
Hamilton	474	555	.301	360	225-414	.543	
Long Island	503	584	.283	342	230-384	.599	
Ohio	389	564	.284	354	191-418	.457	
Rochester	427	578	.272	348	169-381	.444	



2011

201	1 1 F	=INA	L ML	L STA	NDI	NGS	5	
<u>Team</u>	\underline{W}	L	<u>GB</u>	<u>W%</u>	<u>GF</u>	<u>GA</u>	<u>H</u>	<u>A</u>
Boston	9	3	-	.750	173	142	4-2	5-1
Denver	7	5	2	.583	156	135	2-4	5-1
Hamilton	7	5	2	.583	155	150	2-4	5-1
Chesapeake	6	6	3	.500	139	162	2-4	4-2
Long Island	5	7	4	.417	138	151	3-3	2-4
Rochester	2	10	7	.167	143	164	1-5	1-5

2011 MLL PLAYOFFS

Semi-Finals

#1 Boston vs. #4 Chesapeake (14-13) #2 Denver vs. #3 Hamilton (9-11)

Championship

#1 Boston vs. #3 Hamilton (10-9)

2011 Steinfeld Cup Champions -

Boston Cannons

2011 MLL INDIVIDUAL LEADERS

NDIVIDUAL LEADERS
N. Crotty (ROC), 52
P. Rabil (BOS), 52
B. Bundorf (DEN), 30
M. Poskay (DEN), 30
M. Danowski (LI), 7
N. Crotty (ROC), 21
B. Merrill (HAM), 77
P. Rabil (BOS), 86
G. Catalino (ROC), 7
D. Westervelt (DEN), 7
B. Mundorf (DEN), 3
B. Ross (BOS), 3
B. Spallina (LI), 20:30
J. Schwartzman (DEN), 9.9
D. Adams (LI), 179

7	\	-4 B	лт	1 1	1 1 1 1		WIND	IEDC
/	11	1 1	\/II	1 A	MM	(H)	WW HXIII	

MVP: Paul Rabil (BOS)

Defensive Player of the Year: Brodie Merrill (HAM)
Offensive Player of the Year: Paul Rabil (BOS)
Sportsman of the Year: Greg Bice (ROC)
Goalkeeper of the Year: Drew Adams (LI)

Coach of the Year: Bill Daye (BOS)

Most Inproved Player of the Year: Stephen Peyser (LI)

Rookie of the Year: Jeremy Boltus (HAM)

All-MLL Team

Attack: Ned Crotty (ROC), Brendan Mundorf (DEN), Matt Danowski (LI) Midfield: Paul Rabil (BOS), Stephen Peyser (LI), Joe Walters (HAM) Defense: Brodie Merrill (HAM), Kyle Sweeney (BOS), Michael Evans (CHE),

Mitch Belisle (BOS)

Face-Off Specialist: Chris Eck (BOS)

2011 ATTENDANCE							
<u>Team</u>	<u>Total</u>	<u>Avg</u>					
Denver	73,989	12,331					
Boston	51,971	8,661					
Chesapeake	48,968	8,161					
Rochester	25,842	4,307					
Long Island	22,966	3,827					
Hamilton	7,287	1,214					
TOTAL	231,023	6,417					

2011 MLL TEAM STATISTICS										
<u>Team</u>	<u>GB</u>	<u>Shots</u>	Shot%	<u>SOG</u>	<u>FO</u>	FO%				
Boston	368	567	.289	368	190-340	.559				
Chesapeake	398	528	.244	296	181-333	.544				
Denver	400	529	.284	323	161-319	.505				
Hamilton	410	478	.316	310	172-340	.506				
Long Island	399	507	.245	311	137-310	.442				
Rochester	352	488	.275	306	147-334	.440				



2010

2010 FINAL MLL STANDINGS									
<u>Team</u>	\underline{W}	L	<u>GB</u>	<u>W%</u>	<u>GF</u>	<u>GA</u>	<u>H</u>	<u>A</u>	
Denver	8	4	-	.667	158	148	5-1	3-3	
Boston	8	4	-	.667	174	141	5-1	3-3	
Long Island	7	5	1	.583	141	139	4-2	3-3	
Chesapeake	6	6	2	.500	161	158	3-3	3-3	
Chicago	4	8	4	.333	157	171	3-3	1-5	
Toronto	3	9	5	.250	132	166	1-5	2-4	

2010 MLL PLAYOFFS

Semi-Finals

#1 Boston vs. #4 Chesapeake (9-13) #2 Denver vs. **#3 Long Island (12-16)**

Championship

#4 Chesapeake vs. #3 Long Island (13-9)

2010 Steinfeld Cup Champions -

Chesapeake Bayhawks

2010 MLL INDIVIDUAL LEADERS

Points	M. Poskay (BOS), 52
Goals	M. Poskay (BOS), 45
2-Point Goals	K. Dixon (CHE), 11
Assists	R. Boyle (COS), 25
Ground Balls	C. Eck (BOS), 61
Shots	M. Poskay (BOS), 72
Power Play Goals	M. Poskay (BOS), 10
Short Handed Goals	K. Dixon (CHE), 2
Game Winning Goals	M. Poskay (BOS), 4
Penalty Minutes	G. Snider (TOR), 18
Goals Allowed Avg	D. Adams (LI), 11.5
Saves	K. Turner (BOS), 176

2010 MLL AWARD WINNERS

MVP: Matt Poskay (BOS)

Defensive Player of the Year: Brodie Merrill (TOR) Offensive Player of the Year: Matt Poskay (BOS) Sportsman of the Year: Tim Goettelmann (LI)

Goalkeeper of the Year: Kip Turner (BOS)
Coach of the Year: Jim Mule (LI)

Most Inproved Player of the Year: Peet Poillon (CHE)

Rookie of the Year: Ned Crotty (CHI)

AII-MLL Team

Attack: Matt Poskay (BOS), Mike Leveille (CHI), Matt Danowski (LI) Midfield: Paul Rabil (BOS), Peet Poillon (CHE), Max Seibald (DEN) Defense: Brodie Merrill (TOR), Michael Evans (CHE), Lee Zink (DEN), Matt

Bocklet (DEN)

Goalkeeper: Drew Adams (LI)
Face-Off Specialist: Alex Smith (CHE)

Team Total Avg Denver 64,669 10,778 Boston 49,540 8,256 Chesapeake 26,474 4,412

2010 ATTENDANCE

Long Island	18,786	3,131
Toronto	16,379	2,729
Chicago	14,185	2,364
TOTAL	190,033	5,278

2010 MLL TEAM STATISTICS										
<u>Team</u>	<u>GB</u>	<u>Shots</u>	Shot%	SOG	<u>FO</u>	FO%				
Boston	357	560	.311	367	178-332	.536				
Chesapeake	324	578	.279	368	204-365	.559				
Chicago	325	538	.292	334	181-367	.493				
Denver	357	539	.293	328	166-352	.472				
Long Island	361	508	.278	304	168-327	.514				
Toronto	325	456	.289	302	148-333	.444				



2009

2009 FINAL MLL STANDINGS									
<u>Team</u>	<u>W</u>	L	<u>GB</u>	<u>W%</u>	<u>GF</u>	<u>GA</u>	<u>H</u>	<u>A</u>	
Denver	9	3	-	.750	166	138	4-2	5-1	
Toronto	7	5	2	.583	184	172	4-2	3-3	
Boston	6	6	3	.500	173	150	3-3	3-3	
Long Island	6	6	3	.500	125	144	3-3	3-3	
Washington	5	7	4	.417	148	175	2-4	3-3	
Chicago	3	9	6	.250	159	176	2-4	1-5	

2009 MLL PLAYOFFS

Semi-Finals

#1 Denver vs. #4 Boston (11-10)

#2 Toronto vs. **#3 Long Island** (14-13)

Championship

#1 Denver vs. #3 Toronto

2009 Steinfeld Cup Champions -

Toronto Nationals

2009 MLL INDIVIDUAL LEADERS

Points	P. Rabil (BOS), 53
Goals	M. Thomson (TOR), 44
2-Point Goals	K. Dixon (CHE), 10
Assists	R. Boyle (BOS), 23
Ground Balls	G. Snider (TOR), 87
Shots	P. Rabil (BOS), 68
Power Play Goals	S. Berger (LI), 9
Power Play Goals Short Handed Goals	S. Berger (LI), 9 Several Players, 1
-	•
Short Handed Goals	Several Players, 1
Short Handed Goals Game Winning Goals	Several Players, 1 B. Langtry (DEN), 1

2009 MLL AWARD WINNERS

MVP: Paul Rabil (BOS)

Defensive Player of the Year: Brodie Merrill (TOR) Offensive Player of the Year: Paul Rabil (BOS) Sportsman of the Year: Tim Goettelmann (LI) Goalkeeper of the Year: Jesse Schwartzman (DEN)

Coach of the Year: Brian Reese (DEN)

Most Inproved Player of the Year: Chris Eck (BOS)

Rookie of the Year: Dan Hardy (DEN)

All-MLL Team

Attack: Merrick Thomson (TOR), Kevin Leveille (CHI), Brendan Mundorf (DEN)

Midfield: Paul Rabil (BOS), Kyle Dixon (WAS), Joe Walters (TOR)

Defense: Brodie Merrill (TOR), Kyle Sweeney (BOS), Lee Zink (DEN), Matt

Bocklet (DEN)

Goalkeeper: Jesse Schwartzman (DEN)
Face-Off Specialist: Alex Smith (WAS)

2009 ATTENDANCE <u>Team</u> **Total** <u>Avg</u> Denver 60.764 10.127 **Boston** 48,478 8,079 Washington 26,518 4,419 Long Island 25,822 4,303 Toronto 23,080 3,846 Chicago 15,414 2,569 **TOTAL** 200,076 5,557

2009 MLL TEAM STATISTICS										
<u>Team</u>	<u>GB</u>	<u>Shots</u>	Shot%	SOG	<u>FO</u>	FO%				
Boston	377	566	.306	371	196-359	.546				
Chicago	278	515	.309	334	169-362	.467				
Denver	296	546	.304	336	135-348	.388				
Long Island	377	463	.270	283	159-313	.508				
Toronto	410	536	.343	365	199-398	.500				
Washington	271	595	.249	379	217-370	.586				



2008

2008 FINAL MLL STANDINGS

Western Conference

<u>Team</u>	<u>W</u>	L	<u>GB</u>	<u>W%</u>	<u>GF</u>	<u>GA</u>	<u>H</u>	<u>A</u>
Denver	8	4	-	.667	173	160	6-0	2-4
Los Angeles	7	5	1	.583	173	157	3-3	4-2
San Francisco	4	8	4	.333	149	173	2-4	2-4
Chicago	3	9	5	.250	158	168	3-3	0-6

Eastern Conference

<u>Team</u>	W	L	<u>GB</u>	<u>W%</u>	<u>GF</u>	<u>GA</u>	<u>H</u>	<u>A</u>
Rochester	9	3	-	.750	202	161	4-2	5-1
Philadelphia	7	5	2	.583	166	173	3-2	4-3
Boston	7	5	2	.583	182	166	4-3	3-2
New Jersey	6	6	3	.500	171	179	2-4	4-2
Long Island	5	7	4	.417	188	194	2-4	3-3
Washington	4	8	5	.333	156	187	2-4	2-4

2008 MLL INDIVIDUAL LEADERS

Points	J. Grant Jr. (ROC), 64
Goals	J. Grant Jr. (ROC), 47
2-Point Goals	K. Dixon (WAS), 5
Assists	C. Gill (WAS), 29
Ground Balls	P. Vlahakis (LI), 100
Shots	J. Grant Jr. (ROC), 93
Power Play Goals	K. Leveille (CHI), 8
Short Handed Goals	Several Players, 1
Game Winning Goals	M. Poskay (BOS), 1
Penalty Minutes	J. Reid (ROC), 20:30
Goals Allowed Avg	M. Jarboe (LA), 12.8
Saves	K. Turner (BOS), 176

2008 AT	2008 ATTENDANCE								
<u>Team</u>	<u>Total</u>	<u>Avg</u>							
Denver	65,118	10,853							
Boston	58,191	8,313							
Washington	24,926	4,154							
Los Angeles	21,885	3,647							
Long Island	21,330	3,555							
Philadelphia	17,573	3,514							
Rochester	20,430	3,405							
San Francisco	16,851	2,808							
Chicago	13,116	2,186							
New Jersey	11,522	1,920							
TOTAL	270,942	4,515							

2008 MLL PLAYOFFS

Semi-Finals

EAST: #1 Rochester vs. #2 Philadelphia (16-15) WEST: #1 Denver vs. #2 Los Angeles (13-12)

Championship

#1 Denver vs. #1 Rochester (6-16)

2008 Steinfeld Cup Champions -

Rochester Rattlers

2008 MLL AWARD WINNERS

MVP: John Grant Jr. (ROC)

Defensive Player of the Year: Brodie Merrill (ROC)
Offensive Player of the Year: John Grant Jr. (ROC)
Sportsman of the Year: Tom Zummo (BOS)

Goalkeeper of the Year: Micky Jarboe (LA)
Coach of the Year: Tony Resch (PHI)

Most Inproved Player of the Year: Merrick Thomson (NJ)

Rookie of the Year: Kevin Huntley (LA)

All-MLL Team

Attack: John Grant Jr. (ROC), Kevin Leveille (CHI), Merrick Thomson (NJ) Midfield: Brian Langtry (DEN), Matt Striebel (PHI), Joe Walters (ROC) Defense: Eric Martin (SF), Brodie Merrill (ROC), Kyle Sweeney (PHI)

Goalkeeper: Mickey Jarboe (LA), Rob Scherr (NJ) **Face-Off Specialist:** Alex Smith (ROC)

2008 MLL TEAM STATISTICS									
<u>GB</u>	<u>Shots</u>	Shot%	<u>SOG</u>	<u>FO</u>	FO%				
419	617	.295	421	176-393	.448				
417	498	.317	339	177-372	.476				
378	526	.329	359	186-385	.483				
493	604	.311	383	250-429	.583				
415	617	.280	386	184-376	.489				
403	528	.324	332	168-397	.423				
362	557	.298	366	180-386	.446				
487	548	.369	401	250-399	.627				
376	522	.285	342	199-368	.541				
372	543	.287	362	174-387	.450				
	419 417 378 493 415 403 362 487 376	GB Shots 419 617 417 498 378 526 493 604 415 617 403 528 362 557 487 548 376 522	GB Shots Shot% 419 617 .295 417 498 .317 378 526 .329 493 604 .311 415 617 .280 403 528 .324 362 557 .298 487 548 .369 376 522 .285	GB Shots Shot% SOG 419 617 .295 421 417 498 .317 339 378 526 .329 359 493 604 .311 383 415 617 .280 386 403 528 .324 332 362 557 .298 366 487 548 .369 401 376 522 .285 342	GB Shots Shot% SOG FO 419 617 .295 421 176-393 417 498 .317 339 177-372 378 526 .329 359 186-385 493 604 .311 383 250-429 415 617 .280 386 184-376 403 528 .324 332 168-397 362 557 .298 366 180-386 487 548 .369 401 250-399 376 522 .285 342 199-368				



2007

2007 FINAL MLL STANDINGS

Western Conference

<u>Team</u>	<u>W</u>	L	<u>GB</u>	<u>W%</u>	<u>GF</u>	<u>GA</u>	<u>H</u>	<u>A</u>
Los Angeles	9	3	-	.750	190	138	6-0	3-3
Denver	7	5	2	.583	190	174	5-1	2-4
San Francisco	4	8	5	.333	157	180	3-3	1-5
Chicago	3	9	6	.250	162	218	3-3	0-6

Eastern Conference

	<u>Team</u>	<u>W</u>	L	<u>GB</u>	<u>W%</u>	<u>GF</u>	<u>GA</u>	<u>H</u>	<u>A</u>
	Rochester	9	3	-	.750	208	153	5-1	4-2
Philadelphia		9	3	-	.750	175 139		6-0 3-3	3-3
	Long Island	5	7	4	.417	156	162	4-2	1-5
	Boston	5	7	4	.417	169	179	3-3	2-4
	Washington	5	7	4	.417	134	190	2-4	3-3
	New jersey	4	8	5	.333	155	163	3-3	1-5

2007 MLL INDIVIDUAL LEADERS

ZOOT WILL IIV	DIVIDUAL LLAD
Points	J. Grant Jr. (ROC), 71
Goals	J. Grant Jr. (ROC), 44
2-Point Goals	S. Lindsay (LA), 5
Assists	S. Ford (LA), 47
Ground Balls	B. Merrill (ROC), 101
Shots	J. Grant Jr. (ROC), 96
Power Play Goals	K. Leveille (CHI), 7
Short Handed Goals	Several Players, 1
Game Winning Goals	R. Boyle (PHI), 4
	R. Colsey (PHI), 4
Penalty Minutes	Z. Heffiner (CHI), 14:00
Goals Allowed Avg	M. Jarboe (LA), 11.1
Saves	C. Garrity (WAS), 207

2007 AT	TENDA	NCE
<u>Team</u>	<u>Total</u>	<u>Avg</u>
Denver	63,552	10,592
Boston	51,551	8,591
Long Island	26,588	4,431
Rochester	23,563	3,927
Los Angeles	21,799	3,633
San Francisco	18,752	3,125
Washington	16,879	2,813
New Jersey	15,883	2,647
Philadelphia	13,756	2,292
Chicago	13,460	2,243
TOTAL	265,783	4,429

2007 MLL PLAYOFFS

Semi-Finals

#1 Philadelphia vs. #4 Denver (13-12 OT) #2 Los Angeles vs. #3 Rochester (15-14)

Championship

#1 Philadelphia vs. #2 Los Angeles (16-13)

2007 Steinfeld Cup Champions -

Philadelphia Barrage

2007 MLL AWARD WINNERS

MVP: John Grant Jr. (ROC)

Defensive Player of the Year: Brodie Merrill (ROC) **Offensive Player of the Year:** John Grant Jr. (ROC)

Sportsman of the Year: Greg Bice (LA)
Goalkeeper of the Year: Brian Dougherty (PHI)

Coach of the Year: John Tucker

Most Inproved Player of the Year: Spencer Ford (LA)

Rookie of the Year: Alex Smith (ROC)

All-MLL Team

Attack: Ryan Boyle (PHI), Spence Ford (LA), John Grant Jr. (ROC)
Midfield: Kyle Dixon (WAS), Sean Lindsay (LA), Matt Striebel (PHI)

Defense: Brodie merrill (ROC), Brian Spallina (PHI), Kyle Sweeney (PHI)

Goalkeeper: Brian Dougherty (PHI)
Face-Off Specialist: Alex Smith (ROC)

2007 MLL TEAM STATISTICS									
<u>Team</u>	<u>GB</u>	<u>Shots</u>	Shot%	<u>SOG</u>	<u>FO</u>	FO%			
Boston	415	564	.300	341	184-392	.469			
Chicago	421	512	.316	348	203-427	.475			
Denver	347	581	.327	402	223-419	.532			
Long Island	426	561	.278	359	212-366	.579			
Los Angeles	413	638	.298	404	192-372	.516			
New Jersey	396	556	.279	347	150-364	.412			
Philadelphia	394	557	.314	365	193-358	.539			
Rochester	471	596	.349	429	233-415	.561			
San Francisco	411	512	.307	346	181-358	.470			
Washington	374	538	.249	327	165-371	.445			



2006

2006 FINAL MLL STANDINGS

M	V	est	ter	'n	С	or	٦f	er	е	nc	e

<u>Team</u>	W	L	<u>W%</u>	<u>GF</u>	<u>GA</u>	<u>H</u>	A
Denver	10	2	.833	197	148	4-2	6-0
San Francisco	7	5	.583	179	170	3-3	4-2
Los Angeles	6	6	.500	148	150	2-4	4-2
Chicago	0	12	.000	126	196	0-6	0-6

Eastern Conference

<u>Team</u>	W	L	<u>W%</u>	<u>GF</u>	<u>GA</u>	Н	<u>A</u>
Philadelphia	10	2	.833	172	136	5-1	5-1
Boston	8	4	.667	177	162	5-1	3-3
Long Island	5	7	.417	147	139	3-3	2-4
New Jersey	5	7	.417	169	166	4-2	1-5
Rochester	5	7	.417	152	159	4-2	1-5
Baltimore	4	8	.333	156	197	4-2	0-6

2006 MLL INDIVIDUAL LEADERS

2000 WILL HADI	VIDUAL LLADERS
Points	C. Gill (BOS), 62
Goals	M. Brown (DEN), 38
2-Point Goals	J. Sonke (DEN), 8
Assists	C. Gill (BOS), 33
Ground Balls	A. Corno (NJ), 101
Shots	M. Millon (BAL), 78
Power Play Goals	M.Millon (BAL), 7
	M. Alrich (SF), 7
Short Handed Goals	J. Grant (ROC), 2
Game Winning Goals	B. Prager (PHI), 4
	R. Colsey (PHI), 4
Penalty Minutes	J. Grant (ROC), 10:30
Goals Allowed Avg	G. Cattrano (LI), 11.4
Saves	T. Johnson (LA), 228

TENDA	NCE
<u>Total</u>	<u>Avg</u>
69,806	11,634
35,417	5,902
25,188	4,198
23,6220	3,936
20,286	3,381
19,045	3,174
18,811	3,135
17,841	2,973
14,488	2,414
13,212	2,202
257,714	4,295
	Total 69,806 35,417 25,188 23,6220 20,286 19,045 18,811 17,841 14,488 13,212

2006 MLL PLAYOFFS

Semi-Finals

#1 Denver vs. #4 San Francisco (23-14) #2 Boston vs. #3 Philadelphia (12-17)

Championship

#1 Denver vs. #3 Philadelphia (12-23)

2006 Steinfeld Cup Champions -

Philadelphia Barrage

2006 MLL AWARD WINNERS

MVP: Ryan Powell (SF)

Defensive Player of the Year: Brodie Merrill (ROC) Offensive Player of the Year: Ryan Powell (SF) Sportsman of the Year: Michael Culver (CHI) Goalkeeper of the Year: Brian Dougherty (PHI)

Coach of the Year: Tony Resch (PHI)

Most Inproved Player of the Year: John Christmas (BOS)

Rookie of the Year: Matt Ward (BAL)

All-MLL Team

Attack: Conor Gill (BOS), John Grant Jr. (ROC), Jesse Hubbard (NJ)

Kevin Leveille (CHI), Mark Millon (WAS)

Midfield: Mike Battista (BOS), Chris Cercy (DEN), Dan Cocchi (LA) Andy Corno (NJ), Adam Doneger (NJ), Chris Fiore (BOS), Mike Law (DEN)

Chris Rotelli (SF), Josh Sims (DEN), Jeff Sonke (Den)

Defense: Ryan McClay (NJ), Brodie Merrill (ROC), Shawn Nadelen (WAS)

Chris Passavia (BOS), Brian Spallina (PHI)

Goalkeeper: Greg Cattrano (LI), Tillman Johnson (LA)

2006 MLL TEAM STATISTICS									
<u>Team</u>	<u>GB</u>	<u>Shots</u>	Shot%	<u>SOG</u>	<u>FO</u>	FO%			
Baltimore	394	606	.257	355	198-400	.495			
Boston	433	554	.319	352	199-385	.517			
Chicago	400	537	.235	365	171-362	.472			
Denver	361	648	.304	454	203-400	.508			
Long Island	504	561	.262	353	198-332	.596			
Los Angeles	344	615	.241	395	178-340	.524			
New Jersey	396	639	.264	396	197-385	.512			
Philadelphia	341	563	.306	369	152-354	.429			
Rochester	422	537	.283	348	163-356	.458			
San Francisco	376	541	.331	387	196-393	.499			



2005

2005 FINAL MLL STANDINGS

American	1)1	/19	SIC	۱n

<u>Team</u>	\underline{W}	L	<u>W%</u>	<u>GF</u>	<u>GA</u>	<u>H</u>	<u>A</u>
Boston	10	2	.833	191	151	5-2	5-0
		_			400		
Long Island	4	8	.333	174	180	2-3	2-5

National Division

<u>Team</u>	<u>W</u>	L	<u>W%</u>	<u>GF</u>	<u>GA</u>	<u>H</u>	<u>A</u>
Baltimore	10	2	.833	227	150	4-1	6-1
Rochester	6	6	.500	173	185	3-4	3-2
New Jersey	2	10	.167	140	206	0-6	2-4

2005 MLL INDIVIDUAL LEADERS

Points	G. Gait (BAL), 64
Goals	G. Gait (BAL), 43
2-Point Goals	M. Frye (BAL), 9
Assists	C. Gill (BOS), 34
Ground Balls	P. Cantabene (BAL), 94
Shots	M. Millon (BAL), 90
Power Play Goals	K. Leveille (BAL), 9
Short Handed Goals	M. Millon (BAL), 2
Game Winning Goals	K. Leveille (BAL), 4
Penalty Minutes	L. Zink (BAL), 14
	R. Curtis (BOS), 14
Goals Allowed Average	C. Garrit (BOS), 12.4
Saves	C. Garrity (BOS), 223

2005 ATTENDANCE								
<u>Team</u>	<u>Total</u>	<u>Avg</u>						
Boston	39,508	5,644						
Baltimore	24,188	4,837						
New Jersey	25,011	4,168						
Long Island	19,355	3,871						
Rochester	27,019	3,859						
Philadelphia	17,959	2,993						
TOTAL	153,040	4,251						

2005 MLL PLAYOFFS

Semi-Finals

AMERICAN: #1 Baltimore vs. #2 Rochester (20-13) NATIONAL: #1 Boston vs. **#2 Long Island** (14-19)

Championship

#1 Baltimore vs. **#2 Long Island** (15-9)

2005 Steinfeld Cup Champions -

Baltimore Bayhawks

2005 MLL AWARD WINNERS

Co-MVPs: Gary Gait (BAL)/Mark Millon (BOS)

Defensive Player of the Year: Nicky Polanco (LI)
Offensive Player of the Year: Casey Powell (ROC)
Sportsman of the Year: Pat McCabe (LI)
Goalkeeper of the Year: Chris Garrity (BOS)

Coach of the Year: Scott Hiller (BOS)

Most Inproved Player of the Year: Andrew Combs (ROC)

Rookie of the Year: Brodie Merrill (BAL)

All-MLL Team

Attack: Gary Gait (BAL), Mark Millon (BOS), Casey Powell (ROC)
Midfield: Chris Fiore (BOS), Mark Frye (BAL), Blake Miller (LI)
Defense: Nicky Polanco (LI), Shawn Nadelen (BAL),

Chris Passavia (BOS)

Goalkeeper: Chris Carrity (BOS)

Face-Off Specialist: Paul Cantabene (BAL)

2005 MLL TEAM STATISTICS									
<u>Team</u>	<u>GB</u>	<u>Shots</u>	Shot%	<u>SOG</u>	<u>FO</u>	FO%			
Baltimore	493	660	.344	438	244-420	.581			
Boston	458	611	.313	397	192-382	.503			
Long Island	443	577	.302	396	168-399	.421			
New Jersey	380	593	.236	346	169-334	.506			
Philadelphia	342	521	.294	335	180-376	.479			
Rochester	414	571	.303	382	196-392	.500			



2004

2004 FINAL MLL STANDINGS

American Division

<u>Team</u>	<u>W</u>	L	<u>W%</u>	<u>GF</u>	<u>GA</u>	Н	<u>A</u>
Boston	7	4	.625	216	228	4-3	3-1
Philadelphia	7	5	.583	203	191	3-3	4-2
Long Island	4	6	.400	105	161	1-3	3-3

National Division

<u>Team</u>	<u>W</u>	L	<u>W%</u>	<u>GF</u>	<u>GA</u>	<u>H</u>	<u>A</u>
Baltimore	7	4	.625	201	185	1-4	6-0
Rochester	7	4	.636	194	155	4-2	3-2
New Jersey	1	10	.091	155	199	0-5	1-5

2004 MLL INDIVIDUAL LEADERS

Points	C. Gill (BOS), 66
Goals	B. Miller (PHI), 46
2-Point Goals	R. Cosley (PHI), 9
Assists	C. Gill (BOS), 40
Ground Balls	P. Cantabene (BAL), 154
Shots	M. Millon (BAL), 91
Power Play Goals	K. Leveille (BAL), 7
	J. Sonke (BAL), 7
Short Handed Goals	B. Miller (PHI), 2
	M. Millon (BAL), 2
Game Winning Goals	J. Sonke (BAL), 3
Penalty Minutes	J. Jalbert (LI), 15:30
Goals Allowed Average	T. Johnson (ROC), 12.6
Saves	C. Cattrano (PHI), 233

2004 ATTENDANCE								
<u>Team</u>	<u>Total</u>	Avg						
Boston	39,766	5,680						
Rochester	31,242	5,207						
Baltimore	25,948	4,324						
Long Island	9,387	2,346						
New Jersey	16,177	3,235						
Philadelphia	13,875	2,312						
TOTAL	136,395	4,011						

2004 MLL PLAYOFFS

Semi-Finals

Baltimore vs. Boston (24-16)

Philadelphia vs. Rochester (18-17 OT)

Championship

Baltimore vs. Philadelphia (11-13)

2004 Steinfeld Cup Champions -

Philadelphia Barrage

2004 MLL AWARD WINNERS

MVP: Connor Gill (BOS)

Defensive Player of the Year: Nicky Polanco (LI) Offensive Player of the Year: Blake Miller (PHI) Sportsman of the Year: Kevin Finneran (PHI) Goalkeeper of the Year: Greg Cattraon (BAL)

Coach of the Year: Sal LoCascio (PHI) Rookie of the Year: Ryan Boyle (PHI)

All-MLL Team

Attack: Connor Gill (BOS), Ryan Powell (ROC), Mark Millon (BAL)

Midfield: Blake Miller (PHI), Gary Gait (BAL), Jay Jalbert (LI)

Defense: Nicky Polanco (LI), John Gagliardi (LI)

John Glatzel (ROC) **Goalkeeper:** Greg Cattrano (PHI)

Face-Off Specialist: Paul Cantabene (BAL)

2004 MLL TEAM STATISTICS									
<u>Team</u>	<u>GB</u>	<u>Shots</u>	Shot%	<u>SOG</u>	<u>FO</u>	FO%			
Baltimore	528	714	.282	465	265-433	.612			
Boston	400	628	.344	459	256-505	.507			
Long Island	508	577	.317		184-417	.441			
New Jersey	347	538	.288	368	163-376	.434			
Philadelphia	394	605	.336	419	211-462	.457			
Rochester	441	601	.323	431	181-387	.468			



2003

2003 FINAL MLL STANDINGS

American Division

<u>Team</u>	W	L	<u>W%</u>	<u>GF</u>	<u>GA</u>	<u>H</u>	<u>A</u>
Long Island	10	3	.769	177	155	3-1	5-2
Boston	7	6	.538	201	190	4-3	3-2
Bridgeport	1	11	.083	188	254	0-6	1-5

National Division

<u>Team</u>	W	L	<u>W%</u>	<u>GF</u>	<u>GA</u>	<u>H</u>	<u>A</u>	ı
Baltimore	8	5	.615	177	166	3-3	4-1	
New Jersey	7	6	.538	197	177	4-2	3-3	
Rochester	5	7	.417	202	201	2-4	3-3	

2003 MLL INDIVIDUAL LEADERS

Points C. Powell (ROC), 70

Goals J. Hubbard (NJ), 50

2-Point Goals M. Regan (BOS), 11

Assists C. Gill (BOS), 40

Power Play Goals A. Doneger (ROC), 8

Goals Allowed Average B. Dougherty (LI), 12.9

2003 ATTENDANCE									
<u>Team</u>	<u>Total</u>	<u>Avg</u>							
Boston	30,674	4,382							
Rochester	23,301	3,836							
Long Island	14,100	3,525							
Bridgeport	18,222	3,037							
Baltimore	14,824	2,471							
New Jersey	12,010	2,402							
TOTAL	112,843	3,319							

2003 MLL PLAYOFFS

Semi-Finals

Baltimore vs. New Jersey (15-13) **Long Island** vs. Boston (20-14)

Championship

Baltimore vs. Long Island (14-15 OT)

2003 Steinfeld Cup Champions -

Long Island Lizards

2003 MLL AWARD WINNERS

MVP: Jay Jalbert (LI)

Defensive Player of the Year: Ryan Curtis (BOS)
Offensive Player of the Year: Mark Millon (BOS)
Goalkeeper of the Year: Brian Dougherty (LI)

Coach of the Year: Ted Georgalis (NJ)
Rookie of the Year: Adam Doneger (ROC)

2003 MLL TEAM STATISTICS									
<u>Team</u>	<u>GB</u>	<u>Shots</u>	Shot%	<u>FO</u>	FO%				
Baltimore	474	512	.326	182-362	.503				
Boston	422	639	.294	192-407	.472				
Long Island	466	525	.330	189-358	.528				
New Jersey	398	644	.295	210-390	.538				
Bridgeport	530	623	.279	225-466	.483				
Rochester	461	307	.321	207-427	.485				



2002

2002 FINAL MLL STANDINGS

American Division

<u>Team</u>	W	L	<u>W%</u>	<u>GF</u>	<u>GA</u>	<u>H</u>	A
Long Island	10	6	.625	265	228	5-2	4-4
Boston	7	8	.467	228	241	5-2	6-2
Bridgeport	3	11	.214	181	235	2-5	0-4

National Division

<u>Team</u>	<u>W</u>	L	<u>W%</u>	<u>GF</u>	<u>GA</u>	<u>H</u>	<u>A</u>
Baltimore	12	4	.750	246	194	5-1	7-1
New Jersey	7	8	.467	213	238	3-4	2-6
Rochester	6	8	.429	173	180	3-4	3-5

2002 MLL INDIVIDUAL LEADERS

Points	C. Powell (LI), 68
Goals	J. Hubbard (NJ), 54
2-Point Goals	R. Colsey (BRI), 7
	M. Regan (BOS), 7
Assists	C. Powell (LI), 30
Power Play Goals	M. Millon (BAL), 9
Goals Allowed Average	B. Dougherty (ROC), 12

2002 MLL PLAYOFFS

Semi-Finals

Baltimore vs. Boston (15-10)

Long Island vs. New Jersey (19-11)

Championship

Baltimore vs. Long Island (21-13)

2002 Steinfeld Cup Champions -

Baltimore Bayhawks

2002 MLL AWARD WINNERS

MVP: Greg Cattrano (BAL)

Defensive Player of the Year: Christian Cook (NJ)
Offensive Player of the Year: Mark Millon (BAL)
Goalkeeper of the Year: Greg Cattrano (BAL)

Coach of the Year: Scott Hiller (BOS)
Rookie of the Year: Conor Gill (BOS)

2002 MLL TEAM STATISTICS										
<u>Team</u>	<u>GB</u>	<u>Shots</u>	Shot%	<u>FO</u>	FO%					
Baltimore	515	592	.348	210-419	.501					
Boston	472	688	.281	213-448	.475					
Long Island	527	655	.341	205-440	.466					
New Jersey	615	705	.272	227-444	.511					
Bridgeport	500	618	.277	222-444	.500					
Rochester	504	615	.276	215-389	.553					



2001

2001 FINAL MLL STANDINGS

American Division

<u>Team</u>	<u>W</u>	L	<u>W%</u>	<u>GF</u>	<u>GA</u>	<u>H</u>	<u>A</u>
Long Island	12	4	.750	219	219	5-2	5-2
Boston	3	12	.200	194	233	2-5	1-6
Bridgeport	3	11	.214	190	216	2-5	1-6

National Division

<u>Team</u>	<u>W</u>	L	<u>W%</u>	<u>GF</u>	<u>GA</u>	<u>H</u>	Α
Baltimore	11	5	.688	218	198	6-1	4-3
Rochester	8	7	.533	197	172	4-3	4-3
New Jersey	8	6	.571	197	199	4-3	4-3

2001 MLL INDIVIDUAL LEADERS

Points R. Powell (ROC), 63
Goals J. Hubbard (NJ), 44
2-Point Goals D. Evans (BOS), 6
Assists J. Hess (NJ), 39
Power Play Goals R. Cosley (Bri), 7

Goals Allowed Average B. Dougherty (ROC), 11.7

2001 ATTENDANCE					
<u>Team</u>	<u>Total</u>	Avg			
Rochester	40,539	5,791			
Baltimore	29,093	4,153			
Boston	27,342	3,906			
Long Island	26,756	3,822			
Bridgeport	20,259	2,866			

18,983

2,712

162,772 3,876

New Jersey

TOTAL

2001 MLL PLAYOFFS

Semi-Finals

Baltimore vs. Boston (12-11)

Long Island vs. Rochester (13-11)

Championship

Baltimore vs. Long Island (11-15)

2001 Steinfeld Cup Champions -

Long Island Lizards

2001 MLL AWARD WINNERS

MVP: Ryan Powell (ROC)

Defensive Player of the Year: Rob Doerr (BAL)
Offensive Player of the Year: Greg Cattrano (BAL)
Coach of the Year: John DeTomasso (LI)
Rookie of the Year: Keith Cromwell (Bri)

2001 MLL TEAM STATISTICS						
<u>GB</u>	<u>Shots</u>	Shot%	<u>FO</u>	FO%		
414	592	.323	209-384	.544		
457	565	.308	201-415	.484		
470	626	.340	182-419	.434		
469	577	.329	211-417	.506		
399	578	.318	198-417	.474		
497	567	.333	218-388	.562		
	GB 414 457 470 469 399	GB Shots 414 592 457 565 470 626 469 577 399 578	GB Shots Shot% 414 592 .323 457 565 .308 470 626 .340 469 577 .329 399 578 .318	GB Shots Shot% FO 414 592 .323 209-384 457 565 .308 201-415 470 626 .340 182-419 469 577 .329 211-417 399 578 .318 198-417		



MLL SINGLE-SEASON INDIVIDUAL RECORDS - THROUGH 2013 SEASON

	GOALS						
<u>G</u>	<u>Player</u>	<u>Team</u>	<u>Season</u>				
54	Jesse Hubbard	NJ	2002				
50	Jesse Hubbard	NJ	2003				
47	John Grant, Jr.	ROC	2008				
46	Blake Miller	PHI	2004				
45	Mark Millon	BAL	2003				
45	Matt Poskay	BOS	2010				
44	Jesse Hubbard	NJ	2001				
44	Mark Millon	BAL	2002				
44	John Grant, Jr.	ROC	2007				
44	Merrick Thomson	TOR	2009				

	2-POINT GOALS					
2PG	<u>Player</u>	<u>Team</u>	<u>Season</u>			
15	Kyle Dixon	CHE	2012			
11	Mike Regan	BOS	2003			
11	Mark Frye	BAL	2005			
11	Kyle Dixon	CHES	2010			
10	Kyle Dixon	WAS	2009			
9	Kyle Hartzell	OH	2012			
8	Matt Striebel	ROC	2013			
8	Matt Striebel	ROC	2012			
8	Jeff Sonke	DEN	2006			
8	Paul Rabil	BOS	2009			

	ASSISTS BY A	ROOKII	Ξ
Α	<u>Player</u>	<u>Team</u>	<u>Season</u>
28	Ryan Boyle	PHI	2004
18	Mike Leveille	CHI	2008
17	Rob Pannell	NY	2013
17	Steele Stanwick	OH	2012
16	Conor Gill	BOS	2002
15	Matt Gibson	LI	2012
15	Sean Morris	CHI	2006
14	Joe Yevoli	SF	2006
14	Drew Westervelt	DEN	2007
14	Matt Danowski	NJ	2008
13	Ned Crotty	CHI	2010

	GOALS BY A ROOKIE					
<u>G</u>	<u>Player</u>	<u>Team</u>	<u>Season</u>			
30	Kevin Huntley	LA	2008			
28	Logan Schuss	OH	2013			
26	Adam Doneger	ROC	2003			
25	Rob Pannell	NY	2013			
25	Matt Poskay	BOS	2006			
24	Eric Law	DEN	2013			
24	Paul Rabil	BOS	2008			
23	Matt Ward	BAL	2006			
23	Steven Brooks	CHI	2008			
22	Brendan Mundorf	DEN	2006			

2	2-POINT GOALS BY A ROOKIE						
2PG	<u>Player</u>	<u>Team</u>	<u>Season</u>				
4	Grant Catalino	ROC	2011				
3	Garrett Thul	HAM	2013				
3	Scott Doyle	BOS	2001				
3	Mike Springer	BRI	2003				
3	Steven Brooks	CHI	2008				
3	Paul Rabil	BOS	2008				
2	Marcus Holman	ОН	2013				
2	Don Little	BOS	2002				
2	Adam Doneger	ROC	2003				
2	Matt Ward	BAL	2006				
2	Jake Byrne	SF	2007				
2	Max Seibald	DEN	2009				

ASSISTS					
Α	<u>Player</u>	<u>Team</u>	<u>Season</u>		
47	Spencer Ford	LA	2007		
40	Conor Gill	BOS	2003		
40	Conor Gill	BOS	2004		
39	Ryan Boyle	BOS	2012		
39	Jon Hess	NJ	2001		
38	Paul Rabil	BOS	2012		
34	Conor Gill	BOS	2005		
33	Conor Gill	BOS	2006		
32	Jon Hess	NJ	2003		
32	Casey Powell	ROC	2003		

	GOALS BY A MIDFIELDER						
G	<u>Player</u>	<u>Team</u>	<u>Season</u>				
46	Blake Miller	PHI	2004				
38	Kevin Crowley	HAM	2013				
34	Matt Poskay	BOS	2008				
33	Paul Rabil	BOS	2009				
32	Paul Rabil	BOS	2013				
32	Jay Jalbert	LI	2003				
32	Jay Jalbert	LI	2002				
32	Gary Gait	BAL	2004				
32	Joe Walters	ROC	2008				
31	Drew Snider	DEN	2013				
31	Mike Law	DEN	2006				
31	Matt Striebel	PHI	2008				

	GOALS BY AN ATTACKMAN					
<u>G</u>	<u>Player</u>	<u>Team</u>	<u>Season</u>			
54	Jesse Hubbard	NJ	2002			
50	Jesse Hubbard	NJ	2003			
47	John Grant, Jr.	ROC	2008			
45	Mark Millon	BAL	2003			
45	Matt Poskay	BOS	2010			
44	Jesse Hubbard	NJ	2001			
44	Mark Millon	BAL	2002			
44	John Grant, Jr.	ROC	2007			
44	Merrick Thomson	TOR	2009			
42	Chris Bocklet	DEN	2013			
42	Gary Gait	BAL	2005			
42	Merrick Thomson	NJ	2008			



MLL SINGLE-SEASON INDIVIDUAL RECORDS (continued)

Ì	POINTS						
ĺ	Pts.	<u>Player</u>	<u>Team</u>	<u>Season</u>			
ĺ	72	Paul Rabil	BOS	2012			
ĺ	71	John Grant, Jr.	ROC	2007			
ĺ	70	Casey Powell	ROC	2003			
ĺ	68	Casey Powell	ROC	2002			
ı	68	Mark Millon	BAL	2003			
ĺ	67	Jesse Hubbard	NJ	2002			
ı	67	Conor Gill	BOS	2004			
ĺ	64	Jesse Hubbard	NJ	2003			
ı	64	John Grant, Jr.	ROC	2008			
ĺ	63	Ryan Powell	ROC	2001			
ĺ	63	Mark Millon	BAL	2002			
İ	63	Conor Gill	BOS	2003			
İ	63	Gary Gait	BAL	2005			

			_	
	GROUND BALLS			
<u>GB</u>	<u>Player</u>	<u>Team</u>	Season	
156	Paul Cantabene	BAL	2004	
124	Greg Gurenlian	LI	2012	
113	Chris Eck	BOS	2013	
109	Greg Gurenlian	NY	2013	
109	Chris Eck	BOS	2012	
105	Jay Jalbert	LI	2003	
104	Tim Fallon	CHE	2013	
101	Andy Corno	NJ	2006	
101	Brodie Merrill	ROC	2007	
100	Peter Vlahakis	LI	2008	

FO WIN % (min. 100 attempts)			
FO%	<u>Player</u>	<u>Team</u>	<u>Season</u>
0.641	Greg Gurenlian	NY	2013
0.633	Paul Cantabene	BAL	2004
0.63	Alex Smith	ROC	2008
0.602	Greg Gurenlian	LI	2012
0.602	Peter Vlahakis	LI	2006
0.599	Chris Eck	BOS	2013
0.596	Peter Vlahakis	LI	2007
0.595	Chris Eck	BOS	2011
0.59	Alex Smith	WAS	2009
0.59	Alex Smith	CHES	2010

	POINTS BY A ROOKIE		
Pts.	<u>Player</u>	<u>Team</u>	<u>Season</u>
45	Ryan Boyle	PHI	2004
42	Rob Pannell	NY	2013
36	Conor Gill	BOS	2002
36	Matt Danowski	NJ	2008
36	Mike Leveille	CHI	2008
35	Logan Schuss	OH	2013
35	Joe Yevoli	SF	2006
35	Steven Brooks	CHI	2008
35	Kevin Huntley	LA	2008
34	Eric Law	DEN	2013
34	Drew Westervelt	DEN	2007
34	Paul Rabil	BOS	2008

	GOALKEEPER SAVE %		
SV%	<u>Player</u>	<u>Team</u>	Season
0.64	Tillman Johnson	ROC	2004
0.627	Brian Dougherty	PHI	2006
0.615	Jordan Burke	BOS	2011
0.613	Greg Cattrano	BAL	2002
0.613	Tillman Johnson	LA	2006
0.599	Mike Levin	ROC	2006
0.599	Rob Scherr	NJ	2008
0.597	Jesse Schwartzman	DEN	2013
0.596	Chris Garrity	BOS	2005
0.595	Kip Turner	BOS	2010
108	New Jersey	DEN	2006

FACE-OFF WINS			
<u>FOW</u>	<u>Player</u>	<u>Team</u>	<u>Season</u>
249	Alex Smith	ROC	2008
244	Peter Vlahakis	LI	2008
238	Paul Cantabene	BAL	2004
233	Chris Eck	BOS	2013
232	Greg Gurenlian	NY	2013
230	Greg Gurenlian	LI	2012
223	Chris Eck	BOS	2012
219	Matt Dolente	HAM	2012
217	Alex Smith	WAS	2009
215	Chris Cercy	ROC	2001

	SHOTS		
<u>s</u>	<u>Player</u>	<u>Team</u>	<u>Season</u>
184	Jesse Hubbard	NJ	2002
157	Jesse Hubbard	NJ	2003
143	Mark Millon	BAL	2004
142	Paul Rabil	BOS	2013
138	Mark Millon	BOS	2005
137	Paul Rabil	BOS	2012
131	Mark Millon	BAL	2003
130	Jay Jalbert	NJ	2002
128	Mark Millon	BAL	2006
127	John Grant, Jr.	ROC	2007
127	Paul Rabil	BOS	2011

	GOALKEEPER SAVES			
<u>sv</u>	<u>Player</u>	<u>Team</u>	Season	
267	Brian Dougherty	LI	2004	
263	Greg Cattrano	BAL	2002	
234	Greg Cattrano	BAL	2001	
232	Greg Cattrano	PHI	2004	
228	Tillman Johnson	LA	2006	
217	Chris Garrity	BOS	2005	
216	Brian Dougherty	ROC	2001	
212	Brian Dougherty	PHI	2006	
209	Drew Adams	NY	2013	
207	Chris Garrity	WASH	2007	

GOALKEEPER GAA			
<u>GAA</u>	<u>Player</u>	<u>Team</u>	<u>Season</u>
9.67	Jesse Schwartzman	DEN	2013
9.87	Jesse Schwartzman	DEN	2011
10.35	Kip Turner	CHE	2013
10.51	Kip Turner	CHE	2012
10.6	Jordan Burke	BOS	2011
11.03	Jesse Schwartzman	DEN	2012
11.12	Mickey Jarboe	LA	2007
11.26	Jordan Burke	BOS	2012
11.28	Jesse Schwartzman	DEN	2009
11.34	Greg Cattrano	LI	2006



MLL SINGLE-SEASON TEAM RECORDS - THROUGH 2013 SEASON

GOALS			
<u>Goals</u>	<u>Team</u>	<u>Season</u>	
227	Baltimore	2005	
227	Long Island	2002	
226	Denver	2013	
216	Denver	2012	
215	Boston	2004	
213	Long Island	2001	
208	Rochester	2007	
207	Boston	2012	
206	Rochester	2004	
206	Baltimore	2002	

2-P	2-POINT GOALS AGAINST				
2PGA	<u>Team</u>	<u>Season</u>			
2	Chesapeake	2011			
2	Boston	2007			
2	Boston	2001			
3	Denver	2013			
3	Philadelphia	2006			
3	New Jersey	2008			
3	Washington	2008			
4	New Jersey	2001			
4	Baltimore	2002			
5	Los Angeles	2007			
5	Philadelphia	2007			
5	Washington	2007			

PC	WER PLAY PERCE	NTAGE
PP%	<u>Team</u>	<u>Season</u>
0.54	New Jersey	2003
0.531	Rochester	2007
0.525	Baltimore	2003
0.469	Hamilton	2013
0.463	Baltimore	2004
0.452	Rochester	2008
0.45	Boston	2005
0.429	Long Island	2003
0.428	Denver	2013
0.421	Rochester	2003
0.418	Baltimore	2005

	GOALS AGAINST			
<u>Goals</u>	<u>Team</u>	<u>Season</u>		
123	Denver	2011		
127	Boston	2010		
133	Boston	2011		
133	Long Island	2010		
136	Denver	2013		
136	Philadelphia	2006		
138	Los Angeles	2007		
138	Denver	2009		
139	Long Island	2006		
139	Philadelphia	2007		
139	Long Island	2010		

	ASSISTS	
<u>Assists</u>	<u>Team</u>	<u>Season</u>
130	Rochester	2008
129	Baltimore	2005
129	Rochester	2007
120	Boston	2012
117	Denver	2013
116	Denver	2012
113	Philadelphia	2004
112	Los Angeles	2007
110	Toronto	2009
110	Hamilton	2012
108	New Jersey	2006

PENALTY KILLING PERCENTAGE		
<u>PK%</u>	<u>Team</u>	<u>Season</u>
0.833	Denver	2009
0.811	Philadelphia	2006
0.797	Rochester	2008
0.789	New Jersey	2003
0.786	Chicago	2010
0.778	Denver	2007
0.776	Los Angeles	2007
0.774	Long Island	2007
0.769	Long Island	2006
0.766	Denver	2013

	2-POINT	GOALS
2PG	<u>Team</u>	<u>Season</u>
28	Chesapeake	2012
25	Boston	2002
22	Denver	2006
20	Baltimore	2005
18	Baltimore	2004
18	Chesapeake	2010
16	Boston	2004
15	Charlotte	2013
15	Bridgeport	2003
15	Boston	2010
15	Ohio	2012

	POWER PLAY G	OALS
<u>PPG</u>	<u>Team</u>	<u>Season</u>
34	Rochester	2007
32	Rochester	2003
30	Boston	2004
27	Rochester	2003
27	Boston	2005
25	Bridgeport	2001
25	Baltimore	2004
24	Denver	2013
24	Philadelphia	2008
23	Hamilton	2013
23	Long Island	2002
23	Baltimore	2005



MLL CAREER INDIVIDUAL RECORDS - THROUGH 2013 SEASON

	GAMES PLAYED		
1	Matt Striebel	150	
2	Tim Goettelmann	133	
3	Brian Spallina	132	
4	Nicky Polanco	124	
5	Nate Watkins	122	
	Kyle Sweeney	122	
7	Lee Zink	114	
8	Brian Langtry	114	
9	Brian Dougherty	105	
10	Brodie Merrill	104	
	Keith Cromwell	104	

	ASSISTS	
1	Ryan Boyle	254
2	Conor Gill	211
3	Casey Powell	193
4	Ryan Powell	180
5	John Grant Jr.	131
6	Keith Cromwell	127
7	Joe Walters	123
8	Brendan Mundorf	118
9	Mark Millon	116
10	Matt Striebel	111

	GROUND BALLS	5
1	Brodie Merrill	715
2	Paul Cantabene	538
3	Greg Gurenlian	448
4	Doug Shanahan	129
5	Nicky Polanco	420
6	Chris Eck	408
7	Kyle Sweeney	398
8	Ryan McClay	371
	Anthony Kelly	371
10	Jay Jalbert	353

	PENALTY MIN	IUTES
1	Brian Spallina	151
2	Nicky Polanco	88
3	Eric Martin	81
4	Jack Reid	76.5
5	Ryan Curtis	63.5
6	Chris Schiller	63
7	Jay Jalbert	61.5
8	Lee Zink	61
9	Chris Passavia	59.5
10	Geoff Snider	50.5

	GOALS	
1	Tim Goettelmann	270
2	Kevin Leveille	262
3	John Grant, Jr.	253
4	Jesse Hubbard	247
5	Mark Millon	240
6	Scott Urick	238
7	Matt Poskay	235
8	Brendan Mundorf	229
9	Matt Striebel	215
10	Casey Powell	208

	POINTS	
1	Ryan Boyle	422
2	Casey Powell	405
3	John Grant Jr.	403
4	Tim Goettelmann	371
5	Conor Gill	366
6	Mark Millon	360
	Jesse Hubbard	360
8	Matt Striebel	352
9	Brendan Mundorf	348
10	Brendan Mundorf	347

CE CEE ATTEN	
ACE-OFF ATTEN	/IPTS
nthony Kelly	2443
hris Cercy	1876
aul Cantabene	1861
eter Vlahakis	1861
reg Gurenlian	1835
lex Smith	1767
hris Eck	1760
oug Shanahan	1620
Seoff Snider	1612
avid Jenkins	1547
	nthony Kelly chris Cercy aul Cantabene eter Vlahakis Greg Gurenlian lex Smith chris Eck loug Shanahan deoff Snider

	FACE-OFF WINS	5
1	Anthony Kelly	1240
2	Peter Vlahakis	1053
3	Alex Smith	1034
4	Greg Gurenlian	1029
5	Paul Cantabene	1015
6	Chris Eck	1009
7	Chris Cercy	981
8	Geoff Snider	825
9	Doug Shanahan	820
10	David Jenkins	767

	2-POINT GOA	LS
1	Kyle Dixon	51
2	Roy Colsey	33
3	Paul Rabil	30
4	Matt Danowski	26
5	Mike Regan	25
6	Jeff Sonke	24
7	Matt Striebel	22
8	Mark Frye	21
9	John Grant Jr.	19
10	David Evans	17

	GAME-WINNING	GOALS
1	Tim Goettelmann	14
2	Kevin Leveille	13
3	John Grant, Jr.	12
	Roy Colsey	12
5	Mark Millon	11
6	Matt Poskay	10
	Brendan Mundorf	10
	Drew Westervelt	10
9	Jeff Sonke	9
10	Ryan Boyle	8
	Tom Marecheck	8
	Casey Powell	8



MLL CAREER GOALKEEPER RECORDS - THROUGH 2013 SEASON

	GAMES PLAYE	:D
1	Brian Dougherty	105
2	Chris Garrity	82
3	Jesse Scheartzman	80
4	Greg Cattrano	74
5	Kip Turner	61
6	Mike Gabel	60
7	Trevor Tierney	58
8	Brett Queener	57
9	Mike Levin	54
10	Drew Adams	53

G	iAA (min.1000 mir	nutes
	played)	
1	Jesse Schwartzman	11.28
2	Kip Turner	11.8
3	Drew Adams	11.89
4	Mickey Jarboe	11.93
5	Jordan Burke	12.14
6	John Galloway	12.56
7	Brett Queener	12.57
8	Brian Gougherty	12.84
9	Adam Ghitelman	12.95
10	Greg Cattrano	13.35

FEWEST GOALS AGAINST		
(mi	n. 1000 minutes	played)
1	Mickey Jarboe	264
	Scott Rodgers	264
3	Brian Phipps	277
4	Jim Mulé	290
5	Kevin O'Brien	293
6	Jake Coon	301
7	Nick Murtha	310
8	Adam Ghitelman	317
9	Brian Carcaterra	351
10	Steven Koudelka	352

	MINUTES PLAY	ED
1	Brian Dougherty	5945
2	Chris Garrity	4688
3	Greg Cattrano	4386
4	Jesse Schwartzman	4352
5	Kip Turner	3172
6	Trevor Tierney	3140
7	Drew Adams	3084
8	Mike Gabel	3005
9	Mike Levin	2594
10	Rob Scherr	2458
10	Rob Scherr	2458

	MOST 2-PTG ALLC	WED
1	Brian Dougherty	53
2	Chris Garrity	46
3	Greg Cattrano	45
4	Trevor Tierney	42
5	Jesse Schwartzman	42
6	Drew Adams	36
7	Jordan Burke	35
	Kip Turner	33
9	Mike Gabel	32
10	Brett Queener	31

	GOALKEEPER L	OSSES
1	Brian Dougherty	42
2	Mike Gabel	37
3	Chris Garrity	33
4	Greg Cattrano	32
5	Drew Adams	28
6	Brett Queener	23
7	Rob Scherr	20
	John Galloway	20
9	Trevor Tierney	19
	Kip Turner	19

	SAVES	
1	Brian Dougherty	1749
2	Chris Garrity	1376
3	Greg Cattrano	1325
4	Jesse Schwartzman	1020
5	Trevor Tierney	859
6	Mike Gabel	858
7	Kip Turner	777
8	Rob Scherr	715
9	Drew Adams	713
10	Mike Levin	703

МО	ST GOALKEEPE	R WINS
1	Brian Dougherty	60
2	Jesse Scwartzman	58
3	Chris Garrity	44
4	Greg Cattrano	42
5	Trevor Tierney	33
	Kip Turner	33
7	Mike Levin	26
8	Drew Adams	24
9	Brett Queener	23
10	Jordan Burke	21

	SAVE PERCENTA	AGE
(m	in. 1000 minutes	played)
1	Tillman Johnson	0.59
2	Brian Dougherty	0.579
3	Greg Cattrano	0.576
4	Brett Queener	0.573
5	Jordan Burke	0.571
6	Mickey Jarboe	0.562
	Rob Scherr	0.562
8	Jesse Schwartzman	0.555
	Kip Turner	0.555
10	Chris Garrity	0.55



MLL SINGLE GAME RECORDS - THROUGH 2013 SEASON

REGULAR SEA	SON	N INDIVIDUAL RECORDS
Goals in a Game	9	Tim Goettelmann (LI), 8/10/03
	9	Mark Millon (BOS), 7/31/05
	9	Kevin Leveille (BOS), 7/31/05
	9	Ryan Powell (SF), 6/10/06
Points in a Game	14	Mark Millon (BOS), 7/31/05
	14	John Grant, Jr. (ROC), 6/16/07
Assists in a Game	8	Casey Powell (ROC), 7/19/03
Two-Point Goals in Game	3	Kyle Dixon (CHE), 05/05/12
I Wo-i oiiit Goals ili Gaille	3	Matt Danowski (LI), 7/10/10
	3	· ·
		Kyle Dixon (WASH), 6/27/09
	3	Tim Booth (SF), 6/24/06
	3	Roy Colsey (BRI), 8/14/03
	3	Mike Regan (BOS), 7/19/03
	3	Scott Doyle (BOS), 7/27/02
Ground Balls in a Game	23	Paul Cantabene (BAL), 8/14/04
Penalty Minutes in a Game	9	Geoff Snider (TOR), 6/4/09
Power-Play Goals in a Game	4	Jeff Sonke (BAL), 5/27/04
Power-Play Assists in a Game	4	Casey Powell (ROC), 7/19/03
	4	David Curry (NJ), 6/5/04
	4	Mark Millon (BOS), 7/31/05
Short Handed Goals in a Game	2	Scott Urick (NJ), 6/14/03
	2	Mark Millon (BAL), 5/27/04
	2	Stephen Keogh (HAM), 6/16/12
	2	Kevin Buchanan (BOS), 5/19/12
Short Handed Assists in a Game	1	55 times
Shots in a Game	19	Jesse Hubbard (NJ), 8/10/02
Face-offs Won in a Game	35	· ·
Goalkeeper Saves in a Game	33	Brian Dougherty (LI), 7/10/04
	33	Kevin O'Brien (BOS), 7/17/04
POST-SEASO		Kevin O'Brien (BOS), 7/17/04 NDIVIDUAL RECORDS
POST-SEASO		\
	וו אכ	NDIVIDUAL RECORDS
Goals in a Game	ON II	Paul Gait (LI), 9/3/01 Roy Colsey (PHI), 8/27/06
Goals in a Game Points in a Game Assists in a Game	7	Paul Gait (LI), 9/3/01 Roy Colsey (PHI), 8/27/06 Roy Colsey (PHI), 8/27/06
Goals in a Game Points in a Game Assists in a Game Two-Point Goals in Game	7 10 6 2	Paul Gait (LI), 9/3/01 Roy Colsey (PHI), 8/27/06 Roy Colsey (PHI), 8/27/06 Three Times (MR: Roy Colsey vs. Denver, 8/27/06)
Goals in a Game Points in a Game Assists in a Game Two-Point Goals in Game Ground Balls in a Game	7 10 6 2 16	Paul Gait (LI), 9/3/01 Roy Colsey (PHI), 8/27/06 Roy Colsey (PHI), 8/27/06 Three Times (MR: Roy Colsey vs. Denver, 8/27/06) Paul Cantabene (BAL), 8/22/03
Goals in a Game Points in a Game Assists in a Game Two-Point Goals in Game	7 10 6 2 16 4	Paul Gait (LI), 9/3/01 Roy Colsey (PHI), 8/27/06 Roy Colsey (PHI), 8/27/06 Three Times (MR: Roy Colsey vs. Denver, 8/27/06) Paul Cantabene (BAL), 8/22/03 Ryan Curtis (BOS), 8/22/04
Goals in a Game Points in a Game Assists in a Game Two-Point Goals in Game Ground Balls in a Game Penalty Minutes in a Game	7 10 6 2 16 4 4	Paul Gait (LI), 9/3/01 Roy Colsey (PHI), 8/27/06 Roy Colsey (PHI), 8/27/06 Three Times (MR: Roy Colsey vs. Denver, 8/27/06) Paul Cantabene (BAL), 8/22/03 Ryan Curtis (BOS), 8/22/04 Chris Rotelli (BOS), 8/19/05
Goals in a Game Points in a Game Assists in a Game Two-Point Goals in Game Ground Balls in a Game Penalty Minutes in a Game Power-Play Goals in a Game	7 10 6 2 16 4 4 3	Paul Gait (LI), 9/3/01 Roy Colsey (PHI), 8/27/06 Roy Colsey (PHI), 8/27/06 Three Times (MR: Roy Colsey vs. Denver, 8/27/06) Paul Cantabene (BAL), 8/22/03 Ryan Curtis (BOS), 8/22/04 Chris Rotelli (BOS), 8/19/05 Terry Riordan (LI), 8/25/07
Goals in a Game Points in a Game Assists in a Game Two-Point Goals in Game Ground Balls in a Game Penalty Minutes in a Game	7 10 6 2 16 4 4 3	Paul Gait (LI), 9/3/01 Roy Colsey (PHI), 8/27/06 Roy Colsey (PHI), 8/27/06 Three Times (MR: Roy Colsey vs. Denver, 8/27/06) Paul Cantabene (BAL), 8/22/03 Ryan Curtis (BOS), 8/22/04 Chris Rotelli (BOS), 8/19/05 Terry Riordan (LI), 8/25/07 Gary Gait (BAL), 9/1/02
Goals in a Game Points in a Game Assists in a Game Two-Point Goals in Game Ground Balls in a Game Penalty Minutes in a Game Power-Play Goals in a Game Power-Play Assists in a Game	7 10 6 2 16 4 4 3 2 2	Paul Gait (LI), 9/3/01 Roy Colsey (PHI), 8/27/06 Roy Colsey (PHI), 8/27/06 Three Times (MR: Roy Colsey vs. Denver, 8/27/06) Paul Cantabene (BAL), 8/22/03 Ryan Curtis (BOS), 8/22/04 Chris Rotelli (BOS), 8/19/05 Terry Riordan (LI), 8/25/07 Gary Gait (BAL), 9/1/02 Casey Powell (LI), 9/1/02
Goals in a Game Points in a Game Assists in a Game Two-Point Goals in Game Ground Balls in a Game Penalty Minutes in a Game Power-Play Goals in a Game	7 10 6 2 16 4 4 3	Paul Gait (LI), 9/3/01 Roy Colsey (PHI), 8/27/06 Roy Colsey (PHI), 8/27/06 Three Times (MR: Roy Colsey vs. Denver, 8/27/06) Paul Cantabene (BAL), 8/22/03 Ryan Curtis (BOS), 8/22/04 Chris Rotelli (BOS), 8/19/05 Terry Riordan (LI), 8/25/07 Gary Gait (BAL), 9/1/02 Casey Powell (LI), 9/1/02 Eight Times
Goals in a Game Points in a Game Assists in a Game Two-Point Goals in Game Ground Balls in a Game Penalty Minutes in a Game Power-Play Goals in a Game Power-Play Assists in a Game Short Handed Goals in a Game	7 10 6 2 16 4 4 3 2 2	Paul Gait (LI), 9/3/01 Roy Colsey (PHI), 8/27/06 Roy Colsey (PHI), 8/27/06 Three Times (MR: Roy Colsey vs. Denver, 8/27/06) Paul Cantabene (BAL), 8/22/03 Ryan Curtis (BOS), 8/22/04 Chris Rotelli (BOS), 8/19/05 Terry Riordan (LI), 8/25/07 Gary Gait (BAL), 9/1/02 Casey Powell (LI), 9/1/02 Eight Times (MR: 3 SHG in ROC-PHI game on 8/23/08)
Goals in a Game Points in a Game Assists in a Game Two-Point Goals in Game Ground Balls in a Game Penalty Minutes in a Game Power-Play Goals in a Game Power-Play Assists in a Game Short Handed Goals in a Game	7 10 6 2 16 4 4 3 2 2 1	Paul Gait (LI), 9/3/01 Roy Colsey (PHI), 8/27/06 Roy Colsey (PHI), 8/27/06 Three Times (MR: Roy Colsey vs. Denver, 8/27/06) Paul Cantabene (BAL), 8/22/03 Ryan Curtis (BOS), 8/22/04 Chris Rotelli (BOS), 8/19/05 Terry Riordan (LI), 8/25/07 Gary Gait (BAL), 9/1/02 Casey Powell (LI), 9/1/02 Eight Times (MR: 3 SHG in ROC-PHI game on 8/23/08) Six Times
Goals in a Game Points in a Game Assists in a Game Two-Point Goals in Game Ground Balls in a Game Penalty Minutes in a Game Power-Play Goals in a Game Power-Play Assists in a Game Short Handed Goals in a Game	7 10 6 2 16 4 4 3 2 2 1	Paul Gait (LI), 9/3/01 Roy Colsey (PHI), 8/27/06 Roy Colsey (PHI), 8/27/06 Three Times (MR: Roy Colsey vs. Denver, 8/27/06) Paul Cantabene (BAL), 8/22/03 Ryan Curtis (BOS), 8/22/04 Chris Rotelli (BOS), 8/19/05 Terry Riordan (LI), 8/25/07 Gary Gait (BAL), 9/1/02 Casey Powell (LI), 9/1/02 Eight Times (MR: 3 SHG in ROC-PHI game on 8/23/08) Six Times Roy Colsey (PHI), 8/22/04
Goals in a Game Points in a Game Assists in a Game Two-Point Goals in Game Ground Balls in a Game Penalty Minutes in a Game Power-Play Goals in a Game Power-Play Assists in a Game Short Handed Goals in a Game	7 10 6 2 16 4 4 3 2 2 1	Paul Gait (LI), 9/3/01 Roy Colsey (PHI), 8/27/06 Roy Colsey (PHI), 8/27/06 Three Times (MR: Roy Colsey vs. Denver, 8/27/06) Paul Cantabene (BAL), 8/22/03 Ryan Curtis (BOS), 8/22/04 Chris Rotelli (BOS), 8/19/05 Terry Riordan (LI), 8/25/07 Gary Gait (BAL), 9/1/02 Casey Powell (LI), 9/1/02 Eight Times (MR: 3 SHG in ROC-PHI game on 8/23/08) Six Times

Goalkeeper Saves in a Game 28 Brian Dougherty (LI), 8/24/03

		SON INDIVIDUAL RECORDS
Goals in a Game	28	PHI, 7/22/04 at BOS (29-20)
	28	BAL, 6/12/05 vs. PHI (31-9)
Points in a Game	31	BAL, 6/12/05 vs. PHI (31-9)
Assists in a Game	20	ROC, 7/26/08 vs. BOS
Two-Point Goals	5	BOS, 7/27/02 vs. BRI
	5	BAL, 5/22/04 vs. ROC
	5	WAS, 6/27/09 vs. CHI
Points in a Quarter	12	PHI, 7/22/04 at BOS (2nd Quarter)
	12	ROC, 7/27/07 vs. CHI (3rd Quarter)
Points in a Half	20	PHI, 7/22/04 at BOS (1st Half)
Goals in a Quarter	12	PHI, 7/22/04 at BOS (1st Half)
	12	ROC, 7/27/07 vs. CHI (3rd Quarter)
Goals in a Half	19	PHI, 7/22/04 at BOS (1st Half)
Largest Margin of Victory	22	BAL, 6/12/05 vs. PHI (31-9)
Ground Balls in a Game	70	BRI, 6/6/03 vs. BOS
Penalty Minutes	19	PHI, 7/28/05 vs. LLI
Power-Play Goals	7	BOS, 6/26/10 vs. LI
Power-Play Assists	7	BOS, 6/26/10 vs. LI
Short-Handed Goals	3	NJ, 6/14/03 vs. BRI
Short-Handed Assists	2	NJ, 6/14/03 vs. BRI
	2	ROC, 7/1/01 vs. BOS
	2	DEN, 8/9/08 at BOS
		SON TEAM RECORDS
Goals in a Game		
Goals in a Game	22	Boston, 8/20/04 vs. Baltimore
	22	Denver, 8/25/06 vs. San Francisco
Points in a Game	22 24	Denver, 8/25/06 vs. San Francisco Boston, 8/20/04 vs. Baltimore (24-16)
	22 24 13	Denver, 8/25/06 vs. San Francisco Boston, 8/20/04 vs. Baltimore (24-16) Baltimore, 9/1/02 vs. Long Island
Points in a Game Assists in a Game	22 24 13 13	Denver, 8/25/06 vs. San Francisco Boston, 8/20/04 vs. Baltimore (24-16) Baltimore, 9/1/02 vs. Long Island Philadelphia, 8/27/06 vs. Denver
Points in a Game	22 24 13 13 3	Denver, 8/25/06 vs. San Francisco Boston, 8/20/04 vs. Baltimore (24-16) Baltimore, 9/1/02 vs. Long Island Philadelphia, 8/27/06 vs. Denver Philadelphia, 8/27/06 vs. Denver
Points in a Game Assists in a Game Two-Point Goals	22 24 13 13 3 3	Denver, 8/25/06 vs. San Francisco Boston, 8/20/04 vs. Baltimore (24-16) Baltimore, 9/1/02 vs. Long Island Philadelphia, 8/27/06 vs. Denver Philadelphia, 8/27/06 vs. Denver Baltimore, 8/20/04 vs. Boston
Points in a Game Assists in a Game Two-Point Goals Points in a Quarter	22 24 13 13 3 3	Denver, 8/25/06 vs. San Francisco Boston, 8/20/04 vs. Baltimore (24-16) Baltimore, 9/1/02 vs. Long Island Philadelphia, 8/27/06 vs. Denver Philadelphia, 8/27/06 vs. Denver Baltimore, 8/20/04 vs. Boston Boston, 8/20/04 vs. Baltimore (2nd Quarter)
Points in a Game Assists in a Game Two-Point Goals Points in a Quarter Points in a Half	22 24 13 13 3 3 11	Denver, 8/25/06 vs. San Francisco Boston, 8/20/04 vs. Baltimore (24-16) Baltimore, 9/1/02 vs. Long Island Philadelphia, 8/27/06 vs. Denver Philadelphia, 8/27/06 vs. Denver Baltimore, 8/20/04 vs. Boston Boston, 8/20/04 vs. Baltimore (2nd Quarter) Boston, 8/20/04 vs. Baltimore (1st Half)
Points in a Game Assists in a Game Two-Point Goals Points in a Quarter Points in a Half Goals in a Quarter	22 24 13 13 3 3 11 17 11	Denver, 8/25/06 vs. San Francisco Boston, 8/20/04 vs. Baltimore (24-16) Baltimore, 9/1/02 vs. Long Island Philadelphia, 8/27/06 vs. Denver Philadelphia, 8/27/06 vs. Denver Baltimore, 8/20/04 vs. Boston Boston, 8/20/04 vs. Baltimore (2nd Quarter) Boston, 8/20/04 vs. Baltimore (1st Half) Boston, 8/20/04 vs. Baltimore (2nd Quarter)
Points in a Game Assists in a Game Two-Point Goals Points in a Quarter Points in a Half Goals in a Half	22 24 13 13 3 3 11 17 11 16	Denver, 8/25/06 vs. San Francisco Boston, 8/20/04 vs. Baltimore (24-16) Baltimore, 9/1/02 vs. Long Island Philadelphia, 8/27/06 vs. Denver Philadelphia, 8/27/06 vs. Denver Baltimore, 8/20/04 vs. Boston Boston, 8/20/04 vs. Baltimore (2nd Quarter) Boston, 8/20/04 vs. Baltimore (1st Half) Boston, 8/20/04 vs. Baltimore (2nd Quarter) Boston, 8/20/04 vs. Baltimore (1st Half)
Points in a Game Assists in a Game Two-Point Goals Points in a Quarter Points in a Half Goals in a Quarter Goals in a Half Largest Margin of Victory	22 24 13 13 3 3 11 17 11 16 10	Denver, 8/25/06 vs. San Francisco Boston, 8/20/04 vs. Baltimore (24-16) Baltimore, 9/1/02 vs. Long Island Philadelphia, 8/27/06 vs. Denver Philadelphia, 8/27/06 vs. Denver Baltimore, 8/20/04 vs. Boston Boston, 8/20/04 vs. Baltimore (2nd Quarter) Boston, 8/20/04 vs. Baltimore (1st Half) Boston, 8/20/04 vs. Baltimore (2nd Quarter) Boston, 8/20/04 vs. Baltimore (1st Half) Rochester, 8/24/08 vs. Denver (16-6)
Points in a Game Assists in a Game Two-Point Goals Points in a Quarter Points in a Half Goals in a Quarter Goals in a Half Largest Margin of Victory Ground Balls in a Game	22 24 13 13 3 3 11 17 11 16 10 60	Denver, 8/25/06 vs. San Francisco Boston, 8/20/04 vs. Baltimore (24-16) Baltimore, 9/1/02 vs. Long Island Philadelphia, 8/27/06 vs. Denver Philadelphia, 8/27/06 vs. Denver Baltimore, 8/20/04 vs. Boston Boston, 8/20/04 vs. Baltimore (2nd Quarter) Boston, 8/20/04 vs. Baltimore (1st Half) Boston, 8/20/04 vs. Baltimore (1st Half) Rochester, 8/24/08 vs. Denver (16-6) Philadelphia, 8/20/04 vs. Rochester
Points in a Game Assists in a Game Two-Point Goals Points in a Quarter Points in a Half Goals in a Quarter Goals in a Half Largest Margin of Victory Ground Balls in a Game Penalty Minutes	22 24 13 3 3 11 17 11 16 10 60 10	Denver, 8/25/06 vs. San Francisco Boston, 8/20/04 vs. Baltimore (24-16) Baltimore, 9/1/02 vs. Long Island Philadelphia, 8/27/06 vs. Denver Philadelphia, 8/27/06 vs. Denver Baltimore, 8/20/04 vs. Boston Boston, 8/20/04 vs. Baltimore (2nd Quarter) Boston, 8/20/04 vs. Baltimore (1st Half) Boston, 8/20/04 vs. Baltimore (1st Half) Rochester, 8/24/08 vs. Denver (16-6) Philadelphia, 8/20/04 vs. Rochester Denver, 8/27/06 vs. Philadelphia
Points in a Game Assists in a Game Two-Point Goals Points in a Quarter Points in a Half Goals in a Quarter Goals in a Half Largest Margin of Victory Ground Balls in a Game Penalty Minutes Power-Play Goals	22 24 13 3 3 11 17 11 16 10 60 10	Denver, 8/25/06 vs. San Francisco Boston, 8/20/04 vs. Baltimore (24-16) Baltimore, 9/1/02 vs. Long Island Philadelphia, 8/27/06 vs. Denver Philadelphia, 8/27/06 vs. Denver Baltimore, 8/20/04 vs. Boston Boston, 8/20/04 vs. Baltimore (2nd Quarter) Boston, 8/20/04 vs. Baltimore (1st Half) Boston, 8/20/04 vs. Baltimore (1st Half) Boston, 8/20/04 vs. Baltimore (1st Half) Rochester, 8/24/08 vs. Denver (16-6) Philadelphia, 8/20/04 vs. Rochester Denver, 8/27/06 vs. Philadelphia Long Island, 8/22/09 vs. Toronto
Points in a Game Assists in a Game Two-Point Goals Points in a Quarter Points in a Half Goals in a Quarter Goals in a Half Largest Margin of Victory Ground Balls in a Game Penalty Minutes	22 24 13 3 3 11 17 11 16 10 60 10 4 3	Denver, 8/25/06 vs. San Francisco Boston, 8/20/04 vs. Baltimore (24-16) Baltimore, 9/1/02 vs. Long Island Philadelphia, 8/27/06 vs. Denver Philadelphia, 8/27/06 vs. Denver Baltimore, 8/20/04 vs. Boston Boston, 8/20/04 vs. Baltimore (2nd Quarter) Boston, 8/20/04 vs. Baltimore (1st Half) Boston, 8/20/04 vs. Baltimore (1st Half) Rochester, 8/24/08 vs. Denver (16-6) Philadelphia, 8/20/04 vs. Rochester Denver, 8/27/06 vs. Philadelphia Long Island, 8/22/09 vs. Toronto Philadelphia, 8/22/04 vs. Boston
Points in a Game Assists in a Game Two-Point Goals Points in a Quarter Points in a Half Goals in a Quarter Goals in a Half Largest Margin of Victory Ground Balls in a Game Penalty Minutes Power-Play Goals Power-Play Assists	22 24 13 3 3 11 17 11 16 10 60 10 4 3	Denver, 8/25/06 vs. San Francisco Boston, 8/20/04 vs. Baltimore (24-16) Baltimore, 9/1/02 vs. Long Island Philadelphia, 8/27/06 vs. Denver Philadelphia, 8/27/06 vs. Denver Baltimore, 8/20/04 vs. Boston Boston, 8/20/04 vs. Baltimore (2nd Quarter) Boston, 8/20/04 vs. Baltimore (1st Half) Boston, 8/20/04 vs. Baltimore (1st Half) Boston, 8/20/04 vs. Baltimore (1st Half) Rochester, 8/24/08 vs. Denver (16-6) Philadelphia, 8/20/04 vs. Rochester Denver, 8/27/06 vs. Philadelphia Long Island, 8/22/09 vs. Toronto Philadelphia, 8/23/08 vs. Rochester
Points in a Game Assists in a Game Two-Point Goals Points in a Quarter Points in a Half Goals in a Quarter Goals in a Half Largest Margin of Victory Ground Balls in a Game Penalty Minutes Power-Play Goals	22 24 13 3 3 11 17 11 16 10 60 10 4 3	Denver, 8/25/06 vs. San Francisco Boston, 8/20/04 vs. Baltimore (24-16) Baltimore, 9/1/02 vs. Long Island Philadelphia, 8/27/06 vs. Denver Philadelphia, 8/27/06 vs. Denver Baltimore, 8/20/04 vs. Boston Boston, 8/20/04 vs. Baltimore (2nd Quarter) Boston, 8/20/04 vs. Baltimore (1st Half) Boston, 8/20/04 vs. Baltimore (1st Half) Rochester, 8/24/08 vs. Denver (16-6) Philadelphia, 8/20/04 vs. Rochester Denver, 8/27/06 vs. Philadelphia Long Island, 8/22/09 vs. Toronto Philadelphia, 8/22/04 vs. Boston



MISCELLAMEOUS



LIZARDS VENUE INFORMATION

James M. Shuart Stadium - Hofstra University

STADIUM LOCATION

900 Fulton Ave, Hempstead, NY

STADIUM CAPACITY

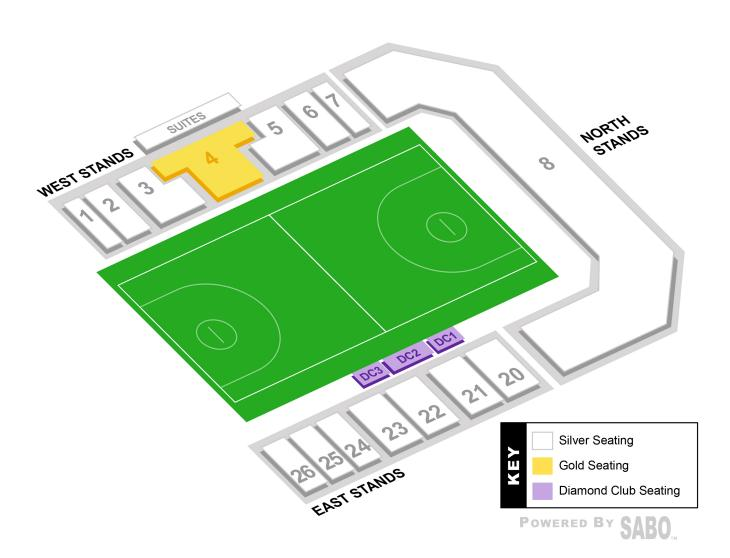
15,000

PARKING INFORMATION

Parking lots at Shuart Stadium open four (4) hours prior to the start of each Lizards game. There is no additional charge for parking at Shuart Stadium.

PRESS BOX ACCESS

The press box at Shuart Stadium is located at the center of the west grandstands, above section 4. Only properly credentialed media is permitted to access the press box during a game. To request credentials, conatct the Director of Public Relations, Marie Letterii, at Marie@NYLizards.com or 516-742-1180 x305.





LIZARDS DANCE TEAM

Coach Paula Sanders



Paula, a Long Island native, has been dancing her entire life. Both of her parents are professional dancers and own dance studios on Long Island. She spent two seasons with the New York Knicks as a Knicks City Dancer. Her most recent endeavor has been working with Real Housewives of New Jersey star, Melissa Gorga. After spending a year dancing for her, Paula has recently become Melissa's choreographer, performing with her on Bravo TV's Watch What Happens Live, and choreographing and dancing in the music video for Melissa's single, "I Just Wanna". Paula is entering her second year with the Lizards.

LAZER, THE LIZARDS MASCOT



Lazer joined the Lizards during the 2013 off-season. He was officially named on January 29, 2013 at the Lizard's Blizzard Charity Event. Lazer's name was submitted by a Lizard's fan as part of our 'Name the Mascot Contest'. Lazer will be present at all of the Lizards home games to help fans get excited for Lizards lacrosse.

For more information or to inquire about having Lazer make an appearance at your event, contact Marie Letterii at Marie@NYLizards.com or 516-742-1180 x305.

2014 Home Schedule

Sun. April 27 v. Rochester Rattlers | 6:00 PM Restaurant Night | Hofstra University, Shuart Stadium Rally Towel Give Away, presented by Design OL

Fri. May 30 v. Boston Cannons 7:30 PM
Hofstra University, Shuart Stadium
Rob Pannell Bobble Head Give Away,
presented by Ripak Aerosapce

Sat. June 21 v. Charlotte Hounds | 7:00 PM Scout Day | Hofstra University, Shuart Stadium Player Cards Give Away, presented by Mac and Melt

Sat. June 28 v. Ohio Machine 7:00 PM Women's Lacrosse Day Hofstra University, Shuart Stadium Pink Rally Towel Give Away, presented by LI Herald

Thu. July 3 v. Florida Launch | 7:30 PM Heroes Day | Hofstra University, Shuart Stadium Post-Game Fireworks by Grucci

Sun. July 27 v. Chesapeake Bayhawks | 3:00 PM Stony Brook University, LaValle Stadium

Sat. August 9 v. Denver Outlaws | 5:30 PM Scout Day | Hofstra University, Shuart Stadium T-Shirt Give Away, presented by Power Ten



New York Lizards 648 Franklin Ave, 1st Floor Garden City, NY 11530

NYLizards.com | 1-855-NYLizards Facebook: New York Lizards Twitter: @LizardsLacrosse Instagram: @NYLizards