

CONNECTICUT SUN ROSTER

NO	PLAYER	POS	HT	WT	BIRTHDAY	SCHOOL/COUNTRY	WNBA
1	Rachel Banham	G	5-9	168	7/15/93	Minnesota	3
5	Jasmine Thomas	G	5-9	145	9/30/89	Duke	8
10	Courtney Williams	G	5-8	136	5/11/94	South Florida	3
21	Bridget Carleton	G	6-1	195	5/22/97	lowa State	R
23	Layshia Clarendon	G	5-9	158	5/2/91	California	6
25	Alyssa Thomas	F	6-2	185	4/12/92	Maryland	5
31	Kristine Anigwe	F/C	6-4	200	3/31/97	California	R
32	Bria Holmes	G	6-1	170	4/19/94	West Virginia	2
33	Morgan Tuck	F	6-2	200	4/30/94	Connecticut	3
35	Jonquel Jones	F	6-6	190	1/5/94	George Washington	3
40	Shekinna Stricklen	G/F	6-2	178	7/30/90	Tennessee	7
42	Brionna Jones	С	6-3	230	12/18/95	Maryland	2

HEAD COACH

Curt Miller

ASSISTANT COACHES

Brandi Poole Chris Koclanes

STRENGTH & CONDITIONING COACH

Tim Yuhas

ATHLETIC TRAINER

Rosemary Ragle

OPERATIONS COORDINATOR

Peter Feeney



- Mohegan Sun Arena CONNECTICUTSUN.COM



MEDIA RELATIONS STAFF

JEN HILDEBRAND

MANAGER, CORPORATE COMMUNICATIONS & COMMUNITY RELATIONS Office: (860) 862-4087 Cell: (860) 961-2245 Email: jhildebrand@connecticutsun.com

DIRECTIONS TO MOHEGAN SUN ARENA

FROM NEW YORK

From I-95 North to Exit 76/I-395 North. Take Exit 79A (Route 2A) East and follow to Mohegan Sun Boulevard.

FROM BOSTON

Take I-90 (Mass. Pike) West to I-395 South. Take Exit 79A (Route 2A) East and follow to Mohegan Sun Boulevard.

FROM HARTFORD

Take I-84 East to Route 2 East to I-395 South. Take Exit 79A (Route 2A) East and follow to Mohegan Sun Boulevard.

FROM PROVIDENCE

From I-95 South to Exit 84N (Route 32 North). Take Route 32 North to I-395 North. Take Exit 79A (Route 2A) East and follow to Mohegan Sun Boulevard.

NOT ALL PRACTICES WILL BE HELD AT MOHEGAN SUN ARENA. PLEASE CALL THE SUN MEDIA RELATIONS DEPARTMENT TO CONFIRM PRACTICE LOCATIONS.

PRACTICE INFORMATION

The last 30 minutes of each practice will be open to the media, unless otherwise posted by the Sun Media Relations Department. Media planning to attend a practice should call that morning to check that practice times have not been changed, or that practice has not been canceled.

All interviews will be conducted after practice sessions. The only exceptions will be after prior clearance has been received from the Sun Media Relations Department. Players and coach are both available after the morning session, while only the coach will be available after the evening session.

WNBA MEDIA ACCESS POLICIES

DAY OF GAME

Shootarounds: All shootarounds will be closed to the media, but all players and the head coach will be available for a 15-minute interview session in a designated interview area.

For home games, the Sun usually shoot at 10:00 a.m. at Mohegan Sun Arena. There will be a 15-minute media access period following shootaround. As with all home games, interviews will take place in the gym area. For road games, media should contact the Sun Media Relations Department to verify shootaround times and media access periods.

Should the team not have a shootaround, it is not required to have a media "shootaround" interview session.

Pre-Game: The league will retain the policy of a 30-minute open locker room beginning 90 minutes before the game. All head coaches must make themselves available for a minimum of 15 minutes beginning anywhere from 15 minutes prior to the open locker room period through the end of the open locker room period.

Post-Game: No later than 10 minutes following the game, all coaches must make themselves available to the media. Following a five-minute window for coaches, all locker rooms will be open to the media.

OFF DAY ACCESS

Practice: The Sun will follow WNBA guidelines regarding coach and player availability. Please check with the media relations department regarding open practice times for that day.

No interviews will take place prior to practice without advance arrangements being made through the media relations department. All interviews will take place on the court at the Sun's practice facility (No Locker Room Access).

CREDENTIALS REGULAR SEASON GAMES/ PLAYOFFS

Media credentials are issued to working media only. For the first two rounds of the playoffs credentials will be issued by Sun media relations staff and the WNBA communications office will take care of WNBA Finals credentials. Media will-call is located at Window #1 at the Mohegan Sun Arena Box Office. Media will-call opens two hours prior to game time.

All credentials are non-transferable and any unauthorized use will subject barer to ejection from Mohegan Sun Arena and confiscation of the pass. NOTE: All personal items are subject to search upon entering Mohegan Sun Arena.

INDIVIDUAL GAME CREDENTIALS SHOULD BE REQUESTED THROUGH THE SUN MEDIA RELATIONS DEPARTMENT A MINIMUM OF 24 HOURS PRIOR TO GAME TIME OR BY 3:00 P.M. FRIDAY FOR ALL SATURDAY, SUNDAY AND MONDAY CONTESTS.

Single game credentials will be issued on a space available basis. Members of the media that have a WNBA pass, please check in at the will-call window to pick up a single game credential. WNBA-issued passes will not be accepted at security checkpoints. Credentials are good for admittance to the arena, press working area, media seating and both locker rooms. Media access to the locker rooms will follow the guidelines stated above.

ABSOLUTELY NO AUTOGRAPHS DURING THE MEDIA ACCESS PERIOD.

Interviews that need advance preparation or special accommodation should be arranged by contacting the Sun's Media Relations Department. This includes all live television interviews for pre- and post-game. Photo credentials will be issued in the same manner as other passes. Newspapers and magazines on assignment may obtain passes by having the photo editor request a single game credential. No freelance photographer credentials are issued without an assignment sheet from an accredited publication.

PLEASE CONTACT THE SUN MEDIA RELATIONS DEPARTMENT TO VERIFY PRACTICE TIMES, AS SESSIONS ARE ALWAYS SUBJECT TO CHANGE!

MEDIA INFORMATION BOBHEUSSLER SARAH KUSTOK



Bob Heussler returns for his 17th season handling playby-play broadcasts for Connecticut Sun games.

An anchor for the country's first all-sports radio station – New York City's WFAN – Heussler has over 30 years of experience as a basketball play-by-play announcer. He is the radio and television voice of Fairfield University basketball and has been the backup radio play-by-play announcer for the Brooklyn Nets since 2008.

Heussler was a sportscaster for the Connecticut Radio Network for over 15 years, including time as a radio playby-play announcer for UConn basketball and football. A former sports director at WICC in Bridgeport and sports anchor at WELI in New Haven, Heussler joined WFAN in 1993.

He is also a sports anchor for New York's all-news radio station, 1010-WINS. Heussler is a former network anchor for ESPN Radio, and has been an instructor of student broadcasters at Yale University and Fairfield University.

A graduate of the University of Bridgeport, Heussler lives in Hamden.

REBECCA LOBO



As the 1995 Consensus National Player of the Year, Lobo guided the University of Connecticut Women's Basketball team to its first National Championship. In 1996, she won a gold medal as the youngest member of the U.S. Women's Olympic Basketball Team.

Lobo played a key role in the launch of the WNBA in 1997. She played for the New York Liberty and the Houston Comets before completing a successful sevenyear WNBA career by helping the Connecticut Sun establish its franchise at Mohegan Sun in 2003. Lobo retired after that inaugural season.

In 2001, Lobo and her mother, RuthAnn, founded "The RuthAnn and Rebecca Lobo Scholarship in Allied Health"

at the University of Connecticut to encourage diversity in the health professions.

Lobo was inducted into the Naismith Memorial Basketball Hall of Fame in 2017, and today works as a basketball analyst for ESPN. She is married to Sports Illustrated columnist Steve Rushin. The couple lives in Connecticut with their four children and host a weekly podcast, Ball & Chain.



Sarah Kustok returns for her third season as an analyst on Connecticut Sun broadcasts. She is also the primary analyst for Brooklyn Nets broadcasts on YES, the network she joined in 2012 after spending three years with NBC Sports Chicago as an anchor and reporter. The 2017-18 season marked Kustok's first as YES' primary game analyst after spending the previous five NBA seasons as the network's Nets courtside reporter.

Kustok was the game analyst this NBA postseason on TNT's VR broadcasts through the Western Conference Finals. Additionally, Kustok is an analyst for FOX Sports 1's Big East men's regular season

college basketball telecasts and FOX Sports 1's studio analyst for its Big 12 and Big East women's basketball tournaments.

She was part of YES' Nets broadcast team which won the 2014 New York Emmy Award for Best Live Sports Series

At NBC Sports Chicago, Kustok covered the Chicago Bulls, Chicago Cubs, Chicago White Sox and the Chicago Blackhawks as the network's reporter. She also had been anchoring sportscasts on WMAQ-TV (NBC) in Chicago. She joined NBC Sports Chicago in 2009. Prior to that, Kustok also earned experience at ESPN as an analyst and sideline reporter and appeared on Versus (now NBC Sports Network).

A 2004 Communications/Media Studies graduate of DePaul, Kustok was captain of the Blue Demons women's basketball teams that reached the NCAA tournament in 2003 and 2004. She currently ranks fourth at the school in career three-point field goal percentage, and during the 2003 season led the country in three-point field goal percentage. Kustok was an assistant women's basketball coach at DePaul during the 2005-2006 season, helping the team to advance to the NCAA Sweet Sixteen for the first time in program history. She was inducted into the Chicago Sports Hall of Fame in 2012. She earned her Masters in Corporate and MultiCultural Communication from DePaul in 2010.

STAFF INFORMATION



- Mohegan Sun Arena



FRONT OFFICE

BUSINESS OFFICE

1 Mohegan Sun Blvd. Uncasville, CT 06382 Tel: (860) 862-4000 Fax: (860) 862-4010 **QUICK FACTS** Mohegan Sun Arena (9,323) TV: NBC Sports Boston TV: CW20/Fox61 www.connecticutsun.com

Owner. Chief Executive Officer Senior Corporate Vice President of Sports & Entertainment Vice President of Sports. Head Coach & General Manager Assistant Coach Assistant Coach Head Athletic Trainer Strength & Conditioning Coach Operations Coordinator Director of Strategic Marketing and Communications Corporate Communications & Community Relations Manager Game Operations Manager Sales & Service Manager Marketing Specialist Creative Coordinator Graphic Designer Account Executive Account Executive	Mitchell Etess
	Matthew Page Mike Rubbo Casey Wegrzyn

FRONT OFFICE **MITCHELL ETESS TOM CANTONE**

ENT

ш

2

0

ш

U

CORPOR/ SPO

Ŭ

SENIOR

0



In his 17th year with Connecticut Sun, Mitchell Grossinger Etess continues to oversee team operations on behalf of the Mohegan Tribe, representing the ownership in all matters pertaining to the day-to-day functioning of the franchise on both the administrative and basketball sides of the organization.

While he continues to provide active leadership with the team, Etess completed a gradual transition to retirement from his position as the President and Chief Executive Officer of the Mohegan Tribal Gaming Authority (MTGA). He now serves as President of the Sun and Senior Advisor to the Mohegan Tribal Council.

Born into a family of hoteliers, Etess brought literally a lifetime of experience in the hospitality industry to his various positions at Mohegan Sun, beginning in 1996, when he was a member of the pre-opening team as the Senior Vice President of Marketing. His responsibilities included marketing, food and beverage, sports and entertainment and hotel operations.

In 2004, Etess was promoted to President and CEO of Mohegan Sun, overseeing the overall management and operation of the Northeast's premier entertainment destination. In 2006, Etess was appointed CEO of the MTGA, assuming responsibility of the overall management and operation of Mohegan Sun and its sister entities, including Mohegan Sun at Pocono Downs – Pennsylvania's first slots casino and harness race track in Wilkes-Barre - and four off-track wagering facilities in Pennsylvania. Etess also is responsible for overseeing the Mohegan Gaming Advisors, the management arm of MTGA, which currently operates Resorts Casino Hotel in Atlantic City in which the MTGA is a partner.

As Chief Executive Officer for the Mohegan Tribal Gaming Authority, Etess was responsible for the overall management and operation of MTGA's two main properties, Mohegan Sun in Connecticut and Mohegan Sun at Pocono Downs in Plains Township, Pennsylvania. Additionally, he evaluates the short and long-term business planning and growth for Mohegan Tribal Gaming Authority and the Mohegan Tribe as well as business development efforts within the gaming and hospitality industries.

Before 1985, Etess worked in virtually every capacity at his family-owned Grossinger's Hotel in Grossinger, N.Y. It was here that Etess, raised at the hotel, received his early training in the hospitality industry.

A graduate of Columbia University, Etess resides in Lyme with his wife Karen. They have two daughters, Piper and Maxie.



In his role as Senior Corporate Vice President of Sports & Entertainment for Mohegan Gaming & Entertainment, Tom Cantone oversees all aspects of the entertainment offerings at all MGE properties, including Mohegan Sun in Uncasville, Connecticut, Mohegan Sun Pocono in Wilkes-Barre, Pennsylvania and Resorts Casino Hotel in Atlantic City, New Jersey, Paragon in Louisiana and Ilani in Washington, and soon Inspire in South Korea. Additionally, he resumes similar responsibilities at all future properties acquired and/or managed by MGE.

Cantone previously served as Vice President of Sports & Entertainment of the flagship property in Connecticut since 2007. Prior to Mohegan Sun, Cantone held senior management, entertainment and marketing positions at Foxwoods õ Resort and Casino, Sands Hotel & Casino, Hershey Entertainment & Resort Co., Hollywood Casino and various Trump properties. He is credited for Revo-ATE lutionizing Casino entertainment and brings over 25 years of experience to his new role.

Cantone is a graduate of Penn State University.

FRONT OFFICE AMBER COX



Amber Cox was named Vice President of the Connecticut Sun and New England Black Wolves on October 13, 2016. She is responsible for overseeing business operations of both franchises, including ticket sales, marketing, sponsorship, and media and community relations.

In her first season overseeing the Black Wolves, the team posted its first sellout, drawing 7,074 fans to the home opener at Mohegan Sun Arena on January 28th against the Buffalo Bandits. The team went on to average 5,402 per game, an improvement of 2,000 fans more than the previous season. For her work, Cox was

recognized as the 2017 National Lacrosse League Executive of the Year.

During the 2017 WNBA season, Cox oversaw Connecticut's best season since 2012. The Sun returned to the playoffs for the first time in five seasons, winning 21 games during the regular season while growing average attendance 15.3 percent – second best in the WNBA – from 5,837 in 2016 to 6,728.

Prior to her current position, she was the Chief Marketing Officer of Major League Soccer's Houston Dynamo and the Houston Dash of the National Women's Soccer League, a tenure that began in January of 2015.

Before the Dynamo, Cox served for two years as the Associate Commissioner for Women's Basketball at the Big East Conference. Cox joined the Big East after nine seasons with the Phoenix Mercury. She rose from Director of Marketing to President and Chief Operating Officer.

A Missouri native, she earned her bachelor's degree in communications/journalism and master's degree in business administration from William Woods University in Fulton, Mo.

FRONT OFFICE CURT MILLER



In his third season with the Connecticut Sun, Curt Miller has established himself as one of the top coaches in the WNBA, leading the Sun back to the WNBA playoffs for the second straight year with a 21-13 record.

Behind a record-breaking offense, the Sun won more than 20 coach of the team, Miller is now 56-46 (.549) in three regular have won more games since Miller took over the Sun. More impressively, since starting 3-13 in his first season, Miller is Angeles (56-30, .651) have been better.

In 2018, the Sun established new franchise records for scoring

average (87.6 ppg), total points (2,979), made field goals (1,144), shooting percentage (.466), made three-pointers (258), three-point attempts (703), three-point shooting percentage (.367) and assists (666). Five of those records – three-point field goals, three-point shooting percentage, total points, made field goals and scoring average – were set by the Sun under Miller last year.

Connecticut scored 100 points in a game six times, a single-season franchise high, and became the first team in league history to have nine different players score 20 points at least once. The Sun were the only team in the WNBA to finish with five players averaging double figures.

The Sun started 7-1 this season, then weathered a 3-9 stretch that included 10 games without All-Star forward Alyssa Thomas (shoulder injury) and four games without starting guard Courtney WNIT Championship in 2014 and 2015. Williams (personal reasons). Connecticut finished by winning nine of 10 to close out the season.

Miller has repeatedly demonstrated an ability to guide his Sun teams through adversity.

Saddled with the loss of star forward Chiney Ogwumike to an Achilles injury before the 2017 season even began, Miller kept the Sun focused through a 1-5 start, injuries to Morgan Tuck and Lynetta Kizer, and the three-game absence of starting guard Alex Bentley, who represented Belarus in the FIBA EuroBasket Women's tournament.

From 1-5, the Sun rallied to win five straight, then reeled off 14 wins in 16 games while putting up franchise record numbers on offense for scoring average (86 ppg), made threes (223), and made field goals (1,098). For his accomplishments, Miller was recognized as the 2017 WNBA Coach of the Year, WNBA Executive of the Year and Associated Press Coach of the Year.

After a 3-13 start, the Sun were 11-7 from July 2nd until the end of the season, closing with three straight victories to finish 14-20. Connecticut beat defending WNBA champion Minnesota twice, and lost three games to 2016 WNBA finalist Los Angeles by 7, 6 and 5 points. A total of 21 Sun games were decided by fewer than 10 points, and Connecticut was 8-3 in games decided by five points or less.

The former head women's basketball coach at Indiana University and Bowling Green State University, the 48-year-old Miller brought an extensive track record of success to Connecticut.

In 13 seasons, he compiled an overall college coaching record of 290-124, leading his teams to the postseason in nine of his last 10 years as a college coach. Miller had 10 seasons with 21 or more wins and four seasons with 28 or more wins while averaging 22.3 victories per season. He led his teams to eight regular season conference championships and five conference tournament championships.

At Bowling Green, Miller set the record for most coaching victories in a career (258) and a season (31 in 2006-07) while earning a Mid-American Conference (MAČ) record six Coach of the Year awards. BGSU won eight regular season MAC titles and five MAC tournament championships under Miller, who guided the Falcons to five NCAA tournament appearances and three berths in the WNIT. His 2007 Bowling Green team was the first in MAC history to reach the Sweet 16.

games for the second straight season, a feat last accomplished In 2012, Miller moved on to Indiana, where he engineered a remarkable turnaround. Inheriting a 6-24 in Connecticut during 2011-12. The general manager and head team, he led the Hoosiers to 11 wins in his first season. In 2014, the Hoosiers set a program record with 14 straight victories on the way to 21 wins and a spot in the WNIT quarterfinals. The 21 wins tied a proseasons. Only Minnesota (73), Los Angeles (71) and Seattle (57) gram record, and the team also tied a record for most post-season wins. Miller left Indiana following the 2014 season, joining the Los Angeles Sparks as an assistant coach under Brian Agler in 2015.

53-33 (.616). In that span, only Minnesota (60-26, .698) and Los Prior to Bowling Green, Miller was the associate head women's basketball coach at Colorado State. He also served as an assistant coach at Colorado State, Syracuse, Cleveland State and Kent State.

> A five-time WBCA Regional Coach of the Year, Miller was also a five-time finalist for National Coach of the Year. Since 2005, only Miller, UConn coach Geno Auriemma and Stanford coach Tara Vanderveer

Off the court, Miller had a 100 percent graduation rate for players who exhausted their eligibility, and his teams had a combined GPA of 3.0 or higher in every season he coached. His teams also finished in the Top 25 four times in the WBCA Academic Team Honor Roll. Every player who completed four seasons in Miller's programs graduated, won a conference title and played in the NCAA Tournament.

Nationally, Miller served on the WBCA Board of Directors from 2008-10, the WBCA/Russell Athletic National Coach of the Year Committee Chair from 2009-14, and was on the NCAA National Rules Committee from 2009-10. Additionally, Miller worked on the CBS Sports Network broadcast of the Preseason

Miller graduated from Baldwin-Wallace College in 1990 with a Bachelor of Arts in Physical Education and Business Administration.

CURT MILLER'S HEAD COACHING RECORD

College Season 2001-02 2002-03 2003-04 2004-05 2005-06 2006-07 2007-08 2008-09 2009-10 2010-11 2011-12 2012-13 2013-14 Teteol	Team BGSU BGSU BGSU BGSU BGSU BGSU BGSU BGSU	Record 9-19 12-16 21-10 23-8 28-3 31-4 26-8 29-5 27-7 28-5 24-7 11-19 21-13 290 134	Pct. .321 .429 .677 .742 .903 .886 .765 .853 .794 .824 .774 .367 .618	Conference 6-10 5-11 11-5 13-3 16-0 15-1 13-3 15-1 14-2 13-3 14-2 2-16 5-11 142 2-16	Pct. .375 .313 .688 .813 1.000 .938 .813 .938 .813 .875 .813 .875 .111 .313	Postseason Did Not Advance Did Not Advance NCAA Tournament NCAA Tournament NCAA Tournament WNIT Tournament WNIT Tournament NCAA Tournament NCAA Tournament NCAA Tournament NCAA Tournament Did Not Advance WNIT Tournanent
Total		290-124	.700	142-68	.676	
WNBA 2016 2017 2018 Total	Connecticut Connecticut Connecticut	14-20 21-13 21-13 56-46	.412 .618 .618 .549			Did Not Advance WNBA Quarterfinals WNBA Quarterfinals

FRONT OFFICE BRANDI POOLE CHRIS KOCLANES



Brandi Poole begins her second season with the Connecticut Sun after serving four years as an assistant coach/recruiting coordinator at Texas Tech.

Hired on February 20th, Poole has been reunited with Connecticut Sun General Manager and Head Coach Curt Miller. Poole was an assistant coach for Miller at Indiana from 2012-14 and Bowling Green from 2001-12.

At BGSU, Poole helped Miller win eight straight MAC regular-season titles, five MAC Tournament Championships, reach five NCAA tournaments, and become the only team in conference history to advance to the Sweet

16. BGSU set a conference record for wins in a season (31), had nine straight seasons with at least 21 wins, including four seasons with 28 or more wins, and had a winning percentage of .737 (258-92).

Poole followed Miller to Indiana in 2012, and the Hoosiers tied a school record with 21 wins during the 2013-14 season. Indiana had a program-record three postseason wins in the 2014 WNIT tournament.

Poole started her career as the Director of Operations for the WNBA's Portland Fire in 2000, and was an assistant coach at West Virginia from 2000-01. She was also an assistant for one season at West Virginia Wesleyan College.

Poole played college basketball at the University of the South in Sewanee, Tenn. She was a three-time all-conference honoree and a three-year co-captain during her career. She still ranks among the school's top 10 in career points and rebounds.

Poole graduated from the University of the South with a degree in mathematics. She earned a master's degree in business administration from West Virginia Wesleyan in 2000.



Chris Koclanes is in his first season as an assistant coach for the sun after spending three seasons as the video and travel coordinator with the Sun.

Koclanes spent the previous for seasons as the video coordinator with the women's basketball program at USC.

Prior to USC, Koclanes completed his master's degree while serving as the video coordinator at St. Joseph's for two seasons. Before St. Joseph's, Koclanes was a volunteer assistant coach at Dartmouth, serving an inte-

gral role in helping the staff with recruiting. He spent the 2012-13 season as director of basketball operations at William and Mary, where he was responsible for travel coordination, managing opponent film exchange, organizing and maintaining recruiting databases, coordinating community service events, and overseeing team managers.

A 2010 graduate of Old Dominion, Koclanes served as a scout team player and a manager with the Monarchs from 2008-10. Koclanes also was active on the club tennis team, reaching the 2010 Club Tennis National Tournament.

After graduating with a degree in finance, Koclanes spent two years as a financial advisor in New York City. He also served as a volunteer coach at the New Rochelle Boys and Girls Club in 2010, and as head coach of the Hooperstown Huskies AAU team in 2011.

A native of Pelham, N.Y., Koclanes has a master's degree in organization development and leadership from St. Joseph's.

FRONT OFFICE ROSEMARY RAGLE TIM YUHAS



Rosemary Ragle begins her second season with the Connecticut Sun after serving as the Head Athletic Trainer of the New York Liberty since April of 2016.

During her tenure with the Liberty, Ragle also served as a Performance Specialist at the Hospital for Special Surgery, Sports Rehab and Performance Center from April to November of 2016.

Ragle is responsible for the care and prevention of athletic injuries and acting as liaison for team physicians and Select Physical Therapy. Rosemary will also help implement and oversee preventative programs such as

pre-practice warmups, recovery, and tailored workouts based on outcomes of preseason screening.

Inducted into the New England Basketball Hall of Fame in 2015, Ragle served as the Head Athletic Trainer for the University of Connecticut women's basketball program for 17 years, beginning in August of 1999. While with the basketball team, Ragle was a part of 10 National Championships. During her time at UConn, Ragle also worked with the men's and women's track teams, women's volleyball team, the men's and women's swimming and diving teams, and rowing.

Ragle earned a leadership scholarship to Troy University in Alabama and graduated in 1996 with a degree in athletic training. She was awarded a scholarship to LSU as a graduate assistant and completed her M.S. degree in Sports Management in 1998. While at LSU, Ragle was awarded a position with the athletic training staff for football after having worked a year with the men's and women's track and field team, earning her first National Championship with Women's Indoor.

She received her National Athletic Trainers Association Board of Certification credential in 1998, and is a current member of the National Athletic Trainers Association & National Strength and Conditioning Association.



Tim Yuhas returns for his fourth season as the Strength and Conditioning coach of the Connecticut Sun.

One of the foremost experts in the field of Strength and Conditioning and Human Performance, Yuhas graduated from the UConn with a Bachelor of Science in Exercise Science and Human Performance in 1991. He is a certified strength and conditioning specialist (C.S.C.S) with the National Strength and Conditioning Association (NSCA) and a certified Performance Specialist (EPS) with EXOS (formerly Athletes Performance). He also holds certifications through the National Academy of Sports Medicine (NASM) as a Performance Enhance-

ment Specialist (PES) as well as the American College of Sports Medicine (ACSM). Yuhas is also a certified Level 1 Nutrition Coach with Precision Nutrition and is certified Functional Movement Screen (FMS).

In 2001 Tim founded Yuhas Performance Training, a performance training business specializing in the training of high school, college, and professional athletes. Prior to that, Yuhas served as the head strength and conditioning coach for the Norwich Icebreakers Junior Hockey Club. Before the Icebreakers, Yuhas was as the head strength and conditioning coach for the UConn Avery Point Baseball and Basketball programs.

Yuhas has over 24 years of experience in the field and prides himself in providing the most up-to-date cutting edge approach to improving performance and staying healthy. He has lectured on the national and international level including annually at the World Baseball/Softball Coaches Convention and is also a frequent contributor to strengthcoach.com. An internationally recognized coach, he works with athletes at the Olympic level, as well as NFL, NHL, Major League Baseball, MLL and WNBA, and tactical (special ops) athletes.

He lives in Niantic with his wife, Lisa.

U

య

Т

Ū

STREN

FRONT OFFICE PETER FEENEY



Peter Feeney returns for his second season with the Sun and the first in this role.

As basketball operations coordinator, Feeney will handle all team travel needs as well as scheduling all practices. He will also assist the staff with game film and self scouting.

He spent last season as the equipment manager with the Sun, handling the ordering and organizing of inventory along with the distribution of gear. He also assisted with the team's practice squad as well as helping to produce and analyze game film.

In addition to his duties with the Sun, Feeney is the video coordinator for the women's basketball team at Boston University. He records and distributes all practice and game film for the team and also produces highlight materials.

Feeney was a member of the UConn Women's basketball team practice squad, helping to improve player's skills while aiding in the editing and analysis of game film.

Prior to the Sun, Feeney was an assistant coach for the Connecticut Spirit AAU basketball team in 2015, where he helped players develop fundamentals while tracking statistics and performing player evaluations throughout the season. He also works as a summer basketball tournament coordinator for Foodshare Inc., organizing and administering basketball contests for kids ages 18 and under at meal sites around the Hartford and Tolland counties in Connecticut.

A 2018 graduate of the University of Connecticut, Feeney received a bachelor's degree in exercise science and master's degree in sport management.

PLAYER INFORMATION



Mohegan Sun Arena
CONNECTICUTSUN.COM



PLAYER PROFILE RACHEL BANHAM



SEASON/CAREER HIGHS

MINUTES Season: 29, at Phoenix 7/5 Career: 29, at Phoenix 7/5/18

FIELD GOALS Season: 7, at Indiana 6/24 Career: 7, at Indiana 6/24/18

FIELD GOAL ATTEMPTS Season: 10, at Indiana 6/24 Career: 11, at Chicago 5/14/16

3-POINT FIELD GOALS Season: 5, at Indiana 6/24 Career: 5, at Indiana 6/24/18

3-POINT FIELD GOAL ATTEMPTS Season: 6, vs. Atlanta 7/17 Career: 9, at Chicago 5/14/16

FREE THROWS Season: 5, two times C<u>areer: 5, two times</u>

FREE THROW ATTEMPTS Season: 6, at Los Angeles 7/3 Career: 6, at Los Angeles 7/3/18

OFFENSIVE REBOUNDS Season: 1, six times

Career: 1, nine times **DEFENSIVE REBOUNDS**

Season: 6, at Phoenix 7/5 Career: 6, at Phoenix 7/5/18

TOTAL REBOUNDS

Season: 6, at Phoenix 7/5 Career: 6, at Phoenix 7/5/18

ASSISTS

Season: 6, at Los Angeles 7/3 Career: 6, at Los Angeles 7/3/18

STEALS

Season: 2, two time Career: 2, four times

BLOCKS

Season: 1, three times Career: 1, four times

POINTS

Season: 20, at Indiana 6/24 Career: 20, at Indiana 6/24/18

2018 WNBA Season: Appeared in 33 games with five starts...Scored a career-high 20 points at Indiana (6/24), making all five three-point attempts and 7 of 10 shots overall... The threes and made shots in at Indiana were career highs...Scored in double figures seven times...Had a career-high six rebounds at Phoenix (7/5)...Had a career-high six assists at Los Angeles (7/3)...Finished with single-season high 30 made threes, 55 made field goals, 48 assists and 15 steals...Averaged career-high 5.2 points per game...Was 33 of 38 (.868) from the free throw line...Also registered new single-season high for minutes (424).

2017 WNBA Season: Appeared in 30 games with no starts...Tied a career-high with three made threes twice...Tied a career-high with three assists at Minnesota (6/17)...Scored a season-high 11 points in consecutive games against New York (6/14) and at Minnesota (6/17)... Had 10 points in 13 minutes at Atlanta (8/15).

2016 WNBA Season: Appeared in 15 games without a start...Season cut short because of micro-fracture surgery on her right knee on July 8th... Surgery performed at Constitution Surgery Center in Waterford...Had career-high 13 points in pro debut at Chicago (5/14)...Made career-best three 3-pointers in same game...Had 12 points with two three-pointers against Indiana (6/5)...Had six multiple three-point games...Played 164 minutes...Had 20 made field goals, including 13 three-pointers...Missed last 16 games of season.

Other Professional Experience: Spent the 2017-18 offseason in Australia, averaging 12.6 points, 3.1 rebounds and 2.4 assists in 21 games for the Bendiqo Spirit.

College: Wrapped up her career at Minnesota as the Big Ten's career scoring leader with 3,093 points, the sixth-best total in NCAA history...Is one of just 11 players in NCAA history to score 3,000 points...The 2016 Big Ten Player of the Year, Banham made 354 3-pointers during her career, a program record...Averaged 28.6 points per game, second in the nation, as a senior...Tied the NCAA record for points in a game when she scored 60 in a double-overtime win at Northwestern on February 7, 2016...Earned first-team All-American honors from the Associated Press, espnW, the John R. Wooden Award and the USBWA as a senior...Also led the Gophers with 5.9 rebounds and 2.0 steals per game in 2015-16...Broker her own Minnesota single-season scoring record with 914 point as a senior...Started the first 10 games of the 2014-15 season before suffering a season-ending ACL injury...Earned All-American honorable mention accolades from the Associated press and the WBCA following her sophomore and junior seasons...An All-Big Ten First Team selection as a sophomore, junior and senior...The Big Ten Freshman of the Year in 2011-12.

Personal: Born July 15, 1993...Daughter of Don and Mel Banham...Majored in sociology... Grandfather was a member of the UMPD for more than 30 years...Has an older brother, Cole, who was a running back on the Gopher football team, as well as a younger brother, Blake, and a younger sister, Paige...2011 Parade All-American...2010-11 Minnesota Miss Basketball...2011 Minnesota Gatorade Player of the Year...Associated Press 2011 Player of the Year...St. Paul Pioneer Press Metro Player of the Year in 2010 and 2011...Minneapolis Star-Tribune 2011 Player of the Year...Minneapolis Star-Tribune 2010 Co-Player of the Year...Minne-sota Basketball News 2010 Player of the Year...Associated Press all-state selection in 2010 and 2011...Led Lakeville North to a perfect 32-0 record and the Class AAAA State Championship in 2010...Also participated as a member of the track team, and competed at the MSHSL state meet, earning all-state honors in 2009 and 2010.

CONNECTICUTSUN.COM

Transactions: Drafted fourth

Career: Natural shooter with

deep range...Quick release

and good on-court compo-

sure...Good passer...Made

of her career in 2018.

the first starts of her career in

2018...Made 100th field goal

overall in the 2016 WNBA Draft

PLAYER PROFILE BRIONNA JONES



Transactions: Selected by the Connecticut Sun in the first round (eighth overall) of the 2017 WNBA Draft on April 13th.

Career: Strong post player with good finishing skills...Good hands...Capable of scoring through contact...Good footwork and strength.

SEASON/CAREER HIGHS

MINUTES

Season: 31, at Indiana 6/24 Career: 31, at Indiana 6/24/18

FIELD GOALS Season: 8, at Indiana 6/24 Career: 8, at Indiana 6/24/18

FIELD GOAL ATTEMPTS Season: 11, at Phoenix 6/16 Career: 11, at Phoenix 6/16/18

3-POINT FIELD GOALS Season: ---Career: ---

3-POINT FIELD GOAL ATTEMPTS Season: ---Career: ---

FREE THROWS Season: 5, at Phoenix 6/16 Career: 5, at Phoenix 6/16/18

FREE THROW ATTEMPTS Season: 6, at Phoenix 6/16 Career: 6, at Phoenix 6/16/18

OFFENSIVE REBOUNDS Season: 5, two times Career: 5, two times

DEFENSIVE REBOUNDS Season: 5, at Indiana 6/24 Career: 5, two times

TOTAL REBOUNDS

Season: 10, at Indiana 6/24 Career: 10, at Indiana 6/24/18

ASSISTS

Season: 2, at Atlanta 6/22 Career: 2, at Atlanta 6/22/18

STEALS

Season: 1, six times Career: 2, three times

BLOCKS

Season: 3, at Phoenix 6/16 Career: 3, at Phoenix 6/16/18

POINTS

Season: 18, at Indiana 6/24 Career: 18, at Indiana 6/24/18 **2018 WNBA Season:** Appeared in 27 games with no starts... Had a career-high18 points and 10 rebounds on 8-of-10 shooting at Indiana (6/24)...Had 17 points and career-high three blocks at Phoenix (6/16)...Had seven rebounds at Phoenix (7/5)...Played career-high 31 minutes at Indiana (6/24).

2017 WNBA Season: Appeared in 23 games with no starts...Had a career-high 13 points at Phoenix (9/1)...Made a career-high five field goals on six attempts in that same game...Had nine points and six rebounds against Chicago (8/25)...Had a career-best seven rebounds against Atlanta (6/10)...Was an efficient 23 of 40 (57.5 percent) from the field...Made 9 of 14 shots in her last three games, averaging 7.3 points and 3.6 rebounds.

Other Professional Experience: Spent the 2017-18 offseason in Russia, averaging 11.9 points and 7.9 rebounds over 23 games for Nadezhda Orenburg.

College: Finished her collegiate career with 1,928 points and 1,209 rebounds...Led the nation in field goal percentage as both a junior (.665) and senior (.690)...Owns Big Ten career field goal percentage mark...Led Maryland to two Final Four appearances (2014, 2015) and three Big Ten regular season and tournament titles...Three-time All-Big Ten First Team (2015, '16, '17)... Played in all 142 games in her collegiate career...11-time Big Ten Player of the Week Honor Roll...Scored in double-figures in 97 games...As a senior (2016-17), averaged 19.9 points and 10.9 rebounds while starting all 35 games ...Was named to the Preseason All-Big Ten Team and the No. 16 Player in the Country by ESPNW...Finalist for the Senior CLASS Award...All-America First Team (AP), and Second Team (ESPNW)...Big Ten ALL-Defensive Team...Led Big Ten with 24 double-doubles...Collected a career-high 20 rebounds against Washington State (11/26)... Named South Point shootout MOP...Tied program scoring record with a career-high 42 points against Penn State (1/11)...Became the fifth player in school history to reach 1,000 career rebounds...Named National Player of the Week by ESPNW, Naismith and USBWA (1/16)...Scored in double-figures in 27 games...Collected 10 or more rebounds in 19 games...Had 12 points and 11 rebounds for her 50th career double-double against Illinois (2/9)...As a junior (2015-16), Named Associated Press and WBCA Honorable Mention All-American...Named to the Preseason All-Big Ten Team, the Wooden Award Preseason Top 30, Wooden Award Midseason Top 20 and the Naismith Early Season, Midseason Lists...Became the 31st player in Maryland history to reach 1,000 career points against Indiana (1/30)...As a sophomore (2014-15), started in all 39 games....Helped Maryland finish the regular season 78-0 in conference play...In her freshman year (2013-14), saw action in every game including 13 starts...Recorded her first career double-doubles on the season....Helped Maryland finish the regular season 50-0 in conference play....In her

Personal: Daughter of Michael and Sanciarhea Jones...Has three siblings - Jarred, Stephanie and Jordan...Mother played volleyball at East Texas State, father played college basketball at Hartford and brother, Jarred, plays basketball at Loyola (Md.)...Came to Maryland because she loved the campus and the coaches and players made her feel like she could help them accomplish great things...Also considered Virginia, Georgetown, South Carolina and Delaware...Kinesiology major...Wants to be a pediatrician...Selected to the World University Games Team in May 2015...Team won gold in Gwangju, South Korea...Averaged 7.7 points, 4.8 rebounds with five steals in the six-game tournament...Ranked No. 48 player overall by Blue Star Report...No. 7 post player and No. 55 overall player in ESPN HoopGurlz's recruit rankings...Averaged 3.5 points, 11.6 rebounds and 4.2 blocks per game through her junior season...Tore her right ACL in January of her senior season...Led team to 3A state championship as a junior...Named Baltimore Sun All-Metro Player of the Year as a junior...First Team All-Metro by The Sun as a sophomore and a junior...695hoops Player of the Year as a sophomore and a junior...Helped lead AAU Team, Fairfax Stars, to the Chicago Tournament of Champions Elite 8, USJN Final Four and Nike National Silver Bracket Final Four in 2012...Attended the Nike Skills Academy in 2011 and 2012 and was named one of top five post players...Team won Chicago Tournament of Champions in 2011...Also played volleyball.

PLAYER PROFILE JONQUEL JONES



Transactions: Drafted sixth overall in the 2016 WNBA Draft by the Los Angeles Sparks on April 14, 2016... Traded to the Connecticut Sun along with the 17th pick in the 2016 WNBA Draft in exchange for Chelsea Gray, the 15th and 23rd picks in the 2016 WNBA Draft and Connecticut's first round pick in 2017.

Career: Remarkable combination of skill-sets...Excellent three-point shooter...Good ball-handler on the perimeter...Can make difficult catches deep in the paint... Scored her 1,000th career point in a win over Washington (7/24/18)... Appeared in her 100th career game against Dallas on August 14, 2018... Already one of the best rebounders in the WNBA...Set WNBA records with 403 rebounds, 11.9 rebounds per game and 280 defensive rebounds during 2017 season... Reached 500 career rebounds at Washington (8/29/17)...Just the 13th player in WNBA history to record a 20-20 game (23 points, 21 rebounds) at Chicago (5/28/17).

SEASON/CAREER HIGHS

MINUTES

Season: 34, vs. Los Angeles 8/19 Career: 37, three times

FIELD GOALS Season: 10, two times Career: 11, at Indiana 7/1/17

FIELD GOAL ATTEMPTS Season: 13, two times Career: 17, two times

3-POINT FIELD GOALS Season: 5, two times Career: 5, two times

3-POINT FIELD GOAL ATTEMPTS Season: 8, vs. New York 8/1 Career: 8, vs. New York 8/1/18

FREE THROWS Season: 5, vs. Minnesota 8/17 Career: 11, vs. Dallas 8/12/17

FREE THROW ATTEMPTS Season: 6 two times Career: 14, vs. Dallas 8/12/17

OFFENSIVE REBOUNDS Season: 9, vs. Chicago 8/12 Career: 10, vs. Los Angeles 6/27/17

DEFENSIVE REBOUNDS Season: 8, at Atlanta 6/5 Career: 16, at Washington 8/29/17

TOTAL REBOUNDS Season: 15, vs. Chicago 8/12 Career: 22, at Washington 8/29/17

ASSISTS Season: 7, vs. Los Angeles 8/19 Career: 7, vs. Los Angeles 8/19/18

STEALS

Season: 3, vs. Las Vegas 5/20 Career: 4, two times

BLOCKS

Season: 4, two times Ca<u>reer: 5, two times</u>

POINTS Season: 27, vs. Dallas 8/14 Career: 29, at Indiana 7/1/17 **2018 WNBA Season:** Appeared in all 34 games for Connecticut with 16 starts...Averaged 11.8 points and 5.5 rebounds per game...Recorded 18 double-figure scoring games on the season including 11 of the last 13 for the Sun...Scored 20 or more points six times...Dished out a career-high seven assists against Los Angeles (8/19)...Made a career-high five threes twice, against Indiana (6/27) and Minnesota (8/17)...Scored a season-high 27 points against Dallas (8/14)...Ranked second in the WNBA in three-point percentage (.467), and set a single-season career-high with 50 made threes on the season - more than she had in her first two previous seasons combined...Collected a season-high 15 rebounds against CHicago (8/12).

2017 WNBA Season: Only Sun player to start all 34 games...Set WNBA records for total rebounds (403), rebound average (11.9) and defensive rebounds (280)...Tied for the WNBA lead with Sylvia Fowles in offensive rebounds (123)...Led the league in rebounding from start to finish...Led the WNBA with 20 doubles-doubles...Only Tina Charles (2010, 2011, 2016) and Sylvia Fowles (2010, 2011) have ever had at least 20 double-doubles in a season...Became just the 13th player in WNBA history to record a 20-20 game, collecting 23 points and 21 rebounds at Chicago (5/28)...Just the second player in WNBA history – Tina Charles did it in 2010 – to have three 20-rebound games in a season...Had a career-high 22 rebounds at Washington (8/29), 21 at Chicago (5/28) and 20 against Atlanta (5/13)...Had career-highs of 29 points and 11 made field goals at Indiana (7/1), six assists at Washington (8/29), five blocks (twice) and 11 free throws against Dallas (8/12)...Established new single-season career highs across the board, including minutes (970), made field goals (181), three-pointers (25), free throws (135), assists (50), steals (29) and blocks (50)...Earned first career WNBA All-Star selection...Twice named WNBA Eastern Conference Player of the Week...Scored in double figures 28 times with 10 games of 20 or more points...Had 23 games with at least 10 rebounds.

2016 WNBA Season: Appeared in 34 games with six starts...Scored in double-figures eight times...Had two 20-point games and two double-doubles...Had career-high 21 points with three made threes at Washington (9/18)...Had career-high 11 rebounds at Minnesota (9/4)... Made three-pointers in eight games...Shot 11 of 33 from behind the arc...Averaged 6.3 points per game...Led Sun with 38 blocks...Was fourth on the team in total rebounds (126) and second in offensive rebounds (61)...Averaged 14.6 points and 5.6 rebounds on 16-of-20 (80 percent) shooting in last three games...Led Sun in rebounding five times.

Other Professional Experience: Spent the 2017-18 offseason in China, averaging a team-high 28.8 points, 18.3 rebounds and 2.9 assists in 33 games for Shanxi Xing Rui.

College: Led the nation in rebounding as a senior, averaging 14.6 per game...Averaged 16.2 points in senior season, which ranked fourth in the Atlantic 10...Also ranked second in the conference in blocks (3.3 per game)...Was the only A-10 player to average a double-double for the third year in a row...Had 18 double-doubles in 23 games as a senior...Finished with 54 double-doubles in 84 games...In program history, ranks third all-time in rebounds (961), fourth in scoring average (15.4 ppg) and fifth in blocked shots (177)...Set a single-game program record with 26 rebounds against Iowa on November 27, 2015...Just the third Colonial ever with 1,000 points, 800 rebounds and 100 blocks...Was a two-time honorable All-American... First George Washington player ever selected in first round of the WNBA Draft...Highest previous draft pick was Ugo Oha at No. 26 by the Connecticut Sun in 2004...Transferred from Clemson after freshman year...Including Clemson statistics, ended college career with 1,249 points and 1,041 rebounds.

Personal: Born in Freeport Bahamas...Full name is Jonquel Orthea Jones...Daughter of Ettamae and Preston Jones...Has two brothers (David and Tino) and four sisters (Danielle, Niya, Juanita and Prestina)... Led Riverdale Baptist to a 35-2 record, a National Christian High School championship and a No. 6 ranking in the POWERADE FAB 50 as a senior...Ranked as the No. 17 overall prospect and No. 4 post player in her class by ESPN HoopGurlz...Averaged 15.7 points and 15.6 rebounds per game as a senior...2012 Gatorade Maryland Player of the Year, Washington Post All-Met Player of the Year and Gazette Player of the Year...Selected to play in the 2012 WBCA All-America Game...McDonald's All-America nominee ...Named to the All-Tournament Teams of the Nike Tournament of Champions and NACA Tournament ...Honor roll student.

PLAYER PROFILE SHEKINNA STRICKLEN



Transactions: Selected No. 2 overall by the Seattle Storm in the 2012 WNBA Draft...Acquired by the Connecticut Sun on January 28, 2015 along with Camille Little in exchange for Renee Montgomery and two first round picks in the 2015 WNBA Draft.

Career: Excellent long-range shooter with a quick release... Tied a WNBA record with eight made three pointers at Dallas on July 22...That set a new franchise record.

SEASON/CAREER HIGHS

MINUTES

Season: 36, at Dallas 7/22 Career: 37, two times

FIELD GOALS Season: 8, at Dallas 7/22 Career: 10, two times

FIELD GOAL ATTEMPTS Season: 13, at Dallas 7/22 Career: 17, at Minnesota 8/4/13

3-POINT FIELD GOALS Season: 8, at Dallas 7/22 Career: 8, at Dallas 7/22/18

3-POINT FIELD GOAL ATTEMPTS Season: 11, at Dallas 7/22 Career: 11, two times

FREE THROWS Season: 2, five times Career: 6, at Washington 8/9/16

FREE THROW ATTEMPTS Season: 4, at New York 6/7 Career: 6, three times

OFFENSIVE REBOUNDS Season: 2, vs. Los Angeles 5/24 Career: 4, three times

DEFENSIVE REBOUNDS Season: 7, at Los Angeles 7/3 Career: 8, three times

TOTAL REBOUNDS Season: 7, at Los Angeles 7/3 Career: 11, at Phoenix 7/13/12

ASSISTS Season: 3, vs. Indiana 5/26 Career: 5, at Phoenix 7/9/14

STEALS Season: 3 two times Career: 5, vs. Seattle 8/8/17

BLOCKS Season: 2, at Dallas 7/22

Career: 3, vs. San Antonio 8/9/13

POINTS Season: 24, at Dallas 7/22 Career: 26, at Tulsa 9/12/13

2018 WNBA Season: Appeared in 34 games with 30 starts...Tied a WNBA record with eight made three pointers at Dallas on July 22, setting a new franchise record...The previous record as seven, held by Stricklen and Nykesha Sales...Had 58 made threes in 2018 for her fourth season with at least 50 made three-pointers...Had a season-high 24 points in the win at Dallas on July 22...Pulled down a season-high seven rebounds at Los Angeles on July 3.

2017 WNBA Season: Appeared in 34 games with a career-high 29 starts...Led the Sun with a career-high 71 three-pointers...Third Sun player to make at last 70 threes...Total was third most in franchise history behind Kara Lawson (74 in 2012) and Katie Douglas (73 in 2006)...Tied a franchise record with seven made threes at Seattle (7/12)...Scored season-high 21 points in that game...Ranked sixth in the WNBA in three-point shooting percentage (.410)...Had 19 multiple three-point games, including eight with four or more made threes...Had a single-season career-high 42 steals...Ranked fifth in scoring (8.6 ppg)...Scored in double-figures 14 times...Scored 1,500th career point at Washington (8/29)...Collected 500th career rebound against Dallas (8/23)...Had 107 rebounds, most since career-high 147 as a rookie in 2012...Had 37 assists, most since 40 in 2012... Played a career-high 926 minutes.

2016 WNBA Season: Appeared in 28 games without a start...Third on Sun with 27 made threes...Made 200th career three-pointer at Phoenix (6/29)...Collected 100th career steal against Dallas (9/16)...Had season-high three made threes four times... Reached double figures three times...Scored season-high 12 points at Seattle (6/24)... Missed four games with right knee injury (5/28-6/5).

2015 WNBA Season: Appeared in 34 games without a start...Strong candidate for WNBA Sixth Player of the Year Award...Led the Sun with 51 made three-pointers...Had 24 games with at least one made three, 14 games with at least two made threes, eight with at least three, four with at least four, and was a season-best 5 of 10 from threepoint range at Washington (7/19)...Was 41 of 96 (42.7 percent) from three-point range during 17-game stretch from July 14th against Minnesota to August 27th against Phoenix...Scored game-winning basket on buzzer-beating putback against Seattle (7/31)... Reached 1,000 career points against Washington (8/7)...Collected his 100th career assist against Indiana (7/28)...Had 15 double-figure scoring games...Had a season-high 19 points at Washington (7/19).

2014 WNBA Season: Appeared in 33 games with 10 starts for Seattle...Established career highs for field goal (43), three-point (38.5) and free throw (73.1) shooting percentages...Scored a season-high 20 points against Indiana (7/31), tying a career high with six made threes on nine attempts.

2013 WNBA Season: Appeared in 34 games with 21 starts for Seattle...Started last 21 games...Averaged 10 points per game... Scored a career-high 26 points against Tulsa (9/12), hitting a career-best six three-point field goals...Scored in double figures 16 times.

PLAYER PROFILE SHEKINNA STRICKLEN

2012 WNBA Season: Appeared in 34 games with three starts for Seattle...Scored five points in her debut...Averaged 8.1 points per game, the most by any Storm rookie since Sue Bird in 2002...Led the Storm with 13 points in their first playoff game.

College: Wooden Award and Wade Trophy finalist...All-SEC First Team pick during 2011-2012 season...SEC's No. 2 scorer and top 10 finisher in rebounds and three-point field goal percentage...Named SEC Player of the Year by the league's coaches and to the All-SEC First Team by the coaches and AP as a junior...Named a State Farm All American becoming the 20th Lady Volunteer to earn the honor...Named a USBWA All-American and a Third Team All-American by the Associated Press... Was the SEC Tournament MVP after recording 16 points per game and 5 rebounds per game...Named Associated Press Second Team All-SEC as a sophomore...Named Freshman of the Year by the U.S. Basketball Writers Association...Selected to the SEC All-Freshman Team by the league's coaches as a unanimous selection...Scored a career-high 27 points against Stanford on12/20/11.

Other Professional Experience: Has played overseas in the Turkish Basketball League for Hatay, as well as in the South Korean League for the Shinhan Bank S-Birds and for the KB Stars...Was a member of the 2008 USA Women's U18 National Team.

Personal: Full name Shekinna Paries Stricklen...Daughter of Wayne and Karen Stricklen...Has an older brother Joshua...Majored in Sociology and Criminal Justice in college...Was a member of the Beta Club and Student Council in high school.



PLAYER PROFILE ALYSSA THOMAS



Transactions: Selected by the New York Liberty with the fourth overall pick in the 2014 WNBA Draft...Traded to the Sun just after being selected along with Kelsey Bone and New York's first round pick in the 2015 WNBA Draft for Tina Charles.

Career: Quick forward can also beat defenders off the dribble... Strong athlete...Great jumping ability...Can finish from difficult positions...Very good rebounder who contests well in traffic... Scored 1,500th point against New York (7/11/18)...Reached 500 career rebounds against Minnesota (5/26/17)...Surpassed 400 career assists against Chicago (8/12/18)...Topped 150 career steals against Seattle (8/8/17)... Named a WNBA All Star for the first time in 2017... Joined distinguished company in 2018 - Candace Parker and Tamika Catchings - becoming just the third player in WNBA history to average 10 points (10.3 ppg), eight rebounds (8.1 rpg) and four assists (4.2 apg).

SEASON/CAREER HIGHS

MINUTES

Season: 38, vs. Atlanta 7/15 Career: 40, at Phoenix 6/19/15

FIELD GOALS Season: 10, at Dallas 8/8 Career: 10, at Dallas 8/8/18

FIELD GOAL ATTEMPTS Season: 17, at Dallas 8/8 Career: 20, at Washington 8/29/17

3-POINT FIELD GOALS Season: ---Career: 1, at San Antonio 8/1/14

3-POINT FIELD GOAL ATTEMPTS Season: 1, vs. New York 8/1 Career: 1, nine times

FREE THROWS Season: 6, vs. New York 7/11 Career: 9, vs. Chicago 6/25/14

FREE THROW ATTEMPTS Season: 12, vs. New York 7/11 Career: 13, two times

OFFENSIVE REBOUNDS Season: 5, at Chicago 6/1 Career: 8, at Phoenix 6/19/15

DEFENSIVE REBOUNDS Season: 17, at Atlanta 6/5 Career: 17, at Atlanta 6/5/18

TOTAL REBOUNDS Season: 17, two times Career: 17, two times

ASSISTS Season: 10, vs. Phoenix 7/13 Career: 10, vs. Phoenix 7/13/18

STEALS Season: 3, two times Career: 7, at San Antonio 7/5/17

BLOCKS Season: 2, three times Career 4, at San Antonio 6/3/17

POINTS Season: 22, at Dallas 8/8 Career: 26, at Washington 8/29/17 **2018 WNBA Season:** Appeared in 24 games with 24 starts...Missed 10 games with a shoulder injury suffered against Washington (6/13)...Topped 100 assists for the second straight season...Had single-season career-high rebound average (8.1 rpg)...Reached double figures in 14 games...Had five double-doubles...Had a career-high 17 rebounds twice...Pulled down at least 10 rebounds in seven games...Had a career-high 10 assists against Phoenix (7/13)...Led the Sun in rebounds in eight games and shared for high honors three times...Led the team in assists six times, sharing for the team high once...Led the team in scoring three times...Flirted with a triple-double (18 points, eight rebounds, eight assists) in win over Minnesota (8/17) that clinched home playoff game...Named Eastern Conference Player of the Week after averaging 16.7 points, 10 rebounds and 4.3 assists in first three games of the year.

2017 WNBA Season: Appeared in 33 games with 33 starts...Missed game at Indiana (5/20) because of concussion protocol...Averaged career-high 14.8 points...Led the Sun with career highs of 147 assists, 188 made field goals, 52 steals and 982 minutes...Second on the team with career-highs of 225 rebounds, 114 made free throws and 13 blocks...Had five double-doubles...Had at least five assists in 20 games...Had five games with at least eight assists...Had a career-high 26 points with 10 rebounds and five assists at Washington (8/29)...Had a career-high 13 rebounds against Dallas (8/12)...Tied a franchise record with a career-high seven steals at San Antonio (7/5)... Had a career-high nine assists against Seattle (6/29)...Scored in double figures 27 times, including streaks of 14 games and 12 games in a row...Scored 1,000th career point against Minnesota (6/17)...Earned first WNBA All Star selection...Twice named Eastern Conference Player of the Week.

2016 WNBA Season: Appeared in 31 games with 31 starts...Missed three games with a concussion suffered at Atlanta (6/12)...Set new career highs for points (343), scoring average (11.1 ppg.), rebounds (187), rebound average (6.0 rpg.), assists (70), assist average (2.3 apg.), steals (44), field goals (130), free throw attempts (131) and field goal percentage (48.7)...Had two double-doubles...Scored in double-figures a career-high19 times...Had career-high 12 rebounds against Los Angeles (7/15)...Had career-high seven assists twice.

2015 WNBA Season: Appeared in 24 games with 23 starts...Missed 10 games with shoulder injury suffered against Tulsa (8/12)...Returned to average nine points and six rebounds in last two games...Second on the team in rebound average (5.3 rpg.)...Third on the team in scoring average (8.8 ppg.)...Led the Sun in free throws made (72) and attempted (104), despite missing 10 games...Led the Sun in offensive rebounds (61)... Tied a career-high with 11 rebounds at Washington (8/9)...Had a career-high eight offensive rebounds at Phoenix (6/19)...Had a career high eight defensive rebounds at Los Angeles (6/21)...Had 12 double-figure scoring games, including four in a row from June 11-19th...Played career-high 40 minutes at Phoenix (6/19)...Had 12 games with five or more rebounds...Averaged over seven rebounds during six-game stretch from 6/16-7/2.

2014 WNBA Season: Appeared in 34 games with 28 starts...Was second on the team in minutes (927)...One of the top rookies in the Class of 2014...Voted to WNBA All-Rookie team...Ranked third on the Sun in rebounds (5.1 per game), and fourth on the team in scoring (10 ppg.)...Reached double figures 15 times, including eight of the last nine games...Scored a career-high 24 points against Tulsa (7/3)...Collected first double-double with 23 points and a career-high 11 rebounds in a victory over Chicago (6/25)...Had 18 games with five or more rebounds.

PLAYER PROFILE ALYSSA THOMAS

Other Professional Experience: Spent the 2017-18 offseason back in South Korea playing for Samsung Life Blue Minx...Returned to South Korea for the 2016-17 offseason, averaging 15.3 points and 10.3 rebounds in 28 games for Samsung Life Blue Minx...Averaged 16 points and 10.1 rebounds per game in Turkey for Yakin Dogu in 2015-16...Played in South Korea during the 2014-15 offseason for KEB Hanabank Bucheon...Averaged 19.0 points, 11.1 rebounds and 3.6 assists in 30 games.

College: Three-time AAC Player of the Year...Two-time WBCA Coaches' All-American...First Team AP All-American as a senior...Second Team AP All-American as a junior...2011 AAC Rookie of the Year... Wrapped up her career at Maryland as the all-time leader in eight statistical categories – games started (135), points (2,356), points per game (17.5), field goals made (890), field goals attempted (1,868), free throws made (557), rebounds (1,235) and double-doubles (60)... Her scoring and rebounding totals are the most for any Maryland player, male or female...Had six triple-doubles in her career...Is just one of three players in NCAA history to have six or more triple-doubles in her career...Three-time All-ACC Tournament Team member... ACC Tournament MVP in 2012...Nine-time ACC Player of the Week... Seven time ACC Rookie of the Week as a freshman...Ninth player in Maryland program history to have her jersey honored in the rafters on March 2, 2014...Helped lead the Terrapins to a record of 109-28 during her career, including four NCAA Tournament appearances, three Sweet Sixteens, two Elite Eights and the 2014 Final Four.

Personal: Daughter of Bobby Thomas and Tina Klotzbeecher-Thomas...Has two siblings, Devin and Alexia...Devin played basketball at Wake Forest...Devin broke a backboard on Feb. 16, 2014 and was SportsCenter's No. 1 play...Alyssa's block vs. Duke was No. 1 three days later...Family Science major...Sports hero is Michael Jordan...2010 Parade All-American 1st team...unanimous 2010 ESPN All-American...2010 USA Today All-American...2010 Pennsylvania AAAA State Player of the Year...Three-time Penn. AAAA 1st team All-State (2008, '09, '10)...Averaged 24.3 points per game and 12.8 rebounds per game as a senior...Finished as school's all-time leading scorer accumulating 2,291 points...Amassed 1,390 rebounds, 452 assists and 372 steals...Part of high school's all-time winningest class with 106 victories in four years...Made All-District all four years...District MVP in 2009 and 2010...Led school to second straight District title in 2010, as well as the state semi-finals...Led high school to 2008 Penn. AAAA State Championship as a sophomore...Three-time Mid-Penn Conference Player of the Year...Recognized by pennlive.com as one of the decade's best high school athletes in Pennsylvania.



PLAYER PROFILE JASMINE THOMAS



Transactions: Selected by the Seattle Storm with the 12th pick overall in the first round of the 2011 WNBA Draft ... Traded to the Washington Mystics on April 29, 2011 ... Traded to the Atlanta Dream on Feb. 19, 2013...Resigned with the Dream on March 19, 2015...Traded to the Connecticut Sun on April 16, 2015 in exchange for Brittany Hrynko.

Career: Smart, durable point guard who played first 204 games of her WNBA career before missing a game at Indiana (5/20/17)...Has great leadership qualities...Athletic and relentless defender...Hard worker has steadily improved her skills...Put together three straight career years for the Sun...Earned WNBA All Star recognition for the first time in 2017...Reached 900 career assists against Chicago (8/12/18)...Scored her 2,500th career point against Los Angeles (8/19/18)...Needs 21 rebounds for 800.

SEASON/CAREER HIGHS

MINUTES

Season: 38, vs. Phoenix 7/13 Career: 45, vs. Washington 6/14/16

FIELD GOALS Season: 12, vs. Las Vegas 8/5 Career: 12, two times

FIELD GOAL ATTEMPTS Season: 20, at Seattle 6/15 Career: 20, two times

3-POINT FIELD GOALS Season: 5, vs. Las Vegas 8/5 Career: 5, two times

3-POINT FIELD GOAL ATTEMPTS Season: 9, at Seattle 6/15 Career: 10, at New York 6/23/17

FREE THROWS Season: 8, at Atlanta 6/22 Career: 8, three times

FREE THROW ATTEMPTS Season: 9, at Atlanta 6/22 Career: 9, at Atlanta 6/22/18

OFFENSIVE REBOUNDS Season: 4, at Dallas 7/22 Career: 4, at Dallas 7/22/18

DEFENSIVE REBOUNDS Season: 5, five times Career: 8, vs. San Antonio 6/19/16

TOTAL REBOUNDS Season: 9, at Dallas 7/22 Career: 9, four times

ASSISTS Season: 9, two times Career: 11, vs. Atlanta 6/10/17

STEALS Season: 4, two times Career: 7, at Atlanta 6/7/15

BLOCKS Season: 3, at Seattle 6/15

Career: 4, vs. New York 8/29/15

POINTS Season: 30, vs. Las Vegas 8/5 Career: 30, vs. Las Vegas 8/5/18 **2018 WNBA Season:** Started all 34 games for the third time in four years with the Sun...Was second on the team in scoring (12.9 ppg)...Led the Sun with 163 assists, the second best total of her career...Third on the team with 46 made three-pointers...Had a career-highs for made free throws (71) and attempts (83)...Led the Sun with 37 steals...Scored in double figures 25 times...Had a career-high 30 points against Las Vegas (8/5)...Had 15 games with at least five assists, including two games with nine...Averaged 6.75 assists over the last four games of the regular season...Helped Sun clinch playoff bye with game-high 27 points on career-high-tying five made threes with five rebounds and five assists during win over Los Angeles (8/19)...Had 12 games with multiple three-pointers...Led the Sun in assists in 14 games, sharing the lead in two other games.

2017 WNBA Season: Appeared in 32 games with 31 starts...Missed one game to attend a wedding (at Indiana, 5/20) and one game because of an ankle injury (Seattle, 8/8)...Averaged career-high 14.2 points per game...Second on the Sun with career-highs of 54 made threes and 51 steals...Ranked seventh in the WNBA in three-point shooting percentage (.403)...Had 13 multiple three-point games...Second on the Sun in assists (139) and third in scoring... Scored a career-high 29 points against Seattle (6/29) ...Had a career-high 11 assists against Atlanta (6/10)...Made a career-high 12 shots against the Storm (6/29)...Had career-high five made threes at Minnesota (5/23)...Scored in double figures 26 times...Scored 20 or more points five times...Scored her 2,000th career point against Phoenix (8/12)...Had 14 games with at least five assists...Recorded career assist No. 750 against at Washington (8/29)...Thomas had played every game since entering the WNBA (205 straight) until missing game at Indiana (5/20) to attend her brother's wedding...Earned first WNBA All Star selection...Earned one Eastern Conference Player of the Week selection.

2016 WNBA Season: Started all 34 games for the second straight year...Finished second in the WNBA with career-best assist average (5.1 per game)...Was third on Sun in scoring average (11.7ppg)...Overwhelmingly surpassed career year of 2015 with new benchmarks for points (398), scoring average, steals (43), assists (172), rebounds (140), made free throws (68), made field goals (150) and minutes (1,091)...Single-season high of 21 double-figure scoring games... Narrowly missed triple double with 11 points, career-high 10 assists and career-high-tying nine rebounds against San Antonio (6/19)...Had 10th rebound in hands for a second after missed free throw at end of game, but couldn't hold on...Tied career-high with 21 points against Indiana (9/13)...Tied career high with nine rebounds (twice)...Tied career-high with three made threes against Fever (9/13)...Set new career-high for minutes (45) against Washington (6/14)... Tied career high with a least five assists...Led Sun in scoring five times...Led Sun in rebounds four times.

2015 WNBA Season: One of two Sun players to start all 34 games...Set new single-season career highs for assists (133), rebounds (127), defensive rebounds (108), steals (41), blocked shots (14) and minutes (907)...Second time she has had 100 assists and rebounds in a season... Scored 1000th career point at Seattle (6/16)...Collected 100th career steal at Washington (6/5)...Set new franchise record with a career-high seven steals at Atlanta (6/7)...Set new single-game career high with eight made free throws on eight attempts against Los Angeles (6/26)...Had career-high 21 points against Phoenix (8/27)...Tied career-high with eight assists at San Antonio (9/4) and Washington (8/7)...Had 19 assists with just five turnovers in last three games...Scored in double figures 11 times.

2014 WNBA Season: Played in all 34 games, starting 23...Averaged 4.8 points, 2.1 rebounds and 1.6 assists per game...Scored in double-figures five times...Recorded season-highs in points (17) and assists (4) with four rebounds against Indiana (5/25).

In The Playoffs: Averaged 7.3 points, 3.0 rebounds and 3.3 assists in three playoff games, including two starts ... Had nine points, seven boards and six assists in Game 2 victory over Chicago.



PLAYER PROFILE JASMINE THOMAS

2013 WNBA Season: Played in all 34 games, starting 29...Averaged career-bests of 8.5 points, three rebounds and 3.1 assists...Ranked second on the team and 15th in the WNBA in assists...Had 12 double-figure scoring games, including tying her career best with 19 points Sept. 2 vs. Los Angeles...Led the team in assists and steals six times each

In The Playoffs: Started all eight playoff games, averaging 6.4 points, 2.9 rebounds and 2.0 assists.

2012 WNBA Season: Played in all 34 games, starting 23...Averaged 8.2 points, 2.8 assists and 2.4 rebounds per game...Finished the season strong, averaging 11.8 points, 3.0 boards and 2.9 assists in nine September games... Scored in double figures 10 times, including a season-high 18 Sept. 1 at New York ... Had a career-best eight assists Aug. 19 vs. Chicago ... Led the team in assists nine times, and in scoring twice.

2011 WNBA Season: Played in all 34 games, starting last six ... Finished sixth among all rookies in minutes per game (19.3), seventh in points per game (6.4), and fourth in assists per game (1.88) ...Scored a career-high 19 points on Sept. 2 at Atlanta ... Dished out a then-career-high five assists on four occasions ...Led team in scoring in two games ...Led team in assists seven times ...Posted eight double-figure scoring games ...Played a career-high 38 minutes in her first start of the season against Minnesota on Aug. 30.

Other Professional Experience: Played in Turkey during the 2017-18 offseason, averaging 17.5 points, 5.0 assists and 4.7 rebounds in 23 games for OGM Orman Genclik Ankara...Averaged 16.5 points, 7.2 rebounds and 6.1 assists in Israel with Bnot Hertzeliya in 2015-16...Spent the 2014-15 offseason in Turkey with Ormanspor, where she averaged 8.1 points, 2.8 rebounds and 2.1 assists...Played in Russia for Chevakata Vologda in 2012-13...Averaged 8.0 points, 3.8 rebounds and 2.3 assists in 23 Russian League games and 10.7 points, 3.4 rebounds and 3.1 assists in 12 EuroCup games... Averaged 11.1 points, 4.6 rebounds and 7.2 assists in EuroLeague games and 12.2 points, 4.6 rebounds and 2.3 assists in league play for Slovakian League member Brno in the 2011-12 offseason.

College: Trained with the USA National team during April of 2010 as a member of the USA Select Team ...Started 120-of-137 games played in her four years...Finished her career starting 96 straight contests ...Became just the fourth Blue Devil to notch over 1,300 points, 400 rebounds, 400 assists, 200 steals and 50 blocks (Alana Beard, Monique Currie and Katie Meier) ...One of only two Blue Devils to notch 100 or more steals in a single season (Alana Beard) ...Named an Academic All-American as a junior and senior, and Academic All-Imerica on two occasions ...Received the Kay Yow Award as the Women's Basketball Scholar-Athlete of the Year as a junior and senior ...In 51 games against ranked opponents, posted double-figure scoring 39 times, including ten 20+ scoring contests ...Became only the second Blue Devil to be named ACC Tournament MVP on two occasions (Iciss Tillis)...Ranked seventh in Duke history in career points (1,704) and field goals attempted (538) and minutes (4,109), third in three-point field goals made (180) and steals (287), tied for fourth in games started (120), fifth in assists (449) and tied for fifth in games played (137) ...Ranked eighth and 10th in

Duke single-season scoring with 577 points in 2009-10 and 543 points in 2010-11 ...Second and third in season field goals attempted with 532 in the 2009-10 season and 513 in 2010-11 ...Tied for third and fifth in three-point field goals with 65 in 2010-11 and 63 in 2009-10 ...Fifth and sixth in three-point field goals attempted with 177 in 2009-10 and 166 in 2010-11 ...Eighth in assists with 146 in 2009-10 ...Fourth and tied for fifth in steals with 100 in 2009-10 and 85 in 2010-11 ...First and second in season minutes with 1,172 in 2010-11 and 1,168 in 2009-10.

Personal: Full name is Jasmine Loretta Thomas...Born September 30, 1989 in Fairfax, Va....Daughter of Johnnie and Sharon Thomas ... Has one brother, Darrell...Four-year letter-winner at Oakton High School in Vienna, Va., where she led her squad to a 101-11 mark ... Named 2007 EA Sports, USA Today, Street & Smith's and Parade first team All-America ...Gatorade State Player of the Year, AP State Player of the Year and D.C. All-Met Player of the Year as a senior ...McDonald's All-America ...Named MVP of the McDonald's game with 16 points, nine rebounds and six assists ...Played in the WBCA H.S. All-America game scoring nine points and totaling five rebounds ... Two-time District Defensive Player of the Year as a junior and senior ...Earned four-time All-District, District Player of the Year, first team All-Defensive, District Tournament Team, first team All-Region, Region Player of the Year, VHSCA first team All-State and Associated Press (AP) AAA first team All-State ...Collected career totals of 2,598 points (23.2), 910 rebounds (8.1), 519 steals (4.6), 504 assists (4.4) and 181 blocks (1.6) ... Over her career, notched five triple-doubles, including two during her senior year ...In the state record books, she was second in points (2,598), third in assists (504), third in steals (519) and 10th in three-point field goals made (124) ...Registered 56 career double-doubles ...Led Oakton to the regular season championship each of her four years and district tournament championship as a sophomore, junior and senior ... Set school game records for points (36), assists (12), steals (11) and rebounds (17) ... Set school season records for points (781) ... Notched school career records for points, assists, steals and rebounds ... As a senior, averaged 26.2 points, 8.2 rebounds, 5.1 steals, 4.8 assists and 1.5 blocks ... Her 781 points as a senior ranked sixth alltime in state history ...Led Oakton to a 27-3 mark and totaled 16 double-doubles during senior year ... Named Sportswoman of the Year by the Fairfax County Women in Sports Awards.



PLAYER PROFILE MORGAN TUCK



Transactions: Drafted third overall in the 2016 WNBA Draft by the Sun on April 14, 2016.

Career: Good long range shooter...Played full 34 games for the first time in 2018...Knee injuries forced her to miss 20 games the first two seasons of her career... Scored 500th career point, made 50th three-pointer and pulled down 200th career rebound, all against Los Angeles (8/19/18). SEASON/CAREER HIGHS

MINUTES

Season: 28, at Phoenix 6/16 Career: 41, vs. Washington 6/14/16

FIELD GOALS Season: 8, two times Career: 8, three times

FIELD GOAL ATTEMPTS Season: 15, at Las Vegas 7/8 Career: 18, vs. Atlanta 5/13/17

3-POINT FIELD GOALS Season: 4, two times Career: 4, two times

3-POINT FIELD GOAL ATTEMPTS Season: 7, at Las Vegas 7/8 Career: 7, at Las Vegas 7/8/18

FREE THROWS Season: 3, two times Career: 4, four times

FREE THROW ATTEMPTS Season: 4, two times Career: 6, at New York 7/17/16

OFFENSIVE REBOUNDS

Season: 3, two times Career: 5, at Atlanta 6/12/16

DEFENSIVE REBOUNDS Season: 6, vs. Las Vegas 8/5 Career: 8, at Minnesota 5/23/17

TOTAL REBOUNDS Season: 8, at Phoenix 7/5 Career: 10, at Minnesota 5/23/17

ASSISTS Season: 3, vs. Las Vegas 8/5 Career: 5, at Dallas 7/20/16

STEALS Season: 3, at Chicago 6/1 Career: 3, two times

BLOCKS Season: 1, four times Career: 1, six times

POINTS Season: 20, two times Career: 21, vs. Atlanta 5/13/17 **2018 WNBA Season:** Appeared in 34 games with one start...Had eight double-figure scoring games...Had season high 20 points twice, at Phoenix (6/16) and Las Vegas (7/7)...Had season-high eight rebounds at Phoenix (7/5)...Had career-high four made three-pointers at Las Vegas (7/7) and Minnesota (7/15)...Established new career highs for minutes (462), made field goals (80), three-pointers (22), rebounds (78) and steals (14)...Tied a career high twice, making eight field goals at Phoenix (6/16) and Las Vegas (7/7).

2017 WNBA Season: Appeared in 22 games with five starts...Missed 12 straight games with a knee contusion (5/31-7/8)...Started the season with a career-high 21 points against Atlanta (5/13)...Was averaging 11.8 points through five games before injury...Had first career double-double (12 points, 10 rebounds) at Minnesota (5/23)...Scored nine points at Los Angeles (9/3), the most in 17 games after returning from her injury.

2016 WNBA Season: Appeared in 26 games with three starts...Missed last eight games of season after hurting left knee at Atlanta (8/28)...Surgery to repair cartilage damage was September 13th at the UConn Health Center...Had six double-figure scoring games...Scored career-high 20 points on career-best eight made field goals against Seattle (6/10)...Career-high seven rebounds at Chicago (5/14)...Had three made field goals twice...Played career-high 41 minutes against Washington (6/14).


Other Professional Experience: Spent the 2017-18 offseason in China, averaging a teamhigh 29.5 points and 9.0 rebounds in 26 games for Shaanxi Tianze.

College: Won four NCAA Championships while at Connecticut...Earned WBCA All-American and Associated Press Second Team All-America honors as a senior...Named the 2015-16 American Athletic Conference Sportsmanship Award recipient...Earned NCAA All-Tournament Team honors in 2015 and 2016...An All-Conference First Team selection following the 2015-16 and 2014-15 seasons...Wrapped up her senior season with an assist to turnover ratio of 2.1 to 1, the second-best mark in the American Athletic Conference...Averaged 13.7 points and 5.7 rebounds during her senior campaign...As a junior in 2014-15, led the American Athletic Conference with a 59.6 percent field goal shooting percentage, fifth in the nation...Scored in double-figures 59 times in her final two seasons, including the last 10 games of each year...Struggled through a knee injury as a freshman, averaging 6.4 points and 3.4 rebound in 35 games...Missed all but eight games of her sophomore season due to knee injuries which led to surgery...Averaged 7.5 points and 2.4 rebounds in those eight games.

USA Basketball: Helped Team USA win gold at the 2011 and 2013 U19 World Championships...Won a gold medal with the U18 National Team in 2012...Member of the 2010 USA U17 World Championship Team that posted a perfect 8-0 record in the inaugural FIBA U17 World Championship...Started five games and averaged 7.4 points and 5.0 rebounds in fewer than 18 minutes a game en route to helping the US win gold.

Personal: Born April 30, 1994 in Grand Rapids, Mich....Daughter of Lydia and David Tuck... Father played basketball at Ferris State University...Has one sister, Taylor, who played basketball at the University of Illinois...A business major at Connecticut...2011-12 McDonald's, Parade Magazine, USA Today and WBCA All-American...Honored as the Gatorade Illinois Player of the Year and as a MaxPreps All-American in 2012 USA Today All-USA second team (2010) and third team (2011)...Attended Bolingbrook High School (Ill.), where in four varsity seasons, she compiled 2,342 points, 948 rebounds and 167 assists and a 110-9 overall record...Won three consecutive AAAA state titles (2009, 2010 & 2011), narrowly missing out on four in a row when Bolingbrook fell in the playoffs to the eventual state champion in quadruple overtime during her senior season.

PLAYER PROFILE COURTNEY WILLIAMS



Transactions: Drafted eighth overall in the 2016 WNBA Draft by the Phoenix Mercury on April 14th...Traded to the Connecticut Sun along with the draft rights to Jillian Alleyne and Phoenix's second round pick in the 2017 WNBA Draft, from the San Antonio Stars for Kelsey Bone.

Career: Quick guard with great leaping ability...Good rebounder for her size...Quick hands... Thrives in transition...Can score from anywhere on the floor.... Has had 10 rebounds five times in her career...Needs seven more points to reach 1,000...Needs nine assists for 200...Needs four rebounds for 400.

SEASON/CAREER HIGHS

MINUTES Season: 35, two times Career: 38, vs. Atlanta 6/10/17

FIELD GOALS Season: 15, vs. Washington 6/13 Career: 15, vs Washington 6/13/18

FIELD GOAL ATTEMPTS Season: 29, vs. Washington 6/13 Career: 29, vs Washington 6/13/18

3-POINT FIELD GOALS Season: 4, vs. Washington 6/13 Career: 4, vs. Washington 6/13/18

3-POINT FIELD GOAL ATTEMPTS Season: 10, vs. Washington 6/13 Career: 10, vs Washington 6/13/18

FREE THROWS Season: 3, two times Career: 5, vs. New York 6/14/17

FREE THROW ATTEMPTS Season: 5, vs. Indiana 6/27 Career: 6, vs. New York 6/14/17

OFFENSIVE REBOUNDS Season: 4, two times Career: 4, three times

DEFENSIVE REBOUNDS Season: 10, vs. Washingotn 7/24 Career: 10, vs. Washingotn 7/24/18

TOTAL REBOUNDS Season: 10, four times Career: 10, five times

ASSISTS Season: 6, three times Career: 6, four times

STEALS Season: 2, six times Career: 3, at New York 9/9/16

BLOCKS Season: 1, two times Career: 2, vs. Dallas 8/23/17

POINTS Season: 34, vs. Washington 6/13 Career: 34, vs Washington 6/13/18 **2018 WNBA Season:** Appeared in 30 games with 29 starts...Was third on the team in scoring (12.6 ppg), third in assists (90) and fourth in rebounds (178)...The scoring, rebound (5.9) and assist (3.0) averages were all career highs...Set franchise record with 15 made field goals while scoring the most points in regulation (34) in the history of the franchise against Washington (6/13)...Had 18 double-figure scoring games...Had a career-high four made three-pointers against Washington (6/13)...Had three double-doubles...Pulled down a career-high 10 rebounds four times in 2018. It was the fifth time in her WNBA career she has had that many rebounds...Led the Sun in rebounds eight times...Led the Sun in scoring four times...Set new single-season career highs for rebounds (178). assists (90) and made threes (20).

2017 WNBA Season: Appeared in 34 games with 28 starts...Was fourth on the Sun with a career-high scoring average (12.3 ppg), and third in total rebounds (142), made field goals (185) and assists (71)...Registered career highs in all of those categories...Also career highs for minutes (884), made threes (12), made free throws (36) and steals (19)...Had career-high 12 made field goals and 27 points, including 15 in the fourth quarter, of a comeback win against Seattle (8/8)...Had 23 double-figure scoring games...Led the Sun in scoring six times...Had career 12 made field goals Had career-high 10 rebounds with 23 points on 10 of 11 shooting at San Antonio (6/3)...Had five or more rebounds in 17 games...Scored 500th career point at Atlanta (8/15)...Pulled down 200th career rebound against Chicago (8/23)...Had 100th assist at Los Angeles (9/3).


2016 WNBA Season: Appeared in 19 games without a start for Connecticut...Appeared in 25 games overall, including six with Phoenix...Reached double figures in seven games with Sun...Had career-high 20 points and eight made field goals at New York (9/9)...Had career-high seven rebounds twice...Had eight games with at least five rebounds...Averaged 11 points, 6.5 rebounds and four assists over the last two games of season...Averaged 10.1 points per game in September.

Other Professional Experience: Spent the 2017-18 offseason in Australia, averaging a teamhigh 21.3 points, 6.9 rebounds and 4.0 assists in 22 games for the Perth Lynx.

College: Completed four-year career ranked second in points (2,304), third in rebounds (931), sixth in assists (318), seventh in blocks (93) and 12th in steals (163)...Owns top two single-season totals (763 as a senior, 710 as a junior) in USF history...Fifth all-time in three-point shooting percentage (.426)...Highest WNBA draft pick in USF program history...Reached double-figures in 33 of 34 games as a senior...Had 23 games with 20 or more points...Had five games with 30 or more points...Set program NCAA Tournament record with 31 points in 48-45 win over Colorado State in first round of 2016 tournament...Averaged 22.4 points as a senior...Averaged 21.3 points over the last two seasons at USF.

Personal: Daughter Michele and Donald Williams...Has one sister, Doniece Williams... At Charlton County High, scored 42 points, breaking single-game school record set by her mother 22 years earlier...Named All Region Player of the Year and All State as a senior...Was a first team All-Region selection as a freshman...Graduated high school with honors...Also recruited by Auburn...Selected as one of 12 players to compete for the United States in the 2015 World University Games in South Korea...Williams helped the USA win gold by posting double-doubles against Japan and Canada in the semis and finals, respectively.

PLAYER PROFILE LAYSHIA CLARENDON



Transactions: Drafted by the Indiana Fever in the first round (ninth overall) in the 2013 WNBA Draft on April 15, 2013...Traded from Indiana to Atlanta for 2017 2nd round pick on May 11, 2016... Traded to the Connecticut Sun along with a second round pick in the 2019 WNBA Draft from Atlanta in exchange for Alex Bentley on July 9, 2018.

Career: Talented and savvy guard with a great reputation as a leader on and off the court...Has played six seasons in the WNBA, recording 1,318 points, 563 assists and 510 rebounds in 189 games.

SEASON/CAREER HIGHS

Minutes Season: 26, at New York 6/19

Career: 41, vs. Dallas 7/8/16 FIELD GOALS

Season: 6, two times Career: 11, vs. Indiana 7/7/17

FIELD GOAL ATTEMPTS Season: 10, at Chicago 6/27 Career: 10, at Chicago 6/27/18

3-POINT FIELD GOALS Season: 1, two times Career: 3, two times

3-POINT FIELD GOAL ATTEMPTS Season: 2, three times Career: 5, two times

FREE THROWS Season: 5, two times Career: 8, Dallas 5/27/16

FREE THROW ATTEMPTS Season: 8, vs. Connecticut 6/22 Career: 8, vs Connecticut 6/22/18

OFFENSIVE REBOUNDS Season: 2, Four Times Career: 4, three times

DEFENSIVE REBOUNDS Season: 4, vs. Connecticut 6/5 Career: 8, two times

TOTAL REBOUNDS Season:5, vs. Connecticut 6/22 Career: 10, vs. Phonenix 7/25/17

ASSISTS Season: 5, two times Career: 14, vs. Seattle 8/23/17

STEALS Season: 3, two times Career: 4, at Minnesota 8/3/17

BLOCKS Season: ---Career: 1, six times

POINTS Season: 14, vs. Minnesota 8/17 Career: 27, vs. Indiana 7/7/17 **2018 WNBA Season:** Played in 18 games for Atlanta before being traded to Connecticut, where she finished out the season over 15 games with the Sun...Averaged 4.8 points and 2.2 assists in 16.6 minutes per game on the season...Scored a season-high 14 points against Minnesota (8/17)...Collected her 500th career rebound against New York on August 1st.

2017 WNBA Season: Played in all 34 games with 33 starts for the Dream...Averaged 10.7 points per game...Finished second in the league with 6.6 assists per game...Set a new single-season franchise record with 226 assists and her 6.6 assists per game... Dished out a team record 14 assists and scored 17 points against Seattle (8/23)...Recorded a double-double (14 points, 10 assists) in first All-Star appearance (7/22)...Finished with first career double-double with 21 points and 10 assists at Phoenix (7/13)... Led Dream with career-high 27 points, eight rebounds and six assists in win over Indiana (7/7)...Named Eastern Conference Player of the Week (5/22).

2016 WNBA Season: Clarendon started 32 of 34 games for the Dream...Averaged 10.4 points, 4.3 rebounds and 3.5 assists in 28.2 minutes per game...Scored a then career-high 19 points in five contests during the season...Tallied a season-high nine assists along with matching her season-high 19 points against Connecticut (6/12).

2015 WNBA Season: Appearend in 29 games with 12 starts for Indiana...Averaged 6.7 points, 2.7 rebounds and 2.0 assists...Finished with a season-high 17 points on 8-of-16 shooting against Atlanta (8/28)...Notched 15 points in 33 minutes against Washington (9/8).

2014 WNBA Season: Appeared in 29 games with three starts while averaging 4.2 points and 1.4 rebounds...Scored a season-high 12 points in a win over Connecticut (7/10), after coming off the bench. In the Playoffs: Averaged 1.2 points and 1.2 rebounds while appearing in all five Fever

In the Playoffs: Averaged 1.2 points and 1.2 rebounds while appearing in all five Fever playoff games.

2013 WNBA Season: Played in 30 games, starting in four...Recorded then career-highs of six assists and five rebounds in a playoff-clinching win against Connecticut (9/7)... Posted a season-high 11 points on 5-of-9 shooting and tallied four assists at Minnesota (8/24)...Missed the season opener due to college graduation...Recorded her first WNBA start at New York (6/5), tallying six points in over 37 minutes of play.

Other Professional Experience: In 2013-14, played 12 games with USK Praha in the Czech Republic...Averaged 7.2 points, 3.5 rebounds and 2.3 assists...In 2009, was a reserve on the USA U19 FIBA World Championships team in Bangkok, Thailand...Played in eight of nine games while the USA finished 8-1 with a gold medal win over Spain...Shot 16-of-30 from the floor and finished with 4.5 points and 1.5 rebounds per game.

PLAYER PROFILE LAYSHIA CLARENDON

College: Finished as the fourth-leading scorer in Cal history, boasting 1,820 points through four seasons...Led Cal to its first Final Four in school history in 2012-13...As a senior, was named an honorable mention All-America selection by the AP and WBCA, and a candidate for the Naismith Award, Wade Trophy and the State Farm Senior CLASS Award...Was an All-Pac-12 first team selection and the Pac-12 women's basketball scholar-athlete of the year, boasting a 3.47 cumulative GPA...As a Junior, was a WBCA All-Region honoree, a WBCA honorable mention All-American and an All-Pac-12 selection... Named to the Pac-12 All-Tournament Team and earned second team Pac-12 All-Academic Team honors...Led the team in scoring with a 12.8 scoring average...Scored 20 points with three steals in the Pac-12 tournament championship game against Stanford... As a sophomore (2010-11), was All-Pac-10 honorable mention and Pac-10 All-Academic honorable mention...Led the team in assists (119) and averaged 13.2 points per game... In 2009-10, earned honorable mention for the Pac-10 All-Freshman Team while starting 28 games...Averaged 8.9 points per game, and led the team in free throw percentage (78.7)...Hit a game-winning shot against Saint Mary's in the first double-digit scoring effort of her career.

Personal: Layshia Renee Clarendon, born May 2, 1991 in San Bernardino, Calif....Is the daughter of Sharon and Curtis Clarendon, with a sister, Jasmine, who graduated from Pepperdine...Has a Jack Russell Terrier named Bruschi and enjoys reading, drawing and arts and crafts...Was an American Studies major at Cal...Prepped at Cajon High School where she was a 2009 WBCA All-American and fourth-team Parade Magazine All-American...Was the 2009 California Ms. Basketball Girls State Player of the Year and the CIF Division I Player of the Year...Named the 2008 CalHiSports.com State Junior of the Year and Division 2A co-player of the year...Cajon High team won the CIF title in 2009...Finished her career at Cajon High as the school's all-time leader in points (2,875) and assists (944), ending her prep career as the 15th-leading girl's scorer in state history...Scored a school-record 51 points in a game.



PLAYER PROFILE KRISTINE ANIGWE



Transactions: Drafted by the Sun in the first round, ninth overall, in the 2019 WNBA Draft.

College: The 2019 Naismith Defensive Player of the Year and the Pac-12 Defensive Player of the Year...led the nation in rebounding with 16.2 rebounds per game...The first four-time All-American in Cal history...Pulled down 533 rebounds as a senior, the highest single-season rebounding total ever by a Pac-12 player. As a sennior, was the first Division I women's player in 30 years to average over 22 points and 16 rebounds per game with totals of 22.3 points and 16.2 rebounds...Is Cal's all-time leader in career points (2,591), rebounds (1,404) and blocks (205)...Led the Bears in scoring all four years...Was the Pac-12 and USBWA National Freshman of the Year in 2016...Three time member of the All-Pac-12 All-Defensive Team...Wade Trophy nominee in 2017, 2018 and 2019...As a junior, ranked 25th in the nation in field goal percentage...As a sophomore she became the first player in Cal women's basketball history to average at least 20 points in back to back years...Earned a conference record eight Freshman of the Week honors in 2015-16

Personal: Gatorade Arizona Player of the Year, Parade Magazine All-American and USA Today All-USA Arizona Big Schools Player of the Year in 2015 at Desert Vista in Phoenix, Ariz....Also named a second teamer on the USA Today All-USA and Naismith High School All-America teams...MaxPreps All-American Third Team and WBCA High School All-America Honorable Mention...Rated No. 8 overall by ESPN HoopGurlz as the No. 1 post player in the country ... ranked No. 1 post prospect by Prospect Nation ... gold medalist with the 2014 USA Basketball U17 World Championship team that in the Czech Republic went 7-0 as Anigwe averaged 9.3 points and 5.6 rebounds per game ... in the semifinals at the 2014 U17 World Championships, tied a USA Women's U17 single-game rebounding record with 14 boards against Hungary on July 15, 2014 ... Claimed gold with Team USA once again in Russia with the U19s in 2015...2015 McDonald's All-American ... The lone female player to participate in the 2015 McDonald's All-American Game dunk contest...Arizona Preps Girls Player of the Year ... All-USA Arizona and Arizona All-Star Underclassman team selection ... led Desert Vista High School by averaging 21.1 points, 11.3 rebounds, 1.9 steals, 2.7 blocks and 1.0 assists per game as a senior.

•

PLAYER PROFILE BRIDGET CARLTON





Transactions: Drafted by the Sun in the second round, 21st overall, in the 2019 WNBA Draft.

College: The 2019 Cheryl Miller Award winner as the best small forward in Division I...The Big 12 Player of the Year ...Set school records for points scored (760), scoring average (21.7 ppg), field goals made (254) and field goal attempts (543) as a senior... Ended her career just eight points shy of breaking ISU's all-time scoring mark with 2,142 points...Ranks in the top-five in Iowa State's record book in career field goals (3rd, 713), steals (3rd, 211), blocked shots (3rd, 124) and 3-pointers (5th, 255)... As a junior, was an honorable mention AP All-American... led Iowa State in points, rebounds, steals, blocks and 3-pointers made...set a school record with 520 field goals attempted on the year...her 19.2 points per game ranks third in school history and her 594 overall points scored ranks fourth...Earned All-Big 12 First Team honors as a sophomore...Ranked second in the nation in free throw percentage (93.9) that year...Was a unanimous member of the All-Big 12 Freshman team in 2015-16...Grabbed six double-doubles, ranked sixth in the Big 12 and first among freshmen.

Personal: Kinesiology major...daughter of Rob and Carrie Carleton...born on May 22, 1997...has two sisters, Sarah and Rachel...Competed for Canada Basketball on their U16, U17, U18 and U19 teams where she was a captain of the U16/U17 Cadette National Team in 2013 and 2014 ... was a starter on the U18 Junior National Team and a captain of the U19 Women's National Team ... averaged 12.3 points in 27 international games for Canada ... averaged 28.4 points, 11.1 rebounds, 2.8 assists and 3.1 steals her senior year playing club basketball (JUEL)... named the high school athlete of the year and the academic athlete of the year her senior year...presented the Jack Parry award for excellence in athletics, academics and the community...a talented badminton player in Canada, winning the LKSSAA badminton title in girls doubles...rated as the top 2015 prospect in Canada by Crown Scout Recruiting Service and is the Cyclones first player from Canada.

SUN HISTORY



- Mohegan Sun Arena





2018 TEAM PHOTO

2018 REGULAR SEASON STATISTICS

			FIELD GOALS	3	-POINT FG	FREE T	HROWS	REBOU	JNDS								
PLAYER	GP-S	MIN	FGM-A	FG%	FGM-A	FG%	FTM-A	FT%	OFF	DEF	TOT	AST	PF-DQ	STL	то	BLK	PTS/AVG
Ogwumike	31-31	790	176-292	.603	1-2	.500	94-118	.797	85	142	227	32	106-3	36	51	19	447/14.4
J. Thomas	34-34	956	160-402	.398	46-148	.311	71-83	.855	26	85	111	163	70-1	37	85	8	437/12.9
C. Williams	30-29	812	171-375	.456	20-53	.377	17-25	.680	46	132	178	90	47-0	23	54	2	379/12.6
J. Jones	34-16	697	149-271	.550	50-107	.467	53-79	.671	71	117	188	57	99-2	15	55	42	401/11.8
A. Thomas	24-24	734	98-211	.464	0-1	.000	52-95	.547	47	148	195	101	69-0	28	48	10	248/10.3
Bentley	19-0	413	72-182	.396	21-69	.304	25-30	.833	10	17	27	61	44-0	25	31	2	190/10.0
Stricklen	34-30	639	77-179	.430	58-135	.430	12-14	.857	9	68	77	16	46-0	20	19	4	224/6.6
Tuck	34-1	462	80-169	.473	22-63	.349	19-23	.826	23	55	78	18	41-0	14	24	4	201/5.9
Banham	33-5	424	55-133	.414	30-81	.370	33-38	.868	6	23	29	48	55-0	15	18	3	173/5.2
Clarendon (TOT)	33-4	549	57-142	.401	2-20	.100	43-53	.811	17	44	61	72	48-0	15	38	0	159/4.8
Clarendon (CT)	15-0	238	31-63	.492	0-6	.000	19-23	.826	7	17	24	41	17-0	8	14	0	81/5.4
B. Jones	27-0	242	30-64	.469	0-0		24-33	.727	24	29	53	6	37-0	6	16	6	84/3.1
Laney	29-0	271	33-70	.471	1-9	.111	10-11	.909	20	30	50	21	20-0	11	16	0	77/2.7
Brown	22-0	124	12-44	.273	9-29	.310	4-7	.571	1	16	17	12	10-0	6	10	1	37/1.7
SUN	34	6800	1144-2455	.466	258-703	.367	433-579	.748	375	879	1254	666	661-6	244	458	101	2979/87.6
OPPONENTS	34	6800	1017-2295	.443	227-661	.343	516-638	.809	265	822	1087	620	600-4	229			

CAREER HIGHS

SINGLE GAME HIGHS								AVEF	GAME	CAREER HIGHS (C=SET, T=TIED THIS SEASON											
PLAYER	MIN	REB	AST	ST	то	В	PTS	MIN	REB	AST	STL	то	BLK	PTS	FG	FGA	FT	FTA	REB	AST	PTS
Ogwumike	40	14	3	3	7	2	30	25.5	7.3	1.0	1.16	1.6	0.61	14.4	13C	19	10	12	17	3T	30C
J. Thomas	38	6	9	4	5	3	30	28.1	3.3	4.8	1.09	2.5	0.24	12.9	12T	20T	8T	9C	9	11	30C
C. Williams	35	10	6	2	4	1	34	27.1	5.9	3.0	0.77	1.8	0.07	12.6	15C	29C	5	6	10T	6T	34C
J. Jones	34	15	7	3	6	4	27	20.5	5.5	1.7	0.44	1.6	1.24	11.8	11	17	11	14	22	7C	29
A. Thomas	38	17	10	3	6	2	22	30.6	8.1	4.2	1.17	2.0	0.42	10.3	10C	20	9	13	17C	10C	26
Bentley	29	4	6	5	5	1	20	21.7	1.4	3.2	1.32	1.6	0.11	10.0	12	24	7	8	6	11	31
Stricklen	36	7	3	3	3	2	24	18.8	2.3	0.5	0.59	0.6	0.12	6.6	10	17	6	6	11	5	26
Tuck	28	8	3	3	3	1	20	13.6	2.3	0.5	0.41	0.7	0.12	5.9	8T	18	4	6	10	5	21
Banham	29	6	6	2	2	1	20	12.9	0.9	1.5	0.45	0.5	0.09	5.2	7C	11	5C	6C	6C	6C	20C
Clarendon (TO	T)26	5	5	3	5	0	14	16.6	1.8	2.2	0.45	1.2	0.00	4.8	11	17	8	10	10	14	27
Clarendon (CT)	23	4	5	3	4	0	14	15.9	1.6	2.7	0.53	0.9	0.00	5.4							
B. Jones	31	10	2	1	3	3	18	9.0	2.0	0.2	0.22	0.6	0.22	3.1	8C	11C	5C	6C	10C	2C	18C
Laney	24	6	3	3	2	0	11	9.3	1.7	0.7	0.38	0.6	0.00	2.7 6	8T	4	4	8	3C	12	
Brown	16	5	4	2	2	1	9	5.6	0.8	0.5	0.27	0.5	0.05	1.7 3C	6C	2C	2C	5C	4C	9C	
SUN	200	51	27	15	23	9	110	200.0	36.9	19.6	7.18	13.5	2.97	87.6	46C	96	35	47	53	30	110T
OPPONENTS	200	42	35	12	23	8	103	200.0	32.0	18.2	6.74	3.9	3.74	81.7	4	3	96	33	44	62	35C

CONNECTICUT SUN 2018 GAME-BY-GAME STATISTICS

Date	Opponent	Team/Opp	Home	Road	Total	High Scoring	High Rebounds	High Assists	Opponent Scoring	Att.
May 20	LAS VEGAS	W, 101- 65	1-0	0-0	1-0	Bentley-18	A. Thomas-17	J. Thomas-6	Young-23 A. Thomas-6	6,637
May 24	LOS ANGELES	W, 102- 94	2-0	0-0	2-0	Ogwumike-18	A. Thomas-9	J. Thomas-8	Gray-21	5,571
May 26	INDIANA	W, 86- 77	3-0	0-0	3-0	A. Thomas-21	Ogwumike-8	C. Williams-6	K. Mitchell-18	5,843
Jun 1	@Chicago	W, 110- 72	3-0	1-0	4-0	J. Jones-20	A. Thomas-13	J. Thomas-5	DeShields-15	4,131
Jun 3	@Washington	W, 88- 64	3-0	2-0	5-0	Bentley-20 J. Thomas-25	C. Williams-10	A. Thomas-4	Atkins-14	5,176
Juli 2	@ washington	VV, 88- 04	5-0	2-0	5-0	J. 111011185-25	C. Williams-10	A. 1110111d5-4	Atkins-14	5,170
Jun 5	@Atlanta	L, 77- 82	3-0	2-1	5-1	A. Thomas-19	A. Thomas-17	A. Thomas-7	Hayes-22	2,830
Jun 7	@New York	W, 88- 86	3-0	3-1	6-1	J. Thomas-19	C. Williams-9	J. Thomas-8 A. Thomas-9 J. Jones-9	Charles-24	1,581
Jun 9	MINNESOTA	W, 89- 75	4-0	3-1	7-1	C. Williams-22	A. Thomas-11	A. Thomas-4 Ogwumike-11	Fowles-20 J. Thomas-4	6,771
Jun 13	WASHINGTON	L, 91- 95	4-1	3-1	7-2	C. Williams-34	Ogwumike-13	J. Thomas-5	Delle Donne-36	6,000
Jun 15	@Seattle	L, 92-103	4-1	3-2	7-3	Ogwumike-30	J. Jones-8	J. Thomas-6	Howard-25	7,094
Jun 16	@Phoenix	L, 72- 89	4-1	3-3	7-4	Tuck-20	C. Williams-6	Banham-4	Taurasi-19	12,497
Jun 22	@Atlanta	L, 70- 75	4-1	3-4	7-5	Bentley-18	J. Jones-7	J. Thomas-4	McCoughtry-25 Bentley-4	4,047
Jun 24	@Indiana	W, 87- 78	4-1	4-4	8-5	Banham-20	B. Jones-10	Bentley-6	Achonwa-16	5,458
Jun 26	@Washington	L, 80- 92	4-1	4-5	8-6	Ogwumike-17	Ogwumike-11	Bentley-6	Delle Donne-25	4,139
Jun 27	INDIANA	Ŵ, 101- 89	5-1	4-5	9-6	Ogwumike-21	Ogwumike-10 J. Jones-21	J. Thomas-6	Vivians-25	5,112
Jul 1	@Seattle	L, 70- 84	5-1	4-6	9-7	Bentley-15	Tied with-6	Bentley-4	Howard-13	9,307
Jul 3	@Los Angeles	W ,73- 72	5-1	5-6	10-7	Ogwumike-21	Stricklen-7	Banham-6 Ogwumike-7	Ogwumike-20	6,280
Jul 5	@Phoenix	L, 77- 84	5-1	5-7	10-8	Banham-11 J. Thomas-11 Ogwumike-11	Tuck-8	Banham-3 J. Thomas-3 Bentley-3	Taurasi-25	8,599
Jul 7	@Las Vegas	L, 90- 94	5-1	5-8	10-9	Tuck-20	Ogwumike-11	J. Thomas-8	Wilson-34	3,363
Jul 11	NEW YORK	L, 76- 79	5-2	5-8	10-10	Ogwumike-17	A. Thomas-10	C. Williams-5	Charles-19	7,413
Jul 13	PHOENIX	W, 91- 87	6-2	5-8	11-10	C. Williams-25	C. Williams-10	A. Thomas-10	Taurasi-28	7,696
Jul 15	@Minnesota	83- 64 <i>,</i> W	6-2	6-8	12-10	Tuck-15	C. Williams-8	Clarendon-5	Fowles-12	9,234
Jul 17	ATLANTA	L, 83- 86	6-3	6-8	12-11	J. Jones-19	A. Thomas-10	J. Thomas-6	McCoughtry-24	5,555
Jul 20	SEATTLE	L, 65- 78	6-4	6-8	12-12	Ogwumike-21	Ogwumike-12	Banham-5	Loyd-31	7,908
Jul 22	@Dallas	W, 92- 75	6-4	7-8	13-12	Stricklen-24	A. Thomas-8	J. Thomas-9	Cambage-25	4,935
Jul 24	WASHINGTON	W, 94- 68	7-4	7-8	14-12	J. Jones-23	C. Williams-10	C. Williams-6	Delle Donne-21	5,125
Aug 1	NEW YORK	W, 92- 77	8-4	7-8	15-12	J. Jones-21	A. Thomas-12	C. Williams-6	Rodgers-16	6,412
Aug 5	LAS VEGAS	W, 109-88	9-4	7-8	16-12	J. Thomas-30	Tuck-7	C. Williams-5 Ogwumike-7	Wilson-24	6,791
Aug 8	@Dallas	W, 101-92	9-4	8-8	17-12	A. Thomas-22	C. Williams-10	J. Thomas-9	Cambage-29	3,483
Aug 10	@Chicago	L,86- 97	9-4	8-9	17-13	Ogwumike-18	A. Thomas-6	A. Thomas-3 J. Jones-6	Vandersloot-20 Clarendon-3	5,976
Aug 12	CHICAGO	W,82- 75	10-4	8-9	18-13	C. Williams-22	J. Jones-15	J. Thomas-8	Dolson-20	7,687
Aug 14	DALLAS	W,96- 76	11-4	8-9	19-13	J. Jones-27	J. Jones-10	J. Thomas-7	Gray-18	6,365
Aug 17	MINNESOTA	W,96- 79	12-4	8-9	20-13	J. Jones-26	A. Thomas-8	A. Thomas-8 C. Williams-8	Fowles-25	7,089
Aug 19	LOS ANGELES	W, 89- 86	13-4	8-9	21-13	J. Thomas-27	J. Jones-9	J. Jones-7	Parker-20	8,040

2018 SEASON HIGHS

2010 324		FG	FT	OR	DR	REB	Α	S	то	BLK	POINTS
RACHEL BANHAM	29C July 5 at Phoe.	7C June 24 at Ind.	5C(2) July 3 at L.A.	1T(6) July 11 vs N.Y.	6C July 5 at Phoe.	6C July 5 at Phoe.	6C July 3 at L.A.	2T(2) July 22 at Dal.	2T(4) July 17 vs Atl.	1T(3) July 11 vs N.Y.	20C June 24 at Ind.
ALEX BENTLEY	29 July 5 at Phoe.	8 June 1 at Chi.	4 May 24 vs L.A.	2T(2) June 3 at Wash.	3 (2) July 5 at Phoe.	4 June 13 vs Wash.	6 (3) July 7 at L.V.	5 June 24 at Ind.	5T June 22 at Atl.	1 (2) June 5 at Atl.	20 June 1 at Chi.
LEXIE BROWN	16C July 1 at Sea.	3C July 5 at Phoe.	2C May 20 vs L.V.	1C June 1 at Chi.	5C July 3 at L.A.	5C July 3 at L.A.	4C May 20 vs L.V.	2C(2) June 15 at Sea.	2C(3) Aug. 5 vs L.V.	1C May 26 vs Ind.	9C July 5 at Phoe.
LAYSHIA CLARENDON AtlCt.	26 June 19 at N.Y.	6 (2) Aug. 17 vs Minn.	5 (2) June 22 vs Conn.	2 (4) July 24 vs Wash.	4 June 5 vs Conn.	5 June 22 vs Conn.	5 (2) Aug. 17 vs Minn.	3 (2) Aug. 17 vs Minn.	5 June 19 at N.Y.	0	14 Aug. 17 vs Minn.
LAYSHIA CLARENDON Ct.	23 Aug. 17 vs Minn.	6 Aug. 17 vs Minn.	3 Aug. 10 at Chi.	2 July 24 vs Wash.	3 July 17 vs Atl.	4 July 24 vs Wash.	5 (2) Aug. 17 vs Minn.	3 Aug. 17 vs Minn.	4 July 20 vs Sea.	0	14 Aug. 17 vs Minn.
BRIONNA JONES	31C June 24 at Ind.	8C June 24 at Ind.	5C June 16 at Phoe.	5C(2) July 5 at Phoe.	5T June 24 at Ind.	10C June 24 at Ind.	2C June 22 at Atl.	1 (6) Aug. 5 vs L.V.	3C(2) June 24 at Ind.	3C June 16 at Phoe.	18C June 24 at Ind.
JONQUEL JONES	34 Aug. 19 vs L.A.	10 (2) Aug. 14 vs Dal.	5 Aug. 17 vs Minn.	9 Aug. 12 vs Chi.	7 (3) Aug. 19 vs L.A.	15 Aug. 12 vs Chi.	7C Aug. 19 vs L.A.	3 May 20 vs L.V.	6C Aug. 19 vs L.A.	4 (2) Aug. 17 vs Minn.	27 Aug. 14 vs Dal.
BETNIJAH LANEY	24 Aug. 5 vs L.V.	5 (2) July 7 at L.V.	3 July 3 at L.A.	3C(3) Aug. 10 at Chi.	5 July 1 at Sea.	6 July 1 at Sea.	3C June 16 at Phoe.	3T(2) Aug. 5 vs L.V.	2 (3) Aug. 8 at Dal.	0	11 July 1 at Sea.
CHINEY OGWUMIKE	40T June 13 vs Wash.	13C June 15 at Sea.	8 Aug. 10 at Chi.	7 June 13 vs Wash.	8 (6) Aug. 12 vs Chi.	14 Aug. 12 vs Chi.	3T(2) June 27 vs Ind.	3 (2) July 11 vs N.Y.	7C June 22 at Atl.	2 (4) July 7 at L.V.	30C June 15 at Sea.
SHEKINNA STRICKLEN	36 July 22 at Dal.	8 July 22 at Dal.	2 (5) Aug. 5 vs L.V.	2 May 24 vs L.A.	7 July 3 at L.A.	7 July 3 at L.A.	3 May 26 vs Ind.	3 (2) Aug. 8 at Dal.	3 May 24 vs L.A.	2 July 22 at Dal.	24 July 22 at Dal.
ALYSSA THOMAS	38 July 17 vs Atl.	10C Aug. 8 at Dal.	6 July 11 vs N.Y.	6 June 5 at Atl.	13T May 20 vs L.V.	17C(2) June 5 at Atl.	10C July 13 vs Phoe.	3 (2) Aug. 8 at Dal.	6 June 5 at Atl.	2 (3) June 1 at Chi.	22 Aug. 8 at Dal.
JASMINE THOMAS	38 July 13 vs Phoe.	12T Aug. 5 vs L.V.	8T June 22 at Atl.	3T July 1 at Sea.	5 (5) Aug. 19 vs L.A.	6 (4) Aug. 1 vs N.Y.	9 (2) Aug. 8 at Dal.	4 (2) Aug. 12 vs Chi.	5 June 27 vs Ind.	3 June 15 at Sea.	30C Aug. 5 vs L.V.
MORGAN TUCK	28 June 16 at Phoe.	8T(2) July 7 at L.V.	3 (2) Aug. 8 at Dal.	3 (2) July 7 at L.V.	6 Aug. 5 vs L.V.	8 July 5 at Phoe.	3 Aug. 5 vs L.V.	3T June 1 at Chi.	3T July 5 at Phoe.	1T(4) July 22 at Dal.	20 (2) July 7 at L.V.
COURTNEY WILLIAMS	35 (2) Aug. 12 vs Chi.	15C June 13 vs Wash.	3 (2) June 27 vs Ind.	4T(2) Aug. 8 at Dal.	10C July 24 vs Wash.	10T(4) Aug. 8 at Dal.	6T(3) Aug. 1 vs N.Y.	2 (6) Aug. 14 vs Dal.	4 (2) June 27 vs Ind.	1 (2) June 7 at N.Y.	34C June 13 vs Wash.
SUN High Games	200 (34) Aug. 19 vs L.A.	46 Aug. 5 vs L.V.	19 May 26 vs Ind.	21 Aug. 12 vs Chi.	34 June 5 at Atl.	51 Aug. 12 vs Chi.	27 May 20 vs L.V.	15 June 1 at Chi.	23 July 20 vs Sea.	9 June 1 at Chi.	110 June 1 at Chi.



2017 TEAM PHOTO

2017 REGULAR SEASON STATISTICS

			FIELD GOALS	3	-POINT FG	FREE T	HROWS	REBOU	JNDS								
PLAYER	GP-S	MIN	FGM-A	FG%	FGM-A	FG%	FTM-A	FT%	OFF	DEF	TOT	AST	PF-DQ	STL	то	BLK	PTS/AVG
J. Jones	34-34	970	181-339	.534	25-56	.446	135-165	.818	123	280	403	50	115-2	29	57	50	522/15.4
A. Thomas	33-33	982	188-369	.509	0-3	.000	114-201	.567	47	178	225	147	105-0	52	98	13	490/14.8
J. Thomas	32-31	902	171-406	.421	54-134	.403	57-73	.781	13	61	74	139	52-0	51	76	4	453/14.2
Williams	34-28	884	185-390	.474	12-37	.324	36-41	.878	45	97	142	71	55-0	19	47	8	418/12.3
Stricklen	34-29	926	95-232	.409	71-173	.410	32-37	.865	17	90	107	37	56-1	42	29	4	293/8.6
Bentley	31-9	735	100-263	.380	22-79	.278	38-47	.809	4	41	45	89	68-0	26	27	4	260/8.4
Kizer	20-1	238	48-100	.480	0-1	.000	23-30	.767	22	35	57	6	37-0	11	10	7	119/6.0
Tuck	22-5	366	45-127	.354	11-38	.289	17-21	.810	11	38	49	20	35-0	8	22	0	118/5.4
Banham	30-0	283	33-101	.327	16-57	.281	16-20	.800	2	32	34	22	28-0	4	12	0	98/3.3
B. Jones	23-0	147	23-40	.575	0-0		20-24	.833	16	22	38	3	28-0	9	9	2	66/2.9
Adams	19-0	83	16-45	.356	12-31	.387	5-5	1.000	7	4	11	4	24-1	4	7	4	49/2.6
Pedersen	26-0	266	13-35	.371	0-1	.000	12-17	.706	23	36	59	15	39-0	7	10	2	38/1.5
Fitzgerald	2-0	8	0-3	.000	0-0		0-0		1	2	3	2	0-0	0	1	0	0/0.0
Hooper	3-0	11	0-2	.000	0-1	.000	0-0		0	1	1	0	1-0	0	0	0	0/0.0
SUN	34	6800	1098-2452	.448	223-611	.365	505-681	.742	331	917	1248	605	643-4	262	426		2924/86.0
OPPONENTS	34	6800	1022-2350	.435	209-600	.348	521-647	.805	264	885	1149	570	642-6	226	472	134	2774/81.6

CAREER HIGHS

				SING	LE G/	AME I	HIGHS			AVE	RAGE PE	ER GAME		CARE	ER HIGH	S (C=SE	T, T=TI	ED THIS	S SEASO	ON)	
PLAYER	MIN	REB	AST	ST	то	В	PTS	MIN	REB	AST	STL	то	BLK	PTS	FG	FGA	FT	FTA	REB	AST	PTS
J. Jones	37	22	6	4	4	5	29	28.5	11.9	1.5	0.85	1.7	1.47	15.4	11C	17C	11C	14C	22C	6C	29C
A. Thomas	37	13	9	7	7	4	26	29.8	6.8	4.5	1.58	3.0	0.39	14.8	9T	20C	9	13C	13C	9C	26C
J. Thomas	36	6	11	5	7	1	29	28.2	2.3	4.3	1.59	2.4	0.13	14.2	12C	20	8T	8T	9	11C	29C
Williams	38	10	6	2	6	2	27	26.0	4.2	2.1	0.56	1.4	0.24	12.3	12C	21C	5C	6C	10C	6C	27C
Stricklen	37	7	4	5	3	1	21	27.2	3.1	1.1	1.24	0.9	0.12	8.6	10	17	6	6T	11	5	26
Bentley	36	5	7	2	4	2	16	23.7	1.5	2.9	0.84	0.9	0.13	8.4	12	24	7	8	6	11	31
Kizer	26	8	2	4	3	2	16	11.9	2.9	0.3	0.55	0.5	0.35	6.0	10	16	7	8C	11	3	21
Tuck	38	10	3	3	3	0	21	16.6	2.2	0.9	0.36	1.0	0.00	5.4	8	18C	4T	6	10C	5	21C
Banham	19	4	3	1	2	0	11	9.4	1.1	0.7	0.13	0.4	0.00	3.3	5	11	4C	4C	4C	3T	13
B. Jones	18	7	1	2	1	1	13	6.4	1.7	0.1	0.39	0.4	0.09	2.9	5C	7C	4C	4C	7C	1C	13C
Adams	11	4	2	1	2	1	9	4.4	0.6	0.2	0.21	0.4	0.21	2.6	13	23	10	12	11	4	39
Pedersen	22	6	2	1	2	1	5	10.2	2.3	0.6	0.27	0.4	0.08	1.5	6	17	7	7	10	7	18
Fitzgerald	7	2	1	0	1	0	0	4.0	1.5	1.0	0.00	0.5	0.00	0.0	0C	2C	0C	0C	2C	1C	0C
Hooper	6	1	0	0	0	0	0	3.6	0.3	0.0	0.00	0.0	0.00	0.0	6	11	3	4	7	4	16
SUN	200	50	28	14	19	9	104	200.0	36.7	17.8	7.71	12.5	2.88	86.0	43	96	35	47	53	30	110
OPPONENTS	200	48	26	14	22	11	96	200.0	33.8	16.8	6.65	13.9	3.94	81.6	43	96	33	44	62	30	111

CONNECTICUT SUN 2017 GAME-BY-GAME STATISTICS

Date	Opponent	Team/Opp	Home	Road	Total	High Scoring	High Rebounds	High Assists	Opponent Scoring	Att.
May 13	ATLANTA	L, 74- 81	0-1	0-0	0-1	Tuck-21	J. Jones-20	J. Thomas-3	Hayes-19	6,444
								A. Thomas-3		
vlay 20	@Indiana	L, 79- 81	0-1	0-1	0-2	J. Jones-19	J. Jones-12	J. Jones-4	Dupree-19	7,385
May 23	@Minnesota	L, 78- 80	0-1	0-2	0-3	J. Thomas-18	Tuck-10	A. Thomas-6	Fowles-21	8,033
								Bentley-6		
May 26	MINNESOTA	L, 68- 82	0-2	0-2	0-4	Kizer-12	Williams-5	J. Thomas-3	Fowles-20	6,333
							A. Thomas-5			
May 28	@Chicago	W, 97- 79	0-2	1-2	1-4	J. Jones-23	J. Jones-21	A. Thomas-5	Young-17	4,498
May 31	@Washington	L, 76- 78	0-2	1-3	1-5	Stricklen-20	J. Jones-13	J. Thomas-6	Hill-18	5,393
un ³	@San Antonio	W, 85- 77	0-2	2-3	2-5	Williams-23	J. Jones-14	A. Thomas-7	McBride-27	7,128
un 10	ATLANTA	W, 104- 71	1-2	2-3	3-5	J. Jones-20	J. Jones-15	J. Thomas-11	Dantas-16	5,327
un 14	NEW YORK	W, 96- 76	2-2	2-3	4-5	Williams-22	J. Jones-12	J. Thomas-8	Charles-17	4,818
un 17	@Minnesota	W, 98- 93	2-2	3-3	5-5	J. Thomas-20	A. Thomas-8	A. Thomas-8	Moore-22	10,121
	-					A. Thomas-20	J. Jones-8			,
un 23	@New York	W, 94- 89	2-2	4-3	6-5	J. Thomas-23	A. Thomas-8	A. Thomas-8	Charles-20	10,240
un 25	@Dallas	L, 82-96	2-2	4-4	6-6	A. Thomas-19	J. Jones-12	J. Thomas-6	Christmas-Kelly-24	3,408
un 27	LOS ANGELES	Ĺ, 79- 87	2-3	4-4	6-7	J. Thomas-19	J. Jones-17	J. Thomas-3	Ogwumike-21	6,899
		,						A. Thomas-3	0	,
								Bentley-3		
un 29	SEATTLE	W, 96- 89	3-3	4-4	7-7	J. Thomas-29	J. Jones-10	A. Thomas-9	Stewart-22	8,668
ul 1	@Indiana	W, 91-85	3-3	5-4	8-7	J. Jones-29	J. Jones-15	A. Thomas-8	Johnson-22	6,473
ul 5	@San Antonio	W, 89- 56	3-3	6-4	9-7	Williams-17	A. Thomas-8	J. Thomas-8	McBride-12	3,210
		,					J. Jones-8			-, -
ul 8	WASHINGTON	W, 96- 92	4-3	6-4	10-7	J. Jones-22	J. Jones-9	A. Thomas-5	Delle Donne-28	6,073
ul 12	@Seattle	W, 83- 79	4-3	7-4	11-7	Stricklen-21	J. Jones-12	J. Thomas-6	Stewart-22	10,833
ul 13	@Los Angeles	L, 77- 87	4-3	7-5	11-8	J. Jones-20	A. Thomas-9	A. Thomas-6	Ogwumike-29	9,918
ul 16	SAN ANTONIO	Ŵ, 89- 75	5-3	7-5	12-8	Williams-15	A. Thomas-9	Bentley-7	Harrison-17	6,355
ul 19	@New York	L, 80- 96	5-3	7-6	12-9	J. Jones-14	J. Jones-10	Williams-4	Charles-28	17,443
ul 25	CHICAGO	Ŵ, 93- 72	6-3	7-6	13-9	A. Thomas-20	J. Jones-10	J. Thomas-8	Quigley-20	5,631
ul 30	INDIANA	W, 89-73	7-3	7-6	14-9	J. Thomas-15	J. Jones-13	A. Thomas-8	Wheeler-13	6,145
		,							Gwathmey-13	-, -
Nug 4	PHOENIX	W, 93- 92	8-3	7-6	15-9	J. Jones-19	J. Jones-15	A. Thomas-4	Taurasi-33	7,331
0	-	,						Williams-4		,
								Bentley-4		
Nug 8	SEATTLE	W, 84- 71	9-3	7-6	16-9	Williams-27	J. Jones-14	A. Thomas-3	Stewart-17	7,853
		,						J. Jones-3		.,
Aug 12	DALLAS	W, 96- 88	10-3	7-6	17-9	A. Thomas-21	J. Jones-16	Bentley-5	Gray-21	6,898
Aug 15	@Atlanta	W, 96- 75	10-3	8-6	18-9	J. Jones-20	J. Jones-13	Bentley-7	Sykes-23	4,585
Aug 18	NEW YORK	L, 70- 82	10-4	8-6	18-10	J. Thomas-15	J. Jones-9	A. Thomas-5	Charles-24	7,016
lug 20	PHOENIX	W, 94- 66	11-4	8-6	19-10	J. Jones-20	A. Thomas-12	A. Thomas-5	Griner-18	8,353
lug 23	DALLAS	W, 93- 87	12-4	8-6	20-10	A. Thomas-23	J. Jones-17	Williams-5	Diggins-Smith-19	6,465
		.,		00	-0 10			A. Thomas-5	2.00.00 00000 10	0,100
Aug 25	CHICAGO	L, 83- 96	12-5	8-6	20-11	A. Thomas-14	J. Jones-11	J. Thomas-3	Breland-15	7,761
Aug 29	@Washington	W, 86- 76	12-5	9-6	21-11	A. Thomas-26	J. Jones-22	J. Jones-6	Delle Donne-24	10,953
Sep 1	@Phoenix	L, 66- 86	12-5	9-7	21-12	A. Thomas-19	J. Jones-9	J. Thomas-5	Griner-31	9,971
Sep 3	@Los Angeles	L, 70- 81	12-5	9-8	21-12	Williams-19	J. Jones-10	J. Thomas-4	Ogwumike-21	12,236
ich o	e Los Angeles	L, / O OI	12 5	50	21 13	Winding 15	3. JOINES 10	Bentley-4	OBWGHING 21	12,200

2017 SEASON HIGHS

			FIELD	FREE	OFFEN	SIVE	DEFENSIVE	TOTAL			
BLOCKED PLAYER TURNOVERS	MINUTES SHOTS	GOALS POINTS	THROWS	REBOUNDS	REBOUNDS		REBOUNDS		ASSISTS	STEALS	
DANIELLE ADAMS	11 May 20 at Ind.	3 (2) July 19 at N.Y.	2 (2) July 30 vs Ind.	3 July 25 vs Chi.	2 June 10 vs Atl.	4 July 25 vs Chi.	2 July 5 at S.A.	1 (4) Aug. 20 vs Phoe.	2 (2) July 30 vs Ind.	1 (4) June 17 at Minn.	9 May 20 at Ind.
RACHEL BANHAM	19 (2) Aug. 25 vs Chi.	4 (3) Aug. 15 at Atl.	4C May 28 at Chi.	1T(2) Aug. 20	4C(2) July 30	4C(3) Aug. 20 vs Phoe.	3T June 17 at Minn.	1 (4) Aug. 20 vs Phoe.	2T(2) July 13 at L.A.	0	11 (2) June 17 at Minn.
ALEX	36	6	4	vs Phoe. 1 (4)	vs Ind. 4	5	7 (2)	2 (8)	4	2C	16
BENTLEY	May 20 at Ind.	Aug. 4 vs Phoe.	Aug. 8 vs Sea.	Aug. 12 vs Dal.	July 5 at S.A.	July 5 at S.A.	Aug. 15 at Atl.	Sep. 3 at L.A.	May 20 at Ind.	July 25 vs Chi.	Aug. 4 vs Phoe.
FEYONDA FITZGERALD	7C June 10 vs Atl.	0C	0C	1C June 14 vs N.Y.	2C June 10 vs Atl.	2C June 10 vs Atl.	1C(2) June 14 vs N.Y.	0C	1C June 10 vs Atl.	0C	0C
JORDAN HOOPER	6 May 26 vs Minn.	0	0	0	1 May 26 vs Minn.	1 May 26 vs Minn.	0	0	0	0	0
BRIONNA JONES	18C June 10	5C Sep. 1	4C(2) July 30	3C(2) Aug. 25	5C June 10	7C June 10	1C(3) Aug. 25	2C(3) Sep. 1	1C(9) Aug. 25	1C(2) Aug. 25	13C Sep. 1
JONQUEL JONES	vs Atl. 37C(3) Aug. 8	at Phoe. 11C July 1	vs Ind. 11C Aug. 12	vs Chi. 10C June 27	vs Atl. 16C Aug. 29	vs Atl. 22C Aug. 29	vs Chi. 6C Aug. 29	at Phoe. 4C(2) Aug. 12	vs Chi. 4C(5) Aug. 23	vs Chi. 5C(2) Aug. 12	at Phoe. 29C July 1
LYNETTA	vs Šea. 26	at Índ. 6	vs Dal. 6	vs L.A. 4	at Wash. 5 (2)	at Wash. 8		vs Dal. 4	vs Dal. 3	vs Dal. 2T	at Índ. 16
KIZER	May 28 at Chi.	May 26 vs Minn.	May 28 at Chi.	May 31 at Wash.	May 28 at Chi.	May 31 at Wash.	June 3 at S.A.	May 31 at Wash.	May 13 vs Atl.	May 13 vs Atl.	May 28 at Chi.
KAYLA PEDERSEN	22 June 29	2 (3) Aug. 25	2 (4) Aug. 15	4 July 8	5 June 29	6 (2) July 25	2 (4) July 1	1 (7) Aug. 23	2 July 5	1 (2) June 29	5 Aug. 25
SHEKINNA STRICKLEN	vs Sea. 37T Aug. 8	vs Chi. 7 (2) July 12	at Atl. 5 June 10	vs Wash. 3 June 10	vs Sea. 7 Sep. 1	vs Chi. 7 Sep. 1	at Ind. 4 Sep. 1	vs Dal. 5C Aug. 8	at S.A. 3 (2) Sep. 1	vs Sea. 1 (4) Sep. 3	vs Chi. 21 July 12
ALYSSA	vs Sea. 37	at Sea. 9T(3)	vs Atl. 8 (2)	vs Atl. 4	at Phoe. 13C	at Phoe. 13C	at Phoe. 9C	vs Sea. 7C	at Phoe. 7C	at L.A. 4C	at Sea. 26C
THOMAS	July 1 at Ind.	Aug. 29 at Wash.	Aug. 29 at Wash.	Sep. 1 at Phoe.	Aug. 12 vs Dal.	Aug. 12 vs Dal.	June 29 vs Sea.	July 5 at S.A.	June 27 vs L.A.	June 3 at S.A.	Aug. 29 at Wash.
JASMINE THOMAS	36 (2) Aug. 29 at Wash.	12C June 29 vs Sea.	8T Aug. 29 at Wash.	2 Sep. 3 at L.A.	5 (3) Aug. 20 vs Phoe.	6 (2) June 17 at Minn.	11C June 10 vs Atl.	5 (3) July 13 at L.A.	7C June 17 at Minn.	1 (4) July 25 vs Chi.	29C June 29 vs Sea.
MORGAN TUCK	38 May 13 vs Atl.	7 May 13 vs Atl.	4T(2) May 20 at Ind.	2 (3) Aug. 8 vs Sea.	8C May 23 at Minn.	10C May 23 at Minn.	3 (3) Aug. 15 at Atl.	3C May 23 at Minn.	3T(2) Sep. 1 at Phoe.	0	21C May 13 vs Atl.
COURTNEY WILLIAMS	38C June 10	12C Aug. 8	5C June 14	3 (5) Aug. 20	7C(2) Aug. 8	10C June 3	6C July 25	2 (3) Aug. 20	6C May 20	2C Aug. 23	27C Aug. 8
SUN High Games	vs Atl. 200 (34) Sep. 3	vs Sea. 41 June 17	vs N.Y. 28 May 28	vs Phoe. 16 June 27	vs Sea. 37 Aug. 20	at S.A. 50 May 28	vs Chi. 28 Aug. 15	vs Phoe. 14 July 25	at Ind. 19 (3) July 13	vs Dal. 9 June 17	vs Sea. 104 June 10
SUN Low Games	at L.A. 200 (34) Sep. 3	at Minn. 24 (2) Sep. 3	at Chi. 4 May 23	vs L.A. 6 (2) Aug. 18	vs Phoe. 17 July 19	at Chi. 24 July 19	at Atl. 11 May 13	vs Chi. 3 (3) Aug. 25	at L.A. 4 July 19	at Minn. 0 (3) July 19	vs Atl. 66 Sep. 1
OPPONENTS High Games	at L.A. 200 (34) Sep. 3	at L.A. 38 Aug. 25	at Ńinn. 28 May 20	vs N.Y. 13 (2) Aug. 15	at N.Y. 36 (2) Aug. 18	at N.Y. 48 July 19	vs Átl. 26 June 17	vs Čhi. 14 June 17	at N.Y. 22 May 23	at N.Y. 11 May 28	at Phoe. 96 (3) Aug. 25
OPPONENTS	at L.A. 200 (34)	vs Chi. 21	at Ind. 2	at Atl. 2 (2)	vs N.Y. 16	at N.Y. 21	at Minn. 10 (2)	at Minn.	at Minn. 9 (3)	at Chi. 0 (2)	vs Chi. 56
Low Games	Sep. 3 at L.A.	July 5 at S.A.	July 25 vs Chi.	Aug. 4 vs Phoe.	May 20 at Ind.	June 17 at Minn.	Aug. 20	Aug. 18 vs N.Y.	June 29 vs Sea.	Aug. 8 vs Sea.	July 5 at S.A.

"C" indicates a new career-high, "T" a tied career-high. Numbers in parenthese indicate the number of games in which a player or team has reached a given total (if more than once).



2016 TEAM PHOTO

2016 REGULAR SEASON STATISTICS

			FIELD GOALS	S 3-P(OINT FG	FREE	THROWS	REBC	UNDS							
PLAYER	GP-S	MIN	FGM-A	FG%	FGM-A	FG%	FTM-A FT%	OFF	DEF	TOT	AST	PF-DQ	STL	то	BLK	PTS/AVG
Bentley	34-34	979	169-439	.385	48-168	.286	51-65 .785	10	53	63	85	84-0	30	49	3	437/12.9
Ogwumike	33-18	801	158-269	.587	0-0		100-139.719	88	133	221	22	120-3	33	48	33	416/12.6
J. Thomas	34-34	1091	150-368	.408	30-101	.297	68-79 .861	25	115	140	172	88-0	43	86	12	398/11.7
A. Thomas	31-31	840	130-267	.487	0-0		83-131 .634	62	125	187	70	81-0	44	75	6	343/11.1
Bone	14-13	334	61-141	.433	4-15	.267	24-36 .667	18	58	76	18	43-0	10	26	3	150/10.7
Little	33-29	812	96-250	.384	29-90	.322	36-57 .632	25	73	98	66	92-2	38	56	9	257/7.8
Tuck	26-3	433	67-162	.414	17-56	.304	32-45 .711	23	51	74	29	25-0	10	25	2	183/7.0
Jones	34-6	479	85-160	.531	11-33	.333	51-69 .739	61	65	126	22	72-3	22	25	38	232/6.8
Williams (TOT)	25-0	351	68-166	.410	8-27	.296	12-21 .571	28	48	76	30	30-0	12	21	3	156/6.2
Williams (CT)	19-0	326	67-157	.427	8-26	.308	11-19 .579	27	42	69	28	29-0	12	19	3	153/8.1
Stricklen	28-0	306	38-104	.365	27-77	.351	9-14 .643	9	29	38	15	20-0	12	3	2	112/4.0
Banham	15-0	164	20-49	.408	13-37	.351	2-3 .667	1	10	11	14	19-0	8	8	1	55/3.7
Taylor	4-0	17	3-5	.600	0-0		6-7 .857	2	2	4	3	3-0	0	1	0	12/3.0
Faris	31-0	317	21-53	.396	5-20	.250	14-15 .933	12	26	38	22	45-1	22	29	4	61/2.0
Henry-Morello	10-2	50	5-13	.385	0-0		2-5 .400	4	10	14	2	8-0	1	6	1	12/1.2
SUN	34-	6950	1070-2437	.439	192-623	.308	489-684.715	367	792	1159	568	729-9	285	482	117	2821/83.0
OPPONENTS	34-	6950	1021-2225	.459	179-507	.353	647-792.817	282	871	1153	586	632-1	269	533	152	2868/84.4

CAREER HIGHS

			SINC	GLE GA	AME H	IGHS							Α	VERAG	E PER (GAME	CA	REER	HIGHS (C	C=SET, T=	TIED THIS SEASON
PLAYER	MIN	REB	AST		ST	то	В	PTS	MIN	REB	AST	STL	то	BLK	PTS	FG	FGA	FT	FTA	REB	AST
Bentley	48	6	6	5	4	1	31	28.8	1.9	2.5	0.88	1.4	0.09	12.9	12T	24	7	8	6T	11	31T
Ogwumike	35	15	3	4	4	7	26	24.3	6.7	0.7	1.00	1.5	1.00	12.6	11	19	10C	12T	17	3T	26C
J. Thomas	45	9	10	4	6	3	21	32.1	4.1	5.1	1.26	2.5	0.35	11.7	8T	20	8	8	9T	10C	21T
A. Thomas	36	12	7	4	6	1	20	27.1	6.0	2.3	1.42	2.4	0.19	11.1	9C	15C	9	12	12T	7C	24
Bone	43	11	4	2	4	2	22	23.8	5.4	1.3	0.71	1.9	0.21	10.7	13	24	9	10	14	6	31
Little	36	7	7	3	5	2	16	24.6	3.0	2.0	1.15	1.7	0.27	7.8	12	19	12	14	15	7T	31
Tuck	41	7	5	2	3	1	20	16.7	2.8	1.1	0.38	1.0	0.08	7.0	8C	13C	4C	6C	7C	5C	20C
Jones	29	11	3	3	2	3	21	14.1	3.7	0.6	0.65	0.7	1.12	6.8	8C	13C	8C	9C	11C	3C	21C
Williams (TOT)	29	7	5	3	4	1	20	14.0	3.0	1.2	0.48	0.8	0.12	6.2	8C	14C	4C	5C	7C	5C	20C
Williams (CT)	29	7	5	3	4	1	20	17.1	3.6	1.5	0.63	1.0	0.16	8.1							
Stricklen	24	5	4	3	1	1	12	10.9	1.4	0.5	0.43	0.1	0.07	4.0	10	17	6	6	11	5	26
Banham	21	3	3	2	2	1	13	10.9	0.7	0.9	0.53	0.5	0.07	3.7	5C	11C	2C	2C	3C	3C	13C
Taylor	10	3	2	0	1	0	10	4.3	1.0	0.8	0.00	0.3	0.00	3.0	4	6	5	7	4	2T	10T
Faris	24	4	4	4	3	1	10	10.2	1.2	0.7	0.71	0.9	0.13	2.0	5	8T	3	4	7	4T	12
Henry-Morello	11	5	1	1	2	1	4	5.0	1.4	0.2	0.10	0.6	0.10	1.2	7	12	7	7	12	2	16
SUN	275	46	26	13	21	11	107	204.4	34.1	16.7	8.38	14.2	3.44	83.0	43C	96	35	47	53	30	110
OPPONENTS	275	46	24	14	23	10	109	204.4	33.9	17.2	7.91	15.7	4.47	84.4	43	96	33	44	62	30	111

CONNECTICUT SUN 2016 GAME-BY-GAME STATISTICS

Date	Opponent	Team/Opp	Home	Road	Total	High Scoring	High Rebounds	High Assists	Opponent Scorir	ng Att.
May 14	@Chicago	L, 70- 93	0-0	0-1	0-1	Bentley-14	Tuck-7	A. Thomas-4	Vandersloot-14	6,719
	-					-	A. Thomas-7			
May 19	@San Antonio	W, 72- 68	0-0	1-1	1-1	Little-13	Bone-10	J. Thomas-8	Hamby-16	6,267
May 21	WASHINGTON	L, 76- 84(OT)	0-1	1-1	1-2	A. Thomas-18	Bone-10	J. Thomas-7	Hill-24	6,022
May 26	LOS ANGELES	L, 72- 77	0-2	1-1	1-3	J. Thomas-17	Ogwumike-9	J. Thomas-4	Parker-22	4,766
								Bentley-4		
May 28	@Seattle	L, 81- 93	0-2	1-2	1-4	J. Thomas-17	J. Thomas-5	Little-6	Loyd-26	4,456
May 31	@Phoenix	L, 90- 99	0-2	1-3	1-5	Little-16	Bone-8	J. Thomas-6	Griner-21	8,412
Jun ² 3	ATLANTA	L, 77- 83	0-3	1-3	1-6	Bentley-16	Bone-7	J. Thomas-5	Hayes-23	4,541
Jun 5	INDIANA	L, 77- 88	0-4	1-3	1-7	A. Thomas-20	Jones-9	Banham-3	Mitchell-21	5,346
Jun 10	SEATTLE	Ŵ, 77- 76	1-4	1-3	2-7	Tuck-20	A. Thomas-9	A. Thomas-4	Bird-24	8,075
Jun 12	@Atlanta	L, 87- 93	1-4	1-4	2-8	J. Thomas-19	Tuck-6	J. Thomas-5	Williams-20	4,486
							Ogwumike-6	Bentley-5		
							Bentley-6	· · · /		
Jun 14	WASHINGTON	L, 106-109(3OT)	1-5	1-4	2-9	Bentley-31	Bone-11	Little-4	Meesseman-23	4,442
Jun 16	NEW YORK	L, 72- 80	1-6	1-4	2-10	Bentley-16	Bone-7	Bone-4	Charles-32	4,786
Jun 19	SAN ANTONIO		2-6	1-4	3-10	Bentley-29	J. Thomas-9	J. Thomas-10	McBride-25	5,596
	0,	,			0.0	201109 27	Jones-9	01111011100110		
Jun 24	@Seattle	L, 81- 98	2-6	1-5	3-11	Bentley-13	A. Thomas-6	Bentley-4	Stewart-29	6,568
Jun 26	@Los Angeles	L, 73- 80	2-6	1-6	3-12	Ogwumike-16	A. Thomas-9	A. Thomas-7	Ogwumike-27	9,441
Jun 29	@Phoenix	L, 75- 86	2-6	1-7	3-13	Bentley-20	Jones-9	Bentley-6	Petrovic-22	
10,551		2,70 00	20	.,	0 10	Benney 20		Denney e		
Jul 2	@Dallas	W, 86- 83	2-6	2-7	4-13	Bentley-24	Ogwumike-9	J. Thomas-7	Johnson-16	5,108
Jul 7	MINNESOTA	W, 93- 89(OT)	3-6	2-7	5-13	Bentley-24	Ogwumike-7	J. Thomas-7	Moore-40	6,739
Jul 10	ATLANTA	L, 63- 67	3-7	2-7	5-14	A. Thomas-19	J. Thomas-5	Bentley-3	McCoughtry-26	5,857
501 10		L, 03- 07	5-7	2-1	5-14	A. montas-17	Ogwumike-5	Dentiey-0	Meeoughtry-20	
Jul 13	@Indiana	W, 86- 64	3-7	3-7	6-14	Ogwumike-20	Ogwumike-8	J. Thomas-6	Kizer-18	
12,272	endiana	vv, 00- 0 4	5-7	5-7	0-14	Ogwannke-20	Ogwannike-0	J. 111011185-0	Rizer-10	
Jul 15	LOS ANGELES	L, 92- 98(OT)	3-8	3-7	6-15	A. Thomas-17	Ogwumike-13	J. Thomas-5	Lavender-25	6,430
Jui 15	LOS ANGELES	L, 72- 70(OT)	3-0	3-7	0-15	A. Monas-17	Ogwunnke-15	Little-5	Lavender-25	0,430
								Bentley-5		
Jul 17	@New York	L, 76- 83	3-8	3-8	6-16	Ogwumike-18	Ogwumike-10	J. Thomas-6	Cash-16	9,464
Jul 20	@Dallas	L, 70- 03 W, 89- 78	3-0	4-8	7-16			J. Thomas-o Tuck-5	Sims-20	4,873
				4-0 5-8		Ogwumike-26	Ogwumike-15			
Jul 22	@Chicago	W, 94-89	3-8		8-16	Bentley-21	Jones-10	J. Thomas-8	Delle Donne-20	6,893
Aug 26	MINNEŠOTA	W, 84- 80	4-8	5-8	9-16	A. Thomas-15	Ogwumike-10	J. Thomas-6	Whalen-16	7,381
A	@ A +l = = + =		4.0	5-9	9-17	O martine 24			Fowles-16	7.000
Aug 28	@Atlanta	L, 73- 87	4-8	5-9	9-17	Ogwumike-24	Williams-7	J. Thomas-4	McCoughtry-19	7,055
A 20		W/ 00 /0	F 0	FO	10 17			1.1.1.7	Clarendon-19	F 004
Aug 30	SAN ANTONIO	W, 89- 62	5-8	5-9	10-17	Bentley-21	A. Thomas-7	Little-7	Ndour-12	5,291
Sep 2	PHOENIX	W, 87- 74	6-8	5-9	11-17	Ogwumike-22	Ogwumike-10	J. Thomas-6	Griner-29	6,709
Sep 4	@Minnesota	L, 79- 93	6-8	5-10	11-18	Bentley-16	Jones-11	Bentley-6	Moore-24	7,632
Sep 9	@New York	L, 82- 89	6-8	5-11	11-19	Williams-20	Ogwumike-9	J. Thomas-4	Charles-23	9,482
						Ogwumike-20				
Sep 11	CHICAGO	L, 86- 96	6-9	5-11	11-20	J. Thomas-21	Ogwumike-10	J. Thomas-6	Pondexter-24	6,620
Sep 13	INDIANA	W, 89- 87	7-9	5-11	12-20	J. Thomas-21	J. Thomas-5	J. Thomas-6	Johnson-23	4,407
							A. Thomas-5			
Sep 16	DALLAS	W, 107- 74	8-9	5-11	13-20	Williams-15	Ogwumike-13	J. Thomas-6	Plaisance-22	6,228
						Little-15				
Sep 18	@Washington	W, 87- 78	8-9	6-11	14-20	Jones-21	A. Thomas-10	J. Thomas-10	Meesseman-18	8,991
							Ogwumike-10		Dolson-18	

2016 SEASON HIGHS

	FIELD	FREE	OFFENSIVE	DEFENSIVE		ACCICTC	CTE ALC		BLOCKED	DOINTS
PLAYER MINUTES RACHEL 21C	GOALS 5C(2)	THROWS 2C	REBOUNDS 1C	REBOUNDS 3C	REBOUNDS 3C	ASSISTS 3C	STEALS 2C(2)	TURNOVERS 2C(2)	SHOTS 1C	POINTS 13C
BANHAM May 28	June 5	May 28	May 28	June 10	June 10	June 5	June 5	June 3	June 16	May 14
at Šea.	vs Ind.	at Sea. 5 (3)	at Šea.	vs Sea.	vs Sea.	vs Ind.	vs Ind.	vs Atl.	vs N.Y.	at Chi.
ALEX 48C	12T	5 (3)	2T	vs Sea. 5 (4) July 20	6T	6 (3)	5	4 (4)	1T(3)	31T
BENTLEY June 14 vs Wash.	June 14 vs Wash.	July 22 at Chi.	May 21 vs Wash.	July 20 at Dal.	June 12 at Atl.	Sep. 4 at Minn.	Sep. 2 vs Phoe.	Sep. 4 at Minn.	July 15 vs L.A.	June 14 vs Wash.
KELSEY 43	9 vs vvasn.	5 S	4	8 (2)	11	4 (2)	2 (3)	4	2 vs L.A.	22
BONE June 14	June 14	June 5	June 14	May 31	June 14	June 16	June 14	June 14	June 12	June 14
vs Wash.	vs Wash.	vs Ind.	vs Wash.	8 (2) May 31 at Phoe.	vs Wash.	vs N.Y.	vs Wash.	vs Wash.	at Atl.	vs Wash.
KELLY 24	4	2 (6)	2 (2)	3 (2)	4 (2)	4T	4C	3C(2)	1T(4)	10
FARIS June 19 vs S.A.	June 19 vs S.A.	Sep. 11 vs Chi.	June 19 vs S.A.	Sep. 16 vs Dal.	Aug. 30 vs S.A.	July 22 at Chi.	June 16 vs N.Y.	June 26 at L.A.	June 26 at L.A.	June 19 vs S.A.
ANEIKA 11	2	2	2	4	5	1 (2)	1	2	1	4
HENRY-MORELLOMay 31	June 24	June 12	June 24		Mav 31	Mav 31	June 3	May 21 vs Wash.	May 19 at S.A.	June 24
at Phoe.	at Sea.	at Atl.	at Sea.	May 31 at Phoe.	at Phoe.	at Phoe.	vs Atl.	vs Wash.	at Ś.A.	at Sea.
JONQUEL 29C	8C	8C	6C	6C(2) July 22	11C	3C	3C(2)	2C(6)	3C(5)	21C
JONES June 29 at Phoe.	Sep. 18 at Wash.	July 22 at Chi.	Sep. 4 at Minn.	at Chi.	Sep. 4 at Minn.	May 14 at Chi.	Sep. 9 at N.Y.	Sep. 9 at N.Y.	Aug. 26 vs Minn.	Sep. 18 at Wash.
CAMILLE 36	6 (4)	3 (6)	3	6	7 (2)	7T	3 (3)	5	2 (2)	16
LITTLE Sep. 18	Sep. 16 vs Dal.	Aug. 26	May 19	Sep. 2	Sep. 2	Aug. 30 vs S.A.	Sep. 11	May 31 at Phoe.	June 14	May 31 at Phoe.
at Wash.	vs Dal.	vs Minn.	at Ś.A.	vs Phoe.	vs Phoe.	vs S.A.	vs Chi.	at Phoe.	vs Wash.	at Phoe.
CHINEY 35 (2) OGWUMIKE Aug. 30	9 (3) Sep _: 2	10C July 13	9C July 15	10T(2) Sop. 16	15 July 20	3T Aug. 30	4T July 20	4T(4) July 17	7C July 20	26C July 20
vs S.A.	vs Phoe.	at Ind.	vs L.A.	Sep. 16 vs Dal.	at Dal.	vs S.A.	at Dal.	at N.Y.	at Dal.	at Dal.
SHEKINNA 24	4 (3)	3	2	4 (2)	5	4	3T	1 (3)	1 (2)	12
STRICKLEN July 17	July 13	June 14	June 10	June 29	June 29	July 20	July 17	Aug. 28	May 19	June 24
at N.Y.	at Índ. 3	vs Wash. 4	vs Sea.	at Phoe. 2	at Phoe.	at Ďal. 2T	at Ń.Y. 0	at Ătl. 1	at Ś.A. OT	at Sea. 10T
ASIA 10 TAYLOR Sep. 16	Sep. 16	4 Sep. 16	1 (2) Sep. 16	2 Sep. 16	3 Sep. 16	Sen 4	0	Sep. 16	01	Sep. 16
vs Dal.	vs Dal.	vs Dal.	vs Dal.	vs Dal.	vs Dal.	Sep. 4 at Minn.		vs Dal.		vs Dal.
ALYSSA 36 (2)	9C	7	4 (4)	8T(2)	12T	7C(2)	4T(3)	6C	1T(6)	20
THOMAS July 22	June 5	June 10	Sep. 11	Sep. 18 at Wash.	July 15	Sep. 18 at Wash.	Sep. 13	June 29	Sep. 13	June 5
at Ĉhi. JASMINE 45C	vs Ind. 8T(2)	vs Sea. 6	vs Ċhi. 2 (6)	at vvasn. 8C	vs Ĺ.A. 9T(2)	at wash. 10C(2)	vs Ind. 4 (3)	at Phoe. 6T(2)	vs Ind. 3	vs Ind. 21T(2)
THOMAS June 14	Sep. 11	July 22	Sep. 2	June 19	June 19	10C(2) Sep. 18	Aug. 30	Sep. 4		Sep. 13
vs Wash.	vs Chi.	at Ćhi.	Sep. 2 vs Phoe.	vs S.A.	vs S.A.	at Wash.	Aug. 30 vs S.A.	Sep. 4 at Minn.	July 20 at Dal.	21T(2) Sep. 13 vs Ind.
MORGAN 41C	8C	4C(2)	5C	5C(2)	7C	5C	2C(3)	3C(2) June 24	1C(2)	20C
TUCK June 14 vs Wash.	June 10 vs Sea.	Aug. 26 vs Minn.	June 12 at Atl.	May 31 at Phoe.	May 14 at Chi.	July 20 at Dal.	July 17 at N.Y.	June 24 at Sea.	July 7 vs Minn.	June 10 vs Sea.
COURTNEY 29C	8C	4C	4C	5C(3)	7C(2)	5C	3C	4C	1C(3)	20C
WILLIAMS Sep. 9	Sep. 9	Sep. 9	Aug. 30 vs S.A.	Sep. 18 at Wash.	Sep. 16	Sep. 16 vs Dal.	Sep. 9	Sep. 9	Aug. 30 vs S.A.	Sep. 9 at N.Y.
PhoCt. at N.Y.	at N.Y.	at N.Y.	vs Š.A.	at Wash.	vs Dal.	vs Dal.	at N.Y.	at N.Y.	vs Š.A.	at N.Y.
COURTNEY 29C WILLIAMS Sep. 9	8C Sep. 9	4C Sep. 9	4C	5C(3) Sep. 18	7C(2)	5C	3C Sep. 9	4C	1C(3)	20C
WILLIAMS Sep. 9 Ct. at N.Y.	at N.Y.	at N.Y.	Aug. 30 vs S.A.	at Wash.	Sep. 16 vs Dal.	Sep. 16 vs Dal.	at N.Y.	Sep. 9 at N.Y.	Aug. 30 vs S.A.	Sep. 9 at N.Y.
SUN 275	43	26	16	34 (2)	46	26	13 (2)	21 (2)	11	107
High Games June 14	Sep. 16	July 22	Sep. 11	July 13	Sep. 18	Sep. 18	Sep. 2	June 14	July 20	Sep. 16
vs Wash.	vs Dal.	at Chi.	vs Chi.	at Ind.	at Wash.	at Wash.	vs Phoe.	vs Wash.	at Dal.	vs Dal.
SUN 200 (30) Low Games Sep. 18	24 (2) July 17	8 (4) July 10	5 (2) July 10	11 May 28	22 May 28	10 July 17	4 (3) Sep. 18	7 July 22	1 (4) Sep. 2	63 July 10
at Wash.	at N.Y.	vs Atl.	vs Atl.	at Sea.	at Sea.	at N.Y.	at Wash.	at Chi.	vs Phoe.	vs Atl.
OPPONENTS 275	37 (3)	31 (2)	15 (2)	32 (4)	46	24 (2)	14	23	10	109
High Games June 14	Julv 15	June 14	July 7	Sep. 9 at N.Y.	May 14	June 19	May 31	Sep. 2	Sep. 11	June 14
vs Wash. OPPONENTS 200 (30)	vs Ĺ.A. 23 (3)	vs Wash. 6	vs Minn. 2	at N.Y. 16	at Ćhi. 24	vs S.A. 8	at Phoe. 4 (2)	vs Phoe. 4	vs Chi. 0	vs Wash. 62
Low Games Sep. 18	Aug. 30	June 5	Z June 24	Sep. 16	Sep. 16	July 2	July 13	4 May 31	Sep. 13	
at Wash.	vs S.A.	vs Ind.	at Sea.	vs Dal.	vs Dal.	at Dal.	at Índ.	at Phoe.	vs Ind.	Aug. 30 vs S.A.
"C" indicates a new caree	-hiah. "T" a ti	ied career-high	 Numbers in parent 	hese indicate the i	number of game	s in which a pla	ver or team has rea	ached a given total (if	more than once).	

"C" indicates a new career-high, "T" a tied career-high. Numbers in parenthese indicate the number of games in which a player or team has reached a given total (if more than once).



2015 TEAM PHOTO

2015 REGULAR SEASON STATISTICS

			FIELD GO	DALS	3-POIN	T FG	FREE TH	ROWS	REBO	UNDS							
PLAYER	GP-S	MIN	FGM-A	FG%	FGM-A	FG%	FTM-A	FT%	OFF	DEF	TOT	AST	PF-DQ	STL	то	BLK	PTS/AVG
BONE	33-33	961	224-441	.508	0-3	.000	61-98	.622	49	159	208	66	96-0	26	77	19	509/15.4
BENTLEY	25-25	749	142-347	.409	39-116	.336	44-53	.830	1	48	49	49	64-0	49	29	5	367/14.7
A. THOMAS	24-23	623	69-168	.411	0-0		72-104	.692	61	65	126	33	65-1	29	42	5	210/8.8
LITTLE	34-34	918	106-261	.406	39-113	.345	29-33	.879	46	77	123	53	91-1	42	58	7	280/8.2
J. THOMAS	34-34	907	100-305	.328	31-104	.298	47-60	.783	19	108	127	133	74-0	41	77	14	278/8.2
STRICKLEN	34-0	599	95-231	.411	51-142	.359	22-28	.786	25	38	63	22	46-0	19	20	8	263/7.7
GRAY	34-0	543	86-203	.424	23-66	.348	40-49	.816	18	60	78	92	43-0	22	59	5	235/6.9
LACY (TOT)	27-15	494	62-143	.434	25-75	.333	28-37	.757	19	49	68	12	56-0	9	18	10	177/6.6
LACY (CT)	19-11	318	44-99	.444	17-48	.354	28-37	.757	11	34	45	7	35-0	7	13	9	133/7.0
WILLIAMS	21-0	246	28-53	.528	0-0		14-25	.560	22	46	68	8	20-0	6	11	19	70/3.3
PEDERSEN	33-1	510	39-90	.433	0-0		19-23	.826	29	57	86	40	48-0	23	20	8	97/2.9
FARIS	32-9	465	32-84	.381	9-29	.310	21-27	.778	15	40	55	31	51-0	12	15	3	94/2.9
GREENE	12-0	101	4-10	.400	0-0		6-7	.857	9	15	24	2	21-0	3	6	5	14/1.2
OREKHOVA	4-0	11	0-4	.000	0-2	.000	0-0		1	0	1	0	0-0	0	1	0	0/0.0
SUN	34 -	6950	969-2296	.422	209-623	.335	403-544	.741	306	747	1053	536	654-2	279	460	107	2550/75.0
OPPONENTS	34 -	6950	957-2175	.440	161-450	.358	530-642	.826	311	832	1143	542	550-5	240	509	130	2605/76.6

CAREER HIGHS

		SING	LE GA	ME H	IGHS					AVER	AGE PE	R GAM	IE					(C=SE	T, T=TIE	D THIS S	SEASON)
PLAYER	MIN	REB	AST		ST	то	В	PTS	MIN	REB	AST	STL	то	BLK	PTS	FG	FGA	FT	FTA	REB	AST
Bone	43	14	6	4	6	3	31	29.1	6.3	2.0	0.79	2.3	0.58	15.4	13C	24C	9C	10C	14T	6C	31C
Bentley	44	6	6	6	3	1	31	30.0	2.0	2.0	1.96	1.2	0.20	14.7	12C	24C	7	8	6T	11	31C
A. Thomas	40	11	3	4	4	1	18	26.0	5.3	1.4	1.21	1.8	0.21	8.8	8	13T	9	12	12	4	24
Little	40	10	6	3	5	2	22	27.0	3.6	1.6	1.24	1.7	0.21	8.2	12	19	12	14	15	7	31
J. Thomas	37	9	8	7	5	4	21	26.7	3.7	3.9	1.21	2.3	0.41	8.2	8	20	8C	8C	9C	8T	21C
Stricklen	36	5	3	2	2	2	19	17.6	1.9	0.6	0.56	0.6	0.24	7.7	10	17	6C	6T	11	5	26
Gray	26	9	7	3	6	2	16	16.0	2.3	2.7	0.65	1.7	0.15	6.9	6C	11C	5C	6C	9C	7C	16C
Lacy (TOT)	35	7	2	2	3	2	25	18.3	2.5	0.4	0.33	0.7	0.37	6.6	7T	14T	8C	10C	10	5	25C
Lacy (CT)	35	7	2	2	3	2	25	16.7	2.4	0.4	0.37	0.7	0.47	7.0							
Williams	22	6	1	1	4	5	10	11.7	3.2	0.4	0.29	0.5	0.90	3.3	4C	7C	3C	5C	6C	1C	10C
Pedersen	28	8	4	3	2	1	9	15.5	2.6	1.2	0.70	0.6	0.24	2.9	6	17	7	7	10	7	18
Faris	34	6	4	2	2	1	12	14.5	1.7	1.0	0.38	0.5	0.09	2.9	5C	8C	3T	4C	7	4C	12C
Greene	13	6	1	1	2	1	4	8.4	2.0	0.2	0.25	0.5	0.42	1.2	1T	4	2C	2C	6C	1C	4C
Orekhova	5	1	0	0	1	0	0	2.6	0.3	0.0	0.00	0.3	0.00	0.0	0T	4	0T	0T	1T	0T	OT
SUN	250	47	24	18	25	7	92	204.4	31.0	15.8	8.21	13.5	3.15	75.0	39	96	35	47	53	30	110
OPPONENTS	250	51	26	15	27	10	102	204.4	33.6	15.9	7.06	15.0	3.82	76.6	43	96	33	44	62	30	111

CONNECTICUT SUN 2015 GAME-BY-GAME STATISTICS

DATE	OPPONENT	TEAM/OPP	HOME	ROAD	TOTAL	SCORING	REBOUNDS	ASSISTS	SCORING	ATT.
Jun 5	WASHINGTON	L 68- 73	0-1	0-0	0-1	Bentley-17	A. Thomas-7	J. Thomas-4	Dolson-18	5,846
Jun 7	@Atlanta	W 75- 70	0-1	1-0	1-1	Bentley-17	J. Thomas-6	Bone-5	Lyttle-16	8,358
Jun 11	CHICAGO	W 67- 65	1-1	1-0	2-1	Bentley-16	Bone-12	J. Thomas-4	Delle Donne-27	4,523
Jun 14	ATLANTA	W 82- 64	2-1	1-0	3-1	Stricklen-18	Little-7			5,520
Jun 14	AILANIA	VV 0Z- 04	Z-1	1-0	3-1	Stricklen-To	Bone-18	J. Thomas-5	McCoughtry-24	5,520
Jun 16	@Seattle	W 79- 58	2-1	2-0	4-1	Gray-16	Pedersen-6	J. Thomas-3	Langhorne-13	4,941
				20			A. Thomas-6	Pedersen-3	Langhome ro	1,711
Jun 19	@Phoenix	W 90- 78(2OT)	2-1	3-0	5-1	Bone-27	Bone-14	Gray-4	Bonner-21	8,907
Jun 21	@Los Angeles	W 76- 68	2-1	4-0	6-1	Bentley-21	A. Thomas-8	J. Thomas-3	Lavender-17	6,875
								Gray-3		
Jun 26	LOS ANGELES	W 80- 76(OT)	3-1	4-0	7-1	Bentley-18	A. Thomas-7	Little-3	Lavender-22	5,542
Jun 30	INDIANA	L 84- 92	3-2	4-0	7-2	Bone-21	A. Thomas-5	Bentley-6	Catchings-26	5,083
							Little-5	· · · · ·		
Jul 2	CHICAGO	L 74- 77	3-3	4-0	7-3	Bentley-25	A. Thomas-9	Tied with-3	Quigley-19	5,607
Jul 12	@Chicago	L 76- 96	3-3	4-1	7-4	Bone-18	Tied with-3	Gray-5	Pondexter-29	5,051
Jul 14	MINNEŠOTA	L 79- 85	3-4	4-1	7-5	Bentley-22	Bone-8	Gray-5	Moore-26	6,246
Jul 16	@New York	L 57- 64	3-4	4-2	7-6	Bentley-15	Little-8	J. Thomas-4	Charles-22	8,813
							Bone-8	Gray-4		
Jul 19	@Washington	L 82- 89	3-4	4-3	7-7	Bone-24	A. Thomas-8	Gray-5	Lawson-24	6,964
Jul 22	@Minnesota	W 78- 77(OT)	3-4	5-3	8-7	Stricklen-15	Bone-10	J. Thomas-4	Moore-25	17,414
Jul 28	INDIANA	L 73- 75(OT)	3-5	5-3	8-8	Bone-14	Stricklen-5	J. Thomas-5	Zellous-19	4,868
Jul 31	SEATTLE	W 67- 66	4-5	5-3	9-8	Stricklen-15	Williams-6	Gray-3	Bird-15	6,157
Aug 2	@Indiana	L 70- 83	4-5	5-4	9-9	Bone-20	Williams-6	J. Thomas-4	Johnson-16	6,601
Aug 4	SAN ANTONIO		W 82- 51	5-5	5-4	10-9	Bone-17	Bone-10	Gray-7	Per-
kins-15	4,490								5	
Aug 7	WASHINGTON	W 86- 72	6-5	5-4	11-9	Bentley-31	Bone-9	J. Thomas-8	Meesseman-15	5,663
Aug 9	@Washington	L 73- 84	6-5	5-5	11-10	Bone-19	A. Thomas-11	Pedersen-4	Dolson-21	7,400
Aug 12	TULSA	W 80- 74	7-5	5-5	12-10	Bentley-25	Bone-10	J. Thomas-5	Sims-15	4,682
									Christmas-15	1
Aug 14	NEW YORK	L 78- 90	7-6	5-5	12-11	Bentley-19	Bone-7	Bentley-5	Charles-31	5,827
								J. Thomas-5		
Aug 16	@Atlanta	L 77- 90	7-6	5-6	12-12	Lacy-21	Little-10	J. Thomas-4	McCoughtry-18	5,661
						,			Gray-18	
Aug 21	@Tulsa	L 76- 84(OT)	7-6	5-7	12-13	Lacy-20	J. Thomas-8	J. Thomas-5	Williams-22	4,225
Aug 23	ATLANTA	L 92- 102	7-7	5-7	12-14	Lacy-25	Lacy-7	J. Thomas-4	McCoughtry-33	5,319
						2	, ,	Bone-4	3	
Aug 25	@Atlanta	L 57- 71	7-7	5-8	12-15	Stricklen-14	Gray-6	Gray-4	Lyttle-17	5,573
Aug 27	PHOENIX	L 80- 81	7-8	5-8	12-16	J. Thomas-21	Bone-7	Little-5	Bonner-26	5,171
Aug 29	NEW YORK	L 66- 80	7-9	5-8	12-17	Bone-22	Bone-7	J. Thomas-4	Prince-18	5,874
Aug 30	@Chicago	W 72- 68	7-9	6-8	13-17	Bone-25	Gray-9	Gray-6	Vandersloot-18	5,969
Sep 1	@Indiana	L 51- 81	7-9	6-9	13-18	Bone-17	J. Thomas-5	Gray-3	Catchings-13	5,768
								Bone-3		-,
								Faris-3		
Sep 4	@San Antonio	W 73- 72	7-9	7-9	14-18	Bone-17	Bone-8	J. Thomas-8	McBride-17	4,633
Sep 9	@New York	L 64- 74	7-9	7-10	14-19	Bone-19	Bone-10	J. Thomas-4	Prince-25	7,898
Sep 13	CHICAGO	W 86- 75	8-9	7-10	15-19	Bone-31	A. Thomas-9	J. Thomas-7	Delle Donne-28	8,049

2015 SEASON HIGHS

PLAYER	MINUTES	FIELD GOALS	FREE THROWS		DEFENSIVE REBOUNDS	TOTAL REBOUNDS	ASSISTS	STEALS	то	BLOCKED SHOTS	POINTS
ALEX BENTLEY	44C (2) JUN. 26 vs L.A.	12C AUG. 7 vs Wash.	6 (2) AUG. 12 vs Tulsa	1 JUN. 16 at Sea.	6C JUN. 19 at Phoe.	6T JUN. 19 at Phoe.	6 (2) AUG. 7 vs Wash.	6C JUN. 14 vs Atl.	3 (2) AUG. 12 vs Tulsa	1T (5) AUG. 16 at Atl.	31C AUG. 7 vs Wash.
KELSEY BONE	43 JUN. 19 at Phoe.	13C JUN. 19 at Phoe.	9C AUG. 9 at Wash.	5 JUL. 22 at Minn.	11T JUN. 19 at Phoe.	14T JUN. 19 at Phoe.	6C AUG. 4 vs S.A.	4C JUN. 7 at Atl.	6T JUN. 14 vs Atl.	3C(2) AUG. 30 at Chi.	31C SEP. 13 vs Chi.
KELLY FARIS	34T AUG. 25 at Atl.	5C JUL. 12 at Chi.	3T AUG. 25 at Atl.	3T JUN. 7 at Atl.	5 SEP. 4 at S.A.	6 SEP. 4 at S.A.	4C AUG. 21 at Tulsa	2T (4) SEP. 1 at Ind.	2T (2) SEP. 4 at S.A.	1T (3) SEP. 4 at S.A.	12C JUL. 12 at Chi.
CHELSEA GRAY	26C AUG. 25 at Atl.	6C (2) SEP. 4 at S.A.	5C SEP. 9 at N.Y.	2C (2) AUG. 7 vs Wash.	8C AUG. 30 at Chi.	9C AUG. 30 at Chi.	7C AUG. 4 vs S.A.	3C (2) JUN. 21 at L.A.	6C SEP. 1 at Ind.	2C SEP. 4 at S.A.	16C (2) SEP. 9 at N.Y.
NIKKI GREENE	13C(2) AUG. 23 vs Atl.	1T(4) AUG. 23 vs Atl.	8 2C(3) SEP. 9 at N.Y.	3C AUG. 25 at Atl.	4C AUG. 21 at Tulsa	6C AUG. 21 at Tulsa	1C(2) AUG. 27 vs Phoe.	7 1T(3) SEP. 9 at N.Y.	2T(2) AUG. 21 at Tulsa	1T(5) SEP. 1 at Ind.	4C AUG. 14 vs N.Y.
JENNIFER LACY L.ACt.	35 AUG. 21 at Tulsa	7T(3) AUG. 23 vs Atl.	8C AUG. 23 vs Atl.	3 (2) AUG. 23 vs Atl.	8 4 (6) SEP. 1 at Ind.	7 AUG. 23 vs Atl.	2 (3) AUG. 14 vs N.Y.	2 SEP. 1 at Ind.	3 AUG. 16 at Atl.	2 (2) AUG. 21 at Tulsa	25C AUG. 23 vs Atl.
JENNIFER LACY Ct.	35 AUG. 21 at Tulsa	7T(3) AUG. 23 vs Atl.	8C AUG. 23 vs Atl.	3 AUG. 23 vs Atl.	4 (4) SEP. 1 at Ind.	7 AUG. 23 vs Atl.	2 AUG. 14 vs N.Y.	2 SEP. 1 at Ind.	3 AUG. 16 at Atl.	2 (2) AUG. 21 at Tulsa	25C AUG. 23 vs Atl
CAMILLE LITTLE	40 JUN. 19 at Phoe.	10 AUG. 23 vs Atl.	5 JUN. 21 at L.A.	8C AUG. 16 at Atl.	6 (2) JUL. 16 at N.Y.	10 AUG. 16 at Atl.	6 AUG. 7 vs Wash.	3 (5) AUG. 27 vs Phoe.	5 AUG. 21 at Tulsa	2 AUG. 16 at Atl.	22 AUG. 23 vs Atl.
inga Orekhova	5 JUN. 7 at Atl.	ОТ	OT	1C JUN. 7 at Atl.	0	1T JUN. 7 at Atl.	ОТ	ОТ	1C JUL. 2 vs Chi.	0	ОТ
KAYLA PEDERSEN	28 (2) JUL. 22 at Minn.	4 (2) JUL. 28 vs Ind.	3 (2) SEP. 13 vs Chi.	3 (3) AUG. 25 at Atl.	6 AUG. 12 vs Tulsa	8 AUG. 12 vs Tulsa	4 (2) AUG. 30 at Chi.	3 (2) AUG. 4 vs S.A.	2 (5) SEP. 1 at Ind.	1 (8) SEP. 9 at N.Y.	9 (2) SEP. 13 vs Chi.
SHEKINNA JUL. 19	36 AUG. 21	7 (2) JUL. 19	6C AUG. 9	3 (2) AUG. 21		3 (5) AUG. 29	5 (2) AUG. 21	3 (2) AUG. 23	2 (3) AUG. 9	2 (3) AUG. 14	2 AUG. 2
STRICKLEN	at Tulsa	at Wash.	at Wash.	at Tulsa	vs N.Y.	at Tulsa	vs Atl.	at Wash.	vs N.Y.	at Ind.	at Wash.
ALYSSA AUG. 2	40C JUN. 19		6 JUN. 19	8 AUG. 2	8C JUN. 19	8C JUN. 21	11 AUG. 9	3 (4) SEP. 13	4T(2) JUL. 28	4T(2) JUL. 22	1T(5) SEP. 9
THOMAS	at Phoe.	at Phoe.	at Ind.	at Phoe.	at L.A.	at Wash.	vs Chi.	vs Ind.	at Minn.	at N.Y.	at Ind.
JASMINE 21C AUG. 27	37 AUG. 21	7 AUG. 27	8C JUN. 26	2 (5) AUG. 30		7T JUL. 22	9C JUL. 22	8T(2) SEP. 4	7C JUN. 7	5 (4) AUG. 29	4C AUG. 29
THOMAS	at Tulsa	vs Phoe.	vs L.A.	at Chi.	at Minn.	at Minn.	at S.A.	at Atl.	vs N.Y.	vs N.Y.	vs Phoe.
elizabeth Williams	22C JUL. 2 vs Chi.	4C(4) AUG. 4 vs S.A.	3C JUN. 5 vs Wash.	3C JUL. 19 at Wash.	5C AUG. 2 at Ind.	6C(2) AUG. 2 at Ind.	1C(8) AUG. 7 vs Wash.	1C(6) AUG. 7 vs Wash.	4C JUL. 19 at Wash.	5C JUL. 28 vs Ind.	10C(2) JUL. 31 vs Sea.
SUN 92 AUG. 23	250 JUN. 19		38 JUN. 19	25 JUN. 26	20 JUN. 19	29 (2) AUG. 30		24 AUG. 4	18 JUN. 7	25 JUN. 14	7 (2) AUG. 30
High Games	at Phoe.	at Phoe.	vs L.A.	at Phoe.	at Chi.	at Phoe.	vs S.A.	at Atl.	vs Atl.	at Chi.	vs Atl.
SUN Low Games	200 (29) SEP. 13 vs Chi.	19 AUG. 25 at Atl.	4 (2) SEP. 4 at S.A.	2 AUG. 14 vs N.Y.	14 AUG. 16 at Atl.	19 JUL. 12 at Chi.	10 AUG. 9 at Wash.	4 AUG. 25 at Atl.	7 SEP. 13 vs Chi.	0 JUN. 14 vs Atl.	51 SEP. 1 at Ind.
OPPONENTS High Games	250 JUN. 19 at Phoe.	40 AUG. 23 vs Atl.	31 AUG. 16 at Atl.	18 JUL. 22 at Minn.	34 (3) SEP. 9 at N.Y.	51 JUN. 7 at Atl.	26 JUL. 12 at Chi.	15 JUN. 14 vs Atl.	27 JUN. 14 vs Atl.	10 JUL. 16 at N.Y.	102 AUG. 23 vs Atl.



2014 TEAM PHOTO

2014 REGULAR SEASON STATISTICS

			FIELD G	DALS	3-POIN	NT FG	FREE TH	ROWS	REBO	UNDS							
PLAYER	GP-S	MIN	FGM-A	FG%	FGM-A		FG%FTM	- A	FT	% OFF		DEF	TOT	AST	PF-DQ	STL	то
BLK	PTS/AV	G															
OGWUMIKE	31-31	921	196-366	.536	0-0		88-127	.693	123	141	264	20	113-0	36	59	37	480/15.5
DOUGLAS	32-32	1040	134-373	.359	64-178	.360	89-105	.848	25	81	106	69	56-0	30	71	13	421/13.2
BENTLEY	34-30	872	174-402	.433	31-96	.323	37-49	.755	7	51	58	126	91-1	44	68	3	416/12.2
THOMAS	34-28	927	126-290	.434	1-5	.200	87-115	.757	63	111	174	51	70-0	35	58	7	340/10.0
BONE	34-26	793	137-304	.451	0-3	.000	43-65	.662	57	124	181	46	103-0	22	67	17	317/9.3
HIGHTOWER	14-10	335	41-104	.394	6-27	.222	20-22	.909	10	21	31	20	34-1	18	13	4	108/7.7
MONTGOMERY	33-0	536	78-209	.373	35-106	.330	31-40	.775	5	20	25	78	40-0	20	44	2	222/6.7
GRIFFIN	31-10	594	52-159	.327	8-30	.267	24-34	.706	58	101	159	25	73-0	39	20	15	136/4.4
MCCRAY	18-2	208	13-56	.232	2-6	.333	7-14	.500	9	17	26	14	18-0	11	25	1	35/1.9
HOFFMAN	8-0	68	6-18	.333	0-1	.000	0-0		6	8	14	4	12-0	5	6	0	12/1.5
PEDERSEN	31-1	310	16-43	.372	0-0		13-21	.619	23	49	72	10	35-0	7	16	4	45/1.5
CAIN	9-0	45	4-16	.250	0-0		3-4	.750	5	7	12	1	12-0	2	3	4	11/1.2
FARIS	25-0	192	8-33	.242	4-15	.267	8-10	.800	6	23	29	9	18-0	3	7	2	28/1.1
GILBREATH-BUTL	ER	6-0	36	1-6	.167	0-2	.000	0-0		0	5	5	0	3-0	1	2	1
2/0.3																	
SUN	34	6875	986-2379	.414	151-469	.322	450-606	.743	397	759	1156	473	678-2	273	502	110	
2573/75.7																	
OPPONENTS	34	6875	972-2195	.443	138-428	3.322	553-699	.791	318	823	1141	551	617-2	262	531	141	2635/77.5

CAREER HIGHS

		SING	LE GA	ME H	IGHS						AVER	AGE PE	R GAM	E					(C=SE	T, T=TIEC) THIS
SEASON)																					
PLAYER	MIN	REB	AST		ST	то	В	PTS	MIN	REB	AST	STL	то	BLK	PTS	FG	FGA	FT	FTA	REB	AST
OGWUMIKE	40	17	3	4	4	3	25	29.7	8.5	0.6	1.16	1.9	1.19	15.5	11C	19C	8C	12C	17C	3C	25C
DOUGLAS	39	8	6	3	6	3	26	32.5	3.3	2.2	0.94	2.2	0.41	13.2	12	27	15	16	12	8	34
BENTLEY	34	5	9	4	5	1	24	25.6	1.7	3.7	1.29	2.0	0.09	12.2	9T	18C	7C	8C	6	11	24C
THOMAS	39	12	4	4	4	1	24	27.3	5.1	1.5	1.03	1.7	0.21	10.0	8C	13C	9C	12C	12C	4C	24C
BONE	45	14	4	3	6	2	20	23.3	5.3	1.4	0.65	2.0	0.50	9.3	10	18C	5T	8C	14C	4C	20T
HIGHTOWER	33	6	5	3	3	1	14	23.9	2.2	1.4	1.29	0.9	0.29	7.7	9	18	7	7	10	8	23
MONTGOMERY	28	3	7	3	4	2	18	16.2	0.8	2.4	0.61	1.3	0.06	6.7	13	29	11	12	7	10	33
GRIFFIN	32	11	3	6	2	3	12	19.2	5.1	0.8	1.26	0.6	0.48	4.4	9	14	9	10	11T	4	22
MCCRAY	27	3	5	3	4	1	8	11.5	1.4	0.8	0.61	1.4	0.06	1.9	7	11	6	7	7	5C	22
HOFFMAN	15	5	2	1	2	0	4	8.5	1.8	0.5	0.63	0.8	0.00	1.5	11	19	9	9	14	6	26
PEDERSEN	23	7	2	1	4	1	4	10.0	2.3	0.3	0.23	0.5	0.13	1.5	6	17	7	7	10	7	18
CAIN	10	4	1	1	2	2	6	5.0	1.3	0.1	0.22	0.3	0.44	1.2	3C	6T	3	3	6	1T	6C
FARIS	25	2	2	1	1	1	8	7.7	1.2	0.4	0.12	0.3	0.08	1.1	4	7C	3C	3C	7	2T	11
GILBREATH-BUTL	ER12	1	0	1	1	1	2	5.9	0.8	0.0	0.17	0.3	0.17	0.3	5	11	5	5	8	5	13
SUN	250	46	24	16	22	8	96	202.2	34.0	13.9	8.03	14.8	3.24	75.7	39	96	35	47	53	30	110
OPPONENTS	250	42	30	14	26	12	101	202.2	33.6	16.2	7.71	15.6	4.15	77.5	43	96	33	44	62	30T	111

CONNECTICUT SUN 2014 GAME-BY-GAME STATISTICS

DATE	OPPONENT	TEAM/OPP	HOME	ROAD	TOTAL	SCORING	REBOUNDS	ASSISTS	SCORING	ATT.
May 16	NEW YORK	L, 54- 75	0-1	0-0	0-1	Ogwumike-13	Tied with-5	Montgomery-5	Pondexter-17	6,039
May 18	@Minnesota	L, 87- 90(OT)	0-1	0-1	0-2	Ogwumike-25	Ogwumike-10	Hightower-4	M. Moore-33	9,434
May 21	@Chicago	L, 68- 78	0-1	0-2	0-3	Ogwumike-18	Griffin-11	Montgomery-3 Douglas-3 Bentley-3	Delle Donne-21	4,951
May 23	SEATTLE	W, 71- 59	1-1	0-2	1-3	Ogwumike-18	Griffin-9	Bentley-5	Langhorne-15	6,573
May 29	@Indiana	L, 65- 79	1-1	0-3	1-4	Ogwumike-18	Ogwumike-15	Bentley-2 Douglas-2	January-20	6,305
May 30	@Chicago	L, 82-101	1-1	0-4	1-5	Bone-20	Ogwumike-10	Bentley-5	Delle Donne-28	5,693
Jun 1	ATLANŤA	Ŵ, 85- 76	2-1	0-4	2-5	Ogwumike-18 Montgomery-18	Ogwumike-10	Bentley-4	Hayes-17	6,071
Jun 5	WASHINGTON	L, 66- 74	2-2	0-4	2-6	Ogwumike-16	Ogwumike-9	Bentley-3 Montgomery-3	Vaughn-16	5,014
Jun 7	INDIANA	W, 88- 71	3-2	0-4	3-6	Bentley-21	Griffin-7	Bentley-5 Hightower-5	Howard-14	5,105
Jun 12	PHOENIX	W, 96- 95	4-2	0-4	4-6	Bentley-22	Ogwumike-10	Bentley-5	Dupree-21	5,760
Jun 13	@New York	W, 83- 75	4-2	1-4	5-6	Bentley-24	Ogwumike-7	Douglas-5	Charles-25	7,911
Jun 15	NEW YORK	W, 76- 72	5-2	1-4	6-6	Douglas-14	Griffin-9	Bentley-4	Pondexter-21	5,480
Jun 17	INDIANA	W, 89- 67	6-2	1-4	7-6	Ogwumike-18 Douglas-18	Thomas-7	Bentley-4 Douglas-4	Kizer-13	4,356
Jun 25	CHICAGO	W, 79- 69	7-2	1-4	8-6	Thomas-23	Thomas-12	Bentley-9	Fowles-17	5,881
Jun 27	@Washington	L, 63- 69	7-2	1-5	8-7	Douglas-18	Thomas-8	Bentley-4	Meesseman-22	7,119
Jun 29	@New York	L, 65- 67	7-2	1-6	8-8	Ogwumike-22	Ogwumike-17	Douglas-5	Pondexter-14 Charles-14	7,023
Jul 1	SAN ANTONIO	L, 71- 74	7-3	1-6	8-9	Douglas-25	Bone-14	Bentley-5	Hammon-18	4,873
Jul 3	TULSA	L, 83- 96	7-4	1-6	8-10	Thomas-24	Ogwumike-10	Bentley-2 Griffin-2	Sims-30	5,396
Jul 5	@Tulsa	W, 78- 76	7-4	2-6	9-10	Douglas-18	Thomas-9 Douglas-4	Thomas-4 Montgomery-4	Diggins-30	5,943
Jul 8	@Atlanta	L, 71- 83	7-4	2-7	9-11	Bentley-19 Ogwumike-19	Ogwumike-12	Douglas-4	McCoughtry-22	3,496
Jul 10	@Indiana	L, 68- 72	7-4	2-8	9-12	Douglas-17	Ogwumike-8	Bentley-5	Catchings-21	10,440
Jul 13	LOS ANGELES	L, 64- 90	7-5	2-8	9-13	Ogwumike-18	Ogwumike-6	Bentley-5	Ogwumike-24	6,817
Jul 15	@Seattle	W, 86- 63	7-5	3-8	10-13	Bentley-22	Ogwumike-10	Montgomery-6	Little-14	8,782
Jul 17	@Phoenix	L, 85-101	7-5	3-9	10-14	Douglas-23	Ogwumike-10	Douglas-6	Taylor-23	9,400
Jul 23	@Washington	L, 75- 89	7-5	3-10	10-15	Ogwumike-18	Ogwumike-10	Bentley-9	Latta-23	16,028
Jul 27	MINNESOTA	L, 65- 76	7-6	3-10	10-16	Bone-15	Thomas-9 Bone-9	Montgomery-7	M. Moore-17	8,019
Jul 29	@Atlanta	L, 80- 89	7-6	3-11	10-17	Bone-18	Bone-13	Bentley-8	McCoughtry-25	4,308
Aug 1	@San Antonio	W, 89- 79	7-6	4-11	11-17	Ogwumike-24	Ogwumike-12	Bentley-5	McBride-27	8,816
Aug 3	@Los Angeles	L, 69- 70	7-6	4-12	11-18	Ogwumike-23	Ogwumike-13	Bentley-6	Beard-18	8,110
Aug 5	CHICAGO	L, 66- 82	7-7	4-12	11-19	Thomas-15	Griffin-9	Bentley-3	Prince-20	5,343
Aug 8	@New York	L, 66- 71	7-7	4-13	11-20	Douglas-26	Pedersen-7 Douglas-2	Bentley-2 Montgomery-2	Charles-15	9,125
Aug 10	WASHINGTON	W, 89- 81(2OT)	8-7	4-13	12-20	Bentley-18	Bone-11	Bone-3	Latta-20	7,348
Aug 15	WASHINGTON	L, 67- 71	8-8	4-13	12-21	Bentley-16	Ogwumike-8	Tied with-3	Meesseman-16 Latta-16	5,898
	ATLANTA	W, 84- 55	9-8	4-13	13-21	Bentley-19	Ogwumike-7	Montgomery-6	McCoughtry-10	7,689

2014 SEASON HIGHS

PLAYER	MINUTES	FIELD GOALS	FREE THROWS		DEFENSIVE REBOUNDS	TOTAL REBOUNDS	ASSISTS	STEALS	то	BLOCKED SHOTS	POINTS
ALEX BENTLEY		9T(5) AUG. 17 vs Atl.		1 (7) AUG. 17 vs Atl.		5 JUL. 5 at Tulsa	9 (2) JUL. 23 at Wash.	4 (2) AUG. 10 vs Wash.		1T(3) JUL. 27 vs Minn.	24C JUN. 13 at N.Y.
KELSEY BONE	45C AUG. 10 vs Wash.	9 MAY 30 at Chi.	5T JUL. 27 vs Minn.	6C JUL. 1 vs S.A.	11C AUG. 10 vs Wash.	14C JUL. 1 vs S.A.	4C JUL. 29 at Atl.	3T AUG. 15 vs Wash.	6C AUG. 10 vs Wash.	2C(3) JUN. 25 vs Chi.	20T MAY 30 at Chi.
KELLEY CAIN	10 JUN. 1 vs Atl.	3C JUL.10 at Ind.	2 JUN. 1 vs Atl.	3T JUL. 10 at Ind.	3 JUN. 1 vs Atl.	4 JUL. 10 at Ind.	1T JUL. 10 at Ind.	1T(2) JUL. 8 at Atl.	2T JUN. 1 vs Atl.	2 JUN. 1 vs Atl.	6C JUL. 10 at Ind.
KATIE DOUGLAS	39 (2) AUG. 10 vs Wash.)10 JUL. 1 vs S.A.	10 (2) AUG. 8 at N.Y.	3 JUL. 17 at Phoe.	7 JUN. 29 at N.Y.	8 JUN. 29 at N.Y.	6 JUL. 17 at Phoe.	3 MAY 29 at Ind.	6 (3) JUL. 5 at Tulsa	3T JUN. 27 at Wash.	26 AUG. 8 at N.Y.
KELLY FARIS	25 AUG. 17 vs Atl.	3 AUG. 17 vs Atl.	3C JUN. 17 vs Ind.	2 JUN. 25 vs Chi.	2 (7) AUG. 17 vs Atl.	2 (9) AUG. 17 vs Atl.	2T(2) AUG. 17 vs Atl.	' 1 (3) AUG. 1 at S.A.	1 (7) AUG. 10 vs Wash.	1T(2) AUG. 10 vs Wash.	8 AUG. 17 vs Atl.
BRIANA GILBREATH-BUT Sea.	12 JUL. 15 LER	1 JUL. 15 at Sea.	0 at Sea.	0	1 (5) JUL. 23	1 (5) JUL. 23 at Wash.	0 at Wash.	1 JUL. 15	1 (2) JUL. 15 at Sea.	1 JUL. 29 at Sea.	2 JUL. 15 at Atl. a
KELSEY GRIFFIN	32 MAY 21 at Chi.	4 (2) JUL. 17 at Phoe.	5 JUN. 15 vs N.Y.	6C JUN. 25 vs Chi.	8 MAY 23 vs Sea.	11T MAY 21 at Chi.	3 MAY 18 at Minn.	6T JUN. 7 vs Ind.	2 (3) JUN. 27 at Wash.	3 (2) JUN. 17 vs Ind.	12 JUN. 15 vs N.Y.
ALLISON HIGHTOWER	33 MAY 21 at Chi.	7 MAY 23 vs Sea.	5 JUN. 7 vs Ind.	4C MAY 29 at Ind.	5 JUN. 1 vs Atl.	6 (2) JUN. 1 vs Atl.	5 JUN. 7 vs Ind.	3 (3) JUN. 27 at Wash.	3 (2) JUN. 1 vs Atl.	1 (4) JUN. 1 vs Atl.	14 MAY 23 vs Sea.
EBONY HOFFMAN	15 AUG. 5 vs Chi.	2 (2) AUG. 17 vs Atl.	0	2 (2) AUG. 17 vs Atl.	' 3 (2) AUG. 17 vs Atl.	5 AUG. 17 vs Atl.	2 JUL. 27 vs Minn.	1 (5) AUG. 15 vs Wash.	2 (2) AUG. 8 at N.Y.	0	4 (2) AUG. 17 vs Atl.
DANIELLE MCCRAY	27 AUG. 15 vs Wash.	3 (2) JUN. 15 vs N.Y.	2 (3) AUG. 5 vs Chi.	2 AUG. 15 vs Wash.	2 (5) AUG. 8 at N.Y.	3 (5) AUG. 15 vs Wash.	5C AUG. 17 vs Atl.	3T MAY 16 vs N.Y.	4T MAY 18 at Minn.	1T MAY 29 at Ind.	8 JUN. 15 vs N.Y.
RENEE MONTGOMERY	28 JUL. 27 ′vs Minn.	6 JUL. 5 at Tulsa	6 (2) AUG. 10 vs Wash.	1 (5) AUG. 10 vs Wash.) 3 JUL. 23 at Wash.	3 JUL. 23 at Wash.	7 JUL. 27 vs Minn.	3 JUN. 1 vs Atl.	4 (2) AUG. 1 at S.A.	2C JUN. 17 vs Ind.	18 JUN. 1 vs Atl.
CHINEY 25C MAY 18	40C MAY 18	11C(3) AUG. 3		8C(2) JUN. 29		10C AUG. 1	17C JUN. 29	3C JUL. 23	4C MAY 18	4C(4) JUL. 1	3C(5) AUG. 1
OGWUMIKE	at Minn.	at L.A.	vs Ind.	at N.Y.	at S.A.	at N.Y.	at Wash.	at Minn.	vs S.A.	at S.A.	at Minn.
KAYLA PEDERSEN	23 AUG. 8 at N.Y.	vs Minn.	2 (4) JUL. 17 at Phoe.	5C AUG. 8 at N.Y.	5 JUL. 17 at Phoe.	7 AUG. 8 at N.Y.	2 JUN. 17 vs Ind.	1 (7) AUG. 17 vs Atl.	4 JUL. 8 at Atl.	1 (4) AUG. 8 at N.Y.	4 (5) JUL. 27 vs Minn.
ALYSSA 24C JUL. 3		8C(2) AUG. 1		5C(2) JUN. 2		7C(3) JUL. 5	12C JUN. 25	4C(3) AUG. 17		4C(5) AUG. 17	
THOMAS	vs Wash.	at S.A.	vs Chi.	at Wash.	at Tulsa	vs Chi.	vs Atl.	vs Tulsa	vs Atl.	vs Wash.	vs Tulsa
SUN 96 JUN. 12	250 AUG. 10		29 JUN. 17	22 JUN. 25	30 (2) AUG. 1		46 JUN. 25	24 (2) AUG. 17		22 (2) JUN. 17	
	vs Wash.	at Minn.	vs Ind.	vs Chi.	vs Wash.	vs Chi.	vs Atl.	at Minn.	vs Ind.	vs Chi.	vs Phoe.
SUN 54 MAY 16	200 (32) AUG.		21 MAY 16	4 JUL. 1	6 JUN. 13	14 JUN. 7	23 JUN. 7	7 JUN. 3	3 JUN. 12	9 (2) JUN. 15	1 (7) AUG. 17
LOW GAMES	vs Atl.	vs N.Y.	vs S.A.	at N.Y.	vs Ind.	vs Ind.	vs Tulsa	vs Phoe.	vs N.Y.	vs Atl.	vs N.Y.
OPPONENTS 101 (2) JUL. 17	250 AUG. 10		31 (2) AUG. 8		32 (2) JUL. 27		30 MAY 30	14 (2) MAY 29			12 MAY 21
	vs Wash.	at Chi.	at N.Y.	vs Tulsa	vs Minn.	vs Tulsa	at Chi.	at Ind.	vs Atl.	at Chi.	at Phoe.
OPPONENTS 55 JUL. 17	200 (32) AUG.		19 MAY 23	5 JUL. 15	3 MAY 23	17 AUG. 15	24 JUL. 15	10 (2) JUL. 10		8 (2) JUL. 17	1 (2) JUL. 23
LOW GAMES	vs Atl.	vs Sea.	at Sea.	vs Sea.	vs Wash.	at Sea.	at Ind.	vs Wash.	at Phoe.	at Wash.	vs Atl.



2013 TEAM PHOTO

2013 REGULAR SEASON STATISTICS

			FIELD GO	DALS	3-POIN	T FG	FREE TH	ROWS	REBO	UNDS							
PLAYER	GP-S	MIN	FGM-A	FG%	FGM-A		FG%FTM	-A	FT	% OFF		DEF	TOT	AST	PF-DQ	STL	то
BLK	PTS/AVG	i															
CHARLES	29-29	951	218-545	.400	0-3	.000	85-113	.752	98	195	293	42	57-0	27	64	28	521/18.0
LAWSON	9-6	271	45-103	.437	22-48	.458	12-14	.857	8	25	33	38	14-0	5	22	1	124/13.8
HIGHTOWER	21-21	672	108-255	.424	24-66	.364	28-40	.700	9	56	65	63	56-0	24	31	7	268/12.8
MONTGOMERY	23-18	625	81-222	.365	36-110	.327	35-39	.897	7	34	41	71	39-0	18	56	1	233/10.1
WHITE	22-12	549	84-255	.329	15-76	.197	20-27	.741	17	44	61	44	59-0	34	52	6	203/9.2
GRIFFIN	34-34	864	109-246	.443	12-39	.308	66-90	.733	61	109	170	32	93-1	42	34	23	296/8.7
BASS	33-5	593	94-171	.550	0-0		42-69	.609	48	96	144	32	60-0	22	48	29	230/7.0
CASTRO MARQUE	S28-9	441	58-165	.352	15-46	.326	37-51	.725	13	34	47	29	35-0	13	37	4	168/6.0
GREENE	34-31	888	70-172	.407	4-26	.154	30-41	.732	38	88	126	50	56-0	38	36	13	174/5.1
CARTER	15-1	259	21-60	.350	4-19	.211	16-20	.800	5	17	22	27	17-0	7	25	4	62/4.1
PEDERSEN (TOT)	34-5	432	39-101	.386	0-1	.000	23-34	.676	32	68	100	31	52-0	21	28	14	101/3.0
PEDERSEN (CT)	25-0	269	23-63	.365	0-1	.000	20-28	.714	19	46	65	17	40-0	14	20	6	66/2.6
LACY	3-1	50	2-18	.111	0-1	.000	3-3	1.000	3	12	15	6	1-0	4	4	0	7/2.3
FARIS	24-3	338	18-49	.367	7-25	.280	7-9	.778	12	41	53	16	32-0	7	15	5	50/2.1
WALKER	7-0	55	5-17	.294	2-8	.250	1-1	1.000	9	7	16	2	4-0	2	6	3	13/1.9
SUN	34 -	6825	936-2341	.400	141-468	.301	402-545	.738	347	804	1151	469	563-1	257	484	130	2415/71.0
OPPONENTS	34 -	6825	993-2278	.436	135-398	.339	492-640	.769	379	900	1279	514	553-2	289	510	110	2613/76.9

CAREER HIGHS

		SING	LE GA	ME H	IGHS						AVER	AGE PE	ER GAM	E					(C=SE	T, T=TIEC) THIS
SEASON)																					
PLAYER	MIN	REB	AST		ST	то	В	PTS	MIN	REB	AST	STL	то	BLK	PTS	FG	FGA	FT	FTA	REB	AST
CHARLES	37	16	3	3	7	4	30	32.8	10.1	1.4	0.93	2.2	0.97	18.0	13T	26T	19C	24C	23	7	31
LAWSON	36	7	6	1	6	1	23	30.1	3.7	4.2	0.56	2.4	0.11	13.8	9T	17	9	9	11	9	30
HIGHTOWER	37	10	8	3	4	2	23	32.0	3.1	3.0	1.14	1.5	0.33	12.8	9C	18C	7	7	10C	8T	23C
MONTGOMERY	39	6	8	3	5	1	18	27.2	1.8	3.1	0.78	2.4	0.04	10.1	13	29	11	12	7	10	33
WHITE	34	5	6	4	8	1	26	25.0	2.8	2.0	1.55	2.4	0.27	9.2	10T	19T	11	13	10	7	26T
GRIFFIN	37	10	4	6	4	3	22	25.4	5.0	0.9	1.24	1.0	0.68	8.7	9C	14C	9C	10C	11	4T	22C
BASS	37	12	4	3	4	3	16	18.0	4.4	1.0	0.67	1.5	0.88	7.0	8	15T	7	8	12T	5	19
CASTRO MARQUE	S32	8	3	2	4	1	19	15.7	1.7	1.0	0.46	1.3	0.14	6.0	13	24	10	18	9	8	32
GREENE	42	9	5	4	3	2	14	26.1	3.7	1.5	1.12	1.1	0.38	5.1	7	11T	4T	6	9T	6	17
CARTER	26	5	8	2	5	2	11	17.3	1.5	1.8	0.47	1.7	0.27	4.1	3C	8C	4C	6C	5C	8C	11C
PEDERSEN (TOT)	28	8	4	2	3	2	10	12.7	2.9	0.9	0.62	0.8	0.41	3.0	6	17	7	7	10	7	18
PEDERSEN (CT)	23	8	4	2	3	1	9	10.8	2.6	0.7	0.56	0.8	0.24	2.6							
LACY	34	9	3	3	2	0	5	16.5	5.0	2.0	1.33	1.3	0.00	2.3	7	14C	6	9	9C	7	15
FARIS	34	7	2	2	2	1	11	14.1	2.2	0.7	0.29	0.6	0.21	2.1	4C	4C	2C	2C	7C	2C	11C
WALKER	11	4	1	1	3	2	6	7.8	2.3	0.3	0.29	0.9	0.43	1.9	3	12	4	4	6	2	11
SUN	225	44	22	14	24	10	88	200.7	33.9	13.8	7.56	14.2	3.82	71.0	39	96	35	47	53	30	110
OPPONENTS	225	62	26	14	27	11	91	200.7	37.6	15.1	8.50	15.0	3.24	76.9	43	96	33	44	62C	30	111

CONNECTICUT SUN 2013 GAME-BY-GAME STATISTICS

DATE	OPPONENT	TEAM/OPP	HOME	ROAD	TOTAL	SCORING	REBOUNDS	ASSISTS	SCORING	ATT.
May 25	NEW YORK	W, 81- 69	1-0	0-0	1-0	Lawson-23	Charles-13	Lawson-5	Pondexter-23	7,672
May 31	@Chicago	L, 75- 86	1-0	0-1	1-1	Hightower-20	Charles-15	Lawson-4	Fowles-24	6,607
Jun 1	@Minnesota	L, 74- 90	1-0	0-2	1-2	Charles-22 Lawson-22	Charles-10	Hightower-4 Lawson-4	M. Moore-26	9,223
Jun 7	WASHINGTON	L, 62- 66	1-1	0-2	1-3	Charles-21	Charles-12	Hightower-5	Latta-17	6,150
Jun 12	@Indiana	W, 73- 61	1-1	1-2	2-3	Charles-30	Charles-10	Greene-5	Zellous-14	6,283
Jun 14	@New York	L, 68- 78	1-1	1-3	2-4	Hightower-17	Bass-8 Griffin-8	Lawson-6	Pondexter-20	5,845
Jun 16	SEATTLE	L, 66- 78	1-2	1-3	2-5	Hightower-17	Charles-6 Griffin-6	Tied with-2	Thompson-17	6,550
Jun 23	ATLANTA	L, 77- 78	1-3	1-3	2-6	Charles-19	Charles-12	Hightower-5	McCoughtry-34	7,557
Jun 29	PHOENIX	L, 70- 89	1-4	1-3	2-7	Charles-25	Charles-13	Carter-2 Greene-2	Bonner-19 Taurasi-19	9,110
Jul 2	TULSA	W, 88- 69	2-4	1-3	3-7	Hightower-18	Charles-13	Carter-8	Williams-23	5,701
Jul 6	@Indiana	L, 66- 78	2-4	1-4	3-8	Hightower-17 Griffin-17	Griffin-8	Castro Marques-3	Catchings-22	6,383
Jul 12	CHICAGO	L, 70- 83	2-5	1-4	3-9	Charles-29	Castro Marques-7 Greene-7	Lawson-5	Delle Donne-23	6,285
Jul 14	SAN ANTONIO	W, 86- 84	3-5	1-4	4-9	Hightower-23	Charles-10	Lawson-6	Perkins-23	6,335
Jul 19	@Tulsa	L, 58- 64	3-5	1-5	4-10	Hightower-14	Charles-12	White-3	Johnson-14	5,294
Jul 20	@San Antonio	L, 52- 60	3-5	1-6	4-11	Charles-18	Charles-12	White-3	Adams-20	8,375
Jul 24	@Atlanta	L, 65- 74	3-5	1-7	4-12	Greene-14 Charles-14	Charles-16	Bass-3	McCoughtry-22	4,434
Aug 1	INDIANA	W, 70- 64	4-5	1-7	5-12	Charles-22	Charles-12	Montgomery-5	Zellous-20	4,971
Aug 3	@New York	W, 88- 66	4-5	2-7	6-12	Charles-21	Charles-14	Hightower-8	Braxton-18	6,245
Aug 6	LOS ANGELES	L, 72- 74	4-6	2-7	6-13	Charles-25	Charles-13	Hightower-4	Toliver-19	5,792
Aug 9	CHICAGO	L, 61- 77	4-7	2-7	6-14	Hightower-13	Charles-10 Montgomery-2	Hightower-2 Griffin-2	Prince-23	6,086
Aug 11	@Washington	L, 63- 74	4-7	2-8	6-15	Charles-18	Charles-12	Hightower-5	Langhorne-18	7,725
Aug 14	ATLANTA	W, 88- 86	5-7	2-8	7-15	Charles-25	Faris-7	Montgomery-4	McCoughtry-33	5,206
Aug 16	@Atlanta	L, 57- 88	5-7	2-9	7-16	Castro Marques-18	Pedersen-8	Griffin-2	McCoughtry-30	4,435
Aug 18	@Chicago	L, 78- 89	5-7	2-10	7-17	White-16	Faris-7	Greene-4 Montgomery-4	Prince-21	5,074
Aug 22	MINNESOTA	L, 77- 91	5-8	2-10	7-18	Charles-22	Charles-12	Montgomery-5	Brunson-24	7,088
Aug 25	NEW YORK	L, 66- 74	5-9	2-10	7-19	Griffin-22	Griffin-10	Montgomery-6	Pierson-18	7,004
Aug 27	@Los Angeles	L, 78- 91	5-9	2-11	7-20	Castro Marques-19	Charles-9 Montgomery-3	Castro Marques-3 Carter-3		11,40
Aug 29	@Seattle	L, 65- 78	5-9	2-12	7-21	Charles-18	Bass-6	Bass-2 White-2 Montgomery-2	Little-18 Thompson-18	5,567
Aug 31	@Phoenix	L, 68- 76	5-9	2-13	7-22	Charles-16	Charles-13	Montgomery-5	Dupree-22 Bonner-22	8,119
Sep 6	WASHINGTON	W, 77- 70	6-9	2-13	8-22	White-26	Bass-10	White-6	Langhorne-16	5,611
Sep 7	@Indiana	L, 60- 69	6-9	2-14	8-23	Griffin-14	Bass-11 Montgomery-2	White-2 Pedersen-2	Catchings-15	9,826
Sep 11	ATLANTA	W, 78- 77	7-9	2-14	9-23	Bass-15	Bass-6 Pedersen-6	Montgomery-7	McCoughtry-23	5,724
Sep 13	@Washington	L, 56- 82	7-9	2-15	9-24	Bass-13	Pedersen-7	Bass-3	Latta-19	7,779
Sep 15	INDIANA	W, 82- 80(OT)	8-9	2-15	10-24	Castro Marques-19		Montgomery-8	Christmas-21	8,478

2013 SEASON HIGHS

PLAYER	MINUTES	FIELD GOALS	FREE THROWS		DEFENSIVE REBOUNDS	TOTAL REBOUNDS	ASSISTS	STEALS	то	BLOCKED SHOTS	POINTS
MISTIE	37C SEP. 15	7 SEP. 15 4	(2) AUG. 27 6	SEP. 15 9C	SEP. 7 12T SE	P. 15 4 SEP.	15 3 (2) AUG	G. 18 4T(4) SEP.	7 3C(2) SEP. 15	16 SEP. 15	vs Ind.
BASS	vs Ind.	vs Ind.	at L.A.	vs Ind.	at Ind.	vs Ind.	vs Ind.	at Chi.	at Ind.	vs Ind.	
SYDNEY	26C SEP. 13	3C(2) SEP. 13	4C(2) SEP. 13 3	C SEP. 7 5C	JUL. 2 5C JU	JL. 2 8C JUL.	2 2C(2) SEP	2.7 5C SEP. 15	2C(2) JUL. 6	11C SEP. 13	at Wash.
CARTER	at Wash.	at Wash.	at Wash.	at Ind.	vs Tulsa	vs Tulsa	vs Tulsa	at Ind.	vs Ind.	at Ind.	
IZIANE		7 SEP. 15	5 (2) AUG. 27	3T SEP. 15 d	5 JUN. 23 8	(2) SEP. 15 3 (4) SEP. 11 2 (5) S	SEP. 13 4 SEP. 1′	l 1 (4) SEP. 1	5	19 (2) SEP. 15
CASTRO MARQU		Ind.	at L.A.	vs Ind.	vs Atl.	vs Ind.	vs Atl.	at Wash.	vs Atl.	vs Ind.	vs Ind.
TINA	37 (2) AUG. 1	13T(2) JUL. 12	19C JUN. 29	8 JUN. 1 11	JUL. 24 16 JU	JL. 24 3 (6) A	UG. 14 3 (3) A	UG. 11 7 JUN. 2	3 4 JUN. 7	30 JUN. 12	at Ind.
CHARLES	vs Ind.	vs Chi.	vs Phoe.	at Minn.	at Atl.	at Atl.	vs Atl.	at Wash.	vs Atl.	vs Wash.	
KELLY	34C AUG. 14	4C AUG. 14	2C(2) AUG. 9	3C AUG. 16	7C AUG. 18	7C(2) AUG. 18	2C(4) AUG. 14	2C JUL. 19	2C(4) AUG. 16	1C(5) AUG. 14	11C AUG. 14
FARIS	vs Atl.	vs Atl.	vs Chi.	at Atl.	at Chi.	at Chi.	vs Atl.	at Tulsa	at Atl.	vs Atl.	vs Atl.
KALANA	42C SEP. 15	6 (2) SEP. 15	4T JUL. 24	4C(2) SEP. 15	8T JUN. 12	9T(2) JUN. 12	5 JUN. 12	4T(2) JUL. 24	3 (3) AUG. 16	2 (2) JUL. 6	14 (3) JUL. 24
GREENE	vs Ind.	vs Ind.	at Atl.	vs Ind.	at Ind.	at Ind.	at Ind.	at Atl.	at Atl.	at Ind.	at Atl.
KELSEY	37C SEP. 15	9C AUG. 25	9C JUL. 6	5T JUL. 6	7 (3) AUG. 25	10 AUG. 25	4T JUL. 12	6C AUG. 31	4 AUG. 14	3 AUG. 9	22C AUG. 25
GRIFFIN	vs Ind.	vs N.Y.	at Ind.	at Ind.	vs N.Y.	vs N.Y.	vs Chi.	at Phoe.	vs Atl.	vs Chi.	vs N.Y.
ALLISON	37 AUG. 9	9C(2) JUL. 14	4 AUG. 1	2T AUG. 1	9C JUN. 23	10C JUN. 23	8T AUG. 3	3 (3) AUG. 6	4T(3) JUL. 6	2T(2) JUL. 24	23C JUL. 14
HIGHTOWER	vs Chi.	vs S.A.	vs Ind.	vs Ind.	vs Atl.	vs Atl.	at N.Y.	vs L.A.	at Ind.	at Atl.	vs S.A.
NATASHA	34 JUN. 7	1 (2) JUN. 7	3 JUN. 7	2 JUN. 7	7C JUN. 7	9C JUN. 7	3 (2) JUN. 7	3 JUN. 7	2 JUN. 7	0 5 JUN. 7	
LACY	vs Wash.	vs Wash.	vs Wash.	vs Wash.	vs Wash.	vs Wash.	vs Wash.	vs Wash.	vs Wash.	vs Wash.	
KARA	36 (2) JUN. 14	9T MAY. 25	5 JUN. 1	3 JUN. 12	6 (2) JUN. 14	7 MAY. 25	6 (2) JUL. 14	1 (5) JUL. 19	6T(2) JUN. 14	1 JUL. 19	23 MAY. 25
LAWSON	at N.Y.	vs N.Y.	at Minn.	at Ind.	at N.Y.	vs N.Y.	vs S.A.	at Tulsa	at N.Y.	at Tulsa	vs N.Y.
RENEE	39 SEP. 15	6 (4) SEP. 15	4 (2) AUG. 29	2 AUG. 22	5 SEP. 13	6 SEP. 13	8 SEP. 15	3 SEP. 11	5 (4) SEP. 7	1T JUL. 20	18 (2) AUG. 14
MONTGOMERY	vs Ind.	vs Ind.	at Sea.	vs Minn.	at Wash.	at Wash.	vs Ind.	vs Atl.	at Ind.	at S.A.	vs Atl.
KAYLA	28 JUN. 7	5 JUN. 7	3 (2) AUG. 18	3 (3) AUG. 16	7 SEP. 13	8 AUG. 16	4 (2) JUL. 2	2 (6) SEP. 11	3 AUG. 16	2T(3) JUN. 8	10 JUN. 7
PEDERSEN -Ct.	Tul.	at Sea.	at Sea.	at Chi.	at Atl.	at Wash.	at Atl.	vs Tulsa	vs Atl.	at Atl.	at L.A.
KAYLA	23 SEP. 6	4 (2) SEP. 11	3 (2) AUG. 18	3 (2) AUG. 16	7 SEP. 13	8 AUG. 16	4 JUL. 2	2 (4) SEP. 11	3 AUG. 16	1 (6) SEP. 15	9 SEP. 6
PEDERSEN Ct.	vs Wash.	vs Atl.	at Chi.	at Atl.	at Wash.	at Atl.	vs Tulsa	vs Atl.	at Atl.	vs Ind.	vs Wash.
ASHLEY	11 MAY. 31	2 (2) JUN. 7	1 JUN. 1	3T JUN. 14	3 JUN. 1	4 (2) JUN. 14	1 (2) JUN. 16	1 (2) JUN. 16	3T MAY. 31	2C JUN. 14	6 JUN. 1
WALKER	at Chi.	vs Wash.	at Minn.	at N.Y.	at Minn.	at N.Y.	vs Sea.	vs Sea.	at Chi.	at N.Y.	at Minn.
TAN	34 SEP. 11	10T SEP. 6	3 (2) SEP. 6	2 (3) AUG. 22	4 (4) SEP. 11	5 (3) SEP. 11	6 SEP. 6	4 (2) SEP. 11	8C AUG. 16	1 (6) SEP. 6	26T SEP. 6
WHITE	vs Atl.	vs Wash.	vs Wash.	vs Minn.	vs Atl.	vs Atl.	vs Wash.	vs Atl.	at Atl.	vs Wash.	vs Wash.
SUN 14	225 SEP. 15	34 (3) AUG. 3	32 JUN. 29	18 JUN. 1	33 JUL. 2	44 JUN. 23	22 JUL. 2	14 (2) AUG. 31	24 AUG. 16	10 JUL. 2	88 (3) AUG.
High Games	vs Ind.	at N.Y.	vs Phoe.	at Minn.	vs Tulsa	vs Atl.	vs Tulsa	at Phoe.	at Atl.	vs Tulsa	vs Atl.
SUN	200 (33) SEP.	13 18 JUN. 29	2 MAY. 3	1 5 (4) SEP.	13 16 SEP. 6	21 SEP. 6	6 AUG. 16	3 AUG. 22	6 MAY. 31	0 (2) AUG.	22 52 JUL. 20
Low Games	at Wash.	vs Phoe.	at Chi.	at Wash.	vs Wash.	vs Wash.	at Atl.	vs Minn.	at Chi.	vs Minn.	at S.A.
OPPONENTS 91 (2) AUG. 27	225 SEP. 15	38 AUG. 22				JG. 31 62 JUL					
High Games	vs Ind.	vs Minn.	at Sea.	at Tulsa	at Phoe.	at Tulsa	vs Minn.	at Atl.	vs Atl.	at Phoe.	at L.A.
OPPONENTS	200 (33) SEP.	13 22 SEP. 6	4 JUL. 20	2 JUL. 12	18 (2) SEP. 1	5 26 (2) AUC	G. 22 5 JUN. 2	3 2 MAY. 31	9 JUL. 2	0 AUG. 3	60 JUL. 20
Low Games	at Wash.	vs Wash.	at S.A.	vs Chi.	vs Ind.	vs Minn.	vs Atl.	at Chi.	vs Tulsa	at N.Y.	at S.A.

"C" indicates a new career-high, "T" a tied career-high. Numbers in parenthese indicate the number of games in which a player or team has reached a given total (if more than



2012 TEAM PHOTO

2012 REGULAR SEASON STATISTICS

			FIELD G	OALS	3-POIN	IT FG	FREE TH	ROWS	REBO	UNDS							
PLAYER	GP-S	MIN	FGM-A	FG%	FGM-A		FG%FTM	-A	F1	% OFF		DEF	TOT	AST	PF-DQ	STL	ТО
BLK	PTS/AVG	G															
LAWSON	34-34	1066	169-343	.493	74-172	.430	100-107	.935	17	114	131	136	40-0	27	60	5	512/15.1
JONES	20-19	558	102-229	.445	4-12	.333	35-39	.897	49	92	141	39	61-1	19	51	11	243/12.2
MONTGOMERY	34-0	816	116-333	.348	47-129	.364	117-138	.848	8	55	63	89	52-0	35	76	3	396/11.6
MIMS	32-10	598	99-187	.529	0-1	.000	57-80	.713	59	84	143	33	59-0	24	40	13	255/8.0
HIGHTOWER	34-29	827	90-256	.352	18-76	.237	32-35	.914	21	58	79	84	79-0	43	47	5	230/6.8
WHITE	31-0	496	57-143	.399	27-67	.403	15-18	.833	9	41	50	35	49-0	31	36	6	156/5.0
MCCRAY	28-8	389	39-124	.315	20-60	.333	37-41	.902	14	42	56	33	41-0	17	28	0	135/4.8
GREENE	34-31	605	53-121	.438	5-22	.227	32-46	.696	18	45	63	57	45-0	39	27	7	143/4.2
GRIFFIN	31 6	375	34-99	.343	3-15	.200	24-34	.706	29	61	90	15	37-0	18	27	10	95/3.1
MOORE (TOT)	16 0	108	9-20	.450	0-0		9-12	.750	8	9	17	2	18-0	0	9	0	27/1.7
MOORE (CT)	80	65	3-11	.273	0-0		6-8	.750	3	4	7	2	10-0	0	3	0	12/1.5
SHEGOG	30	9	1-3	.333	0-0		1-2	.500	1	1	2	0	3 -0	1	1	0	3/1.0
SUN	34 -	6900	1013-235	0 .431	199-559	.356	549-664	.827	351	819	1170	580	540-1	271	493	107	2774/81.6
OPPONENTS	34 -	6900	1008-234	4 .430	211-617	.342	404-542	.745	348	853	1201	593	635-2	283	545	110	2631/77.4

CAREER HIGHS

		SING	LE GA	AME H	IGHS						AVER	AGE PE	ER GAM	E					(C=SE	T, T=TIEI	D THIS
SEASON)																					
PLAYER	MIN	REB	AST		ST	то	В	PTS	MIN	REB	AST	STL	то	BLK	PTS	FG	FGA	FT	FTA	REB	AST
CHARLES	41	22	4	3	8	4	30	33.2	10.5	1.7	0.52	2.2	1.42	18.0	13T	26C	9	11	23	7	31
LAWSON	37	10	9	3	6	1	30	31.4	3.9	4.0	0.79	1.8	0.15	15.1	9T	17T	9	9	11	9T	30C
JONES	36	12	5	2	6	2	22	27.9	7.1	2.0	0.95	2.6	0.55	12.2	13	24	9	13	12T	7	31
MONTGOMERY	31	6	7	5	5	1	25	24.0	1.9	2.6	1.03	2.2	0.09	11.6	13	29	11	12	7	10	33
MIMS	35	11	4	5	3	2	19	18.7	4.5	1.0	0.75	1.3	0.41	8.0	8	15C	7C	8C	12	5	19C
HIGHTOWER	38	6	8	4	4	2	20	24.3	2.3	2.5	1.26	1.4	0.15	6.8	7C	15C	7C	7C	6C	8C	20C
WHITE	25	4	3	4	5	2	12	16.0	1.6	1.1	1.00	1.2	0.19	5.0	10	19	11	13	10	7	26
MCCRAY	28	6	3	3	4	0	15	13.9	2.0	1.2	0.61	1.0	0.00	4.8	7	11C	6C	7C	7	4	22
GREENE	28	5	5	3	3	2	14	17.8	1.9	1.7	1.15	0.8	0.21	4.2	7	11	4T	6	9	6	17
GRIFFIN	34	10	3	2	4	4	13	12.1	2.9	0.5	0.58	0.9	0.32	3.1	5C	12C	8	9	11	4	14
MOORE (TOT)	16	3	1	0	2	0	7	6.8	1.1	0.1	0.00	0.6	0.00	1.7	6	11	7	8	9	3	19
MOORE (CT)	14	2	1	0	1	0	4	8.1	0.9	0.3	0.00	0.4	0.00	1.5							
SHEGOG	5	1	0	1	1	0	3	3.0	0.7	0.0	0.33	0.3	0.00	1.0	1C	3C	1C	2C	1C	0C	3C
SUN	225	48	25	14	25	8	100	202.9	34.4	17.1	7.97	14.5	3.15	81.6	39	96	35	47	53	30	110
OPPONENTS	225	47	23	16	26	7	95	202.9	35.3	17.4	8.32	16.0	3.24	77.4	43	96	33	44	51	30	111

CONNECTICUT SUN 2012 GAME-BY-GAME STATISTICS

DATE	OPPONENT	TEAM/OPP	HOME	ROAD	TOTAL	SCORING	REBOUNDS	ASSISTS	SCORING	ATT.
May 19	@New York	W 78- 73	0-0	1-0	2-0	Charles-25	Charles-11	Montgomery-6	Pondexter-18	7,118
May 25	SAN ANTONIO	W 83- 79	2-0	1-0	3-0	Montgomery-23	Charles-8	Jones-5 Hightower-5	Adams-21	6,115
Jun 1	MINNESOTA	L 72- 85	2-1	1-0	3-1	Charles-20	Charles-12	Lawson-4	Augustus-23	7,249
Jun 3	WASHINGTON		3-1	1-0	4-1	Charles-30	Charles-9 Charles-4 Lawson-4	Greene-4	Langhorne-25	7,065
Jun 8	@Indiana	W 89- 81	3-1	2-0	5-1	Lawson-18	Charles-14 McCray-3 Montgomery-3	Charles-3	Catchings-31	6,041
Jun 10	ATLANTA	W 92- 73	4-1	2-0	6-1	Charles-22	Charles-11	Hightower-5	McCoughtry-23	6,526
Jun 13	LOS ANGELES	L 81- 87	4-2	2-0	6-2	Charles-19	Charles-13	Lawson-4	Parker-33	6,058
Jun 15	NEW YORK	W 97- 55	5-2	2-0	7-2	Charles-20 Jones-8	Charles-8	Greene-5	Carson-14	6,522
Jun 17	@Atlanta	W 75- 73	5-2	3-0	8-2	Charles-23	Charles-22	Lawson-4	Price-20	4,323
Jun 19	INDIANA	W 88- 85(OT)	6-2	3-0	9-2	Lawson-22	Charles-8 Jones-8	Greene-3 Lawson-3	Douglas-23	6,50
Jun 21	@Indiana	L 61- 95	6-2	3-1	9-3	Mims-11	Charles-8	Lawson-2	January-20	6,326
Jun 29	@Washington	W 77- 64	6-2	4-1	10-3	Jones-20	Jones-11	Hightower-4	Currie-21	6,975
Jul 1	SEATTLE	L 83- 89(OT)	6-3	4-1	10-4	Lawson-22	Charles-14	Hightower-4	Little-27	9,201
Jul 6	@Tulsa	W 86- 75	6-3	5-1	11-4	Charles-24 Jones-10	Charles-10	Lawson-6	Latta-24	4,318
Jul 7	@Minnesota	W 86- 80	6-3	6-1	12-4	Lawson-22	Charles-15	Hightower-5	Moore-19	10,882
Jul 10	@Washington	W 77- 70	6-3	7-1	13-4	Lawson-17	Charles-8 Charles-4	Greene-4	Langhorne-15	12,569
Jul 11	WASHINGTON	W 85- 73	7-3	7-1	14-4	Jones-22	Jones-9	Montgomery-6	Langhorne-19	7,804
Jul 13	@Chicago	W 80- 78(OT)	7-3	8-1	15-4	Charles-25	Charles-13	Montgomery-4	Vandersloot-22	5,988
Aug 16	@New York	L 66- 79	7-3	8-2	15-5	Montgomery-16	Charles-12	Lawson-4	Pondexter-24	5,865
Aug 18	NEW YORK	W 85- 74	8-3	8-2	16-5	Charles-23	Charles-9	Lawson-5 Pondexter-17	Carson-17	8,232
Aug 21	TULSA	W 82- 80(OT)	9-3	8-2	17-5	Lawson-19	Mims-11 Montgomery-4	Lawson-4 Lacy-14	T. Johnson-14	6,745
Aug 26	CHICAGO	L 70- 82	9-4	8-2	17-6	Hightower-17	Charles-8	Lawson-6	Prince-15	8,390
Aug 28	@Chicago	W 83- 72	9-4	9-2	18-6	Charles-24	Charles-14	Lawson-6	Vandersloot-17	2,884
Aug 30	@San Antonio	W 84- 73	9-4	10-2	19-6	Charles-20 Griffin-10	Charles-10	Hightower-8	Adams-22	5,023
Sep 2	@Atlanta	L 80- 87	9-4	10-3	19-7	Lawson-16	Charles-11	Lawson-5	McCoughtry-24	5,020
Sep 4	@Washington	W 77- 70	9-4	11-3	20-7	Charles-20	Charles-13 Mims-4	Lawson-4	Langhorne-23	5,980
Sep 7	PHOENIX	L 82- 91	9-5	11-3	20-8	Montgomery-25	Mims-9	Lawson-4	Bonner-35	8,379
Sep 9	CHICAGO	W 82- 77	10-5	11-3	21-8	Charles-24	Charles-6	Lawson-9 Lawson-6	Cash-21	6,658
Sep 12	@Phoenix	W100- 78	10-5	12-3	22-8	Lawson-30	Mims-9	Lawson-7	Bonner-24	5,421
Sep 14	@Los Angeles	L 82- 93	10-5	12-4	22-9	Charles-21	Charles-13 Montgomery-4	Lawson-4	Parker-23	10,503
Sep 16	@Seattle	W 60- 58	10-5	13-4	23-9	Lawson-13	Mims-11	Tied with-2	Stricklen-12	7,748
Sep 19	INDIANA	W 73- 67	11-5	13-4	24-9	Lawson-23	Charles-12	Lawson-6	Douglas-19	5,811
			12-5	13-4			Charles-9		J .	9,143

TEAM NOTES: Tina Charles become the first player in franchise history to be named WNBA MVP. Tina Charles became the fastest player in WNBA history to 1,100 rebounds. Kara Lawson set a franchise record with 74 made three-pointers.

2012 SEASON HIGHS

PLAYER	MINUTES	FIELD GOALS	FREE THROWS		DEFENSIVE REBOUNDS	TOTAL REBOUNDS	ASSISTS	STEALS	то	BLOCKED SHOTS	POINTS
TINA	41 AUG. 21	13T JUN. 3	7 SEP. 7	8 (2) JUL. 1	16 JUN. 17	22 JUN. 17	4 (2) JUL. 10	3 SEP. 16	8T JUN. 17	4 (4) AUG. 30	30 JUN. 3
CHARLES	vs Tulsa	vs Wash.	vs Phoe.	vs Sea.	at Atl.	at Atl.	at Wash.	at Sea.	at Atl.	at S.A.	`vs Wash.
KALANA	28 JUL. 1	5 (3) SEP. 23	4T SEP. 12	3T SEP. 12	5 SEP. 2	5 (2) SEP. 2	5 JUN. 15	3 (6) SEP. 23	3 (2) SEP. 19	214 SEP. 14	SEP. 12
GREENE	vs Sea.	vs Atl.	at Phoe.	at Phoe.	at Atl.	at Atl.	vs N.Y.	vs Atl.	vs Ind.	at L.A.	at Pho
KELSEY	34 AUG. 30	5C AUG. 30	4 (2) SEP. 9	4 (3) SEP. 9	6 AUG. 30	10 AUG. 30	3 AUG. 21	2 (2) SEP. 7	4 AUG. 28	4C13 SEP. 4	AUG. 30
GRIFFIN	at S.A.	at S.A.	vs Chi.	vs Chi.	at S.A.	at S.A.	vs Tulsa	vs Phoe.	at Chi.	at Wash.	at S.A.
ALLISON	38C AUG. 21	7C AUG. 26	7C JUN. 15	2T(6) SEP. 19	5C(2) AUG. 280	6C(2) AUG. 28	8C AUG. 30	4C JUL. 6	4C(2) JUL. 11	2C AUG. 30	20C AUG. 18
HIGHTOWER	vs Tulsa	vs Chi.	vs N.Y.	vs Ind.	at Chi.	at Chi.	at S.A.	at Tulsa	vs Wash.	at S.A.	vs N.Y.
ASJHA	36 JUN. 29	10 JUL. 11	4 (4) JUL. 7	7C JUL. 1	9T(2) JUL. 7	12T JUN. 8	5 MAY. 25	2 (6) JUL. 11	6 JUN. 1	2 (3) JUN. 19	22 JUL. 11
JONES	at Wash.	vs Wash.	at Minn.	vs Sea.	at Minn.	at Ind.	vs S.A.	vs Wash.	vs Minn.	vs Ind.	vs Wash.
KARA	37 (3) SEP. 16	9T(2) SEP. 12	8 (2) JUN. 19	4T MAY. 19	9C JUL. 7	10 JUL. 7	9T SEP. 9	3T JUL. 11	6C AUG. 28	1 (5) SEP. 12	30C SEP. 12
LAWSON	at Sea.	at Phoe.	vs Ind.	at N.Y.	at Minn.	at Minn.	vs Chi.	vs Wash.	at Chi.	at Phoe.	at Phoe.
DANIELLE	28C SEP. 7	5 SEP. 2	6C MAY. 19	4C SEP. 4	5 (2) SEP. 9	6 (3) SEP. 4	3 (2) JUN. 8	3C SEP. 14	4T(2) SEP. 12	0	15 SEP. 2
MCCRAY	vs Phoe.	at Atl.	at N.Y.	at Wash.	vs Chi.	at Wash.	at Ind.	at L.A.	at Phoe.		at Atl.
MISTIE	35C JUL. 13	6 (4) SEP. 12	7C JUL. 13	6 AUG. 21	6 (2) SEP. 16	11 (2) SEP. 16	4 SEP. 4	5C SEP. 23	3 (6) SEP. 19	2T(3) SEP. 4	19C JUL. 13
MIMS	at Chi.	at Phoe. at Chi.	vs Tulsa	at Sea.	at Sea.	at Wash.	vs Atl.	vs Ind.	at Wash.	at Chi.	
RENEE	31 JUL. 13	8 (2) SEP. 7	7 (3) AUG. 28	1 (8) AUG. 30	5 JUN. 10	6 JUN. 10	7 SEP. 23	5T JUN. 8	5 (2) JUN. 10	1T(3) SEP. 16	25 SEP. 7
MONTGOMERY	at Chi.	vs Phoe. at Chi.	at S.A.	vs Atl.	vs Atl.	vs Atl.	at Ind.	vs Atl.	at Sea.	vs Phoe.	
JESSICA	16 JUL. 8	2 (3) AUG. 28	3 (2) AUG. 30	2 (2) JUL. 8	2 JUN. 15	3 (3) JUL. 8	1 (2) SEP. 12	0 JUL. 8	2	0 JUL. 8	7
MOORE	AtlCt.	at L.A.	at Chi.	at S.A.	at L.A.	vs L.A.	at L.A.	at Phoe.	at L.A.	at L.A.	
JESSICA	14 SEP. 12	2 AUG. 28	3 AUG. 30	1 (3) SEP. 12	1 (4) SEP. 12	2 (3) SEP. 12	1 (2) SEP. 12	0 SEP. 12	1 (3) AUG. 28	0	4
MOORE	Ct.	at Phoe.	at Chi.	at S.A.	at Phoe.	at Phoe.	at Phoe.	at Phoe.	at Phoe.	at Chi.	
CHAY SHEGOG	5C JUN. 15 vs N.Y.	1C MAY. 20 vs N.Y.	1C(2) JUN. 15 vs N.Y.	0C	1C JUN. 15 vs N.Y.	1C JUN. 15 vs N.Y.	0C vs N.Y.	3C JUN. 15			
TAN	25 SEP. 23	4 (6) SEP. 14	4 JUN. 21	1 (9) SEP. 19	4 JUN. 17	4 (3) SEP. 19	3 (6) SEP. 23	4 AUG. 30	5 JUL. 13	2 AUG. 28	12 SEP. 12
WHITE	vs Atl.	at L.A.	at Ind.	vs Ind.	at Atl.	vs Ind.	vs Atl.	at S.A.	at Chi.	at Chi.	at Phoe.
SUN	225 (4) AUG. 21	37 JUN. 10	26 (2) JUN. 3	19 JUN. 1	36 JUL. 7	48 JUL. 7	25 JUL. 6	14 SEP. 23	25 JUN. 17	8 SEP. 4	100 SEP. 12
HIGH GAMES	vs Tulsa	vs Atl.	vs Wash.	vs Minn.	at Minn.	at Minn.	at Tulsa	vs Atl.	at Atl.	at Wash	at Phoe.
SUN	200 (30) SEP. 23	20 JUN. 21	4 AUG. 16	3 JUL. 10	15 JUN. 1	21 SEP. 7	6 JUN. 21	3 (3) SEP. 2	8 AUG. 30	0 (3) SEP. 23	60 SEP. 16
LOW GAMES	vs Atl.	at Ind.	at N.Y.	at Wash.	vs Minn.	vs Phoe.	at Ind.	at Atl.	at S.A.	vs Atl.	at Sea.
OPPONENTS	225 (4) AUG. 21	36 JUN. 21	21 SEP. 12	18 JUN. 10	36 JUN. 13	47 JUN. 13	23 (3) JUL. 13	16 JUN. 17	26 AUG. 18	7 JUN. 13	95 JUN. 21
HIGH GAMES	vs Tulsa	at Ind.	at Phoe.	vs Atl.	vs L.A.	vs L.A.	at Chi.	at Atl.	vs N.Y.	vs L.A.	at Ind.
OPPONENTS	200 (30) SEP. 23	23 JUN. 15	4 (2) SEP. 16	4 JUN. 17	16 SEP. 19	26 JUN. 17	11 (2) SEP. 19	3 (2) AUG. 30	8 (2) AUG. 16	0 SEP. 19	55 JUN. 15
LOW GAMES	vs Atl.	vs N.Y.	at Sea.	at Atl.	vs Ind.	at Atl.	vs Ind.	at S.A.	at N.Y.	vs Ind.	vs N.Y.0

"C" indicates a new career-high, "T" a tied career-high. Numbers in parenthese indicate the number of games in which a player or team has reached a given total (if more than once).



2011 TEAM PHOTO

2011 REGULAR SEASON STATISTICS

			FIELD G	OALS	3-POIN	IT FG	FREE TH	ROWS	REBO	UNDS							
PLAYER	GP-S	MIN	FGM-A	FG%	FGM-A		FG%FTM	-A	FT	% OFF		DEF	TOT	AST	PF-DQ	STL	ТО
BLK	PTS/AV	G															
CHARLES	34-34	1,136	254-543	.468	0-3	.000	92-134	.687	126	248	374	6	89-0	26	75	60	600/17.6
MONTGOMERY	34-34	991	154-385	.400	61-159	.384	126-152	.829	12	61	73	167	46-0	49	89	3	495/14.6
JONES	34-34	971	198-446	.444	3-10	.300	54-76	.711	64	153	217	64	102-2	21	64	16	453/13.3
LAWSON	33-8	832	111-247	.449	55-128	.430	65-73	.890	12	75	87	96	36-0	23	46	1	342/10.4
WHITE	34-0	747	68-192	.354	23-82	.280	42-50	.840	17	80	97	66	65-0	40	42	6	201/5.9
MCCRAY	34-	513	69-173	.399	34-87	.39	27-35	.771	14	63	77	42	45-0	16	34	4	199/5.9
GREENE	33-33	781	70-166	.422	18-46	.391	27-45	.600	26	99	125	49	55-0	30	29	12	185/5.6
GRIFFIN	34-2	441	41-115	.357	4-24	.167	38-52	.731	45	59	104	18	42-0	25	13	10	124/3.6
WALKER	10-0	80	8-19	.421	0-0		8-11	.727	10	6	16	0	12-0	2	11	0	24/2.4
HIGHTOWER	25-2	231	19-56	.339	4-18	.222	9-12	.750	4	12	16	13	22-0	11	7	1	51/2.0
MOORE	29-0	199	17-40	.425	0-0		14-18	.778	10	13	23	5	19-0	5	1	2	48/1.7
BRELAND (TOT)	13-0	76	9-23	.391	0-0		2-2	1.000	3	11	14	4	9-0	2	3	7	20/1.5
BRELAND (CT)	4-0	6	1-2	.500	0-0		0-0		0	0	0	0	0-0	0	0	1	2/0.5
SUN	34	6,925	1,010-2,3	84	.424	202-557	'.363	502-658	3.763	340	869	1,209	583	533-2	248	446	116
2,724/80.1																	
OPPONENTS	34	6,925	1,003-2,3	40	.429	197-568	3.347	409-549	.745	345	895	1,240	617				

CAREER HIGHS

		SING	LE GA	AME H	IGHS						AVER	AGE PE	ER GAM	IE					(C=SE	T, T=TIEI	D THIS
SEASON)																					
PLAYER	MIN	REB	AST		ST	то	В	PTS	MIN	REB	AST	STL	то	BLK	PTS	FG	FGA	FT	FTA	REB	AST
CHARLES	46	23	7	3	8	5	31	33.4	11.0	1.9	0.76	2.2	1.76	17.6	13T	24C	9T	11T	23T	7C	31C
MONTGOMERY	43	6	10	5	6	1	33	29.1	2.1	4.9	1.44	2.6	0.09	14.6	13	29	11C	12C	7	10T	33T
JONES	35	11	5	2	4	2	27	28.6	6.4	1.9	0.62	1.9	0.47	13.3	13T	24C	9	13	12	7	31
LAWSON	40	7	9	2	4	1	17	25.2	2.6	2.9	0.70	1.4	0.03	10.4	9	17	9	9	11	9C	24
WHITE	37	10	6	5	4	3	17	22.0	2.9	1.9	1.18	1.2	0.18	5.9	10	19	11	13	10T	7	26
MCCRAY	27	7	4	2	4	1	22	15.1	2.3	1.2	0.47	1.0	0.12	5.9	7C	10C	4C	5C	7C	4C	22C
GREENE	35	9	6	4	3	3	14	23.7	3.8	1.5	0.91	0.9	0.36	5.6	7	11T	4C	6C	9C	6C	17
GRIFFIN	29	11	3	2	2	2	14	13.0	3.1	0.5	0.74	0.4	0.29	3.6	4T	8C	8C	9C	11T	4	14C
WALKER	12	5	0	1	3	0	8	8.0	1.6	0.0	0.20	1.1	0.00	2.4	11	18	8	12	14	7	24
HIGHTOWER	24	3	2	1	2	1	9	9.2	0.6	0.5	0.44	0.3	0.04	2.0	3T	10	3T	4T	4	2T	9C
MOORE	18	3	2	1	2	1	6	6.9	0.8	0.2	0.17	0.5	0.07	1.7	6	11	7	8	9	3	19
BRELAND (TOT)	13	4	1	1	2	2	6	5.8	1.1	0.3	0.15	0.2	0.54	1.5	3C	5C	2C	2C	4C	1C	6C
BRELAND (CT)	3	0	0	0	0	1	2	1.5	0.0	0.0	0.00	0.0	0.25	0.5							
SUN	250	52	26	13	21	9	108	203.7	35.6	17.1	7.29	13.1	3.41	80.1	39	96	35	47	53	30	110
OPPONENTS	250	49	28	12	23	9	107	203.7	36.5	18.1	7.71	15.5	3								

CONNECTICUT SUN 2011 GAME-BY-GAME STATISTICS


DATE	OPPONENT	TEAM/OPP	HOME	ROAD	TOTAL	SCORING	REBOUNDS	ASSISTS	SCORING	ATT.
Jun 4	WASHINGTON	W, 89- 73	1-0	0-0	1-0	Charles-18	Jones-7	Lawson-4 Langhorne-16	Anosike-16	6,666
Jun 10	@Chicago	L, 75- 78	1-0	0-1	1-1	Montgomery-22	Greene-6	Lawson-4 Montgomery-4 White-4	Fowles-23	6,609
Jun 12	TULSA	W, 90- 79	2-0	0-1	2-1	Charles-19	Charles-8	Montgomery-7	Latta-26	6,520
Jun 16	@Washington	W, 79- 71	2-0	1-1	3-1	Charles-26	Charles-10	Montgomery-5	Miller-197,028	
Jun 19	CHICAGŎ	W, 83- 68	3-0	1-1	4-1	Charles-31	Charles-13	Jones-4	Fowles-23	6,875
Jun 23	@Chicago	L, 101-107(2OT)	3-0	1-2	4-2	Montgomery-33	Charles-13	Montgomery-6	Prince-25	3,319
Jun 25	@Indiana	L, 70- 75	3-0	1-3	4-3	Montgomery-19	Charles-11	Montgomery-6	Catchings-13	7,100
Jun 28	L OS ANGELES	Ŵ, 79- 76	4-0	1-3	5-3	Charles-22	Charles-23	Montgomery-5	Toliver-19	6,515
Jul 1	SEATTLE	W, 75- 70	5-0	1-3	6-3	Charles-20	Charles-10	Montgomery-8	Cash-25	7,748
Jul 9	@Minnesota	L, 67- 90	5-0	1-	6-4	Montgomery-14	Charles-8	Jones-3 Lawson-3	Moore-26	8,205
Jul 13	@Indiana	L, 78- 90	5-0	1-5	6-5	White-17	Charles-11	Montgomery-4	Douglas-20	9,045
Jul 15	@New York	Ŵ, 68- 59	5-0	2-5	7-5	Charles-15	Jones-7	Montgomery-4	Vaughn-15	7,722
Jul 17	INDIANA	W, 76- 71	6-0	2-5	8-5	McCray-22	Charles-14	Montgomery-7	Catchings-18	7,075
Jul 19	NEW YORK	W, 85-79	7-0	2-5	9-5	Charles-24	Charles-7	Montgomery-10	Pierson-18	6,096
Jul 26	@Chicago	W, 77- 66	7-0	3-5	10-5	Jones-22	Charles-15	Montgomery-6	Prince-16	3,091
Jul 28	INDIANĂ	L, 58- 69	7-1	3-5	10-6	Charles-13	Charles-10	Montgomery-3	Catchings-16	6,329
Jul 31	ATLANTA	Ŵ, 99- 92	8-1	3-5	11-6	Montgomery-19	Charles-11	Lawson-9	McCoughtry-36	6,955
Aug 3	@Los Angeles	W, 79- 70	8-1	4-5	12-6	Charles-20	Charles-13	Montgomery-6	Milton-Jones-14	14,266
Aug 5	@Seattle	L, 79- 81	8-1	4-6	12-7	Montgomery-19	Charles-10	White-4	Bird-20	7,289
Aug 7	@Phoenix	W, 96- 95(OT)	8-1	5-6	13-7	Montgomery-28	Charles-17	Greene-6	Taurasi-29	8,514
Aug 9	CHICAGO	W, 69- 58	9-1	5-6	14-7	Charles-16	Charles-11	Lawson-4 White-4	Fowles-19	6,049
Aug 11	SAN ANTONIO	L, 59- 72	9-2	5-6	14-8	Jones-16	Jones-10	McCray-2	Hammon-18	5,334
Aug 13	=WASHINGTON	W, 82- 75	10-2	5-6	15-8	Charles-16	White-10 Montgomery-16	Lawson-5	Langhorne-17 Jones-5	6,717
Aug 16	MINNESOTA	W, 108- 79	11-2	5-6	16-8	Montgomery-17	Charles-18	Montgomery-7	Whalen-20	9,323
Aug 18	@New York	L, 81- 84(OT)	11-2	5-7	16-9	Charles-29	Charles-14	Montgomery-5	Pondexter-27	7,245
Aug 19	@Atlanta	L, 88- 94(OT)	11-2	5-8	16-10	Jones-21 Griffin-11	Charles-11	Montgomery-7	McCoughtry-26	7,225
Aug 21 Coughtry-2	ATLANTAW, 96- 22 6,636	87	12-2	5-8	17-10		Montgomery-21	Jones-10	Montgomery-8	Mc-
Aug 26 9,007	PHOENIXW, 95-	92	13-2	5-8	18-10		Charles-17	Jones-11 Taurasi-26	Montgomery-6	Taylor-2
Aug 28	@Tulsa	L, 72- 83	13-2	5-9	18-11	Charles-21	Charles-10	Charles-3 Jones-3 Montgomery-3	Swoopes-22	4,813
Aug 30	@San Antonio	L, 66- 78	13-2	5-10	18-12	Charles-16	Jones-10	Charles-4 Montgomery-4	Hammon-16	6,934
Sep 2	INDIANA	W, 83- 55	14-2	5-10	19-12	McCray-14	Charles-16	Charles-7	Douglas-12	6,991
Sep 4	@Washington	W, 79- 48	14-2	6-10	20-12	Charles-24	Charles-15	Montgomery-7	Currie-13	13,403
Sep 6	@Atlanta	L, 74- 85	14-2	6-11	20-13	Charles-17	Charles-12	Montgomery-7	McCoughtry-35	6,558
Sep 11	NEW YORK	W, 69- 63	15-2	6-11	21-13	Charles-18 Jones-11	Charle s-11	Montgomery-4	Powell-14	9,115

TEAM NOTES: Tina Charles become the first player in franchise history to be named WNBA MVP. Tina Charles became the fastest player in WNBA history to 1,100 rebounds. Kara Lawson set a franchise record with 74 made three-pointers.

2011 SEASON HIGHS

PLAYER	MINUTES	FIELD GOALS	FREE THROWS		DEFENSIVE REBOUNDS		ASSISTS	STEALS	то	BLOCKED SHOTS	POINTS
JESSICA	13C JUN. 10	3C JUN. 10	2C JUN. 23	1C(3) JUN. 5	4C JUN. 5	4C JUL. 1	1C(4) JUN. 14	1C(2) JUN. 23	2C JUN. 5	2C JUN. 17	6C(2)
BRELAND	@ Chi.	JUN. 17 at Ind`	@ Chi.	@ Ind.	@ Tulsa	@ Atl.	@ Atl.	vs S.A.	vs Atl.	@ Tulsa	@ Atl.
JESSICA BRELAND CT.	3 AUG. 16 vs Minn.	1 AUG. 16 vs Minn.	0	0	0	0 vs S.A.	0 AUG. 11 vs Minn.	0 AUG. 16	0	1	2
TINA	46C JUN. 23	9T JUN. 19	7 (3)	16 AUG. 18	23T AUG. 28	7C JUN. 28	3 JUN. 28	SEP. 2	8C AUG. 18	5 (2) AUG. 19	31C AUG. 19
CHARLES	@ Chi.	vs Chi	@ N.Y.	@ Tulsa	vs L.A.	vs L.A.	vs Ind.	@ N.Y.	@ Atl.	@ Atl.	vs Chi.
KALANA	35C AUG. 7	6 AUG. 26	4C(2) SEP. 6	2 (6) 8C 9C	6C AUG. 19	4C AUG. 19	3 (2) AUG. 7	3C 14 JUL. 15	AUG. 30	JUN. 28	AUG. 26
GREENE	@ Phoe.	vs Phoe.	@ Atl.	SEP. vs Ind. 2	@ Atl.	@ Atl.	@ Phoe.	@ N.Y.	@ S.A.	vs L.A.	vs Phoe.
KELSEY JUN. 16	29 JUN. 19 AUG. 16	4T(2) AUG. 5	8C AUG. 16			93 2 (6) AUG. 1		2 2T 14C AUG. 1		SEP. 4	SEP. 2
GRIFFIN	vs Chi.	@ Sea.	vs Minn.	@ Atl.	@ Atl.	@ Atl.	vs Minn.	@ Was h.	vs Ind.	@ Wash.	vs Minn.
ALLISON	24 SEP. 4	3T(3) AUG. 28	3T JUL. 31	1 (4) SEP. 11	2T(3) SEP. 11	3 (2) SEP. 11	2T(4) SEP. 11	1 (11) SEP. 11	SEP. 11	2T(3) JUL. 9	1T 9C JUL. 31
HIGHTOWER	@ Wash.	@ Tulsa	vs Atl.	vs N.Y.	vs N.Y.	vs N.Y.	vs N.Y.	vs N.Y.	vs N.Y.	@ Minn.	vs Atl.
ASJHA	35 (2) AUG. 18	13T AUG. 7	7 JUL. 26	6T AUG. 18	9T(2) AUG. 21	11 (3) SEP. 11	5 2 (3) AUG. 13	4 (4) AUG. 13	2 (4) AUG. 21	27 AUG. 21	AUG.
JONES at N.Y.	@ Phoe.	@ Chi.	@ N.Y.	vs Atl.	vs N.Y.	vs Wash.	vs Wash.	vs Atl.	vs Atl.	@ Phoe.	
KARA	40C JUN. 23	6 JUN. 28	6 (2) AUG. 26	2 (3) AUG. 26	6 JUN. 19	7 AUG. 26	9C JUL. 31	2 (5) AUG. 30	4 (3) JUL. 13	1 JUN. 12	17 JUN. 12
LAWSON	@ Chi.	vs L.A.	vs Phoe.	vs Phoe.	vs Chi.	vs Phoe.	vs Atl.	@ S.A.	@ Ind.	vs Tulsa	vs Tulsa
DANIELLE	27C(2) SEP. 4	7C JUL. 17	4C(2) SEP. 2	3C JUN. 12	7C AUG. 3	7C(3) AUG. 3	4C(2) AUG. 26	2C(3) AUG. 28	4C SEP. 2	1C(4) SEP. 6	22C JUL. 17
MCCRAY	@ Wash.	vs Ind.	vs Ind.	vs Tulsa	@ L.A.	@ L.A.	vs Phoe.	@ Tulsa	vs Ind.	@ Atl.	vs Ind.
RENEE	43C JUN. 23	10 JUN. 23	11C JUN. 16	2 (2) 5 (2)	6 (2) JUL. 15	10T AUG. 26	5T JUL. 19	6C JUN. 25	1T(3) SEP. 6	33T SEP. 11	JUN. 23
MONTGOMERY	@ Chi.	@ Chi.	@ Wash. vs Pho	e.	AUG. 26 at N.`	Y.vs Phoe.	vs N.Y.	@ Ind.	@ Atl.	vs N.Y.	@ Chi.
JESSICA	18 3 SEP. 4	2 (5) AUG. 21	3 SEP. 11	3 AUG. 18	3 (2) SEP. 2	2 1 (5) SEP. 2	2 (2) SEP. 2	1 (2) SEP. 4	6 AUG. 26	AUG. 19	AUG. 21
MOORE	@ Wash.	vs Atl.	vs N.Y.	@ N.Y.	vs Ind.	vs Ind.	vs Ind.	@ Wash.	vs Phoe.	@ Atl.	vs Atl.
DEMYA WALKER	12 3 JUN. 4 vs Wash.	3 JUN. 4 vs Wash.	4 JUN. 16 @ Wash.	3 5 (2) JUN. 1 @ Wash.	60 1 (2) JUN. 4 vs Wash.	3 (3) JUN. 16 @ Wash.	0 8 JUL. 9	JUN. 19 @ Minn.	JUN. 4 vs Chi.	vs Wash.	
TAN	37 6 JUL. 13	4 (4) JUN. 23	2 (2) AUG. 19	9C 10T AUG. 2	266 5T AUG. 18	4 3T 17 AUG. 1	3AUG. 13	AUG. 21	AUG. 9	AUG. 13	AUG. 18
WHITE	@ Chi.	@ Atl.	vs Phoe.	@ N.Y.	vs Wash.	vs Wash.	vs Atl.	vs Chi.	vs Wash.	@ N.Y.	@ Ind.
SUN 250	38 (3) JUN. 23	24 AUG. 21	21 AUG. 13	37 52 AUG. 18	26 AUG. 19	13 AUG. 19	21 9 AUG. 26	108 AUG. 9	AUG. 19	AUG. 19	AUG. 16
HIGH GAMES	@ Chi.	vs Atl.	vs Wash. at N.Y.	@ Atl.	@ Atl.	vs Phoe.	vs Chi.	@ Atl.	@ Atl.	vs Minn.	
SUN	200 (30 SEP. 11	22 (2) AUG. 11	7 (2) AUG. 28	3 JUN. 25	13 25 AUG. 5	8 2 AUG. 5	6 0 (3) AUG. 11	58 JUN. 28	AUG. 28	AUG. 26	JUL. 28
LOW GAMES	vs N.Y.	vs S.A.	@ Tulsa at Ind.	@ Sea.	@ Sea.	vs S.A.	vs L.A.	at Tulsa	vs Phoe.	vs Ind.	
OPPONENTS	250 JUN. 23	43 JUN. 23	20 AUG. 21	19 (2) SEP. 6	37 49 JUL. 28	28 AUG. 7	12 (3) JUN. 23	23 AUG. 11	9 107 AUG. 13	AUG. 19	JUN. 23
HIGH GAMES	@ Chi.	vs Atl.	@ Atl.	vs Ind.	@ Phoe.	@ Chi.	vs S.A.	vs Wash.	@ Atl.	@ Chi.	
OPPONENTS	200 (30) SEP. 11	18 SEP. 4	5 (3) AUG. 11	4 JUL. 26	16 23 JUN. 4	8 1 JUN. 4	7 SEP. 4	0 JUL. 19	48 JUN. 28	JUL. 17	SEP. 4
LOW GAMES	vs N.Y.	@ Wash.	vs S.A.	@ Chi.	vs Wash.	vs Wash.	@ Wash.	vs N.Y.	vs L.A.	vs Ind.	@ Wash.

"C" indicates a new career-high, "T" a tied career-high. Numbers in parentheses indicate the number of games in which a player or team has reached a given total (if more than once).



2010 TEAM PHOTO

2010 REGULAR SEASON STATISTICS

			FIELD G	OALS	3-POIN	NT FG	FREE TH	ROWS	REBOU	UNDS							
PLAYER	GP-S	MIN	FGM-A	FG%	FGM-A		FG%FTM	-A	FT	% OFF		DEF	TOT	AST	PF-DQ	STL	то
BLK	PTS/AV	G															
CHARLES	34-34	1,054	206-423	.487	0-1	.000	116-152	.763	129	269	398	51	72-1	25	71	57	528/15.5
MONTGOMERY	34-23	940	158-394	.401	66-189	.349	71-83	.855	14	60	74	138	67-0	47	78	3	453/13.3
GRUDA	28-6	636	111-226	.491	2-11	.182	98-129	.760	52	73	125	33	51-0	19	45	21	322/11.5
JONES	30-29	774	139-310	.448	6-20	.300	39-46	.848	48	99	147	66	66-1	13	54	13	323/10.8
WHITE	34-10	857	121-288	.420	49-134	.366	52-65	.800	8	83	91	79	92-1	54	53	4	343/10.1
LAWSON	34-32	854	101-247	.409	46-128	.359	34-38	.895	8	79	87	118	49-0	14	48	0	282/8.3
JEKABSONE-ZOG	OTA	19-14	352	51-131	.389	27-77	.351	15-15	1.000	4	36	40	33	42-0	9	23	5
144/7.6																	
GRIFFIN	34-19	679	48-137	.350	13-48	.271	41-53	.774	43	117	160	36	64-1	23	43	17	150/4.4
WALKER	31-2	341	44-105	.419	0-3	.000	38-46	.826	30	34	64	25	64-0	14	40	5	126/4.1
HIGHTOWER	20-1	207	19-60	.317	3-18	.167	13-16	.813	10	15	25	9	23-0	14	10	2	54/2.7
GARDIN	25-0	206	10-37	.270	1-11	.091	8-12	.667	11	18	29	16	16-0	9	9	3	29/1.2
SUN	34 -	6,900	1,008-2,3	58	.427	213-64	0	.333	525-65	5	.802	357	883	1,240	604	606-4	241
499	130	2,754/8	1.0														
OPPONENTS	34 -	6,900	1,017-2,3	50	.433	193-58	7	.329	488-63	3	.771	344	866	1,210	625	667-5	279
497	105	2,715/7	9.9														

CAREER HIGHS

		SING	LE GA		IIGHS						AVER	AGE PE	R GAM	IE					(C=SE	T, T=TIEI	D THIS
SEASON)																					
PLAYER	MIN	REB	AST		ST	то	В	PTS	MIN	REB	AST	STL	то	BLK	PTS	FG	FGA	FT	FTA	REB	AST
CHARLES	43	23	5	4	5	8	27	31.0	11.7	1.5	0.74	2.1	1.68	15.5	13C	18C	9C	11C	23C	5C	27C
MONTGOMERY	41	7	10	5	5	1	33	27.6	2.2	4.1	1.38	2.3	0.09	13.3	13C	29C	9	11	7C	10C	33C
GRUDA	32	9	3	2	4	4	21	22.7	4.5	1.2	0.68	1.6	0.75	11.5	12	21	9C	12C	12	4	24
JONES	36	9	5	2	4	2	23	25.8	4.9	2.2	0.43	1.8	0.43	10.8	13	22	9	13	12	7	31
WHITE	38	6	7	4	5	1	22	25.2	2.7	2.3	1.59	1.6	0.12	10.1	10	19	11	13	10	7T	26
LAWSON	34	7	8	3	4	0	18	25.1	2.6	3.5	0.41	1.4	0.00	8.3	9	17	9	9	11	8T	24
JEKABSONE-	29	8	5	2	4	1	18	18.5	2.1	1.7	0.47	1.2	0.26	7.6	9	17	8C	8C	8C	7	23
ZOGOTA																					
GRIFFIN	35	11	4	3	6	2	11	20.0	4.7	1.1	0.68	1.3	0.50	4.4	4C	7C	6C	7C	11C	4C	11C
WALKER	26	6	3	3	4	1	13	11.0	2.1	0.8	0.45	1.3	0.16	4.1	11	18	8	12	14	7	24
HIGHTOWER	28	4	2	2	2	1	8	10.4	1.3	0.5	0.70	0.5	0.10	2.7	3C	10C	3C	4C	4C	2C	8C
GARDIN	21	5	4	2	2	1	5	8.2	1.2	0.6	0.36	0.4	0.12	1.2	9	13	6	10	14	7	23
SUN	225	51	27	14	23	8	105	202.9	36.5	17.8	7.09	14.7	3.82	81.0	39	96C	35	47	53	30	110
OPPONENTS	225	51	28	13	23	6	111	202.9	35.6	18.4	8.21	14.6	3.09	79.9	43	96	33	44	51T	30	111T

CONNECTICUT SUN 2010 GAME-BY-GAME STATISTICS


DATE	OPPONENT	TEAM/OPP	HOME	ROAD	TOTAL	SCORING	REBOUNDS	ASSISTS	SCORING	ATT.
May 15	CHICAGO	W 74- 61	1-0	0-0	1-0	Jekabsone-	Charles-10	Griffin-3	Fowles-16	8,072
2						Zoqota-18	Griffin-10	Lawson-3		
May 21	@Atlanta	L 82- 97	1-0	0-1	1-1	Charles-22	Charles-11	Montgomery-5	McCoughtry-32	4,09
May 23	WASHINGTON	W 80- 65	2-0	0-1	2-1	White-15	Charles-8	Gardin-4	Langhorne-16	7,614
May 27	MINNESOTA	W105- 79	3-0	0-1	3-1	Montgomery-23	Charles-10	Lawson-6	Houston-16	6,40
,						5 ,		Montgomery-6	McCants-16	
May 30	@Washington	L 65- 69	3-0	0-2	3-2	Charles-13	Charles-9	Montgomery-4	Currie-18	8,602
Jun 4	NEW YORK	W 75- 68	4-0	0-2	4-2	White-18	Charles-15	Lawson-6	McCarville-14	6,493
									McWilliams-Frank-	
Jun 6	SAN ANTONIO	W 81- 68	5-0	0-2	5-2	Charles-19	Charles-11	Lawson-6	Young-21	6,292
									White-6	- /
Jun 11	INDIANA	W 86- 77	6-0	0-2	6-2	Montgomery-29	Ch arles-12	Jekabsone-	Davenport-18	7,603
									Zogota-5	.,
Jun 13	@Indiana	L 67- 77	6-0	0-3	6-3	Montgomery-17	Gruda-5	Jekabsone-	Douglas-20	,302
			00			mentgemery in		00110000110	Zogota-3	,
Jun 18	@Los Angeles	W 78- 75	6-0	1-3	7-3	Charles-26	Charles-19	Jones-3	Thompson-24	8,852
	e zee /gelee		00			0.101.000 20			Jekabsone-	0,001
									Zogota-3	
									White-3	
Jun 20	@Phoenix	W 96- 94	6-0	2-3	8-3	Charles-24	Charles-12	Lawson-5	Taurasi-24	6,068
Jun 22	CHICAGO	L 77- 86	6-1	2-3	8-4	Charles-14	Charles-16	Montgomery-6	Prince-19	6,981
Jun 25	PHOENIX	W 82-79	7-1	2-3	9-4	Charles-19	Charles-23	Montgomery-6	Taurasi-26	9,518
Jun 27	@New York	L 68- 77	7-1	2-4	9-5	Lawson-13	Charles-16	Montgomery-5	Pondexter-19	15,29
50H 27	enew long	200 //	7 1	2 T	, 0	Edwoorn 10	Chance to	Montgomery 5	Montgomery-13	10,2
Jun 29	@Tulsa	W101- 89	7-1	3-4	10-5	Gruda-17	Charles-12	Montgomery-5	Robinson-19	3,649
541127	eruisu	WI01 07	, ,	0 +	10 0			Montgomery 5	Lawson-17	0,047
Jul 1	@Chicago	L 80- 92	7-1	3-5	10-6	Gruda-17	Gruda-7	Montgomery-5	Fowles-26	3,061
Jul 6	@San Antonio	L 66- 79	7-1	3-6	10-7	White-17	Charles-13	Lawson-4	Young-19	7,264
Jul 7	@Atlanta	L103-108(OT)	7-1	3-7	10-8	Charles-27	Charles-20	Lawson-8	Castro Marques-32	2 5,305
Juli	eAtlanta	L103-100(01)	7-1	5-7	10-0	Chanes-27	Chanes-20	Lawson-o	McCoughtry-32	. 5,500
Jul 14	@Indiana	W 77- 68	7-1	4-7	11-8	Gruda-21	Griffin-8	Lawson-5	Catchings-22	10,07
Jul 17	ATLANTA	W 96- 80	8-1	4-7	12-8	Charles-22	Charles-14	White-7	McCoughtry-27	7,378
Jul 20	NEW YORK	L 74- 82(OT)	8-2	4-7	12-0	Montgomery-23	Griffin-9	White-4	Pondexter-24	6,478
Jul 24	LOS ANGELES	L 80- 89	8-3	4-7	12-10	Montgomery-14	Charles-9	Lawson-4	Milton-Jones-20	8,097
Jui 24	LOS ANGLELS	L 00- 07	0-5	4-7	12-10	Wontgomery-14	Jones-9	Lawson-4	10111011-3011e3-20	0,077
Jul 27	WASHINGTON	W 88- 78	9-3	4-7	13-10	Jones-23	Charles-9	Lawson-7	Langhorne-23	6,322
Jul 30	ATLANTA	L 62- 94	9-4	4-7	13-10	Jones-16	Charles-12	Lawson-5	McCoughtry-20	7,003
	@New York	L 67- 71	9-4	4-7	13-12	Jones-18	Charles-12 Charles-10	Montgomery-5	Pondexter-24	9,341
Aug 1	@Minnesota	L 103-111(OT)	9-4	4-8	13-12		Charles-21	Charles-4	Whalen-27	5,954
Aug 3	elviinnesota	L 103-111(OT)	7-4	4-7	13-13	Montgomery-33	Chanes-21	Chanes-4	Montgomery-4	5,754
Aug 5	@Seattle	L 82- 83	9-4	4-10	13-14	Charles-23	Jones-9	Montgomery-10		7,539
Aug 5	WASHINGTON	W 76- 67	10-4	4-10	13-14	Charles-23 Charles-17		Montgomery-10	Jackson-31	7,076
Aug 8	WASHINGTON	VV / 0- 0/	10-4	4-10	14-14	Charles-17	Charles-14	Montgomery-7	Langhorne-14	7,076
Aug. 10	@\\/aabinatan	L 74- 84	10-4	4-11	14-15	Maintei ann am (17	Charles 1E		Jones-17	8,180
Aug 10	@Washington	L / 4- 04	10-4	4-11	14-15	Montgomery-17	Charles-15	Lawson-4	Langhorne-23 White-4	0,100
A		14/00 /0	11 /	1 1 1	15 15	1	Causela O	Chaulas E	Montgomery-4	0.10-
Aug 13	SEATTLE	W 88- 68	11-4	4-11	15-15	Jones-19	Gruda-9	Charles-5	Abrosimova-19	9,197
A 15			44 F	4 4 4	4 - 4 /			Lawson-5	Montgomery-5	7.045
Aug 15		L 66- 79	11-5	4-11	15-16	Charles-18	Charles-13	Montgomery-8	Catchings-26	7,91
Aug 17	TULSA	W 90- 62	12-5	4-11	16-16	Montgomery-22	Charles-10	Charles-4	Robinson-18	8,828
Aug 20	@Chicago	W 78-71	12-5	5-11	17-16	Montgomery-20	Griffin-11	Lawson-6	Prince-19	5,598
Aug 22	@New York	L 87- 88(OT)	12-5	5-12	17-17	Charles-21	Charles-13	Jones-4	Pondexter-31	15,98
									Montgomery-4	

Team Notes: Tina Charles and guard Renee Montgomery represent the United States at WNBA vs. USA Basketball: The Stars at the Connecticut Sun exhibition, held at Mohegan Sun Arena. Tina Charles records a WNBA record 22 dou-

2010 SEASON HIGHS

PLAYER	MINUTES	FIELD GOALS	FREE THROWS		DEFENSIVE REBOUNDS	TOTAL REBOUNDS	ASSISTS	STEALS	то	BLOCKED SHOTS	POINTS
TINA	43C AUG. 3	13C JUN. 18	JUL. 7 9C	AUG. 3	9C JUL. 7	17C JUN. 25	3C AUG. 13	5C JUL. 17	4C AUG. 1	5C(4) 8C	27C JUL. 7
CHARLES	@ Minn	@ L.A.	@ ATL	@ Minn	@ ATL	vs Phoe	vs Sea	vs ATL	@ N.Y.	vs Wash	@ ATL
KERRI	21 AUG. 13	2 JUL. 27	2 (4) JUL. 17	3 MAY. 23	4 JUL. 27	5 JUL. 27	4 MAY. 23	2 JUL. 6	2 AUG. 3	1 (3) AUG. 1	5 JUL. 27
GARDIN	vs Sea	vs Wash	vs ATL	vs Wash	vs Wash	vs Wash	vs Wash	@ S.A.	@ Minn	@ N.Y.	vs Wash
KELSEY	35C AUG. 3	4C(2) MAY. 30	6C MAY. 15	3C(6) AUG. 13	9C AUG. 20	11C(2) AUG. 20	4C AUG. 13	3C(2) AUG. 10	6C AUG. 17	2C(3) AUG. 20	11C MAY. 23
GRIFFIN	@ Minn	@ Wash	vs Chi	vs Sea	@ Chi	@ Chi	vs Sea	@ Wash	vs Tulsa	@ Chi	vs Wash
SANDRINE	32 JUN. 20	9 JUN. 20	9C JUL. 14	6T(2) AUG. 3	8 AUG. 13	9 (3) AUG. 13	3 (4) AUG. 22	2 (3) AUG. 13	4 (3) AUG. 17	4T AUG. 17	21 (2) JUL. 14
GRUDA	@ Phoe	@ Phoe	@ Ind	@ Minn	vs Sea	vs Sea	@ N.Y.	vs Sea	vs Tulsa	vs Tulsa	@ Ind
ALLISON	28C JUL. 7	3C(2) JUL. 14	3C MAY. 23	2C(3) JUL. 14	2C(5) AUG. 1	4C JUL. 14	2C(2) JUL. 24	2C(4) JUL. 14	2C JUL. 14	1C(2) JUL. 24	8C(2) JUL. 14
HIGHTOWER	@ ATL	@ Ind	vs Wash	@ Ind	@ N.Y.	@ Ind	vs L.A.	@ Ind	@ Ind	vs L.A.	@ Ind
ANETE JEKABSO	NE-29 JUN. 11	6 MAY. 15	8C MAY. 23	1 (4) AUG. 13	7T(2) JUN. 18	8C JUN. 11	5 JUN. 11	2C JUN. 13	4 (2) MAY. 30	1C(5) AUG. 22	18 MAY. 15
ZOGOTA	vs Ind	vs Chi	vs Wash	vs Sea	@ L.A.	vs Ind	vs Ind	@ Ind	@ Wash	@ N.Y.	vs Chi
ASJHA	36 AUG. 5	9 (2) AUG. 13	4 (4 AUG. 10)	5 JUL. 1	8 JUL. 24	9 (2) AUG. 5	5 (2) AUG. 20	2 JUN. 25	4 (3) AUG. 22	2 (3) JUL. 27	2 JUL. 27
JONES	@ Sea	vs Sea	@ Wash	@ Chi	vs L.A.	@ Sea	@ Chi	vs Phoe	@ N.Y.	vs Wash	vs Wash
KARA LAWSON	34 (2) AUG. 22 @ N.Y.	7 JUN. 29 @ Tulsa at Ind	5 (2) JUL. 14 @ Chi	1 (8) AUG. 20 vs Tulsa	6 (3) AUG. 17 @ Ind	7 JUL. 14 @ ATL	8T JUL. 7 @ Ind	3T(2) JUN. 13 @ Minn	4 (2) AUG. 3	0 vs ATL	18 JUL. 17
RENEE	41T AUG. 22	13C AUG. 3	8 (2) AUG. 17	3C JUN. 6	7C JUN. 27	7C JUN. 27	10C AUG. 5	5C AUG. 15	5T(3) AUG. 15	1T(3) AUG. 22	33C AUG. 3
MONTGOMERY	@ N.Y.	@ Minn	vs Tulsa	vs S.A.	@ N.Y.	@ N.Y.	@ Sea	vs Ind	vs Ind	@ N.Y.	@ Minn
DEMYA	26 MAY. 21	5 (2) JUL. 30	6 (2) MAY. 27	3 (3) AUG. 3	4 JUN. 4	6 JUN. 4	3 MAY. 21	3 JUN. 4	4 (2) JUL. 1	1 (5) AUG. 13	13 JUL. 30
WALKER	@ ATL	vs ATL	vs Minn	at Minn	vs N.Y .	vs N.Y.	@ ATL	vs N.Y.	@ Chi	vs Sea	vs ATL
TAN	38	8 JUL. 6	7	2	5 (3) JUN. 4	6 (3) JUL. 24	7T(2) JUL. 17	4 JUN. 6	5 (3) JUL. 20	1 (4) JUL. 20	22 MAY. 27
WHITE	vs N.Y.	@ S.A.	vs Minn	vs L.A.	vs N.Y.	vs L.A.	vs ATL	vs S.A.	vs N.Y.	vs N.Y.	vs Minn
SUN 105 MAY. 27	225 (4) AUG. 22	2 38 (2) AUG. 3		28 MAY. 27	24 AUG. 3	37 JUL. 7	51 AUG. 3	27 (2) AUG. 13	14 JUN. 13	23 JUL. 30	8 (2) AUG. 8
HIGH GAMES	@ N.Y.	@ Minn	vs Minn	@ Minn	@ ATL	@ Minn	vs Sea	@ Ind	vs ATL	vs Wash	vs Minn
SUN JUL. 30	200 (30) AUG. 2	20	20 AUG. 15	5 (2) JUL. 30	5 JUN. 11	13 JUL. 1	24 JUN. 13	8 JUN. 13	2 AUG. 3	9 JUN. 20	1 (3) JUN. 20 62
LOW GAMES	@ Chi	vs Ind	vs ATL	vs Ind	@ Chi	@ Ind	@ Ind	@ Minn	@ Phoe	@ Phoe	vs ATL
OPPONENTS	225 (4) AUG. 22	2 41 JUL. 7	24 (5) AUG. 5	18 (2) JUL. 17	40 JUL. 7	51 JUL. 7	28 JUL. 7	13 (3) JUL. 30	23 UN. 13	6 (6) AUG. 10	111 AUG. 3
HIGH GAMES	@ N.Y.	@ ATL	@ Sea	vs ATL	@ ATL	@ ATL	@ ATL	vs ATL	@ Ind	@ Wash	@ Minn
OPPONENTS MAY. 15	200 (30) AUG. 2	20	22 (2) AUG. 17	4 AUG. 20	2 AUG. 15	16 JUL. 14	24 AUG. 13	9 (2) AUG. 17	3 (4) JUL. 27	7 JUN. 27	0 (6) AUG. 17 61
LOW GAMES	@ Chi	vs Tulsa at Chi	vs Ind	@ Ind	vs Sea	vs Tulsa	vs Wash	@ N.Y.	vs Tulsa	vs Chi	

"C" indicates a new career-high, "T" a tied career-high. Numbers in parentheses indicate the number of games in which a player or team has reached a given total (if more than once).



2009 TEAM PHOTO

2009 REGULAR SEASON STATISTICS

			FIELD GO	DALS	3-POIN	IT FG	FREE TH	ROWS	REBO	UNDS							
PLAYER	GP-S	MIN	FGM-A	FG%	FGM-A		FG%FTM	-A	FT	% OFF		DEF	TOT	AST	PF-DQ	STL	то
BLK	PTS/AVC	;															
JONES	23-23	727	159-339	.469	5-1	.313	61-80	.763	43	93	136	56	79-1	20	49	13	384/16.7
GRUDA	26-25	810	151-323	.467	0-0	_	48-86	.558	66	99	165	35	86-2	23	68	41	350/13.5
WHALEN	34-34	1000	141-328	.430	22-83	.265	115-129	.891	40	116	156	156	87-0	43	63	5	419/12.3
WHITE	30-15	659	97-247	.393	49-130	.377	42-50	.840	21	61	82	66	73-1	35	37	9	285/9.5
JEKABSONE-ZOG	iOTA27-16	644	97-234	.415	39-99	.394	22-28	.786	12	66	78	59	61-1	9	48	0	255/9.4
PHILLIPS	32-18	740	86-225	.382	34-116	.293	52-64	.813	30	73	103	66	52-0	43	43	3	258/8.1
HOLT	23-7	380	40-123	.325	13-50	.260	44-53	.830	13	61	74	44	39-0	9	14	2	137/6.0
GARDIN	33-23	596	58-159	.365	10-39	.256	54-89	.607	54	89	143	39	57-0	25	38	24	180/5.5
WHITMORE	24-1	376	37-127	.291	7-23	.304	24-33	.727	21	31	52	25	34-0	9	20	3	105/4.4
TURNER	7-0	144	8-39	.205	4-25	.160	8-10	.800	4	11	15	14	12-0	5	4	0	28/4.0
BROW	34-0	393	47-123	.382	18-54	.333	18-22	.818	9	46	55	38	35-0	13	29	3	130/3.8
BLACK	33-8	428	35-92	.380	0-1	.000	27-43	.628	41	66	107	6	54-1	13	25	27	97/2.9
ERVIN	8-0	56	8-17	.471	0-0		0-2	.000	4	9	13	0	5-0	1	2	0	16/2.0
CIRONE	4-0	23	2-5	.400	1-3	.333	2-3	.667	0	5	5	4	3-0	2	0	0	7/1.8
SUN	34 -	6,975	966-2,381	.406	202-639	.316	517-692	.747	358	826	1,184	608	677-6	250	453	130	2,651/78.0
OPPONENTS	34 -	6,975	953-2,236	.426	157-488	.322	591-746	.792	329	945	1,274	525	684-7	248	549	125	2,654/78.1

CAREER HIGHS

		SING	iLE GA	ME H	IGHS						AVER	AGE PE	R GAM	E				(C=SE	ET, T=TIE	D THIS S	EASON)
PLAYER	MIN	REB	AST		ST	то	В	PTS	MIN	REB	AST	STL	то	BLK	PTS	FG	FGA	FT	FTA	REB	AST
JONES	39	12	5	3	6	2	28	31.6	5.9	2.4	0.87	2.1	0.57	16.7	13T	22C	9	13	12T	7	31
GRUDA	41	12	4	3	7	4	24	31.2	6.3	1.3	0.88	2.6	1.58	13.5	12C	21C	8C	9C	12C	4T	24C
WHALEN	41	12	9	5	5	1	22	29.4	4.6	4.6	1.26	1.9	0.15	12.3	13	18	13	16	12C	13	33
WHITE	33	8	6	5	4	1	20	22.0	2.7	2.2	1.17	1.2	0.30	9.5	10	19	11	13	10	7	26
JEKABSONE-ZOG	OTA37	7	7	1	6	0	23	23.9	2.9	2.2	0.33	1.8	0.00	9.4	9C	17C	3C	7C	7C	7C	23C
PHILLIPS	32	6	7	5	4	1	19	23.1	3.2	2.1	1.34	1.3	0.09	8.1	6T	12C	5	7	8	7C	19T
HOLT	25	8	5	2	3	1	18	16.5	3.2	1.9	0.39	0.6	0.09	6.0	7	14	6C	6C	8T	8	19
GARDIN	29	13	7	2	4	4	23	18.1	4.3	1.2	0.76	1.2	0.73	5.5	9C	13C	6C	10C	14	7C	23C
WHITMORE	34	8	2	4	5	1	16	15.7	2.2	1.0	0.38	0.8	0.13	4.4	11	23	12	13	15	5	29
TURNER	24	5	5	2	2	0	7	20.6	2.1	2.0	0.71	0.6	0.00	4.0	6	13	8	9	9	7	18
BROWN	22	5	5	2	3	1	11	11.6	1.6	1.1	0.38	0.9	0.09	3.8	6	10	8	8	9	11	18
BLACK	26	9	1	2	3	3	11	13.0	3.2	0.2	0.39	0.8	0.82	2.9	5C	8C	4C	4C	9C	1C	11C
ERVIN	12	3	0	1	1	0	8	7.0	1.6	0.0	0.13	0.3	0.00	2.0	4C	6C	0C	2C	3C	0C	8C
CIRONE	8	3	2	2	0	0	3	5.8	1.3	1.0	0.50	0.0	0.00	1.8	1C	3C	2C	2C	3C	2C	3C
SUN	250	48	30	12	26	8	98	205.1	34.8	17.9	7.35	13.3	3.82	78.0	39	88C	35	47	53	30C	110
OPPONENTS	250	49	26	14	22	9	95	205.1	37.5	15.4	7.29	16.1	3.68	78.1	43	96	33T	44	51	30	111


CONNECTICUT SUN 2009 GAME-BY-GAME STATISTICS

DATE	OPPONENT	TEAM/OPP	HOME	ROAD	TOTAL	SCORING	REBOUNDS	ASSISTS	SCORING	ATT.
lun 6	WASHINGTON	L 70-82	0-1	0-0	0-1	Jones-22	Whalen-6	Whalen-4	Coleman-16	7,191
lun 7	@New York	W 66-57	Ö-1	1-0	1-1	Whalen-14	Whalen-12	Whalen-2	Christon-13 Whitmore-2 Brown-2 Cirone-2	13,39
Jun 14	ATLANTA	L 62-67	0-2	1-0	1-2	Whalen-16	Black-9	Whalen-5	Lyttle-20	6,429
Jun 16	@Chicago	L 75-78	0-2 0-2	1-1	1-2 1-3	Jones-16	Jones-5	Whalen-8	Perkins-25 Whitmore-16	2,396
Jun 19	CHICAGO	W 91-61	1-2	1-1	2-3 3-3	Jones-17	Gardin-11	Gardin-7	Toliver-14	5,892
Jun 21	SAN ANTONIO	W 71-58	2-2	1-1		ones-19	Black-8	Jones-3	Young-22 Turner-3 Whalen-3	6,928
Jun 27	ATLANTA	W 82-68	3-2 3-2	1-1	4-3 4-4	Jones-24	Jones-12	Whalen-5	Castro Marques-16	6,264 6,468
Jul 2	@Indiana	L 53-67		1-2		Whalen-11	Black-8	Brown-3 White-3	Douglas-14 Sutton-Brown-14 Whalen-3 Smith-28	
Jul 5	@Detroit	W 95-92(OT)	3-2	2-2	5-4	Gruda-23	Gardin-6	Jones-5	Gruda-6	6,981
Jul 7	@Atlanta	L 67-72	3-2	2-3	5-5	Jones-14	Gruda-6	Brown-4 White-14	Holdsclaw-19 Jones-6 White-6	6,225
Jul 11	DETROIT	L 77-79(OT)	3-3 4-3	2-3 2-3	5-6	Jones-23	Jones-10	Whalen-3	Smith-25	6,342
Jul 14	LOS ANGELE	W 82-71			6-6	Jones-24	Gruda-6	Jones-5	Milton-Jones-19 Whalen-5	6,612
Jul 17	@San Antonio	W 72-64	4-3	3-3	7-6	Jones-17	Gruda-7	Jones-5 Whalen-7	Hammon-24 Whalen-5	9,524
Jul 19		W 67-61	5-3	3-3	8-6	Whalen-15	Gruda-9	Whalen-6	Douglas-15 Hoffman-15	6,517
Jul 22 Jul 28	SACRAMENTO PHOENIX	W 83-75	6-3 6-4	3-3 3-3	9-6 9-7	Jones-28	Jones-10 Whalen-8	Phillips-7	Powell-18	5,675 7,739
Jul 20 Jul 30	@Indiana	L 80-95 L 85-94(OT)	6-4	3-3	9-7	Jekabsone-15 Jones-21	Gruda-10	Holt-4 Holt-3	Pondexter-29 Whalen-4 Douglas-32	6,538
			0-4					101-3	Jones-3 Gruda-3 Whalen-3 Jekabsone-3	-
Aug 1 Aug 2	@Chicago	L 72-84	6-4	3-5 4-5	9-9	White-16	White-6	Jekabsone-6	Dupree-23	3,071
Aug 2	@Detroit	W 83-65	6-4	4-5	10-9	Whalen-22	Gruda-8	Wha len-4	Nolan-20	7,814
Aug 7	@Minnesota WASHINGTON	L 88-95	6-4	4-6	10-10 11-10	Gruda-21 Whalen-16	Gruda-6 Holt-8	Jekabsone-7 Whalen-5	Montgomery-24 Jones-6	8,134
Aug 9 Aug 13 Aug 14 Aug 19	SEATTLE	W 96-67 W 64-53	7-4 8-4	4-6 4-6	12-10	Gruda-14	Jones-10	Whalen-7	Beard-18 Wright-13	6,528 6,983
Aug 13	@Washington	L 89-91(2OT)	8-4	4-7	12-10	Jones-23	Gruda-10	Whalen-5	Beard-26	9,738
Aug 19	@Washington NEW YORK	W 74-69	9-4	4-7	13-11	Whalen-20	Whalen-10	White-6	Kraayeveld-13	6,050
Aug 21	@New York	L 83-85(OT)	9-4	4-8	13-12	Gruda-24	Gruda-12	Whalen-7	Christon-23	9 355
Aug 21 Aug 22	MINNESOTA	W 98-94	10-4	4-8	14-12	Gruda-21	Gruda-9	Whalen-8 Whalen-21	Humphrey-21 Wiggins-21 Smith-19	7,803
Aug 25	DETROIT	L 70-90	10-5	4-8	14-13	Gruda-19	Gardin-7	Whalen-8	Smith-19	6,811
Aug 27 Aug 29	@Seattle	L 74-86	10-5	4-9	14-14	Whalen-18	Gardin-8	Whalen-5	Bird-21	6,588 9,977
-	@Phoenix	L 84-95	10-5	4-10	14-15	Jekabsone-23	Gardin-13	Brown-3	Taurasi-21 Gardin-3 Whalen-3	-
Aug 30 Sep 1	@Los Angeles	L 81-91 L 70-90	10-5 10-5	4-11 4-12	14-16 14-17	Jekabsone-21	Gruda-7	Whalen-9	Thompson-21	11,072
-	@Sacramento					Gruda-13	Gruda-5 White-13	Brown-3 Phillips-3	Brunson-32 Jekabsone-3	6,015
Sep 4	NEW YORK @Atlanta	W 88-85(OT) L 64-88	11-5 11-5	4-12 4-13	15-17 15-18	Jekabsone-23 Gruda-16	Jekabsone-7 Gruda-6	Whalen-7 Jekabsone-2	Christon-22 McCouchtry 18	6,685 8,644
Sep 11	WAtianta	∟ 04-00	11-5	4-13	12-10	Gruda-To	Gruda-o	Jekapsone-2	McCoughtry-18 White-2 Whalen-2 Phillips-2	0,044
Sep 13	INDIANA	W 95-85	12-5	4-13	16-18	Gardin-23	Gardin-8	Phillips-7	Catchings-13 Murphy-13 Dixon-13	9,047
									Davenport-13	

2009 SEASON HIGHS

PLAYER	MINUTES	FIELD GOALS	FREE THROWS		DEFENSIVE REBOUNDS		ASSISTS	STEALS	то	BLOCKED SHOTS	POINTS
CHANTE	26C JUL. 11	5C JUN. 21	4C AUG. 22	5C JUN. 21	6C JUN. 14	9C JUN. 14	1C(6) SEP. 4	2C(2) AUG. 1	3C(2) SEP. 1	3C(2) AUG. 22	11C UN. 21
BLACK	vs DET	vs S.A.	vs MIN	vs S.A.	vs ATL	vs ATL	vs N.Y.	@ CHI	@ SAC	vs MIN	vs S.A.
KIESHA	22 SEP. 13	4 (4) SEP. 1	3 JUN. 16	2T JUL. 28	4 (3) AUG. 1	5 AUG. 1	5 SEP. 13	2 (2) JUL. 7	3 (2) SEP. 13	1T(3) AUG. 30	11 (2) SEP. 1
BROWN	vs IND	@ SAC	@ CHI	vs PHOE	@ CHI	@ CHI	vs IND	@ ATL	vs IND	@ L.A	@ SAC
KRISTI CIRONE	8C(2) JUN. 16 @ CHI	1C(2) JUN. 14 vs ATL	2C JUN. 16 @ CHI	0C JUN. 6	3C vs WASH	3C vs WASH	2C JUN. 6 @ N.Y.	2C vs WASH	0C	0C	3C JUN. 6 vs WASH
LAUREN ERVIN	12C JUN. 19 vs CHI	4C JUN. 19 vs CHI	0C JUN. 27 vs ATL	1C(4) JUN. 21 vs S.A.	2C(3) JUN. 7 @ N.Y.	3C JUN. 7 @ N.Y.	0C	1C JUN. 27 vs ATL	1C(2)	0C	8C JUN. 19 vs CHI
KERRI	29C(2) SEP. 13	9C SEP. 13	6C AUG. 29	6 AUG. 29	9C JUN. 19	13 AUG. 29	7C JUN. 19	2 (7) SEP. 11	4T(2) AUG. 25	4C AUG. 19	23C SEP. 13
GARDIN	vs IND	vs IND	@ PHOE	@ PHOE	vs CHI	@ PHOE	vs CHI	@ A TL	vs DET	vs N.Y.	vs IND
SANDRINE	41C AUG. 14	12C AUG. 21	8C SEP. 11	5 (2) JUL. 30	9C AUG. 29	12C AUG. 21	4T(2) AUG. 22	3 JUL. 30	7C AUG. 22	4C AUG. 19	24C AUG. 21
GRUDA	@ WASH	@ N.Y.	@ ATL	@ IND	@ PHOE	@ N.Y.	vs MIN	@ IND	vs MIN	vs N.Y.	@ N.Y.
AMBER	25 (3) JUL. 22	5 (2) SEP. 4	6C SEP. 4	2 (5) SEP. 4	8C AUG. 9	8T AUG. 9	5 SEP. 4	2T JUL. 19	3T AUG. 19	1 (2) SEP. 13	18 SEP. 4
HOLT	vs SAC	vs N.Y.	vs N.Y.	vs N.Y.	vs WASH	vs WASH	vs N.Y.	vs IND	vs N.Y.	vs IND	vs N.Y.
ANETE	37C SEP. 4	9C AUG. 29	3C(2) SEP. 4	3C JUL. 30	7C SEP. 4	7C SEP. 4	7C AUG. 7	1C(9) SEP. 13	6C AUG. 9	0C SEP. 4	23C(2)
JEKABSONE-ZOO	GOTA	vs N.Y.	@ PHOE	vs N.Y.	@ IND	vs N.Y.	vs N.Y.	@ MIN	vs IND	vs WASH	vs N.Y.
ASJHA	39 JUL. 11	13T JUL. 22	8 JUN. 6	5 JUL. 22	9C JUN. 27	12T JUN. 27	5 (3) JUL. 17	3T JUL. 2	6 JUN. 16	2 (2) AUG. 13	28 JUL. 22
JONES	vs DET	vs SAC	vs WASH	vs SAC	vs ATL	vs ATL	@ S.A.	@ IND	@ CHI	vs SEA	vs SAC
ERIN	32C AUG. 14	6T(2) JUL. 5	4 (4) AUG. 25	4C JUN. 14	6C AUG. 21	6 (5) SEP. 4	7C(2) SEP. 13	5C JUL. 14	4T(2) AUG. 14	1T(3) SEP. 13	19T JUL. 5
PHILLIPS	@ WASH	@ DET	vs DET	vs ATL	@ N.Y.	vs N.Y.	vs IND	vs L.A.	@ WASH	vs IND	@ DET
BARBARA	24 JUN. 16	2 (2) JUN. 19	3 JUN. 7	2 JUN. 16	4 JUN. 21	5 JUN. 21	5 JUN. 16	2 JUN. 19	2 JUN. 14	0	7 (2) JUN. 19
TURNER	@ CHI	vs CHI	@ N.Y.	@ CHI	vs S.A.	vs S.A.	@ CHI	vs CHI	vs ATL		vs CHI
LINDSAY	41C AUG. 14	9 AUG. 2	10 (2) AUG. 19	5T JUN. 7	9 AUG. 19	12C JUN. 7	9 AUG. 30	5T JUN. 16	5 JUL. 11	1 (5) SEP. 11	22 AUG. 2
WHALEN	@ WASH	@ DET	vs N.Y.	@ N.Y.	vs N.Y.	@ N.Y.	@ L.A.	@ CHI	vs DET	@ ATL	@ DET
TAN	33 (2) AUG. 30	8 AUG. 30	6 JUL. 5	3 AUG. 30	8C AUG. 19	8 AUG. 19	6 AUG. 19	5T AUG. 22	4 (2) SEP. 1	1 (9) SEP. 11	20 AUG. 30
WHITE	@ L.A.	@ L.A.	@ DET	@ L.A.	vs N.Y.	vs N.Y.	vs N.Y.	vs MIN	@ SAC	@ ATL	@ L.A.
TAMIKA	34 JUN. 27	5 JUN. 16	4 (2) JUN. 16	2 (4) AUG. 14	6 JUN. 7	8 JUN. 7	2 (7) AUG. 29	4 JUN. 27	5 JUN. 6	1 (3) SEP. 1	16 JUN. 16
WHITMORE	vs ATL	@ CHI	@ CHI	@ WASH	@ N.Y.	@ N.Y.	@ PHOE	vs ATL	vs WASH	@ SAC	@ CHI
SUN	250 AUG. 14	36 (3) SEP. 13	29 AUG. 22	19 JUL. 28	35 AUG. 21	48 AUG. 21	30 JUN. 19	12 JUN. 27	26 JUL. 19	8 AUG. 19	98 AUG. 22
HIGH GAMES	@ WASH	vs IND	vs MIN	vs PHOE	@ N.Y.	@ N.Y.	vs CHI	vs ATL	vs IND	vs N.Y.	vs MIN
SUN	200 (28) SEP. 13	9 19 JUL. 2	5 JUN. 21	5 (2) AUG. 19	17 (2) AUG. 7	24 JUN. 16	10 (2) JUL. 11	3 JUL. 17	5 AUG. 2	1 (3) AUG. 7	53 JUL. 2
LOW GAMES	vs IND	@ IND	vs S.A.	vs N.Y.	@ MIN	@ CHI	vs DET	@ S.A.	@ DET	@ MIN	@ IND
OPPONENTS	250 AUG. 14	37 JUL. 5	33 AUG. 29	18 AUG. 2	37 JUL. 11	49 JUL. 11	26 AUG. 30	14 JUL. 7	22 (3) AUG. 25	9 AUG. 30	95 (3) AUG. 29
HIGH GAMES	@ WASH	@ DET	@ PHOE	@ DET	vs DET	vs DET	@ L.A.	@ ATL	Vs DET	@ L.A.	@ PHOE
OPPONENTS	200 (28) SEP. 13	17 AUG. 13	7 AUG. 19	5 (3) JUN. 27	13 SEP. 13	24 SEP. 13	7 JUN. 21	1 AUG. 2	8 AUG. 1	1 (6) SEP. 13	53 AUG. 13
LOW GAMES	vs IND	vs SEA	vs N.Y.	vs ATL	vs IND	vs IND	vs S.A.	@ DET	@ CHI	vs IND	vs SEA

"C" indicates a new career-high, "T" a tied career-high. Numbers in parentheses indicate the number of games in which a player or team has reached a given total (if more than once).



2008 TEAM PHOTO

2008 REGULAR SEASON STATISTICS

				FI	ELD GO	OALS		3	-POIN	T FG	FF	REETH	ROWS	5	REBC	OUNDS	5						
PLAYER	G	GS	MIN	FG	FGA	PCT	FG	FGA	PCT	FT	FTA	PCT	OFF	DEF	ΤΟΤ	AST	PF	DQ	STL	то	BLK	PTS	AVG
JONES	33	33	963	223	461	.484	5	23	.217	110	139	.791	73	128	201	81	85	2	20	74	26	561	17.0
WHALEN	31	31	908	141	306	.461	27	80	.338	126	157	.803	33	141	174	166	87	0	45	58	1	435	14.0
WHITMORE	34	33	911	160	392	.408	34	108	.315	75	96	.781	40	121	161	47	95	1	20	68	13	429	12.6
TURNER	34	6	663	80	192	.417	44	118	.373	69	89	.775	23	85	108	52	62	0	12	40	14	273	8.0
HOLT	34	34	714	81	199	.407	25	76	.329	35	45	.778	37	68	105	65	67	0	15	31	5	222	6.5
GRUDA	31	1	476	81	178	.455	0	0	_	31	57	.544	44	66	110	28	56	0	19	41	26	193	6.2
ABROSIMO	VA 6	0	107	11	36	.306	2	12	.167	10	12	.833	3	17	20	12	13	0	8	11	0	34	5.7
PHILLIPS	8	0	86	13	28	.464	6	12	.500	9	11	.818	9	8	17	3	7	0	4	6	1	41	5.1
CAREY	33	3	499	47	111	.423	34	83	.410	9	10	.900	4	36	40	47	24	0	8	22	1	137	4.2
ANDERSON	124	7	367	35	126	.278	16	69	.232	11	15	.733	11	47	58	26	17	0	7	16	1	97	4.0
GARDIN	34	15	540	47	133	.353	21	56	.375	22	41	.537	38	73	111	41	56	0	29	45	7	137	4.0
RAYMOND	34	1	374	30	72	.417	0	2	.000	24	41	.585	48	51	99	13	40	0	10	26	1	84	2.5
PAGE	3	0	12	3	5	.600	0	0	—	0	0	_	2	4	6	0	3	0	0	2	0	6	2.0
SWANIER	25	6	231	13	47	.277	7	30	.233	8	10	.800	5	24	29	26	17	0	14	20	1	41	1.6
SUN	34	—	6,850	965	2,286	.422	221	669	.330	539	723	.746	370	869	1239	607	629	3	211	487	97	2,690	79.1
OPPONENT 74.7	ΓS	34	_	6,850	955	2,284	.418	159	496	.321	472	638	.740	360	840	1200	554	703	9	252	499	104	2,541

		SING	ile ga	ME H	IGHS						AVER	AGE PE	R GAM	E				(C=SE	T, T=TIE	D THIS S	EASON)
PLAYER	MIN	REB	AST		ST	то	В	PTS	MIN	REB	AST	STL	то	BLK	PTS	FG	FGA	FT	FTA	REB	AST
JONES	37	10	5	3	6	4	30	29.2	6.1	2.5	0.61	2.2	0.79	17.0	13C	21T	9	13	12	7	31
WHALEN	36	10	9	4	6	1	33	29.3	5.6	5.4	1.45	1.9	0.03	14.0	13	18	13C	16C	10T	13	33T
WHITMORE	37	12	5	2	7	2	28	26.8	4.7	1.4	0.59	2.0	0.38	12.6	11T	23	12	13T	15	5T	29
TURNER	33	9	4	2	3	2	18	19.5	3.2	1.5	0.35	1.2	0.41	8.0	6C	13C	8	9T	9T	7	18C
HOLT	32	8	8	2	3	2	19	21.0	3.1	1.9	0.44	0.9	0.15	6.5	7C	14C	5C	5C	8C	8C	19C
GRUDA	26	11	4	4	4	2	16	15.4	3.5	0.9	0.61	1.3	0.84	6.2	6C	11C	6C	7C	11C	4C	16C
ABROSIMOVA	22	6	6	4	3	0	9	17.8	3.3	2.0	1.33	1.8	0.00	5.7	10	23	12	18	15	9	27
PHILLIPS	20	8	2	2	2	1	18	10.8	2.1	0.4	0.50	0.8	0.13	5.1	6	9	5T	7C	8C	6	19
CAREY	32	3	7	2	3	1	18	15.1	1.2	1.4	0.24	0.7	0.03	4.2	6C	10C	2T	2T	5	7C	18C
ANDERSON	29	7	5	2	4	1	13	15.3	2.4	1.1	0.29	0.7	0.04	4.0	4C	11C	3C	3C	7C	5C	13C
GARDIN	28	14	5	3	4	3	14	15.9	3.3	1.2	0.85	1.3	0.21	4.0	5C	9C	5C	7C	14C	5C	14C
RAYMOND	27	9	2	2	4	1	11	11.0	2.9	0.4	0.29	0.8	0.03	2.5	9	15	8	11	14	5	22
PAGE	6	4	0	0	1	0	4	4.0	2.0	0.0	0.00	0.7	0.00	2.0	2C	3C	0C	0C	4C	0C	4C
SWANIER	25	4	4	2	4	1	7	9.2	1.2	1.0	0.56	0.8	0.04	1.6	3C	9C	4C	4C	4C	4C	7C
SUN	225	53	27	12	24	8	109	201.5	36.4	17.9	6.21	14.3	2.85	79.1	39	87	35T	47	53C	27C	110
OPPONENTS	225	48	26	15	22	8	102	201.5	35.3	16.3	7.41	14.7	3.06	74.7	43	96	33	44	51	30	s111

CONNECTICUT SUN 2008 GAME-BY-GAME STATISTICS

DATE	OPPONENT	TEAM/OPP	HOME	ROAD	TOTAL	SCORING	REBOUNDS	ASSISTS	SCORING	ATT.
May 17	ATLANTA	W100-67	1-0	0-0	1-0	Whitmore-22	Whitmore-10	Whalen-8	Lennox-17	7,420
May 18	@New York	W 77-63	1-0	1-0	2-0	Whitmore-17	Gardin-7	Whalen-8	Christon-14	10,460
May 24	SACRAMENTO	W 87-64	2-0	1-0	3-0	Whalen-21	Holt -7 Whalen-5	Whitmore-5	Brunson-19	6,40
May 27	INDIANA	L 46-75	2-1	1-0	3-1	Whalen-11	Jones-7	Whalen-5	Douglas-23	5,245
May 30	NEW YORK	W 89-84	3-1	1-0	4-1	Whitmore-18	Jones-8	Whalen-7	Carson-15	7,052
Jun 1	@Chicago	W 75-73	3-1	2-0	5-1	Whitmore-19	Whalen-7	Whalen-7 Whalen-19	Perkins-21	2,276
Jun 6	MINNESOTA	W 78-77	4-1	2-0	6-1	Jones-25	Whalen-9	Gardin-5 Anderson-5	Augustus-22	6,327
Jun 8	WASHINGTON	W 87-79	5-1	2-0	7-1	Jones-16	Whalen-7	Whalen-7	Currie-28	7,174
Jun 10	@Minnesota	W 75-66	5-1	3-0	8-1	Jones-20	Whitmore-12	Whalen-6	Wiggins-22	7,186
Jun 13	@Los Angeles	L 93-98(OT)	5-1	3-1	8-2	Whalen-20	Whalen-7	Jones-3	Leslie-22	8,702
Jun 16	@Seattle	W 74-67	5-1	4-1	9 -2	Jones-15	Raymond-9	Whitmore-4	Jackson-26	6,872
Jun 18	@Phoenix	L 81-102	5-1	4-2	9-3	Jones-18	Turner-5	Whalen-5	Taurasi-32	4,478
Jun 20	@Sacramento	W 72-56	5-1	5-2	10-3	Jones-14	Anderson-6	Jones-5 Whalen-6	Brunson-19 Whalen-5	5,895
Jun 24	DETROIT	W 85-68	6-1	5-2	11-3	Jones-20	Holt-8	Whalen-6	Nolan-17	7,501
Jun 26	@Detroit	L 61-70	6-1	5-3	11-4	Jones-14	Jones-7	Whalen-4	Nolan-13	8,636
Jun 27	ATLANTA	W109-101(OT)	7-1 2	5-3	12-4	Jones-30	Jones-10	Holt-8 Whalen-10	Lennox-44	7,612
Jun 29	PHOENIX	L 80-87	7-2	5-3	12-5	Jones-16	Jones-9	Whalen-8	Taurasi-25	9,518
Jul 1	HOUSTON	W 78-68	8-2	5-3	13-5	Jones-15	Turner-9	Whalen-9	Ajavon-14	6,357
Jul 5	@Indiana	L 74-81	8-2	5-4	13-6	Jones-20	Gardin-9	Jones-3 Whalen-3	Douglas-18 Sutton-Brown-18	6,329
Jul 8	@Detroit	L 82-88	8-2	5-5	13-7	Jones-21	Whalen-7	Whalen-8	Pierson-23	7,623
Jul 13	@Washington	L 64-69	8-2	5-6	13-8	Whalen-33	Whalen-8	Whalen-6	Blue-13	9,610
Jul 15	NEW YORK	L 71-77	8-3	5-6	13-9	Whalen-19	Jones-9	Jones-5	Willis-18	8,244
Jul 18	@Chicago	L 65-73	8-3	5-7	13-10	Jones-18	Gruda-11	Jones-3 Swanier-3	Perkins-15	3,379
Jul 20	CHICAGO	W 74-67	9-3	5-7	14-10	Jones-23	Jones-10	Whalen-6	Price-15	7,367
Jul 24	LOS ANGELES	W 87-61	10-3	5-7	15-10	Whalen-22	Jones-8	Whalen-4	Johnson-11	9,518
Jul 27	@Washington	W 82-60	10-3	6-7	16-10	Jones-27	Whalen-8	Whalen-7	McW-Frank-1	9,357
Aug 28	@Indiana	W 84-58	10-3	7-7	17-10	Whitmore-15	Raymond-5 Turner-5	Gruda-4 Jones-4	Bevilaqua-9 Sutton-Brown-9	6,435
Aug 29	@Atlanta	W 98-72	10-3	8-7	18-10	Whitmore-27	Whitmore-6	Whalen-8	Lennox-19	11,442
Aug 31	SEATTLE	W 80-76	11-3	8-7	19-10	Jones-20	Holt-5	Gardin-4	Bird-24	9,518
Sep 5	CHICAGO	W 80-75	12-3	8-7	20-10	Whitmore-17	Jones-6	Whalen-6	Perkins-18	8,088
Sep 7	SAN ANTONIO	L 73-85	12-4	8-7	20-11	Jones-22	Jones-9	Abrosimova-6	Hammon-24	7,956
Sep 9	@Houston	L 68-75	12-4	8-8	20-12	Jones-22	Whalen-8	Whalen-5	Thompson-21	5,769
Sep 11	@San Antonio	L 74-78	12-4	8-9	20-13	Jones-18	Gardin-14	Carey-7	Young-24	6,791
Sep 13	WASHINGTON	W 87-81	13-4	8-9	21-13	Phillips-18	Phillips-8	Gruda-4 Swanier-4	Currie-23	8,652

2008 SEASON HIGHS

PLAYER	MINUTES	FIELD GOALS	FREE THROWS		DEFENSIVE REBOUNDS		ASSISTS	STEALS	то	BLOCKED SHOTS	POINTS
SVETLANA	22 (2)	3 (2) SEP. 11	4 SEP. 13	1 (3) SEP. 13	5 SEP. 11	6 SEP. 11	6 SEP. 7	4 SEP. 13	3 (2) SEP. 9	0	9 SEP.
ABROSIMOVA	@ S.A.	@ S.A.	VS WASH	VS WASH	@ S.A.	@ S.A.	VS S.A.	VS WASH	@ HOU.		VS S.A.
JOLENE	29C MAY 30	4C(3) JUN. 13	3C JUN. 18	4C MAY 17	6C JUN. 20	7C MAY 17	5C JUN. 6	2C(2) JUL. 13	4C JUN. 6	1C JUN. 13	13C MAY 18
ANDERSON	VS N.Y.	@ L.A.	@ PHOE	VS ATL	@ SAC	VS ATL	VS MIN	@ WASH	VS MIN	@ L.A.	@ N.Y.
JAMIE	32C AUG. 31	6C JUL. 15	2T(3) AUG. 31	2C AUG. 31	3 (5) AUG. 28	3 (6) AUG. 31	7C SEP. 11	2C JUN. 8	3T MAY 24	1C JUL. 5	18C JUL. 15
CAREY	VS SEA	VS N.Y.	VS SEA	VS SEA	@ IND	VS SEA	@ S.A.	VS WASH	VS SAC	@ IND	VS N.Y.
KERRI	28C SEP. 11	5C JUN. 24	5C SEP. 13	7C SEP. 11	7C(2) SEP. 11	14C SEP. 11	5C JUN. 6	3C(3) AUG. 29	4C(4) JUL. 5	3C MAY 17	14C JUN. 24
GARDIN	@ S.A.	VS DET	VS WASH	@ S.A.	@ S.A.	@ S.A.	VS MIN	@ ATL	@ IND	VS ATL	VS DET
SANDRINE	26C JUL. 1	6C JUL. 1	6C JUL. 24	6C JUL. 18	5C(4) JUL. 18	11C JUL. 18	4C(2) SEP. 13	4C JUL. 1	4C JUL. 24	2C(6) SEP. 9	16C JUL. 24
GRUDA	VS HOU.	VS HOU.	VS L.A.	@ CHI	@ CHI	@ CHI	VS WASH	VS HOU.	VS L.A.	@ HOU.	VS L.A.
AMBER	32C SEP. 7	7C MAY 24	5C JUN. 24	4C JUL. 27	5C JUN. 24	8C JUN. 24	8C JUN. 27	2C(3) SEP. 5	3C(2) JUL. 27	2C AUG. 28	19C JUN. 24
HOLT	VS S.A.	VS SAC	VS DET	@ WASH	VS DET	VS DET	VS ATL	VS CHI	@ WASH	@ IND	VS DET
ASJHA	37 SEP. 7	13C JUN. 27	' 8 (3) AUG. 29	6T JUL. 20	7 JUL. 24	10 (2) JUL. 20	5 (4) SEP. 5	3T MAY 17	6 MAY 30	4C JUN. 20	30
JONES	VS S.A.	VS ATL	@ ATL	VS CHI	VS L.A.	VS CHI	VS CHI	VS ATL	VS N.Y.	@ SAC	VS ATL
DANIELLE PAGE	6C SEP. 13 VS WASH	2C SEP. 13 VS WASH	0C MAY 17 VS ATL	2C MAY 17 VS ATL	2C MAY 17 VS ATL	4C	0C	0C SEP. 13 VS WASH		1C(2) SEP. 13 VS WASH	0C 4C
ERIN	20 SEP. 13	5 SEP. 13	5T SEP. 13	3C SEP. 13	5C SEP. 13	8C SEP. 13	2 AUG. 31	2 SEP. 9	2 (2) AUG. 29	1T SEP. 11	18
PHILLIPS	VS WASH	VS WASH	VS WASH	VS WASH	VS WASH	VS WASH	VS SEA	@ HOU.	@ ATL	@ S.A.	VS WASH
TAMIKA	27 SEP. 13	5 SEP. 13	3 (3) JUL. 27	6 JUN. 16	4 (3) AUG. 28	9 JUN. 16	2 (2) JUL. 24	2 SEP. 5	4 MAY 17	1 AUG. 31	11 SEP. 13
RAYMOND	VS WASH	VS WASH	@ WASH	@ SEA	@ IND	@ SEA	VS L.A.	VS CHI	VS ATL	VS SEA	VS WASH
KETIA	25C JUN. 29	3C JUN. 29	4C JUN. 27	1C(5) JUL. 27	3C JUN. 29	4C JUN. 29	4C SEP. 13	2C(3) JUL. 18	4C JUN. 18	1C JUN. 26	7C
SWANIER	VS PHOE	VS PHOE	VS ATL	@ WASH	VS PHOE	VS PHOE	VS WASH	@ CHI	@ PHOE	@ DET	VS PHOE
BARBARA	33C JUN. 27	6C MAY 24	7 JUN. 8	3 (2) JUL. 1	6C JUL. 1	9T JUL. 1	4 (2) JUN. 27	2 JUN. 1	3 (5) AUG. 29	2C(2) JUL. 20	18C JUN. 10
TURNER	VS ATL	VS SAC	VS WASH	VS HOU.	VS HOU.	VS HOU.	VS ATL	@ CHI	@ ATL	VS CHI	@ MIN
LINDSAY	36 JUN. 10	9 (2) JUL. 15	13C JUL. 13	4 JUN. 27	8 (2) JUL. 2	10T JUN. 27	9 JUL. 1	4 (2) JUL. 8	6T MAY 18	1 JUN. 27	33T JUL. 13
WHALEN	@ MIN	VS N.Y.	@ WASH	VS ATL	@ WASH	VS ATL	VS HOU.	@ DET	@N.Y.	VS ATL	@ WASH
TAMIKA	37 MAY 24	11T AUG. 29	11 JUN. 27	4 (3) JUN. 29	9 MAY 17	12 JUN. 10	5T MAY 24	2 (5) SEP. 9	7T JUN. 24	2 (3) SEP. 11	28 JUN. 27
WHITMORE	VS SAC	@ ATL	VS ATL	VS PHOE	VS ATL	@ MIN	VS SAC	@ HOU.	VS DET	@ S.A.	VS ATL
SUN	225 (2) JUN. 27	37 MAY 17	35 JUN. 27	19 MAY 17	37 JUN. 10	53 MAY 17	27 AUG. 29	12 JUL. 27	24 MAY 18	8 (2) JUN. 27	109 JUN. 27
HIGH GAMES	VS ATL	VS ATL	VS ATL	VS ATL	@ MIN	VS ATL	@ ATL	@ WASH	@ N.Y.	VS ATL	VS ATL
SUN	200 (32) SEP. 13	8 17 MAY 27	7 JUL. 15	4 AUG. 28	16 JUN. 8	25 (2) JUL. 8	10 (2) JUN. 26	3 (2) JUN. 24	6 JUN. 29	0 (2) JUN. 29	46 MAY 27
LOW GAMES	VS WASH	VS IND	VS N.Y.	@ IND	VS WASH	@ DET	@ DET	VS DET	VS PHOE	VS PHOE	VS IND
OPPONENTS	225 (2) JUN. 27	38 (2) JUN. 27	25 SEP. 13	17 JUL. 1	35 SEP. 7	48 MAY 27	26 JUN. 13	15 MAY 30	22 SEP. 5	8 (2) JUL. 15	1 JUN. 18
HIGH GAMES	VS ATL	VS ATL	VS WASH	VS HOU.	VS S.A.	VS IND	@ L.A.	VS N.Y.	VS CHI	VS N.Y.	@ PHOE
OPPONENTS	200 (32) SEP. 13	20 MAY 24	6 MAY 27	2 JUL. 15	15 MAY 18	22 MAY 18	7 SEP. 13	1 JUN. 29	8 JUN. 24	0 (4) SEP. 13	56 JUN. 20
LOW GAMES	VS WASH	VS SAC	VS IND	VS N.Y.	@ N.Y.	@ N.Y.	VS WASH	VS PHOE	VS DET	VS WASH	@ SAC

"C" indicates a new career-high, "T" a tied career-high. Numbers in parentheses indicate the number of games in which a player or team has reached a given total (if more than once).



2007 TEAM PHOTO

2007 REGULAR SEASON STATISTICS

				FI	ELD GO	OALS		3.	POIN	T FG	FF	REE TH	ROWS	5	REBC	OUNDS	5						
PLAYER	G	GS	MIN	FG	FGA	РСТ	FG	FGA	РСТ	FT	FTA	РСТ	OFF	DEF	TOT	AST	PF	DQ	STL	то	BLK	PTS	AVG
DOUGLAS	34	34	1133	207	484	.428	68	201	.338	95	122	.779	49	109	158	125	67	0	65	95	10	577	17.0
JONES	30	30	942	193	430	.449	1	12	.083	72	94	.766	65	118	183	75	90	1	25	91	23	459	15.3
WHALEN	34	34	1040	156	333	.468	18	86	.209	124	158	.785	33	129	162	169	85	0	73	75	3	454	13.4
SALES	26	25	762	123	314	.392	23	71	.324	72	82	.878	33	72	105	82	59	1	36	57	11	341	13.1
DYDEK	32	30	643	91	187	.487	2	5	.400	30	38	.789	37	172	209	31	75	1	12	51	66	214	6.7
MALTSI	26	7	482	53	140	.379	32	77	.416	9	2	.750	16	50	66	39	39	0	20	26	2	147	5.7
DESOUZA	32	2	391	63	118	.534	0	0	—	10	21	.476	37	60	97	14	55	0	7	35	29	136	4.3
RASMUSSEI	V33	3	522	41	99	.414	15	27	.556	17	21	.810	35	56	91	29	54	1	11	35	5	114	3.5
CAREY	33	0	419	37	101	.366	32	71	.451	6	8	.750	1	29	30	30	30	0	4	16	0	112	3.4
WILLINGHA	M28	5	320	20	52	.385	0	4	.000	18	25	.720	27	50	77	11	44	0	8	19	6	58	2.1
HAIRSTON	17	0	148	10	41	.244	3	12	.250	9	12	.750	14	16	30	6	25	0	7	9	0	32	1.9
MAHONEY	18	0	121	7	28	.250	1	6	.167	16	22	.727	7	7	14	8	18	0	4	11	1	31	1.7
CHAMBERS	1	0	1	0	0	—	0	0	—	0	0	_	0	0	0	0	0	0	0	2	0	0	0.0
SUN	34	—	6,925	1,001	2,327	.430	195	572	.341	478	615	.777	354	868	1,222	619	641	4	272	540	156	2,675	78.7
OPPONENT	S34	—	6,925	976	2,317	.421	166	485	.342	475	626	.759	337	842	1,179	581	633	3	246	524	85	2,593	76.3

		SING	ile ga	ME H	IGHS						AVER	AGE PE	R GAM	E				(C=SI	ET, T=TIE	D THIS S	SEASON)
PLAYER	MIN	REB	AST		ST	то	В	PTS	MIN	REB	AST	STL	то	BLK	PTS	FG	FGA	FT	FTA	REB	AST
DOUGLAS	42	9	8	4	5	2	30	33.3	4.6	3.7	1.91	2.8	0.29	17.0	11T	21C	12	14	12	8C	30C
JONES	43	12	6	3	7	3	31	31.4	6.1	2.5	0.83	3.0	0.77	15.3	11C	21C	9C	13C	12T	7	31C
WHALEN	40	10	10	5	6	2	T33	30.6	4.8	5.0	2.15	2.2	0.09	13.4	13C	18C	12	13	10T	13	33C
SALES	40	8	6	4	6	2	32	29.3	4.0	3.2	1.38	2.2	0.42	13.1	13C	22C	13	16	10	8	32C
DYDEK	33	13	4	2	5	6	18	20.1	6.5	1.0	0.38	1.6	2.06	6.7	13	25	10	11	16	7	27
MALTSI	38	8	5	3	3	1	23	18.5	2.5	1.5	0.77	1.0	0.08	5.7	9C	13C	3C	4C	8C	5C	23C
DESOUZA	28	9	3	2	4	5	16	12.2	3.0	0.4	0.22	1.1	0.91	4.3	8C	13C	6C	6C	9C	3C	16C
RASMUSSEN	38	13	4	1	4	2	17	15.8	2.8	0.9	0.33	1.1	0.15	3.5	8	12C	11	12	14	6	19
CAREY	28	5	5	1	3	0	13	12.7	0.9	0.9	0.12	0.5	0.00	3.4	5	7C	2T	2T	5C	5C	13T
WILLINGHAM	29	8	3	2	3	2	10	11.4	2.8	0.4	0.29	0.7	0.21	2.1	6	9	6	8	8C	3T	12
HAIRSTON	29	7	1	1	2	0	9	8.7	1.8	0.4	0.41	0.5	0.00	1.9	3C	7C	3C	4C	7C	1C	9C
MAHONEY	14	2	2	2	2	1	7	6.7	0.8	0.4	0.22	0.6	0.06	1.7	4	7	5C	5C	6	3	9
CHAMBERS	1	0	0	0	2	0	0	1.0	0.0	0.0	0.00	2.0	0.00	0.0	0C	0C	0C	0C	0C	0C	0C
SUN	250	52	26	14	25	9	110	203.7	35.9	18.2	8.00	15.9	4.59	78.7	39C	87C	35	47	52C	26T	10C
OPPONENTS	250	46	25	14	21	6	111	203.7	34.7	17.1	7.24	15.4	2.50	76.3	43C	96C	33	44	51	30	111C

CONNECTICUT SUN 2007 GAME-BY-GAME STATISTICS

DATE	OPPONENT	SCORE	W-L	HIGH SCORING	HIGH REBOUNDS	HIGH ASSISTS	OPPONENT SCORING
May 19	@Washington	W 89-80	1-0	Sales-20	Jones-6	Douglas-4	Melvin-22
-	-			Dydek-6	Jones-4	-	
May 23	@San Antonio	L 71-74	1-1	Douglas-21	Jones-9	Douglas-8	Hammon-17
May 26	LOS ANGELES	L 68-88	1-2	Sales-17	Desouza-9	Whalen-5	Fernandez-19
-							Mabika-19
May 31	@Chicago	W102-97(OT)	2-2	Jones-31	Jones-9	Douglas-7	Dupree-29
Jun 2	PHOENĬX	W 76-67	3-2	Jones-24	Douglas-9	Whalen-6	Ta. Smith-18
Jun 8	@Houston	W 88-77	4-2	Sales-26	Dydek-11	Douglas-6	Snow-22
Jun 10	DETROIT	L 74-79	4-3	Jones-20	Dydek-9	Jones-5	K. Smith-23
Jun 13	@Minnesota	L 73-77(OT)	4-4	Jones-22	Jones-10	Douglas-6	Augustus-28
Jun 15	@Detroit	L 72-75	4-5	Sales-18	Dydek-8	Whalen-5	Nolan-18
Jun 17	CHICAGO	L 74-87	4-6	Jones-22	Jones-12	Douglas-5	Dupree-28
Jun 20	NEW YORK	L 73-76	4-7	Douglas-17	Whalen-8	Whalen-10	Christon-22
				Sales-17			
Jun 22	@Indiana	W 78-74	5-7	Douglas-30	Dydek-10	Whalen-7	Whitmore-15
				5	,		White-15
Jun 23	SAN ANTONIO	L 58-71	5-8	Douglas-15	Dvdek-8	Douglas-3	Hammon-20
				9	Whalen-15	9	
Jun 26	WASHINGTON	L 75-91	5-9	Douglas-19	Dydek-10	Whalen-6	Beard-20
Jun 27	@Detroit	L 74-77	5-10	Jones-16	Jones-9	Douglas-7	Cash-18
Jun 29	INDIANA	W 72-67	6-10	Douglas-22	Dydek-13	Whalen-7	Whitmore-13
Jul 6	@Phoenix	L109-111(2OT)	6-11	Jones-22	Rasmussen-13	Jones-6	Taylor-30
				Sales-22			·) · · · ·
Jul 7	@Los Angeles	W110-89	7-11	Douglas-28	Dydek-7	Whalen-8	Spencer-15
Jul 11	@Seattle	W 76-63	8-11	Douglas-17	Jones-9	Douglas-4	Jackson-24
				Whalen-4		9	
Jul 12	@Sacramento	W 82-78(OT)	9-11	Sales-23	Dydek-9	Whalen-8	Powell-15
					y		Williams-15
Jul 17	MINNESOTA	W 84-79	10-11	Douglas-22	Dydek-5	Whalen-4	Augustus-24
				Willingham-5	Sales-4		- 5
				Sales-5			
Jul 20	SEATTLE	W 76-58	11-11	Whalen-19	Jones-10	Douglas-6	Jackson-19
Jul 22	HOUSTON	W 81-79	12-11	Douglas-25	Douglas-6	Whalen-6	Dixon-18
				Dydek-6	5.5		Thompson-18
				Whalen-6			- I
Jul 24	DETROIT	L 88-92	12-12	Whalen-33	Desouza-9	Whalen-7	Nolan-36
Jul 26	NEW YORK	W 79-75	13-12	Whalen-20	Desouza-9	Whalen-8	McCarville-24
					Whalen-9		
Jul 29	@New York	W 67-61	14-12	Douglas-26	Maltsi-8	Jones-4	McCarville-18
Jul 31	CHICAGO	W 74-56	15-12	Douglas-18	Jones-9	Sales-5	Perkins-17
Aug 4	INDIANA	W 84-59	16-12	Douglas-19	Dydek-9	Douglas-5	Sharp-14
Aug 7	SACRAMENTO	L 79-81	16-13	Jones-17	Jones-6	Whalen-7	Lawson-21
				Whalen-17			
Aug 11	@Chicago	W 88-66	17-13	Dydek-18	Sales-7	Whalen-7	Dupree-18
Aug 14	@Washington	L 64-65	17-14	Dydek-17	Dydek-11	Whalen-5	Beard-28
Aug 15	@Indiana	W 77-74	18-14	Sales-32	Desouza-6	Maltsi-5	DeForge-29
Aug 17	@New York	L 66-74	18-15	Douglas-22	Rasmussen-5	Whalen-4	Kraayeveld-18
				Willingham-5			
				Whalen-5			
Aug 19	WASHINGTON	L 74-76	18-16		Douglas-9	Whalen-7	Beard-21
Aug 19	WASHINGTON	L 74-76	18-16	Whalen-5 Douglas-21	Douglas-9	Whalen-7	Beard-21

2007 SEASON HIGHS

PLAYER	MINUTES	FIELD GOALS	FREE THROWS		DEFENSIVE REBOUNDS	TOTAL REBOUNDS	ASSISTS	STEALS	то	BLOCKED SHOTS	POINTS
JAMIE	28C MAY 31	4 (2) AUG. 11	2T(2) AUG. 11	1T MAY 26	5C AUG. 15	5C AUG. 15	5C MAY 31	1T(4) AUG. 17	3T JUL. 26	ОТ	13T AUG. 11
CAREY	@ CHI	@ CHI	@ CHI	vs L.A.	@ IND	@ IND	@ CHI	@ N.Y.	vs N.Y.		@ C
CORI CHAMBERS	1C MAY 26 vs L.A.	0C	0C	0C	0C	0C	0C	0C	2C MAY 26 vs L.A.	0C	0C
ERIKA	28C MAY 23	8C(2) JUL. 26	6C MAY 23	5C MAY 26	7C JUL. 24	9C(3) JUL. 26	3C(2) JUL. 6	2C(2) JUL. 29	4C(2) MAY 31	5C JUL. 24	16C(3) JUL. 26
DE SOUZA	@ S.A.	vs N.Y.	@S.A.	vs L.A.	vs DET	vs N.Y.	@ PHOE	@ N.Y.	@ CHI	vs DET	vs N.Y.
KATIE	42 MAY 31	11T(2) JUL. 24	11 JUN. 29	4 (2) AUG. 19	6 JUN. 22	9 (2) AUG. 19	8C MAY 23	4 (7) AUG. 19	5 (2) JUL. 6	2 (2) JUN. 26	30C JUN. 22
DOUGLAS	@ CHI	vs DET	vs IND	vs WASH	@ IND	vs WASH	@ S.A.	vs WASH	@ PHOE	vs WASH	@ IND
MARGO	33 (2) JUL. 12	8 AUG. 11	6 JUL. 7	3 (3) JUN. 29	10 (2) AUG. 14	13 JUN. 29	4 (2) JUL. 22	2 (2) JUL. 11	5 (2) AUG. 19	6 JUL. 12	18 AUG. 11
DYDEK	@ SAC	@ CHI	@ L.A.	vs IND	@ WASH	vs IND	vs Hou.	@ SEA	vs WASH	@ SAC	@ CHI
KAMESHA	29C MAY 31	3C MAY 31	3C(2) JUN. 26	4C JUN. 27	5C MAY 31	7C MAY 31	1C(6) JUN. 29	1C(7) JUL. 31	2C MAY 23	0C	9C MAY 31
HAIRSTON	@ CHI	@ CHI	vs WASH	@ DET	@ CHI	@ CHI	vs IND	vs CHI	@ S.A.		@ CHI
ASJHA	43C JUL. 6	11C(3) JUL. 22	9C(2) JUL. 7	6 JUN. 17 T	8T(2) JUL. 6	12T JUN. 17	6 JUL. 6	3T AUG. 11	7C(3) JUL. 6	3T(2) JUL. 6	31C MAY 31
JONES	@ PHOE	vs Hou.	@ L.A.	vs CHI	@ PHOE	vs CHI	@ PHOE	@ CHI	@ PHOE	vs SEA	@ CHI
MEGAN	14 MAY 26	2 MAY 26	5C MAY 19	2T(2) JUN. 22	2 MAY 26	2 (4) JUN. 26	2 (2) JUL. 7	2T AUG. 11	2 (2) JUN. 29	1T JUN. 13	7 MAY 26
MAHONEY	vs L.A.	vs L.A.	@ WASH	@ IND	vs L.A.	vs WASH	@ L.A.	@ CHI	vs IND	@ MIN	vs L.A.
EVANTHIA	38C JUL. 22	9C JUL. 7	3C JUL. 26	3C JUN. 27	7C8C JUL. 29	5C JUL. 29	3C(3) AUG. 15	3C(3) AUG. 11	1C(2) AUG. 19	23C JUL. 29	1C(2) JUL. 7
MALTSI	vs Hou.	@ L.A.	vs N.Y.	@ DET	@ N.Y.	@ N.Y.	@ IND	@ CHI	vs WASH	@ N.Y.	@ L.A.
KRISTEN	38 JUL. 6	6 JUL. 6	7 JUN. 10	6 JUL. 31	11C JUL. 6	13 JUL. 6	4 AUG. 19	1 (11) AUG. 19	4 (2) JUL. 6	2 JUL. 31	17 JUL. 6
RASMUSSEN	@ PHOE	@ PHOE	vs DET	vs CHI	@ PHOE	@ PHOE	vs WASH	vs WASH	@ PHOE	vs CHI	@ PHOE
NYKESHA	40 JUL. 6	13C AUG. 15	9 JUL. 12	5 JUL. 6	7 JUN. 10	8 JUN. 10	6 JUN. 20	4 AUG. 17	6T MAY 23	2 (3) AUG. 15	32C AUG. 15
SALES	@ PHOE	@ IND	@ SAC	@ PHOE	vs DET	vs DET	vs N.Y.	@ N.Y.	@ S.A.	@ IND	@ IND
LINDSAY 33C JUL. 24	40C JUL. 12	13C JUL. 24	10 JUL. 26	5C JUN. 13	10C10T JUN. 1		10 JUN. 17	5T(2) JUN. 20	6T AUG. 14	2C AUG. 14	33C JUL. 22
WHALEN	@ SAC	vs DET	vs N.Y.	@ MIN	vs CHI	vs CHI	vs N.Y.	@ WASH	@ WASH	vs Hou.	vs DET
LE'COE	29C JUL. 12	3 (2) JUL. 31	4 (2) JUN. 26	4T JUL. 26	6C JUN. 2	8C	3T AUG. 7	2T AUG. 15	3 AUG. 17	2C AUG. 4	10 JUN. 23
WILLINGHAM	@ SAC	vs CHI	vs WASH	vs N.Y.	vs PHOE	vs PHOE	vs SAC	@ IND	@ N.Y.	vs IND	vs S.A.
SUN	250 JUL. 6	39 JUL. 7	31 MAY 19	19 JUL. 31	34 JUL. 6	5 JUL. 6	26 MAY 31	14 AUG. 11	25 JUL. 6	9 (3) AUG. 4	110 JUL. 7
HIGH GAMES	@ PHOE	@ L.A.	@ WASH	vs CHI	@ PHOE	@ PHOE	@ CHI	@ CHI	@ PHOE	vs IND	@ L.A.
SUN	200 (30) AUG. 1	919 JUN. 23	2 (2) AUG. 17	5 (3) AUG. 11	17 AUG. 7	24 (2) AUG. 7	10 (2) AUG. 17	3 (3) JUN. 17	8 JUN. 1	1 (2) AUG. 7	58 JUN. 23
LOW GAMES	vs WASH	vs S.A.	@ N.Y.	@ CHI	vs SAC	vs SAC	@ N.Y.	vs CHI	vs DET	vs SAC	vs S.A.
OPPONENTS	250 JUL. 6	43 JUL. 6	25 JUN. 17	17 MAY 31	37 JUN. 10	46 JUN. 15	25 (2) JUN. 8	14 (2) JUL. 29	21 (3) AUG. 11	6 MAY 19	111 JUL. 6
HIGH GAMES	@ PHOE	@ PHOE	vs CHI	@ CHI	vs DET	@ DET	@ Hou.	@ N.Y.	@ CHI	@ WASH	@ PHOE
OPPONENTS	200 (30) AUG. 1	922 JUL. 31	7 (3) AUG. 11	4 (2) JUL. 31	14 MAY 31	22 JUL. 7	11 AUG. 14	1 AUG. 4	8 JUN. 17	0 (3) JUN. 29	56 JUL. 31
LOW GAMES	vs WASH	vs CHI	@ CHI	vs CHI	@ CHI	@ L.A.	@ WASH	vs IND	vs CHI	vs IND	vs CHI

"C" indicates a new career-high, "T" a tied career-high. Numbers in parentheses indicate the number of games in which a player or team has reached a given total (if more than once).



2006 TEAM PHOTO

2006 REGULAR SEASON STATISTICS

				F	IELD G	OALS		3	POIN	T FG	FF	REE TH	ROWS	5	REBC	OUNDS	5						
PLAYER	G	GS	MIN	FG	FGA	РСТ	FG	FGA	РСТ	FT	FTA	PCT	OFF	DEF	TOT	AST	PF	DQ	STL	то	BLK	PTS	AVG
K. DOUGLAS3	2	32	1002	179	404	0.443	73	173	0.422	94	112	0.839	38	83	121	79	48	0	62	73	4	525	16.4
N. SALES	22	20	611	109	254	0.429	32	80	0.400	36	50	0.720	21	61	82	60	43	0	26	29	6	286	13.0
T. MCWILLIAM	1S-																						
FRANKLIN	32	32	992	164	329	0.498	1	8	0.125	81	110	0.736	104	202	306	80	76	0	35	78	31	410	12.8
A. JONES	34	2	772	155	334	0.464	5	19	0.263	62	79	0.785	59	124	183	46	74	0	23	60	20	377	11.1
M. DYDEK	34	34	747	125	253	0.494	1	4	0.250	69	84	0.821	35	171	206	40	73	0	21	50	85	320	9.4
L. WHALEN	33	33	857	88	226	0.389	8	62	0.129	112	124	0.903	17	105	122	153	56	0	34	79	2	296	9.0
E. PHILLIPS	34	13	613	57	145	0.393	24	70	0.343	44	50	0.880	20	53	73	80	38	1	29	38	2	182	5.4
J. CAREY	24	0	289	22	58	0.379	14	40	0.350	5	5	1.000	1	15	16	32	24	0	7	17	0	63	2.6
L. SUMMERTO	N33	3	361	32	74	0.432	3	15	0.200	16	27	0.593	12	24	36	19	38	0	3	20	2	83	2.5
M. MAHONEY	31	1	351	26	85	0.306	7	29	0.241	17	19	0.895	15	51	66	24	38	0	7	25	1	76	2.5
L. WILLINGHAI	M29	0	211	25	53	0.472	6	10	0.600	7	13	0.538	20	35	55	17	23	0	5	15	0	63	2.2
B. QUEENAN	4	0	10	0	1	0.000	0	0	0.000	2	2	1.000	0	0	0	0	0	0	0	1	0	2	0.5
J. BRUNGO	4	0	8	0	0	0.000	0	0	0.000	0	0	0.000	0	0	0	0	0	0	0	1	0	0	0.0
A. ANDERSON	J1	0	1	0	0	0.000	0	0	0.000	0	0	0.000	0	2	2	0	0	0	0	0	0	0	0.0
SUN		34	6,825	982	2,216	0.443	174	510	0.341	545	675	0.807	342	926	1,268	630	530	1	252	515	153	2,683	78.9
OPPONENTS		34	6,825	948	2,357	0.402	163	508	0.321	358	500	0.716	368	783	1,151	528	646	2	273	486	103	2,417	71.1

		SING	iLE G/	AME H	IGHS						AVER	AGE PE	ER GAN	1E				(C=S	ET, T=TIE	D THIS S	SEASON)
PLAYER	MIN	REB	AST		ST	то	В	PTS	MIN	REB	AST	STL	то	BLK	PTS	FG	FGA	FT	FTA	REB	AST
PTS																					
K. DOUGLAS	38	8	6	4	6	1	28	31.3	3.8	2.5	1.9	2.3	0.1	16.4	11	19	12	14	12	7	28
N. SALES	38	10	5	4	4	2	24	27.8	3.7	2.7	1.2	1.3	0.3	13.0	12	21	13	16	10	8	31
T. MCWILLIAMS-																					
FRANKLIN	39	17	7	3	5	4	22	31.0	9.6	2.5	1.1	2.4	1.0	12.8	11	23	11	14	17	7	28
A. JONES	36	11	5	3	5	2	22	22.7	5.4	1.4	0.7	1.8	0.6	11.1	10	19	8	10	12	7	22
M. DYDEK	38	15	4	4	4	7	19	22.0	6.1	1.2	0.6	1.5	2.5	9.4	9	16	10	11	15	7	27
L. WHALEN	35	10	9	3	6	1	20	26.0	3.7	4.6	1.0	2.4	0.1	9.0	9	17	12	13	10	13	28
E. PHILLIPS	31	6	6	3	4	1	19	18.0	2.1	2.4	0.9	1.1	0.1	5.4	6	9	5	6	6	6	19
J. CAREY	24	4	4	1	3	0	13	12.0	0.7	1.3	0.3	0.7	0.0	2.6	5	6	2	2	4	4	13
L. SUMMERTON	24	5	3	1	4	1	11	10.9	1.1	0.6	0.1	0.6	0.1	2.5	5	7	4	4	5	3	11
M. MAHONEY	21	6	3	2	3	1	9	11.3	2.1	0.8	0.2	0.8	0.0	2.5	4	7	4	4	6	3	9
L. WILLINGHAM	20	6	3	2	4	0	10	7.3	1.9	0.6	0.2	0.5	0.0	2.2	6	9	6	8	6	3	12
B. QUEENAN	4	0	0	0	1	0	2	2.5	0.0	0.0	0.0	0.3	0.0	0.5	0	1	2	2	0	0	2
J. BRUNGO	3	0	0	0	1	0	0	2.0	0.0	0.0	0.0	0.3	0.0	0.0	2	6	2	2	4	3	6
A. ANDERSON	1	2	0	0	0	0	0	1.0	2.0	0.0	0.0	0.0	0.0	0.0	0	1	0	0	2	0	0
SUN	225	50	25	12	26	11	92	200.7	37.3	18.5	7.4	15.1	4.5	78.9	38	84	35	47	50	26	103
OPPONENTS	225	50	23	17	23	7	91	200.7	33.9	15.5	8.0	14.3	3.0	71.1	38	83	33	44	51	30	103

CONNECTICUT SUN 2006 GAME-BY-GAME STATISTICS

DATE	OPPONENT	SCORE	W-L	HIGH SCORING	HIGH REBOUNDS	HIGH ASSISTS	OPPONENT SCORING
May 20	New York	W 91-74	1-0	Sales 19	Sales 10	Whalen/Sales 5	Hammon 20
May 23	@Minnesota	W 81-69	2-0	Douglas 28	McWilliams-Franklin 12	Whalen 6	Augustus 21
May 27	Detroit	L 77-73(OT)	2-1	Douglas 18	Douglas/	Phillips/Whalen 5 McWilliams-Franklin 7	Smith 23
Jun 1	@Charlotte	W 89-65	3-1	Sales 18	Dydek 15	Douglas 5	Bond 14
Jun 3	Charlotte	W 89-71	4-1	Dydek 17	McWilliams-Franklin 15	Sales 5	Mazzante 13
Jun 7	@New York	W 75-60	5-1	Douglas 17	McWilliams-Franklin 7	Phillips/Sales 4	Schumacher 14
Jun 9	Seattle	W 85-81	6-1	Douglas 18	Dydek 12	Whalen 9	Burse 23
Jun 11	Washington	W 85-71	7-1	Douglas 26	Douglas 7	Whalen/Jones 4	Beard 29
Jun 16	@Phoenix	L 91-86	7-2	Douglas 27	McWilliams-Franklin 17	Whalen 4	Taurasi 35
Jun 17	@Los Angeles	L 82-70	7-3	Jones 16	3 Tied with 5	Whalen 5	Leslie 32
Jun 20	@Charlotte	W 90-66	8-3	Sales 15	McWilliams-Franklin 9	Whalen 6	Sam 15
Jun 22	Minnesota	W 79-62	9-3	Whalen/Dydek 16	Jones 11	Sales 4	Ohlde 16
Jun 23	@Chicago	W 84-79	10-3	Sales 23	McWilliams-Franklin 14	Whalen 6	Perkins 13
Jun 25	@Washington	L 87-80	10-4	3 Tied with-15	McWilliams-Franklin 11	Whalen 6	Melvin 25
Jun 27	Houston	W 73-57	11-4	Sales 19	Dydek 13	Whalen 6	Staley 17
Jun 30	Detroit	L 70-64	11-5	Jones 16	McWilliams-Franklin 10	Whalen 5	Smith 21
Jul 1	@Indiana	W 76-66	12-5	Douglas 22	Whalen 10	Whalen Sales 3	Catchings 15
Jul 6	Charlotte	W 76-71	13-5	Whalen 20	Dydek 9	Whalen 5	Smith 17
Jul 8	Phoenix	W 82-77	14-5	Douglas 22	McWilliams-Franklin 12	McWilliams-Franklin 5	Taurasi 25
Jul 15	@Sacramento	L 69-63	14-6	McWilliams-Franklin 13	McWilliams-Franklin 10	Phillips 4	Griffith 21
Jul 16	@Seattle	W 92-83	15-6	Douglas 26	Dydek 14	McWilliams-Franklin 7	Jackson 20
Jul 20	Chicago	W 86-72	16-6	Douglas 19	McWilliams-Franklin 8	Whalen 7	Perkins 21
Jul 22	@San Antonio	W 79-61	17-6	Dydek 18	McWilliams-Franklin 10	Whalen/	Young 16 McWilliams-Franklin 7
Jul 24	@New York	W 89-71	18-6	McWilliams-Franklin 22	Dydek 10	Douglas 6	Kraayeveld 22
Jul 25	Washington	W 86-73	19-6	Douglas 28	McWilliams-Franklin 12	McWilliams-Franklin 6	Milton Jones 17
Jul 28	Sacramento	W 75-68	20-6	Douglas 19	McWilliams-Franklin 14	Douglas 6	Powell 17
Jul 30	San Antonio	W 72-65	21-6	Jones 22	Jones/Dydek 8	Carey 4	Young 15
Aug 1	New York	W 66-52	22-6	Jones 22	McWilliams-Franklin/	Phillips 5 Dydek 10	Moore
Aug 3	Los Angeles	W 72-63	23-6	McWilliams-Franklin 22	Jones 10	Phillips 5	Leslie 18
Aug 6	@Houston	W 86-67	24-6	McWilliams-Franklin 22	McWilliams-Franklin 13	Whalen 9	Swoopes 21
Aug 8	@Chicago	W 85-59	25-6	Douglas 19	McWilliams-Franklin 12	Whalen Jones 5	Ngoyisa 11
Aug 9	@Indiana	W 71-63	26-6	Jones 21	McWilliams-Franklin 14	Sales 5	Whitmore 16
Aug 11	Indiana	L 87-68	26-7	Sales 17	McWilliams-Franklin 5	Phillips 4	DeForge 20
Aug 13	@Detroit	L 88-65	26-8	McWilliams-Franklin 13	Sales	Phillips/Dydek 3 McWilliams-Franklin 5	Nolan 19

2006 SEASON HIGHS

PLAYER	MINUTES	FIELD GOALS	FREE THROWS		DEFENSIVE REBOUNDS	TOTAL REBOUNDS	ASSISTS	STEALS	то	BLOCKED SHOTS	POINTS
JESSICA	3 AUG. 13	0 0	0 0	0 0	0 0	0 0	0 0	0 0	1 AUG. 11	0 0	0 0
BRUNGO	@ DET	0	0	0	0	0	0 0	VS IND	0	0	
JAMIE	24 JUL. 15	5 AUG. 8	2T (2) JUL. 30	1 JUL. 15	4 AUG. 3	4 AUG. 3	4T (2) JUL. 30	1T (7) AUG. 13	3 JUL. 15	0 0	13 AUG. 8
CAREY	@ SAC	@ CHI	VS SAN	@ SAC	VS LAS	VS LAS	VS SAN	@ DET	@ SAC	0	@ CHI
KATIE	38 JUN. 23	10 JUN. 11	9 (2) JUL. 25	3 (3) JUN. 22	6 (3) JUL. 1	8 JUL. 1	6 (2) JUL. 28	4 (4) JUL. 8	6T (2) JUL. 15	1 (4) JUL. 30	28T (2) JUL. 25
DOUGLAS	@ CHI	VS WAS	VS WAS	VS MIN	@ IND	@ IND	VS SAC	VS PHO	@ SAC	VS SAN	VS WAS
MARGO	21 AUG. 13	4 MAY 20	4 AUG. 13	2 JUL. 8	6 JUL. 22	6 JUL. 22	3T (2) AUG. 1	2 JUN. 7	3T (3) AUG. 11	1 JUL. 6	9 MAY 20
MAHONEY	@ DET	VS NYL	@ DET	VS PHO	@ SAN	@ SAN	VS NYL	@ NYL	VS IND	VS CHA	VS NYL
TAJ MCWILLIAMS	S-39 11 JUL. 16	7 JUL. 24	9 JUL. 8	11T (2)	JUN. 16	17 AUG. 6	7T (2) JUN. 16	3T (3) JUL. 22	5T (3) JUL. 25	4 JUN. 30	22 (2) AUG. 3
	@ SEA	@ NYL	VS PHO	@ PHO	@ HOU	@ PHO	@SAN	VS WAS	VS DET	VS CHA	VS LAS
ERIN	31 AUG. 8	6 JUL. 25	5 MAY 20	2T (3) JUL. 25	4T (3) JUL. 25	6 JUL. 25	6 JUL. 20	3T (3) AUG. 3	4 JUN. 1	1T (2) AUG. 11	19 JUL. 25
PHILLIPS	@ CHI	VS WAS	VS NYL	VS WAS	VS WAS	VS WAS	VS CHI	VS LAS	@ CHA	VS IND	VS WAS
BROOKE	4 AUG. 13	0 0	2 AUG. 13	0 0	0 0	0 0	0 0	0 0	1 JUL. 22	0 0	2 AUG. 13
QUEENAN	@ DET	0	@ DET	0	0	0	0	0	@ SAN	0	@ DET
NYKESHA	38 MAY 27	9 JUN. 11	5 (2) JUN. 16	3 (2) JUN. 23	8 MAY 20	10 MAY 20	5 (3) AUG. 9	4 JUN. 27	4 (2) JUN. 7	2 (2) JUN. 27	24 JUN. 11
SALES	VS DET	VS WAS	@ PHO	@CHI	VS NYL	VS NYL	@ IND	VS HOU	@ NYL	VS HOU	VS WAS
LAURA	24 JUL. 1	5 JUN. 20	2T (3) JUN. 11	4 JUN. 30	5 JUN. 20	3T (2) JUN. 20	1T (3) JUN. 30	4 AUG. 11	1T (2) JUL. 15	11 JUL. 16	JUN. 20
SUMMERTON	@ IND	@ CHA	VS WAS	VS DET	@ CHA	@ CHA	VS DET	VS IND	@ SAC	@ SEA	@ CHA
LINDSAY	35 JUL. 28	6 (2) JUL. 28	12 JUL. 6	2 (2) AUG. 6	9 JUL. 1	10 JUL. 1	9 (2) AUG. 6	3 (2) JUL. 6	6 JUL. 15	1T (2) JUL. 30	20 JUL. 6
WHALEN	VS SAC	VS SAC	VS CHA	@ HOU	@ IND	@ IND	@ HOU	VS CHA	@ SAC	VS SAN	VS CHA
SUN	225 MAY 27	38 JUN. 20	27 JUL. 25	18 JUL. 8	36 AUG. 1	50 JUN. 22	25 (2) JUL. 22	12 (2) JUN. 3	26 JUL. 15	11 JUN. 30	92 JUL. 16
HIGH GAMES	VS DET	@ CHA	VS WAS	VS PHO	VS NYL	VS MIN	@ SAN	VS CHA	@ SAC	VS DET	@ SEA
SUN	200 (33) AUG. ²	1322 JUN. 30	5 JUN. 20	4 (2) AUG. 6	14 JUN. 17	25 JUN. 17	14 (3) AUG. 13	3 (3) AUG. 11	8 AUG. 3	1 (2) AUG. 8	63 JUL. 15
LOW GAMES	@ DET	VS DET	@ CHA	@ HOU	@ LAS	@ LAS	@ DET	VS IND	VS LAS	@ CHI	@ SAC
OPPONENTS	225 MAY 27	38 AUG. 13	25 JUN. 16	20 JUN. 17	36 MAY 27	50 MAY 27	23 (2) AUG. 11	17 JUL. 15	23 MAY 27	7 MAY 27	91 JUN. 16
HIGH GAMES	VS DET	@ DET	@ PHO	@ LAS	VS DET	VS DET	VS IND	@ SAC	VS DET	VS DET	@ PHO
OPPONENTS	200 (3) AUG. 13	3 21	3 AUG. 1	4 JUN. 20	16 JUN. 1	24 (2) JUN. 20	9 JUN. 27	4 (5) AUG. 8	6 JUL. 22	1 (7) AUG. 11	52 AUG. 1
LOW GAMES	@ DET	VS NYL	VS NYL	@ CHA	@ CHA	@ CHA	VS HOU	@ CHI	VS MIN	VS IND	VS NYL

"C" indicates a new career-high, "T" a tied career-high. Numbers in parentheses indicate the number of games in which a player or team has reached a given total (if more than once).



2005 TEAM PHOTO

2005 REGULAR SEASON STATISTICS

				F	IELD G	OALS		3.	POINT FG	FF	REETH	ROWS	5	REBC	OUNDS	5						
PLAYER	G	GS	MIN	FG	FGA	PCT	FG	FGA	PCT FT	FTA	РСТ	OFF	DEF	TOT	AST	PF	DQ	STL	то	BLK	PTS	AVG
SALES	34	34	1074	201	482	0.417	49	116	0.422 81	108	0.750	36	88	124	74	96	0	61	64	10	532	15.6
MCWILL-FF	RANK	3434	1083	180	364	0.495	4	18	0.222 107	136	0.787	78	170	248	65	80	1	37	59	25	471	13.9
WHALEN	34	34	1047	135	290	0.466	16	46	0.348 125	156	0.801	29	99	128	172	90	0	42	89	2	411	12.1
DOUGLAS	32	32	998	119	288	0.413	31	110	0.282 82	106	0.774	45	85	130	94	57	0	48	54	4	351	11.0
JONES	33	4	705	133	275	0.484	2	5	0.400 33	56	0.589	54	67	121	40	70	0	10	51	7	301	9.1
DYDEK	31	30	671	87	162	0.537	1	2	0.500 50	65	0.769	27	168	195	38	62	0	8	47	71	225	7.3
WYCKOFF	34	1	596	35	88	0.398	22	52	0.423 13	20	0.650	25	70	95	35	82	0	13	28	9	105	3.1
CAREY	15	0	86	7	19	0.368	4	13	0.308 0	0	0.000	2	4	6	7	9	0	2	4	0	18	1.2
WILLINGHA	AM 18	0	91	7	17	0.412	0	0	0.000 10	20	0.500	10	7	17	3	16	0	2	14	0	24	1.3
BRUNGO	12	0	47	1	9	0.111	0	4	0.000 0	0	0.000	1	5	6	2	4	0	0	2	0	2	0.2
SUMMERT	ON 11	0	43	3	9	0.333	0	0	0.000 4	5	0.800	5	5	10	3	11	0	2	4	0	10	0.9
DEREVJAN	IIK 34	1	359	8	22	0.364	1	7	0.143 7	16	0.438	10	20	30	40	47	0	11	26	2	24	0.7
SUN	34	—	6800	916	2025	0.452	130	373	0.349 512	688	0.744	322	788	1110	573	624	1	236	442	130	2474	72.8
OPPONEN	ITS34	—	6800	835	2100	0.398	122	400	0.305 452	599	0.755	350	728	1078	495	675	2	258	425	79	2244	66.0

		SINGLE GAME HIGHS										AGE PE		IE					(C=SE	T, T=TIEC) THIS
SEASON)																					
PLAYER	MIN	REB	AST		ST	то	В	PTS	MIN	REB	AST	STL	то	BLK	PTS	FG	FGA	FT	FTA	REB	AST
PTS																					
K. DOUGLAS	38	8	6	4	6	1	28	31.3	3.8	2.5	1.9	2.3	0.1	16.4	11	19	12	14	12	7	28
N. SALES	38	10	5	4	4	2	24	27.8	3.7	2.7	1.2	1.3	0.3	13.0	12	21	13	16	10	8	31
T. MCWILLIAMS-																					
FRANKLIN	39	17	7	3	5	4	22	31.0	9.6	2.5	1.1	2.4	1.0	12.8	11	23	11	14	17	7	28
A. JONES	36	11	5	3	5	2	22	22.7	5.4	1.4	0.7	1.8	0.6	11.1	10	19	8	10	12	7	22
M. DYDEK	38	15	4	4	4	7	19	22.0	6.1	1.2	0.6	1.5	2.5	9.4	9	16	10	11	15	7	27
L. WHALEN	35	10	9	3	6	1	20	26.0	3.7	4.6	1.0	2.4	0.1	9.0	9	17	12	13	10	13	28
E. PHILLIPS	31	6	6	3	4	1	19	18.0	2.1	2.4	0.9	1.1	0.1	5.4	6	9	5	6	6	6	19
J. CAREY	24	4	4	1	3	0	13	12.0	0.7	1.3	0.3	0.7	0.0	2.6	5	6	2	2	4	4	13
L. SUMMERTON	24	5	3	1	4	1	11	10.9	1.1	0.6	0.1	0.6	0.1	2.5	5	7	4	4	5	3	11
M. MAHONEY	21	6	3	2	3	1	9	11.3	2.1	0.8	0.2	0.8	0.0	2.5	4	7	4	4	6	3	9
L. WILLINGHAM	20	6	3	2	4	0	10	7.3	1.9	0.6	0.2	0.5	0.0	2.2	6	9	6	8	6	3	12
B. QUEENAN	4	0	0	0	1	0	2	2.5	0.0	0.0	0.0	0.3	0.0	0.5	0	1	2	2	0	0	2
J. BRUNGO	3	0	0	0	1	0	0	2.0	0.0	0.0	0.0	0.3	0.0	0.0	2	6	2	2	4	3	6
A. ANDERSON	1	2	0	0	0	0	0	1.0	2.0	0.0	0.0	0.0	0.0	0.0	0	1	0	0	2	0	0
SUN	225	50	25	12	26	11	92	200.7	37.3	18.5	7.4	15.1	4.5	78.9	38	84	35	47	50	26	103
OPPONENTS	225	50	23	17	23	7	91	200.7	33.9	15.5	8.0	14.3	3.0	71.1	38	83	33	44	51	30	103


CONNECTICUT SUN 2005 GAME-BY-GAME STATISTICS

DATE	OPPONENT	TEAM/OPP	HOME	ROAD	TOTAL	HIGH SCORING	HIGH REBOUNDS	HIGH ASSISTS	OPPONENT SCORING	ATT.
May 21	@Detroit	L 67-78	0-0	0-1	0-1	McWillFrank-25	McWillFrank -10	Whalen-7	Braxton-18	9245
May 22	@Washington	W 69-67	0-0	1-1	1-1	Douglas-16	McWillFrank -6	Whalen-4	Melvin-15	11155
May 28	PHOENIX	W 85-68	1-0	1-1	2-1	McWillFrank-25	McWillFrank -9	Whalen-6	DeForge-20	9341
Jun 4	SAN ANTONIO		W 80-69	2-0	1-1	3-1	3 Tied with-15	Jones-7	Whalen-Douglas-6	Thom-
as-17	6252								•	
Jun 7	SEATTLE	W 81-69	3-0	1-1	4-1	Douglas-20	Dydek-14	Whalen-8	Jackson-20	7080
Jun 10	@Houston	W 77-57	3-0	2-1	5-1	Sales-21	Dydek-12	Whalen-6	Swoopes-15	5736
Jun 11	@San Antonio	W 78-69	3-0	3-1	6-1	McWillFrank-17	Douglas-9	Whalen-6	Ferdinand-16	9772
								McWillFrank -9		
Jun 18	DETROIT	W 73-63	4-0	3-1	7-1	Sales-17	McWillFrank -10	Whalen-6	Jones-11	7427
Jun 20	@Los Angeles	W 90-70	4-0	4-1	8-1	Sales-26	Dydek-10	Whalen-Douglas-6	Holdsclaw-23	7246
Jun 22	@Seattle	L 86-95	4-0	4-2	8-2	McWillFrank-21	3 Tied with-5	Whalen-6	Lennox-29	8120
Jun 24	@Sacramento	W 61-50	4-0	5-2	9-2	McWillFrank-15	McWillFrank -14	Whalen-5	Walker-16	10067
Jun 25	@Phoenix	W 77-69	4-0	6-2	10-2	Sales-22	Wyckoff-9	Wyckoff-Sales-3	Taurasi-28	8091
Jun 28	SACRAMENTO	W 70-66	5-0	6-2	11-2	Sales-19	McWillFrank -7	Whalen-5	Walker-	6789
									Griffith-16	
Jun 30	MINNESOTA	W 1-56	6-0	6-2	12-2	Sales-18	McWillFrank -9	Whalen-6	Smith-11	6869
Jul 7	@New York	L 79-89	6-0	6-3	12-3	Whalen-24	McWillFrank -8	Whalen-5	Wauters-23	8386
Jul 13	@Indiana	L 53-64	6-0	6-4	12-4	Sales-15	Douglas-7	Whalen-4	Catchings-18	8799
Jul 15	HOUSTON	W 70-66	7-0	6-4	13-4	Sales-22	Dydek-7	Whalen-5	Swoopes-21	7001
Jul 17	@Minnesota	W 72-53	7-0	7-4	14-4	Dydek-17	Dydek-8	Douglas-Dydek-4	Lassiter-	9011
						,		,	Smith-11	
Jul 19	@Charlotte	W 64-55	7-0	8-4	15-4	Douglas-15	Dydek-11	Whalen-6	Feaster-14	10378
Jul 20	@Detroit	L 57-66	7-0	8-5	15-5	Sales-17	McWillFrank -11	3 Tied with-3	Jones-	14932
									Nolan-14	
Jul 22	CHARLOTTE	W 73-63	8-0	8-5	16-5	Sales-21	Sales-8	Whalen-7	Staley-15	6571
Jul 26	INDIANA	W 68-55	9-0	8-5	17-5	Sales-19	Dydek-12	Whalen-5	Bevilaqua-19	5711
Jul 28	NEW YORK	W 73-70	10-0	8-5	18-5	Sales-21	3 Tied with-6	Whalen-6	Wauters-19	6271
Jul 30	DETROIT	L 66-75	10-1	8-5	18-6	Dydek-16	Dydek-9	Douglas-4	Nolan-19	8401
Aug 2	@New York	W 72-65	10-1	9-5	19-6	McWillFrank-19	McWillFrank -7	Whalen-6	Hammon-17	9498
Aug 6	@Indiana	W 74-65	10-1	10-5	20-6	Sales-26	McWillFrank -12	Whalen-6	Catchings-17	9370
Aug 9	LOS ANGELES	W 64-51	11-1	10-5	21-6	Douglas-22	Douglas-8	Whalen-6	Leslie-20	7575
Aug 11	@Washington	W 80-65	11-1	11-5	22-6	Sales-20	McWillFrank -10	Whalen-Douglas-4	Beard-18	6664
Aug 14	WASHINGTON	W 80-77	12-1	11-5	23-6	Sales-17	McWillFrank -7	Douglas-5	Smith-	7412
								3	Taylor-17	
Aug 18	CHARLOTTE	W 84-70	13-1	11-5	24-6	Whalen-28	McWillFrank -11	Whalen-6	Smith-15	6003
Aug 20	NEW YORK	L 58-64	13-2	11-5	24-7	Whalen-22	McWillFrank -11	Whalen-Sales-3	Kraayeveld-14	8304
Aug 23	INDIANA	L 63-69	13-3	11-5	24-8	McWillFrank-16	McWillFrank -4	Whalen-5	Catchings-18	5596
Aug 26	WASHINGTON	W 81-47	14-3	11-5	25-8	Sales-20	Dydek-11	Whalen-4	Milton-	9341
							,		Jones-11	
Aug 27	@Charlotte	W 78-69	14-3	12-5	26-8	Jones-22	Jones-Dydek-9	Whalen-4	Sam-21	8501

2005 SEASON HIGHS

PLAYER	MINUTES	FIELD GOALS	FREE THROWS		DEFENSIVE REBOUNDS	TOTAL REBOUNDS	ASSISTS	STEALS	то	BLOCKED SHOTS	POINTS
JESSICA	18 AUG. 27	1 JUL. 7	0 0	1 AUG. 27	2(2) AUG. 26	2(2) AUG. 26	1(2) AUG. 27	0 0	2 AUG. 27	0 0	2 JUL. 7
BRUNGO	@ Cha	@ Nyl	0	@ Cha	vs Was	vs Was	@ Cha	0	@ Cha	0	@ Nyl
JAMIE	15 AUG. 27	2 AUG. 26	0 0	1T(2) AUG. 26	1T(4) AUG. 27	1T(6) AUG . 27	2 AUG. 27	1T(2) AUG. 14	1T(4) AUG. 27	0 0	5 AUG. 26
CAREY	@ Cha	vs Was	0	vs Was	@ Cha	@ Cha	@ Cha	vs Was	@ Cha	0	vs Was
JENNIFER	30 AUG. 27	2 JUN. 28	2T(2) AUG. 11	2T(2) AUG. 23	4 AUG. 27	5 AUG. 27	3T(6) AUG. 26	1(11) AUG. 27	6 AUG. 27	1T(2) JUN. 10	4(2) AUG. 11
DEREVJANIK	@ Cha	vs Sac	@ Was	vs Ind	@ Cha	@ Cha	vs Was	@ Cha	@ Cha	@ Hou	@ Was
KATIE	37 JUL. 22	8 JUN. 7	12 AUG. 9	6 JUN. 24	7T(2) AUG. 9	9 JUN. 11	6(2) JUN. 20	5 JUL. 22	5(2) AUG. 14	2 AUG. 14	22 AUG. 9
DOUGLAS	vs Cha	vs Sea	vs Las	@ Sac	vs Las	@ San	@ Las	vs Cha	vs Was	vs Was	vs Las
MARGO	32 JUL. 17	8 JUL. 17	6(2) JUL. 30	3(3) AUG. 9	12 JUL. 26	14 JUN. 7	4(2) JUL. 17	1(8) AUG. 20	4 AUG. 9	9 JUN. 4	17 JUL. 17
DYDEK	@ Min	@ Min	vs Det	vs Las	vs Ind	vs Sea	@ Min	vs Nyl	vs Las	vs San	@ Min
ASJHA	33 AUG. 18	9 AUG. 27	4(2) AUG. 27	5 JUL. 20	6 JUN. 4	9(2) AUG. 27	4 AUG. 18	2 JUN. 10	4(2) AUG. 27	1(7) AUG. 18	22 AUG. 27
JONES	vs Cha	@ Cha	@ Cha	@ Det	vs San	@ Cha	vs Cha	@ Hou	@ Cha	vs Cha	@ Cha
TAJ MCWILLIAMS	S-38 JUN. 25	10(2) MAY 28	11 JUL. 30	6 JUN. 24	9 AUG. 11	14 JUN. 24	4(5) AUG. 18	3T(5) JUL. 22	4 JUN. 18	2(6) AUG. 14	25(2) MAY 28
FRANKLIN	@ Pho	vs Pho	vs Det	@ Sac	@ Was	@ Sac	vs Cha	vs Cha	vs Det	vs Was	vs Pho
NYKESHA	37 AUG. 9	11 JUN. 20	6(2) AUG. 11	3 JUL. 22	7 MAY 21	9 MAY 21	4(6) JUL. 26	5 JUL. 28	5(3) AUG. 14	3 JUL. 17	26(2) AUG. 6
SALES	vs Las	@ Las	@ Was	vs Cha	@ Det	@ Det	vs Ind	vs Nyl	vs Was	@ Min	@ Ind
LAURA	9 JUL. 22	2 JUL. 22	2 JUN. 20	2 JUL. 17	4 AUG. 27	5 AUG. 27	1T(3) AUG. 27	1T(2) AUG. 11	2 AUG. 27	0 0	4 JUL. 22
SUMMERTON	vs Cha	vs Cha	@ Las	@ Min	@ Cha	@ Cha	@ Cha	@ Was	@ Cha	0	vs Cha
LINDSAY	37 JUN. 24	9 AUG. 18	12 JUN. 25	3T(2) AUG. 20	7 JUN. 18	9 JUN. 18	8 JUN. 7	4(2) AUG. 18	6T(2) AUG. 6	1T(2) JUL. 19	28 AUG. 18
WHALEN	@ Sac	vs Cha	@ Pho	vs Nyl	vs Det	vs Det	vs Sea	vs Cha	@ Ind	@ Cha	vs Cha
LE'COE	12 AUG. 27	3 AUG. 26	2(2) AUG. 18	3 AUG. 26	2 JUL. 17	3(4) AUG. 27	1(3) AUG. 26	1(2) AUG. 27	3 JUN. 10	0 0	7 AUG. 26
WILLINGHAM	@ Cha	vs Was	vs Cha	vs Was	@ Min	@ Cha	vs Was	@ Cha	@ Hou	0	vs Was
BROOKE	35 JUN. 25	4 JUN. 11	2(6) AUG. 27	2(4) JUL. 7	7 JUN. 25	9 JUN. 25	3T(5) JUL. 20	2(2) AUG. 20	3T(2) JUL. 19	1(9) AUG. 27	10(2) AUG. 14
WYCKOFF	@ Pho	@ San	@ Cha	@ Nyl	@ Pho	@ Pho	@ Det	vs Nyl	@ Cha	@ Cha	vs Was
SUN	200 (34) AUG. 2	2735 JUN. 20	32 JUN. 25	16 JUN. 24	31(4) AUG. 27	43 AUG. 26	25 JUN. 4	11 JUL. 28	24 JUL. 13	10 JUN. 4	90 JUN. 20
HIGH GAMES	@ Cha	@ Las	@ Pho	@ Sac	@ Cha	vs Was	vs San	vs Nyl	@ Ind	vs San	@ Las
SUN	200 (34) AUG. 2	2716 JUL. 30	5(3) AUG. 23	3 JUL. 26	12 AUG. 23	19 AUG. 23	10(2) AUG. 6	1(2) JUL. 7	6 JUN. 22	1(7) AUG. 23	53 JUL. 13
LOW GAMES	@ Cha	vs Det	vs Ind	vs Ind	vs Ind	vs Ind	@ Ind	@ Nyl	@ Sea	vs Ind	@ Ind
OPPONENTS	200 (34) AUG. 2	2735 JUN. 22	23 AUG. 27	21 JUN. 18	32(2) JUL. 20	47 MAY 21	23 MAY 21	19 JUL. 13	19 JUN. 24	6 JUN. 25	95 JUN. 22
HIGH GAMES	@ Cha	@ Sea	@ Cha	vs Det	@ Det	@ Det	@ Det	@ Ind	@ Sac	@ Pho	@ Sea
OPPONENTS	200 (34) AUG. 2	2717 JUL. 17	5(2) AUG. 14	5(2) JUL. 19	16 JUL. 7	21 JUL. 7	4 JUN. 24	1 JUN. 22	4 JUL. 7	1(8) AUG. 14	47 AUG. 26
LOW GAMES	@ Cha	@ Min	vs Was	@ Cha	@ Nyl	@ Nyl	@ Sac	@ Sea	@ Nyl	vs Was	vs Was

"C" indicates a new career-high, "T" a tied career-high. Numbers in parentheses indicate the number of games in which a player or team has reached a given total (if more than once).



2004 TEAM PHOTO

2004 REGULAR SEASON STATISTICS

				F		OALS		3	POIN	T FG	FF	REE TH	ROWS	5	REBC		5						
PLAYER	G	GS	MIN	FG	FGA	PCT	FG	FGA	РСТ	FT	FTA	PCT	OFF	DEF	TOT	AST	PF	DQ	STL	то	BLK	PTS	AVG
SALES	34	34	1096	210	486	.432	41	129	.318	56	77	.727	33	102	135	97	98	0	75	76	8	517	15.2
MCWILLIAN	/IS-																						
FRANK	34	34	1133	168	352	.477	0	12	.000	77	128	.602	83	161	244	63	96	1	48	73	45	413	12.1
DOUGLAS	34	34	1120	125	321	.389	53	153	.346	61	77	.792	33	99	132	90	73	0	50	52	13	364	10.7
PALMER	33	33	786	108	253	.427	13	41	.317	68	85	.800	47	135	182	30	77	0	23	40	5	297	9.0
WHALEN	31	30	946	83	183	.454	20	57	.351	89	122	.730	21	69	90	148	72	0	39	94	0	275	8.9
JONES	34	1	699	96	239	.402	2	6	.333	41	48	.854	51	67	118	39	82	0	20	53	18	235	6.9
WILLINGHA	M 23	0	175	24	38	.632	0	1	.000	20	26	.769	22	21	43	7	16	0	8	12	2	68	3.0
FUTRELL	20	0	144	11	38	.289	7	17	.412	13	16	.813	7	12	19	10	20	0	5	7	1	42	2.1
BLACK	31	4	347	26	56	.464	0	1	.000	3	4	.750	13	23	36	47	35	0	19	15	0	55	1.8
BRUNGO	33	0	314	18	59	.305	10	38	.263	4	5	.800	10	27	37	27	21	0	4	12	4	50	1.5
DEREVJANI	IK 23	0	140	7	26	.269	3	12	.250	2	2	1.000	1	8	9	14	20	0	8	10	0	19	0.8
SUN	34		6900	876	2051	.427	149	467	.319	434	590	.736	321	724	1045	572	610	1	299	462	96	2335	68.7
OPPONENT	FS 34		6900	858	1996	.430	145	384	.378	443	599	.740	306	757	1063	565	627	4	239	492	113	2304	67.8

		SING	LE GA	ME H	IGHS						AVER	AGE PE	R GAM	E				(C=SE	T, T=TIE	D THIS S	EASON)
PLAYER	MIN	REB	AST		ST	то	В	PTS	MIN	REB	AST	STL	то	BLK	PTS	FG	FGA	FT	FTA	REB	AST
SALES	42	10	8	6	6	2	28	32.2	4.0	2.9	2.21	2.2	0.24	15.2	12C	21T	13	16	10T	8C	31
MCWILLIAMS-																					
FRANKIN	42	14	4	4	5	4	22	33.3	7.2	1.9	1.41	2.1	1.32	12.1	11	23	10	14	15	6	28
DOUGLAS	39	8	7	5	6	1	25	32.9	3.9	2.6	1.47	1.5	0.38	10.7	11	18	7T	9C	12	7C	28
PALMER	32	11	4	3	3	2	21	23.8	5.5	0.9	0.70	1.2	0.15	9.0	14	31	12	18	15	5	32
WHALEN	39	7	13	5	6	0	21	30.5	2.9	4.8	1.26	3.0	0.00	8.9	8C	12C	10C	12C	7C	13C	21C
JONES	35	10	7	2	6	2	16	20.6	3.5	1.1	0.59	1.6	0.53	6.9	8	18	8C	8C	12	7C	21
WILLINGHAM	20	6	2	2	2	1	12	7.6	1.9	0.3	0.35	0.5	0.09	3.0	6C	9C	6C	7C	6C	2C	12C
FUTRELL	19	4	4	2	2	1	8	7.2	1.0	0.5	0.25	0.3	0.05	2.1	3C	8C	6C	6C	4C	4C	8C
BLACK	22	4	3	3	3	0	6	11.2	1.2	1.5	0.61	0.5	0.00	1.8	6	15	6	8	9	11	15
BRUNGO	18	4	3	1	2	1	6	9.5	1.1	0.8	0.12	0.4	0.12	1.5	2C	6C	2C	2C	4C	3C	6C
DEREVJANIK	30	3	3	3	2	0	6	6.1	0.4	0.6	0.35	0.4	0.00	0.8	2C	7C	2C	2C	3C	3C	6C
SUN	225	43	22	15	23	5	83	202.9	30.7	16.8	8.79	13.6	2.82	68.7	37	84	35T	47	46	26	103
OPPONENTS	225	43	23	12	26	8	85	202.9	31.3	16.6	7.03	14.5	3.32	67.8	38	79	33	44	51	30	103

CONNECTICUT SUN 2004 GAME-BY-GAME STATISTICS

DATE	OPPONENT	SCORE	W-L	HIGH SCORING	HIGH REBOUNDS	HIGH ASSISTS	OPPONENT SCORING
May 22	Phoenix	L 65-58	0-1	McWilliams-Franklin 14	Palmer 10	McWilliams-Franklin 3 Whalen/Black 3	Taurasi 26
May 25	Houston	L 68-57	0-2	Douglas 21	Douglas/ Palmer 8	Whalen 5	Thompson/Swoopes 17
May 27 Jun 3	Los Angeles	W 82-73	1-2	Douglas 25	McWilliams-Franklin 9	Whalen/Douglas 7	Mabika 21
Jun 3	Charlotte	W 71-62	2-2	Sales 20	Douglas/Palmer 7	Douglas 6 McWilliams-Franklin 7	Mazzante 15
Jun 4	@Washington	W 72-63	3-2	Palmer 21	Palmer 10	Whalen 6	Holdsclaw 25
Jun 6	Detroit	L 74-73	3-3	McWilliams-Franklin 17	McWilliams-Franklin 7	Sales 4	Cash 20
Jun 9	@Phoenix	L 75-59	3-4	Sales 23	Jones 5	McWilliams-Franklin 3	Taurasi 17
Jun 11	@Seattle	L 68-63	3-5	Douglas/ Jones 13	McWilliams-Franklin 10	Futrell 4	Jackson 22
Jun 12	@Sacramento	W 83-76	4-5	Sales 22	McWilliams-Franklin 11	Sales 5	Smith 15
Jun 14	@Los Angeles	L 76-74 OT	4-6	Sales 19	McWilliams-Franklin 5	Sales 5 Jones/Palmer 5	Teasley 17
Jun 18	Charlotte	L 63-58 OT	4-7	Sales 19	Palmer 10	Sales/Douglas 3	Feaster 14
Jun 20	Washington	W 75-65	5-7	McWilliams-Franklin 19	McWilliams-Franklin 8	Whalen 5	Holdsclaw 20
Jun 22	@IndianaW	63-58	6-7	McWilliams-Franklin 18	McWilliams-Franklin 14	Whalen 7	Catchings 19
Jun 25	Detroit	W 71-67 OT	7-7	Sales 22	McWilliams-Franklin 10	Whalen 10 Sales 10	Cash 22
Jun 27	@Detroit	W 74-72	8-7	Sales 19	McWilliams-Franklin 8	Whalen 13 Douglas 8	Cash 20
Jun 30	Washington	W 78-69	9-7	McWilliams-Franklin 13	Jones 10 Palmer/Sales 13	Whalen 7	Holdsclaw 21
Jul 6	Indiana	W 79-77 OT	10-7	Sales 21	McWilliams-Franklin 5	Whalen 10 Palmer 5	Catchings 24
Jul 9	Sacramento	L 85-70	10-8	McWilliams-Franklin 18	Palmer 8	Whalen 5	Lawson 21
Jul 11	@Indiana	W 65-61	11-8	Whalen 13	Palmer 6	Sales 4	Catchings 20
Jul 14	@Minnesota	L 66-63	11-9	Whalen 18	McWilliams-Franklin 14	Douglas 5	Ohlde 21
Jul 15	@San Antonio	L 78-67	11-10	McWilliams-Franklin 22	McWilliams-Franklin 6	Whalen 7	Thomas 23
Jul 17	@Houston	L 72-56	11-11	Sales 19	Sales 7	Whalen 4	Thompson 18
Jul 21	@Detroit	W 78-68	12-11	McWilliams-Franklin 17	Palmer 11	Sales 5	Nolan 20
Jul 22	Minnesota	L 68-52	12-12	Palmer 10	Palmer/Whalen 6	Whalen 4 Willingham 6	Smith 27
Jul 24	San Antonio	W 69-55	13-12	Sales 26	Jones 9	Whalen/Jones 7	Johnson 15
Jul 30	@Washington	L 69-68	13-13	Sales 23	Whalen 7	Sales 8	Beard 14
Jul 31	@New York	L 80-66	13-14	Sales 18	McWilliams-Franklin 7	McWilliams-Franklin 4 Whalen 4	Hammon 24
Sep 1	@Charlotte	L 62-55	13-15	Whalen 14	McWilliams-Franklin 8	Sales 4	Staley 12
Sep 3	New York	W 61-43	14-15	Douglas 13	McWilliams-Franklin 6	Whalen 6	Baranova 9
Sep 10	@New York	W 77-66	15-15	Whalen 21	McWilliams-Franklin 7	Douglas 6	Hammon 17
Sep 12	Seattle	W 71-64	16-15	Douglas 21	McWilliams-Franklin 10	Sales/Whalen 5	Jackson 24
Sep 15	@Charlotte	W 81-67	17-15	Sales 28	McWilliams-Franklin 10	Douglas 5	Sutton-Brown 22
Sep 17	New York	L 69-66	17-16	Whalen 16	Sales 8	McWilliams-Franklin 4 Palmer-Daniel 4	Robinson 22
Sep 19	Indiana	W 80-60	18-16	Jones 16	McWilliams-Franklin 8	Black 3	Catchings 30

2004 SEASON HIGHS

PLAYER	MINUTES	FIELD GOALS	FREE THROWS		DEFENSIVE REBOUNDS		ASSISTS	STEALS	то	BLOCKED SHOTS	POINTS
DEBBIE	22 JUN. 11	3 JUL. 31	1 (3) SEP. 19	3 JUL. 15	3 (3) SEP. 19	4 JUN. 11	3 (7) SEP. 19	3 JUL. 31	3 (2) SEP. 19	0	6 JUL. 31
BLACK	@ SEA	@ N.Y.	VS IND	@ S.A.	VS IND	@ SEA	VS IND	@ N.Y.	VS IND		@ N.Y.
JESSICA	18C SEP. 19	2C(2) SEP. 12	2C SEP. 19	1C(10) SEP. 17	3C(3) SEP. 1	4C MAY 22	3C JUN. 22	1C(4) SEP. 3	2C JUN. 20	1C(4) SEP. 3	6C JUN. 25
BRUNGO	VS IND	VS SEA	VS IND	VS N.Y.	@ CHA	VS PHOE	@ IND	VS N.Y.	VS WASH	VS N.Y.	VS DET
JEN	30C JUN. 14	2C(2)	2C JUN. 14	1C JUN. 12	3C JUN. 14	3C JUN. 14	3C(3) JUN. 14	3C JUN. 14	2C(3)	0C	6C(2) JUN. 14
DEREVJANIK	@ L.A.	@ L.A.	AT L.A.	@ SAC	@ L.A.	@ L.A.	@ L.A.	@ L.A.	VS WASH		@ L.A.
KATIE	39 JUN. 25	8 SEP. 12	7T MAY 27	2 (11) SEP. 1	7 (2) JUN. 27	8 (2) JUN. 27	7C MAY 27	5T SEP. 3	A6C(2) JUL. 24	1 (13) SEP. 17	25 MAY 27
DOUGLAS	VS DET	VS SEA	VS L.A.	@ CHA	@ DET	@ DET	VS L.A.	VS N.Y.	VS S.A.	VS N.Y.	VS L.A.
CANDACE	19C JUN. 11	3C JUN. 11	6C SEP. 19	3C JUL. 9	3C JUL. 15	4C JUN. 11	4C JUN. 11	2C JUN. 30	2C(2) JUL. 14	1C JUL. 14	8C JUN. 11
FUTRELL	@ SEA	@ SEA	VS IND	VS SAC	@ S.A.	@ SEA	@ SEA	VS WASH	@ MIN	@ MIN	@ SEA
ASJHA	35 C JUN. 25	7 JUN. 25	8C SEP. 19	6T JUL. 14	7C JUN. 30	10 JUN. 30	7C JUL. 24	2 (5) SEP. 10	6C JUN. 25	2 (2) JUL. 17	16 SEP. 19
JONES	VS DET	VS DET	VS IND	@ MIN	VS WASH	VS WASH	VS S.A.	@ N.Y.	VS DET	@ HOU.	VS IND
TAJ MCWILLIAM	S-42 JUN. 25	9 (2)	JUL. 15	5 (4) SEP. 15	7 JUN. 22	10 JUL. 14	14 (2)	4 (3) JUL. 15	4 (2) SEP. 12	5 (2) MAY 27	4 22 JUL. 15
FRANKLIN	VS	@ S.A.	@ CHA	@ IND	@ MIN	@ MIN	VS N.Y.	@ S.A.	VS SEA	VS L.A.	@ S.A.
WENDY	32 JUN. 14	8 JUN. 4	6 JUN. 27	5 MAY 25	9 (2) JUN. 4	11 JUL. 21	4 SEP. 17	3 JUN. 6	3 (2) JUL. 14	2 JUL. 15	21 JUN. 4
PALMER	@ L.A.	@ WASH	@ DET	VS HOU.	@ WASH	@ DET	VS N.Y.	VS DET	@ MIN	@ S.A.	AT WASH
NYKESHA	42 JUN. 14	12C SEP. 15	6 SEP. 19	3 JUL. 31	8 JUN. 25	10T JUN. 25	8C JUL. 30	6T(3) SEP. 12	6T SEP. 12	2T SEP. 12	28 SEP. 15
SALES	@ L.A.	@ CHA	VS IND	@ N.Y.	VS DET	VS DET	@ WASH	VS SEA	VS SEA	VS SEA	@ CHALIN
LINDSAY	39C JUN. 25	8C SEP. 10	10C JUN. 30	2C(6) JUL. 31	7C JUL. 24	7C(2) JUL. 30	13C JUN. 27	5C SEP. 19	6C(2) SEP. 1	0C SEP. 10	21C VS DET
WHALEN	VS DET	@ N.Y.	VS WASH	@ N.Y.	VS S.A.	@ WASH	@ DET	VS IND	@ CHA		@ N.Y
LE'COE	20C JUL. 22	6C JUL. 21	6C SEP. 19	4C JUL. 22	2C(5) SEP. 19	6C JUL. 22	2C JUL. 21	2C(2) SEP. 12	2C(3) SEP. 17	1C(2) SEP. 17	12C JUL. 21
WILLINGHAM	VS MIN	@ DET	VS IND	VS MIN	VS IND	VS MIN	@ DET	VS SEA	VS N.Y.	VS N.Y.	@ DET
SUN	225 (4) JUL. 6	32 SEP. 15	35 SEP. 19	17 JUL. 14	32 JUN. 25	43 JUN. 25	22 (2) JUN. 25	15 JUN. 14	23 JUL. 24	5 (6) SEP. 17	83 JUN. 12
HIGH GAMES	VS IND	@ CHA	VS IND	@ MIN	VS DET	VS DET	VS DET	@ L.A.	VS S.A.	VS N.Y.	@ SAC
SUN	200 (30) SEP. 19	20 JUL. 17	6 MAY 25	3 JUN. 14	11 SEP. 17	20 JUN. 9	10 JUN. 9	4 (3) SEP. 15	4 JUL. 21	0 (2) JUL. 6	52 JUL. 22
LOW GAMES	VS IND	@ HOU.	VS HOU.	@ L.A.	VS N.Y.	@ PHOE	@ PHOE	@ CHA	@ DET	VS IND	VS MIN
OPPONENTS	225 (4) JUL. 6	35 JUL. 9	23 (2) SEP. 15	19 JUN. 6	33 JUN. 14	43 JUL. 6	23 (2) JUN. 27	12 (2) JUL. 24	26 JUN. 14	8 JUL. 22	85 JUL. 9
HIGH GAMES	VS IND	VS SAC	@ CHA	VS DET	@ L.A.	VS IND	@ DET	VS S.A.	@ L.A.	VS MIN	VS SAC
OPPONENTS	200 (30) SEP. 19	17 SEP. 3	4 SEP. 17	1 MAY 22	11 SEP. 15	18 SEP. 15	9 SEP. 15	3 (2) JUL. 22	8 (4) SEP. 17	0 SEP. 10	43 SEP. 3
LOW GAMES	VS IND	VS N.Y.	VS N.Y.	VS PHOE	@ CHA	@ CHA	@ CHA	VS MIN	VS N.Y.	@ N.Y.	VS N.Y.

"C" indicates a new career-high, "T" a tied career-high. Numbers in parentheses indicate the number of games in which a player or team has reached a given total (if more than once).



2003 TEAM PHOTO

2003 REGULAR SEASON STATISTICS

				FI	ELD G	OALS		3	-POIN	T FG	FF	REE TH	IROWS	5	REBC	DUNDS	5						
PLAYER	G	GS	MIN	FG	FGA	PCT	FG	FGA	PCT	FT	FTA	РСТ	OFF	DEF	TOT	AST	PF	DQ	STL	то	BLK	PTS	AVG
SALES	34	34	1,106	194	468	.415	44	114	.386	116	144	.806	27	118	145	92	107	3	46	73	13	548	16.1
S. JOHNSO	N34	34	1,107	138	319	.433	19	73	.260	125	171	.731	39	95	134	196	77	0	44	107	3	420	12.4
DOUGLAS	28	7	843	120	274	.438	47	123	382	49	68	.721	33	73	106	56	38	0	31	28	11	336	12.0
MCWILLIAN	۸S-																						
FRANKLIN	34	34	983	133	301	.442	12	43	279	76	102	745	78	149	227	49	103	1	43	54	33	354	10.4
A. JOHNSC	DN34	5	584	69	195	.354	17	49	.347	18	24	.750	23	35	58	18	36	0	17	21	1	173	5.1
PALMER	32	1	433	58	147	.395	10	46	.217	23	28	.821	29	77	106	16	62	0	11	35	3	149	4.7
WYCKOFF	34	22	755	55	142	.387	20	70	.286	26	36	.722	48	98	146	35	109	1	33	39	9	156	4.6
HICKS	27	0	253	37	80	.463	0	0	—	24	25	.960	23	25	48	6	47	0	11	26	9	98	3.6
LOBO	25	13	297	25	88	.284	7	28	.250	2	9	.222	9	43	52	5	33	0	6	14	15	59	2.4
COLEMAN	20	0	141	11	20	.550	0	0	—	14	30	.467	8	14	22	1	18	0	8	13	2	36	1.8
BLACK	34	0	373	24	68	.353	1	3	.333	6	9	.667	16	35	51	46	33	0	20	18	2	55	1.6
SUN	34	6,875	864	2,102	.411	177	549	.322	479	646	.741	333	762	1,095	520	663	5	270	434	111	2,384	70.1	_
OPPONEN	TS34	6,875	864	2,104	.411	172	536	.321	509	673	.756	366	812	1,178	553	669	8	252	476	88	2,409	70.9	_

		SING	ile GA	ME H	IGHS						AVER	AGE PE	R GAM	E				(C=SE	T, T=TIE	D THIS S	EASON)
PLAYER	MIN	REB	AST		ST	то	В	PTS	MIN	REB	AST	STL	то	BLK	PTS	FG	FGA	FT	FTA	REB	AST
SALES	39	10	5	4	6	2	31	32.5	4.3	2.7	1.35	2.1	0.38	16.1	11C	21	13C	16C	10T	7	31C
S. JOHNSON	43	8	11	5	7	1	31	32.6	3.9	5.8	1.29	3.1	0.09	12.4	12	22	12	15T	11	12	35
DOUGLAS	45	9	5	4	3	3	28	30.1	3.8	2.0	1.11	1.0	0.39	12.0	11C	18C	7	8C	12	5T	28C
MCWILLIAMS-																					
FRANKLIN	4	12	4	4	4	5	28	28.9	6.7	1.4	1.26	1.6	0.97	10.4	11	23	10T	14C	15	6	28C
A. JOHNSON	31	6	2	4	3	1	15	17.2	1.7	0.5	0.50	0.6	0.03	5.1	10	19	7	8	10	4	25
PALMER	22	10	2	3	5	1	20	13.5	3.3	0.5	0.34	1.1	0.09	4.7	14	31	12	18	15	5	32
WYCKOFF	35	12	3	3	3	3	17	22.2	4.3	1.0	0.97	1.1	0.56	4.6	7C	10T	3T	4T	12C	5	17C
HICKS	21	8	2	1	3	2	12	9.4	1.8	0.2	0.41	1.0	0.33	3.6	7	13	8	11	8T	5	18
LOBO	31	6	3	2	2	2	12	11.9	2.1	0.2	0.24	0.6	0.60	2.4	1	20	8	11	13	5	27
COLEMAN	6	6	1	2	2	1	6	7.1	1.1	0.1	0.40	0.7	0.10	1.8	2C	3C	4C	7C	6C	1C	6C
BLACK	24	4	5	4	4	1	8	11.0	1.5	1.4	0.59	0.5	0.06	1.6	6	15	6	8	9	11	15
SUN	250	46	20	14	22	10	91	202.2	32.2	15.3	7.94	12.8	3.26	70.1	37	84C	35	47	46C	26	103
OPPONENTS	250	48	29	13	24	8	103	202.2	34.66	16.3	7.41	14.0	2.59	70.9	38	79	33	44	51	30	103C

CONNECTICUT SUN 2003 GAME-BY-GAME STATISTICS

DATE	OPPONENT	SCORE	W-L	HIGH SCORING	HIGH REBOUNDS	HIGH ASSISTS	OPPONENT SCORING
May 24	Los Angeles	L 82-73	0-1	S. Johnson/Sales 16	Sales 10 Douglas 16	S. Johnson 5 Palmer 10	Mabika 19
/lay 30	@Houston	W 91-83	1-1	S. Johnson 31	S. Johnson 8	S. Johnson/Douglas 3	Cooper 22
un 1	@San Antonio	W 83-64	2-1	Sales 22	McWilliams-Franklin 10	S. Johnson 8	Dydek/Randall 14
un 5	@Detroit	L 103-89	2-2	S. Johnson 24	S. Johnson/Wyckoff 4	S. Johnson 8 McWilliams-Franklin 4	Cash 23
un 7	Houston	W 65-58	3-2	S. Johnson 21	Sales 7	S. Johnson 8	Thompson 25
un 13	Washington	W 84-70	4-2	S. Johnson 24	Sales 10	S. Johnson 6	Miller 17
un 14	@Cleveland	L 84-56	4-3	A. Johnson 12	Wyckoff 6	S. Johnson/Sales 3	Jackson/Taylor 18
un 18	Cleveland	W 70-57	5-3	Sales 14	McWilliams-Franklin 10	S. Johnson 10	Thomas 18
un 20	@Indiana	L 84-74	5-4	Sales 26	McWilliams-Franklin 8	S. Johnson 10 Sales 8	Brown 22
ın 22	Detroit	L 82-73 (OT)	5-5	McWilliams-Franklin 28	Wyckoff 12	S. Johnson 8	Cash 22
un 24	@Washington	W 65-63	6-5	Douglas 18	McWilliams-Franklin 6 S. Johnson 18	S. Johnson 6	Miller 13
un 26	Indiana	L 94-90 (2OT)	6-6	Douglas 25	McWilliams-Franklin 8	McWilliams-Franklin 4	Brown 26 Sales/ S. Johnson 4
un 28	@Charlotte	L 69-55	6-7	S. Johnson 17	S. Johnson 7	S. Johnson 4	Stinson 15
ıl 1	@New York	L 90-64	6-8	Sales 26	McWilliams-Franklin 6	Black 5	Robinson 22
ıl 2	Cleveland	W 64-57	7-8	Douglas 23	Wyckoff 9	Sales/ S. Johnson 4	Melvin 17
ul 4	Sacramento	W 69-67	8-8	Sales 22	Douglas 9	S. Johnson 8 Wyckoff 9	Griffith 15
J 6	New York	W 62-58	9-8	McWilliams-Franklin 21	McWilliams-Franklin 9	S. Johnson 4	Phillips 18
al 8	@Detroit	L 66-50	9-9	Sales 15	Douglas 7	S. Johnson 4 Palmer 7	Cash 13
ul 10	@Minnesota	L 83-75	9-10	Wyckoff/ Palmer 17	McWilliams-Franklin 7	S. Johnson 11	Smith 34
ıl 17	Seattle	L 67-65	9-11	McWilliams-Franklin 19	McWilliams-Franklin 12	S. Johnson 6	Jackson 20
ıl 19	@Phoenix	W 75-67	10-11	Douglas 16	McWilliams-Franklin 11	S. Johnson 4	DeForge 18
ıl 20	@Los Angeles	W 76-73	11-11	Sales 17	McWilliams-Franklin 8	Douglas/Sales 4	Mabika 23
ıl 23	Minnesota	W 84-70	12-11	S. Johnson 20	McWilliams-Franklin 8	S. Johns on 5	Smith 20
ıl 26	Charlotte	W 74-70	13-11	Sales 23	McWilliams-Franklin 7	S. Johnson 8	Sutton-Brown 21
ug 1	Washington	L 48-45	13-12	S. Johnson 18	McWilliams-Franklin 8	S. Johnson 3	Jones 14
ug 3	Indiana	W 66-55	14-12	Sales 18	McWilliams-Franklin 7	S. Johnson 8	Catchings 14
ug 5	Detroit	L 78-61	14-13	Douglas 14	Douglas 6	S. Johnson/Douglas 4	Cash 20
ug 9	@Charlotte	L 69-68	14-14	Sales 29	McWilliams-Franklin 8	S. Johnson 6	Stinson 19
ug 12	New York	L 74-73	14-15	Sales 31	McWilliams-Franklin 7	S. Johnson 7	Robinson 21
ug 16	@New York	W 84-71	15-15	Sales 22	McWilliams-Franklin 6	S. Johnson 4 Palmer 6	Johnson 19 Black 4
ug 19	@Cleveland	L 69-52	15-16	S. Johnson 11	Wyckoff 8	Sales 4	Taylor 20
ug 19 ug 22	Charlotte	W 63-55	16-16	Douglas 21	Sales 7	S. Johnson/Douglas 5	Enis 17
ug 23	@Washington	W 74-67	17-16	Douglas 28	McWilliams-Franklin 8	S. Johnson 7 Sales 8	Holdsclaw 24
ug 25	@Indiana	W 72-62	18-16	McWilliams-Franklin 17	McWilliams-Franklin 5 Wyckoff 5	S. Johnson 8	Catchings/Williams 20

2003 SEASON HIGHS

PLAYER	MINUTES	FIELD GOALS	FREE THROWS		DEFENSIVE REBOUNDS	=	ASSISTS	STEALS	то	BLOCKED SHOTS	POINTS
DEBBIE	24 JUN. 18	3 (3) AUG. 22	2 (3) AUG. 9	2 (4) AUG. 22	4 JUN. 1	4 (2) JUN. 14	5 JUL. 1	4 JUN. 7	4 JUL. 19	1T(2) JUN. 14	8 JUN. 7
BLACK	VS CLEV	VS CHA	@ CHA	VS CHA	@ S.A.	@ CLEV	@ N.Y.	VS HOU	@ PHOE	@ CLEV	VS HOU
COURTNEY	16C JUN. 5	2C(3) JUN. 20	4C JUN. 14	3C JUN. 28	3C JUN. 28	6C JUN. 28	1C JUN. 26	2C JUN. 5	2C(2) AUG. 5	1C(2) JUL. 8	6C(2) JUN. 14
COLEMAN	@ DET	@ IND	@ CLEV	@ CHA	@ CHA	@ CHA	VS IND	@ DET	VS DET	@ DET	@ CLEV
KATIE	45C JUN. 26	11C AUG. 23	5 (3) AUG. 25	4 (2) JUL. 4	7 AUG. 1	9 JUL. 4	5T(2) AUG. 22	4 (2) AUG. 5	3 (4) AUG. 23	3C(2) JUL. 23	28C AUG. 23
DOUGLAS	VS IND	@ WASH	@ IND	VS SAC	VS WASH	VS SAC	VS CHA	VS DET	@ WASH	VS MIN	@ WASH
JESSIE	21 JUN. 7	5 AUG. 16	4 (3) JUL. 26	6C JUL. 17	3 (3) AUG. 16	8T JUL. 17	2 JUN. 14	1 (11) AUG. 25	3 JUL. 2	2 (2) AUG. 25	12 (2) AUG. 16
HICKS	VS HOU	@ N.Y.	VS CHA	VS SEA.	@ N.Y.	VS SEA.	@ CLEV	@ IND	VS CLEV	@ IND	@ N.Y.
ADRIENNE	31 JUN. 5	6 JUN. 5	4 JUL. 19	4T JUL. 8	6 JUL. 6	6 (2) JUL. 8	2 (3) AUG. 22	4C JUN. 5	3 JUN. 14	1 JUN. 24	15 JUL. 19
JOHNSON	@ DET	@ DET	@ PHOE	@ DET	VS N.Y.	@ DET	VS CHA	@ DET	@ CLEV	@ WASH	@ PHOE
SHANNON	43 JUN. 26	9 MAY 30	11 (2) JUL. 23	3 (3) JUL. 10	8T JUN. 1	8 (2) JUN. 1	11 JUL. 10	5 JUN. 22	7 (2) AUG. 25	1 (3) AUG. 19	31 MAY 30
JOHNSON	VS IND	@ HOU	VS MIN	@ MIN	@ S.A.	@ S.A.	@ MIN	VS DET	@ IND	@ CLEV	@ HOU
REBECCA	31 JUN. 22	4 (2) JUN. 22	1 (2) JUL. 6	1 (9) JUL. 6	5 (3) JUL. 6	6 (3) JUL. 6	3 JUN. 13	2 JUN. 28	2 (2) JUL. 1	2 (3) JUL. 6	12 JUN. 1
LOBO	VS DET	VS DET	VS N.Y.	VS N.Y.	VS N.Y	VS N.Y.	VS WASH	@ CHA	@ N.Y.	VS N.Y.	@ S.A.
TAJ MCWILLIAMS	S-44 JUN. 26	9 JUL. 6	10T JUN. 22	5 JUN. 18	8 (2) JUL. 19	12 JUL. 17	4 JUN. 26	4 (2) AUG. 19	4 (3) JUL. 17	5T(2) AUG. 3	28C JUN. 22
FRANKLIN	VS IND	VS N.Y.	VS DET	VS CLEV	@ PHOE	VS SEA.	VS IND	@ CLEV	VS SEA.	VS IND	VS DET
WENDY	22 JUN. 20	6 (2) AUG. 16	7 AUG. 16	4 JUL. 8	7 (2) JUN. 22	10 (2) JUN. 22	2 (4) AUG. 25	3 JUN. 18	5 JUN. 20	1 (3) AUG. 22	20 AUG. 16
PALMER	@ IND	@ N.Y.	@ N.Y.	@ DET	VS DET	VS DET	@ IND	VS CLEV	@ IND	VS CHA	@ N.Y.
NYKESHA	39 (2) AUG. 12	11C AUG. 12	13C AUG. 9	3 (3) JUN. 14	10T JUN. 13	10T(2) JUN. 13	5 JUN. 22	4 (2) AUG. 16	6T JUN. 7	2T(4) AUG. 25	31C AUG. 12
SALES	VS N.Y.	VS N.Y.	@ CHA	@ CLEV	VS WASH	VS WASH	VS DET	@ N.Y.	VS HOU	@ IND	VS N.Y.
BROOKE	35 JUL. 4	7C JUL. 10	3T(2) JUL. 4	4 JUN. 22	8C(2) JUL. 2	12C JUN. 22	3 (5) JUL. 19	3T(2) JUN. 28	3 (3) JUL. 23	3T JUL. 4	17C JUL. 10
WYCKOFF	VS SAC	@ MIN	VS SAC	VS DET	VS CLEV	VS DET	@ PHOE	@ CHA	VS MIN	VS SAC	@ MIN
SUN	250 JUN. 26	34 JUN. 5	26 AUG. 16	17 JUL. 8	32 MAY 24	46 MAY 24	20 (2) JUN. 20	14 JUN. 7	22 JUL. 19	10 AUG. 25	91 MAY 30
HIGH GAMES	VS IND	@ DET	@ N.Y.	@ DET	VS L.A.	VS L.A.	@ IND	VS HOU	@ PHOE	@ IND	@ HOU
SUN	200 (32) AUG. 2	2515 AUG. 1	6 (2) AUG. 5	3 AUG. 25	13 JUL. 1	19 JUL. 1	7 JUL. 8	3 (3) JUL. 26	5 JUN. 1	0 (3) AUG. 12	45 AUG. 1
LOW GAMES	@ IND	VS WASH	VS DET	@ IND	@ N.Y.	@ N.Y.	@ DET	VS CHA	@ S.A.	VS N.Y.	VS WASH
OPPONENTS	250 JUN. 26	36 JUL. 1	30 JUN. 5	19 JUL. 23	39 JUN. 1	48 JUN. 22	29 JUL. 1	13 (2) JUL. 8	24 JUN. 7	8 (2) JUL. 8	103 JUN. 5
HIGH GAMES	VS IND	@ N.Y.	@ DET	VS MIN	@ S.A.	VS DET	@ N.Y.	@ DET	VS HOU	@ DET	@ DET
OPPONENTS	200 (32) AUG. 2	2519 (2) AUG. 25	2 JUN. 24	5 AUG. 12	11 JUL. 19	23 (2) AUG. 16	9 AUG. 3	0 JUN. 1	8 (4) AUG. 23	0 (3) AUG. 23	48 AUG. 1
LOW GAMES	@ IND	@ IND	@ WASH	VS N.Y.	@ PHOE	@ N.Y.	VS IND	@ S.A.	@ WASH	@ WASH	VS WASH

"C" indicates a new career-high, "T" a tied career-high. Numbers in parentheses indicate the number of games in which a player or team has reached a given total (if more than once).



2002 TEAM PHOTO

2002 REGULAR SEASON STATISTICS

PLAYER	G	GS	MIN	FGM-A	3PM-A	FTM-A	OFF	DEF	тот	AST	STL	BLK	то	PF	PTS
S. JOHNSON	31	31	1,110	157-389	21-77	164-214	49	80	129	163	51	7	98	78	499
SALES	32	32	1,042	155-376	37-115	84-106	36	84	120	60	60	7	71	97	431
PALMER	16	16	501	65-148	23-60	27-39	20	73	93	21	22	6	23	46	180
DOUGLAS	32	30	830	92-205	29-79	58-67	41	94	135	53	49	13	42	66	271
HICKS	31	6	471	73-153	0-0	44-63	60	42	102	23	19	25	51	77	190
JOHNSON	32	2	602	68-181	18-61	12-17	14	32	46	22	15	2	26	40	166
MACHANGUANA	29	25	428	61-114	0-0	16-25	26	38	64	17	12	4	33	61	138
MCWILLIAMS	13	12	383	41-82	1-3	27-31	21	42	63	13	19	14	22	40	110
DOSSANTOS	26	0	260	26-53	0-1	36-46	15	20	35	10	4	13	20	48	88
POWELL	15	2	308	35-98	2-11	16-26	7	25	32	30	20	4	30	31	88
WYCKOFF	32	5	514	31-95	14-50	5-7	28	62	90	32	19	18	30	71	81
MCCAIN	16	0	51	2-10	0-4	3-4	1	2	3	2	3	0	3	9	7
MCGHEE	2	0	4	2-4	0-0	1-1	1	0	1	0	0	0	0	0	5
CUNNINGHAM	6	0	21	0-5	0-0	0-0	1	1	2	0	2	0	1	5	0
MIRACLE	32	0	6,525	808-1,914	145-461	493-646	320	595	915	446	295	113	456	669	2,254
OPPONENTS	32	0	6,525	804-1862	156-422	491-668	362	684	1046	519	251	108	541	637	2,255

		SING	LE GA	ME H	IGHS						AVER	AGE PE	R GAM	E				(C=SE	T, T=TIE	D THIS S	EASON)
PLAYER	MIN	REB	AST		ST	то	В	PTS	MIN	REB	AST	STL	то	BLK	PTS	FG	FGA	FT	FTA	REB	AST
S. JOHNSON	51	9	12	4	8	1	35	35.8	4.2	5.3	1.65	3.2	0.23	16.1	12	22C	12C	15C	11	12T	35C
SALES	46	8	5	4	5	1	29	32.6	3.8	1.9	1.88	2.2	0.22	13.5	10C	17C	10C	11C	8C	5C	29C
PALMER (TOT)	37	15	4	4	4	2	20	30.2	5.9	1.3	1.09	1.8	0.25	11.4	14	31	12	18	15C	5	32
PALMER (ORL)	37	9	4	3	4	2	17	31.3	5.8	1.3	1.38	1.4	0.38	11.3	_	_	_	_	_	_	_
DOUGLAS	40	12	4	5	4	2	19	25.9	4.2	1.7	1.53	1.3	0.41	8.5	8C	15C	7	7T	12C	5	19C
MCWILLIAMS	34	9	5	3	4	3	17	29.5	4.8	1.0	1.46	1.7	1.08	8.5	11	23	10	12	15	6	24
HICKS	28	7	3	2	4	4	18	15.2	3.3	0.7	0.61	1.6	0.81	6.1	7C	13	8C	11C	8	5	18C
A. JOHNSON	28	4	3	3	4	1	12	18.8	1.4	0.7	0.47	0.8	0.06	5.2	10	19	7	8	10	4	25
MACHANGUANA	26	7	3	2	4	1	14	14.8	2.2	0.6	0.41	1.1	0.14	4.8	7C	12C	5	6	12	4	14T
DOS SANTOS	23	5	2	2	3	3	18	10.0	1.3	0.4	0.15	0.8	0.50	3.4	8	14	10C	12C	11	5	18C
WYCKOFF	41	8	5	2	3	2	13	16.1	2.8	1.0	0.59	0.9	0.56	2.5	5C	10	3	4	9	5C	13C
MCGHEE	3	1	0	0	0	0	3	2.0	0.5	0.0	0.00	0.0	0.00	2.5	4	7	5	6	11	3	9
MCCAIN	11	2	1	1	1	0	3	3.2	0.2	0.1	0.19	0.2	0.00	0.4	5	10	5	6	4	5	13
CUNNINGHAM	5	1	0	1	1	0	0	3.5	0.3	0.0	0.33	0.2	0.00	0.0	0	3C	0	0	1C	0C	0C
MIRACLE	275	36	20	13	22	7	103	203.9	28.6	13.9	9.22	14.3	3.53	70.4	35C	76C	28C	35C	36C	20C	103C
OPPONENTS	275	45	30	14	26	8	99	203.9	32.7	16.2	7.84	16.9	3.38	70.5	38	79	33T	44C	51	30C	99C


CONNECTICUT SUN 2002 GAME-BY-GAME STATISTICS

DATE	OPPONENT	SCORE	W-L	HIGH SCORING	HIGH REBOUNDS	HIGH ASSISTS	OPPONENT SCORING
May 30	Detroit	W 80-66	1-0	S. Johnson 22 Sales 22	McWilliams 6	S. Johnson 5	Cash 16
Jun 1	@Washington	L 93-82	1-1	S. Johnson 22	McWilliams 7	S. Johnson/A. Johnson 3	Dales-Schuman 23 Powell 3
Jun 4	@Miami	W 71-69	2-1	Sales 16	Douglas 10	S. Johnson 7	Johns Kimbrough 16
Jun 8	Cleveland	W 103-99 (3OT)	3-1	S. Johnson 35	S. Johnson 6	Sales 5	Taylor 27
Jun 11	Indiana	L 75-69	3-2	Sales 16	Douglas/ Hicks 5	Wyckoff 5	Catchings/McCray 20
Jun 15	Miami	L 69-65	3-3	S. Johnson 16	Hicks 7	Powell 4	Sam 17
Jun 18	@New York	W 71-62	4-3	S. Johnson 25	S. Johnson 8	S. Johnson 4	Robinson 19
Jun 19	@Cleveland	W 66-62	5-3	Sales 18	McWilliams 9	S. Johnson 8	Jones 14
Jun 21	@Detroit	W 80-59	6-3	Sales 24	Sales 7	Sales 5	Cash 20
Jun 23	New York	W 77-65	7-3	Sales 29	S. Johnson 9	McWilliams 5	Phillips 16
Jun 26	@Portland	L 64-57	7-4	S. Johnson 18	Machanguana 7	Sales 5	Figgs 16
Jun 27	@Seattle	L 73-71	7-5	Sales 15	McWilliams 7	S. Johnson 8	Marciniak 18
Jun 29	@Minnesota	L 67-59	7-6	Douglas 16	McWilliams 6	S. Johnson 5	Smith 25
Jul 3	Indiana	W 79-71 (OT)	8-6	S. Johnson 15	Wyckoff 7	S. Johnson 5	Catchings 24
					5	Machanguana 7	5
Jul 6	Phoenix	W 72-70	9-6	Douglas 19	Douglas 9	S. Johnson 10	Grubin 23
Jul 8	Washington	L 63-51	9-7	Sales 12	Douglas 6	S. Johnson 5	C. Miller 17
Jul 12	Charlotte	L 72-67	9-8	S. Johnson 23	Sales/Palmer 5	S. Johnson 3 S. Johnson 5	Feaster 19
Jul 13	@Miami	L 70-56	9-9	S. Johnson 15	Machanguana 5	S. Johnson 3	Lennox 24
Jul 17	@Charlotte	L 89-62	9-10	Palmer 15	Douglas 8	S. Johnson 6 S. Johnson 8	Sutton-Brown 22
Jul 19	Utah	W 84-73	10-10	S. Johnson 21	Palmer 6	S. Johnson 12	Dydek 18
Jul 17	@Sacramento	L 62-60	10-10	S. Johnson 21	S. Johnson 7	S. Johnson/Sales 4	T. Smith 16
Jul 22	@Los Angeles	L 92-84	10-12	S. Johnson 22 Sales 22	S. Johnson 7	S. Johnson 6	Leslie 24
Jul 25	Seattle	L 79-76	0-13	S. Johnson 17	Palmer 7	S. Johnson 7	Jackson 27
Jul 28	@Cleveland	W 76-70 (OT)	11-13	Douglas 16	Palmer 8	S. Johnson 7	Melvin/Wauters 16
Jul 30	@Washington	W 70-55	12-13	Sales 25	Palmer 8	S. Johnson 6	Holdsclaw 18
Aug 1	Charlotte	W 65-63	13-13	S. Johnson 16	S. Johnson 8	S. Johnson 6	Feaster 14
Aug 3	@Houston	L 69-62	13-14	Douglas 18	Wyckoff 8	S. Johnson 4	Swoopes 25
Aug 4	Portland	W 63-61	14-14	S. Johnson 18	Douglas 7	S. Johnson/Palmer 2	Burras 16
Aug 7	@Indiana	L 70-63	14-15	Douglas/Sales 15	Douglas 12 Palmer 15	S. Johnson/Douglas 3	Catchings 32
Aug 8	Sacramento	L 82-72	14-16	Palmer 17	Palmer 8	S. Johnson 10	Holland-Corn 20
Aug 11	Detroit	W 71-58	15-16	Sales 19	Palmer 9	Palmer/Douglas/	Powell 15 S. Johnson 4
Aug 13	New York	W 70-63	16-16	S. Johnson 14	Sales 8	S. Johnson 7	Phillips/Whitmore 2

2002 SEASON HIGHS

PLAYER	MINUTES	FIELD GOALS	FREE THROWS		DEFENSIVE REBOUNDS	TOTAL REBOUNDS	ASSISTS	STEALS	то	BLOCKED SHOTS	POINTS
DAVALYN CUNNINGHAM	5C (2) JUL. 17 @ CHA	0C	0C	1C JUL. 17 @ CHA	1C JUL. 6 @ PHOE	1C (2) JUL. 17 @ CHA	0C	1C (2) @ WASH	1C JUL. 30 @ WASH	0C	0C JUL. 30
CINTIA	23 JUL. 8	4 (2) JUL. 19	10C JUL. 6	3T (2) AUG. 4	2 (6) AUG. 11	5 AUG. 4	2 (2) JUL. 28	2 JUN. 15	3 MAY 30	3 JUN. 4	18C JUL. 6
DOS SANTOS	VS WASH	VS UTAH	VS PHO	VS PORT	VS DET	VS PORT	@ CLEV	VS MIA	VS DET	@ MIA	VS PHO
KATIE	40C AUG. 7	8C JUL. 6	5 AUG. 7	6C AUG. 7	8C JUL. 6	12C AUG. 7	4 (5) AUG. 11	5T JUL. 28	4 (2) JUL. 25	2T (2) JUL. 19	19C JUL. 6
DOUGLAS	@ IND	VS PHO	@ IND	@ IND	VS PHO	@ IND	VS DET	@ CLEV	VS SEA	VS UTAH	VS PHO
JESSIE	28 JUN. 8	7C JUN. 8	8C JUL. 21	4C (4) AUG. 3	4 (2) AUG. 11	7 JUN. 15	3	2 (5) AUG. 7	4 (2) AUG. 8	4C AUG. 1	18C JUN. 8
HICKS	VS CLEV	VS CLEV	@ SAC	@ HOU	VS DET	VS MIA	VS IND	@ IND	VS SAC	VS CHA	VS CLEV
ADRIENNE	28	4 (8)	4 JUN. 23	3 JUL. 8	4 JUN. 8	4 (5) JUL. 25	3 (2) JUL. 21	3T AUG. 7	4 JUL. 13	1 (2) JUL. 28	12 JUL. 3
JOHNSON	@ MIA	@ WASH	VS N.Y.	VS WASH	VS CLEV	VS SEA	@ SAC	@ IND	@ MIA	@ CLEV	VS IND
SHANNON	51C JUN. 8	11 JUN. 8	12C4 (2) JUN. 2	23	6 (3) AUG. 1	9 JUL. 22	12T JUN. 23	4 (4) JUL. 19	8T AUG. 3	1 (7) AUG. 13	35C AUG. 13
JOHNSON	VS CLEV	VS CLEV	VS N.Y.	VS CHA	@ L.A.	VS N.Y.	VS UTAH	@ HOU	VS N.Y.	VS N.Y.	VS CLEV
CLARISSE	26 JUL. 19	7C JUL. 19	3 JUN. 29	4 JUN. 27	5 JUL. 3	7 (2) JUL. 3	3 JUN. 27	2 (3) JUL. 25	4C (2) JUL. 13	1 (4) AUG. 1	14T JUL. 19
MACHANGUANA	A VS UTAH	VS UTAH	@ MIN	@ SEA	VS IND	VS IND	@ SEA	VS SEA	@ MIA	VS CHA	VS UTAH
TIFFANY	11 JUL. 8	1 (2) JUN. 21	3 JUL. 17	1T JUL. 8	1 (2) JUL. 13	2 JUL. 8	1 (2) AUG. 4	1T (3) JUL. 13	1 (3) AUG. 8	0	3 JUL. 17
MCCAIN	VS WASH	@ DET	@ CHA	VS WASH	@ MIA	VS WASH	VS PORT	@ MIA	VS SAC		@ CHA
CARLA MCGHEE	3 AUG. 13 VS N.Y.	1 (2) AUG. 13 VS N.Y.	1 AUG. 11 VS DET	1 VS N.Y.	0 AUG. 13 VS N.Y.	1 AUG. 13	0	0	0	0 VS DET	3 AUG. 11
TAJ	3 JUN. 23	4 JUN. 23	7 JUN. 21	4 JUN. 18	4 JUN. 27	6 (2) JUN. 23	9 JUN. 19	5 JUN. 23	3 JUN. 18	3 (2) JUN. 15	17 JUN. 26
MCWILLIAMS	VS N.Y	@ DET	@ N.Y.	@ SEA	VS N.Y.	@ CLEV	VS N.Y.	@ N.Y.	VS MIA	@ PORT	@ DET
WENDY	37	7 JUL. 25	5 (3) AUG. 11	3 (2) AUG. 7	8	9 (2) AUG. 11	4 AUG. 11	3 (2) JUN. 21	4 (3) JUL. 25	2 JUL. 17	17 (2) AUG. 8
PALMER (ORL)	@ SAC	VS SEA	VS DET	@ IND	VS DET	VS DET	VS DET	@ SAC	VS SEA	@ CHA	VS SAC
ELAINE	36 JUN. 11	5 (3) JUN. 19	4 JUN. 26	3 JUN. 1	4 JUN. 4	5 JUN. 26	4 JUN. 15	5 JUN. 19	8 JUN. 4	2 MAY 30	13 JUN. 4
POWELL (ORL)	VS IND	@ CLE	@ POR	@ WAS	@ MIA	@ POR	VS MIA	@ CLE	@ MIA	VS DET	@ MIA
NYKESHA	46 C JUN. 8	10C JUL. 30	10C MAY 30	3C (2) AUG. 13	8 6C (2) JUL. 30	8C AUG. 13	5C (3) JUN. 26	4C (2) JUL. 30	5C JUL. 6	1C (7) AUG. 11	29C 23-JUN
SALES	VS CLEV	@ WASH	VS DET	VS N.Y.	@ WASH	VS N.Y.	@ PORT	@ WASH	VS PHO	VS DET	VS N.Y.
BROOKE	41C JUL. 3	5C JUL. 3	2 (2) JUN. 15	3 AUG. 3	6T JUL. 3	8 AUG. 3	5C JUN. 11	2 (4) JUL. 30	3 (2) JUL. 8	2 (4) AUG. 11	13C
WYCKOFF	VS IND	VS IND	VS MIA	@ HOU	VS IND	@ HOU	VS IND	@ WASH	VS WASH	VS DET	VS IND
MIRACLE	275 JUN. 8	35 JUN. 8	28 (2 JUN. 23	17 JUN. 27	24 JUL. 3	36	20 JUL. 19	13 (4) JUL. 8	22 (2) JUN. 8	7 (2) AUG. 1	103 JUN. 8
HIGH GAMES	VS CLEV	VS CLEV	VS N.Y.	@ SEA	VS IND	@ IND	VS UTAH	VS WASH	VS CLEV	VS CHA	VS CLEV
MIRACLE	AUG. 13	200 (29) JUL. 8	19 AUG. 11	6 JUL. 22	3 JUL. 19	13 JUL. 19	18 JUL. 12	8 JUL. 3	5 (3) AUG. 3	60 (2) AUG. 3	51 JUL. 8
LOW GAMES	VS N.Y.	VS WASH	VS DET	@ L.A.	VS UTAH	VS UTAH	VS CHA	VS IND	@ HOU	@ HOU	VS WASH
OPPONENT	275 JUN. 8	36 JUL. 22	33 JUL. 12	20 JUL. 30	31 JUL. 21	45 JUL. 21	30 JUL. 17	14 (2) JUN. 11	26 MAY 30	8 JUL. 17	99 JUN. 8
HIGH GAMES	VS CLEV	@ L.A.	VS CHA	@ WASH	@ SAC	@ SAC	@ CHA	VS IND	VS DET	@ CHA	VS CLEV
OPPONENT	200 (29) AUG. 1	1316 (2	4 (2) AUG. 1	4 (2) C AUG. 7	13 JUL. 13	21 JUN. 27	6 JUN. 21	1 (2) AUG. 3	10 JUL. 17	0 (2) JUL. 13	55
LOW GAMES	VS N.Y.	@ L.A.	VS CHA	@ IND	@ MIA	@ SEA	@ DET	@ HOU	@ CHA	@ MIA	@ WASH

"C" indicates a new career-high, "T" a tied career-high. Numbers in parentheses indicate the number of games in which a player or team has reached a given total (if more than once).



2001 TEAM PHOTO

2001 REGULAR SEASON STATISTICS

PLAYER	G	GS	MIN	FGM-A	3PM-A	FTM-A	OFF	DEF	тот	AST	STL	BLK	то	PF	PTS
SALES	32	31	1,039	166-379	43-137	58-74	57	115	172	58	70	6	72	109	433
MCWILLIAMS	32	32	1,059	157-331	2-10	87-117	114	129	243	69	52	50	80	74	403
POWELL	32	32	1,055	119-296	39-10 2	80-106	32	66	98	98	49	7	79	64	357
S. JOHNSON	26	22	785	90-245	38-104	84-111	15	62	77	68	34	6	54	66	302
HICKS	32	5	456	63-162	0-0	43-66	38	54	92	22	23	17	53	85	169
DOUGLAS	22	0	439	51-141	18-57	34-47	16	35	51	39	37	7	44	34	154
WYCKOFF	32	27	648	41-125	6-37	20-28	48	74	122	37	26	15	50	91	108
MCCAIN	32	9	442	35-109	21-67	6-9	7	31	38	36	10	8	34	52	97
ALHALEEM	26	1	252	19-58	4-11	7-14	15	23	38	14	11	0	28	20	49
J. JOHNSON	17	1	139	14-25	3-7	4-5	10	13	23	9	4	3	17	21	35
DOS SANTOS	11	0	65	7-19	0-0	5-6	1	5	6	2	3	5	7	18	19
MCGHEE	17	0	71	6-24	0-0	2-4	3	7	10	0	1	1	6	9	14
MIRACLE	32	_	6,450	768-1,914	174-532	430-587	356	614	970	452	320	125	532	643	2,140
OPPONENTS	32	_	6,450	806-1,831	157-438	436-605	316	659	975	534	298	114	546	600	2,205

		SING	ile ga	ME H	IGHS						AVER	AGE PE	R GAM	E				(C=SE	ET, T=TIE	D THIS S	EASON)
PLAYER	MIN	REB	AST		ST	то	В	PTS	MIN	REB	AST	STL	то	BLK	PTS	FG	FGA	FT	FTA	REB	AST
SALES	39	10	5	5	6	1	21	32.5	5.4	1.8	2.2	2.3	0.2	13.5	10	21	9	10	10T	7	29
MCWILLIAMS	43	13	5	5	6	5	23	33.1	7.6	2.2	1.63	2.5	1.56	t12.6	11	23	10	12	15	6	24
S. JOHNSON	41	9	6	5	5	2	25	30.2	3.0	2.6	1.31	2.1	0.23	11.6	12	19	10	13T	11	12	31
POWELL	38	9	8	3	5	1	20	33.0	3.1	3.1	1.53	2.5	0.22	11.2	8C	13C	6C	7T	9C	8C	20C
DOUGLAS	32	5	5	5	5	2	18	20.0	2.3	1.8	1.68	2.0	0.32	7.0	5C	11C	7C	7C	5C	5C	18C
HICKS	35	8	5	4	6	2	16	14.3	2.9	0.7	0.72	1.7	0.53	5.3	6C	13C	5C	6C	8C	5C	16C
WYCKOFF	34	9	4	3	5	3	8	20.3	3.8	1.2	0.81	1.6	0.47	3.4	4C	10C	3C	4C	9C	4C	8C
MCCAIN	25	4	5	1	3	2	13	13.8	1.2	1.1	0.31	1.1	0.25	3.0	5C	10C	5	6	4C	5C	13C
J. JOHNSON	22	6	2	2	5	2	11	8.2	1.4	0.5	0.24	1.0	0.18	2.1	4C	6C	2C	2C	6C	2C	11C
DOS SANTOS	17	2	1	2	2	3	8	6.5	0.6	0.2	0.3	0.7	0.5	1.9	8	14	5	6	11	5	17
ALHALEEM	24	6	3	2	5	0	10	9.7	1.5	0.5	0.42	1.1	0.0	1.9	4C	7C	2C	4C	6C	3C	10C
MCGHEE	11	3	0	1	2	1	6	4.2	0.6	0.0	0.06	0.4	0.06	0.8	4	7T	5	6	11	3	9
MIRACLE	225	39	22	17	23	8	92	201.6	30.3	14.1	10.0	16.6	3.91	66.9	37T	82C	35	47	41	26	93
OPPONENTS	225	51	22	14	25	10	86	201.6	30.5	16.7	9.31	17.1	3.56	68.9	38	79	33C	40C	51C	28	92

CONNECTICUT SUN 2001 GAME-BY-GAME STATISTICS

DATE	OPPONENT	SCORE	W-L	HIGH SCORING	HIGH REBOUNDS	HIGH ASSISTS	OPPONENT SCORING
June 1	Los Angeles	L 68-62	0-1	Sales 20	McWilliams 6	Sales/Douglas 3 Sales 6	Dixon 21
June 5	@Detroit	W 92-71	1-1	Sales 19	McWilliams 12	Sales 5	Nolan 12
June 7	@Utah	L 82-79	1-2	McWilliams 19	Hicks 6	Powell 6 McWilliams 6	Hlede 20
June 9	Charlotte	L 86-79	1-3	McWilliams 23	Powell 9	Powell 8	Stinson 25
June 12	@Seattle	L 70-63	1-4	McWilliams 14	McWilliams 7	Sales/Douglas 3 McWilliams 3	Randall 28
June 14	@Los Angeles	L 84-68	1-5	Powell 16	McWilliams 12	McWilliams 3 Douglas 3	Dixon 18
June 16	@Phoenix	L 72-68	1-6	Sales 14	McWilliams 10	McCain 5	Harrison 15
June 18	@Indiana	W 72-65	2-6	Sales 20	McWilliams 9	McWilliams 4 Powell 4	McCarty 20
June 23	Washington	W 67-59	3-6	Sales 21	Sales 8	S. Johnson/Wyckoff 4	Holdsclaw 18
June 25	New York	W 67-54	4-6	Sales 18	McWilliams 9	Hicks 5 Sales 9	Johnson 23
June 27	Cleveland	L 65-41	4-7	Wyckoff 8	S. Johnson 5 Wyckoff/ Sales 5	McWilliams 2 Sales 2	Melvin 12
June 30	@New York	L 72-60	4-8	McWilliams 14	McWilliams 9 Sales 14	Powell/Sales 3	Phillips 16
July 1	@Washington	L 76-64	4-9	S. Johnson 14	McWilliams 8 Sales 14	McCain 3	Bullett 24
July 6	Sacramento	L 75-68	4-10	Sales 16	McWilliams 8	McWilliams 4 Powell 8	Hardmon 13
July 8	Detroit	W 73-67	5-10	S. Johnson 19	McWilliams 10 McWilliams 19	Powell 3	Brown 15
July 10	Miami	L 65-63 OT	5-11	S. Johnson 15	McWilliams 7 Sales 15	McWilliams 3 Wyckoff 7	Sam 26 Powell 3
July 12	@Charlotte	W 72-69	6-11	S. Johnson 18	McWilliams 10 Sales 18	McWilliams 3 Sales 10	Feaster/Smith 13 Alhaleem 3
July 13	@Indiana	L 74-60	6-12	S. Johnson 21	McWilliams 7	S. Johnson 3	Streimkyte 16
July 18	Houston	W 57-52	7-12	McWilliams 16	McWilliams 13	S. Johnson 6	Arcain 17
July 20	@Charlotte	L 72-65	7-13	McWilliams 19	Sales 7	S. Johnson 5	Feaster 19
July 21	Minnesota	W 71-49	8-13	Sales 15	Sales 10	Powell 5	Abrosimova 27
July 24	Washington	W 71-63	9-13	Sales 20	McWilliams 13	S. Johnson 5	Bullett 14
July 27	@Miami	L 71-63 OT	9-14	S. Johnson 14	Sales 8	Powell 5	Brondello 23
July 29	@Detroit	L 64-62	9-15	Hicks 15	McWilliams 12 McWilliams 15	Powell 5	Brown 13
July 30	@Cleveland	L 65-47	9-16	Sales 15	Wyckoff 9	Powell 3	Darling 16
August 1	Portland	W 65-63	10-16	Sales 21	S. Johnson 9	S. Johnson 5	Stiles 13
August 3	@Houston	L 72-60	10-17	McWilliams 17	McWilliams 8	Powell 3	Arcain 18
August 5	Phoenix	W 78-69	11-17	S. Johnson 25	McWilliams 8	Powell/S. Johnson 6	Fallon 17
August 7	Cleveland	W 74-67	12-17	Douglas 16	S. Johnson 6 Powell 16	S. Johnson 6	Jones 20
August 10	@New York	L 77-67	12-18	Sales 21	Sales 9	Douglas 5	V. Johnson 17
August 11	Miami	L 75-64	12-19	S. Johnson 16	Powell 7	Sales 5	Baranova 19
August 14	Indiana	W 78-t72	13-19	Douglas 18	Hicks 8	Powell 4	R. Williams 18

2001 SEASON HIGHS

PLAYER	MINUTES	FIELD GOALS	FREE THROWS		DEFENSIVE REBOUNDS		ASSISTS	STEALS	то	BLOCKED SHOTS	POINTS
TAWONA	24C JUL. 10	4C (2) JUL. 21	2C JUL. 27	4C JUL. 13	4C (2) AUG. 14	6C JUL. 13	3C JUL. 12	2C (2) JUL. 10	5C JUL. 27	0C	10C JUL. 10
ALHALEEM	VS MIA	VS MIN	@ MIA	@ IND	VS IND	@ IND	@ CHA	VS MIA	@ MIA		VS MIA
CINTIA	17 AUG. 7	3 AUG. 7	2 (2) AUG. 7	1 JUN. 7	2 (2) AUG. 7	2 (2) AUG. 7	1 (2) AUG. 7	2 JUN. 12	2 JUN. 5	3 JUN. 7	8 AUG. 7
DOS SANTOS	VS CLE	VS CLE	VS CLE	@ UTAH	VS CLE	VS CLE	VS CLE	@ SEA	@ DET	@ UTAH	VS CLE
KATIE	32C AUG. 10	5C AUG. 14	7C AUG. 7	2C (6) AUG. 14	3C (4) AUG. 14	5C (2) AUG. 14	5C AUG. 10	5C AUG. 14	5C AUG. 10	2C JUN. 5	18C AUG. 14
DOUGLAS	@ N.Y.	VS IND	VS CLE	VS IND	VS IND	VS IND	@ N.Y.	VS IND	@ N.Y.	@ DET	VS IND
JESSIE	35C JUL. 27	6C (2) JUL. 29	5C (2) JUL. 21	3C (5) JUL. 29	6C AUG. 14	8C AUG. 14	5C JUN. 25	4C JUN. 16	6C JUN. 9	2T (4) JUL. 27	16C JUN. 7
HICKS	@ MIA	@ DET	VS MIN	@ DET	VS IND	VS IND	VS N.Y.	@ PHOE	VS CHA	@ MIA	@UTAH
JACLYN	22C JUN. 9	4C JUN. 9	2C JUN. 14	5C JUN. 5	3C JUN. 16	6C JUN. 5	2C (2) JUN. 14	2C JUN. 9	5C JUN. 16	2C JUN. 9	11C JUN. 9
JOHNSON	VS CHA	VS CHA	@ L.A.	@ DET	@ PHOE	@ DET	@ L.A.	VS CHA	@ PHOE	VS CHA	VS CHA
SHANNON	41 JUL. 27	7 AUG. 5	9 (2) AUG. 5	3 JUL. 12	7 AUG. 1	9 AUG. 1	6 (3) AUG. 7	5 JUL. 10	5 (3) AUG. 7	2T JUL. 18	25 AUG. 5
JOHNSON	@ MIA	VS PHOE	VS PHOE	@ CHA	VS POR	VS POR	VS CLE	VS MIA	VS CLE	VS HOU	VS PHOE
TIFFANY 13C JUN. 16	25C JUN. 16	5C JUN. 16	3 JUL. 18	1T (7) AUG. 11	4C4C (2) JUN.	23	5C JUN. 23	JUN. 16	1T (10) JUL. 21	3C JUN. 9	2C JUL. 21
MCCAIN	@ PHOE	@ PHOE	VS HOU	VS MIA	VS WAS	VS WAS	@ PHOE	VS MIN	VS C HA	VS MIN	@ PHOE
CARLA	11 JUN. 5	2 JUN. 5	2 JUN. 5	2 JUN. 5	1 (7) AUG. 1	3 JUN. 5	0 JUN. 1	1 JUN. 5	2 JUL. 13	1 JUN. 5	6
MCGHEE	@ DET	@ DET	@ DET	@ DET	VS POR	@ DET		VS L.A.	@ DET	@ IND	@DET
TAJ	43 JUL. 10	9 JUN. 9	9 JUN. 9	10C JUL. 9	10 JUL. 18	13 (2) JUN. 5	5 JUL. 24	5T (2) JUN. 9	6C (2) JUL. 24	5C JUL. 24	23 JUL. 8
MCWILLIAMS	VS MIA	VS CHA	VS DET	VS HOU	@ DET	VS WA S	VS CHA	VS WAS	VS WAS	VS DET	VS CHA
ELAINE	38C (2) AUG. 1	1 8C JUN. 23	6C (3) JUN. 23	4C JUN. 9	7C JUL. 6	9C JUN. 9	8C JUN. 9	3C (6) AUG. 14	5C JUN. 4	1T (7) AUG. 14	20C JUN. 23
POWELL	VS MIA	VS WAS	VS WAS	VS CHA	VS SAC	VS CHA	VS CHA	VS IND	@ L.A.	VS IND	VS WAS
NYKESHA	39 JUL. 27	9 (2) AUG. 1	8 JUN. 1	8C JUL. 12	10C JUL. 21	10T (2) JUL. 21	5 (2) AUG. 11	5 (3) AUG. 5	6T JUL. 12	1 (6) AUG. 5	21 (3) AUG. 10
SALES	@ MIA	VS POR	VS L.A.	@ CHA	VS MIN	VS MIN	VS MIA	VS PHOE	@ CHA	VS PHOE	@ N.Y.
BROOKE	34C JUN. 30	4C (2) JUL. 18	3C (3) JUL. 29	5C JUN. 4	6C JUN. 25	9C JUL. 30	4C (3) AUG. 1	3C JUL. 13	5C (2) JUL. 24	3C JUL. 13	8C (5) JUL. 18
WYCKOFF	@ N.Y.	VS HOU	@ L.A.	@ L.A.	VS N.Y.	@ CLE	VS POR	@ IND	VS WAS	@ IND	VS HOU
MIRACLE	225 (2) JUL. 27	37 JUN. 5	24 (2) AUG. 7	21 JUL. 12	29 JUL. 21	39 JUN. 5	22 JUN. 16	17 JUN. 1	23 (3) JUN. 16	8 (4) AUG. 1	92 JUN. 5
HIGH GAMES	@ MIA	@ DET	VS CLE	@ CHA	VS MIN	@ DET	@ PHOE	VS L.A.	@ PHOE	VS POR	@ DET
MIRACLE	200 (30) AUG. 1	415 JUN. 27	2 JUL. 30	3 (2) JUN.18	14 (4) AUG. 10	21 (2) AUG. 10	6 JUN. 27	3 AUG. 11	6 AUG. 3	0 (2) JUL. 29	41 JUN. 27
LOW GAMES	VS IND	VS CLE	@ CLE	@ IND	@ N.Y.	@ N.Y.	VS CLE	VS MIA	@ HOU	@ DET	VS CLE
OPPONENTS	225 (2) JUL. 27	33 JUN. 9	33 JUN. 7	22 AUG. 3	31 JUN. 7	51 AUG. 3	22 (3 AUG. 10	14 (3) JUL. 29	25 (2) JUL. 24	10 (2) JUL. 10	86 JUN. 9
HIGH GAMES	@ MIA	VS CHA	@ UTAH	@ HOU	@ UTAH	@ HOU	@ N.Y.	@ DET	VS WAS	VS MIA	VS CHA
OPPONENTS	200 (30) AUG. 1	416	6 AUG. 14	1 AUG. 11	10 JUN. 9	13 AUG. 11	9 JUL. 21	1 JUL. 20	11 JUN. 30	1 (5) AUG. 7	49 JUL. 21
LOW GAMES	VS IND	VS MIN	VS IND	VS MIA	VS CHA	VS MIA	VS MIN	@ CHA	@ N.Y.	VS CLE	VS MIN

"C" indicates a new career-high, "T" a tied career-high. Numbers in parentheses indicate the number of games in which a player or team has reached a given total (if more than once).



2000 TEAM PHOTO

2000 REGULAR SEASON STATISTICS

PLAYER	G	GS	MIN	FGM-A	3PM-A	FTM-A	OFF	DEF	тот	AST	STL	BLK	то	PF	PTS
MCWILLIAMS	32	32	1,098	173-330	5-17	87-122	90	154	244	54	59	31	83	86	438
A. JOHNSON	32	31	1,100	175-393	52-148	34-38	30	60	90	54	24	3	56	59	436
SALES	32	32	995	170-383	47-119	43-62	43	96	139	69	47	12	67	92	430
S. JOHNSON	32	32	1,126	122-309	30-90	107-144	53	102	155	169	58	7	102	83	381
DOS SANTOS	32	31	820	94-222	0-1	40-57	35	89	124	38	16	63	54	111	228
MCGHEE	32	0	408	30-83	0-3	27-39	27	37	64	23	21	5	31	58	87
POWELL	20	1	347	26-66	3-9	17-22	17	33	50	42	12	1	30	21	72
MCCAIN	25	0	214	15-49	5-22	16-18	2	9	11	5	3	1	9	18	51
HICKS	26	1	157	10-23	0-0	18-29	13	13	26	4	2	7	17	33	38
ROLAND	21	0	173	13-37	3-10	4-8	7	10	17	8	6	0	19	16	33
HAMZOVA	15	0	43	2-11	0-3	3-6	1	2	3	5	5	0	4	4	7
SMITH	3	0	12	2-3	0-1	1-1	1	1	2	1	2	0	2	2	5
GAYDEN	3	0	7	1-2	0-1	0-0	0	0	0	1	0	0	0	0	2
MIRACLE	32		6,500	833-1,911	145-424	397-546	319	606	925	473	255	130	486	583	2,208
OPPONENTS	32	0	—	851-1,964	153-450	378-495	348	669	1017	536	264	108	500	637	2,233

		SING	ile ga	ME H	IGHS						AVER	AGE PE	R GAM	E				(C=SI	ET, T=TIE	D THIS S	EASON)
PLAYER	MIN	REB	AST		ST	то	В	PTS	MIN	REB	AST	STL	то	BLK	PTS	FG	FGA	FT	FTA	REB	AST
MCWILLIAMS	47	14	6	5	5	4	23	34.3	7.6	1.7	1.84	2.6	0.97	13.7	11C	23C	10C	12C	15	6C	24
A. JOHNSON	50	10	4	3	5	1	25	34.4	2.8	1.7	0.75	1.8	0.09	13.6	10C	19C	7C	8C	10C	4C	25C
SALES	42	10	7	4	6	2	25	31.1	4.3	2.2	1.47	2.1	0.38	13.4	10	21C	9	10	10C	7C	29
S. JOHNSON	49	11	12	5	8	1	23	35.2	4.8	5.3	1.81	3.2	0.22	11.9	12	19	10C	13	11C	12C	31
DOS SANTOS	40	11	5	3	4	5	17	25.6	3.9	1.2	0.5	1.7	1.97	7.1	8C	14C	5C	6C	11C	5C	17C
POWELL	29	7	5	2	3	1	9	17.4	2.5	2.1	0.6	1.5	0.05	3.6	4C	11C	5	7	7C	6	9T
MCGHEE	37	11	3	2	3	2	9	12.8	2.0	0.7	0.66	1.0	0.16	2.7	4C	7C	5	6	11C	3C	9C
WAIT	19	2	2	1	2	1	8	8.6	0.4	0.2	0.12	0.4	0.04	2.0	2C	6C	5C	6C	2C	2C	8C
SMITH	8	2	1	1	1	0	5	4.0	0.7	0.3	0.67	0.7	0.0	1.7	2C	2C	1C	1C	2C	1C	5C
ROLAND	20	3	2	2	4	0	9	8.2	0.8	0.4	0.29	0.9	0.0	1.6	3C	7C	2C	2C	3C	2C	9C
HICKS	14	7	2	1	2	2	5	6.0	1.0	0.2	0.08	0.7	0.27	1.5	5	11	3T	4T	7C	2T	13
GAYDEN	3	0	1	0	0	0	2	2.3	0.0	0.3	0.0	0.0	0.0	0.7	1	2	0	0	0	1	2
HAMZOVA	10	1	1	2	2	0	2	2.9	0.2	0.3	0.33	0.3	0.0	0.5	1C	3C	2C	2C	1C	1C	2C
MIRACLE	250	41	22	15	27	10	92	203.1	28.9	14.8	7.97	15.2	4.06	69.0	37C	74T	35	47	41T	26	93
OPPONENTS	250	43	28	17	24	8	92	203.1	31.8	16.8	8.25	15.6	3.38	69.8	38C	79T	26	37	43C	28C	92C

CONNECTICUT SUN 2000 GAME-BY-GAME STATISTICS

DATE	OPPONENT	SCORE	W-L	HIGH SCORING	HIGH REBOUNDS	HIGH ASSISTS	OPPONENT SCORING
May 31	@Washington	L 92-66	0-1	S. Johnson 16	McWilliams 8	S. Johnson/Powell 5	Holdsclaw 29
Jun 1	Charlotte	W 82-79	1-1	Sales 24	McWilliams 9	S. Johnson 7	Stinson 18
Jun 3	@Indiana	W 88-82	2-1	S. Johnson 16	Dos Santos 5	S. Johnson 10 McWilliams 5	Thompson 22
Jun 5	Sacramento	W 75-68	3-1	Sales 22	McWilliams 12	S. Johnson 8	Holland-Corn 21
Jun 7	@Cleveland	L 83-79 OT	3-2	Sales 24	McWilliams 8	S. Johnson 8	Nemcova 23
Jun 8	Minnesota	L 71-57	3-3	McWilliams 18	McWilliams 9	S. Johnson 3	Lennox 24
Jun 10	@Charlotte	W 74-71	4-3	McWilliams 20	Dos Santos 6 Sales 20	McWilliams 6 McWilliams 6	Stinson 18
Jun 13	@Utah	W 88-80	5-3	S. Johnson 19	Sales 6	S. Johnson 12	N. Williams 19
Jun 15	@Minnesota	L 72-66	5-4	Sales 23	Dos Santos 11	S. Johnson 3	Lennox 25
Jun 17	Indiana	L 79-54	5-5	McWilliams 11	McWilliams 6	S. Johnson 4	Stinson 17
Jun 22	Cleveland	W 77-64	6-5	McWilliams 22	McWilliams 11	Five Players 3	Darling 15
Jun 24	Charlotte	W 69-68	7-5	Sales 22	Sales 10	Dos Santos 4	Reid/Travis/Stinson 13
Jun 26	Houston	L 70-58	7-6	McWilliams 14	S. Johnson 11 Sales 14	S. Johnson 6	Thompson 19
Jun 28	Miami	W 61-53	8-6	S. Johnson 14	McWilliams 8	S. Johnson 4	Flores 9
Jun 30	@Miami	W 66-63	9-6	McWilliams 17	McWilliams 9	A. Johnson 4	Colleton 14
Jul 1	New York	W 69-57	10-6	S. Johnson 23	S. Johnson 11	A. Johnson 3	Phillips 21
Jul 6	Indiana	W 72-60	11-6	McWilliams 22	S. Johnson 7	S. Johnson 4	Wolters 16
Jul 8	Seattle	W 64-53	12-6	A. Johnson 18	McWilliams 9	Powell 5	Edwards 18
Jul 9	@Detroit	W 68-62	13-6	A. Johnson 17	McWilliams 11	S. Johnson 5	Palmer 19
Jul 12	@Cleveland	L 74-72 OT	13-7	McWilliams 22	McWilliams 7	Powell 5	Andrade 15
Jul 14	New York	L 55-51	13-8	A. Johnson 22	A. Johnson 10	S. Johnson 3	V. Johnson 15
Jul 19	Detroit	W 88-78	14-8	Sales 20	McWilliams 10	Sales 7	das Neves 19
Jul 21	@Washington	L 61-59	14-9	S. Johnson 17	S. Johnson 8	S. Johnson 5	Holdsclaw 16
Jul 23	Utah	L 69-66	14-10	A. Johnson 18	Dos Santos 11 McWilliams 18	S. Johnson 7	N. Williams 23
Jul 25	@Los Angeles	L 78-63	14-11	Dos Santos 14	S. Johnson 7	S. Johnson 6	Leslie 17
Jul 27	@Sacramento	L 73-66	14-12	Sales 25	S. Johnson 10	S. Johnson 9	Bolton-Holifield 24
Jul 30	@Portland	L 76-55	14-13	A. Johnson 20	S. Johnson 8	S. Johnson 4	Witherspoon 27
Aug 1	@Phoenix	L 84-77	14-14	A. Johnson 24	McGhee 7	S. Johnson 7	Gillom 28
Aug 4	@New York	L 70-57	14-15	A. Johnson 14	McWilliams 14	S. Johnson 9	Phillips 18
Aug 6	Detroit	W 92-63	15-15	A, Johnson 25	Dos Santos 8 McWilliams 8	S. Johnson 9 S. Johnson 4	Canty 10
Aug 7	Washington	W 65-57	16-15	Sales 16	Dos Santos 7 Sales 7	S. Johnson 4	Bullett/Holdsclaw 14
Aug 9	@Miami	L 68-64 2OT	16-16	McWilliams 23	McWilliams 13	S. Johnson 6	Sam 24

2000 SEASON HIGHS

PLAYER	MINUTES	FIELD GOALS	FREE THROWS		DEFENSIVE REBOUNDS	TOTAL REBOUNDS	ASSISTS	STEALS	то	BLOCKED SHOTS	POINTS
CINTIA	40C JUN. 7	8C JUL. 19	5C JUN. 3	3C (3) JUL. 23	9C JUN. 15	11C (2) JUL. 23	5C JUN. 7	3C (2) JUL. 19	4C JUN. 15	5C (2) JUL. 19	17C JUL. 19
DOS SANTOS	@ CLE	VS DET	@ IND	VS UTAH	@ MIN	VS UTAH	@ CLE	VS DET	@ MIN	VS DET	VS DET
ROMANA	10C AUG. 6	1C (2) AUG. 6	2C JUL. 6	1C JUN. 17	1C (2) JUL. 1	1C (5) AUG. 6	1C (5) AUG. 6	2C AUG. 6	2C JUN. 10	0C	2C (3) AUG. 6
HAMZOVA	VS DET	VS DET	VS IND	VS IND	VS N.Y.	VS DET	VS DET	VS DET	@ CHA		VS DET
JESSIE	14 MAY 31	2 JUN. 22	3T (2) JUN. 10	2T (4) AUG. 6	5C AUG. 6	7C AUG. 6	2T JUN. 1	1 (2) JUL. 27	2 (4) AUG. 6	2T (2) JUL. 30	5 (2) JUN. 22
HICKS	@ WAS	VS CLE	@ CHA	VS DET	VS DET	VS DET	VS CHA	@ SAC	VS DET	@ POR	VS CLE
ADRIENNE	50C AUG. 9	10C (2) AUG. 6	7C JUN. 28	3 (2) JUL. 27	7C JUL. 14	10C JUL. 14	4C (2) JUL. 21	3C (2) AUG.	5C JUL. 9	1 (3) JUL. 9	25C AUG. 6
JOHNSON	@ MIA	VS DET	VS MIA	@ SAC	VS N.Y.	VS N.Y.	@ WAS	VS WAS	@ DET	@ DET	VS DET
SHANNON	49C AUG. 9	8 (2) JUN. 13	10C (2) JUN. 30) 6C JUL. 27	8T JUN. 26	11C (2) JUL. 1	12C JUN. 13	5 JUN. 13	8T AUG. 9	1 (7) AUG. 6	23 JUL. 1
JOHNSON	@ MIA	@ UTAH	@ MIA	@ SAC	VS HOU	VS N.Y.	@ UTAH	@ UTAH	@ MIA	VS DET	VS N.Y.
CARLA	37C AUG. 9	4C (2) JUL. 6	4 JUL. 23	6C AUG. 9	6C AUG. 1	11C AUG. 9	3C AUG. 1	2C (4) AUG. 4	3 (3) JUL. 12	2T JUL. 25	9C JUL. 6
MCGHEE	@ MIA	VS IND	VS UTAH	@ MIA	@ PHO	@ MIA	@ PHO	@ N.Y.	@ CLE	@ L.A.	VS IND
TAJ	47C AUG. 9	11C AUG. 9	10C (2) JUL. 12	6T (2) AUG. 9	10 (2) JUL. 19	14 AUG. 4	6C JUN. 10	5T MAY 31	5T (6) AUG. 4	4T JUL. 19	23 AUG.
MCWILLIAMS	@ MIA	@ MIA	@ CLE	@ MIA	VS DET	@ N.Y.	@ CHA	@ WAS	@ N.Y.	VS DET	@ MIA
ELAINE	29 MAY 31	4C JUN. 1	3 (4) JUL. 12	3T JUN. 8	4C (3) JUL.12	7C JUN. 8	5 (4) JUL.12	2T (4) JUL. 12	3T (3) JUN. 28	1T JUN. 24	9T (2) JUL. 9
POWELL	@ WAS	VS CHA	@ CLE	VS MIN	@ CLE	VS MIN	@ CLE	@ CLE	VS MIA	VS CHA	@ DET
JANNON	20C JUN. 8	3C JUN. 3	2C JUN. 3	1C (7) AUG. 6	2C (3) AUG. 1	3C JUN. 8	2C JUN. 5	2C (2) AUG. 6	4C JUN. 7	0C	9C JUN. 3
ROLAND	VS MIN	@ IND	@ IND	VS DET	@ PHO	VS MIN	VS SAC	VS DET	@ CLE		@ IND
NYKESHA	42C JUL. 12	9 (7) JUL. 27	4 (3) JUL. 12	4C AUG. 1	8C JUN. 24	10C JUN. 24	JUL. 19	7C JUL. 12	4 (2) JUL. 7	6T AUG. 1	2T 25 JUL. 27
SALES	@ CLE	@ SAC	@ CLE	@ PHO	VS CHA	VS CHA	VS DET	@ CLE	@ CLE	@ PHO	@ SAC
LACHARLOTTE	8C AUG. 6	2C AUG. 6	1C AUG. 6	1C AUG. 6	1C AUG. 6	2C AUG. 6	1C AUG. 6	1C (2) AUG. 6	1C (2) AUG. 6	0C	5C AUG. 6
SMITH	VS DET	VS DET	VS DET	VS DET	VS DET	VS DET	VS DET	VS DET	VS DET		VS DET
TIFFANY	19C JUN. 10	2C (5) AUG. 4	5C JUN. 13	1C (2) JUL. 19	2C (2) AUG. 6	2C (2) AUG. 6	2C JUL. 23	1C (3) AUG. 6	2C JUN. 15	1C JUL. 1	8C JUN. 8
WAIT	@ CHA	@ N.Y.	@ UTAH	VS DET	VS DET	VS DET	VS UTAH	VS DET	@ MIN	VS N.Y.	VS MIN
MIRACLE	250 AUG. 9	37 JUL. 19	27 JUN. 3	19 AUG. 19	28 AUG. 6	41 AUG. 6	22 JUN. 10	15 JUL. 12	27 JUN. 7	10 (2) JUL. 19	92 AUG. 6
HIGH GAMES	@ MIA	VS DET	@ IND	@ MIA	VS DET	VS DET	@ CHA	@ CLE	@ CLE	VS DET	VS DET
MIRACLE	200 (29) AUG. 7	′ 18 (3) JUL. 30	3 JUN. 27	4 JUL. 19	12 JUL. 8	18 JUL. 8	9 (2) JUL. 14	2 JUL. 30	7 JUNE 3	0 (2) JUL. 6	51 JUL. 14
LOW GAMES	VS WAS	@ POR	VS DET	VS DET	VS SEA	VS SEA	VS N.Y.	@ POR	@ IND	VS IND	VS N.Y.
OPPONENTS	250 AUG. 9	38 MAY 31	22 JUN. 15	20 JUN. 30	28 (2) JUL. 25	43 JUN. 3	28 MAY 31	17 JUN. 17	24 JUL.12	8 JUL. 25	92 MAY 31
HIGH GAMES	@ MIA	@ WAS	@ MIN	@ MIA	@ L.A.	@ IND	@ WAS	@ CLE	@ CLE	@ L.A.	@ WAS
OPPONENTS	200 (29) AUG. 7	20 JUL. 6	4 (2) JUL. 9	5 JUL. 14	15 (2) JUL. 8	24 (2) JUL. 1	6 JUN. 15	2 JUNE 3	10 JUL. 1	0 (3) JUL. 1	53 (2) JUL. 8
LOW GAMES	VS WAS	VS IND	@ DET	VS N.Y.	VS SEA	VS N.Y.	@ MIN	@ IND	VS N.Y.	VS N.Y.	VS SEA

"C" indicates a new career-high, "T" a tied career-high. Numbers in parentheses indicate the number of games in which a player or team has reached a given total (if more than once).



1999 TEAM PHOTO

1999 REGULAR SEASON STATISTICS

PLAYER TOTALS															
PLAYER	G	GS	MIN	FGM-A	3PM-A	FTM-A	OFF	DEF	тот	AST	STL	BLK	то	PF	PTS
S. JOHNSON	32	32	1,147	151-338	40-110	105-153	44	106	150	141	54	12	121	79	447
SALES	32	32	1,039	153-397	36-109	95-118	44	91	135	91	69	8	69	97	437
MCWILLIAMS	32	32	1,042	153-319	20-45	94-141	81	158	239	51	57	38	80	96	420
SAM	32	32	1,088	134-345	41-125	55-80	39	107	146	77	41	9	64	112	364
CONGREAVES	32	32	812	75-150	15-41	44-53	40	61	101	34	24	7	49	84	209
PHILLIPS	32	0	335	52-128	0-3	26-54	26	40	66	9	19	8	48	54	130
A. JOHNSON	29	0	224	25-62	1-8	6-9	12	16	28	14	5	2	14	21	57
POWELL	18	0	256	17-33	1-9	12-22	9	14	23	32	9	4	19	22	47
MCGHEE	30	0	234	15-47	0-0	15-18	22	24	46	8	8	3	22	38	45
MOORE	23	0	114	10-21	0-1	6-12	4	9	13	1	4	0	13	21	26
SUBER	25	0	114	7-24	1-9	5-10	4	9	13	9	5	0	10	14	20
FORD	8	0	45	1-5	0-1	2-2	4	2	6	0	2	2	1	10	4
MIRACLE	32	_	6,450	793-1,869	9 155-461	465-672	329	637	966	467	297	93	521	648	2,206
OPPONENTS	32	0	—	812-1,892	2 161-438	431-608	340	664	1004	537	257	124	534	660	2,216

CAREER HIGHS

		SING	ile ga	ME H	IGHS						AVER	AGE PE	R GAM	E				(C=SE	T, T=TIE	D THIS S	EASON)
PLAYER	MIN	REB	AST		ST	то	В	PTS	MIN	REB	AST	STL	то	BLK	PTS	FG	FGA	FT	FTA	REB	AST
S. JOHNSON	41	9	9	6	8	2	31	35.8	4.7	4.4	1.69	3.8	0.38	14.0	12C	19C	8C	13C	9C	9C	31C
SALES	38	8	6	6	6	2	29	32.5	4.2	2.8	2.16	2.2	0.25	13.7	10C	19C	9C	10C	8C	6C	29C
MCWILLIAMS	40	15	4	5	5	4	24	32.6	7.5	1.6	1.78	2.5	1.19	13.1	9C	16C	9C	10C	15C	4C	24C
SAM	44	10	7	4	4	2	22	34.0	4.6	2.4	1.28	2.0	0.28	11.4	9C	20C	5C	7C	10C	7C	22C
CONGREAVES	37	11	5	3	6	1	16	25.4	3.2	1.1	0.75	1.5	0.22	6.5	7	9T	6	6	16	7	23
PHILLIPS	17	7	3	3	5	1	8	10.5	2.1	0.3	0.59	1.5	0.25	4.1	4C	10C	4C	5C	7C	3C	8C
POWELL	35	5	6	2	3	1	9	14.2	1.3	1.8	0.50	1.1	0.22	2.6	2C	5C	5C	7C	5C	6C	9C
A. JOHNSON	16	6	3	1	2	1	8	7.7	1.0	0.5	0.17	0.5	0.07	2.0	5	10	4	4	8	3C	11
MCGHEE	16	7	1	1	6	2	5	7.8	1.5	0.3	0.27	0.7	0.10	1.5	2C	5C	5C	6C	7C	1C	5C
MOORE	13	4	1	2	2	0	5	5.0	0.6	0.0	0.17	0.6	0.0	1.1	4	9	4	4	7	3	10
SUBER	17	2	1	1	2	0	4	4.6	0.5	0.4	0.2	0.4	0.0	0.8	5	14	5	8	8	9	14
FORD	13	4	0	1	1	1	2	5.6	0.8	0.0	0.25	0.1	0.25	0.5	8	11	4	7	5	4	19
MIRACLE	225	41	26	15	24	6	93	201.6	30.2	14.6	9.28	16.3	2.91	68.9	34C	74C	35C	47C	41C	26C	93C
OPPONENTS	225	40	25	19	22	9	86	201.6	31.4	16.8	8.03	16.7	3.88	69.3	32C	79C	26C	37C	40C	25C	86C

CONNECTICUT SUN 1999 GAME-BY-GAME STATISTICS

DATE	OPPONENT	SCORE	W-L	HIGH SCORING	HIGH REBOUNDS	HIGH ASSISTS	OPPONENT SCORING
Jun 10	Houston	L 77-63	0-1	McWilliams 15	McWilliams 7	S. Johnson 7	Cooper 24
Jun 12	@Utah	L 71-65	0-2	Sam 21	Sam 10	S. Johnson 7	Palmer 22
Jun 15	Los Angeles	W 88-86	1-2	Sales 29	Congreaves 11	S. Johnson 8	Leslie 23
Jun 17	@Detroit	L 79-74	1-3	S. Johnson 22	McWilliams 13	McWilliams/Sales 2	Brondello 23
Jun 19	Washington	W 73-68	2-3	S. Johnson 18	McWilliams 11	S. Johnson 7	Holdsclaw 23
Jun 21	Phoenix	W 80-76	3-3	Sam/ Sales 20	McWilliams 9	S. Johnson 9	Gillom 25
Jun 22	@Cleveland	W 71-62	4-3	Sam 22	McWilliams 7	Sales 6	Melvin 16
						Sales 7	
Jun 28	@Houston	W 68-66	5-3	Sales 23	Sam 6	Sales/S. Johnson 4	Cooper 21
Jul 3	Charlotte	L 75-58	5-4	S. Johnson 17	McWilliams 11	S. Johnson 4	Bullett 24
Jul 7	Minnesota	L 71-66	5-5	Sam 15	McGhee / Sam 7	S. Johnson 6	Edwards 22
Jul 9	@Charlotte	W 66-61	6-5	Sales 16	S. Johnson 5	S. Johnson 4	C. Smith 12
						McWilliams 5	
Jul 10	Utah	W 62-56	7-5	Sales 21	S. Johnson 8	S. Johnson 4	N.Williams 23
Jul 12	Detroit	L 76-67	7-6	Congreaves 14	McWilliams 8	Sam/S. Johnson 5	Brondello 22
				5	McWilliams 14		
Jul 16	Charlotte	L 56-50	7-7	Sales 15	McWilliams 6	S. Johnson 3	Staley 23
Jul 17	Sacramento	L76-70	7-8	Sales 20	McWilliams 10	S. Johnson 9	Griffith 20
Jul 19	@Washington	W 77-52	8-8	Sam 20	S. Johnson 6	Sales/S. Johnson 4	Holdsclaw 19
Jul 20	@New York	L 61-56	8-9	McWilliams 13	S. Johnson 7	Sam 3	Robinson 15
Jul 23	@Phoenix	L 73-67	8-10	S. Johnson 22	Sam 6	S. Johnson 6	Harrower 16
Jul 24	@Sacramento	W 73-64	9-10	S. Johnson 31	McWilliams 10	S. Johnson 5	Griffith 18
Jul 27	@Los Angeles	L 81-60	9-11	McWilliams 17	McWilliams 7	Powell 4	Leslie 19
Jul 29	New York	L 73-65 OT	9-12	S. Johnson 25	McWilliams 12	S. Johnson 5	Hampton 21
							Witherspoon 21
Aug 1	@New York	L 74-61	9-13	Sales 21	Sales 8	S. Johnson/ Congreaves 3	V.Johnson 18
Aug 4	Cleveland	W 70-62	10-13	McWilliams 16	McWilliams 9	S. Johnson 5	Brown/ Nemcova 12
Aug 5	@Washington	L 72-68	10-14	McWilliams 24	McWilliams 10	Sam 7	McCray/ Holdsclaw 24
Aug 7	@Charlotte	L 64-60	10-15	S. Johnson 25	McWilliams 6	Sales 5	Stinson/Staley 12
Aug 9	New York	L 80-75	10-16	Sales 24	McWilliams 6	Sales 5	Robinson 18
0					Sales 6		
Aug 12	Cleveland	W 55-54	11-16	Sales 16	McWilliams 15	Sales 5	Nemcova 16
Aug 14	@Cleveland	W 73-61	12-16	Sales 17	S. Johnson 6	S. Johnson 8	Edwards 17
Aug 15	Washington	W 81-54	13-16	Sam 19	McWilliams 9	Sales 6	McCray 13
Aug 18	Detroit	W 93-81	14-16	McWilliams 21	McWilliams 13	Powell 6	Azzi 19
Aug 20	@Minnesota	W 83-80 OT	15-16	S. Johnson 20	McWilliams 8	Sales/Powell/S. Johnson 5	Folkl 21
Aug 21	@Detroit	L 74-68	15-17	S. Johnson 22	Sam 7	Powell 4	Azzi 27

1999 SEASON HIGHS

PLAYER	MINUTES	FIELD GOALS	FREE THROWS		DEFENSIVE REBOUNDS	TOTAL REBOUNDS	ASSISTS	STEALS	то	BLOCKED SHOTS	POINTS
ANDREA	37 JUN. 28	6 (2) AUG. 20	5 (2) JUN. 21	7T JUN. 15	5 JUL. 24	11 JUN. 15	5 JUN. 15	3T (2) AUG. 15	6C (2) JUL. 17	1T (7) AUG. 21	16 AUG. 20
CONGREAVES	@ HOU	@ MIN	VS PHO	VS L.A.	@ SAC	VS L.A.	VS L.A.	VS WASH	VS SAC	@ DET	@ MIN
KISHA	13 JUN. 10	1 JUN. 10	2 JUL. 7	2 (2) JUN. 12	2 JUN. 10	4 JUN. 10	0	1 (2) JUN. 15	1 JUN. 19	1 (2) JUN. 21	2 (2) JUL. 7
FORD	VS HOU	VS HOU	VS MIN	@ UTAH	VS HOU	VS HOU		VS L.A.	VS WASH	VS PHO	VS MIN
ADRIENNE	16 AUG. 15	4 AUG. 15	3 JUN. 22	3 JUL. 10	3 JUL. 10	6 JUL. 10	3C AUG. 21	1T (5) AUG. 21	2 AUG. 21	1 (2) JUL. 17	8 AUG. 15
JOHNSON	VS WASH	VS WASH	@ CLEV	VS UTAH	VS UTAH	VS UTAH	@ DET	@ DET	@ DET	VS SAC	VS WASH
SHANNON	41C AUG. 20	12C JUL. 24	8C (2) AUG. 4	4C (2) AUG. 5	8C JUN. 21	JUL. 24 9C	(2) JUL. 17 9C	(2) AUG. 1	6C AUG. 14	8C JUN. 12 2C	31C JUL. 24
JOHNSON	@ MIN	@ SAC	VS CLEV	@ WASH	VS PHO	@ SAC	VS SAC	@ N.Y.	@ CLEV	@ UTAH	@ SAC
CARLA	16C JUL. 10	2C (3) JUL. 27	5C JUL. 10	3C JUL. 10	5C JUL. 7	7C JUL. 7	1C (8) AUG. 18	1C (8) AUG. 15	6C JUL. 7	2C JUL. 9	5C (2) JUL. 10
MCGHEE	VS UTAH	@ L.A.	VS UTAH	VS UTAH	VS MIN	VS MIN	VS DET	VS WASH	VS MIN	@ CHA	VS UTAH
TAJ	40C JUL. 29	9C AUG. 5	9C AUG. 18	6C (2) AUG. 12	2 11C JUN. 17	15C AUG. 12	4C (2) AUG. 15	5C JUL. 10	5C (5) AUG. 21	4C (2) AUG. 21	24C AUG. 5
MCWILLIAMS	VS N.Y.	@ WASH	VS DET	VS CLEV	@ DET	VS CLEV	VS WASH	VS UTAH	@ DET	@ DET	@ WASH
YOLANDA	13 JUL. 16	2 (2) AUG. 18	2 (2) AUG. 4	1 (4) AUG. 18	4 JUL. 19	4 JUL. 19	1 AUG. 18	2 JUL. 16	2 (3) AUG. 5	ОТ	5 JUN. 19
MOORE	VS CHA	VS DET	VS CLEV	VS DET	@ WASH	@ WASH	VS DET	VS CHA	@ WASH		VS WASH
TARI	17C (4) AUG. 7	4C (3) AUG. 18	4C AUG. 21	3C (3) AUG. 12	2 4C (3) AUG. 1	7C AUG. 1	3C JUL. 9	3C (2) JUL. 29	5C JUL. 19	1C (8) AUG. 5	8C (4) AUG. 21
PHILLIPS	@ CHA	VS DET	@ DET	VS CLEV	A@ N.Y.	@ N.Y.	VS CHA	VS N.Y.	@ WASH	@ WASH	@ DET
ELAINE	35C AUG. 20	2C (6) AUG. 21	5C AUG. 18	3C AUG. 21	3C AUG. 1	5C(2) AUG. 21	6C AUG. 18	2C (2) AUG. 20	3C AUG. 18	1C (4) AUG. 20	9C AUG. 18
POWELL	@ MIN	@ DET	VS DET	@ DET	@ N.Y.	@ DET	VS DET	@ MIN	VS DET	@ MIN	VS DET
NYKESHA	38C (2) JUN. 28	10C JUN. 15	9C AUG. 18	3C (6) AUG. 12	2 6C (2) AUG. 9	8C AUG. 1	6C (3) AUG. 20	6C (2) AUG. 18	6C AUG. 1	2C JUN. 21	29C JUN. 15
SALES	@ HOU	VS L.A.	VS DET	VS CLEV	VS N.Y.	@ N.Y.	@ MIN	VS DET	@ N.Y.	VS PHO	VS L.A.
SHERI	44C JUL. 29	9C JUN. 22	5C AUG. 4	5C JUN. 12	7C AUG. 20	10C JUN. 12	7C AUG. 5	4C AUG. 15	4C (2) AUG. 20	2C JUL. 24	22C JUN. 22
SAM	VS N.Y.	@ CLEV	VS CLEV	@ UTAH	@ MIN	@ UTAH	@ WASH	VS WASH	@ MIN	@ SAC	@ CLEV
TORA	17 JUN. 12	2 JUL. 19	2 JUL. 27	1 (4) AUG. 9	2 JUL. 27	2 JUL. 27	1 (9) AUG. 15	1 (5) JUL. 20	2 (2) JUL. 27	0	4 JUL. 19
SUBER	@ UTAH	@ WASH	@ L.A.	VS N.Y.	@ L.A.	@ L.A.	VS WASH	@ N.Y.	@ L.A.		@ WASH
MIRACLE	225 (2) AUG. 20	34 AUG. 15	35 AUG. 18	18 JUN. 12	27 (2) JUL. 19	41 (2) AUG. 12	26 AUG. 20	15 (2) AUG. 15	24 JUL. 17	6 (3) JUN. 21	93 AUG. 18
HIGH GAMES	@ MIN	VS WASH	VS DET	@ UTAH	@ WASH	VS CLEV	@ MIN	VS WASH	VS SAC	VS PHO	VS DET
MIRACLE	200 (30) AUG. 2	2120 (2) JUL. 20	5 JUL. 16	4 JUN. 17	11 JUL. 16	16 JUL. 16	5 JUN. 17	3 JUL. 12	4 AUG. 15	0 (3) AUG. 12	50 JUL. 16
LOW GAMES	@ DET	@ N.Y.	VS CHA	@ DET	VS CHA	VS CHA	@ DET	VS DET	VS WASH	VS CLEV	VS CHA
OPPONENTS	225 (2) AUG. 20	32 AUG. 20	26 JUL. 23	20 JUN. 19	27 (3) JUL. 29	40 (2) JUN. 21	25 AUG. 1	19 JUL. 17	22 (2) AUG. 18	9	86
HIGH GAMES	@ MIN	@ MIN	@ PHO	VS WASH	VS N.Y.	VS PHO	@ N.Y.	VS SAC	VS DET	VS HOU	VS L.A.
OPPONENTS	200 (30) AUG. 2	2116 JUL. 19	4 AUG. 15	3 AUG. 15	15 (2) JUL. 20	23 JUN. 28	5 JUL. 19	2 AUG. 18	10 JUL. 12	1 (6) AUG. 5	52 JUL. 19
LOW GAMES	@ DET	@ WASH	VS WASH	VS WASH	@ N.Y.	@ HOU	@ WASH	VS DET	VS DET	@ WASH	@ WASH

"C" indicates a new career-high, "T" a tied career-high. Numbers in parentheses indicate the number of games in which a player or team has reached a given total (if more than once).

SUN RECORDS



Mohegan Sun Arena
CONNECTICUTSUN.COM



SUN CAREER LEADERS

GAMES

CAREER

Nykesha Sales	278
Asjha Jones	271
Katie Douglas	246
Taj McWilliams-Franklin	243
Lindsay Whalen	197

CONSECUTIVE GAMES PLAYED

Nykesha Sales	248 (6/10/99-7/6/06)
Taj McWilliams-Franklin	109 (6/10/99-6/29/02)
Taj McWilliams-Franklin	108 (5/24/03-6/7/06)
Renee Montgomery	104 (5/15/10-5/31/13)
Tan White	98 (6/19/09-9/11/11)
Brooke Wyckoff	98 (6/1/01-8/25/03)
Tina Charles	97 (5/15/10-9/9/12)
Katie Douglas	70 (6/22/03-6/24/05)
Jasmine Thomas	69 (6/5/15-5/13/17)

MINUTES

CAREER

Nykesha Sales	8,762
Taj McWilliams-Franklin	7,773
Katie Douglas	7,407
Asjha Jones	7,137
Lindsay Whalen	5,801

MINUTES PER GAME

Player	GP	Minutes	AVG.
Shannon Johnson	155	5,275	34.0
Sheri Sam	32	1,088	34.0
Tina Charles	130	4,237	32.6
Taj McWilliams-Franklin	243	7,773	32.0
Nykesha Sales	278	8,762	31.5

MOST COMPLETE GAMES, CAREER

Shannon Johnson	15
-----------------	----

POINTS

CAREER

Nykesha Sales	3,955
Asjha Jones	3,336
Taj McWilliams-Franklin	3,019
Katie Douglas	2,999
Lindsay Whalen	2,290

SCORING AVERAGE (MINIMUM 50 GAMES)

Player	YRS.	GP	Points	AVG.
Tina Charles	4	130	2,243	17.3
Nykesha Sales	9	278	3,955	14.3
Chiney Ogwumike	3	95	1,343	14.1
Shannon Johnson	5	155	2,049	13.2
Taj McWilliams-Franklin	8	243	3,019	12.4
Asjha Jones	9	271	3,336	12.3
Katie Douglas	8	246	2,999	12.2
Kelsey Bone	3	81	976	12.0
Alex Bentley	4	124	1,480	11.9
Jasmine Thomas	4	134	1,566	11.7
Lindsay Whalen	6	197	5,801	11.6
Kara Lawson	4	110	3,022	11.5
Renee Montgomery	5	158	1,799	11.4
Courtney Williams	3	83	948	11.4
Jonquel Jones	3	102	1,155	11.3
Alyssa Thomas	5	146	1,631	11.2
Sandrine Gruda	3	85	865	10.2

CONSECUTIVE GAMES SCORING DOUBLE FIGURES

23	Tina Charles	8/13/11-6/19/12
18	Tina Charles	8/18/12-6/12/13
18	Asjha Jones	6/16/09-8/9/09
17	Katie Douglas	6/20/06-7/30/06
17	Chiney Ogwumike	7/7/16-9/18/16

CONSECUTIVE GAMES SCORING 20+ POINTS (3 OR MORE

TIMES)

3	Alex Bentley	6/29/16-7/7/16
3	Alex Bentley	6/7/14-6/13/14
3	Tina Charles	8/1/13-8/6/13
3	Tina Charles	6/1/13-6/12/13
3	Tina Charles	6/16/11-6/23/11
3	Nykesha Sales	8/9/03-8/16/03
3	Shannon Johnson	6/5/03-6/13/03
3	Nykesha Sales	5/30/03-6/5/03
3	Shannon Johnson	7/19/02-7/22/02

CONSECUTIVE GAMES SCORING

254	Asjha Jones	7/9/04-9/23/12
243	Taj McWilliams-Franklin	6/10/99-8/13/06
208	Nykesha Sales	6/10/00-6/30/06
137	Katie Douglas	8/16/03-8/19/07

MOST GAMES SCORING IN DOUBLE FIGURES

Nykesha Sales	209
Taj McWilliams-Franklin	174
Asjha Jones	173
Katie Douglas	153
Lindsay Whalen	118

MADE FIELD GOALS

CAREER

1,481
1,398
1,169
1,027
928

CONNECTICUTSUN.COM

FIELD GOAL ATTEMPTS

CAREER

Nykesha Sales	3,539
Asjha Jones	3,063
Katie Douglas	2,490
Taj McWilliams-Franklin	2,408
Tina Charles	2,012

FIELD GOAL PERCENTAGE (MINIMUM 50 MADE FIELD GOALS)

CAREER

Player	FGM-A	BFG%
Chiney Ogwumike	530-927	572
Mistie Bass	193-358	539
Clarisse Machanguana	61-114	535
Erika de Souza	63-118	534
Jonquel Jones	266-499	533

MADE THREE-POINT FIELD GOALS

CAREER

Katie Douglas	383
Nykesha Sales	352
Renee Montgomery	245
Shekinna Stricklen	207
Kara Lawson	197

THREE-POINT FIELD GOAL ATTEMPTS

CAREER

Katie Douglas	1,074
Nykesha Sales	990
Renee Montgomery	693
Shekinna Stricklen	507
Tan White	489

THREE-POINT FIELD GOAL PERCENTAGE (MINIMUM 20 MADE FIELD GOALS)

CAREER

Player	3FGM-A	3FG%
Evanthia Maltsi	32-77	.416
Kara Lawson	197-476	.414
Shekinna Stricklen	207-507	.408
Jamie Carey	84-207	.406
Jonquel Jones	36-89	.404

MADE FREE THROWS

CAREER

Lindsay Whalen	691
Nykesha Sales	641
Taj McWilliams-Franklin	636
Shannon Johnson	585
Katie Douglas	562
Asjha Jones	507

FREE THROW ATTEMPTS

CAREER

Taj McWilliams-Franklin	887
Lindsay Whalen	846
Nykesha Sales	821
Shannon Johnson	793
Katie Douglas	704
Asjha Jones	658

FREE THROW PERCENTAGE (MINIMUM 50 FREE THROWS MADE)

CAREER

Player	FTM-A	FT%
Kara Lawson	211-232	.909
Renee Montgomery	380-452	.841
Erin Phillips	105-125	.840
Jasmine Thomas	172-212	.811
Kelly Faris	50-61	.820

REBOUNDS

CAREER

Taj McWilliams-Franklin	1,814
Asjha Jones	1,447
Tina Charles	1,410
Nykesha Sales	1,157
Katie Douglas	939

REBOUND AVERAGE (MINIMUM 50 GAMES)

Tina Charles	10.8
Chiney Ogwumike	7.5
Taj McWilliams-Franklin	7.5
Jonquel Jones	7.0
Margo Dydek	6.3

MOST GAMES IN CAREER, 10+ REBOUNDS

Tina Charles	84
Taj McWilliams-Franklin	59
Chiney Ogwumike	28
Jonquel Jones	27
Asjha Jones	25

OFFENSIVE REBOUNDS

CAREER

Taj McWilliams-Franklin	649
Asjha Jones	506
Tina Charles	476
Nykesha Sales	330
Chiney Ogwumike	296

DEFENSIVE REBOUNDS

CAREER

Taj McWilliams-Franklin	1,165
Asjha Jones	941
Tina Charles	934
Nykesha Sales	877
Lindsay Whalen	659

ASSISTS

CAREER

Lindsay Whalen	964
Shannon Johnson	737
Nykesha Sales	683
Jasmine Thomas	607
Katie Douglas	605

ASSIST AVERAGE (MINIMUM 50 GAMES)

Lindsay Whalen	4.9
Shannon Johnson	4.8
Jasmine Thomas	4.5
Kara Lawson	3.5
Renee Montgomery	3.4

PERSONAL FOULS

CAREER

Nykesha Sales	798
Asjha Jones	709
Taj McWilliams-Franklin	651
Lindsay Whalen	477
Katie Douglas	439
Shannon Johnson	383

DISQUALIFICATIONS

CAREER

Taj McWilliams-Franklin	8
Asjha Jones	8
Nykesha Sales	7
Brooke Wyckoff	4
Cintia dos Santos	4
Sheri Sam	4

STEALS

CAREER

Nykesha Sales	490
Katie Douglas	372
Taj McWilliams-Franklin	350
Lindsay Whalen	276
Shannon Johnson	241

TURNOVERS

CAREER

Nykesha Sales	578
Asjha Jones	547
Taj McWilliams-Franklin	529
Shannon Johnson	482
Katie Douglas	459
Lindsay Whalen	458

BLOCKED SHOTS

CAREER

Taj McWilliams-Franklin	267
Margo Dydek	219
Tina Charles	192
Asjha Jones	147
Jonquel Jones	130

CONNECTICUT SUN INDIVIDUAL HIGHS

30-POINT CLUB

GAME

Total	Player	Date	Opponent
35	Shannon Johnson	6/8/02	vs. Cleveland (3OT)
34	Courtney Williams	6/13/18	vs. Washington
33	Renee Montgomery	6/23/11	@ Chicago (2OT)*
33	Renee Montgomery	8/3/10	@ Minnesota (OT)
33	Lindsay Whalen	7/13/08	@ Washington
33	Lindsay Whalen	7/24/07	vs. Detroit
32	Nykesha Sales	8/15/07	@ Indiana
31	Alex Bentley	6/14/16	vs. Washington*
31	Kelsey Bone	9/13/15	vs. Chicago
31	Alex Bentley	8/7/15	vs. Washington
31	Tina Charles	6/19/11	vs. Chicago
31	Asjha Jones	5/31/07	@ Chicago (OT)
31	Nykesha Sales	8/12/03	vs. New York
31	Shannon Johnson	5/30/03	@ Houston
31	Shannon Johnson	7/24/99	@ Sacramento
30	Tina Charles	6/12/13	@ Indiana*
30	Kara Lawson	9/12/12	@ Phoenix
30	Tina Charles	6/3/12	vs. Washington
30	Asjha Jones	6/27/08	vs. Atlanta (OT)
30	Katie Douglas	6/22/07	@ Indiana
30	Jasmine Thomas	8/5/18	vs. Las Vegas

DOUBLE-DOUBLES

CAREER

Total Player

- 79 Tina Charles
- 50 Taj McWilliams-Franklin
- 27 Chiney Ogwumike
- 23 Jonquel Jones
- 22 Asjha Jones
- 15 Alyssa Thomas
- 9 Margo Dydek

SEASON

Total	Player	Year
23	Tina Charles	2011
22	Tina Charles	2010
20	Jonquel Jones	2017
18	Tina Charles	2012
16	Tina Charles	2013
13	Chiney Ogwumike	2014

THREE PLAYERS, SAME GAME

Date	Players	Totals	Opponent
9/18/16	Chiney Ogwumike	10 points; 10 rebounds	s @ Washington
	Alyssa Thomas	16 points; 10 rebounds	S
	Jasmine Thomas	14, points, 10 assists	
7/7/12	Tina Charles	19 points; 15 rebounds	s @ Minnesota
	Kara Lawson	22 points; 10 rebounds	S
	Asjha Jones	16 points; 11 rebounds	S

INDIVIDUAL HIGHS

TWO PLAYERS. SAME GAME

	TERS, SAIVIE GAIV		-
Date	Players	Totals	Opponent
7/13/18			0 rebounds vs. Phoenix
	Alyssa Thomas	11 points, 1	
8/29/17	Jonquel Jones		2 rebounds @ Washington*
	Alyssa Thomas	26 points, 1	
8/12/17	Jonquel Jones		6 rebounds vs. Dallas
	Alyssa Thomas	21 points, 1	3 rebounds
6/27/17	Jonquel Jones		7 rebounds vs. Los Angeles
	Alyssa Thomas	13 points, 1	1 rebounds
6/10/17	Jonquel Jones	20 points, 1	5 rebounds vs. Atlanta
	Jasmine Thomas	14 points, 1	
5/28/17	Jonquel Jones		1 rebounds @ Chicago
	Alyssa Thomas	17 points, 1	
7/15/16	, ,		3 rebounds vs. Los Angeles
	Alyssa Thomas	17 points, 1	
8/30/12	Tina Charles		0 rebounds @ San Antonio
	Kelsey Griffin	13 points; 1	
7/13/12	Tina Charles		3 rebounds @ Chicago (OT)
	Mistie Mims	19 points; 1	
7/6/12	Tina Charles		0 rebounds @ Tulsa
	Asjha Jones	14 points; 1	
7/1/12	Tina Charles		4 rebounds vs. Seattle (OT)
(100 110	Asjha Jones	15 points; 1	
6/29/12	Asjha Jones		1 rebounds @ Washington
(10 /4 0	Tina Charles	13 points, 1	
6/8/12	Tina Charles		4 rebounds @ Indiana
0/11/11	Asjha Jones	12 points; 1	
9/11/11	Tina Charles		1 rebounds vs. New York
0/4/11	Asjha Jones	17 points; 1	
9/4/11	Tina Charles		5 rebounds @ Washington
8/18/11	Asjha Jones Tiga Charles	16 points; 1	
	Tina Charles	29 points; 1	4 rebounds@ New York
(OT) 6/27/09	Asjha Jones	10 points; 1	
0/2//07	Asjha Jones Kerri Gardin	10 points; 1	2 rebounds vs. Atlanta 0 rebounds
6/27/08	Asjha Jones		
0/2//00	Lindsay Whalen	20 points; 1	0 rebounds vs. Atlanta (OT) 0 rebounds
6/17/07	Asjha Jones		2 rebounds vs. Chicago
0/1//0/	Lindsay Whalen	12 points; 1	
7/8/06	Asjha Jones		1 rebounds vs. Phoenix**
770700	Taj McWilliams-Frank	lin21 noints, 1	12 rebounds
6/25/04	Nykesha Sales		0 rebounds vs. Detroit
0,23,04	Taj McWilliams-Frank		
7/12/01	Nykesha Sales		0 rebounds @ Charlotte
7712/01	Taj McWilliams-Frank	lin11 nointer 1	In rebounds
**NOTE			

**NOTE: Double-doubles were recorded in one half

POINTS

Game	Total	Player	Date
	35	Shannon Johnson	6/8/02
Half	25	Nykesha Sales	6/23/02
Quarter	* 16	Courtney Williams	3/13/18
Overtin	1e 15	Shannon Johnson	6/8/02
Season	600	Tina Charles	
SINGLE-SI	EASON S	CORING AVERA	GE
	18.0	Tina Charles	2013*
	18.0	Tina Charles	2012
	17.6	Tina Charles	2011

Asjha Jones

Katie Douglas

2008*

2007

17.0

17.0

Opponent vs. Cleveland (30T) vs. New York vs. Washington* vs. Cleveland (30T) 2011

vs. Washington vs. Sacramento

vs. Washington* vs. Cleveland (30T)

2011

MADE FIELD GOALS

Game	15	Courtney Williams	3/13/18
Half	10	Asjha Jones	7/22/09
Quarte	r 7	Courtney Williams	3/13/18
Overtin	ne 5	Shannon Johnson	6/8/02
Season	254	Tina Charles	

FIELD GOAL ATTEMPTS

Game	29	Courtney Williams	3/13/18	vs. Washington*
Half	20	Courtney Williams	3/13/18	vs. Washington
Quarter	12	Courtney Williams	3/13/18	vs. Washington
Overtim	ne7	Shannon Johnson	6/26/03	vs. Indiana
Season	545	Tina Charles		2013

FIELD GOAL PERCENTAGE

GAME (MINIMUM 8 FIELD GOALS MADE)

1.00 (8-8)	Chiney Ogwumike	7/7/16	vs. Minnesota
MOST FIELD GOA	L ATTEMPTS, AL	L MADE (MINIMUM 4)
1.000 (8-8)	Chiney (Dgwumike	7/7/16
vs. Minnesota*			

MOST FIELD GOAL ATTEMPTS, NONE MADE (MINIMUM 8) Elaine Powell 6/30/01 @ New York

.000 (0-9)

SEASON (MINIMUM 60 FIELD GOALS MADE)

.603 (176-292)

Chiney Ogwumike 2018

MADE THREE-POINT FIELD GOALS

Shekinna Stricklen	7/22/18
Shekinna Stricklen	7/19/15
Shekinna Stricklen	7/22/18
Renee Montgomery	8/7/11
Kara Lawson	
	Shekinna Stricklen Shekinna Stricklen Renee Montgomery

@ Dallas @ Washington* @ Dallas* @ Phoenix (OT) 2012

THREE-POINT FIELD GOAL ATTEMPTS

Game 13	Kara Lawson	9/12/12	@ Phoenix
Half 10	Renee Montgomery	7/24/10	vs. Los Angeles
Quarter 6	Shekinna Stricklen	7/22/18	@ Dallas*
Overtime3	Erin Phillips	8/21/09	@ New York
Season 201	Katie Douglas		2007

THREE-POINT FIELD GOAL PERCENTAGE

GAME (MINIMUM	4 THREE-POINT FIELD	GOALS MADE)	
1.000 (5-5)	Rachel Banham	6/24/18	@

00 (5-5)	Rachel Banham	6/24/18	@ Indiana*

MOST THREE-POINT FIELD GOAL ATTEMPTS, NONE MADE

.000 (0-7)	Jasmine Thomas	8/18/17	vs. New York*

SEASON (MINIMUM 30 THREE-POINT FIELD GOALS MADE)

Jonequel Jones .467 (50-107) 2018

MADE FREE THROWS

Game	19	Tina Charles	6/29/13	vs. Phoenix
Half	11	Tina Charles	6/29/13	vs. Phoenix
Quarter	9	Katie Douglas	6/29/07	vs. Indiana
Overtim	1e 6	Renee Montgomery	8/10/14	vs. Washington
Season	164	Shannon Johnson	2002	-

FREE THROW ATTEMPTS

Game 24	Tina Charles	6/29/13	vs. Phoenix
Half 14	Tina Charles	6/29/13	vs. Phoenix
Quarter 10	Tina Charles	6/29/13	vs. Phoenix
Overtime 6	Renee Montgomery	8/10/14	vs. Washington
Season 214	Shannon Johnson	2002	

FREE THROW PERCENTAGE

•	NIMUM 9 2-12)	FREE THROWS MADE Lindsay Whalen	:) 7/6/06	vs. Charlotte*
		OW ATTEMPTS,		
.000 (0-4	L)	Sheri Sam	7/10/99	vs. Utah*
SEASON		A 40 FREE THROWS M	ADE)	
.935 (10	0-107)	Kara Lawson		2012
REBOUN	NDS			
Game	23	Tina Charles	6/28/11	vs. Los Angeles*
Half	16	Tina Charles	6/28/11	vs. Los Angeles
Quarte	r 9	Tina Charles	9/4/11	@ Washington
Overtir	ne 6	Taj McWilliams-Frai	nklin8/9/00	@ Miami (2OT)
6	403	Jonquel Jones		2017

SINGLE SEASON REBOUNDS AVERAGE

11.9	Jonquel Jones	2017
11.7	Tina Charles	2010
11.0	Tina Charles	2011
10.5	Tina Charles	2012
10.1	Tina Charles	2013
9.6	Taj McWilliams-Franklin	2006

OFFENSIVE REBOUNDS

Game	10	Jonquel Jones	6/27/17	vs. Los Angeles*
Half	8	Tina Charles	6/13/12	vs. Los Angeles
Quarter	6	Taj McWilliams-Frank	di8/9/06	@ Indiana
Overtim	ne3	Lindsay Whalen	6/13/07	@ Minnesota
Season	129	Tina Charles	2010	

DEFENSIVE REBOUNDS

Game	17	Tina Charles	7/7/10
Half	11	Tina Charles	6/28/11
Quarter	· 8	Jonquel Jones	8/8/17
Overtim	1e 3	Kelsey Bone	6/19/15
Season	280	Jonquel Jones	2017

@ Atlanta (OT)
vs. Los Angeles
vs. Seattle
@ Phoenix

ASSISTS

Game	13	Lindsay Whalen	6/27/04
Half	9	Renee Montgomery	8/5/10
Quarter	. 9	Alex Bentley	7/16/17
Overtim	1e 3	Amber Holt	9/4/09
Season	196	Shannon Johnson	2003

SINGLE-SEASON ASSIST AVERAGE

5.8	Shannon Johnson	2003
5.4	Lindsay Whalen	2008
5.3	Shannon Johnson	2002*
5.3	Shannon Johnson	2000
5.1	Jasmine Thomas	2016*
5.1	Lindsay Whalen	2005

PERSONAL FOULS

SEASON

120	Chiney Ogwumike	2016
-----	-----------------	------

DISQUALIFICATIONS

SEASON

4 Sheri Sam	1999
-------------	------

STEALS

Game	7	Alyssa Thomas	7/5/17	@ San Antonio*
Half	5	Renee Montgomery	6/25/11	@ Indiana*
Quarter	4	Alex Bentley	6/24/18	@ Indiana
Overtim	le 2	Nykesha Sales	6/25/04	vs. Detroit
Season	75	Nykesha Sales	2004	

SINGLE-SEASON STEAL AVERAGE

2.21	Nykesha Sales	2004
2.19	Nykesha Sales	2001
2.16	Nykesha Sales	1999
2.15	Lindsay Whalen	2007
1.94	Katie Douglas	2006

@ Detroit @ Seattle vs. San Antonio* vs. New York

TURNOVERS

Game 8	Tan White	8/16/13	@ Atlanta
Half 6	Tan White	8/16/13	@ Atlanta*
Quarter 4	Jasmine Thomas	9/3/17	@ Los Angeles*
Overtime2	Tina Charles	8/7/11	@ Phoenix (OT)
Season 121	Shannon Johnson	1999	

BLOCKED SHOTS

Game 9	Margo Dydek	6/4/05	vs. San Antonio
Half 7	Margo Dydek	6/4/05	vs. San Antonio
Quarter 4	Elizabeth Williams	7/28/15	vs. Indiana*
Overtime2	Taj McWilliams-Frank	din7/10/01	vs. Miami
Season 85	Margo Dydek	2006	

SINGLE-SEASON BLOCK AVERAGE

2.50	Margo Dydek	2006
2.29	Margo Dydek	2005
2.06	Margo Dydek	2007
1.97	Cintia dos Santos	2000
1.76	Tina Charles	2011

MINUTES

GAME

51	Shannon Johnson	6/8/02	vs. Cleveland (3OT)
----	-----------------	--------	---------------------

SEASON

1,147 Shannon Johnson 1999

MINUTES PER GAME, SEASON

Shannon Johnson	2002
Shannon Johnson	1999
Shannon Johnson	2000
Adrienne Johnson	2000
Taj McWilliams-Franklin	2000
	Shannon Johnson Shannon Johnson Adrienne Johnson

SUN TEAM HIGHS

CONNECTICUT SUN TEAM

POINTS

Game	110	6/1/18	@ Chicago*
Half	64	8/5/18	vs. Las Vegas
Quarte	r 37	5/24/18	vs. Los Angeles
Overtin	ne 32	6/8/02	vs. Cleveland (3OT)
Season	2,979	2018	

SCORING AVERAGE

87.6 2018

MADE FIELD GOALS

Game	46	8/5/18	vs. Las Vegas
Half	26	8/5/18	vs. Las Vegas
Quarte	r 14	8/8/18	@ Dallas
Overtin	ne 11	6/8/02	vs. Cleveland (3OT)
Season	1,098	2017	

FIELD GOAL ATTEMPTS

Game	96	7/7/10	@ Atlanta (OT)
Half	52	8/21/09	@ New York (OT)
Quarter	29	5/28/17	@ Chicago
Overtim	ne	25	6/8/02 vs. Cleveland (3OT)
Season	2,452	2017	

FIELD GOAL PERCENTAGE

- Season .466
- Game .639 (39-61) 7/7/07 @ Los Angeles (1144-2455) 2018

MADE THREE-POINT FIELD GOALS

Game	16	7/6/07	@ Phoenix (2OT)
Half	10	8/30/09	@ Los Angeles
Quarter	. 9	7/30/17	vs. Indiana*
Overtim	ne 3	8/9/00	@ Miami (2OT)
Season	258	2018	

THREE-POINT FIELD GOAL ATTEMPTS

Game	32	6/5/18	@ Atlanta
Half	25	7/15/18	@ Minnesota
Quarter	13	6/18/08	@ Phoenix
Overtim	1e 8	8/9/00	@ Miami (2OT)
Season	703	2018	

THREE-POINT FIELD GOAL PERCENTAGE

Game	.857 (6-7) 7/26/05	vs. Indiana
Season	.367 (258-703)	2018

MADE FREE THROWS

Game	35	6/27/08	vs. Atlanta (OT)
Half	28	7/30/05	vs. Detroit
Quarter	19	6/3/12	vs. Washington
Overtim	e 12	6/27/08	vs. Atlanta (OT)
Season	549	2012	

FREE THROW ATTEMPTS

Game	47	8/18/99	vs. Detroit
Half	33	7/30/05	vs. Detroit
Quarter	· 20	6/3/12	vs. Washington
Overtin	1e 17	6/27/08	vs. Atlanta (OT)
Season	723	2008	

FREE THROW PERCENTAGE

Game	1.000 (17-17)	9/4/11	@ Washington
Season	.827 (549-664)	2012	

SUN TEAM HIGHS

REBOUNDS

Game 53	5/17/08	vs. Atlanta
Half 31	5/24/03	vs. Los Angeles
Quarter 19	6/20/10	@ Phoenix
Overtime12	8/9/00	@ Miami (2OT)
Season 1,268	2006	

OFFENSIVE REBOUNDS

Game	24	8/3/10	@ Minnesota (OT)
Half	14	7/12/01	@ Charlotte
Quarter	11	6/5/18	@ Atlanta
Overtim	e 7	8/9/00	@ Miami (2OT)
Season	397	2014	

DEFENSIVE REBOUNDS

Game	37	8/20/17	vs. Phoenix*
Half	21	5/28/17	@ Chicago*
Quarter	14	6/7/09	@ New York
Overtim	1e 6	6/19/15	@ Phoenix (2OT)
Season	926	2006	

ASSISTS

Game 30	6/19/09	vs. Chicago
Half 18	8/13/10	vs. Seattle
Quarter 11	7/7/18	@ Las Vegas
Overtime5	6/19/15	@ Phoenix (2OT)
Season 630	2006	

PERSONAL FOULS

Game	35	6/22/18	@ Atlanta
Half	21	6/22/18	@ Atlanta
Quarter	[.] 13	7/19/15	@ Washington*
Overtim	1e 8	6/8/02	vs. Cleveland (3OT)
Season	678	2014	

STEALS

Game	17	6/1/01	vs. Los Angeles
Half	13	6/1/01	vs. Los Angeles
Quarter	- 8	7/16/17	vs. San Antonio
Overtin	1e 4	8/10/14	vs. Washington
Season	320	2001	-

TURNOVERS

Game	27	6/7/00	@ Cleveland (OT)
Half	16	6/15/00	@ Minnesota
Quarter	1 2	7/19/09	vs. Indiana
Overtin	1e 4	6/8/02	vs. Cleveland (3OT)
Season	540	2007	

BLOCKED SHOTS

Game	11	7/20/16
Half	8	6/4/05
Quarter	· 6	8/31/13
Overtime2		7/10/01
Season	156	2007

0/16 @ Dallas /05 vs. San Antonio 1/13 @ Phoenix 0/01 vs. Miami

SUN TEAM LOWS

CONNECTICUT SUN TEAM

POINTS

Game 41	6/27/01	vs. Cleveland
Half 15	9/1/15	@ Indiana
Quarter 4	7/20/13	@ San Antonio
Overtime1	7/30/09	@ Indiana
Season 2,140	2001	

SCORING AVERAGE

66.9 2001

MADE FIELD GOALS

Game	15	8/1/03	vs. Washington
Half	5	9/1/15	@ Indiana*
Quarter	r 1	9/1/15	@ Indiana*
Overtin	ne 0	8/22/10	@ New York
Season	768	2001	

FIELD GOAL ATTEMPTS

Game	43	7/30/00	@ Portland
Half	16	6/28/00	vs. Miami
Quarter	8	7/19/09	vs. Indiana
Overtim	ne4	6/14/16	vs. Washington*
Season	1,869	1999	C C

FIELD GOAL PERCENTAGE

Game .238 (15-63) **Season** .400 (936-2341) 8/1/03 vs. Washington 2013

MADE THREE-POINT FIELD GOALS Game 0 5/22/04 vs. Phoenix

Game	0	5/22/04 v
Half	0	Many Times
Quarter	• 0	Many Times
Overtin	1e 0	Many Times
Season	130	2005

THREE-POINT FIELD GOAL ATTEMPTS

Game	4	5/28/05	vs. Phoenix
Half	0	6/7/13	vs. Washington*
Quarter	- 0	Many Time	es
Overtin	1e 0	7/11/09	vs. Detroit *
Season	373	2005	

THREE-POINT FIELD GOAL PERCENTAGE

Game.000 (0-11) 5/22/04vs. PhoenixSeason.301 (141-468)2013

MADE FREE THROWS

Game	2	5/31/13	@ Chicago
Half	0	5/23/17	@ Minnesota*
Quarte	r 0	Many Time	es
Overtin	ne 0	Many Time	es
Season	397	2000	

FREE THROW ATTEMPTS

Game	2	8/15/07	@ Indiana
Half	0	7/10/14	@ Indiana
Quarter	0	Many Time	S
Overtim	e 0	Many Time	S
Season	545	2013	

FREE THROW PERCENTAGE

Game	.400 (2-5)	5/31/13	@ Chicago
Season	.692 (465-	672)	1999

SUN TEAM LOWS

REBOUNDS

Game	16	7/16/99	vs. Charlotte
Half	5	8/12/99	vs. Cleveland
Quarte	r 2	7/12/17	@ Seattle*
Overtin	ne 1	6/15/16	vs. Minnesota*
Season	915	2002	

OFFENSIVE REBOUNDS

 Game
 2
 8/14/15
 vs New York

 Half
 0
 8/14/15
 vs New York

 Quarter 0
 Many Times

 Overtime0
 Many Times

 Season
 319
 2000

DEFENSIVE REBOUNDS

Game 11	5/28/16	@ Seatlle*
Half 3	5/28/16	@ Seattle*
Quarter 0	8/26/16	vs. Minnesota*
Overtime1	6/15/16	vs. Minnesota*
Season 595	2002	

ASSISTS

Game	5	6/17/99	@ Detroit
Half	1	9/7/13	@ Indiana*
Quarte	r 0	Many time	es
Overtin	ne 0	Many Tim	es
Season	446	2002	

PERSONAL FOULS

Game	7	8/26/12	vs. Chicago
Half	2	7/20/13	@ San Antonio*
Quarter	• 0	Many Time	es
Overtin	1 e 8/21/12	vs. Tulsa*	
Season	530	2006	

ASSISTS

Game 5	6/17/99	@ Detroit
Half 1	9/7/13	@ Indiana*
Quarter 0	Many tim	es
Overtime0	Many Tim	ies
Season 446	2002	

PERSONAL FOULS

Game	7	8/26/12	vs. Chicago
Half	2	7/20/13	@ San Antonio*
Quarte	r 0	Many Tim	es
Overtir	ne0	8/21/12	vs. Tulsa*
Season	530	2006	

STEALS Game

Game	1	7/7/05	@ New York*
Half	0	Many Time	es
Quarte	r 0	Many Time	es
Overtin	ne 0	Many Time	es
Season	211	2008	

NENT INDIVIDUAL HIGHS PPONENT INDIVIDUAL 7/3/14 vs. Tulsa 30 Odyssey Sims 30

MINUTES

GAME

53 Chasity Melvin 6/8/02 vs. C	leveland (3OT)
50 Merlakia Jones 6/8/02 vs. C	leveland (3OT)
	ashington (2OT)
46 Sylvia Fowles 6/23/11 @ Ch	icago (2OT)
46 Jennifer Rizzotti 6/8/02 vs. C	leveland (3OT)

30-POINT CLUB

GAME

44	Betty Lennox	6/27/08	vs. Atlanta (OT)
36	Elena Delle Donne	6/13/18	vs. Washington
36	Angel McCoughtry	7/31/11	vs. Atlanta
36	Deanna Nolan	7/24/07	vs. Detroit
35	DeWanna Bonner	9/7/12	vs. Phoenix
35	Angel McCoughtry	9/6/11	@ Atlanta
35	Diana Taurasi	6/16/06	@ Phoenix
34	Aja Wilson	7/7/18	@ Las Vegas
34	Angel McCoughtry	6/23/13	vs. Atlanta
34	Katie Smith	7/10/03	@ Minnesota
33	Diana Taurasi	8/4/17	vs. Phoenix
33	Angel McCoughtry	8/23/15	vs. Atlanta
33	Maya Moore	5/18/14	@ Minnesota
33	Angel McCoughtry	8/14/13	vs. Atlanta
33	Candace Parker	6/13/12	vs. Los Angeles
32	Angel McCoughtry	7/7/10	@ Atlanta (OT)
32	Iziane Castro Marques	7/7/10	@ Atlanta (OT)
32	Angel McCoughtry	5/21/10	@ Atlanta
32	Rebekkah Brunson	9/1/09	@ Sacramento
32	Katie Douglas	7/30/09	@ Indiana (OT)
32	Diana Taurasi	6/18/08	@ Phoenix
32	Lisa Leslie	6/17//06	@ Los Angeles
32	Tamika Catchings	8/7/02	@ Indiana
31	Brittney Griner	9/1/17	@ Phoenix
31	Tina Charles	8/14/15	vs. Washington
31	Tamika Catchings	6/8/12	@ Indiana
31	Cappie Pondexter	8/22/10	@ New York (OT)
31	Lauren Jackson	8/5/10	@ Seattle
31	Candace Dupree	5/31/07	@ Chicago (OT)
30	Skylar Diggins	7/5/14	@Tulsa

- Angel McCoughtry 30
- 8/16/13 @ Atlanta

9/19/04 vs. Indiana

- Penny Taylor 7/6/07
- Tamika Catchings 30

TRIPLE-DOUBLES TOTAL

TOTAL	PLAYER
11 points; 11 assists;	Deanna Nolan
@ Detreit	

game 5/21/05

@ Phoenix (2OT)

@ Detroit 10 rebounds12 points;11 rebounds;10 blocks Margo Dydek 6/7/01 @Utah

DOUBLE-DOUBLES

CAREER

- Sylvia Fowles 14
- Tamika Catchings 11
- Cheryl Ford 11
- Erika de Souza 9
- 9 Lisa Leslie

POINTS

GAME 44 **HALF** 25 **QUARTER**19 **OVERTIME**12 (3OT)

6/27/08 **Betty Lennox** Angel McCoughtry 7/31/11 Angel McCoughtry 7/31/11 Penny Taylor 6/8/02

vs. Atlanta (OT) vs. Atlanta

vs. Atlanta

vs. Cleveland

OPPONENT INDIVIDUAL HIGHS

MADE FIELD GOALS

	JALJ		
GAME 17	Betty Lennox	6/27/08	vs. Atlanta (OT)
HALF 10	Liz Cambage	8/8/19	@ Dallas*
QUARTER 7	Liz Cambage	8/8/19	@ Dallas*
OVERTIME 4	Penny Taylor	6/8/02	vs. Cleveland (30T)
_		0/0/02	
FIELD GOAL AT			
GAME 33	Angel McCoughtry	6/23/13	vs. Atlanta
HALF 20	Alana Beard	8/14/09	@ Washington (201)
QUARTER 12	Angel McCoughtry	6/23/13	vs. Atlanta
OVERTIME7	Penny Taylor	6/8/02	vs. Cleveland (30T)
MOST FIELD GOA	L ATTEMPTS, AL		NIMUM 5 FIFLD
GOALS MADE)			
1.000 (8-8)	Crystal Langhorne	5/28/16	@ Seattle*
MOST FIELD GO	OAL ATTEMPTS,	NONE MA	DE
.000 (0-10)	Nicole Powell	6/24/05	@ Sacramento*
FIELD GOAL PERC		M 8 FIELD GOA	ALS MADE)
1.000 (8-8)	Crystal Langhorne	5/28/16	@ Seattle*
MADE THREE-P	, ,		
			147 L .
GAME 6	Kristi Toliver	6/13/18	vs. Washington
HALF 5	Diana Taurasi	7/13/18	vs. Phoenix*
QUARTER4	Shoni Schimmel	8/23/15	
OVERTIME2	Penny Taylor	6/8/02	vs. Cleveland (30T)
THREE-POINT FIEL	D GOAL ATTEM	PTS	
GAME 13	Diana Taurasi	8/7/11	@ Phoenix
HALF 9	Becky Hammon	7/17/09	@ San Antonio
QUARTER 7	Becky Hammon	7/17/09	@ San Antonio
OVERTIME 4	Shay Murphy	7/13/12	@ Chicago
THREE-POINT FIEL			0
POINT FIELD GOALS MA			INTOW 5 THREE
1.000 (6-6)	Tamika Catchings	7/3/02	vs. Indiana
MOST THREE-POIL	Ũ		
MADE	VI FIELD GOAL	41 I EIVIF I 3 ,	INCINE

.000 (0-7)	Epiphanny Prince	8/18/13	@ Chicago
------------	------------------	---------	-----------

MADE FREE THROWS

GAME 13	Tamika Catchings	7/30/09	@ Indiana (OT)
HALF 10	Brittney Griner	9/1/17	@ Phoenix*
QUARTER9	QUARTER 9 Diana Taurasi		@ Phoenix
OVERTIME7	Epiphanny Price	6/23/11	@ Chicago (2OT)
FREE THROW AT	EMPTS		
GAME 15	Monique Currie	9/13/08	vs. Washington
HALF 12	Nicky Anosike	8/7/09	@ Minnesota
QUARTER 10	Cappie Pondexter	6/15/14	vs New York*
OVERTIME 8	Epiphanny Price	6/23/11	@ Chicago (2OT)
FREE THROW PEI		IUM 10 FREE	THROWS MADE)
1.000 (12-12)	Swin Cash	7/1/11	vs. Seattle*
MOST FREE THRO	OW ATTEMPTS, N	IONE MAD	DE
.000 (0-4)	Jasmine Hassell	8/1/13	vs. Indiana
REBOUNDS			
GAME 22	Sylvia Fowles	5/31/13	@ Chicago
HALF 14	Sylvia Fowles	8/18/13	@ Chicago
QUARTER 10	Sylvia Fowles	5/31/13	@ Chicago
OVERTIME5	Marlies Askamp	8/9/00	@ Miami (2OT)
OFFENSIVE REBO	OUNDS		
GAME 10	Liz Cambage	7/19/13	@ Tulsa
HALF 6	Jessica Breland	9/7/13	@ Indiana*
QUARTER5	Liz Cambage	7/19/13	@ Tulsa
OVERTIME3	DeWanna Bonner	8/7/11	@ Phoenix
DEFENSIVE REBC	UNDS		
GAME 17	Elena Baranova	8/20/05	vs. New York
HALF 10	Tina Charles	7/19/17	@ New York*
QUARTER7	Sylvia Fowles	8/18/13	@ Chicago
OVERTIME 3	Tina Thompson	7/1/12	vs. Seattle

OPPONENT INDIVIDUAL HIGHS

ASSISTS

GAME 13 HALF 9 QUARTER 8	Courtney Vanderslo Courtney Vanderslo Lindsay Whalen		@ Chicago @ Chicago* @ Minnesota (OT)
OVERTIME4	Shalee Lehning	7/7/10	@ Atlanta
STEALS GAME 8	Tamika Catchings	7/13/05	@ Indiana
HALF 5 QUARTER5	Maya Moore Maya Moore	6/18/14 6/18/14	@ Minnesota @ Minnesota*
OVERTIME3	Kia Vaughn	6/14/16	vs. Washington (30T)*
TURNOVERS			
GAME 9 HALF 6 QUARTER5 OVERTIME3	Nikki Teasley Sylvia Folwes Charde Houston Sheri Sam	6/14/04 7/20/08 5/27/10 7/10/01	@ Los Angeles (OT) vs. Chicago vs. Minnesota vs. Miami
BLOCKED SHO GAME 10 HALF 6 QUARTER5 OVERTIME3	TS Margo Dydek Margo Dydek Kiah Stokes Crystal Robinson	6/7/01 6/7/01 7/16/15 7/29/99	@ Utah @ Utah @ New York vs. New York

OPPONENT TEAM HIGHS THREE-POINT FIELD GOAL PERCENTAGE (#

POINTS

GAME	111	8/3/10	@ Minnesota (OT)
HALF	65	6/13/18	vs. Washington
QUARTER	40	8/23/15	vs. Atlanta
OVERTIME	28	6/8/02	vs. Cleveland (3OT)
SEASON	2,715	2010	

MADE FIELD GOALS

GAME	43	6/23/11	@ Chicago (2OT)
HALF	24	8/10/18	vs. Chicago
QUARTER	15	7/30/10	vs. Atlanta
OVERTIME	8	6/8/02	vs. Cleveland (3OT)
SEASON	1,022	2017	

FIELD GOAL ATTEMPTS

GAME	96	7/6/07	@ Phoenix (2OT)
HALF	50	7/30/10	vs. Atlanta
QUARTER	26	8/8/18	@ Dallas
OVERTIME	18	6/8/02	vs. Cleveland (3OT)
SEASON	2,357	2006	

FIELD GOAL PERCENTAGE

 GAME
 .621 (36-58)
 7/1/03
 @ New York

 SEASON
 .443 (972-2,195)
 2014

MADE THREE-POINT FIELD GOALS

GAME	15	6/21/12	@ Indiana*
HALF	10	8/23/15	vs. Atlanta
QUARTER	7	8/23/15	vs. Atlanta
OVERTIME	4	6/8/02	vs. Cleveland (3OT)
SEASON	211	2012	

THREE-POINT FIELD GOAL ATTEMPTS

GAME	33	8/7/11	@ Phoenix (OT)
HALF	19	8/8/17	vs. Seattle
QUARTER	11	8/26/11	vs. Phoenix
	11	7/1/11	vs. Seattle
OVERTIME	7	6/8/02	vs. Cleveland (3OT)
SEASON	617	2012	

THREE-POINT FIELD GOAL PERCENTAGE (minimun 5 made)

iae)			
GAME	.833 (5-6)	8/21/99	@ Detroit
SEASON	.378 (145-384)	2004	

MADE FREE THROWS

GAME	33	8/29/09	@ Phoenix
HALF	26	5/29/14	@ Indiana*
QUARTER	15	8/18/13	@ Chicago
OVERTIME	10	8/3/10	@ Minnesota
SEASON	647	2016	

FREE THROW ATTEMPTS

GAME 44	7/12/02	vs. Charlotte
HALF 33	5/29/14	@ Indiana
QUARTER	23	6/16/06 @ Phoenix
OVERTIME	10	6/23/11 @ Chicago (2OT)
SEASON	792	2016

FREE THROW PERCENTAGE (MINIMUM 10 MADE)

GAME	1.000 (23-23)	7/13/14	vs. Los Angeles
SEASON	.817 (647-792)	2016	

OPPONENT TEAM HIGHS

REBOUNDS

GAME	62	7/19/13	@ Tulsa
HALF	33	7/19/13	@ Tulsa*
QUARTER	18	7/19/13	@ Tulsa*
OVERTIME	12	6/8/02	vs. Cleveland (3OT)
SEASON	1,279	2013	

OFFENSIVE REBOUNDS

GAME	25	7/19/13	@ Tulsa
HALF	14	7/19/13	@ Tulsa
QUARTER	10	6/28/11	vs. Los Angeles
OVERTIME	5	8/7/11	@ Phoenix (OT)
SEASON	379	2013	

DEFENSIVE REBOUNDS

GAME	40	7/7/10	@ Atlanta (OT)
HALF	23	7/28/09	vs. Phoenix
QUARTER	14	8/5/14	vs. Chicago
OVERTIME	7	7/13/08	@ Los Angeles
SEASON	945	2009	Ũ

ASSISTS

GAME	30	5/30/14	@ Chicago
HALF	18	8/3/10	@ Minnesota (OT)
QUARTER	10	8/25/17	vs. Chicago*
OVERTIME	5	8/19/11	@ Atlanta (OT)
SEASON	625	2010	

PERSONAL FOULS

GAME	34	6/27/08	vs. Atlanta (OT)
HALF	22	9/19/04	vs. Indiana
QUARTER	12	6/29/13	vs. Phoenix
OVERTIME	11	6/27/08	vs. Atlanta (OT)
SEASON	703	2008	

STEALS

GAME	19	7/13/05	@ Indiana
HALF	13	8/6/05	@ Indiana
QUARTER	6	9/3/17	@ Los Angeles*
OVERTIME	3	6/7/00	@ Cleveland
SEASON	298	2001	

TURNOVERS

GAME	26
HALF	17
QUARTER	10
OVERTIME	4
SEASON	549

BLOCKED SHOTS

GAME	12
HALF	8
QUARTER	5
OVERTIME	3
SEASON	152

8/17/14 vs. Atlanta* 6/7/14 vs. Indiana 6/7/14 vs. Indiana 7/22/15 @ Minnesota* 2009

5/21/14	@ Chicago
5/21/14	@ Chicago*
8/16/13	@ Atlanta
7/29/99	vs. New York
2016	

OPPONENT TEAM LOWS

OPPONENT TEAM LOWS

POINTS

GAME	43	9/3/04	vs. New York
HALF	17	7/20/07	vs. Seattle
QUARTER	4	8/3/06	vs. Los Angeles
OVERTIME	2	6/19/15	@ Phoenix
SEASON	2,205	2001	

MADE FIELD GOALS

GAME	16	7/12/02	vs. Charlotte
HALF	6	8/13/09	vs. Seattle
QUARTER	1	8/9/06	@ Indiana
OVERTIME	1	6/26/15	vs. Los Angeles *
SEASON	804	2002	Ũ

FIELD GOAL ATTEMPTS

GAME	45	7/8/02	vs. Washington*
HALF	19	8/11/01	vs. Miami
QUARTER	8	6/7/14	vs. Indiana*
OVERTIME	4	7/30/09	@ Indiana (OT)
SEASON	1,831	2001	

FIELD GOAL PERCENTAGE

GAME	254 (16-63) 7/21/01	vs. Minnesota
SEASON	.398 (835-2,100)	2005

MADE THREE-POINT FIELD GOALS

GAME	0	6/11/15 vs.Chicago*
HALF	0	Many Times
QUARTER	0	Many Times
OVERTIME	0	Many Times
SEASON	122	2005

THREE-POINT FIELD GOAL ATTEMPTS

GAME	1	8/6/13 vs. Los Angeles
HALF	0	Many Times
QUARTER	0	Many Times
OVERTIME	0	Many Times
SEASON	384	2004

THREE-POINT FIELD GOAL PERCENTAGE

GAME	.000 (0-14)	8/9/09	vs. Washington
SEASON	.305 (122-400)	2005	

MADE FREE THROWS

GAME	2	7/25/17 vs. Chicago*
HALF	0	Many Times
QUARTER	0	Many Times
OVERTIME	0	6/14/16 vs. Washington (3OT)*
SEASON	358	2006

FREE THROW ATTEMPTS

GAME	2	6/24/03 @ Washington
HALF	0	8/15/17 @ Atlanta*
QUARTER	0	Many Times
OVERTIME	0	6/14/16 vs. Washington (3OT)*
SEASON	495	2000

FREE THROW PERCENTAGE

GAME	.400 (2-5)	7/25/17	vs. Chicago*
SEASON	.709 (431-0	608)	1999

REBOUNDS

GAME	13	8/11/01	vs. Miami
HALF	4	8/11/01	vs. Miami
QUARTER	2	6/30/15	vs Indiana*
OVERTIME	1	6/19/15	vs Indiana*
SEASON	975	2001	

OPPONENT TEAM LOWS

OFFENSIVE REBOUNDS

GAME	1	8/4/15 vs. San Antonio*	
HALF	0	Many Times	
QUARTER	0	Many Times	
OVERTIME	0	Many Times	
SEASON	282	2016	

DEFENSIVE REBOUNDS

GAME	10	6/9/01	vs. Charlotte
HALF	2	9/13/08	vs. Washington
QUARTER	0	8/15/14	vs. Washington*
OVERTIME	0	5/31/07	@ Chicago
SEASON	659	2001	

ASSISTS

GAME	4	6/24/05	@ Sacramento
HALF	1	6/24/05	@ Sacramento
QUARTER	0	7/2/16	@ Dallas*
OVERTIME	0	7/15/16	vs. Los Angeles*
SEASON	495	2005	-

PERSONAL FOULS

GAME	8	9/4/15	@ San Antonio
HALF	2	8/29/15	vs New York
QUARTER	0	9/1/15	@ Indiana
OVERTIME	0	8/7/11	@ Phoenix (OT)
SEASON	550	2015	

STEALS

GAME	0	6/1/03 @ San Antonio	
HALF	0	Many Times	
QUARTER	0	Many Times	
OVERTIME	0	Many Times	
SEASON	239	2004	

TURNOVERS

GAME	4	7/7/05 @ New York
HALF	1	6/22/06 vs. Minnesota*
QUARTER	0	Many Times
OVERTIME	0	Many Times
SEASON	425	2005

BLOCKED SHOTS

GAME	0
HALF	0
QUARTER	0
OVERTIME	0
SEASON	79
* most recent	

Many Times Many Times Many Times 2005

MISCELLANEOUS

MISCELLANEOUS REGULAR SEASON RECORDS

LARGEST MARGIN OF VICTORY

42 (97-55)	6/15/12	vs. New York
34 (81-47)	8/26/05	vs. Washington
3 (100-67)	5/17/08	vs. Atlanta
31 (79-48)	9/4/11	vs. Washington
30 (91-61)	6/19/09	vs. Chicago

LARGEST MARGIN OF DEFEAT

34 (95-61)	6/21/12	@ Indiana
32 (94-62)	7/30/10	vs. Atlanta
31 (88-57)	8/16/13	@ Atlanta
29 (75-46)	5/27/08	vs. Indiana
28 (84-56)	6/14/03	@ Cleveland

LARGEST LEAD AT HALFTIME

34 (61-27)	6/15/12	vs. New York
29 (54-25)	8/28/08	@ Indiana
25 (49-24)	8/4/07	vs. Indiana
20 (47-27)	6/20/06	@ Charlotte
20 (47-27)	6/20/05	@ Los Angeles

LARGEST DEFICIT AT HALFTIME

27 (57-30)	6/21/12	@ Indiana
24 (53-29)	7/1/10	@ Chicago
24 (41-17)	6/8/00	vs. Minnesota
23 (53-30)	7/13/11	@ Indiana
22 (58-36)	8/3/10	@ Minnesota (OT)
22 (46-24)	5/27/08	vs. Indiana

LARGEST DEFICIT AT HALFTIME OVERCOME TO WIN GAME

2011

17 (Trailed: 46-29) 7/8/06 vs. Phoenix (Won: 82-77)

BEST RECORD

26-8 (.765)	2006
26-8 (.765)	2005

BEST HOME RECORD

15-2 (.882)

MISCELLANEOUS

MOST OVERTIME LOSSES IN SEASON

MOST OV	ERTIME LOSSES I	N SEASON
4	2010	
4	2009	
		GAMES
2	2011	
-	2004	
5	JTIVE DOUBLE-DI(5/20/06-6/	
CONSECU	JTIVE DOUBLE-DI	GIT LOSSES
6	8/25/09- 9/	/11/09
MOST PO	INTS BY SUN STAI	RTERS
101	@ Los Angeles	7/7/07
LEAST PO	INTS BY SUN STA	RTERS
27	vs. Atlanta	7/30/10
27	@ Chicago	8/1/09
MOST PO	INTS BY SUN BEN	СН
53	@ Minnesota (OT)	8/3/10
LEAST PO	INTS BY SUN BEN	ICH
0	vs. Washington	8/1/03
MOST PO	INTS BY OPPONE	NT STARTERS
106	@ Phoenix (2OT)	7/6/07
LEAST PO	INTS BY OPPONE	NT STARTERS
16	vs. Seattle	8/13/10
MOST PO	INTS BY OPPONE	NT BENCH
56	vs. Atlanta	7/31/11
LEAST PO	INTS BY OPPONE	NT BENCH
0	@ Indiana	8/25/03
0	@ Indiana	8/7/02

NUMBER OF TIMES IN SUN HISTORY...

Seven Players in Double Figure	s: 1
Six Players in Double Figures:	6
Five Players in Double Figures:	62
All Starters in Double Figures:	19
No Starters in Double Figures:	2
No Player in Double Figures:	1 (6/27/01 vs. Cleveland)

NUMBER OF TIMES IN SUN OPPONENTS HISTORY...

Seven Players in Double Figures: Six Players in Double Figures: 4 Five Players in Double Figures: 43 All Starters in Double Figures: 10 No Starters in Double Figures: 8 No Player in Double Figures: 3

0

MISCELLANEOUS

HIGH SCORERS VS. OPPONENTS REGULAR SEASON

SUN HIGH SCORER

Atlanta	30	Asjha Jones	6/28/08
Charlotte 29		Nykesha Sales	8/9/03
Chicago	33	Renee Montgomery	6/23/11
Cleveland	35	Shannon Johnson	6/8/02 (3OT)
Detroit	33	Lindsay Whalen	7/24/07
Houston	31	Shannon Johnson	5/30/03
Indiana	32	Nykesha Sales	8/15/07
Los Angeles	s 29	Nykesha Sales	6/15/99
Miami	23	Taj McWilliams-Frankli	n8/9/00 (2OT)
Minnesota	33	Renee Mongtomery	8/3/10 (OT)
New York	31	Nykesha Sales	8/12/03
Phoenix 30 K		Kara Lawson	9/12/12
Portland 21		Nykesha Sales	8/1/01
Sacramento 31		Shannon Johnson	7/24/99
San Antonio	526	Nykesha Sales	7/24/04
Seattle	26	Katie Douglas	7/16/06
Tulsa	24	Tina Charles	7/6/12
Utah	24	Alyssa Thomas	7/3/14
	21	Shannon Johnson	7/19/02
21		Nykesha Sales 7/10/99	
	21	Sheri Sam 6/12/99	
Washington	33	Lindsay Whalen	7/13/08

OPPONENT HIGH SCORER

Atlanta	44	Betty Lennox	6/27/08
Charlotte	25	Andrea Stinson	6/9/01
Chicago	29	Candace Dupree	5/31/07 (OT)
Cleveland	27	Penny Taylor	6/8/02 (3OT)
Detroit	36	Deana Nolan	7/24/07
Houston	25	Tina Thompson	6/7/03
	25	Sheryl Swoopes	8/3/02
Indiana	32	Katie Douglas	7/30/09
	32	Tamika Catchings	8/7/02
Los Angeles	33	Candace Parker	6/13/12
Miami	26	Sheri Sam	7/10/01 (OT)
Minnesota	34	Katie Smith	7/10/03
New York	31	Cappie Pondexter	8/22/10 (OT)
Phoenix	35	DeWanna Bonner	9/7/12
	35	Diana Taurasi	6/16/06
Portland	27	Sophia Witherspoon	7/30/00
Sacramento	32	Rebekkah Brunson	9/1/09
San Antonic	27	Kayla McBride	8/1/14
Seattle	30	Odyssey Sims	7/3/14
	30	Skylar Diggins	7/5/14
Tulsa	26	Ivory Latta	6/12/11
Utah	23	Natalie Williams	7/23/00
	23	Natalie Williams	7/10/99
Washington	29	Alana Beard	6/11/06
0	29	Chamique Holdsclaw	5/31/00
		•	

CAREER PLAYOFF LEADERS

20-POINT CLUB

TOTAL	PLAYER	DATE	OPPONEN
332	Nykesha Sales	10/10/04	@ Seattle
27	Courtney Williams	8/23/18	vs. Phoenix
27	Katie Douglas	8/27/07	@ Indiana
27	Lindsay Whalen	9/2/05	vs. Detroit
25	Tina Charles	9/29/12	@ New York
25	Nykesha Sales	8/23/07	vs. Indiana
24	Taj McWilliams-Franklin	9/15/05	vs. Sacramento
24	Taj McWilliams-Franklin	9/8/05	vs. Indiana
23	Nykesha Sales	9/14/05	vs. Sacramento
22	Lindsay Whalen	8/18/06	@ Washington
22	Nykesha Sales	9/5/03	vs. Detroit
21	Asjha Jones	8/25/07	@ Indiana
21	Lindsay Whalen	8/27/07	@ Indiana
21	Asjha Jones	9/20/05	@ Sacramento
21	Lindsay Whalen	9/27/04	vs. Washington
20	Alyssa Thomas	9/10/17	vs. Phoenix
20	Asjha Jones	9/29/12	@ New York
20	Asjha Jones	8/23/07	vs. Indiana
20	Taj McWilliams-Franklin	8/28/03	vs. Charlotte

IT

DOUBLE-DOUBLES TOTAL **PLAYER**

18 points; 10 rebounds 17 points; 10 rebounds 18 points; 15 rebounds 25 points; 14 rebounds 13 points; 17 rebounds 13 points; 11 rebounds 21 points; 10 rebounds 20 points; 10 rebounds 13 points; 10 assists 11 points; 11 rebounds 12 points; 14 rebounds 10 points; 14 rebounds 10 points; 10 rebounds 10 points; 10 rebounds 10 points; 10 rebounds 10 points; 10 rebounds	Tina Charles Asjha Jones Tina Charles Tina Charles Tina Charles Tina Charles Asjha Jones Lindsay Whalen Asjha Jones Lindsay Whalen Margo Dydek Taj McWilliams-Franklin Taj McWilliams-Franklin Taj McWilliams-Franklin Taj McWilliams-Franklin
	5
14 points; 10 rebounds 10 points; 11 rebounds	Taj McWilliams-Franklin Taj McWilliams-Franklin
17 points; 13 rebounds	Taj McWilliams-Franklin
16 points; 10 rebounds	Taj McWilliams-Franklin

10/11/12	vs. Indiana
10/8/12	@ Indiana
10/5/12	vs. Indiana
9/29/12	@ New York
9/18/11	@ Atlanta
9/22/08	vs. New York

DATE

9/7/03

OPPONENT

@ Indiana (OT) 8/27/07 8/23/07 vs. Indiana (3OT) vs. Indiana (3OT) 8/23/07 8/23/07 vs. Indiana (3OT) 8/20/06 vs. Washington @ Washington 8/18/06 9/20/05 @ Sacramento 9/18/05 @ Sacramento 10/1/04 @ New York vs. Washington 9/29/04

@ Detroit 8/11/00 vs. Cleveland

GAMES

TOTAL **PLAYER**

- 34 Asiha Jones
- 31 Nykesha Sales
- 28 Taj McWilliams-Franklin
- 27 Katie Douglas
- 26 Lindsay Whalen

MINUTES

TOTAL **PLAYER**

- Nykesha Sales 1,024
- 928 Taj McWilliams-Franklin
- 910 Katie Douglas
- 885 Asjha Jones
- 829 Lindsay Whalen

POINTS

TOTAL **PLAYER**

- 382 Taj McWilliams-Franklin
- 375 Nykesha Sales
- Asjha Jones 356
- 328 Lindsay Whalen
- 307 Katie Douglas

SCORING AVERAGE (MINIMUM 10 GAMES)

PLAYER	GP	POINTS	AVG.
Taj McWilliams-Frai	nklin28	382	13.6
Lindsay Whalen	26	328	12.6
Nykesha Sales	31	375	12.1
Katie Douglas	27	307	11.4
Asjha Jones	34	356	10.5

FIELD GOALS MADE

TOTAL PLAYER

- 153 Asiha Jones
- 152 Taj McWilliams-Franklin
- 132 Nykesha Sales
- 100 Katie Douglas
- 94 Lindsay Whalen

FIELD GOALS ATTEMPTED

2

- 353 Asiha Jones
- 343 Nykesha Sales
- 329 Taj McWilliams-Franklin
- Katie Douglas 260
- 251 Lindsay Whalen

FIELD GOAL PERCENTAGE (MINIMUM 20 MADE FIELD GOALS)

PL	AY	ER
	Tai	McV

AYER	GM-A	FG%
Taj McWilliams-Franklin	152-329	.462
Wendy Palmer	31-71	.437
Kara Lawson	27-62	.435
Asjha Jones	153-353	.433
Tina Charles	48-113	.425
Margo Dydek	46-111	.414

THREE-POINT FIELD GOALS MADE

TOTAL **PLAYER**

- 45 Katie Douglas
- 40 Nykesha Sales
- Lindsay Whalen 20
- 17 Kara Lawson
- 10 Renee Montgomery
- 10 Erin Phillips

THREE-POINT FIELD GOALS ATTEMPTED

TOTAL PLAYER

- 142 Katie Douglas
- Nykesha Sales 107
- Lindsay Whalen 72
- 37 Kara Lawson
- 26 Renee Montgomery
- 23 Shannon Johnson

THREE-POINT FIELD GOAL PERCENTAGE

(MINIMUM 5 FIELD GOALS MADE)

PLAYER	FGM-A	A FG%
Erin Phillips	10-19	.526
Kara Lawson	17-37	.459
Renee Montgomery	10-26	.385
Allison Hightower	5-13	.385
Nykesha Sales	40-107	.374
Tan White	5-14	.357
Katie Douglas	45-142	.317
Brooke Wyckoff	5-16	.313
Shannon Johnson	7-23	.304

FREE THROWS MADE

TOTAL **PLAYER**

- 120 Lindsav Whalen Taj McWilliams-Franklin 75
- 71 Nykesha Sales
- 62 Katie Douglas
- 48 Asiha Jones

FREE THROWS ATTEMPTED

TOTAL **PLAYER**

- 151 Lindsay Whalen Tai McWilliams-Franklin
- 97 97 Nykesha Sales
- 77
- Katie Douglas
- 76 Asjha Jones

FREE THROW PERCENTAGE

(MINIMUM 10 FREE THROWS MADE)

PLAYER	FGM-A	FG%
Kara Lawson	17-18	.944
Renee Montgomery	12-14	.857
Katie Douglas	62-77	.805
Lindsay Whalen	120-151	.795
Taj McWilliams-Franklin	75-97	.773
Nykesha Sales	71-97	.732
Margo Dydek	18-26	.692

REBOUNDS

Asiha Jones

Nykesha Sales

Shannon Johnson

TOTAL **PLAYER**

- 234 Tai McWilliams-Franklin
- 162 Asiha Jones
- Nykesha Sales 142
- 110 Katie Douglas
- Margo Dydek 97

REBOUND AVERAGE (MINIMUM 25)

PLAYER
Tina Charles
Taj McWilliams-Franklin
Margo Dydek

TOTAL AVERAGE 74 10.6 234 8.4 97 6.1 162 4.8 33 4.7 142 4.6

OFFENSIVE REBOUNDS

TOTAL **PLAYER**

- 72 Taj McWilliams-Franklin
- 61 Asjha Jones
- 35 Nykesha Sales
- 35 Katie Douglas
- 28 Tina Charles
- 23 Margo Dydek

DEFENSIVE REBOUNDS

TOTAL PLAYER

- 162 Taj McWilliams-Franklin
- Nykesha Sales 107
- 101 Asjha Jones
- Lindsay Whalen 77
- 75 Katie Douglas

ASSISTS

TOTAL **PLAYER**

- Lindsay Whalen 102
- 72 Katie Douglas
- Nykesha Sales 66
- Asjha Jones 60
- 49 Taj McWilliams-Franklin

ASSIST AVERAGE (MINIMUM 25)

PLAYER	TOTAL	AVERAGE
Shannon Johnson	33	4.7
Lindsay Whalen	102	3.9
Renee Montgomery	26	3.7
Kara Lawson	26	3.7
Katie Douglas	72	2.6
Nykesha Sales	66	2.1

PERSONAL FOULS

TOTAL PLAYER

- 84 Asjha Jones
- 82 Nykesha Sales
- 80 Taj McWilliams-Franklin
- 60 Lindsay Whalen
- 53 Katie Douglas

STEALS

TOTAL PLAYER

- 57 Nykesha Sales
- 38 Katie Douglas
- 31 Taj McWilliams-Franklin
- 26 Lindsay Whalen
- 21 Asjha Jones

TURNOVERS

TOTAL PLAYER

- 73 Lindsay Whalen
- 64 Asjha Jones
- 63 Nykesha Sales
- 51 Katie Douglas
- 49 Taj McWilliams-Franklin

BLOCKED SHOTS

- TOTAL PLAYER
 - 35 Margo Dydek
 - 26 Taj McWilliams-Franklin
 - 20 Nykesha Sales
 - 18 Tina Charles
 - 15 Asjha Jones

SUN INDIVIDUAL PLAYOFF HIGHS

SUN INDIVIDUAL PLAYOFF HIGHS

GAME	TOTAL	PLAYER	DATE	OPPONENT
	48	Katie Douglas	8/23/07	vs. Indiana (3OT)
	48	Lindsay Whalen	8/23/07	vs. Indiana (3OT)
	47	Asjha Jones	8/23/07	vs. Indiana (3OT)
	47	Nykesha Sales	8/23/07	vs. Indiana (3OT)
	44	Asjha Jones	8/27/07	@ Indiana (OT)
	43	Katie Douglas	8/27/07	@ Indiana (OT)

POINTS

GAME	TOTAL	PLAYER	DATE	OPPONENT
	32	Nykesha Sales	10/10/04	@ Seattle
	27	Courtney William	ns8/23/18	vs. Phoenix
	27	Katie Douglas	8/27/07	@ Indiana (OT)
	27	Lindsay Whalen	9/2/05	vs. Detroit
	25	Tina Charles	9/29/12	@ New York
	25	Nykesha Sales	8/23/07	vs. Indiana (3OT)
HALF	21	Nykesha Sales	10/10/04	@ Seattle
QUART	ER 12	Asjha Jones	9/29/12	@ New York
	12	Lindsay Whalen	8/27/07	@ Indiana (OT)
OT	5	Katie Douglas	8/27/07	@ Indiana (OT)
	5	Lindsay Whalen	8/23/07	vs. Indiana (3OT)
	5	Katie Douglas	9/10/05	vs. Indiana (OT)

SINGLE POSTSEASON SCORING AVERAGE

18.6	Tina Charles	2012
17.3	Katie Douglas	2007
16.3	Taj McWilliams-Franklin	2003
15.9	Taj McWilliams-Franklin	2005
15.6	Asjha Jones	2007

MADE FIELD GOALS

GAME	TOTAL	PLAYER	DATE	OPPONENT
	14	Nykesha Sales	10/10/04	@ Seattle
	10	Courtney William	ns 8/23/18	vs. Phoenix
	10	Tina Charles	9/29/12	@ New York
	10	Asjha Jones	8/27/07	@ Indiana (OT)
	9	Lindsay Whalen	8/27/07	@ Indiana (OT)
	9	Katie Douglas	8/27/07	@ Indiana (OT)*
HALF	9	Nykesha Sales	10/10/04	@ Seattle
QUARTE	R 5	Asjha Jones	9/29/12	@ New York*
OT	2	Nykesha Sales	8/27/07	@ Indiana (OT) *

FIELD GOAL ATTEMPTS

GAME	TOTAL	PLAYER	DATE	OPPONENT
	23	Courtney Williar	ns 8/23/18	vs. Phoenix
	22	Asjha Jones	8/23/07	vs. Indiana (3OT)
	22	Nykesha Sales	10/10/04	@ Seattle
	21	Asjha Jones	9/18/11	@ Atlanta
	21	Katie Douglas	8/23/07	vs. Indiana (3OT)
	21	Adrienne Johnse	on8/13/00	@ Cleveland
HALF	14	Adrienne Johnso	on8/13/00	@ Cleveland
QUARTE	ER 9	Courtney Williar	ns 8/23/18	vs. Phoenix
OT	4	Lindsay Whalen	8/23/07	vs. Indiana (3OT)

FIELD GOAL PERCENTAGE

(MINIMUM SEVEN FIELD GOALS MADE)

GAME	TOTAL	PLAYER	DATE	OPPONENT
	1.000 (7-7)	Taj McWilliams-Frankli	in8/11/00	vs. Cleveland
	.700 (7-10)	Asjha Jones	10/8/12	@ Indiana
	.677 (8-12)	Asjha Jones	9/29/12	@ New York
	.667 (8-12)	Asjha Jones	9/20/05	@ Sacramento
	.636 (14-22	2)Nykesha Sales	10/10/04	@ Seattle
		Taj McWilliams-Frankli		@ Sacramento
	.636 (7-11)	Taj McWilliams-Frankli	in8/28/03	vs. Charlotte

MADE THREE-POINT FIELD GOALS

GAME	TOTAL 5 4 4 4	PLAYER Katie Douglas Courtney Willian Kara Lawson Nykesha Sales	9/29/12	OPPONENT @ Indiana (OT) vs. Phoenix @ New York vs. Sacramento
HALF QUARTEF	4 4 4 3	Katie Douglas Nykesha Sales Shannon Johnso Courtney Willian Courtney Willian	8/31/05 10/10/04 on9/7/03 ns 8/23/18	 @ Detroit @ Seattle @ Detroit vs. Phoenix* vs. Phoenix *
OT	1	Katie Douglas	8/27/07	@ Indiana (OT) *

SUN INDIVIDUAL PLAYOFF HIGHS

THREE-POINT FIELD GOAL ATTEMPTS

GAME	TOTAL	PLAYER	DATE	OPPONENT
	12	Katie Douglas	8/27/07	@ Indiana (OT)
	12	Katie Douglas	8/23/07	vs. Indiana (30T)
	9	Kara Lawson	9/29/12	@ New York
	9	Katie Douglas	8/27/06	vs. Detroit
	9	Katie Douglas	8/20/06	vs. Washington
	8	Kara Lawson	10/11/12	vs. Indiana
	8	Katie Douglas	8/31/05	@ Detroit
HALF	7	Kara Lawson	9/29/112	@ New York
QUAR	TER 4	Kara Lawson	9/29/12	@ New York *
OT	3	Lindsay Whalen	8/23/07	vs. Indiana (3OT)

THREE POINT FIELD GOAL PERCENTAGE (MINIMUM THREE FIELD GOALS MADE)

GAME	TOTAL	PLAYER	DATE	OPPONENT
	1.000 (3-3)) Nykesha Sales	9/10/05	vs. Indiana (OT)
	.750 (3-4)	Tan White	10/5/12	vs. Indiana
	.750 (3-4)	Brooke Wyckoff	9/15/05	vs. Sacramento(OT)
	.667 (4-6)	Nykesha Sales	10/10/04	@ Seattle
	.600 (3-5)	Kara Lawson	10/8/12	@ Indiana
	.600 (3-5)	Nykesha Sales	9/15/05	vs. Sacramento(OT)
	.600 (3-5)	Nykesha Sales	10/12/04	@ Seattle

MADE FREE THROWS

GAME	TOTAL	PLAYER	DATE
	15	Lindsay Whalen	9/2/05
	15	Lindsay Whalen	9/27/04
	10	Nykesha Sales	9/5/03
	9	Lindsay Whalen	9/29/04
	9	Taj McWilliams-Frankli	n9/8/05
HALF	11	Lindsay Whalen	9/27/04
QUART	ER 6	Tina Charles	10/5/12
OT	5	Katie Douglas	9/10/05

OPPONENT

vs. Detroit
vs. Washington
vs. Detroit
vs. Washington
@ Indiana
vs. Washington
vs. Indiana
vs. Indiana

FREE THROW ATTEMPTS

GAME	TOTAL	PLAYER	DATE	OPPONENT
	17	Lindsay Whalen	9/2/05	vs. Detroit
	16	Lindsay Whalen	9/27/04	vs. Washington
	12	Lindsay Whalen	8/20/06	vs. Washington
	11	Taj McWilliams-Frankli	in9/15/05	vs. Sacramento(OT)
	10	Lindsay Whalen	9/10/05	vs. Indiana (OT)*
HALF	12	Lindsay Whalen		vs. Washington
QUART	ER 8	Lindsay Whalen	8/20/06	vs. Washington
OT	8	Katie Douglas	9/10/05	vs. Indiana

FREE THROW PERCENTAGE

(MINIMUM EIGHT FREE THROWS MADE)

GAME	TOTAL	PLAYER	DATE
		0)Nykesha Sales	9/5/03
	1.000 (9-9)	Taj McWilliams-Frankli	n9/8/05
	.938 (15-16) Lindsay Whalen	9/27/04
	.900 (9-10)	Lindsay Whalen	9/29/04
	.882 (15-17) Lindsay Whalen	9/2/05

REBOUNDS

HAI F

OT

QUARTER 8

GAME

TOTAL	PLAYER	DATE
17	Tina Charles	9/18/11
16	Taj McWilliams-Frank	lin9/15/05
15	Jonquel Jones	9/10/17
15	Tina Charles	10/5/12
14	Tina Charles	9/29/12
14	Taj McWilliams-I	Franklin
14	Taj McWilliams-I	Franklin
12	Jonquel Jones	9/10/17
8	Tina Charles	
6	Taj McWilliams-Frank	lin9/15/05

OPPONENT

OPPONENT

vs. Washington vs. Washington

vs. Detroit @ Indiana

vs. Detroit

@ Atlanta vs. Sacramento(OT) vs. Phoenix vs. Indiana @ New York 8/20/06 vs. Washington 8/18/06@Washington vs. Phoenix @ Atlanta vs. Sacramento

SUN INDIVIDUAL PLAYOFF HIGHS

OFFENSIVE REBOUNDS

GAME	TOTAL	PLAYER	DATE
	7	Tina Charles	10/5/12
	6	Margo Dydek	8/20/06
	6	Taj McWilliams-Frank	lin10/1/04
	5	Jonquel Jones	9/10/17
HALF	5	Tina Charles	10/5/12
QUART	ER 4	Tina Charles	10/11/12
	4	Margo Dydek	8/20/06
OT	1	Asjha Jones	8/23/07

DEFENSIVE REBOUNDS

GAME	TOTAL	PLAYER	DATE
	13	Tina Charles	9/18/11
	12	Taj McWilliams-Franklir	19/15/05
	10	Jonquel Jones	9/10/17
HALF	8		9/10/17
	8	Tina Charles	9/18/11
QUARTER	7	Tina Charles	9/18/11
OT	6	Taj McWilliams-Franklir	19/15/05

ASSISTS

GAME	TOTAL	PLAYER	DATE	OPPONENT
	10	Lindsay Whalen	8/23/07	vs. Indiana (3
	9	Lindsay Whalen	10/8/04	vs. Seattle
	8	Shannon Johnson	n8/30/03	@ Charlotte
	7	Jonquel Jones	8/23/18	vs. Phoenix*
HALF	7	Shannon Johnson		@ Cleveland
QUARTER	4	Allison Hightowe	r10/5/12	vs. Indiana
	4	Allison Hightowe	r9/29/12	@ New York
OT	3	Asjha Jones	8/27/07	@ Indiana (O

OPPONENT vs. Indiana vs. Washington @ New York vs. Phoenix * vs. Indiana vs. Indiana vs. Washington vs. Indiana (3OT)*

OPPONENT

@ Atlanta vs. Sacramento(OT) vs. Phoenix* vs. Phoenix @ Atlanta @ Atlanta vs. Sacramento

Т 3OT) CTC

STEALS

GAME	TOTAL	PLAYER	DATE	OPPONENT
	8	Katie Douglas	8/23/07	vs. Indiana (3OT)
	7	Nykesha Sales	9/27/04	vs. Washington
	4	Nykesha Sales	8/20/06	vs. Washington *
HALF	5	Katie Douglas	8/23/07	vs. Indiana (3OT)
	5	Nykesha Sales	9/27/04	vs. Washington
QUARTE	ER 4	Katie Douglas	8/23/07	vs. Indiana (3OT)
OT	2	Katie Douglas	9/15/05	vs. Sacramento

TURNOVERS

GAME

OT

TOTAL PLAYER 7 Katie Douglas 7 7 Katie Douglas 5 HALF Katie Douglas 6 **QUARTER 5** Katie Douglas 1

BLOCKED SHOTS

GAME	TOTAL	PLAYER
	4	Tina Char
HALF	4	Tina Char
QUARTER	4	Tina Char
OT	1	Le'Coe W

8/27/07 Lindsay Whalen 8/27/06 8/18/06 Tamika Whitmore 9/18/08 8/18/06 8/27/07 Lindsay Whalen 8/27/07

DATE

OPPONENT

OPPONENT

vs. Detroit

@ Indiana (OT)

@ Washington

@ Washington

@ Indiana (OT)

@ Indiana (OT)*

vs. New York

vs. Indiana* vs. Indiana vs. Indiana 9/10/05 vs. Indiana

DATE rles 10/5/12 rles 10/5/12 10/5/12 rles

Villingham

SUN TEAM PLAYOFF HIGHS

SUN TEAM PLAYOFF HIGHS

LARGEST MARGIN OF VICTORY

GAME	TOTAL	SCORE	DATE	OPPONENT
	20	76-56	9/29/04	vs. Washington
	15	76-61	8/18/06	@ Washington
	13	75-62	9/29/12	@ New York
	12	76-64	10/5/12	vs. Indiana
	11	73-62	8/31/05	@ Detroit

LARGEST LEAD AT HALFTIME

GAME	TOTAL	SCORE	DATE	OPPONENT
	17	40-23	8/30/03	@ Charlotte
	16	41-25	9/29/04	vs. Washington
	12	44-32	8/27/07	@ Indiana (OT)
	12	29-17	10/1/04	@ New York
	11	42-31	9/2/05	vs. Detroit

POINTS

GAME	TOTAL	DATE	OPPONENT
	93	8/23/07	vs. Indiana (30T)
	88	8/27/07	@ Indiana (OT)
	86	8/23/19	vs. Phoenix
	84	9/16/11	vs. Atlanta
	83	9/10/17	vs. Phoenix
	80	9/27/04	vs. Washington
	77	8/26/06	vs. Detroit
	77	9/15/05	vs. Sacramento (OT)
	77	9/10/05	vs. Indiana (OT)
HALF	50	9/10/17	vs. Phoenix
QUARTER	29	9/10/17	vs. Phoenix
	29	8/27/07	@ Indiana (OT)
OT	17	9/10/05	vs. Indiana

MADE FIELD GOALS

GAME	TOTAL 36	DATE 8/27/07	OPPONENT @ Indiana (OT)
	35	8/23/18	vs. Phoenix
	35	8/23/07	vs. Indiana (30T)
	33	8/18/06	@ Washington
	32	9/10/17	vs. Phoenix
	30	9/7/03	@ Detroit
HALF	19	8/23/18	vs. Phoenix
	19	9/10/17	vs. Phoenix
QUARTE	R 12	9/10/17	vs. Phoenix
	12	8/27/07	@ Indiana (OT)
OT	5	8/27/07	@ Indiana (OT)

FIELD GOAL ATTEMPTS

GAME	TOTAL	DATE	OPPONENT
	95	8/23/07	vs. Indiana (3OT)
	80	8/23/18	vs. Phoenix
	74	8/27/07	@ Indiana (OT)
	74	9/22/08	vs. New York
	73	8/24/06	@ Detroit
	72	9/16/11	vs. Atlanta
	72	8/20/06	vs. Washington
HALF	41	9/16/11	vs. Atlanta
	41	8/20/06	vs. Washington
QUART	ER 24	9/10/17	vs. Phoenix
OT	11	8/23/07	vs. Indiana (3OT)

FIELD GOAL PERCENTAGE

GAME	TOTAL DATE	OPPONENT
	.520 (26-50) 8/11/00	vs. Cleveland
	.500 (24-48) 8/30/03	@ Charlotte
	.492 (30-61) 9/7/03	@ Detroit
	.491 (27-55) 8/28/03	vs. Charlotte
	.486 (36-74) 8/27/07	@ Indiana (OT)

SUN TEAM PLAYOFF HIGHS

MADE THREE-POINT FIELD GOALS

GAME	TOTAL	DATE	OPPONENT
	9	8/23/18	vs. Phoenix
	9	8/27/07	@ Indiana (OT)
	8	10/8/12	@ Indiana
	8	9/16/11	vs. Atlanta
	8	8/23/07	vs. Indiana (30T)
	8	9/15/05	vs. Sacramento (OT)
	8	9/29/04	vs. Washington
HALF	6	8/27/07	@ Indiana (OT)
	6	9/15/05	vs. Sacramento (OT)
QUARTE	R 4	8/27/07	@ Indiana (OT)
	4	8/23/07	vs. Indiana (30T)
OT	1	8/27/07	@ Indiana (OT) *

THREE-POINT FIELD GOAL ATTEMPTS

GAME	TOTAL	DATE	OPPONENT
	28	8/23/07	vs. Indiana (3OT)
	25	8/27/06	vs. Detroit
	22	9/18/08	@ New York *
HALF	15	8/27/06	vs. Detroit
QUARTER	9	9/18/08	@ New York
OT	4	8/27/07	@ Indiana (OT)
	4	8/23/07	vs. Indiana (30T)

THREE-POINT FIELD GOAL PERCENTAGES

GAME	TOTAL	DATE	OPPONENT
	.571 (8-14)	9/16/11	vs. Atlanta
	.571 (4-7)	9/27/04	vs. Washington
	.556 (5-9)	8/26/06	vs. Detroit
	.538 (7-13)	10/5/12	vs. Indiana
	.533 (8-15)	9/29/04	vs. Washington

MADE FREE THOWS

GAME	TOTAL 30 29 25 25 25 24	DATE 9/27/04 9/2/05 8/20/06 9/8/05 9/10/05	OPPONENT vs. Washington vs. Detroit vs. Washington @ Indiana vs. Indiana (OT)
HALF QUARTER OT	19	9/27/04 8/20/06 9/10/05	vs. Washington vs. Indiana

FREE THROW ATTEMPTS

GAME	TOTAL	DATE	OPPONENT
	38	8/20/06	vs. Washington
	38	9/2/05	vs. Detroit
	32	9/10/05	vs. Indiana (OT)
	32	9/8/05	@ Indiana
	32	9/27/04	vs. Washington
HALF	26	8/20/06	vs. Washington
QUARTI	ER 19	8/20/06	vs. Washington
OT	12	9/10/05	vs. Indiana

FREE THROW PERCENTAGE

GAME	TOTAL DATE	OPPONENT
	.1000 (9-9) 9/22/0	8 vs. New York
	.952 (20-21) 9/16/1	1 vs. Atlanta
	.950 (19-20) 10/5/1	2 vs. Indiana
	.938 (30-32) 9/27/0	4 vs. Washington
	.900 (18-20) 9/5/03	vs. Detroit
	.900 (19-10) 9/14/0	5 vs. Sacramento

SUN TEAM PLAYOFF HIGHS

REBOUNDS

GAME	TOTAL	DATE	OPPONENT
	48	8/23/07	vs. Indiana (3OT)
	46	8/20/06	vs. Washington
	44	9/29/12	@ New York
	40	8/18/06	@ Washington
	39	9/10/17	vs. Phoenix*
HALF	25	9/10/17	vs. Phoenix
	25	8/20/06	vs. Washington
QUART	ER 18	9/10/17	vs. Phoenix
OT	10	9/10/05	vs. Indiana

OFFENSIVE REBOUNDS

GAME	TOTAL	DATE	OPPONENT
	20	8/20/06	vs. Washington
	16	9/20/08	vs. New York
	15	9/29/12	@ New York
	15	10/1/04	@ New York
	14	8/24/06	@ Detroit
	14	10/8/12	@ Indiana
HALF	12	9/20/08	vs. New York
QUART	ER 9	9/20/08	vs. New York
OT	3	9/10/05	vs. Indiana

DEFENSIVE REBOUNDS

GAME	TOTAL	DATE	OPPONENT
	37	8/23/07	vs. Indiana (3OT)
	32	9/27/12	vs. New York
	31	8/27/07	@ Indiana (OT)
	30	9/18/11	@ Atlanta
	29	9/29/12	@ New York
	29	8/18/06	@ Washington
	28	9/10/17	vs. Phoenix
HALF	18	9/27/12	vs. New York
	18	8/27/07	@ Indiana (OT)
QUARTE	ER 11	9/10/17	vs. Phoenix
	11	9/27/12	vs. New York
OT	7	9/10/05	vs. Indiana

ASSISTS

GAME	TOTAL	DATE	OPPONENT
	27	8/23/07	vs. Indiana (30T)
	21	8/27/07	@ Indiana (OT)
	20	8/23/18	vs. Phoenix
	20	9/29/12	@ New York
	19	8/18/06	@ Washington *
HALF	14	9/29/12	@ New York
QUARTE	R 8	9/29/12	@ New York *
OT	4	8/27/07	@ Indiana (OT)

PERSONAL FOULS

GAME	TOTAL	DATE	OPPONENT
	25	8/27/07	@ Indiana (OT)
	24	9/7/03	@ Detroit
	24	8/30/03	@ Charlotte
	22	9/10/17	vs. Phoenix*
HALF	16	9/16/11	vs. Atlanta
QUARTE	ER 9	9/16/11	vs. Atlanta
OT	4	8/27/07	@ Indiana (OT)

STEALS

GAME	TOTAL	DATE	OPPONENT
	15	10/8/04	vs. Seattle
	10	9/18/08	@ New York
	10	8/23/07	vs. Indiana (30T)
	10	9/15/05	vs. Sacramento (OT)
	10	9/27/04	vs. Washington
HALF	8	10/8/04	vs. Seattle
QUART	ER 5	9/16/11	vs. Atlanta
OT	3	9/15/05	vs. Sacramento

SUN TEAM PLAYOFF HIGHS

TURNOVERS

GAME	TOTAL	DATE	OPPONENT
	18	8/25/07	@ Indiana
	17	9/18/11	@ Atlanta
	17	9/18/08	@ New York
	17	8/27/06	vs. Detroit
	17	8/18/06	@ Washington
HALF	14	8/25/07	@ Indiana
QUARTE	ER 8	8/25/07	@ Indiana
OT	3	9/10/05	vs. Indiana

BLOCKED SHOTS

GAME	TOTAL	DATE	OPPONENT
	8	9/18/05	@ Sacramento
	7	8/24/06	@ Detroit
	7	8/20/06	vs. Washington
	7	9/14/05	vs. Sacramento
	6	10/8/12	@ Indiana *
HALF	5	9/18/05	@ Sacramento
QUART	ER 4	10/5/12	vs. Indiana
OT	1	9/10/05	vs. Indiana

SUN TEAM PLAYOFF LOWS

SUN TEAM PLAYOFF LOWS

POINTS

GAME	TOTAL	DATE	OPPONENT
	43	8/15/00	@ Cleveland
	54	8/13/00	@ Cleveland
	55	8/27/06	vs. Detroit
	55	9/18/05	@ Sacramento
	59	8/25/07	@ Indiana *
HALF	15	8/13/00	@ Cleveland
QUART	ER 7	8/24/06	@ Detroit
OT	6	8/23/07	vs. Indiana (30T)

MADE FIELD GOALS

GAME	TOTAL	DATE	OPPONENT
	16	8/15/00	@ Cleveland
	20	8/20/06	vs. Washington
	20	9/2/05	vs. Detroit
	20	10/12/04	@ Seattle
	21	8/27/06	vs. Detroit *
HALF	5	10/12/04	@ Seattle
QUARTE	R 2	9/20/08	vs. New York
OT	1	8/23/07	vs. Indiana (30T)

FIELD GOAL ATTEMPTS

GAME	TOTAL	DATE	OPPONENT
	46	9/8/05	@ Indiana
	48	8/30/03	@ Charlotte
	50	9/27/04	vs. Washington
	50	8/11/00	vs. Cleveland
	51	9/2/05	vs. Detroit
HALF	19	9/8/05	@ Indiana
	19	8/30/03	@ Charlotte
QUARTE	R 10	8/26/06	vs. Detroit
OT	6	9/10/05	vs. Indiana

FIELD GOAL PERCENTAGE

GAME	TOTAL DATE	OPPONENT
	.276 (16-58) 8/15/00	@ Cleveland
	.278 (20-72) 8/20/06	vs. Washington
	.301 (22-73) 8/24/06	@ Detroit
	.309 (21-68) 8/27/06	vs. Detroit
	.328 (20-61) 10/12/04	@ Seattle

MADE THREE-POINT FIELD GOALS

GAME	TOTAL	DATE	OPPONENT
	1	9/5/03	vs. Detroit
	2	8/28/03	vs. Charlotte
	2	8/15/00	@ Cleveland
	3	9/22/08	vs. New York*
HALF	0	10/11/12	vs. Indiana *
QUARTE	R 0	9/10/17	vs. Phoenix
	0	10/11/12	vs. Indiana *
OT	0	8/23/07	vs. Indiana (3OT)
	0	9/15/05	vs. Sacramento

THREE-POINT FIELD GOAL ATTEMPTS

GAME	TOTAL	DATE	OPPONENT
	6	8/30/03	@ Charlotte
	7	9/27/04	vs. Washington
	9	8/26/06	vs. Detroit
	10	9/10/05	vs. Indiana (OT)
	10	8/28/03	vs. Charlotte
HALF	2	8/30/03	@ Charlotte
	2	8/28/03	vs. Charlotte
QUARTER	۲ 1	9/29/12	@ New York
	1	8/26/06	vs. Detroit
OT	1	8/23/07	vs. Indiana (30T)
	1	9/10/05	vs. Indiana

THREE-POINT FIELD GOAL PERCENTAGE

GAME	TOTAL	DATE	OPPONENT
	.083 (1-12)	9/5/03	vs. Detroit
	.143 (2-14)	8/15/00	@ Cleveland
	.150 (3-20)	9/22/08	vs. New York
	.150 (3-20)	8/25/07	@ Indiana
	.158 (3-19)	8/20/06	vs. Washington

SUN TEAM PLAYOFF LOWS

MADE FREE THROWS

GAME	TOTAL	DATE	OPPONENT
	3	8/18/06	@ Washington
	6	8/13/00	@ Cleveland
	6	8/11/00	vs. Cleveland
	7	8/23/18	vs. Phoenix *
HALF	0	10/3/04	vs. New York
	0	8/11/00	vs. Cleveland
QUART	ER 0	8/23/18	vs. Phoenix *
OT	0	8/27/07	@ Indiana (OT)

FREE THROW ATTEMPTS

GAME	TOTAL	DATE	OPPONENT
	7	8/18/06	@ Washington
	8	8/13/00	@ Cleveland
	9	8/23/18	vs. Phoenix*
HALF	0	10/3/04	vs. New York
QUART	ER 0	8/23/18	vs. Phoenix *
OT	0	8/27/07	@ Indiana (OT)

FREE THROW PERCENTAGE

GAME	TOTAL DATE	OPPONENT
	.429 (3-7) 8/18/06	@ Washington
	.500 (7-14) 10/8/04	vs. Seattle
	.526 (10-19) 9/18/05	@ Sacramento
	.571 (8-14) 9/18/11	@ Atlanta
	.600 (6-10) 8/11/00	vs. Cleveland

REBOUNDS

GAME	TOTAL 24 24 25 25 25 25	DATE 9/27/04 8/30/03 8/15/00 8/13/00 8/11/00	OPPONENT vs. Washington @ Charlotte @ Cleveland vs. Cleveland
HALF QUARTER OT	7	8/11/00 8/13/00 10/8/12 9/16/11 8/27/07	 @ Cleveland @ Indiana @ Atlanta @ Indiana (OT)

OFFENSIVE REBOUNDS

GAME	TOTAL	DATE	OPPONENT
	4	9/5/03	vs. Detroit
	4	8/11/00	vs. Cleveland
	5	8/26/06	vs. Detroit
	5	9/18/05	@ Sacramento
	5	9/27/04	vs. Washington
HALF	0	8/27/07	@ Indiana (OT)
QUART	ER 0	9/18/08	@ New York *
OT	0	8/27/07	@ Indiana (OT)

DEFENSIVE REBOUNDS

GAME	TOTAL	DATE	OPPONENT
	15	8/15/00	@ Cleveland
	17	8/13/00	@ Cleveland
	18	10/11/12	vs. Indiana
	18	9/7/03	@ Detroit
	18	8/30/03	@ Charlotte
HALF	6	9/16/11	vs. Atlanta
QUART	ER 2	10/8/12	@ Indiana
	2	9/16/11	vs. Atlanta
OT	2	8/27/07	@ Indiana (OT)
	2	8/23/07	vs. Indiana (30T)
	2	8/23/07	vs. Indiana (3OT)

SUN TEAM PLAYOFF LOWS

ASSISTS

GAME	TOTAL	DATE	OPPONENT
	7	9/18/05	@ Sacramento
	7	10/12/04	@ Seattle
	9	8/15/00	@ Cleveland
	10	9/18/08	@ New York *
HALF	1	10/12/04	@ Seattle
QUART	ER 0	10/5/12	vs. Indiana *
OT	1	8/23/07	vs. Indiana (3OT)

PERSONAL FOULS

GAME	TOTAL	DATE	OPPONENT
	7	10/1/04	@ New York
	12	9/14/05	vs. Sacramento
	12	8/28/03	vs. Charlotte
	13	9/27/12	vs. New York
	13	9/2/05	vs. Detroit
	13	10/3/04	vs. New York
HALF	3	10/1/04	@ New York
QUART	ER 1	9/27/12	vs. New York
	1	9/16/11	vs. Atlanta
OT	0	8/23/07	vs. Indiana (30T)*
	0	8/23/07	vs. Indiana (3OT)*

STEALS

GAME	TOTAL	DATE	OPPONENT
	2	8/27/06	vs. Detroit
	3	10/8/12	@ Indiana
	3	9/22/08	vs. New York
	4	10/5/12	vs. Indiana
	4	9/29/12	@ New York
	4	8/25/07	@ Indiana
	4	8/28/03	vs. Charlotte
HALF	0	8/25/07	@ Indiana
QUARTI	ER O	8/23/18	vs. Phoenix *
OT	1	8/27/07	@ Indiana (OT)*

TURNOVERS

GAME	TOTAL	DATE	OPPONENT
	4	8/31/05	@ Detroit
	5	8/23/18	vs. Phoenix
	6	8/13/00	@ Cleveland
	8	9/22/08	vs. New York
	8	9/7/03	@ Detroit
	8	8/28/03	vs. Charlotte
HALF	1	8/31/05	@ Detroit
QUART	ER 0	8/23/18	vs. Phoenix
OT	0	8/23/07	vs. Indiana (3OT)

BLOCKED SHOTS

GAME	TOTAL	DATE	OPPONENT
	0	9/22/08	vs. New York *
HALF	0	8/23/18	vs. Phoenix *
QUART	ER 0	8/23/18	vs. Phoenix*
OT	0	8/27/07	@ Indiana (OT) *

OPPONENT INDIVIDUAL PLAYOFF HIGHS

20-POINT CLUB

TOTAL	PLAYER	DATE	OPPONENT
31	Anna DeForge	8/23/07	vs. Indiana (3OT)
30	Tamika Catchings	8/27/07	@ Indiana (OT)
27	Brittney Griner	8/23/18	vs. Phoenix
27	Diana Taurasi	8/23/18	vs. Phoenix
27	Katie Douglas	10/5/12	vs. Indiana
27	Deanna Nolan	8/26/06	vs. Detroit
27	Betty Lennox	10/10/04	@ Seattle
26	Brittney Griner	9/10/17	vs. Phoenix
26	Anna DeForge	8/25/07	@ Indiana
25	Yolanda Griffith	9/14/05	vs. Sacramento
25	Andrea Stinson	8/30/03	@ Charlotte
24	Katie Douglas	10/8/12	@ Indiana
24	Tamika Whitmore	8/27/07	@ Indiana (OT)
24	Tamika Whitmore	8/23/07	vs. Indiana (3OT)
23	DeWanna Bonner	8/23/18	vs. Phoenix
23	Diana Taurasi	9/10/17	vs. Phoenix
23	Deanna Nolan	9/2/05	vs. Detroit
23	Betty Lennox	10/12/04	@ Seattle
22	Tamika Catchings	10/11/12	vs. Indiana
22	Alana Beard	9/29/04	vs. Washington
21	Tamika Catchings	10/8/12	@ Indiana
21	Lindsey Harding	9/16/11	vs. Atlanta
21	Deanna Nolan	8/24/06	@ Detroit
21	Alana Beard	8/20/06	vs. Washington
21	Tamika Catchings	9/10/05	vs. Indiana (OT)
20	Cappie Pondexter	9/29/12	@ New York
20	Swin Cash	9/7/03	@ Detroit

DOUBLE-DOUBLES

TOTAL 23 POINTS, 18 REBOUNDS	PLAYER DEWANNA BONNE		OPPONENT vs. Phoenix
22 points; 13 rebounds 12 points; 10 rebounds 13 points; 11 rebounds 16 points; 10 rebounds 15 points; 10 rebounds 14 points; 20 rebounds 24 points; 14 rebounds 30 points; 13 rebounds 30 points; 13 rebounds 11 points; 23 rebounds 14 points; 10 rebounds 19 points; 11 rebounds 15 points; 11 rebounds 15 points; 11 rebounds 15 points; 11 rebounds 15 points; 11 rebounds 17 points; 11 rebounds 17 points; 11 rebounds 17 points; 10 rebounds 17 points; 10 rebounds 17 points; 14 rebounds	Erika DeSouza Sancho Lyttle Angel McCoughtry Cathrine Kraayeveld Tamika Catchings Tamika Whitmore Tamika Catchings Tamika Catchings Cheryl Ford Yolanda Griffith Yolanda Griffith Natalie Williams Lauren Jackson Chasity Melvin Swin Cash Cheryl Ford	10/11/12 9/18/11 9/16/11 9/16/11 9/18/08 8/23/07 8/23/07 8/23/07 8/23/07 8/23/07 8/23/07 8/23/07 8/25/07 8/24/06 9/20/05 9/18/05 9/10/05 10/10/04 9/25/04 9/7/03 9/7/03	vs. Indiana @ Atlanta vs. Atlanta ws. Atlanta @ New York vs. Indiana (3OT) vs. Indiana (3OT) @ Indiana @ Indiana (OT) @ Detroit @ Sacramento vs. Indiana (OT) @ Seattle @ Washington @ Detroit @ Detroit @ Detroit
12 points; 10 rebounds	Chasity Melvin	8/13/00	@ Cleveland

MINUTES

GAME	TOTAL	PLAYER	DATE	OPPONENT
	47	Tamika Catching	js 8/23/07	vs. Indiana (3OT)
	47	Tully Bevilaqua	8/23/07	vs. Indiana (3OT)
	46	Anna DeForge	8/23/07	vs. Indiana (3OT)
	45	Tamika Whitmor	e 8/23/07	vs. Indiana (3OT)
	44	Tamika Catching	js 9/10/05	vs. Indiana (OT)
	44	Kelly Miller	9/10/05	vs. Indiana (OT)

OPPONENT

vs. Indiana (3OT)

@ Indiana (OT) vs. Phoenix

vs. Phoenix vs. Indiana vs. Detroit @ Seattle vs. Phoenix vs. Sacramento

vs. Indiana vs. Indiana (3OT)

OPPONENT vs. Indiana (3OT) vs. Detroit vs. Indiana

vs. Sacramento @ Seattle vs. Phoenix vs. Sacramento vs. Phoenix* vs. Indiana (3OT)

POINTS

GAME	TOTAL	PLAYER	DATE
	31	Anna DeForge	8/23/07
	30	Tamika Catchings	8/27/07
	27	Brittney Griner	8/23/18
	27	Diana Taurasi	8/23/18
	27	Katie Douglas	10/5/12
	27	Deanna Nolan	8/26/06
	27	Betty Lennox	10/10/04
HALF	19	Brittney Griner	8/23/18
	19	Yolanda Griffith	9/14/05
QUARTER	R 13	Katie Douglas	10/5/12
OT	7	Tamika Whitmore	e 8/23/07

MADE FIELD GOALS

GAME	TOTAL	PLAYER	DATE
	12	Anna DeForge	8/23/07
	12	Deanna Nolan	8/26/06
	11	Katie Douglas	10/5/12
	11	Yolanda Griffith	9/14/05
	11	Betty Lennox	10/10/04
HALF	8	Brittney Griner	8/23/18
	8	Yolanda Griffith	9/14/05
QUARTE	ER 5	Brittney Griner	8/23/18
OT	3	Tamika Whitmore	e 8/23/07

FIELD GOAL ATTEMPTS

GAME	TOTAL	PLAYER	DATE	OPPONENT
	24	Tamika Whitmore	8/23/07	vs. Indiana (3OT)
	24	Merlakia Jones	8/11/00	vs. Cleveland
	22	Cappie Pondexter	9/29/12	@ New York
	22	Tamika Whitmore	8/27/07	@ Indiana (OT)
	22	Anna DeForge	8/23/07	vs. Indiana (30T)
HALF	13	DeWanna Bonnei	r8/23/18	vs. Phoenix
	13	Cappie Pondexter	9/29/12	@ New York
	13	Alana Beard	8/20/06	vs. Washington
	13	Merlakia Jones	8/11/00	vs. Cleveland
QUARTE	R 10	Angel McCoughtry	9/16/11	vs. Atlanta
OT	4	Tamika Whitmore	8/23/07	vs. Indiana (3OT)
	4	Deanna Jackson	9/10/05	vs. Indiana

FIELD GOAL PERCENTAGE

(MINIMUM SEVEN FIELD GOALS MADE)

GAME	TOTAL PLAYER	DATE	OPPONENT
	.777 (7-9) Essence Carson	9/22/08	vs. New York
	.727 (8-11) Anna DeForge	8/25/07	@ Indiana
	.706 (12-17)Deanna Nolan	8/26/06	vs. Detroit
	.688 (11-16)Betty Lennox	10/10/04	@ Seattle
	.667 (10-15) Brittney griner	8/23/18	vs. Phoenix

MADE THREE-POINT FIELD GOALS

GAME	TOTAL	PLAYER	DATE	OPPONENT
	5	Katie Douglas	10/5/12	vs. Indiana
HALF	4	Deanna Nolan	9/7/03	@ Detroit
QUARTER	2 3	Katie Douglas	10/5/12	vs. Indiana
	3	Cathrine Kraayeveld	9/20/08	vs. New York
OT	2	Anna DeForge	8/23/07	vs. Indiana (30T)

THREE-POINT FIELD GOAL ATTEMPTS

GAME HALF	TOTAL 11 10 9 8 7	PLAYER Anna DeForge Katie Douglas Nicole Powell Diana Taurasi Nicole Powell	DATE 8/23/07 10/5/12 9/15/05 9/10/17 9/27/12	OPPONENT vs. Indiana (3OT) vs. Indiana vs. Sacramento(OT) vs. Phoenix* vs. New York
QUARTER	8.4	Katie Douglas	10/5/12	vs. Indiana
	4	Nicole Powell	9/27/12	vs. New York
	4	Cathrine Kraayeveld	9/20/08	vs. New York
OT	2	Anna DeForge	8/23/07	vs. Indiana (30T)
	2	Anna DeForge	8/23/07	vs. Indiana (30T)

THREE-POINT FIELD GOAL PERCENTAGE

(MINIMUM 3 THREE-POINTERS MADE)

GAME	TOTAL	PLAYER	DATE	OPPONENT
	1.000 (4-4)	Jeanette Pohlen	10/5/12	vs. Indiana
	1.000(4-4)	Kelly Miller	9/8/05	@ Indiana
	1.000(4-4)	Kedra Holland-Corr	n 9/5/03	vs. Detroit
	.800(4-5)	Shameka Christon	9/18/08	@ New York
	.750(3-4)	Erin Phillips	10/5/12	vs. Indiana
	.750(3-4)	Tamika Whitmore	8/23/07	vs. Indiana (3OT)
	.750(3-4)	Betty Lennox	10/8/04	vs. Seattle
	.750(3-4)	Tamicha Jackson	9/27/04	vs. Washington

MADE FREE THROWS

GAME	TOTAL	PLAYER DATE	OPPONENT
	16	Tamika Catchings 8/27/07	@ Indiana (OT)
	12	Brittney Griner 9/10/17	vs. Phoenix
	9	Lindsey Harding 9/16/11	vs. Atlanta
	9	Betty Lennox 10/12/04	4 @ Seattle
	8	Cappie Pondexter	9/27/12vs. New York
	8	Anna DeForge 8/25/07	@ Indiana
	8	Yolanda Griffith 9/20/05	@ Sacramento
HALF	9	Lindsey Harding 9/16/11	vs. Atlanta
QUARTE	R 7	Tamika Catchings 8/27/07	@ Indiana (OT)
OT	3	Tamika Catchings 8/27/07	@ Indiana (OT)

FREE THROW ATTEMPTS

GAME	TOTAL	PLAYER	DATE	OPPONENT
	17	Tamika Catching	s 8/27/07	@ Indiana (OT)
	14	Brittney Griner	9/10/17	vs. Phoenix
	11	Lindsey Harding	9/16/11	vs. Atlanta
	11	Betty Lennox	10/12/04	@ Seattle
	10	Yolanda Griffith	9/20/05	@ Sacramento
	10	Chasity Melvin		@ Washington
HALF	11	Lindsey Harding		vs. Atlanta
QUARTE	۶ ۶	Tamika Catching	s 8/27/07	@ Indiana (OT)
OT	3	Tamika Catching	s 8/27/07	@ Indiana (OT)

FREE THROW PERCENTAGE

(MINIMUM SEVEN FREE THROWS MADE)

GAME	TOTAL	PLAYER	DATE
		Cappie Pondexter	9/27/12
	1.000 (8-8)	Anna DeForge	8/25/07
	1.000 (7-7)	Alana Beard	9/27/04
	1.000 (7-7)	Andrea Stinson	8/30/03
	.941 (16-17	7) Tamika Catching	s8/27/07
	.875 (7-8)	Cheryl Ford	8/26/06

REBOUNDS

HALF

OT

GAME

TOTAL PLAYER DATE Cheryl Ford 8/24/06 23 20 Tamika Catchings 8/23/07 14 Tamika Whitmore 8/23/07 Cheryl Ford 14 9/7/03 Tamika Catchings 10/11/12 13 Cheryl Ford 8/24/06 16 QUARTER 11 Cheryl Ford 8/24/06 4 Tamika Catchings 8/23/07

OFFENSIVE REBOUNDS

GAME	TOTAL	PLAYER	DATE	OPPONENT
	9	Chasity Melvin	8/20/06	vs. Washington
	8	Cheryl Ford	8/24/06	@ Detroit
	8	Swin Cash	9/7/03	@ Detroit
	7	Natalie Williams	9/10/05	vs. Indiana (OT)
	6	Erlana Larkins	10/8/12	@ Indiana *
HALF	6	Chasity Melvin	8/20/06	vs. Washington
QUARTER	3	Cheryl Ford	8/24/06	@ Detroit
	3	Chasity Melvin	8/20/06	vs. Washington
	3	Chasity Melvin	8/20/06	vs. Washington
OT	1	Sheri Šam	8/27/07	@ Indiana

OPPONENT @ Detroit vs. Indiana (3OT) vs. Indiana (3OT) @ Detroit vs. Indiana * @ Detroit @ Detroit vs. Indiana (30T)

OPPONENT

vs. New York

vs. Washington

@ Indiana (OT)

@ Indiana

@ Charlotte

vs. Detroit

vs. Washington
@ Detroit
@ Detroit
vs. Indiana (OT)
@ Indiana *
vs. Washington
@ Detroit
vs. Washington
vs. Washington
@ Indiana

DEFENSIVE REBOUNDS

GAME	TOTAL	PLAYER	DATE
	18	Tamika Catching	
	15	Cheryl Ford	
	12	Tamika Catching	s 10/11/12
	11	Tamika Catchings 8/25/07	
	11	Tamika Whitmore	e 8/23/07
HALF	12	Cheryl Ford	8/24/06
QUARTE	R 8	Cheryl Ford	8/24/06
OT	3	Tamika Catching	s 8/23/07

ASSISTS

GAME	TOTAL	PLAYER	DATE	OPPONENT
	8	Ticha Penicheiro	9/14/05	vs. Sacramento
	7	Loree Moore	9/22/08	vs. New York *
HALF	6	Loree Moore	9/18/08	@ New York
QUARTER	4	Cappie Pondexter	9/27/12	vs. New York
	4	Loree Moore	9/22/08	vs. New York
	4	Tan White	8/25/07	@ Indiana
	4	Tamika Catchings	8/23/07	vs. Indiana (3OT)
OT	2	Tully Bevilaqua	8/23/07	vs. indiana (30T)

STEALS

TOTAL	PLAYER	DATE	OPPONEN
1	Cappie Pondexter	9/27/12	vs. New York
3	Cappie Pondexter	9/27/12	vs. New Yorl
3	Angel McCoughtry	/9/18/11	@ Atlanta *
1	Tully Bevilaqua	8/27/07	@ Indiana *
	 - }	Cappie Pondexter Cappie Pondexter Angel McCoughtry	Cappie Pondexter 9/27/12 Cappie Pondexter 9/27/12

NENT York * York * nta *

OPPONENT vs. Indiana (3OT) @ Detroit vs. Indiana @ Indiana vs. Indiana (3OT) @ Detroit @ Detroit vs. Indiana (3OT)

TURNOVERS

GAME	TOTAL	PLAYER	DATE	OPPONENT
	6	Angel McCoughtry	9/16/11	vs. Atlanta *
HALF	5	Angel McCoughtry	9/16/11	vs. Atlanta
	5	Janel McCarville	9/20/08	vs. New York
	5	Tamika Whitmore	8/25/07	@ Indiana
	5	Nakia Sanford	9/29/04	vs. Washington
QUARTER	4	Angel McCoughtry	9/16/11	vs. Atlanta *
OT	2	Tamika Whitmore	8/23/07	vs. Indiana (30T)

BLOCKED SHOTS

GAME	TOTAL	PLAYER	DATE	OPPONENT
	4	Janel McCarville	9/22/08	vs. New York
	4	Alana Beard	9/29/04	vs. Washington
	3	Cheryl Ford	8/27/06	vs. Detroit
	3	Elena Baranova	10/1/04	@ New York
	3	Alana Beard	9/27/04	vs. Washington
HALF	3	Janel McCarville	9/22/08	vs. New York *
QUARTER	2	Janel McCarville	9/22/08	vs. New York
	2	Lisa Willis	9/22/08	vs. New York
	2	Janel McCarville	9/18/08	@ New York
OT	None			

OPPONENT TEAM PLAYOFF HIGHS

LARGEST MARGIN OF VICTORY

GAME	TOTAL	SCORE	DATE	OPPONENT
	29	72-43	8/15/00	@ Cleveland
	24	79-55	8/27/06	vs. Detroit
	19	78-59	8/25/07	@ Indiana
	16	87-71	10/11/12	vs. Indiana
	14	74-60	10/12/04	@ Seattle

LARGEST LEAD AT HALFTIME

GAME	TOTAL	SCORE	DATE	OPPONENT
	21	36-15	8/13/00	@ Cleveland
	19	43-24	10/11/12	vs. Indiana
	19	40-21	8/25/07	@ Indiana
	13	44-31	9/5/03	vs. Detroit
	11	42-31	9/18/08	@ New York
	11	48-37	9/5/03	vs. Detroit
	11	32-21	8/15/00	@ Cleveland

POINTS

GAME	TOTAL	DATE	OPPONENT
	93	8/27/07	@ Indiana (OT)
	89	9/16/11	vs. Atlanta
	88	9/10/17	vs. Phoenix
	88	8/23/07	vs. Indiana (3OT)
	87	10/11/12	vs. Indiana
	79	8/27/06	vs. Detroit
	79	9/7/03	@ Detroit
HALF	50	9/16/11	vs. Atlanta
QUARTE	R 29	8/27/07	@ Indiana (OT)
OT	16	8/27/07	@ Indiana (OT)

MADE FIELD GOALS

GAME	TOTAL	DATE	OPPONENT
	34	10/11/12	vs. Indiana
	34	8/23/07	vs. Indiana (3OT)
	32	8/27/06	vs. Detroit
	31	8/27/07	@ Indiana (OT)
	30	10/8/12	@ Indiana
	30	9/16/11	vs. Atlanta
	30	8/25/07	@ Indiana
	30	8/15/00	@ Cleveland
HALF	19	10/8/12	@ Indiana
QUART	ER 10	10/11/12	vs. Indiana*
OT	5	8/27/07	@ Indiana (OT)

FIELD GOAL ATTEMPTS

GAME	TOTAL	DATE	OPPONENT
	88	8/23/07	vs. Indiana (3OT)
	77	9/27/12	vs. New York
	75	9/18/11	@ Atlanta
	74	10/8/04	vs. Seattle
	73	8/27/07	@ Indiana (OT)
HALF	44	9/16/11	vs. Atlanta
QUART	FER 27	9/16/11	vs. Atlanta
OT	14	9/10/05	vs. Indiana

FIELD GOAL PERCENTAGE

GAME	TOTALDATE.548 (34-62) 10/11/12.508 (30-59) 8/15/00.474 (27-57) 9/22/08.462 (30-65) 8/25/07.460 (29-63) 9/10/17	OPPONENT vs. Indiana @ Cleveland vs. New York @ Indiana vs. Phoenix
	.451 (32-71) 8/27/06	vs. Detroit

MADE THREE-POINT FIELD GOALS

GAME HALF	TOTAL 13 10 10 9 8 8 8 8	DATE 9/20/08 10/11/12 8/27/07 9/10/17 8/28/03 9/18/08 9/20/08	OPPONENT vs. New York vs. Indiana @ Indiana (OT) vs. Phoenix vs. Charlotte @ New York vs. New York
QUARTER	6	9/20/08	vs. New York
OT	3	8/23/07	vs. Indiana (3OT)

THREE-POINT FIELD GOAL ATTEMPTS

GAME	TOTAL	DATE	OPPONENT
	29	9/20/08	vs. New York
	23	9/10/17	vs. Phoenix
	23	9/27/12	vs. New York
	20	8/27/07	@ Indiana (OT)
	20	8/23/07	vs. Indiana (30T)
	20	8/18/06	@ Washington
	19	10/5/12	vs. Indiana
	19	9/18/08	@ New York
HALF	16	9/27/12	vs. New York
QUARTE	R 11	9/20/08	vs. New York
OT	5	8/23/07	vs. Indiana (3OT)
	5	9/10/05	vs. Indiana

THREE-POINT FIELD GOAL PERCENTAGE

GAME	TOTAL DATE	OPPONENT
	.636 (7-11) 9/5/03	vs. Detroit
	.625 (10-16)10/11/12	vs. Indiana
	.600 (6-10) 9/8/05	@ Indiana
	.571 (4-7) 9/20/05	@ Sacramento
	.545 (6-11) 8/24/06	@ Detroit
	.545 (6-11) 9/18/05	@ Sacramento

MADE FREE THROWS

GAME	TOTAL	DATE	OPPONENT
	27	9/16/11	vs. Atlanta
	22	9/27/04	vs. Washington
	21	9/10/17	vs. Phoenix
	21	8/27/07	@ Indiana (OT)
	19	10/12/04	@ Seattle
	18	9/7/03	@ Detroit
HALF	20	9/16/11	vs. Atlanta
QUARTER	R 12	9/16/11	vs. Atlanta
OT	4	8/27/07	@ Indiana (OT)
	4	8/23/07	vs. Indiana (30T)

FREE THROW ATTEMPTS

GAME	TOTAL	DATE	OPPONENT
	33	9/16/11	vs. Atlanta
	27	9/10/17	vs. Phoenix
	27	10/12/04	@ Seattle
	27	9/7/03	@ Detroit
	26	9/25/04	@ Washington
	24	9/27/04	vs. Washington
HALF	25	9/16/11	vs. Atlanta
QUARTER	15	9/16/11	vs. Atlanta
OT	5	8/27/07	@ Indiana (OT)

FREE THROW PERCENTAGE

GAME	TOTAL DATE	OPPONENT
	1.000 (9-9) 10/3/04	vs. New York
	.938 (15-16)9/27/12	vs. New York
	.929 (13-14)8/23/07	vs. Indiana (30T)
	.917 (22-24)9/27/04	vs. Washington
	.913 (21-23)8/27/07	@ Indiana (OT)
	.889 (16-18)10/10/04	@ Seattle

REBOUNDS

GAME	TOTAL	DATE	OPPONENT
	52	8/23/07	vs. Indiana (30T)
	48	8/24/06	@ Detroit
	48	8/20/06	vs. Washington
	47	9/16/11	vs. Atlanta
	44	9/27/12	vs. New York
	44	9/25/04	@ Washington
HALF	27	9/16/11	vs. Atlanta
QUARTER	R 16	8/24/06	@ Detroit
OT	8	8/23/07	vs. Indiana (30T)

OFFENSIVE REBOUNDS

GAME	TOTAL	DATE	OPPONENT
	21	9/7/03	@ Detroit
	20	10/8/04	vs. Seattle
	18	8/20/06	vs. Washington
	17	9/27/12	vs. New York
	15	9/10/05	vs. Indiana (OT)
	15	9/2/05	vs. Detroit
HALF	14	10/8/04	vs. Seattle
QUAR	TER 7	9/16/11	vs. Atlanta
OT	3	8/23/07	vs. Indiana (3OT)

DEFENSIVE REBOUNDS

GAME	TOTAL	DATE	OPPONENT
	41	8/23/07	vs. Indiana (30T)
	34	8/24/06	@ Detroit
	33	9/16/11	vs. Atlanta
	31	9/25/04	@ Washington
	30	9/18/11	@ Atlanta
	30	8/20/06	vs. Washington
HALF	19	8/24/06	@ Detroit
	19	9/25/04	@ Washington
QUARTE	R 13	8/24/06	@ Detroit
OT	5	8/23/07	vs. Indiana (30T)
	5	8/23/07	vs. Indiana (30T)

ASSISTS

GAME	TOTAL	DATE	OPPONENT
	24	8/15/00	@ Cleveland
	20	9/20/08	vs. New York
	18	9/10/17	vs. Phoenix *
HALF	15	8/15/00	@ Cleveland
QUARTER	8 8	10/11/12	vs. Indiana
OT	3	8/27/07	@ Indiana (OT)
	3	8/23/07	vs. Indiana (30T)

PERSONAL FOULS

GA	ME	TOTAL	DATE	OPPONENT
		32	8/20/06	vs. Washington
		29	9/10/05	vs. Indiana (OT)
		27	9/2/05	vs. Detroit
		25	8/23/07	vs. Indiana (30T
		24	8/26/06	vs. Detroit *
	HALF	19	8/20/06	vs. Washington
	QUARTER	11	8/20/06	vs. Washington
	OT	9	9/10/05	vs. Indiana

STEALS

GAME	TOTAL	DATE	OPPONENT
	12	9/16/11	@ Atlanta
	11	9/18/08	@ New York
	11	9/10/05	vs. Indiana (OT)
	11	9/2/05	vs. Detroit
	10	9/18/11	vs. Atlanta *
HALF	8	8/25/07	@ Indiana
QUARTER	R 5	9/18/11	@ Atlanta
	5	8/25/07	@ Indiana
	5	8/18/06	@ Washington
OT	2	8/23/07	vs. Indiana (30T)*

s. Detroit s. Indiana (30T) s. Detroit * s. Washington s. Washington s. Indiana

ENT ′ork na (OT) oit ta * а а

TURNOVERS

GAME	TOTAL	DATE	OPPONENT
	23	8/23/07	vs. Indiana (30T)
	19	9/18/08	@ New York
	18	9/20/08	vs. New York
	18	8/20/06	vs. Washington
	17	10/8/04	vs. Seattle
HALF	12	9/20/08	vs. New York
QUARTE	R 9	9/20/08	vs. New York
OT	3	8/23/07	vs. Indiana (30T)
	3	9/15/05	vs. Sacramento

BLOCKED SHOTS

GAME	TOTAL	DATE	OPPONENT
	7	9/22/08	vs. New York
	7	10/1/04	@ New York
	6	9/29/04	vs. Washington
	6	9/27/04	vs. Washington
	5	10/8/12	@ Indiana
	5	8/31/05	@ Detroit
HALF	6	10/1/04	@ New York
QUARTE	R 3	9/22/08	vs. New York
	3	9/18/08	@ New York
OT	0	Many Times	

*Most Recent



OPPONENT TEAM PLAYOFF LOWS

OPPONENT TEAM PLAYOFF LOWS

POINTS

GAME	TOTAL	DATE	OPPONENT
	51	10/1/04	@ New York
	55	8/13/00	@ Cleveland
	56	9/29/04	vs. Washington
	57	10/3/04	vs. New York
	60	9/27/12	vs. New York
HALF	17	10/1/04	@ New York
QUARTE	R 7	8/23/07	vs. Indiana (3OT)
OT	0	9/15/05	vs. Sacramento

MADE FIELD GOALS

GAME	TOTAL	DATE	OPPONENT
	20	9/27/12	vs. New York
	20	10/1/04	@ New York
	20	9/29/04	vs. Washington
	21	8/30/03	@ Charlotte
	22	10/3/04	vs. New York
	22	9/27/04	vs. Washington
HALF	6	10/1/04	@ New York
QUARTE	R 3	10/8/12	@ Indiana*
OT	0	9/15/05	vs. Sacramento

FIELD GOAL ATTEMPTS

GAME	TOTAL	DATE	OPPONENT
	54	10/3/04	vs. New York
	55	8/28/03	vs. Charlotte
	56	10/1/04	@ New York
	56	9/29/04	vs. Washington
	56	9/27/04	vs. Washington
HALF	23	9/29/04	vs. Washington
QUARTER	R 10	8/26/06	vs. Detroit
OT	6	8/23/07	vs. Indiana (30T)

FIELD GOAL PERCENTAGE

GAME	TOTAL	DATE	OPPONENT
	.260 (20-77)) 9/27/12	vs. New York
	.324 (23-71)) 8/20/06	vs. Washington
	.348 (23-66)) 8/31/05	@ Detroit
	.351 (26-74) 10/8/04	vs. Seattle
	.357 (25-70)) 8/18/06	@ Washington
	.357 (20-56)) 10/1/04	@ New York
	.357 (20-56)) 9/29/04	vs. Washington

MADE THREE-POINT FIELD GOALS

GAME	TOTAL	DATE	OPPONENT
	1	9/18/11	@ Atlanta *
HALF	0	9/18/11	@ Atlanta *
QUARTER	0	10/5/12	vs. Indiana *
OT	0	8/23/07	vs. Indiana (3OT)
	0	9/15/05	vs. Sacramento

THREE-POINT FIELD GOALS ATTEMPTED

GAME HALF QUARTER	TOTAL 3 5 6 7 1 0	DATE 9/25/04 10/12/04 8/27/06 10/10/04 9/18/11 9/25/04 9/18/11	OPPONENT @ Washington @ Seattle vs. Detroit @ Seattle @ Atlanta * @ Washington @ Atlanta *
OT	1	8/23/07 9/15/05	vs. Indiana (30T) vs. Sacramento

OPPONENT TEAM PLAYOFF LOWS

THREE-POINT FIELD GOAL PERCENTAGE

GAME	TOTAL	DATE
	.125 (1-8)	9/18/11
	.125 (1-8)	8/26/06
	.143 (1-7)	8/31/05
	.143 (2-14)	8/11/00
	.167 (1-6)	8/27/06

OPPONENT @ Atlanta vs. Detroit @ Detroit vs. Cleveland vs. Detroit

MADE FREE THROWS

GAME	TOTAL	DATE	OPPONENT
GAME	3	9/20/08	vs. New York
	5	9/29/12	@ New York
	6	10/8/04	vs. Seattle
	6	10/1/04	@ New York
	7	9/22/08	vs. New York *
HALF	0	8/18/06	@ Washington
	0	8/15/00	@ Cleveland
QUARTE	ER O	10/11/12	vs. Indiana *
OT	0	8/23/07	vs. Indiana (3OT) *

FREE THROW ATTEMPTS

GAME	TOTAL	DATE	OPPONENT
	5	9/20/08	vs. New York
	7	9/29/12	@ New York
	7	10/8/04	vs. Seattle
	9	10/3/04	vs. New York
	10	10/1/04	@ New York
	10	8/11/00	vs. Cleveland
HALF	1	9/29/12	@ New York
	1	10/3/04	vs. New York
QUARTE	R 0	10/5/12	vs. Indiana *
OT	0	8/23/07	vs. Indiana (3OT) *

FREE THROW PERCENTAGE

GAME	TOTAL	DATE	OPPONENT
	.438 (7-16)	8/18/06	@ Washington
	.444 (8-18)	8/15/00	@ Cleveland
	.538 (7-13)	9/22/08	vs. New York
	.600 (3-5)	9/20/08	vs. New York
	.600 (6-10)	10/1/04	@ New York

REBOUNDS

GAME	TOTAL	DATE	OPPONENT
	23	10/3/04	vs. New York
	25	10/5/12	vs. Indiana
	25	10/1/04	@ New York
	25	8/28/03	vs. Charlotte
	26	9/8/05	@ Indiana
	27	8/30/03	@ Charlotte
HALF	7	8/28/03	vs. Charlotte
QUART	ER 3	10/5/12	vs. Indiana
	3	9/29/12	@ New York
OT	2	8/23/07	vs. Indiana*

OFFENSIVE REBOUNDS

GAME		TOTAL	DATE	OPPONENT
		5	9/22/08	vs. New York
		6	9/29/12	@ New York
		6	8/25/07	@ Indiana
		6	9/5/03	vs. Detroit
		7	10/11/12	vs. Indiana*
HA	4LF	1	10/11/12	vs. Indiana
		1	9/5/03	vs. Detroit
Q	JARTER	0	10/11/12	vs. Indiana *
0	Г	0	8/23/07	vs. Indiana (3OT)

OPPONENT TEAM PLAYOFF LOWS

DEFENSIVE REBOUNDS

GAME HALF	TOTAL 12 14 15 15 16 17 3	DATE 9/8/05 8/30/03 10/5/12 10/3/04 10/8/12 10/1/04 9/8/05	OPPONENT @ Indiana @ Charlotte vs. Indiana vs. New York @ Indiana @ New York* @ Indiana
QUARTER	•	10/5/12	vs. Indiana
OT	0	9/10/05	vs. Indiana

ASSISTS

GAME	TOTAL	DATE	OPPONENT
	6	10/8/12	@ Indiana
	6	9/27/04	vs. Washington
	10	8/20/06	vs. Washington*
HALF	1	9/27/04	vs. Washington
QUARTER	1	10/8/12	@ Indiana *
OT	0	8/23/07	vs. Indiana (30T)*

PERSONAL FOULS

GAME		TOTAL	DATE	OPPONENT
		10	9/14/05	vs. Sacramento
		11	9/27/12	vs. New York
		13	9/25/04	@ Washington
		13	8/11/00	vs. Cleveland
		14	10/8/12	@ Indiana
HA	٨LF	4	9/27/12	vs. New York
QL	JARTER	1	10/8/12	@ Indiana
OT	Г	1	8/27/07	vs. Indiana (OT)

STEALS

GAME	TOTAL	DATE	OPPONENT
	2	8/31/05	@ Detroit
	3	9/22/08	vs. New York
	4	8/13/00	@ Cleveland
	5	9/29/12	@ New York *
HALF	0	8/31/05	@ Detroit
	0	10/12/04	@ Seattle
QUARTI	ER 0	9/29/12	@ New York *
OT	0	8/23/07	vs. Indiana (30T)

TURNOVERS

GAME	TOTAL	DATE	OPPONENT
	6	9/18/05	@ Sacramento
	7	10/8/12	@ Indiana
	7	8/27/06	vs. Detroit
	7	9/14/05	vs. Sacramento
	8	10/5/12	vs. Indiana
	8	8/28/03	vs. Charlotte
HALF	2	10/8/12	@ Indiana*
QUART	ER 1	10/8/12	@ Indiana *
OT	1	8/27/07	@ Indiana (OT) *

BLOCKED SHOTS

GAME	TOTAL	DATE	OPPONENT
	0	9/27/12	vs. New York
	0	8/13/00	@ Cleveland
HALF	0	9/10/17	vs. {jpemox*
QUART	ER	0	10/11/12 vs. Indiana *
OT	0	8/27/07	@ Indiana (OT) *

* Most Recent

MISCELLANEOUS

MISCELLANEOUS PLAYOFF STATISTICS

MOST PLAYOFF WINS ONE YEAR:	5 (2005) 5 (2004)
MOST PLAYOFF LOSSES ONE YEAR:	3 (2005) 3 (2004)
CONSECUTIVE GAMES WON:	5 (Sept. 27, 2004 – Oct. 8, 2004)
CONSECUTIVE GAMES LOST:	3 (Sept. 22, 2008-Sept. 18, 2011), (Aug. 25, 2007-Sept. 18, 2008) and (Sept. 5, 2003 – Sept. 25, 2004)
CONSECUTIVE HOME GAMES WON:	6 (Sept. 27, 2004 – Sept. 10, 2005)
CONSECUTIVE ROAD GAMES WON:	2 (Aug. 31, 2005 – Sept. 8, 2005)
CONSECUTIVE HOME GAMES LOST:	2 (Oct. 11, 2012 - Sept. 10, 2017)
CONSECUTIVE ROAD GAMES LOST:	5 (Aug. 18, 2006-Sept. 18, 2011)

ALL-TIME PLAYOFF RESULTS

ALL-TIME PLAYOFF RESULTS

2018 WNBA PLAYOFFS FIRST ROUND VS. PHOENIX MERCURY

DATE	SCORE	SITE	HIGH SCORER	HIGH REBOUNDER	OPP. HIGH SCORER	OPP. HIGH REBOUNDER	ATTEND.
8/23	L 96-86	Home	27 Williams	8 Williams	27 Griner	18 Bonner	7,858
					27 Taurasi		

2017 WNBA PLAYOFFS FIRST ROUND VS. PHOENIX MERCURY

DATE	SCORE	SITE	HIGH SCORER	HIGH REBOUNDER	OPP. HIGH SCORER	OPP. HIGH REBOUNDER	ATTEND.
9/10	L 88-83	Home	20 A. Thomas	15 J. Jones	26 Griner	9 Griner	8,420

2012 EASTERN CONFERENCE FINALS VS. INDIANA FEVER

DATE	SCORE	SITE	HIGH SCORER	HIGH REBOUNDER	OPP. HIGH SCORER	OPP. HIGH REBOUNDER	ATTEND.
10/5	W 76-64	Home	18 Charles	15 Charles	27 Douglas	9 Catchings	7,599
10/8	L 78-76	Away	18 Lawson	10 Jones	24 Douglas	11 Larkins	9,225
10/11	L 87-71	Home	18 Charles	10 Charles	22 Catchings	13 Catchings	6,516

2012 EASTERN CONFERENCE SEMIFINALS VS. NEW YORK LIBERTY

DATE	SCORE	SITE	HIGH SCORER	HIGH REBOUNDER	OPP. HIGH SCORER	OPP. HIGH REBOUNDER	ATTEND.
9/27	W 65-60	Home	17 Charles	9 Jones	14 Pondexter	9 Pierson	5,520
9/29	W 75-62	Away	25 Charles	14 Charles	20 Pondexter	9 Vaughn	7,854

2011 EASTERN CONFERENCE SEMIFINALS VS. ATLANTA DREAM

DATE	SCORE	SITE	HIGH SCORER	HIGH REBOUNDER	OPP. HIGH SCORER	OPP. HIGH REBOUNDER	ATTEND.
9/16	L 89-84	Home	16 Jones/Montgomery	8 McCray	21 Harding	11 Lyttle	7,373
9/18	L 69-64	Away	15 Jones	17 Charles	12 Four Dream Players	10 DeSouza	6,887

2008 EASTERN CONFERENCE SEMIFINALS VS. NEW YORK LIBERTY

DATE	SCORE	SITE	HIGH SCORER	HIGH REBOUNDER	OPP. HIGH SCORER	OPP. HIGH REBOUNDER	ATTEND.
9/18	L 72-63	Away	16 Whitmore	6 Jones/Whitmore	19 Christon	10 Kraayeveld	7,649
9/20	W 73-70	Home	16 Jones	6 Whitmore	16 Moore	5 Kraayelveld/McCarville/ 5 Larkins	7,234
9/22	L 66-62	Home	19 Whalen	11 Jones	15 Carson	7 McCarville	6,011

2007 EASTERN CONFERENCE SEMIFINALS VS. INDIANA FEVER

DATE	SCORE	SITE	HIGH SCORER	HIGH REBOUNDER	OPP. HIGH SCORER	OPP. HIGH REBOUNDER	ATTEND.
8/23	W 93-88 (3OT)	Home	25 Sales	11 Dydek	31 DeForge	20 Catchings	7,271
8/25	L 78-59	Away	11 Douglas	6 Sales	26 DeForge	13 Catchings	7,298
8/27	L 93-88 (OT)	Away	27 Douglas	10 Whalen	30 Catchings	13 Catchings	6,012

2006 EASTERN CONFERENCE FINALS VS. DETROIT SHOCK

DATE	SCORE	SITE	HIGH SCORER	HIGH REBOUNDER	OPP. HIGH SCORER	OPP. HIGH REBOUNDER	ATTEND.
8/24	L 70-59	Away	13 Whalen/Phillips	9 McWilliams-Franklin	21 Nolan	23 Ford	9,476
8/26	W 77-68	Home	18 McWilliams-Franklin	8 Jones	27 Nolan	8 Ford	7,377
8/27	L 79-55	Home	12 McWilliams-Franklin	9 Dydek	16 Smith/Cash	8 Cash/Ford	6,820

ALL-TIME PLAYOFF RESULTS

2006 EASTERN CONFERENCE SEMIFINALS VS. WASHINGTON MYSTICS

DATE	SCORE	SITE	HIGH SCORER	HIGH REBOUNDER	OPP. HIGH SCORER	OPP. HIGH REBOUNDER	ATTEND.
8/18	W 76-61	Away	22 Whalen	14 McWilliams-Franklin	15 Milton-Jones	9 Milton-Jones	8,547
8/20	W 68-65	Home	16 Douglas	14 McWilliams-Franklin	21 Beard	12 Melvin	7,579

2005 WNBA FINALS VS. SACRAMENTO MONARCHS

DATE	SCORE	SITE	HIGH SCORER	HIGH REBOUNDER	OPP. HIGH SCORER	OPP. HIGH REBOUNDER	ATTEND.
9/14	L 69-65	Home	23 Sales	10 McWilliams-Franklin	25 Griffith	9 Griffith	8,157
9/15	W 77-70 OT	Home	24 McWilliams-Franklin	16 McWilliams-Franklin	Powell/ Griffith	9 Griffith	8,444
9/18	L 66-55	Away	17 Sales	13 McWilliams-Franklin	19 Griffith	11 Griffith	14,073
9/20	L 62-59	Away	21 Jones	10 McWilliams-Franklin	14 Griffith	10 Griffith	15,002

2005 EASTERN CONFERENCE FINALS VS. INDIANA FEVER

DATE	SCORE	SITE	HIGH SCORER	HIGH REBOUNDER	OPP. HIGH SCORER	OPP. HIGH REBOUNDER	ATTEND.
9/8	W 73-68	Away	24 McWilliams-Franklin	7 Whalen	14 Miller	8 Catchings	8,777
9/10	W 77-67 OT	Home	15 McWilliams-Franklin	7 McWilliams-Franklin/ 7 Dydek	21 Catchings	11 Williams	7,588

2005 EASTERN CONFERENCE SEMIFINALS VS. DETROIT SHOCK

DATE	SCORE	SITE	HIGH SCORER	HIGH REBOUNDER	OPP. HIGH SCORER	OPP. HIGH REBOUNDER	ATTEND.
8/31	W 73-62	Away	19 Sales	9 McWilliams-Franklin	14 Nolan	8 Riley	5,930
9/2	W 75-67	Home	27 Whalen	12 Sales	23 Nolan	8 Ford	8,167

2004 WNBA FINALS VS. SEATTLE STORM

DATE	SCORE	SITE	HIGH SCORER	HIGH REBOUNDER	OPP. HIGH SCORER	OPP. HIGH REBOUNDER	ATTEND.
10/8	W 68-64	Home	18 Douglas	9 Sales	17 Lennox	8 Lennox/ Edwards	9,341
10/10	L 67-65	Away	32 Sales	7 McWilliams-Franklin	27 Lennox	11 Jackson	17,072
10/12	L 74-60	Away	18 Sales	6 Sales/ Douglas	23 Lennox	7 Jackson	17,072

2004 EASTERN CONFERENCE FINALS VS. NEW YORK LIBERTY

DATE	SCORE	SITE	HIGH SCORER	HIGH REBOUNDER	OPP. HIGH SCORER	OPP. HIGH REBOUNDER	ATTEND.
10/1	W 61-51	Away	15 Sales	10 Palmer-Daniels/	17 Robinson	11 Baranova	12,146
				10 McWilliams-Franklin			
10/3	W 60-57	Home	18 McWilliams-Franklin	9 McWilliams-Franklin	19 Johnson	6 Baranova	6,734

2004 EASTERN CONFERENCE SEMIFINALS VS. WASHINGTON MYSTICS

DATE	SCORE	SITE	HIGH SCORER	HIGH REBOUNDER	OPP. HIGH SCORER	OPP. HIGH REBOUNDER	ATTEND.
9/25	L 67-59	Away	16 Whalen	9 McWilliams-Franklin	17 Melvin	11 Melvin	13,263
9/27	W 80-70	Home	21 Whalen	7 Sales	17 Jackson	7 Dales-Schuman	5,760

2005 WNBA FINALS VS. SACRAMENTO MONARCHS

DATE	SCORE	SITE	HIGH SCORER	HIGH REBOUNDER	OPP. HIGH SCORER	OPP. HIGH REBOUNDER	ATTEND.
9/14	L 69-65	Home	23 Sales	10 McWilliams-Franklin	25 Griffith	9 Griffith	8,157
9/15	W 77-70 OT	Home	24 McWilliams-Franklin	16 McWilliams-Franklin	16 Powell/ Griffith	9 Griffith	8,444
9/18	L 66-55	Away	17 Sales	13 McWilliams-Franklin	19 Griffith	11 Griffith	14,073
9/20	L 62-59	Away	21 Jones	10 McWilliams-Franklin	14 Griffith	10 Griffith	15,002

ALL-TIME PLAYOFF RESULTS

2005 EASTERN CONFERENCE FINALS VS. INDIANA FEVER

DATE	SCORE	SITE	HIGH SCORER	HIGH REBOUNDER	OPP. HIGH SCORER	OPP. HIGH REBOUNDER	ATTEND.
9/8	W 73-68	Away	24 McWilliams-Franklin	7 Whalen	14 Miller	8 Catchings	8,777
9/10	W 77-67 OT	Home	15 McWilliams-Franklin	7 McWilliams-Franklin/	21 Catchings	11 Williams	7,588
				7 Dvdek			

2005 EASTERN CONFERENCE SEMIFINALS VS. DETROIT SHOCK

DATE	SCORE	SITE	HIGH SCORER	HIGH REBOUNDER	OPP. HIGH SCORER	OPP. HIGH REBOUNDER	ATTEND.
8/31	W 73-62	Away	19 Sales	9 McWilliams-Franklin	14 Nolan	8 Riley	5,930
9/2	W 75-67	Home	27 Whalen	12 Sales	23 Nolan	8 Ford	8,167

2004 WNBA FINALS VS. SEATTLE STORM

DATE	SCORE	SITE	HIGH SCORER	HIGH REBOUNDER	OPP. HIGH SCORER	OPP. HIGH REBOUNDER	ATTEND.
10/8	W 68-64	Home	18 Douglas	9 Sales	17 Lennox	8 Lennox/ Edwards	9,341
10/10	L 67-65	Away	32 Sales	7 McWilliams-Franklin	27 Lennox	11 Jackson	17,072
10/12	L 74-60	Away	18 Sales	6 Sales/ Douglas	23 Lennox	7 Jackson	17,072

2004 EASTERN CONFERENCE FINALS VS. NEW YORK LIBERTY

DATE	SCORE	SITE	HIGH SCORER	HIGH REBOUNDER	OPP. HIGH SCORER	OPP. HIGH REBOUNDER	ATTEND.
10/1	W 61-51	Away	15 Sales	10 Palmer-Daniels/	17 Robinson	11 Baranova	12,146
				10 McWilliams-Franklin			
10/3	W 60-57	Home	18 McWilliams-Franklin	9 McWilliams-Franklin	19 Johnson	6 Baranova	6,734

2004 EASTERN CONFERENCE SEMIFINALS VS. WASHINGTON MYSTICS

DATE	SCORE	SITE	HIGH SCORER	HIGH REBOUNDER	OPP. HIGH SCORER	OPP. HIGH REBOUNDER	ATTEND.
9/25	L 67-59	Away	16 Whalen	9 McWilliams-Franklin	17 Melvin	11 Melvin	13,263
9/27	W 80-70	Home	21 Whalen	7 Sales	17 Jackson	7 Dales-Schuman	5,760

2003 EASTERN CONFERENCE SEMIFINALS VS. CHARLOTTE STING

DATE	SCORE	SITE	HIGH SCORER	HIGH REBOUNDER	OPP. HIGH SCORER	OPP. HIGH REBOUNDER	ATTEND.
9/5	L 73-63	Home	22 Sales	5 Sales/ Douglas	17 Riley	8 Riley	7,101
9/7	L 79-73	Away	17 McWilliams-Franklin	13 McWilliams-Franklin	20 Cash	14 Ford	13,635
8/28	W 68-66	Home	20 McWilliams-Franklin	9 McWilliams-Franklin	15 Staley	6 Enis	4,266
8/30	W 68-62	Away	16 McWilliams-Franklin	5 Sales	25 Stinson	7 Brown	6,066

2000 EASTERN CONFERENCE SEMIFINALS VS. CLEVELAND ROCKERS

DATE	SCORE	SITE	HIGH SCORER	HIGH REBOUNDER	OPP. HIGH SCORER	OPP. HIGH REBOUNDER	ATTEND.
8/11	W 62-55	Home	16 McWilliams-Franklin	9 McWilliams-Franklin	18 M. Jones	6 M. Jones/ Brown	6,265
8/13	L 63-54	Away	17 A. Johnson	9 S. Johnson	15 M. Jones/ Darling	10 Melvin	9,755
8/15	L 72-43	Away	13 Sales	8 McWilliams-Franklin	12 Wauters	7 M. Jones/ Hall	9,528