10TH ANNIVERSARY SEASON



2017 ATLANTA DREAM MEDIA GUIDE











#RWTD I Y TO 12 @ATLANTADREAM





404-778-3350 emoryhealthcare.org/ortho

Locations in Atlanta, Johns Creek and Dunwoody.



2017 SCHEDULE

DATE Sat, May 13 Fri, May 19 Sun, May 21 Sat, May 27 Wed, May 31	OPPONENT at Connecticut at Chicago Chicago Los Angeles San Antonio	LOCATION Uncasville, Conn. Skokie, Ill. McCamish Pavilion McCamish Pavilion McCamish Pavilion	7:00 p.m. 8:30 p.m. 3:00 p.m. 6:00 p.m. 11:30 a.m.
Sun, June 4 Wed, June 7 Sat, June 10 Tue, June 13 Thur, June 15 Fri, June 23 Fri, June 30	at Washington at New York at Connecticut at Seattle at Indiana Chicago Los Angeles	Washington D.C. New York, N.Y. Uncasville, Conn. Seattle, Wash. Indianapolis, Ind. McCamish Pavilion McCamish Pavilion	3:00 p.m. 11:00 a.m. 7:00 p.m. 10:00 p.m. 7:00 p.m. 7:30 p.m. 7:30 p.m .
Sun, July 2 Wed, July 5 Fri, July 7 Sun, July 9 Wed, July 12 Sat, July 15 Tue, July 18 Wed, July 19 Sat, July 22 Tue, July 25 Fri, July 28 Sun, July 30	New York at Dallas Indiana Dallas at Phoenix at Seattle San Antonio at Washington WNBA All-Star Game Phoenix Minnesota Washington	McCamish Pavilion Arlington, Texas McCamish Pavilion McCamish Pavilion Phoenix, Ariz. Seattle, Wash. McCamish Pavilion Washington, D.C. Seattle, Wash. McCamish Pavilion McCamish Pavilion McCamish Pavilion McCamish Pavilion	6:00 p.m. 8:00 p.m. 7:30 p.m. 3:00 p.m. 9:00 p.m. 9:00 p.m. 11:30 a.m. 11:30 a.m. 3:30 p.m. 7:00 p.m. 3:00 p.m.
Thur, Aug 3 Sat, Aug 5 Tue, Aug 8 Fri, Aug 11 Sat, Aug 12 Tue, Aug 15 Sat, Aug 19 Wed, Aug 23 Sat, Aug 26	at Minnesota at Chicago Minnesota New York at San Antonio Connecticut at Dallas Seattle Indiana	St. Paul, Minn. Skokie, Ill. McCamish Pavilion McCamish Pavilion San Antonio, Texas McCamish Pavilion Arlington, Texas McCamish Pavilion McCamish Pavilion	8:00 p.m. 8:00 p.m. 7:00 p.m. 7:30 p.m. 8:00 p.m. 7:00 p.m. 8:00 p.m. 7:00 p.m. 6:00 p.m.
Fri, Sept 1 Sun, Sept 3	at Los Angeles at Phoenix	Los Angeles, Calif. Phoenix, Ariz.	10:30 p.m. 4:00 p.m.

HOME GAMES IN BOLD | ALL TIMES EASTERN







TABLE OF CONTENTS

Media Information	7–8
Fact Sheet	
FRONT OFFICE	
Office Directory	11
Owner Bios	
Front Office Bios	13–15
MEET THE TEAM	
Dream Roster & Pronunciations	17
Head Coach Michael Cooper	18–19
Coaching Staff	20–21
Spotters Chart	22
Players	23–42
DREAM HISTORY	
Key Dates	44–51
All-Time Results	52
Draft History	53–54
All-Time Roster	55–58
All-Time Transactions	59–63
2016 Sesaon in Review	64-65
2015 Season in Review	66-67
2014 Season in Review	67–69
2013 Season in Review	70–72
2012 Season in Review	73–75
2011 Season in Review	76–78
2010 Season in Review	79–81
2009 Season in Review	82–84
2008 Season in Review	84–86
Award Winners	86–87
Regular Season Team Records	88–94
Regular Season Individual Records	95–102
WNBA	
WNBA Fact Sheet	104–109
WNBA Cares	108-109
WNBA Timeline	110–127
2017 WNBA Contacts	128–130
WNBA Award Winners	131–147
2017 Officials Roster	148



TABLE OF CONTENTS

OPPONENTS

Chicago Sky	150
Connecticut Sun	150
Indiana Fever	15′
Los Angeles Sparks	15′
Minnesota Lynx	
New York Liberty	152
Phoenix Mercury	153
San Antonio Stars	153
Seattle Storm	
Dallas Wings	154
Washington Mystics	155
McCAMISH PAVILION	
General Arena Information	157
Seating and Ticket Information	158









MEDIA | MEDIA INFORMATION

CONTACTS

For media information, credential/interview requests or questions, please contact Dan Goldberger at 646-872-7568 or dan.goldberger@atlantadream.net in the Dream Media Relations Department.

MEDIA CREDENTIALS

All requests should be submitted in writing to the Dream Media Relations Department at least **36-48 HOURS PRIOR** to the game you wish to cover (3 p.m. on Friday for Saturday or Sunday games) via e-mail.

NO CREDENTIAL REQUESTS WILL BE HONORED ON GAME DAY. Credentials are issued to accredited members of the media who are on-assignment to cover a specific game. Please confirm all credentials with the Dream Media Relations Department prior to arriving at McCamish Pavilion. Credentials may be picked up at the primary media entrance beginning 2.5 hours prior to game time. Credentials must be worn and visible at all times and are non-transferable.

MEDIA DIRECTIONS & PARKING - McCAMISH PAVILION

Parking is **NOT GUARANTEED** for all credentialed media. Media members that receive parking must print parking pass prior to attending the Dream game they are covering. Directions to media parking will be on the media parking pass. If you have any questions, please email dan.goldberger@atlantadream.net.

DIRECTIONS TO McCAMISH PAVILION

Going South on I-75: Take exit 250 (16th St./14th St./10th St.), and follow through light at 14th St. Stay to the right and follow to 10th St., where the McCamish Pavilion is straight ahead. Turn right to access parking areas other than the main arena lot.

Going South on I-85: Exit at 17th St. (exit 84), stay to the left and follow ramp all the way to 10th St. The McCamish Pavilion will be in front of you. Take right on 10th St., then left on Fowler St. access parking on 8th St. or arena lot.

Going North on I-75/85: Take the 10th Street exit (250). Turn left on 10th Street and after you cross the bridge, the McCamish Pavilion will be on your left. Just past the arena, turn left at Fowler Street (first traffic light). Take first left at 8th Street and follow in.

MEDIA ENTRANCE

Credentialed media are asked to enter through the west entrance off of Fowler Street. Media Will Call will be located at the west entrance ticket booth off of Fowler St.

MEDIA SEATING/WORKROOM

Media seating and workspace at McCamish Pavilion is in the upper level, section 211.

PRE AND POST GAME INTERVIEWS

In accordance with the WNBA policy, the Dream's and the visitor's locker rooms will be open to members of the media for 30 minutes ending one hour before the start of the game (e.g., media access will be granted from 5:30-6 p.m. for a 7 p.m. game). Locker rooms are opened to the media after the game following a 10-minute cooling down period and will remain open for 30 minutes. Players and coaches are available for interviews at those times. Only working members of the press with valid credentials will be admitted to the locker rooms. ABSOLUTELY NO PHOTOGRAPHS OR CELL PHONE USE ALLOWED DURING MEDIA LOCKER ROOM ACCESS PERIOD.

GAME NOTES AND STATISTICS

Pregame press notes, media guides and line-up sheets will be available in the interview room prior to each game. Game statistics will be distributed to the working media twice during each half, as well as halftime and postgame. Postgame guotes and notes are distributed as guickly as possible following the game.



MEDIA | MEDIA INFORMATION

PHOTOGRAPHERS

Limited space is available for photographers along each baseline, with exact locations to be determined on game day. For the safety of the players and in accordance with league rules, photographers must remain seated at least four feet behind the baseline at all times and have a rubber lense cap in place (per WNBA/NBA rules). Use of a flash is prohibited. **ABSOLUTELY NO TRIPODS ALLOWED.** Photographers must stay in their designated areas and are asked to be considerate of print media and fans directly in their viewing area.

PRACTICE POLICY

The Dream will typically practice at the Riverside EpiCenter from 10 a.m.-12 p.m.. The final 30 minutes of each practice will be open to the media. Coaches and players will be available for brief interviews immediately after practice. Please contact the Dream Media Relations Department to confirm practice times, sites and the availability of players and coaches.





MEDIA | FACT SHEET

ADDRESS

ATLANTA DREAM 101 Marietta Street NW Suite 200 Atlanta, GA 30303 Tel: (877) 977-7729

QUICK FACTS

Fax: (678) 510-7489

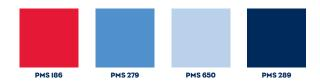
Ticket Information: (877) 977-7729 Website: www.AtlantaDream.net Facebook: Facebook.com/AtlantaDream

Twitter: @AtlantaDream Instagram: @AtlantaDream Conference: Eastern

Arena: McCamish Pavilion (8,600)

TV: FOX Sports Southest and Fox Sports South

Team Colors









DREAM FRONT OFFICE | STAFF DIRECTORY

OWNERSHIP AND EXECUTIVES Ownership President Vice President of Basketball Operation & Special Projects Vice President of Business & Event Operations	
BASKETBALL OPERATIONS Head Coach	Karleen Thompson Miles Cooper Michael Douglas Ashley Alexander
BUSINESS OPERATIONS Director of Digital Media & Marketing Director of Corporate Partnerships	Bailey Randolph Von Harris Tammi Stollberg René Chatfield Evan Aktinson Amber Hazell Lance Bell cket Account Executive Clyde Jackson Travis Watkins Clorise White Amber Pannell Jacqua Williams Whitney McCray Brittany McKinney Morgan Loggins Meagan Kurey
BROADCAST AND MEDIA TV Play-by-Play TV Analyst Team Photographer	LaChina Robinson





DREAM FRONT OFFICE | OWNERS BIOS

MARY BROCK

Owner

Mary Rockett Brock joined the Atlanta Dream's ownership group in January 2011 and is an avid sports advocate. Brock serves on the Boards of Trustees of Usher's New Look Foundation and Spelman College, the Boards of Directors of the Atlanta Symphony Orchestra, Metro Atlanta Chamber and Horizons National, a program for underserved youth that focuses on the learning achievement gap with 36 affiliates across the country, and the Board of Advisors of the Winship Cancer Institute. Mary and her husband John have funded chairs in biomedical engineering at Emory University and Georgia Institute of Technology with a particular emphasis on cancer research. They support scholarships in the Department of Chemical

Engineering and have been active supporters of Georgia Tech Athletics, where they funded the major leadership gift for the Georgia Tech "John and Mary Brock Football Facility." A native of Moss Point, MS, Mary graduated summa cum laude from Miami University of Ohio, earning her Bachelor of Science in Science and Math Education and her Masters of Science Education in Curriculum Development. The Brocks, who grew up together on the Mississippi Gulf Coast, were married 45 years ago while John was a student at Georgia Tech, and moved to Atlanta eight years ago. Previously, they lived in Wilton, CT, and Cincinnati, OH, and a 10-year stint in Europe, living in Brussels, Belgium, and London. They have three children - Rebecca, John IV and Major - and five grandchildren - John V, Everett Mary, Leighton Annise, Lily Anise and Alexis Noelle.



KELLY LOEFFLER

Owner

Kelly Loeffler is Senior Vice President of Corporate Communications, Marketing and Investor Relations at Intercontinental Exchange, Inc. (NYSE: ICE). She is responsible for Intercontinental Exchange's investor relations program, public relations, corporate communications and media relations, global marketing including brand strategy, events and sustainability. Prior to joining ICE in 2002, Loeffler managed investor relations at Crossroads Investment Advisers, L.P., a private equity firm. She held equity research roles at William Blair & Company and Citi Global Asset Management. Loeffler began her career in the automotive industry, holding operations and marketing roles at Toyota Motor Sales, USA.

Loeffler is also co-owner and co-chairman of the WNBA Atlanta Dream, the first women-owned professional sports team in Georgia. As a result of her own positive experiences gained through athletic participation, she is an advocate of combining education and sports to contribute to the success of young people from the classroom to the workplace. Loeffler is a Board Trustee for the Georgia Research Alliance and a member of the Boards of Grady Memorial Health Corporation, the Metropolitan Atlanta Chapter of the American Red Cross, the Atlanta Symphony Orchestra and Skyland Trail. She also serves on the Advisory Board of the Gene Siskel Film Center in Chicago. Loeffler earned a Bachelor of Science in Business Administration from the University of Illinois and an MBA at the Kellstadt Graduate School of Business at DePaul University. She is a CFA charterholder.



DREAM FRONT OFFICE | FRONT OFFICE BIOS



Theresa Wenzel
President

Wenzel, a 21-year sports-industry veteran, spent the previous 10 years prior to her role with the Dream as a top athletic administrator at Georgia Tech, joining the Yellow Jackets in 2005 before being elevated to the position of Senior Women's Administrator in 2006. She was honored as the 2011 Administrator of the Year by the Women's Basketball Coaches Association (WBCA).

"Theresa has been a tireless advocate for women's sports, and particularly women's basketball, for her entire career – as a player, as a coach and as an administrator." WBCA Executive Director Danielle M. Donehew said.

During her tenure at Georgia Tech, which began in 2005, Wenzel oversaw the women's basketball, golf, softball, men's and women's swimming, men's and women's tennis, men's and women's track and field and volleyball programs. Under her supervision, the Yellow Jackets women's tennis team captured the 2007 NCAA National Championship.

"Theresa Wenzel is a great leader and motivator," Georgia Tech women's basketball head coach MaChelle Joseph said. "She is a mentor that brings out the best in those around her. The Atlanta Dream has made a terrific hire. Theresa's work ethic and commitment to inspiring and supporting those around her will be felt throughout the Dream organization."

Wenzel was also the athletic department's non-academic liaison to the Office of Student Affairs while at Tech and was a member of numerous committees including the Georgia Tech Women's Resource Center Advisory Board, the Title IX Compliance Committee, the GTAA Compliance and Equity Committee, the ACC Women's Basketball Committee. ACC Softball Committee and the ACC Women's Tennis Committee.

Prior to arriving in Atlanta, Wenzel served as the Assistant Athletic Director before being promoted to Associate AD for Business Operations at Siena College in Loudonville, N.Y. She also handled the head coaching duties for the Saints women's golf team until her departure in 2005, guiding Siena to five consecutive Metro Atlantic Athletic Conference (MAAC) titles (2001-05).

In addition, she served as Siena's intramural director and assistant facilities director for one year. Wenzel began her career in college athletics at Canisius College where she held the position of assistant women's basketball coach for three seasons (1994-97).

A basketball letter-winner at Marquette University, Wenzel earned her bachelor's degree in business administration before later earning a master's degree in sport administration from Canisius College.



DREAM FRONT OFFICE | FRONT OFFICE BIOS



NATALIE WHITE
Vice President of Basketball Operations and Special Projects

Natalie White is entering her ninth season with the Atlanta Dream. In her role as the Vice President of Basketball Operations, she oversees all aspects of team travel budget, practice facility, player housing, transportation and training camp logistics. She is the liaison for the WNBA serving as key communicator for player program development, branding and manages the youth basketball JR Dream program.

From a decorated basketball career to a successful tenure as an executive, White has always possessed a strong drive and passion for sports, and been an advocate for the advancement of women's athletics. A graduate of Florida A&M University, White has excelled from a Hall of Fame, record-breaking basketball star to a game-changing, award-winning executive. White has a strong leadership role in the community, serving as a mentor to several youth basketball teams, volunteering her time with multiple schools and youth programs, and hosting her own basketball camp in her hometown of Fort Valley, GA.



Cheryl LaFoyVice President of Business and Event Operations

Cheryl LaFoy joined the Atlanta Dream staff in May of 2016 as the Vice President of Business and Event Operations. In her role, she oversees all aspects of business for the organization, including the marketing, ticketing, corporate partnerships and finance departments in addition to facility relationships and game operations.

LaFoy joined the Dream following a 13-year stint with the Georgia Tech Athletic Association (GTAA), lastly serving as the Director of Event Operations for

the Yellow Jacket program from 2013-16. Prior to that, she managed the opening of two facilities and served as an assistant director of event operations after spending six years as the assistant director of media relations.

In addition to her role on campus, LaFoy served as GTAA's primary liaison with the NCAA and ACC as it related to championships hosted by the Institute, serving as the tournament director for three NCAA Championships (2016 DI M/W Swimming and Diving, 2013 DI Men's Golf) and overseeing the game operations for the 2013 NCAA DI Men's Final Four. She also managed three conference championships, another NCAA Men's Basketball regional, and a USTA regional.

A 2002 graduate of Georgia Tech, LaFoy, formerly Cheryl Watts, is married to Matthew LaFoy and together they have two sons.



Dan Goldberger
Director of Digital Media and Marketing

Dan Goldberger is in his second season with the Atlanta Dream, serving as the Director of Digital Media and Marketing. He oversees the day-to-date operations of the marketing and communication departments for the Dream.

Prior to coming to the Dream, Goldberger enjoyed time at the Fox Theatre, Fox Sports South and the Georgia Tech Athletic Association.



DREAM FRONT OFFICE | ADDITIONAL STAFF



Bailey RandolphDirector of Corporate Partnerships

Bailey Randolph is entering her second season as Director of Corporate Partnerships for the Atlanta Dream. Prior to her current role, Randolph worked for AIM Consulting for three years leading both inside and outside sales nationwide. A former student-athlete, she was a four-year starter for the Georgia Tech volleyball team and played three seasons professionally in Europe.



Rene Chatfield
Director of Ticket Sales & Community Engagement

Rene Chatfield joined the Atlanta Dream in May of 2017. In her new role as Director of Ticket Sales and Community Engagement, Rene will help lead a group of talented group ticket sales executives and continue to expand the Atlanta Dream presence in the local community.

Before joining the Atlanta Dream Rene worked directly with corporate partners for the Boys & Girls Clubs of America national headquarters totaling over \$35 million dollars. She also currently serves as the Director of basketball for the Mountain Park Athletic Association located in Gwinnett County. Rene has over 15 years of

experience in sports television, marketing, and youth development. As a mentor to girls for over 20 years, Rene is very passionate and wants our youth of America aspire to becoming amazing leaders of the future.

Rene, a former collegiate athlete later turned professional basketball player enjoys using her experiences to inspire those around her. She is married to Eric Chatfield and has three sons, her oldest son Andre attends Harvard University and plays on the basketball team.



Von HarrisDirector of Game Operations

Von Harris enters his second season as Director of Game Operations for the Atlanta Dream and has worked with the team in some capacity since the 2008 innaquaral season.

Harris has previously worked with the Atlanta Hawks on their game operations staff. The proud father of two, is a graduate of Morehouse College and is an avid Superman fan. He is proud to have attended over 2,000 basketball games as a fan or staff in his life.





Tiffany Hayes



MEET THE TEAM | ROSTER & PRONUNCIATIONS

2017 ATLANTA DREAM ROSTER

DREAM NUMERICAL ROSTER

#	Player	Pos	Ht	Wt	Birth Date	Ехр	College/International
0	Meighan Simmons	G	5-9	140	01/25/1992	1	Tennessee
1	Elizabeth Williams	C/F	6-3	192	06/23/1993	2	Duke
3	Brianna Kiesel	G	5-7	125	07/08/1993	2	Pittsburgh
7	Brittney Sykes	G	5-9	146	02/07/1994	R	Syracuse
10	Matee Ajavon	G	5-8	160	05/17/1986	9	Rutgers
12	Damiris Dantas	F	6-3	196	11/17/1992	2	Brazil
13	Aneika Morello	C/F	6-4	192	2/13/1986	5	Florida
14	Rachel Hollivay	С	6-4	210	10/24/1993	1	Rutgers
15	Tiffany Hayes	G	5-10	155	09/20/1989	4	Connecticut
20	Sancho Lyttle	F	6-4	175	11/20/1983	12	Houston
23	Layshia Clarendon	G	5-9	140	05/02/1991	4	California
32	Bria Holmes	G	6-1	170	04/19/1994	1	West Virginia

DREAM ALPHABETICAL ROSTER

#	Plaver	Pos	Ht	Wt	Birth Date	Ехр	College/International
10	Matee Ajavon	G	5-8	160	05/17/1986	9	Rutgers
23	Layshia Clarendon	G	5-9	140	05/02/1991	4	California
12	Damiris Dantas	F	6-3	196	11/17/1992	2	Brazil
15	Tiffany Hayes	G	5-10	155	09/20/1989	5	Connecticut
14	Rachel Hollivay	C	6-4	210	10/24/1993	1	Rutgers
32	Bria Holmes	G	6-1	170	04/19/1994	1	West Virginia
3	Brianna Kiesel	G	5-7	125	07/08/1993	2	Pittsburgh
20	Sancho Lyttle	F	6-4	175	11/20/1983	12	Houston
13	Aneika Morello	C/F	6-4	192	2/13/1986	5	Florida
0	Meighan Simmons	G	5-9	140	01/25/1992	1	Tennessee
7	Brittney Sykes	G	5-9	146	02/07/1994	R	Syracuse
52	Elizabeth Williams	C/F	6-3	192	06/23/1993	2	Duke

^{* -} Angel McCoughtry has announced she will sit out during the 2017 season

DREAM COACHING STAFF

Head Coach: Michael Cooper (University of New Mexico)

Associate Head Coach: Karleen Thompson (University of Southern California)

Assistant Coach: Miles Cooper (University of Southern California)

Director of Sports Medicine/Head Athletic Trainer: Michael Douglas (Morehouse College)
Coordinator of Basketball Operations: Camensky Bryson (University of Memphis)

PRONUNCIATION GUIDE:

Matee Ajavon (mah-TEE AAH-zhuh-vahn) Layshia Clarendon (Lay-Shuh) Damiris Dantas (deh-mer-is DAN-Tas) Brianna Kiesel (BREE-anna KEY-sel) Sancho Lyttle (SAN-choh Little) Angel McCoughtry (mc-CAW-tree) Aneika Morello (uh-NEEK-uh)





MEET THE TEAM | MICHAEL COOPER



MICHAEL COOPER

Head Coach

Former NBA player and WNBA champion coach Michael Cooper is entering his fourth season as Head Coach of the Atlanta Dream. Cooper was a five-time NBA Champion as a player with the Los Angeles Lakers, and led the Los Angeles Sparks to two WNBA titles as the team's head coach.

Cooper is one of the most successful coaches in WNBA history, ranking sixth in career winning percentage (.616) and fourth in career victories (218) entering the 2017 season. He is the last WNBA head coach to have led his team to back-to-back league titles, winning the 2001 and 2002 championships in Los

Angeles.

In his first season in Atlanta, Cooper led the Dream to the team's first-ever No. 1 seed for the playoffs, after the team finished the regular season with a 19-15 record. It marked the sixth time in Cooper's nine seasons as a WNBA head coach that his team finished the regular season atop its conference standings.

Cooper came to the Dream after spending four seasons (2009-13) as the head coach of the women's basketball team at the University of Southern California, compiling a record of 72-57 (.558). Prior to that, he had two stints as head coach of the Sparks, amassing a record of 167-85 (.663) over eight seasons (2000-04, 2007-09), including a 25-13 (.658) playoff record. He guided the Sparks to three Western Conference titles and reached the conference finals six times

After one season as an assistant coach for the Sparks, Cooper took over as head coach in 2000 and in his first season, led the team to a 28-4 record while being named the WNBA Coach of the Year. He then guided the team to WNBA Championships in 2001 and 2002, and reached the WNBA Finals again in 2003 before losing to Detroit. His second stint with the Sparks included two more trips to the Western Conference Finals in 2008 and 2009.

Cooper's association with Los Angeles started when he spent his entire 12-year (1979-90) NBA career with the Lakers, helping the "Showtime" Lakers to five NBA titles (1980-82-85-87-88). Known for his defensive prowess, he was named to the NBA All-Defensive Team eight times – including five first team selections – and was the league's Defensive Player of the Year in 1987.

Cooper finished his career ranked in the Lakers' top 10 in games played (873), minutes played (23,635), 3-point field goals (428), steals (1,033), blocked shots (523), assists (3,666), defensive rebounds (2,028) and free throw percentage (.833). He also spent one season playing professionally in Italy in 1991 with Pallacanestro Virtus Roma.

Following his playing career, Cooper served as a special assistant to Lakers general manager Jerry West for three years before joining the Lakers' coaching staff for four seasons (1994-97). Cooper ended his first stint with the Sparks to return to the NBA in 2005 as an assistant with the Denver Nuggets, and spent part of that season serving as interim head coach. He then became the head coach of the NBA Development League's Albuquerque Thunderbirds for two seasons (2005-07), winning the NBA D-League Championship in 2006 and posting a 50-48 (.510) regular-season record.

Cooper attended Pasadena (Calif.) High and then Pasadena City College before starring at New Mexico, where he made the All-Western Athletic Conference first team as a senior in 1978. He was selected to the Lobo Hall of Honor in 1992.

Cooper has also been recognized for his community efforts off the court. During the 1985-86 season, Cooper, along with New York's Rory Sparrow, was selected by the Pro Basketball Writer's Association as the recipient of the J. Walter Kennedy Citizenship Award. Cooper was also honored with the Commitment to Excellence Award during the 2007 Los Angeles Sports Fans Choice Awards



MEET THE TEAM | MICHAEL COOPER

COOPER CAREER FILE

WNBA HEAD COACHING RECORD

Season	Team	Finish	W-L	Pct.
2000	LA Sparks	1st/West	28-4	.875
2001	LA Sparks	1st/West	28-4	.875
2002	LA Sparks	1st/West	25-7	.781
2003	LA Sparks	1st/West	24-10	.706
2004	LA Sparks	1st/West	14-6*	.700
2007	LA Sparks	7th/West	10-24	.294
2008	LA Sparks	3rd/West	20-14	.588
2009	LA Sparks	3rd/West	18-16	.529
2014	Atlanta Dream	1st/East	19-15	.559
2015	Atlanta Dream	4th/East	15-19	.441
2016	Atlanta Dream	6th Overall	17-17	.500

WNBA PLAYOFF RECORD AS HEAD COACH

Totals (10 years)

Season	Team	W-L	Pct.			
2000	LA Sparks	2-2	.500			
2001	LA Sparks	6-1	.857			
2002	LA Sparks	6-0	1.000			
2003	LA Sparks	5-4	.756			
2008	LA Sparks	3-3	.500			
2009	LA Sparks	3-3	.500			
2014	Atlanta Dream	1-2	.333			
2016	Atlanta Dream	1-1	.500			
T						
Totals (7	vears)	27-16	.628			

WNBA ASSISTANT COACHING RECORD

Season	Team	Finish	W-L 20-12	Pct.
1999	LA Sparks	2nd/West		.625
Totals (1	year)		20-12	.625

NBA HEAD COACHING RECORD*

Season 2004-05	Team Denver Nuggets	Finish N/A	W-L 4-10	Pct. .286
Totals (1	year)		4-14	.286

NBA ASSISTANT COACHING RECORD*

Season	Team	Finish	W-L	Pct.
1993-94	LA Lakers	9th/West	5-11*	.313
1994-95	LA Lakers	5th/West	48-34	.585
1995-96	LA Lakers	4th/West	53-29	.646
1996-97	LA Lakers	4th West	56-26	.683
2004-05	Denver Nuggets	7th/West	45-23	.662

Totals (4 years) 15-5 .750

NBA D-LEAGUE HEAD COACHING RECORD

Season	Team	Finish	W-L	Pct.
2005-06	Albuquerque	2nd*	26-22	.542
2006-07	Albuquerque	3rd/West	24-26	.480
* Won D-Lea	gue title in playoffs			

Totals (2 years) 50-48 .510

COLLEGE HEAD COACHING RECORD

Season	Team	W-L	Pct.
2009-10	USC	19-12	.613
2010-11	USC	24-13	.649
2011-12	USC	18-12	.600
2012-13	USC	11-20	.355

Totals (4 years) 72-57 .558

TIMELINE

218-136 .616

1991-94	LA Lakers Special Assistant
1994-97	LA Lakers Assistant Coach
1999	LA Sparks Assistant Coach
2000-04	LA Sparks Head Coach
2004-05	Denver Nuggets Assistant Coach*
2005-07	Albuquerque Thunderbirds Head Coach
2007-09	LA Sparks Head Coach
2009-13	USC Head Coach
2014-	Atlanta Dream Head Coach

*NOTES

Cooper joined the Lakers as an assistant coach with just 16 games remaining in the 1993-94 season when Magic Johnson was appointed as the team's head coach.

Cooper served as head coach of the LA Sparks for the first 20 games of the 2004 season before leaving to take a job with the Denver Nuggets.

Cooper served as the Nuggets' interim head coach during a portion of the 2004-05 season. He was elevated to that position on Dec. 28, 2004 - 24 games into the season - and was interim head coach for 14 games before returning to an assistant coach position on Jan. 27, 2005, following the hiring of George Karl as head coach.



MEET THE TEAM | COACHING STAFF



KARLEEN THOMPSON

Associate Head Coach

Karleen Thompson is entering her fourth season as associate head coach with the Atlanta Dream. She also previously served as an assistant under Michael Cooper with the Los Angeles Sparks from 2002-04.

Thompson came to the Dream after serving as Assistant Coach and Defensive Coordinator at Clemson University for three seasons from 2010-13. Prior to that she spent 12 years in the WNBA, including serving as the head coach and general manager of the Houston Comets for two seasons from 2007-08, posting a record of 30-38. She was promoted to that position after serving as an assistant coach with the Comets the two prior seasons.

Before coaching with the Comets, Thompson spent eight years in the Los Angeles Sparks organization. She joined the Sparks in 1997 and was promoted to assistant coach in 2002. In 2004, she served as interim co-head coach following the mid-season departure of Cooper to join the staff of the Denver Nuggets of the NBA. She helped guide the Sparks to an 11-3 record over the final 14 games of the regular season, clinching the league's best overall mark (25-9). Thompson helped the Sparks to WNBA titles in 2001 and 2002 and served as an assistant on the Western Conference All-Star for two seasons (2002, 2003). She was also an assistant coach for the WNBA Select Team that captured second place in the FIBA Women's World Cup 2003 which was held in Samara, Russia. Thompson also served as an assistant coach for Spartak Moscow in the Moscow region from 2006-07.

Thompson is a 1997 graduate of the University of Southern California, where she lettered in basketball for two seasons on a Trojan team that featured Lisa Leslie and Tina Thompson. She began her collegiate career at Contra Costa College in Northern California, where she was a Kodak All-American and later earned a spot in the Junior College Hall of Fame. Thompson was a highly-recruited three-sport athlete at Snyder (Texas) High School in basketball, volleyball and track, earning High School All-State honors in all three sports.

Thompson is the proud mother of two daughters, Ayesha and Keisha.



MILES COOPER

Assistant Coach

Miles Cooper enters his second sesaon as an assistant coach of the Atlanta Dream. Cooper, who is the son of current Dream head coach Michael Cooper, spent the 2015 season as Atlanta's Assistant Scout and Player Development coach.

The pair mark the second active father/son coaching duo in the WNBA, ioining Washington's Mike and Eric Thibault.

Cooper's duties will include developing in-season/offseason individual and team training programs, coordinating pre- and post-practice individual workouts, creating scouting reports for upcoming opponents, coordinating all video and advance scouting activities including college and overseas players in preparation for the league's annual entry draft.

Cooper graduated from the University of Southern California, where he served as the manager of the women's basketball program for three seasons while his father served as the head coach of the Trojans.



MEET THE TEAM | COACHING STAFF



MICHAEL DOUGLAS

Director of Sports Medicine

Michael Douglas is in his fourth season with the Dream after spending the previous three seasons as the Athletic Trainer for the Golden State Warriors NBA Development League team, while there he served as the President of the NBA D-League's Athletic Trainer Association. Prior to his stint in Oakland, Douglas spent three seasons with the NBA D-League's Reno Bighorns, and had also previously worked with the D-League's Albuquerque Thunderbirds. Douglas also spent time as the Athletic Trainer for Men's Albuquerque Thunderbirds. Douglas also spent time as the Athletic Trainer for the WNBA's Houston Comets. He also spent three seasons as the Memphis Grizzlies' Assistant Athletic Trainer. Strength and Conditioning Assistant and Equipment

Manager. Prior to that he was Head Athletic Trainer in the International Basketball League. Douglas worked four seasons as an intern with the Buffalo Bills of the NFL, and also worked as a Graduate Assistant at Morehouse College. He was also a Student Assistant with USA Women's Basketball during the 1996 Olympic Games in Atlanta. Douglas holds a Bachelor's degree in Health and Physical Education from Morehouse College and a Master's degree in Exercise Physiology from Life University, and is currently working on his Doctorate in Athletic Training. He is also a former Officer in the United States Navy Reserve. Michael and his wife Consuela have three children Edith, Jabari, and Paul Michael.



CAMENSKY BRYSON

Video Coordinator/Coordinator of Basketball Operations

Camensky Bryson is in his ninth season as the Dream's Video Coordinator, and his third as Coordinator of Basketball Operations. Bryson has also worked as a locker room attendant for the Atlanta Hawks since 2008, and has freelanced as an NBA Digital Media Logger for Turner Broadcasting since 2010. Prior to joining the Dream, Bryson previously worked as an Event Coordinator for Cobb Galleria Centre from 2007-08, and was an Event Operations Intern for the Women's Basketball Coaches Association in the spring of 2008. Bryson received his bachelor's degree in Sports and Leisure Studies from the University of Memphis in 2004, and received a master's degree from Memphis in Sports and Leisure Commerce in 2006. During his time at Memphis, he worked as a staff assistant in the school's athletic department from 2000-07, working in the areas

of compliance, CHAMPS Life Skills, development and facility/event management, while also working as a liaison for the 2005 and 2006 Nike River City Classics. He also served on the Memphis Student-Athlete Advisory Board and was one of just five recipients of the John McLendon Memorial Minority Postgraduate Scholarship Award from the National Association of Collegiate Directors of Athletics.



ASHLEY ALEXANDER

Strength Coach

Ashley Alexander is a New Orleans Native who has been in the field of Strength and Conditioning/Sports Performance for 8 years. She specializes in differentiating training programs to accommodate the needs of athletes at varying skill levels.

Her passion for the development of athletes started early in her Collegiate career at the University of New Orleans. During her tenure at UNO, Ashley was a dedicated member of the Women's basketball team. Out of her personal desire to learn more about the field of strength and conditioning, Ashley took the initiative to intern under UNO's Strength and Conditioning Coach. During this time, Ashley maintained the development of tennis athletes, women's and men's basketball athletes, and football athletes at the University.

Upon graduating with a BS in Human Anatomy and Development, she went on to

pursue a Masters degree in exercise and Sports Science at Life University in Marietta Georgia.

While at Life, Ashley was afforded the opportunity to work closely with three of Ga Tech's top women's teams, including women's basketball, women's volleyball, and women's tennis. She interned at GA Tech for 3 plus years, gaining substantial knowledge and fine tuning skills that have molded her practice and shaped her personal mission.

Ashley currently works at Discovery High School in Gwinnett as the Strength and Conditioning Coach for all women's Sports and also serves as the school's Sports Medicine instructor. Once under her leadership, Ashley takes pride in ensuring that her athletes progressively develop and reach their full potential as individuals and as members of a collective team.



MEET THE TEAM | SPOTTERS CHART



#0 MEIGHAN SIMMONS



#1 ELIZABETH WILLIAMS



#3 BRIANNA KIESEL



#7 BRITTNEY SYKES



#10 MATEE AJAVON



#12 DAMIRIS DANTAS



#13 ANEIKA MORELLO



#14 RACHEL HOLLIVAY



#15 TIFFANY HAYES



#20 SANCHO LYTTLE



#23 LAYSHIA CLARENDON



#32 BRIA HOLMES



MICHAEL COOPER Head Coach



KARLEEN THOMPSON Associate Head Coach



MILES COOPER Assistant Coach





#10 MATEE AJAVON

Pos.	Ht.	Wt.	Birth Date	College	Exp.
Guard	5-8	160	5/7/86	Rutgers	9

WNBA TRANSACTIONS: Selected in the first round by the Houston Comets with the No. 5 overall pick in the 2008 WNBA Draft ... Selected second overall by the Washington Mystics in the dispersal draft following the 2008 season ... Re-signed by the Mystics on March 6, 2012 ... Traded to the Atlanta Dream on March 12, 2014 ... Re-signed by the Dream on May 6, 2015.

2016 WNBA Season: Played in 32 games, starting two...Averaged 3.3 points and 1.2 assists...Had a season-high six assists vs. Mystics (9/15)...Season-high 12 points at Indiana (5/20)

2015 WNBA Season: Dropped 17 points while shooting 7-of-9 overall in win at Indiana (8/28)...dished out career-best nine assists and scored 2,000th career point at Connecticut (8/24)...went 9-of-10 from free throw line and finished with nine points, seven assists and two steals in win over Connecticut (8/16)scored season-high 21 points off bench at Chicago (7/21)...returned to the starting lineup at Seattle (7/18) after starting first eight and coming off bench in previous two....Pulled down a season-best five defensive rebounds vs. Tulsa (7/7) ... Played just 2:34 in season opener at New York, totaling a steal and an assist ... Totaled five points, two assists and a rebound in just 4:18 (6/7) vs. Connecticut...Started and totaled eight points, four boards and three steals (6/11) vs. San Antonio...Totaled four points, three rebounds and three assists (6/12) at Washington ... Posted season-high 17 points, including nine in the decisive third quarter (6/26) vs. Washington.

2014 WNBA Season: Played in 24 games, including one start ... Had missed just one game in her career prior to missing six straight games from June 7-22 ... Averaged 2.2 points, 0.8 rebounds and 0.7 assists ... Season-high eight points with three assists and two rebounds Aug. 10 at Chicago.

2013 WNBA SEASON: Played in all 34 games, starting 27 ... Averaged 8.9 points and 2.9 assists ... Scored in double figures 13 times, including a season-high 20 July 31 vs. New York ... had a career-high eight assists Aug. 11 vs. Connecticut.

2012 WNBA SEASON: Played in 33 games, starting 22 ... Averaged 7.9 points, 2.0 assists and 1.6 steals per contest ... Ranked ninth in the league in steals, and had a career-best seven May 30 at Minnesota ... Led team and ranked 17th in the league in free throw percentage (.827).

2011 WNBA SEASON: Ranked second on the team and 11th in the league in scoring with 14.7 points per game ... Scored in double figures in all but seven games, including seven games with 20+ points and one with 30+ ...Led the Mystics in scoring in eight games and assists in 15 games ... Contributed 3.1 assists per game ... Finished seventh in the league collecting 1.68 steals per game and set a then-career high with five steals against Phoenix on July 15...Finished 17th in the league in free throw percentage (.829) ... Scored her 1,000th career point in a 91-81 win over New York on August 6.

2010 WNBA SEASON: Appeared in every game ... Averaged 5.9 points per game in the regular season ... Ranked third in the league in steals per 40 minutes (3.06) ... Averaged 18.0 points in the post-season in two games, shooting .440 from the field and .750 from the free throw line.

2009 WNBA SEASON: Played in every game ... Started in four games ... Averaged 8.0 points per game ... Averaged 17.3 minutes per game ... Scored a new career high 32 points against the Chicago Sky on Sept. 4... Shot 83.3 percent from the free throw line during her first playoffs appearance.

2008 WNBA SEASON: Played in every game ... Averaged 8.0 points and 1.7 assists per game ... Scored a then-career high 24 points June 28 against the Indiana Fever ... Was ranked in the top ten of numerous rookie





categories such as points (7th), assists (7th) and steals (8th).

COLLEGE CAREER: Completed her Scarlet Knight career with a 109-32 team record ... Earned Honorable Mention All-American honors in 2007 and 2008 ... Helped lead her team to four NCAA tournament appearances, including a trip to the 2007 national championship game and two other regional finals appearances ... Named to the All-Big East First Team in 2006 and 2008, and was a second-team pick in 2005 and 2007 ... Named the Greensboro Regional Most Outstanding Player in 2007 and to the Greensboro Regional All-tournament team in 2008 ... Ranks eighth in school history with 1.622 career points, and fourth in assists (556) and steals (275).

PERSONAL: Born in Monrovia, Liberia ... Daughter of Patience Wilson...Has one brother and two sisters... Enjoys playing ping pong, writing and reading poetry.

WNBA STATS

AJAVON CAREER REGULAR SEASON AVERAGES

YEAR	TEAM	G	GS	MPG	FG%	3P%	FT%	OFF	DEF	RPG	APG	SPG	BPG	TO	PF	PPG
2008	HOU	34	2	17.8	33.1	19.1	79.1	1.0	8.0	1.8	1.7	0.9	0.1	1.6	2.5	8.0
2009	WAS	34	4	17.3	33.6	34.1	67.3	8.0	1.1	1.9	1.1	1.0	0.1	1.4	2.5	8.0
2010	WAS	34	0	14.6	34.6	18.4	77.3	0.5	1.1	1.6	1.4	1.1	0.0	1.5	1.8	5.9
2011	WAS	34	33	31.3	39.1	27.6	82.9	0.9	1.5	2.4	3.1	1.6	0.2	3.0	3.2	14.7
2012	WAS	33	22	21.6	29.9	30.1	82.7	0.6	1.2	1.8	2.0	1.6	0.1	1.9	2.9	7.9
2013	WAS	34	27	22.7	36.4	30.6	79.0	0.7	1.0	1.7	2.9	0.9	0.0	2.2	2.2	8.9
2014	ATL	24	1	9.2	27.8	11.1	72.4	0.4	0.3	8.0	0.7	0.4	0.0	0.9	1.2	2.2
2015	ATL	33	11	17.6	40.5	16.7	82.2	0.6	1.8	2.5	2.4	1.4	0.1	1.8	2.4	5.9
2016	ATL	32	2	10.6	30.5	23.1	75.0	0.6	1.0	1.6	1.2	0.3	0.3	1.0	1.6	3.3
Caree	r	292	102	18.4	34.9	26.8	78.1	0.7	1.1	1.8	1.9	1.1	0.1	1.8	2.3	7.4

AJAVON CAREER PLAYOFF AVERAGES

YEAR	TEAM	G	GS	MPG	FG%	3P%	FT%	OFF	DEF	RPG	APG	SPG	BPG	TO	PF	PPG
2009	WAS	2	0	17.0	37.5	25.0	83.3	0.5	2.0	2.5	1.5	2.0	0.0	1.0	3.0	9.5
2010	WAS	2	0	17.5	44.0	40.0	75.0	0.0	0.0	0.0	1.5	1.5	0.0	1.0	3.5	18.0
2013	WAS	3	3	21.9	23.5	0.0	75.0	1.7	1.7	3.3	2.3	2.0	0.0	2.6	3.3	4.7
2014	ATL	2	0	3.4	0.0	0.0	0.0	0.0	1.0	1.0	0.5	0.0	0.0	0.5	0.0	0.0
2016	ATL	2	1	15.6	50.0	0.0	100.0	1.0	1.5	2.5	0.5	0.0	0.0	1.5	2.0	7.0
Caree	r	11	4	15.7	36.8	19.0	80.6	0.7	1.3	2.0	1.4	1.2	0.0	1.5	2.5	7.5

SEASON HIGHS/CAREER HIGHS

Points

Field Goals Made

Field Goals Attempted

Three Point Field Goals Made

Three Point Field Goals Attempted

Tillee I oliit I leid Oodis Al

Free Throws Made

Free Throws Attempted

Offensive Rebounds

Defensive Rebounds

Total Rebounds

Assists

Steals

Blocks

Minutes Played

Career

32 2 Times

10 5 Times

21 vs. San Antonio. 6/3/08

4 vs. Atlanta, 8/24/12

8 2 Times

10 vs. New York, 8/6/11

13 2 Times

6 vs. San Antonio. 6/3/08

5 at New York, 9/13/09

9 at New York, 9/13/09

9 at Connecticut 8/23/15

7 vs. Minnesota, 5/30/12

2 3 Times

43 vs. Los Angeles, 8/23/11





#23 LAYSHIA CLARENDON

Pos.	Ht.	Wt.	Birth Date	College/Interntl.	Ехр.
Guard	5-9	140	05/02/1991	California	4

WNBA TRANSACTIONS: Aquired by Dream on May 2, 2016 from Indiana for rights to 2016 WNBA second round draft pick.

2016 WNBA Season: Clarendon started 32 of 34 games for the Dream...She finished the season with career-high averages in points (10.4), rebounds (4.3), assists (3.5) and minutes played (28.2)...Scored a career-high 19 points in five contests during the season... Tallied a career-high nine assists along with matching her career-high 19 points against Connecticut (6/12).

2015 WNBA Season: Appearend in 29 games and started 12 for Indiana...Averaged 6.7 points, 2.7 rebounds and 2.0 assists...Finished with a season-high 17 points on 8-of-16 shooting against Atlanta (8/28)...Notched 15 points in 33 minutes against Washington (9/8).

2014 WNBA Season: Clarendon appeared in 29 games and made three starts while averaging 4.2 points and 1.4 rebounds...she scored a career-high 12 points in a win over Connecticut, 7/10, after coming off the bench... one game earlier, she matched her previous career high with 11 points against Tulsa, 7/8.

2013 WNBA Season: Clarendon played in 30 games, starting in four...she recorded career highs of six assists and five rebounds in a playoff-clinching win against Connecticut, 9/7...at Minnesota, 8/24, she posted a season-high 11 points on 5-of-9 shooting and tallied four assists...Clarendon missed the Fever opener due to college graduation...she recorded her first start at New York, 6/5, tallying six points in over 37 minutes of play.

COLLEGE

Clarendon finished as the fourth-leading scorer in Cal history, boasting 1,820 points through four seasons. She led Cal to its first Final Four in school history in 2012-13. As a senior, she was named an honorable mention All-America selection by the AP and WBCA, and a candidate for the Naismith Award, Wade Trophy and the State Farm Senior CLASS Award. In 2012-13, she was an All-Pac-12 first team selection and the Pac-12 women's basketball scholar-athlete of the year, boasting a 3.47 cumulative GPA.

WNBA STATS

CLARENDON CAREER REGULAR SEASON AVERAGES

YEAR TEA	M G	GS	MPG	FG%	3P%	FT%	OFF	DEF	RPG	APG	SPG	BPG	TO	PF	PPG
2013 IND	30	4	19.4	33.1	25.9	40.9	0.6	1.2	1.8	1.8	0.5	0.0	1.3	2.2	4.2
2014 IND	29	3	13.7	40.2	31.6	70.8	0.4	1.0	1.4	1.2	0.3	0.0	0.9	1.1	4.2
2015 IND	29	12	20.8	44.5	40.6	76.5	1.0	1.7	2.7	2.0	0.6	0.0	1.6	2.0	6.7
2016 ATL	34	32	28.2	46.6	34.6	76.5	1.3	3.1	4.3	3.5	0.7	0.0	2.2	2.3	10.4
Career	122	51	20.8	42 N	33.8	71 8	0.8	1.8	26	22	0.6	0.0	16	19	6.5

CLARENDON CAREER PLAYOFF AVERAGES

YEAR TEAM	1 G	GS	MPG	FG%	3P%	FT%	OFF	DEF	RPG	APG	SPG	BPG	TO	PF	PPG
2013 IND	4	0	15.3	47.6	60.0	25.0	0.0	0.5	0.5	2.0	0.5	0.0	1.5	1.5	6.0
2014 IND	5	0	7.7	23.1	0.0	0.0	0.0	1.2	1.2	0.6	0.2	0.0	8.0	8.0	1.2
2015 IND	9	0	6.1	50.0	0.0	100	0.2	0.4	0.7	0.6	0.1	0.0	0.4	0.3	1.3
2016 ATL	2	2	32.0	53.3	25.0	62.5	1.5	4.5	6.0	6.0	0.0	0.5	2.0	3.0	11.0
Career	20	2	10.9	44.1	36.4	57.1	0.3	1.1	1.3	1.4	0.2	0.1	0.9	1.0	3.2





CLARENDON SEASON HIGHS/CAREER HIGHS

	าเร

Field Goals Made
Field Goals Attempted

Three Point Field Goals Made

Three Point Field Goals Attempted

Three Point Field Goals Free Throws Made Free Throws Attempted Offensive Rebounds Defensive Rebounds Total Rebounds

Assists Steals Blocks

Minutes Played

Career

19 Five Times

8 Two times

17 vs Chicago 6/17/16

3 vs Connecticut, 8/28/16

3 Nine times

8 at Dallas 5/27/16

8 at Dallas 5/27/16

4 Three Times

7 at Los Angeles, 9/8/16

8 Two Times

9 Two Times

3 Three Times

1 Four Times

41 vs Dallas, 7/8/16





#12 DAMIRIS DANTAS

Pos.	Ht.	Wt.	Birth Date		Exp.
Center	6-3	196	11/17/1992	Brazil	2.

WNBA TRANSACTIONS: Drafted by Minnesota with No. 12 overall pick in 2012 WNBA Draft...Traded to Dream on July 27, 2015 for Erka de Souza.

2016 SEASON: Damiris Dantas did not report to Atlanta's training camp and has been suspended for the entire season. She is not eligible to play for any team during the 2016 season.

2015 SEASON: First career double-double with 15 points and 12 rebounds vs. Los Angeles (9/9/15)...Acquired in a trade from Minnesota on July 27...has started all 12 games since she has been on Atlanta roster...posted a career-best 18 points on 7-of-15 shooting in win at Tulsa (8/9/15)...Tallied 15 points, six rebounds, three assists on June 21 vs. Tulsa... Has come off the bench in 11 games (netting 6.3 ppg), having started the first four... Helped lead São Paulo-based club Americana to its third consecutive LBF title in 2014-15, averaging 17.4 ppg (51.4%) and 7.4 rpg in 24 starts... Represented Brazil at the 2014 FIBA World Championship, held in Turkey; she contributed 3.5 ppg and 3.2 rpg in four contests.

2014 SEASON: Finished her rookie season as the youngest player to don a Lynx uniform since Candice Wiggins in 2008... Saw action in 30 games, missing the final four due to personal reasons... Returned to play in three postseason contests... Netted 6.0 ppg, 5.1 rpg and 1.2 apg in 21.8 mpg, shooting 51.1% from the floor and 76.0% from the line... Started the first 23 contests (with Minnesota going 17-6); she contributed 7.2 ppg (50.4%) and 5.8 rpg in 25.7 mpg as a starter... Grabbed a team-high 11 rebounds July 16 vs. Tulsa, part of her third point/rebound double-double... Totaled 10 points and a season-high 12 rebounds June 15 vs. Phoenix; she netted 15 points and 11 rebounds June 8 at L.A... Scored a season-high 17 points (sinking her only trey attempt of the year) May 30 vs. San Antonio... Swiped three steals May 24 vs. New York, and logged a season-high 40:15 vs. Connecticut... Hauled in 12 rebounds May 16 at Washington; she's the second player in league history to collect 10+ rebounds and 5+ assists in her WNBA debut (Candace Parker, 2008)... Signed on Apr. 2; she was originally selected by Minnesota in the 1st round (12th overall) of the 2012 WNBA Draft.

Career: Helped Brazil qualify for the 2014 FIBA World Championship by winning bronze at the 2013 FIBA Americas tournament, held Sept. 21-28 in Xalapa, México... Averaged 12.8 ppg (49.1%) and 8.8 rpg in five outings, topped by a 14-point, 13-rebound effort vs. Argentina on Sept. 24... Led Brazil to the gold medal at the 2013 FIBA South American Championship, held July 31-Aug. 4 in Mendoza, Argentina... Selected as tournament MVP after averaging 16.2 ppg and 10.0 rpg in five contests... Played for Maranhão during the 2012-13 winter season, netting 11.9 ppg and 6.9 in 11 Paulista League outings and bumping that to 12.4 ppg (49.5%) and 8.7 rpg in 10 LBF appearances... Member of Brazil's entry at the 2012 London Olympics, where she collected 4.0 ppg and 4.8 rpg in five games... Added seven points and nine rebounds vs. Russia on July 30, and grabbed a game-high 10 rebounds vs. Australia on Aug. 1... Named Most Valuable Player at the 2011 FIBA U19 World Championship, held in Puerto Varas and Puerto Montt, Chile... Averaged 20.9 ppg (43.7%) and 12.6 rpg in nine games, capped by a 26-point, 13-rebound, four-steal effort in the bronze-medal game victory over Australia on July 31... Chosen to represent Brazil as a 17-year-old at the 2010 FIBA World Championship, held in the Czech Republic... Contributed 10 points and 10 rebounds vs. Spain on Sept. 25, her debut with the senior national team

Blocks Minutes Played



MEET THE TEAM | PLAYERS

WNBA STATS

DANTAS CAREER REGULAR SEASON AVERAGES

YEAR TEAM	1 G	GS	MPG	FG%	3P%	FT%	OFF	DEF	RPG	APG	SPG	BPG	TO	PF	PPG
2014 MIN	30	23	21.8	51.1	100	76.0	1.5	3.5	5.1	1.2	0.5	0.3	8.0	2.1	6.0
2015 MIN	16	4	16.7	58.1	66.7	78.9	0.6	2.7	3.3	1.2	0.2	0.3	1.1	2.3	5.6
2015 ATL	16	16	24.8	38.3	33.3	97.3	2.0	3.4	5.4	0.7	0.9	0.5	1.0	2.1	8.3
Career	62	43	21.3	47.7	43.8	84.0	1.4	3.3	4.7	1.1	0.6	0.4	1.0	2.1	6.5

DANTAS CAREER PLAYOFF AVERAGES

YEAR TEAM	G	GS	MPG	FG%	3P%	FT%	OFF	DEF	RPG	APG	SPG	BPG	TO	PF	PPG
2014 MIN	3	0	8.4	50.0	0.0	0.0	0.0	0.7	0.7	0.3	0.0	0.0	0.3	1.0	0.7
Career	3	0	8.4	50.0	0.0	0.0	0.0	0.7	0.7	0.3	0.0	0.0	0.3	1.0	0.7

Career

SEASON HIGHS/CAREER HIGHS

Points
Field Goals Made
Field Goals Attempted
Three Point Field Goals Made
Three Point Field Goals Attempted
Free Throws Made
Free Throws Attempted
Offensive Rebounds
Defensive Rebounds
Total Rebounds
Assists
Steals

18 at Tulsa (8/9/2015)
7 Three Times
15 at Tulsa 8/9/2015
1 Seven Times
2 Two Times
5 at Indiana (8/7/15)
6 at Indiana (8/7/15)
8 at Los Angeles (9/9/2015)
9 Two Times
12 Three Times
5 Two Times
3 Two Times
2 Three Times
40 at Connecticut (5/18/2014)

2	at Phoenix 8/31/14
1	at Phoenix 8/31/14
2	at Phoenix 8/31/14
N	/A
N	/A
N.	18
N.	/A
1	Two Times
1	Two Times
1	at Phoenix 8/31/14
N	/A
N	/A
	at Phoenix 9/2/14

Playoff Highs





#15 TIFFANY HAYES

Pos.	Ht.	Wt.	Birth Date	College	Exp.
Guard	5-10	155	09/20/89	Connecticut	5

WNBA CAREER CAPSULE

• Named to the 2012 WNBA All-Rookie Team

WNBA TRANSACTIONS: Selected by the Atlanta Dream with the No. 14 overall pick in the 2012 WNBA Draft.

2016 WNBA SEASON: Played and started 33 games...Averaged 15 points and six rebounds; both career-highs... Scored season-high 32 points vs. Sparks

(6/30)... Went 10-of-10 from the FT line ending with 27 points vs. Liberty (5/24)...Scored 30 points shooting 10-of-17 from the field in Atlanta playoff loss vs. Sky (9/25).

2015 WNBA SEASON: Scored double-figure points in last 21 of last 26 games which she has been active... erupted for a career-best 28 points at Indiana (8/28) while shooting 14-of-15 from free throw line...scored19 points at Chicago (7/21) and at Connecticut (8/23)...while shooting 7-of-10 from the field...tallied 19 points at Phoenix (7/14)...Has started each of the past 10 games after returning from competing at the 2015 European Games and scored in double-figures in 8 of those 10 contests...Temporarily suspended while competing at 2015 European Games ... Scored in double figures in each of the six games she has seen action this season ... Totaled 17 points while sinking three treys in season opener 6/7 at New York ... Went over the 1,000 point mark for her career vs. the Liberty ... Had 12 points 6/7 vs. Connecticut ... 10 points 6/11 vs. San Antonio ... 12 points, five boards and two steals 6/12 at Washington ... 10 points and season-best six boards 6/14 at Connecticut.

2014 WNBA SEASON: Played in all 34 games, making 32 starts ... Averaged 12.9 points, 3.0 rebounds and 2.5 assists per game ... Ranked 22nd in the WNBA in scoring and fourth among guards in field goal percentage (.463) ... Eighth in assist/turnover ratio (2.15) ... 25 double-digit scoring games, including five with 20+ points ... Led or shared team lead in scoring six times ... Tied then-career high with 23 points, plus six boards and six assists, 7/29 vs. Connecticut ... Career-high 27 points on 9-of-12 shooting 7/31 at Tulsa ... Averaged 12.7 points on 48.1 percent shooting and 3.0 rebounds in three playoff games.

2013 WNBA SEASON: Played in 23 games, including four starts ... Missed seven games due to surgery to repair a torn meniscus in her left knee July 9, and four more games after aggravating the injury ... Team was 15-8 when she played, 2-9 when she didn't ... Averaged 11.3 points and 3.7 rebounds ... Scored in double figures 12 times, including three games with more than 20 points ... Led team in scoring four times ... Played in all eight playoff games, including six starts, and averaged 12.4 points and 4.5 boards.

2012 WNBA SEASON: Played in all 34 games, including 17 starts ... Named to the 2012 WNBA All-Rookie Team ... Ranked fifth among all rookies in the WNBA in scoring at 8.6 points per game, second in assists (2.1) and 10th in rebounding (3.1) ... Averaged 11.9 points in her 17 starts ... Reached double figures in scoring 16 times ... Ranked 24th in the WNBA in free throw percentage at 78.6 percent. ... Averaged 4.3 points, 2.3 rebounds, 1.7 assists and 1.7 steals in Atlanta's three playoff games against Indiana.

COLLEGE CAREER: Two-time All-BIG EAST First Team selection ... Helped Connecticut to two national championships and four Final Four appearances ... Finished career with 147-7 record as a Husky ... Tallied 23 20+ point performances, including three 30+ point performances as a senior ... Averaged 14.7 points, 5.8 rebounds, 3.3 assists and 2.3 steals per game as senior ... Most Outstanding Player of the 2012 Kingston Regional ... Finalist for the Wooden Award and Wade Trophy ... Associated Press Third Team Al-American.

PERSONAL: Born Tiffany Kiara Hayes on Sept. 20, 1989, in Fort Polk, La. Parents are Dorothy and Renard Hayes ... Majored in Sociology at Connecticut ... Led Winter Haven High School to a combined record of 117-9





during four-year prep career ... Also lettered in softball and cross country in high school.

WNBA STATS

HAYES CAREER REGULAR SEASON AVERAGES

YEAR	TEAM	G	GS	MPG	FG%	3P%	FT%	OFF	DEF	RPG	APG	SPG	BPG	TO	PF	PPG
2012	ATL	34	17	23.1	39.0	27.3	78.6	0.7	2.4	3.1	2.1	8.0	0.3	1.5	2.6	8.6
2013	ATL	23	4	22.3	40.6	37.7	74.5	0.9	2.9	3.7	1.7	1.1	0.1	1.7	2.3	11.3
2014	ATL	34	32	28.4	46.4	35.7	76.0	0.9	2.1	3.0	2.5	1.0	0.2	1.1	2.4	12.9
2015	ATL	28	27	29.9	39.2	27.4	80.5	1.0	2.0	3.0	2.2	1.0	0.3	1.6	3.5	12.9
2016	ATL	33	33	30.8	44.1	27.4	80.4	1.0	2.4	3.4	2.4	1.2	0.2	1.7	2.8	15.0
Caree	r	152	113	27.1	42.2	30.6	78.3	0.9	2.3	3.2	2.2	1.0	0.2	1.6	2.7	12.1

HAYES CAREER PLAYOFF AVERAGES

YEAR	TEAM	G	GS	MPG	FG%	3P%	FT%	OFF	DEF	RPG	APG	SPG	BPG	ТО	PF	PPG
2012	ATL	3	0	16.3	36.4	33.3	100	0.7	1.7	2.3	1.7	1.6	0.3	1.6	3.3	4.3
2013	ATL	8	6	28.4	39.0	35.3	76.7	0.9	3.6	4.5	1.9	0.6	0.0	1.3	2.4	12.4
2014	ATL	3	3	31.1	48.1	33.3	90.0	0.7	2.3	3.0	2.0	0.3	0.3	1.3	2.7	12.7
2016	ATL	1	1	36.7	58.8	42.9	87.5	1.0	5.0	6.0	2.0	1.0	0.0	2.0	3.0	30.0
Career		15	10	27.1	43.1	35.8	82.7	0.8	3.1	3.9	1.9	8.0	0.1	1.5	2.7	12.0

SEASON HIGHS/CAREER HIGHS

	ın	

Field Goals Made

Field Goals Attempted

Three Point Field Goals Made

Three Point Field Goals Attempted

Free Throws Made

Free Throws Attempted

Offensive Rebounds

Defensive Rebounds Total Rebounds

Assists

Steals

Blocks

Minutes Played

Career

32 at Los Angeles 6/30/16

11 Two Times

18 Two Times
3 Four Times

7 Two Times

14 at Indiana 8/28/15

15 at Indiana 8/28/15

3 Two Times

9 vs Connecticut 8/25/15

11 at New York 5/24/16

8 vs Chicago 6/16/13

5 vs Connecticut 6/17/12

3 vs Los Angeles 7/16/15

46 at Minnesota 7/22/14





#14 RACHEL HOLLIVAY

Pos.	Ht.	Wt.	Birth Date	College	Exp.
Center	6-4	210	10/24/1993	Rutgers	1

WNBA TRANSACTIONS: Drafted by the Atlanta Dream in the second round of the 2016 WNBA Draft.

2016 WNBA SEASON: Played in 32 games, making 1 start...Averaged 1.2 points and 2.1 rebounds.... Scored a career-high 7 points vs. Mercury (9/11)...Grabbed career-high 9 rebounds vs. Seattle (6/28).

COLELGE: Rutgers all-time leader in blocked shots and first Scarlet Knight woman ever to post over 300 career blocks and multiple seasons with over 100 rejections...Surpassed Rutgers' great Sue Wicks en route to placing her name at No. 1 & No.2 on school's single-season blocks chart.

WNBA STATS

HOLLIVAY CAREER REGULAR SEASON AVERAGES

YEAR TEAM	G	GS	MPG	FG%	3P%	FT%	OFF	DEF	RPG	APG	SPG	BPG	TO	PF	PPG
2016 ATL	32	1	8.9	31.6	0.0	46.9	0.6	1.4	2.1	0.1	0.0	0.3	0.3	1.6	1.2
Career	32	1	8.9	31.6	0.0	46.9	0.6	1.4	2.1	0.1	0.0	0.3	0.3	1.6	1.2

Career

SEASON HIGHS/CAREER HIGHS

	Career
Points	7 at Phoenix 9/11/16
Field Goals Made	2 at Phoenix 9/11/16
Field Goals Attempted	5 at New York 5/24/16
Three Point Field Goals Made	0
Three Point Field Goals Attempted	0
Free Throws Made	3 Two Times
Free Throws Attempted	6 at Phoenix 9/11/16
Offensive Rebounds	4 Two Times
Defensive Rebounds	6 Two Times
Total Rebounds	9 at Seattle 6/28/16
Assists	2 at Phoenix 9/11/16
Steals	1 Three Times
Blocks	2 Three Times
Minutes Played	24 Two Times





#32 BRIA HOLMES

Pos.	Ht.	Wt.	Birth Date	College	Exp.
Center	6-1	170	4/19/1994	West Virginia	1

WNBA TRANSACTIONS: Draft 11th overall by the Atlanta Dream in the first round of the 2016 WNBA Draft.

2016 WNBA SEASON: Played in 33 games, making 10 starts...Averaged 7.5 points and 2.6 rebounds... Scored career-high 20 points vs. San Antonio (9/13)... Recorded career-high 5 steals vs. Phoenix (9/6)...Played all 40 minutes in Dream's first round playoff win over Seattle, soring 21 points (9/21)...Scored 10 points in 30 minutes against the Sky (9/25).

COLLEGE: Finished career as leading active scorer in Big 12...Ranked second with 99 double-figure scoring games...Ranked No. 3 in Mountaineers' history for career points (2,001) and made FGs (731). Became only second player in program history to earn all-conf...First Team honors three straight years and fi rst with 500+ points three consecutive years.

WNBA STATS

HOLMES CAREER REGULAR SEASON AVERAGES

YEAR TEAM	G	GS	MPG	FG%	3P%	FT%	OFF	DEF	RPG	APG	SPG	BPG	TO	PF	PPG
2016 ATL	33	10	21.3	43.5	27.4	77.4	0.7	1.8	2.6	1.2	0.9	0.1	1.1	8.0	7.5
Career	33	10	21.3	43.5	27.4	77.4	0.7	1.8	2.6	1.2	0.9	0.1	1.1	0.8	7.5

HOLMES CAREER PLAYOFF AVERAGES

YEAR TEAN	I G	GS	MPG	FG%	3P%	FT%	OFF	DEF	RPG	APG	SPG	BPG	TO	PF	PPG
2016 ATL	2	2	35.1	50.0	28.6	62.5	2.5	3.0	5.5	2.5	0.5	0.5	2.0	3.0	15.5
Career	2	2	35.1	50.0	28.6	62.5	2.5	3.0	5.5	2.5	0.5	0.5	2.0	3.0	15.5

Career

SEASON HIGHS/CAREER HIGHS

Points
Field Goals Made
Field Goals Attempted
Three Point Field Goals Attempted
Tree Throws Made
Free Throws Made
Free Throws Attempted
Offensive Rebounds
Defensive Rebounds
Total Rebounds
Assists
Steals
Blocks
Minutes Played

20 vs San Antonio 9/13/16 9 vs Phoenix 9/6/16 16 vs San Antonio 9/13/16 3 at Minnesota 9/17/16 6 at Seattle 6/28/16 5 Two Times 6 at New York 5/24/16 2 Eight Times 7 vs Connecticut 8/28/16 7 vs Connecticut 8/28/16 3 Five Times 5 vs Phoenix 9/6/16 1 Five Times 38 vs Phoenix 9/6/16



#3 BRIANNA KIESEL

Pos.	Ht.	Wt.	Birth Date	College	Exp.
Guard	5-7	125	7/8/1993	Pittsburgh	2

WNBA TRANSACTIONS: Signed with Dream as a free agent prior to the 2017 season.

2016 WNBA SEASON: Came off the bench in 14 games for Dallas...Played a season-high 15 minutes and recorded a season-high 4 assists at Minnesota (6/4).

2015 WNBA SEASON: Appeared in all 34 games for the Tulsa Shock, starting in 15 of those games...Averaged 5.1 points and 1.9 assists in an average 18.1

minutes of play...Recorded a career-high eight assists in two games...Scored a career-high 28 points against Phoenix on September 13...Scored in double figures in six games...Ranked fourth in steals per game (.8), fifth in free throw percentage (75.5%), and sixth in average minutes played (18.1) among all rookies...Ranked seventh in assists per game (1.9) and eleventh in points per game (5.1) among rookies.

College: Started all 122 career games at Pitt ... First Team All-ACC (2015), WBCA Region 2 All-America Nominee (2015), All-ACC Academic Team (2014, 2015), First player in Pitt history to earn both ACC Player of the Week honors (2014) and the US Basketball Writer's Association National Player of the Week honors (2014), Big East Academic All-Star (2013) ... In terms of school history, she ranks third in free-throw percentage (.795), fifth in total points (1,938), fifth in assists (433) and eighth in steals (198) ... First player in program history to collectively accumulate 1,500 points, 500 rebounds and 400 assists ... First in program history to lead the Panthers in scoring and assists in four consecutive seasons ... Scored 20 or more points in 42 games and notched a career average of 15.9 points per game.

WNBA STATS

KIESEL CAREER REGULAR SEASON AVERAGES

YEAR TEAM	l G	GS	MPG	FG%	3P%	FT%	OFF	DEF	RPG	APG	SPG	BPG	TO	PF	PPG
2015 TUL	34	15	18.1	33.3	23.1	75.5	0.2	0.6	8.0	1.9	8.0	0.0	1.2	1.8	5.1
2016 DAL	14	0	7.4	17.4	16.7	75.0	0.1	0.4	0.4	1.3	0.3	0.0	0.7	1.1	0.9
Career	48	15	15.0	31.5	22.4	75.4	0.2	0.5	0.7	1.7	0.7	0.0	1.1	1.6	3.8

28 vs Phoenix 9/13/15

SEASON HIGHS/CAREER HIGHS

Points
Field Goals Made
Field Goals Attempted
Three Point Field Goals Made
Three Point Field Goals Attempted
Free Throws Made
Free Throws Attempted
Offensive Rebounds
Defensive Rebounds
Total Rebounds
Assists
Steals
Blocks

Minutes Played

9 vs Phoenix 9/6/16
16 vs San Antonio 9/13/16
3 at Minnesota 9/17/16
6 at Seattle 6/28/16
8 vs Phoenix 9/13/15
10 vs Phoenix 9/13/15
1 Nine Times
3 vs Indiana 8/30/15
3 Five Times
5 vs Phoenix 9/6/16
2 vs Phoenix 8/4/15
40 vs Chicago 9/11/15

Career







#20 SANCHO LYTTLE

Pos.	Ht.	Wt.	Birth Date	College	Exp.
Forward	6-4	175	09/20/83	Houston	12

WNBA CAREER CAPSULE

- 2009 WNBA All-Star
- Selected for 2010 "WNBA vs. USA Basketball: The Stars at the Sun" game on WNBA squad
- Two WNBA All-Defensive First Team selections (2012, 2014) and a three-time Second Team selection (2009, 2010, 2011)
- Averaging 9.6 points, 6.7 rebounds and 1.6 steals in 10 seasons in the WNBA
- · Spent first four seasons in the league with the Houston Comets
- · Entering her seventh season with the Dream
- · Has appeared in 30 postseason games in her career.
- Became the 17th player in WNBA history to tally 2,000 rebounds (vs. Minnesota 8/14/15)

WNBA TRANSACTIONS: Selected by the Houston Comets with the No. 5 pick in the 2005 WNBA Draft ... Acquired by the Atlanta Dream with the first selection of the 2008 dispersal draft ... Re-signed by the Dream on September 16, 2011 ... Re-signed by the Dream on Aug. 15, 2014.

2016 WNBA SEASON: Played in 19 games, making 18 starts...Averaged 7.6 points and 7.8 rebounds...Led the league in steals at 1.8 per game...Recorded career-high 8 steals vs. Liberty (6/22).

2015 WNBA SEASON: Became 17th player in WNBA annals to notch 2,000 rebounds in a career vs. Minnesota (8/14) saw first action since July 7 on August 14 vs. Minnesota...Missed 10 games with foot injury...Has six double-doubles on the season...Ranked first in the league in steals (2.92) and sixth in rebounds (8.5) prior to injury ... Six double-figure scoring games...Three double-doubles in last four games she played...Became 12th player in WNBA history to record 500 steals by reaching the milestone vs. Tulsa (7/17)...Pulled down double-figure rebounds in seven contests and last four straight... Double-double with 16 points and 14 boards 6/7 vs. Connecticut ... Eight points and 10 rebounds 6/11 vs. San Antonio ... Four points, two boards, two assists, two steals 6/12 at Washington ... Game-high 10 boards with nine points, four assists and four steals 6/14 at Connecticut ... Season-high 19 points with five boards 6/16 vs. Indiana ... Career-high five blocks 6/19 vs. Chicago ... 11 points, six rebounds and season-best six steals 6/21 vs. New York ... 44th career double-double with 15 points, 10 boards and four steals 6/24 at Chicago.

2014 WNBA SEASON: Named to the All-Defensive First Team ... Finished second in Defensive Player of the Year voting ... WNBA Eastern Conference Player of the Week (June 23-29) ... Averaged 12.2 points, 9.0 rebounds, 2.4 assists and 2.2 steals per game ... Finished second in the league in steals and fifth in rebounds ... Only player on the team to start all 34 games ... Nine double-doubles (tied for seventh in the league) ... 23 double-digit scoring games and 14 double-digit rebound games ... Grabbed a franchise record 21 rebounds plus 10 points May 17 at Indiana ... Tied team record with seven steals, plus eight points and 12 boards Aug. 5 at Phoenix ... Averaged 9.3 points, 11.3 rebounds and 3.3 assists in three playoff games vs. Chicago.

2013 WNBA SEASON: Played in just six regular-season games, averaging 14.3 points, 8.5 rebounds and 2.3 steals ... Missed six games from June 14-30 while helping the Spanish National Team win gold at EuroBasket Women 2013, winning the MVP award ... Later named the FIBA Europe Women's Player of the Year for 2013 ... Suffered a fracture in her left foot in her first game back with the Dream on July 9 at Minnesota, and missed the rest of the season ... Had three double-doubles in her six games.

2012 WNBA SEASON: WNBA All-Defensive First Team...WNBA Eastern Conference Player of the Week for the Week of Aug. 20-26 ... Averaged a career-best 14.0 points, 7.6 rebounds and 2.4 steals per game ... Only Dream player to start all 34 games ... Had a team-best 27 double-digit scoring efforts, including six double-doubles ... Set a team single-season record with 84 steals ... Had the most total steals in the WNBA and ranked second in steals per game ... Ranked sixth in the WNBA in rebounding and 18th in scoring ... Tied for second on the team



with 28 three-pointers made, after making just two in her first seven years in the league ... Averaged 12.3 points, 7.0 rebounds and 3.0 steals in three playoff games.

2011 WNBA SEASON: Averaged 10.0 points, 6.3 rebounds and 2.4 steals per game ... WNBA All-Defensive Second team honoree ... Led WNBA in steals (2.4 spg) ... Missed a total of 12 games (six due to commitments to Spain's national team and six more with a back injury) ... Started all eight postseason games, averaging 10.0 ppg and 7.5 rpg.

2010 WNBA SEASON: Averaged 12.8 points and 9.9 rebounds per game ... WNBA All-Defensive Second team honoree ... 2010 WNBA "Stars at the Sun" selection for the WNBA squad ... Recorded a career-high 27 points against Connecticut on May 21 ... Started all seven playoff games, averaging 10.7 points and 9.6 rebounds per game.

2009 WNBA SEASON: Started 31 of 34 games and averaged 27.4 minutes per game ... Averaged 13 points, 7.5 rebounds and 2.0 steals per game ... WNBA All-Defensive Second Team honoree in 2009 ... Earned first WNBA All-Star selection ... Ranked second on the team in steals (68) ... Ranked fourth in WNBA in both defensive rebounds (182) and total rebounds (254).

2008 WNBA SEASON: Played in 27 games for the Comets, including nine starts ... Averaged 8.2 points, 6.2 rebounds, 1.5 steals and 1.0 blocks per game ... Recorded career-highs in all major statistical categories ...Led the team in field goal percentage, shooting 58.2% from the field ... Led the team in blocked shots.

2007 WNBA SEASON: Played in 31 games for the Comets, including 25 starts ... Averaged 5.9 points, 5.3 rebounds and 1.2 steals per game ... Recorded her first career double-double with ten points and 11 rebounds against Connecticut on July 22.

2006 WNBA SEASON: Appeared in 29 games for the Comets, including two starts ... Averaged 3.7 points and 3.9 rebounds per game.

2005 WNBA SEASON: Played in 33 games for the Comets as a rookie ... Averaged 4.2 points and 3.8 rebounds ... Ranked first among WNBA rookies in field goal percentage (58.4 pct) ... Set the Comets rookie record for field goal percentage in a season ... Finished second among rookies in rebounds per game (3.8) ... Made her WNBA debut against San Antonio on May 21.

COLLEGE CAREER: Finished her collegiate career at the University of Houston after spending two seasons at Clarendon Junior College in Texas ... Averaged 17.6 points and 10.7 rebounds in two seasons at Houston ... Averaged 18.8 points and led the nation in rebounding with 12.1 boards per game as a senior ... Earned Associated Press All-America Honorable Mention, All-Conference USA First Team and Conference USA All-Tournament Team honors in 2005 ... Dunked in a game against Gonzaga.

PERSONAL: Grew up in Saint Vincent in the West Indies ... Started as a track and field athlete and was a standout sprinter at an early age, representing her country in the 400 meters and 300 hurdles ... Played netball, but did not pick up basketball until her senior year of high school (age 17) when she was offered a scholarship to play basketball at Clarendon Junior College in Texas ... Majored in kinesiology and minored in health at Houston ... After competing in Spain for a few years during the WNBA offseason, Lyttle was awarded Spanish citizenship and competed for Spain at the 2014 and 2010 FIBA World Championships, helping Spain to a silver medal in 2014 ... Named to the All-Star Five at 2014 and 2010 FIBA World Championships.



#20 SANCHO LYTTLE (cont.)

WNBA STATS

LYTTLE CAREER REGULAR SEASON AVERAGES

YEAR	TEAM	G	GS	MPG	FG%	3P%	FT%	OFF	DEF	RPG	APG	SPG	BPG	TO	PF	PPG
2005	HOU	33	0	13.9	58.4	0.0	55.0	1.1	2.7	3.8	0.5	0.6	0.0	0.7	1.4	4.2
2006	HOU	29	2	13.1	46.0	0.0	61.9	1.4	2.6	3.9	0.3	8.0	0.1	0.6	2.1	3.7
2007	HOU	31	25	16.3	49.4	0.0	56.9	2.1	3.2	5.3	1.0	1.1	0.6	1.2	2.0	5.9
2008	HOU	27	9	18.1	58.2	0.0	74.5	1.8	4.4	6.2	0.9	1.4	1.0	1.1	2.4	8.2
2009	ATL	34	31	27.4	50.7	0.0	74.3	2.1	5.4	7.5	1.5	2.0	0.6	1.8	3.1	13.0
2010	ATL	32	31	29.1	48.4	0.0	72.5	3.2	6.7	9.9	2.2	1.7	0.6	1.9	3.0	12.8
2011	ATL	22	19	26.2	44.8	28.6	70.9	1.9	4.4	6.3	2.1	2.3	0.5	2.0	2.1	10.0
2012	ATL	34	34	31.6	41.3	25.5	75.8	1.4	6.2	7.6	2.5	2.4	0.6	2.5	2.9	14.0
2013	ATL	6	6	30.0	52.9	40.0	66.7	2.3	6.2	8.5	2.5	2.3	1.3	2.1	2.8	14.3
2014	ATL	34	34	31.3	45.8	27.3	66.3	2.5	6.5	9.0	2.4	2.2	0.5	1.4	2.7	12.2
2015	ATL	24	24	30.0	47.5	20.0	73.6	2.8	5.5	8.3	2.2	2.2	0.5	1.5	2.9	10.3
2016	ATL	19	18	30.1	41.6	22.2	76.0	2.2	5.6	7.8	1.8	2.0	1.0	1.2	2.3	7.6
Caree	r	325	233	24.3	47.4	25.7	69.7	2.0	4.9	6.9	1.6	1.7	0.5	1.5	2.5	9.5

LYTTLE CAREER PLAYOFF AVERAGES

YEAR	TEAM	G	GS	MPG	FG%	3P%	FT%	OFF	DEF	RPG	APG	SPG	BPG	TO	PF	PPG
2005	HOU	5	0	6.8	60.0	0.0	66.7	0.4	2.0	2.4	0.0	0.4	0.0	0.0	1.0	2.0
2006	HOU	2	0	15.5	0.08	0.0	75.0	0.0	5.0	5.0	0.0	0.5	0.0	1.0	2.0	5.5
2009	ATL	2	2	25.5	41.2	0.0	42.9	1.5	3.5	5.0	2.0	2.0	0.0	2.0	4.0	8.5
2010	ATL	7	7	25.4	50.0	0.0	88.9	2.7	6.9	9.6	1.7	2.0	1.1	1.8	4.0	10.6
2011	ATL	8	8	29.3	39.1	0.0	75.0	2.8	4.8	7.5	1.0	2.2	0.6	1.8	2.4	10.0
2012	ATL	3	3	34.3	36.2	0.0	75.0	2.3	4.7	7.0	0.7	3.0	0.6	1.6	3.7	12.3
2014	ATL	3	3	36.2	39.4	0.0	66.7	2.0	9.3	11.3	3.3	1.0	1.0	2.6	2.3	9.3
Caree	r	30	23	24.6	42.2	0.0	76.1	2.0	5.2	7.1	1.2	1.7	0.6	1.6	2.7	8.6

SEASON HIGHS/CAREER HIGHS

Points

Field Goals Made

Field Goals Attempted

Three Point Field Goals Made

Three Point Field Goals Attempted

Free Throws Made

Free Throws Attempted

Offensive Rebounds

Defensive Rebounds

Total Rebounds

Assists

Steals

Blocks

Minutes Played

Career

31 at Phoenix, 7/7/12

13 at Minnesota, 7/22/14

27 at Phoenix. 7/7/12

3 Three Times

10 vs. Minnesota, 8/25/12

10 at Indiana, 6/19/10

12 vs. Washington, 6/19/09

12 vs. Seattle, 8/10/10

16 at Indiana, 6/19/10

21 at Indiana, 5/17/14

8 at Los Angeles, 8/8/14

8 vs New York 6/22/16

5 vs Chicago 6/19/15

47 at Minnesota, 7/22/14





#35 ANEIKA MORELLO

Pos.	Ht.	Wt.	Birth Date	College	Ехр.
Center	6-4	192	02/13/86	Florida	5

WNBA Transactions: Signed to a training camp contract by the Seattle Storm on March 15, 2011 ... Waived by the Storm on May 17, 2011 ... Signed by the Atlanta Dream to a training camp contract on February 13, 2012... Signed as a free agent by the Connecticut Sun on February 18, 2016....Traded back to the Dream for Reshanda Gray on January 26, 2017.

2016 WNBA SEASON: Played in just 10 games and started two for the Connectiut Sun...Averaged 1.2 points and 1.4 rebounds...Shot 38.5% from the field.

2015 WNBA SEASON:Appeared in 29 games with 11 starts for the Atlanta Dream...Averaged 5.2 points and 4.7 rebounds...Scored in double-figures four times, including a career-high 16 points at Los Angeles on July 16th.

2014 WNBA SEASON: Played in all 34 games, marking four starts ... Averaged 4.5 points and 3.4 rebounds in 12.5 minutes per game ... Had four double-digit scoring games and three double-digit rebounding games, recording two double-doubles ... Shot 58.2 percent from the field ... Tied a franchise record Aug. 15 vs. Tulsa, grabbing 11 rebounds in one quarter (first quarter) ... First double-double of the season with career highs in points (15) and rebounds (12) Aug. 13 vs. Phoenix ... Second double-double two nights later vs. Tulsa with 10 points and 12 boards ... Averaged 6.3 points and 2.3 rebounds in three playoff games.

2013 WNBA SEASON: Played in all 34 games, marking one start ... Averaged 3.9 points and 3.9 rebounds in 12.8 minutes per game ... Had two double-digit scoring games and one double-digit rebounding game ... Had her first two double-doubles of her career in the playoffs ... Played in all eight playoff games and started three, averaging 6.1 points and 6.6 rebounds ... Had 14 points and 14 rebounds in Game 1 of the WNBA Finals at Minnesota.

2012 WNBA SEASON: Played in all 34 games, including 14 starts ... Led the team and ranked ninth in the WNBA with 30 blocked shots (0.88 bpg) ... Ranked 12th among all rookies in the WNBA in scoring (4.8 ppg), fifth in rebounds (4.1) and first in blocks ... Set a franchise record for most field goals made in a game without a miss June 29 at Tulsa, hitting all seven of her field goals for 14 points ... Also set a Dream record for minutes played in a game when she played 48:43 of a possible 50 minutes July 7 at Phoenix ... Averaged 2.7 points and 1.7 rebounds in Atlanta's three playoff games vs. Indiana.

COLLEGE CAREER: In her two-year career at Florida blocked 110 shots which ranks sixth all-time ... Shot a steady 53.7 percent from the floor during her Gator tenure ... Eight career double-figure scoring games and two double-figure rebounding games ... Attended Seminole Community College (2005–07) prior to enrolling at Florida.

PERSONAL: Had never played an organized sport – including basketball – until the ninth grade, when she was spotted in the halls of Coral Gables Senior High School by a coach, who taught her the game ... Born in Jamaica, where she lived for 11 years before her family moved to Florida ... Majored in Family, Youth & Community Sciences with a minor in Education.

MORELLO CAREER REGULAR SEASON AVERAGES

YEAR	TEAM	G	GS	MPG	FG%	3P%	FT%	OFF	DEF	RPG	APG	SPG	BPG	TO	PF	PPG
2012	ATL	34	14	18.0	46.8	0.0	76.2	1.6	2.6	4.1	0.4	0.4	8.0	8.0	2.1	4.8
2013	ATL	34	1	12.8	45.0	0.0	76.5	1.3	2.6	3.9	0.5	0.2	0.5	0.7	1.2	3.9
2014	ATL	34	4	12.8	58.2	0.0	67.6	1.4	2.0	3.4	0.3	0.2	0.6	0.9	1.7	4.5
2015	ATL	29	11	17.9	48.5	0.0	75.0	1.4	3.2	4.7	0.4	0.3	8.0	1.5	2.5	5.2
2016	CON	10	2	5.0	38.5	0.0	40.0	0.4	1.0	1.4	0.2	0.1	0.1	0.6	8.0	1.2
Caree	r	141	32	14.5	49.0	0.0	72.7	1.3	2.5	3.8	0.4	0.3	0.6	1.0	1.8	4.3



SEASON HIGHS/CAREER HIGHS

Points
Field Goals Made
Field Goals Attempted
Three Point Field Goals Made
Three Point Field Goals Attempted
Free Throws Made
Free Throws Attempted
Offensive Rebounds
Defensive Rebounds
Total Rebounds
Assists
Steals
Blocks

Minutes Played

Career
16 vs Los Angeles, 7/16/15
7 vs Tulsa, 6/29/12
12 vs Phoenix, 7/7/12
0
7 vs Phoenix 8/13/14
7 vs Phoenix 8/13/14
8 vs. Phoenix 8/5/14
9 vs Tulsa, 8/15/14
12 Two Times
2 Eight Times
2 Four Times

5 vs Phoenix, 7/7/12

49 vs Phoenix, 7/7/12





#0 MEIGHAN SIMMONS

Pos.	Ht.	Wt.	Birth Date	College	Ехр.
Guard	5-9	140	01/25/92	Tennessee	1

WNBA TRANSACTIONS: Signed as a free-agent prior to the 2016 WNBA Season. Resigned with the Dream on February 1, 2017...Third round pick by New York Liberty in 2014 draft.

2016 WNBA SEASON: Played in 25 games...Averaged 3.1 points.... Scored a career-high 10 points in 11 minutes vs. Sun (6/12).

COLLEGE: Played four years at Tennessee...2014 Associated Press and WBCA Honorable Mention All-American...2014 AP SEC Player of the Year... Finished

her Lady Vol career with 2,064 points, becoming just the fifth Lady Vol in UT history to reach the 2,000-point plateau. She joined the ranks of Holdsclaw, Gordon, Parker and Catchings... Started 127 of 143 career games, ranking fifth and fourth in those categories at UT... Her career scoring average of 14.4 ranks her No. 9 all-time at Tennessee.

PERSONAL: Full name is Meighan Sharee Simmons...Born on Jan. 25, 1992 in Fayetteville, N.C... Parents are Wayne and Karolyn Simmons.

WNBA STATS

SIMMONS CAREER REGULAR SEASON AVERAGES

YEAR TEAM	G	GS	MPG	FG%	3P%	FT%	OFF	DEF	RPG	APG	SPG	BPG	TO	PF	PPG
2016 ATL	25	0	5.9	28.9	28.6	83.3	0.0	0.4	0.4	0.3	0.0	0.1	0.4	0.7	3.1
Career	25	0	5.9	28.9	28.6	83.3	0.0	0.4	0.4	0.3	0.0	0.1	0.4	0.7	3.1

Career

SEASON HIGHS/CAREER HIGHS

Points 10 at Connecticut, 6/12/16 Field Goals Made 4 at Connecticut. 6/12/16 11 at New York, 7/13/16 Field Goals Attempted Three Point Field Goals Made 2 Four Times Three Point Field Goals Attempted 7 at New York, 7/13/16 Free Throws Made 4 at Washington, 6/18/16 Free Throws Attempted 4 at Washington, 6/18/16 Offensive Rebounds 1 at Seattle, 6/28/16 Defensive Rebounds 2 Two Times 2 Two Times **Total Rebounds** 1 Three Times Assists 1 Two Times Steals Blocks 1 Three Times Minutes Played 13 Two Times





#7 BRITTNEY SYKES

Pos.	Ht.	Wt.	Birth Date	College	Exp.
Guard	5-9	146	02/07/94	Syracuse	R

WNBA TRANSACTIONS: Selected 7th overall in the 2017 WNBA Draft from the University of Syracuse.

COLLEGE: Third in SU history for pts; top 5 in FGM, FTM, steals. Fifth-year sr had solid final season after pair of knee injuries stymied 2014-15 campaign. 2016-17: Combined with A. Peterson (23.4 ppg) to form country's top-scoring backcourt at 42.6 ppg. All-ACC First Team, All-Def.; 3rd in ACC in ppg. Improved scoring, rebounding, assist, 3PFG% figures. 2015-16: All-Final Four Team. Was 6th in ACC in spg; 3rd on

team in ppg, rpg. 2014-15: Played 3 games prior to season-ending knee inj. 2013-14: All-ACC 2nd Team; 9th in conf. in FG%; 13th in ppg. 2012-13: BIG EAST All-Frosh. PREP: 2012 McDonald's All-American. MISC: Has communications degree; working toward Master's in instructional design, development, and evaluation in SU School of Education.

SYKES CAREER COLLEGE STATS

YEAR	G	MPG	FG%	3P%	FT%	OFF	DEF	RPG	AST	STL	BLK	TO	PF	PPG
2012-13	32	25.5	.430	.213	.609	73	109	5.7	44	64	16	62	35	8.9
2013-14	32	31.2	.505	.333	.733	68	96	5.1	56	46	18	76	60	16.6
2014-15	3	14.3	.231	.000	.250	3	10	4.3	4	5	2	4	2	2.3
2015-16	38	29.4	.352	.231	.632	74	119	5.1	59	77	22	75	81	10.3
2016-17	33	33.3	.452	.393	.754	89	169	7.8	109	74	27	97	97	19.2
Career	25	17 9	435	305	693	307	503	5.9	269	266	85	314	275	13.4





#1 ELIZABETH WILLIAMS

Pos.	Ht.	Wt.	Birth Date	College	Exp.
Center-Forward	6-3	192	06/23/93	Duke	2

WNBA TRANSACTIONS: Traded to the Atlanta Dream on Feb 3, 2016 for the No. 4 pick in the 2016 WNBA Draft.

2016 WNBA SEASON: Played and started all 34 games for the Dream...Named 2016 WNBA Most Improved Player...Averaged 11.9 points and 8.1 rebounds... 2nd the league in blocks at 2.3 per game...Tied for most minutes played per game at 34.7 minutes...Recorded career-high 21 points two times...Recorded career-high 16 rebounds vs. Phoenix (9/11)... Recorded career-high 7 blocks

vs. Seattle (7/5)...Grabbed 16 rebounds and scroed nine points in 38 minutes in 1st round playoff victory over Storm (9/21)...Scored 14 points and grabbed nine rebounds in 2nd round playoff lose to Chicago (9/25).

2015 WNBA SEASON: Played 21 games off the bench for the Connecticut Sun...Scored 3.3 points and grabbed 3.2 rebounds...Season ended early due to a knee contusion.

College: First Four-Time AP All-America in ACC history...Eighth ever in NCAA history...Only second Duke player to be named 2015 WBCA National Defensive Player of the Year... The second ACC player in history to be named First Team All-ACC four straight years...Four-time ACC Defensive Player of the Year...First ACC player ever to reach 1,900 points, 1,000 rebounds and 400 blocks...Became only the second Duke player to post 1,000 career rebounds...Had a block in her fi rst 91 games at Duke, which set an ACC record...Scored 1,000 points in just 69 games, the fourth-quickest in program history...One of a six Blue Devils ever to post a triple-double...Ranked ninth in the NCAA history, second in ACC history with 426 career blocks...Was fifth in NCAA Tournament history with 44 career blocks...Holds an ACC freshman record with 116 blocked shots, the sixth highest single-season total in NCAA history...Had an ACC single-game record 12 blocks as a freshman at Wake Forest...Graduated from Duke ranked fourth in points (1,955), sixth in scoring average (14.4), second in rebounds (1,078), third in rebound average (7.9), second in offensive rebounds (494), fifth in defensive rebounds (584), third in field goals made (791), fourth in fi eld goals attempted (1,575), fifth in free throws made (372), fifth in free throws attempted (601), second in blocks (426), second in blocks average (3.1), third in double-fi gure scoring games (110), third in double-doubles (29), seventh in games with 20 or more points (20), eighth in charges taken (28), tied ninth in games played (136), second in games started (132) and second in minutes played (4,162)...Owns four of the top seven single-season block records in school history, ranking 4th as a freshman (116), 5th as a junior (108), 6th as a sophomore (107), and 7th as a senior (95)... Was 10-of-10 from the fi eld against USC Upstate as a freshman, the second-best output in Duke history.

PERSONAL: Born Elizabeth Olatayo Williams in Colchester, Essex, England...Daughter of Dr. Alex and Margaret Williams...Has one younger brother, Mark, and one older sister, Victoria.

WNBA STATS

WILLIAMS CAREER REGULAR SEASON AVERAGES

YEAR 1	ГЕАМ	G	GS	MPG	FG%	3P%	FT%	OFF	DEF	RPG	APG	SPG	BPG	то	PF	PPG
2015	CON	21	0	11.7	52.8	0.0	56.0	1.0	2.2	3.2	0.4	0.2	0.9	0.5	1.0	3.3
2016 A	ATL	34	34	34.7	44.2	0.0	69.2	3.1	5.0	8.1	1.2	0.7	2.3	1.2	3.1	11.9
Career		55	34	25.9	45.3	0.0	67.1	2.3	3.9	6.3	0.9	0.6	1.7	1.0	2.3	8.7



WILLIAMS CAREER REGULAR PLAYOFF AVERAGES

YEAR TEAM	G	GS	MPG	FG%	3P%	FT%	OFF	DEF	RPG	APG	SPG	BPG	TO	PF	PPG
2016 ATL	2	2	38.5	38.1	0.0	77.8	4.5	8.0	12.5	1.5	0.5	2.5	0.5	5.0	11.5
Career	2	2	38.7	38.1	0.0	77.8	4.5	8.0	12.5	1.5	0.5	2.5	0.5	5.0	11.5

SEASON HIGHS/CAREER HIGHS

P	oints	
٠.	OIIIICO	

Field Field Goals Made Field Goals Attempted

Three Point Field Goals Made

Three Point Field Goals Attempted

Free Throws Made
Free Throws Attempted
Offensive Rebounds
Defensive Rebounds
Total Rebounds

Assists Steals Blocks

Minutes Played

Career

21 Two Times

9 Two Times

16 Four Times N/A

1 at Los Angeles 6/30/16 7 vs. San Antonio 9/13/16

10 Two Times

7 vs Dallas 7/22/16

11 at Phoenix 9/11/16

16 at Phoenix 9/11/16

5 vs Connecticut 6/12/16

3 vs Dallas 7/22/16 **7** vs Seattle 7/5/16

45 New York 6/22/16





Sancho Lyttle



OCTOBER 17, 2007: WNBA COMES TO ATLANTA

WNBA President Donna Orender announces that the city of Atlanta has been awarded a WNBA franchise, becoming the 14th team in the WNBA. The team will be owned by Atlanta businessman J. Ronald Terwilliger.

NOVEMBER 28, 2007: MEADORS SELECTED AS COACH & GM

Marynell Meadors is announced as the team's first Head Coach & General Manager, her fourth stop in the WNBA. Meadors was one of the eight original head coaches in WNBA history, serving as the first head coach of the Charlotte Sting from 1997 – 1999.

JANUARY 23, 2008: THE DREAM IS OFFICIAL

The franchise unveiled its team name, logo, and colors. The team is officially named the Atlanta Dream with a sky blue and red color scheme. Fans voted for their favorite choice of four team names (Dream, Flight, Sizzle and Surge) and five color schemes (hot pink/silver/black, mint green/silver/black, sky blue/red, navy blue/gold, and green/gold).

FEBRUARY 6, 2008: BUILDING A FRANCHISE

The Dream builds its inaugural roster, choosing 13 players in the 2008 WNBA Expansion Draft. After orchestrating several trades, the Dream's roster consists of: Chantelle Anderson, Iziane Castro Marques (via trade), Erika de Souza, Katie Feenstra, Kristin Haynie, Jennifer Lacy, Ivory Latta (via trade), Betty Lennox, Yelena Leuchanka, Kristen Mann, Ann Strother, Carla Thomas, and Ann Wauters.

APRIL 3. 2008: UNIFORM UNVEILING

Dream players Katie Feenstra and Ivory Latta help officially unveil the team uniform. The home uniform is white with sky blue piping, bright red stars on the sides and the Dream logo in blue and red across the front. The away uniform is sky blue with bright red piping, white stars on the sides and the Atlanta logo in white and red across the front.

APRIL 9. 2008: DRAFT DAY

The Dream selects guard Tamera Young from James Madison University with their first draft pick (No. 8 overall) in franchise history.

APRIL 20, 2008: TRAINING CAMP

The Dream opens its inaugural training camp in Atlanta.

APRIL 30, 2008: TEAM MASCOT INTRODUCED

The Dream's official mascot, Star, is unveiled at Zoo Atlanta. The Dream held a "Name the Mascot" contest for youth. The final name selections were Dazzle, Dash, Dreamer and Star. Season ticket holders voted to select "Star" as the official mascot.

MAY 3, 2008: FIRST PRESEASON GAME

The Los Angeles Sparks defeat the Atlanta Dream, 86-80, in the first preseason game in front of 7,932 fans at Philips Arena.

MAY 17, 2008: FIRST REGULAR SEASON GAME

The Dream opens up its inaugural season on the road against the Connecticut Sun, losing 100-67.

MAY 23, 2008: HOME OPENER IS A SELLOUT

The Dream falls to the Detroit Shock, 88-76, in the home opener at Philips Arena in front of a sellout crowd of 11,609 fans.



JULY 5, 2008: FIRST VICTORY

After starting the 2008 season with 17 straight losses, the Dream earns its first victory in franchise history with a 91-84 victory over the Chicago Sky.

JULY 9, 2008: FIRST WIN ON THE ROAD

The Dream earns its first road victory in franchise history, defeating the Minnesota Lynx 73-67.

NOVEMBER 18, 2008: CAROL ROSS JOINS STAFF

Carol Ross is announced as the Dream's new assistant coach.

APRIL 9, 2009: NUMBER ONE PICK

The Dream selects forward Angel McCoughtry from the University of Louisville with the No. 1 overall pick in the 2009 WNBA Draft.

APRIL 20, 2009: HOLDSCLAW JOINS DREAM

Forward Chamique Holdsclaw officially comes out of retirement to join the Atlanta Dream. A WNBA All-Decade team honorable mention, Holdsclaw averaged 17.7 points, 8.3 rebounds and 2.6 assists per game at the time of her return.

JULY 20, 2009: FIRST ALL-STARS

Center Erika de Souza and forward Sancho Lyttle are the first Dream players in franchise history to be selected to compete in the WNBA All-Star game. Both are voted in as reserves for the Eastern Conference.

SEPTEMBER 11, 2009: PLAYOFF BOUND

The Dream clinches its first playoff berth in franchise history. The team completed the second-greatest single season turnaround in league history. Atlanta secured the No. 2 seed in the Fastern Conference

OCTOBER 1, 2009: ROOKIE & COACH OF THE YEAR

Dream forward Angel McCoughtry is named the 2009 WNBA Rookie of the Year and Head Coach Marynell Meadors earns 2009 WNBA Coach of the Year honors.

OCTOBER 29, 2009: KATHY BETTY ANNOUNCED AS NEW OWNER

Atlanta businesswoman Kathy Betty is introduced as the new owner of the Atlanta Dream, heading the investment group Dream Too LLC.

AUGUST 14, 2010: DREAM BACK IN PLAYOFFS

The Dream clinched its second consecutive playoff berth, finishing the regular season with a 19-15 record.

SEPTEMBER 7, 2010: EASTERN CONFERENCE CHAMPIONS

The Dream completes a sweep of the New York Liberty to win the WNBA Eastern Conference Championship on their home court.

SEPTEMBER 16, 2010: DREAM FALLS IN FINALS

The Dream falls in three games to the Seattle Storm in the 2010 WNBA Finals. The three games are decided by a total of seven points.

JANUARY 18, 2011: BROCK AND LOEFFLER JOIN OWNERSHIP

The Dream announces the additions of Mary Brock and Kelly Loeffler to the team's ownership group, Dream Too LLC, forming the only all-female ownership group of a professional



sports franchise in Atlanta. Kathy Betty remains the managing partner.

MAY 29, 2011- FIRST WNBA GAME IN EUROPE

The Dream faces the Great Britain National team in Manchester in the first ever WNBA game to be played in Europe.

JULY 15, 2011: MCCOUGHTRY NAMED ALL-STAR

Dream forward Angel McCoughtry is named a starter in the 2011 WNBA All-Star game.

SEPTEMBER 3, 2011: OWNERSHIP TRANSITION

Mary Brock and Kelly Loeffler become sole owners of the Atlanta Dream.

SEPTEMBER 4, 2011: BACK IN PLAYOFFS

The Dream clinches a third consecutive playoff berth and goes on to finish the season with a 20-14 record, setting the franchise win mark.

SEPTEMBER 27, 2011: BACK-TO-BACK CONFERENCE CHAMPS

The Dream clinches a second straight Eastern Conference Championship, defeating the Indiana Fever in a best of three series.

OCTOBER 4, 2011: MCCOUGHTRY EARNS ALL-WNBA HONORS

Dream forward Angel McCoughtry is selected to the 2011 All-WNBA First Team.

OCTOBER 7, 2011: DREAM FALLS IN FINALS

For a second straight season, the Dream falls in the WNBA Finals, losing to the Minnesota Lynx in three games.

JANUARY 10, 2012: CIAMPI JOINS STAFF

Joe Ciampi, a member of the Women's Basketball Hall of Fame, is announced as the Dream's new assistant coach.

JANUARY 20, 2012: MEADORS NAMED OLYMPIC ASSISTANT COACH

Dream Head Coach Marynell Meadors is named as an assistant coach for the 2012 U.S. Olympic team.

MARCH 30, 2012: MCCOUGHTRY NAMED TO OLYMPIC TEAM

Dream forward Angel McCoughtry is announced as a member of the 2012 U.S. Olympic team.

AUGUST 11, 2012: MCCOUGHTRY, MEADORS HELP TEAM USA TO GOLD MEDAL

Angel McCoughtry and Marynell Meadors help Team USA win the gold medal in London with a 36-point win over France. McCoughtry finishes the Olympics as the team's second-leading scorer.

AUGUST 27, 2012: FRED WILLIAMS NAMED HEAD COACH/GM

Fred Williams, an assistant coach since the Dream's first season, is promoted to Head Coach/General Manager.

SEPTEMBER 14, 2012: DREAM CLINCHES FOURTH CONSECUTIVE PLAYOFF BIRTH

A loss by Chicago one night after Atlanta's win over Seattle clinches the team's fourth consecutive playoff berth.



OCTOBER 1, 2012: ASHLEY PREISINGER NAMED CEO

Ashley Preisinger, a 17-year Atlanta-based business executive, is named the team's Chief Executive Officer

FEBRUARY 25, 2013: PLANK JOINS STAFF

Julie Plank, former Washington Mystics head coach, is announced as the Dream's new assistant coach.

JULY 18 & 26, 2013: MCCOUGHTRY/DE SOUZA NAMED TO ALL-STAR TEAM

Dream forward Angel McCoughtry is named a starter on the All-Star team on July 18, and eight days later, center Erika de Souza is named to the squad as a reserve.

SEPTEMBER 4, 2013: BACK IN PLAYOFFS

The Dream clinches a fifth consecutive playoff berth with an overtime win against the Indiana Fever, and goes on to finish the season with a 17-17 record, earning the No. 2 seed in the East.

SEPTEMBER 9, 2013: ALTON BYRD NAMED CHIEF REVENUE OFFICER

Alton Byrd, a former Columbia University and British basketball league standout, is named the team's Chief Revenue Officer.

SEPTEMBER 25, 2013; MCCOUGHTRY EARNS ALL-WNBA HONORS

Dream forward Angel McCoughtry is selected to the 2013 All-WNBA Second Team.

SEPTEMBER 27, 2013: THIRD CONFERENCE CHAMPIONSHIP

The Dream claims its third Eastern Conference Championship in four seasons, sweeping the defending champion Indiana Fever in a best of three series.

OCTOBER 10, 2013: DREAM DROPPED IN FINALS

The Dream falls in the WNBA Finals, losing to the Minnesota Lynx in three games.

NOVEMBER 21, 2013: MICHAEL COOPER NAMED HEAD COACH

Michael Cooper, a former two-time WNBA champion head coach with the Los Angeles Sparks and five-time NBA champion as a player with the Los Angeles Lakers, is named the team's head coach.

DECEMBER 17, 2013: THOMPSON JOINS STAFF

Karleen Thompson, former Houston Comets head coach/GM, is announced as the Dream's new assistant coach.

JANUARY 22, 2014: TAYLOR NAMED EXECUTIVE VICE PRESIDENT/GENERAL MANAGER

Angela Taylor, the former Vice President and General Manager of the Washington Mystics, is named the Dream's Executive Vice President and General Manager.

MARCH 4, 2014: EDWARDS ADDED TO STAFF

Five-time Olympian and Hall of Famer Teresa Edwards rounds out Michael Cooper's staff, joining the team as an assistant coach.

MAY 19, 2014: TAYLOR NAMED PRESIDENT

Four months after being named the team's Executive Vice President and General Man-



ager, Angela Taylor is promoted to President and General Manager.

JULY 8 & 15, 2014: MCCOUGHTRY, SCHIMMEL AND DE SOUZA NAMED TO ALL-STAR TEAM

Dream forward Angel McCoughtry and guard Shoni Schimmel are named starters on the All-Star team on July 8, and one week later, center Erika de Souza is named to the squad as a reserve. They join head coach Michael Cooper and the Dream coaching staff at the All-Star Game, and de Souza is later named a starter as an injury replacement as well.

JULY 19, 2014: SCHIMMEL NAMED ALL-STAR GAME MVP

Dream rookie guard Shoni Schimmel is named MVP of the All-Star Game after scoring an All-Star record 29 points and dishing out eight assists while leading the East to a 125-124 overtime victory.

AUGUST 3, 2014: SIXTH STRAIGHT PLAYOFFS

The Dream clinches a sixth consecutive playoff berth just 26 games into the season, and goes on to finish the season with a 19-15 record, earning the No. 1 seed in the East for the first time in team history.

JUNE 2, 2015: DREAM FINALIZES ROSTER

The Dream finalized its roster on June 1, with the opening night roster of 12 players including nine players who were on the team last year, including the entire front court. Holdovers from the 2014 season include Matee Ajavon, Nadia Colhado, Erika de Souza, Tiffany Hayes, Aneika Henry, Sancho Lyttle, Angel McCoughtry, DeLisha Milton-Jones and Shoni Schimmel. The lone newcomers are veteran guard Roneeka Hodges and rookie guards Samantha Logic and Erica Wheeler.

JUNE 18, 2015: NEW FACES JOIN DREAM

The Dream added a pair of new players on June 17 following the temporary suspensions of Tiffany Hayes and Aneika Henry, who are competing in the 2015 European Games, signing fourth-year guard Sydney Carter and rookie forward Cierra Burdick. Carter has now played for four Eastern Conference teams in four years (also Chicago, Connecticut and Indiana) and her career high of 14 points came while playing against the Dream in Philips Arena last May for the Fever. Burdick was the No. 14 overall pick in the 2015 WNBA Draft by Los Angeles before being waived during camp. In her WNBA debut, Burdick scored 11 points off the bench to help the Dream defeat the Sky on June 19.

JULY 6, 2015: LOGIC DEALT

The Atlanta Dream traded rookie Samantha Logic to San Antonio in exchange for the Silver Stars' 2016 second round draft pick on July 5. Logic, a graduate of the University of Iowa, appeared in four games during her rookie season for the Dream after being selected No. 10 overall in the 2015 WNBA Draft. The 5-9 guard averaged 0.8 points and 0.5 assists while seeing 5.8 minutes of action per contest.

JULY 6, 2015: HAYES RETURNS AS SHE LEFT

Tiffany Hayes returned to action for the Dream on July 5 vs. Seattle for the first time in five games after competing in the 2015 European Games alongside teammate Aneika Henry in Baku, Azerbaijan. In the win over Seattle, Hayes recorded 12 points, which marked the sixth straight game this season she has hit double-figures. The streak ended on July 7 as Hayes finished with seven points in the home loss against Tulsa. Hayes has posted double-figure points in 21 of 26 games for which she has been active.

JULY 12, 2015: BURDICK, CARTER SPARK DREAM AGAINST NEW YORK

Newcomer Sydney Carter and rookie Cierra Burdick each made their first starts of the



season in a lineup shake up that sparked the Dream to a 84-76 victory over New York at Philips Arena on July 12. Carter opened at the point and recorded 12 points and four assists, while Burdick registered 12 points, four rebounds and two assists in the win. Both players joined the squad on July 17 as replacements for Tiffany Hayes and Aneika Henry, who missed five contests while competing at the 2015 European Games.

JULY 15, 2015: CHARITY STRIPE DISCREPANCY IN PHOENIX

Possibly the most telling stat from Atlanta's 80-71 setback in Phoenix (7/14) was the totals for each team from the free throw line. The Dream attempted a season-low seven attempts (making six), while the Mercury were rewarded with a total of 30 charity stripe attempts and connected on 27. Phoenix attempted an average of 4.3 free throw attempts for every one by Atlanta in the Dream loss

JULY 26, 2015: ALL-STAR RECAP

Atlanta's Angel McCoughtry and Shoni Schimmel both started the 2015 Boost Mobile WNBA All-Star Game on July 25 at Mohegan Sun Arena in Uncasville, Conn. Schimmel, who was named MVP of last season's All-Star contest, posted 13 points and six assists, while McCoughtry tallied nine points in the East's 117-122 loss to the West.

JULY 22, 2015: ANGEL MCCOUGHTRY - SECOND FASTEST ALL-TIME TO 4,000-POINT CLUB

Angel McCoughtry became the second-fastest player in WNBA history to reach the 4,000-point milestone on July 21 at Chicago - taking just 206 games. Only Diana Taurasi reached the figure faster - needing just 197 games.

Fastest to 4,000 Points in WNBA History

# Games	Player Date Reached	
197	Taurasi, Diana	9/05/2009
206	McCoughtry, Angel	7/21/2015
208	Pondexter, Cappie	6/19/2012
209	Jackson, Lauren	7/27/2007
213	Augustus, Seimone	8/16/2013

AUGUST 10, 2015: ATLANTA BACK IN THE WIN COLUMN

Atlanta's 98-90 win at Tulsa on August 9th snapped a streak of six consecutive losses - the longest losing streak in franchise history since dropping 10 consecutive games from July 18 - Sept. 8, 2008.

AUGUST 15, 2015: HODGES ON THE MEND

Roneeka Hodges left the August 14 game 1:16 into the first quarter with a left calf injury – she did not return and is been ruled out for the remainder of the season.

AUGUST 15, 2015: LYTTLE RETURNS - NOTCHES 2,000TH REBOUND

Sancho Lyttle returned to active duty on August 14 vs. Minnesota after missing the previous 10 games due to a foot injury. Arguably Atlanta's best defensive court presence, Lyttle's presence was missed as the Dream posted a mark of 2-8 during her absence. Lyttle pulled down her 2000th career rebound in the August 14 game vs. Minnesota – Lyttle is the 17th player in WNBA history to tally 2,000 rebounds in a career.

AUGUST 24, 2015: AJAVON RECORDS 2,000TH POINT

Atlanta's Matee Ajavon scored the 2,000th career point of her career in the Aug. 23 win at Connecticut.



SEPTEMBER 9, 2015: MICHAEL COOPER JOINS 200-WIN CLUB

Atlanta head coach Michael Cooper became the fifth coach in WNBA history to reach 200 wins on Sept. 9 vs. Los Angeles. Cooper currently owns 200-119 career mark.

WNBA Coaches with 200 or More Wins

Mike Thibault 256
Dan Hughes 229
Van Chancellor 211
Anne Donovan 204
Michael Cooper 200

FEBRUARY 3, 2016: DREAM SEND NO. 4 PICK TO CONNECTICUT FOR ELIZABETH WILLIAMS

The Dream sent the rights to the No. 4 pick in the 2016 WNBA Draft to the Connecticut Sun in exchange for second-year forward/center Elizabeth Williams. The Duke product was the No. 4 overall pick in the 2015 WNBA Draft.

FEBRUARY 10, 2016: LISA BORDERS NAMED WNBA PRESIDENT

Lisa Borders, who brings more than 25 years of experience in operations, marketing, government relations and public service, was named WNBA President.

MARCH 2, 2016: THERESA WENZEL NAMED TEAM PRESIDENT

Theresa Wenzel, a 21-year sports-industry veteran, took over as the Atlanta Dream team president.

APRIL 14, 2016: DREAM ADDS FOUR PLAYERS AT 2016 WNBA DRAFT

The Atlanta Dream selected four players in the 2016 WNBA Draft, including West Virginia standout Bria Holmes with the No. 11 overall selection.

APRIL 18, 2016: MILES COOPER ADDED TO ATLANTA DREAM COACHING STAFF

Miles Cooper was named an assistant coach for the Atlanta Dream, joining his father and the second active father/son coaching duo in the WNBA.

MAY 10, 2016: ATLANTA DREAM AQUIRES LAYSHIA CLARENDON FROM FEVER

The Dream acquired guard Layshia Clarendon from the Indiana Fever in a trade between the franchises. In return, the Dream sent the Fever a second-round selection in the 2017 WNBA Draft it received from the New York Liberty on May 2, 2016 in exchange for guard Shoni Schimmel.

JUNE 3, 2016: DREAM OPEN SEASON 6-1

The Atlanta Dream started the season 6-1, the franchises best since opening the 2013 season 10-1 when it went on to advance to the WNBA Finals.

JUNE 5, 2016; SANCHO HITS 3,000 POINTS FOR CAREER

Sancho Lyttle registered the 3,000th point of her career in the June 5 loss vs. Washington.

JUNE 27, 2016: DREAM SIGNS MARKEISHA GATLING, WAIVES CIERRA BURDICK

The Atlanta Dream signed center Markeisha Gatling to a contract after claiming her off waivers. The Dream also waived forward Cierra Burdick to finalize the roster move.



AUGUST 20, 2016: ANGEL GRABS SECOND OLYMPIC GOLD MEDAL

Angel McCoughtry helped lead the U.S. Olympic Team to a perfect 8-0 mark and the gold medal. McCoughtry won her second gold medal, also winning the medal in 2012.

SEPTEMBER 21, 2016: WILLIAMS NAMED WNBA'S MOST IMPROVED PLAYER

Atlanta Dream center Elizabeth Williams, who enjoyed a breakthrough sophomore season in the WNBA, was named the 2016 WNBA's Most Improved Player. She finished the 2016 season averaging 11.9 PPG, 8.1 RPG and 2.3 BPG.

SEPTEMBER 21, 2016: DREAM RETURN TO THE PLAYOFFS

After missing the 2015 WNBA Playoffs, the Atlanta Dream returned to the postseason as the No. 6 seed. The Dream would go on to defeat the seventh-seeded Seattle Storm in the first round before falling to the fourth-seeded Chicago Sky in the second round.

SEPTEMBER 30, 2016: MCCOUGHTRY NAMED TO WNBA ALL-DEFENSIVE FIRST TEAM

Atlanta Dream Forward Angel McCoughtry was named to the WNBA All-Defensive First Team for the sixth time in her illustrious career. She received 37 votes to earn her spot.

OCTOBER 8, 2016: MCCOUGHTRY NAMED TO ALL-WNBA SECOND TEAM

With a tremendous 2016 season behind her, Angel McCoughtry was named to the All-WNBA Second Team with 122 total points.



DREAM HISTORY | RESULTS/RECORDS

ALL-TIME RESULTS

ALL-TIME COACHES

Coach	Years	W-L	Percentage
Marynell Meadors	2008-12	73-87	0.456
Fred Williams	2012-13	24-20	0.545
Michael Cooper	2014-16	51-51	0.500

WON-LOST BY YEAR

Year	Overall	Home	Away	Conference
Place			•	
2008	4-30	1-16	3-14	7th
2009	18-16	12-5	6-11	2nd
2010	19-15	10-7	9-8	4th
2011	20-14	11-6	9-8	3rd
2012	19-15	11-6	8-9	3rd
2013	17-17	13-4	4-13	2nd
2014	19-15	13-4	6-11	1st
2015	15-19	9-8	6-11	5th
2016	17-17	11-6	6-11	4th

DREAM RECORD VS. OPPONENT

Team	2008	2009	2010	2011	2012	2013	2014	2015	2016	Overall
Chicago	1-3	0-3	2-3	3-1	3-2	1-3	2-3	1-3	2-1	15-22
Connecticut	0-3	3-1	3-1	2-2	1-3	3-2	2-2	3-2	4-0	22-16
Dallas	N/A	N/A	N/A	N/A	N/A	N/A	N/A	N/A	3-0	3-0
Detroit	0-3	3-1						N/A	N/A	3-4
Houston	0-2							N/A	N/A	0-2
Indiana	1-3	1-2	2-3	4-0	2-3	3-1	3-2	1-3	1-2	18-19
Los Angeles	1-1	1-1	2-0	2-0	1-1	1-1	1-1	2-0	2-1	13-6
Minnesota	1-1	1-1	1-1	0-2	0-2	1-1	1-1	0-2	0-3	5-14
New York	0-3	1-3	2-2	2-3	2-2	2-2	1-3	1-4	1-2	12-24
Phoenix	0-2	1-1	2-0	0-2	2-0	0-2	1-1	0-2	1-2	7-12
Sacramento	0-2	2-0						N/A	N/A	2-2
San Antonio	0-2	2-0	2-0	0-2	1-1	1-1	2-0	1-1	1-2	10-7
Seattle	0-2	1-1	0-2	2-0	2-0	1-1	1-1	1-1	1-2	9-10
Tulsa			2-0	2-0	1-1	1-1	2-0	1-1	N/A	9-3
Washington	0-3	2-2	1-3	3-2	4-0	3-2	3-1	4-0	1-2	20-13
TOTALS	4-30	18-16	19-15	20-14	19-15	17-17	19-15	15-19	17-17	148-158

ANNUAL REGULAR SEASON HOME ATTENDANCE FIGURES

LARGEST HOME CROWDS

2008: 141,829	Average/Game: 8,343
2009: 120,737	Average/Game: 7,102
2010: 104,469	Average/Game: 6,145
2011: 110,278	Average/Game: 6,487
2012: 92,708	Average/Game: 5,453
2013: 99,493	Average/Game: 5,853
2014: 99,687	Average/Game: 5,864
2015: 104,080	Average/Game: 6,122
2016: 95,431	Average/Game: 5,614

11,543 on 10/7/11 vs. Minnesota (WNBA Finals) 11,442 on 8/29/08 vs. Connecticut 10,522 on 9/16/10 vs. Seattle (WNBA Finals) 10,431 on 7/22/08 vs. Sacramento 10,345 on 6/22/16 vs. New York 10,155 on 6/25/13 vs. Indiana



DREAM HISTORY | DRAFT HISTORY

DRAFT HISTORY

2017 WNBA DRAFT

Player	Pick	Position	From
Brittney Sykes	7	Guard	Syracuse
Jordan Reynolds	19	Guard	Tennessee
Oderah Chidom	31	Forward	Duke

2016 WNBA DRAFT

Player	Pick	Position	From
Bria Holmes	11	Guard	West Virginia
Rachel Hollivay	13	Center	Rutgers
Courtney Walker	16	Guard	Texas A&M
Niya Johnson	28	Guard	Baylor

2015 WNBA DRAFT

Player	Pick	Position	From
Samantha Logic	10	Guard	Iowa
Ariel Massengale	29	Guard	Tennessee
Lauren Okafor	34	Center	James Madison

2014 WNBA DRAFT

Player	Pick	Position	From
Shoni Schimmel	8	G	Louisville
Inga Orekhova	18	G	South Florida
Cassie Harberts	20	F	Southern California

2013 WNBA DRAFT

Player	Pick	Position	From
Alex Bentley	13	Guard	Penn State
Anne Marie Armstrong	31	Guard/Forward	Georgia

2012 WNBA DRAFT

Player	Pick	Position	From
Tiffany Hayes	14	Guard	Connecticut
Isabelle Yacoubou *	32	Center	France
* Pick voided - player ineligible for dra	ft.		

²⁰¹¹ WNBA DRAFT

Player	Pick	Position	From
Ta'Shia Phillips*	8	Center	Xavier
Rachel Jarry **	18	Forward	Australia
Kelsev Bolte	32	Guard	Iowa State

^{*} The Dream traded guard Kelly Miller, the team's 2011 No. 8 overall draft pick Ta'Shia Phillips and a first round pick in 2012 to the Mystics in exchange for Lindsey Harding and a second round pick in 2012.

^{**} Traded to Minnesota Lynx with 2012 second round pick in exchange for Felicia Chester (No. 14 pick)



DREAM HISTORY | DRAFT HISTORY

2010 WNBA DRAFT

Player	Pick	Position	From
Chanel Mokango	9	Forward	Mississippi State
Brigitte Ardossi	21	Forward	Georgia Tech
Brittainey Raven	33	Guard	Texas

2009 HOUSTON COMETS DISPERSAL DRAFT

Player	Pick	Position	From
Sancho Lyttle	1	Forward/Center	Houston Comets

2009 WNBA DRAFT

Player	Pick	Position	From
Angel McCoughtry	1	Forward	Louisville
Shalee Lehning	25	Guard	Kansas State
Jessica Morrow	27	Guard	Baylor

2008 WNBA DRAFT

Player	Pick	Position	From
Tamera Young	8	Guard	James Madison
Morenike Atunrase*	24	Guard/Forward	Texas A&M
Danielle Hood	32	Guard	Hartford

^{*} The Dream acquired forward Camille Little, guard Chioma Nnamaka (originally selected in the second round by San Antonio; 21st overall) and San Antonio's first round draft pick in 2009. In exchange, San Antonio obtained center Ann Wauters, guard/forward Morenike Atunrase (originally selected in the second round by Atlanta; 24th overall) and Atlanta's second round draft pick in 2009.

2008 WNBA EXPANSION DRAFT **

Player	Position	From
Carla Thomas	Forward	Chicago Sky
Erika De Souza	Forward/Center	Connecticut Sun
Katie Feenstra	Center	Detroit Shock
Roneeka Hodges	Guard	Houston Comets
Ann Strother	Guard/Forward	Indiana Fever
LaToya Thomas	Forward	L.A. Sparks
Kristen Mann	Forward	Minnesota Lynx
Ann Wauters	Center	N.Y. Liberty
Jennifer Lacy	Forward	Phoenix Mercury
Kristin Haynie	Guard	Sacramento Monarchs
Chantelle Anderson	Center	San Antonio Silver Stars
Betty Lennox	Guard	Seattle Storm
Yelena Leuchanka	Center	Washington Mystics

^{**}Additionally, Atlanta immediately orchestrated three trades involving players in the expansion draft. The Dream traded the fourth overall pick in the 2008 WNBA Draft and guard Roneeka Hodges to Seattle in exchange for the eighth pick in the draft and guard Iziane Castro Marques. They also traded the 18th draft pick and forward LaToya Thomas to Detroit in exchange for second-year guard Ivory Latta. In the third trade, the Dream acquired the 24th overall pick from Indiana in exchange for agreeing not to select specific unprotected Fever players.



DREAM HISTORY | ALL-TIME ROSTER

ALL-TIME ROSTER

ALL-TIME ROSTE	K				
Player	#	Pos.	Ht.	Birth Date	College
Matee Ajavon	10	G	5-8	05/07/1986	Rutgers '08
Acquired: In a trade with the Washing		-		00/01/1000	. tatgoro oo
·	•				
Anne Marie Armstrong	3	G/F	6-3	01/24/1991	Georgia '13
Acquired: Drafted with the 31st overa	all pick in the 2013	WNBA Draft: Signed	I to a seven-day of	ontract on Aug. 28, 2013.	3
Departed: Waived on July 5, 2013; Te					
Alison Bales	33	С	6-7	04/04/1985	Duke '07
Acquired: In a trade with the Indiana		-	0 1	04/04/1000	Duito 01
•					
Departed: Announced retirement from	II WINBA OII APIII I	3, 2012.			
Alax Dantlay	2	G	5-7	10/27/1990	Penn State '13
Alex Bentley	_	-	5-7	10/27/1990	Penn State 13
Acquired: Drafted with the 13th overa					
Departed: Traded to the Washington	Mystics on March	12, 2014.			
Ciama Dundial	44	F	6-2	00/20/02	T
Cierra Burdick	11	F	0-2	09/30/93	Tennessee
Acquired: Signed with Atlanta in Arpil	12015.				
Condinant Cardan	4	0	F.C	44/40/00	T A 0 M
Sydney Carter	4	G	5-6	11/18/90	Texas A&M
Acquired: Signed with Atlanta in May	2015.				
0 1 0 1		_	0.4	00/00/4070	0 " " "
Swin Cash	4	F	6-1	09/22/1979	Connecticut '02
Acquired: In a trade with the Chicago					
Departed: Traded to the New York Lil	berty on July 9, 20	14.			
Iziane Castro Marques	8	G	6-0	03/13/1982	Brazil
Acquired: In a trade with the Seattle	Storm on Feb. 6, 2	2008.			
Departed: Unrestricted free agent in	2012 and was not	re-signed.			
Felicia Chester	41	F	6-3	03/24/1988	DePaul '11
Acquired: In a draft day trade with the	e Minnesota Lynx	on April 11, 2011.			
Departed: Waived on June 1, 2011.	•				
Layshia Clarendon	23	G	5-9	05/02/1991	California '13
Acquired: Traded from Indiana to Atla	anta for 2017 2nd i	ound pick on May 11	lth 2016.		
Courtney Clements	54	G	6-0	11/12/1989	San Diego State '13
Acquired: Signed to a training camp	contract on May 1,	2013.			•
Departed: Traded to the Chicago Sky	y on May 7, 2014.				
Carla Cortijo	8	G	5-8	07/21/87	Puerto Rico
Acquired: Signed to team at the end	of 2015 season.				
Departed: Waived in February 2017.					
•					
Damiris Dantas	12	F	6-3	11/17/92	Brazil
Acquired: From Minnestoa by Atlanta					
.,, ., ., .,, ., .,	, , ,				
Erika de Souza	14	F/C	6-5	03/03/1982	Brazil
Acquired: From the Connecticut Sun		. , •		00/00/1002	Diazii
7 toquirou 17 om tilo oomiootioti ouri	a.o 2000 oxpa				
Katie Feenstra	44	С	6-8	11/17/1982	Liberty '05
Acquired: From the Detroit Shock in t			0-0	11/11/1002	Liberty 05
Departed: Waived by the Dream on A		ii urait.			
Departed. Walved by the Diedill Oll F	ηριιι 0, 2003.				
Reshanda Gray	21	F	6-2	06/01/93	California
Acquired: From Minnestoa by Atlanta		•	U-Z	00/01/30	Gailloitlla
Departed: Traded to Connecticut in J					
Departed. Traded to Confidential III J	iailudiy 2017.				



DREAM HISTORY | ALL-TIME ROSTER

Lindsey Harding Acquired: In a sign-and-trade deal on Departed: Unrestricted free agent in 2			5-8 ystics.	06/12/1984	Duke '07
Tiffany Hayes Acquired: Drafted with the 14th overa	15 all pick in the 2012	G WNBA Draft.	5-10	09/20/1989	Connecticut '12
Kristin Haynie Acquired: From the Sacramento Mon Departed: Waived by the Dream on A		G expansion draft.	5-9	06/17/1983	Michigan State '05
Aneika Henry Acquired: Signed by the Dream to a t	13 training camp cont	F/C tract on Feb. 13, 201	6-3 2.	02/13/1986	Florida '09
Armintie (Price) Herrington Acquired: In a trade with the Chicago Departed: Unrestricted free agent in 2	Sky on August 12		5-9	04/03/1985	Mississippi '07
Roneeka Hodges Acquired: Signed by the Dream on Fe	4 eb. 24, 2015.	G	5-11	07/19/1982	Florida State '05
Chamique Holdsclaw Acquired: Rights acquired from Los A Departed: Waived by the Dream on N		F exchange for the 13t	6-2 h pick in the 2009	08/09/1977 WNBA Draft. Signed with Dream	Tennessee '99 on April 20, 2009.
Rachel Hollivay Acquired: Drafted 13th overall in 2010	14 6 by Atlanta.	С	6-4	10/24/1993	Rutgers '16
Bria Holmes Acquired: Drafted 11th overall in 201	32 16 by Atlanta.	F	6-1	4/19/1994	West Virginia '16
Sandora Irvin Acquired: Signed by the Dream to a t Departed: Unrestricted free agent in 2			6-3 011.	02/23/1982	Texas Christian '05
Laurie Koehn Acquired: Signed by the Dream to a t Departed: Not re-signed for 2013 sea		F tract on Feb. 14, 201	5-8 2.	05/13/1982	Kansas State '05
Cathrine Kraayeveld Acquired: Signed by the Dream on Re Departed: Waived by the Dream on N		F	6-3	09/30/1981	Oregon '05
Jennifer Lacy Acquired: From the Phoenix Mercury Departed: Not re-signed for 2010 sea		F nsion draft.	6-3	03/21/1983	Pepperdine '05
Ivory Latta Acquired: From the Detroit Shock in t Departed: Waived by the Dream on M		G on draft.	5-6	09/25/1984	North Carolina '07
Betty Lennox Acquired: From the Seattle Storm in t Departed: Waived by the Dream on F		G on draft.	5-8	12/04/1976	Louisiana Tech '00



DREAM HISTORY | ALL-TIME ROSTER

				KEAW IIIS I O	KI ALL IIIIL KOSILK
Shalee Lehning Acquired: Drafted with the 25th over Departed: Announced retirement fr			5-9	10/27/1986	Kansas State
Yelena Leuchanka Acquired: By the Atlanta Dream in Departed: Unrestricted free agent i			6-5 le Washington My	04/30/1983 stics. Signed on May 19	West Virginia , 2010.
Sancho Lyttle Acquired: From the Houston Come	20 ets in the 2008 Disp	F ersal Draft.	6-4	09/20/2983	Houston '05
Camille Little Acquired: In a trade with the San A Departed: Traded to the Seattle St			6-2	01/18/1985	North Carolina '07
Samantha Logic Acquired: Drafted with the 10th over	22 erall pick in the 2019	G 5 WNBA Draft.	5-9	10/22/1992	lowa '15
Stacey Lovelace Acquired: Signed as a free agent of Departed: Waived by the Dream of		F/C	6-4	12/05/1974	Purdue '96
Kristen Mann Acquired: From the Minnesota Lyn Departed: Traded to the Indiana Fe			6-1	08/10/1983	California-Santa Barbara '05
Kelly Mazzante Acquired: Signed by the Dream as Departed: Waived by the Dream or		G ne 6, 2011.	6-0	02/02/1982	Penn State '04
Angel McCoughtry Acquired: Drafted with the first ove	35 rall pick in the 2009	G/F WNBA Draft.	6-1	09/10/86	Louisville '07
Coco Miller Acquired: Signed by the Dream as Departed: Waived by the Dream or		G y 15, 2009.	5-9	09/06/1978	Georgia '01
Kelly Miller Acquired: Signed by the Dream as Departed: Traded to the Washingto			5-10	09/06/1978	Georgia '01
Delisha Milton-Jones Acquired: In a trade with the New Y	1 /ork Liberty on July	F 9, 2014.	6-1	09/11/1974	Florida '97
Jessica Moore Acquired: Signed by the Dream as Departed: Waived by the Dream or		F/C ne 4, 2012.	6-3	07/09/1982	Connecticut '05
Chioma Nnamaka Acquired: Drafted and traded from Departed: Waived by the Dream or			6-0 2008.	06/15/1985	Georgia Tech '08
Inga Orekhova Acquired: Drafted with the 18th ove Departed: Waived by the Dream or		G 4 WNBA Draft.	6-2	11/10/1989	South Florida '14
Courtney Paris Acquired: Signed on June 18, 2011 Departed: Waived by the Dream or		С	6-4	09/21/1987	Oklahoma '09



DREAM HISTORY | ALL-TIME OSTER

Brittainey Raven Acquired: Drafted by the Dream in Departed: Waived on June 6, 2011		G he 2010 WNBA Draf	6-0 It with the 33rd over	08/01/1988 erall pick.	Texas '10
Ruth Riley Acquired: Signed as a free agent of Departed: Unrestricted free agent		C st re-signed.	6-5	08/28/1979	Notre Dame '01
Shoni Schimmel Acquired: Drafted with the eighth of	23 overall pick in the 20	G 014 WNBA Draft.	5-9	05/04/1992	Louisville '14
Meighan Simmons Acquired: Signed as a free agent of	0 on Feb. 20, 2015 by	G Atlanta.	5-9	1/25/1992	Tennessee '14
Michelle Snow Acquired: Signed as a free agent of Departed: Traded to the San Anton			6-5	03/20/1980	Tennessee
Ann Strother Acquired from the Indiana Fever in Departed: Waived by the Dream o			6-3	12/11/1983	Connecticut '06
Ketia Swanier Acquired: Signed by the Dream or Departed: Waived by the Dream o		G	5-7	08/10/1986	Connecticut '08
Kasha Terry Acquired: Signed as a free agent of Departed: Waived by the Dream of		F/C	6-3	10/21/1983	Georgia Tech '06
Jasmine Thomas Acquired: In a trade with the Wash Departed: Traded to the Connection			5-9	09/30/1989	Duke '11
Amanda Thompson Acquired: Signed to a training cam	21 p contract on April	F 25, 2014.	6-1	11/18/1987	Oklahoma '10
Erica Wheeler Acquired: In a trade with the Conn	3 ecticut Sun on Apri	G 16, 2015.	5-7	05/02/1991	Rutgers '13
Elizabeth Williams Acquired: Atlanta traded 4th pick to	1 acquire rights to V	C Villiams in 2016.	6-3	6/23/1993	Duke '15
Le'Coe Willingham Acquired: Signed by the Dream or Departed: Waived by the Dream o		F	6-0	02/10/1981	Auburn '04
Tamera Young Acquired: Drafted with the eighth of Departed: Traded to the Chicago S			6-2	10/30/86	James Madison '08



ALL-TIME TRANSACTIONS

2016 TRANSACTIONS

May 12, 2016: Released F DeLisha Milton-Jones, G Roneeka Hodges, G Courtney Walker and G Jordan Jones. Announced F Damiris Dantas will be suspended for the entire season while playing with the Brazilian national team heading into the Rio Olympics.

April 22, 2016: Signed G Tina Roy. Agreed to terms with G Bria Holmes and C Rachel Hollivay.

March 3, 2016: Re-signed Amanda Thompson. Signed F DeLisha Milton-Jones, F Kara Braxton and G Meighan Simmons to training camp contracts.

March 2, 2016: Re-signed F Cierra Burdick and G Ariel Massengale.

February 4, 2016: Signed G Carla Cortijo.

February 3, 2016: Re-signed G Tiffany Hayes to a multiyear contract. Acquired F/C Elizabeth Williams from the Connecticut Sun for the rights to the No. 4 pick in the 2016 WNBA draft.

2015 TRANSACTIONS

September 11, 2015: Signed Carla Cotijo to a contract for rest of season

August 21, 2015: Signed DeLisha Milton-Jones to a contract for rest of season

August 15, 2015: Signed DeLisha Milton-Jones to a 3rd 7-day contract August 6, 2015: Signed DeLisha Milton-Jones to a 2nd 7-day contract

July 30, 2015: Signed DeLisha Milton-Jones to 7-day contract

July 27, 2015: Traded Erika de Souza to Chicago for the rights to Minnesota's 2016 1st round draft pick,

Reshanda Gray and Damiris Dantas. Waived Erika Wheeler.

July 5, 2015: Traded Samantha Logic to San Antonio for the rights to the Silver Stars' 2016 2nd round draft pick.

July 3, 2015: Waived Nadia Colhado.

June 17, 2015: Signed Cierra Burdick and Sydney Carter

June 14, 2015: Temporarily suspended Tiffany Hayes and Aneika Henry

June 1, 2015: Waived Martha Alwal and Seguoia Holmes.

May 29, 2015: Waived Ify Ibekwe.

May 25, 2015: Signed Erica Wheeler and waived Chucky Jeffery, Monigue Oliver and Lauren Okafor.

May 21, 2015: Re-signed DeLisha Milton-Jones.

May 6, 2015: Re-signed Matee Ajavon and signed Martha Alwal.

April 23, 2015: Re-signed Aneika Henry and signed Chucky Jeffery and Monique Oliver to training camp contracts.

April 16, 2015: Traded Jasmine Thomas to the Connecticut Sun for the rights to the Sun's Second-Round pick in the 2015 WNBA Draft (No. 19 overall), Brittany Hrynko.

April 16, 2015: Selected the following players in the WNBA Draft: Samantha Logic (First Round, No. 10 overall), Ariel Massengale (Third Round, No. 29 overall) and Lauren Okafor (Third Round, No. 34 overall)

March 20, 2015: Re-signed Jasmine Thomas.

February 24, 2015: Re-signed Nadia Colhado, signed Roneeka Hodges and signed Ify Ibekwe and Sequoia Holmes to training camp contracts.

February 23, 2015: Re-signed Erika de Souza.

2014 TRANSACTIONS

July 9, 2014: Traded Swin Cash to the New York Liberty for Delisha Milton-Jones.

June 2, 2014: Removed Céline Dumerc from the suspended list.

May 31, 2014: Waived Inga Orekhova.

May 15, 2014: Temporarily suspended Céline Dumerc.

May 12, 2014: Waived Cassie Harberts, Jhasmin Player and Samantha Prahalis.

May 4, 2014: Traded Courtney Clements and Atlanta's second-round pick in the 2015 WNBA Draft to the



Chicago Sky for Swin Cash and Chicago's third-round pick in the 2015 WNBA Draft.

May 4, 2014: Waived Rebekah Gardner and Khaalidah Miller.

April 29, 2014: Waived Ashley Corral, Jacki Gemelos and Danielle Wilson.

April 25, 2014: Signed Ashley Corral, Rebekah Gardner, Khaalidah Miller, Amanda Thompson and Danielle Wilson to training camp contracts.

April 14, 2014: Selected the following players in the WNBA Draft: Shoni Schimmel (First Round, No. 8 overall), Inga Orekhova (Second Round, No. 18 overall) and Cassie Harberts (Second Round, No. 20 overall)

April 10, 2014: Waived Le'Coe Willingham.

April 4, 2014: Signed Courtney Clements, Nadia Gomes Colhado, Jhasmin Player, Jacki Gemelos and Samantha Prahalis to training camp contracts.

April 3, 2014: Signed Céline Dumerc.

March 31, 2014: Re-signed Erika de Souza.

March 12, 2014: Traded Alex Bentley and the No. 32 pick in the 2014 WNBA Draft to the Washington Mystics for guard Matee Ajavon and the No. 18 pick in the 2014 WNBA Draft.

2013 TRANSACTIONS

September 3, 2013: Terminated the contract of Anne Marie Armstrong.

August 28, 2013: Signed Anne Marie Armstrong to a seven-day contract.

July 5, 2013: Removed Sancho Lyttle from the Suspended List.

July 5, 2013: Waived Anne Marie Armstrong.

June 18, 2013: Signed Ruth Riley.

June 17, 2013: Temporarily suspended Sancho Lyttle.

May 22, 2013: Waived Cathrine Kraayeveld and Sydney Carter, and suspended Yelena Leuchanka.

May 13, 2013: Waived Ketia Swanier and Blanche Alverson.

May 1, 2013: Signed Courtney Clements to a training camp contract.

April 25, 2013: Signed Blanche Alverson to a training camp contract.

April 15, 2013: Selected the following players in the WNBA Draft: Alex Bentley (Second Round, No. 13 overall) and Anne Marie Armstrong (Third Round, No. 31 overall)

March 18, 2013: Signed Sydney Carter to a training camp contract.

February 19, 2013: Traded the No. 7 and 19 picks in the 2013 WNBA Draft to the Washington Mystics for guard Jasmine Thomas and the No. 13 pick in the 2013 WNBA Draft.

February 14, 2013: Re-signed Aneika Henry and signed Le'Coe Willingham.

February 7, 2013: Re-signed Angel McCoughtry.

2012 TRANSACTIONS

August 13, 2012: Terminated the seven-day contract of Jessica Moore.

July 5, 2012: Signed Jessica Moore.

July 2, 2012: Waived Jessica Moore.

June 4, 2012: Signed Jessica Moore.

June 3, 2012: Waived Courtney Paris.

May 16, 2012: Waived Coco Miller.

May 8, 2012: Waived Romina Ciappina, Brittany Johnson, Chelsea Regins and Aishah Sutherland.

April 26, 2012: Signed Brittany Johnson, Chelsea Regins and Aishah Sutherland to training camp contracts.



April 16, 2012: Selected the following players in the WNBA Draft: Tiffany Hayes (Second Round, No. 14 overall) and Isabelle Yacoubou (Third Round, No. 32 overall, pick later voided)

April 9, 2012: Signed Romina Ciappina to a training camp contract.

March 8, 2012: Re-signed Erika de Souza and Armintie Price

March 1, 2012: Signed Ketia Swanier.

February 15, 2012: Re-signed Coco Miller and Courtney Paris.

February 14, 2012: Signed Laurie Koehn to a training camp contract. February 13, 2012: Signed Aneika Henry to a training camp contract.

February 9, 2012: Re-signed Yelena Leuchanka.

February 8, 2012: Signed Cathrine Kraayeveld.

2011 TRANSACTIONS

July 2, 2011: Waived Kelly Mazzante.

June 18, 2011: Signed Courtney Paris.

June 6, 2011: Waived Brittainey Raven and signed Kelly Mazzante.

June 1, 2011: Waived Felicia Chester.

May 31, 2011: Waived Shannon McCallum.

May 21, 2011: Waived Kelsev Bolte and Ashlev Paris.

April 28, 2011: Signed Shannon McCallum to training camp contract.

April 26, 2011: Signed guard Kelsey Bolte to a training camp contract.

April 11, 2011: (WNBA Draft Day) Traded Ta'Shia Phillips (No. 8 pick), Kelly Miller, and a 2012 first round draft

pick for Lindsey Harding and 2012 second round draft pick.

Traded Rachel Jarry (No. 18 pick) and a 2012 2nd round draft pick for Felicia Chester (No. 14 pick).

April 1, 2011: Re-signed Alison Bales.

March 25, 2011: Signed Ashlev Paris to training camp contract.

March 23, 2011: Signed Sandora Irvin.

2010 TRANSACTIONS

May 19, 2010: Waived forward Chamique Holdsclaw. Signed center Yelena Leuchanka

May 14, 2010: Waived forward Chanel Mokango and Demetress Adams.

May 13 2010: Waived Shawn Goff.

May 10, 2010: Waived guard Erica White and forward Brigitte Ardossi.

May 5, 2010: Waived guard Brittany Miller.

May 2, 2010: Waived Tatum Brown and Chandi Jones.

April 28, 2010: Signed Brittany Miller and Chandi Jones to training camp contracts.

April 26, 2010: Released forward Jennifer Lacy.

April 8, 2010: Selected the following players in the WNBA Draft: Chanel Mokango (First Round, No. 9 overall),

Brigitte Ardossi (Second Round, No. 21 overall) and Brittainey Raven (Third Round, No. 33 overall)

March 22, 2010: Waived guard Ivory Latta.

March 17, 2010: Signed free agent Kelly Miller and re-signed guard Coco Miller.

March 16, 2010: Re-signed forward Erika de Souza.

March 11, 2010: Traded Michelle Snow to the San Antonio Silver Stars for Dalma Ivanyi and the right to swap

second round picks in the 2011 WNBA Draft.

March 10, 2010: Signed Demetress Adams to a training camp contract.

February 25, 2010: Signed guards Ivory Latta and Erica White to training camp contracts.

February 4, 2010: Signed center Yelena Leuchanka.



2009 TRANSACTIONS

August 12, 2009: Traded guard Tamera Young to the Chicago Sky in exchange for guard Armintie Price.

July 3, 2009: Signed guard Ivory Latta and waived guard Nikki Teasley.

June 3, 2009: Waived guard Ivory Latta.

May 31, 2009: Waived center Chantelle Anderson.

May 29, 2009: Waived forward Marlies Gipson.

May 15, 2009: Signed free agent guard Coco Miller.

May 12, 2009: Signed forward Marlies Gipson to a training camp contract.

May 11, 2009: Waived forward Jessica Morrow.

April 28, 2009: Waived guard Ashley Shields.

April 20, 2009: Signed forward Chamigue Holdsclaw.

April 15, 2009: Waived guard Kristin Haynie.

April 9, 2009: Selected the following players in the WNBA Draft: Angel McCoughtry (First Round, No. 1 overall),

Shalee Lehning (Second Round, No. 25 overall) and Jessica Morrow (Third Round, No. 27 overall)

Traded the No. 18 pick in the 2009 WNBA Draft to the Detroit Shock for guard Ashley Shields.

April 8, 2009: Waived center Katie Feenstra.

February 18, 2009: Signed free agent center Michelle Snow.

February 17, 2009: Re-signed forward Jennifer Lacy.

February 11, 2009: Signed Chantelle Anderson to a training camp contract. **February 3, 2009:** Withdrew core qualifying offer and waived Betty Lennox.

January 21, 2009: Traded Alison Bales to the Phoenix Mercury for their second-round pick in the 2009 draft.

January 14, 2009: The Atlanta Dream waived Chioma Nnamaka and Ann Strother.

January 12, 2009: Re-signed free agent Nikki Teasley.

2008 TRANSACTIONS

December 17, 2008: Traded the 13th pick in the 2009 draft to the Los Angeles Sparks in exchange for the exclusive negotiating rights to Chamique Holdsclaw.

December 8, 2008: Acquired forward Sancho Lyttle in the Houston Comets Dispersal Draft.

September 12, 2008: Signed guard/forward Iziane Castro Margues to a three-year extension.

August 15, 2008: Signed free agent point guard Nikki Teasley.

July 8, 2008: Waived center Stacey Lovelace.

July 4, 2008: Traded forward Kristen Mann to the Indiana Fever in exchange for Alison Bales.

June 23, 2008: Signed free agent forward Kasha Terry.

June 22, 2008: Traded Camille Little to the Seattle Storm in exchange for a second-round pick in the 2009 draft

May 28, 2008: Waived center Chantelle Anderson.

May 16, 2008: Waived forward Carla Thomas and changed the status of center Yelena Leuchanka and center Chantelle Anderson to suspended.

May 14, 2008: Waived forward Danielle Hood, guard Jill Ingram and guard Jessica Dickson.

May 5, 2008: Waived guard Tasha Butts.

May 4, 2008: Waived forward Dalila Eshe and guard Brittany Jackson.

April 9, 2008: Selected the following players in the WNBA Draft: Tamera Young (First Round, No. 8 overall), Morenike Atunrase (Second Round, No. 24 overall), Danielle Hood (Third Round, No. 32 overall)



Signed and traded forward Ann Wauters, the draft rights to Morenike Atunrase and the 2009 second-round draft pick to the San Antonio Silver Stars in exchange for Camille Little, the draft rights to Chioma Nnamaka and San Antonio's 2009 first-round draft pick.

March 27, 2008: Signed free agent forward Stacey Lovelace.

March 24, 2008: Signed guard Brittany Jackson to a training camp contract.

February 25, 2008: Signed guard Tasha Butts to a training camp contract.

February 6, 2008: Selected the following players in the 2008 Expansion Draft: Carla Thomas (Chicago Sky), Erika De Souza (Connecticut Sun), Katie Feenstra (Detroit Shock), Roneeka Hodges (Houston Comets), Ann Strother (Indiana Fever), LaToya Thomas (Los Angeles Sparks), Kristen Mann (Minnesota Lynx), Ann Wauters (New York Liberty), Jennifer Lacy (Phoenix Mercury), Kristin Haynie (Sacramento Monarchs), Chantelle Anderson (San Antonio Silver Stars), Betty Lennox (Seattle Storm), Yelena Leuchanka (Washington Mystics). Traded forward LaToya Thomas and the 18th pick in the 2008 WNBA Draft to the Detroit Shock for guard Ivory Latta. Traded the fourth pick in the 2008 WNBA Draft and Roneeka Hodges to Seattle for Iziane Castro Marques and the eighth pick in the draft. Acquired the 24th overall pick from Indiana in exchange for agreeing not to select specific unprotected Fever players.



DREAM SEASONS IN REVIEW

2016 REGULAR SEASON STATISTICS (17-17)

				-FIE	LD GO	ALS-	3-	POINT	FG	FRE	E THI	ROWS	RE	BOUN	IDS							
PLAYER	G	GS	MIN	FG	FGA	PCT	FG	FGA	PCT	FT	FTA	PCT	OFF	DEF	TOT	AST	PF	STL	T0	BLK	PTS	AVG
McCoughtry	33	32	989	223	514	.434	26	86	.302	171	217	.788	37	150	187	91	79	52	96	23	643	19.5
Hayes	33	33	1,016	153	347	.441	32	117	.274	156	194	.804	33	79	112	78	94	40	59	8	494	15.0
Williams	34	34	1,179	157	355	.442	0	1	0	92	133	.692	106	170	276	42	105	26	42	79	406	11.9
Clarendon	34	32	959	124	266	.466	18	52	.346	88	115	.765	43	104	147	119	79	25	75	3	354	10.4
Holmes	33	10	702	91	209	.435	17	62	.274	48	62	.774	24	61	85	41	26	30	39	5	247	7.5
Lyttle	19	18	571	62	149	.416	2	9	.222	19	25	.760	42	107	149	35	43	39	23	19	145	7.6
Cortijo	27	1	294	45	127	.405	13	45	.289	25	32	.781	4	38	42	43	32	8	28	1	128	4.7
Ajavon	32	2	338	36	118	.305	3	13	.231	30	40	.750	19	33	52	38	52	12	33	8	105	3.3
Gray	28	5	269	38	73	.521	0	1	0	20	36	.556	24	47	71	4	63	4	18	4	96	3.4
Simmons	25	0	148	26	90	.289	16	56	.286	10	12	.833	1	9	10	8	17	2	10	3	78	3.1
Gatling	16	2	168	17	38	.447	0	0		8	9	.889	16	22	38	7	31	4	10	5	42	2.6
Hollivay	32	1	284	12	38	.316	0	0		15	32	.469	20	46	66	4	51	3	11	13	39	1.2
DREAM	34	-	1390	985	2334	.422	127	442	.287	683	909	.751	372	868	1,240	510	680	245	471	171	2780	81.8
OPPONENTS	34	-	1390	1043	2396	.435	166	532	.312	603	768	.785	339	846	1,185	668	733	256	473	179	2855	84.0

2016 GAME BY GAME RESULTS (17-17)

Date	Opponent	Team/Opp	Home	Road	Total	High Scoring	High Rebounds	High Assists	Opponent Scoring	Atten.
May 14	@San Antonio	W 73- 63	0-0	1-0	1-0	McCoughtry-15	Williams-7	Cortijo-3 Ajavon-3	McBride-24	7,572
May 20	INDIANA	L 85- 94	0-1	1-0	1-1	Hayes-19 Claredon-19	McCoughtry-8	McCoughtry-2 Holmes-2	Catchings-14	7,608
May 22	CHICAGO	W 81- 87	1-1	1-0	2-1	McCoughtry-21	Lyttle-6 Hayes-6	Schimmel-3 Cortijo-5	Delle-Donne-16	6,152
May 24	@New York	W 85- 79	1-1	2-0	3-1	Hayes-27	Lyttle-12	Hayes-3 Clarendon-3	Charles-29	14,503
May 27	@Dallas	W 102- 93	1-1	3-0	4-1	McCoughtry-24	Lyttle-10	Wheeler-4 Lyttle-4	Stricklen-18 Bone-18	5,520
May 29	INDIANA	W 76-85	2-1	3-0	5-1	McCoughry-22	Williams-7	Hayes-6	Wheeler-18	5,233
Jun 3	@Connecticut	W 83- 77	2-1	4-0	6-1	Hayes-23	Lyttle-11	McCoughtry-4	Bentley-16	4,541
Jun 5	WASHINGTON	L 86-79	2-2	4-0	6-2	McCoughtry-28	Lyttle-11	Cortijo-5	Hill-17	3,611
Jun 10	MINNESOTA	L 110-78	2-3	4-0	6-3	Hayes-23	Clarendon-7	McCoughtry-4	Moore-19	5,368
Jun 12	CONNECTICUT	W 93-87	3-3	4-0	7-3	Williams-18	Williams-7	Clarendon-9	Thomas-19	4,486
Jun 17	CHICAGO	W 101- 97	4-3	4-0	8-3	McCoughtry-22	Williams-9	Hayes-5	Delle Donne-26	5,385
Jun 18	@Washington	L 65- 95	4-3	4-1	8-4	Hayes-12	McCoughtry-6	Cortijo-4	Hill-15	6,977
Jun 22	NEW YORK	L 90- 79	4-4	4-1	8-5	McCoughtry-22	McCoughtry-8	McCoughtry-4 Hayes-4	Charles-23	10,345
Jun 25	@San Antonio	L 69- 73	4-4	4-2	8-6	McCoughtry-23	Williams-10	Hayes-3 Cortijo-3	McBride-28	9,439
Jun 28	@Seattle	L 81- 84	4-4	4-3	8-7	McCoughtry-22	Hollivay-9	Ajavon-3 McCoughtry-3	Stewart-38	4,648
Jun 30	@Los Angeles	L 75- 84	4-4	4-4	8-8	Hayes-32	Williams-10	Clarendon-7	Ogwumike-38	10,215
Jul 3	PHOENIX	L 95- 87	4-5	4-4	8-9	Hayes-26	Williams-9	Hayes-5	Griner-27	6,557
Jul 5	SEATTLE	W 77-64	5-5	4-4	9-9	Lyttle-22	Lyttle-11	Hayes-4 Clarendon-4	Loyd-13	3,983
Jul 8	DALLAS	W 90- 95	6-5	4-4	10-9	Hayes-27 McCoughtry-27	Lyttle-14	McCoughtry-9	Christmas-18	6,745
Jul 10	@Connecticut	W 67-63	6-5	5-4	11-9	McCoughtry-26	Lyttle-14	Ajavon-5	Thomas-19	5,857
Jul 13	@New York	L 62-86	6-5	5-5	11-10	Hayes-12	Lyttle-9	Clarendon-3	Charles-18	11,317
Jul 15	@Indiana	L 72- 78	6-5	5-6	11-11	Cortijo-20	Williams-8	McCoughtry-6	Catchings-18	8,612



									Kizer-18	
Jul 17	LOS ANGELES	W 74- 91	7-5	5-6	12-11	McCoughtry-17 Clarendon-17	Williams-12	Clarendon-6	Ogwumike-26	7,551
Jul 20	@Minnesota	L 65- 83	7-5	5-7	12-12	Claredon-11	Williams-8	Hayes-2 Holmes-2	Augustus-19	16,132
Jul 22	DALLAS	W 88-93	8-5	5-7	13-12	Gray-22	Williams-11	Clarendon-4	Diggins-29	4,749
Aug 26	@Chicago	L, 82-90	8-5	5-8	13-13	McCoughtry-22	Williams-8	Ajavon-5 McCoughtry-5 Clarendon-5	Delle Donne-26	6,016
Aug 28	CONNECTICUT	W, 73-87	9-5	5-8	14-13	McCoughtry-19 Clarendon-19	Williams-9	McCoughtry-4 Clarendon-4	Ogwumike-24	7,055
Sep 4	SEATTLE	L, 91-82	9-6	5-8	14-14	McCoughtry-32	Williams-6	Williams-4	Bird-23 Stewart-23	5,695
Sept 6	PHOENIX	W, 87-91	10-6	5-8	15-14	McCoughtry-27	McCoughtry-8	Clarendon-6	Taurasi-23	3,625
Sept 8	@Los Angeles	W, 86-81	10-6	6-8	16-14	McCoughtry-32	Williams-12	Clarendon-6	Gray-16 Carson-16 Parker-16	6,152
Sept 11	@Phoenix	L, 75-86	10-6	6-9	16-15	Hayes-22	Williams-16	Clarendon-4	Griner-21	9,877
Sept 13	SAN ANTONIO	L, 71-67	10-7	6-9	16-16	Holmes-20	Williams-12	Hayes-4	Ndour-20	5,312
Sept 15	WASHINGTON	W, 91-94	11-7	6-9	17-16	McCoughtry-31	Williams-10	Clarendon-9	Meesseman-20 Hill-20	4,404
Sept 17	@Minnesota	L, 87-95	11-7	6-10	17-17	McCoughtry-18	Williams-9	Clarendon-7	Fowles-30	11,663
2016 F	PLAYOFFS									
Date Sept 21	Opponent SEATTLE	Team/Opp W, 85-94	Home 12-7	Road 6-10	Total 18-17	High Scoring McCoughtry-37	High Rebounds Williams-16	High Assists Clarendon-7 McCoughtry-7	Opponent Scoring Loyd-24	Atten. 2,553
Sept 25	@Chicago	L, 98-108	12-7	6-11	18-18	Hayes-30	Williams-9	McCoughry-9	Vandersloot-21	3,922



DREAM SEASONS IN REVIEW 2015 REGULAR SEASON STATISTICS (15-19)

				-FIE	LD GO	ALS-	3-	POINT	FG	FRE	E THI	ROWS	RE	BOU	IDS							
PLAYER	G	GS	MIN	FG	FGA	PCT	FG	FGA	PCT	FT	FTA	PCT	OFF	DEF	TOT	AST	PF	STL	TO	BLK	PTS	AVG
McCoughtry	34	26	1021	235	569	.413	37	102	.363	178	221	.805	64	116	180	94	115	72	107	18	685	20.1
Hayes	28	27	836	115	293	.392	31	113	.274	99	123	.805	29	55	84	62	97	29	47	11	360	12.9
Lyttle	24	24	721	104	219	.475	1	5	.200	39	53	.736	67	131	198	52	70	54	38	14	248	10.3
Schimmel	32	16	634	85	225	.383	49	128	.378	24	28	.857	12	67	79	101	34	24	76	5	243	7.6
Ajavon	33	11	580	66	163	.378	3	18	.167	60	73	.822	21	61	82	79	80	47	60	5	195	5.9
Henry	29	11	518	63	130	.556	0	0		24	32	.750	42	93	135	11	73	9	45	25	150	5.2
Dantas	16	16	396	46	120	.405	4	12	.333	36	37	.973	32	54	86	11	34	15	17	9	132	8.3
Gray	17	1	251	34	69	.483	0	0		33	45	.733	19	29	48	4	51	6	16	6	101	5.9
Carter	26	7	295	15	72	.485	5	30	.167	16	20	.800	5	18	23	30	16	9	15	2	51	2.0
Milton-Jones	18	1	161	16	47	.340	1	10	.100	5	9	.556	10	23	33	8	30	7	13	2	38	2.1
Cortijo	2	0	32	5	9	.208	1	2	.500	3	4	.750	0	33	1	2	3	2	1	0	14	7.0
DREAM	34	-	1370	571	725	.411	166	519	.320	571	725	.788	374	803	1177	548	744	314	545	125	2645	77.8
OPPONENTS	34	-	1370	640	795	.436	178	545	.327	640	795	.805	297	840	1091	586	682	288	544	160	2712	79.8

2015 GAME BY GAME RESULTS (15-19)

Date	Opponent	Team/Opp	Home	Road	Total	High Scoring	High Rebounds	High Assists	Opponent Scoring	Atten.
Jun 5	@New York	L 73- 82	0-0	0-1	0-1	McCoughtry-27	Schimmel-8 McCoughtry-8	Schimmel-4	Charles-17	8,910
Jun 7	CONNECTICUT	L 70- 75	0-1	0-1	0-2	Lyttle-16	Lyttle-14	Schimmel-3	Bentley-17	8,358
Jun 11	SAN ANTONIO	W 72-69	1-1	0-1	1-2	McCoughtry-21	Lyttle-10	Schimmel-3	McBride-29	4,308
Jun 12	@Washington	W 64- 61	1-1	1-1	2-2	McCoughtry-21	McCoughtry-6 de Souza-6	Ajavon-3 Schimmel-3 McCoughtry-3	Meesseman-21	7,248
Jun 14	@Connecticut	L 64- 82	1-1	1-2	2-3	McCoughtry-24	Lyttle-10	Wheeler-4 Lyttle-4	Stricklen-18 Bone-18	5,520
Jun 16	INDIANA	L 79- 90	1-2	1-2	2-4	Lyttle-19	de Souza-9	McCoughtry-4 de Souza-4	Coleman-18	9,814
Jun 19	CHICAGO	W 74- 73	2-2	1-2	3-4	McCoughtry-18	de Souza-11	McCoughtry-6	Delle Donne-26	5,166
Jun 21	NEW YORK	L 64- 73	2-3	1-2	3-5	McCoughtry-17	de Souza-9	McCoughtry-4	Boyd-18	5,805
Jun 24	@Chicago	L 96-100(OT) 2-3	1-3	3-6	McCoughtry-34	McCoughtry-10 Lyttle-10	McCoughtry-6 Ajavon-6	Delle Donne-45	9,893
Jun 26	WASHINGTON	W 72- 69	3-3	1-3	4-6	McCoughtry-18	Lyttle-10	Ajavon-4 Wheeler-4	Latta-18	5,861
Jul 5	SEATTLE	W 72- 64	4-3	1-3	5-6	McCoughtry-23	Lyttle-15	McCoughtry-4 Hayes-4	Loyd-12	5,385
Jul 7	TULSA	L 75-85	4-4	1-3	5-7	McCoughtry-25	Lyttle-13	Ajavon-4	Pierson-24	6,744
Jul 12	NEW YORK	W 84- 76	5-4	1-3	6-7	McCoughtry-32	de Souza-8	McCoughtry-6	Charles-22	6,028
Jul 14	@Phoenix	L 71- 80	5-4	1-4	6-8	Hayes-19	Burdick-8	Burdick-6	Griner-22 Dupree-22	10,472
Jul 16	@Los Angeles	W 76- 72	5-4	2-4	7-8	McCoughtry-22	de Souza-8	Wheeler-3 McCoughtry-3	Lavender-20	12,567
Jul 18	@Seattle	L 73- 86	5-4	2-57	-9	McCoughtry-16	Milton-Jones-5 de Souza-5	Schimmel-3	Tokashiki-14 Clark-14	9,686
Jul 21	@Chicago	L 92- 9	7 5-4	2-6	7-10	Ajavon-21	de Souza-9	McCoughtry-6	Delle Donne-27	5,967
Jul 29	@San Antonio	L 85-102	5-4	2-7	7-11	McCoughtry-14	Henry-9	Schimmel-7	McBride-25	3,613
Jul 31	@Minnesota	L 70-86	5-4	2-8	7-12	Hayes-15	Henry-8	Schimmel-10	Moore-21	9,134
Aug 2	PHOENIX	L 68- 71	5-5	2-8	7-13	McCoughtry-16	Henry-9 Dantas-9	Hodges-4	Dupree-27	7,352
Aug 7	@Indiana	L 77-106	5-5	2-9	7-14	McCoughtry-23	McCoughtry-8	McCoughtry-3 Schimmel-3	Coleman-19	7,869
Aug 9	@Tulsa	W 98- 90	5-5	3-9	8-14	McCoughtry-23	McCoughtry-9	McCoughtry-4 Hayes-4	Williams-35	5,345
Aug 14	MINNESOTA	L 82- 84	5-6	3-9	8-15	McCoughtry-32	Gray-8 Dantas-8	Schimmel-8	Moore-36	5,890
Aug 16	CONNECTICUT	W 90- 77	6-6	3-9	9-15	McCoughtry-18 Gray-18	Lyttle-7	Ajavon-7	Lacy-21	5,661
Aug 21	@New York	L, 67-78	6-6	3-10	9-16	Hayes-17	Lyttle-8	Schimmel-4	Charles-25	9,303



Aug 23 Aug 25	@Connecticut CONNECTICUT	W, 102-92 W, 71-57	6-6 7-6	4-10 4-10	10-16 11-16	McCoughtry-33 Lyttle-17	McCoughtry-8 Hayes-9	Ajavon-9 Hayes-5	Lacy-25 Stricklen-14	5,319 5,5,73
Aug 28	@Indiana	W, 90-84	7-6	5-10	12-16	Hayes-28	Henry-9 Lyttle-7	Ajavon-5 Ajavon-2 McCoughtry-2 Schimmel-2	Cathings-24	7,303
Aug 29	CHICAGO	L, 96-98	7-7	5-10	12-17	McCoughtry-33	McCoughtry-11	Lyttle-3	Pondexter-22	6,872
Sept 1	@New York	L, 75-80	7-7	5-11	12-18	McCoughtry-25	Henry-9	Hayes-6	Rodgers-23	7,482
Sept 3	WASHINGTON	W, 73-67	8-7	5-11	13-18	Hayes-19	Henry-10 Lyttle-10	Lyttle-6	Latta-22	5,584
Sept 9	LOS ANGELES	W, 90-60	9-7	5-11	14-18	McCoughtry-23	Dantas-12	Ajavon-5 Hayes-5 Schimmel-5	Lavender-14	3,856
Sept	11 INDIANA	L, 67-75	9-8	5-11	14-19	Lyttle-19	Henry-8 Lyttle-8	Hayes-3 Lyttle-3	Zellous-14	5,823
Sept 13	@Washington	W, 73-71	9-8	6-11	15-19	McCoughtry-24	Lyttle-12	Schimmel-3	Latta-14	7,196

2014 ATLANTA DREAM



Back Row (from left): Angela Taylor, Teresa Edwards, Karleen Thompson, Angel McCoughtry, DeLisha Milton-Jones, Erika de Souza, Nadia Colhado, Aneika Henry, Sancho Lyttle, Amanda Thompson, Michael Douglas, Michael Cooper Front Row (from left): Matee Ajavon, Shoni Schimmel, Céline Dumerc, Jasmine Thomas, Tiffany Hayes

2014 REGULAR SEASON STATISTICS (19-15)

				-FIE	LD GC	ALS-	3-	POIN	FG	FRE	E TH	ROWS	RI	BOUN	NDS								
PLAYER	G	GS	MIN	FG	FGA	PCT	FG	FGA	PCT	FT	FTA	PCT	OFF	DEF	TOT	AST	PF	DQ	STL	TO	BLK	PTS	AVG
McCoughtry	31	29	972	206	491	.420	31	105	.295	131	162	.809	53	109	162	113	93	3	74	116	12	574	18.5
de Souza	33	33	986	192	352	.545	0	0		72	102	.706	97	189	286	39	93	0	37	58	49	456	13.8
Hayes	34	32	966	143	308	.464	40	112	.357	111	146	.760	31	70	101	86	83	0	34	40	9	437	12.9
Lyttle	34	34	1064	179	391	.458	3	11	.273	53	80	.663	84	221	305	82	91	1	75	49	20	414	12.2
Schimmel	34	2	725	104	278	.374	53	155	.342	21	25	.840	18	58	76	124	38	0	26	83	3	282	8.3
Milton-Jones (ATL)	2	0	23	2	7	.286	1	2	.500	4	4	1.000	0	2	2	0	3	0	1	3	3	9	4.5
Thomas	34	23	594	61	189	.323	12	47	.255	30	42	.714	18	52	70	55	46	0	16	38	5	164	4.8
Henry	34	4	435	64	110	.582	0	0		25	37	.676	47	68	115	9	59	0	7	32	23	153	4.5
Dumerc	28	11	527	28	95	.295	12	52	.231	25	36	.694	16	40	56	112	54	0	30	58	2	93	3.3
Colhado	16	0	127	21	42	.500	0	0		2	7	.286	4	25	29	1	23	0	5	8	6	44	2.8
Ajavon	24	1	220	15	54	.278	1	9	.111	21	29	.724	10	8	18	16	29	0	11	22	1	52	2.2
Thompson	21	0	174	13	36	.361	0	0		10	12	.833	20	25	45	10	25	0	5	12	10	36	1.7
Cash	17	1	149	10	43	.233	0	9	.000	6	15	.400	2	14	16	12	21	0	6	13	3	26	1.5
Orekhova	2	0	14	0	5	.000	0	3	.000	0	0		0	1	1	0	1	0	0	0	2	0	0.0
DREAM	34	-	6975	1038	2401	.432	153	505	.303	511	697	.733	400	882	1282	659	659	4	327	546	148	2740	80.6
OPPONENTS	34		6975	985	2302	428	177	498	355	523	688	760	328	840	1168	634	672	3	306	585	115	2670	78.5



2014 PLAYOFFS / ALL ROUNDS COMBINED (1-2)

				-FIE	LD GO	ALS-	3-	POIN'	FG	FRE	E TH	ROWS	RE	BOUN	IDS								
PLAYER	G	GS	MIN	FG	FGA	PCT	FG	FGA	PCT	FT	FTA	PCT	OFF	DEF	TOT	AST	PF	DQ	STL	TO	BLK	PTS	AVG
McCoughtry	3	3	106	26	60	.433	4	9	.444	24	26	.923	8	10	18	10	11	0	8	4	1	80	26.7
de Souza	3	3	83	17	30	.567	0	0		4	8	.500	12	4	16	2	13	0	1	3	2	38	12.7
Hayes	3	3	93	13	27	.481	3	9	.333	9	10	.900	2	7	9	6	8	1	1	4	1	38	12.7
Lyttle	3	3	109	13	33	.394	0	2	.000	2	3	.667	6	28	34	10	7	0	3	8	3	28	9.3
Thomas	3	2	67	8	19	.421	1	3	.333	5	8	.625	2	7	9	10	6	0	2	4	0	22	7.3
Henry	3	0	49	8	11	.727	0	0		3	4	.750	1	6	7	1	8	0	2	4	0	19	6.3
Schimmel	3	0	59	7	19	.368	3	8	.375	2	2	1.000	0	8	8	17	7	0	3	6	0	19	6.3
Dumerc	1	1	28	2	3	.667	1	2	.500	0	0		0	3	3	5	2	0	1	3	0	5	5.0
Ajavon	2	0	7	0	2	.000	0	1	.000	0	0		0	2	2	1	0	0	0	1	0	0	0.0
DREAM	3	-	600	94	204	.461	12	34	.353	49	61	.803	31	75	106	62	62	1	21	37	7	249	83.0
OPPONENTS	3	-	600	88	195	.451	13	48	.271	55	70	.786	20	69	89	56	58	0	17	42	11	244	81.3

2014 GAME BY GAME RESULTS (19-15)

Date	Opponent	Team/Opp	Home	Road	Total	High Scoring	High Rebounds	High Assists	Opponent Scoring	Atten
May 16	SAN ANTONIO	W 79- 75	1-0	0-0	1-0	de Souza-23	de Souza-11	Schimmel-11	Robinson-23	4,575
May 17	@Indiana	W 90-88(2OT)	1-0	1-0	2-0	McCoughtry-27	Lyttle-21	Schimmel-10	Howard-21	8,275
May 24	@Chicago	L 73- 87	1-0	1-1	2-1	de Souza-18	de Souza-12	Schimmel-8	Delle Donne-27	4,136
May 25	INDIANA	L 77- 82(OT)	1-1	1-1	2-2	McCoughtry-19	de Souza-9	Schimmel-8	January-16	5,517
May 30	SEATTLE	W 80- 69	2-1	1-1	3-2	Hayes-20	Lyttle-10	McCoughtry-8	Langhorne-21	5,486
Jun 1	@Connecticut	L 76- 85	2-1	1-2	3-3	Hayes-17	de Souza-8	Lyttle-3	Ogwumike-18 Montgomery-18	6,071
Jun 3	LOS ANGELES	W 93-85	3-1	1-2	4-3	de Souza-27	Lyttle-12	Schimmel-7	Lavender-21	5,409
Jun 7	CHICAGO	W 97- 59	4-1	1-2	5-3	de Souza-20 McCoughtry-20	Lyttle-12	Dumerc-5	Quigley-11	5,458
Jun 13	MINNESOTA	W 85-82	5-1	1-2	6-3	McCoughtry-23	Lyttle-12	Dumerc-7	Whalen-22	6,684
Jun 15	@Washington	W 75- 67	5-1	2-2	7-3	McCoughtry-16 de Souza-16	de Souza-9	McCoughtry-5	Hartley-13	7,229
Jun 18	WASHINGTON	W 83-73	6-1	2-2	8-3	McCoughtry-27	Lyttle-10	McCoughtry-4	Hartley-16	8,895
Jun 20	NEW YORK	W 85- 64	7-1	2-2	9-3	McCoughtry-18	Henry-7 de Souza-7	McCoughtry-6	Montgomery-11	6,129
Jun 22	@New York	L 78- 85	7-1	2-3	9-4	McCoughtry-33	de Souza-14	Lyttle-3 Dumerc-3	Pondexter-23	8,112
Jun 26	@San Antonio	W 81- 79	7-1	3-3	10-4	McCoughtry-18	Lyttle-11	Dumerc-7	Perkins-17	6,371
Jun 29	@Indiana	W 76-68	7-1	4-3	11-4	McCoughtry-20	de Souza-13	Lyttle-4 McCoughtry-4 Dumerc-4	Zellous-18	8,014
Jul 1	INDIANA	L 70- 77	7-2	4-3	11-5	de Souza-23	Lyttle-8 McCoughtry-8 de Souza-8	Hayes-5	Christmas-18	5,037
Jul 5	WASHINGTON	W 86-73	8-2	4-3	12-5	Lyttle-18	de Souza-9	McCoughtry-5 Hayes-5.	Meesseman-18	6,382
Jul 8	CONNECTICUT	W 83-71	9-2	4-3	13-5	McCoughtry-22	Henry-8	Lyttle-4 Schimmel-4 McCoughtry-4	Bentley-19 Ogwumike-19	3,496
Jul 12	@Indiana	W 93- 74	9-2	5-3	14-5	Hayes-21	de Souza-12	Dumerc-6	Catchings-14	8,562
Jul 13	CHICAGO	W 81-79(OT)	10-2	5-3	15-5	McCoughtry-33	Lyttle-13	Lyttle-5	Quigley-27	4,118
Jul 16	@New York	L 75- 77	10-2	5-4	15-6	McCoughtry-20	McCoughtry-9 Lyttle-9	McCoughtry-9	Charles-18	17,252
Jul 22	@Minnesota	L108-112(2OT)	10-2	5-5	15-7	Lyttle-26	Lyttle-12	Schimmel-8	M. Moore-48	9,332



Jul 25	CHICAGO	L 75- 79	10-3	5-5	15-8	Lyttle-15 Hayes-15	Lyttle-9	Hayes-7	Prince-21	4,544
Jul 27	@Washington	L 67-77	10-3	5-6	15-9	Lyttle-19	Lyttle-8	McCoughtry-6	Latta-21	8,137
Jul 29	CONNECTICUT	W 89-80	11-3	5-6	16-9	McCoughtry-25	Lyttle-14	Dumerc-8	Bone-18	4,308
Jul 31	@Tulsa	W 85-75	11-3	6-6	17-9	Hayes-27	de Souza-12	Dumerc-8	Sims-22	6,841
Aug 3	NEW YORK	L 76- 83	11-4	6-6	17-10	McCoughtry-28	McCoughtry-6 Lyttle-6	Dumerc-9	Charles-29	6,547
Aug 5	@Phoenix	L 67- 75	11-4	6-7	17-11	McCoughtry-19	Lyttle-12	Schimmel-5	Dupree-16	12,346
Aug 7	@Seattle	L 68-88	11-4	6-8	17-12	Hayes-16	de Souza-8	Schimmel-6	Little-21	9,686
Aug 8	@Los Angeles	L 77-80(OT)	11-4	6-9	17-13	de Souza-21	Lyttle-12	Lyttle-8	Parker-26	8,100
Aug 10	@Chicago	L 69- 80	11-4	6-10	17-14	Lyttle-16	Lyttle-10	Dumerc-6	Quigley-17	6,021
Aug 13	PHOENIX	W 96-82	12-4	6-10	18-14	Schimmel-24	Henry-12	Dumerc-5	Phillips-21	7,663
Aug 15	TULSA	W 92- 76	13-4	6-10	19-14	de Souza-21	Henry-12 de Souza-12	Schimmel-9	Diggins-24	9,439
Aug 17	@Connecticut	L 55- 84	13-4	6-11	19-15	McCoughtry-10	Thomas-7 Colhado-7 de Souza-7	Dumerc-3	Bentley-19	7,689

2014 PLAYOFFS

Date	Opponent	Team/Opp	Home	Road	Total	High Scoring	High Rebounds	High Assists	Opponent Scoring	Atten.
Aug 22	CHICAGO	L 77-80	0-1	0-0	0-1	McCoughtry-24	Lyttle-14	Schimmel-6	Delle Donne-21	5,985
Aug 24	@Chicago	W 92- 83	0-1	1-0	1-1	McCoughtry-39	Thomas-7 Lvttle-7	Thomas-6	Delle Donne-22	4,546
Aug 26	CHICAGO	L 80- 81	0-2	1-0	1-2	de Souza-18	Lyttle-13	Schimmel-6	Delle Donne-34	4,829



2013 ATLANTA DREAM



Back Row (from left): Kim Moseley, Joe Ciampi, Armintie Herrington, Sancho Lyttle, Erika de Souza, Fred Williams, Aneika Henry, Ruth Riley, Le'Coe Willingham, Julie Plank, Camensky Bryson Front Row (from left): Travis Charles, Courtney Clements, Angel McCoughtry, Jasmine Thomas, Tiffany Hayes, Alex Bentley, Bradley Grayson

2013 REGULAR SEASON STATISTICS (17-17)

				-FIE	LD GO	ALS-	3-	POINT	FG	FRE	E TH	ROWS	RE	BOU	VDS								
PLAYER	G	GS	MIN	FG	FGA	PCT	FG	FGA	PCT	FT	FTA	PCT	OFF	DEF	TOT	AST	PF	DQ	STL	TO	BLK	PTS	AVG
McCoughtry	33	32	1036	246	596	.413	23	113	.204	196	238	.824	58	118	176	146	90	1	89	134	24	711	21.5
Lyttle	6	6	180	37	70	.529	2	5	.400	10	15	.667	14	37	51	15	17	0	14	13	8	86	14.3
de Souza	34	34	1016	187	338	.553	0	0		63	93	.677	90	247	337	43	90	0	45	55	61	437	12.9
Hayes	23	4	513	80	197	.406	23	61	.377	76	102	.745	20	66	86	39	52	0	27	40	3	259	11.3
Thomas	34	29	935	120	334	.359	16	74	.216	32	46	.696	24	79	103	106	63	1	29	71	9	288	8.5
Bentley	34	10	753	113	284	.398	28	85	.329	27	38	.711	11	37	48	95	77	1	34	39	3	281	8.3
Herrington	28	26	838	78	167	.467	0	0		39	66	.591	43	52	95	67	55	0	65	52	3	195	7.0
Willingham	34	28	755	56	132	.424	14	46	.304	15	21	.714	45	97	142	27	83	0	27	42	11	141	4.1
Henry	34	1	434	54	120	.450	0	0		26	34	.765	44	90	134	16	41	0	9	26	17	134	3.9
Clements	26	0	244	20	99	.202	9	39	.231	9	12	.750	11	13	24	8	25	0	4	7	2	58	2.2
Riley	16	0	121	6	19	.316	2	5	.400	4	6	.667	3	9	12	3	25	0	3	8	4	18	1.1
Armstrong	9	0	25	2	4	.500	2	4	.500	0	0		1	3	4	0	2	0	1	1	0	6	0.7
DREAM	34		6850	999	2360	.423	119	432	.275	497	671	.741	364	848	1212	565	620	3	347	515	145	2614	76.9
OPPONENTS	34	٠	6850	948	2256	.420	135	417	.324	532	675	.788	344	869	1213	533	588	4	278	579	130	2563	75.4

2013 PLAYOFFS / ALL ROUNDS COMBINED (4-4)

				-FIE	LD GC	ALS-	3-	POIN	T FG	FRE	E TH	ROWS	RE	BOUN	IDS								
PLAYER	G	GS	MIN	FG	FGA	PCT	FG	FGA	PCT	FT	FTA	PCT	OFF	DEF	TOT	AST	PF	DQ	STL	TO	BLK	PTS	AVG
McCoughtry	8	8	246	48	153	.314	8	32	.250	39	47	.830	15	14	29	30	32	2	16	28	8	143	17.9
Hayes	8	6	227	32	82	.390	12	34	.353	23	30	.767	7	29	36	15	19	1	4	12	0	99	12.4
de Souza	8	8	246	39	83	.470	0	0		10	17	.588	26	53	79	10	29	0	8	18	6	88	11.0
Herrington	8	5	219	25	49	.510	0	0		12	19	.632	13	23	36	18	11	0	15	6	1	62	7.8
Thomas	8	8	232	22	71	.310	0	11	.000	7	10	.700	8	15	23	16	10	0	7	20	6	51	6.4
Henry	8	3	182	22	40	.550	0	0		5	6	.833	17	36	53	2	15	0	5	7	7	49	6.1
Bentley	8	0	140	17	60	.283	4	21	.190	8	9	.889	5	9	14	16	20	0	9	7	2	46	5.8
Riley	4	0	26	3	4	.750	1	1	1.000	1	2	.500	2	0	2	1	7	0	0	2	0	8	2.0
Willingham	4	2	71	1	10	.100	0	5	.000	0	2	.000	3	4	7	4	12	0	3	3	1	2	0.5
Clements	4	0	10	0	5	.000	0	1	.000	1	2	.500	1	1	2	0	0	0	1	0	1	1	0.3
TEAM	8		1600	209	557	.375	25	105	.238	106	144	.736	97	184	281	112	155	3	68	110	32	549	68.6
OPPONENTS	8		1600	215	495	.434	30	100	.300	118	161	.733	77	203	280	134	154	1	50	130	35	578	72.3





2013 GAME BY GAME RESULTS (17-17)

			<u> </u>							
Date	Opponent	Team/Opp	Home	Road	Total	High Scoring	High Rebounds	High Assists	Opponent Scoring	
May 25	TULSA	W 98- 81	1-0	0-0	1-0	Hayes-21	Lyttle-10	Thomas-6	Williams-22	7,519
May 31	@Indiana	W 86-77	1-0	1-0	2-0	McCoughtry-29	Lyttle-11	Bentley-6	Catchings-20	10,756
Jun 2	@Washington	W 73-63	1-0	2-0	3-0	McCoughtry-15	Lyttle-9	McCoughtry-5	Langhorne-15	8,938
Jun 7	NEW YORK	W 75- 56	2-0	2-0	4-0	Lyttle-18	Hayes-7	McCoughtry-10	Braxton-14	6,173
Jun 9	@New York	L 67-76	2-0	2-1	4-1	Lyttle-18	Lyttle-11	McCoughtry-5	Pierson-17 Pondexter-17	5,933
Jun 14	SEATTLE	W 68- 59	3-0	2-1	5-1	McCoughtry-23	McCoughtry-9	McCoughtry-7	Johnson-11 Thompson-11	4,960
Jun 16	CHICAGO	W 88-74	4-0	2-1	6-1	McCoughtry-23	de Souza-11	Hayes-8	Delle Donne-25	5,552
Jun 23	@Connecticut	W 78-77	4-0	3-1	7-1	McCoughtry-34	Willingham-7	McCoughtry-2	Charles-19	7,557
Jun 25	INDIANA	W 76- 60	5-0	3-1	8-1	de Souza-17	de Souza-10	Herrington-4 McCoughtry-4	Zellous-18	10,155
Jun 28	WASHINGTON	W 86- 75	6-0	3-1	9-1	McCoughtry-21	de Souza-9	Hayes-6	Currie-20	5,512
Jun 30	SAN ANTONIO	W 93- 67	7-0	3-1	10-1	Hayes-19	de Souza-7	McCoughtry-9	Perkins-19	5,359
Jul 9	@Minnesota	L 72-94	7-0	3-2	10-2	McCoughtry-16	de Souza-13	McCoughtry-5	Wright-22	8,623
Jul 14	@Seattle	L 65-73	7-0	3-3	10-3	de Souza-16 Bentley-16	de Souza-14	Bentley-5	Wright-21	6,479
Jul 17	@Los Angeles	L 73-77	7-0	3-4	10-4	McCoughtry-24	de Souza-18	McCoughtry-5	Toliver-15	10,876
Jul 21	@Tulsa	L 63-90	7-0	3-5	10-5	McCoughtry-21	de Souza-16	Bentley-3	Johnson-24	4,107
Jul 24	CONNECTICUT	W 74- 65	8-0	3-5	11-5	McCoughtry-22	de Souza-10	McCoughtry-6	Greene-14 Charles-14	4,434
Aug 3	@Phoenix	L 76-82	8-0	3-6	11-6	McCoughtry-33	de Souza-11	McCoughtry-8	Taurasi-28	8,138
Aug 10	@Indiana	L 66-80	8-0	3-7	11-7	McCoughtry-17	de Souza-5	Bentley-5	Catchings-21	9,271
Aug 11	NEW YORK	L 82-88	8-1	3-7	11-8	McCoughtry-30	de Souza-10	McCoughtry-5 Thomas-5	Pondexter-33	4,576
Aug 14	@Connecticut	L 86-88	8-1	3-8	11-9	McCoughtry-33	de Souza-8 McCoughtry-8	Herrington-6	Charles-25	5,206
Aug 16	CONNECTICUT	W 88- 57	9-1	3-8	12-9	McCoughtry-30	de Souza-15	McCoughtry-8	Castro Marques-18	4,435
Aug 18	WASHINGTON	W 76- 58	10-1	3-8	13-9	Hayes-23	de Souza-8	Thomas-4	Latta-12	4,873



Date	Opponent	Team/Opp	Home	Road	Total	High Scoring	High Rebounds	High Assists	Opponent Scoring	Atton
Aug 20	MINNESOTA	W 88- 75	11-1	3-8	14-9	Haves-23	de Souza-16	Bentley-6	M. Moore-23	4,855
•						.,,				
Aug 23	@Washington	L 64- 74	11-1	3-9	14-10	McCoughtry-17	de Souza-12	McCoughtry-8	Currie-15	7,088
Aug 24	CHICAGO	L 56- 67	11-2	3-9	14-11	McCoughtry-20	de Souza-16	McCoughtry-3	Delle Donne-25	7,412
Aug 28	WASHINGTON	L 80-85(OT)	11-3	3-9	14-12	McCoughtry-23	de Souza-14	Bentley-7	Currie-15	4,415
									Hill-15	
									Latta-15	
Aug 31	@Chicago	L 68-85	11-3	3-10	14-13	Bentley-19	de Souza-9	Thomas-6	Fowles-18	6,047
Sep 2	LOS ANGELES	W 92-82	12-3	3-10	15-13	de Souza-27	Thomas-8	Bentley-11	Ogwumike-17	5,504
Sep 4	INDIANA	W 89-80(OT)	13-3	3-10	16-13	McCoughtry-30	de Souza-15	McCoughtry-8	Catchings-22	4,019
Sep 6	@New York	W 70- 57	13-3	4-10	17-13	McCoughtry-16	de Souza-14	McCoughtry-3	Braxton-17	7,021
Sep 8	PHOENIX	L 71- 79	13-4	4-10	17-14	McCoughtry-25	de Souza-10	Herrington-5	Taurasi-25	9,740
Sep 11	@Connecticut	L 77-78	13-4	4-11	17-15	McCoughtry-23	McCoughtry-10	McCoughtry-7	Bass-15	5,724
Sep 13	@Chicago	L 82-87	13-4	4-12	17-16	McCoughtry-29	de Souza-13	Thomas-6	Prince-29	7,679
Sep 15	@San Antonio	L 68- 97	13-4	4-13	17-17	Bentley-17	Henry-10	Thomas-6	Adams-39	7,486

2013 PLAYOFFS

Date	Opponent	Team/Opp	Home	Road	Total	High Scoring	High Rebounds	High Assists	Opponent Scoring	Atten.
Sep 19	WASHINGTON	L 56-71	0-1	0-0	0-1	McCoughtry-20	de Souza-12	McCoughtry-3	Latta-14	3,862
Sep 21	@Washington	W 63- 45	0-1	1-0	1-1	McCoughtry-20	de Souza-15	Thomas-6	Hill-11	7,065
Sep 23	WASHINGTON	W 80- 72	1-1	1-0	2-1	de Souza-18 Hayes-18	de Souza-14	McCoughtry-7	Currie-22	4,078
Sep 26	INDIANA	W 84- 79	2-1	1-0	3-1	Hayes-23	Herrington-7	Herrington-5 McCoughtry-5	Catchings-21	4,238
Sep 29	@Indiana	W 67-53	2-1	2-0	4-1	McCoughtry-27	Herrington-9	McCoughtry-3	Catchings-24	7,051
Oct 6	@Minnesota	L 59-84	2-1	2-1	4-2	McCoughtry-17	Henry-14	Herrington-3	M. Moore-23	13,804
Oct 8	@Minnesota	L 63-88	2-1	2-2	4-3	McCoughtry-15	de Souza-8	McCoughtry-4	Augustus-20	12,313
Oct 10	MINNESOTA	L 77-86	2-2	2-2	4-4	Hayes-20	de Souza-9	Bentley-6	M. Moore-23	5,040





2012 ATLANTA DREAM



Back Row (from left): Angel McCoughtry, Sancho Lyttle, Yelena Leuchanka, Erika de Souza, Aneika Henry, Cathrine Kraayeveld, Tiffany Hayes

Front Row (from left): Armintie Price, Lindsey Harding, Ketia Swanier, Laurie Koehn

2012 REGULAR SEASON STATISTICS (19-15)

				-FIE	LD GO	ALS-	3-	POINT	FG	FRE	E THI	ROWS	RE	BOUN	IDS								
PLAYER	G	GS	MIN	FG	FGA	PCT	FG	FGA	PCT	FT	FTA	PCT	OFF	DEF	TOT	AST	PF	DQ	STL	TO	BLK	PTS	AVG
McCoughtry	24	17	718	177	396	.447	28	83	.337	132	165	.800	50	69	119	69	56	0	60	95	27	514	21.4
Lyttle	34	34	1074	199	482	.413	28	110	.255	50	66	.758	46	212	258	85	100	1	82	88	23	476	14.0
Harding	34	32	1040	157	369	.425	14	58	.241	90	110	.818	16	79	95	153	47	0	46	70	7	418	12.3
de Souza	15	15	449	79	151	.523	0	0		16	23	.696	48	75	123	24	45	1	20	31	23	174	11.6
Hayes	34	17	787	90	231	.390	21	77	.273	92	117	.786	24	81	105	73	89	1	28	51	12	293	8.6
Price	34	33	904	108	212	.509	0	2	.000	71	118	.602	63	62	125	85	75	1	39	59	10	287	8.4
Henry	34	14	613	65	139	.468	0	0		32	42	.762	53	87	140	15	70	0	16	28	30	162	4.8
Kraayeveld	33	1	507	56	133	.421	35	87	.402	5	15	.333	17	75	92	28	32	0	14	26	16	152	4.6
Leuchanka	19	5	260	24	63	.381	0	1	.000	10	14	.714	16	36	52	12	34	0	9	28	9	58	3.1
Swanier	34	2	389	26	82	.317	5	30	.167	19	26	.731	5	41	46	66	24	0	15	41	0	76	2.2
Moore	8	0	43	6	9	.667	0	0		3	4	.750	5	5	10	0	8	0	0	6	0	15	1.9
Koehn	23	0	112	14	41	.341	13	39	.333	0	0		2	8	10	3	4	0	2	6	0	41	1.8
Paris	4	0	29	3	6	.500	0	0		0	4	.000	3	5	8	0	5	0	2	1	2	6	1.5
DREAM	34	-	6925	1004	2314	.434	144	487	.296	520	704	.739	348	835	1183	613	589	4	333	559	159	2672	78.6
OPPONENTS	34	-	6925	947	2282	.415	205	571	.359	477	616	.774	343	831	1174	573	654	5	313	600	123	2576	75.8

2012 PLAYOFFS / ALL ROUNDS COMBINED (1-2)

				-FIE	LD GO)ALS-	3-	POIN'	r FG	FRE	E TH	ROWS	RE	BOUN	IDS									
PLAYER	G	GS	MIN	FG	FGA	PCT	FG	FGA	PCT	FT	FTA	PCT	OFF	DEF	TOT	AST	PF	DQ	STL	T0	BLK	PTS	AVG	
Harding	3	3	114	23	54	.426	3	12	.250	8	9	.889	6	8	14	16	4	0	8	11	1	57	19.0	
McCoughtry	3	3	100	21	51	.412	3	12	.250	9	11	.818	8	9	17	10	8	0	7	6	4	54	18.0	
Lyttle	3	3	103	17	47	.362	0	5	.000	3	4	.750	7	14	21	2	11	0	9	5	2	37	12.3	
de Souza	3	3	89	12	29	.414	0	0		2	2	1.000	7	12	19	1	14	0	2	4	2	26	8.7	
Price	3	3	90	8	22	.364	0	0		8	11	.727	5	6	11	10	7	0	7	5	1	24	8.0	
Hayes	3	0	49	4	11	.364	1	3	.333	4	4	1.000	2	5	7	5	10	0	5	5	1	13	4.3	
Henry	3	0	30	3	4	.750	0	0		2	2	1.000	1	4	5	0	5	0	0	3	2	8	2.7	
Swanier	2	0	6	2	3	.667	1	2	.500	0	0		0	0	0	0	1	0	0	0	0	5	2.5	
Kraayeveld	3	0	19	1	1	1.000	1	1	1.000	0	0		2	1	3	1	5	0	0	1	1	3	1.0	
DREAM	3	-	600	91	222	.410	9	35	.257	36	43	.837	38	59	97	45	65	0	38	42	14	227	75.7	
OPPONENTS	3	-	600	87	188	.463	14	47	.298	56	78	.718	38	73	111	39	50	1	24	59	16	244	81.3	





2012 GAME BY GAME RESULTS (19-15)

Date	Opponent	Team/Opp	Home	Road	Total	High Scoring	High Rebounds	High Assists	Opponent Scoring	Atten.
May 19	@Indiana	L 84- 92	0-0	0-1	0-1	McCoughtry-26	Lyttle-10	Harding-6	Douglas-21	9,403
May 25	NEW YORK	W100-74	1-0	0-1	1-1	McCoughtry-23	Leuchanka-7	McCoughtry-7	Pondexter-18	6,802
May 27	INDIANA	L 62-78	1-1	0-1	1-2	McCoughtry-21	Lyttle-9	Swanier-2	Catchings-25 Price-2	7,282
May 31	PHOENIX	W 81- 65	2-1	0-1	2-2	Kraayeveld-12 Lyttle-12	Kraayeveld-9	Price-6	Bonner-22	4,887
Jun 2	CHICAGO	L 92- 94(OT)	2-2	0-1	2-3	McCoughtry-33	Lyttle-4 Swanier-4 Price-4	Harding-6	Prince-33	4,503
Jun 5	@New York	L 74- 79	2-2	0-2	2-4	McCoughtry-21	McCoughtry-14	Price-4	Pondexter-26	4,823
Jun 8	SAN ANTONIO	W 60- 57	3-2	0-2	3-4	McCoughtry-16	Lyttle-9	McCoughtry-5	Young-21	4,501
Jun 10	@Connecticut	L 73-92	3-2	0-3	3-5	McCoughtry-23	Lyttle-8	Harding-5	Charles-22	6,526
Jun 15	LOS ANGELES	W 92- 59	4-2	0-3	4-5	McCoughtry-31	Henry-9	Harding-6 Lyttle-6	Ogwumike-13	8,872
Jun 17	CONNECTICUT	L 73-75	4-3	0-3	4-6	Price-20	Lyttle-9	Price-6	Charles-23	4,323
Jun 19	NEW YORK	L 60-73	4-4	0-3	4-7	Harding-13 Lyttle-13	Lyttle-13	Price-5	Carson-14 Pondexter-14	4,134
Jun 24	@New York	W 74- 64	4-4	1-3	5-7	McCoughtry-23	McCoughtry-8	Swanier-9	Mitchell-16	6,754
Jun 26	INDIANA	W 70- 58	5-4	1-3	6-7	McCoughtry-22	Kraayeveld-10	Harding-5	Davenport-8 Catchings-8 Douglas-8	8,388
Jun 29	@Tulsa	W102- 92	5-4	2-3	7-7	McCoughtry-24	Lyttle-8	Harding-7	G. Johnson-16 Latta-16	4,235
Jul 1	@Chicago	L 69-71	5-4	2-4	7-8	McCoughtry-21	Lyttle-7	Hayes-3 Harding-3	Fowles-21	6,093
Jul 7	@Phoenix	W100-93(2OT)	5-4	3-4	8-8	Lyttle-31	Lyttle-10	Swanier-5	Bonner-27	7,948
Jul 8	@Los Angeles	L 63- 79	5-4	3-5	8-9	Lyttle-17	Henry-8	Harding-5	Toliver-19	11,019
Jul 11	@Seattle	W 70- 59	5-4	4-5	9-9	Lyttle-21	Hayes-8	Harding-5	Stricklen-16	9,686
Jul 13	@San Antonio	L 70-91	5-4	4-6	9-10	Lyttle-21	Lyttle-12	Harding-6	Perkins-21	13,426
Aug 17	@Chicago	W 82-76	5-4	5-6	10-10	McCoughtry-25	McCoughtry-8	Lyttle-7	Prince-16	5,593



2012 GAME BY GAME RESULTS CONTINUED (19-15)

Date	Opponent	Team/Opp	Home	Road	Total	High Scoring	High Rebounds	High Assists	Opponent Scoring	Atten.
Aug 18	@Indiana	L 72-86	5-4	5-7	10-11	McCoughtry-22	de Souza-6 Price-6	Harding-2 Lyttle-2	Douglas-29	9,302
								Swanier-2		
Aug 22	CHICAGO	W 82- 71	6-4	5-7	11-11	Lyttle-24	Kraayeveld-7	Hayes-5	Fowles-22	4,010
							Lyttle-7	Lyttle-5		
								Swanier-5		
Aug 24	@Washington	W 81- 69	6-4	6-7	12-11	Price-19	de Souza-8	Harding-5 Hayes-5	Ajavon-20	9,697
Aug 25	MINNESOTA	L 74-84	6-5	6-7	12-12	Lyttle-14	Lyttle-9	Harding-9	Augustus-23	7,224
						McCoughtry-14				
Aug 28	TULSA	L 80- 84	6-6	6-7	12-13	de Souza-16	de Souza-9 Lyttle-9	Harding-7	Hodges-20	2,813
Aug 30	WASHINGTON	W 82- 59	7-6	6-7	13-13	de Souza-21	de Souza-10	Harding-5	Currie-14	3,381
Sep 2	CONNECTICUT	W 87- 80	8-6	6-7	14-13	McCoughtry-24	Lyttle-13	Harding-4 Hayes-4 Lyttle-4	Lawson-16	5,020
Sep 5	INDIANA	W 71- 64	9-6	6-7	15-13	Harding-20	Lyttle-12	Harding-3	Douglas-23	4,112
Sep 7	@Minnesota	L 93-97(2OT)	9-6	6-8	15-14	McCoughtry-30	Lyttle-11	Harding-7	Moore-23	9,308
Sep 9	WASHINGTON	W 93- 68	10-6	6-8	16-14	Harding-15	de Souza-10	Harding-9	Langhorne-12	6,898
						Price-15			Quinn-12	
Sep 11	SEATTLE	W 77- 61	11-6	6-8	17-14	McCoughtry-23	de Souza-8	Harding-5 Hayes-5	Jackson-14	5,558
Sep 14	@Washington	W 82- 74	11-6	7-8	18-14	McCoughtry-26	de Souza-8	McCoughtry-8	Currie-20	7,368
Sep 20	@Chicago	W 75- 66	11-6	8-8	19-14	McCoughtry-21	de Souza-10	Harding-8	Swords-16	4,188
Sep 23	@Connecticut	L 72- 92	11-6	8-9	19-15	Harding-16	Hayes-9	Harding-3 Hayes-3	Lawson-21	9,143
2012 F	PLAYOFFS									
Date	Opponent	Team/Opp	Home	Road	Total	High Scoring	High Rebounds	High Assists	Opponent Scoring	Atten.
Sep 28	@Indiana	W 75- 66	0-0	1-0	1-0	Harding-23	Lyttle-9 McCoughtry-9	Harding-7	Douglas-13	7,776
Sep 30	INDIANA	L 88-103	0-1	1-0	1-1	McCoughtry-22	de Souza-9	Harding-6	Catchings-25	6,890
Oct 2	@Indiana	L 64-75	0-1	1-1	1-2	Harding-17	Harding-7 de Souza-7	Price-4	Douglas-24	6,840



2011 ATLANTA DREAM



Back Row (from left): Sandora Irvin, Erika de Souza, Alison Bales, Sancho Lyttle, Courtney Paris Middle Row (from left): Angel McCoughtry, Lindsey Harding, Coco Miller, Shalee Lehning, Armintie Price, Iziane Castro Marques

Front Row (from left): Kim Moseley, Fred Williams, Marynell Meadors, Carol Ross, Sue Panek

2011 REGULAR SEASON STATISTICS (20-14)

				-FIE	LD GO	ALS-	-3-	POINT	FG	FRE	E THI	ROWS	RE	BOUN	IDS								
PLAYER	G	GS	MIN	FG	FGA	PCT	FG	FGA	PCT	FT	FTA	PCT	OFF	DEF	TOT	AST	PF	DQ	STL	TO	BLK	PTS	AVG
McCoughtry	33	30	921	235	554	.424	19	72	.264	223	287	.777	53	120	173	84	99	0	72	104	32	712	21.6
de Souza	32	32	877	171	343	.499	0	1	.000	36	55	.655	83	157	240	31	94	0	38	57	43	378	11.8
Harding	34	33	1037	141	310	.455	10	33	.303	66	90	.733	17	92	109	162	60	0	34	81	6	358	10.5
Lyttle	22	19	577	90	201	.448	2	7	.286	39	55	.709	41	97	138	47	46	0	52	44	12	221	10.0
Price	34	21	797	108	208	.519	0	2	.000	73	120	.608	51	50	101	96	61	0	52	49	2	289	8.5
Castro Marques	34	14	672	99	275	.360	17	80	.213	44	71	.620	15	43	58	57	38	0	13	54	4	259	7.6
C. Miller	31	5	538	96	222	.432	15	45	.333	20	37	.541	22	37	59	43	64	0	18	31	1	227	7.3
Bales	34	15	687	70	144	.486	6	17	.353	24	32	.750	35	125	160	42	56	1	15	16	53	170	5.0
Paris	28	0	269	40	77	.519	0	1	.000	16	31	.516	38	50	88	10	45	0	8	8	11	96	3.4
Lehning	18	0	218	13	27	.481	4	9	.444	8	13	.615	4	20	24	41	23	0	8	27	2	38	2.1
Irvin	30	1	248	20	59	.339	0	5	.000	14	20	.700	32	44	76	14	48	0	6	16	15	54	1.8
Mazzante	6	0	34	1	12	.083	1	12	.083	0	0		0	2	2	0	2	0	1	1	0	3	0.5
DREAM	34	-	6875	1084	2432	.446	74	284	.261	563	811	.694	391	837	1228	627	636	1	317	511	181	2805	82.5
OPPONENTS	34	-	6875	1006	2333	.431	191	530	.360	544	690	.788	351	827	1178	588	694	3	269	593	183	2747	80.8

2011 PLAYOFFS / ALL ROUNDS COMBINED (4-4)

				-FIE	LD GO	ALS-	3-	POIN	T FG	FRE	E THI	ROWS	RE	BOUN	IDS									
PLAYER	G	GS	MIN	FG	FGA	PCT	FG	FGA	PCT	FT	FTA	PCT	OFF	DEF	TOT	AST	PF	DQ	STL	T0	BLK	PTS	AVG	
McCoughtry	8	8	233	60	142	.423	6	20	.300	59	79	.747	13	31	44	12	30	1	24	22	7	185	23.1	
Harding	8	8	302	43	110	.391	4	16	.250	26	35	.743	4	20	24	47	19	0	15	13	2	116	14.5	
Castro Marques	8	3	205	43	95	.453	15	28	.536	8	18	.444	2	14	16	8	17	0	5	7	0	109	13.6	
de Souza	5	5	167	25	59	.424	0	0		5	10	.500	21	36	57	7	20	0	3	7	6	55	11.0	
Lyttle	8	8	234	34	87	.391	0	2	.000	12	16	.750	22	38	60	8	19	1	18	15	5	80	10.0	
Price	8	8	241	22	47	.468	0	3	.000	16	24	.667	19	23	42	28	24	0	13	8	2	60	7.5	
Bales	8	0	128	10	26	.385	3	7	.429	1	2	.500	9	31	40	7	13	0	2	10	6	24	3.0	
C. Miller	8	0	64	4	20	.200	1	5	.200	1	2	.500	1	9	10	7	4	0	4	4	0	10	1.3	
Irvin	3	0	8	1	1	1.000	1	1	1.000	0	0		0	2	2	0	2	0	0	0	1	3	1.0	
Paris	5	0	18	1	2	.500	0	0		1	2	.500	4	1	5	0	3	0	2	2	1	3	0.6	
TEAM	8	-	1600	243	589	.413	30	82	.366	129	188	.686	95	205	300	124	151	2	86	94	30	645	80.6	
OPPONENTS	8	-	1600	227	543	.418	43	109	.394	139	174	.799	87	210	297	137	160	0	53	130	48	636	79.5	





2011 GAME BY GAME RESULTS (20-14)

Date	Opponent	Team/Opp	Home	Road	Total	High Scoring	High Rebounds	High Assists	Opponent Scoring	Atten
Jun 5	NEW YORK	L 88-94(OT)	0-1	0-0	0-1	Castro Marques-19	Lyttle-11	Harding-9	Pierson-25	8,038
Jun 9	WASHINGTON	L 90-98 (OT)	0-2	0-0	0-2	de Souza-20	de Souza-15	Castro Marques-5	Langhorne-30	5,020
Jun 11	@San Antonio	L 74-86	0-2	0-1	0-3	McCoughtry-19	de Souza-14	Harding-4	Adams-32	9,140
Jun 14	@New York	W 79-58	0-2	1-1	1-3	McCoughtry-18	Bales-7 Irvin-7	Lehning-6	Carson-21	5,725
Jun 17	@Minnesota	L 85-96	0-2	1-2	1-4	McCoughtry-27	de Souza-11	Castro Marques-4	Augustus-25	7,556
Jun 19	MINNESOTA	L 64-77	0-3	1-2	1-5	Harding-14	de Souza-12	Harding-3 C. Miller-3	Augustus-19	7,274
Jun 21	CHICAGO	W 71-68	1-3	1-2	2-5	McCoughtry-14	Paris-8	Harding-6	Fowles-21	6,154
							McCoughtry-8			
Jun 24	PHOENIX	L 83-92	1-4	1-2	2-6	McCoughtry-24	Paris-8	Harding-4	Taurasi-20	5,492
Jun 26	SAN ANTONIO	L 86-92	1-5	1-2	2-7	C. Miller-19	Paris-11	Price-5	Perkins-25	5,718
Jun 30	NEW YORK	W 87-81	2-5	1-2	3-7	de Souza-27	de Souza-15	McCoughtry-4 C. Miller-4	Pondexter-24	4,423
Jul 9	@Chicago	L 69-81	2-5	1-3	3-8	McCoughtry-17	McCoughtry-8	McCoughtry-6	Prince-24	5,679
Jul 13	@New York	L 69-91	2-5	1-4	3-9	McCoughtry-17	de Souza-7	Lehning-3	Powell-20	14,314
Jul 16	CHICAGO	W 76-68	3-5	1-4	4-9	McCoughtry-24	de Souza-8 Bales-8	Price-10	Fowles-20	7,413
Jul 19	INDIANA	W 84-74	4-5	1-4	5-9	Harding-19	de Souza-11	Harding-5	Catchings-22	7,645
Jul 20	@Washington	W 86-79	4-5	2-4	6-9	McCoughtry-33	Irvin-11	McCoughtry-3 Price-3	Langhorne-24	13,954
Jul 26	@Tulsa	W 76-68	4-5	3-4	7-9	McCoughtry-37	Bales-9	Harding-3 Lehning-3	Cambage-16	3,435
Jul 28	LOS ANGELES	W 89-80	5-5	3-4	8-9	McCoughtry-22	McCoughtry-11	McCoughtry-7	Hoffman-16	6,701
Jul 31	@Connecticut	L 92-99	5-5	3-5	8-10	McCoughtry-36	de Souza-9	Castro Marques-6	Montgomery-19	6,955
Aug 2	NEW YORK	L 75-85	5-6	3-5	8-11	McCoughtry-24	McCoughtry-6 Price-6	Harding-9	Pierson-20	4,573
Aug 7	SEATTLE	W 70-53	6-6	3-5	9-11	McCoughtry-17	de Souza-7 Lyttle-7	Harding-7	Cash-16	7,337
Aug 9	@Washington	W 72-70	6-6	4-5	10-11	McCoughtry-19	de Souza-12	McCoughtry-5	Ajavon-28	9,536



2011 GAME BY GAME RESULTS CONTINUED (20-14)

Date	Opponent	Team/Opp	Home	Road	Total	High Scoring	High Rebounds	High Assists	Opponent Scoring	Atten.
Aug 11	@Phoenix	L 95-109	6-6	4-6	10-12	McCoughtry-25	de Souza-7	Bales-4	Bonner-25	7,940
Aug 13	@Seattle	W 92-63	6-6	5-6	11-12	Castro Marques-17	McCoughtry-6	Price-4	Smith-15	9,686
						McCoughtry-17				
Aug 16	@Los Angeles	W 84-79	6-6	6-6	12-12	McCoughtry-23	de Souza-13	Price-8	Milton-Jones-19	7,522
Aug 19	CONNECTICUT	W 94-88 (OT)	7-6	6-6	13-12	McCoughtry-26	McCoughtry-12	Harding-5	Jones-21	7,225
Aug 21	@Connecticut	L 87-96	7-6	6-7	13-13	McCoughtry-22	de Souza-10	Harding-9	Montgomery-21	6,636
Aug 23	@Chicago	W 83-80	7-6	7-7	14-13	McCoughtry-22	McCoughtry-7	Harding-9	Fowles-20	2,876
Aug 27	@Indiana	W 86-80	7-6	8-7	15-13	McCoughtry-20	Lyttle-9	Castro Marques-3	Catchings-22	9,242
Aug 30	INDIANA	W 92-90	8-6	8-7	16-13	McCoughtry-28	Lyttle-11	Harding-6	Phillips-21	6,467
Sep 1	@Washington	L 81-85	8-6	8-8	16-14	McCoughtry-30	Irvin-7	Harding-8	Langhorne-25	7,954
Sep 2	WASHINGTON	W 95-73	9-6	8-8	17-14	Price-19	Lyttle-8	Harding-7	Thomas-19	6,579
Sep 4	TULSA	W 73-52	10-6	8-8	18-14	McCoughtry-19	Bales-6	Harding-10	Jackson-15	7,661
							Price-6			
Sep 6	CONNECTICUT	W 85-74	11-6	8-8	19-14	McCoughtry-35	Lyttle-12	Harding-8	Charles-17	6,558
Sep 11	@Indiana	W 93-88	11-6	9-8	20-14	McCoughtry-32	Bales-11	Tied with-4	Douglas-30	11,521
2011 F	PLAYOFFS									
Sep 16	@Connecticut	W 89-84	0-0	1-0	1-0	Harding-21	Lyttle-11	Price-5	Jones-16	7,373
									Montgomery-16	
Sep 18	CONNECTICUT	W 69-64	1-0	1-0	2-0	Tied with-12	de Souza-10	Harding-6	Jones-15	6,887
Sep 22	@Indiana	L 74-82	1-0	1-1	2-1	Harding-17	de Souza-13	Harding-7	Smith-25	8,253
Sep 25	INDIANA	W 94-77	2-0	1-1	3-1	Castro Marques-30	,	Harding-7	Douglas-25	8,052
							Price-7			
Sep 27	@Indiana	W 83-67	2-0	2-1	4-1	McCoughtry-26	Lyttle-11	Harding-6	Douglas-16	9,036
Oct 2	@Minnesota	L 74-88	2-0	2-2	4-2	McCoughtry-33	Bales-9	Harding-5	Brunson-26	15,258
Oct 5	@Minnesota	L 95-101	2-0	2-3	4-3	McCoughtry-38	de Souza-10	Harding-7	Augustus-36	15,124
Oct 7	MINNESOTA	L 67-73	2-1	2-3	4-4	McCoughtry-22	de Souza-15	Harding-7	Augustus-16	11,543





2010 ATLANTA DREAM



(From left): Yelena Leuchanka, Erika de Souza, Angel McCoughtry, Iziane Castro Marques, Armintie Price, Shalee Lehning, Kelly Miller, Coco Miller, Brittainey Raven, Sancho Lyttle, Alison Bales

2010 REGULAR SEASON STATISTICS (19-15)

				-FIE	LD GC	ALS-	3-	POINT	FG	FRE	E THI	ROWS	RE	BOU	IDS								
PLAYER	G	GS	MIN	FG	FGA	PCT	FG	FGA	PCT	FT	FTA	PCT	OFF	DEF	TOT	AST	PF	DQ	STL	TO	BLK	PTS	AVG
McCoughtry	34	34	1044	246	603	.408	33	126	.262	191	238	.803	63	104	167	105	107	1	66	108	21	716	21.1
Castro Marques	34	34	984	220	496	.444	46	156	.295	89	135	.659	14	45	59	89	73	1	28	95	2	575	16.9
Lyttle	32	31	930	162	335	.484	0	0		87	120	.725	102	214	316	70	96	1	55	63	20	411	12.8
de Souza	34	34	872	190	333	.484	0	0		41	75	.547	96	187	283	30	109	0	27	62	40	421	12.4
Price	34	0	561	53	137	.387	0	4	.000	60	101	.594	42	60	102	62	51	0	30	36	2	166	4.9
Leuchanka	32	0	339	50	105	.476	1	5	.200	32	43	.744	29	54	83	12	55	0	16	46	8	133	4.2
Bales	34	3	529	42	97	.433	5	12	.417	43	54	.796	32	96	128	28	61	0	24	23	39	132	3.9
Lehning	33	33	775	48	106	.453	13	36	.361	14	30	.467	28	61	89	159	68	1	25	61	6	123	3.7
K. Miller	30	1	493	31	107	.290	23	70	.329	22	25	.880	12	44	56	79	49	0	23	37	2	107	3.6
C. Miller	27	0	198	34	85	.400	5	26	.192	12	14	.857	6	9	15	22	28	0	5	20	0	85	3.1
Raven	23	0	125	11	45	.244	5	18	.278	7	8	.875	12	9	21	10	12	0	5	9	1	34	1.5
DREAM	34		6850	1087	2449	.444	131	453	.289	598	843	.709	436	883	1319	666	709	4	304	569	141	2903	85.4
OPPONENTS	34		6850	1019	2345	435	163	509	320	625	823	759	328	833	1161	630	720	3	323	578	146	2826	83.1

2010 PLAYOFFS / ALL ROUNDS COMBINED (4-3)

							R	EBOUND	S						
PLAYER	G	GS	MIN	FG%	3p%	FT%	OFF	DEF	TOT	APG	SPG	BPG	TO	PF	PPG
McCoughtry	7	7	30.9	.462	.455	.797	2.00	3.40	5.40	2.3	2.00	.57	3.14	4.40	26.7
Castro Marques	7	7	32.1	.471	.407	.478	.30	2.10	2.40	2.0	.14	.14	2.00	2.60	16.9
Lyttle	7	7	25.4	.500	.000	.889	2.70	6.90	9.60	1.7	2.00	1.14	1.86	4.00	10.6
de Souza	7	1	25.7	.500	.000	.800	2.00	6.30	8.30	1.1	.71	2.29	1.00	4.10	10.3
Price	7	6	25.7	.342	.000	.600	1.70	1.00	2.70	3.6	.86	.00	1.57	2.60	5.0
Leuchanka	7	0	9.6	.556	.500	.500	.60	1.40	2.00	.4	.43	.14	.29	2.10	3.4
Lehning	7	0	13.1	.368	.250	.500	.10	1.70	1.90	2.6	.43	.00	.43	.60	2.9
K. Miller	4	0	6.8	.750	.500	1.000	.30	.30	.50	1.5	.25	.00	.75	.50	2.5
C. Miller	7	7	25.7	.391	.263	.789	1.30	1.40	2.70	3.3	1.29	.00	2.00	2.10	10.6
Bales	7	0	7.3	.625	.000	.000	.40	1.30	1.70	.4	.29	1.00	.29	1.30	1.4
Raven	4	0	1.0	.000	.000	.750	.30	.00	.30	.0	.00	.00	.25	.50	.8
DREAM	7	0	200.0	.457	.366	.720	11.4	25.7	37.1	18.3	8.3	5.3	13.4	24.4	89.6
OPPONENTS	7	0	200.0	.435	.328	.745	9.4	21.4	30.9	16.0	7.0	3.3	15.1	23.4	84.0





2010 GAME BY GAME RESULTS (19-15)

Date	Opponent	Team/Opp	Home	Road	Total		High Rebounds		Opponent Scoring	
May 15	@San Antonio	W 75-70	0-0	1-0	1-0	Castro Marques-23	de Souza-15	Lehning-6	Hammon-20	9,409
May 16	INDIANA	W 66-62	1-0	1-0	2-0	de Souza-14 Price-14	de Souza-11	K. Miller-6	Catchings-18	7,337
May 21	CONNECTICUT	W 97-82	2-0	1-0	3-0	McCoughtry-32	Lyttle-17	Lehning-10	Charles-22	4,092
May 23	@New York	W 86-77	2-0	2-0	4-0	McCoughtry-21	Bales-10 de Souza-10	McCoughtry-6	Pondexter-21	9,548
May 28	@Phoenix	W 96-93	2-0	3-0	5-0	McCoughtry-28	Lyttle-17	Lehning-5	Taurasi-30	7,986
May 30	@ Los Angeles	W 101-82	2-0	4-0	6-0	McCoughtry-32	de Souza-13	Castro Marques-5 Lehning-5	Parker-33	8,404
Jun 1	@Seattle	L 72-90	2-0	4-1	6-1	McCoughtry-16	Lyttle-6	McCoughtry-3	Jackson-32	7,586
Jun 4	CHICAGO	L 70-80	2-1	4-1	6-2	Castro Marques-18	de Souza-7	Lehning-6	Fowles-19	5,655
Jun 5	@Washington	W 86-79 (OT)	2-1	5-1	7-2	de Souza-23 McCoughtry-23	Lyttle-17	Castro Marques-6 K. Miller-6	Langhorne-23	8,986
Jun 11	@New York	L 79-91	2-1	5-2	7-3	de Souza-21	Lyttle-14	K. Miller-6	Pondexter-25	8,332
Jun 13	SAN ANTONIO	W 90-83	3-1	5-2	8-3	Lyttle-24	Lyttle12	Lehning-8	Young-24	6,050
Jun 15	@Chicago	W 93-86	3-1	6-2	9-3	Castro Marques-31	de Souza-13	Lehning-9	Perkins-25	3,292
Jun 19	@Indiana	L 91-94	3-1	6-3	9-4	Castro Marques-21 McCoughtry-21	Lyttle-20	McCoughtry-5	Catchings-17 Douglas-17	8,187
Jun 23	TULSA	W 96-90	4-1	6-3	10-4	McCoughtry-29	Lyttle-12	Castro Marques-8	Robinson-17	9,598
Jun 27	LOS ANGELES	W 89-81	5-1	6-3	11-4	Castro Marques-25	Lyttle-11	Lehning-5 McCoughtry-5	Milton-Jones-19 Toliver-19	7,855
Jun 29	PHOENIX	W 94-88	6-1	6-3	12-4	McCoughtry-18	Leuchanka-9	K. Miller-8	Taylor-31	4,073
Jul 1	MINNESOTA	W 76-58	7-1	6-3	13-4	Castro Marques-22	Lyttle-14	Lehning-5	Augustus-17	4,020
Jul 3	CHICAGO	L 82-88	7-2	6-3	13-5	McCoughtry-20	de Souza-15	Lyttle-3 K. Miller-3	Fowles-22	6,920
Jul 7	CONNECTICUT	W 108-103 (OT)	8-2	6-3	14-5	Castro Marques-32 McCoughtry-32	de Souza-13	Lehning-8	Charles-27	5,305
Jul 14	@Minnesota	L 81-83	8-2	6-4	14-6	McCoughtry-25	de Souza-20	Lehning-6	Augustus-22	12,311
Jul 16	@Indiana	L70-89	8-2	6-5	14-7	McCoughtry-27	Leuchanka-7	Lehning-3	Catchings-23	7,532
Jul 17	@Connecticut	L 80-96	8-2	6-6	14-8	McCoughtry-27	Lyttle-11	Castro Marques-5 Price-5	Charles-22	7,378
Jul 21	@Washington	L 72-82	8-2	6-7	14-9	McCoughtry-23	Lyttle-8	Castro Marques-6	Langhorne-24	14,347
Jul 25	NEW YORK	W 82-75	9-2	6-7	15-9	McCoughtry-28	de Souza-10 McCoughtry-10	McCoughtry-6	Pondexter-26	7,030
Jul 27	@Tulsa	W 105-89	9-2	7-7	16-9	Castro Marques-23	Lyttle-14	Lehning-6	Latta-23	3,800
Jul 30	@Connecticut	W 94-62	9-2	8-7	17-9	McCoughtry-20	de Souza-13	Price-5 K. Miller-5	Jones-16	7,003
Aug 1	INDIANA	W 90-74	10-2	8-7	18-9	Castro Marques-22	Lyttle8	Lehning-7 McCouhgtry-7	Catchings-24	6,270
Aug 3	WASHINGTON	L 78-86	10-3	8-7	18-10	McCoughtry-30	Lyttle-9	Lehning-6	K. Smith-18	9,072



								•		
Aug 6 Aug 10	@Indiana SEATTLE	L 93-95 L 70-80	10-3 10-4	8-8 8-8	18-11 18-12	McCoughtry-31 McCoughtry-16	Lyttle-8 Lyttle-17	Lehning-6 Lehning-6	Catchings-30 Jackson-14	9.214 6,042
	NEWYORK	1 00 00	40.5		40.40		1 40		Wright-14	0.005
Aug 13	NEW YORK	L 83-90	10-5	8-8	18-13	McCoughtry-22	Lyttle-13	Lehning-8	Pondexter-31	6,025
Aug 14	@ Chicago	W 98-74	10-5	9-8	19-13	de Souza-17	Bales-12	C. Miller-6 Price-6	Prince-18	4,214
Aug 17	CHICAGO	L 79-84	10-6	9-8	19-14	Castro Marques-19	Leuchanka-11	Lehning-4 Lyttle-4 C. Miller-4	Fowles-18	5,209
Aug 22	WASHINGTON	L 81-90	10-7	9-8	19-15	McCoughtry-19	Lyttle-11	Lyttle-6	Currie-20	9,570
2010 I	PLAYOFFS									
Aug 25	@Washington	W 95-90	0-0	1-0	1-0	McCoughtry-28	Lyttle-9	Price-8	Coleman-18	10,322
							de Souza - 9			
Aug 27	WASHINGTON	W 101-77	1-0	1-0	2-0	Castro Marques-21	Lyttle-10	Lehning-9	Ajavon-20	7,890
_						McCoughtry - 21	•	-	•	
Sep 5	@New York	W 81-75	1-0	2-0	2-0	McCoughtry-21	Lyttle-13	Lehning-5	Pondexter-24	14,248
Sep 7	NEW YORK	W 105-93	2-0	2-0	4-0	McCoughtry-42	de Souza-6	Castro Marques-5	Pondexter-36	9,045
Sep 12	@Seattle	L 77-79	2-0	2-1	4-1	McCoughtry-19	Lyttle-14	Price-3	Jackson-26	15,084
						Castro Marques-19				
Sep 14	@Seattle	L 84-87	2-0	2-2	4-2	McCoughtry-21	McCoughtry-9	C. Miller-8	Jackson-26	13,898
	-					Castro Marques-21				
Sep 15	SEATTLE	L 84-87	2-1	2-2	4-3	McCoughtry-35	de Souza-14	C. Miller-5	Cash-18	10,522





2009 ATLANTA DREAM



Back Row (from left): Sue Panek, Carol Ross, Iziane Castro Marques, Jennifer Lacy, Sancho Lyttle, Michelle Snow, Erika de Souza, Chamique Holdsclaw, Angel McCoughtry, Fred Williams

Front Row (from left): Kim Moseley, Coco Miller, Armintie Price, Ivory Latta, Shalee Lehning, Marynell Meadors

2009 REGULAR SEASON STATISTICS (18-16)

				-FIE	LD GO	ALS-	3-	POINT	FG	FRE	E THI	ROWS	RE	BOUN	IDS								
PLAYER	G	GS	MIN	FG	FGA	PCT	FG	FGA	PCT	FT	FTA	PCT	OFF	DEF	TOT	AST	PF	DQ	STL	TO	BLK	PTS	AVG
Castro Marques	34	33	915	184	445	.413	49	142	.345	71	91	.780	20	55	75	67	75	0	36	83	2	488	14.4
Holdsclaw	25	25	708	132	319	.414	6	30	.200	78	93	.839	29	80	109	56	60	0	34	74	7	348	13.9
Lyttle	34	31	931	184	363	.507	0	1	.000	75	101	.743	72	182	254	51	105	2	68	64	22	443	13.0
McCoughtry	34	10	735	160	336	.476	15	51	.294	100	135	.741	35	70	105	71	92	2	74	72	12	435	12.8
de Souza	34	34	928	170	322	.528	0	0		62	95	.653	119	190	309	38	117	1	32	70	44	402	11.8
Latta	24	0	350	45	110	.409	18	50	.360	38	46	.826	3	13	16	34	32	0	13	26	1	146	6.1
Snow	34	2	503	67	140	.479	0	2	.000	51	67	.761	40	105	145	17	73	0	15	39	17	185	5.4
Teasley	10	10	234	12	30	.400	7	17	.412	8	10	.800	2	15	17	35	28	0	9	12	1	39	3.9
Miller	34	5	407	50	122	.410	8	27	.296	23	26	.885	20	30	50	33	37	0	12	31	2	131	3.9
Lacy	32	0	362	35	107	.327	4	19	.211	22	33	.667	32	38	70	9	57	0	9	24	7	96	3.0
Lehning	34	20	707	36	93	.387	6	30	.200	24	31	.774	19	60	79	127	44	0	18	54	3	102	3.0
Price (TOT)	33	0	422	32	84	.381	0	0		29	50	.580	32	43	75	30	44	0	15	27	3	93	2.8
Price (ATL)	11	0	98	5	14	.357	0	0		6	10	.600	7	9	16	4	12	0	3	9	2	16	1.5
Young	11	0	72	9	27	.333	1	5	.200	11	17	.647	6	8	14	5	9	0	6	9	1	30	2.7
DREAM	34	-	6950	1089	2428	.449	114	374	.305	569	755	.754	404	855	1259	547	741	5	329	590	121	2861	84.1
OPPONENTS	34	-	6950	996	2363	.421	181	530	.342	624	807	.773	353	821	1174	615	700	4	347	601	133	2797	82.3

2009 PLAYOFFS / ALL ROUNDS COMBINED (0-2)

							R	EBOUND	S						
PLAYER	G	GS	MIN	FG%	3p%	FT%	OFF	DEF	TOT	APG	SPG	BPG	TO	PF	PPG
McCoughtry	2	2	29.0	.484	.571	.667	.50	5.00	5.50	3.0	1.00	.00	6.00	3.50	19.0
Castro Marques	2	2	25.5	.500	.500	.706	.50	1.00	1.50	4.5	.00	.00	2.00	2.50	16.0
Latta	2	2	37.5	.400	.333	.889	1.00	1.00	2.00	2.5	.50	.00	1.50	2.50	13.5
de Souza	2	2	27.0	.556	.000	.750	2.50	4.50	7.00	1.0	2.00	1.00	5.00	5.00	11.5
Lyttle	2	2	25.5	.412	.000	.429	1.50	3.50	5.00	2.0	2.00	.00	2.00	4.00	8.5
Price	2	0	15.5	.333	.000	.571	1.50	1.50	3.00	2.0	2.00	.00	1.00	1.00	5.0
Snow	2	0	16.5	.300	.000	.600	1.50	2.50	4.00	.5	.00	1.00	1.00	1.50	4.5
C. Miller	2	0	6.5	.600	1.000	.000	.00	.00	.00	1.0	.00	.00	.50	.00	3.5
Holdsclaw	1	0	13.0	.250	.000	1.000	2.00	1.00	3.00	.0	.00	.00	3.00	2.00	3.0
Lacy	2	0	11.5	.000	.000	.500	.50	.50	1.00	.0	.00	.00	.00	1.50	1.0
DREAM	2	0	200.0	.430	.414	.667	10.5	20.0	30.5	16.5	7.5	2.0	21.0	22.5	84.0
OPPONENTS	2	0	200.0	.500	.385	.829	8.5	25.0	33.5	23.0	8.5	3.0	17.0	28.0	94.0





2009 GAME BY GAME RESULTS (18-16)

Date	Opponent	Team/Opp	Home	Road	Total	High Scoring	High Rebounds	High Assists	Opponent Scoring	
Jun 6	INDIANA	W 87-86 (2OT)	1-0	0-0	1-0	Holdsclaw-23	de Souza-17	Holdsclaw-4 Teasley-4	Douglas-22	8,709
Jun 7	@Washington	L 71-77	1-0	0-1	1-1	Miller-17	de Souza-6	Lehning-4	Beard-27	11,759
Jun 12	@Chicago	L 73-81	1-0	0-2	1-2	C. Marques-20	de Souza-8	Miller-4	Dupree-23	5,689
Jun 14	@Connecticut	W 67-62	1-0	1-2	2-2	Lyttle-20	Lyttle-15	Teasley-5	Whalen-16	6,429
Jun 19	WASHINGTON	W 93-81	2-0	1-2	3-2	Lyttle-20	Lyttle-13	Teasley-4	Beard-20	6,050
Jun 21	NEW YORK	L 81-93	2-1	1-2	3-3	Holdsclaw-17	Lyttle-9	Teasley-5	Christon-17	5,624
Jun 23	CHICAGO	L 98-99 (OT)	2-2	1-2	3-4	McCoughtry-26	de Souza-7	McCoughtry-8	Perkins-22	10,351
Jun 26	DETROIT	W 96-86	3-2	1-2	4-4	Holdsclaw-28	de Souza-13	Teasley-11	Zellous-25	5,935
Jun 27	@Connecticut	L 68-82	3-2	1-3	4-5	C. Marques-16	Snow-9	Lehning-4	Jones-24	6,264
Jun 30	MINNESOTA	L 85-91	3-3	1-3	4-6	C. Marques-31	de Souza-10	Lehning-4	Wiggins-23	7,686
Jul 3	WASHINGTON	W 72-65	4-3	1-3	5-6	Holdsclaw-18 Snow-8	Lacy-8	Holdsclaw-8	Beard-16	5,456
Jul 5	@Indiana	L74-78	4-3	1-4	5-7	Lyttle-18	de Souza-8	Lehning-4 McCoughtry-4	Sutton-Brown-22	7,024
Jul 7	CONNECTICUT	W 72-67	5-3	1-4	6-7	Holdsclaw-19	de Souza-17	Lehning-7	Jones-14 White-14	6,225
Jul 11	@New York	L 69-71	5-3	1-5	6-8	C. Marques-18	de Souza-8 C. Marques-8 Holdsclaw-8	C. Marques-6	Christon-18	8,732
Jul 15	@Minnesota	W 91-77	5-3	2-5	7-8	Holdsclaw-28	Lyttle-10	Lehning-5	Anosike-22	11,245
Jul 17	@Indiana	L 79-84	5-3	2-6	7-9	de Souza-23	de Souza-14	C. Marques-3 Lehning-3	Douglas-25	7,975
Jul 19	@New York	L 86-89	5-3	2-7	7-10	Holdsclaw-26	de Souza-10	de Souza-3	Christon-32	8,560
Jul 22	@Detroit	W 98-95 (OT)	5-3	3-7	8-10	Latta-22	Snow-12	Holdsclaw-4	Braxton-25	14,439
Jul 30	PHOENIX	W 106-76	6-3	3-7	9-10	McCoughtry-17	de Souza-14	Lehning-5	T. Smith-15	7,827
Aug 1	NEW YORK	W 89-83	7-3	3-7	10-10	Holdsclaw-18 Lehning-3	Holdsclaw-7 Lyttle-7	Latta-3	Christon-23	6,103
Aug 6	@San Antonio	W 92-84	7-3	4-7	11-10	Holdsclaw-21	Lyttle-10	Lehning-7	Hammon-26	5,042
Aug 8	CHICAGO	L 80-82	7-4	4-7	11-11	Latta-18	de Souza-15	Latta-3 Miller-3	Thorn-20	5,424
Aug 13	DETROIT	W 80-75	8-4	4-7	12-11	C. Marques-16	de Souza-13	Lehning-5	Nolan-20	5,641
Aug 15	SEATTLE	W 88-79	9-4	4-7	13-11	Lyttle-20	de Souza-12	Lehning-6	Jackson-25	8,751
Aug 20	SAN ANTONIO	W 93-87	10-4	4-7	14-11	McCoughtry-34	de Souza-11	Lehning-6	Hammon-23	5,848
Aug 23	LOS ANGELES	L 87-91	10-5	4-7	14-12	C. Marques-26	de Souza-9	C. Marques-4 Lehning-4	Parker-23	11,304
Aug 25	SACRAMENTO	W 103-83	11-5	4-7	15-12	C. Marques-30	Lyttle-9	Lehning-10	Brunson-15	5,159
Aug 27	@Detroit	L 83-87	11-5	4-8	15-13	C. Marques-19	de Souza-13	McCoughtry-5	Nolan-29	5,695
Aug 29	@Seattle	L 84-91 (2OT)	11-5	4-9	15-14	McCoughtry-16	Lyttle-11	Lehning-4 McCoughtry-4	Wright-25	9,089



2009 GAME BY GAME RESULTS CONTINUED (18-16)

Date	Opponent	Team/Opp	Home	Road	Total	High Scoring	High Rebounds	High Assists	Opponent Scoring	Atten.
Sep 1	@Los Angeles	W 84-79	11-5	5-9	16-14	C. Marques-27	de Souza-7	de Souza-3	Leslie-24	8,756
							Lyttle-7	Latta-3		
Sep 4	@Sacramento	W 98-90	11-5	6-9	17-14	de Souza-27	de Souza-13	McCoughtry-10	Powell-23	6,517
Sep 5	@Phoenix	L 82-100	11-5	6-10	17-15	de Souza-23	Snow-7	Lehning-10	Bonner-20	10,424
Sep 11	CONNECTICUT	W 88-64	12-5	6-10	18-15	McCoughtry-18	de Souza-14	Lyttle-5	Gruda-16	8,644
Sep 12	@Washington	L 64-82	12-5	6-11	18-16	McCoughtry-19	McCoughtry-13	de Souza-3	Harding-25	11,987
								C. Marques-3		
2009 I	PLAYOFFS									
Date	Opponent	Team/Opp	Home	Road	Total	High Scoring	High Rebounds	High Assists	Opponent Scoring	Atten.
Sep 16	@Detroit	L 89-94	0-0	0-1	0-1	C. Marques-25	Lyttle-9	C. Marques-7	Nolan-25	6,122
Sep 18	DETROIT	L 79-94	0-1	0-1	0-2	Latta-21	de Souza-7	Latta-3	Nolan-22	4,780
							Price-3			

2008 ATLANTA DREAM



Back Row (from left): Fred Williams, Iziane Castro Marques, Tamera Young, Kasha Terry, Erika de Souza, Katie Feenstra, Alison Bales, Jennifer Lacy, Ann Strother, Katy Steding, Sue Panek Front Row (from left): Betty Lennox, Chioma Nnamaka, Marynell Meadors, Ivory Latta, Kristin Haynie

2008 REGULAR SEASON STATISTICS (4-30)

				-FIE	LD GO	ALS-	3-	POINT	FG	FRE	E THI	ROWS	RE	BOUN	IDS								
PLAYER	G	GS	MIN	FG	FGA	PCT	FG	FGA	PCT	FT	FTA	PCT	OFF	DEF	TOT	AST	PF	DQ	STL	T0	BLK	PTS	AVG
Lennox	34	33	1010	207	499	.415	63	176	.358	118	138	.855	36	107	143	81	92	0	45	114	3	595	17.5
Latta	34	31	960	124	343	.362	55	160	.344	85	106	.802	13	59	72	123	83	0	45	61	1	388	11.4
de Souza	12	8	277	48	82	.585	0	0		16	26	.615	39	40	79	8	48	2	17	20	21	112	9.3
Castro Marques	29	20	671	96	272	.353	29	94	.309	48	59	.814	10	55	65	52	39	0	27	57	6	269	9.3
Young	33	15	745	80	240	.333	13	40	.325	67	97	.691	44	95	139	41	97	2	30	59	10	240	7.3
Feenstra	33	4	462	77	144	.535	0	0		66	88	.750	43	87	130	10	91	1	3	58	27	220	6.7
Lovelace	15	7	258	36	89	.404	10	24	.417	9	13	.692	20	34	54	15	34	2	17	18	10	91	6.1
Lacy	33	22	605	74	190	.389	4	21	.190	37	55	.673	35	54	89	27	97	1	18	37	6	189	5.7
Little	13	2	221	21	50	.420	4	10	.400	16	27	.593	18	22	40	9	34	0	10	18	7	62	4.8
Terry (TOT)	22	8	299	37	81	.457	0	0		20	33	.606	28	41	69	12	55	0	10	43	11	94	4.3
Terry (ATL)	20	8	275	36	76	.474	0	0		20	33	.606	27	37	64	10	52	0	10	37	11	92	4.6
Bales (TOT)	31	9	515	44	110	.400	3	8	.375	28	40	.700	27	97	124	13	55	0	20	13	43	119	3.8
Bales (ATL)	17	9	389	30	74	.405	1	3	.333	21	31	.677	20	82	102	11	37	0	15	10	29	82	4.8
Mann	13	8	223	18	44	.409	4	8	.500	5	5	1.000	9	10	19	14	23	0	8	14	4	45	3.5
Haynie	33	3	486	30	95	.316	10	32	.313	24	32	.750	15	41	56	82	41	0	30	47	4	94	2.8
Strother	21	0	160	12	34	.353	7	19	.368	8	12	.667	5	8	13	7	17	0	5	3	3	39	1.9



2008 REGULAR SEASON STATISTICS CONTINUED (4-30)

-FIELD GOALS- -- 3-POINT FG-- FREE THROWS --- REBOUNDS---

 PLAYER
 G
 GS
 MIN
 FG
 FGA
 PCT
 FG
 FGA
 PCT
 FT
 TA
 PCT
 OFF
 DEF
 TOF
 BLF
 TOQ
 STL
 TO
 BLK
 PTS
 AVG

 Nnamaka
 12
 0
 84
 6
 26
 .231
 2
 11
 .182
 2
 3
 .667
 6
 6
 12
 2
 11
 0
 5
 4
 0
 16
 1.3

 DREAM
 34
 6825
 852
 258
 .396
 202
 598
 .338
 542
 725
 .748
 340
 737
 1077
 492
 796
 8
 285
 593
 142
 2534
 74.5

 OPPONIENTS
 34
 6825
 1014
 2524
 .450
 172
 502
 .343
 679
 918
 .740
 401
 864
 1265
 684
 726
 2
 310
 561
 134
 2879
 84.7

2008 GAME BY GAME RESULTS (4-30)

Date	Opponent	Team/Opp	Home	Road	Total	High Scoring	High Rebounds	High Assists	Opponent Scoring	
May 17	@Connecticut	L 67-100	0-0	0-1	0-1	Lennox-17	Lennox-7 Haynie-7	Lovelace-5	Whitmore-22	7,420
May 23	DETROIT	L 76-88	0-1	0-1	0-2	Lennox-21	de Souza-18	Latta-3	Nolan-33	10.185
May 25	LOS ANGELES	L 56-74	0-2	0-1	0-3	C.Margues-17	Desouza-6	Haynie-4	Milton-Jones-15	10,039
way 20	LOOTHIOLLLO	L 00 14	0 2	0 1	0.0	O.Marques 17	Feenstra-6	Latta-4	WIIIION OONGS 10	10,000
May 27	@Washington	L 74-80	0-2	0-2	0-4	Lennox-29	Tied with-3	Latta-6	Beard-25	6,231
Jun 3	MINNESOTA	L81-85	0-3	0-2	0-5	Lennox-28	Feenstra-9	Lennox-8	Wiggins-22	5.844
Jun 6	CHICAGO	L 72-86	0-4	0-2	0-6	Latta-17	Little-7	Lennox-5	Canty-16	7,418
Juli	01110/100	272 00	0 1	02	0.0	Luttu 11	Little 7	Latta-5	Perkins-16	7,110
Jun 7	@Chicago	L 70-91	0-4	0-3	0-7	Lacy-18	Lacy-10	Lennox-4	Dupree-20	3,182
Jun 11	NEW YORK	L 77-81	0-5	0-3	0-8	Lennox-28	Lennox-7	Latta-6	McCarville-25	5,936
Jun 13	INDIANA	L 67-76	0-6	0-3	0-9	Latta-14	Lacy-5	Latta-6	White-21	8,167
Juli 10	1100101	20170	0 0	0.0	0.0	Young-14	Young-5	Luttu	WillO 21	0,101
Jun 16	@Houston	L 79-88	0-6	0-4	0-10	Lennox-29	Lennox-11	Young-3	Snow-18	6,139
Jun 18	SAN ANTONIO	L 66-81	0-7	0-4	0-11	Lovelace-18	Young-13	Young-7	Hammon-25	6,225
Jun 20	@Washington	L 61-72	0-7	0-5	0-12	Lennox-18	Lennox-9	Latta-4	Beard-18	7,448
Jun 22	DETROIT	L 76-97	0-8	0-5	0-13	Latta-26	Young-11	Latta-10	Ford-20	7,865
Jun 27	@Connecticut	L101-109 (OT)	0-8	0-6	0-14	Lennox-44	Lennox-9	Lennox-7	Jones-30	7,612
Jun 29	@Detroit	L 92-100	0-8	0-7	0-15	Young-26	Lennox-8	Latta-5	Braxton-26	8,798
Jul 1	PHOENIX	L 79-97	0-9	0-7	0-16	Lennox-18	Lovelace-7 Young-7	Latta-5	Taurasi-28	9,795
Jul 3	HOUSTON	L 65-72	0-10	0-7	0-17	Lennox-15	Feenstra-9	Haynie-3 Strother-3	Snow-17	7,430
Jul 5	CHICAGO	W 91-84	1-10	0-7	1-17	Latta-18 Lacy-18	Young-8	Haynie-11	Perkins-24	8,468
Jul 9	@Minnesota	W 73-67	1-10	1-7	2-17	Lennox-24	Bales-11	Haynie-5	Augustus-17	5,893
Jul 11	@San Antonio	L 74-82	1-10	1-8	2-18	Lennox-22	Bales-9	Lennox-4	Hammon-26	10,943
Jul 13	@Chicago	L 66-79	1-10	1-9	2-10	Feenstra-21	Feenstra-8	Feenstra-2	Dupree-18	2,907
oui 10	(@Officago	20070	1 10	13	2 10	1 001101111 2 1	i constitu o	Haynie-2 Lennox-2	Perkins-18	2,001
Jul 16	@Indiana	W 81-77	1-10	2-9	3-19	C.Margues-24	Bales-11	Haynie-7	Catchings-18	9,303
Jul 18	@Sacramento	L 73-77	1-10	2-10	3-20	Haynie-12	Feenstra-8	Haynie-4	Kelly-15	7,236
Jul 19	@Phoenix	L 84-110	1-10	2-11	3-21	Latta-18	Terry-11	Latta-3	Taurasi-21	7,913
Jul 22	SACRAMENTO	L 66-79	1-11	2-11	3-22	Latta-15 Terry-15	Terry-9	Haynie-4	Robinson-17	10,431
Jul 25	WASHINGTON	L 75-81	1-12	2-11	3-23	C.Margues-23	Bales-7	Haynie-3	McWFrank-1	8,729
Jul 27	NEW YORK	L 76-86	1-13	2-11	3-24	Lennox-18	Desouza-11	Latta-5	Christon-24	8,759
Aug 29	CONNECTICUT	L 72-98	1-14	2-11	3-25	Lennox-19	Feenstra-6 Desouza-6	Haynie-6	Whitmore-27	11,442
Aug 30	@Indiana	L 72-87	1-14	2-12	3-26	Lennox-27	Bales-5	Haynie-5	Catchings-23	9,280
Sep 2	SEATTLE	L 69-83	1-15	2-12	3-27	Lennox-25	Desouza-8	Latta-4	Bird-21	7,390
Sep 5	@New York	L 71-82	1-15	2-13	3-28	Lennox-28	Lennox-7	C.Margues-4	McCarville-21	7,039
Sep 8	INDIANA	L 77-81	1-16	2-13	3-29	Lennox-19	Bales-9	C.Margues-6	White-24	7,706
Sep 11	@Los Angeles	W 83-72	1-16	3-13	4-29	C.Margues-23	Bales-9	Latta-10	Parker-23	9,060
Sep 12	@Seattle	L 72-77	1-16	3-14	4-30	Young-20	Feenstra-5	Latta-4	Little-21	9,686



DREAM HISTORY | AWARD WINNERS

ALL-TIME ATLANTA DREAM AWARD WINNERS

PEAK PERFORMER AWARD

2013 - Angel McCoughtry (Scoring)

2012 - Angel McCoughtry (Scoring)

ALL-WNBA TEAM

2016 - Angel McCoughtry (Second Team)

2015 - Angel McCoughtry (First Team)

2014 - Angel McCoughtry (Second Team)

2013 - Angel McCoughtry (Second Team)

2011 - Angel McCoughtry (First Team)

2010 - Angel McCoughtry (Second Team)

ALL-DEFENSIVE TEAM

2016 - Angel McCoughtry (First Team)

2015 - Angel McCoughtry (First Team), Sancho Lyttle (Second Team)

2014 - Sancho Lyttle (First Team), Angel McCoughtry (First Team)

2013 - Armintie Herrington (First Team), Angel McCoughtry (First Team), Erika de Souza (Second Team)

2012 - Sancho Lyttle (First Team), Armintie Price (Second Team)

2011 - Angel McCoughtry (First Team), Sancho Lyttle (Second Team), Armintie Price (Second Team)

2010 - Angel McCoughtry (Frist Team), Sancho Lyttle (Second Team)

2009 - Sancho Lyttle (Second Team), Angel McCoughtry (Second Team)

ALL-ROOKIE TEAM

2013 - Alex Bentley

2012 - Tiffany Hayes

2009 - Angel McCoughtry

WNBA MOST IMPROVED PLAYER

2016 - Elizabeth Williams

WNBA COACH OF THE YEAR

2009 - Marynell Meadors

WNBA ROOKIE OF THE YEAR

2009 - Angel McCoughtry

EASTERN CONFERENCE PLAYER OF THE MONTH

2014 - Angel McCoughtry (June)

2013 - Angel McCoughtry (June)

2011 - Angel McCoughtry (July)

2010 - Angel McCoughtry (May)

EASTERN CONFERENCE PLAYER OF THE WEEK

2016 - Angel McCoughtry (Twice: May 29, July 10)

2014 - Erika de Souza (June 8), Angel McCoughtry (Twice: June 22, July 13), Sancho Lyttle (June 29), Shoni Schimmel (Aug. 19)

2013 - Angel McCoughtry (Four times: June 3, June 17, June 24, Sept. 9)

2012 - Angel McCoughtry (July 1), Sancho Lyttle (Aug. 26), Lindsey Harding (Sept. 9)

2011 - Angel McCoughtry (Four times: July 25, Aug. 1, Aug. 21, Sept. 11)

2010 - Angel McCoughtry (Twice: May 24, June 2), Iziane Castro Marques (July 12)



DREAM HISTORY | AWARD WINNERS

2009 - Sancho Lyttle (Aug. 16)

* date in parantheses indicates date the week ended

ALL-STAR SELECTIONS

2015 - Angel McCouhgtry (starter), Shoni Schimmel (starter)

2014 - Angel McCoughtry (starter), Shoni Schimmel (starter), Erika de Souza (starter*)

2013 - Angel McCoughtry (starter), Erika de Souza

2011 - Angel McCoughtry (starter)

2009 - Erika de Souza, Sancho Lyttle

Note: Though not an All-Star game, the following Dream players were named to the squads for the 2010 "WNBA vs. USA Basketball: The Stars at the Sun" game: Angel McCoughtry (USA), Iziane Castro Marques (WNBA), Sancho Lyttle (WNBA)

* de Souza was named an injury replacement starter for the 2014 game

OLYMPIANS

2016 - Angel McCoughtry (USA), Damiris Dantas (Brazil)

2012 - Erika de Souza (Brazil), Angel McCoughtry (USA), Marynell Meadors (Ast. Coach - USA)



REGULAR SEASON TEAM RECORDS - TEAM OFFENSE

SCORING

Highest average, points per game, season

85.4 - 2010 (2,903/34) 84.2 - 2009 (2,261/34)

Most points, game

108 - vs. Connecticut, July 7, 2010 (OT) at Minnesota, July 22, 2014 (2OT) 106 - vs. Phoenix, July 30, 2009

Largest margin of victory, game

38 - vs. Chicago, June 7, 2014 (97-59) 33 - vs. Los Angeles, June 15, 2012 (92-59) 32 - at Connecticut, July 30, 2010 (94-62) 31 - vs. Connecticut, Aug. 16, 2013 (88-57)

BY HALF

Most points, first half

65 - at Phoenix, May 28, 2010 63 - at Connecticut, August 23, 2015

Largest lead at halftime

30 - vs. Phoenix, July 30, 2009 (led 59-29; won 106-76) 25 - at Tulsa, July 27, 2010 (led 59-34; won 105-89) at Chicago, Aug. 14, 2010 (led 57-32; won 98-74) vs. Chicago, June 7, 2014 (led 56-31; won 97-59)

Most points, second half

59 - at Los Angeles, May 30, 201057 - vs. Minnesota, June 3, 2008 at New York, July 19, 2009

OVERTIME

Most points, overtime period

16 - vs. Dallas, July 8, 2016 16 - vs. Connecticut, Aug. 19, 2011 15 - at Phoenix, July 7, 2012

Largest margin of victory, overtime period

10 - at San Antonio, May 14, 2016 (73-63) 9 - vs. Indiana, Sept. 4, 2013 (89-80)

7 - at Washington, June 5, 2010 (86-79) at Phoenix, July 7, 2012 (100-93, 20T)

Lowest average, points per game, season

74.5 - 2008 (2,534/34) 76.9 - 2013 (2,614/34)

Fewest points, game

55 - at Connecticut, Aug. 17, 2014 56 - vs. Los Angeles, May 25, 2008 vs. Chicago, Aug. 24, 2013

Largest margin of defeat, game

33 - at Connecticut, May 17, 2008 (67-100)
 32 - vs. Minnesota, June 10, 2016 (78-110)
 29 - at San Antonio, Sept. 15, 2013 (68-97)
 at Connecticut, Aug. 17, 2014 (55-84)

at Indiana, August 7, 2015 (77-106)

Fewest points, first half

17 - at Chicago, July 13, 2008 21 - vs. Los Angeles, May 25, 2008

Largest deficit at halftime overcome to win game

12 - at Minnesota, July 9, 2008 (trailed 26-38; won 73-67) 11 - vs. Los Angeles, June 27, 2010 (trailed 38-49; won 89-81)

Fewest points, second half

19 - at Connecticut, Aug. 17, 2014 23 - at Phoenix, July 14, 2015 - at New York, July 13, 2016

Fewest points, overtime period

3 - vs. New York, June 22, 2016
4 - at Seattle, Aug. 29, 2009
vs. Washington, Aug. 28, 21013
5 - vs. Washington, June 9, 2011



Fewest field goals per game, season

FIELD GOALS

Most field goals per game, season

32.03-2009 (1,089/34)

31.97-2010 (1,087/34)

Most field goals, game

45 - at Sacramento, Sept. 4, 2009 44 - at Los Angeles, May 30, 2010 28.97 - 2016 (985/34)

26.3 - 2008 (895/34)

Fewest field goals, game

19 - vs. Houston, July 3, 2008 vs. Indiana, May 27, 2012

FIELD GOAL ATTEMPTS

Most field-goal attempts per game, season

72.0 - 2010 (2,449/34)

71.5 - 2011 (2,432/34)

Fewest field-goal attempts per game, season

66.4 - 2008 (2,258/34) 68.1 - 2012 (2,314/34)

Most field-goal attempts, game Fewest field

96 - at Phoenix, May 28, 2010

94 - at Minnesota, Sept. 7, 2012 (2OT)

Fewest field-goal attempts, game

45 - vs. Indiana, May 27, 2012 51 - at Connecticut, June 27, 2009

FIELD GOAL PERCENTAGE

Highest field-goal percentage, season

.449 - 2009 (1,089/2,428) .446 - 2011 (1,084/2,432) Lowest field-goal percentage, season

.396 - 2008 (895/2,258)

.422 - 2016 (985/2,334)

Highest field-goal percentage, game

.643 - at Sacramento, Sept. 4, 2009 (45/70)

.609 - at Tulsa, June 29, 2012 (39/64)

Lowest field-goal percentage, game

.286 - vs. Chicago, Aug. 24, 2013 (20/70)

.292 - vs. Los Angeles, May 25, 2008 (21/72)

THREE-POINT FIELD GOALS

Most three-point field goals per game, season

5.9 - 2008 (202/34)

4.5 - 2014 (153/34)

Fewest three-point field goals per game, season

2.2 - 2011 (74/34)

3.4 - 2009 (114/34)

Most three-point field goals, game

14 - at Connecticut, June 27, 2008 (OT) at Detroit, June 29, 2008

11 - at Washington, May 27, 2008

Fewest three-point field goals, game

0 - Seven times

Last at Tulsa, July 21, 2013

THREE-POINT FIELD GOAL ATTEMPTS

Most three-point field goal attempts per game, season

17.6 - 2008 (598/34)

14.3 - 2012 (487/34)

Fewest three-point field goal attempts per game, season

8.4 - 2011 (284/34)

11.0 - 2009 (374/34)

Most three-point field goal attempts, game

33 - at Minnesota, July 22, 20014 (2OT)

32 - at Connecticut, June 27, 2008 (OT)

Fewest three-point field goal attempts, game

2 - at Tulsa, July 26, 2011

4 - vs. Washington, July 3, 2009

vs. Chicago, July 16, 2011

at Chicago, Aug. 23, 2011



THREE-POINT FIELD-GOAL PERCENTAGE

Highest three-point field-goal percentage, season

.338 - 2008 (202/598)

.305 - 2009 (114/374)

Lowest three-point field-goal percentage, season

.261 - 2011 (74/284)

.275 - 2013 (119/432)

FREE THROWS MADE

Most free throws made per game, season

20.1 - 2016 (683/34) 17.6 - 2010 (598/34)

16.7 - 2009 (569/34)

Fewest free throws made per game, season

14.6 - 2013 (497/34) 15.0 - 2014 (511/34)

Most free throws made, game

36 - at Dallas, May 27, 2016 34 - at Detroit, July 22, 2009 (OT)

31 - vs. Chicago, June 2, 2012

Fewest free throws made, game

5 - at Washington, May 27, 2008 6 - at Washington, Sept. 12, 2009

vs. New York. June 19, 2012 at Indiana, Aug. 10, 2013 at Phoenix, July 14, 2015

FREE THROW ATTEMPTS

Most free throw attempts per game, season

26.7 - 2016 (909/34) 24.8 - 2010 (843/34) Fewest free throw attempts per game, season

19.7 - 2013 (671/34) 20.5 - 2014 (697/34)

Most free throw attempts, game

49 - at Dallas, May 27, 2016 39 - at Detroit, July 22, 2009 (OT)

vs. Chicago, July 3, 2010 38 - vs. Washington, Aug. 22, 2010 8 - at Washington, May 27, 2008

Fewest free throw attempts, game 7 - at Phoenix, July 14, 2015

FREE THROW PERCENTAGE

Highest free-throw percentage, season

.754 - 2009 (569/755)

.751 - 2016 (683/909)

.748 - 2008 (542/725)

Lowest free-throw percentage, season

.694 - 2011 (563/811)

.709 - 2010 (598/843)

Highest free-throw percentage, game

1.000 - at New York, July 19, 2009 (24/24) .950 - vs. Washington, July 25, 2008 (19/20)

Lowest free-throw percentage, game

.500 - at Connecticut, May 17, 2008 (8/16) at Minnesota, July 9, 2008 (9/18)

.520 - at San Antonio, May 15, 2010 (13/25)

REBOUNDS

Most rebounds per game, season

46.1 - 2016 (1,568/34)

38.8 - 2010 (1,319/34)

37.7 - 2014 (1,282/34)

Fewest rebounds per game, season

31.7 - 2008 (1,077/34)

34.8 - 2012 (1,183/34)

Most rebounds, game

54 - at New York, May 24, 2016 (OT)

vs. Los Angeles, September 9, 2015

51 - at Phoenix, May 28, 2010

vs. Connecticut, July 7, 2010 (OT)

vs. Chicago, June 7, 2014

Fewest rebounds, game

19 - at Indiana, Aug. 10, 2013

20 - at Washington, May 27, 2008



OFFENSIVE REBOUNDS

Most offensive rebounds per game, season

12.8 - 2010 (436/34)

11.9 - 2009 (404/34)

Most offensive rebounds, game

22 - vs. Chicago, July 3, 2010 vs. Seattle, Aug. 10, 2010 21 - vs. Chicago, July 13, 2014

Fewest offensive rebounds per game, season

10.0 - 2008 (340/34) 10.2 - 2012 (348/34)

Fewest offensive rebounds, game

2 - at Indiana, Aug. 10, 2013 3 - at Washington, May 27, 2008 at Indiana, Aug. 30, 2008 vs. Chicago, June 2, 2012

DEFENSIVE REBOUNDS

Most defensive rebounds per game, season

26.0 - 2010 (883/34)

25.9 - 2014 (882/34)

Most defensive rebounds, game

40 - at New York, May 24, 2016 (OT) vs. Connecticut, July 7, 2010 (OT) 38 - vs. Indiana, June 6, 2009 (2OT)

Regulation game:

35 - vs. Connecticut, Sept. 11, 2009 at Minnesota, July 14, 2010 vs. Tulsa, Aug. 15, 2014 vs Los Angeles, September 9, 2015

Fewest defensive rebounds per game, season

21.7 - 2008 (737/34) 24.6 - 2012 (835/34)

Fewest defensive rebounds, game

13 - vs. Indiana, June 13, 2008 14 - at Seattle, June 1, 2010

ASSISTS

Most assists per game, season

19.6 - 2010 (666/34) 19.4 - 2014 (659/34)

Fewest assists per game, season

14.5 - 2008 (492/34) 15.0 - 2016 (510/34) 16.1 - 2009 (547/34)

Most assists, game

32 - at Sacramento, Sept. 4, 2009 29 - vs. Washington, Sept. 9, 2012

Fewest assists, game

5 - at Connecticut, June 23, 20137 - vs. Detroit, May 23, 2008vs. Indiana, May 27, 2012vs. Chicago, Aug. 24, 2013

PERSONAL FOULS

Most personal fouls per game, season

23.4 - 2008 (796/34) 21.8 - 2009 (741/34)

Most personal fouls, game

34 - at Connecticut, June 27, 2008 (OT) 32 - at Houston, June 16, 2008

Fewest personal fouls per game, season

17.3 - 2012 (589/34) 18.2 - 2013 (620/34)

Fewest personal fouls, game

8 - vs. New York, June 19, 2012 10 - vs. Seattle, June 14, 2013 vs. New York, June 20, 2014 at Connecticut, June 14, 2015



DISQUALIFICATIONS

Most disqualifications per game, season

0.24 - 2008 (8/34) 0.15 - 2009 (5/34)

Most disqualifications, game

2 - at Connecticut, June 27, 2008 (OT) at Washington, June 7, 2009

1 - Many times

Fewest disqualifications per game, season

0.03 - 2011 (1/34) 0.09 - 2013 (3/34)

STEALS

Most steals per game, season

10.2 - 2013 (347/34) 9.8 - 2012 (333/34)

Most steals, game

21 - at Seattle, Aug. 29, 2009 (2OT) 18 - vs. Washington, July 3, 2009

Fewest steals per game, season

7.2 - 2016 (245/34) 8.4 - 2008 (285/34) 8.9 - 2010 (304/34)

Fewest steals, game

2 - 2016 (TWO TIMES at Phoenix, Sept. 5, 2009 at Chicago, Aug. 31, 2013

BLOCKED SHOTS

Most blocked shots per game, season

5.32 - 2011 (181/34) 5.03- 2016 (171/34)

Fewest blocked shots per game, season

3.56 - 2009 (121/34) 4.15 - 2010 (141/34)

Most blocked shots, game

12 - vs. Sacramento, July 22, 2008
vs. Washington, July 25, 2008
11 - at New York, May 24, 2016 (OT)
vs. Chicago, July 16, 2011
vs. Tulsa, Sept. 4, 2011
vs. Indiana. June 26, 2012

Fewest blocked shots, game

0 - at Detroit, June 29, 2008 at Connecticut, July 17, 2010 at Phoenix, Aug. 3, 2013 at Washington, June 15, 2014

TURNOVERS

Most turnovers per game, season

17.44- 2008 (593/34) 17.35- 2009 (590/34)

Fewest turnovers per game, season

13.85 - 2016 (471/34) 15.0 - 2011 (511/34) 15.1 - 2013 (515/34)

Most turnovers, game

27 - vs. Indiana, June 6, 2009 (2OT) at New York, July 11, 2009 at Connecticut, Sept. 11, 2013 at Indiana, May 17, 2014 at Connecticut June 14, 2015 25 - at Washington, June 7, 2009

Fewest turnovers, game

5 - vs. Chicago, May 22, 2016
6 - vs Minnesota, August 14, 2015
7 - at San Antonio, July 11, 2008 at Los Angeles, Sept. 1, 2009 vs. Washington, Sept. 2, 2011



REGULAR SEASON TEAM RECORDS - TEAM DEFENSE

POINTS

Fewest points allowed per game, season

75.4 - 2013 (2,563/34)

75.8 - 2012 (2,576/34)

Fewest points allowed, game

52 - vs. Tulsa, Sept. 4, 2011

53 - vs. Seattle, Aug. 7, 2011

Fewest points allowed, second half

21 - at Seattle, Aug. 13, 2011

vs. Washington, Aug. 18, 2013

at New York, Sept. 6, 2013

Most points allowed per game, season

84.7 - 2008 (2,879/34)

84.0 - 2016 (2,855/34)

83.1 - 2010 (2,826/34)

Fewest points allowed, first half

18 - vs. Connecticut, August 25, 2015

20 - vs. Connecticut, July 24, 2013

Fewest points allowed, overtime period

2 - at New York, May 24, 2016

at San Antonio, May 14, 2016

4 - at Washington, June 5, 2010

vs. Indiana. Sept. 4, 2013

6 - vs. New York, June 22, 2014

vs. Chicago, July 13, 2014

at Minnesota, Sept. 7, 2012

FIELD GOAL PERCENTAGE

Lowest opponents' field-goal percentage, season

.415 - 2012 (947/2,282)

.420 - 2013 (948/2,256)

Highest opponents' field-goal percentage, season

.450 - 2008 (1,014/2,254)

.435 - 2016 (1,043/2,396)

2010 (1,019/2,345)

Lowest opponents' field goal percentage, game

.281 - vs. Tulsa, Sept. 14, 2011 (18/64)

.286 - vs. Los Angeles, June 15, 2012 (22/77)

TURNOVERS

Most opponents' turnovers per game, season

17.7 - 2009 (601/34)

17.6 - 2012 (600/34)

Fewest opponents' turnovers per game, season

13.9 - 2016 (473/34)

16.5 - 2008 (561/34)

17.0 - 2010 (578/34)

Most opponents' turnovers, game

29 - vs. Washington, June 9, 2011 (OT)

vs. Seattle, Aug. 7, 2011

28 - vs. Washington, July 3, 2009

at Seattle, Aug. 29, 2009 (2OT)

vs. Phoenix, Sept. 8, 2013

REGULAR SEASON TEAM RECORDS - TEAM MISCELLANEOUS

GAME WON AND LOST

Highest winning percentage, season

.588 (20-14) - 2011

.559 (19-15) - 2010, 2012, 2014

Lowest winning percentage, season

.118 (4-30) - 2008

.441 (17-19) - 2015



Most consecutive games won

6 - May 15-30, 2010 June 14-30, 2013 June 3-20, 2014

5 - May 24-June 3, 2016 July 16-28, 2011

Most consecutive game lost

17 - May 17-July 3, 2008 10 - July 18-Sept. 8, 2008

Highest winning percentage, home games, season .765 (13-4) - 2013, 2014

.706 - 2009 (12-5)

Most consecutive home games won

13 - Aug. 30, 2012-July 24, 2013 7 - Aug. 7, 2011-May 25, 2012

Highest winning percentage, road games, season

.529 (9-8) - 2010, 2011

Most consecutive road games won

4 - Aug. 25, 2009-May 21, 2010 May 15-30, 2010 3 - May 24-June 3, 2016

June 26-July 12, 2014

Most consecutive games won, one season 6 - May 15-30, 2010

June 14-30, 2013 June 3-20, 2014

5 - May 24-June 3, 2016 July 16-28, 2011

Most consecutive game lost, one season

17 - May 17-July 3, 2008 10 - July 18-Sept. 8, 2008

Lowest winning percentage, home games, season

.059 (1-16) - 2008 .588 (10-7) - 2010

Most consecutive home games lost

10 - May 23-July 3, 2008 8 - Aug. 3, 2010-June 19, 2011

Lowest winning percentage, road games, season

.176 (3-14) - 2008 .235 (4-13) - 2013

Most consecutive road games lost

9 - July 9-Aug. 31, 2013 7 - May 17-June 29, 2008

OVERTIME GAMES

Most overtime games, season

5 - 2016 2014 4 - 2009

Most overtime games won, season

4 - 2016

2 - 2009, 2010, 2014

1 - 2011, 2012, 2013

Most consecutive overtime games won

3 - May 14-June 17, 2016

2 - June 5-July 7, 2010 Sept. 4, 2013-May 17, 2014

Most overtime games lost, no wins, season

1 - 2008

Most consecutive overtime games, season

2 - June 5-9, 2011

Most overtime games won, no losses, season

2 - 2010

Most overtime games lost, season

3 - 2014

2 - 2009, 2011

Most consecutive overtime games lost

2 - June 5-9, 2011

September 7, 2012-Aug. 28, 2013 July 22-Aug. 8, 2014



ATLANTA DREAM INDIVIDUAL RECORDS

SEASONS

Most Seasons

- 8 Sancho Lyttle Angel McCoughtry
- 7 Erika de Souza
- 5 Tiffany Hayes Armintie Herrington
- 4 Iziane Castro Margues

GAMES

Most games, career

- 324 Sancho Lyttle
- 256 Angel McCoughtry
- 194 Erika de Souza
- 152 Tiffany Hayes
- 141 Armintie Herrington
- 131 Iziane Castro Marques

Most games, season

34 - By many

Most consecutive games, career

- 127 Iziane Castro Marques, June 16, 2008-Sept. 11, 2011
- 114 Armintie Price, Aug. 15, 2009-May 25, 2013
- 106 Erika de Souza, July 25, 2008-Aug. 30, 2011

102 - Aneika Henry, May 19, 2012-present

MINUTES

Most minutes, career

- 7,884- Sancho Lyttle
- 7,436 Angel McCoughtry
- 5,406 Erika de Souza
- 4,119 Tiffany Hayes

Most minutes, season

- 1,179 Elizabeth Williams, 2016
- 1,074 Sancho Lyttle, 2012
- 1,064 Sancho Lyttle, 2014
- 1,044 Angel McCoughtry, 2010

Most minutes, game

- 49 Aneika Henry, at Phoenix, July 7, 2012 (2OT)
- 47 Sancho Lyttle, at Minnesota, July 22, 2014 (2OT)
- 46 Sancho Lyttle, at Phoenix, July 7, 2012 (2OT)
- 46 Chamique Holdsclaw, vs. Indiana, June 6, 2009 (2OT)

Highest average, minutes per game, career

(Minimum 75 games)

- 29.4 Sancho Lyttle (4,756/162)
- 29.0 Angel McCoughtry (5,426/189)
- 27.9 Erika de Souza (5,406/194)

Highest average, minutes per game, season

- 34.7 Elizabeth Williams, 2016 (1,179)
- 31.6 Sancho Lyttle, 2012 (1,074/34)
- 31.4 Angel McCoughtry, 2013 (1,036/33)
- 31.3 Angel McCoughtry, 2010 (1,044/34)

Regulation game:

40 - Elizabeth Williams, vs. San Antonio, Sept. 13, 2016 Lindsey Harding, at Indiana, Aug. 27, 2011

SCORING

Most points, career

- 4,990 Angel McCoughtry
- 2,380 Erika de Souza
- 3,095 Sancho Lyttle

Highest average, points per game, career

(Minimum 75 games)

- 19.5 Angel McCoughtry (4,990/256)
- 12.7 Sancho Lyttle (2,051/162)
- 12.145 Iziane Castro Marques (1,591/131)
- 12.143 Erika de Souza (2,380/196)



Most points, season

716 - Angel McCoughtry, 2010

712 - Angel McCoughtry, 2011

711 - Anael McCoughtry, 2013

Highest average, points per game, season

21.6 - Angel McCoughtry, 2011 (712/33)

21.5 - Angel McCoughtry, 2013 (711/33)

21.4 - Angel McCoughtry, 2012 (514/24)

SCORING (CONTINUED)

Most points, game

44 - Betty Lennox, at Connecticut, June 27, 2008 (OT)

37 - Angel McCoughtry, at Tulsa, July 26, 2011

36 - Angel McCoughtry, at Connecticut, July 31, 2011

Most games, 30 or more points, career

26 - Angel McCoughtry

4 - Iziane Castro Margues

1 - Betty Lennox Sancho Lyttle

Most games, 20 or more points, career

114 - Angel McCoughtry

22 - Iziane Castro Marques

20 - Frike de Souza

15 - Sancho Lyttle

Most consecutive games, 20 or more points

8 - Angel McCoughtry, June 10-Aug. 18, 2012

7 - Angel McCoughtry, July 3-25, 2010

Angel McCoughtry, Aug. 16-Sept. 1, 2011 5 - Angel McCoughtry, May 27-June 10, 2016

Angel McCoughtry, July 20-Aug. 2, 2011

Most consecutive games, 10 or more points

43 - Angel McCoughtry, July 9, 2011-Sept. 7, 2012

36 - Angel McCoughtry, Sept. 11, 2009-Aug. 22, 2010 Angel McCoughtry, Sept. 11, 2012-Sept. 13, 2013

FIELD GOALS

Most field goals, career

1,728- Angel McCoughtry

1285 - Sancho Lyttle

1,037 - Erika de Souza

Most field goals, season

246 - Angel McCoughtry, 2010

Angel McCoughtry, 2013 235 - Angel McCoughtry, 2011

Angel McCoughtry, 2015

Most field goals, game

17 - Betty Lennox, at Connecticut, June 27, 2008 (OT)

14 - Angel McCoughtry, at Connecticut, July 31, 2011 Angel McCoughtry, at Connecticut, June 23, 2013

FIELD GOAL ATTEMPTS

Most field goal attempts, career

4,059 - Angel McCoughtry

2,712 - Sancho Lyttle

1.921 - Erika de Souza

Most field goal attempts, season

603 - Angel McCoughtry, 2010

596 - Angel McCoughtry, 2013

554 - Angel McCoughtry, 2011

Most field goal attempts, game

33 - Angel McCoughtry, at Connecticut, June 23, 2013

32 - Betty Lennox, at Connecticut, June 27, 2008 (OT)

30 - Angel McCoughtry, at Phoenix, Aug. 3, 2013



FIELD GOAL PERCENTAGE

Highest field goal percentage, career

(Minimum 300 field goals)

.540 - Erika de Souza (1,037-1,921)

.477 - Armintie Herrington (352-738)

.462 - Sancho Lyttle (851-1,843)

Highest field goal percentage, season (qualifiers)

.571 - Erika de Souza, 2010 (190-333)

.553 - Erika de Souza, 2013 (187-338)

.545 - Erika de Souza, 2014 (192-352)

FIELD GOAL PERCENTAGE (CONTINUED)

Highest field goal percentage, game

(Minimum 8 field goals made)

.889 - Iziane Castro Marques, vs. Connecticut, May 21, 2010 (8-9)

.818 - Angel McCoughtry, vs. Connecticut, Aug. 16, 2013 (9-11)

.800 - Erika de Souza, at Chicago, Aug. 14, 2010 (8-10) Armintie Price, at Tulsa, June 29, 2012 (8-10) Sancho Lyttle, vs. New York, June 7, 2013 (8-10) Erika de Souza, at Chicago, May 24, 2014 (8-10)

Most field goals, none missed, game

7 - Aneika Henry, at Tulsa, June 29, 2012

6 - Erika de Souza, at Indiana, Aug. 10, 2013

5 - Erika de Souza, vs. Chicago, June 23, 2009 (OT) Ivory Latta, at Detroit, July 22, 2009 (OT) Coco Miller, at San Antonio, June 11, 2011 Yelena Leuchanka, vs. New York, May 25, 2012 Aneika Henry, vs. Connecticut, July 29, 2014

Most field goal attempts, none made, game

8 - Ivory Latta, vs. Los Angeles, May 25, 2008 Jasmine Thomas, vs. Chicago, Aug. 24, 2013

7 - Courtney Clements, vs. Washington, Aug. 28, 2013 Matee Ajavon, at Chicago, May 24, 2014

THREE-POINT FIELD GOALS

Most three-point field goals, career

212 - Angel McCoughtry

147 - Tiffany Haves

141 - Iziane Castro Margues

Most three-point field goals, season

63 - Betty Lennox, 2008

55 - Ivory Latta, 2008

53 - Shoni Schimmel, 2014

Most three-point field goals, game

6 - Betty Lennox, at Washington, May 27, 2008 Betty Lennox, at New York, Sept. 5, 2008

5 - Ivory Latta, vs. Detroit, June 22, 2008 Betty Lennox, at Connecticut, June 27, 2008 (OT) Betty Lennox, at Detroit, June 29, 2008 Iziane Castro Marques, vs. Los Angeles, Aug. 23, 2009 Iziane Castro Marques, at Los Angeles, Sept. 1, 2009 Shoni Schimmel, at Minnesota, July 22, 2014 (2OT) Shoni Schimmel, at Chicago, Aug. 10, 2014

Most consecutive games, three-point field goals made

12 - Angel McCoughtry, June 10-Sept. 7, 2012

10 - Iziane Castro Marques, June 4-July 1, 2010

9 - Ivory Latta, June 20-July 11, 2008

Tiffany Hayes, July 8-31, 2014

Shoni Schimmel, July 31-Aug. 17, 2014 (current)

THREE-POINT FIELD GOAL ATTEMPTS

Most three-point field goal attempts, career

550 - Angel McCoughtry

472 - Iziane Castro Margues

250 - Tiffany Hayes

Most three-point field goal attempts, season

176 - Betty Lennox, 2008

160 - Ivory Latta, 2008

156 - Iziane Castro Margues, 2010

Most three-point field goal attempts, game

14 - Betty Lennox, at New York, Sept. 5, 2008

13 - Shoni Schimmel, at Minnesota, July 22, 2014 (2OT)

12 - Betty Lennox, at Connecticut, June 27, 2008 (OT) Betty Lennox, at Detroit, June 29, 2008



@AtlantaDream



THREE-POINT FIELD-GOAL PERCENTAGE

Highest three-point field goal percentage, career (Minimum 75 three-point field goals)

.336 - Tiffany Hayes (84-250)

.299 - Iziane Castro Margues (141-472)

.271 - Angel McCoughtry (149-550)

Highest three-point field goal percentage, season (qualifiers)

.402 - Cathrine Kraayeveld, 2012 (35-87)

.358 - Betty Lennox, 2008 (63-176)

.357 - Tiffany Hayes, 2014 (40-112)

Most three-point field goal attempts, none made, game

7 - Angel McCoughtry, at Tulsa, July 21, 2013 Angel McCoughtry, at Washington, Aug. 23, 2013

6 - Ivory Latta, vs. Detroit, May 23, 2008 Iziane Castro Margues, at San Antonio, June 11, 2011 Kelly Mazzante, vs. Minnesota, June 19, 2011 Tiffany Hayes, vs. Washington, July 5, 2014

Most three-point field goals, none missed, game

3 - Tamera Young, at Detroit, June 29, 2008 Alison Bales, vs. Washington, Sept. 2, 2011 Cathrine Kraayeveld, vs. Phoenix, May 31, 2012 Alex Bentley, vs. Washington, June 28, 2013 Tiffany Hayes, at New York, Sept. 6, 2013 Angel McCoughtry, vs. Chicago, June 7, 2014

FREE THROWS MADE

Most free throws made, career

1,322 - Angel McCoughtry

534 - Tiffany Hayes

314 - Sancho Lyttle

306 - Frika de Souza

Most free throws made, season

223 - Angel McCoughtry, 2011

196 - Angel McCoughtry, 2013

191 - Angel McCoughtry, 2010

Most free throws made, game

17 - Angel McCoughtry, vs. Chicago, June 2, 2012 (OT)

15 - Angel McCoughtry, at Tulsa, July 26, 2011

14 - Tiffany Hayes, at Indiana, August 28, 2015

FREE THROW ATTEMPTS

Most free throw attempts, career

1,663 - Angel McCoughtry

691 - Sancho Lyttle

682 - Tiffany Hayes

Most free throw attempts, season 287 - Angel McCoughtry, 2011

238 - Angel McCoughtry, 2010

Most free throw attempts, game

19 - Angel McCoughtry, at Dallas, May 27, 2016 Angel McCoughtry, at Tulsa, July 26, 2011

18 - Iziane Castro Margues, vs. Los Angeles, June 27, 2010

17 - Angel McCoughtry, vs. San Antonio, Aug. 20, 2009 Angel McCoughtry, at Indiana, July 16, 2010 Angel McCoughry, at Washington, July 20, 2011 Angel McCoughtry, vs. Chicago, June 2, 2012 (OT)

FREE THROW PERCENTAGE

Highest free-throw percentage, career (Minimum 150 free throws)

.795 - Angel McCoughtry (1322-1663)

.783 - Tiffany Hayes (534-682)

Highest free-throw percentage, season (qualifiers)

.855 - Betty Lennox, 2008 (118-138)

.839 - Chamigue Holdsclaw, 2009 (78-93)

.824 - Angel McCoughtry, 2013 (196-238)



.780 - Lindsey Harding (156-200)

FREE THROW PERCENTAGE (CONTINUED)

Most free throws made, none missed, game

17 - Angel McCoughtry, vs. Chicago, June 2, 2012 (OT)

- 11 Katie Feenstra, at Chicago, July 13, 2008 Angel McCoughtry, vs. Connecticut, Aug. 16, 2013
- 10 Chamique Holdsclaw, at New York, July 19, 2009 Ivory Latta, at Detroit, July 22, 2009 (OT) Sancho Lyttle, at Indiana, June 19, 2010 Angel McCoughtry, vs. Indiana, Aug. 1, 2010

Most free throw attempts, none made, game

4 - Shalee Lehning, vs. San Antonio, June 13, 2010 Sandora Irvin, at Tulsa, July 26, 2011 Armintie Price, vs. New York, Aug. 2, 2011 Armintie Herrington vs. Chicago, June 16, 2013

REBOUNDS

Most rebounds, career

2,173 - Sancho Lyttle

1,657 - Erika de Souza

1,269 - Angel McCoughtry

Most rebounds, season

337 - Erika de Souza, 2013

316 - Sancho Lyttle, 2010

309 - Erika de Souza, 2009

Most rebounds, game

21 - Sancho Lyttle, at Indiana, May 17, 2014

20 - Sancho Lyttle, at Indiana, June 19, 2010 Erika de Souza, at Minnesota, July 14, 2010

18 - Erika de Souza, vs. Detroit, May 23, 2008 Erika de Souza, at Los Angeles, July 17, 2013

Highest average, rebounds per game, career

(Minimum 75 games)

8.5 - Erika de Souza (1,657/194)

8.2 - Sancho Lyttle (1,323/162)

4.8 - Angel McCoughtry (902/189)

Highest average, rebounds per game, season (qualifiers)

9.91 - Erika de Souza, 2010 (337/34)

9.88 - Sancho Lyttle, 2010 (316/32)

9.1 - Erika de Souza, 2009 (309/34)

Most games, 10+ rebounds, career

74 - Erika de Souza

51 - Sancho Lyttle

11 - Angel McCoughtry

Most consecutive games, 10+ rebounds

6 - Erika de Souza, July 9-Aug. 3, 2013

4 - Erika de Souza, Aug. 8-20, 2009 Erika de Souza, Aug. 20-28, 2013

OFFENSIVE REBOUNDS

Most offensive rebounds, career

637 - Sancho Lyttle

572 - Erika de Souza

413 - Angel McCoughtry

Highest average, offensive rebounds per game, career

2.9 - Erika de Souza (572/194)

2.2 - Sancho Lyttle (360/162)

Most offensive rebounds, season

119 - Erika de Souza, 2009

102 - Sancho Lyttle, 2010

97 - Erika de Souza, 2014

(Minimum 75 games)

1.6 - Angel McCoughtry (413/256)

Most offensive rebounds, game

12 - Sancho Lyttle, vs. Seattle, Aug. 10, 2010

9 - Erika de Souza, vs. Detroit, May 23, 2008 Erika de Souza, at Los Angles, July 17, 2013

DEFENSIVE REBOUNDS

Most defensive rebounds, career

1,536 - Sancho Lyttle

1.085 - Erika de Souza

Highest average, defensive rebounds per game, career (Minimum 75 games)

5.9 - Sancho Lyttle (963/162)





856 - Angel McCoughtry

Most defensive rebounds, season

247 - Erika de Souza, 2013 221 - Sancho Lyttle, 2014

214 - Sancho Lyttle, 2010

5.6 - Erika de Souza (1.085/194) 3.6 - Alison Bales (303/85)

Most defensive rebounds, game

16 - Sancho Lyttle, at Indiana, June 19, 2010

14 - Sancho Lyttle, at Connecticut, June 14, 2009 Erika de Souza, at Minnesota, July 14, 2010 Erika de Souza, vs. Connecticut, Aug. 16, 2013

Sancho Lyttle, at Indiana, May 17, 2014

ASSISTS

Most assists, career

773 - Angel McCoughtry

481 - Sancho Lyttle

327 - Shalee Lehning

Most assists, season

162 - Lindsey Harding, 2011

159 - Shalee Lehning, 2010

153 - Lindsey Harding, 2012

Most assists, game

11 - Kristin Haynie, vs. Chicago, July 5, 2008 Nikki Teasley, vs. Detroit, June 26, 2009 Alex Bentley, vs. Los Angeles, Sept. 2, 2013 Shoni Schimmel, vs. San Antonio, May 16, 2014

10 - Ivory Latta, vs. Detroit, June 22, 2008 Ivory Latta, at Los Angeles, Sept. 11, 2008 Shalee Lehning, vs. Sacramento, Aug. 25, 2009 Angel McCoughtry, at Sacramento, Sept. 4, 2009 Shalee Lehning, at Phoenix, Sept. 5, 2009 Shalee Lehning, vs. Connecticut, May 21, 2010 Armintie Price, vs. Chicago, July 16, 2011 Lindsey Harding, vs. Tulsa, Sept. 4, 2011 Angel McCoughtry, vs. New York, June 7, 2013

Shoni Schimmel, at Indiana, May 17, 2014

Highest average, assists per game, career

(Minimum 75 games)

3.8 - Shalee Lehning (327/85)

3.0 - Angel McCoughtry (773/256)

2.19 - Armintie Price (247/113)

2.16 - Sancho Lyttle (350/162)

Highest average, assists per game, season (qualifiers)

4.82- Shalee Lehning, 2010 (159/33)

4.76- Lindsey Harding, 2011 (162/34) 4.5 - Lindsev Harding, 2012 (153/34)

Most games, 10+ assists, career

3 - Shalee Lehning

2 - Ivory Latta

Angel McCoughtry Shoni Schimmel

1 - By many

PERSONAL FOULS

Most personal fouls, career

757 - Sancho Lyttle

731 - Angel McCoughtry

596 - Erika de Souza

Most personal fouls, season

117 - Erika de Souza, 2009

109 - Erika de Souza, 2010

107 - Angel McCoughtry, 2010

DISQUALIFICATIONS

Most disqualifications, career

7 - Angel McCoughtry

Highest percentage, games disqualified, career (Minimum 75 games)



5 - Sancho Lyttle

4 - Erika de Souza

3.7 - Angel McCoughtry (7/189)

3.1 - Sancho Lyttle (5/162)

2.1 - Erika de Souza (4/194)

Lowest percentage, games disqualified, career

(Minimum 75 games)

0.0 - Aneika Henry (0/102) Coco Miller (0/92)

0.7 - Armintie Price (1/141)

Most consecutive games without disqualification, career

107 - Armintie Price, Aug. 15, 2009-Sept. 5, 2012

102 - Aneika Henry, May 19, 2012-Aug. 17, 2014 (current)

100 - Erika de Souza, June 12, 2009-Aug. 18, 2012

Most disqualifications, season

3 - Angel McCoughtry, 2014

2 - Erika de Souza, 2008

Stacey Lovelace, 2008 Tamera Young, 2008

Sancho Lyttle, 2009

Angel McCoughtry, 2009

Fewest minutes, disqualified, game

10 - Alison Bales, vs. Washington, June 9, 2011 (OT)

15 - Katie Feenstra, at Washington, June 20, 2008

16 - Sancho Lyttle, vs. Indiana, July 1, 2014

STEALS

Most steals, career

529 - Sancho Lyttle

559 - Angel McCoughtry

189 - Armintie Herrington

Highest average, steals per game, career

(Minimum 75 games)

2.2 - Angel McCoughtry (559/256)

2.1 - Sancho Lyttle (346/162)

1.3 - Armintie Price (189/141)

Most steals, season

89 - Angel McCoughtry, 2013

82 - Sancho Lyttle, 2012

75 - Sancho Lyttle, 2014

Highest average, steals per game, season (qualifiers)

2.70 - Angel McCoughtry, 2013 (89/33)

2.50 - Angel McCoughtry, 2012 (60/24)

2.41 - Sancho Lyttle, 2012 (82/34)

Most steals, game

8 - Sancho Lyttle vs. New York, June 22, 2016 (OT)

7 - Angel McCoughtry, vs. New York, Aug. 1, 2009 Angel McCoughtry, at New York, June 5, 2012 Angel McCoughtry, vs. Indiana, June 25, 2013

Sancho Lyttle, at Phoenix, Aug. 5, 2014

6 - 12 times (last by Sancho Lyttle, at Dallas, May 27, 2016)

BLOCKED SHOTS

Most blocked shots, career

281 - Erika de Souza

169 - Angel McCoughtry

121 - Alison Bales

Highest average, blocked shots per game, career

(Minimum: 75 games)

1.45 - Erika de Souza (281/194)

1.42 - Alison Bales (121/85)

0.686 - Aneika Henry (102/70)

0.677 - Angel McCoughtry (128/189)

Most blocked shots, season

79 - Elizabeth Williams, 2016

61 - Erika de Souza, 2013

53 - Alison Bales, 2011

49 - Erika de Souza, 2014

Highest average, blocked shots per game, season (qualifiers)

2.3 - Elizabeth Williams, 2016 (79/34)

1.79 - Erika de Souza, 2013 (61/34)

1.56 - Alison Bales, 2011 (53/34)

1.48 - Erika de Souza, 2014 (49/33)



Most blocked shots, game

- 8 Alison Bales, vs. Chicago, July 16, 2011
- 7 Elizabeth Williams vs. Seattle, July 5, 2016
- 6 Elizabeth Williams at Chicago, August 26, 2016 Elizabeth Williams vs. Dallas, July 8, 2016 Erika de Souza, at Seattle, Aug. 29, 2009 (2OT) Alison Bales, vs. Indiana, May 16, 2010
- 5 Nine times (last by Sancho Lyttle, vs. Chicago, June 19, 2015)

TURNOVERS

Most turnovers, career

- 832 Angel McCoughtry
- 470 Sancho Lyttle
- 353 Erika de Souza

Most turnovers, season

- 134 Angel McCoughtry, 2013
- 116 Angel McCoughtry, 2014
- 114 Betty Lennox, 2008

Most turnovers, game

- 11 Angel McCoughtry, at New York, June 22, 2014
- 8 Betty Lennox, at Houston, June 16, 2008 Erika de Souza, at Washington, Sept. 12, 2009 Angel McCoughtry, at Connecticut, June 10, 2012

DOUBLE-DOUBLES

Most double-doubles, career

- 67 Erika de Souza
- 47 Sancho Lyttle
- 16 Angel McCoughtry

Most double-doubles, season

- 18 Erika de Souza, 2013
- 15 Erika de Souza, 2010
- 13 Sancho Lyttle, 2010

Most consecutive games, double-double

5 - Erika de Souza (July 9-24, 2013)





Layshia Clarendon



WNBA FACT SHEET

League: Women's National Basketball Association **League Office:** 645 Fifth Ave; New York, NY 10022

WNBA TEAMS

EASTERN CONFERENCE

Atlanta Dream Chicago Sky Connecticut Sun Indiana Fever New York Liberty Washington Mystics

WESTERN CONFERENCE

Los Angeles Sparks Minnesota Lynx Phoenix Mercury San Antonio Silver Stars Seattle Storm Dallas Wings

HISTORY

On April 24, 1996, women's basketball announced "We Got Next" as the NBA Board of Governors approved the concept of a Women's National Basketball Association (WNBA) to begin play in June 1997.

Since that day in 1996, there have been many firsts for the WNBA: Val Ackerman -- the first president of the WNBA
Sheryl Swoopes -- the first player signed to the WNBA
Cynthia Cooper -- the league's first Most Valuable Player
Houston Comets -- the first WNBA champions
Lisa Leslie -- the first WNBA player to dunk (July 30 2002 vs. Miami)
Lauren Jackson -- the first international player to win MVP (2007)
Candace Parker -- the first rookie to earn the league's MVP honor (2008)
Sylvia Fowles -- the first goaltending call (June 3, 2008 vs. L.A.)

The inaugural WNBA season tipped off on June 21, 1997, with the New York Liberty taking on the Los Angeles Sparks at the Great Western Forum in Inglewood, Calif. A crowd of 14,284 watched as Sparks guard Penny Toler scored the first basket in WNBA history. The Liberty defeated the Sparks, 67-57.

Fifteen years later, in a rematch of those same two teams at Staples Center in Los Angeles, the increased skill, talent, and athleticism of WNBA players was evident as the Sparks, led by center/forward Candace Parker, defeated the Liberty 96-91. In 2011, the league also selected its "Top 15 Players of All Time." Voting was conducted among fans, media, and current players and coaches. Those named to the list were Sue Bird, Tamika Catchings, Cynthia Cooper, Yolanda Griffith, Becky Hammon, Lauren Jackson, Lisa Leslie, Ticha Penicheiro, Cappie Pondexter, Katie Smith, Dawn Staley, Sheryl Swoopes, Diana Taurasi, Tina Thompson, and Teresa Weatherspoon.

A GROWING GAME

The influence of the WNBA can be seen in the explosive growth of organized women's basketball over the past 14 seasons. An estimated 100 million women play basketball worldwide, and the league reflects this trend,



featuring 15 international players from six countries and territories at the start of the 2011 season. Female AAU youth basketball participation has increased 277 percent since 1991 (from 28,840 to 108,758 players). Female high school basketball participation has increased 17 percent since 1991 (from 387,802 to 456,967 players). And female NCAA basketball participation has increased 43 percent since 1991 (from 10.551 to 15,096 players).

KEY PERSONNEL

Lisa Borders – President Jay Parry – Chief Operating Officer Jamin Dershowitz – General Counsel Dee Kantner – Supervisor of Officials

KEY PLAYERS

Top veterans: Seimone Augustus (Lynx), Sue Bird (Storm), Rebekkah Brunson (Lynx), Tamika Catchings (Fever), Tina Charles (Liberty), Erika de Souza (Dream), Elena Delle Donne (Sky), Katie Douglas (Sun), Candice Dupree (Mercury), Sylvia Fowles (Sky), Brittney Griner (Mercury), Becky Hammon (Stars), Lindsey Harding (Sparks), Lauren Jackson (Storm), Asjha Jones (Sun), Crystal Langhorne (Storm), Sancho Lyttle (Dream), Angel McCoughtry (Dream), Maya Moore (Lynx), Candace Parker (Sparks), Cappie Pondexter (Liberty), Diana Taurasi (Mercury), Lindsay Whalen (Lynx), Sophia Young (Stars).

Rising young stars: Danielle Adams (Stars), Kelsey Bone (Sun), DeWanna Bonner (Mercury), Skylar Diggins (Shock), Tiffany Hayes (Dream), Glory Johnson (Shock), Renee Montgomery (Sun), Nneka Ogwumike (Sparks), Danielle Robinson (Stars), Courtney Vandersloot (Sky), Elizabeth Williams (Dream)

KEY STATS

Ball size: 28.5" (high school and NCAA women's)

3-point line: 20'6 1/4" (International) **Length of game:** Four 10-minute quarters

ALL-STAR GAME

The first WNBA All-Star Game was held in New York at Madison Square Garden in 1999. The Garden also hosted the event in 2003 and in 2006. Washington's Verizon Center (2002, 2007) and Connecticut's Mohegan Sun Arena (2009, 2013) are the other venues to host the game multiple times. Other All-Star Games were played in Phoenix (2000), Orlando (2001), and San Antonio (2013). Due to the Olympics, no All-Star Game was held in 2004, 2008 and 2012, although Radio City Music Hall in New York City was the site of an exhibition game on August 5, 2004, as the U.S. National Team, comprised mainly of WNBA greats, faced a squad of WNBA All-Stars in "WNBA vs. USA Basketball: The Game at Radio City." In 2010, the WNBA held a special event called "WNBA vs. USA Basketball: The Stars at the Sun" at Mohegan Sun Arena in order to accommodate the FIBA World Championship schedule.

INSPIRING WOMEN

The Inspiring Woman Award is an annual honor that celebrates an individual who, on a daily basis, demonstrates her ability to inspire others through her commitment, passion and dedication to work, family, and community. Past honorees include Emmy-award winning news anchor Katie Couric (2011), U.S. Ambassador to the United Nations Susan Rice (2010), Emmy-award winning journalist Cokie Roberts (2009), Good Morning America's Robin Roberts (2008), Secretary of State Condoleezza Rice (2007), and the WNBA All-Decade Team (2006).

DAWN STALEY AWARD

The Dawn Staley Community Leadership Award was announced in 2006 and is now presented annually to the player who best exemplifies the characteristics of a leader in the community and reflects Staley's contagious leadership, spirit, charitable efforts, and love for the game. Winners include Charde Houston (2010), Chamique







Holdsclaw (2009), Tamika Raymond (2008), and Tamika Catchings (2007). A member of the WNBA's All-Decade Team, Staley, who retired following the 2006 season, established herself as one of the greatest ambassadors in women's basketball history, while also demonstrating outstanding leadership qualities as a coach on the collegiate level and as a philanthropist and humanitarian.

MARKETING

The WNBA maintains marketing, promotional, and media partnerships with a variety of top companies, each with varying levels of activation and integration in league operations.

Marketing and Promotional Partners: adidas, American Express, Bacardi, BBVA, Boost Mobile, CieAura, Coca-Cola, Deuce Brand, EA Sports, Gatorade, General Mills/Wheaties, Growums, Hayworth, HP, InterContinental Hotels Group (IHG) Hotels, Jamba Juice, NewTek, Nike, Panasonic, Pepperidge Farm, Pirate's Booty, Russell Athletic, Sanofi Aventis, Sanofi Pasteur, Spalding

Media Partners: USA Today, Parenting Group, Essence, Heart & Soul

The WNBA's marketing partners utilize the league to support women's sports and reach its strong fan base of women, families, and young girls through advertising in WNBA nationally televised games, national promotions, player endorsements, and special events.

On Aug. 22, 2011 the WNBA and Boost Mobile, an industry leader in no-contract wireless service, announced a landmark multiyear marketing partnership that makes Boost Mobile the first leaguewide marquee partner of the WNBA. As the league's most prominent partner, Boost Mobile is tied closely to the WNBA brand on a national level. As part of this partnership, the Boost Mobile brand is prominently featured on the front of the game jerseys of 10 teams. Additionally, special programming highlighting the "WNBA's Top 15 Moments presented by Boost Mobile" is included as part of the league's 15th season celebration.

The WNBA has an extensive, highly integrated relationship with adidas. The sporting goods and apparel giant has served as the official outfitter of the WNBA, having unveiled new uniforms across the league in 2007 and again in 2011. In 2008, adidas became the first-ever presenting partner of the WNBA's entire postseason, including both the playoffs and Finals, and was the presenting partner for the 2011 WNBA All-Star Game.

Five WNBA teams have entered the league's Marquee Partnership program, which includes multiyear deals featuring branded sponsorship of game jerseys – the Phoenix Mercury partnering with LifeLock, the Los Angeles Sparks with Farmers Insurance Group, the Seattle Storm with Microsoft search engine Bing, the New York Liberty with Foxwoods Resort Casino, and the Washington Mystics with Inova Health System.

ATTENDANCE / TV RATINGS

In 2011, WNBA attendance increased for the fifth consecutive year and regular-season TV viewership on ESPN2 reached its highest level since 2005, as fans responded to one of the most compelling seasons in the league's 15-year history.

Viewership for the league's showcase events also increased. Viewership for the WNBA All-Star Game on ABC was up 46 percent vs. the last All-Star on ABC in 2009 (there was no All-Star Game in 2010). Viewership for the 2011 WNBA Finals was up four percent over the 2010 championship series. U.S. ratings for the first round of the 2011 WNBA Draft on ESPN increased 47 percent vs. the first round of 2010 Draft on ESPN2.

The WNBA's broadcast coverage in 2011 included more than two dozen high-definition regular-season playoffs and Finals games on ESPN2 and ABC, as well as 70 regular-season games and up to six playoff games on NBA TV. In addition, all WNBA games were available online via WNBA LiveAccess unless: (a) They were televised on ABC or ESPN2 – in which case they streamed live on ESPN3.com and were later archived to WNBA.com, or (b) Their game window fell within a national broadcast window on ABC or ESPN2.



In July 2007, the WNBA signed a new, eight-year TV deal with ESPN that tipped off in 2009 and runs through 2016, the WNBA's 20th season. The agreement, which calls for ABC, ESPN, and ESPN2 to telecast WNBA games, includes rights fees, a first for any women's professional team sports league in the U.S.

DIGITAL/SOCIAL MEDIA

WNBA Digital assets continued to increase in popularity as WNBA.com saw continued growth during the 2011 season, with daily unique visits up 13 percent and overall visits up 11 percent. WNBA games streamed online at WNBA.com via LiveAccess saw a 55 percent increase in unique users. In terms of social media, the WNBA YouTube channel experienced a 35 percent increase in video views this season. The WNBA Facebook page (www.Facebook.com/wnba) saw an 11 percent increase in fans.

GLOBAL REACH

The WNBA has a wide impact on overseas markets. In 2011, WNBA games and programming reached a record 203 countries in 25 languages. In addition, for the sixth consecutive year, fans around the globe are able to view WNBA action via live Webcasts on WNBA.com.

End-of-season 2011 WNBA rosters featured 15 international players from seven countries and territories. Among the league's international contingent are the three-time MVP, Seattle Storm forward/center Lauren Jackson (Australia), the Indiana Fever's Tammy Sutton-Brown (Canada), the San Antonio Silver Stars' Sophia Young (St. Vincent), the Los Angeles Sparks' Ticha Penicheiro (Portugal), and Tulsa's Liz Cambage (Australia), whom the Shock selected with the No. 2 overall pick in the 2011 Draft.

WNBA DRAFT

The 2012 WNBA Draft presented by Boost Mobile took place on April 16 at ESPN headquarters in Bristol, Conn. It was the second straight year in which the league's draft was held on the ESPN campus. The Los Angeles Sparks selected Stanford University forward Nnemkadi Ogwumike as the No. 1 overall pick. The Seattle Storm selected Shekinna Stricklen second, the Minnesota Lynx tabbed Devereaux Peters third, the Tulsa Shock chose Glory Johnson fourth, and the San Antonio Silver Stars took Jantel Lavender fifth to round out the first five selections. In 2011, Maya Moore, selected No. 1 overall by the Lynx, went on to become the fifth top pick in the past six seasons to win Rookie of the Year honors.

OWNERSHIP

Six WNBA teams now fall under the independent ownership model: the Atlanta Dream, Chicago Sky, Connecticut Sun, Los Angeles Sparks, Seattle Storm, and Tulsa Shock.

The Tulsa Shock (formerly Detroit), which began play in Tulsa in 2010, is owned by Tulsa Pro Hoops L.L.C. The Connecticut Sun, which began operation in 2003 after relocating from Orlando, is owned by the Mohegan Tribe. The Chicago Sky is owned by Michael Alter.

Entering the 2012 season, 10 women also serve as majority or minority owners of WNBA teams: Dr. Sheila Johnson (Washington Mystics); Paula Madison, Kathy Goodman and Carla Christofferson (Los Angeles Sparks); Mary Brock and Kelly Loeffler (Atlanta); and Dawn Trudeau, Ginny Gilder, and Lisa Brummel of Force 10 Hoops L.L.C. (Seattle Storm). A 10th, musical artist Michelle Williams, formerly of "Destiny's Child," is a minority owner of the Chicago Sky.

KEY HIGHLIGHTS

On, Aug. 26, 2011, retired three-time league MVP Lisa Leslie became the first former WNBA player to become part owner of a team when she joined the existing ownership group of the Los Angeles Sparks led by Paula Madison and investors Kathy Goodman and Carla Christofferson.







In 2010, Tina Thompson of the Los Angeles Sparks became the all-time scoring leader with 6,413 points, surpassing her former teammate. Lisa Leslie (6,263) who retired following the 2009 season.

Tina Charles won the 2010 WNBA Rookie of the Year award after averaging 15.5 ppg, 11.7 rpg, and 1.7 bpg, while also setting league records for most rebounds (398) and doubles-doubles (22) in a season.

Lauren Jackson won the 2010 WNBA MVP presented by Kia Motors award and also took home 2010 WNBA Finals MVP honors

Jackson also became the third player to earn WNBA MVP honors three times (2003, 2007, 2010), joining the Sparks' Lisa Leslie (2001, 2004, 2006) and the Houston Comets' Sheryl Swoopes (2000, 2002, 2005). Houston's Cynthia Cooper earned the award twice (1997, 1998). The others to capture MVP honors are the Sacramento Monarchs' Yolanda Griffith (1999), the Sparks' Candace Parker (2008, when she became the first rookie in league history to earn the award), and the Phoenix Mercury's Diana Taurasi (2009).

Lisa Leslie of the Los Angeles Sparks became the first – and only – WNBA player to capture the regularseason, All-Star, and Finals MVP awards in the same season (2001).

Candace Parker became the first WNBA player to win Rookie of the Year and Most Valuable Player in the same season (2008). The first selection in the 2008 WNBA Draft, she earned both honors after leading the league in double-doubles and rebounds per game, while also ranking second in blocks per game and fourth in points per game.

Lauren Jackson became the WNBA's youngest (26 years, 77 days) and fastest (209 games) to score her 4,000th career point on July 27, 2007. Diana Taurasi subsequently surpassed Jackson as the fastest to 4,000 points in terms of fewest games played when she reached the milestone on July 27, 2009 in just 197 games.

Taurasi rewrote the WNBA scoring records in 2006 when she led the league with 25.3 points per contest, became the first WNBA player to top 800 points in a single season (860), and the single-season mark for three-point field-goals (121), and the single-game mark for points (47, a number later equaled by the Storm's Lauren Jackson in 2007).

Sheryl Swoopes, who earned MVP and Defensive Player of the Year honors in 2000 and 2002, recorded the league's first triple-double (14 points, 15 rebounds, 10 assists) vs. the Detroit Shock on July 27, 1999.

Lisa Leslie became the first player to dunk in a WNBA game when she did so on July 30, 2002 versus the Miami Sol. Candace Parker, also of the Sparks, was the second, dunking versus the Indiana Fever on June 22, 2008

WNBA CARES

Through the WNBA Cares initiative, the league is deeply committed to creating programs that improve the quality of life for all people, with a special emphasis on promoting health and wellness, youth and family development, and education. WNBA teams and players donate countless dollars and hours each year through league programs including WNBA FIT, Breast Health Awareness, and WNBA Green.



WNBA | WNBA CARES



Through WNBA Cares, the WNBA is deeply committed to creating programs that improve the quality of life for all people with a special emphasis on programs that promote a healthy lifestyle and positive body image, increase breast and women's health awareness, support youth and family development, and focus on education.

- PHILANTHROPHY: Donated more than \$11.5 million to charity, with more than \$3.5 million raised in the fight against breast cancer
- SERVICE: More than 565,000 hours of hands-on service
- LEGACY: More than 45 places where kids and families can live, learn or play
- INSPIRATION: 27 current and former WNBA coaches and players have traveled to 27 countries
 across five continents as sport ambassadors inspiring youth and promoting health and wellness
 through basketball.

WNBA FIT

The WNBA FIT platform is the league's comprehensive health and wellness program that encourages physical activity and healthy living for children and families through grassroots programs and events, and products related to health, fitness, nutrition and self-esteem. In cooperation with well-established health and wellness organizations, WNBA FIT informs, educates and engages children and families in healthy living practices.

WNBA GREEN

The WNBA is committed to a long-term environmental plan through the implementation of sustainable business practices and procedures that decrease the league's carbon footprint and contribute to a clean, healthy environment. The WNBA Greening Initiative is an innovative program designed to reduce the environmental impact of the league's operations and events.

BREAST HEALTH AWARENESS

The WNBA Breast Health Awareness program focuses on generating awareness and educating women about breast cancer in addition to raising funds for the initiative. This season WNBA Breast Health Awareness Week will take place from July 28 – August 3.

WNBA INSPIRING WOMEN

The Inspiring Woman platform celebrates women who demonstrate their ability to inspire others through their commitment, passion and dedication to work, family and community.

WNBA CARES COMMUNITY ASSIST AWARD

The WNBA Cares Community Assist Award presented by State Farm recognizes a WNBA player for their outstanding efforts in the community and for ongoing philanthropic work during each month of the 2014 WNBA season.







WNBA TIMELINE

April 24, 1996 - Women's basketball announces —We Got Next as the NBA Board of Governors approves the concept of a WNBA.

August 7, 1996 - Val Ackerman is named first president of the WNBA.

October 23, 1996 - Houston Comets forward Sheryl Swoopes becomes the first player signed by the WNBA.

October 30, 1996 - WNBA announces eight teams to compete in the inaugural season – Charlotte, Cleveland, Houston, Los Angeles, New York, Phoenix, Sacramento and Utah.

January 22, 1997 - The league's first 16 players are allocated to teams, an elite group comprised of Olympians and collegiate stars.

April 19, 1997 - WNBA and Spalding introduce the league's official orange-and-oatmeal game ball during WNBA Pre-Draft Camp at Disney's Wide World of Sports complex in Orlando.

April 28, 1997 - Tina Thompson is the first No. 1 draft pick, selected by the Houston Comets in the inaugural WNBA Draft.

June 21, 1997 - The New York Liberty and the Los Angeles Sparks tip-off the first WNBA game at the Great Western Forum in Los Angeles. Sparks guard Penny Toler scores the league's first basket at 19:01. New York wins 67-57.

June 23, 1997 - Utah Starzz becomes first team to pass the 100-point mark in a 102-89 victory over the Los Angeles Sparks.

July 2, 1997 - New York Liberty center Rebecca Lobo wins her 100th consecutive personal victory when the Liberty defeat the Houston Comets 70-67. Winning streak comprises Lobo's 35-0 senior season at the University of Connecticut, 60-0 as member of U.S. Olympic Team and 5-0 as a member of the Liberty. The streak ends at 102.

August 30, 1997 - The Houston Comets become the first WNBA Champions, employing the unstoppable Cynthia Cooper and a suffocating defense for a 65-51 victory over the New York Liberty at The Summit.

October 1, 1997 - The WNBA announces that franchises in Detroit and Washington will join the fold as expansion teams for the 1998 season.

April 22, 1998 - The league announces the addition of expansion teams in Orlando and Minnesota for the 1999 season, bringing the total number of teams to 12.

June 19, 1998 - Los Angeles Sparks center Lisa Leslie sets a WNBA record by pulling down 21 rebounds in the Sparks' victory over the New York Liberty.

June 21, 1998 - Lisa Leslie notches her seventh-straight double-double, setting a WNBA record.

July 18, 1998 - Houston's Cynthia Cooper becomes the first player to reach 1,000 points during Comets' 75-44 rout of the Sacramento Monarchs.

July 29, 1998 - Sacramento Monarchs guard Ticha Penicheiro dishes out 16 assists in a 75-67 loss vs. the Cleveland Rockers to set a WNBA record.



August 29, 1998 - In Game 2 of the WNBA Finals, the Houston Comets, trailing the Phoenix Mercury 1-0 in the best-of-three series, erases a 12-point deficit in the final 7:24 to force overtime. Houston wins the series and claims its second of four titles.

April 29, 1999 - The WNBA and WNBPA reaches final accord as the league's first Collective Bargaining Agreement is signed.

June 7, 1999 - WNBA announces the addition of four expansion teams for the 2000 season – Indiana, Miami, Portland and Seattle. The WNBA family now includes 16 teams.

June 29, 1999 - The Sacramento Monarchs and the Minnesota Lynx combine for a WNBA-record 21 three-pointers (10 by Sacramento, 11 by Minnesota) in the Monarchs' 86-72 victory over the Lynx.

July 14, 1999 - Whitney Houston sings the National Anthem in front of an electrified crowd on hand at Madison Square Garden to witness the Inaugural WNBA All-Star Game. The West defeats the East 79-61 and Lisa Leslie is named MVP.

July 27, 1999 - Sheryl Swoopes records the WNBA's first triple-double with 15 points, 14 rebounds and 10 assists in an 85-46 win over Detroit at the Compaq Center.

September 4, 1999 - New York Liberty guard Teresa Weatherspoon nails a shot from beyond the midcourt line with 2.4 seconds remaining to give the Liberty a 68-67 victory over the Houston Comets in Game 2 of the WNBA Finals. The shot sends the series to a decisive Game 3. which the Comets win to claim their third straight WNBA title.

June 7, 2000 - Cleveland Rockers forward Eva Nemcova ends her record-streak of 66 consecutive free throws with a miss against Orlando. Nemcova did not miss from the foul line from June 14, 1999 to June 5, 2000.

July 17, 2000 - The West defeats the East 73-61 at the 2000 WNBA All-Star Game, hosted by the Phoenix Mercury at America West Arena. Houston's Tina Thompson captures MVP honors.

August 25, 2000 - Cleveland Rockers guard Suzie McConnell Serio is named the recipient of the first Kim Perrot Sportsmanship Award presented by American General, named in honor of Houston's Kim Perrot, who died of cancer in 1999.

August 26, 2000 - Cynthia Cooper turns in a clutch performance to earn her fourth WNBA Finals MVP as the Houston Comets claim fourth straight title by defeating the New York Liberty. In Game 1 at Madison Square Garden, Cooper converts a crucial three-point play with 25.4 seconds remaining to push the Comets' lead to five. In Game 2, she scores six of her 25 points in overtime and nine of Houston's final 18 points. It marks Cooper's last appearance in the WNBA Finals. She retires as the WNBA's all-time scoring leader.

June 2, 2001 - Houston's Van Chancellor becomes first WNBA coach to record 100 victories as the Comets defeat the Detroit Shock 74-73.

June 7, 2001 - Utah Starzz center Margo Dydek records the WNBA's second triple-double, setting a league record for blocked shots in the process as her 12 points, 11 rebounds and 10 blocks leads Utah to an 82-79 win over Orlando.

July 3, 2001 - Washington and Seattle battle through quadruple overtime – the longest game in WNBA history – before the Mystics edge the Storm 72-69.

July 7, 2001 - Minnesota Lynx guard Katie Smith sets the WNBA single-game scoring record with a 46-point performance, including six three-pointers, in a 100-95 overtime loss to Los Angeles.



July 14, 2001 - The West wins the 2001 WNBA All-Star Game in Orlando, defeating the East 80-72. Lisa Leslie earns her second All-Star MVP award.

July 30, 2001 - Lisa Leslie scores her 2,538th point to become the WNBA's career scoring leader, surpassing Cynthia Cooper.

August 10, 2001 - Katie Smith scores 22 points in Minnesota's 65-51 win over Seattle to break the WNBA single-season scoring record of 686 points set by Cynthia Cooper in 1999.

August 11, 2001 - Los Angeles becomes the first team to go undefeated at home for an entire season, finishing 16-0 at the STAPLES Center.

August 27, 2001 - The Charlotte Sting, after dropping the opener of the Eastern Conference Finals at home, go into Madison Square Garden and take both games against the Liberty to derail New York's hopes of making a third consecutive trip to the WNBA Finals. Charlotte advances to the Finals after a 1-10 season start.

September 1, 2001 - The Los Angeles Sparks claim their first WNBA Championship to give the city of Los Angeles a sweep of professional basketball titles in 2001. Lisa Leslie becomes the first WNBA player to capture all three MVP awards in the same season, joining NBA greats Shaquille O'Neal, Michael Jordan and Willis Reed as the only pro hoopsters to accomplish this feat.

Sparks coach Michael Cooper becomes the first person to claim NBA and WNBA titles, having won five championships as a player with the Lakers.

September 1, 2001 - The WNBA welcomes its 10 millionth fan prior to Game 2 of the WNBA Finals at the STAPLES Center.

November 13, 2001 - The Seattle Storm win the first pick in the 2002 WNBA Draft in the inaugural WNBA Draft Lottery.

June 4, 2002 - Katie Smith becomes the WNBA's all-time career leader for three-pointers (233), surpassing Cynthia Cooper (232).

June 5, 2002 - Teresa Weatherspoon becomes the first WNBA player to record 1,000 assists during the Liberty's 60-59 victory over the Detroit Shock at Madison Square Garden.

June 8, 2002 - The Orlando Miracle and the Cleveland Rockers square off for the longest game in WNBA history. The Miracle claims a 103-99 victory in the 2:57 contest that spans three overtime periods.

June 22, 2002 - Utah Starzz forward Natalie Williams records the first 20/20 performance in WNBA history when she scores 22 points and grabs 20 rebounds in Utah's 77-61 win over the Sacramento Monarchs at ARCO Arena.

July 15, 2002 - The West earns its fourth straight victory in the 2002 WNBA All-Star Game in Washington, D.C., edging the East 81-76. Lisa Leslie takes All-Star MVP honors for the second straight year and third time in her career.

July 22, 2002 - Lisa Leslie becomes the first WNBA player to record 3,000 points during the Sparks' 92-84 victory over Orlando at the STAPLES Center. Leslie records 24 points and 21 rebounds (tying the league record she set on 6/19/98) in the victory.

July 30, 2002 - Lisa Leslie becomes the first WNBA player to dunk in a game when she throws down a one-handed breakaway layup with 4:44 remaining in the first half in Los Angeles' 82-73 loss to Miami at the STAPLES Center.



August 9, 2002 - Margo Dydek becomes the first WNBA player to record 500 career blocks.

August 15, 2002 - Washington Mystics forward Chamique Holdsclaw becomes the first player to lead the league in both scoring (19.9 ppg) and rebounding (11.6 rpg) in a single season.

August 29, 2002 - Los Angeles Sparks rookie guard Nikki Teasley nails the game-winning shot in the waning seconds of Game 2 of the WNBA Finals to give the Sparks their second consecutive WNBA Championship, defeating the New York Liberty.

Lisa Leslie earns WNBA Finals MVP honors for the second straight year.

October 8, 2002 - The NBA Board of Governors votes to restructure the WNBA to allow individual team ownership, to allow teams to be owned by non-NBA owners and to be located in non-NBA markets.

October 21, 2002 - The WNBA announces that the Miracle will be relocated from Orlando to a city to be designated by the WNBA.

November 27, 2002 - The Miami Heat organization elects not to assume ownership of the Sol.

December 5, 2002 - The WNBA announces that the Utah Starzz will relocate to San Antonio for the 2003 season.

December 30, 2002 - The Portland Trailblazers organization elects not to assume ownership of the Fire.

January 10, 2003 - San Antonio announces "Silver Stars" as its official team name.

January 28, 2003 - The Connecticut Sun join the WNBA for 2003, as the Mohegan Tribe of Indians become the first non-NBA owner in league history. The Orlando Miracle become the Connecticut Sun.

April 24, 2003 - The WNBA holds the second annual Draft Lottery and a Dispersal Draft to disseminate players from the Miami Sol and Portland Fire. The Cleveland Rockers win the lottery, while the Detroit Shock make Ruth Riley, formerly of the Sol, the first selection in the Dispersal Draft.

April 25, 2003 - At 3 a.m., the WNBA and the WNBAPA sign the league's second Collective Bargaining Agreement. The agreement is for four years, with a league option for a fifth, and gives WNBA players the first free agency rights in the history of women's professional team sports.

April 25, 2003 - The league holds the 2003 WNBA Draft, and Cleveland takes Mississippi State's LaToya Thomas as the first overall pick.

May 23, 2003 - Chamique Holdsclaw breaks the WNBA record for rebounds in a game grabbing 24 in the Washington Mystics season-opening win over the Charlotte Sting. She also added 22 points and become the first WNBA player to record two 20-point, 20-rebound performances in a career.

June 7, 2003 - Seattle Storm center Lauren Jackson becomes the youngest player in WNBA history to reach the 1,000 point milestone at age 22.

June 10, 2003 - Minnesota's Katie Smith becomes the first WNBA player to record 300 three-point field goals in her career.

July 12, 2003 - The West captures its fifth straight WNBA All-Star victory at New York's Madison Square Garden by defeating the East All-Stars 84-75, while Los Angeles's Nikki Teasley earns MVP honors.



August 25, 2003 - Nikki Teasley finishes the year averaging 11.5 points, 6.3 assists, and 5.1 rebounds becoming the first player in WNBA history to average more than ten points, five assists, and five rebounds in a season.

September 14, 2003 - Seattle's Lauren Jackson becomes the first international player to win the WNBA's Most Valuable Player award.

September 16, 2003 - The Detroit Shock win their first WNBA title against the Los Angeles Sparks in front of a sell-out crowd and record attendance of 22,076. Detroit's Ruth Riley records a career high 27 points in Game Three and earns the series MVP.

September 23, 2003 - Rebecca Lobo, one of three original WNBA players, (together with Sheryl Swoopes and Lisa Leslie) signed by the league, retires after a seven-year career.

December 3, 2003 - The Phoenix Mercury win the first pick in the WNBA Draft in the 2004 WNBA Draft Lottery.

December 17, 2003 - The Board of Governors announces three rules changes. The three-point line moves from 19' 9" to 20' 6¼", and the lane is widened from 12' to the NBA width of 16'. The 30-second shot clock resets to 20 seconds (as opposed to 30 seconds under the previous rule) when a defensive foul or other defensive violation occurs with less than 20 seconds remaining on the shot clock.

January 6, 2004 - The WNBA holds a Dispersal Draft to disseminate the players from the Cleveland Rockers. The Phoenix Mercury select forward Penny Taylor with the first overall selection.

April 17, 2004 - The league holds the 2004 WNBA Draft, and Phoenix takes the University of Connecticut's Diana Taurasi as the #1 overall pick.

June 17, 2004 - Ticha Penicheiro passes Teresa Weatherspoon to take over the number one spot in career assists.

July 29, 2004 - Lisa Leslie scores her 4,000th career point and becomes the first WNBA player to reach the milestone.

August 2-31, 2004 - The WNBA stops play to give players the opportunity to compete in the 2004 Olympic Games in Athens, Greece.

August 5, 2004 - USA Basketball defeats the WNBA All-Stars 74-58 as the two teams face-off in the historic game at Radio City Music Hall in New York City. The game was a send off for the US Women's National Team as they prepared to compete in the 2004 Olympic Games in Athens.

September 10, 2004 - Lisa Leslie records the WNBA's third triple-double, tying Margo Dydek's record for blocked shots in the process as her 29 points, 15 rebounds and 10 blocked shots leads Los Angeles to an 81-63 victory over the Detroit Shock

October 12, 2004 - The Seattle Storm win their first WNBA title against the Connecticut Sun before a sell-out crowd of 17,072. For the first time in WNBA history, all three games of the WNBA Finals were sell-outs. Seattle guard Betty Lennox averaged 22.3 points for the three games on her way to earning the series MVP.

December 1, 2004 - The Charlotte Sting beat the odds to win the first pick in the 2005 WNBA Draft in the fourth annual WNBA Draft Lottery. Charlotte had only a 9.7 percent chance of capturing the first pick.

February 8, 2005 - NBA Commissioner David Stern announces that the WNBA will be expanding to Chicago for the 2006 season. The Chicago Sky becomes the second WNBA team to be owned and run by an entity outside of the NBA. In 2003, the Connecticut Sun became the first independently owned and operated WNBA team.



February 15, 2005 - Donna Orender is appointed by David Stern as the second president of the WNBA.

April 16, 2005 - The league holds the 2005 WNBA Draft, and Charlotte takes the University of Minnesota center Janel McCarville as the #1 overall pick.

May 24, 2005 - Sheila Johnson, co-founder of Black Entertainment Television, becomes the WNBA's first African-American female owner when she joined Ted Leonsis' Lincoln Holdings LLC, which in turn purchased the Washington Mystics from Washington Wizards' owner Abe Pollin.

July 13, 2005 - Katie Smith becomes the first woman in U.S. basketball history to score 5,000 points in her professional career (WNBA and ABL).

August 18, 2005 - Anne Donovan becomes the first female WNBA coach – and fourth overall in the league – to win 100 games.

September 18, 2005 - Sheryl Swoopes becomes the first three-time WNBA Most Valuable Player in league history.

September 20, 2005 - The Sacramento Monarchs clinch the 2005 WNBA Championship, bringing the city of Sacramento their first basketball title

October 24, 2005 - The Minnesota Lynx beat the odds to win the first pick in the 2006 WNBA Draft in the fifth annual WNBA Draft Lottery. Minnesota had only a 16.7 percent chance of capturing the first pick.

February 1, 2006 - The WNBA announces the 2006 WNBA Draft and Pre-Draft Camp will be held in Boston, site of the NCAA Women's Final Four. The WNBA events will conclude a week-long celebration of women's basketball emanating from Boston.

April 5, 2006 - The league holds the 2006 WNBA Draft, and Minnesota takes the Louisiana State University's Seimone Augustus as the #1 overall pick.

June 13, 2006 - The WNBA All-Decade Team is selected by fans, a panel of national and WNBA-market media and the league's current players and coaches. The team is comprised of the 10 best and most influential players from its first 10 years of play. Players named are: Sue Bird, Tamika Catchings, Cynthia Cooper, Yolanda Griffith, Lauren Jackson, Lisa Leslie, Katie Smith, Dawn Staley, Sheryl Swoopes and Tina Thompson. Van Chancellor, who led the Houston Comets to consecutive WNBA championships in the league's first four seasons, was named the WNBA's Coach of Decade.

July 12, 2006 - The 2006 WNBA All-Star Game takes place at New York City's Madison Square Garden. Four rookies – Seimone Augustus, Cappie Pondexter, Sophia Young and Candice Dupree – are named All-Stars. The East squad, led by All-Star MVP Katie Douglas of the Connecticut Sun, earns its first—ever victory with a 98-82 decision. Off the court, the inaugural All-Star Salute: Celebrating Inspiration Luncheon is a key highlight of the festivities as former Secretary of State Madeleine Albright is the keynote speaker.

June 23, 2006 - In a game against the San Antonio, Los Angeles Sparks center Lisa Leslie scores the 5,000th point in her WNBA career and becomes the first player in WNBA history to reach that milestone.

August 10, 2006 - Diana Taurasi scores a WNBA single-game record 47 points in a triple-overtime game against Houston. Taurasi would also finish the 2006 season with new WNBA records for most points in a single-season (860) and highest scoring average in a single season (25.3).



August 30, 2006 - As part of the League's 10th Anniversary season, the WNBA Greatest Moment presented by AOL.com is unveiled during Game 1 of the 2006 WNBA Finals. Fans, who were able to log on to www.aol.com/wnba, voted Teresa Weatherspoon's half-court, buzzer-beater – a shot that propelled the New York Liberty to victory in Game 2 of the 1999 WNBA Finals and on to a deciding Game 3 against the Houston Comets – as their favorite moment in the WNBA's 10-year history.

September 3, 2006 - Lisa Leslie of the Los Angeles Sparks is named MVP for the third time in her career after having also earned the honor in 2001 and 2004. Leslie joined the Houston Comets' Sheryl Swoopes as the only players in WNBA history to capture MVP honors three times.

September 9, 2006 - The 2006 WNBA Finals see the Detroit Shock earn their second league championship when they topped the Sacramento Monarchs in the first WNBA Finals match up ever to reach a fifth and deciding game. The historic game featured a sellout crowd of 19,671 at Joe Louis Arena in Detroit, the second highest Finals crowd in WNBA history. Detroit's Deanna Nolan is named Finals MVP.

October 26, 2006 - The Phoenix Mercury wins the sixth annual Draft Lottery and earns the top pick in the 2007 WNBA Draft. It marks the first time that the team whose odds of winning the top pick were mathematically the smallest actually came away with the #1 pick.

November 7, 2006 - The WNBA announces the creation of the Dawn Staley Community Leadership Award. The award will be presented to the player who best exemplifies the characteristics of a leader in the community and will reflect Staley's contagious leadership, spirit, charitable efforts and love for the game.

December 7, 2006 - The WNBA Board of Governors approves the sale of the Los Angeles Sparks to an investment group led by Katherine E. Goodman and Carla J. Christofferson.

December 13, 2006 - The Charlotte Bobcats Organization announces that it will no longer operate the Charlotte Sting.

January 8, 2007 - The WNBA holds a Dispersal Draft to disseminate the players from the Charlotte Sting. The Chicago Sky select guard Monique Currie with the first overall selection.

January 30, 2007 - Rule changes are announced for the 2007 season and include the following: the backcourt rule requires offensive teams to bring the ball across the mid-court line within eight seconds rather than 10 seconds; the timeout rule requires that officials grant requests for a timeout (full or 20-second) by a player in the game or the head coach; and the teams will now be able to designate 11 active players and up to two inactive players on playoff rosters, with the ability to activate any inactive players on a game-by-game basis.

January 31, 2007 - The WNBA Board of Governors approves the sale of the Houston Comets to Hilton Koch/ Hilton Acquisitions, LLC.

February 16, 2007 - Electronic Arts announces that six WNBA players are featured in a new videogame NBA STREET Homecourt. Sue Bird, Tamika Catchings, Lauren Jackson, Lisa Leslie, Sheryl Swoopes and Diana Taurasi are the first female professional athletes to ever be featured and go head-to-head with their male counterparts in a videogame.

March 31, 2007 - Former University of Texas Head Coach Jody Conradt becomes the inaugural recipient of the WNBA Inspiring Coach Award.

April 4, 2007 - The 2007 WNBA Draft presented by adidas takes place in Cleveland, marking the second straight year that the draft was held immediately following the NCAA Women's Division I Championship Game and conducted in the same city as the Final Four. The Phoenix Mercury make Lindsey Harding the top overall pick



before trading her to the Minnesota Lynx in exchange for Tangela Smith. The fast-paced draft earned a place in league history when Jessica Davenport, the second overall pick, was subsequently traded from San Antonio to New York in exchange for all-star guard Becky Hammon and a future selection. It marked the first time in WNBA history that the top two picks were traded on Draft Day.

July 15, 2007 - The 2007 WNBA All-Star Game, the league's eighth such contest, is played in front of a sellout audience on July 15 at the Verizon Center in Washington, D.C. A crowd of 19,487 fans witnessed the East defeat the West, 103-99, as Cheryl Ford of the Detroit Shock clinched the MVP honors. A key highlight of the All-Star festivities in 2007 was the second annual All-Star Salute: Inspiring Women Luncheon, featuring keynote speaker and Secretary of State Dr. Condoleezza Rice.

July 15, 2007 - Signaling a major milestone in its second decade, the WNBA reaches an eight-year agreement with ESPN to have ABC, ESPN and ESPN2 televise games through the 2016 season. The agreement was announced in conjunction with the 2007 WNBA All-Star Game by Donna Orender, WNBA President, and John Skipper, ESPN Executive Vice President, Content. The agreement extends the WNBA's relationship with ESPN, which began with the league's inaugural season in 1997, to 20 seasons.

July 24, 2007 - Seattle's Lauren Jackson scores 47 points in a 97-96 overtime loss to the Washington Mystics, tying Diana Taurasi for the WNBA record for most points in a single game.

July 27, 2007 - Lauren Jackson scores her 4,000th career point during a 89-75 win over the Indiana Fever, becoming the youngest and fastest player in league history to reach the milestone. Jackson reaches the milestone in 209 games.

September 5, 2007 - Lauren Jackson is named MVP of the league for the second time in her career after having also earned the honor in 2003. Jackson led the WNBA in scoring, rebounding and double-doubles and was also named the WNBA's Player of the Week on five occasions. Jackson joined Lisa Leslie, Sheryl Swoopes and Cynthia Cooper as the only players in WNBA history to capture multiple MVP honors.

September 16, 2007 - The 2007 WNBA Finals see the Phoenix Mercury win their first-ever championship behind the play of Diana Taurasi, Penny Taylor and Cappie Pondexter, who was named Finals MVP. The Mercury capped the most exciting WNBA season ever by defeating the defending champion Detroit Shock in five games. It marked the first time that a the WNBA Championship has been won on the road, and Mercury head coach Paul Westhead became the first head coach to win both a WNBA title and an NBA title (1980, Los Angeles Lakers). Total attendance for the 2007 WNBA Finals between the Phoenix Mercury and the Detroit Shock was 74,178, establishing a new all-time WNBA Finals record. In addition, Game 5's crowd of 22,076 at The Palace of Auburn Hills tied the all-time, single-game attendance record for the WNBA Finals (also set on Sept. 16 2003 of the 2003 WNBA Finals. Los Angeles at Detroit).

October 17, 2007 - WNBA President Donna Orender announces that the City of Atlanta was awarded a WNBA expansion team for the 2008 season. The new team will be owned and operated by Atlanta businessman J. Ronald Terwilliger.

October 23, 2007 - The Los Angeles Sparks win the seventh annual Draft Lottery and earned the top pick in the 2008 WNBA Draft. The Sparks won the lottery for the first time in franchise history, after tying the Minnesota Lynx for fewest wins in 2007.

January 23, 2008 - The Atlanta expansion franchise unveils their team name, logo and colors. The Atlanta Dream's color scheme will consist of sky blue and red.

January 28, 2008 - The WNBA and the WNBAPA sign the league's third collective bargaining agreement covering six seasons, commencing with the 2008 season and continuing through 2013.



January 29, 2008 - Rule changes are announced for the 2008 season and include the following: the inbounding rule will permit a player to pass the ball anywhere (frontcourt or backcourt) on the court during the final minute of the fourth period and the final minute of any overtime period; players not occupying lane spaces shall now remain behind the three-point line (above the free-throw line extended) during free-throws; and instant-replay rules will now require automatic video reviews by the officiating crew in the case of flagrant fouls that result in ejections and other player altercations.

February 6, 2008 - The WNBA holds an Expansion Draft to build the inaugural roster of the Atlanta Dream. The Dream selected one player from each team, including Betty Lennox, Katie Feenstra, Erika de Souza and Kristin Haynie. The Dream also orchestrated trades for Iziane Castro Marques and Ivory Latta.

February 28, 2008 - Force 10 Hoops, L.L.C., the entity owned by Seattle businesswomen and civic leaders Anne Levinson, Ginny Gilder, Lisa Brummel and Dawn Trudeau, purchases the Seattle Storm. Seven WNBA teams now fall under the independent ownership model: the Atlanta Dream, Chicago Sky, Connecticut Sun, Houston Comets, Los Angeles Sparks, Seattle Storm and Washington Mystics.

April 4, 2008 - North Carolina State Head Coach Kay Yow is honored with the WNBA's Inspiring Coach Award during the Women's Final Four activities in Tampa, Florida.

April 9, 2008 - The 2008 WNBA Draft presented by adidas takes place in Tampa, marking the third year that the draft was held immediately following the NCAA Women's Division I Championship Game and conducted in the same city as the Final Four. Candace Parker, Sylvia Fowles and Candice Wiggins were selected as the top three overall picks.

May 17, 2008 - Candace Parker of the Los Angeles Sparks nearly posts a triple-double in her pro debut on vs. Phoenix. She had 34 points, 12 rebounds and 8 assists. Her 34 points broke the record for a rookie in a debut game.

May 29, 2008 - On May 29 in a double-overtime loss at Indiana, Candace Parker becomes the first player in WNBA history to record a 5x5, which is total of five or more in five different categories. Parker had 16 points, 16 rebounds, six blocks, five assists and five steals.

June 6, 2008 - Tina Thompson of the Houston Comets becomes just the second player in WNBA history to reach the 5,000 point milestone, joining Lisa Leslie.

June 22 & 24, 2008 - Candace Parker dunks in back-to-back games, joining Lisa Leslie as the only players to have dunked in a WNBA game.

June 28, 2008 - Lisa Leslie of the Los Angeles Sparks becomes the first WNBA player to record 3,000 career rebounds.

July 30, 2008 - Robin Roberts, co-anchor of ABC News' Good Morning America, is honored as the recipient of the 2008 WNBA Inspiration Award. Roberts is the keynote speaker at the WNBA Inspiring Women Luncheon in San Francisco, an event that also honored the U.S. Olympic Women's Basketball Team and served as a final send-off to the Beijing for the Olympic Games.

July 28–Aug. 27, 2008 - The WNBA stops play to give players the opportunity to compete in the 2008 Olympic Games in Beijing, China. The U.S. Olympic Women's Basketball Team defeated Australia in the gold medal game, while Russia defeated China for the bronze. The United States has now won four consecutive Olympic gold medals.

August 31, 2008 - Katie Smith of the Detroit Shock reaches the 5,000 career point milestone, joining Lisa Leslie



and Tina Thompson.

September 5, 2008 - Ticha Penicheiro of the Sacramento Monarchs becomes the first player in WNBA history to record 2.000 career assists.

October 3, 2008 - Los Angeles Sparks forward Candace Parker is named the Hanns-G 'Go Beyond' Rookie of the Year as well as the WNBA Most Valuable Player presented by T-Mobile. It marks the first time a rookie won both awards in the same year. The top overall pick in the 2008 WNBA Draft, Parker capped a season in which she also earned All-WNBA First Team honors, two Hanns-G 'Go Beyond' Rookie of the Month Awards (May and July), one Player of the Week Award (Aug. 31) and the Peak Performer Rebounding Award.

October 5, 2008 - The 2008 WNBA Finals see the Detroit Shock sweep the San Antonio Silver Stars in three games. The Shock earned their third championship in six years. Detroit's Katie Smith was named Finals MVP.

December 2, 2008 - The League announces that the Houston Comets, an original member of the WNBA, would suspend operations.

December 9, 2008 - The WNBA holds a Dispersal Draft of the Houston Comets players. Teams drafted in inverse order of their regular-season finish in 2008.

The Atlanta Dream selected Sancho Lyttle with the first pick, the Washington Mystics chose Matee Ajavon with the second selection and the Chicago Sky took Mistie Williams with the third pick.

December 9, 2008 - The Atlanta Dream win the eighth annual WNBA Draft Lottery and earned the top pick in the 2009 WNBA Draft. The winning team had 420 chances out of 1,000 to receive the first overall selection. The lottery went exactly according to odds for the first time in WNBA history.

February 5, 2009 - The WNBA Board of Governors votes to allow the expanded use of instant replay by game officials. The two modifications will allow referees to use instant replay 1.) to determine at any point during a game whether a field goal was correctly scored as a two- or three-point field goal, and, for the purposes of awarding the correct number of free throws, whether a shooter was fouled while taking a two- or three-point attempt and 2.) when the game clock malfunctions during a play concluding with no time remaining on the clock (0:00) at the end of any quarter or overtime period.

April 7, 2009 - University of Tennessee head coach Pat Summit is named the recipient of the WNBA's Inspiring Coach Award.

April 9, 2009 - The 2009 WNBA Draft presented by adidas takes place at the NBA Entertainment studios in Secaucus, NJ. Angel McCoughtry, Marissa Coleman and Kristi Toliver were selected as the top three overall picks.

May 13, 2009 - WNBA LiveAccess, a new feature on WNBA.com that provides fans with free access to more than 200 live game Webcasts, is launched and allows fans around the world to access live game Webcasts on individual team Web sites

June 1, 2009 - The Phoenix Mercury announces a groundbreaking marquee partnership with LifeLock to launch the first-ever branded jersey in WNBA or NBA history. The LifeLock name will appear on the front of Phoenix Mercury player jerseys and on warm-up suits through the 2011 season.

June 5, 2009 - The Los Angeles Sparks reach an agreement with the Farmer's Insurance Group of Companies to become the second team to secure a marquee partnership and wear branded jerseys. The Farmer's Insurance Group of Companies name and logo will appear on player jerseys.

June 14, 2009 - Tamika Raymond is named the recipient of the 2009 Dawn Staley Community Leadership Award.



July 17, 2009 - Sue Bird of the Seattle Storm reaches the 3,000-point plateau, becoming just the third player in league history to score 3,000 points and hand out 1,000 career assists. (Shannon Johnson and Vickie Johnson) July 29, 2009 - Cokie Roberts, political commentator for ABC News, senior news analyst for NPR News, and bestselling author, is honored as the recipient of the 2009 WNBA Inspiration Award. Roberts served as the keynote speaker at the WNBA Inspiring Women Luncheon in Chicago.

August 10, 2009 - Lisa Leslie of the Los Angeles Sparks becomes the first player in WNBA history to record 6,000 career points.

August 15, 2009 - Lauren Jackson of the Seattle Storm scores her 5,000th point against the Atlanta Dream, becoming the youngest and fastest player in league history to reach the milestone. Jackson joins Lisa Leslie, Tina Thompson and Katie Smith as the WNBA's 5,000 point scorers.

September 5, 2009 - Diana Taurasi of the Phoenix Mercury scores her 4,000th point, eclipsing Lauren Jackson as the youngest and fastest player in league history to reach the milestone. Taurasi accomplishes the feat in 197 games.

September 26, 2009 - Lisa Leslie tallies 22 points and 9 rebounds in the final game of her WNBA career as the Los Angeles Sparks are defeated by the Phoenix Mercury in the Western Conference Finals. Leslie had previously announced that 2009 would be her final season, and retires as the all-time WNBA leader in points (6.263) and rebounds (3.307).

September 29, 2009 - The Mercury's Diana Taurasi wins the WNBA Most Valuable Player Award presented by Kia Motors, marking the first MVP honor of her professional career. Taurasi tallied 20.4 points per game and recorded 20+ points in 20 games in 2009.

October 9, 2009 - The Phoenix Mercury defeats the Indiana Fever to clinch the WNBA Championship for the second time in three years. Finals MVP Diana Taurasi, Cappie Pondexter and Penny Taylor led the Mercury and held off a late rally by the tenacious Indiana Fever for a 94-86 victory in the deciding Game 5. The 2009 WNBA Finals also featured three sellouts plus the highest total attendance figure (82,018) in WNBA Finals history. Overall, average attendance for the 2009 WNBA Playoffs increased 18.5% over 2008 (9,979 vs. 8,420).

October 20, 2009 - The Detroit Shock relocates to Tulsa, Oklahoma under the ownership of Bill Cameron, David Box and Tulsa Pro Hoops, LLC. Nolan Richardson is named the team's general manager and head coach.

October 29, 2009 - Kathy Betty becomes managing partner of the Atlanta Dream after the investment group Dream Too, LLC purchases the team from Terwilliger.

November 5, 2009 - The Minnesota Lynx win the ninth annual WNBA Draft Lottery and earned the top pick in the 2010 WNBA Draft. Minnesota had 428 chances out of 1,000 to receive the first overall selection by virtue of owning New York's combinations (261) in addition to its own (167).

November 20, 2009 - The Maloof Family announces that they will no longer operate the Sacramento Monarchs.

December 4, 2009 - The WNBA Competition Committee and Board of Governors approves the expanded use of instant replay by game officials in the following situations: 1.) To determine at any point during the game whether a 24-second shot clock violation occurred prior to the release of a successful field goal attempt or prior to a foul being committed and 2.) To determine during the last minute of regulation play and the last minute of any overtime period which player last touched the ball prior to it going out-of-bounds or whether the ball was last touched simultaneously by two opponents.

December 14, 2009 - The WNBA holds a Dispersal Draft of the Sacramento Monarchs players. The New York



Liberty selected Nicole Powell with the first pick while the Minnesota Lynx chose Rebekkah Brunson second and the Connecticut Sun took DeMya Walker with the third selection. The Chicago Sky selected Courtney Paris and the San Antonio Silver Stars took Laura Harper to round out the top five picks. Teams drafted in inverse order of their regular-season finish in 2009.

January 23, 2010 - The Tulsa franchise, with new ownership that brought the team from its former home in Detroit, announces it will keep the name "Shock" and unveils a new logo and color scheme featuring black, red and gold.

April 8, 2010 - The 2010 WNBA Draft presented by adidas takes place at the NBA Entertainment studios in Secaucus, NJ. Tina Charles, Monica Wright, Kelsey Griffin, Epiphanny Prince and Jayne Appel, respectively, were the top five selections.

May 15, 2010 - The newly relocated Shock – complete with new ownership, a new head coach in Nolan Richardson, new colors and a new logo – tip-off their first game in Tulsa, Oklahoma.

August 8, 2010 - Tina Thompson surpasses Lisa Leslie's WNBA career scoring mark of 6,263, making her the highest scoring player in league history.

August 13, 2010 - Phoenix's Tangela Smith plays in her 411th career game, breaking Vickie Johnson's previous record for most career games played.

August 15, 2010 - In a game against Indiana, rookie Tina Charles of the Connecticut Sun sets WNBA single-season records for most double-doubles and total rebounds in a single season.

September 7, 2010 - Atlanta's Angel McCoughtry scores a WNBA Playoffs record 42 points in Game Two of the Eastern Conference Finals, a 105-93 victory over the New York Liberty. In that same game, New York's Cappie Pondexter tallies 36 points. Their combined total of 78 points set a WNBA record for most total points by two players in the same post-season game.

September 16, 2010 - The Seattle Storm won the 2010 WNBA championship by defeating the Atlanta Dream 87-84 in Game 3 of the WNBA Finals in Atlanta's Philips Arena. The Storm swept the Dream 3-0 in the best-of-five series and Seattle center Lauren Jackson, the league's regular season MVP, was named MVP of The Finals. It is the Storm's second championship and first since 2004.

December 3, 2010 - Donna Orender steps down as WNBA President to launch her own marketing, media and strategy company.

February 28, 2011 - As part of WNBA Live - Manchester 2011 - a new, multiyear partnership between the Manchester (Eng.) City Council and the NBA, WNBA and USA Basketball - it is announced that the Atlanta Dream will participate in the first WNBA game to be played in Europe. The game is set for May 29, 2011 vs. Standard Life Team GB (Great Britain's national team) at Manchester Evening News Arena. The partnership will promote women in sport and encourage participation in team sports.

March 3, 2011 - At a press conference at the AT&T Center in San Antonio, the WNBA announces that the Silver Stars will host the 2011 All-Star Game for the first time in franchise history. The contest, set for Saturday, July 23, is to be the second WNBA All-Star Game played in a Western Conference venue and the first since the 2000 game was held in Phoenix.

March 8, 2011 - In honor of Women's History Month and International Women's Day, the WNBA officially announced plans to celebrate its 15th season. Among those would be the selection of the Top 15 Players and the Top 15 Moments in league history. Key among other planned celebrations would be a nationally televised game



(ESPN2) in which the New York Liberty would visit the Los Angeles Sparks on June 21, fifteen years to the date of the league's inaugural game in 1997 featuring those same two teams.

March 28, 2011 - Sheryl Swoopes, 40, returns to the WNBA, signing to play with the Tulsa Shock after a two-year hiatus. An inaugural member of the WNBA and a member of the league's All-Decade Team selected in 2006, Swoopes resume includes four WNBA championships as a member of the Houston Comets (1997-2000), three league MVP awards (2000, 2002, 2005) and three Defensive Player of the Year honors (2000, 2002, 2003).

April 7, 2011 - The Washington Mystics sign a marquee partnership with Inova Health System, becoming the fifth WNBA team to have such a partnership. Players will wear Inova Hospital System's name and logo on the front of their home and away jerseys during the 2011 WNBA season.

April 7, 2011 - The WNBA and partner adidas unveiled new uniforms for all 12 teams featuring Revolution 30 technology and women's basketball specific TECHFIT base layers.

April 11, 2011 - The WNBA becomes the first professional sports league to conduct its annual Draft at ESPN headquarters in Bristol, Conn. The Minnesota Lynx made Maya Moore the top overall selection of the 2011 WNBA Draft presented by adidas. Australian native Elizabeth Cambage, selected second by the Tulsa Shock, and Courtney Vandersloot, tapped third by the Chicago Sky, rounded out the top three picks.

April 21, 2011 - Laurel J. Richie, a veteran of more than three decades in consumer marketing, corporate branding, public relations and corporate management, is appointed President of the WNBA, NBA Commissioner David Stern announced. Laurel leaves her post as Senior Vice President and Chief Marketing Officer for Girl Scouts of the USA to join the WNBA.

June 21, 2011 - The Los Angeles Sparks host the New York Liberty at STAPLES Center in the WNBA's 15th Anniversary Game, played 15 years to the day of the league's inaugural matchup between the same two teams in LA. The Sparks win, 96-91.

July 23, 2011 - In honor of the WNBA's 15th season, the league unveiled its "Top 15 Players of All Time" during a halftime ceremony live on ABC at the 2011 WNBA All-Star Game presented by adidas. With consideration given to on-court performance and ability, leadership, sportsmanship, and community service, as well as to contributions to team success and women's basketball, voting was conducted by fans, select national and WNBA-market media, and by current players and coaches. The players named were: Sue Bird, Tamika Catchings, Cynthia Cooper, Yolanda Griffith, Becky Hammon, Lauren Jackson, Lisa Leslie, Ticha Penicheiro, Cappie Pondexter, Katie Smith, Dawn Staley, Sheryl Swoopes, Diana Taurasi, Tina Thompson, and Teresa Weatherspoon.

August 9, 2011 - In a road game at the Phoenix Mercury, Minnesota Lynx all-stars Lindsay Whalen and Seimone Augustus become the 35th and 36th players to surpass the 3,000-point mark for their respective careers, but the first pair of teammates to eclipse the mark in the same game. In the process, Augustus also tied the Mercury's Diana Taurasi as the fastest player in WNBA history to reach 3,000 (151 games).

August 22, 2011 - The WNBA and Boost Mobile, an industry leader in no-contract wireless service, announced a landmark multiyear marketing partnership that made Boost Mobile the first league-wide marquee partner of the WNBA. As part of the deal, the Boost Mobile brand logo was subsequently featured on the front of the game jerseys of 10 of the WNBA's 12 teams. It marked the first time the WNBA had a league partner with jersey branding for multiple teams throughout the season other than adidas, the league's official outfitter.

October 2, 2011 - Despite falling to the host Minnesota Lynx in Game 1 of the WNBA Finals, Atlanta Dream forward Angel McCoughtry set Finals records for points in a quarter (19 in the third), points in a half (27 in the second), and consecutive points (14 from late in the first half into the third quarter).

October 5, 2011 - The Atlanta Dream's Angel McCoughtry surpasses the WNBA Finals record (set by her in



2010) for most points in a single game with 38 in a loss to the host Minnesota Lynx.

October 7, 2011 - In a celebration of its 15th season, the WNBA and partner Boost Mobile unveiled the Top 15 Moments in league history as voted by fans. The top moment was Teresa Weatherspoon's half-court shot at the buzzer to win Game 2 of the 1999 WNBA Finals for the New York Liberty and send that series to a decisive third game. Ranking second was the WNBA's first ever game (NY Liberty at LA Sparks, June 21, 1997); third was Sparks' center Lisa Leslie throwing down the first dunk in WNBA history in the first half of a game vs. the Miami Sol.

October 7, 2011 - The Minnesota Lynx captured their first WNBA title with a 73-67 win over the Atlanta Dream. Lynx guard/forward Seimone Augustus was named Finals MVP after leading the Lynx to a sweep in the best-of-five series. Augustus posted 22 points and seven assists in Game 1 and had a franchise-playoff record 36 points in Game 2, including 15 in the fourth quarter.

April 16, 2012 - The 2008 WNBA Draft presented by Boost Mobile takes place at ESPN headquarters in Bristol, CT, marking the second straight year that the draft was held on the campus of the league's broadcast partner. Stanford's Nnemkadi Ogwumike (Sparks), Tennessee's Shekinna Stricklen (Storm), Notre Dame's Devereaux Peters (Lynx), Tennessee's Glory Johnson (Shock), and Miami's Shenise Johnson (Silver Stars) are the top five picks.

June 3, 2012 - Angel McCoughtry of the Atlanta Dream sets the WNBA's single-game mark for most successful free throws without a miss, going 17-for-17 vs. Chicago.

June 15, 2012 - With a win over Phoenix on June 15, the defending champion Minnesota Lynx set a WNBA record for the best start to a season, going 10-0 out of the gate before being upended by Seattle.

June 16, 2012 - Already the WNBA's career steals leader, Tamika Catchings also took over the top spot in league history for career free throws made when she hit six of eight from the charity stripe against Chicago.

June 17, 2012 - Connecticut's Tina Charles, with 23 points and 22 rebounds at Atlanta, became the first player in WNBA history to log three 20-20 games in a career.

July 14-Aug. 15, 2012 - The WNBA temporarily stops play to give players the opportunity to compete in the 2012 Olympic Games in London. The U.S. Olympic Women's Basketball Team – comprised of 12 WNBA players – defeated France in the gold medal game. The win gave the United States women their fifth consecutive Olympic gold medal and, dating back to the bronze medal game in 1992, stretched the team's winning streak to 41 games.

Sept. 18, 2012 - Already the WNBA's all-time leading scorer, Tina Thompson (Seattle) became the first player in the history of the league to surpass 7,000 career points with her jump shot at the 9:03 mark of the second quarter of the Storm's victory over visiting Chicago at KeyArena. The milestone capped a season in which Thompson also became the first WNBA player to top 15,000 minutes played and 2,450 field goals made.

Aug. 28, 2012 - A put-back basket against San Antonio by Minnesota Lynx center McWilliams-Franklin, moved the 14-year veteran and six-time All-Star into first place on the WNBA's career list for offensive rebounds, surpassing the 1,049 of Yolanda Griffith.

Sept. 22, 2012 - Temeka Johnson of the Tulsa Shock finished the regular season with the league's best singleseason mark in history for three-point FG percentage (.531, 34 of 64). On the same day, Ticha Penicheiro of the Chicago Sky plays the final game of her career and, with two assists, increases her WNBA career record to 2,599.

Sept. 26, 2012 - The WNBA Draft Lottery (to determine the order of selection of the 2013 WNBA Draft) was held for the first time at ESPN's studios in Bristol, Conn., live during the 6 p.m. ET edition of SportsCenter. The Phoenix Mercury ultimately won the top pick, followed in succession by the Chicago Sky, Tulsa Shock, and Washington



Mystics.

Oct. 21, 2012 - Indiana defeated the defending champion Minnesota Lynx 3-games-to-1, giving the Fever its first WNBA championship in franchise history. Following Game 4, an 87-78 home win at Indianapolis' Bankers Life Fieldhouse, Indiana forward Tamika Catchings was named MVP of the WNBA Finals presented by Boost Mobile. Catchings, a three-time Olympic gold medalist and the league's 2011 MVP, averaged 22.3 points, 6 rebounds, and 2 steals during the Finals.

Dec. 13, 2012 - Following the league's Board of Governor's Meeting, the WNBA announces it will implement new rules regarding flopping and defensive three-seconds, while also extending the three-point line from 20 feet, 6 1/4 inches to 22 feet, 1 3/4 inches, consistent with the distance inherent in all FIBA competitions. The rules will go into effect beginning with the 2013 season.

March 28, 2013 - The WNBA and ESPN announce an extension of their partnership for another six years, paving the way for WNBA games to be televised on ABC, ESPN, and ESPN2 through 2022. The announcement, made by John Skipper, President of ESPN, Inc. and Co-Chairman of the Disney Media Networks, and Laurel J. Richie, WNBA President, extends the WNBA's television relationship with ESPN to 26 years. With the deal, up to 30 live games will be televised on ABC, ESPN or ESPN2 each season, including exclusive telecasts of the WNBA Finals presented by Boost Mobile.

March 28, 2013 - On the same day as the WNBA and ESPN announce an extension of their partnership, the league also introduced a new brand identity. The refreshed identity reflects how far the level of play has come in 16 years as stronger, more agile players have made the game more competitive. The cornerstone of the new WNBA visual identity is a more modern "Logowoman" -- the player silhouette within the logo -- that better embodies the athleticism and diversity of current WNBA players while leveraging the distinctive orange-and-oatmeal color scheme of the league's iconic game ball.

April 15, 2013 - For the first time in the WNBA's 17 seasons, the league's Draft is televised live in primetime. The 2013 WNBA Draft presented by State Farm takes place for the third straight year at ESPN headquarters in Bristol, Conn., this time airing live at 8 p.m. ET on ESPN2. One of the most anticipated draft classes in league history is led by the "3 to See" -- Brittney Griner of Baylor, Elena Delle Donne of Delaware, and Notre Dame's Skylar Diggins. The Phoenix Mercury select Griner with the No. 1 overall pick; the Chicago Sky then take Delle Donne with the No. 2 selection, and the Tulsa Shock claim Diggins third.

May 27, 2013 - While the WNBA's 17th season officially tipped off on May 24, it was a May 27 Memorial Day TV doubleheader on ESPN2 that introduced the "3 to See" – Phoenix center Brittney Griner, Chicago guard/forward Elena Delle Donne, and Tulsa guard Skylar Diggins – to WNBA fans. Griner, Delle Donne, and Diggins, the first, second, and third overall draft picks in the 2013 Draft, were the featured players as Tulsa first hosted the Washington Mystics and Phoenix then hosted Chicago.

May 27, 2013 - Brittney Griner, the No. 1 overall pick in the 2013 Draft, registered two dunks in her very first game, becoming the first WNBA player ever to dunk multiple times in the same game.

June 8, 2013 - The WNBA becomes the first U.S. professional basketball league to implement "Ref Cam" as part of a game telecast. A wireless, HD, mini point of view camera positioned at eye-level on game official Lamont Simpson, "Ref Cam" allowed viewers to virtually be on the court during the live ABC broadcast when Indiana hosted Phoenix.

July 6, 2013 - Mike Thibault moved ahead of Van Chancellor to become the head coach with the most regularseason victories in WNBA history. Thibault reached the milestone with the Washington Mystics' 62-59 win over the Seattle Storm. The win was Thibault's 212th regular-season victory as a WNBA head coach.

July 27, 2013 - The Los Angeles Sparks' Candace Parker was crowned MVP of the 2013 Boost Mobile WNBA All-Star Game after setting an All-Star Game record with 23 points, topping the mark of 22 set by Swin Cash



in 2009. Parker shot 10-for-13 from the field and chipped in 11 rebounds. Leading into the All-Star Game, the Chicago Sky's Elena Delle Donne became the first rookie ever to lead all vote-getters for the event.

August 18, 2013 - Chicago's Sylvia Fowles became the first player in league history to post two 20-20 games in the same season. Fowles, who scored 20 points and added 21 rebounds vs. Connecticut on this date, had previously posted 24 points and 22 rebounds vs. Connecticut on May 31.

September 8, 2013 - Second-year guard Riquna Williams sets a WNBA single-game scoring record with 51 points in the Tulsa Shock's win at San Antonio. The 51-point effort surpassed the previous mark of 47 set by Phoenix's Diana Taurasi in 2006 and Seattle's Lauren Jackson in 2007.

September 15, 2013 - Guard Katie Smith, a veteran of 15 WNBA seasons and a seven-time WNBA All-Star, finishes her illustrious career ranked No. 1 in league history in three-point shots made (906); second in total points (6,452, trailing only Tina Thompson) and minutes played (15,725); fourth in free throws made (1,440); and fifth in field goals made (2,053).

September 22, 2013 - Forward Tina Thompson, the only player to play in each of the WNBA's first 17 seasons, plays her final game as Seattle is eliminated from the playoffs by Minnesota in the Western Conference Semifinals. The nine-time WNBA All-Star selection ended her career ranked as the league's all-time leader in points (7,488), field goals made (2,630), and minutes played (16,088); second in free throws made (1,480) and total rebounds (3,070); and fourth in three-point field goals made (748).

October 10, 2013 - After advancing to the WNBA Finals for the third consecutive season, the Western Conference champion Minnesota Lynx toppled the Atlanta Dream 3-games-to-0, giving Minnesota its second WNBA title in franchise history and its second crown in a three-year span. Following an 86-77 Game 3 victory at Gwinnett Arena in suburban Atlanta, Lynx forward Maya Moore, the runner-up for the regular-season MVP award, was named the MVP of the Finals. The Georgia native averaged 20 points, 6 rebounds, and over 2 assists during the Finals series.

December 10, 2013 - The 13th annual WNBA Draft Lottery (to determine the order of selection of the 2014 WNBA Draft presented by State Farm) was conducted in a televised event live on ESPN during SportsCenter for the second straight year. The Connecticut Sun, which had 442 chances out of 1,000 to receive the first overall selection, the most of any of the four teams in the lottery mix, ultimately won the top pick, followed in succession by the Tulsa Shock, San Antonio Silver Stars, and New York Liberty.

January 14, 2014 - The WNBA's San Antonio franchise officially changes its nickname from Silver Stars to Stars.

February 5, 2014 - The WNBA and NBA Board of Governors unanimously approved the purchase of the Los Angeles Sparks by an investment group led by Earvin "Magic" Johnson and controlling owner of the Los Angeles Dodgers, Mark R. Walter. The investment group includes Dodger co-owners Todd L. Boehly, Robert L. Patton and Stan Kasten.

March 7, 2014 - The Women's National Basketball Association (WNBA) and the Women's National Basketball Players Association (WNBPA) entered into a new eight-year collective bargaining agreement, commencing with the 2014 season and continuing through 2021. The new collective bargaining agreement includes an additional 12th roster spot, salary cap increases and reduced revenue sharing thresholds, making it more likely that the players will share in league revenue growth. In addition, a new "Time Off Bonus" " (up to \$50,000 per team) can be earned by a player who limits the amount of time she will play professional basketball (and/or play for a national team) during the off-season.

April 16, 2015 - For the second straight year, the WNBA Draft presented by State Farm® is held at Mohegan Sun Arena in Uncasville, Conn. With the No. 1 overall pick, the Seattle Storm makes Notre Dame guard and consensus All-American Jewell Loyd the first Fighting Irish player ever chosen with the top selection. The Tulsa Shock choose Sweden native Amanda Zahui B. of the University of Minnesota with the second overall selection.



and the Storm uses its second pick in the top three on the University of Connecticut's Kaleena Mosqueda-Lewis. Loyd and Zahui B., each of whom leave college with eligibility remaining, enter the draft by virtue of turning 22 years of age during the 2015 calendar year.

- **June 24, 2015** Chicago's Elena Delle Donne scores a career-high 45 points in a win over Atlanta. Coupled with her 40-point effort at Tulsa on June 6, she becomes only the fourth player in league history with two 40-point games in the same season. Delle Donne would go on to be named the 2015 WNBA MVP presented by Samsung.
- **July 3, 2015** Becky Hammon, a former WNBA All-Star and current NBA assistant coach with the San Antonio Spurs, becomes the first female head coach in the NBA's Las Vegas Summer League when the Spurs announce she will guide their team. Seventeen days later, on July 20, Hammon leads the Spurs to the Summer League title, becoming the first female coach to win a Summer League title.
- **July 20, 2015** Tulsa Shock majority owner Bill Cameron announces plans to relocate the WNBA team to the Dallas-Fort Worth area, the fourth-largest metropolitan area in the U.S. Cameron asks the WNBA to submit the request to the Board of Governors for approval.
- **July 21, 2015** Atlanta Dream forward/guard Angel McCoughtry becomes the second-fastest player in WNBA history to reach the 4,000-point milestone, accomplishing the feat in her 206th game (only Diana Taurasi reached the plateau in fewer games 197).
- **July 23, 2015** The WNBA Board of Governors unanimously approves the relocation of the Tulsa Shock to the Dallas-Fort Worth metropolitan area. The team then finished the season in Tulsa, reaching the playoffs for the first time since relocating from Detroit prior to the 2010 season.
- July 25, 2015 In a game featuring 10 fi rst-time All-Stars, the Western Conference defeats the Eastern Conference, 117-112, in the Boost Mobile WNBA All-Star Game at Mohegan Sun Arena in Uncasville, Conn. Minnesota Lynx forward Maya Moore is named MVP, becoming just the second player (after Lisa Leslie) to win all three of All-Star Game MVP, WNBA MVP presented by Samsung (2014) and WNBA Finals MVP presented by Boost Mobile (2013). Moore scores an All-Star Game-record 30 points, surpassing the mark of 29 set by Atlanta's Shoni Schimmel in 2014). Indiana Fever forward Tamika Catchings who enters the game as the career All-Star leader in minutes, made fi eld goals, total rebounds and defensive rebounds tallies eight points and moves ahead of Leslie as the all-time scoring leader in All-Star history. Catchings also moves into the top spot in WNBA All-Star Game history for the most selections (10) and most games played (9). Seattle guard Sue Bird, selected for the ninth time, plays in her eighth All-Star Game and moves into sole possession of second place in that category.
- **July 28, 2015** Indiana's Tamika Catchings passes Diana Taurasi (6,722) for second place on the WNBA's all-time regular-season points list.
- **July 31, 2015** Nancy Lieberman, a former WNBA player and head coach, becomes the second female hired as a full-time, paid NBA assistant coach when she joins the staff of the Sacramento Kings.
- **Aug. 2, 2015** Seattle Storm guard Sue Bird becomes the first player in WNBA history to amass 5,000 points and 2,000 assists. She is the 13th player to reach 5,000 points.
- **Sept. 24, 2015** The Seattle Storm wins the 15th annual WNBA Draft Lottery presented by State Farm® and earns the top pick in the 2016 WNBA Draft presented by State Farm®. The Lottery is conducted in a televised event at ESPN's headquarters in Bristol during halftime of Game 1 of the Western Conference Finals between the Phoenix Mercury and Minnesota Lynx on ESPN2. Seattle, which entered the Lottery with the most chances to land the top pick (442 out of 1,000), wins the drawing for the second time in a row. Five months earlier, Seattle had used the top pick in the 2015 Draft to select Notre Dame guard Jewell Loyd, who would become the 2015 WNBA Rookie of the Year presented by Samsung.



Oct. 10, 2015 - In Game 3 of the WNBA Finals presented by Boost Mobile, Lynx forward Maya Moore hits one of the biggest shots in WNBA history, a game-winning three-pointer at the buzzer that gives Minnesota an 80-77 win for a 2-1 series edge. Moore's buzzer-beater is the latest in a WNBA Finals game since the New York Liberty's Teresa Weatherspoon hit a half-court buzzer-beater on Sept. 4, 1999 to win Game 2 of the WNBA Finals in Houston and send that series to a third and fi nal game against the Comets.

Oct. 14, 2015 - Led by center Sylvia Fowles, a midseason acquisition who would be named MVP of the 2015 WNBA Finals presented by Boost Mobile, the Minnesota Lynx topples the Indiana Fever in Game 5 of the bestof-five series. Minnesota wins its third title in five seasons (2011, 2013) behind head coach Cheryl Reeve and the team's core group of veteran All-Stars in Maya Moore, Seimone Augustus, Lindsay Whalen and Rebekkah Brunson. The Lynx clinches a title on its home court for the first time.

Nov. 2, 2015 - In an event held at the University of Texas at Arlington, majority owner Bill Cameron announces that the Tulsa Shock, newly relocated to the Dallas Metroplex, will begin play in 2016 as the Dallas Wings.

Nov. 4, 2015 - The WNBA announces that Laurel J. Richie, the third President in league history, will be leaving to pursue other interests, including serving as a board member of several for-profit and not-for-profit institutions. Richie ends a tenure that began on April 21, 2011.

Feb. 10, 2016 - Lisa Borders is appointed by NBA Commissioner Adam Silver as the WNBA's fourth President. Borders brings more than 25 years of experience in operations, marketing, government relations and public service. At the time of the announcement, Borders was serving as Chair of The Coca-Cola Foundation and Vice President, Global Community Affairs at The Coca-Cola Company.

March 15, 2016 - The WNBA and Verizon announce a new leaguewide marquee partnership, making the wireless provider the league's most prominent marketing partner. As the marquee partner of the WNBA, Verizon branding will be prominently displayed on the front of 10 WNBA team jerseys: the Atlanta Dream, Chicago Sky, Dallas Wings, Indiana Fever, Los Angeles Sparks, Minnesota Lynx, New York Liberty, Phoenix Mercury, Seattle Storm and Washington Mystics.

April 14, 2016 - The WNBA Draft presented by State Farm® is held at Mohegan Sun Arena in Uncasville, Conn. The Seattle Storm holds the first overall pick in the draft for the second consecutive year and selects University of Connecticut All-American Breanna Stewart, the first player in NCAA Division I history to be named Most Outstanding Player of the Final Four four times. For the first time in the history of the WNBA Draft, three players from the same school are selected with the top three picks – UConn's Stewart, Moriah Jefferson (No. 2 by the San Antonio Stars), and Morgan Tuck (No. 3 by the Connecticut Sun).

May 9, 2016 - The WNBA announces the launch of WNBA LEAGUE PASS, the new full-season, live-game out-of-market subscription package that will provide fans with access to SINGLE GAME and TEAM PASS options for the first time. The new live game service, formerly called WNBA LiveAccess, will be available through WNBA. com and the WNBA App on iOS and Android devices. For the first time, WNBA LEAGUE PASS will be available on Apple TV (4th generation) and Chromecast through the WNBA App, providing users additional ways to watch WNBA games.



WNBA | CONTACTS

WNBA TEAM PR CONTACTS

EASTERN CONFERENCE

ATLANTA DREAM

PR Contact: Dan Goldberger Email: dan.goldberger@atlantadream.net 678-510-7396 (office)

404-915-3383 (cell)

Additional PR Contact: Evan Atkinson Email: evan.atkinson@atlantadream.net

862-579-7039 (cell)

CHICAGO SKY

PR Contact: Diane Sweis Email: dsweis@chicagosky.net 312-994-5981 (office) Additional PR Contact: Michelle Henstock Email: mhenstock@chicagosky.net 312-994-5981 (office) 606-776-1122 (cell)

CONNECTICUT SUN

PR Contact: Bill Tavares
Email: btavares@connecticutsun.com
860-862-4073 (office)
860-961-0240 (cell)

Additional PR Contact: Jen Hildebrand Email: jhildebrand@connecticutsun.com 860-862-4087 (office) 860-961-2245 (cell)

INDIANA FEVER

PR Contact: Kevin Messenger Email: kmessenger@pacers.com 317-917-2844 (office) 317-370-3437 (cell)

NEW YORK LIBERTY

PR Contact: Vincent Novicki Email: vincent.novicki@msg.com 212-465-5962 (office) 908-902-1621 (cell)

WASHINGTON MYSTICS

PR Contact: Ketsia Colimon Email: Kcolimon@monumentalsports.com 202-527-7535 (office) 571-235-6305 (cell)



WNBA | CONTACTS

WESTERN CONFERENCE

DALLAS WINGS

PR Contact: Bianca Gamez

Email: bgamez@dallaswingsbasketball.com

817-900-3440 (office) 817-437-2929 (cell)

LOS ANGELES SPARKS

PR Contact: Christy Calvin Email: ccalvin@la-sparks.com 323-431-3108 (office) 424-385-3582 (cell)

MINNESOTA LYNX

PR Contact: Aaron Freeman

Email: aaron.freeman@lynxbasketball.com

612-673-1632 (office) 847-345-7388 (cell)

PHOENIX MERCURY

PR Contact: Bryce Marsee Email: bmarsee@suns.com 602-379-7930 (office) 765-618-0897 (cell)

SAN ANTONIO STARS

PR Contact: Rebecca Sweat Email: rsweat@attcenter.com 210-444-5738 (office) 910-237-7175 (cell)

SEATTLE STORM

PR Contact: Kim Veale

Email: KVeale@StormBasketball.com

206-272-2706 (office) 510-599-9674 (cell)



WNBA | CONTACTS

COMMUNICATIONS

DINA SKOKOS

Senior Director, WNBA Communications

dskokos@nba.com 212-407-8840 (Office) 201-682-9443 (Cell)

RON HOWARD

Director. WNBA Communications

Email: rhoward@nba.com 212-407-8641 (office) 212-407-8044 (office fax) 917-574-7114 (cell)

SAMANTHA TAGER

Manager, WNBA Communications

Email: stager@nba.com 212-407-8358 (office) 212-407-8044 (office fax) 914-882-1474 (cell)

SAM HOFFMAN

Associate Coordinator, WNBA Communications

Email: shoffman@nba.com 212-407-1502 (office) 405-488-5864 (cell)

COMMUNITY RELATIONS

TODD JACOBSON

Senior Vice President

tjacobson@nba.com 212-407-8241 (office) 201-654-2889 (cell)

WNBA.COM

BRIAN KOTLOFF

Coordinator, Emerging Media

bkotloff@nba.com 201-974-6628 (office) 201-966-8313 (cell)



WNBA AWARD WINNERS

2016

MOST VALUABLE PLAYER

Forward, Nneka Ogwumike (Los Angeles)

ALL-WNBA FIRST TEAM

Forward, Nneka Ogwumike (Los Angeles) Forward, Elena Delle Donne (Chicago) Center, Tina Charles (New York) Guard, Maya Moore (Minnesota) Guard, Sue Bird (Seattle)

ALL-WNBA SECOND TEAM

Forward, Angel McCoughtry (Atlanta) Forward, Breanna Stewart (Seattle) Center, Sylvia Fowles (Minnesota) Guard, Diana Taurasi (Phoenix) Guard, Jewell Lloyd (Seattle)

DEFENSIVE PLAYER OF THE YEAR

Center, Sylvia Fowles (Minnesota)

ALL-DEFENSIVE TEAM FIRST TEAM

Forward, Nneka Ogwumike (Los Angeles) Forward, Angel McCoughtry (Atlanta) Center, Sylvia Fowles (Minnesota) Guard, Alana Beard (Los Angeles) Guard, Briann January (Indiana)

ALL-DEFENSIVE TEAM SECOND TEAM

Forward, Tamika Catchings (Indiana) Forward, Breanna Stewart (Seattle) Center, Brittney Griner (Phoenix) Guard, Tanisha Wright (New York) Guard, Jasmine Thomas (Connecticut)

ROOKIE OF THE YEAR

Forward, Breanna Stewart (Seattle)

ALL-ROOKIE TEAM

Forward, Breanna Stewart (Seattle) Guard, Moriah Jefferson (San Antonio) Forward, Aerial Powers (Dallas) Center, Imani Boyette (Chicago) Guard, Tiffany Mitchell (Indiana)

MOST IMPROVED PLAYER

Center, Elizabeth Williams (Atlanta)

SIXTH WOMAN OF THE YEAR

Forward, Jantel Lavender (Los Angeles)



COACH OF THE YEAR

Cheryl Reeve (Minnesota)

KIM PERROT SPORTSMANSHIP AWARD

Tamika Catchings (Indiana)

PEAK PERFORMERS (Statiscal per game leaders for points, rebounds, assists)

Center, Tina Charles (New York) – Scoring Center, Tina Charles (New York) – Rebounding Guard, Sue Bird (Seattle) -- Assists

2015

MOST VALUABLE PLAYER

Forward, Elena Delle Donne (Chicago)

ALL-WNBA FIRST TEAM

Forward, Maya Moore (Minnesota)
Forward, Elena Delle Donne (Chicago)
Center, Tina Charles (New York)
Guard, Angel McCoughtry (Atlanta)
Guard, DeWanna Bonner (Phoenix)

ALL-WNBA SECOND TEAM

Forward, Tamika Catchings (Indiana) Forward, Candace Parker (Los Angeles) Center, Brittney Griner (Phoenix) Guard, Courtney Vandersloot (Chicago) Guard, Epiphanny Prince (New York)

DEFENSIVE PLAYER OF THE YEAR

Center, Brittney Griner (Phoenix)

ALL-DEFENSIVE TEAM FIRST TEAM

Forward, Nneka Ogwumike (Los Angeles) Forward, Tamika Catchings (Indiana) Center, Brittney Griner (Phoenix) Guard, Angel McCoughtry (Atlanta) Guard, Briann January (Indiana)

ALL-DEFENSIVE TEAM SECOND TEAM

Forward, Tina Charles (New York)
Forward, Sancho Lyttle (Atlanta)
Center, Kia Stokes (New York)
Guard, DeWanna Bonner (Phoenix)
Guard, Tanisha Wright (New York)

ROOKIE OF THE YEAR

Guard, Jewel Lloyd (Seattle)

ALL-ROOKIE TEAM

Guard, Jewel Lloyd (Seattle) Guard, Ana Dobovic (Los Angeles) Guard, Brittany Boyd (New York) Forward, Ramu Tokashiki (Seattle)



Forward, Natalie Achonwa (Indiana) Center, Kiah Stokes (New York)

MOST IMPROVED PLAYER

Center, Kelsey Bone (Connecticut)

SIXTH WOMAN OF THE YEAR

Guard, Allie Quigley (Chicago)

COACH OF THE YEAR

Bill Laimbeer (New York)

KIM PERROT SPORTSMANSHIP AWARD

DeLisha Milton-Jones (Atlanta)

PEAK PERFORMERS (Statiscal per game leaders for points, rebounds, assists)

Forward, Elena Delle Donne (Chicago) – Scoring Center, Courtney Paris (Tulsa) – Rebounding Guard, Courtney Vandersloot (Chicago) – Assists

2014

MOST VALUARI E PLAYER

Forward, Maya Moore (Minnesota)

ALL-WNBA FIRST TEAM

Forward, Maya Moore (Minnesota)
Forward, Candace Parker (Los Angeles)
Center, Brittney Griner (Phoenix)
Guard, Diana Taurasi (Phoenix)
Guard, Skylar Diggins (Tulsa)

ALL-WNBA SECOND TEAM

Forward, Angel McCoughtry (Atlanta)
Forward, Nneka Ogwumike (Los Angeles)
Center, Tina Charles (Connecticut)
Guard, Lindsay Whalen (Minnesota)
Guard, Danielle Robinson (San Antonio)
Guard, Seimone Augustus (Minnesota)

DEFENSIVE PLAYER OF THE YEAR

Center, Brittney Griner (Phoenix)

ALL-DEFENSIVE TEAM FIRST TEAM

Forward, Sancho Lyttle (Atlanta) Forward, Angel McCoughtry (Atlanta) Center, Brittney Griner (Phoenix) Guard, Briann January (Indiana) Guard, Tanisha Wright (Seattle)

ALL-DEFENSIVE TEAM SECOND TEAM

Forward, Tamika Catchings (Indiana) Forward, Maya Moore (Minnesota) Center, Sylvia Fowles (Chicago)



Guard, Alana Beard (Los Angeles) Guard, Danielle Robinson (San Antonio)

ROOKIE OF THE YEAR

Forward, Chiney Ogwumike (Connecticut)

ALL-ROOKIE TEAM

Forward, Chiney Ogwumike (Connecticut) Guard, Odyssey Sims (Tulsa) Guard/Forward, Kayla McBride (San Antonio) Guard, Bria Hartley (Washington) Forward, Alyssa Thomas (Connecticut)

MOST IMPROVED PLAYER

Guard, Skylar Diggins (Tulsa)

SIXTH WOMAN OF THE YEAR

Guard, Allie Quigley (Chicago)

COACH OF THE YEAR

Sandy Brondello (Phoenix)

KIM PERROT SPORTSMANSHIP AWARD

Becky Hammon (San Antonio)

PEAK PERFORMERS (Statiscal per game leaders for points, rebounds, assists)

Forward, Maya Moore (Minnesota) – Scoring Center, Courtney Paris (Tulsa) – Rebounding Guard, Diana Taurasi (Phoenix) -- Assists

2013

MOST VALUABLE PLAYER

Forward, Candace Parker (Los Angeles)

ALL-WNBA FIRST TEAM

Forward, Maya Moore (Minnesota)
Forward, Candace Parker (Los Angeles)
Center, Sylvia Fowles (Chicago)
Guard, Diana Taurasi (Phoenix)
Guard, Lindsay Whalen (Minnesota)

ALL-WNBA SECOND TEAM

Forward, Tamika Catchings (Indiana) Forward, Elena Delle Donne (Chicago) Center, Tina Charles (Connecticut) Guard, Angel McCoughtry (Atlanta) Guard, Seimone Augustus (Minnesota)

DEFENSIVE PLAYER OF THE YEAR

Center, Sylvia Fowles (Chicago)

ALL-DEFENSIVE TEAM FIRST TEAM

Forward, Tamika Catchings (Indiana) Forward, Angel McCoughtry (Atlanta)



Center, Sylvia Fowles (Chicago) Guard, Armintie Herrington (Atlanta) Guard, Tanisha Wright (Seattle)

ALL-DEFENSIVE TEAM SECOND TEAM

Forward, Rebekkah Brunson (Minnesota)

Forward, Glory Johnson (Tulsa)

Center, Erika de Souza (Atlanta)

Guard, Briann January (Indiana)

Guard, Jia Perkins (San Antonio)

Guard Danielle Robinson (San Antonio)

ROOKIE OF THE YEAR

Forward Elena Delle Donne (Chicago)

ALL-ROOKIE TEAM

Forward/Guard Elena Delle Donne (Chicago)

Center Brittney Griner (Phoenix)

Guard Alex Bentley (Atlanta)

Center Kelsey Bone (New York)

Guard Skylar Diggins (Tulsa)

MOST IMPROVED PLAYER

Guard Shavonte Zellous (Indiana)

SIXTH WOMAN OF THE YEAR

Guard Riquna Williams (Tulsa)

COACH OF THE YEAR

Mike Thibault (Washington)

KIM PERROT SPORTSMANSHIP AWARD

Swin Cash (Chicago)

PEAK PERFORMERS (Statiscal per game leaders for points, rebounds, assists)

Guard/forward Angel McCoughtry (Atlanta) – Scoring Center Sylvia Fowles (Chicago) – Rebounding Guard Danielle Robinson (San Antonio) – Assists

2012

MOST VALUABLE PLAYER

Center Tina Charles (Connecticut)

ALL-WNBA FIRST TEAM

Forward Candace Parker (Los Angeles)

Forward Tamika Catchings (Indiana)

Center Tina Charles (Connecticut)

Guard Cappie Pondexter (New York)

Guard Seimone Augustus (Minnesota)

ALL-WNBA SECOND TEAM

Forward, Maya Moore (Minnesota)

Forward, Sophia Young (San Antonio)

Center, Sylvia Fowles (Chicago)



Guard, Kristi Toliver (Los Angeles) Guard, Lindsay Whalen (Minnesota)

DEFENSIVE PLAYER OF THE YEAR

Forward, Tamika Catchings (Indiana)

ALL-DEFENSIVE TEAM FIRST TEAM

Forward, Tamika Catchings (Indiana) Forward, Sancho Lyttle (Atlanta) Center, Sylvia Fowles (Chicago) Guard, Alana Beard (Los Angeles) Guard, Briann January (Indiana)

ALL-DEFENSIVE TEAM SECOND TEAM

Forward, Sophia Young (San Antonio) Forward, Candace Parker (Los Angeles) Center, Tina Charles (Connecticut) Guard, Armintie Price (Atlanta) Guard, Danielle Robinson (San Antonio)

ROOKIE OF THE YEAR

Forward, Nneka Ogwumike (Los Angeles)

ALL-ROOKIE TEAM

Forward, Glory Johnson (Tulsa)
Forward, Nneka Ogwumike (Los Angeles)
Guard, Tiffany Hayes (Atlanta)
Guard, Samantha Prahalis (Phoenix)
Guard, Riguna Williams (Tulsa)

MOST IMPROVED PLAYER

Guard, Kristi Toliver (Los Angeles)

SIXTH WOMAN OF THE YEAR

Guard, Renee Montgomery (Connecticut)

COACH OF THE YEAR

Carol Ross (Los Angeles)

KIM PERROT SPORTSMANSHIP AWARD

Kara Lawson (Connecticut)

PEAK PERFORMERS (Statiscal per game leaders for points, rebounds, assists)

Guard/forward, Angel McCoughtry (Atlanta) – Scoring Center, Tina Charles (Connecticut) – Rebounding Guard, Lindsay Whalen (Minnesota) – Assists

2011

ALL-WNBA FIRST TEAM

Forward, Tamika Catchings (Indiana) Forward, Angel Mccoughtry (Atlanta) Center, Tina Charles (Connecticut) Guard, Diana Taurasi (Phoenix) Guard, Lindsay Whalen (Minnesota)



ALL-WNBA SECOND TEAM

Forward, Penny Taylor (Phoenix)

Forward, Seimone Augustus (Minnesota)

Center, Sylvia Fowles (Chicago)

Guard, Sue Bird (Seattle)

Guard, Cappie Pondexter (New York)

ALL-DEFENSIVE TEAM FIRST TEAM

Forward, Tamika Catchings (Indiana)

Forward, Rebekkah Brunson (Minnesota)

Center, Sylvia Fowles (Chicago)

Guard, Tanisha Wright (Seattle)

Guard, Angel Mccoughtry (Atlanta)

ALL-DEFENSIVE TEAM SECOND TEAM

Forward, Sancho Lyttle (Atlanta)

Forward, Swin Cash (Seattle)

Center, Tina Charles (Connecticut)

Guard, Armintie Price (Atlanta) Guard, Katie Douglas (Indiana)

ALL-ROOKIE TEAM

Maya Moore (Minnesota)

Danielle Robinson (San Antonio)

Courtney Vandersloot (Chicago)

Danielle Adams (San Antonio)

Liz Cambage (Tulsa)

COACH OF THE YEAR

Cheryl Reeve (Minnesota)

DEFENSIVE PLAYER OF THE YEAR

Center, Sylvia Fowles (Chicago)

KIM PERROT SPORTSMANSHIP AWARD

Tied vote produce co-winners: Sue Bird (Seattle) and Ruth Riley (San Antonio)

MOST IMPROVED PLAYER

Center, Kia Vaughn (New York)

MOST VALUABLE PLAYER

Forward, Tamika Catchings (Indiana)

ROOKIE OF THE YEAR

Forward, Maya Moore (Minnesota)

SIXTH WOMAN OF THE YEAR

Guard/Forward, Dewanna Bonner (Phoenix)

PEAK PERFORMERS (Statiscal per game leaders for points, rebounds, assists)

Guard, Diana Taurasi (Phoenix) - Scoring

Center, Tina Charles (Connecticut) – Rebounding

Guard, Lindsay Whalen (Minnesota) -- Assists



2010

WNBA Most Valuable Player presented by Kia Motors: Lauren Jackson (Seattle Storm)

Kim Perrot Sportsmanship Award: Tamika Catchings (Indiana Fever)

WNBA Coach of the Year: Brian Agler (Seattle Storm)

WNBA Defensive Player of the Year: Tamika Catchings (Indiana Fever)

WNBA adidas Rookie of the Year: Angel McCoughtry (Atlanta Dream)

WNBA Most Improved presented by Kia Motors: Leilani Mitchell (New York Liberty)

WNBA Sixth Woman of the Year presented by Kia Motors: DeWanna Bonner (Phoenix Mercury)

WNBA adidas Rookie of the Year: Tina Charles (Connecticut Sun)

WNBA PEAK PERFORMERS

Scoring: Diana Taurasi (Phoenix Mercury)
Rebounding: Candace Parker (Los Angeles)

Assists: Sue Bird (Seattle Storm)

2010 WNBA ALL-DEFENSIVE FIRST TEAM

Tamika Catchings (Indiana Fever) Forward Angel McCoughtry (Atlanta Dream) Forward Sylvia Fowles (Chicago Sky) Center Tanisha Wright (Seattle Storm) Guard Cappie Pondexter (New York Liberty) Guard

2010 WNBA ALL-DEFENSIVE SECOND TEAM

Lauren Jackson (Seattle Storm) Forward/Center Rebekkah Brunson (Minnesota Lynx) Forward Sancho Lyttle (Atlanta Dream) Forward Lindsey Harding (Washington Mystics) Guard Tully Bevilaqua (Indiana Fever) Guard Katie Douglas (Indiana Fever) Guard

2010 ALL-WNBA FIRST TEAM

Lauren Jackson (Seattle Storm) Forward-Center Tamika Catchings (Indiana Fever) Forward Sylvia Fowles (Chicago Sky) Center Cappie Pondexter (New York Liberty) Guard Diana Taurasi (Phoenix Mercury) Guard

2010 ALL-WNBA SECOND TEAM

Crystal Langhorne (Washington Mystics) Forward-Center Angel McCoughtry (Atlanta Dream) Forward-Center Tina Charles (Connecticut Sun) Center Sue Bird (Seattle Storm) Guard Katie Douglas (Indiana Fever) Guard

All-Rookie Team

Tina Charles (Connecticut Sun) Center Monica Wright (Minnesota Lynx) Guard/Forward Epiphanny Prince (Chicago Sky) Guard Kalana Greene (New York Liberty) Guard Kelsey Griffin (Connecticut Sun) Forward



2009

ALL-WNBA FIRST TEAM (SELECTED BY POSITION)

Forward Diana Taurasi (Phoenix Mercury)

Forward Tamika Catchings (Indiana Fever)

Forward/Center Lauren Jackson (Seattle Storm)

Guard Becky Hammon (San Antonio Silver Stars)

Guard Cappie Pondexter (Phoenix Mercury)

ALL-WNBA SECOND TEAM (SELECTED BY POSITION)

Guard/Forward Candace Parker (Los Angeles Sparks)

Forward Sophia Young (San Antonio Silver Stars)

Center Lisa Leslie (Los Angeles Sparks)

Guard Katie Douglas (Indiana Fever)

Guard Deanna Nolan (Detroit Shock)

WNBA Most Valuable Player presented by Kia Motors: Diana Taurasi (Phoenix Mercury)

Kim Perrot Sportsmanship Award: Kara Laweson (Sacramento Monarchs)

WNBA Coach of the Year: Marynell Meadors (Atlanta Dream)

WNBA Defensive Player of the Year: Tamika Catchings (Indiana Fever)

WNBA adidas Rookie of the Year: Angel McCoughtry (Atlanta Dream)

WNBA Most Improved presented by Kia Motors: Crystal Langhorne (Washington Mystics)

WNBA Sixth Woman of the Year presented by Kia Motors: DeWanna Bonner (Phoenix Mercury)

PEAK PERFORMERS

Scoring: Diana Taurasi (Phoenix Mercury)

Rebounding: Candace Parker (Los Angeles Sparks)

Assists: Sue Bird (Seattle Storm)

ALL-DEFENSIVE FIRST TEAM (SELECTED BY POSITION)

Forward Tamika Catchings (Indiana Fever)

Forward/Center Lauren Jackson (Seattle Storm)

Center/Forward Nicky Anosike (Minnesota Lynx)

Guard Tanisha Wright Seattle (Storm)

Guard Tully Bevilaqua Indiana (Fever)

ALL-DEFENSIVE SECOND TEAM (SELECTED BY POSITION)

Forward Sancho Lyttle (Atlanta Dream)

Forward Angel McCoughtry (Atlanta Dream)

Center Lisa Leslie (Los Angeles Sparks)

Guard/Forward Candace Parker (Los Angeles Sparks)

Guard Alana Beard (Washington Mystics)

Guard Deanna Nolan (Detroit Shock)

ALL-ROOKIE TEAM PRESENTED BY HANNS-G

Forward Angel McCoughtry (Atlanta Dream)

Guard/Forward DeWanna Bonner (Phoenix Mercury)

Guard Shavonte Zellous (Detroit Shock)

Guard Renee Montgomery (Minnesota Lynx)

Guard Marissa Coleman (Washington Mystics)



2008

ALL-WNBA FIRST TEAM (SELECTED BY POSITION)

Forward Candace Parker (Los Angeles Sparks)

Forward Sophia Young (San Antonio Silver Stars)

Center Lisa Leslie (Los Angeles Sparks)

Guard Diana Taurasi (Phoenix Mercury)

Guard Lindsay Whalen (Connecticut Sun)

ALL-WNBA SECOND TEAM (SELECTED BY POSITION)

Forward Asiha Jones (Connecticut Sun)

Forward Deanna Nolan (Detroit Shock)

Center Lauren Jackson (Seattle Storm)

Guard Becky Hammon (San Antonio Silver Stars)

Guard Sue Bird (Seattle Storm)

WNBA Most Valuable Player presented by T-Mobile: Candace Parker (Los Angeles Sparks)

Kim Perrot Sportsmanship Award: Vickie Johnson (San Antonio Silver Stars)

WNBA Coach of the Year presented by AOL.com: Mike Thibault (Connecticut Sun)

WNBA Defensive Player of the Year: Lisa Leslie (Los Angeles Sparks)

WNBA Rookie of the Year presented by HANNS-G: Candace Parker (Los Angeles Sparks)

WNBA Most Improved: Ebony Hoffman (Indiana Fever)

WNBA Sixth Woman of the Year: Candice Wiggins (Minnesota Lynx)

PEAK PERFORMERS

Scoring: Diana Taurasi (Phoenix Mercury)

Rebounding: Candace Parker (Los Angeles Sparks)

Assists: Lindsay Whalen (Connecticut Sun)

ALL-DEFENSIVE FIRST TEAM (SELECTED BY POSITION)

Forward Tamika Catchings (Indiana Fever)

Forward Sophia Young (San Antonio Silver Stars)

Center Lisa Leslie (Los Angeles Sparks)

Guard Tully Bevilaqua (Indiana Fever)

Guard Ticha Penicheiro (Sacramento Monarchs)

ALL-DEFENSIVE SECOND TEAM (SELECTED BY POSITION)

Forward Lauren Jackson (Seattle Storm)

Forward Rebekkah Brunson (Sacramento Monarchs)

Center Sylvia Fowles (Chicago Sky)

Guard Katie Smith (Detroit Shock)

Guard Deanna Nolan (Detroit Shock)

ALL-ROOKIE TEAM PRESENTED BY HANNS-G

Forward Candace Parker (Los Angeles Sparks)

Guard Candice Wiggins (Minnesota Lynx)

Center Sylvia Fowles (Chicago Sky)

Center Nicky Anosike (Minnesota Lynx)

Guard Matee Ajavon (Houston Comets)

Forward Amber Holt (Connecticut Sun)



2007

ALL-WNBA FIRST TEAM (SELECTED BY POSITION)

Forward Diana Taurasi (Phoenix Mercury)

Forward Penny Taylor (Phoenix Mercury)

Center Lauren Jackson (Seattle Storm)

Guard Becky Hammon (San Antonio Silver Stars)

Guard Deanna Nolan (Detroit Shock)

ALL-WNBA SECOND TEAM (SELECTED BY POSITION)

Forward Tamika Catchings (Indiana Fever)

Forward Sophia Young (San Antonio Silver Stars)

Center Tina Thompson (Houston Comets)

Guard Kaite Douglas (Connecticut Sun)

Guard Seimone Augustus (Minnesota Lynx)

WNBA MVP: Lauren Jackson (Seattle Storm)

Kim Perrot Sportsmanship Award: Tully Bevilaqua (Indiana Fever)

WNBA Coach of the Year presented by AOL.com: Dan Hughes (San Antonio Silver Stars)

WNBA Defensive Player of the Year: Lauren Jackson (Seattle Storm)

WNBA Rookie of the Year: Armintie Price (Chicago Sky)

WNBA Most Improved: Janel McCarville (New York Liberty)

WNBA Sixth Woman of the Year: Plenette Pierson (Detroit Shock)

PEAK PERFORMERS

Scoring: Lauren Jackson (Seattle Storm)
Rebounding: Lauren Jackson (Seattle Storm)
Assists: Becky Hammon (San Antonio Silver Stars)

ALL-DEFENSIVE FIRST TEAM (SELECTED BY POSITION)

Forward Alana Beard (Washington Mystics)

Forward Tamika Catchings (Indiana Fever)

Center Lauren Jackson (Seattle Storm)

Guard Deanna Nolan (Detroit Shock)

Guard Katie Douglas (Connecticut Sun)

ALL-DEFENSIVE SECOND TEAM (SELECTED BY POSITION)

Forward Rebekkah Brunson (Sacramento Monarchs)

Center Margo Dydek (Connecticut Sun)

Guard Loree Moore (New York Liberty)

Guard Tully Bevilaqua (Indiana Fever)

Guard Chelsea Newton (Sacramento Monarchs)

ALL-ROOKIE TEAM

Guard Armintie Price (Chicago Sky)

Forward Sidney Spencer (Los Angeles Sparks)

Guard Lindsey Harding (Minnesota Lynx)

Forward Camille Little (San Antonio Silver Stars)

Guard Marta Fernandez (Los Angeles Sparks)



2006

ALL-WNBA FIRST TEAM (SELECTED BY POSITION)

Forward Tamika Catchings (Indiana Fever) Forward Lauren Jackson (Seattle Storm)

Center Lisa Leslie Los (Angeles Sparks)

Guard Katie Douglas (Connecticut Sun)

Guard Diana Taurasi (Phoenix Mercury)

ALL-WNBA SECOND TEAM (SELECTED BY POSITION)

Forward Cheryl Ford (Indiana Fever)

Forward Shervl Swoopes (Los Angeles Sparks)

Center Tai McWilliams-Franklin (Connecticut Sun)

Guard Alana Beard (Washington Mystics)

Guard Seimone Augustus (Minnesota Lynx)

WNBA MVP: Lisa Leslie (Los Angeles Sparks)

Kim Perrot Sportsmanship Award: Dawn Staley (Houston Comets)

WNBA Coach of the Year presented by AOL.com: Mike Thibault (Connecticut Sun)

WNBA Defensive Player of the Year: Tamika Catchings (Indiana Fever)

WNBA Rookie of the Year: Seimone Augustus (Minnesota Lynx) WNBA Most Improved: Erin Buescher (Sacramento Monarchs)

PEAK PERFORMERS

Scoring: Diana Taurasi (Phoenix Mercury) Rebounding: Cheryl Ford (Detroit Shock) Assists: Nikki Teasley (Washington Mystics)

ALL-DEFENSIVE FIRST TEAM (SELECTED BY POSITION)

Forward Sheryl Swoopes (Houston Comets) Forward Tamika Catchings (Indiana Fever) Center Lisa Leslie (Los Angeles Sparks) Guard Tully Bevilagua (Indiana Fever) Guard Katie Douglas (Connecticut Sun)

ALL-DEFENSIVE SECOND TEAM (SELECTED BY POSITION)

Forward Cheryl Ford (Detroit Shock)

Forward Yolanda Griffith (Sacramento Monarchs)

Center Margo Dydek (Connecticut Sun)

Guard Alana Beard (Washington Mystics)

Guard Deanna Nolan (Detroit Shock)

ALL-ROOKIE TEAM

Sophia Young (San Antonio Silver Stars)

Monique Currie (Charlotte Sting)

Candice Dupree (Chicago Sky)

Seimone Augustus (Minnesota Lynx)

Cappie Pondexter (Phoenix Mercury)



2005

ALL-WNBA FIRST TEAM PRESENTED BY BUD LIGHT (SELECTED BY POSITION)

Forward Sheryl Swoopes (Houston Comets)

Forward Lauren Jackson (Seattle Storm)

Center Yolanda Griffith (Sacramento Monarchs)

Guard Deanna Nolan (Detroit Shock)

Guard Sue Bird (Seattle Storm)

ALL-WNBA SECOND TEAM PRESENTED BY BUD LIGHT (SELECTED BY POSITION)

Forward Tamika Catchings (Indiana Fever)

Forward Taj McWilliams-Franklin (Connecticut Sun)

Center Lisa Leslie (Los Angeles Sparks)

Guard Becky Hammon (New York Liberty)

Guard Diana Taurasi (Phoenix Mercury)

WNBA MVP: Sheryl Swoopes (Houston Comets)

KimPerrot Sportsmanship Award presented by Secret: Taj McWilliams-Franklin (Connecticut Sun)

WNBA Coach of the Year: John Whisenant (Sacramento Monarchs)

WNBA Defensive Player of the Year by Tampax: Tamika Catchings (Indiana Fever)

WNBA Rookie of the Year: Temeka Johnson (Washington Mystics)
WNBA Most Improved: Nicole Powell (Sacramento Monarchs)

BUD LIGHT PEAK PERFORMERS:

Scoring: Sheryl Swoopes (Houston Comets) Rebounding: Cheryl Ford (Detroit Shock)

Cascade Dish and Assist: Sue Bird (Seattle Storm)

ALL-DEFENSIVE FIRST TEAM (SELECTED BY POSITION)

Forward Sheryl Swoopes (Houston Comets)

Forward Tamika Catchings (Indiana Fever)

Center Yolanda Griffith (Sacramento Monarchs)

Guard Tully Bevilagua (Indiana Fever)

Guard Katie Douglas (Connecticut Sun)

ALL-DEFENSIVE SECOND TEAM (SELECTED BY POSITION)

Forward Lauren Jackson (Seattle Storm)

Forward Taj McWilliams-Franklin (Connecticut Sun)

Center Lisa Leslie (Los Angeles Sparks)

Guard Alana Beard (Washington Mystics)

Guard Deanna Nolan (Detroit Shock)

ALL-ROOKIE TEAM

Temeka Johnson (Washington Mystics)

Tan White (Indiana Fever)

Katie Feenstra (San Antonio Silver Stars)

Chelsea Newton (Sacramento Monarchs)

Kara Braxton (Detroit Shock)



2004

ALL-WNBA FIRST TEAM PRESENTED BY BUD LIGHT (SELECTED BY POSITION)

Forward Lauren Jackson (Seattle Storm)
Forward Tina Thompson (Houston Comets)

Center Lisa Leslie (Los Angeles Sparks)

Guard Diana Taurasi (Phoenix Mercury)

Guard Sue Bird (Seattle Storm)

ALL-WNBA SECOND TEAM PRESENTED BY BUD LIGHT (SELECTED BY POSITION)

Forward Tamika Catchings (Indiana Fever)

Forward Swin Cash (Detroit Shock)

Center Yolanda Griffith (Sacramento Monarchs)

Guard Nikki Teasley (Los Angeles Sparks)

Guard Nykesha Sales (Connecticut Sun)

WNBA MVP presented by General Motors: Lisa Leslie (Los Angeles Sparks)

Kim Perrot Sportsmanship Award presented by Secret: Teresa Edwards (Minnesota Lynx)

WNBA Coach of the Year: Suzie McConnell Serio (Minnesota Lynx)

WNBA Defensive Player of the Year by Tampax: Lisa Leslie (Los Angeles Sparks)

WNBA Rookie of the Year: Diana Taurasi (Phoenix Mercury)

WNBA Most Improved Player: Kelly Miller/Wendy Palmer (Indiana Fever/Connecticut Sun)

BUD LIGHT PEAK PERFORMERS

Scoring: Lauren Jackson (Seattle Storm)
Rebounding: Lisa Leslie (Los Angeles Sparks)

2003

ALL-WNBA FIRST TEAM PRESENTED BY BUD LIGHT (SELECTED BY POSITION)

Forward Lauren Jackson (Seattle Storm)
Forward Tamika Catchings (Indiana Fever)

Center Lisa Leslie (Los Angeles Sparks)

Guard Katie Smith (Minnesota Lynx)

Guard Sue Bird (Seattle Storm)

ALL-WNBA SECOND TEAM PRESENTED BY BUD LIGHT (SELECTED BY POSITION)

Forward Sheryl Swoopes (Houston Comets)

Forward Swin Cash (Detroit Shock)

Center Cheryl Ford (Detroit Shock)

Guard Nikki Teasley (Los Angeles Sparks)

Guard Deanna Nolan (Detroit Shock)

WNBA MVP presented by Chevy:

Kim Perrot Sportsmanship Award presented by Secret: Edna Campbell (Sacramento Monarchs)

WNBA Coach of the Year: Bill Laimbeer (Detroit Shock)

WNBA Defensive Player of the Year: Sheryl Swoopes (Houston Comets)

WNBA Rookie of the Year: Cheryl Ford (Detroit Shock)

WNBA Most Improved Player: Michelle Snow (Houston Comets)

BUD LIGHT PEAK PERFORMERS

Scoring: Lauren Jackson (Seattle Storm)

Rebounding: Chamique Holdsclaw (Washington Mystics)



WNBA | AWARD WINNERS

2002

ALL-WNBA FIRST TEAM PRESENTED BY BUD LIGHT (SELECTED BY POSITION)

Forward Tamika Catchings (Indiana Fever)

Forward Sheryl Swoopes (Houston Comets)

Center Lisa Leslie (Los Angeles Sparks)

Guard Sue Bird (Seattle Storm)

Guard Mwadi Mabika (Los Angeles Sparks)

ALL-WNBA SECOND TEAM PRESENTED BY BUD LIGHT (SELECTED BY POSITION)

Forward Tina Thompson (Houston Comets)

Forward Chamique Holdsclaw (Washington Mystics)

Center Tari Phillips (New York Liberty)

Guard Katie Smith (Minnesota Lynx)

Guard Shannon Johnson (Orlando Miracle)

WNBA MVP presented by Buick Rendezvous: Sheryl Swoopes (Houston Comets)

Kim Perrot Sportsmanship Award presented by AIG VALIC: Jennifer Gillom (Phoenix Mercury)

WNBA Coach of the Year: Marianne Stanley (Washington Mystics)

WNBA Defensive Player of the Year: Sheryl Swoopes (Houston Comets)

WNBA Rookie of the Year: Tamika Catchings (Indiana Fever)
WNBA Most Improved Player: Coco Miller (Washington Mystics)

BUD LIGHT PEAK PERFORMERS

Scoring: Chamique Holdsclaw (Washington Mystics)
Rebounding: Chamique Holdsclaw (Washington Mystics)

2001

ALL-WNBA FIRST TEAM PRESENTED BY BUD LIGHT (SELECTED BY POSITION)

Forward Katie Smith (Minnesota Lynx)

Forward Natalie Williams (Utah Starzz)

Center Lisa Leslie (Los Angeles Sparks)

Guard Janeth Arcain (Houston Comets)

Guard Merlakia Jones (Cleveland Rockers)

ALL-WNBA SECOND TEAM PRESENTED BY BUD LIGHT (SELECTED BY POSITION)

Forward Tina Thompson (Houston Comets)

Forward Chamique Holdsclaw (Washington Mystics)

Center Yolanda Griffith (Sacramento Monarchs)

Guard Ticha Penicheiro (Sacramento Monarchs)

Guard Tamecka Dixon (Los Angeles Sparks)

WNBA MVP presented by Buick Rendezvous: Lisa Leslie (Los Angeles Sparks)

Kim Perrot Sportsmanship Award presented by American General Financial Group: Sue Wicks (New York Liberty)

WNBA Coach of the Year: Dan Hughes (Cleveland Rockers)

WNBA Defensive Player of the Year: Debbie Black (Miami Sol)

WNBA Rookie of the Year: Jackie Stiles (Portland Fire)

WNBA Most Improved Player: Janeth Arcain (Houston Comets)

BUD LIGHT SHOOTING CHAMPIONS

Field Goal Percentage: Latasha Byears (Los Angeles Sparks)

Free Throw Percentage: Elena Baranova (Miami Sol)



WNBA | AWARD WINNERS

2000

ALL-WNBA FIRST TEAM PRESENTED BY BUD LIGHT (SELECTED BY POSITION)

Forward Sheryl Swoopes (Houston Comets)

Forward Natalie Williams (Utah Starzz)

Center Lisa Leslie (Los Angeles Sparks)

Guard Cynthia Cooper (Houston Comets)

Odard Cyntina Cooper (Houston Contets)

Guard Ticha Penicheiro (Sacramento Monarchs)

ALL-WNBA SECOND TEAM PRESENTED BY BUD LIGHT

Forward Katie Smith (Minnesota Lvnx)

Forward Tina Thompson (Houston Comets)

Center Yolanda Grifith (Sacramento Monarchs)

Guard Teresa Weatherspoon (New York Liberty)

Guard Betty Lennox (Minnesota Lynx)

Shannon Johnson (Orlando Miracle)

WNBA Defensive Player of the Year: Sheryl Swoopes (Houston Comets)

WNBA Coach of the Year: Michael Cooper, (Los Angeles Sparks)

WNBA MVP presented by Buick: Sheryl Swoopes (Houston Comets)

Kim Perrot Sportsmanship Award presented by American General: Suzie McConnell Serio (Cleveland Rockers)

WNBA Most Improved Player: Tari Phillips (New York Liberty)
WNBA Rookie of the Year: Betty Lennox (Minnesota Lynx)

American Express Small Business Services WNBA Entrepreneurial Achievement Award: Monica Lamb

(Houston Comets)

BUD LIGHT SHOOTING CHAMPIONS

Field Goal Percentage: Muriel Page (Washington Mystics) Free Throw Percentage: Jennifer Azzi (Utah Starzz)

1999

ALL-WNBA FIRST TEAM (SELECTED BY POSITION)

Forward Sheryl Swoopes (Houston Comets)

Forward Natalie Williams (Utah Starzz)

Center Yolanda Griffith (Sacramento Monarchs)

Guard Cynthia Cooper (Houston Comets)

Guard Ticha Penicheiro (Sacramento Monarchs)

ALL-WNBA SECOND TEAM

Forward Chamigue Holdsclaw (Washington Mystics)

Forward Tina Thompson (Houston Comets)

Center Lisa Leslie (Los Angeles Sparks)

Guard Teresa Weatherspoon (New York Liberty)

Guard Shannon Johnson (Orlando Miracle)

WNBA Defensive Player of the Year: Yolanda Griffith (Sacramento Monarchs)

WNBA Coach of the Year: Van Chancellor (Houston Comets)

WNBA MVP: Yolanda Griffith (Sacramento Monarchs)

WNBA Sportsmanship Award: Dawn Staley (Charlotte Sting)

WNBA Newcomer of the Year: Yolanda Griffith (Sacramento Monarchs)

WNBA Rookie of the Year: Chamique Holdsclaw (Washington Mystics)

American Express Small Business Services: WNBA Entrepreneurial Award: Dawn Staley (Charlotte Sting)



WNBA | AWARD WINNERS

BUD LIGHT SHOOTING CHAMPIONS

Field Goal Percentage: Muriel Page (Washington Mystics)
Free Throw Percentage: Eva Nemcova (Cleveland Rockers)

1998

ALL-WNBA FIRST TEAM (SELECTED BY POSITION)

Forward Tina Thompson (Houston Comets)
Forward Sheryl Swoopes (Houston Comets)
Center Jennifer Gillom (Phoenix Mercury)
Guard Suzie McConnell Serio (Cleveland Rockers)
Guard Cynthia Cooper (Houston Comets)

ALL-WNBA SECOND TEAM

Forward Eva Nemcova (Cleveland Rockers) Forward Cindy Brown (Detroit Shock) Center Lisa Leslie (Los Angeles Sparks) Guard Teresa Weatherspoon (New York Liberty) Guard Andrea Stinson (Charlotte Sting)

WNBA Defensive Player of the Year: Teresa Weatherspoon (New York Liberty)

WNBA Coach of the Year: Van Chancellor (Houston Comets)

WNBA MVP: Cynthia Cooper (Houston Comets)

WNBA Sportsmanship Award: Suzie McConnell Serio (Cleveland Rockers)
WNBA Newcomer of the Year: Suzie McConnell Serio (Cleveland Rockers)

WNBA Rookie of the Year: Tracy Reid (Charlotte Sting)

BUD LIGHT SHOOTING CHAMPIONS

Field Goal Percentage: Isabelle Fijalkowski (Cleveland Rockers)
Free Throw Percentage: Sandy Brondello (Detroit Shock)

1997

ALL-WNBA FIRST TEAM (SELECTED BY POSITION)

Forward Eva Nemcova (Cleveland Rockers)
Forward Tina Thompson (Houston Comets)
Center Lisa Leslie (Los Angeles Sparks)
Guard Cynthia Cooper (Houston Comets)
Guard Ruthie Bolton-Holifield (Sacramento Monarchs)

ALL-WNBA SECOND TEAM

Forward Wendy Palmer (Utah Starzz)
Forward Rebecca Lobo (New York Liberty)
Center Jennifer Gillom (Phoenix Mercury)
Guard Teresa Weatherspoon (New York Liberty)
Guard Andrea Stinson (Charlotte Sting)

WNBA Defensive Player of the Year: Teresa Weatherspoon (New York Liberty)

WNBA Coach of the Year: Van Chancellor (Houston Comets)

WNBA MVP: Cynthia Cooper (Houston Comets)

WNBA Sportsmanship Award: Haixia Zheng (Los Angeles Sparks)

BUD LIGHT SHOOTING CHAMPIONS

Eastern Conference: Andrea Congreaves (Charlotte Sting) Western Conference: Haixia Zheng (Los Angeles Sparks)




WNBA | 2017 WNBA OFFICIALS

2017 WNBA OFFICIALS

Last	First	Uniform #	Last	First	Uniform #
Barnett	Issac	16	Lukanich	Katie	36
Bird	Tiffany	25	Mauer	Tom	45
Blauch	Sue	4	Nunez	Tommy	30
Brewton	Eric	55	Pantoja	Brenda	43
Cissoko-Stephens	Fatou	15	Patillo	Toni	76
Cruse	Tiara	19	Price	Michael	39
Dawkins	Tony	24	Richardson	Randy	11
DeRosa	JB	14	Sago	Natalie	5
Flores	Cheryl	41	Smith	Billy	35
Forsberg	Maj	34	Smith	Jeffrey	53
Graham	Janetta	44	Sparrock	Kevin	49
Greene	Tim	46	Sterling	Jonathan	26
Gulbeyan	Roy	42	Tobin	Karleena	6
Hudson	Don	57	Voyard-Tadal	Vladimir	48
Humphrey	Daryl	8	Walker	Kurt	18
Jarrett	Byron	21	Wooten	Jeff	62







OPPONENTS | CHICAGO SKY & CONNECTICUT SUN



5500 W Howard St Skokie, IL 60077 Tel: 312-828-9550 Fax: 847-676-4303

Official Web Site: www.Chicagosky.net

Conference: Eastern

Arena: Allstate Arena (18,500) **Television:** WCIU, The U Too



Owner	Michael Alter
Chairman & Minority Owner	Margaret Stender
President/CEO	Adam Fox
Chief Financial Officer	Rommel Famatid
Vice President of Operations & Marketing	Michelle Henstock
General Manager/Head Coach	Amber Stokes
Assistant Coach	Carlene Mitchell
Assistant Coach	Carla D. Morrow
Strength & Conditioning Coach/Director of Basketball Operations	Ann Crosby
Athletic Trainer	Jess Cohen
Media and Communications Manager	Diana Sweis



1 Mohegan Sun Blvd. Uncasville, CT 06382 Tel: 860-862-4000

Fax: 860-862-4010

Official Web Site: www.connecticutsun.com

Conference: Eastern

Arena: Mohegan Sun Arena (9,518)

Radio: Webcast TV: TBD



Owner	The Mohegan Tribe
Chief Executive Officer/Governor	Mitchell Etess/
Vice President	Amber Cox
Head Coach/GM	Curt Miller
Assistant Coach	Steve Smith
Assistant Coach	Nicki Collen
Head Athletic Trainer	Jeremy Norman
Strength and Conditioning Coach	Tim Yuhas
Media Relations Manager	Bill Tavares
Publicist	Jen Hildebrand



OPPONENTS | INDIANA FEVER & LOS ANGELES SPARKS



125 S. Pennsylvania Street Indianapolis, Ind. 46204

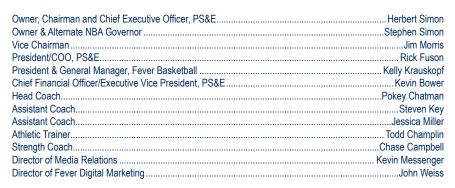
Tel: 317-917-2500 Fax: 317-917-2799

Official Web Site: www.FeverBasketball.com

Conference: Eastern

Arena: Bankers Life Fieldhouse (9,643 | 18,165 with balcony)

Radio: 1070 The Fan | TV: FOX Sports Indiana





865 S. Figueroa St. Suite 104 Los Angeles, CA 90017

Tel: 213-929-1300 Fax: 213 929-1325

Official Web Site: www.LASparks.com





Team Colors





OPPONENTS | MINNESOTA LYNX & NEW YORK LIBERTY



Target Center 600 First Avenue North Minneapolis, MN 55403

Tel: 612-673-1600 **Fax**: 612-673-8407


Official Web Site: www.lynxbasketball.com

Team Colors

> Team Colors

Conference: Western Arena: Xcel Energy Center Radio: KLCI106.1 FM (BOB 106)

TV: Fox Sports North





165 Mulberry Street Newark, NJ 07102


Tel: 212-564-9622 Fax: 212-465-6250

Official Web Site: www.nyliberty.com

Conference: Eastern

Arena: Prudential Center (18,500)

TV: MSG Network





OPPONENTS | PHOENIX MERCURY & SAN ANTONIO STARS



Arena: US Airways Center (9,629) **TV:** FOX Sports Arizona

201 E. Jefferson Street Phoenix, AZ 85004

Tel: 602-379-2000 **Fax:** 602-379-7540

Official Web Site: www.PhoenixMercury.com

Conference: Western



Managing Partner	Robert Sarver
Executive Vice President, General Manager	•
Vice President, Operations	
Head Coach and Vice President, Player Personnel	
Assistant Coach	Julie Hairgrove
Assistant Coach	Todd Troxel
Director of Player Development	Penny Taylor
Athletic Trainer	Alicia Yamamoto
Strength and Conditioning Coach	Jonathan Mak
Manager, Basketball Communications	Bryce Marsee



One AT&T Center Parkway San Antonio, TX 78219

Tel: (210) 444-5000 **Fax:** (210) 444-5699

Official Web Site: www.SASilverStars.com

Conference: Western

Arena: Freeman Coliseum (9,000)



Team Colors

TV: FOX Sports Southwest

Owner	San Antonio Spurs, LLC
Chairman/CEO	Juliana Hawn Holt
President/CEO	Rick Pych
General Manager	Ruth Riley
Head Coach	Vickie Johnson
Assistant Coach	Latricia Trammell
Assistant Coach	Joi Williams
Head Athletic Trainer	
Strength & Conditioning	Chrissy Stragisher
Communication Manager	Rebecca Sweat



OPPONENTS | SEATTLE STORM & DALLAS WINGS



3421 Thorndyke Ave. W. Seattle, WA 98119

Tel: 206-217-9622 Fax: 206-281-5817

Official Web Site: www.StormBasketball.com

Conference: Western Arena: Key Arena (9,686) Television: KONG 6/16 Radio: KPTK 1090 AM



Team Colors

Ownership	Force 10 Hoops LLC
President & GM	Alisha Valavanis
Head Coach	Jenny Boucek
Assistant Coach	Gary Kloppenburg
Assistant Coach	Ryan Webb
Head Athletic Trainer	
Basketball Operations	Talisha Rhea
Public Relations Manager	



500 E Border, Suite \$250 Arlington, Texas 76010

Tel: 817-469-9464

Official Web Site: www.dallaswingsbasketball.com

Conference: Western

Arena: College Park Center (7,000)

TV: FOX Sports Southwest



Team

Owner/Chairman	Bill Cameron
President/CEO	Greg Bibb
VP, Basketball Operations	
Head Coach	
Assistant Coach	Taj McWilliams-Franklin
Assistant Coach	Bridget Pettis
Athletic Trainer and Director of Basketball Operations	Allison Russell
Strength and Conditioning Coach	Danny Wardell
Basketball Communications Director	





Team





Tel: 202-628-3200 Fax: 202-661-5111

Official Web Site: www.WashingtonMystics.com

Conference: Eastern Television: TBD

Arena: Verizon Center (10,100)



Owner	Monumental Sports & Entertainment
Chairman	Ted Leonsis
President & Managing Partner	Sheila C. Johnson
General Manager & Head Coach	Mike Thibault
Assistant Coach	
Assistant Coach	Marianne Stanley
Director of Basketball Operations	Maria Giovannetti
Athletic Trainer	
Director of Corporate & Mystics Communications	Ketsia Colimon







McCAMISH PAVILION | GENERAL ARENA INFO

McCamish Pavilion (8,600) 965 Fowler St. NW Atlanta. GA 30318

The Atlanta Dream will play the 2017 season at its new home, McCamish Pavilion on the Georgia Tech campus. The arena opened in 2012, occupying the same footprint on the corner of 10th and Fowler Streets as the former Alexander Memorial Coliseum. The Dream is familiar with McCamish Pavilion, owning a 4-1 overall record in the building, including a 94-85 win over Seattle in the first round of the 2016 WNBA Playoffs.

FACTS

Capacity: approximately 8,600 (6935 court level, 1665 balcony level)

Grand Entrance: 10th and Fowler Streets.

Other Entrances: West entrance off Fowler Street, East entrance from main arena parking

Features: Center-hung scoreboard and video boards, mezzanine fascia ribbon boards, theatrical lighting,

primarily chairback seating, club area

DIRECTIONS FROM NORTH OF ATLANTA

Going South on I-75: Take exit 250 (16th St./14th St./10th St.), and follow through light at 14th St. Stay to the right and follow to 10th St., where the McCamish Pavilion is straight ahead. Turn right to access parking areas other than the main arena lot.

Going South on I-85: Exit at 17th St. (exit 84), stay to the left and follow ramp all the way to 10th St. The McCamish Pavilion will be in front of you. Take right on 10th St., then left on Fowler St. access parking on 8th St. or arena lot.

Going North on I-75/85: Take the 10th Street exit (250). Turn left on 10th Street and after you cross the bridge, the McCamish Pavilion will be on your left. Just past the arena, turn left at Fowler Street (first traffic light). Take first left at 8th Street and follow in.

VIA MARTA

Midtown Marta Station is located on the North/South line

DISABLED SEATING

McCamish Pavilion has numerous seating options for disabled and accessible seating needs guests. Contact the Atlanta Dream Box Office for more information concerning accessible seating availability and pricing.

For more information, please visit: http://dream.wnba.com/mccamishpavilion/



McCAMISH PAVILION | SEATING & TICKET INFO



For 2017 Atlanta Dream season, group or single-game tickets, please call 877-977-7729 or visit www.atlantadream.net.

10TH ANNIVERSARY SEASON

