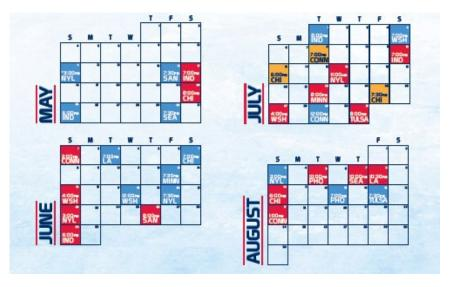
(*)(*)(*) 2 MEDIA GUIDE



2014 SCHEDULE







2

2014 SCHEDULE

TABLE OF CONTENTS

MEDIA

Media Information	6–7
Fact Sheet	8

FRONT OFFICE

Office Directory	
Owner Bios	
Front Office Bios	
Additional Staff Headshots	

MEET THE TEAM

Dream Roster & Pronunciations	
Head Coach Michael Cooper	17–18
Coaching Staff	19–20
Spotters Chart	
Players	

DREAM HISTORY

Key Dates	
All-Time Results	
Draft History	
All-Time Roster	
All-Time Transactions	
2013 Season in Review	
2012 Season in Review	
2011 Season in Review	
2010 Season in Review	
2009 Season in Review	
2008 Season in Review	
Regular Season Team Records	

WNBA

WNBA Fact Sheet	
WNBA Cares	
WNBA Timeline	
2014 WNBA Contacts	
WNBA Award Winners	
WNBA Court Diagram	
2014 Officials Roster	

TABLE OF CONTENTS

OPPONENTS

Chicago Sky	134
Connecticut Sun	134
Indiana Fever	135
Los Angeles Sparks	
Minnesota Lynx	136
New York Liberty	
Phoenix Mercury	
San Antonio Stars	
Seattle Storm	
Tulsa Shock	
Washington Mystics	
WNBA Team Map	140

PHILIPS ARENA

General Arena Information	142
Seating and Ticket Information	143





MEDIA

MEDIA I MEDIA INFORMATION

CONTACTS

For media information, credential/interview requests or questions, please contact Brad Gust at 404-915-3383 or brad.gust@atlantadream.net or Tonya Alleyne at 404-693-5181 or tonya.alleyne@atlantadream.net in the Dream Media Relations Department. The fax number is 678-510-7489.

MEDIA CREDENTIALS

All requests should be submitted in writing to the Dream Media Relations Department at least 24 HOURS PRIOR to the game you wish to cover (3 p.m. on Friday for Saturday or Sunday games) via e-mail. NO CREDENTIAL REQUESTS WILL BE HONORED ON GAME DAY. Credentials are issued to accredited members of the media who are on-assignment to cover a specific game. Please confirm all credentials with the Dream Media Relations Department prior to arriving at Philips Arena. Credentials may be picked up at the primary media entrance beginning 2.5 hours prior to game time. Credentials must be worn and visible at all times and are non-transferable.

MEDIA DIRECTIONS & PARKING - PHILIPS ARENA

Going north from the airport on I-75/85, take the World Congress Center/Andrew Young International Blvd. exit. Turn left at the end of the exit onto International. Proceed to Centennial Olympic Park Drive and take a left. At the corner of Marietta Street, take a right. At the third light (Baker St.) take a left, and then an immediate left onto the access road leading towards Philips Arena parking lots. Cross both sets of railroad tracks, go under the viaduct (as you go to the right), and follow the signs to Media Parking Lot A. If parking is not available in Lot A, proceed to Media Parking Lot B and you will find additional press parking at that location.

MEDIA ENTRANCE

Follow the same directions to Philips Arena, and the entrance is on Park Avenue West (located on the right) just before you get to Media Parking Lot A. The press room is located directly on the right as you enter the media will call entrance area.

MEDIA WORKROOM

The Dream Media Workroom is located to the right of the Media Entrance off Park Avenue West at Philips Arena. It will open 2.5 hours prior to tip-off. Press room usage is only available to those with a valid Dream media credential. Phone lines, fax service and wireless service are provided free of charge.

PRE AND POST GAME INTERVIEWS

In accordance with the WNBA policy, the Dream's and the visitor's locker rooms will be open to members of the media for 30 minutes ending one hour before the start of the game (e.g., media access will be granted from 5:30-6 p.m. for a 7 p.m. game). Locker rooms are opened to the media after the game following a 10-minute cooling down period and will remain open for 30 minutes. Players and coaches are available for interviews at those times. Only working members of the press with valid credentials will be admitted to the locker rooms. **ABSOLUTELY NO PHOTOGRAPHS OR CELL PHONE USE ALLOWED DURING MEDIA LOCKER ROOM ACCESS PERIOD.**

GAME NOTES AND STATISTICS

Pre-game press notes, media guides and line-up sheets will be available in the interview room prior to each game. Game statistics will be distributed to the working media twice during each half, as well as halftime and postgame. Postgame quotes and notes are distributed as quickly as possible following the game.

MEDIA I MEDIA INFORMATION

PHOTOGRAPHERS

Limited space is available for photographers along each baseline, with exact locations to be determined on game day. For the safety of the players and in accordance with league rules, photographers must remain seated at least four feet behind the baseline at all times. Use of a flash is prohibited. **ABSOLUTELY NO TRIPODS ALLOWED.** Photographers must stay in their designated areas and are asked to be considerate of print media and fans directly in their viewing area.

PRACTICE POLICY

The Dream will typically practice at Philips Arena from 2-5 PM. The final 30 minutes of each practice will be open to the media. Coaches and players will be available for brief interviews immediately after practice. Please contact the Dream Media Relations Department to confirm practice times, sites and the availability of players and coaches.





MEDIA I FACT SHEET

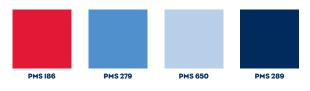
ADDRESS

ATLANTA DREAM 101 Marietta Street NW Suite 200 Atlanta, GA 30303 Tel: (877) 977-7729 Fax: (678) 510-7489

QUICK FACTS

Ticket Information: (877) 977-7729 Website: www.AtlantaDream.net Facebook: Facebook.com/AtlantaDream Twitter: @AtlantaDream Instagram: @AtlantaDream Conference: Eastern Arena: Philips Arena (10,056) TV: FOX Sports South and SportSouth

Team Colors



8



FRONT OFFICE

DREAM FRONT OFFICE I STAFF DIRECTORY

OWNERSHIP AND EXECUTIVES

Ownership	Dream Too LLC (Mary Brock and Kelly Loeffler)
	Angela Taylor
	Alton Byrd

BASKETBALL OPERATIONS

General Manager	Angela Taylor
Head Coach	
Assistant Coach	
Assistant Coach	
Athletic Trainer/Director of Basketball Operations	Kim Moseley
Video Coordinator/Basketball Operations Assistant	Camensky Bryson
Strength and Conditioning	
Team Physician	

BUSINESS OPERATIONS

Senior Director of Marketing and Communications Director of Finance and Administration	
Manager of Business Operations and Special Projects	Danielle Browne
Media Relations Manager	Brad Gust
Manager of Game Operations	Von Harris
Marketing and Social Media Manager	
Corporate Partnership & Activation Manager	Lauren Mitchell
Community Relations Manager	Jen Plante
Manager of Corporate Partnerships	Octavia Samuels
Corporate Partnership & Marketing Coordinator	Jennifer Culberson
Office Manager/Executive Assistant	Amber Hazell
Executive Assistant	Ginger Sanford
Graphic Designer	

TICKETS SALES AND SERVICE

Director of Ticket Sales and Service	Natalie White
Senior Ticket Operations Manager	Adam Shelton
Senior Account Executive	Christopher Stephens
Senior Account Executive	
Account Executive	Omega Boddie
Account Executive	Jamal Brown
Account Executive	Clyde Jackson
Account Executive	Christine Toth
Account Executive	Andrea Williams

BROADCAST AND MEDIA

TV Play-by-Play	Bob Rathbun
TV Analyst	LaChina Robinson
Team Photographer	

ENTERTAINMENT

Dance Team Coordinator	Joslynn Cooper
Mascot Coordinator	Jeremy Lega
Public Address Announcer	,,
In-Game Host	

DREAM FRONT OFFICE I OWNERS BIOS



MARY BROCK

Owner

Mary Rockett Brock joined the Atlanta Dream's ownership group in January 2011 and is an avid sports advocate. Brock serves on the Boards of Trustees of Usher's New Look Foundation and Spelman College, the Boards of Directors of the Atlanta Symphony Orchestra, Metro Atlanta Chamber and Horizons National, a program for underserved youth that focuses on the learning achievement gap with 36 affiliates across the country, and the Board of Advisors of the Winship Cancer Institute. Mary and her husband John have funded chairs in biomedical engineering at Emory University and Georgia Institute of Technology with a particular emphasis on cancer research. They support scholarships in the Department of Chemical

Engineering and have been active supporters of Georgia Tech Athletics, where they funded the major leadership gift for the Georgia Tech "John and Mary Brock Football Facility." A native of Moss Point, MS, Mary graduated summa cum laude from Miami University of Ohio, earning her Bachelor of Science in Science and Math Education and her Masters of Science Education in Curriculum Development. The Brocks, who grew up together on the Mississippi Gulf Coast, were married 45 years ago while John was a student at Georgia Tech, and moved to Atlanta eight years ago. Previously, they lived in Wilton, CT, and Cincinnati, OH, and a 10-year stint in Europe, living in Brussels, Belgium, and London. They have three children - Rebecca, John IV and Major - and five grandchildren - John V, Everett Mary, Leighton Annise, Lily Anise and Alexis Noelle.



KELLY LOEFFLER

Owner

Kelly Loeffler is Senior Vice President of Corporate Communications, Marketing and Investor Relations at IntercontinentalExchange Group, Inc. (NYSE: ICE). Ms. Loeffler is responsible for ICE's investor relations program, public relations, corporate communications, global marketing, and brand strategy. Prior to joining ICE in 2002, Ms. Loeffler managed investor relations at Crossroads Investment Advisers, L.P., a private equity firm. She held equity research roles at William Blair & Company and Citi Global Asset Management. Ms. Loeffler began her career in the automotive industry, holding operations and marketing roles at Toyota Motor Sales, USA and Lexus Motor Sales, USA. Ms. Loeffler is also co-owner and co-

chairman of the WNBA Atlanta Dream, the first women-owned professional sports team in Georgia. As a result of her own positive experiences gained through athletic participation, she is an advocate of combining education and sports to contribute to the success of young people from the classroom to the workplace. Ms. Loeffler is a member of the Board of Directors of the Metropolitan Atlanta Chapter of the American Red Cross, the Board of Trustees of the Georgia Research Alliance, and a member of the Boards of Central Atlanta Progress, the Atlanta Symphony Orchestra, Skyland Trail and the Atlanta Sports Council. She also serves on the Advisory Board of the Gene Siskel Film Center in Chicago. Ms. Loeffler earned a Bachelor of Science in Business Administration from the University of Illinois and an MBA at the Kellstadt Graduate School of Business at DePaul University. She is a CFA charterholder.

DREAM FRONT OFFICE I FRONT OFFICE BIOS



ANGELA TAYLOR

Executive Vice-President and General Manager

Angela Taylor was named the team's Executive Vice-President and General Manager on Jan. 21, 2014. Taylor previously served as Vice-President and General Manager for the Washington Mystics for two seasons (2009-10) and Vice-President of Business Operations for the Minnesota Lynx (2006-08), and is currently the Owner and President of NetWorks Sports Consulting. A 17-year veteran of the sports industry, Taylor founded NetWorks Sports Consulting, LLC in 2009. The firm focuses its efforts primarily in the sports and entertainment, technology and non-profit industries and specializes in strategic planning, brand development and event management. In the second of Taylor's two years as Vice-President

and General Manager of the Mystics, Washington finished 22-12 for the best record and first 20-win season in franchise history, while claiming the Eastern Conference regular season championship. Prior to her role in Washington, Taylor was named Vice-President of Business Operations with the Minnesota Lynx in July 2006. She continued in that role through the 2008 season before joining the Mystics. Taylor previously spent 10 seasons with the WNBA League Office based in New York City, most recently as Senior Director, Player Personnel. In that role, she implemented and oversaw the league's regional scouting program, supervising the scouting team in the identification and evaluation of elite players. In addition, she helped identify collegiate and international women's basketball players for the league's annual draft. Prior to joining the WNBA league offices, Taylor served as an assistant coach at Stanford University and Texas A&M University, and also coached at the University of Arizona. While at Stanford, she helped guide the Cardinal to back-to-back Final Four appearances in 1996 and 1997. Taylor graduated from Stanford in 1993 with a Bachelor of Arts degree in Economics and earned her MBA at New York University's Stern School of Business in May 2002. She helped quide the Stanford women's basketball team to two NCAA national championships (1990, 1992), three NCAA Final Fours (1990-92) and one Sweet Sixteen appearance (1993), while serving as a co-captain for the 1992-93 squad. In 2006, Taylor co-founded The CHANCE Foundation, an organization whose mission is to Create Hope and Access for our Nation's Children through Education..



ALTON BYRD

Chief Revenue Officer

Alton Byrd, a former Columbia University and British basketball league standout, was named Chief Revenue Officer of the Atlanta Dream on Sept. 9, 2013. In his current role, he oversees the areas of Corporate Partnerships, Marketing, Community Relations and Ticket Sales. Prior to joining the Dream, Byrd was the chief executive officer of Sacramento sports marketing firm Clear Focus Marketing, and spent the previous decade focusing on sports marketing, business coaching and consulting. A star guard and three-time captain of Columbia University's basketball squad in the late 1970s, Byrd was named the nation's best college player under six feet (he's 5-9) in 1979. He still holds Columbia's record for career assists with 526 and is a member of the

university's athletic hall of fame. After an injury cut short his prospects in the NBA – he was a 10th round pick of the Boston Celtics in 1979 – Byrd took a job with IMS International, a market research firm in London, and also began playing for Crystal Palace basketball club. He spent 17 years playing in various Europa Cup competitions for clubs including Murray International, Manchester United and Kingston. Byrd is the only player in British basketball history to earn honors as national player of the year and playoff MVP four times. He worked as GM for the NFL's London Monarchs while in England, and also worked as vice president of strategic alliances with the Sacramento Kings organization stateside. He serves on the boards of numerous non-profits devoted to community development.

DREAM FRONT OFFICE I FRONT OFFICE BIOS



TONYA ALLEYNE

Senior Director of Marketing and Communications

Tonya Alleyne serves as Senior Director of Marketing and Communications and is in her seventh season with the Atlanta Dream. Prior to joining the Dream, Alleyne served as the head women's basketball coach of the San Diego City College Knights. She also served as the Media Relations Director for the Richmond Rage of the American Basketball League. Alleyne began her coaching career in 1994 at Arcadia University, a Division III school located in Glenside, Pennsylvania where she served as both head basketball coach and admissions counselor. She has also served as an assistant at the University of South Carolina where she was responsible for the team's marketing and community relations programs, schedul-

ing, equipment, scouting, academics and summer camps. Alleyne then spent three seasons as an assistant coach at Fresno State University where her responsibilities included recruiting, coordinating team travel, scheduling, scouting, and conditioning. Alleyne began her coaching career following a successful collegiate playing career at Seton Hall University from 1987-1991. Alleyne ranks in seven different statistical categories in the Seton Hall record books, including seventh in there-point field goals made (44) and attempted (124), eighth in assists (312), and ninth in free-throw percentage (.732). Alleyne earned her bachelor's degree in Communications and a Master of Arts degree in Corporate and Public Communication from Seton Hall.



JEREMY LEE

Director of Finance and Administration

Jeremy Lee joined the Atlanta Dream at the beginning of the 2012 season after spending 10 years managing the financial operations for organizations in Florida, Georgia and South Carolina. In his current role, Jeremy oversees all accounting/finance, human resources, information technology and office management functions. Jeremy came to the Dream from Can You Imagine, a Marietta-based organization that provides marketing materials to apartments nationwide, where he served as Director of Finance. Prior to that, Jeremy handled cash management and financial reporting for a South Carolina utility and served as the Accounting Chair for the local Relay for Life. Jeremy also served as Finance Manager for a

central Florida ownership group that focused on property development and arena football. Jeremy graduated cumme laude from Valdosta State University with a degree in Business Management and earned his MBA with honors through the Georgia WebMBA program in 2008. Jeremy lives in Woodstock with his wife and two children.



NATALIE WHITE

Director of Ticket Sales and Service

From a decorated basketball career at Florida A&M University to a successful career as an executive in the sports industry, Natalie White has always possessed a strong drive and passion for athletics. The three-time All-MEAC honoree guided the Rattlerettes to two regular season conference titles and the 1995 MEAC Championship, named the MEAC Rookie of the Year in 1992, MEAC Player of the Year in 1995 and was inducted into the Mid-Eastern Athletic Conference (MEAC) Hall of Fame in 2010. Natalie currently holds the NCAA Division I record with 624 career steals. The Fort Valley, Ga., native earned both her Bachelor of Science and Master of Science in Sports Management from Florida A&M University which

helped propel her into a 10-year career with sport retail powerhouse, NIKE. With NIKE, Natalie earned numerous awards and recognition, including the company's prestigious EKIN of the Year in 2005, the highest achievement recognized for exuding NIKE's principles and brand. Always an advocate for the advancement of women's athletics, Natalie joined the WNBA's Atlanta Dream in 2009, where she currently serves as the Director of Ticket Sales and Service. Natalie also hosts her annual "Natalie White Basketball Camp" at Fort Valley State University.

DREAM FRONT OFFICE I ADDITIONAL STAFF

BUSINESS OPERATIONS

ATLANTA DREAM



Danielle Browne Mgr. of Business Operations and Special Projects



Brad Gust Media Relations Manager



Von Harris Game Operations Manager



Alex Kotz Marketing & Social Media Manager



Lauren Mitchell Corporate Partnership & Activation Manager





Jen Plante Community Relations Manager



Octavia Samuels Manager of Corporate Partnerships



Jennifer Culberson Corporate Partnership & Marketing Coord.



Amber Hazell Office Manager/ **Executive Assistant**

SAI FS



Ginger Sanford Assistant to the CEO



Kyle Parker Graphic Designer



Adam Shelton Senior Ticket **Operations Manager**



Christopher Stephens Senior Account Executive



Clorise White Senior Account Executive



Account Executive



Omega Boddie Account Executive



Andrea Williams Account Executive



Jamal Brown Account Executive



Clvde Jackson

Account Executive













MEET THE TEAM

MEET THE TEAM I ROSTER & PRONUNCIATIONS

2014 ATLANTA DREAM ROSTER

DREAM NUMERICAL ROSTER

#	Player	Pos.	Ht.	Wt.	Birth Date	From	Exp.
3	Inga Orekhova	G	6-2	160	11/10/89	South Florida	R
5	Jasmine Thomas	G	5-9	145	09/30/89	Duke	3
8	Swin Cash	F	6-1	162	09/22/79	Connecticut	12
9	Céline Dumerc	G	5-6	132	07/09/82	France	R
10	Matee Ajavon	G	5-8	160	05/07/86	Rutgers	6
13	Aneika Henry	F-C	6-4	192	02/13/86	Florida	2
14	Erika de Souza	С	6-5	190	03/09/82	Brazil	8
15	Tiffany Hayes	G	5-10	155	09/20/89	Connecticut	2
20	Sancho Lyttle	F	6-4	175	09/20/83	Houston	9
21	Amanda Thompson	F	6-1	180	11/18/87	Oklahoma	1
23	Shoni Schimmel	G	5-9	161	05/04/92	Louisville	R
31	Nadia Gomes Colhado	С	6-4	196	02/25/89	Brazil	R
35	Angel McCoughtry	G-F	6-1	160	09/10/86	Louisville	5

DREAM ALPHABETICAL ROSTER

#	Player	Pos.	Ht.	Wt.	Birth Date	From	Exp.
10	Matee Ajavon	G	5-8	160	05/07/86	Rutgers	6
8	Swin Cash	F	6-1	162	09/22/79	Connecticut	12
31	Nadia Gomes Colhado	С	6-4	196	02/25/89	Brazil	R
14	Erika de Souza	С	6-5	190	03/09/82	Brazil	8
9	Céline Dumerc	G	5-6	132	07/09/82	France	R
15	Tiffany Hayes	G	5-10	155	09/20/89	Connecticut	2
13	Aneika Henry	F-C	6-4	192	02/13/86	Florida	2
20	Sancho Lyttle	F	6-4	175	09/20/83	Houston	9
35	Angel McCoughtry	G-F	6-1	160	09/10/86	Louisville	5
3	Inga Orekhova	G	6-2	160	11/10/89	South Florida	R
23	Shoni Schimmel	G	5-9	161	05/04/92	Louisville	R
5	Jasmine Thomas	G	5-9	145	09/30/89	Duke	3
21	Amanda Thompson	F	6-1	180	11/18/87	Oklahoma	1

DREAM COACHING STAFF

Head Coach: Michael Cooper (University of New Mexico) Assistant Coach: Karleen Thompson (University of Southern California) Assistant Coach: Teresa Edwards (Georgia) Athletic Trainer/Director of Basketball Operations: Kim Moseley (University of Southern Mississippi) Video Coordinator/Basketball Operations Assistant: Camensky Bryson (University of Memphis)

PRONUNCIATION GUIDE:

Matee Ajavon (mah-TEE AAH-zhuh-vahn) Nadia Colhado (cohl-YAH-doh) Erika de Souza (de-SOH-za) Céline Dumerc (seh-LEEN doo-MAIRK Aneika Henry (uh-NEEK-uh) Sancho Lyttle (SAN-choh) Angel McCoughtry (mc-CAW-tree) Inga Orekhova (ore-ek-HOH-vah) Shoni Schimmel (SHOH-nee)

MEET THE TEAM I MICHAEL COOPER



MICHAEL COOPER

Head Coach

Former NBA player and WNBA champion coach Michael Cooper is in his first season as Head Coach of the Atlanta Dream. Cooper was a five-time NBA Champion as a player with the Los Angeles Lakers, and led the Los Angeles Sparks to two WNBA titles as the team's head coach.

Cooper is one of the most successful coaches in WNBA history, ranking second in career winning percentage (.663) and sixth in career victories (167) entering the 2014 season. He is the last WNBA head coach to have led his team to

back-to-back league titles, winning the 2001 and 2002 championships in Los Angeles.

Cooper comes to the Dream after spending the past four seasons (2009-13) as the head coach of the women's basketball team at the University of Southern California, compiling a record of 72-57 (.558). Prior to that, he had two stints as head coach of the Sparks, amassing a record of 167-85 (.663) over eight seasons (2000-04, 2007-09), including a 25-13 (.658) playoff record. He guided the Sparks to three Western Conference titles and reached the conference finals six times.

After one season as an assistant coach for the Sparks, Cooper took over as head coach in 2000 and in his first season, led the team to a 28-4 record while being named the WNBA Coach of the Year. He then guided the team to WNBA Championships in 2001 and 2002, and reached the WNBA Finals again in 2003 before losing to Detroit. His second stint with the Sparks included two more trips to the Western Conference Finals in 2008 and 2009.

Cooper's association with Los Angeles started when he spent his entire 12-year (1979-90) NBA career with the Lakers, helping the "Showtime" Lakers to five NBA titles (1980-82-85-87-88). Known for his defensive provess, he was named to the NBA All-Defensive Team eight times – including five first team selections – and was the league's Defensive Player of the Year in 1987.

Cooper finished his career ranked in the Lakers' top 10 in games played (873), minutes played (23,635), 3-point field goals (428), steals (1,033), blocked shots (523), assists (3,666), defensive rebounds (2,028) and free throw percentage (.833). He also spent one season playing professionally in Italy in 1991 with Pallacanestro Virtus Roma.

Following his playing career, Cooper served as a special assistant to Lakers general manager Jerry West for three years before joining the Lakers' coaching staff for four seasons (1994-97).

Cooper ended his first stint with the Sparks to return to the NBA in 2005 as an assistant with the Denver Nuggets, and spent part of that season serving as interim head coach. He then became the head coach of the NBA Development League's Albuquerque Thunderbirds for two seasons (2005-07), winning the NBA D-League Championship in 2006 and posting a 50-48 (.510) regular-season record.

Cooper attended Pasadena (Calif.) High and then Pasadena City College before starring at New Mexico, where he made the All-Western Athletic Conference first team as a senior in 1978. He was selected to the Lobo Hall of Honor in 1992.

Cooper has also been recognized for his community efforts off the court. During the 1985-86 season, Cooper, along with New York's Rory Sparrow, was selected by the Pro Basketball Writer's Association as the recipient of the J. Walter Kennedy Citizenship Award. Cooper was also honored with the Commitment to Excellence Award during the 2007 Los Angeles Sports Fans Choice Awards.

MEET THE TEAM I MICHAEL COOPER

COOPER CAREER FILE

WNBA HEAD COACHING RECORD

Season	Team	Finish	W-L	Pct.
2000	LA Sparks	1st/West	28-4	.875
2001	LA Sparks	1st/West	28-4	.875
2002	LA Sparks	1st/West	25-7	.781
2003	LA Sparks	1st/West	24-10	.706
2004	LA Sparks	1st/West	14-6*	.700
2007	LA Sparks	7th/West	10-24	.294
2008	LA Sparks	3rd/West	20-14	.588
2009	LA Sparks	3rd/West	18-16	.529
Totals (8 years)			167-85	.663

WNBA PLAYOFF RECORD AS HEAD COACH

Season	Team	W-L	Pct.
2000	LA Sparks	2-2	.500
2001	LA Sparks	6-1	.857
2002	LA Sparks	6-0	1.000
2003	LA Sparks	5-4	.756
2008	LA Sparks	3-3	.500
2009	LA Sparks	3-3	.500
Totals (6 years)		25-13	.658

WNBA ASSISTANT COACHING RECORD

Season	Team	Finish	W-L	Pct.
1999	LA Sparks	2nd/West	20-12	.625
Totals (1	year)		20-12	.625

NBA HEAD COACHING RECORD*

Season	Team	Finish	W-L	Pct.
2004-05	Denver Nuggets	N/A	4-10	.286
Totals (1)	/ear)		4-14	.286

NBA ASSISTANT COACHING RECORD*

Season	Team	Finish	W-L	Pct.
1993-94	LA Lakers	9th/West	5-11*	.313
1994-95	LA Lakers	5th/West	48-34	.585
1995-96	LA Lakers	4th/West	53-29	.646
1996-97	LA Lakers	4th West	56-26	.683
2004-05	Denver Nuggets	7th/West	45-23	.662
Totals (4 years)			15-5	.750

NBA D-LEAGUE HEAD COACHING RECORD

Season	Team	Finish	W-L	Pct.
2005-06	Albuquerque	2nd*	26-22	.542
2006-07 * Won D-Leag	Albuquerque gue title in playoffs	3rd/West	24-26	.480

Totals (2 years) 50-48 .510

COLLEGE HEAD COACHING RECORD

Season	Team	W-L	Pct.
2009-10	USC	19-12	.613
2010-11	USC	24-13	.649
2011-12	USC	18-12	.600
2012-13	USC	11-20	.355
Totals (4	years)	72-57	.558

TIMELINE

1991-94	LA Lakers Special Assistant
1994-97	LA Lakers Assistant Coach
1999	LA Sparks Assistant Coach
2000-04	LA Sparks Head Coach
2004-05	Denver Nuggets Assistant Coach*
2005-07	Albuquerque Thunderbirds Head Coach
2007-09	LA Sparks Head Coach
2009-13	USC Head Coach
2014-	Atlanta Dream Head Coach

*NOTES

Cooper joined the Lakers as an assistant coach with just 16 games remaining in the 1993-94 season when Magic Johnson was appointed as the team's head coach.

Cooper served as head coach of the LA Sparks for the first 20 games of the 2004 season before leaving to take a job with the Denver Nuggets.

Cooper served as the Nuggets' interim head coach during a portion of the 2004-05 season. He was elevated to that position on Dec. 28, 2004 - 24 games into the season - and was interim head coach for 14 games before returning to an assistant coach position on Jan. 27, 2005, following the hiring of George Karl as head coach.

MEET THE TEAM I COACHING STAFF



KARLEEN THOMPSON

Assistant Coach

Karleen Thompson is in her first season as an assistant coach with the Atlanta Dream. She previously served as an assistant under Michael Cooper with the Los Angeles Sparks from 2002-04. Thompson came to the Dream after serving as Assistant Coach and Defensive Coordinator at Clemson University for three seasons from 2010-13. Prior to that she spent 12 years in the WNBA, including serving as the head coach and general manager of the Houston Comets from two seasons from 2007-08, posting a record of 30-38. She was promoted to that position after serving as an assistant coach with the Comets the two prior seasons. Before coaching with the Comets, Thompson spent eight years in the Los Angeles

Sparks organization. She joined the Sparks in 1997 and was promoted to assistant coach in 2002. In 2004, she served as interim co-head coach following the mid-season departure of Cooper to join the staff of the Denver Nuggets of the NBA. She helped guide the Sparks to an 11-3 record over the final 14 games of the regular season, clinching the league's best overall mark (25-9). Thompson helped the Sparks to WNBA titles in 2001 and 2002 and served as an assistant on the Western Conference All-Star for two seasons (2002, 2003). She was also an assistant coach for the WNBA Select Team that captured second place in the FIBA Women's World Cup 2003 which was held in Samara, Russia. Thompson also served as an assistant coach for Spartak Moscow in the Moscow region from 2006-07. Thompson is a 1997 graduate of the University of Southern California, where she lettered in basketball for two seasons on a Trojan team that featured Lisa Leslie and Tina Thompson. Thompson began her collegiate career at Contra Costa College in Northern California, where she was a Kodak All-American and later earned a spot in the Junior College Hall of Fame. Thompson was a highly-recruited three-sport athlete at Snyder (Texas) High School in basketball, volleyball and track, earning High School All-State honors in all three sports. Thompson is the proud mother of two daughters, Ayesha and Keisha.



TERESA EDWARDS

Assistant Coach

Five-time Olympian Teresa Edwards is in her first season as an assistant coach with the Dream. Edwards, who was enshrined in the Naismith Memorial Basketball Hall of Fame in 2011, has a coaching resume that includes a stint with the Tulsa Shock in 2011 when she was promoted from assistant coach to interim head coach for the final 23 games of the season, and one season (2007) as an assistant coach with the Minnesota Lynx. She also served as the Shock's Director of Player Personnel in 2011 and has most recently been serving as a speaker and sport clinician for Dream Faith Productions. But Edwards is best known for her accomplishments on the court, as she is widely considered one of the greatest female

athletes of all-time. In fact, Sports Illustrated named her the No. 22 greatest female athlete – and No. 2 basketball player – of the 20th century. Edwards is the most decorated Olympic basketball player ever, having won four gold medals and one bronze. A four-time USA Basketball Female Athlete of the Year, she became the youngest Olympic women's basketball gold medalist in 1984 after her sophomore season at Georgia, and in her final Olympics in 2000, became the oldest player to win a gold medal in women's basketball. USA Basketball teams with her on the roster compiled an overall record of 205-14, for a 93.6 winning percentage. Edwards enjoyed a successful professional career, playing for teams in Italy, Japan, Spain, France and Russia before occupying a formative role in the advent of professional leagues in the U.S. Edwards was a member of the ABL's board of directors and served as a player/coach for the Atlanta Glory. She wrapped up her playing career with the WNBA's Minnesota Lynx in 2003 and 2004, and in 2004, received the WNBA's Kim Perrot Sportsmanship Award. In 2011, Edwards was inducted into the Naismith Basketball Hall of Fame, which is just one of eight Halls of Fame to include her. She was a member of the inaugural class for UGA's all-sports Circle of Honor in 1995, was inducted into the State of Georgia's Sports Hall of Fame in 2001, the National High School Sports Hall of Fame in 2002, the Grady County (Ga.) Sports Hall of Fame in 2009, the U.S. Olympic Hall of Fame in 2009, the Women's Basketball Hall of Fame in 2010 and the FIBA Hall of Fame in 2013. Edwards was a two-time All-American at Georgia, finishing of Fame in 2010 and the FIBA Hall of Fame in 2013. Edwards was a two-time All-American at Georgia, finishing of Fame in 2010 and the FIBA Hall of Fame in 2013. Edwards was a two-time All-American at Georgia, finishing of Fame in 2010 and the FIBA Hall of Fame in 2013. Edwards was a two-time All-American at Georgia, finishing of Fame in 2010 and the FIBA Hall of Fame in 201

MEET THE TEAM I COACHING STAFF

her collegiate career with 1,989 points, 653 assists and 342 steals. She led Georgia to its first Final Four in 1983 and a national runner-up finish in 1985. Georgia compiled a 116-17 record during her four seasons in Athens and won three Southeastern Conference titles. In 2011, Edwards received the NCAA Silver Anniversary Award, which annually recognizes distinguished individuals on the 25th anniversary of the conclusion of their college athletics careers. Edwards was a four-year starter at Cairo High School, and in her junior and senior years, the Syrupmaids were 58–3. She scored 1,982 points in her high school career, and was honored as the Georgia High School Player of the Year in 1982.



MICHAEL DOUGLAS

Head Athletic Trainer

Michael Douglas begins his first season with the Dream after spending the past three seasons as the Head Athletic Trainer for the Santa Cruz Warriors of the NBA's Development League, while also serving as the President of the NBA D-League's Athletic Trainer Association. Prior to his stint in Santa Cruz, Douglas spent three seasons with the D-League's Reno Bighorns, and had also previously worked with the D-League's Albuquerque Thunderbirds. Douglas also spent time as the Athletic Trainer for Men's Basketball for N.J.I.T., and was Director of Sports Medicine and Head Athletic Trainer for the WNBA's Houston Comets in 2007. He also spent three seasons as the Memphis Grizzlies' Assistant Trainer, Strength

and Conditioning Assistant and Equipment Manager, after serving as Head Trainer in the International Basketball League. Douglas worked four seasons as an intern with the Buffalo Bills of the NFL, as a Graduate Assistant at Morehouse College, and a Student Assistant with USA Women's Basketball during the 1996 Olympic Games in Atlanta. Douglas holds a Bachelor's degree in health and physical education from Morehouse College and a Master's degree in exercise physiology from Life University, and is currently working on his Doctorate in Athletic Training from the University of Idaho. He is also an Officer in the United States Navy Reserve.



CAMENSKY BRYSON

Video Coordinator/Coordinator of Basketball Operations

Camensky Bryson is in his sixth season as the Dream's Video Coordinator, and his first as Basketball Operations Assistant. Bryson has also worked as a locker room attendant for the Atlanta Hawks since 2008, and has freelanced as an NBA Digital Media Logger for Turner Broadcasting since 2010. Prior to joining the Dream, Bryson previously worked as an Event Coordinator for Cobb Galleria Centre from 2007-08, and was an Event Operations Intern for the Women's Basketball Coaches Association in the spring of 2008. Bryson received his bachelor's degree in Sports and Leisure Studies from the University of Memphis in 2004, and received a master's degree from Memphis in Sports and Leisure Commerce

in 2006. During his time at Memphis, he worked as a staff assistant in the school's athletic department from 2000-07, working in the areas of compliance, CHAMPS Life Skills, development and facility/event management, while also working as a liaison for the 2005 and 2006 Nike River City Classics. He also served on the Memphis Student-Athlete Advisory Board and was one of just five recipients of the John McLendon Memorial Minority Postgraduate Scholarship Award from the National Association of Collegiate Directors of Athletics.



#3 INGA OREKHOVA



#4 SWIN CASH



5 JASMINE THOMAS



MEET THE TEAM I SPOTTERS CHART

#9 CÉLINE DUMERC



10 MATEE AJAVON



#13 ANEIKA HENRY



#14 ERIKA de SOUZA



#15 TIFFANY HAYES



#20 SANCHO LYTTLE



#21 AMANDA THOMPSON



#23 SHONI SCHIMMEL



#31 NADIA GOMES COLHADO



#35 ANGEL McCOUGHTRY

COACHING STAFF



MICHAEL COOPER Head Coach



KARLEEN THOMPSON Assistant Coach



TERESA EDWARDS Assistant Coach

21



MICHAEL DOUGLAS Head Athletic Trainer



CAMENSKY BRYSON Video Coordinator/Coordinator of Basketball Operations



MEET THE TEAM I PLAYERS



#ID MATEE AJAVON

Pos.	Ht.	Wt.	Birth Date	College	Exp.
Guard	5-8	160	5/7/86	Rutgers	6

WNBA TRANSACTIONS: Selected in the first round by the Houston Comets with the No. 5 overall pick in the 2008 WNBA Draft ... Selected second overall by the Washington Mystics in the dispersal draft following the 2008 season ... Re-signed by the Mystics on March 6, 2012 ... Traded to the Atlanta Dream on March 12, 2014.

2013 WNBA SEASON: Played in all 34 games, starting 27 ... Averaged 8.9 points and 2.9 assists ... Scored in double figures 13 times, including a season-high 20 July 31 vs. New York ... had a career-high eight assists Aug. 11 vs. Connecticut.

2012 WNBA SEASON: Played in 33 games, starting 22 ... Averaged 7.9 points, 2.0 assists and 1.6 steals per contest ... Ranked ninth in the league in steals, and had a career-best seven May 30 at Minnesota ... Led team and ranked 17th in the league in free throw percentage (.827).

2011 WNBA SEASON: Ranked second on the team and 11th in the league in scoring with 14.7 points per game ... Scored in double figures in all but seven games, including seven games with 20+ points and one with 30+ ...Led the Mystics in scoring in eight games and assists in 15 games ... Contributed 3.1 assists per game ... Finished seventh in the league collecting 1.68 steals per game and set a then-career high with five steals against Phoenix on July 15...Finished 17th in the league in free throw percentage (.829) ... Scored her 1,000th career point in a 91-81 win over New York on August 6.

2010 WNBA SEASON: Appeared in every game ... Averaged 5.9 points per game in the regular season ... Ranked third in the league in steals per 40 minutes (3.06) ... Averaged 18.0 points in the post-season in two games, shooting .440 from the field and .750 from the free throw line.

2009 WNBA SEASON: Played in every game ... Started in four games ... Averaged 8 .0 points per game ... Averaged 17.3 minutes per game ... Scored a new career high 32 points against the Chicago Sky on Sept. 4... Shot 83.3 percent from the free throw line during her first playoffs appearance.

2008 WNBA SEASON: Played in every game ... Averaged 8.0 points and 1.7 assists per game ... Scored a then-career high 24 points June 28 against the Indiana Fever ... Was ranked in the top ten of numerous rookie categories such as points (7th), assists (7th) and steals (8th).

COLLEGE CAREER: Completed her Scarlet Knight career with a 109-32 team record ... Earned Honorable Mention All-American honors in 2007 and 2008 ... Helped lead her team to four NCAA tournament appearances, including a trip to the 2007 national championship game and two other regional finals appearances ... Named to the All-Big East First Team in 2006 and 2008, and was a second-team pick in 2005 and 2007 ... Named the Greensboro Regional Most Outstanding Player in 2007 and to the Greensboro Regional All-tournament team in 2008 ... Ranks eighth in school history with 1,622 career points, and fourth in assists (556) and steals (275).

PERSONAL: Born in Monrovia, Liberia ... Daughter of Patience Wilson...Has one brother and two sisters... Enjoys playing ping pong, writing and reading poetry.

MEET THE TEAM I PLAYERS

WNBA STATS

CAREER REGULAR SEASON AVERAGES

Year	Team	g	gs	mpg	fg%	3p%	ft%	off	def	rpg	apg	spg	bpg	to	pf	ppg
2008	HOU	34	2	17.8	0.332	0.194	0.791	1.0	0.8	1.8	1.7	0.9	0.2	1.59	2.50	8.0
2009	WAS	34	4	17.3	0.336	0.341	0.673	0.8	1.1	1.9	1.1	1.1	0.1	1.47	2.47	8.0
2010	WAS	34	0	14.6	0.346	0.184	0.773	0.5	1.1	1.6	1.4	1.1	0.1	1.53	1.76	5.9
2011	WAS	34	33	31.3	0.391	0.276	0.829	0.9	1.5	2.4	3.1	1.7	0.3	3.09	3.21	14.7
2012	WAS	33	22	21.6	0.299	0.301	0.827	0.6	1.2	1.8	2.0	1.6	0.2	1.97	2.94	7.9
2013	WAS	34	27	22.7	0.364	0.306	0.790	0.7	1.0	1.7	2.9	0.9	0.1	2.21	2.18	8.9
Caree	r	203	88	20.9	0.349	0.276	0.781	0.7	1.1	1.9	2.0	1.2	0.2	1.98	2.51	8.9

CAREER PLAYOFF AVERAGES

Year	Team	g	gs	mpg	fg%	3p%	ft%	off	def	rpg	apg	spg	bpg	to	pf	ppg
2009	WAS	2	Ō	17.0	0.375	0.250	0.833	0.5	2.0	2.5	1.5	2.0	0.0	1.00	3.00	9.5
2010	WAS	2	0	17.5	0.440	0.400	0.750	0.0	0.0	0.0	1.5	1.5	0.0	1.00	3.50	18.0
2013	WAS	3	3	22.0	0.235	0.000	0.750	1.7	1.7	3.3	2.3	2.0	0.0	2.67	3.33	4.7
Caree	r	7	3	19.1	0.362	0.211	0.767	0.9	1.3	2.1	1.9	1.9	0.0	1.71	3.29	9.9

SEASON HIGHS/CAREER HIGHS

Points
Field Goals Made
Field Goals Attempted
Three Point Field Goals Made
Three Point Field Goals Attempted
Free Throws Made
Free Throws Attempted
Offensive Rebounds
Defensive Rebounds
Total Rebounds
Assists
Steals
Blocks
Minutes Played

2013 Season 20 vs. New York, 7/31 7 2 Times 17 at Minnesota, 8/8 2 5 Times 5 3 Times 9 vs. New York, 7/31 12 at Tulsa, 5/27 4 at New York, 8/16 3 2 Times 5 at New York, 8/16 8 vs. Connecticut, 8/11 5 at Minnesota, 8/8 1 3 Times 36 at New York, 8/16

Career 32 2 Times 10 5 Times 21 vs. San Antonio, 6/3 /08 4 vs. Atlanta, 8/24 /12 8 2 Times 10 vs. New York, 8/6/11 13 2 Times 6 vs. San Antonio, 6/3/08 5 at New York, 9/13/09 9 at New York, 9/13/09 8 vs. Connecticut, 8/11/13 7 vs. Minnesota, 5/30/12 2 3 Times 43 vs. Los Angeles, 8/23/11



#4 SWIN CASH

Pos.	Ht.	Wt.	Birth Date	College	Exp.
Forward	6-1	162	9/22/79	Connecticut	12

WNBA CAREER CAPSULE

- Three-time WNBA Champion (2003, 2006, 2010)
- Four-time WNBA All-Star selection (2003, 2005, 2009, 2011)
- Two-time WNBA All-Star game MVP (2009, 2011)
- 2003 and 2004 All-WNBA Second Team
- 2011 WNBA All-Defensive Second Team
- Ranks seventh in WNBA history in career free throws (1,290), eighth in games

started (376), ninth in minutes (11,865), 11th in rebounds (2,274), 14th in games played (382), 15th in scoring (4,708), 16th in assists (1,010) and field goals (1,626) and 19th in blocks (236).

MEET THE TEAM I PLAYERS

- Averaging 12.3 points, 6.0 rebounds and 2.6 assists in 12 seasons in the WNBA
- Has appeared in 49 career postseason games

WNBA TRANSACTIONS: Selected by Detroit in the first round (second pick overall) in the 2002 WNBA Draft ... Traded to the Seattle Storm on Feb. 19, 2008... Traded to the Chicago Sky January 2, 2012 ... Traded to the Atlanta Dream on May 6, 2014.

2013 WNBA SEASON: Started all 34 games ... Averaged 9.3 points, 5.6 rebounds and 2.2 assists per game ... Scored in double figures 15 times ... Had season high 19 points on July 12 at Connecticut ... Moved into seventh place in WNBA history in free throws made on June 20 at Tulsa ... Moved into 15th place in WNBA history for career points on June 26 vs. New York ... Became the 17th player in the WNBA history to reach 1,000 career assists ... Became just the second player in the WNBA history to reach 4,500 career points, 2,000 career rebounds and 1,000 career assists ... Awarded the Kim Perrot Sportsmanship Award.

2012 WNBA SEASON: Started all 34 games ... Led the team in minutes played (1,021)...Second on team in minutes per game (30.0 min) ... Averaged 10.6 points and 5.8 rebounds per game ... Second a season-high 23 points with a career-high five three-point field goals at Los Angeles on September 13 ... Posted 21 points and tied career high with 15 rebounds at Connecticut on September 9 ... Had a season high four blocks on August 21 against New York ... Third on team in total points (359) ... Scored in double digits 20 times ... Averaged 7.5 rebounds in final 13 games ... Notched 2,000th career rebound on August 26 in win at Connecticut ... Won Olympic gold as part of the 2012 U.S. Women's Olympic Basketball team.

2011 WNBA SEASON: Led the team in rebounds 20 times ... Reached double figures in points 22 times... Earned fifth all-time Conference Player of the Week award for games played June 27-July 3 ... Posted 25 points and nine rebounds and was a perfect 12-for-12 at the free throw line in a 75-70 loss at Connecticut on July 1 ... Followed that with 19 points, seven boards and two assists to lead Seattle in a 73-63 victory at Washington ... Represented the Storm in her third appearance as an All-Star game starter ... Named All-Star MVP for the second consecutive time for her 21 points and 12 rebounds ... Passed the 4,000-point plateau when she scored 14 points while adding 12 boards at San Antonio, Sept. 3 ... 2011 Playoffs: Recorded a double-double with 10 points and 11 rebounds in Game 1 of the Western Conference semifinals vs. Phoenix ... Led the team in rebounds (10) vs. Phoenix, in Game 2 and was one point shy of another double-double.

2010 WNBA SEASON: Averaged 13.8 ppg, 6.0 rpg, 2.0 apg and 30.8 mpg in 34 games ... Member of the USA Basketball team in the 2010 WNBA vs. USA Basketball: The Stars at the Sun contest ... Scored a season-high 24 points vs. Minnesota on May 19 ... Ranked 15th in the WNBA in rebounds per game, 18th in scoring and eighth in three-point goal percentage ... Led the team in scoring seven times and in rebounds six times ... Scored 20-plus points five times and 10-plus points 29 times ... Pulled down 10-plus rebounds three times ... Posted four double-doubles ... Scored her 3,500th career point on August 5 vs. Connecticut ... Started all 34 games ... 2010 Playoffs: Averaged 16.1 ppg, 4.9 rpg, 3.0 apg and 31.4 mpg in seven games.

2009 WNBA SEASON: Averaged 12.2 ppg, 6.7 rpg, 2.9 apg and 34.2 mpg ... Voted as a starter to the WNBA All-Star Game for the second time in her career - her third All-Star appearance overall ... Became just the third player in WNBA history to start for both the Eastern and Western Conference teams (Becky Hammon and Dawn Staley) ... Reached the 3,000 career-point milestone at Atlanta on Aug. 15, becoming the 29th player in WNBA history to achieve the mark and the second from the 2002 Draft class ... Finished the season ranked fifth in the WNBA in minutes played per game (34.2) and 12th in total rebounds (214) ... Led the team in scoring three times and in rebounds 12 times ... Scored 20-plus points once and 10-plus points 23 times ... Pulled down 10-plus rebounds five times ... Recorded three double-doubles ... Started in 29 of 32 games played ... Finished third on the team in points per game (12.2) and rebounds per game (6.7) ... Finished second on the team in minutes (1,094) ... Grabbed 11 rebounds gaginst San Antonio (7/28) and Phoenix (8/4)... Missed the last two games of the regular season due to the passing of her grandmother. 2009 Playoffs: Averaged 21.0 ppg, 5.3 rpg, 1.7 apg and 38.7 mpg.

MEET THE TEAM I PLAYERS

2008 WNBA SEASON: Averaged 11.3 ppg, 5.4 rpg, 1.9 apg and 29.9 mpg ... Appeared in 31 games and started 28 times ... Posted career-high five blocks vs. Houston on June 14 ... Led team in scoring twice ... Tallied season-high 19 points on 8-for-15 shooting vs. Phoenix on May 22 ... Grabbed 11 rebounds vs. Minnesota on July 22 ... Finished second on team in blocks (32) and third in scoring average (11.3), total points (351) and minutes per game (29.9) ... 2008 Playoffs: Averaged 2.7 ppg and 14.7 mpg in three games.

2007 WNBA SEASON: Team's leading scorer in three games, including a season-high 21 points vs. Washington on May 30 ... Was the team's leading rebounder five times, including a season-high 13 rebounds on June 27 vs. Connecticut ... Led the team in assists five times ... Finished second on the team in rebounds (6.1), third in assists (2.5) and fifth in scoring average (11.1) ... Recorded 11 double-doubles ... 2007 Playoffs: ... Started all 11 games ... Averaged 8.6 points, 3.8 rebounds, and 1.6 assists per game ... Shot 45.1 percent from the field.

2006 WNBA SEASON: Finished 19th in the WNBA in assists (3.1) ... Posted her first 20+ point, 10+ rebound game since the 2002 WNBA Season on June 1 vs. New York with a season-high 20 points and 12 rebounds ... Led or tied for the team lead in scoring seven times, rebounding one time and assists nine times ... 2006 Playoffs: Was the team's second leading rebounder (6.1) and finished third on the team in assists (3.2) ... Led the team in assists (3.6) in the WNBA Finals and finished second on the team in rebounds (5.8).

2005 WNBA SEASON: Named to the Eastern Conference All-Star Team as a reserve ... Missed the first 12 games of the season rehabbing her injured knee (Shock was 6-6 without her in the lineup) ... Voted as a starter for the Eastern Conference All-Star Team ... Recorded one double-double with 11 points and a season-high 12 rebounds vs. New York on August 7 ... Scored a season-high 12 points on August 21 vs. Washington ... Handed out a season-high five assists at Sacramento on July 24 ... Recorded three double-digit scoring games ... Led or tied for the team lead in rebounding once, and in assists on four occasions ... 2005 Playoffs: Started both games of Detroit's first-round series loss to Connecticut ... Tied for the team lead in assists and steals.

2004 WNBA SEASON: Named Second Team All-WNBA ... Won an Olympic Gold Medal with Team USA in Athens ... Became one of only six women to have won an NCAA Championship, a WNBA Championship, and an Olympic gold medal ... Led the WNBA in free throws made (158) and attempted (219) ... Scored a career-high 29 points at Sacramento on June 19 ... Grabbed a season-high 14 rebounds vs. Charlotte on July 23 ... Tied a career-high with nine assists at Charlotte on Sept. 4 ... Picked up a career-high and Shock record six steals vs. Houston on July 6 ... Led team in scoring 14 times, assists 15 times and rebounds six times ... Recorded three double-doubles ... Scored 20 or more points on nine occasions and 10 or more points on 27 occasions ... Grabbed 10 or more rebounds on three occasions ... 2004 Playoffs: Missed the entire postseason after injuring her knee on September 11 at Phoenix (team was 1-2 without her in the lineup).

2003 WNBA SEASON: Member of the WNBA Champion Detroit Shock ... Named Second Team All-WNBA ... Named to the Eastern Conference All-Star Team as a reserve ... One of two players in the league to rank in Top-20 in points, rebounds and assists (Tamika Catchings) ... Led the league in free throws made (146) and attempted (214) ... Scored a season-high 26 points vs. San Antonio on July 1 ... Grabbed a season high 10 rebounds vs. Charlotte on May 31 ... Had lone double-double vs. Indiana on June 24 (16 points, 10 rebounds) while collecting a season-high five steals ... Scored 20 or more points on nine occasions and 10 or more points 32 time ... Led team in scoring 19 times, assists 12 times and rebounds three times ... 2003 Playoffs: Averaged team-best 16.3 points with 6.4 rebounds and 4.4 assists while starting all eight games ... Scored 26 points in Game 1 of the First Round at Cleveland ... Recorded two double-doubles: 20 points and 10 rebounds in Game 2 of the Eastern Conference Finals vs. Connecticut, and 13 points, 12 boards and nine assists in Game 3 of the Finals vs. Los Angeles.

2002 WNBA SEASON: Finished third in WNBA Rookie of the Year voting ... Honored in June with the WNBA's Community Assist Award ... Led the WNBA in free throws made (173) and attempted (227) ... Led team in minutes played, field goals (144), field goal attempts (353), free throws, free throw attempts, offensive rebounds (77), defensive rebounds (145), assists (2.7), steals (37) and scoring average ... Scored a season-high 25 points at Utah on July 8 ... Grabbed a season-high 15 rebounds at Washington on July 18 ... Her 15 free throws and 21 free

MEET THE TEAM I PLAYERS

throw attempts on June 28 were the most ever by a Shock player ... Led team in scoring 21 times, rebounds 17 times and assists four times ... Scored 20 or more points on five occasions and 10 or more points on 23 occasions ... Grabbed 10 or more rebounds on eight occasions ... Recorded seven double-doubles.

COLLEGE CAREER: As a senior averaged 14.9 points, 8.6 rebounds and 2.2 assists ... Earned 2002 Final Four Most Outstanding Player honors after leading the Huskies to an undefeated 39-0 season and second national title in three years ... 2002 Kodak All-America First Team and 2002 AP All-America Second Team ... All-Big East First Team and WBCA All-Star Team selection ... As a junior, became 20th player all-time at UCONN to score 1,000 career points, finishing with 1,583 ... Averaged 12.2 points, 7.5 rebounds and 1.5 assists while leading UCONN to the 2001 Final Four and earning a spot on the 2001 All-Big East Second Team ... As a sophomore, won her first career national title averaging 9.9 points and 5.3 rebounds and earning All-Big East Third Team honors ... Started 14 of 22 games as a freshman despite missing 12 games due to a stress fracture ... Scored in double figures 12 times in 1999 while averaging 9.5 points and 5.2 rebounds per game.

PERSONAL: Full name is Swintayla Marie Cash ... Name means "astounding woman" ... President of McKeesport (PA) High School Student Council ... Ran track senior year in high school and finished third in state (Pennsylvania) in hurdles ... Member of Girl Scouts, Boys and Girls Club, YMCA/YWCA and AAU growing up ... Majored in Communication Science at UConn ... Enjoys speaking to youth ... Listens to gospel music before games ... Launched Cash for Kids, a charitable organization that raises money for children in need, in 2005.

WNBA STATS

CAREER REGULAR SEASON AVERAGES

Year	Team	g	gs	mpg	fg%	3p%	ft%	off	def	rpg	apg	spg	bpg	to	pf	ppg
2002	DET	32	32	33.7	0.408	0.206	0.762	2.4	4.5	6.9	2.7	1.2	1.0	3.13	2.66	14.8
2003	DET	33	33	33.2	0.453	0.300	0.682	2.0	3.9	5.8	3.6	1.3	0.7	3.27	2.30	16.6
2004	DET	32	32	34.5	0.469	0.348	0.721	2.4	4.1	6.5	4.2	1.4	0.9	2.53	2.62	16.4
2005	DET	21	21	21.8	0.381	0.200	0.656	2.0	2.2	4.2	2.0	0.6	0.3	2.24	2.10	5.7
2006	DET	34	34	29.1	0.384	0.077	0.762	1.9	3.1	4.9	3.1	0.6	0.3	2.59	2.50	10.5
2007	DET	31	31	30.9	0.410	0.000	0.760	1.7	4.4	6.1	2.5	0.6	0.4	2.61	2.26	11.1
2008	SEA	31	28	29.9	0.389	0.125	0.772	1.5	3.9	5.4	1.9	0.7	1.0	2.23	2.32	11.3
2009	SEA	32	29	34.2	0.392	0.323	0.797	1.9	4.8	6.7	2.6	0.9	0.5	2.84	3.06	12.2
2010	SEA	34	34	30.8	0.435	0.407	0.807	1.9	4.1	6.0	2.0	0.6	0.5	2.88	3.12	13.8
2011	SEA	34	34	33.2	0.396	0.285	0.846	1.5	5.4	6.9	2.4	0.9	0.6	2.76	2.94	13.3
2012	CHI	34	34	30.0	0.367	0.281	0.765	1.6	4.2	5.8	2.3	1.0	0.5	2.76	2.38	10.6
2013	CHI	34	34	28.3	0.415	0.270	0.853	1.3	4.4	5.6	2.2	0.9	0.6	1.88	2.97	9.3
Caree	r	382	376	31.0	0.412	0.288	0.763	1.8	4.1	6.0	2.6	0.9	0.6	2.66	2.62	12.3
All-St	ar	3	2	19.3	0.389	0.000	1.000	2.0	2.3	4.3	2.0	0.7	0.0	1.00	1.33	10.0

CAREER PLAYOFF AVERAGES

Year	Team	g	gs	mpg	fg%	3p%	ft%	off	def	rpg	apg	spg	bpg	to	pf	ppg
2003	DET	8	8	36.1	0.413	0.200	0.808	3.0	3.4	6.4	4.4	0.5	0.6	3.50	2.62	16.3
2005	DET	2	2	25.5	0.308	0.000	0.727	2.5	2.0	4.5	3.5	1.5	1.0	2.00	2.00	8.0
2006	DET	10	10	26.2	0.363	0.000	0.720	1.9	4.2	6.1	3.2	0.3	0.3	2.20	2.20	7.6
2007	DET	11	11	25.2	0.451	0.000	0.565	1.5	2.4	3.8	1.6	0.4	0.2	1.64	2.09	8.6
2008	SEA	3	0	14.7	0.333	0.000	0.000	1.0	2.7	3.7	0.7	0.3	0.7	1.00	1.00	2.7
2009	SEA	3	3	38.7	0.487	0.400	0.840	2.0	3.3	5.3	1.7	2.3	1.0	2.00	3.33	21.0
2010	SEA	7	7	31.4	0.506	0.500	0.786	1.3	3.6	4.9	3.0	1.3	0.7	3.14	3.00	16.1
2011	SEA	3	3	32.0	0.333	0.286	0.750	2.7	6.0	8.7	2.0	1.0	0.7	1.33	2.33	7.0
2013	CHI	2	2	28.0	0.333	0.000	0.875	0.0	1.5	1.5	1.0	1.5	0.5	1.00	2.50	5.5
Caree	r	49	46	28.9	0.424	0.328	0.761	1.8	3.3	5.2	2.6	0.8	0.5	2.22	2.37	10.9

MEET THE TEAM I PLAYERS

SEASON HIGHS/CAREER HIGHS

-		
υ	oints	
ι.	Units	

Field Goals Made Field Goals Attempted Three Point Field Goals Made Three Point Field Goals Attempted Free Throws Made Free Throws Attempted Offensive Rebounds Defensive Rebounds Total Rebounds Assists Steals Blocks Minutes Played

2013 Season 19 at Connecticut 7/12 7 3 Times 13 vs. Washington, 8/2 3 vs. Indiana, 9/6 5 2 Times 7 at New York, 7/7 8 at New York, 7/7 7 vs. Seattle, 7/2 8 2 Times 14 vs. Seattle, 7/2 6 at Minnesota, 9/14 4 at Atlanta, 8/24 3 at Atlanta, 8/24 37 vs. Phoenix, 9/11

Career

29 at Sacramento, 6/19/04 11 at Cleveland, 7/29/03 21 vs. Los Angeles, 7/22/09 5 at Los Angeles, 9/13/12 9 at Los Angeles, 9/13/12 15 vs. Miami, 6/28/02 21 vs. Miami, 6/28/02 7 2 Times 13 at Phoenix, 8/16/11 15 3 Times 9 2 Times 6 vs. Houston, 7/6/04 5 at Houston, 6/14/08 45 2 Times



#31 NADIA COLHADO

Pos.	Ht.	Wt.	Birth Date	College/Interntl.	Exp.
Center	6-4	196	02/25/89	Brazil	R

WNBA TRANSACTIONS: Signed by the Dream to a training camp contract on April 4, 2014.

INTERNATIONAL CAREER: Teammate of Dream center Erika de Souza on the 2012 Brazilian Olympic team, averaging 1.5 points and 1.8 rebounds per game in London ... At the 2013 FIBA Americas Championship for Women, averaged 8.5 points and 8.8 rebounds ... Was a teammate of de Souza and Tiffany Hayes on

the Brazilian team Sport Club Recife during the 2013-14 offseason, averaging 8.1 points and 8.7 rebounds per game, ranking third in the league in rebounding.

PERSONAL: Born in Marialva, Brazil.



#14 ERIKA DE SOUZA

Pos.	Ht.	Wt.	Birth Date	College/Interntl.	Exp.
Center	6-5	190	03/09/83	Brazil	8
WNBA CAREE	R CAPSULE				
• 2013 and 200	9 WNBA All-St	tar selec	ction		
• 2013 WNBA A	II-Defensive S	econd 7	Team		
Atlanta's all-tir	ne leader in g	ames (1	61), rebounds (1,371), blocked shots	(232),
field goal perce	ntage (.539) a	nd doub	le-doubles (58)		

 \bullet Averaging 23.8 minutes, 10.2 points, 7.3 rebounds and 1.3 blocks in eight seasons in the WNBA

Played one season each for the Los Angeles Sparks (2002) and Connecticut Sun (2007) before joining the Dream

27

· Has appeared in 27 postseason games.

MEET THE TEAM I PLAYERS

WNBA TRANSACTIONS: Signed by the Los Angeles Sparks as a free agent on April 27, 2001... Traded to the Connecticut Sun on February 21, 2007 (de Souza and Sparks' first pick in 2007 draft in exchange for Taj McWilliams-Franklin)... Acquired by the Atlanta Dream from the Connecticut Sun in the 2008 expansion draft... Re-signed by the Dream on March 16, 2010... Re-signed by the Dream on March 8, 2012 ... Re-signed by the Dream on March 26, 2014.

2013 WNBA SEASON: Named to WNBA All-Defensive Second Team ... Selected for her second WNBA All-Star Game ... Started all 34 games ... Averaged career highs in points (12.9), rebounds (9.9) and blocks (1.8) ... Led the league in double-doubles (18), third in rebounds, fifth in field goal percentage (.553) sixth in blocks and 12th in steals (1.3) ... Broke team single-season records for double-doubles, rebounds (337) and blocks (61) ... Team record six straight double-doubles from July 9-Aug. 3 ... 27 double-digit scoring games ... In eight playoff games, averaged 11.0 points, 9.9 rebounds and 1.3 assists per game.

2012 WNBA SEASON: Appeared in 15 games, all starts... Missed the first 19 games while training with the Brazilian National Team for the Olympics... Averaged 11.6 points, 8.2 rebounds 1.5 blocks and 1.3 steals per game... Had three double-doubles... Scored in double figures nine times, with two games of at least 20 points... Averaged 8.7 points, 6.3 bords and 0.7 blocks in Atlanta's three playoff games... Helped Brazil finish with a 1-4 record at the London Olympics... Averaged 16.2 points and 8.8 rebounds per game in pool play, ranking tied for second among all players in scoring and second in rebounding.

2011 WNBA SEASON: Appeared in 32 games, all starts... Averaged 11.8 points, 7.5 rebounds 1.2 steals and 1.3 blocks per game... Recorded career highs in minutes per game (27.4 mpg) and free throw percentage (65.5%)... Recorded 10 double-doubles, ranking fourth in the league... Appeared in five postseason games (missed three postseason games competing for the Brazilian National Team in Olympic qualifying tournament)... Averaged 11.0 ppg and 11.4 rpg in the postseason.

2010 WNBA SEASON: Started all 34 regular season games for the Dream... Averaged 12.4 points, 8.3 rebounds

28

and 1.2 blocks per game... Ranked fifth in the WNBA in field goal percentage (0.60) and offensive rebounds (2.8 per game)... Ranked sixth in the WNBA in rebounding (8.3 rpg) and blocks (1.2 bpg)... Recorded a career high in rebounds (20) against Minnesota on July 14... Appeared in all seven playoff games, averaging 10.3 points, 8.3 rebounds, and 2.3 blocks per game.

2009 WNBA SEASON: Started all 34 regular season games for the Dream... Averaged 11.8 points, 9.1 rebounds and 1.3 blocks per game.,. Earned first WNBA All-Star selection... Recorded a careerhigh 27 points against Sacramento Monarchs on September 4... Ranked second in the WNBA in double-doubles (15.0)... Ranked first in WNBA in offensive rebounds (119) and total rebounds (309) ... Ranked second in WNBA in rebounding percentage (9.1).

2008 WNBA SEASON: Missed most of the season with a fractured leg... Played in 12 games for the Dream, including eight starts... Averaged 9.3 points, 6.6 rebounds, 1.4 steals and 1.8 blocks... Tied for third leading scorer on the team... Averaged team-highs in rebounding, field goal percentage, steals and blocked shots... Shot career-high 58.5% from the field... Recorded a career-high 18 rebounds against Detroit on May 23... Set the team record for single-game rebounds (18)... Recorded first double-double in Dream history in her debut on May 23 (10 points and 18 rebounds).

2007 WNBA SEASON: Appeared in 32 games for the Sun, including two starts... Averaged 4.3 points and 3.0 rebounds in 12.2 minutes per game... Finished second on the team in blocked shots (29)... Appeared in one playoff game.



MEET THE TEAM I PLAYERS

2002 WNBA SEASON: Played in 11 games for the Sparks... Averaged 1.1 points and 1.3 rebounds per game.

PERSONAL: Born in Rio de Janeiro, Brazil... As a child favored volleyball and handball to basketball but was convinced to pursue basketball due to her height... Hobbies include movies, swimming and going to the beach... Favorite book is the Bible... Lists favorite movie as Shrek and favorite television show as American Idol... Would like to study psychology and start a foundation in Rio de Janeiro once her basketball career is over.

WNBA STATS

CAREER REGULAR SEASON AVERAGES

Year	Team	g	gs	mpg	fg%	3р%	ft%	off	def	rpg	apg	spg	bpg	to	pf	ppg
2002	LAS	11	Ō	3.7	0.357	0.000	0.200	0.7	0.5	1.3	0.2	0.3	0.0	0.55	1.27	1.1
2007	CON	32	2	12.2	0.534	0.000	0.476	1.2	1.9	3.0	0.4	0.2	0.9	1.09	1.72	4.2
2008	ATL	12	8	23.1	0.585	0.000	0.615	3.3	3.3	6.6	0.7	1.4	1.8	1.67	4.00	9.3
2009	ATL	34	34	27.3	0.528	0.000	0.653	3.5	5.6	9.1	1.1	0.9	1.3	2.06	3.44	11.8
2010	ATL	34	34	25.6	0.571	0.000	0.547	2.8	5.5	8.3	0.9	0.8	1.2	1.82	3.21	12.4
2011	ATL	32	32	27.4	0.499	0.000	0.655	2.6	4.9	7.5	1.0	1.2	1.3	1.78	2.94	11.8
2012	ATL	15	15	29.9	0.523	0.000	0.696	3.2	5.0	8.2	1.6	1.3	1.5	2.07	3.00	11.6
2013	ATL	34	34	29.9	0.553	0.000	0.677	2.6	7.3	9.9	1.3	1.3	1.8	1.62	2.65	12.9
Caree	er	204	159	23.8	0.537	0.000	0.618	2.5	4.7	7.3	0.9	0.9	1.3	1.65	2.80	10.2
All-St	ar	1	0	13.0	1.000	0.000	1.000	2.0	7.0	9.0	1.0	0.0	0.0	2.00	0.00	12.0

CAREER PLAYOFF AVERAGES

Year	Team	g	gs	mpg	fg%	3р%	ft%	off	def	rpg	apg	spg	bpg	to	pf	ppg
2002	LAS	1	Ō	3.0	0.000	0.000	0.750	1.0	0.0	1.0	0.0	0.0	0.0	0.00	0.00	3.0
2007	CON	1	0	7.0	0.000	0.000	0.000	0.0	0.0	0.0	1.0	0.0	0.0	0.00	0.00	0.0
2009	ATL	2	2	27.0	0.556	0.000	0.750	2.5	4.5	7.0	1.0	2.0	1.0	5.00	5.00	11.5
2010	ATL	7	1	25.7	0.500	0.000	0.800	2.0	6.3	8.3	1.1	0.7	2.3	1.00	4.14	10.3
2011	ATL	5	5	33.4	0.424	0.000	0.500	4.2	7.2	11.4	1.4	0.6	1.2	1.40	4.00	11.0
2012	ATL	3	3	29.7	0.414	0.000	1.000	2.3	4.0	6.3	0.3	0.7	0.7	1.33	4.67	8.7
2013	ATL	8	8	30.8	0.470	0.000	0.588	3.3	6.6	9.9	1.3	1.0	0.8	2.25	3.62	11.0
Caree	er	27	19	27.6	0.462	0.000	0.673	2.7	5.7	8.4	1.1	0.8	1.2	1.70	3.78	9.9

SEASON HIGHS/CAREER HIGHS

	2013 Season	Career
Points	27 vs. Los Angeles, 9/2	27 3 Times
Field Goals Made	10 vs. Los Angeles, 9/2	13 at Sacramento, 9/4/09
Field Goals Attempted	20 vs. Los Angeles, 9/2	20 2 Times
Three Point Field Goals Made	0 None	0 None
Three Point Field Goals Attempted	0 None	1 at San Antonio, 6/11/11
Free Throws Made	7 2 Times	7 3 Times
Free Throws Attempted	10 vs. Indiana, 6/25	10 vs. Indiana, 6/25/13
Offensive Rebounds	9 at Los Angeles, 7/17	9 2 Times
Defensive Rebounds	14 vs. Connecticut, 8/16	14 2 Times
Total Rebounds	18 at Los Angeles, 7/17	20 at Minnesota, 7/14/10
Assists	4 vs. Minnesota, 8/20	4 3 Times
Steals	4 vs. Phoenix, 9/8	4 5 Times
Blocks	5 vs. Connecticut, 8/16	6 at Seattle, 8/29/09
Minutes Played	41 vs. Washington, 8/28	44 vs. Indiana, 6/6/09

MEET THE TEAM I PLAYERS

#9 CÉLINE DUMERC



Pos.	Ht.	Wt.	Birth Date	College/Interntl.	Exp.
Guard	5-6	132	07/09/82	France	R

WNBA TRANSACTIONS: Signed by the Dream as a free agent on April 3, 2014.

INTERNATIONAL CAREER: Captain of the French national team ... Led France in scoring while guiding her team to the silver medal at the 2012 London Olympics ... Averaged 14.3 points and 3.4 assists during the Olympics, and sank 15-of-31 (48.4) three-point attempts ... Named 2012 FIBA Europe Women's Player of the Year following her Olympic performance ... Named France's Sportsman of the

Year in 2012 by Radio France, becoming the first female to ever receive the award ... Earned the La Gazzetta dello Sport Female European Basketball Player of the Year award for 2012 ... Led France to the gold medal the 2009 European Championships, the bronze in 2011 and silver in 2013 ... Twice named to All-Tournament teams at EuroBasket competitions (2013, 2009) ... Two-time EuroLeague All-Star ... Helped Tango Bourges Basket advance to the EuroLeague semifinals in both 2014 and 2013.

PERSONAL: Born in Tarbes, France.



#15 TIFFANY HAYES

Pos.	Ht.	Wt.	Birth Date	College	Exp.
Guard	5-10	155	09/20/89	Connecticut	2

WNBA CAREER CAPSULE

Named to the 2012 WNBA All-Rookie Team

WNBA TRANSACTIONS: Selected by the Atlanta Dream with the No. 14 overall pick in the 2012 WNBA Draft.

2013 WNBA SEASON: Played in 23 games, including four starts ... Missed seven games due to surgery to repair a torn meniscus in her left knee July 9, and four more games after aggravating the injury ... Team was 15-8 when she played, 2-9 when she didn't ... Averaged 11.3 points and 3.7 rebounds ... Scored in double figures 12 times, including three games with more than 20 points ... Led team in scoring four times ... Played in all eight playoff games, including six starts, and averaged 12.4 points and 4.5 boards.

2012 WNBA SEASON: Played in all 34 games, including 17 starts ... Named to the 2012 WNBA All-Rookie Team ... Ranked fifth among all rookies in the WNBA in scoring at 8.6 points per game, second in assists (2.1) and 10th in rebounding (3.1) ... Averaged 11.9 points in her 17 starts ... Reached double figures in scoring 16 times ... Ranked 24th in the WNBA in free throw percentage at 78.6 percent. ... Averaged 4.3 points, 2.3 rebounds, 1.7 assists and 1.7 steals in Atlanta's three playoff games against Indiana.



MEET THE TEAM I PLAYERS

COLLEGE CAREER: Two-time All-BIG EAST First Team selection ... Helped Connecticut to two national championships and four Final Four appearances ... Finished career with 147-7 record as a Husky ... Tallied 23 20+ point performances, including three 30+ point performances as a senior ... Averaged 14.7 points, 5.8 rebounds, 3.3 assists and 2.3 steals per game as senior ... Most Outstanding Player ofr the 2012 Kingston Regional ... Finalist for the Wooden Award and Wade Trophy ... Associated Press Third Team Al-American.

PERSONAL: Born Tiffany Kiara Hayes on Sept. 20, 1989, in Fort Polk, La. Parents are Dorothy and Renard Hayes ... Majored in Sociology at Connecticut ... Led Winter Haven High School to a combined record of 117-9 during four-year prep career ... Also lettered in softball and cross country in high school.

WNBA STATS

CAREER REGULAR SEASON AVERAGES

Year	Team	g	gs	mpg	fg%	3p%	ft%	off	def	rpg	apg	spg	bpg	to	pf	ppg
2012	ATL	34	17	23.1	0.390	0.273	0.786	0.7	2.4	3.1	2.1	0.8	0.4	1.50	2.62	8.6
2013	ATL	23	4	22.3	0.406	0.377	0.745	0.9	2.9	3.7	1.7	1.2	0.1	1.74	2.26	11.3
Caree	r	57	21	22.8	0.397	0.319	0.767	0.8	2.6	3.4	2.0	1.0	0.3	1.60	2.47	9.7

CAREER PLAYOFF AVERAGES

Year	Team	g	gs	mpg	fg%	3p%	ft%	off	def	rpg	apg	spg	bpg	to	pf	ppg
2012	ATL	3	0	16.3	0.364	0.333	1.000	0.7	1.7	2.3	1.7	1.7	0.3	1.67	3.33	4.3
2013	ATL	8	6	28.4	0.390	0.353	0.767	0.9	3.6	4.5	1.9	0.5	0.0	1.50	2.38	12.4
Caree	r	11	6	25.1	0.387	0.351	0.794	0.8	3.1	3.9	1.8	0.8	0.1	1.55	2.64	10.2

SEASON HIGHS/CAREER HIGHS

	2013 Season	Career
Points	23 2 Times	23 3 Times
Field Goals Made	7 4 Times	8 at Phoenix, 7/7/12
Field Goals Attempted	14 vs. Phoenix, 9/8	15 at Minnesota, 9/7/12
Three Point Field Goals Made	3 2 Times	3 3 Times
Three Point Field Goals Attempted	6 vs. Washington, 6/28	6 3 Times
Free Throws Made	8 vs. Chicago, 6/16	8 2 Times
Free Throws Attempted	9 2 Times	9 3 Times
Offensive Rebounds	3 vs. New York, 6/7	3 vs. New York, 6/7/13
Defensive Rebounds	5 3 Times	8 at Seattle, 7/11/12
Total Rebounds	7 vs. New York, 6/7	9 at Connecticut, 9/23/12
Assists	8 vs. Chicago, 6/16	8 vs. Chicago, 6/16/13
Steals	3 3 Times	5 vs. Connecticut, 6/17/12
Blocks	1 3 Times	2 at Indiana, 5/19/12
Minutes Played	30 vs. Washington, 6/28	42 at Phoenix, 7/7/12



#13 ANEIKA HENRY

Pos.	Ht.	Wt.	Birth Date 02/13/86	College	Exp.
Forward/Center	6-4	192		Florida	2

WNBA TRANSACTIONS: Signed to a training camp contract by the Seattle Storm on March 15, 2011 ... Waived by the Storm on May 17, 2011 ... Signed by the Atlanta Dream to a training camp contract on February 13, 2012.

31

MEET THE TEAM I PLAYERS

2013 WNBA SEASON: Played in all 34 games, marking one start ... Averaged 3.9 points and 3.9 rebounds in 12.8 minutes per game ... Had two double-digit scoring games and one double-digit rebounding game ... Had her first two double-doubles of her career in the playoffs ... Played in all eight playoff games and started three, averaging 6.1 points and 6.6 rebounds ... Had 14 points and 14 rebounds in Game 1 of the WNBA Finals at Minnesota.

2012 WNBA SEASON: Played in all 34 games, including 14 starts ... Led the team and ranked ninth in the WNBA with 30 blocked shots (0.88 bpg) ... Ranked 12th among all rookies in the WNBA in scoring (4.8 ppg), fifth in rebounds (4.1) and first in blocks ... Set a franchise record for most field goals made in a game without a miss June 29 at Tulsa, hitting all seven of her field goals for 14 points ... Also set a Dream record for minutes played in a game when she played 48:43 of a possible 50 minutes July 7 at Phoenix ... Averaged 2.7 points and 1.7 rebounds in Atlanta's three playoff games vs. Indiana.

COLLEGE CAREER: In her two-year career at Florida blocked 110 shots which ranks sixth all-time ... Shot a steady 53.7 percent from the floor during her Gator tenure ... Eight career double-figure scoring games and two double-figure rebounding games ... Attended Seminole Community College (2005–07) prior to enrolling at Florida.

PERSONAL: Had never played an organized sport - including basketball - until the ninth grade, when she was spotted in the halls of Coral Gables Senior High School by a coach, who taught her the game ... Born in Jamaica, where she lived for 11 years before her family moved to Florida ... Majored in Family, Youth & Community Sciences with a minor in Education.

WNBA STATS

CAREER REGULAR SEASON AVERAGES

Year	Team	g	gs	mpg	fg%	3p%	ft%	off	def	rpg	apg	spg	bpg	to	pf	ppg
2012	ATL	34	14	18.0	0.468	0.000	0.762	1.6	2.6	4.1	0.4	0.5	0.9	0.82	2.06	4.8
2013	ATL	34	1	12.8	0.450	0.000	0.765	1.3	2.6	3.9	0.5	0.3	0.5	0.76	1.21	3.9
Caree	r	68	15	15.4	0.459	0.000	0.763	1.4	2.6	4.0	0.5	0.4	0.7	0.79	1.63	4.4

CAREER PLAYOFF AVERAGES

Year	Team	g	gs	mpg	fg%	3p%	ft%	off	def	rpg	apg	spg	bpg	to	pf	ppg
2012	ATL	3	0	10.0	0.750	0.000	1.000	0.3	1.3	1.7	0.0	0.0	0.7	1.00	1.67	2.7
2013	ATL	8	3	22.8	0.550	0.000	0.833	2.1	4.5	6.6	0.3	0.6	0.9	0.88	1.88	6.1
Caree	r	11	3	19.3	0.568	0.000	0.875	1.6	3.6	5.3	0.2	0.4	0.8	0.91	1.82	5.2

0040 0----

SEASON HIGHS/CAREER HIGHS

	2013 Season	Career
Points	12 vs. San Antonio, 6/30	14 2 Times
Field Goals Made	6 vs. San Antonio, 6/30	7 at Tulsa, 6/29/12
Field Goals Attempted	10 vs. San Antonio, 6/30	12 at Phoenix, 7/7/12
Three Point Field Goals Made	0 None	0 None
Three Point Field Goals Attempted	0 None	0 None
Free Throws Made	4 2 Times	4 4 Times
Free Throws Attempted	4 5 Times	48 Times
Offensive Rebounds	4 2 Times	5 vs. Washington, 8/30/12
Defensive Rebounds	8 2 Times	8 3 Times
Total Rebounds	10 at San Antonio 6/30	10 2 Times
Assists	2 2 Times	2 5 Times
Steals	1 9 Times	2 2 Times
Blocks	2 3 Times	5 at Phoenix, 7/7/12
Minutes Played	27 vs. Washington, 8/28	49 at Phoenix, 7/7/12

Caroor

32

MEET THE TEAM I PLAYERS



#20 SANCHO LYTTLE

Pos.	Ht.	Wt.	Birth Date	College	Exp.
Forward	6-4	175	09/20/83	Houston	9

WNBA CAREER CAPSULE

• 2009 WNBA All-Star

 Selected for 2010 "WNBA vs. USA Basketball: The Stars at the Sun" game on WNBA squad

One WNBA All-Defensive First Team selection (2012) and a three-time Second Team selection (2009, 2010, 2011)

• Averaging 9.2 points, 6.4 rebounds and 1.6 steals in nine seasons in the WNBA

· Spent first four seasons in the league with the Houston Comets

· Entering her sixth season with the Dream

· Has appeared in 27 postseason games in her career.

WNBA TRANSACTIONS: Selected by the Houston Comets with the No. 5 pick in the 2005 WNBA Draft ... Acquired by the Atlanta Dream with the first selection of the 2008 dispersal draft ... Re-signed by the Dream on September 16, 2011.

2013 WNBA SEASON: Played in just six regular-season games, averaging 14.3 points, 8.5 rebounds and 2.3 steals ... Missed six games from June 14-30 while helping the Spanish National Team win gold at EuroBasket Women 2013, winning the MVP award ... Later named the FIBA Europe Women's Player of the Year for 2013 ... Suffered a fracture in her left foot in her first game back with the Dream on July 9 at Minnesota, and missed the rest of the season ... Had three double-doubles in her six games.

2012 WNBA SEASON: WNBA All-Defensive First Team ... WNBA Eastern Conference Player of the Week for

the Week of Aug. 20-26 ... Averaged a career-best 14.0 points, 7.6 rebounds and 2.4 steals per game ... Only Dream player to start all 34 games ... Had a team-best 27 double-digit scoring efforts, including six double-doubles ... Set a team single-season record with 84 steals ... Had the most total steals in the WNBA and ranked second in steals per game ... Ranked sixth in the WNBA in rebounding and 18th in scoring ... Tied for second on the team with 28 three-pointers made, after making just two in her first seven years in the league ... Averaged 12.3 points, 7.0 rebounds and 3.0 steals in three playoff games.

2011 WNBA SEASON: Averaged 10.0 points, 6.3 rebounds and 2.4 steals per game ... WNBA All-Defensive Second team honoree ... Led WNBA in steals (2.4 spg) ... Missed a total of 12 games (six due to commitments to Spain's national team and six more with a back injury) ... Started all eight postseason games, averaging 10.0 ppg and 7.5 rpg.

2010 WNBA SEASON: Averaged 12.8 points and 9.9 rebounds per game ... WNBA All-Defensive Second team honoree ... 2010 WNBA "Stars at the Sun" selection for the WNBA squad ... Recorded a career-high 27 points against Connecticut on May 21 ... Started all seven playoff games, averaging 10.7 points and 9.6 rebounds per game.



MEET THE TEAM I PLAYERS

2009 WNBA SEASON: Started 31 of 34 games and averaged 27.4 minutes per game ... Averaged 13 points, 7.5 rebounds and 2.0 steals per game ... WNBA All-Defensive Second Team honoree in 2009 ... Earned first WNBA All-Star selection ... Ranked second on the team in steals (68) ... Ranked fourth in WNBA in both defensive rebounds (182) and total rebounds (254).

2008 WNBA SEASON: Played in 27 games for the Comets, including nine starts ... Averaged 8.2 points, 6.2 rebounds, 1.5 steals and 1.0 blocks per game ... Recorded career-highs in all major statistical categories ...Led the team in field goal percentage, shooting 58.2% from the field ... Led the team in blocked shots.

2007 WNBA SEASON: Played in 31 games for the Comets, including 25 starts ... Averaged 5.9 points, 5.3 rebounds and 1.2 steals per game ... Recorded her first career double-double with ten points and 11 rebounds against Connecticut on July 22.

2006 WNBA SEASON: Appeared in 29 games for the Comets, including two starts ... Averaged 3.7 points and 3.9 rebounds per game.

2005 WNBA SEASON: Played in 33 games for the Comets as a rookie ... Averaged 4.2 points and 3.8 rebounds ...Ranked first among WNBA rookies in field goal percentage (58.4 pct) ... Set the Comets rookie record for field goal percentage in a season ... Finished second among rookies in rebounds per game (3.8) ... Made her WNBA debut against San Antonio on May 21.

COLLEGE CAREER: Finished her collegiate career at the University of Houston after spending two seasons at Clarendon Junior College in Texas ... Averaged 17.6 points and 10.7 rebounds in two seasons at Houston ... Averaged 18.8 points and led the nation in rebounding with 12.1 boards per game as a senior ... Earned Associated Press All-America Honorable Mention, All-Conference USA First Team and Conference USA All-Tournament Team honors in 2005 ... Dunked in a game against Gonzaga.

PERSONAL: Grew up in Saint Vincent in the West Indies ... Started as a track and field athlete and was a standout sprinter at an early age, representing her country in the 400 meters and 300 hurdles ... Played netball, but did not pick up basketball until her senior year of high school (age 17) when she was offered a scholarship to play basketball at Clarendon Junior College in Texas ... Majored in kinesiology and minored in health at Houston ... After competing in Spain for a few years during the WNBA offseason, Lyttle was awarded Spanish citizenship and competed for Spain at the 2010 FIBA World Championship ... Named to the All-Star Five at 2010 FIBA World Championship.

WNBA STATS

CAREER REGULAR SEASON AVERAGES

Year	Team	g	gs	mpg	fg%	3p%	ft%	off	def	rpg	apg	spg	bpg	to	pf	ppg
2005	HOU	33	Ō	13.9	0.584	0.000	0.550	1.1	2.7	3.8	0.5	0.6	0.1	0.70	1.36	4.2
2006	HOU	29	2	13.1	0.460	0.000	0.619	1.4	2.6	3.9	0.3	0.9	0.1	0.62	2.10	3.7
2007	HOU	31	25	16.3	0.494	0.000	0.569	2.1	3.2	5.3	1.0	1.2	0.6	1.29	2.00	5.9
2008	HOU	27	9	18.1	0.582	0.000	0.745	1.8	4.3	6.1	0.9	1.4	1.0	1.22	2.37	8.2
2009	ATL	34	31	27.4	0.507	0.000	0.743	2.1	5.4	7.5	1.5	2.0	0.6	1.88	3.09	13.0
2010	ATL	32	31	29.1	0.484	0.000	0.725	3.2	6.7	9.9	2.2	1.7	0.6	1.97	3.00	12.8
2011	ATL	22	19	26.2	0.448	0.286	0.709	1.9	4.4	6.3	2.1	2.4	0.6	2.00	2.09	10.0
2012	ATL	34	34	31.6	0.412	0.255	0.758	1.4	6.2	7.6	2.5	2.4	0.7	2.59	2.94	14.0
2013	ATL	6	6	30.0	0.529	0.400	0.667	2.3	6.2	8.5	2.5	2.3	1.3	2.17	2.83	14.3
Caree	r	248	157	22.3	0.481	0.260	0.695	1.9	4.5	6.4	1.4	1.6	0.6	1.56	2.40	9.2
All-St	ar	1	0	12.0	0.500	0.000	0.000	4.0	4.0	8.0	3.0	0.0	0.0	0.00	0.00	6.0

MEET THE TEAM I PLAYERS

CAREER PLAYOFF AVERAGES

Year	Team	g	gs	mpg	fg%	3р%	ft%	off	def	rpg	apg	spg	bpg	to	pf	ppg
2005	HOU	5	õ	6.8	0.600	0.000	0.667	0.4	2.0	2.4	0.0	0.4	0.0	0.00	1.00	2.0
2006	HOU	2	0	15.5	0.800	0.000	0.750	0.0	5.0	5.0	0.0	0.5	0.0	1.00	2.00	5.5
2009	ATL	2	2	25.5	0.412	0.000	0.429	1.5	3.5	5.0	2.0	2.0	0.0	2.00	4.00	8.5
2010	ATL	7	7	25.4	0.500	0.000	0.889	2.7	6.9	9.6	1.7	2.0	1.1	1.86	4.00	10.6
2011	ATL	8	8	29.3	0.391	0.000	0.750	2.8	4.8	7.5	1.0	2.2	0.6	1.88	2.38	10.0
2012	ATL	3	3	34.3	0.362	0.000	0.750	2.3	4.7	7.0	0.7	3.0	0.7	1.67	3.67	12.3
Caree	r	27	20	23.3	0.427	0.000	0.766	2.0	4.7	6.7	1.0	1.8	0.6	1.44	2.78	8.5

SEASON HIGHS/CAREER HIGHS

Points
Field Goals Made
Field Goals Attempted
Three Point Field Goals Made
Three Point Field Goals Attempted
Free Throws Made
Free Throws Attempted
Offensive Rebounds
Defensive Rebounds
Total Rebounds
Assists
Steals
Blocks
Minutes Played

2013 Season 18 3 Times 8 2 Times 18 at New York, 6/9 2 at New York, 6/9 3 at New York, 6/9 3 at Indiana, 5/31 4 at Indiana, 5/31 4 2 Times 10 vs. Tulsa, 5/25 11 2 Times 3 3 Times 3 4 Times 4 at New York, 6/9 34 at New York, 6/9 34 at New York, 6/9

Career

Career 31 at Phoenix, 7/7/12 12 2 Times **27** at Phoenix, 7/7/12 **3** 3 Times **10** vs. Minnesota, 8/25/12 **10** at Indiana, 6/19/10 **12** vs. Washington, 6/19/10 **12** vs. Seattle, 8/10/10 **16** at Indiana, 6/19/10 **20** at Indiana, 6/19/10 **7** 2 Times **6** 4 Times **4** 2 Times **46** at Phoenix, 7/7/12



#35 ANGEL McCOUGHTRY

Pos.	Ht.	Wt.	Birth Date	College	Exp.
Guard/Forward	6-1	160	09/10/86	Louisville	5

VNBA CAREER CAPSULE

- 2013 and 2012 WNBA Peak Performer Award for winning league scoring titles
- 2011 All-WNBA First Team selection
- · 2013 All-WNBA Second Team selection
- 2013 and 2011 WNBA All-Star
- WNBA All-Defensive First Team honoree (2013, 2011, 2010)
- WNBA All-Defensive Second Team selection (2009)
- Participated in 2010 "WNBA vs. USA Basketball: The Stars at the Sun" game
- 2009 WNBA Rookie of the Year
- Holds WNBA Finals scoring record (38 points set in 2011) and WNBA playoffs scoring record (42 points set in 2010)
- Averaging 19.5 points, 4.7 rebounds, 3.0 assists and 2.3 steals per game in five seasons in the WNBA
- WNBA TRANSACTIONS: Selected by the Atlanta Dream with the No. 1 overall pick in the 2009 WNBA Draft.

2013 WNBA SEASON: Appeared in 33 games with 32 starts ... Won her second straight league scoring title, averaging 21.5 points per game to clain the WNBA Peak Performer Award ... Named to All-WNBA Second Team ... Earned WNBA All-Defensive First Team honors ... Selected as WNBA All-Star Game starter for the second time ... Eastern Conference Player of the Month for June ... Four-time Eastern Conference Player of the Week ...



MEET THE TEAM I PLAYERS

Finished second in the WNBA in steals (2.7), sixth in assists (4.4) and 22nd in rebounding (5.3) ... Scored at least 15 points in every game until playing just seven minutes in the regular-season finale ... Had 19 20+ scoring games and six games with 30+ points ... Scored her 3,000th career point Sept. 6 at New York, becoming the third youngest player in WNBA history to reach that milestone while doing it in 154 games, which is the third fewest in league history ... Started all eight playoff games, averaging 17.9 points, 3.6 rebounds, 3.8 assists and 2.0 steals.

2012 WNBA SEASON: Appeared in 24 games, starting 17 ... Earned a WNBA Peak Performer Award for winning her first league scoring title (21.4 ppg) ... Also led the WNBA in steals (2.50) ... Became just the second player in league history to lead the league in scoring and steals in a season, joining Sheryl Swoopes (2000) ... WNBA Eastern Conference Player of the Week for the Week of June 25-July 1 ... Scored at least 20 points in 18 of her 24 games, with three games of at least 30 ... Ranked second on the team in blocks with 27 (1.13 bpg), which ranked fifth in the WNBA ... Ranked 21st in the league in assists (2.9 apg) and 23rd in rebounding (5.0) ... Set a WNBA record for free throws made without a miss in a game, sinking 17-of-17 June 2 vs. Chicago ... Missed six games (June 17, 19; July 7, 8, 11, 13) with a sprained left MCL ... Missed Aug. 22, 24 games for personal reasons ... Missed Aug. 28 and 30 games due to suspension ... Averaged 18.0 points, 5.7 rebounds, 3.3 assists and 2.3 steals in three playoff games ... Helped Team



USA win gold at the London Olympics, finishing as the team's second-leading scorer (10.9 points per game) ... Added 4.6 rebounds, 2.5 steals and 2.1 assists per contest ... Her 20 steals were six more than any other player at the Olympics.

ATLANTA DREAM

2011 WNBA SEASON: Appeared in 33 games, including 30 starts ... Averaged 21.6 points, 5.2 rebounds, 2.5 assists and 2.18 steals per game ... Finished second in the WNBA in scoring ... Recorded career-highs in scoring and rebounding ... 2011 WNBA All-Star ... 2011 All-WNBA First Team selection ... 2011 WNBA All-Defensive First team selection ... Set regular season career-high with 37 points July 26 against Tulsa ... Topped the 30 point mark six times in the regular season, more than any other player ... Scored in double figures in 31 of 34 regular season games ... Averaged 23.1 ppg in eight postseason games ... Set WNBA Finals record with 38 points in Game 2 against the Minnesota Lynx on 10/5/2011, breaking the record she previously held (35 points in 2010 WNBA Finals) ... Averaged 23.1 points, 5.5 rebounds and 3.0 steals per game in eight postseason games.

2010 WNBA SEASON: Started all 34 games for the Dream ... Averaged 21.1 points, 4.9 rebounds, 3.1 assists and 1.9 steals per game ... Led the Dream in minutes (30.7 mpg), scoring and steals ... Finished second in assists ... Participated in "WNBA vs. USA Basketball: The Stars at the Sun" game ... Earned 2010 WNBA All-Defensive First Team honors and finished second in Defensive Player of the Year voting ... Finished sixth in MVP voting ... Named a team captain ... Ranked third in the league in scoring, averaging 21.1 points per game ... Ranked third in the WNBA in steals, averaging 1.9 steals per game ... Started all seven playoff games, averaging 26.7 points, 5.4 rebounds, 2.3 assists and 2.0 steals per game ... Set a WNBA record with 42 points in the Eastern Conference Finals ... Set a WNBA Finals record with 35 points in Game 3 ... Averaged 26.7 points, 5.4 rebounds and 2.3 assists per game in seven postseason games.

MEET THE TEAM I PLAYERS

2009 WNBA SEASON: Appeared in all 34 games, including 10 starts ... Averaged 12.8 points, 3.1 rebounds, 2.1 assists and 2.2 steals per game ... Named the 2009 WNBA Rookie of the Year ... Earned WNBA All-Defensive Second Team honors ... Led all rookies in points and steals and ranked fifth in assists ... Earned two consecutive Rookie of the Month honors ... Ranked first in WNBA in steal per 40 minutes (4.03) and fourth in average steals per game ... Lead team in steals with 74 for the season ... Scored season-high in points (34) vs. San Antonio August 20, 2009 ... Started both playoff games, averaging 19.0 points, 5.5 rebounds and 3.0 assists per game.

COLLEGE CAREER: First female athlete in University of Louisville history to have her jersey retired (2010) ... Louisville's first three-time All-American selection ... Three-time All-Big East first team selection ... Led Louisville to the Final Four and title game as a senior ... Finished as the school's all-time leading scorer (2,779 points) and rebounder (1,261 rebounds) ... Averaged 20 points and 9.1 rebounds per game in collegiate career ... Big East Player of the Year (2007) and Big East Defensive Player of the Year (2009) ... Led the Big East in scoring, rebounding and steals for three straight years ... Led the nation in steals as a senior with 4.3 per game ... Scored a career-high 41 points against DePaul as a senior, surpassing her own record set during her sophomore year ... Big East All-Freshman Team (2006) ... Gold medalist on Team USA at Pan American Games in 2007 During her career at Louisville, attendance more than quadrupled (1,774 to 7,111).

PERSONAL: Grew up in Baltimore, Md., and attended Saint Francis High School ... Parents are Roi and Sharon McCoughtry ... Attended the Patterson School in Lenoir, N.C., for a year ... Father, Roi McCoughtry, was a forward for Coppin State in the 1970s ... Started the Angel McCoughtry Dream Foundation in 2010 to help inspire youth to achieve their dream ... Has a passion for music and has recorded several songs ... Won an Olympic Gold Medal in 2012 with Team USA at the London Olympics.

WNBA STATS

CAREER REGULAR SEASON AVERAGES

Year	Team	g	gs	mpg	fg%	3p%	ft%	off	def	rpg	apg	spg	bpg	to	pf	ppg
2009	ATL	34	10	21.6	0.476	0.294	0.741	1.0	2.1	3.1	2.1	2.2	0.4	2.12	2.71	12.8
2010	ATL	34	34	30.7	0.408	0.262	0.803	1.9	3.1	4.9	3.1	1.9	0.6	3.18	3.15	21.1
2011	ATL	33	30	27.9	0.424	0.264	0.777	1.6	3.6	5.2	2.5	2.2	1.0	3.15	3.00	21.6
2012	ATL	24	17	29.9	0.447	0.337	0.800	2.1	2.9	5.0	2.9	2.5	1.1	3.96	2.33	21.4
2013	ATL	33	32	31.4	0.413	0.204	0.824	1.8	3.6	5.3	4.4	2.7	0.7	4.06	2.73	21.5
Caree	r	158	123	28.2	0.428	0.265	0.792	1.6	3.0	4.7	3.0	2.3	0.7	3.25	2.81	19.5
All-St	ar	1	0	25.0	0.500	1.000	0.500	0.0	1.0	1.0	3.0	3.0	0.0	1.00	1.00	11.0

CAREER PLAYOFF AVERAGES

Year	Team	g	gs	mpg	fg%	3p%	ft%	off	def	rpg	apg	spg	bpg	to	pf	ppg
2009	ATL	2	2	29.0	0.484	0.571	0.667	0.5	5.0	5.5	3.0	1.0	0.0	6.00	3.50	19.0
2010	ATL	7	7	30.9	0.462	0.455	0.797	2.0	3.4	5.4	2.3	2.0	0.6	3.14	4.43	26.7
2011	ATL	8	8	29.1	0.423	0.300	0.747	1.6	3.9	5.5	1.5	3.0	0.9	2.75	3.75	23.1
2012	ATL	3	3	33.3	0.412	0.250	0.818	2.7	3.0	5.7	3.3	2.3	1.3	2.00	2.67	18.0
2013	ATL	8	8	30.8	0.314	0.250	0.830	1.9	1.8	3.6	3.8	2.0	1.0	3.50	4.00	17.9
Caree	r	28	28	30.5	0.403	0.333	0.783	1.8	3.1	5.0	2.6	2.2	0.8	3.21	3.86	21.7

MEET THE TEAM I PLAYERS

SEASON HIGHS/CAREER HIGHS

Field Field Goals Made Field Goals Attempted Three Point Field Goals Made Three Point Field Goals Attempted Free Throws Made Free Throws Attempted Offensive Rebounds Defensive Rebounds Total Rebounds Assists Steals Blocks Minutes Played

2013 Season

 at Connecticut, 6/23 at Connecticut, 6/23 at Connecticut, 6/23 **3 2** Times **7 3** Times vs. Indiana, 9/4 vs. Indiana, 9/4 **4 2** Times **7 2** Times at Connecticut, 9/11 vs. New York, 6/7 vs. Indiana, 6/25 vs. Chicago, 6/16 **37** 3 Times

Career

 at Tulsa, 7/26/11 **14** 2 Times at Connecticut, 6/23/13 vs. Los Angeles, 6/15/12 at Connecticut, 7/30/10 vs. Chicago, 6/2/12 at Tulsa, 7/26/11 at Minnesota, 9/7/12 at Washington, 9/12/09 at New York, 6/5/12 **10** 2 Times **7** 3 Times vs. Chicago, 6/16/13 vs. Chicago, 6/2/12



#3 INGA OREKHOVA

Pos.	Ht.	Wt.	Birth Date	College	Exp.
Guard	6-2	160	11/10/89	South Florida	R

WNBA TRANSACTIONS: Selected by the Atlanta Dream with the No. 18 overall pick in the 2014 WNBA Draft.

COLLEGE CAREER: Earned All-American Athletic Conference Second Team honors after averaging 11.6 points, 4.2 rebounds and 2.7 assists per game as a senior ... Sank 163 three-point baskets in her final two seasons at USF, and made 40.1 percent (67-of-167) of her threes over her final 28 games as a senior ... Set

the school single-season record for free throw percentage in 2013-14, making 89.0 percent of her attempts, including 37 in a row during one stretch ... Had a career-best 33 points with seven assists vs. Memphis Feb. 25, 2014 ... Finished her USF career with 1,072 points in 87 games (12.3 ppg) ... Played her freshman year at Northeastern Oklahoma A&M, where she led the team in scoring at 19.2 points per game.

PERSONAL: Born on Nov. 10, 1989 in Sevastapol, Ukraine ... Rated the No. 40 recruit in the nation in 2009 by ESPN.com ... Named third-team All-State and San Diego County Player of the Year as a senior after averaging 20.3 points, 6.1 rebounds and 2.5 blocked shots per game.

COLLEGE STATS

COLLEGE CAREER STATISTICS

Season	G	GS	MPG	FG%	3P%	FT%	RPG	APG	SPG	BPG	то	PF	PPG
2010-11 (JC)	No s	tats av	ailable										
2011-12	20	20	33.8	0.337	0.306	0.766	2.4	1.0	1.6	1.0	1.70	1.50	13.0
2012-13	33	32	31.4	0.342	0.342	0.798	3.9	2.6	1.7	1.1	2.21	1.94	12.7
2013-14	34	32	28.5	0.353	0.367	0.890	4.2	2.7	0.8	0.7	2.44	1.68	11.6
USF Total	87	84	30.8	0.345	0.340	0.824	3.6	2.3	1.3	0.9	2.18	1.74	12.3

MEET THE TEAM I PLAYERS



#23 SHONI SCHIMMEL

Pos.	Ht.	Wt.	Birth Date	College	Exp.
Guard	5-9	161	5/4/92	Louisville	R

WNBA TRANSACTIONS: Selected by the Atlanta Dream with the No. 8 overall pick in the 2014 WNBA Draft.

COLLEGE CAREER: Ranks fifth in NCAA Division I history with 387 career threepointers, just five off the record of 392 ... Became the first Louisville player ever to accumulate career totals of at least 2,000 points and 500 assists, finishing with 2,174 and 600, respectively ... Led the Cardinals in scoring and assists in each

of her last three seasons ... Career point total ranks second in school history, trailing only teammate Angel McCoughtry's 2,779 career points ... Named a Wooden Award finalist during her senior season, an All-American by the USBWA and earned Second Team All-American honors by the Associated Press and ESPNW after averaging 17.4 points, 4.5 rebounds and 3.8 assists per game ... Was a first-team All-Conference honoree each of her last three seasons ... Named the Most Outstanding Player of the Oklahoma City Regional in 2013 after leading Louisville past defending champion Baylor into the Final Four, where the Cardinals ultimately reached the national championship game ... Helped guide Louisville to the Elite Eight in 2014 while setting the school single-season record for threes (118), including a school-record nine in a game against Memphis.

PERSONAL: Daughter of Rick Schimmel and CeCilee Moses ... Has a sister, Jude, who was her teammate at Louisville in each of her last three seasons ... Majored in communications ... The No. 8-ranked recruit in the nation by ESPN Hoop Gurlz ... Named a First-Team Parade All-American, an ESPN Rise First Team All-American and selected to the WBCAAll-American team as a senior ... Finished her senior year averaging 29.8 points, 9.0 rebounds, 7.3 assists and 5.5 steals ... Finished her career with 2,120 points, ranking her sixth on Oregon's all-time scoring list.

COLLEGE STATS

COLLEGE CAREER STATISTICS

Season	G	GS	MPG	FG%	3P%	FT%	RPG	APG	SPG	BPG	то	PF	PPG
2010-11	35	35	31.2	0.400	0.365	0.698	3.6	4.9	2.1	0.1	4.09	2.09	15.1
2011-12	31	31	34.7	0.353	0.299	0.725	4.5	4.7	2.4	0.5	3.84	1.68	14.3
2012-13	38	37	31.2	0.390	0.330	0.792	3.1	3.6	1.7	0.3	3.34	1.29	14.2
2013-14	38	38	31.2	0.397	0.376	0.817	4.5	3.8	1.3	0.2	2.53	1.24	17.4
Career	142	141	32.0	0.386	0.344	0.769	3.9	4.2	1.8	0.3	3.42	1.56	15.3



#5 Jasmine Thomas

Pos.	Ht.	Wt.	Birth Date	College	Exp.
Guard	5-9	145	09/30/89	Duke	2

WNBA CAREER CAPSULE

Averaging 7.7 points, 2.5 rebounds and 2.6 assists per game in three seasons in the WNBA

· Played her first two seasons with the Washington Mystics

• Played in all 102 games over the past three seasons, making 58 starts.

WNBA TRANSACTIONS: Selected by the Seattle Storm with the 12th pick overall in the first round of the 2011 WNBA Draft ... Traded to the Washington Mystics on


April 29, 2011 ... Traded to the Atlanta Dream on Feb. 19, 2013.

MEET THE TEAM I PLAYERS

2013 WNBA SEASON: Played in all 34 games, starting 29 ... Averaged career bests of 8.5 points, 3.0 rebounds and 3.1 assists ... Ranked second on the team and 15th in the WNBA in assists ... Had 12 double-figure scoring games, including tying her career best with 19 points Sept. 2 vs. Los Angeles ... Led the team in assists and steals six times each ... Started all eight playoff games, averaging 6.4 points, 2.9 rebounds and 2.0 assists.

2012 WNBA SEASON: Played in all 34 games, starting 23 ... Averaged 8.2 points, 2.8 assists and 2.4 rebounds per game ... Finished the season strong, averaging 11.8 points, 3.0 boards and 2.9 assists in nine September games to end the season ... Scored in double figures 10 times, including a season-high 18 points Sept. 1 at New York ... Had a career-best eight assists Aub. 19 vs. Chicago ... Led the team in assists nine times, and in scoring twice.

2011 WNBA SEASON: Played in all 34 games, starting the last six ... Finished sixth among all rookies in minutes per game (19.3), seventh in points per game (6.4), and fourth in assists per game (1.88) ... Scored a career-high 19 points on Sept. 2 at Atlanta ... Dished out a then-careerhigh five assists on four occasions ... Led team in scoring in two games ... Led team in assists seven times ... Posted eight 10+ point games ... Played a career-high 38 minutes in her first start of the season against Minnesota on Aug. 30.



COLLEGE CAREER: Trained with the USA National team during April of 2010 as a member of the USA Select Team ... Started 120-of-137 games played in her four years ... Finished her career starting 96 straight contests ... Became just the fourth Blue Devil to notch over 1,300 points, 400 rebounds, 400 assists, 200 steals and 50 blocks (Alana Beard, Monique Currie and Katie Meier) ... One of only two Blue Devils to notch 100 or more steals in a single season (Alana Beard) ... Named an Academic All-American as a junior and senior, and Academic All-District as a sophomore ... Became the first Blue Devil to be named Academic All-America on two occasions ... Received the Kay Yow Award as the Women's Basketball Scholar-Athlete of the Year as a junior and senior ... In 51 games against ranked opponents, posted double-figure scoring 39 times, including ten 20+ scoring contests ... Became only the second Blue Devil to be named ACC Tournament MVP on two occasions (Iciss Tillis)...Ranked seventh in Duke history in career points (1,704) and field goals made (629), second in field goals attempted (1,674), threepoint field goals attempted (538) and minutes (4,109), third in three-point field goals made (180) and steals (287), tied for fourth in games started (120), fifth in assists (449) and tied for fifth in games played (137) ... Ranked eighth and 10th in Duke single-season scoring with 577 points in 2009-10 and 543 points in 2010-11 ... Second and third in season field goals attempted with 532 in the 2009-10 season and 513 in 2010-11 ... Tied for third and fifth in threepoint field goals with 65 in 2010-11 and 63 in 2009-10 ... Fifth and sixth in three-point field goals attempted with 177 in 2009-10 and 166 in 2010-11 ... Eighth in assists with 146 in 2009-10 ... Fourth and tied for fifth in steals with 100 in 2009-10 and 85 in 2010-11 ... First and second in season minutes with 1.172 in 2010-11 and 1.168 in 2009-10.

PERSONAL: Full name is Jasmine Loretta Thomas ... born September 30, 1989 in Fairfax, Va. ... daughter of Johnnie and Sharon Thomas ... has one brother, Darrell (25) ... majored in sociology.

WNBA STATS

CAREER REGULAR SEASON AVERAGES

Year	Team	g	gs	mpg	fg%	3p%	ft%	off	def	rpg	apg	spg	bpg	to	pf	ppg
2011	WAS	34	6	19.3	0.353	0.312	0.667	0.4	1.8	2.1	1.9	0.7	0.3	1.62	1.76	6.4
2012	WAS	34	23	22.4	0.379	0.365	0.674	0.4	2.0	2.4	2.8	0.8	0.2	2.18	1.53	8.2
2013	ATL	34	29	27.5	0.359	0.216	0.696	0.7	2.3	3.0	3.1	0.8	0.3	2.09	1.85	8.5
Caree	er	102	58	23.1	0.364	0.304	0.680	0.5	2.0	2.5	2.6	0.8	0.2	1.96	1.72	7.7

CAREER PLAYOFF AVERAGES

Year	Team	g	gs	mpg	fg%	3р%	ft%	off	def	rpg	apg	spg	bpg	to	pf	ppg
2013	ATL	8	8	29.0	0.310	0.000	0.700	1.0	1.9	2.9	2.0	0.9	0.8	2.50	1.25	6.4
Caree	r	8	8	29.0	0.310	0.000	0.700	1.0	1.9	2.9	2.0	0.9	0.8	2.50	1.25	6.4

SEASON HIGHS/CAREER HIGHS

	2013 Season	Career
Points	19 vs. Los Angeles, 9/2	19 2 Times
Field Goals Made	7 3 Times	8 at New York, 9/1/12
Field Goals Attempted	20 vs. Washington, 8/28	20 vs. Washington, 8/28/13
Three Point Field Goals Made	2 3 Times	3 4 Times
Three Point Field Goals Attempted	6 vs. Washington, 8/28	8 vs. Indiana, 9/21/12
Free Throws Made	5 at Connecticut, 6/23	5 at Connecticut, 6/23/13
Free Throws Attempted	6 2 Times	6 2 Times
Offensive Rebounds	3 vs. New York 6/7	3 3 Times
Defensive Rebounds	7 vs. Los Angeles, 9/2	7 vs. Los Angeles, 9/2/13
Total Rebounds	8 vs. Los Angeles, 9/2	8 2 Times
Assists	6 6 Times	8 vs. Chicago, 8/19/12
Steals	4 at New York, 9/6	4 at New York, 9/6/13
Blocks	1 8 Times	2 2 Times
Minutes Played	44 vs. Washington, 8/28	44 vs. Washington, 8/28/13



#21 AMANDA THOMPSON

Pos.	Ht.	Wt.	Birth Date	College	Exp.
Forward	6-1	180	11/18/87	Oklahoma	1

WNBA TRANSACTIONS: Selected by the Tulsa Shock with the 19th overall pick in the second round of the 2010 WNBA Draft ... Waived by the Shock on June 8, 2010 ... Signed by the Atlanta Dream to a training camp contract on April 25, 2014.

2010 WNBA SEASON: Averaged 1.6 points and 1.6 rebounds in seven games with Tulsa ... Scored a career-high four points on two occasions ... Grabbed career-best three rebounds May 20 vs. San Antonio.

COLLEGE CAREER: First player in Oklahoma history to record 250 assists, 100 blocks and 100 steals in a career and also totaled 1,202 points and 940 rebounds ... As a senior, averaged 13.1 points and 10.5 rebounds and was named to the All-Big 12 Championship Team and NCAA Kansas City Region All-Tournament Team after helping the Sooners advance to back-to-back Final Four appearances ... All-Big 12 First Team and Academic All-Big 12 Second Team member as a senior ... Served as team captain for three seasons ... Only Sooner in



history under 6-foot-2 to have 30 or more blocks in a season -- a feat she has achieved three times ... Ranks third all-time on OU's career blocks charts, behind only Courtney Paris (446) and LaNae Jones (243) ... Finished her career sixth on the school's all-time rebounding list with 940 ... Named to the All-Big 12 freshman team after averaging 5.7 points, 5.2 rebounds and 1.6 assists in 2006-07.

PERSONAL: Full name is Amanda Clara Thompson ... Daughter of Wanda Thompson and James Brooks ... Born in Chicago ... Cousin to 13-year NBA veteran Bryon Russell ... Communication major at Oklahoma ... Four-year varsity starter under head coach Corry (Carter) Irvin at Whitney Young High School ... Whitney Young went 103-19 record over her career, which included a state runner up finish as a junior ... Started every game of her career ... Averaged 21 points, 12 rebounds and five assists as a senior ... Competed at 2006 USA U20 World Championship Trials ... One of only five high school athletes among 38 invited to the 2006 trials ... 2006 McDonald's All-American and three-time Parade All-American (2004, 2005, 2006).

WNBA STATS

CAREER REGULAR SEASON AVERAGES

Year	Team	g	gs	mpg	fg%	3p%	ft%	off	def	rpg	apg	spg	bpg	to	pf	ppg
2010	TUL	7	0	7.0	0.143	0.000	0.700	0.3	1.3	1.6	0.4	0.4	0.0	0.57	1.14	1.6
Caree	r	7	0	7.0	0.143	0.000	0.700	0.3	1.3	1.6	0.4	0.4	0.0	0.57	1.14	1.6

SEASON HIGHS/CAREER HIGHS

	2013 Season	Career
Points	N/A	4 2 Times
Field Goals Made	N/A	2 at Minnesota, 5/23/10
Field Goals Attempted	N/A	5 at Minnesota, 5/23/10
Three Point Field Goals Made	N/A	0 None
Three Point Field Goals Attempted	N/A	0 None
Free Throws Made	N/A	4 at Chicago, 6/5/10
Free Throws Attempted	N/A	6 at Chicago, 6/5/10
Offensive Rebounds	N/A	2 vs. San Antonio, 5/20/10
Defensive Rebounds	N/A	2 3 Times
Total Rebounds	N/A	3 vs. San Antonio, 5/2/10
Assists	N/A	1 3 Times
Steals	N/A	1 3 Times
Blocks	N/A	0 None
Minutes Played	N/A	11 at Minnesota, 5/23/10





DREAM HISTORY

DREAM HISTORY I KEY DATES

KEY DATES

OCTOBER 17, 2007: WNBA COMES TO ATLANTA

WNBA President Donna Orender announces that the city of Atlanta has been awarded a WNBA franchise, becoming the 14th team in the WNBA. The team will be owned by Atlanta businessman J. Ronald Terwilliger.

NOVEMBER 28, 2007: MEADORS SELECTED AS COACH & GM

Marynell Meadors is announced as the team's first Head Coach & General Manager, her fourth stop in the WNBA. Meadors was one of the eight original head coaches in WNBA history, serving as the first head coach of the Charlotte Sting from 1997 – 1999.

JANUARY 23, 2008: THE DREAM IS OFFICIAL

The franchise unveiled its team name, logo, and colors. The team is officially named the Atlanta Dream with a sky blue and red color scheme. Fans voted for their favorite choice of four team names (Dream, Flight, Sizzle and Surge) and five color schemes (hot pink/silver/black, mint green/silver/black, sky blue/red, navy blue/gold, and green/gold).

FEBRUARY 6, 2008: BUILDING A FRANCHISE

The Dream builds its inaugural roster, choosing 13 players in the 2008 WNBA Expansion Draft. After orchestrating several trades, the Dream's roster consists of: Chantelle Anderson, Iziane Castro Marques (via trade), Erika de Souza, Katie Feenstra, Kristin Haynie, Jennifer Lacy, Ivory Latta (via trade), Betty Lennox, Yelena Leuchanka, Kristen Mann, Ann Strother, Carla Thomas, and Ann Wauters.

APRIL 3, 2008: UNIFORM UNVEILING

Dream players Katie Feenstra and Ivory Latta help officially unveil the team uniform. The home uniform is white with sky blue piping, bright red stars on the sides and the Dream logo in blue and red across the front. The away uniform is sky blue with bright red piping, white stars on the sides and the Atlanta logo in white and red across the front.

APRIL 9, 2008: DRAFT DAY

The Dream selects guard Tamera Young from James Madison University with their first draft pick (No. 8 overall) in franchise history.

APRIL 20, 2008: TRAINING CAMP

The Dream opens its inaugural training camp in Atlanta.

APRIL 30, 2008: TEAM MASCOT INTRODUCED

The Dream's official mascot, Star, is unveiled at Zoo Atlanta. The Dream held a −Name the Mascoti contest for youth. The final name selections were Dazzle, Dash, Dreamer and Star. Season ticket holders voted to select "Star" as the official mascot.

MAY 3, 2008: FIRST PRESEASON GAME

The Los Angeles Sparks defeat the Atlanta Dream, 86-80, in the first preseason game in front of 7,932 fans at Philips Arena.

MAY 17, 2008: FIRST REGULAR SEASON GAME

The Dream opens up its inaugural season the road against the Connecticut Sun, losing 100-67.

MAY 23, 2008: HOME OPENER IS A SELLOUT

The Dream falls to the Detroit Shock, 88-76, in the home opener at Philips Arena in front of a sellout crowd of 11,609 fans

DREAM HISTORY I KEY DATES

JULY 5, 2008: FIRST VICTORY

After starting the 2008 season with 17 straight losses, the Dream earns its first victory in franchise history with a 91-84 victory over the Chicago Sky.

JULY 9, 2008: FIRST WIN ON THE ROAD

The Dream earns its first road victory in franchise history, defeating the Minnesota Lynx 73-67.

NOVEMBER 18, 2008: CAROL ROSS JOINS STAFF

Carol Ross is announced as the Dream's new assistant coach.

APRIL 9, 2009: NUMBER ONE PICK

The Dream selects forward Angel McCoughtry from the University of Louisville with the No. 1 overall pick in the 2009 WNBA Draft.

APRIL 20, 2009: HOLDSCLAW JOINS DREAM

Forward Chamique Holdsclaw officially comes out of retirement to join the Atlanta Dream. A WNBA All-Decade team honorable mention, Holdsclaw averaged 17.7 points, 8.3 rebounds and 2.6 assists per game at the time of her return.

JULY 20, 2009: FIRST ALL-STARS

Center Erika de Souza and forward Sancho Lyttle are the first Dream players in franchise history to be selected to compete in the WNBA All-Star game. Both are voted in as reserves for the Eastern Conference.

SEPTEMBER 11, 2009: PLAYOFF BOUND

The Dream clinches its first playoff berth in franchise history. The team completed the second-greatest single season turnaround in league history. Atlanta secured the No. 2 seed in the Eastern Conference.

OCTOBER 1, 2009: ROOKIE & COACH OF THE YEAR

Dream forward Angel McCoughtry is named the 2009 WNBA Rookie of the Year and Head Coach Marynell Meadors earns 2009 WNBA Coach of the Year honors.

OCTOBER 29, 2009: KATHY BETTY ANNOUNCED AS NEW OWNER

Atlanta businesswoman Kathy Betty is introduced as the new owner of the Atlanta Dream, heading the investment group Dream Too LLC.

AUGUST 14, 2010: DREAM BACK IN PLAYOFFS

The Dream clinched its second consecutive playoff berth, finishing the regular season with a 19-15 record.

SEPTEMBER 7, 2010: EASTERN CONFERENCE CHAMPIONS

The Dream completes a sweep of the New York Liberty to win the WNBA Eastern Conference Championship on their home court.

SEPTEMBER 16, 2010: DREAM FALLS IN FINALS

The Dream falls in three games to the Seattle Storm in the 2010 WNBA Finals. The three games are decided by a total of seven points.

JANUARY 18, 2011: BROCK AND LOEFFLER JOIN OWNERSHIP

The Dream announces the additions of Mary Brock and Kelly Loeffler to the team's ownership group, Dream Too LLC, forming the only all-female ownership group of a professional sports franchise in Atlanta. Kathy Betty remains the managing partner.

DREAM HISTORY I KEY DATES

MAY 29, 2011- FIRST WNBA GAME IN EUROPE

The Dream faces the Great Britain National team in Manchester in the first ever WNBA game to be played in Europe.

JULY 15, 2011: MCCOUGHTRY NAMED ALL-STAR

Dream forward Angel McCoughtry is named a starter in the 2011 WNBA All-Star game.

SEPTEMBER 3, 2011: OWNERSHIP TRANSITION

Mary Brock and Kelly Loeffler become sole owners of the Atlanta Dream.

SEPTEMBER 4, 2011: BACK IN PLAYOFFS

The Dream clinches a third consecutive playoff berth and goes on to finish the season with a 20-14 record, setting the franchise win mark.

SEPTEMBER 27, 2011: BACK-TO-BACK CONFERENCE CHAMPS

The Dream clinches a second straight Eastern Conference Championship, defeating the Indiana Fever in a best of three series.

OCTOBER 4, 2011: MCCOUGHTRY EARNS ALL-WNBA HONORS

Dream forward Angel McCoughtry is selected to the 2011 All-WNBA First Team.

OCTOBER 7, 2011: DREAM FALLS IN FINALS

For a second straight season, the Dream falls in the WNBA Finals, losing to the Minnesota Lynx in three games.

JANUARY 10, 2012: CIAMPI JOINS STAFF

Joe Ciampi, a member of the Women's Basketball Hall of Fame, is announced as the Dream's new assistant coach.

JANUARY 20, 2012: MEADORS NAMED OLYMPIC ASSISTANT COACH

Dream Head Coach Marynell Meadors is named as an assistant coach for the 2012 U.S. Olympic team.

MARCH 30, 2012: MCCOUGHTRY NAMED TO OLYMPIC TEAM

Dream forward Angel McCoughtry is announced as a member of the 2012 U.S. Olympic team.

AUGUST 11, 2012: MCCOUGHTRY, MEADORS HELP TEAM USA TO GOLD MEDAL

Angel McCoughtry and Marynell Meadors help Team USA win the gold medal in London with a 36-point win over France. McCoughtry finishes the Olympics as the team's second-leading scorer.

AUGUST 27, 2012: FRED WILLIAMS NAMED HEAD COACH/GM

Fred Williams, an assistant coach since the Dream's first season, is promoted to Head Coach/General Manager.

SEPTEMBER 14, 2012: DREAM CLINCHES FOURTH CONSECUTIVE PLAYOFF BIRTH

A loss by Chicago one night after Atlanta's win over Seattle clinches the team's fourth consecutive playoff berth.

OCTOBER 1, 2012: ASHLEY PREISINGER NAMED CEO

Ashley Preisinger, a 17-year Atlanta-based business executive, is named the team's Chief Executive Officer.

FEBRUARY 25, 2013: PLANK JOINS STAFF

Julie Plank, former Washington Mystics head coach, is announced as the Dream's new assistant coach.

DREAM HISTORY I KEY DATES

JULY 18 & 26, 2013: MCCOUGHTRY/DE SOUZA NAMED TO ALL-STAR TEAM

Dream forward Angel McCoughtry is named a starter on the All-Star team on July 18, and eight days later, center Erika de Souza is named to the squad as a reserve.

ATLANTA DREAM

SEPTEMBER 4, 2013: BACK IN PLAYOFFS

The Dream clinches a fifth consecutive playoff berth with an overtime win against the Indiana Fever, and goes on to finish the season with a 17-17 record, earning the No. 2 seed in the East.

SEPTEMBER 9, 2013: ALTON BYRD NAMED CHIEF REVENUE OFFICER

Alton Byrd, a former Columbia University and British basketball league standout, is named the team's Chief Revenue Officer.

SEPTEMBER 25, 2013: MCCOUGHTRY EARNS ALL-WNBA HONORS

Dream forward Angel McCoughtry is selected to the 2013 All-WNBA Second Team.

SEPTEMBER 27, 2013: THIRD CONFERENCE CHAMPIONSHIP

The Dream claims its third Eastern Conference Championship in four seasons, sweeping the defending champion Indiana Fever in a best of three series.

OCTOBER 10, 2013: DREAM DROPPED IN FINALS

The Dream falls in the WNBA Finals, losing to the Minnesota Lynx in three games.

NOVEMBER 21, 2013: MICHAEL COOPER NAMED HEAD COACH

Michael Cooper, a former two-time WNBA champion head coach with the Los Angeles Sparks and five-time WNBA champion as a player with the Los Angeles Lakers, is named the team's head coach.

DECEMBER 17, 2013: THOMPSON JOINS STAFF

Karleen Thompson, former Houston Comets head coach/GM, is announced as the Dream's new assistant coach.

JANUARY 22, 2014: TAYLOR NAMED EXECUTIVE VICE PRESIDENT/GENERAL MANAGER

Angela Taylor, the former Vice President and General Manager of the Washington Mystics, is named the Dream's Executive Vice President and General Manager.

MARCH 4, 2014: EDWARDS ADDED TO STAFF

Five-time Olympian and Hall of Famer Teresa Edwards rounds out Michael Cooper's staff, joining the team as an assistant coach.

DREAM HISTORY I RESULTS/RECORDS

ALL-TIME RESULTS

ALL-TIME COACHES

Coach	Years	W-L	Percentage
Marynell Meadors	2008	4-30	0.117
Marynell Meadors	2009	18-18	0.529
Marynell Meadors	2010	19-15	0.559
Marynell Meadors	2011	20-14	0.588
Marynell Meadors	2012	12-12	0.500
Fred Williams	2012	7-3	0.700
Fred Williams	2013	17-17	0.500

WON-LOST BY YEAR

Year	Overall	Home	Away	Conference
Place				
2008	4-30	1-16	3-14	7th
2009	18-16	12-5	6-11	2nd
2010	19-15	10-7	9-8	4th
2011	20-14	11-6	9-8	3rd
2012	19-15	11-6	8-9	3rd
2013	17-17	13-4	4-13	2nd

DREAM RECORD VS. OPPONENT

Team	2008	2009	2010	2011	2012	2013	Overall
Chicago	1-3	0-3	2-3	3-1	3-2	1-3	9-12
Connecticut	0-3	3-1	3-1	2-2	1-3	3-2	9-10
Detroit	0-3	3-1					3-4
Houston	0-2						0-2
Indiana	1-3	1-2	2-3	4-0	2-3	3-1	10-11
Los Angeles	1-1	1-1	2-0	2-0	1-1	1-1	7-3
Minnesota	1-1	1-1	1-1	0-2	0-2	1-1	3-7
New York	0-3	1-3	2-2	2-3	2-2	2-2	7-13
Phoenix	0-2	1-1	2-0	0-2	2-0	0-2	5-5
Sacramento	0-2	2-0					2-2
San Antonio	0-2	2-0	2-0	0-2	1-1	1-1	5-5
Seattle	0-2	1-1	0-2	2-0	2-0	1-1	5-5
Tulsa			2-0	2-0	1-1	1-1	5-1
Washington	0-3	2-2	1-3	3-2	4-0	3-2	10-10
TOTALŠ	4-30	18-16	19-15	20-14	19-15	17-17	80-90

ANNUAL REGULAR SEASON HOME ATTENDANCE FIGURES

2008: 141,829	Average/Game: 8,343
2009: 120,737	Average/Game: 7,102
2010: 104,469	Average/Game: 6,145
2011: 110,278	Average/Game: 6,487
2012: 92,708	Average/Game: 5,453
2013: 99,493	Average/Game: 5,853

LARGEST HOME CROWDS

11,543 on 10/7/11 vs. Minnesota (WNBA Finals) 11,442 on 8/29/08 vs. Connecticut 10,522 on 9/16/10 vs. Seattle (WNBA Finals) 10,431 on 7/22/08 vs. Sacramento 10,155 on 6/25/13 vs. Indiana

DREAM HISTORY I DRAFT HISTORY

DRAFT HISTORY

2014 WNBA DRAFT

Player	Pick	Position	From
Shoni Schimmel	8	G	Louisville
Inga Orekhova	18	G	South Florida
Cassie Harberts	20	F	Southern California

2013 WNBA DRAFT

Player	Pick	Position	From
Alex Bentley	13	Guard	Penn State
Anne Marie Armstrong	31	Guard/Forward	Georgia

2012 WNBA DRAFT

Player	Pick	Position	From
Tiffany Hayes	14	Guard	Connecticut
Isabelle Yacoubou *	32	Center	France
* Pick voided - player ineligible for dra	aft.		

2011 WNBA DRAFT

Player	Pick	Position	From
Ta'Shia Phillips*	8	Center	Xavier
Rachel Jarry **	18	Forward	Australia
Kelsey Bolte	32	Guard	Iowa State
* The Dream traded guard Kelly I	Miller, the team's 2011 No. 8 overall dra	ft pick Ta'Shia Phillips and a first round pick in 2012 to th	e Mystics in exchange for Lindsey
Harding and a second round pic	k in 2012.		

** Traded to Minnesota Lynx with 2012 second round pick in exchange for Felicia Chester (No. 14 pick)

2010 WNBA DRAFT

Player	Pick	Position	From
Chanel Mokango	9	Forward	Mississippi State
Brigitte Ardossi	21	Forward	Georgia Tech
Brittainey Raven	33	Guard	Texas

2009 HOUSTON COMETS DISPERSAL DRAFT

Player Sancho Lyttle	Pick 1	Position Forward/Center	From Houston Comets
2009 WNBA DRAFT			
Player	Pick	Position	From
Angel McCoughtry	1	Forward	Louisville
Shalee Lehning	25	Guard	Kansas State
Jessica Morrow	27	Guard	Baylor

DREAM HISTORY I DRAFT HISTORY

2008 WNBA DRAFT

Player	Pick	Position	From
Tamera Young	8	Guard	James Madison
Morenike Atunrase*	24	Guard/Forward	Texas A&M
Danielle Hood	32	Guard	Hartford

* The Dream acquired forward Camille Little, guard Chioma Nnamaka (originally selected in the second round by San Antonio; 21st overall) and San Antonio's first round draft pick in 2009. In exchange, San Antonio obtained center Ann Wauters, guard/forward Morenike Atunrase (originally selected in the second round by Atlanta; 24th overall) and Atlanta's second round draft pick in 2009.

2008 WNBA EXPANSION DRAFT **

Player	Position	From
Carla Thomas	Forward	Chicago Sky
Erika De Souza	Forward/Center	Connecticut Sun
Katie Feenstra	Center	Detroit Shock
Roneeka Hodges	Guard	Houston Comets
Ann Strother	Guard/Forward	Indiana Fever
LaToya Thomas	Forward	L.A. Sparks
Kristen Mann	Forward	Minnesota Lynx
Ann Wauters	Center	N.Y. Liberty
Jennifer Lacy	Forward	Phoenix Mercury
Kristin Haynie	Guard	Sacramento Monarchs
Chantelle Anderson	Center	San Antonio Silver Stars
Betty Lennox	Guard	Seattle Storm
Yelena Leuchanka	Center	Washington Mystics
**Additionally, Atlanta immediately orchestrated th	ree trades involving players in the expansion draft. The D	ream traded the fourth overall pick in the 2008 WNBA

**Additionally, Atlanta immediately orchestrated three trades involving players in the expansion draft. The Dream traded the fourth overall pick in the 2008 WNBA Draft and guard Roneeka Hodges to Seattle in exchange for the eighth pick in the draft and guard Iziane Castro Marques. They also traded the 18th draft pick and forward LaToya Thomas to Detroit in exchange for second-year guard Ivory Latta. In the third trade, the Dream acquired the 24th overall pick from Indiana in exchange for agreeing not to select specific unprotected Fever players.

WNB3 DR3FT 2014 State Farm

DREAM HISTORY I ALL-TIME ROSTER

ALL-TIME ROSTER

Player Matee Ajavon Acquired: In a trade with the Washi	# 10 ington Mystics on M	Pos. G larch 12, 2014.	Ht. 5-8	Birth Date 05/07/1986	College Rutgers '08
Anne Marie Armstrong Acquired: Drafted with the 31st ove Departed: Waived on July 5, 2013;				01/24/1991 contract on Aug. 28, 2013.	Georgia '13
Alison Bales Acquired: In a trade with the Indian Departed: Announced retirement fr			6-7	04/04/1985	Duke '07
Alex Bentley Acquired: Drafted with the 13th over Departed: Traded to the Washington			5-7	10/27/1990	Penn State '13
Swin Cash Acquired: In a trade with the Chica	4 go Sky on May 7, 2	F 014.	6-1	09/22/1979	Connecticut '02
Iziane Castro Marques Acquired: In a trade with the Seatt Departed: Unrestricted free agent i			6-0	03/13/1982	Brazil
Felicia Chester Acquired: In a draft day trade with Departed: Waived on June 1, 2011		F on April 11, 2011.	6-3	03/24/1988	DePaul '11
Courtney Clements Acquired: Signed to a training cam Departed: Traded to the Chicago S			6-0	11/12/1989	San Diego State '13
Erika de Souza Acquired: From the Connecticut Su	14 In in the 2008 expa	F/C nsion draft.	6-5	03/03/1982	Brazil
Katie Feenstra Acquired: From the Detroit Shock i Departed: Waived by the Dream or		C on draft.	6-8	11/17/1982	Liberty '05
Lindsey Harding Acquired: In a sign-and-trade deal Departed: Unrestricted free agent i			5-8 lystics.	06/12/1984	Duke '07
Tiffany Hayes Acquired: Drafted with the 14th over	15 erall pick in the 2012	G 2 WNBA Draft.	5-10	09/20/1989	Connecticut '12
Kristin Haynie Acquired: From the Sacramento M Departed: Waived by the Dream or		G expansion draft.	5-9	06/17/1983	Michigan State '05
Aneika Henry Acquired: Signed by the Dream to :	13 a training camp con	F/C tract on Feb. 13, 201	6-3 2.	02/13/1986	Florida '09



DREAM HISTORY I	ALL-TIME R	OSTER			
Player Armintie (Price) Herrington Acquired: In a trade with the Chica Departed: Unrestricted free agent in	go Sky on August 1		Ht. 5-9	Birth Date 04/03/1985	College Mississippi '07
Chamique Holdsclaw Acquired: Rights acquired from Los Departed: Waived by the Dream or	•	F exchange for the 13t	6-2 th pick in the 2009	08/09/1977 WNBA Draft. Signed w	Tennessee '99 ith Dream on April 20, 2009.
Sandora Irvin Acquired: Signed by the Dream to a Departed: Unrestricted free agent in			6-3 011.	02/23/1982	Texas Christian '05
Laurie Koehn Acquired: Signed by the Dream to a Departed: Not re-signed for 2013 s		F tract on Feb. 14, 201	5-8 2.	05/13/1982	Kansas State '05
Cathrine Kraayeveld Acquired: Signed by the Dream on Departed: Waived by the Dream or		F	6-3	09/30/1981	Oregon '05
Jennifer Lacy Acquired: From the Phoenix Mercu Departed: Not re-signed for 2010 s		F nsion draft.	6-3	03/21/1983	Pepperdine '05
Ivory Latta Acquired: From the Detroit Shock in Departed: Waived by the Dream or		G on draft.	5-6	09/25/1984	North Carolina '07
Betty Lennox Acquired: From the Seattle Storm in Departed: Waived by the Dream or			5-8	12/04/1976	Louisiana Tech '00
Shalee Lehning Acquired: Drafted with the 25th ove Departed: Announced retirement fro			5-9	10/27/1986	Kansas State
Yelena Leuchanka Acquired: By the Atlanta Dream in t Departed: Unrestricted free agent in			6-5 Washington Mys	04/30/1983 tics. Signed on May 19,	West Virginia 2010.
Sancho Lyttle Acquired: From the Houston Come	20 ts in the 2008 Disp	F ersal Draft.	6-4	09/20/2983	Houston '05
Camille Little Acquired: In a trade with the San A Departed: Traded to the Seattle Sto		1 State 1 Stat	6-2	01/18/1985	North Carolina '07
Stacey Lovelace Acquired: Signed as a free agent o Departed: Waived by the Dream or		F/C	6-4	12/05/1974	Purdue '96
Kristen Mann Acquired: From the Minnesota Lynx Departed: Traded to the Indiana Fe			6-1	08/10/1983	California-Santa Barbara '05

P

DREAM HISTORY LALL-TIME ROSTER

				DREAM HISTOR	RY I ALL-TIME ROSTER
Player Kelly Mazzante Acquired: Signed by the Dream as Departed: Waived by the Dream or		Pos. G e 6, 2011.	Ht. 6-0	Birth Date 02/02/1982	College Penn State '04
Angel McCoughtry Acquired: Drafted with the first over	35 rall pick in the 2009	G/F WNBA Draft.	6-1	09/10/86	Louisville '07
Coco Miller Acquired: Signed by the Dream as Departed: Waived by the Dream or		G y 15, 2009.	5-9	09/06/1978	Georgia '01
Kelly Miller Acquired: Signed by the Dream as Departed: Traded to the Washingto			5-10	09/06/1978	Georgia '01
Jessica Moore Acquired: Signed by the Dream as Departed: Waived by the Dream or		F/C e 4, 2012.	6-3	07/09/1982	Connecticut '05
Chioma Nnamaka Acquired: Drafted and traded from Departed: Waived by the Dream or		G ver Stars on April 9, 2	6-0 2008.	06/15/1985	Georgia Tech '08
Inga Orekhova Acquired: Drafted with the 18th over	3 erall pick in the 2014	G WNBA Draft.	6-2	11/10/1989	South Florida '14
Courtney Paris Acquired: Signed on June 18, 2011 Departed: Waived by the Dream or		С	6-4	09/21/1987	Oklahoma '09
Brittainey Raven Acquired: Drafted by the Dream in Departed: Waived on June 6, 2011		G e 2010 WNBA Draft	6-0 with the 33rd over	08/01/1988 all pick.	Texas '10
Ruth Riley Acquired: Signed as a free agent o Departed: Unrestricted free agent i		C re-signed.	6-5	08/28/1979	Notre Dame '01
Shoni Schimmel Acquired: Drafted with the eighth or	23 verall pick in the 20	G 14 WNBA Draft.	5-9	05/04/1992	Louisville '14
Michelle Snow Acquired: Signed as a free agent o Departed: Traded to the San Anton			6-5	03/20/1980	Tennessee
Ann Strother Acquired from the Indiana Fever in Departed: Waived by the Dream or		G/F n draft.	6-3	12/11/1983	Connecticut '06
Ketia Swanier Acquired: Signed by the Dream on Departed: Waived by the Dream or		G	5-7	08/10/1986	Connecticut '08
Kasha Terry Acquired: Signed as a free agent o Departed: Waived by the Dream or		F/C	6-3	10/21/1983	Georgia Tech '06

DREAM HISTORY I ALL-TIME ROSTER



DREAM HISTORY I ALL-TIME ROSTER

Player Jasmine Thomas Acquired: In a trade with the Wa	# 5 shington Mystic:	Pos. G s on Feb. 19, 2013.	Ht. 5-9	Birth Date 09/30/1989	College Duke '11
Amanda Thompson Acquired: Signed to a training ca	21 amp contract on	F April 25, 2014.	6-1	11/18/1987	Oklahoma '10
Le'Coe Willingham Acquired: Signed by the Dream Departed: Waived by the Dream			6-0	02/10/1981	Auburn '04
Tamera Young Acquired: Drafted with the eight Departed: Traded to the Chicago			6-2	10/30/86	James Madison '08



IZIANE CASTRO MARQUES



SHALEE LEHNING



KRISTIN HAYNIE



CHAMIQUE HOLDSCLAW

54



IVORY LATTA



MICHELLE SNOW

DREAM HISTORY I ALL-TIME TRANSACTIONS

ALL-TIME TRANSACTIONS

2014 TRANSACTIONS

May 12, 2014: Waived Cassie Harberts, Jhasmin Player and Samantha Prahalis. May 4, 2014: Traded Courtney Clements and Atlanta's second-round pick in the 2015 WNBA Draft to the Chicago Sky for Swin Cash and Chicago's third-round pick in the 2015 WNBA Draft. May 4, 2014: Waived Rebekah Gardner and Khaalidah Miller.

April 29, 2014: Waived Ashley Corral, Jacki Gemelos and Danielle Wilson.

April 25, 2014: Signed Ashley Corral, Rebekah Gardner, Khaalidah Miller, Amanda Thompson and Danielle Wilson to training camp contracts.

April 14, 2014: Selected the following players in the WNBA Draft: Shoni Schimmel (First Round, No. 8 overall), Inga Orekhova (Second Round, No. 18 overall) and Cassie Harberts (Second Round, No. 20 overall) April 10, 2014: Waived Le'Coe Willingham.

April 4, 2014: Signed Courtney Clements, Nadia Gomes Colhado, Jhasmin Player, Jacki Gemelos and Samantha Prahalis to training camp contracts.

April 3, 2014: Signed Céline Dumerc.

March 31, 2014: Re-signed Erika de Souza.

March 12, 2014: Traded Alex Bentley and the No. 32 pick in the 2014 WNBA Draft to the Washington Mystics for guard Matee Ajavon and the No. 18 pick in the 2014 WNBA Draft.

2013 TRANSACTIONS

September 3, 2013: Terminated the contract of Anne Marie Armstrong.

August 28, 2013: Signed Anne Marie Armstrong to a seven-day contract.

July 5, 2013: Removed Sancho Lyttle from the Suspended List. July 5, 2013: Waived Anne Marie Armstrong.

June 18, 2013: Signed Ruth Riley. June 17, 2013: Temporarily suspended Sancho Lyttle.

May 22, 2013: Waived Cathrine Kraayeveld and Sydney Carter, and suspended Yelena Leuchanka.
 May 13, 2013: Waived Ketia Swanier and Blanche Alverson.
 May 1, 2013: Signed Courtney Clements to a training camp contract.

April 25, 2013: Signed Blanche Alverson to a training camp contract. April 15, 2013: Selected the following players in the WNBA Draft: Alex Bentley (Second Round, No. 13 overall) and Anne Marie Armstrong (Third Round, No. 31 overall)

March 18, 2013: Signed Sydney Carter to a training camp contract.

February 19, 2013: Traded the No. 7 and 19 picks in the 2013 WNBA Draft to the Washington Mystics for guard Jasmine Thomas and the No. 13 pick in the 2013 WNBA Draft. February 14, 2013: Re-signed Aneika Henry and signed Le'Coe Willingham. February 7, 2013: Re-signed Angel McCoughtry.

2012 TRANSACTIONS

August 13, 2012: Terminated the seven-day contract of Jessica Moore.



DREAM HISTORY I ALL-TIME TRANSACTIONS

July 5, 2012: Signed Jessica Moore. July 2, 2012: Waived Jessica Moore.

June 4, 2012: Signed Jessica Moore. June 3, 2012: Waived Courtney Paris.

May 16, 2012: Waived Coco Miller. May 8, 2012: Waived Romina Ciappina, Brittany Johnson, Chelsea Regins and Aishah Sutherland.

April 26, 2012: Signed Brittany Johnson, Chelsea Regins and Aishah Sutherland to training camp contracts. April 16, 2012: Selected the following players in the WNBA Draft: Tiffany Hayes (Second Round, No. 14 overall) and Isabelle Yacoubou (Third Round, No. 32 overall, pick later voided) April 9, 2012: Signed Romina Ciappina to a training camp contract.

March 8, 2012: Re-signed Erika de Souza and Armintie Price March 1, 2012: Signed Ketia Swanier.

February 15, 2012: Re-signed Coco Miller and Courtney Paris. February 14, 2012: Signed Laurie Koehn to a training camp contract. February 13, 2012: Signed Aneika Henry to a training camp contract. February 9, 2012: Re-signed Yelena Leuchanka. February 8, 2012: Signed Cathrine Kraayeveld.

2011 TRANSACTIONS

July 2, 2011: Waived Kelly Mazzante.

June 18, 2011: Signed Courtney Paris. June 6, 2011: Waived Brittainey Raven and signed Kelly Mazzante. June 1, 2011: Waived Felicia Chester.

May 31, 2011: Waived Shannon McCallum.
May 21, 2011: Waived Kelsey Bolte and Ashley Paris.
April 28, 2011: Signed Shannon McCallum to training camp contract.
April 26, 2011: Signed guard Kelsey Bolte to a training camp contract.
April 11, 2011: (WNBA Draft Day) Traded Ta'Shia Phillips (No. 8 pick), Kelly Miller, and a 2012 first round draft pick for Lindsey Harding and 2012 second round draft pick.
Traded Rachel Jarry (No. 18 pick) and a 2012 2nd round draft pick for Felicia Chester (No. 14 pick).
April 1, 2011: Re-signed Alison Bales.

March 25, 2011: Signed Ashley Paris to training camp contract. March 23, 2011: Signed Sandora Irvin.

2010 TRANSACTIONS

May 19, 2010: Waived forward Chamique Holdsclaw. Signed center Yelena Leuchanka
May 14, 2010: Waived forward Chanel Mokango and Demetress Adams.
May 13 2010: Waived Shawn Goff.
May 10, 2010: Waived guard Erica White and forward Brigitte Ardossi.
May 5, 2010: Waived guard Brittany Miller.
May 2, 2010: Waived Tatum Brown and Chandi Jones.

April 28, 2010: Signed Brittany Miller and Chandi Jones to training camp contracts. April 26, 2010: Released forward Jennifer Lacy.

DREAM HISTORY I ALL-TIME TRANSACTIONS

April 8, 2010: Selected the following players in the WNBA Draft: Chanel Mokango (First Round, No. 9 overall), Brigitte Ardossi (Second Round, No. 21 overall) and Brittainey Raven (Third Round, No. 33 overall)

March 22, 2010: Waived guard Ivory Latta. March 17, 2010: Signed free agent Kelly Miller and re-signed guard Coco Miller. March 16, 2010: Re-signed forward Erika de Souza. March 11, 2010: Traded Michelle Snow to the San Antonio Silver Stars for Dalma Ivanyi and the right to swap second round picks in the 2011 WNBA Draft. March 10, 2010: Signed Demetress Adams to a training camp contract.

February 25, 2010: Signed guards Ivory Latta and Erica White to training camp contracts. February 4, 2010: Signed center Yelena Leuchanka.

2009 TRANSACTIONS

August 12, 2009: Traded guard Tamera Young to the Chicago Sky in exchange for guard Armintie Price.

July 3, 2009: Signed guard Ivory Latta and waived guard Nikki Teasley.

June 3, 2009: Waived guard Ivory Latta.

- May 31, 2009: Waived center Chantelle Anderson.
- May 29, 2009: Waived forward Marlies Gipson.

May 15, 2009: Signed free agent guard Coco Miller.

May 12, 2009: Signed forward Marlies Gipson to a training camp contract.

May 11, 2009: Waived forward Jessica Morrow.

April 28, 2009: Waived guard Ashley Shields.

April 20, 2009: Signed forward Chamique Holdsclaw.

April 15, 2009: Waived guard Kristin Haynie.

April 9, 2009: Selected the following players in the WNBA Draft: Angel McCoughtry (First Round, No. 1 overall), Shalee Lehning (Second Round, No. 25 overall) and Jessica Morrow (Third Round, No. 27 overall) Traded the No. 18 pick in the 2009 WNBA Draft to the Detroit Shock for guard Ashley Shields.

April 8, 2009: Waived center Katie Feenstra.

February 18, 2009: Signed free agent center Michelle Snow.

February 17, 2009: Re-signed forward Jennifer Lacy.

February 11, 2009: Signed Chantelle Anderson to a training camp contract.

February 3, 2009: Withdrew core qualifying offer and waived Betty Lennox.

January 21, 2009: Traded Alison Bales to the Phoenix Mercury for their second-round pick in the 2009 draft. January 14, 2009: The Atlanta Dream waived Chioma Nnamaka and Ann Strother. January 12, 2009: Re-signed free agent Nikki Teasley.

2008 TRANSACTIONS

December 17, 2008: Traded the 13th pick in the 2009 draft to the Los Angeles Sparks in exchange for the exclusive negotiating rights to Chamique Holdsclaw. **December 8, 2008:** Acquired forward Sancho Lyttle in the Houston Comets Dispersal Draft.

September 12, 2008: Signed guard/forward Iziane Castro Marques to a three-year extension.

August 15, 2008: Signed free agent point guard Nikki Teasley.

DREAM HISTORY I ALL-TIME TRANSACTIONS

July 8, 2008: Waived center Stacey Lovelace. July 4, 2008: Traded forward Kristen Mann to the Indiana Fever in exchange for Alison Bales.

June 23, 2008: Signed free agent forward Kasha Terry.

June 22, 2008: Traded Camille Little to the Seattle Storm in exchange for a second-round pick in the 2009 draft.

May 28, 2008: Waived center Chantelle Anderson.

May 16, 2008: Waived forward Carla Thomas and changed the status of center Yelena Leuchanka and center Chantelle Anderson to suspended.

May 14, 2008: Waived forward Danielle Hood, guard Jill Ingram and guard Jessica Dickson.

May 5, 2008: Waived guard Tasha Butts.

May 4, 2008: Waived forward Dalila Eshe and guard Brittany Jackson.

April 9, 2008: Selected the following players in the WNBA Draft: Tamera Young (First Round, No. 8 overall), Morenike Atunrase (Second Round, No. 24 overall), Danielle Hood (Third Round, No. 32 overall) Signed and traded forward Ann Wauters, the draft rights to Morenike Atunrase and the 2009 second-round draft pick to the San Antonio Silver Stars in exchange for Camille Little, the draft rights to Chioma Nnamaka and San Antonio's 2009 first-round draft pick.

March 27, 2008: Signed free agent forward Stacey Lovelace. March 24, 2008: Signed guard Brittany Jackson to a training camp contract.

February 25, 2008: Signed guard Tasha Butts to a training camp contract.

February 6, 2008: Selected the following players in the 2008 Expansion Draft: Carla Thomas (Chicago Sky), Erika De Souza (Connecticut Sun), Katie Feenstra (Detroit Shock), Roneeka Hodges (Houston Comets), Ann Strother (Indiana Fever), LaToya Thomas (Los Angeles Sparks), Kristen Mann (Minnesota Lynx), Ann Wauters (New York Liberty), Jennifer Lacy (Phoenix Mercury), Kristin Haynie (Sacramento Monarchs), Chantelle Anderson (San Antonio Silver Stars), Betty Lennox (Seattle Storm), Yelena Leuchanka (Washington Mystics). Traded forward LaToya Thomas and the 18th pick in the 2008 WNBA Draft to the Detroit Shock for guard Ivory Latta.Traded the fourth pick in the 2008 WNBA Draft and Roneeka Hodges to Seattle for Iziane Castro Marques and the eighth pick in the draft. Acquired the 24th overall pick from Indiana in exchange for agreeing not to select specific unprotected Fever players.

DREAM HISTORY I SEASONS IN REVIEW

DREAM SEASONS IN REVIEW

2013 ATLANTA DREAM



Back Row (from left): Kim Moseley, Joe Ciampi, Armintie Herrington, Sancho Lyttle, Erika de Souza, Fred Williams, Aneika Henry, Ruth Riley, Le'Coe Willingham, Julie Plank, Camensky Bryson Front Row (from left): Travis Charles, Courtney Clements, Angel McCoughtry, Jasmine Thomas, Tiffany Hayes, Alex Bentley, Bradley Grayson

2013 REGULAR SEASON STATISTICS (17-17)

				-FIE	LD GO	ALS-	3-	POIN1	FG	FRE	E TH	ROWS	RE	BOUN	IDS								
PLAYER	G	GS	MIN	FG	FGA	PCT	FG	FGA	PCT	FT	FTA	PCT	OFF	DEF	TOT	AST	PF	DQ	STL	TO	BLK	PTS	AVG
McCoughtry	33	32	1036	246	596	.413	23	113	.204	196	238	.824	58	118	176	146	90	1	89	134	24	711	21.5
Lyttle	6	6	180	37	70	.529	2	5	.400	10	15	.667	14	37	51	15	17	0	14	13	8	86	14.3
de Souza	34	34	1016	187	338	.553	0	0		63	93	.677	90	247	337	43	90	0	45	55	61	437	12.9
Hayes	23	4	513	80	197	.406	23	61	.377	76	102	.745	20	66	86	39	52	0	27	40	3	259	11.3
Thomas	34	29	935	120	334	.359	16	74	.216	32	46	.696	24	79	103	106	63	1	29	71	9	288	8.5
Bentley	34	10	753	113	284	.398	28	85	.329	27	38	.711	11	37	48	95	77	1	34	39	3	281	8.3
Herrington	28	26	838	78	167	.467	0	0		39	66	.591	43	52	95	67	55	0	65	52	3	195	7.0
Willingham	34	28	755	56	132	.424	14	46	.304	15	21	.714	45	97	142	27	83	0	27	42	11	141	4.1
Henry	34	1	434	54	120	.450	0	0		26	34	.765	44	90	134	16	41	0	9	26	17	134	3.9
Clements	26	0	244	20	99	.202	9	39	.231	9	12	.750	11	13	24	8	25	0	4	7	2	58	2.2
Riley	16	0	121	6	19	.316	2	5	.400	4	6	.667	3	9	12	3	25	0	3	8	4	18	1.1
Armstrong	9	0	25	2	4	.500	2	4	.500	0	0		1	3	4	0	2	0	1	1	0	6	0.7
DREAM	34		6850	999	2360	.423	119	432	.275	497	671	.741	364	848	1212	565	620	3	347	515	145	2614	76.9
OPPONENTS	34		6850	948	2256	.420	135	417	.324	532	675	.788	344	869	1213	533	588	4	278	579	130	2563	75.4

2013 PLAYOFFS / ALL ROUNDS COMBINED (4-4)

				-FIE	LD GC	ALS-	3-	POINT	FG	FRE	E TH	ROWS	RE	BOUN	IDS								
PLAYER	G	GS	MIN	FG	FGA	PCT	FG	FGA	PCT	FT	FTA	PCT	OFF	DEF	TOT	AST	PF	DQ	STL	TO	BLK	PTS	AVG
McCoughtry	8	8	246	48	153	.314	8	32	.250	39	47	.830	15	14	29	30	32	2	16	28	8	143	17.9
Hayes	8	6	227	32	82	.390	12	34	.353	23	30	.767	7	29	36	15	19	1	4	12	0	99	12.4
de Souza	8	8	246	39	83	.470	0	0		10	17	.588	26	53	79	10	29	0	8	18	6	88	11.0
Herrington	8	5	219	25	49	.510	0	0		12	19	.632	13	23	36	18	11	0	15	6	1	62	7.8
Thomas	8	8	232	22	71	.310	0	11	.000	7	10	.700	8	15	23	16	10	0	7	20	6	51	6.4
Henry	8	3	182	22	40	.550	0	0		5	6	.833	17	36	53	2	15	0	5	7	7	49	6.1
Bentley	8	0	140	17	60	.283	4	21	.190	8	9	.889	5	9	14	16	20	0	9	7	2	46	5.8
Riley	4	0	26	3	4	.750	1	1	1.000	1	2	.500	2	0	2	1	7	0	0	2	0	8	2.0
Willingham	4	2	71	1	10	.100	0	5	.000	0	2	.000	3	4	7	4	12	0	3	3	1	2	0.5
Clements	4	0	10	0	5	.000	0	1	.000	1	2	.500	1	1	2	0	0	0	1	0	1	1	0.3
TEAM	8	-	1600	209	557	.375	25	105	.238	106	144	.736	97	184	281	112	155	3	68	110	32	549	68.6
OPPONENTS	8	÷	1600	215	495	.434	30	100	.300	118	161	.733	77	203	280	134	154	1	50	130	35	578	72.3



2013 GAME BY GAME RESULTS (17-17)

Date	Opponent	Team/Opp	Home	Road	Total	High Scoring	High Rebounds	High Assists	Opponent Scoring	
May 25	TULSA	W 98- 81	1-0	0-0	1-0	Hayes-21	Lyttle-10	Thomas-6	Williams-22	7,519
May 31	@Indiana	W 86-77	1-0	1-0	2-0	McCoughtry-29	Lyttle-11	Bentley-6	Catchings-20	10,756
Jun 2	@Washington	W 73- 63	1-0	2-0	3-0	McCoughtry-15	Lyttle-9	McCoughtry-5	Langhorne-15	8,938
Jun 7	NEW YORK	W 75- 56	2-0	2-0	4-0	Lyttle-18	Hayes-7	McCoughtry-10	Braxton-14	6,173
Jun 9	@New York	L 67- 76	2-0	2-1	4-1	Lyttle-18	Lyttle-11	McCoughtry-5	Pierson-17 Pondexter-17	5,933
Jun 14	SEATTLE	W 68- 59	3-0	2-1	5-1	McCoughtry-23	McCoughtry-9	McCoughtry-7	Johnson-11 Thompson-11	4,960
Jun 16	CHICAGO	W 88- 74	4-0	2-1	6-1	McCoughtry-23	de Souza-11	Hayes-8	Delle Donne-25	5,552
Jun 23	@Connecticut	W 78- 77	4-0	3-1	7-1	McCoughtry-34	Willingham-7	McCoughtry-2	Charles-19	7,557
Jun 25	INDIANA	W 76- 60	5-0	3-1	8-1	de Souza-17	de Souza-10	Herrington-4 McCoughtry-4	Zellous-18	10,155
Jun 28	WASHINGTON	W 86-75	6-0	3-1	9-1	McCoughtry-21	de Souza-9	Hayes-6	Currie-20	5,512
Jun 30	SAN ANTONIO	W 93- 67	7-0	3-1	10-1	Hayes-19	de Souza-7	McCoughtry-9	Perkins-19	5,359
Jul 9	@Minnesota	L 72- 94	7-0	3-2	10-2	McCoughtry-16	de Souza-13	McCoughtry-5	Wright-22	8,623
Jul 14	@Seattle	L 65- 73	7-0	3-3	10-3	de Souza-16 Bentley-16	de Souza-14	Bentley-5	Wright-21	6,479
Jul 17	@Los Angeles	L 73- 77	7-0	3-4	10-4	McCoughtry-24	de Souza-18	McCoughtry-5	Toliver-15	10,876
Jul 21	@Tulsa	L 63- 90	7-0	3-5	10-5	McCoughtry-21	de Souza-16	Bentley-3	Johnson-24	4,107
Jul 24	CONNECTICUT	W 74- 65	8-0	3-5	11-5	McCoughtry-22	de Souza-10	McCoughtry-6	Greene-14 Charles-14	4,434
Aug 3	@Phoenix	L 76- 82	8-0	3-6	11-6	McCoughtry-33	de Souza-11	McCoughtry-8	Taurasi-28	8,138
Aug 10	@Indiana	L 66- 80	8-0	3-7	11-7	McCoughtry-17	de Souza-5	Bentley-5	Catchings-21	9,271
Aug 11	NEW YORK	L 82- 88	8-1	3-7	11-8	McCoughtry-30	de Souza-10	McCoughtry-5 Thomas-5	Pondexter-33	4,576
Aug 14	@Connecticut	L 86- 88	8-1	3-8	11-9	McCoughtry-33	de Souza-8 McCoughtry-8	Herrington-6	Charles-25	5,206
Aug 16	CONNECTICUT	W 88- 57	9-1	3-8	12-9	McCoughtry-30	de Souza-15	McCoughtry-8	Castro Marques-18	4,435
Aug 18	WASHINGTON	W 76- 58	10-1	3-8	13-9	Hayes-23	de Souza-8	Thomas-4	Latta-12	4,873

DREAM HISTORY I SEASONS IN REVIEW

Date	Opponent	Team/Opp	Home	Road	Total	High Scoring	High Rebounds	High Assists	Opponent Scoring	Atten.
Aug 20	MINNESOTA	W 88-75	11-1	3-8	14-9	Hayes-23	de Souza-16	Bentley-6	M. Moore-23	4,855
Aug 23	@Washington	L 64- 74	11-1	3-9	14-10	McCoughtry-17	de Souza-12	McCoughtry-8	Currie-15	7,088
Aug 24	CHICAGO	L 56- 67	11-2	3-9	14-11	McCoughtry-20	de Souza-16	McCoughtry-3	Delle Donne-25	7,412
Aug 28	WASHINGTON	L 80- 85(OT)	11-3	3-9	14-12	McCoughtry-23	de Souza-14	Bentley-7	Currie-15	4,415
									Hill-15	
									Latta-15	
Aug 31	@Chicago	L 68- 85	11-3	3-10	14-13	Bentley-19	de Souza-9	Thomas-6	Fowles-18	6,047
Sep 2	LOS ANGELES	W 92-82	12-3	3-10	15-13	de Souza-27	Thomas-8	Bentley-11	Ogwumike-17	5,504
Sep 4	INDIANA	W 89-80(OT)	13-3	3-10	16-13	McCoughtry-30	de Souza-15	McCoughtry-8	Catchings-22	4,019
Sep 6	@New York	W 70- 57	13-3	4-10	17-13	McCoughtry-16	de Souza-14	McCoughtry-3	Braxton-17	7,021
Sep 8	PHOENIX	L 71- 79	13-4	4-10	17-14	McCoughtry-25	de Souza-10	Herrington-5	Taurasi-25	9,740
Sep 11	@Connecticut	L 77- 78	13-4	4-11	17-15	McCoughtry-23	McCoughtry-10	McCoughtry-7	Bass-15	5,724
Sep 13	@Chicago	L 82- 87	13-4	4-12	17-16	McCoughtry-29	de Souza-13	Thomas-6	Prince-29	7,679
Sep 15	@San Antonio	L 68- 97	13-4	4-13	17-17	Bentley-17	Henry-10	Thomas-6	Adams-39	7,486

2013 PLAYOFFS

Date	Opponent	Team/Opp	Home	Road	Total	High Scoring	High Rebounds	High Assists	Opponent Scoring	Atten.
Sep 19	WASHINGTON	L 56-71	0-1	0-0	0-1	McCoughtry-20	de Souza-12	McCoughtry-3	Latta-14	3,862
Sep 21	@Washington	W 63-45	0-1	1-0	1-1	McCoughtry-20	de Souza-15	Thomas-6	Hill-11	7,065
Sep 23	WASHINGTON	W 80- 72	1-1	1-0	2-1	de Souza-18 Hayes-18	de Souza-14	McCoughtry-7	Currie-22	4,078
Sep 26	INDIANA	W 84- 79	2-1	1-0	3-1	Hayes-23	Herrington-7	Herrington-5 McCoughtry-5	Catchings-21	4,238
Sep 29	@Indiana	W 67-53	2-1	2-0	4-1	McCoughtry-27	Herrington-9	McCoughtry-3	Catchings-24	7,051
Oct 6	@Minnesota	L 59- 84	2-1	2-1	4-2	McCoughtry-17	Henry-14	Herrington-3	M. Moore-23	13,804
Oct 8	@Minnesota	L 63- 88	2-1	2-2	4-3	McCoughtry-15	de Souza-8	McCoughtry-4	Augustus-20	12,313
Oct 10	MINNESOTA	L 77- 86	2-2	2-2	4-4	Hayes-20	de Souza-9	Bentley-6	M. Moore-23	5,040



DREAM HISTORY I SEASONS IN REVIEW

DREAM SEASONS IN REVIEW

2012 ATLANTA DREAM



Back Row (from left): Kim Moseley, Fred Williams, Angel McCoughtry, Sancho Lyttle, Yelena Leuchanka, Erika de Souza, Aneika Henry, Cathrine Kraayeveld, Tiffany Hayes, Camensky Bryson, Joe Ciampi Front Row (from left): Armintie Price, Lindsey Harding, Ketia Swanier, Laurie Koehn

2012 REGULAR SEASON STATISTICS (19-15)

				-FIE	LD GO	ALS-	3-	POIN	FG	FRE	E TH	ROWS	RE	BOU	DS								
PLAYER	G	GS	MIN	FG	FGA	PCT	FG	FGA	PCT	FT	FTA	PCT	OFF	DEF	TOT	AST	PF	DQ	STL	TO	BLK	PTS	AVG
McCoughtry	24	17	718	177	396	.447	28	83	.337	132	165	.800	50	69	119	69	56	0	60	95	27	514	21.4
Lyttle	34	34	1074	199	482	.413	28	110	.255	50	66	.758	46	212	258	85	100	1	82	88	23	476	14.0
Harding	34	32	1040	157	369	.425	14	58	.241	90	110	.818	16	79	95	153	47	0	46	70	7	418	12.3
de Souza	15	15	449	79	151	.523	0	0		16	23	.696	48	75	123	24	45	1	20	31	23	174	11.6
Hayes	34	17	787	90	231	.390	21	77	.273	92	117	.786	24	81	105	73	89	1	28	51	12	293	8.6
Price	34	33	904	108	212	.509	0	2	.000	71	118	.602	63	62	125	85	75	1	39	59	10	287	8.4
Henry	34	14	613	65	139	.468	0	0		32	42	.762	53	87	140	15	70	0	16	28	30	162	4.8
Kraayeveld	33	1	507	56	133	.421	35	87	.402	5	15	.333	17	75	92	28	32	0	14	26	16	152	4.6
Leuchanka	19	5	260	24	63	.381	0	1	.000	10	14	.714	16	36	52	12	34	0	9	28	9	58	3.1
Swanier	34	2	389	26	82	.317	5	30	.167	19	26	.731	5	41	46	66	24	0	15	41	0	76	2.2
Moore	8	0	43	6	9	.667	0	0		3	4	.750	5	5	10	0	8	0	0	6	0	15	1.9
Koehn	23	0	112	14	41	.341	13	39	.333	0	0		2	8	10	3	4	0	2	6	0	41	1.8
Paris	4	0	29	3	6	.500	0	0		0	4	.000	3	5	8	0	5	0	2	1	2	6	1.5
DREAM	34	÷	6925	1004	2314	.434	144	487	.296	520	704	.739	348	835	1183	613	589	4	333	559	159	2672	78.6
OPPONENTS	34	-	6925	947	2282	.415	205	571	.359	477	616	.774	343	831	1174	573	654	5	313	600	123	2576	75.8

2012 PLAYOFFS / ALL ROUNDS COMBINED (1-2)

				-FIE	LD GO	ALS-	3-	POIN	r FG	FRE	E TH	ROWS	RE	BOUN	IDS								
PLAYER	G	GS	MIN	FG	FGA	PCT	FG	FGA	PCT	FT	FTA	PCT	OFF	DEF	TOT	AST	PF	DQ	STL	T0	BLK	PTS	AVG
Harding	3	3	114	23	54	.426	3	12	.250	8	9	.889	6	8	14	16	4	0	8	11	1	57	19.0
McCoughtry	3	3	100	21	51	.412	3	12	.250	9	11	.818	8	9	17	10	8	0	7	6	4	54	18.0
Lyttle	3	3	103	17	47	.362	0	5	.000	3	4	.750	7	14	21	2	11	0	9	5	2	37	12.3
de Souza	3	3	89	12	29	.414	0	0		2	2	1.000	7	12	19	1	14	0	2	4	2	26	8.7
Price	3	3	90	8	22	.364	0	0		8	11	.727	5	6	11	10	7	0	7	5	1	24	8.0
Hayes	3	0	49	4	11	.364	1	3	.333	4	4	1.000	2	5	7	5	10	0	5	5	1	13	4.3
Henry	3	0	30	3	4	.750	0	0		2	2	1.000	1	4	5	0	5	0	0	3	2	8	2.7
Swanier	2	0	6	2	3	.667	1	2	.500	0	0		0	0	0	0	1	0	0	0	0	5	2.5
Kraayeveld	3	0	19	1	1	1.000	1	1	1.000	0	0		2	1	3	1	5	0	0	1	1	3	1.0
DREAM	3	-	600	91	222	.410	9	35	.257	36	43	.837	38	59	97	45	65	0	38	42	14	227	75.7
OPPONENTS	3	-	600	87	188	.463	14	47	.298	56	78	.718	38	73	111	39	50	1	24	59	16	244	81.3

DREAM HISTORY I SEASONS IN REVIEW



Date	Opponent	Team/Opp	Home	Road	Total	High Scoring	High Rebounds	High Assists	Opponent Scoring	Atten.
May 19	@Indiana	L 84- 92	0-0	0-1	0-1	McCoughtry-26	Lyttle-10	Harding-6	Douglas-21	9,403
May 25	NEW YORK	W100-74	1-0	0-1	1-1	McCoughtry-23	Leuchanka-7	McCoughtry-7	Pondexter-18	6,802
May 27	INDIANA	L 62- 78	1-1	0-1	1-2	McCoughtry-21	Lyttle-9	Swanier-2	Catchings-25 Price-2	7,282
May 31	PHOENIX	W 81-65	2-1	0-1	2-2	Kraayeveld-12 Lyttle-12	Kraayeveld-9	Price-6	Bonner-22	4,887
Jun 2	CHICAGO	L 92- 94(OT)	2-2	0-1	2-3	McCoughtry-33	Lyttle-4 Swanier-4 Price-4	Harding-6	Prince-33	4,503
Jun 5	@New York	L 74- 79	2-2	0-2	2-4	McCoughtry-21	McCoughtry-14	Price-4	Pondexter-26	4,823
Jun 8	SAN ANTONIO	W 60- 57	3-2	0-2	3-4	McCoughtry-16	Lyttle-9	McCoughtry-5	Young-21	4,501
Jun 10	@Connecticut	L 73- 92	3-2	0-3	3-5	McCoughtry-23	Lyttle-8	Harding-5	Charles-22	6,526
Jun 15	LOS ANGELES	W 92- 59	4-2	0-3	4-5	McCoughtry-31	Henry-9	Harding-6 Lyttle-6	Ogwumike-13	8,872
Jun 17	CONNECTICUT	L 73- 75	4-3	0-3	4-6	Price-20	Lyttle-9	Price-6	Charles-23	4,323
Jun 19	NEW YORK	L 60- 73	4-4	0-3	4-7	Harding-13 Lyttle-13	Lyttle-13	Price-5	Carson-14 Pondexter-14	4,134
Jun 24	@New York	W 74- 64	4-4	1-3	5-7	McCoughtry-23	McCoughtry-8	Swanier-9	Mitchell-16	6,754
Jun 26	INDIANA	W 70- 58	5-4	1-3	6-7	McCoughtry-22	Kraayeveld-10	Harding-5	Davenport-8 Catchings-8 Douglas-8	8,388
Jun 29	@Tulsa	W102-92	5-4	2-3	7-7	McCoughtry-24	Lyttle-8	Harding-7	G. Johnson-16 Latta-16	4,235
Jul 1	@Chicago	L 69- 71	5-4	2-4	7-8	McCoughtry-21	Lyttle-7	Hayes-3 Harding-3	Fowles-21	6,093
Jul 7	@Phoenix	W100-93(2OT)	5-4	3-4	8-8	Lyttle-31	Lyttle-10	Swanier-5	Bonner-27	7,948
Jul 8	@Los Angeles	L 63- 79	5-4	3-5	8-9	Lyttle-17	Henry-8	Harding-5	Toliver-19	11,019
Jul 11	@Seattle	W 70- 59	5-4	4-5	9-9	Lyttle-21	Hayes-8	Harding-5	Stricklen-16	9,686
Jul 13	@San Antonio	L 70- 91	5-4	4-6	9-10	Lyttle-21	Lyttle-12	Harding-6	Perkins-21	13,426
Aug 17	@Chicago	W 82-76	5-4	5-6	10-10	McCoughtry-25	McCoughtry-8	Lyttle-7	Prince-16	5,593

DREAM HISTORY I SEASONS IN REVIEW

2012 GAME BY GAME RESULTS CONTINUED (19-15)

Date	Opponent	Team/Opp	Home	Road	Total	High Scoring	High Rebounds	High Assists	Opponent Scoring	Atten.
Aug 18	@Indiana	L 72- 86	5-4	5-7	10-11	McCoughtry-22	de Souza-6	Harding-2	Douglas-29	9,302
							Price-6	Lyttle-2 Swanier-2		
Aug 22	CHICAGO	W 82- 71	6-4	5-7	11-11	Lyttle-24	Kraayeveld-7	Hayes-5	Fowles-22	4,010
							Lyttle-7	Lyttle-5 Swanier-5		
Aug 24	@Washington	W 81- 69	6-4	6-7	12-11	Price-19	de Souza-8	Harding-5 Hayes-5	Ajavon-20	9,697
Aug 25	MINNESOTA	L 74- 84	6-5	6-7	12-12	Lyttle-14	Lyttle-9	Harding-9	Augustus-23	7,224
						McCoughtry-14				
Aug 28	TULSA	L 80- 84	6-6	6-7	12-13	de Souza-16	de Souza-9 Lyttle-9	Harding-7	Hodges-20	2,813
Aug 30	WASHINGTON	W 82- 59	7-6	6-7	13-13	de Souza-21	de Souza-10	Harding-5	Currie-14	3,381
Sep 2	CONNECTICUT	W 87- 80	8-6	6-7	14-13	McCoughtry-24	Lyttle-13	Harding-4 Hayes-4 Lyttle-4	Lawson-16	5,020
Sep 5	INDIANA	W 71- 64	9-6	6-7	15-13	Harding-20	Lyttle-12	Harding-3	Douglas-23	4,112
Sep 7	@Minnesota	L 93- 97(2OT)	9-6	6-8	15-14	McCoughtry-30	Lyttle-11	Harding-7	Moore-23	9,308
Sep 9	WASHINGTON	W 93- 68	10-6	6-8	16-14	Harding-15 Price-15	de Souza-10	Harding-9	Langhorne-12 Quinn-12	6,898
Sep 11	SEATTLE	W 77- 61	11-6	6-8	17-14	McCoughtry-23	de Souza-8	Harding-5 Hayes-5	Jackson-14	5,558
Sep 14	@Washington	W 82- 74	11-6	7-8	18-14	McCoughtry-26	de Souza-8	McCoughtry-8	Currie-20	7,368
Sep 20	@Chicago	W 75- 66	11-6	8-8	19-14	McCoughtry-21	de Souza-10	Harding-8	Swords-16	4,188
Sep 23	@Connecticut	L 72- 92	11-6	8-9	19-15	Harding-16	Hayes-9	Harding-3 Hayes-3	Lawson-21	9,143

2012 PLAYOFFS

Date	Opponent	Team/Opp	Home	Road	Total	High Scoring	High Rebounds	High Assists	Opponent Scoring	Atten.
Sep 28	@Indiana	W 75-66	0-0	1-0	1-0	Harding-23	Lyttle-9	Harding-7	Douglas-13	7,776
							McCoughtry-9			
Sep 30	INDIANA	L 88-103	0-1	1-0	1-1	McCoughtry-22	de Souza-9	Harding-6	Catchings-25	6,890
Oct 2	@Indiana	L 64- 75	0-1	1-1	1-2	Harding-17	Harding-7	Price-4	Douglas-24	6,840
	-					-	de Souza-7		-	

DREAM HISTORY I SEASONS IN REVIEW

2011 ATLANTA DREAM



Back Row (from left): Sandora Irvin, Erika de Souza, Alison Bales, Sancho Lyttle, Courtney Paris Middle Row (from left): Angel McCoughtry, Lindsey Harding, Coco Miller, Shalee Lehning, Armintie Price, Iziane Castro Marques

Front Row (from left): Kim Moseley, Fred Williams, Marynell Meadors, Carol Ross, Sue Panek

2011 REGULAR SEASON STATISTICS (20-14)

				-FIE	LD GO	ALS-	3-	POINT	FG	FRE	E TH	ROWS	RE	BOUN	IDS								
PLAYER	G	GS	MIN	FG	FGA	PCT	FG	FGA	PCT	FT	FTA	PCT	OFF	DEF	TOT	AST	PF	DQ	STL	TO	BLK	PTS	AVG
McCoughtry	33	30	921	235	554	.424	19	72	.264	223	287	.777	53	120	173	84	99	0	72	104	32	712	21.6
de Souza	32	32	877	171	343	.499	0	1	.000	36	55	.655	83	157	240	31	94	0	38	57	43	378	11.8
Harding	34	33	1037	141	310	.455	10	33	.303	66	90	.733	17	92	109	162	60	0	34	81	6	358	10.5
Lyttle	22	19	577	90	201	.448	2	7	.286	39	55	.709	41	97	138	47	46	0	52	44	12	221	10.0
Price	34	21	797	108	208	.519	0	2	.000	73	120	.608	51	50	101	96	61	0	52	49	2	289	8.5
Castro Marques	34	14	672	99	275	.360	17	80	.213	44	71	.620	15	43	58	57	38	0	13	54	4	259	7.6
C. Miller	31	5	538	96	222	.432	15	45	.333	20	37	.541	22	37	59	43	64	0	18	31	1	227	7.3
Bales	34	15	687	70	144	.486	6	17	.353	24	32	.750	35	125	160	42	56	1	15	16	53	170	5.0
Paris	28	0	269	40	77	.519	0	1	.000	16	31	.516	38	50	88	10	45	0	8	8	11	96	3.4
Lehning	18	0	218	13	27	.481	4	9	.444	8	13	.615	4	20	24	41	23	0	8	27	2	38	2.1
Irvin	30	1	248	20	59	.339	0	5	.000	14	20	.700	32	44	76	14	48	0	6	16	15	54	1.8
Mazzante	6	0	34	1	12	.083	1	12	.083	0	0		0	2	2	0	2	0	1	1	0	3	0.5
DREAM	34	-	6875	1084	2432	.446	74	284	.261	563	811	.694	391	837	1228	627	636	1	317	511	181	2805	82.5
OPPONENTS	34	-	6875	1006	2333	.431	191	530	.360	544	690	.788	351	827	1178	588	694	3	269	593	183	2747	80.8

2011 PLAYOFFS / ALL ROUNDS COMBINED (4-4)

				-FIE	LD GC	ALS-	3-	POIN'	FG	FRE	E TH	ROWS	RE	BOUN	IDS								
PLAYER	G	GS	MIN	FG	FGA	PCT	FG	FGA	PCT	FT	FTA	PCT	OFF	DEF	TOT	AST	PF	DQ	STL	TO	BLK	PTS	AVG
McCoughtry	8	8	233	60	142	.423	6	20	.300	59	79	.747	13	31	44	12	30	1	24	22	7	185	23.1
Harding	8	8	302	43	110	.391	4	16	.250	26	35	.743	4	20	24	47	19	0	15	13	2	116	14.5
Castro Marques	8	3	205	43	95	.453	15	28	.536	8	18	.444	2	14	16	8	17	0	5	7	0	109	13.6
de Souza	5	5	167	25	59	.424	0	0		5	10	.500	21	36	57	7	20	0	3	7	6	55	11.0
Lyttle	8	8	234	34	87	.391	0	2	.000	12	16	.750	22	38	60	8	19	1	18	15	5	80	10.0
Price	8	8	241	22	47	.468	0	3	.000	16	24	.667	19	23	42	28	24	0	13	8	2	60	7.5
Bales	8	0	128	10	26	.385	3	7	.429	1	2	.500	9	31	40	7	13	0	2	10	6	24	3.0
C. Miller	8	0	64	4	20	.200	1	5	.200	1	2	.500	1	9	10	7	4	0	4	4	0	10	1.3
Irvin	3	0	8	1	1	1.000	1	1	1.000	0	0		0	2	2	0	2	0	0	0	1	3	1.0
Paris	5	0	18	1	2	.500	0	0		1	2	.500	4	1	5	0	3	0	2	2	1	3	0.6
TEAM	8	-	1600	243	589	.413	30	82	.366	129	188	.686	95	205	300	124	151	2	86	94	30	645	80.6
OPPONENTS	8	-	1600	227	543	.418	43	109	.394	139	174	.799	87	210	297	137	160	0	53	130	48	636	79.5

DREAM HISTORY I SEASONS IN REVIEW



LANTA DREAM

Date	Opponent	Team/Opp	Home	Road	Total	High Scoring	High Rebounds	High Assists	Opponent Scoring	Atten.
Jun 5	NEW YORK	L 88-94(OT)	0-1	0-0	0-1	Castro Marques-19	Lyttle-11	Harding-9	Pierson-25	8,038
Jun 9	WASHINGTON	L 90-98 (OT)	0-2	0-0	0-2	de Souza-20	de Souza-15	Castro Marques-5	Langhorne-30	5,020
Jun 11	@San Antonio	L 74-86	0-2	0-1	0-3	McCoughtry-19	de Souza-14	Harding-4	Adams-32	9,140
Jun 14	@New York	W 79-58	0-2	1-1	1-3	McCoughtry-18	Bales-7 Irvin-7	Lehning-6	Carson-21	5,725
Jun 17	@Minnesota	L 85-96	0-2	1-2	1-4	McCoughtry-27	de Souza-11	Castro Marques-4	Augustus-25	7,556
Jun 19	MINNESOTA	L 64-77	0-3	1-2	1-5	Harding-14	de Souza-12	Harding-3 C. Miller-3	Augustus-19	7,274
Jun 21	CHICAGO	W 71-68	1-3	1-2	2-5	McCoughtry-14	Paris-8	Harding-6	Fowles-21	6,154
							McCoughtry-8			
Jun 24	PHOENIX	L 83-92	1-4	1-2	2-6	McCoughtry-24	Paris-8	Harding-4	Taurasi-20	5,492
Jun 26	SAN ANTONIO	L 86-92	1-5	1-2	2-7	C. Miller-19	Paris-11	Price-5	Perkins-25	5,718
Jun 30	NEW YORK	W 87-81	2-5	1-2	3-7	de Souza-27	de Souza-15	McCoughtry-4 C. Miller-4	Pondexter-24	4,423
Jul 9	@Chicago	L 69-81	2-5	1-3	3-8	McCoughtry-17	McCoughtry-8	McCoughtry-6	Prince-24	5,679
Jul 13	@New York	L 69-91	2-5	1-4	3-9	McCoughtry-17	de Souza-7	Lehning-3	Powell-20	14,314
Jul 16	CHICAGO	W 76-68	3-5	1-4	4-9	McCoughtry-24	de Souza-8 Bales-8	Price-10	Fowles-20	7,413
Jul 19	INDIANA	W 84-74	4-5	1-4	5-9	Harding-19	de Souza-11	Harding-5	Catchings-22	7,645
Jul 20	@Washington	W 86-79	4-5	2-4	6-9	McCoughtry-33	Irvin-11	McCoughtry-3 Price-3	Langhorne-24	13,954
Jul 26	@Tulsa	W 76-68	4-5	3-4	7-9	McCoughtry-37	Bales-9	Harding-3 Lehning-3	Cambage-16	3,435
Jul 28	LOS ANGELES	W 89-80	5-5	3-4	8-9	McCoughtry-22	McCoughtry-11	McCoughtry-7	Hoffman-16	6,701
Jul 31	@Connecticut	L 92-99	5-5	3-5	8-10	McCoughtry-36	de Souza-9	Castro Marques-6	Montgomery-19	6,955
Aug 2	NEW YORK	L 75-85	5-6	3-5	8-11	McCoughtry-24	McCoughtry-6 Price-6	Harding-9	Pierson-20	4,573
Aug 7	SEATTLE	W 70-53	6-6	3-5	9-11	McCoughtry-17	de Souza-7 Lyttle-7	Harding-7	Cash-16	7,337
Aug 9	@Washington	W 72-70	6-6	4-5	10-11	McCoughtry-19	de Souza-12	McCoughtry-5	Ajavon-28	9,536

DREAM HISTORY I SEASONS IN REVIEW

2011 GAME BY GAME RESULTS CONTINUED (20-14)

Date	Opponent	Team/Opp	Home	Road	Total	High Scoring	High Rebounds	High Assists	Opponent Scoring	Atten.
Aug 11	@Phoenix	L 95-109	6-6	4-6	10-12	McCoughtry-25	de Souza-7	Bales-4	Bonner-25	7,940
Aug 13	@Seattle	W 92-63	6-6	4-0 5-6	11-12	Castro Margues-17		Price-4	Smith-15	9,686
Aug 10	Woedlie	W 52-05	0-0	0-0	11-12	McCoughtry-17	wccougini y-o	1 1100-4	Officia-10	3,000
Aug 16	@Los Angeles	W 84-79	6-6	6-6	12-12	McCoughtry-23	de Souza-13	Price-8	Milton-Jones-19	7,522
Aug 19	CONNECTICUT	W 94-88 (OT)	7-6	6-6	13-12	McCoughtry-26	McCoughtry-12	Harding-5	Jones-21	7,225
Aug 21	@Connecticut	L 87-96	7-6	6-7	13-13	McCoughtry-22	de Souza-10	Harding-9	Montgomery-21	6,636
Aug 23	@Chicago	W 83-80	7-6	7-7	14-13	McCoughtry-22	McCoughtry-7	Harding-9	Fowles-20	2,876
Aug 27	@Indiana	W 86-80	7-6	8-7	15-13	McCoughtry-22 McCoughtry-20	Lyttle-9	Castro Margues-3		9,242
Aug 30	INDIANA	W 92-90	8-6	8-7	16-13	McCoughtry-28	Lyttle-11	Harding-6	Phillips-21	6,467
Sep 1	@Washington	L 81-85	8-6	8-8	16-14	McCoughtry-30	Irvin-7	Harding-8	Langhorne-25	7,954
Sep 2	WASHINGTON	W 95-73	9-6	8-8	17-14	Price-19	Lyttle-8	Harding-0	Thomas-19	6,579
Sep 4	TULSA	W 73-52	10-6	8-8	18-14	McCoughtry-19	Bales-6	Harding-10	Jackson-15	7,661
och 4	TOLOA	W 10-02	10-0	0-0	10-14	woodugini y-15	Price-6	riaruirig-ro	Jack301-13	7,001
Sep 6	CONNECTICUT	W 85-74	11-6	8-8	19-14	McCoughtry-35	Lyttle-12	Harding-8	Charles-17	6,558
Sep 11	@Indiana	W 93-88	11-6	9-8	20-14	McCoughtry-32	Bales-11	Tied with-4	Douglas-30	11,521
2011 F	PLAYOFFS									
Sep 16	@Connecticut	W 89-84	0-0	1-0	1-0	Harding-21	Lyttle-11	Price-5	Jones-16	7,373
									Montgomery-16	
Sep 18	CONNECTICUT	W 69-64	1-0	1-0	2-0	Tied with-12	de Souza-10	Harding-6	Jones-15	6,887
Sep 22	@Indiana	L 74-82	1-0	1-1	2-1	Harding-17	de Souza-13	Harding-7	Smith-25	8,253
Sep 25	INDIANA	W 94-77	2-0	1-1	3-1	Castro Marques-30) Lyttle-7 Price-7	Harding-7	Douglas-25	8,052
Sep 27	@Indiana	W 83-67	2-0	2-1	4-1	McCoughtry-26	Lyttle-11	Harding-6	Douglas-16	9,036
Oct 2	@Minnesota	L 74-88	2-0	2-2	4-2	McCoughtry-33	Bales-9	Harding-5	Brunson-26	15,258
Oct 5	@Minnesota	L 95-101	2-0	2-3	4-3	McCoughtry-38	de Souza-10	Harding-7	Augustus-36	15,124
Oct 7	MINNESOTA	L 67-73	2-1	2-3	4-4	McCoughtry-22	de Souza-15	Harding-7	Augustus-16	11,543
						• •		•	•	



DREAM HISTORY I SEASONS IN REVIEW

DREAM HISTORY I SEASONS IN REVIEW

2010 ATLANTA DREAM



(From left): Yelena Leuchanka, Erika de Souza, Angel McCoughtry, Iziane Castro Marques, Armintie Price, Shalee Lehning, Kelly Miller, Coco Miller, Brittainey Raven, Sancho Lyttle, Alison Bales

2010 REGULAR SEASON STATISTICS (19-15)

				-FIE	LD GC	ALS-	3-	POINT	FG	FRE	E TH	ROWS	RE	BOUN	IDS								
PLAYER	G	GS	MIN	FG	FGA	PCT	FG	FGA	PCT	FT	FTA	PCT	OFF	DEF	TOT	AST	PF	DQ	STL	TO	BLK	PTS	AVG
McCoughtry	34	34	1044	246	603	.408	33	126	.262	191	238	.803	63	104	167	105	107	1	66	108	21	716	21.1
Castro Marques	34	34	984	220	496	.444	46	156	.295	89	135	.659	14	45	59	89	73	1	28	95	2	575	16.9
Lyttle	32	31	930	162	335	.484	0	0		87	120	.725	102	214	316	70	96	1	55	63	20	411	12.8
de Souza	34	34	872	190	333	.484	0	0		41	75	.547	96	187	283	30	109	0	27	62	40	421	12.4
Price	34	0	561	53	137	.387	0	4	.000	60	101	.594	42	60	102	62	51	0	30	36	2	166	4.9
Leuchanka	32	0	339	50	105	.476	1	5	.200	32	43	.744	29	54	83	12	55	0	16	46	8	133	4.2
Bales	34	3	529	42	97	.433	5	12	.417	43	54	.796	32	96	128	28	61	0	24	23	39	132	3.9
Lehning	33	33	775	48	106	.453	13	36	.361	14	30	.467	28	61	89	159	68	1	25	61	6	123	3.7
K. Miller	30	1	493	31	107	.290	23	70	.329	22	25	.880	12	44	56	79	49	0	23	37	2	107	3.6
C. Miller	27	0	198	34	85	.400	5	26	.192	12	14	.857	6	9	15	22	28	0	5	20	0	85	3.1
Raven	23	0	125	11	45	.244	5	18	.278	7	8	.875	12	9	21	10	12	0	5	9	1	34	1.5
DREAM	34		6850	1087	2449	.444	131	453	.289	598	843	.709	436	883	1319	666	709	4	304	569	141	2903	85.4
OPPONENTS	34		6850	1019	2345	.435	163	509	.320	625	823	.759	328	833	1161	630	720	3	323	578	146	2826	83.1

2010 PLAYOFFS / ALL ROUNDS COMBINED (4-3)

							R	EBOUND	S						
PLAYER	G	GS	MIN	FG%	3p%	FT%	OFF	DEF	TOT	APG	SPG	BPG	TO	PF	PPG
McCoughtry	7	7	30.9	.462	.455	.797	2.00	3.40	5.40	2.3	2.00	.57	3.14	4.40	26.7
Castro Marques	7	7	32.1	.471	.407	.478	.30	2.10	2.40	2.0	.14	.14	2.00	2.60	16.9
Lyttle	7	7	25.4	.500	.000	.889	2.70	6.90	9.60	1.7	2.00	1.14	1.86	4.00	10.6
de Souza	7	1	25.7	.500	.000	.800	2.00	6.30	8.30	1.1	.71	2.29	1.00	4.10	10.3
Price	7	6	25.7	.342	.000	.600	1.70	1.00	2.70	3.6	.86	.00	1.57	2.60	5.0
Leuchanka	7	0	9.6	.556	.500	.500	.60	1.40	2.00	.4	.43	.14	.29	2.10	3.4
Lehning	7	0	13.1	.368	.250	.500	.10	1.70	1.90	2.6	.43	.00	.43	.60	2.9
K. Miller	4	0	6.8	.750	.500	1.000	.30	.30	.50	1.5	.25	.00	.75	.50	2.5
C. Miller	7	7	25.7	.391	.263	.789	1.30	1.40	2.70	3.3	1.29	.00	2.00	2.10	10.6
Bales	7	0	7.3	.625	.000	.000	.40	1.30	1.70	.4	.29	1.00	.29	1.30	1.4
Raven	4	0	1.0	.000	.000	.750	.30	.00	.30	.0	.00	.00	.25	.50	.8
DREAM	7	0	200.0	.457	.366	.720	11.4	25.7	37.1	18.3	8.3	5.3	13.4	24.4	89.6
OPPONENTS	7	0	200.0	.435	.328	.745	9.4	21.4	30.9	16.0	7.0	3.3	15.1	23.4	84.0

DREAM HISTORY I SEASONS IN REVIEW



2010 GAME BY GAME RESULTS (19-15)

Date	Opponent	Team/Opp	Home	Road	Total		High Rebounds		Opponent Scoring	
May 15	@San Antonio	W 75-70	0-0	1-0	1-0	Castro Marques-23	de Souza-15	Lehning-6	Hammon-20	9,409
May 16	INDIANA	W 66-62	1-0	1-0	2-0	de Souza-14 Price-14	de Souza-11	K. Miller-6	Catchings-18	7,337
May 21	CONNECTICUT	W 97-82	2-0	1-0	3-0	McCoughtry-32	Lyttle-17	Lehning-10	Charles-22	4,092
May 23	@New York	W 86-77	2-0	2-0	4-0	McCoughtry-21	Bales-10 de Souza-10	McCoughtry-6	Pondexter-21	9,548
May 28	@Phoenix	W 96-93	2-0	3-0	5-0	McCoughtry-28	Lyttle-17	Lehning-5	Taurasi-30	7,986
May 30	@ Los Angeles	W 101-82	2-0	4-0	6-0	McCoughtry-32	de Souza-13	Castro Marques-5 Lehning-5	Parker-33	8,404
Jun 1	@Seattle	L 72-90	2-0	4-1	6-1	McCoughtry-16	Lyttle-6	McCoughtry-3	Jackson-32	7,586
Jun 4	CHICAGO	L 70-80	2-1	4-1	6-2	Castro Marques-18	de Souza-7	Lehning-6	Fowles-19	5,655
Jun 5	@Washington	W 86-79 (OT)	2-1	5-1	7-2	de Souza-23 McCoughtry-23	Lyttle-17	Castro Marques-6 K. Miller-6	Langhorne-23	8,986
Jun 11	@New York	L 79-91	2-1	5-2	7-3	de Souza-21	Lyttle-14	K. Miller-6	Pondexter-25	8,332
Jun 13	SAN ANTONIO	W 90-83	3-1	5-2	8-3	Lyttle-24	Lyttle12	Lehning-8	Young-24	6,050
Jun 15	@Chicago	W 93-86	3-1	6-2	9-3	Castro Marques-31	de Souza-13	Lehning-9	Perkins-25	3,292
Jun 19	@Indiana	L 91-94	3-1	6-3	9-4	Castro Marques-21 McCoughtry-21	Lyttle-20	McCoughtry-5	Catchings-17 Douglas-17	8,187
Jun 23	TULSA	W 96-90	4-1	6-3	10-4	McCoughtry-29	Lyttle-12	Castro Marques-8	Robinson-17	9,598
Jun 27	LOS ANGELES	W 89-81	5-1	6-3	11-4	Castro Marques-25	Lyttle-11	Lehning-5 McCoughtry-5	Milton-Jones-19 Toliver-19	7,855
Jun 29	PHOENIX	W 94-88	6-1	6-3	12-4	McCoughtry-18	Leuchanka-9	K. Miller-8	Taylor-31	4,073
Jul 1	MINNESOTA	W 76-58	7-1	6-3	13-4	Castro Marques-22	Lyttle-14	Lehning-5	Augustus-17	4,020
Jul 3	CHICAGO	L 82-88	7-2	6-3	13-5	McCoughtry-20	de Souza-15	Lyttle-3 K. Miller-3	Fowles-22	6,920
Jul 7	CONNECTICUT	W 108-103 (OT)	8-2	6-3	14-5	Castro Marques-32 McCoughtry-32	de Souza-13	Lehning-8	Charles-27	5,305
Jul 14	@Minnesota	L 81-83	8-2	6-4	14-6	McCoughtry-25	de Souza-20	Lehning-6	Augustus-22	12,311
Jul 16	@Indiana	L70-89	8-2	6-5	14-7	McCoughtry-27	Leuchanka-7	Lehning-3	Catchings-23	7,532
Jul 17	@Connecticut	L 80-96	8-2	6-6	14-8	McCoughtry-27	Lyttle-11	Castro Marques-5 Price-5	Charles-22	7,378
Jul 21	@Washington	L 72-82	8-2	6-7	14-9	McCoughtry-23	Lyttle-8	Castro Marques-6	Langhorne-24	14,347
Jul 25	NEW YORK	W 82-75	9-2	6-7	15-9	McCoughtry-28	de Souza-10 McCoughtry-10	McCoughtry-6	Pondexter-26	7,030
Jul 27	@Tulsa	W 105-89	9-2	7-7	16-9	Castro Marques-23	Lyttle-14	Lehning-6	Latta-23	3,800
Jul 30	@Connecticut	W 94-62	9-2	8-7	17-9	McCoughtry-20	de Souza-13	Price-5 K. Miller-5	Jones-16	7,003
Aug 1	INDIANA	W 90-74	10-2	8-7	18-9	Castro Marques-22	Lyttle8	Lehning-7 McCouhgtry-7	Catchings-24	6,270
Aug 3	WASHINGTON	L 78-86	10-3	8-7	18-10	McCoughtry-30	Lyttle-9	Lehning-6	K. Smith-18	9,072

DREAM HISTORY I SEASONS IN REVIEW

ATLANTA DREAM

DRCA		ISCASU	עוו כעול	REV						
Aug 6 Aug 10	@Indiana SEATTLE	L 93-95 L 70-80	10-3 10-4	8-8 8-8	18-11 18-12	McCoughtry-31 McCoughtry-16	Lyttle-8 Lyttle-17	Lehning-6 Lehning-6	Catchings-30 Jackson-14 Wright-14	9.214 6,042
Aug 13 Aug 14	NEW YORK @ Chicago	L 83-90 W 98-74	10-5 10-5	8-8 9-8	18-13 19-13	McCoughtry-22 de Souza-17	Lyttle-13 Bales-12	Lehning-8 C. Miller-6 Price-6	Pondexter-31 Prince-18	6,025 4,214
Aug 17	CHICAGO	L 79-84	10-6	9-8	19-14	Castro Marques-19	Leuchanka-11	Lehning-4 Lyttle-4 C. Miller-4	Fowles-18	5,209
Aug 22	WASHINGTON	L 81-90	10-7	9-8	19-15	McCoughtry-19	Lyttle-11	Lyttle-6	Currie-20	9,570
2010 I	PLAYOFFS									
Aug 25	@Washington	W 95-90	0-0	1-0	1-0	McCoughtry-28	Lyttle-9 de Souza - 9	Price-8	Coleman-18	10,322
Aug 27	WASHINGTON	W 101-77	1-0	1-0	2-0	Castro Marques-21 McCoughtry - 21	Lyttle-10	Lehning-9	Ajavon-20	7,890
Sep 5	@New York	W 81-75	1-0	2-0	2-0	McCoughtry-21	Lyttle-13	Lehning-5	Pondexter-24	14,248
Sep 7	NEW YORK	W 105-93	2-0	2-0	4-0	McCoughtry-42	de Souza-6	Castro Marques-5	Pondexter-36	9,045
Sep 12	@Seattle	L 77-79	2-0	2-1	4-1	McCoughtry-19 Castro Margues-19	Lyttle-14	Price-3	Jackson-26	15,084
Sep 14	@Seattle	L 84-87	2-0	2-2	4-2	McCoughtry-21 Castro Margues-21	McCoughtry-9	C. Miller-8	Jackson-26	13,898
Sep 15	SEATTLE	L 84-87	2-1	2-2	4-3	McCoughtry-35	de Souza-14	C. Miller-5	Cash-18	10,522



DREAM HISTORY I SEASONS IN REVIEW

2009 ATLANTA DREAM



Back Row (from left): Sue Panek, Carol Ross, Iziane Castro Marques, Jennifer Lacy, Sancho Lyttle, Michelle Snow, Erika de Souza, Chamique Holdsclaw, Angel McCoughtry, Fred Williams Front Row (from left): Kim Moseley, Coco Miller, Armintie Price, Ivory Latta, Shalee Lehning, Marynell Meadors

2009 REGULAR SEASON STATISTICS (18-16)

				-FIE	LD GO	ALS-	3-	POINT	FG	FRE	E TH	ROWS	R	BOUN	NDS								
PLAYER	G	GS	MIN	FG	FGA	PCT	FG	FGA	PCT	FT	FTA	PCT	OFF	DEF	TOT	AST	PF	DQ	STL	T0	BLK	PTS	AVG
Castro Marques	34	33	915	184	445	.413	49	142	.345	71	91	.780	20	55	75	67	75	0	36	83	2	488	14.4
Holdsclaw	25	25	708	132	319	.414	6	30	.200	78	93	.839	29	80	109	56	60	0	34	74	7	348	13.9
Lyttle	34	31	931	184	363	.507	0	1	.000	75	101	.743	72	182	254	51	105	2	68	64	22	443	13.0
McCoughtry	34	10	735	160	336	.476	15	51	.294	100	135	.741	35	70	105	71	92	2	74	72	12	435	12.8
de Souza	34	34	928	170	322	.528	0	0		62	95	.653	119	190	309	38	117	1	32	70	44	402	11.8
Latta	24	0	350	45	110	.409	18	50	.360	38	46	.826	3	13	16	34	32	0	13	26	1	146	6.1
Snow	34	2	503	67	140	.479	0	2	.000	51	67	.761	40	105	145	17	73	0	15	39	17	185	5.4
Teasley	10	10	234	12	30	.400	7	17	.412	8	10	.800	2	15	17	35	28	0	9	12	1	39	3.9
Miller	34	5	407	50	122	.410	8	27	.296	23	26	.885	20	30	50	33	37	0	12	31	2	131	3.9
Lacy	32	0	362	35	107	.327	4	19	.211	22	33	.667	32	38	70	9	57	0	9	24	7	96	3.0
Lehning	34	20	707	36	93	.387	6	30	.200	24	31	.774	19	60	79	127	44	0	18	54	3	102	3.0
Price (TOT)	33	0	422	32	84	.381	0	0		29	50	.580	32	43	75	30	44	0	15	27	3	93	2.8
Price (ATL)	11	0	98	5	14	.357	0	0		6	10	.600	7	9	16	4	12	0	3	9	2	16	1.5
Young	11	0	72	9	27	.333	1	5	.200	11	17	.647	6	8	14	5	9	0	6	9	1	30	2.7
DREAM	34	-	6950	1089	2428	.449	114	374	.305	569	755	.754	404	855	1259	547	741	5	329	590	121	2861	84.1
OPPONENTS	34	-	6950	996	2363	.421	181	530	.342	624	807	.773	353	821	1174	615	700	4	347	601	133	2797	82.3

2009 PLAYOFFS / ALL ROUNDS COMBINED (0-2)

							R	EBOUND	S						
PLAYER	G	GS	MIN	FG%	3p%	FT%	OFF	DEF	TOT	APG	SPG	BPG	TO	PF	PPG
McCoughtry	2	2	29.0	.484	.571	.667	.50	5.00	5.50	3.0	1.00	.00	6.00	3.50	19.0
Castro Marques	2	2	25.5	.500	.500	.706	.50	1.00	1.50	4.5	.00	.00	2.00	2.50	16.0
Latta	2	2	37.5	.400	.333	.889	1.00	1.00	2.00	2.5	.50	.00	1.50	2.50	13.5
de Souza	2	2	27.0	.556	.000	.750	2.50	4.50	7.00	1.0	2.00	1.00	5.00	5.00	11.5
Lyttle	2	2	25.5	.412	.000	.429	1.50	3.50	5.00	2.0	2.00	.00	2.00	4.00	8.5
Price	2	0	15.5	.333	.000	.571	1.50	1.50	3.00	2.0	2.00	.00	1.00	1.00	5.0
Snow	2	0	16.5	.300	.000	.600	1.50	2.50	4.00	.5	.00	1.00	1.00	1.50	4.5
C. Miller	2	0	6.5	.600	1.000	.000	.00	.00	.00	1.0	.00	.00	.50	.00	3.5
Holdsclaw	1	0	13.0	.250	.000	1.000	2.00	1.00	3.00	.0	.00	.00	3.00	2.00	3.0
Lacy	2	0	11.5	.000	.000	.500	.50	.50	1.00	.0	.00	.00	.00	1.50	1.0
DREAM	2	0	200.0	.430	.414	.667	10.5	20.0	30.5	16.5	7.5	2.0	21.0	22.5	84.0
OPPONENTS	2	0	200.0	.500	.385	.829	8.5	25.0	33.5	23.0	8.5	3.0	17.0	28.0	94.0

PARSENNED PARSENNED

2009 GAME BY GAME RESULTS (18-16)

Date	Opponent	Team/Opp	Home	Road	Total	High Scoring	High Rebounds	High Assists	Opponent Scoring	
Jun 6	INDIANA	W 87-86 (2OT)	1-0	0-0	1-0	Holdsclaw-23	de Souza-17	Holdsclaw-4 Teasley-4	Douglas-22	8,709
Jun 7	@Washington	L 71- 77	1-0	0-1	1-1	Miller-17	de Souza-6	Lehning-4	Beard-27	11,759
Jun 12	@Chicago	L 73-81	1-0	0-2	1-2	C. Marques-20	de Souza-8	Miller-4	Dupree-23	5,689
Jun 14	@Connecticut	W 67-62	1-0	1-2	2-2	Lyttle-20	Lyttle-15	Teasley-5	Whalen-16	6,429
Jun 19	WASHINGTON	W 93-81	2-0	1-2	3-2	Lyttle-20	Lyttle-13	Teasley-4	Beard-20	6,050
Jun 21	NEW YORK	L 81-93	2-1	1-2	3-3	Holdsclaw-17	Lyttle-9	Teasley-5	Christon-17	5,624
Jun 23	CHICAGO	L 98-99 (OT)	2-2	1-2	3-4	McCoughtry-26	de Souza-7	McCoughtry-8	Perkins-22	10,351
Jun 26	DETROIT	W 96-86	3-2	1-2	4-4	Holdsclaw-28	de Souza-13	Teasley-11	Zellous-25	5,935
Jun 27	@Connecticut	L 68-82	3-2	1-3	4-5	C. Marques-16	Snow-9	Lehning-4	Jones-24	6,264
Jun 30	MINNESOTA	L 85-91	3-3	1-3	4-6	C. Marques-31	de Souza-10	Lehning-4	Wiggins-23	7,686
Jul 3	WASHINGTON	W 72-65	4-3	1-3	5-6	Holdsclaw-18 Snow-8	Lacy-8	Holdsclaw-8	Beard-16	5,456
Jul 5	@Indiana	L74-78	4-3	1-4	5-7	Lyttle-18	de Souza-8	Lehning-4 McCoughtry-4	Sutton-Brown-22	7,024
Jul 7	CONNECTICUT	W 72-67	5-3	1-4	6-7	Holdsclaw-19	de Souza-17	Lehning-7	Jones-14 White-14	6,225
Jul 11	@New York	L 69-71	5-3	1-5	6-8	C. Marques-18	de Souza-8 C. Marques-8 Holdsclaw-8	C. Marques-6	Christon-18	8,732
Jul 15	@Minnesota	W 91-77	5-3	2-5	7-8	Holdsclaw-28	Lyttle-10	Lehning-5	Anosike-22	11,245
Jul 17	@Indiana	L 79-84	5-3	2-6	7-9	de Souza-23	de Souza-14	C. Marques-3 Lehning-3	Douglas-25	7,975
Jul 19	@New York	L 86-89	5-3	2-7	7-10	Holdsclaw-26	de Souza-10	de Souza-3	Christon-32	8,560
Jul 22	@Detroit	W 98-95 (OT)	5-3	3-7	8-10	Latta-22	Snow-12	Holdsclaw-4	Braxton-25	14,439
Jul 30	PHOENIX	W 106-76	6-3	3-7	9-10	McCoughtry-17	de Souza-14	Lehning-5	T. Smith-15	7,827
Aug 1	NEW YORK	W 89-83	7-3	3-7	10-10	Holdsclaw-18 Lehning-3	Holdsclaw-7 Lyttle-7	Latta-3	Christon-23	6,103
Aug 6	@San Antonio	W 92-84	7-3	4-7	11-10	Holdsclaw-21	Lyttle-10	Lehning-7	Hammon-26	5,042
Aug 8	CHICAGO	L 80-82	7-4	4-7	11-11	Latta-18	de Souza-15	Latta-3 Miller-3	Thorn-20	5,424
Aug 13	DETROIT	W 80-75	8-4	4-7	12-11	C. Margues-16	de Souza-13	Lehning-5	Nolan-20	5,641
Aug 15	SEATTLE	W 88-79	9-4	4-7	13-11	Lyttle-20	de Souza-12	Lehning-6	Jackson-25	8,751
Aug 20	SAN ANTONIO	W 93-87	10-4	4-7	14-11	McCoughtry-34	de Souza-11	Lehning-6	Hammon-23	5,848
Aug 23	LOS ANGELES	L 87-91	10-5	4-7	14-12	C. Marques-26	de Souza-9	C. Marques-4 Lehning-4	Parker-23	11,304
Aug 25	SACRAMENTO	W 103-83	11-5	4-7	15-12	C. Marques-30	Lyttle-9	Lehning-10	Brunson-15	5,159
Aug 27	@Detroit	L 83-87	11-5	4-8	15-13	C. Marques-19	de Souza-13	McCoughtry-5	Nolan-29	5,695
Aug 29	@Seattle	L 84-91 (2OT)	11-5	4-9	15-14	McCoughtry-16	Lyttle-11	Lehning-4 McCoughtry-4	Wright-25	9,089

DREAM HISTORY I SEASONS IN REVIEW

2009 GAME BY GAME RESULTS CONTINUED (18-16)

Date	Opponent	Team/Opp	Home	Road	Total	High Scoring	High Rebounds	High Assists	Opponent Scoring	
Sep 1	@Los Angeles	W 84-79	11-5	5-9	16-14	C. Marques-27	de Souza-7 Lyttle-7	de Souza-3 Latta-3	Leslie-24	8,756
Sep 4	@Sacramento	W 98-90	11-5	6-9	17-14	de Souza-27	de Souza-13	McCoughtry-10	Powell-23	6,517
Sep 5	@Phoenix	L 82-100	11-5	6-10	17-15	de Souza-23	Snow-7	Lehning-10	Bonner-20	10,424
Sep 11	CONNECTICUT	W 88-64	12-5	6-10	18-15	McCoughtry-18	de Souza-14	Lyttle-5	Gruda-16	8,644
Sep 12	@Washington	L 64-82	12-5	6-11	18-16	McCoughtry-19	McCoughtry-13	de Souza-3 C. Marques-3	Harding-25	11,987
2009 I	PLAYOFFS									
Date	Opponent	Team/Opp	Home	Road	Total	High Scoring	High Rebounds	High Assists	Opponent Scoring	Atten.

Date	Opponent	Team/Opp	Home	Road	Total	High Scoring	High Rebounds	High Assists	Opponent Scoring	Atten.
Sep 16	@Detroit	L 89-94	0-0	0-1	0-1	C. Marques-25	Lyttle-9	C. Marques-7	Nolan-25	6,122
Sep 18	DETROIT	L 79-94	0-1	0-1	0-2	Latta-21	de Souza-7	Latta-3	Nolan-22	4,780
							Price-3			

2008 ATLANTA DREAM



Back Row (from left): Fred Williams, Iziane Castro Marques, Tamera Young, Kasha Terry, Erika de Souza, Katie Feenstra, Alison Bales, Jennifer Lacy, Ann Strother, Katy Steding, Sue Panek Front Row (from left): Betty Lennox, Chioma Nnamaka, Marynell Meadors, Ivory Latta, Kristin Haynie

2008 REGULAR SEASON STATISTICS (4-30)

				-FIE	LD GC	ALS-	3-	POINT	FG	FRE	E TH	ROWS	RE	BOUN	IDS								
PLAYER	G	GS	MIN	FG	FGA	PCT	FG	FGA	PCT	FT	FTA	PCT	OFF	DEF	TOT	AST	PF	DQ	STL	TO	BLK	PTS	AVG
Lennox	34	33	1010	207	499	.415	63	176	.358	118	138	.855	36	107	143	81	92	0	45	114	3	595	17.5
Latta	34	31	960	124	343	.362	55	160	.344	85	106	.802	13	59	72	123	83	0	45	61	1	388	11.4
de Souza	12	8	277	48	82	.585	0	0		16	26	.615	39	40	79	8	48	2	17	20	21	112	9.3
Castro Marques	29	20	671	96	272	.353	29	94	.309	48	59	.814	10	55	65	52	39	0	27	57	6	269	9.3
Young	33	15	745	80	240	.333	13	40	.325	67	97	.691	44	95	139	41	97	2	30	59	10	240	7.3
Feenstra	33	4	462	77	144	.535	0	0		66	88	.750	43	87	130	10	91	1	3	58	27	220	6.7
Lovelace	15	7	258	36	89	.404	10	24	.417	9	13	.692	20	34	54	15	34	2	17	18	10	91	6.1
Lacy	33	22	605	74	190	.389	4	21	.190	37	55	.673	35	54	89	27	97	1	18	37	6	189	5.7
Little	13	2	221	21	50	.420	4	10	.400	16	27	.593	18	22	40	9	34	0	10	18	7	62	4.8
Terry (TOT)	22	8	299	37	81	.457	0	0		20	33	.606	28	41	69	12	55	0	10	43	11	94	4.3
Terry (ATL)	20	8	275	36	76	.474	0	0		20	33	.606	27	37	64	10	52	0	10	37	11	92	4.6
Bales (TOT)	31	9	515	44	110	.400	3	8	.375	28	40	.700	27	97	124	13	55	0	20	13	43	119	3.8
Bales (ATL)	17	9	389	30	74	.405	1	3	.333	21	31	.677	20	82	102	11	37	0	15	10	29	82	4.8
Mann	13	8	223	18	44	.409	4	8	.500	5	5	1.000	9	10	19	14	23	0	8	14	4	45	3.5
Haynie	33	3	486	30	95	.316	10	32	.313	24	32	.750	15	41	56	82	41	0	30	47	4	94	2.8
Strother	21	0	160	12	34	.353	7	19	.368	8	12	.667	5	8	13	7	17	0	5	3	3	39	1.9

DREAM HISTORY I SEASONS IN REVIEW

2008 REGULAR SEASON STATISTICS CONTINUED (4-30)

				-FIE	LD GO	ALS-	3-	POINT	FG	FRE	E TH	ROWS	RE	BOUN	IDS								
PLAYER	G	SS I	MIN	FG	FGA	PCT	FG	FGA	PCT	FT	FTA	PCT	OFF	DEF	TOT	AST	PF	DQ	STL	TO	BLK	PTS	AVG
Nnamaka	12	0	84	6	26	.231	2	11	.182	2	3	.667	6	6	12	2	11	0	5	4	0	16	1.3
DREAM	34	6	6825	895	2258	.396	202	598	.338	542	725	.748	340	737	1077	492	796	8	285	593	142	2534	74.5
OPPONENTS	34	6	6825	1014	2254	.450	172	502	.343	679	918	.740	401	864	1265	684	726	2	310	561	134	2879	84.7

2008 GAME BY GAME RESULTS (4-30)

Date May 17	Opponent @Connecticut	Team/Opp L 67-100	Home 0-0	Road 0-1	Total 0-1	High Scoring Lennox-17	High Rebounds Lennox-7	High Assists Lovelace-5	Opponent Scoring Whitmore-22	Atten. 7,420
							Haynie-7			
May 23	DETROIT	L 76-88	0-1	0-1	0-2	Lennox-21	de Souza-18	Latta-3	Nolan-33	10,185
May 25	LOS ANGELES	L 56-74	0-2	0-1	0-3	C.Marques-17	Desouza-6 Feenstra-6	Haynie-4 Latta-4	Milton-Jones-15	10,039
May 27	@Washington	L 74-80	0-2	0-2	0-4	Lennox-29	Tied with-3	Latta-6	Beard-25	6,231
Jun 3	MINNESOTA	L81-85	0-3	0-2	0-5	Lennox-28	Feenstra-9	Lennox-8	Wiggins-22	5,844
Jun 6	CHICAGO	L 72-86	0-4	0-2	0-6	Latta-17	Little-7	Lennox-5 Latta-5	Canty-16 Perkins-16	7,418
Jun 7	@Chicago	L 70-91	0-4	0-3	0-7	Lacy-18	Lacy-10	Lennox-4	Dupree-20	3,182
Jun 11	NEW YORK	L 77-81	0-5	0-3	0-8	Lennox-28	Lennox-7	Latta-6	McCarville-25	5,936
Jun 13	INDIANA	L 67-76	0-6	0-3	0-9	Latta-14 Young-14	Lacy-5 Young-5	Latta-6	White-21	8,167
Jun 16	@Houston	L 79-88	0-6	0-4	0-10	Lennox-29	Lennox-11	Young-3	Snow-18	6,139
Jun 18	SAN ANTONIO	L 66-81	0-7	0-4	0-11	Lovelace-18	Young-13	Young-7	Hammon-25	6,225
Jun 20	@Washington	L 61-72	0-7	0-5	0-12	Lennox-18	Lennox-9	Latta-4	Beard-18	7,448
Jun 22	DETROIT	L 76-97	0-8	0-5	0-13	Latta-26	Young-11	Latta-10	Ford-20	7,865
Jun 27	@Connecticut	L101-109 (OT)	0-8	0-6	0-14	Lennox-44	Lennox-9	Lennox-7	Jones-30	7,612
Jun 29	@Detroit	L 92-100	0-8	0-7	0-15	Young-26	Lennox-8	Latta-5	Braxton-26	8,798
Jul 1	PHOENIX	L 79-97	0-9	0-7	0-16	Lennox-18	Lovelace-7 Young-7	Latta-5	Taurasi-28	9,795
Jul 3	HOUSTON	L 65-72	0-10	0-7	0-17	Lennox-15	Feenstra-9	Haynie-3 Strother-3	Snow-17	7,430
Jul 5	CHICAGO	W 91-84	1-10	0-7	1-17	Latta-18 Lacy-18	Young-8	Haynie-11	Perkins-24	8,468
Jul 9	@Minnesota	W 73-67	1-10	1-7	2-17	Lennox-24	Bales-11	Haynie-5	Augustus-17	5,893
Jul 11	@San Antonio	L 74-82	1-10	1-8	2-18	Lennox-22	Bales-9	Lennox-4	Hammon-26	10,943
Jul 13	@Chicago	L 66-79	1-10	1-9	2-19	Feenstra-21	Feenstra-8	Feenstra-2 Haynie-2 Lennox-2	Dupree-18 Perkins-18	2,907
Jul 16	@Indiana	W 81-77	1-10	2-9	3-19	C.Marques-24	Bales-11	Haynie-7	Catchings-18	9,303
Jul 18	@Sacramento	L 73-77	1-10	2-10	3-20	Haynie-12	Feenstra-8	Haynie-4	Kelly-15	7,236
Jul 19 Jul 22	@Phoenix SACRAMENTO	L 84-110 L 66-79	1-10 1-11	2-11 2-11	3-21 3-22	Latta-18 Latta-15 Terry-15	Terry-11 Terry-9	Latta-3 Haynie-4	Taurasi-21 Robinson-17	7,913 10,431
Jul 25	WASHINGTON	L 75-81	1-12	2-11	3-23	C.Margues-23	Bales-7	Haynie-3	McWFrank-1	8,729
Jul 27	NEW YORK	L 76-86	1-13	2-11	3-24	Lennox-18	Desouza-11	Latta-5	Christon-24	8,759
Aug 29	CONNECTICUT	L 72-98	1-14	2-11	3-25	Lennox-19	Feenstra-6 Desouza-6	Haynie-6	Whitmore-27	11,442
Aug 30	@Indiana	L 72-87	1-14	2-12	3-26	Lennox-27	Bales-5	Haynie-5	Catchings-23	9,280
Sep 2	SEATTLE	L 69-83	1-15	2-12	3-27	Lennox-25	Desouza-8	Latta-4	Bird-21	7,390
Sep 5	@New York	L 71-82	1-15	2-13	3-28	Lennox-28	Lennox-7	C.Marques-4	McCarville-21	7,039
Sep 8	INDIANA	L 77-81	1-16	2-13	3-29	Lennox-19	Bales-9	C.Marques-6	White-24	7,706
Sep 11	@Los Angeles	W 83-72	1-16	3-13	4-29	C.Marques-23	Bales-9	Latta-10	Parker-23	9,060
Sep 12	@Seattle	L 72-77	1-16	3-14	4-30	Young-20	Feenstra-5	Latta-4	Little-21	9,686

DREAM HISTORY I AWARD WINNERS

ALL-TIME ATLANTA DREAM AWARD WINNERS

PEAK PERFORMER AWARD

2013 - Angel McCoughtry (Scoring) 2012 - Angel McCoughtry (Scoring)

ALL-WNBA TEAM

2013 - Angel McCoughtry (Second Team)

2011 - Angel McCoughtry (First Team)

2010 - Angel McCoughtry (Second Team)

ALL-DEFENSIVE TEAM

2013 - Armintie Herrington (First Team), Angel McCoughtry (First Team), Erika de Souza (Second Team) 2012 - Sancho Lyttle (First Team), Armintie Price (Second Team)

2011 - Angel McCoughtry (First Team), Sancho Lyttle (Second Team), Armintie Price (Second Team)

2010 - Angel McCoughtry (Frist Team), Sancho Lyttle (Second Team)

2009 - Sancho Lyttle (Second Team), Angel McCoughtry (Second Team)

ALL-ROOKIE TEAM

2013 - Alex Bentley 2012 - Tiffany Hayes 2009 - Angel McCoughtry

WNBA COACH OF THE YEAR

2009 - Marynell Meadors

WNBA ROOKIE OF THE YEAR

2009 - Angel McCoughtry

EASTERN CONFERENCE PLAYER OF THE MONTH

2013 - Angel McCoughtry (June) 2011 - Angel McCoughtry (July) 2010 - Angel McCoughtry (May)

EASTERN CONFERENCE PLAYER OF THE WEEK

2013 - Angel McCoughtry (Four times: June 3, June 17, June 24, Sept. 9)

2012 - Angel McCoughtry (July 1), Sancho Lyttle (Aug. 26), Lindsey Harding (Sept. 9)

2011 - Angel McCoughtry (Four times: July 25, Aug. 1, Aug. 21, Sept. 11)

2010 - Angel McCoughtry (Twice: May 24, June 2), Iziane Castro Marques (July 12)

2009 - Sancho Lyttle (Aug. 16)

* date in parantheses indicates date the week ended

ALL-STAR SELECTIONS

2013 - Angel McCoughtry (starter), Erika de Souza

2011 - Angel McCoughtry (starter)

2009 - Erika de Souza, Sancho Lyttle

Note: Though not an All-Star game, the following Dream players were named to the squads for the 2010 "WNBA vs. USA Basketball: The Stars at the Sun" game: Angel McCoughtry (USA), Iziane Castro Marques (WNBA), Sancho Lyttle (WNBA)

OLYMPIANS

2012 - Erika de Souza (Brazil), Angel McCoughtry (USA), Marynell Meadors (Ast. Coach - USA)

2014 Media Guide



DREAM HISTORY I REGULAR SEASON TEAM RECORDS

REGULAR SEASON TEAM RECORDS - TEAM OFFENSE

SCORING

Highest average, points per game, season 85.4 - 2010 (2,903/34) 84.2 - 2009 (2,261/34)

Most points, game

108 - vs. Connecticut, July 7, 2010 (OT) 106 - vs. Phoenix, July 30, 2009

Largest margin of victory, game

33 - vs. Los Angeles, June 15, 2012 (92-59)
32 - at Connecticut, July 30, 2010 (94-62)
31 - vs. Connecticut, Aug. 16, 2013 (88-57)

BY HALF

Most points, first half

65 - at Phoenix, May 28, 2010 59 - vs. Phoenix, July 30, 2009 at Tulsa, July 27, 2010

Largest lead at halftime

30 - vs. Phoenix, July 30, 2009 (led 59-29; won 106-76)

25 - at Tulsa, July 27, 2010 (led 59-34; won 105-89) at Chicago, Aug. 14, 2010 (led 57-32; won 98-74)

Most points, second half

59 - at Los Angeles, May 30, 2010 57 - vs. Minnesota, June 3, 2008 at New York, July 19, 2009

OVERTIME

Most points, overtime period

16 - vs. Connecticut, Aug. 19, 2011 15 - at Phoenix, July 7, 2012

Largest margin of victory, overtime period

9 - vs. Indiana, Sept. 4, 2013 (89-80)
7 - at Washington, June 5, 2010 (86-79) at Phoenix, July 7, 2012 (100-93, 20T)

FIELD GOALS

Most field goals per game, season 32.03- 2009 (1,089/34) 31.97- 2010 (1,087/34) Lowest average, points per game, season 74.5 - 2008 (2,534/34) 76.9 - 2013 (2,614/34)

Fewest points, game

56 - vs. Los Angeles, May 25, 2008
vs. Chicago, Aug. 24, 2013
60 - vs. San Antonio, June 8, 2012
vs. New York, June 19, 2012

Largest margin of defeat, game

33 - at Connecticut, May 17, 2008 (67-100) 29 - at San Antonio, Sept. 15, 2013 (68-97)

Fewest points, first half

17 - at Chicago, July 13, 2008

21 - vs. Los Angeles, May 25, 2008

Largest deficit at halftime overcome to win game

- 12 at Minnesota, July 9, 2008 (trailed 26-38; won 73-67)
- 11 vs. Los Angeles, June 27, 2010 (trailed 38-49; won 89-81)

Fewest points, second half

27 - 5 Times Last at New York, Sept. 6, 2013

Fewest points, overtime period

4 - at Seattle, Aug. 29, 2009 vs. Washington, Aug. 28, 21013

5 - vs. Washington, June 9, 2011

Fewest field goals per game, season 26.3 - 2008 (895/34) 29.4 - 2013 (999/34)

DREAM HISTORY I REGULAR SEASON TEAM RECORDS

FIELD GOALS (CONTINUED)

Most field goals, game 45 - at Sacramento, Sept. 4, 2009 44 - at Los Angeles, May 30, 2010

FIELD GOAL ATTEMPTS

Most field-goal attempts per game, season 72.0 - 2010 (2,449/34) 71.5 - 2011 (2,432/34)

Most field-goal attempts, game 96 - at Phoenix, May 28, 2010 94 - at Minnesota, Sept. 7, 2012 (20T)

FIELD GOAL PERCENTAGE

Highest field-goal percentage, season .449 - 2009 (1,089/2,428) .446 - 2011 (1,084/2,432)

Highest field-goal percentage, game .643 - at Sacramento, Sept. 4, 2009 (45/70) .609 - at Tulsa, June 29, 2012 (39/64)

THREE-POINT FIELD GOALS

Most three-point field goals per game, season 5.9 - 2008 (202/34) 4.2 - 2012 (144/34)

Most three-point field goals, game 14 - at Connecticut, June 27, 2008 (OT) at Detroit, June 29, 2008

11 - at Washington, May 27, 2008

THREE-POINT FIELD GOAL ATTEMPTS

Most three-point field goal attempts per game, season 17.6 - 2008 (598/34) 14.3 - 2012 (487/34)

Most three-point field goal attempts, game 32 - at Connecticut, June 27, 2008 (OT) 31 - at Minnesota, Sept. 7, 2012 (2OT)

THREE-POINT FIELD-GOAL PERCENTAGE

Highest three-point field-goal percentage, season	Lowest three-point field-goal percentage, season
.338 - 2008 (202/598)	.261 - 2011 (74/284)
.305 - 2009 (114/374)	.275 - 2013 (119/432)

Fewest field goals, game 19 - vs. Houston, July 3, 2008 vs. Indiana, May 27, 2012

Fewest field-goal attempts per game, season 66.4 - 2008 (2,258/34) 68.1 - 2012 (2,314/34)

Fewest field-goal attempts, game 45 - vs. Indiana, May 27, 2012 51 - at Connecticut, June 27, 2009

Lowest field-goal percentage, season .396 - 2008 (895/2,258) .423 - 2013 (999/2,360)

Lowest field-goal percentage, game .286 - vs. Chicago, Aug. 24, 2013 (20/70) .292 - vs. Los Angeles, May 25, 2008 (21/72)

Fewest three-point field goals per game, season 2.2 - 2011 (74/34) 3.4 - 2009 (114/34)

Fewest three-point field goals, game 0 - Seven times

Last at Tulsa, July 21, 2013

Fewest three-point field goal attempts per game, season 8.4 - 2011 (284/34) 11.0 - 2009 (374/34)

Fewest three-point field goal attempts, game
2 - at Tulsa, July 26, 2011
4 - vs. Washington, July 3, 2009
vs. Chicago, July 16, 2011

at Chicago, Aug. 23, 2011



ILANTA DREAM

DREAM HISTORY I REGULAR SEASON TEAM RECORDS

FREE THROWS MADE

Most free throws made per game, season

17.6 - 2010 (598/34) 16.7 - 2009 (569/34)

Most free throws made, game

34 - at Detroit, July 22, 2009 (OT) 31 - vs. Chicago, June 2, 2012

Fewest free throws made per game, season 14.6 - 2013 (497/34) 15.3 - 2012 (520/34)

Fewest free throws made, game

5 - at Washington, May 27, 2008 6 - at Washington, Sept. 12, 2009 vs. New York, June 19, 2012 at Indiana, Aug. 10, 2013

FREE THROW ATTEMPTS

Most free throw attempts per game, season 24.8 - 2010 (843/34) 23.9 - 2011 (811/34)

20.7 - 2012 (704/34)

Most free throw attempts, game

39 - at Detroit, July 22, 2009 (OT) vs. Chicago, July 3, 2010 38 - vs. Washington, Aug. 22, 2010

FREE THROW PERCENTAGE

Highest free-throw percentage, season .754 - 2009 (569/755) .748 - 2008 (542/725)

Highest free-throw percentage, game

1.000 - at New York, July 19, 2009 (24/24) .950 - vs. Washington, July 25, 2008 (19/20)

REBOUNDS

Most rebounds per game, season 38.8 - 2010 (1,319/34) 37.0 - 2009 (1,259/34)

Most rebounds, game

51 - at Phoenix, May 28, 2010 vs. Connecticut, July 7, 2010 (OT) 50 - vs. Indiana, June 6, 2009 (20T)

OFFENSIVE REBOUNDS

Most offensive rebounds per game, season 12.8 - 2010 (436/34) 11.9 - 2009 (404/34)

19.7 - 2013 (671/34)

Fewest free throw attempts per game, season

Fewest free throw attempts, game

8 - at Washington, May 27, 2008 9 - at Sacramento, Sept. 4, 2009 vs. New York, June 19, 2012 at Seattle, July 14, 2013

Lowest free-throw percentage, season .694 - 2011 (563/811) .709 - 2010 (598/843)

Lowest free-throw percentage, game

.500 - at Connecticut, May 17, 2008 (8/16) at Minnesota, July 9, 2008 (9/18) .520 - at San Antonio, May 15, 2010 (13/25)

Fewest rebounds per game, season 31.7 - 2008 (1,077/34) 34.8 - 2012 (1,183/34)

Fewest rebounds, game

19 - at Indiana, Aug. 10, 2013 20 - at Washington, May 27, 2008

Fewest offensive rebounds per game, season 10.0 - 2008 (340/34) 10.2 - 2012 (348/34)

DREAM HISTORY I REGULAR SEASON TEAM RECORDS

OFFENSIVE REBOUNDS (CONTINUED)

Most offensive rebounds, game

22 - vs. Chicago, July 3, 2010 vs. Seattle, Aug. 10, 2010 20 - vs. Detroit, May 23, 2008 at Phoenix, May 28, 2010

DEFENSIVE REBOUNDS

Most defensive rebounds per game, season 26.0 - 2010 (883/34) 25.2 - 2009 (855/34)

Most defensive rebounds, game

40 - vs. Connecticut, July 7, 2010 (OT) 38 - vs. Indiana, June 6, 2009 (2OT)

Regulation game: 35 - vs. Connecticut, Sept. 11, 2009 at Minnesota, July 14, 2010

ASSISTS

Most assists per game, season 19.6 - 2010 (666/34) 18.4 - 2011 (627/34)

Most assists, game 32 - at Sacramento, Sept. 4, 2009 29 - vs. Washington, Sept. 9, 2012

PERSONAL FOULS

Most personal fouls per game, season 23.4 - 2008 (796/34) 21.8 - 2009 (741/34)

Most personal fouls, game 34 - at Connecticut, June 27, 2008 (OT) 32 - at Houston, June 16, 2008

DISQUALIFICATIONS

Most disqualifications per game, season 0.24 - 2008 (8/34) 0.15 - 2009 (5/34)

Most disqualifications, game 2 - at Connecticut, June 27, 2008 (OT)

at Washington, June 7, 2009 1 - Many times

Fewest offensive rebounds, game

 at Indiana, Aug. 10, 2013
 at Washington, May 27, 2008 at Indiana, Aug. 30, 2008 vs. Chicago, June 2, 2012

Fewest defensive rebounds per game, season 21.7 - 2008 (737/34) 24.6 - 2012 (835/34)

Fewest defensive rebounds, game

13 - vs. Indiana, June 13, 2008

14 - at Seattle, June 1, 2010

Fewest assists per game, season 14.5 - 2008 (492/34) 16.1 - 2009 (547/34)

Fewest assists, game

5 - at Connecticut, June 23, 2013
 7 - vs. Detroit, May 23, 2008
 vs. Indiana, May 27, 2012
 vs. Chicago, Aug. 24, 2013

Fewest personal fouls per game, season 17.3 - 2012 (589/34) 18.2 - 2013 (620/34)

Fewest personal fouls, game 8 - vs. New York, June 19, 2012 10 - vs. Seattle, June 14, 2013

Fewest disqualifications per game, season 0.03 - 2011 (1/34) 0.09 - 2013 (3/34)

2014 Media Guide



DREAM HISTORY I REGULAR SEASON TEAM RECORDS

STEALS

Most steals per game, season 10.2 - 2013 (347/34) 9.8 - 2012 (333/34)

Most steals, game

21 - at Seattle, Aug. 29, 2009 (2OT) 18 - vs. Washington, July 3, 2009

BLOCKED SHOTS

Most blocked shots per game, season 5.32 - 2011 (181/34) 4.68 - 2012 (159/34)

Most blocked shots, game

- 12 vs. Sacramento, July 22, 2008 vs. Washington, July 25, 2008
- 11 vs. Chicago, July 16, 2011 vs. Tulsa, Sept. 4, 2011 vs. Indiana, June 26, 2012

TURNOVERS

Most turnovers per game, season 17.44- 2008 (593/34)

17.35- 2009 (590/34)

Most turnovers, game

 27 - vs. Indiana, June 6, 2009 (2OT) at New York, July 11, 2009 at Connecticut, Sept. 11, 2013
 25 - at Washington, June 7, 2009 Fewest steals per game, season 8.4 - 2008 (285/34) 8.9 - 2010 (304/34)

Fewest steals, game

2 - at Phoenix, Sept. 5, 2009 at Chicago, Aug. 31, 2013

Fewest blocked shots per game, season 3.56 - 2009 (121/34) 4.15 - 2010 (141/34)

Fewest blocked shots, game

0 - at Detroit, June 29, 2008 at Connecticut, July 17, 2010 at Phoenix, Aug. 3, 2013 1 - Many times

Fewest turnovers per game, season 15.0 - 2011 (511/34)

15.1 - 2013 (515/34)

Fewest turnovers, game

7 - at San Antonio, July 11, 2008 at Los Angeles, Sept. 1, 2009 vs. Washington, Sept. 2, 2011

- 8 vs. Chicago, June 16, 2013
 - vs. New York, August 11, 2013

DREAM HISTORY I REGULAR SEASON TEAM RECORDS

REGULAR SEASON TEAM RECORDS - TEAM DEFENSE

POINTS

Fewest points allowed per game, season 75.4 - 2013 (2,563/34) 75.8 - 2012 (2,576/34)

Fewest points allowed, game

52 - vs. Tulsa, Sept. 4, 2011 53 - vs. Seattle, Aug. 7, 2011

Most points allowed per game, season 84.7 - 2008 (2,879/34) 83.1 - 2010 (2,826/34)

Fewest points allowed, first half

20 - vs. Connecticut, July 24, 2013 22 - at Washington, June 20, 2008 vs. Seattle, Aug. 7, 2011

Fewest points allowed, second half

21 - at Seattle, Aug. 13, 2011 vs. Washington, Aug. 18, 2013 at New York, Sept. 6, 2013

Fewest points allowed, overtime period

4 - at Washington, June 5, 2010
 vs. Indiana, Sept. 4, 2013
 6 - at Minnesota, Sept. 7, 2012

FIELD GOAL PERCENTAGE

Lowest opponents' field-goal percentage, season .415 - 2012 (947/2,282) .420 - 2013 (948/2,256)

Highest opponents' field-goal percentage, season .450 - 2008 (1,014/2,254) .435 - 2010 (1,019/2,345)

Lowest opponents' field goal percentage, game

.281 - vs. Tulsa, Sept. 14, 2011 (18/64) .286 - vs. Los Angeles, June 15, 2012 (22/77)

TURNOVERS

Most opponents' turnovers per game, season 17.7 - 2009 (601/34) 17.6 - 2012 (600/34)

Most opponents' turnovers, game

29 - vs. Washington, June 9, 2011 (OT) vs. Seattle, Aug. 7, 2011
 28 - vs. Washington, July 3, 2009 at Seattle, Aug. 29, 2009 (2OT) vs. Phoenix, Sept. 8, 2013

Fewest opponents' turnovers per game, season 16.5 - 2008 (561/34) 17.0 - 2010 (578/34)

2014 Media Guide

DREAM HISTORY I REGULAR SEASON TEAM RECORDS

REGULAR SEASON TEAM RECORDS - TEAM MISCELLANEOUS

GAME WON AND LOST

Highest winning percentage, season

.588 - 2011 (20-14) .559 - 2010 (19-15) 2012 (19-15)

Most consecutive games won

6 - May 15-30, 2010 June 14-30, 2013 5 - July 16-28, 2011

Most consecutive game lost

17 - May 17-July 3, 2008 10 - July 18-Sept. 8, 2008

Highest winning percentage, home games, season .765 - 2013 (13-4) .706 - 2009 (12-5)

Most consecutive home games won 13 - Aug. 30, 2012-July 24, 2013 7 - Aug. 7, 2011-May 25, 2012

Highest winning percentage, road games, season .529 - 2010 (9-8) 2011 (9-8)

Most consecutive road games won 4 - Aug. 25, 2009-May 21, 2010 May 15-30, 2010 2 - 6 Times

OVERTIME GAMES

Most overtime games, season 4 - 2009 3 - 2011, 2012

Most overtime games won, season 2 - 2009, 2010 1 - 2011, 2012, 2013

Most consecutive overtime games won 2 - June 5-July 7, 2010

Most overtime games lost, no wins, season 1 - 2008

Lowest winning percentage, season .118 - 2008 (4-30) .500 - 2013 (17-17)

Most consecutive games won, one season 6 - May 15-30, 2010 June 14-30, 2013 5 - July 16-28, 2011

Most consecutive game lost, one season 17 - May 17-July 3, 2008 10 - July 18-Sept. 8, 2008

Lowest winning percentage, home games, season .059 - 2008 (1-16) .588 - 2010 (10-7)

Most consecutive home games lost 10 - May 23-July 3, 2008 8 - Aug. 3, 2010-June 19, 2011

Lowest winning percentage, road games, season .176 - 2008 (3-14) .235 - 2013 (4-13)

Most consecutive road games lost 9 - July 9-Aug. 31, 2013 7 - May 17-June 29, 2008

Most consecutive overtime games, season 2 - June 5-9, 2011

Most overtime games won, no losses, season 2 - 2010

Most overtime games lost, season 2 - 2009, 2011 1 - 2008, 2012, 2013

Most consecutive overtime games lost 2 - June 5-9, 2011 September 7, 2012-Aug. 28, 2013

DREAM HISTORY I REGULAR SEASON TEAM RECORDS

ATLANTA DREAM INDIVIDUAL RECORDS

SEASONS

Most Seasons

- 6 Erika de Souza
- 5 Armintie Herrington Sancho Lyttle Angel McCoughtry
- 4 Iziane Castro Marques

GAMES

Most games, career

161 - Erika de Souza
158 - Angel McCoughtry
141 - Armintie Herrington
131 - Iziane Castro Marques
128 - Sancho Lyttle

Most consecutive games, career

- 127 Iziane Castro Marques, June 16, 2008-Sept. 11, 2011
- 114 Armintie Price, Aug. 15, 2009-May 25, 2013
- 106 Erika de Souza, July 25, 2008-Aug. 30, 2011

Most games, season

34 - By many

MINUTES

Most minutes, career

4,454 - Angel McCoughtry 4,420 - Erika de Souza 3,692 - Sancho Lyttle 3,198 - Armintie Herrington

Most minutes, season

1,074 - Sancho Lyttle, 2012 1,044 - Angel McCoughtry, 2010 1,040 - Lindesy Harding, 2012

Most minutes, game

49 - Aneika Henry, at Phoenix, July 7, 2012 (2OT) 46 - Sancho Lyttle, at Phoenix, July 7, 2012 (2OT) 46 - Chamique Holdsclaw, vs. Indiana, June 6, 2009 (2OT)

SCORING

Most points, career 3,088 - Angel McCoughtry 1,924 - Erika de Souza 1,637 - Sancho Lyttle

Most points, season

716 - Angel McCoughtry, 2010 712 - Angel McCoughtry, 2011 711 - Angel McCoughtry, 2013 Highest average, minutes per game, career (Minimum 75 games) 28.8 - Sancho Lyttle (3,692/128) 28.2 - Angel McCoughtry (4,454/158) 27.5 - Erika de Souza (4,420/161)

Highest average, minutes per game, season

31.6 - Sancho Lyttle, 2012 (1,074/34)
31.4 - Angel McCoughtry, 2013 (1,036/33)
30.7 - Angel McCoughtry, 2010 (1,044/34)

Regulation game:

40 - Lindsey Harding, at Indiana, Aug. 27, 2011

Highest average, points per game, career

(Minimum 75 games) 19.5 - Angel McCoughtry (3,088/158) 12.8 - Sancho Lyttle (1,637/128)

12.1 - Iziane Castro Margues (1,591/131)

Highest average, points per game, season

21.6 - Angel McCoughtry, 2011 (712/33) 21.5 - Angel McCoughtry, 2013 (711/33)

21.4 - Angel McCoughtry, 2012 (514/24)

DREAM HISTORY I REGULAR SEASON TEAM RECORDS

SCORING (CONTINUED)

Most points, game

- 44 Betty Lennox, at Connecticut, June 27, 2008 (OT)
- 37 Angel McCoughtry, at Tulsa, July 26, 2011
- 36 Angel McCoughtry, at Connecticut, July 31, 2011

Most games, 20 or more points, career

- 82 Angel McCoughtry
- 22 Iziane Castro Margues
- 14 Erike de Souza Sancho Lyttle

Most consecutive games, 10 or more points

- 43 Angel McCoughtry, July 9, 2011-Sept. 7, 2012 36 - Angel McCoughtry, Sept. 11, 2009-Aug. 22, 2010
- Angel McCoughtry, Sept. 11, 2012-Sept. 13, 2013

FIELD GOALS

Most field goals, career

1,064 - Angel McCoughtry 845 - Erika de Souza 672 - Sancho Lyttle

Most field goals, game

17 - Betty Lennox, at Connecticut, June 27, 2008 (OT)

- 14 Angel McCoughtry, at Connecticut, July 31, 2011 Angel McCoughtry, at Connecticut, June 23, 2013
- Anger McCoughtry, at Connecticut, June 25,

FIELD GOAL ATTEMPTS

Most field goal attempts, career

2,485 - Angel McCoughtry 1,569 - Erika de Souza 1,488 - Iziane Castro Marques

Most field goal attempts, game

33 - Angel McCoughtry, at Connecticut, June 23, 2013
32 - Betty Lennox, at Connecticut, June 27, 2008 (OT)
30 - Angel McCoughtry, at Phoenix, Aug. 3, 2013

FIELD GOAL PERCENTAGE

Highest field goal percentage, career	Highest field goal percentage, season (qualifiers)
(Minimum 300 field goals)	.571 - Erika de Souza, 2010 (190-333)
.539 - Erika de Souza (845-1,569)	.553 - Erika de Souza, 2013 (187-338)
.477 - Armintie Herrington (352-738) .463 - Sancho Lyttle (672-1,452)	.528 - Erika de Souza, 2009 (170-322)

Most games, 30 or more points, career

- 21 Angel McCoughtry
- 4 Iziane Castro Marques
- 1 Betty Lennox Sancho Lyttle

'LANTA DREAM

Most consecutive games, 20 or more points

- 8 Angel McCoughtry, June 10-Aug. 18, 2012
- 7 Angel McCoughtry, July 3-25, 2010
 - Angel McCoughtry, Aug. 16-Sept. 1, 2011
- 5 Angel McCoughtry, July 20-Aug. 2, 2011

Most field goals, season

246 - Angel McCoughtry, 2010 Angel McCoughtry, 2013 235 - Angel McCoughtry, 2011

Most field goal attempts, season 603 - Angel McCoughtry, 2010 596 - Angel McCoughtry, 2013 554 - Angel McCoughtry, 2011

DREAM HISTORY I REGULAR SEASON TEAM RECORDS

FIELD GOAL PERCENTAGE (CONTINUED)

Highest field goal percentage, game

(Minimum 8 field goals made)

- .889 Iziane Castro Margues, vs. Connecticut, May 21, 2010 (8-9)
- .818 Angel McCoughtry, vs. Connecticut, Aug. 16, 2013 (9-11)
- .800 Erika de Souza, at Chicago, Aug. 14, 2010 (8-10) Armintie Price, at Tulsa, June 29, 2012 (8-10) Sancho Lyttle, vs. New York, June 7, 2013 (8-10)

Most field goal attempts, none made, game

- 8 Ivory Latta, vs. Los Angeles, May 25, 2008 Jasmine Thomas, vs. Chicago, Aug. 24, 2013
- 7 Courtney Clements, vs. Washington, Aug. 28, 2013
- 6 Iziane Castro Margues, at Washington, June 20, 2008 Jen Lacy, at Phoenix, July 19, 2008 Ann Strother, at Phoenix, July 19, 2008 Erika de Souza, vs. Chicago, June 4, 2010 Armintie Price, at Indiana, July 16, 2010 Coco Miller, at Minnesota, June 17, 2011 Kelly Mazzante, vs. Minnesota, June 19, 2011 Coco Miller, vs. Chicago, June 21, 2011 Tiffany Hayes, vs. Los Angeles, June 15, 2012

THREE-POINT FIELD GOALS

Most three-point field goals, career

141 - Iziane Castro Margues

- 118 Angel McCoughtry
- 73 Ivory Latta

Most three-point field goals, game

- 6 Betty Lennox, at Washington, May 27, 2008 Betty Lennox, at New York, Sept. 5, 2008
- 5 Ivory Latta, vs. Detroit, June 22, 2008 Betty Lennox, at Connecticut, June 27, 2008 (OT) Betty Lennox, at Detroit, June 29, 2008 Iziane Castro Margues, vs. Los Angeles, Aug. 23, 2009 Iziane Castro Margues, at Los Angeles, Sept. 1, 2009

THREE-POINT FIELD GOAL ATTEMPTS

Most three-point field goal attempts, career

- 472 Iziane Castro Margues
- 445 Angel McCoughtry 210 - Ivory Latta

Most three-point field goal attempts, game

- 14 Betty Lennox, at New York, Sept. 5, 2008
- 12 Betty Lennox, at Connecticut, June 27, 2008 (OT) Betty Lennox, at Detroit, June 29, 2008
- 11 Iziane Castro Margues, vs. Los Angeles, Aug. 23, 2009

Most field goals, none missed, game

- 7 Aneika Henry, at Tulsa, June 29, 2012
- 6 Erika de Souza, at Indiana, Aug. 10, 2013
- 5 Erika de Souza, vs. Chicago, June 23, 2009 (OT) Ivory Latta, at Detroit, July 22, 2009 (OT) Coco Miller, at San Antonio, June 11, 2011 Yelena Leuchanka, vs. New York, May 25, 2012

Most three-point field goals, season

- 63 Betty Lennox, 2008
- 55 Ivory Latta, 2008
- 49 Iziane Castro Margues, 2009

Most consecutive games, three-point field goals made

- 12 Angel McCoughtry, June 10-Sept. 7, 2012
- 10 Iziane Castro Margues, June 4-July 1, 2010
- 9 Ivory Latta, June 20-July 11, 2008

Most three-point field goal attempts, season

- 176 Betty Lennox, 2008
- 160 Ivory Latta, 2008
- 156 Iziane Castro Margues, 2010



DREAM HISTORY I REGULAR SEASON TEAM RECORDS

THREE-POINT FIELD-GOAL PERCENTAGE

Highest three-point field goal percentage, careerHighest three-point field goal percentage, season (qualifiers)(Minimum 75 three-point field goals).402 - Cathrine Kraayeveld, 2012 (35-87).299 - Iziane Castro Marques (141-472).358 - Betty Lennox, 2008 (63-176)

.265 - Angel McCoughtry (118-445)

Most three-point field goals, none missed, game

- Tamera Young, at Detroit, June 29, 2008
 Alison Bales, vs. Washington, Sept. 2, 2011
 Cathrine Kraayeveld, vs. Phoenix, May 31, 2012
 Alex Bentley, vs. Washington, June 28, 2013
 Tiffany Hayes, at New York, Sept. 6, 2013
- e missed, game Most three-point field goal attempts, none made, game
 - 7 Angel McCoughtry, at Tulsa, July 21, 2013 Angel McCoughtry, at Washington, Aug. 23, 2013

.345 - Iziane Castro Margues, 2009 (49-142)

6 - Ivory Latta, vs. Detroit, May 23, 2008 Iziane Castro Marques, at San Antonio, June 11, 2011 Kelly Mazzante, vs. Minnesota, June 19, 2011

2 - By many

FREE THROWS MADE

Most free throws made, career

842 - Angel McCoughtry 261 - Sancho Lyttle 252 - Iziane Castro Margues

Most free throws made, game

17 - Angel McCoughtry, vs. Chicago, June 2, 2012 (OT) 15 - Angel McCoughtry, at Tulsa, July 26, 2011 14 - Angel McCoughtry, at Indiana, July 16, 2010

FREE THROW ATTEMPTS

Most free throw attempts, career

1,063 - Angel McCoughtry 415 - Armintie Herrington 367 - Erika de Souza

Most free throw attempts, game

- 19 Angel McCoughtry, at Tulsa, July 26, 2011
- 18 Iziane Castro Marques, vs. Los Angeles, June 27, 2010
- 17 Angel McCoughtry, vs. San Antonio, Aug. 20, 2009 Angel McCoughtry, at Indiana, July 16, 2010 Angel McCoughry, at Washington, July 20, 2011 Angel McCoughtry, vs. Chicago, June 2, 2012 (OT)

FREE THROW PERCENTAGE

Highest free-throw percentage, career (Minimum 150 free throws) .792 - Angel McCoughtry (1,064-2,465) .780 - Lindsey Harding (156-200) .731 - Sancho Lyttle (261-357)

- Most free throws made, season 223 Angel McCoughtry, 2011
- 196 Angel McCoughtry, 2013 191 - Angel McCoughtry, 2013

Most free throw attempts, season

287 - Angel McCoughtry, 2011 238 - Angel McCoughtry, 2010 Angel McCoughtry, 2013

- Highest free-throw percentage, season (qualifiers)
- .855 Betty Lennox, 2008 (118-138)
- .839 Chamique Holdsclaw, 2009 (78-93)
- .824 Angel McCoughtry, 2013 (196-238)

DREAM HISTORY I REGULAR SEASON TEAM RECORDS

FREE THROW PERCENTAGE (CONTINUED)

Most free throws made, none missed, game

- 17 Angel McCoughtry, vs. Chicago, June 2, 2012 (OT)
- 11 Katie Feenstra, at Chicago, July 13, 2008 Angel McCoughtry, vs. Connecticut, Aug. 16, 2013
- Chamique Holdsclaw, at New York, July 19, 2009 Ivory Latta, at Detroit, July 22, 2009 (OT) Sancho Lyttle, at Indiana, June 19, 2010 Angel McCoughtry, vs. Indiana, Aug. 1, 2010

REBOUNDS

Most rebounds, career

1,371 - Erika de Souza 1,018 - Sancho Lyttle 740 - Angel McCoughtry

Most rebounds, season

- 337 Erika de Souza, 2013 316 - Sancho Lyttle, 2010
- 309 Erika de Souza, 2009

Most rebounds, game

- 20 Sancho Lyttle, at Indiana, June 19, 2010 Erika de Souza, at Minnesota, July 14, 2010
- 18 Erika de Souza, vs. Detroit, May 23, 2008 Erika de Souza, at Los Angeles, July 17, 2013

Most consecutive games, 10+ rebounds

- 6 Erika de Souza, July 9-Aug. 3, 2013
- 4 Erika de Souza, Aug. 8-20, 2009 Erika de Souza, Aug. 20-28, 2013

OFFENSIVE REBOUNDS

Most offensive rebounds, career

475 - Erika de Souza 276 - Sancho Lyttle 259 - Angel McCoughtry

Most offensive rebounds, season

119 - Erika de Souza, 2009 102 - Sancho Lyttle, 2010 96 - Erika de Souza, 2010

DEFENSIVE REBOUNDS

Most defensive rebounds, career

- 896 Erika de Souza
- 742 Sancho Lyttle
- 481 Angel McCoughtry

Most free throw attempts, none made, game

- 4 Shalee Lehning, vs. San Antonio, June 13, 2010 Sandora Irvin, at Tulsa, July 26, 2011 Armintie Price, vs. New York, Aug. 2, 2011 Armintie Herrington vs. Chicago, June 16, 2013
- Highest average, rebounds per game, career (Minimum 75 games) 8.5 - Erika de Souza (1,371/161) 8.0 - Sancho Lyttle (1,018/128) 4.7 - Angel McCoughtry (740/158)

Highest average, rebounds per game, season (qualifiers)

9.91 - Erika de Souza, 2010 (337/34) 9.88 - Sancho Lyttle, 2010 (316/32) 9.1 - Erika de Souza, 2009 (309/34)

Most games, 10+ rebounds, career

63 - Erika de Souza 37 - Sancho Lyttle 9 - Angel McCoughtry

Highest average, offensive rebounds per game, career

- (Minimum 75 games) 3.0 - Erika de Souza (475/161)
- 2.2 Sancho Lyttle (276/128)
- 1.6 Angel McCoughtry (259/158)

Most offensive rebounds, game

- 12 Sancho Lyttle, vs. Seattle, Aug. 10, 2010
- 9 Erika de Souza, vs. Detroit, May 23, 2008
 - Erika de Souza, at Los Angles, July 17, 2013

Highest average, defensive rebounds per game, career (Minimum 75 games)

- 5.8 Sancho Lyttle (742/128)
- 5.6 Erika de Souza (896/161)
- 3.6 Alison Bales (303/85)

DREAM HISTORY I REGULAR SEASON TEAM RECORDS

'LANTA DREAM

DREAM HISTORY I REGULAR SEASON TEAM RECORDS

DEFENSIVE REBOUNDS (CONTINUED)

Most defensive rebounds, season	Most defensive rebounds, game
247 - Erika de Souza, 2013	16 - Sancho Lyttle, at Indiana, June 19, 2010
214 - Sancho Lyttle, 2010	14 - Sancho Lyttle, at Connecticut, June 14, 2009
212 - Sancho Lyttle, 2012	Erika de Souza, at Minnesota, July 14, 2010
·	Erika de Souza, vs. Connecticut, Aug. 16, 2013

ASSISTS

Most assists, career

475 - Angel McCoughtry

- 327 Shalee Lehning
- 315 Lindsey Harding
- 314 Armintie Herrington

Most assists, season

162 - Lindsey Harding, 2011 159 - Shalee Lehning, 2010

153 - Lindsev Harding, 2012

Most assists, game

- 11 Kristin Haynie, vs. Chicago, July 5, 2008 Nikki Teasley, vs. Detroit, June 26, 2009 Alex Bentley, vs. Los Angeles, Sept. 2, 2013
- 10 Ivory Latta, vs. Detroit, June 22, 2008 Ivory Latta, at Los Angeles, Sept. 11, 2008 Shalee Lehning, vs. Sacramento, Aug. 25, 2009 Angel McCoughtry, at Sacramento, Sept. 4, 2009 Shalee Lehning, at Phoenix, Sept. 5, 2009 Shalee Lehning, vs. Connecticut, May 21, 2010 Armintie Price, vs. Chicago, July 16, 2011 Lindsey Harding, vs. Tulsa, Sept. 4, 2011 Angel McCoughtry, vs. New York, June 7, 2013

PERSONAL FOULS

Most personal fouls, career

503 - Erika de Souza 444 - Angel McCoughtry 364 - Sancho Lyttle

Most personal fouls, game

6 - By many

DISQUALIFICATIONS

Most disgualifications, career

- 4 Sancho Lyttle Erika de Souza Angel McCoughtry
- 2 Stacey Lovelace Tamera Young

Highest average, assists per game, career

(Minimum 75 games)

- 3.8 Shalee Lehning (327/85)
- 3.0 Angel McCoughtry (475/158)
- 2.2 Armintie Price (247/113)

Highest average, assists per game, season (gualifiers)

4.82- Shalee Lehning, 2010 (159/33) 4.76- Lindsey Harding, 2011 (162/34) 4.5 - Lindsey Harding, 2012 (153/34)

Most games, 10+ assists, career

- 3 Shalee Lehning
- 2 Ivorv Latta
- Angel McCoughtry
- 1 By many

Most personal fouls, season 117 - Erika de Souza, 2009 109 - Erika de Souza, 2010 107 - Angel McCoughtry, 2010

Highest percentage, games disgualified, career

(Minimum 75 games) 3.1 - Sancho Lyttle (4/128)

- 2.5 Angel McCoughtry (4/158)
- 2.5 Erika de Souza (4/161)

DREAM HISTORY I REGULAR SEASON TEAM RECORDS

DISQUALIFICATIONS (CONTINUED)

Lowest percentage, games disqualified, career

(Minimum 75 games) 0.0 - Coco Miller (0/92) 0.7 - Armintie Price (1/141)

0.8 - Iziane Castro Marques (1/131)

Most disqualifications, season

2 - Erika de Souza, 2008 Stacey Lovelace, 2008 Tamera Young, 2008 Sancho Lyttle, 2009 Angel McCoughtry, 2009 Most consecutive games without disqualification, career 107 - Armintie Price, Aug. 15, 2009-Sept. 5, 2012 100 - Erika de Souza, June 12, 2009-Aug. 18, 2012 98 - Angel McCoughtry, July 21, 2010-Sept. 6, 2013

Fewest minutes, disqualified, game

- 10 Alison Bales, vs. Washington, June 9, 2011 (OT)
- 15 Katie Feenstra, at Washington, June 20, 2008
- 18 Angel McCoughtry, vs. Chicago, Aug. 8, 2009

STEALS

Most steals, career

361 - Angel McCoughtry 271 - Sancho Lyttle 189 - Armintie Herrington

Most steals, season

89 - Angel McCoughtry, 2013

- 82 Sancho Lyttle, 2012
- 74 Angel McCoughtry, 2009

Most steals, game

7 - Angel McCoughtry, vs. New York, Aug. 1, 2009 Angel McCoughtry, at New York, June 5, 2012 Angel McCoughtry, vs. Indiana, June 25, 2013

6 - Eight times (last by Angel McCoughtry, vs. New York, June 7, 2013)

BLOCKED SHOTS

Most blocked shots, career

232 - Erika de Souza 121 - Alison Bales 116 - Angel McCoughtry

Most blocked shots, season

- 61 Erika de Souza, 2013
- 53 Alison Bales, 2011
- 44 Erika de Souza, 2009

Most blocked shots, game

- 8 Alison Bales, vs. Chicago, July 16, 2011
- 6 Erika de Souza, at Seattle, Aug. 29, 2009 (2OT) Alison Bales, vs. Indiana, May 16, 2010
- 5 Seven times (last by Erika de Souza, vs. Connecticut, Aug. 16, 2013)

2.3 - Angel McCoughtry (361/158) 2.1 - Sancho Lyttle (271/128)

Highest average, steals per game, career

1.3 - Armintie Price (189/141)

(Minimum 75 games)

(Minimum: 75 games)

1.44 - Erika de Souza (232/161)

1.79 - Erika de Souza, 2013 (61/34)

1.34 - Erika de Souza, 2011 (43/32)

1.56 - Alison Bales, 2011 (53/34)

1.42 - Alison Bales (121/85) 0.73 - Angel McCoughtry (116/158)

Highest average, steals per game, season (qualifiers)

Highest average, blocked shots per game, career

Highest average, blocked shots per game, season (qualifiers)

2.70 - Angel McCoughtry, 2013 (89/33) 2.50 - Angel McCoughtry, 2012 (60/24) 2.41 - Sancho Lyttle, 2012 (82/34)

DREAM HISTORY I REGULAR SEASON TEAM RECORDS

2014 Media Guide



DREAM HISTORY I REGULAR SEASON TEAM RECORDS

TURNOVERS

Most	turnovers,	career
------	------------	--------

- 513 Angel McCoughtry 295 - Erika de Souza
- 289 Iziane Castro Marques

Most turnovers, season

134 - Angel McCoughtry, 2013 114 - Betty Lennox, 2008 108 - Angel McCoughtry, 2010

Most turnovers, game

- 8 Betty Lennox, at Houston, June 16, 2008 Erika de Souza, at Washington, Sept. 12, 2009 Angel McCoughtry, at Connecticut, June 10, 2012
- 7 16 Times (last by Angel McCoughtry, vs. Washington, Aug. 28, 2013)

DOUBLE-DOUBLES


Most double-doubles, career

58 - Erika de Souza 33 - Sancho Lyttle 11 - Angel McCoughtry Most consecutive games, double-double 5 - Erika de Souza (July 9-24, 2013)

Most double-doubles, season

- 18 Erika de Souza, 2013
- 15 Erika de Souza, 2010
- 13 Sancho Lyttle, 2010





WNBA INFO/HISTORY

WNBA I FACT SHEET

WNBA FACT SHEET

League: Women's National Basketball Association League Office: 645 Fifth Ave; New York, NY 10022

WNBA TEAMS

EASTERN CONFERENCE

Atlanta Dream Chicago Sky Connecticut Sun Indiana Fever New York Liberty Washington Mystics

WESTERN CONFERENCE

Los Angeles Sparks Minnesota Lynx Phoenix Mercury San Antonio Silver Stars Seattle Storm Tulsa Shock

HISTORY

On April 24, 1996, women's basketball announced "We Got Next" as the NBA Board of Governors approved the concept of a Women's National Basketball Association (WNBA) to begin play in June 1997.

Since that day in 1996, there have been many firsts for the WNBA: Val Ackerman -- the first president of the WNBA Sheryl Swoopes -- the first player signed to the WNBA Cynthia Cooper -- the league's first Most Valuable Player Houston Comets -- the first WNBA champions Lisa Leslie -- the first WNBA player to dunk (July 30 2002 vs. Miami) Lauren Jackson -- the first international player to win MVP (2007) Candace Parker -- the first rookie to earn the league's MVP honor (2008) Sylvia Fowles -- the first goaltending call (June 3, 2008 vs. L.A.)

The inaugural WNBA season tipped off on June 21, 1997, with the New York Liberty taking on the Los Angeles Sparks at the Great Western Forum in Inglewood, Calif. A crowd of 14,284 watched as Sparks guard Penny Toler scored the first basket in WNBA history. The Liberty defeated the Sparks, 67-57.

Fifteen years later, in a rematch of those same two teams at Staples Center in Los Angeles, the increased skill, talent, and athleticism of WNBA players was evident as the Sparks, led by center/forward Candace Parker, defeated the Liberty 96-91. In 2011, the league also selected its "Top 15 Players of All Time." Voting was conducted among fans, media, and current players and coaches. Those named to the list were Sue Bird, Tamika Catchings, Cynthia Cooper, Yolanda Griffith, Becky Hammon, Lauren Jackson, Lisa Leslie, Ticha Penicheiro, Cappie Pondexter, Katie Smith, Dawn Staley, Sheryl Swoopes, Diana Taurasi, Tina Thompson, and Teresa Weatherspoon,

A GROWING GAME

The influence of the WNBA can be seen in the explosive growth of organized women's basketball over the past 14 seasons. An estimated 100 million women play basketball worldwide, and the league reflects this trend,

WNBA I FACT SHEET

featuring 15 international players from six countries and territories at the start of the 2011 season. Female AAU youth basketball participation has increased 277 percent since 1991 (from 28,840 to 108,758 players). Female high school basketball participation has increased 17 percent since 1991 (from 387,802 to 456,967 players). And female NCAA basketball participation has increased 43 percent since 1991 (from 10,551 to 15,096 players).

KEY PERSONNEL

Laurel J. Richie – President Renee Brown – Chief of Basketball Operations and Player Relations Christine Godleski – Chief Operating Officer Jamin Dershowitz – General Counsel Dee Kantner – Supervisor of Officials

KEY PLAYERS

Top veterans: Seimone Augustus (Lynx), Sue Bird (Storm), Rebekkah Brunson (Lynx), Tamika Catchings (Fever), Tina Charles (Liberty), Erika de Souza (Dream), Elena Delle Donne (Sky), Katie Douglas (Sun), Candice Dupree (Mercury), Sylvia Fowles (Sky), Brittney Griner (Mercury), Becky Hammon (Stars), Lindsey Harding (Sparks), Lauren Jackson (Storm), Asjha Jones (Sun), Crystal Langhorne (Storm), Sancho Lyttle (Dream), Angel McCoughtry (Dream), Maya Moore (Lynx), Candace Parker (Sparks), Cappie Pondexter (Liberty), Diana Taurasi (Mercury), Lindsay Whalen (Lynx), Sophia Young (Stars).

Rising young stars: Danielle Adams (Stars), Kelsey Bone (Sun), DeWanna Bonner (Mercury), Skylar Diggins (Shock), Tiffany Hayes (Dream), Glory Johnson (Shock), Renee Montgomery (Sun), Nneka Ogwumike (Sparks), Danielle Robinson (Stars), Courtney Vandersloot (Sky)

KEY STATS

Ball size: 28.5" (high school and NCAA women's) 3-point line: 20'6 1/4" (International) Length of game: Four 10-minute quarters

ALL-STAR GAME

The Connecticut Sun and Mogehan Sun Arena hosted the 2013 WNBA All-Star Game in Uncasville, Conn., on Saturday, July 27, 2013.

The first WNBA All-Star Game was held in New York at Madison Square Garden in 1999. The Garden also hosted the event in 2003 and in 2006. Washington's Verizon Center (2002, 2007) and Connecticut's Mohegan Sun Arena (2009, 2013) are the other venues to host the game multiple times. Other All-Star Games were played in Phoenix (2000), Orlando (2001), and San Antonio (2013). Due to the Olympics, no All-Star Game was held in 2004, 2008 and 2012, although Radio City Music Hall in New York City was the site of an exhibition game on August 5, 2004, as the U.S. National Team, comprised mainly of WNBA greats, faced a squad of WNBA All-Stars in "WNBA vs. USA Basketball: The Game at Radio City." In 2010, the WNBA held a special event called "WNBA vs. USA Basketball: The Stars at the Sun" at Mohegan Sun Arena in order to accommodate the FIBA World Championship schedule.

INSPIRING WOMEN

The Inspiring Woman Award is an annual honor that celebrates an individual who, on a daily basis, demonstrates her ability to inspire others through her commitment, passion and dedication to work, family, and community. Past honorees include Emmy-award winning news anchor Katie Couric (2011), U.S. Ambassador to the United Nations Susan Rice (2010), Emmy-award winning journalist Cokie Roberts (2009), Good Morning America's Robin Roberts (2008), Secretary of State Condoleezza Rice (2007), and the WNBA All-Decade Team (2006).

WNBA I FACT SHEET

DAWN STALEY AWARD

The Dawn Staley Community Leadership Award was announced in 2006 and is now presented annually to the player who best exemplifies the characteristics of a leader in the community and reflects Staley's contagious leadership, spirit, charitable efforts, and love for the game. Winners include Charde Houston (2010), Chamique Holdsclaw (2009), Tamika Raymond (2008), and Tamika Catchings (2007). A member of the WNBA's All-Decade Team, Staley, who retired following the 2006 season, established herself as one of the greatest ambassadors in women's basketball history, while also demonstrating outstanding leadership qualities as a coach on the collegiate level and as a philanthropist and humanitarian.

MARKETING

The WNBA maintains marketing, promotional, and media partnerships with a variety of top companies, each with varying levels of activation and integration in league operations.

Marketing and Promotional Partners: adidas, American Express, Bacardi, BBVA, Boost Mobile, CieAura, Coca-Cola, Deuce Brand, EA Sports, Gatorade, General Mills/Wheaties, Growums, Hayworth, HP, InterContinental Hotels Group (IHG) Hotels, Jamba Juice, NewTek, Nike, Panasonic, Pepperidge Farm, Pirate's Booty, Russell Athletic, Sanofi Aventis, Sanofi Pasteur, Spalding

Media Partners: USA Today, Parenting Group, Essence, Heart & Soul

The WNBA's marketing partners utilize the league to support women's sports and reach its strong fan base of women, families, and young girls through advertising in WNBA nationally televised games, national promotions, player endorsements, and special events.

On Aug. 22, 2011 the WNBA and Boost Mobile, an industry leader in no-contract wireless service, announced a landmark multiyear marketing partnership that makes Boost Mobile the first leaguewide marquee partner of the WNBA. As the league's most prominent partner, Boost Mobile is tied closely to the WNBA brand on a national level. As part of this partnership, the Boost Mobile brand is prominently featured on the front of the game jerseys of 10 teams. Additionally, special programming highlighting the "WNBA's Top 15 Moments presented by Boost Mobile" is included as part of the league's 15th season celebration.

The WNBA has an extensive, highly integrated relationship with adidas. The sporting goods and apparel giant has served as the official outfitter of the WNBA, having unveiled new uniforms across the league in 2007 and again in 2011. In 2008, adidas became the first-ever presenting partner of the WNBA's entire postseason, including both the playoffs and Finals, and was the presenting partner for the 2011 WNBA All-Star Game.

Five WNBA teams have entered the league's Marquee Partnership program, which includes multiyear deals featuring branded sponsorship of game jerseys – the Phoenix Mercury partnering with LifeLock, the Los Angeles Sparks with Farmers Insurance Group, the Seattle Storm with Microsoft search engine Bing, the New York Liberty with Foxwoods Resort Casino, and the Washington Mystics with Inova Health System.

ATTENDANCE / TV RATINGS

In 2011, WNBA attendance increased for the fifth consecutive year and regular-season TV viewership on ESPN2 reached its highest level since 2005, as fans responded to one of the most compelling seasons in the league's 15-year history.

Viewership for the league's showcase events also increased. Viewership for the WNBA All-Star Game on ABC was up 46 percent vs. the last All-Star on ABC in 2009 (there was no All-Star Game in 2010). Viewership for the 2011 WNBA Finals was up four percent over the 2010 championship series. U.S. ratings for the first round of the 2011 WNBA Draft on ESPN increased 47 percent vs. the first round of 2010 Draft on ESPN2.

WNBA I FACT SHEET

The WNBA's broadcast coverage in 2011 included more than two dozen high-definition regular-season playoffs and Finals games on ESPN2 and ABC, as well as 70 regular-season games and up to six playoff games on NBA TV. In addition, all WNBA games were available online via WNBA LiveAccess unless: (a) They were televised on ABC or ESPN2 – in which case they streamed live on ESPN3.com and were later archived to WNBA.com, or (b) Their game window fell within a national broadcast window on ABC or ESPN2.

In July 2007, the WNBA signed a new, eight-year TV deal with ESPN that tipped off in 2009 and runs through 2016, the WNBA's 20th season. The agreement, which calls for ABC, ESPN, and ESPN2 to telecast WNBA games, includes rights fees, a first for any women's professional team sports league in the U.S.

DIGITAL/SOCIAL MEDIA

WNBA Digital assets continued to increase in popularity as WNBA.com saw continued growth during the 2011 season, with daily unique visits up 13 percent and overall visits up 11 percent. WNBA games streamed online at WNBA.com via LiveAccess saw a 55 percent increase in unique users. In terms of social media, the WNBA YouTube channel experienced a 35 percent increase in video views this season. The WNBA Facebook page (www.Facebook.com/wnba) saw an 11 percent increase in fans.

GLOBAL REACH

The WNBA has a wide impact on overseas markets. In 2011, WNBA games and programming reached a record 203 countries in 25 languages. In addition, for the sixth consecutive year, fans around the globe are able to view WNBA action via live Webcasts on WNBA.com.

End-of-season 2011 WNBA rosters featured 15 international players from seven countries and territories. Among the league's international contingent are the three-time MVP, Seattle Storm forward/center Lauren Jackson (Australia), the Indiana Fever's Tammy Sutton-Brown (Canada), the San Antonio Silver Stars' Sophia Young (St. Vincent), the Los Angeles Sparks' Ticha Penicheiro (Portugal), and Tulsa's Liz Cambage (Australia), whom the Shock selected with the No. 2 overall pick in the 2011 Draft.

WNBA DRAFT

The 2012 WNBA Draft presented by Boost Mobile took place on April 16 at ESPN headquarters in Bristol, Conn. It was the second straight year in which the league's draft was held on the ESPN campus. The Los Angeles Sparks selected Stanford University forward Nnemkadi Ogwumike as the No. 1 overall pick. The Seattle Storm selected Shekinna Stricklen second, the Minnesota Lynx tabbed Devereaux Peters third, the Tulsa Shock chose Glory Johnson fourth, and the San Antonio Silver Stars took Jantel Lavender fifth to round out the first five selections. In 2011, Maya Moore, selected No. 1 overall by the Lynx, went on to become the fifth top pick in the past six seasons to win Rookie of the Year honors.

OWNERSHIP

Six WNBA teams now fall under the independent ownership model: the Atlanta Dream, Chicago Sky, Connecticut Sun, Los Angeles Sparks, Seattle Storm, and Tulsa Shock.

The Tulsa Shock (formerly Detroit), which began play in Tulsa in 2010, is owned by Tulsa Pro Hoops L.L.C. The Connecticut Sun, which began operation in 2003 after relocating from Orlando, is owned by the Mohegan Tribe. The Chicago Sky is owned by Michael Alter.

Entering the 2012 season, 10 women also serve as majority or minority owners of WNBA teams: Dr. Sheila Johnson (Washington Mystics); Paula Madison, Kathy Goodman and Carla Christofferson (Los Angeles Sparks); Mary Brock and Kelly Loeffler (Atlanta); and Dawn Trudeau, Ginny Gilder, and Lisa Brummel of Force 10 Hoops L.L.C. (Seattle Storm). A 10th, musical artist Michelle Williams, formerly of "Destiny's Child," is a minority owner of the Chicago Sky.

WNBA I FACT SHEET

KEY HIGHLIGHTS

On, Aug. 26, 2011, retired three-time league MVP Lisa Leslie became the first former WNBA player to become part owner of a team when she joined the existing ownership group of the Los Angeles Sparks led by Paula Madison and investors Kathy Goodman and Carla Christofferson.

In 2010, Tina Thompson of the Los Angeles Sparks became the all-time scoring leader with 6,413 points, surpassing her former teammate, Lisa Leslie (6,263) who retired following the 2009 season.

Tina Charles won the 2010 WNBA Rookie of the Year award after averaging 15.5 ppg, 11.7 rpg, and 1.7 bpg, while also setting league records for most rebounds (398) and doubles-doubles (22) in a season.

Lauren Jackson won the 2010 WNBA MVP presented by Kia Motors award and also took home 2010 WNBA Finals MVP honors.

Jackson also became the third player to earn WNBA MVP honors three times (2003, 2007, 2010), joining the Sparks' Lisa Leslie (2001, 2004, 2006) and the Houston Comets' Sheryl Swoopes (2000, 2002, 2005). Houston's Cynthia Cooper earned the award twice (1997, 1998). The others to capture MVP honors are the Sacramento Monarchs' Yolanda Griffith (1999), the Sparks' Candace Parker (2008, when she became the first rookie in league history to earn the award), and the Phoenix Mercury's Diana Taurasi (2009).

Lisa Leslie of the Los Angeles Sparks became the first – and only – WNBA player to capture the regularseason, All-Star, and Finals MVP awards in the same season (2001).

Candace Parker became the first WNBA player to win Rookie of the Year and Most Valuable Player in the same season (2008). The first selection in the 2008 WNBA Draft, she earned both honors after leading the league in double-doubles and rebounds per game, while also ranking second in blocks per game and fourth in points per game.

Lauren Jackson became the WNBA's youngest (26 years, 77 days) and fastest (209 games) to score her 4,000th career point on July 27, 2007. Diana Taurasi subsequently surpassed Jackson as the fastest to 4,000 points in terms of fewest games played when she reached the milestone on July 27, 2009 in just 197 games.

Taurasi rewrote the WNBA scoring records in 2006 when she led the league with 25.3 points per contest, became the first WNBA player to top 800 points in a single season (860), and the single-season mark for three-point field-goals (121), and the single-game mark for points (47, a number later equaled by the Storm's Lauren Jackson in 2007).

Sheryl Swoopes, who earned MVP and Defensive Player of the Year honors in 2000 and 2002, recorded the league's first triple-double (14 points, 15 rebounds, 10 assists) vs. the Detroit Shock on July 27, 1999.

Lisa Leslie became the first player to dunk in a WNBA game when she did so on July 30, 2002 versus the Miami Sol. Candace Parker, also of the Sparks, was the second, dunking versus the Indiana Fever on June 22, 2008.

WNBA CARES

Through the WNBA Cares initiative, the league is deeply committed to creating programs that improve the quality of life for all people, with a special emphasis on promoting health and wellness, youth and family development, and education. WNBA teams and players donate countless dollars and hours each year through league programs including WNBA FIT, Breast Health Awareness, and WNBA Green.

WNBA I WNBA CARES



Through WNBA Cares, the WNBA is deeply committed to creating programs that improve the quality of life for all people with a special emphasis on programs that promote a healthy lifestyle and positive body image, increase breast and women's health awareness, support youth and family development, and focus on education.

- PHILANTHROPHY: Donated more than \$11.5 million to charity, with more than \$3.5 million raised in the fight against breast cancer
- SERVICE: More than 565,000 hours of hands-on service
- LEGACY: More than 45 places where kids and families can live, learn or play
- INSPIRATION: 27 current and former WNBA coaches and players have traveled to 27 countries across five continents as sport ambassadors inspiring youth and promoting health and wellness through basketball.

WNBA FIT

The WNBA FIT platform is the league's comprehensive health and wellness program that encourages physical activity and healthy living for children and families through grassroots programs and events, and products related to health, fitness, nutrition and self-esteem. In cooperation with well-established health and wellness organizations, WNBA FIT informs, educates and engages children and families in healthy living practices.

WNBA GREEN

The WNBA is committed to a long-term environmental plan through the implementation of sustainable business practices and procedures that decrease the league's carbon footprint and contribute to a clean, healthy environment. The WNBA Greening Initiative is an innovative program designed to reduce the environmental impact of the league's operations and events.

BREAST HEALTH AWARENESS

The WNBA Breast Health Awareness program focuses on generating awareness and educating women about breast cancer in addition to raising funds for the initiative. This season WNBA Breast Health Awareness Week will take place from July 28 – August 3.

WNBA INSPIRING WOMEN

The Inspiring Woman platform celebrates women who demonstrate their ability to inspire others through their commitment, passion and dedication to work, family and community.

WNBA CARES COMMUNITY ASSIST AWARD

The WNBA Cares Community Assist Award presented by State Farm recognizes a WNBA player for their outstanding efforts in the community and for ongoing philanthropic work during each month of the 2014 WNBA season.

WNBA I TIMELINE

WNBA TIMELINE

April 24, 1996 - Women's basketball announces —We Got Next as the NBA Board of Governors approves the concept of a WNBA.

August 7, 1996 - Val Ackerman is named first president of the WNBA.

October 23, 1996 - Houston Comets forward Sheryl Swoopes becomes the first player signed by the WNBA.

October 30, 1996 - WNBA announces eight teams to compete in the inaugural season – Charlotte, Cleveland, Houston, Los Angeles, New York, Phoenix, Sacramento and Utah.

January 22, 1997 - The league's first 16 players are allocated to teams, an elite group comprised of Olympians and collegiate stars.

April 19, 1997 - WNBA and Spalding introduce the league's official orange-and-oatmeal game ball during WNBA Pre-Draft Camp at Disney's Wide World of Sports complex in Orlando.

April 28, 1997 - Tina Thompson is the first No. 1 draft pick, selected by the Houston Comets in the inaugural WNBA Draft.

June 21, 1997 - The New York Liberty and the Los Angeles Sparks tip-off the first WNBA game at the Great Western Forum in Los Angeles. Sparks guard Penny Toler scores the league's first basket at 19:01. New York wins 67-57.

June 23, 1997 - Utah Starzz becomes first team to pass the 100-point mark in a 102-89 victory over the Los Angeles Sparks.

July 2, 1997 - New York Liberty center Rebecca Lobo wins her 100th consecutive personal victory when the Liberty defeat the Houston Comets 70-67. Winning streak comprises Lobo's 35-0 senior season at the University of Connecticut, 60-0 as member of U.S. Olympic Team and 5-0 as a member of the Liberty. The streak ends at 102.

August 30, 1997 - The Houston Comets become the first WNBA Champions, employing the unstoppable Cynthia Cooper and a suffocating defense for a 65-51 victory over the New York Liberty at The Summit.

October 1, 1997 - The WNBA announces that franchises in Detroit and Washington will join the fold as expansion teams for the 1998 season.

April 22, 1998 - The league announces the addition of expansion teams in Orlando and Minnesota for the 1999 season, bringing the total number of teams to 12.

June 19, 1998 - Los Angeles Sparks center Lisa Leslie sets a WNBA record by pulling down 21 rebounds in the Sparks' victory over the New York Liberty.

June 21, 1998 - Lisa Leslie notches her seventh-straight double-double, setting a WNBA record.

July 18, 1998 - Houston's Cynthia Cooper becomes the first player to reach 1,000 points during Comets' 75-44 rout of the Sacramento Monarchs.

July 29, 1998 - Sacramento Monarchs guard Ticha Penicheiro dishes out 16 assists in a 75-67 loss vs. the Cleveland Rockers to set a WNBA record.

August 29, 1998 - In Game 2 of the WNBA Finals, the Houston Comets, trailing the Phoenix Mercury 1-0 in the best-of-three series, erases a 12-point deficit in the final 7:24 to force overtime. Houston wins the series and claims its second of four titles.

WNBA I TIMELINE

April 29, 1999 - The WNBA and WNBPA reaches final accord as the league's first Collective Bargaining Agreement is signed.

June 7, 1999 - WNBA announces the addition of four expansion teams for the 2000 season – Indiana, Miami, Portland and Seattle. The WNBA family now includes 16 teams.

June 29, 1999 - The Sacramento Monarchs and the Minnesota Lynx combine for a WNBA-record 21 threepointers (10 by Sacramento, 11 by Minnesota) in the Monarchs' 86-72 victory over the Lynx.

July 14, 1999 - Whitney Houston sings the National Anthem in front of an electrified crowd on hand at Madison Square Garden to witness the Inaugural WNBA All-Star Game. The West defeats the East 79-61 and Lisa Leslie is named MVP.

July 27, 1999 - Sheryl Swoopes records the WNBA's first triple-double with 15 points, 14 rebounds and 10 assists in an 85-46 win over Detroit at the Compaq Center.

September 4, 1999 - New York Liberty guard Teresa Weatherspoon nails a shot from beyond the midcourt line with 2.4 seconds remaining to give the Liberty a 68-67 victory over the Houston Comets in Game 2 of the WNBA Finals. The shot sends the series to a decisive Game 3, which the Comets win to claim their third straight WNBA title.

June 7, 2000 - Cleveland Rockers forward Eva Nemcova ends her record-streak of 66 consecutive free throws with a miss against Orlando. Nemcova did not miss from the foul line from June 14, 1999 to June 5, 2000.

July 17, 2000 - The West defeats the East 73-61 at the 2000 WNBA All-Star Game, hosted by the Phoenix Mercury at America West Arena. Houston's Tina Thompson captures MVP honors.

August 25, 2000 - Cleveland Rockers guard Suzie McConnell Serio is named the recipient of the first Kim Perrot Sportsmanship Award presented by American General, named in honor of Houston's Kim Perrot, who died of cancer in 1999.

August 26, 2000 - Cynthia Cooper turns in a clutch performance to earn her fourth WNBA Finals MVP as the Houston Comets claim fourth straight title by defeating the New York Liberty. In Game 1 at Madison Square Garden, Cooper converts a crucial three-point play with 25.4 seconds remaining to push the Comets' lead to five. In Game 2, she scores six of her 25 points in overtime and nine of Houston's final 18 points. It marks Cooper's last appearance in the WNBA Finals. She retires as the WNBA's all-time scoring leader.

June 2, 2001 - Houston's Van Chancellor becomes first WNBA coach to record 100 victories as the Comets defeat the Detroit Shock 74-73.

June 7, 2001 - Utah Starzz center Margo Dydek records the WNBA's second triple-double, setting a league record for blocked shots in the process as her 12 points, 11 rebounds and 10 blocks leads Utah to an 82-79 win over Orlando.

July 3, 2001 - Washington and Seattle battle through quadruple overtime – the longest game in WNBA history – before the Mystics edge the Storm 72-69.

July 7, 2001 - Minnesota Lynx guard Katie Smith sets the WNBA single-game scoring record with a 46-point performance, including six three-pointers, in a 100-95 overtime loss to Los Angeles.

July 14, 2001 - The West wins the 2001 WNBA All-Star Game in Orlando, defeating the East 80-72. Lisa Leslie earns her second All-Star MVP award.

July 30, 2001 - Lisa Leslie scores her 2,538th point to become the WNBA's career scoring leader, surpassing Cynthia Cooper.

WNBA I TIMELINE

August 10, 2001 - Katie Smith scores 22 points in Minnesota's 65-51 win over Seattle to break the WNBA single-season scoring record of 686 points set by Cynthia Cooper in 1999.

August 11, 2001 - Los Angeles becomes the first team to go undefeated at home for an entire season, finishing 16-0 at the STAPLES Center.

August 27, 2001 - The Charlotte Sting, after dropping the opener of the Eastern Conference Finals at home, go into Madison Square Garden and take both games against the Liberty to derail New York's hopes of making a third consecutive trip to the WNBA Finals. Charlotte advances to the Finals after a 1-10 season start.

September 1, 2001 - The Los Angeles Sparks claim their first WNBA Championship to give the city of Los Angeles a sweep of professional basketball titles in 2001. Lisa Leslie becomes the first WNBA player to capture all three MVP awards in the same season, joining NBA greats Shaquille O'Neal, Michael Jordan and Willis Reed as the only pro hoopsters to accomplish this feat.

Sparks coach Michael Cooper becomes the first person to claim NBA and WNBA titles, having won five championships as a player with the Lakers.

September 1, 2001 - The WNBA welcomes its 10 millionth fan prior to Game 2 of the WNBA Finals at the STAPLES Center.

November 13, 2001 - The Seattle Storm win the first pick in the 2002 WNBA Draft in the inaugural WNBA Draft Lottery.

June 4, 2002 - Katie Smith becomes the WNBA's all-time career leader for three-pointers (233), surpassing Cynthia Cooper (232).

June 5, 2002 - Teresa Weatherspoon becomes the first WNBA player to record 1,000 assists during the Liberty's 60-59 victory over the Detroit Shock at Madison Square Garden.

June 8, 2002 - The Orlando Miracle and the Cleveland Rockers square off for the longest game in WNBA history. The Miracle claims a 103-99 victory in the 2:57 contest that spans three overtime periods.

June 22, 2002 - Utah Starzz forward Natalie Williams records the first 20/20 performance in WNBA history when she scores 22 points and grabs 20 rebounds in Utah's 77-61 win over the Sacramento Monarchs at ARCO Arena.

July 15, 2002 - The West earns its fourth straight victory in the 2002 WNBA All-Star Game in Washington, D.C., edging the East 81-76. Lisa Leslie takes All-Star MVP honors for the second straight year and third time in her career.

July 22, 2002 - Lisa Leslie becomes the first WNBA player to record 3,000 points during the Sparks' 92-84 victory over Orlando at the STAPLES Center. Leslie records 24 points and 21 rebounds (tying the league record she set on 6/19/98) in the victory.

July 30, 2002 - Lisa Leslie becomes the first WNBA player to dunk in a game when she throws down a onehanded breakaway layup with 4:44 remaining in the first half in Los Angeles' 82-73 loss to Miami at the STAPLES Center.

August 9, 2002 - Margo Dydek becomes the first WNBA player to record 500 career blocks.

August 15, 2002 - Washington Mystics forward Chamique Holdsclaw becomes the first player to lead the league in both scoring (19.9 ppg) and rebounding (11.6 rpg) in a single season.

August 29, 2002 - Los Angeles Sparks rookie guard Nikki Teasley nails the game-winning shot in the waning seconds of Game 2 of the WNBA Finals to give the Sparks their second consecutive WNBA Championship, defeating the New York Liberty.

WNBA I TIMELINE

Lisa Leslie earns WNBA Finals MVP honors for the second straight year.

October 8, 2002 - The NBA Board of Governors votes to restructure the WNBA to allow individual team ownership, to allow teams to be owned by non-NBA owners and to be located in non-NBA markets.

October 21, 2002 - The WNBA announces that the Miracle will be relocated from Orlando to a city to be designated by the WNBA.

November 27, 2002 - The Miami Heat organization elects not to assume ownership of the Sol.

December 5, 2002 - The WNBA announces that the Utah Starzz will relocate to San Antonio for the 2003 season.

December 30, 2002 - The Portland Trailblazers organization elects not to assume ownership of the Fire.

January 10, 2003 - San Antonio announces "Silver Stars" as its official team name.

January 28, 2003 - The Connecticut Sun join the WNBA for 2003, as the Mohegan Tribe of Indians become the first non-NBA owner in league history. The Orlando Miracle become the Connecticut Sun.

April 24, 2003 - The WNBA holds the second annual Draft Lottery and a Dispersal Draft to disseminate players from the Miami Sol and Portland Fire. The Cleveland Rockers win the lottery, while the Detroit Shock make Ruth Riley, formerly of the Sol, the first selection in the Dispersal Draft.

April 25, 2003 - At 3 a.m., the WNBA and the WNBAPA sign the league's second Collective Bargaining Agreement. The agreement is for four years, with a league option for a fifth, and gives WNBA players the first free agency rights in the history of women's professional team sports.

April 25, 2003 - The league holds the 2003 WNBA Draft, and Cleveland takes Mississippi State's LaToya Thomas as the first overall pick.

May 23, 2003 - Chamique Holdsclaw breaks the WNBA record for rebounds in a game grabbing 24 in the Washington Mystics season-opening win over the Charlotte Sting. She also added 22 points and become the first WNBA player to record two 20-point, 20-rebound performances in a career.

June 7, 2003 - Seattle Storm center Lauren Jackson becomes the youngest player in WNBA history to reach the 1,000 point milestone at age 22.

June 10, 2003 - Minnesota's Katie Smith becomes the first WNBA player to record 300 three-point field goals in her career.

July 12, 2003 - The West captures its fifth straight WNBA All-Star victory at New York's Madison Square Garden by defeating the East All-Stars 84-75, while Los Angeles's Nikki Teasley earns MVP honors.

August 25, 2003 - Nikki Teasley finishes the year averaging 11.5 points, 6.3 assists, and 5.1 rebounds becoming the first player in WNBA history to average more than ten points, five assists, and five rebounds in a season.

September 14, 2003 - Seattle's Lauren Jackson becomes the first international player to win the WNBA's Most Valuable Player award.

September 16, 2003 - The Detroit Shock win their first WNBA title against the Los Angeles Sparks in front of a sell-out crowd and record attendance of 22,076.

Detroit's Ruth Riley records a career high 27 points in Game Three and earns the series MVP.

September 23, 2003 - Rebecca Lobo, one of three original WNBA players, (together with Sheryl Swoopes and Lisa Leslie) signed by the league, retires after a seven-year career.

WNBA I TIMELINE

December 3, 2003 - The Phoenix Mercury win the first pick in the WNBA Draft in the 2004 WNBA Draft Lottery.

December 17, 2003 - The Board of Governors announces three rules changes. The three-point line moves from 19' 9" to 20' 6¼", and the lane is widened from 12' to the NBA width of 16'. The 30-second shot clock resets to 20 seconds (as opposed to 30 seconds under the previous rule) when a defensive foul or other defensive violation occurs with less than 20 seconds remaining on the shot clock.

January 6, 2004 - The WNBA holds a Dispersal Draft to disseminate the players from the Cleveland Rockers. The Phoenix Mercury select forward Penny Taylor with the first overall selection.

April 17, 2004 - The league holds the 2004 WNBA Draft, and Phoenix takes the University of Connecticut's Diana Taurasi as the #1 overall pick.

June 17, 2004 - Ticha Penicheiro passes Teresa Weatherspoon to take over the number one spot in career assists.

July 29, 2004 - Lisa Leslie scores her 4,000th career point and becomes the first WNBA player to reach the milestone.

August 2-31, 2004 - The WNBA stops play to give players the opportunity to compete in the 2004 Olympic Games in Athens, Greece.

August 5, 2004 - USA Basketball defeats the WNBA All-Stars 74-58 as the two teams face-off in the historic game at Radio City Music Hall in New York City. The game was a send off for the US Women's National Team as they prepared to compete in the 2004 Olympic Games in Athens.

September 10, 2004 - Lisa Leslie records the WNBA's third triple-double, tying Margo Dydek's record for blocked shots in the process as her 29 points, 15 rebounds and 10 blocked shots leads Los Angeles to an 81-63 victory over the Detroit Shock.

October 12, 2004 - The Seattle Storm win their first WNBA title against the Connecticut Sun before a sell-out crowd of 17,072. For the first time in WNBA history, all three games of the WNBA Finals were sell-outs. Seattle guard Betty Lennox averaged 22.3 points for the three games on her way to earning the series MVP.

December 1, 2004 - The Charlotte Sting beat the odds to win the first pick in the 2005 WNBA Draft in the fourth annual WNBA Draft Lottery. Charlotte had only a 9.7 percent chance of capturing the first pick.

February 8, 2005 - NBA Commissioner David Stern announces that the WNBA will be expanding to Chicago for the 2006 season. The Chicago Sky becomes the second WNBA team to be owned and run by an entity outside of the NBA. In 2003, the Connecticut Sun became the first independently owned and operated WNBA team.

February 15, 2005 - Donna Orender is appointed by David Stern as the second president of the WNBA.

April 16, 2005 - The league holds the 2005 WNBA Draft, and Charlotte takes the University of Minnesota center Janel McCarville as the #1 overall pick.

May 24, 2005 - Sheila Johnson, co-founder of Black Entertainment Television, becomes the WNBA's first African-American female owner when she joined Ted Leonsis' Lincoln Holdings LLC, which in turn purchased the Washington Mystics from Washington Wizards' owner Abe Pollin.

July 13, 2005 - Katie Smith becomes the first woman in U.S. basketball history to score 5,000 points in her professional career (WNBA and ABL).

August 18, 2005 - Anne Donovan becomes the first female WNBA coach – and fourth overall in the league – to win 100 games.

WNBA I TIMELINE

September 18, 2005 - Sheryl Swoopes becomes the first three-time WNBA Most Valuable Player in league history.

September 20, 2005 - The Sacramento Monarchs clinch the 2005 WNBA Championship, bringing the city of Sacramento their first basketball title.

October 24, 2005 - The Minnesota Lynx beat the odds to win the first pick in the 2006 WNBA Draft in the fifth annual WNBA Draft Lottery. Minnesota had only a 16.7 percent chance of capturing the first pick.

February 1, 2006 - The WNBA announces the 2006 WNBA Draft and Pre-Draft Camp will be held in Boston, site of the NCAA Women's Final Four. The WNBA events will conclude a week-long celebration of women's basketball emanating from Boston.

April 5, 2006 - The league holds the 2006 WNBA Draft, and Minnesota takes the Louisiana State University's Seimone Augustus as the #1 overall pick.

June 13, 2006 - The WNBA All-Decade Team is selected by fans, a panel of national and WNBA-market media and the league's current players and coaches. The team is comprised of the 10 best and most influential players from its first 10 years of play. Players named are: Sue Bird, Tamika Catchings, Cynthia Cooper, Yolanda Griffith, Lauren Jackson, Lisa Leslie, Katie Smith, Dawn Staley, Sheryl Swoopes and Tina Thompson. Van Chancellor, who led the Houston Comets to consecutive WNBA championships in the league's first four seasons, was named the WNBA's Coach of Decade.

July 12, 2006 - The 2006 WNBA All-Star Game takes place at New York City's Madison Square Garden. Four rookies – Seimone Augustus, Cappie Pondexter, Sophia Young and Candice Dupree – are named All-Stars. The East squad, led by All-Star MVP Katie Douglas of the Connecticut Sun, earns its first–ever victory with a 98-82 decision. Off the court, the inaugural All-Star Salute: Celebrating Inspiration Luncheon is a key highlight of the festivities as former Secretary of State Madeleine Albright is the keynote speaker.

June 23, 2006 - In a game against the San Antonio, Los Angeles Sparks center Lisa Leslie scores the 5,000th point in her WNBA career and becomes the first player in WNBA history to reach that milestone.

August 10, 2006 - Diana Taurasi scores a WNBA single-game record 47 points in a triple-overtime game against Houston. Taurasi would also finish the 2006 season with new WNBA records for most points in a single-season (860) and highest scoring average in a single season (25.3).

August 30, 2006 - As part of the League's 10th Anniversary season, the WNBA Greatest Moment presented by AOL.com is unveiled during Game 1 of the 2006 WNBA Finals. Fans, who were able to log on to www.aol.com/ wnba, voted Teresa Weatherspoon's half-court, buzzer-beater – a shot that propelled the New York Liberty to victory in Game 2 of the 1999 WNBA Finals and on to a deciding Game 3 against the Houston Comets – as their favorite moment in the WNBA's 10-year history.

September 3, 2006 - Lisa Leslie of the Los Angeles Sparks is named MVP for the third time in her career after having also earned the honor in 2001 and 2004. Leslie joined the Houston Comets' Sheryl Swoopes as the only players in WNBA history to capture MVP honors three times.

September 9, 2006 - The 2006 WNBA Finals see the Detroit Shock earn their second league championship when they topped the Sacramento Monarchs in the first WNBA Finals match up ever to reach a fifth and deciding game. The historic game featured a sellout crowd of 19,671 at Joe Louis Arena in Detroit, the second highest Finals crowd in WNBA history. Detroit's Deanna Nolan is named Finals MVP.

October 26, 2006 - The Phoenix Mercury wins the sixth annual Draft Lottery and earns the top pick in the 2007 WNBA Draft. It marks the first time that the team whose odds of winning the top pick were mathematically the smallest actually came away with the #1 pick.

WNBA I TIMELINE

November 7, 2006 - The WNBA announces the creation of the Dawn Staley Community Leadership Award. The award will be presented to the player who best exemplifies the characteristics of a leader in the community and will reflect Staley's contagious leadership, spirit, charitable efforts and love for the game.

December 7, 2006 - The WNBA Board of Governors approves the sale of the Los Angeles Sparks to an investment group led by Katherine E. Goodman and Carla J. Christofferson.

December 13, 2006 - The Charlotte Bobcats Organization announces that it will no longer operate the Charlotte Sting.

January 8, 2007 - The WNBA holds a Dispersal Draft to disseminate the players from the Charlotte Sting. The Chicago Sky select guard Monique Currie with the first overall selection.

January 30, 2007 - Rule changes are announced for the 2007 season and include the following: the backcourt rule requires offensive teams to bring the ball across the mid-court line within eight seconds rather than 10 seconds; the timeout rule requires that officials grant requests for a timeout (full or 20-second) by a player in the game or the head coach; and the teams will now be able to designate 11 active players and up to two inactive players on playoff rosters, with the ability to activate any inactive players on a game-by-game basis.

January 31, 2007 - The WNBA Board of Governors approves the sale of the Houston Comets to Hilton Koch/ Hilton Acquisitions, LLC.

February 16, 2007 - Electronic Arts announces that six WNBA players are featured in a new videogame NBA STREET Homecourt. Sue Bird, Tamika Catchings, Lauren Jackson, Lisa Leslie, Sheryl Swoopes and Diana Taurasi are the first female professional athletes to ever be featured and go head-to-head with their male counterparts in a videogame.

March 31, 2007 - Former University of Texas Head Coach Jody Conradt becomes the inaugural recipient of the WNBA Inspiring Coach Award.

April 4, 2007 - The 2007 WNBA Draft presented by adidas takes place in Cleveland, marking the second straight year that the draft was held immediately following the NCAA Women's Division I Championship Game and conducted in the same city as the Final Four. The Phoenix Mercury make Lindsey Harding the top overall pick before trading her to the Minnesota Lynx in exchange for Tangela Smith. The fast-paced draft earned a place in league history when Jessica Davenport, the second overall pick, was subsequently traded from San Antonio to New York in exchange for all-star guard Becky Hammon and a future selection. It marked the first time in WNBA history that the top two picks were traded on Draft Day.

July 15, 2007 - The 2007 WNBA All-Star Game, the league's eighth such contest, is played in front of a sellout audience on July 15 at the Verizon Center in Washington, D.C. A crowd of 19,487 fans witnessed the East defeat the West, 103-99, as Cheryl Ford of the Detroit Shock clinched the MVP honors. A key highlight of the All-Star festivities in 2007 was the second annual All-Star Salute: Inspiring Women Luncheon, featuring keynote speaker and Secretary of State Dr. Condoleezza Rice.

July 15, 2007 - Signaling a major milestone in its second decade, the WNBA reaches an eight-year agreement with ESPN to have ABC, ESPN and ESPN2 televise games through the 2016 season. The agreement was announced in conjunction with the 2007 WNBA All-Star Game by Donna Orender, WNBA President, and John Skipper, ESPN Executive Vice President, Content. The agreement extends the WNBA's relationship with ESPN, which began with the league's inaugural season in 1997, to 20 seasons.

July 24, 2007 - Seattle's Lauren Jackson scores 47 points in a 97-96 overtime loss to the Washington Mystics, tying Diana Taurasi for the WNBA record for most points in a single game.

July 27, 2007 - Lauren Jackson scores her 4,000th career point during a 89-75 win over the Indiana Fever, becoming the youngest and fastest player in league history to reach the milestone. Jackson reaches the milestone in 209 games.

WNBA I TIMELINE

September 5, 2007 - Lauren Jackson is named MVP of the league for the second time in her career after having also earned the honor in 2003. Jackson led the WNBA in scoring, rebounding and double-doubles and was also named the WNBA's Player of the Week on five occasions. Jackson joined Lisa Leslie, Sheryl Swoopes and Cynthia Cooper as the only players in WNBA history to capture multiple MVP honors.

September 16, 2007 - The 2007 WNBA Finals see the Phoenix Mercury win their first-ever championship behind the play of Diana Taurasi, Penny Taylor and Cappie Pondexter, who was named Finals MVP. The Mercury capped the most exciting WNBA season ever by defeating the defending champion Detroit Shock in five games. It marked the first time that a the WNBA Championship has been won on the road, and Mercury head coach Paul Westhead became the first head coach to win both a WNBA title and an NBA title (1980, Los Angeles Lakers). Total attendance for the 2007 WNBA Finals between the Phoenix Mercury and the Detroit Shock was 74,178, establishing a new all-time WNBA Finals record. In addition, Game 5's crowd of 22,076 at The Palace of Auburn Hills tied the all-time, single-game attendance record for the WNBA Finals (also set on Sept. 16 2003 of the 2003 WNBA Finals, Los Angeles at Detroit).

October 17, 2007 - WNBA President Donna Orender announces that the City of Atlanta was awarded a WNBA expansion team for the 2008 season. The new team will be owned and operated by Atlanta businessman J. Ronald Terwilliger.

October 23, 2007 - The Los Angeles Sparks win the seventh annual Draft Lottery and earned the top pick in the 2008 WNBA Draft. The Sparks won the lottery for the first time in franchise history, after tying the Minnesota Lynx for fewest wins in 2007.

January 23, 2008 - The Atlanta expansion franchise unveils their team name, logo and colors. The Atlanta Dream's color scheme will consist of sky blue and red.

January 28, 2008 - The WNBA and the WNBAPA sign the league's third collective bargaining agreement covering six seasons, commencing with the 2008 season and continuing through 2013.

January 29, 2008 - Rule changes are announced for the 2008 season and include the following: the inbounding rule will permit a player to pass the ball anywhere (frontcourt or backcourt) on the court during the final minute of the fourth period and the final minute of any overtime period; players not occupying lane spaces shall now remain behind the three-point line (above the free-throw line extended) during free-throws; and instant-replay rules will now require automatic video reviews by the officiating crew in the case of flagrant fouls that result in ejections and other player altercations.

February 6, 2008 - The WNBA holds an Expansion Draft to build the inaugural roster of the Atlanta Dream. The Dream selected one player from each team, including Betty Lennox, Katie Feenstra, Erika de Souza and Kristin Haynie. The Dream also orchestrated trades for Iziane Castro Marques and Ivory Latta.

February 28, 2008 - Force 10 Hoops, L.L.C., the entity owned by Seattle businesswomen and civic leaders Anne Levinson, Ginny Gilder, Lisa Brummel and Dawn Trudeau, purchases the Seattle Storm. Seven WNBA teams now fall under the independent ownership model: the Atlanta Dream, Chicago Sky, Connecticut Sun, Houston Comets, Los Angeles Sparks, Seattle Storm and Washington Mystics.

April 4, 2008 - North Carolina State Head Coach Kay Yow is honored with the WNBA's Inspiring Coach Award during the Women's Final Four activities in Tampa, Florida.

April 9, 2008 - The 2008 WNBA Draft presented by adidas takes place in Tampa, marking the third year that the draft was held immediately following the NCAA Women's Division I Championship Game and conducted in the same city as the Final Four. Candace Parker, Sylvia Fowles and Candice Wiggins were selected as the top three overall picks.

May 17, 2008 - Candace Parker of the Los Angeles Sparks nearly posts a triple-double in her pro debut on vs. Phoenix. She had 34 points, 12 rebounds and 8 assists. Her 34 points broke the record for a rookie in a debut game.

WNBA I TIMELINE

May 29, 2008 - On May 29 in a double-overtime loss at Indiana, Candace Parker becomes the first player in WNBA history to record a 5x5, which is total of five or more in five different categories. Parker had 16 points, 16 rebounds, six blocks, five assists and five steals.

June 6, 2008 - Tina Thompson of the Houston Comets becomes just the second player in WNBA history to reach the 5,000 point milestone, joining Lisa Leslie.

June 22 & 24, 2008 - Candace Parker dunks in back-to-back games, joining Lisa Leslie as the only players to have dunked in a WNBA game.

June 28, 2008 - Lisa Leslie of the Los Angeles Sparks becomes the first WNBA player to record 3,000 career rebounds.

July 30, 2008 - Robin Roberts, co-anchor of ABC News' Good Morning America, is honored as the recipient of the 2008 WNBA Inspiration Award. Roberts is the keynote speaker at the WNBA Inspiring Women Luncheon in San Francisco, an event that also honored the U.S. Olympic Women's Basketball Team and served as a final send-off to the Beijing for the Olympic Games.

July 28–Aug. 27, 2008 - The WNBA stops play to give players the opportunity to compete in the 2008 Olympic Games in Beijing, China. The U.S. Olympic Women's Basketball Team defeated Australia in the gold medal game, while Russia defeated China for the bronze. The United States has now won four consecutive Olympic gold medals.

August 31, 2008 - Katie Smith of the Detroit Shock reaches the 5,000 career point milestone, joining Lisa Leslie and Tina Thompson.

September 5, 2008 - Ticha Penicheiro of the Sacramento Monarchs becomes the first player in WNBA history to record 2,000 career assists.

October 3, 2008 - Los Angeles Sparks forward Candace Parker is named the Hanns-G 'Go Beyond' Rookie of the Year as well as the WNBA Most Valuable Player presented by T-Mobile. It marks the first time a rookie won both awards in the same year. The top overall pick in the 2008 WNBA Draft, Parker capped a season in which she also earned All-WNBA First Team honors, two Hanns-G 'Go Beyond' Rookie of the Month Awards (May and July), one Player of the Week Award (Aug. 31) and the Peak Performer Rebounding Award.

October 5, 2008 - The 2008 WNBA Finals see the Detroit Shock sweep the San Antonio Silver Stars in three games. The Shock earned their third championship in six years. Detroit's Katie Smith was named Finals MVP.

December 2, 2008 - The League announces that the Houston Comets, an original member of the WNBA, would suspend operations.

December 9, 2008 - The WNBA holds a Dispersal Draft of the Houston Comets players. Teams drafted in inverse order of their regular-season finish in 2008.

The Atlanta Dream selected Sancho Lyttle with the first pick, the Washington Mystics chose Matee Ajavon with the second selection and the Chicago Sky took Mistie Williams with the third pick.

December 9, 2008 - The Atlanta Dream win the eighth annual WNBA Draft Lottery and earned the top pick in the 2009 WNBA Draft. The winning team had 420 chances out of 1,000 to receive the first overall selection. The lottery went exactly according to odds for the first time in WNBA history.

February 5, 2009 - The WNBA Board of Governors votes to allow the expanded use of instant replay by game officials. The two modifications will allow referees to use instant replay 1.) to determine at any point during a game whether a field goal was correctly scored as a two- or three-point field goal, and, for the purposes of awarding the correct number of free throws, whether a shooter was fouled while taking a two- or three-point attempt and 2.) when the game clock malfunctions during a play concluding with no time remaining on the clock (0:00) at the end of any quarter or overtime period.

WNBA I TIMELINE

April 7, 2009 - University of Tennessee head coach Pat Summit is named the recipient of the WNBA's Inspiring Coach Award.

April 9, 2009 - The 2009 WNBA Draft presented by adidas takes place at the NBA Entertainment studios in Secaucus, NJ. Angel McCoughtry, Marissa Coleman and Kristi Toliver were selected as the top three overall picks.

May 13, 2009 - WNBA LiveAccess, a new feature on WNBA.com that provides fans with free access to more than 200 live game Webcasts, is launched and allows fans around the world to access live game Webcasts on individual team Web sites.

June 1, 2009 - The Phoenix Mercury announces a groundbreaking marquee partnership with LifeLock to launch the first-ever branded jersey in WNBA or NBA history. The LifeLock name will appear on the front of Phoenix Mercury player jerseys and on warm-up suits through the 2011 season.

June 5, 2009 - The Los Angeles Sparks reach an agreement with the Farmer's Insurance Group of Companies to become the second team to secure a marquee partnership and wear branded jerseys. The Farmer's Insurance Group of Companies name and logo will appear on player jerseys.

June 14, 2009 - Tamika Raymond is named the recipient of the 2009 Dawn Staley Community Leadership Award.

July 17, 2009 - Sue Bird of the Seattle Storm reaches the 3,000-point plateau, becoming just the third player in league history to score 3,000 points and hand out 1,000 career assists. (Shannon Johnson and Vickie Johnson)

July 29, 2009 - Cokie Roberts, political commentator for ABC News, senior news analyst for NPR News, and bestselling author, is honored as the recipient of the 2009 WNBA Inspiration Award. Roberts served as the keynote speaker at the WNBA Inspiring Women Luncheon in Chicago.

August 10, 2009 - Lisa Leslie of the Los Angeles Sparks becomes the first player in WNBA history to record 6,000 career points.

August 15, 2009 - Lauren Jackson of the Seattle Storm scores her 5,000th point against the Atlanta Dream, becoming the youngest and fastest player in league history to reach the milestone. Jackson joins Lisa Leslie, Tina Thompson and Katie Smith as the WNBA's 5,000 point scorers.

September 5, 2009 - Diana Taurasi of the Phoenix Mercury scores her 4,000th point, eclipsing Lauren Jackson as the youngest and fastest player in league history to reach the milestone. Taurasi accomplishes the feat in 197 games.

September 26, 2009 - Lisa Leslie tallies 22 points and 9 rebounds in the final game of her WNBA career as the Los Angeles Sparks are defeated by the Phoenix Mercury in the Western Conference Finals. Leslie had previously announced that 2009 would be her final season, and retires as the all-time WNBA leader in points (6,263) and rebounds (3,307).

September 29, 2009 - The Mercury's Diana Taurasi wins the WNBA Most Valuable Player Award presented by Kia Motors, marking the first MVP honor of her professional career. Taurasi tallied 20.4 points per game and recorded 20+ points in 20 games in 2009.

October 9, 2009 - The Phoenix Mercury defeats the Indiana Fever to clinch the WNBA Championship for the second time in three years. Finals MVP Diana Taurasi, Cappie Pondexter and Penny Taylor led the Mercury and held off a late rally by the tenacious Indiana Fever for a 94-86 victory in the deciding Game 5. The 2009 WNBA Finals also featured three sellouts plus the highest total attendance figure (82,018) in WNBA Finals history. Overall, average attendance for the 2009 WNBA Playoffs increased 18.5% over 2008 (9,979 vs. 8,420).

October 20, 2009 - The Detroit Shock relocates to Tulsa, Oklahoma under the ownership of Bill Cameron, David Box and Tulsa Pro Hoops, LLC. Nolan Richardson is named the team's general manager and head coach.

WNBA I TIMELINE

October 29, 2009 - Kathy Betty becomes managing partner of the Atlanta Dream after the investment group Dream Too, LLC purchases the team from Terwilliger.

November 5, 2009 - The Minnesota Lynx win the ninth annual WNBA Draft Lottery and earned the top pick in the 2010 WNBA Draft. Minnesota had 428 chances out of 1,000 to receive the first overall selection by virtue of owning New York's combinations (261) in addition to its own (167).

November 20, 2009 - The Maloof Family announces that they will no longer operate the Sacramento Monarchs.

December 4, 2009 - The WNBA Competition Committee and Board of Governors approves the expanded use of instant replay by game officials in the following situations: 1.) To determine at any point during the game whether a 24-second shot clock violation occurred prior to the release of a successful field goal attempt or prior to a foul being committed and 2.) To determine during the last minute of regulation play and the last minute of any overtime period which player last touched the ball prior to it going out-of-bounds or whether the ball was last touched simultaneously by two opponents.

December 14, 2009 - The WNBA holds a Dispersal Draft of the Sacramento Monarchs players. The New York Liberty selected Nicole Powell with the first pick while the Minnesota Lynx chose Rebekkah Brunson second and the Connecticut Sun took DeMya Walker with the third selection. The Chicago Sky selected Courtney Paris and the San Antonio Silver Stars took Laura Harper to round out the top five picks. Teams drafted in inverse order of their regular-season finish in 2009.

January 23, 2010 - The Tulsa franchise, with new ownership that brought the team from its former home in Detroit, announces it will keep the name "Shock" and unveils a new logo and color scheme featuring black, red and gold.

April 8, 2010 - The 2010 WNBA Draft presented by adidas takes place at the NBA Entertainment studios in Secaucus, NJ. Tina Charles, Monica Wright, Kelsey Griffin, Epiphanny Prince and Jayne Appel, respectively, were the top five selections.

May 15, 2010 - The newly relocated Shock – complete with new ownership, a new head coach in Nolan Richardson, new colors and a new logo – tip-off their first game in Tulsa, Oklahoma.

August 8, 2010 - Tina Thompson surpasses Lisa Leslie's WNBA career scoring mark of 6,263, making her the highest scoring player in league history.

August 13, 2010 - Phoenix's Tangela Smith plays in her 411th career game, breaking Vickie Johnson's previous record for most career games played.

August 15, 2010 - In a game against Indiana, rookie Tina Charles of the Connecticut Sun sets WNBA singleseason records for most double-doubles and total rebounds in a single season.

September 7, 2010 - Atlanta's Angel McCoughtry scores a WNBA Playoffs record 42 points in Game Two of the Eastern Conference Finals, a 105-93 victory over the New York Liberty. In that same game, New York's Cappie Pondexter tallies 36 points. Their combined total of 78 points set a WNBA record for most total points by two players in the same post-season game.

September 16, 2010 - The Seattle Storm won the 2010 WNBA championship by defeating the Atlanta Dream 87-84 in Game 3 of the WNBA Finals in Atlanta's Philips Arena. The Storm swept the Dream 3-0 in the best-of-five series and Seattle center Lauren Jackson, the league's regular season MVP, was named MVP of The Finals. It is the Storm's second championship and first since 2004.

December 3, 2010 - Donna Orender steps down as WNBA President to launch her own marketing, media and strategy company.

WNBA I TIMELINE

February 28, 2011 - As part of WNBA Live - Manchester 2011 – a new, multiyear partnership between the Manchester (Eng.) City Council and the NBA, WNBA and USA Basketball – it is announced that the Atlanta Dream will participate in the first WNBA game to be played in Europe. The game is set for May 29, 2011 vs. Standard Life Team GB (Great Britain's national team) at Manchester Evening News Arena. The partnership will promote women in sport and encourage participation in team sports.

March 3, 2011 - At a press conference at the AT&T Center in San Antonio, the WNBA announces that the Silver Stars will host the 2011 All-Star Game for the first time in franchise history. The contest, set for Saturday, July 23, is to be the second WNBA All-Star Game played in a Western Conference venue and the first since the 2000 game was held in Phoenix.

March 8, 2011 - In honor of Women's History Month and International Women's Day, the WNBA officially announced plans to celebrate its 15th season. Among those would be the selection of the Top 15 Players and the Top 15 Moments in league history. Key among other planned celebrations would be a nationally televised game (ESPN2) in which the New York Liberty would visit the Los Angeles Sparks on June 21, fifteen years to the date of the league's inaugural game in 1997 featuring those same two teams.

March 28, 2011 - Sheryl Swoopes, 40, returns to the WNBA, signing to play with the Tulsa Shock after a two-year hiatus. An inaugural member of the WNBA and a member of the league's All-Decade Team selected in 2006, Swoopes resume includes four WNBA championships as a member of the Houston Comets (1997-2000), three league MVP awards (2000, 2002, 2005) and three Defensive Player of the Year honors (2000, 2002, 2003).

April 7, 2011 - The Washington Mystics sign a marquee partnership with Inova Health System, becoming the fifth WNBA team to have such a partnership. Players will wear Inova Hospital System's name and logo on the front of their home and away jerseys during the 2011 WNBA season.

April 7, 2011 - The WNBA and partner adidas unveiled new uniforms for all 12 teams featuring Revolution 30 technology and women's basketball specific TECHFIT base layers.

April 11, 2011 - The WNBA becomes the first professional sports league to conduct its annual Draft at ESPN headquarters in Bristol, Conn. The Minnesota Lynx made Maya Moore the top overall selection of the 2011 WNBA Draft presented by adidas. Australian native Elizabeth Cambage, selected second by the Tulsa Shock, and Courtney Vandersloot, tapped third by the Chicago Sky, rounded out the top three picks.

April 21, 2011 - Laurel J. Richie, a veteran of more than three decades in consumer marketing, corporate branding, public relations and corporate management, is appointed President of the WNBA, NBA Commissioner David Stern announced. Laurel leaves her post as Senior Vice President and Chief Marketing Officer for Girl Scouts of the USA to join the WNBA.

June 21, 2011 - The Los Angeles Sparks host the New York Liberty at STAPLES Center in the WNBA's 15th Anniversary Game, played 15 years to the day of the league's inaugural matchup between the same two teams in LA. The Sparks win, 96-91.

July 23, 2011 - In honor of the WNBA's 15th season, the league unveiled its "Top 15 Players of All Time" during a halftime ceremony live on ABC at the 2011 WNBA All-Star Game presented by adidas. With consideration given to on-court performance and ability, leadership, sportsmanship, and community service, as well as to contributions to team success and women's basketball, voting was conducted by fans, select national and WNBA-market media, and by current players and coaches. The players named were: Sue Bird, Tamika Catchings, Cynthia Cooper, Yolanda Griffith, Becky Hammon, Lauren Jackson, Lisa Leslie, Ticha Penicheiro, Cappie Pondexter, Katie Smith, Dawn Staley, Sheryl Swoopes, Diana Taurasi, Tina Thompson, and Teresa Weatherspoon.

August 9, 2011 - In a road game at the Phoenix Mercury, Minnesota Lynx all-stars Lindsay Whalen and Seimone Augustus become the 35th and 36th players to surpass the 3,000-point mark for their respective careers, but the first pair of teammates to eclipse the mark in the same game. In the process, Augustus also tied the Mercury's Diana Taurasi as the fastest player in WNBA history to reach 3,000 (151 games).

WNBA I TIMELINE

August 22, 2011 - The WNBA and Boost Mobile, an industry leader in no-contract wireless service, announced a landmark multiyear marketing partnership that made Boost Mobile the first league-wide marquee partner of the WNBA. As part of the deal, the Boost Mobile brand logo was subsequently featured on the front of the game jerseys of 10 of the WNBA's 12 teams. It marked the first time the WNBA had a league partner with jersey branding for multiple teams throughout the season other than adidas, the league's official outfitter.

October 2, 2011 - Despite falling to the host Minnesota Lynx in Game 1 of the WNBA Finals, Atlanta Dream forward Angel McCoughtry set Finals records for points in a quarter (19 in the third), points in a half (27 in the second), and consecutive points (14 from late in the first half into the third quarter).

October 5, 2011 - The Atlanta Dream's Angel McCoughtry surpasses the WNBA Finals record (set by her in 2010) for most points in a single game with 38 in a loss to the host Minnesota Lynx.

October 7, 2011 - In a celebration of its 15th season, the WNBA and partner Boost Mobile unveiled the Top 15 Moments in league history as voted by fans. The top moment was Teresa Weatherspoon's half-court shot at the buzzer to win Game 2 of the 1999 WNBA Finals for the New York Liberty and send that series to a decisive third game. Ranking second was the WNBA's first ever game (NY Liberty at LA Sparks, June 21, 1997); third was Sparks' center Lisa Leslie throwing down the first dunk in WNBA history in the first half of a game vs. the Miami Sol.

October 7, 2011 - The Minnesota Lynx captured their first WNBA title with a 73-67 win over the Atlanta Dream. Lynx guard/forward Seimone Augustus was named Finals MVP after leading the Lynx to a sweep in the best-offive series. Augustus posted 22 points and seven assists in Game 1 and had a franchise-playoff record 36 points in Game 2, including 15 in the fourth quarter.

April 16, 2012 - The 2008 WNBA Draft presented by Boost Mobile takes place at ESPN headquarters in Bristol, CT, marking the second straight year that the draft was held on the campus of the league's broadcast partner. Stanford's Nnemkadi Ogwumike (Sparks), Tennessee's Shekinna Stricklen (Storm), Notre Dame's Devereaux Peters (Lynx), Tennessee's Glory Johnson (Shock), and Miami's Shenise Johnson (Silver Stars) are the top five picks.

June 3, 2012 - Angel McCoughtry of the Atlanta Dream sets the WNBA's single-game mark for most successful free throws without a miss, going 17-for-17 vs. Chicago.

June 15, 2012 - With a win over Phoenix on June 15, the defending champion Minnesota Lynx set a WNBA record for the best start to a season, going 10-0 out of the gate before being upended by Seattle.

June 16, 2012 - Already the WNBA's career steals leader, Tamika Catchings also took over the top spot in league history for career free throws made when she hit six of eight from the charity stripe against Chicago.

June 17, 2012 - Connecticut's Tina Charles, with 23 points and 22 rebounds at Atlanta, became the first player in WNBA history to log three 20-20 games in a career.

July 14-Aug. 15, 2012 - The WNBA temporarily stops play to give players the opportunity to compete in the 2012 Olympic Games in London. The U.S. Olympic Women's Basketball Team – comprised of 12 WNBA players – defeated France in the gold medal game. The win gave the United States women their fifth consecutive Olympic gold medal and, dating back to the bronze medal game in 1992, stretched the team's winning streak to 41 games.

Sept. 18, 2012 - Already the WNBA's all-time leading scorer, Tina Thompson (Seattle) became the first player in the history of the league to surpass 7,000 career points with her jump shot at the 9:03 mark of the second quarter of the Storm's victory over visiting Chicago at KeyArena. The milestone capped a season in which Thompson also became the first WNBA player to top 15,000 minutes played and 2,450 field goals made.

Aug. 28, 2012 - A put-back basket against San Antonio by Minnesota Lynx center McWilliams-Franklin, moved the 14-year veteran and six-time All-Star into first place on the WNBA's career list for offensive rebounds, surpassing the 1,049 of Yolanda Griffith.

WNBA I TIMELINE

Sept. 22, 2012 - Temeka Johnson of the Tulsa Shock finished the regular season with the league's best singleseason mark in history for three-point FG percentage (.531, 34 of 64). On the same day, Ticha Penicheiro of the Chicago Sky plays the final game of her career and, with two assists, increases her WNBA career record to 2,599.

Sept. 26, 2012 - The WNBA Draft Lottery (to determine the order of selection of the 2013 WNBA Draft) was held for the first time at ESPN's studios in Bristol, Conn., live during the 6 p.m. ET edition of SportsCenter. The Phoenix Mercury ultimately won the top pick, followed in succession by the Chicago Sky, Tulsa Shock, and Washington Mystics.

Oct. 21, 2012 - Indiana defeated the defending champion Minnesota Lynx 3-games-to-1, giving the Fever its first WNBA championship in franchise history. Following Game 4, an 87-78 home win at Indianapolis' Bankers Life Fieldhouse, Indiana forward Tamika Catchings was named MVP of the WNBA Finals presented by Boost Mobile. Catchings, a three-time Olympic gold medalist and the league's 2011 MVP, averaged 22.3 points, 6 rebounds, and 2 steals during the Finals.

Dec. 13, 2012 - Following the league's Board of Governor's Meeting, the WNBA announces it will implement new rules regarding flopping and defensive three-seconds, while also extending the three-point line from 20 feet, 6 1/4 inches to 22 feet, 1 3/4 inches, consistent with the distance inherent in all FIBA competitions. The rules will go into effect beginning with the 2013 season.

March 28, 2013 - The WNBA and ESPN announce an extension of their partnership for another six years, paving the way for WNBA games to be televised on ABC, ESPN, and ESPN2 through 2022. The announcement, made by John Skipper, President of ESPN, Inc. and Co-Chairman of the Disney Media Networks, and Laurel J. Richie, WNBA President, extends the WNBA's television relationship with ESPN to 26 years. With the deal, up to 30 live games will be televised on ABC, ESPN2 each season, including exclusive telecasts of the WNBA Finals presented by Boost Mobile.

March 28, 2013 - On the same day as the WNBA and ESPN announce an extension of their partnership, the league also introduced a new brand identity. The refreshed identity reflects how far the level of play has come in 16 years as stronger, more agile players have made the game more competitive. The cornerstone of the new WNBA visual identity is a more modern "Logowoman" -- the player silhouette within the logo -- that better embodies the athleticism and diversity of current WNBA players while leveraging the distinctive orange-and-oatmeal color scheme of the league's iconic game ball.

April 15, 2013 - For the first time in the WNBA's 17 seasons, the league's Draft is televised live in primetime. The 2013 WNBA Draft presented by State Farm takes place for the third straight year at ESPN headquarters in Bristol, Conn., this time airing live at 8 p.m. ET on ESPN2. One of the most anticipated draft classes in league history is led by the "3 to See" -- Brittney Griner of Baylor, Elena Delle Donne of Delaware, and Notre Dame's Skylar Diggins. The Phoenix Mercury select Griner with the No. 1 overall pick; the Chicago Sky then take Delle Donne with the No. 2 selection, and the Tulsa Shock claim Diggins third.

May 27, 2013 - While the WNBA's 17th season officially tipped off on May 24, it was a May 27 Memorial Day TV doubleheader on ESPN2 that introduced the "3 to See" – Phoenix center Brittney Griner, Chicago guard/forward Elena Delle Donne, and Tulsa guard Skylar Diggins – to WNBA fans. Griner, Delle Donne, and Diggins, the first, second, and third overall draft picks in the 2013 Draft, were the featured players as Tulsa first hosted the Washington Mystics and Phoenix then hosted Chicago.

May 27, 2013 - Brittney Griner, the No. 1 overall pick in the 2013 Draft, registered two dunks in her very first game, becoming the first WNBA player ever to dunk multiple times in the same game.

June 8, 2013 - The WNBA becomes the first U.S. professional basketball league to implement "Ref Cam" as part of a game telecast. A wireless, HD, mini point of view camera positioned at eye-level on game official Lamont Simpson, "Ref Cam" allowed viewers to virtually be on the court during the live ABC broadcast when Indiana hosted Phoenix.

WNBA I TIMELINE

July 6, 2013 - Mike Thibault moved ahead of Van Chancellor to become the head coach with the most regularseason victories in WNBA history. Thibault reached the milestone with the Washington Mystics' 62-59 win over the Seattle Storm. The win was Thibault's 212th regular-season victory as a WNBA head coach.

July 27, 2013 - The Los Angeles Sparks' Candace Parker was crowned MVP of the 2013 Boost Mobile WNBA All-Star Game after setting an All-Star Game record with 23 points, topping the mark of 22 set by Swin Cash in 2009. Parker shot 10-for-13 from the field and chipped in 11 rebounds. Leading into the All-Star Game, the Chicago Sky's Elena Delle Donne became the first rookie ever to lead all vote-getters for the event.

August 18, 2013 - Chicago's Sylvia Fowles became the first player in league history to post two 20-20 games in the same season. Fowles, who scored 20 points and added 21 rebounds vs. Connecticut on this date, had previously posted 24 points and 22 rebounds vs. Connecticut on May 31.

September 8, 2013 - Second-year guard Riquna Williams sets a WNBA single-game scoring record with 51 points in the Tulsa Shock's win at San Antonio. The 51-point effort surpassed the previous mark of 47 set by Phoenix's Diana Taurasi in 2006 and Seattle's Lauren Jackson in 2007.

September 15, 2013 - Guard Katie Smith, a veteran of 15 WNBA seasons and a seven-time WNBA All-Star, finishes her illustrious career ranked No. 1 in league history in three-point shots made (906); second in total points (6,452, trailing only Tina Thompson) and minutes played (15,725); fourth in free throws made (1,440); and fifth in field goals made (2,053).

September 22, 2013 - Forward Tina Thompson, the only player to play in each of the WNBA's first 17 seasons, plays her final game as Seattle is eliminated from the playoffs by Minnesota in the Western Conference Semifinals. The nine-time WNBA All-Star selection ended her career ranked as the league's all-time leader in points (7,488), field goals made (2,630), and minutes played (16,088); second in free throws made (1,480) and total rebounds (3,070); and fourth in three-point field goals made (748).

October 10, 2013 - After advancing to the WNBA Finals for the third consecutive season, the Western Conference champion Minnesota Lynx toppled the Atlanta Dream 3-games-to-0, giving Minnesota its second WNBA title in franchise history and its second crown in a three-year span. Following an 86-77 Game 3 victory at Gwinnett Arena in suburban Atlanta, Lynx forward Maya Moore, the runner-up for the regular-season MVP award, was named the MVP of the Finals. The Georgia native averaged 20 points, 6 rebounds, and over 2 assists during the Finals series.

December 10, 2013 - The 13th annual WNBA Draft Lottery (to determine the order of selection of the 2014 WNBA Draft presented by State Farm) was conducted in a televised event live on ESPN during SportsCenter for the second straight year. The Connecticut Sun, which had 442 chances out of 1,000 to receive the first overall selection, the most of any of the four teams in the lottery mix, ultimately won the top pick, followed in succession by the Tulsa Shock, San Antonio Silver Stars, and New York Liberty.

January 14, 2014 - The WNBA's San Antonio franchise officially changes its nickname from Silver Stars to Stars.

February 5, 2014 - The WNBA and NBA Board of Governors unanimously approved the purchase of the Los Angeles Sparks by an investment group led by Earvin "Magic" Johnson and controlling owner of the Los Angeles Dodgers, Mark R. Walter. The investment group includes Dodger co-owners Todd L. Boehly, Robert L. Patton and Stan Kasten.

March 7, 2014 - The Women's National Basketball Association (WNBA) and the Women's National Basketball Players Association (WNBPA) entered into a new eight-year collective bargaining agreement, commencing with the 2014 season and continuing through 2021. The new collective bargaining agreement includes an additional 12th roster spot, salary cap increases and reduced revenue sharing thresholds, making it more likely that the players will share in league revenue growth. In addition, a new "Time Off Bonus" " (up to \$50,000 per team) can be earned by a player who limits the amount of time she will play professional basketball (and/or play for a national team) during the off-season.

WNBA I CONTACTS

WNBA TEAM PR CONTACTS

EASTERN CONFERENCE

ATLANTA DREAM

PR Contact: Tonya Alleyne Email: tonya.alleyne@atlantadream.net 678-510-7397 (office) 404-693-5181 (cell)

CHICAGO SKY

PR Contact: Lauren Niemiera Email: Iniemiera@chicagosky.net 312-994-5984 (office) TBA (cell) Additional PR Contact: Brad Gust Email: brad.gust@atlantadream.net 678-510-7396 (office) 404-915-3383 (cell)

Additional PR Contact: Michelle Henstock Email: mhenstock@chicagosky.net 312-994-5981 (office) 606-776-1122 (cell)

CONNECTICUT SUN

PR Contact: Bill Tavares Email: btavares@connecticutsun.com 860-862-4073 (office) 860-961-0240 (cell)

INDIANA FEVER PR Contact: Kevin Messenger Email: kmessenger@pacers.com 317-917-2844 (office) 317-370-3437 (cell)

NEW YORK LIBERTY

PR Contact: Hasim Phillips Email: hasim.phillips@msg.com 212-465-5962 (office) 732-470-9457 (cell)

WASHINGTON MYSTICS

PR Contact: Ketsia Colimon Email: Kcolimon@monumentalsports.com 202-527-7535 (office) 571-235-6305 (cell) Additional PR Contact: Jen Hildebrand Email: jhildebrand@connecticutsun.com 860-862-4087 (office) 860-961-2245 (cell)

Additional PR Contact: Tim Edwards Email: tedwards@pacers.com 317-917-2853 (office) 317-253-3446 (home)

Additional PR Contact: Stacey Escudero Email: Stacey.Escudero@thegarden.com 212-465-5902 (office) 917-572-2534 (cell)

Additional PR Contact: Scott Hall Email: shall@monumentalsports.com Additional PR Contact: Daren Jenkins Email: djenkins@monumentalsports.com

WNBA I CONTACTS

WESTERN CONFERENCE

LOS ANGELES SPARKS

PR Contact: Stacey Mitch Email: smitch@la-sparks.com 213.929.1313 (office) 312-550-9048 (cell)

MINNESOTA LYNX

PR Contact: Ashley Carlson Email: acarlson@lynxbasketball.com 612-673-1632 (office) TBA (cell)

PHOENIX MERCURY

PR Contact: Vince Kozar Email: vkozar@phoenixmercury.com 602-514-8305 (office) TBA (cell)

SAN ANTONIO STARS

PR Contact: Preston Petri Email: lcampbell@attcenter.com 210-444-5738 (office) TBA (cell)

SEATTLE STORM

PR Contact: Kim Veale Email: KVeale@StormBasketball.com 206-272-2706 (office) 510-599-9674 (cell)

TULSA SHOCK

PR Contact: Aimee Cooper Email: acooper@tulsashock.net 918-949-9726 (office) 918-527-0730 (cell) Additional PR Contact: Shannon Burley Email: sburley@StormBasketball.com 206-272-2776 (office) 503-577-6696 (cell)

WNBA I CONTACTS

COMMUNICATIONS

RON HOWARD

Director, WNBA Communications

Email: rhoward@nba.com 212-407-8641 (office) 212-407-8044 (office fax) 917-574-7114 (cell)

SAMANTHA TAGER

Coordinator, WNBA Communications

Email: stager@nba.com 212-407-8358 (office) 212-407-8044 (office fax) 914-882-1474 (cell)

DINA SKOKOS

Director, WNBA Communications

dskokos@nba.com 212-407-8840

COMMUNITY RELATIONS

TODD JACOBSON

Senior Vice President

tjacobson@nba.com 212-407-8241

ERJAAM HAYES

Coordinator

ehayes@nba.com 212-407-8448

WNBA I AWARD WINNERS

WNBA AWARD WINNERS

2013

MOST VALUABLE PLAYER Forward Candace Parker (Los Angeles)

ALL-WNBA FIRST TEAM

Forward Maya Moore (Minnesota) Forward Candace Parker (Los Angeles) Center Sylvia Fowles (Chicago) Guard Diana Taurasi (Phoenix) Guard Lindsay Whalen (Minnesota)

ALL-WNBA SECOND TEAM

Forward Tamika Catchings (Indiana) Forward Elena Delle Donne (Chicago) Center Tina Charles (Connecticut) Guard Angel McCoughtry (Atlanta) Guard Seimone Augustus (Minnesota)

DEFENSIVE PLAYER OF THE YEAR

Center Sylvia Fowles (Chicago)

ALL-DEFENSIVE TEAM FIRST TEAM

Forward Tamika Catchings (Indiana) Forward Angel McCoughtry (Atlanta) Center Sylvia Fowles (Chicago) Guard Armintie Herrington (Atlanta) Guard Tanisha Wright (Seattle)

ALL-DEFENSIVE TEAM SECOND TEAM

Forward Rebekkah Brunson (Minnesota) Forward Glory Johnson (Tulsa) Center Erika de Souza (Atlanta) Guard Briann January (Indiana) Guard Jia Perkins (San Antonio) Guard Danielle Robinson (San Antonio)

ROOKIE OF THE YEAR

Forward Elena Delle Donne (Chicago)

ALL-ROOKIE TEAM

Forward/Guard Elena Delle Donne (Chicago) Center Brittney Griner (Phoenix) Guard Alex Bentley (Atlanta) Center Kelsey Bone (New York) Guard Skylar Diggins (Tulsa)

MOST IMPROVED PLAYER

Guard Shavonte Zellous (Indiana)

(116

WNBA I AWARD WINNERS

SIXTH WOMAN OF THE YEAR

Guard Riquna Williams (Tulsa)

COACH OF THE YEAR Mike Thibault (Washington)

KIM PERROT SPORTSMANSHIP AWARD

Swin Cash (Chicago)

PEAK PERFORMERS (Statiscal per game leaders for points, rebounds, assists)

Guard/forward Angel McCoughtry (Atlanta) – Scoring Center Sylvia Fowles (Chicago) – Rebounding Guard Danielle Robinson (San Antonio) – Assists

2012

MOST VALUABLE PLAYER Center Tina Charles (Connecticut)

ALL-WNBA FIRST TEAM

Forward Candace Parker (Los Angeles) Forward Tamika Catchings (Indiana) Center Tina Charles (Connecticut) Guard Cappie Pondexter (New York) Guard Seimone Augustus (Minnesota)

ALL-WNBA SECOND TEAM

Forward Maya Moore (Minnesota) Forward Sophia Young (San Antonio) Center Sylvia Fowles (Chicago) Guard Kristi Toliver (Los Angeles) Guard Lindsay Whalen (Minnesota)

DEFENSIVE PLAYER OF THE YEAR

Forward Tamika Catchings (Indiana)

ALL-DEFENSIVE TEAM FIRST TEAM

Forward Tamika Catchings (Indiana) Forward Sancho Lyttle (Atlanta) Center Sylvia Fowles (Chicago) Guard Alana Beard (Los Angeles) Guard Briann January (Indiana)

ALL-DEFENSIVE TEAM SECOND TEAM

Forward Sophia Young (San Antonio) Forward Candace Parker (Los Angeles) Center Tina Charles (Connecticut) Guard Armintie Price (Atlanta) Guard Danielle Robinson (San Antonio)

ROOKIE OF THE YEAR

Forward Nneka Ogwumike (Los Angeles)

2014 Media Guide

(117

WNBA I AWARD WINNERS

ALL-ROOKIE TEAM

Forward Glory Johnson (Tulsa) Forward Nneka Ogwumike (Los Angeles) Guard Tiffany Hayes (Atlanta) Guard Samantha Prahalis (Phoenix) Guard Riquna Williams (Tulsa)

MOST IMPROVED PLAYER

Guard Kristi Toliver (Los Angeles)

SIXTH WOMAN OF THE YEAR

Guard Renee Montgomery (Connecticut)

COACH OF THE YEAR

Carol Ross (Los Angeles)

KIM PERROT SPORTSMANSHIP AWARD

Kara Lawson (Connecticut)

PEAK PERFORMERS (Statiscal per game leaders for points, rebounds, assists)

Guard/forward Angel McCoughtry (Atlanta) – Scoring Center Tina Charles (Connecticut) – Rebounding Guard Lindsay Whalen (Minnesota) -- Assists

2011

ALL-WNBA FIRST TEAM

Forward Tamika Catchings (Indiana) Forward Angel Mccoughtry (Atlanta) Center Tina Charles (Connecticut) Guard Diana Taurasi (Phoenix) Guard Lindsay Whalen (Minnesota)

ALL-WNBA SECOND TEAM

Forward Penny Taylor (Phoenix) Forward Seimone Augustus (Minnesota) Center Sylvia Fowles (Chicago) Guard Sue Bird (Seattle) Guard Cappie Pondexter (New York)

ALL-DEFENSIVE TEAM FIRST TEAM

Forward Tamika Catchings (Indiana) Forward Rebekkah Brunson (Minnesota) Center Sylvia Fowles (Chicago) Guard Tanisha Wright (Seattle) Guard Angel Mccoughtry (Atlanta)

ALL-DEFENSIVE TEAM SECOND TEAM

Forward Sancho Lyttle (Atlanta) Forward Swin Cash (Seattle) Center Tina Charles (Connecticut) Guard Armintie Price (Atlanta) Guard Katie Douglas (Indiana)

Run With The Dream

WNBA I AWARD WINNERS

ALL-ROOKIE TEAM

Maya Moore (Minnesota) Danielle Robinson (San Antonio) Courtney Vandersloot (Chicago) Danielle Adams (San Antonio) Liz Cambage (Tulsa)

COACH OF THE YEAR

Cheryl Reeve (Minnesota)

DEFENSIVE PLAYER OF THE YEAR

Center Sylvia Fowles (Chicago)

KIM PERROT SPORTSMANSHIP AWARD

Tied vote produce co-winners: Sue Bird (Seattle) and Ruth Riley (San Antonio)

MOST IMPROVED PLAYER

Center Kia Vaughn (New York)

MOST VALUABLE PLAYER

Forward Tamika Catchings (Indiana)

ROOKIE OF THE YEAR Forward Maya Moore (Minnesota)

SIXTH WOMAN OF THE YEAR Guard/Forward Dewanna Bonner (Phoenix)

PEAK PERFORMERS (Statiscal per game leaders for points, rebounds, assists)

Guard Diana Taurasi (Phoenix) – Scoring Center Tina Charles (Connecticut) – Rebounding Guard Lindsay Whalen (Minnesota) – Assists

2010

WNBA Most Valuable Player presented by Kia Motors: Lauren Jackson (Seattle Storm)
Kim Perrot Sportsmanship Award: Tamika Catchings (Indiana Fever)
WNBA Coach of the Year: Brian Agler (Seattle Storm)
WNBA Defensive Player of the Year: Tamika Catchings (Indiana Fever)
WNBA adidas Rookie of the Year: Angel McCoughtry (Atlanta Dream)
WNBA Most Improved presented by Kia Motors: Leilani Mitchell (New York Liberty)
WNBA Sixth Woman of the Year: Tina Charles (Connecticut Sun)

WNBA PEAK PERFORMERS

Scoring: Diana Taurasi (Phoenix Mercury) Rebounding: Candace Parker (Los Angeles) Assists: Sue Bird (Seattle Storm)

WNBA I AWARD WINNERS

2010 WNBA ALL-DEFENSIVE FIRST TEAM

Tamika Catchings (Indiana Fever) Forward Angel McCoughtry (Atlanta Dream) Forward Sylvia Fowles (Chicago Sky) Center Tanisha Wright (Seattle Storm) Guard Cappie Pondexter (New York Liberty) Guard

2010 WNBA ALL-DEFENSIVE SECOND TEAM

Lauren Jackson (Seattle Storm) Forward/Center Rebekkah Brunson (Minnesota Lynx) Forward Sancho Lyttle (Atlanta Dream) Forward Lindsey Harding (Washington Mystics) Guard Tully Bevilaqua (Indiana Fever) Guard Katie Douglas (Indiana Fever) Guard

2010 ALL-WNBA FIRST TEAM

Lauren Jackson (Seattle Storm) Forward-Center Tamika Catchings (Indiana Fever) Forward Sylvia Fowles (Chicago Sky) Center Cappie Pondexter (New York Liberty) Guard Diana Taurasi (Phoenix Mercury) Guard

2010 ALL-WNBA SECOND TEAM

Crystal Langhorne (Washington Mystics) Forward-Center Angel McCoughtry (Atlanta Dream) Forward-Center Tina Charles (Connecticut Sun) Center Sue Bird (Seattle Storm) Guard Katie Douglas (Indiana Fever) Guard

All-Rookie Team

Tina Charles (Connecticut Sun) Center Monica Wright (Minnesota Lynx) Guard/Forward Epiphanny Prince (Chicago Sky) Guard Kalana Greene (New York Liberty) Guard Kelsey Griffin (Connecticut Sun) Forward

2009

ALL-WNBA FIRST TEAM (SELECTED BY POSITION)

Forward Diana Taurasi (Phoenix Mercury) Forward Tamika Catchings (Indiana Fever) Forward/Center Lauren Jackson (Seattle Storm) Guard Becky Hammon (San Antonio Silver Stars) Guard Cappie Pondexter (Phoenix Mercury)

ALL-WNBA SECOND TEAM (SELECTED BY POSITION)

Guard/Forward Candace Parker (Los Angeles Sparks) Forward Sophia Young (San Antonio Silver Stars) Center Lisa Leslie (Los Angeles Sparks) Guard Katie Douglas (Indiana Fever) Guard Deanna Nolan (Detroit Shock)

12(

WNBA I AWARD WINNERS

WNBA Most Valuable Player presented by Kia Motors: Diana Taurasi (Phoenix Mercury) Kim Perrot Sportsmanship Award: Kara Laweson (Sacramento Monarchs) WNBA Coach of the Year: Marynell Meadors (Atlanta Dream) WNBA Defensive Player of the Year: Tamika Catchings (Indiana Fever) WNBA adidas Rookie of the Year: Angel McCoughtry (Atlanta Dream) WNBA Most Improved presented by Kia Motors: Crystal Langhorne (Washington Mystics) WNBA Sixth Woman of the Year presented by Kia Motors: DeWanna Bonner (Phoenix Mercury)

PEAK PERFORMERS

Scoring: Diana Taurasi (Phoenix Mercury) Rebounding: Candace Parker (Los Angeles Sparks) Assists: Sue Bird (Seattle Storm)

ALL-DEFENSIVE FIRST TEAM (SELECTED BY POSITION)

Forward Tamika Catchings (Indiana Fever) Forward/Center Lauren Jackson (Seattle Storm) Center/Forward Nicky Anosike (Minnesota Lynx) Guard Tanisha Wright Seattle (Storm) Guard Tully Bevilaqua Indiana (Fever)

ALL-DEFENSIVE SECOND TEAM (SELECTED BY POSITION)

Forward Sancho Lyttle (Atlanta Dream) Forward Angel McCoughtry (Atlanta Dream) Center Lisa Leslie (Los Angeles Sparks) Guard/Forward Candace Parker (Los Angeles Sparks) Guard Alana Beard (Washington Mystics) Guard Deanna Nolan (Detroit Shock)

ALL-ROOKIE TEAM PRESENTED BY HANNS-G

Forward Angel McCoughtry (Atlanta Dream) Guard/Forward DeWanna Bonner (Phoenix Mercury) Guard Shavonte Zellous (Detroit Shock) Guard Renee Montgomery (Minnesota Lynx) Guard Marissa Coleman (Washington Mystics)

2008

ALL-WNBA FIRST TEAM (SELECTED BY POSITION)

Forward Candace Parker (Los Angeles Sparks) Forward Sophia Young (San Antonio Silver Stars) Center Lisa Leslie (Los Angeles Sparks) Guard Diana Taurasi (Phoenix Mercury) Guard Lindsay Whalen (Connecticut Sun)

ALL-WNBA SECOND TEAM (SELECTED BY POSITION)

Forward Asjha Jones (Connecticut Sun) Forward Deanna Nolan (Detroit Shock) Center Lauren Jackson (Seattle Storm) Guard Becky Hammon (San Antonio Silver Stars) Guard Sue Bird (Seattle Storm)

WNBA I AWARD WINNERS

WNBA Most Valuable Player presented by T-Mobile: Candace Parker (Los Angeles Sparks)
Kim Perrot Sportsmanship Award: Vickie Johnson (San Antonio Silver Stars)
WNBA Coach of the Year presented by AOL.com: Mike Thibault (Connecticut Sun)
WNBA Defensive Player of the Year: Lisa Leslie (Los Angeles Sparks)
WNBA Rookie of the Year presented by HANNS-G: Candace Parker (Los Angeles Sparks)
WNBA Most Improved: Ebony Hoffman (Indiana Fever)
WNBA Sixth Woman of the Year: Candace Wiggins (Minnesota Lynx)

PEAK PERFORMERS

Scoring: Diana Taurasi (Phoenix Mercury) Rebounding: Candace Parker (Los Angeles Sparks) Assists: Lindsay Whalen (Connecticut Sun)

ALL-DEFENSIVE FIRST TEAM (SELECTED BY POSITION)

Forward Tamika Catchings (Indiana Fever) Forward Sophia Young (San Antonio Silver Stars) Center Lisa Leslie (Los Angeles Sparks) Guard Tully Bevilaqua (Indiana Fever) Guard Ticha Penicheiro (Sacramento Monarchs)

ALL-DEFENSIVE SECOND TEAM (SELECTED BY POSITION)

Forward Lauren Jackson (Seattle Storm) Forward Rebekkah Brunson (Sacramento Monarchs) Center Sylvia Fowles (Chicago Sky) Guard Katie Smith (Detroit Shock) Guard Deanna Nolan (Detroit Shock)

ALL-ROOKIE TEAM PRESENTED BY HANNS-G

Forward Candace Parker (Los Angeles Sparks) Guard Candice Wiggins (Minnesota Lynx) Center Sylvia Fowles (Chicago Sky) Center Nicky Anosike (Minnesota Lynx) Guard Matee Ajavon (Houston Comets) Forward Amber Holt (Connecticut Sun)

2007

ALL-WNBA FIRST TEAM (SELECTED BY POSITION)

Forward Diana Taurasi (Phoenix Mercury) Forward Penny Taylor (Phoenix Mercury) Center Lauren Jackson (Seattle Storm) Guard Becky Hammon (San Antonio Silver Stars) Guard Deanna Nolan (Detroit Shock)

ALL-WNBA SECOND TEAM (SELECTED BY POSITION)

Forward Tamika Catchings (Indiana Fever) Forward Sophia Young (San Antonio Silver Stars) Center Tina Thompson (Houston Comets) Guard Kaite Douglas (Connecticut Sun) Guard Seimone Augustus (Minnesota Lynx)

WNBA I AWARD WINNERS

WNBA MVP: Lauren Jackson (Seattle Storm) Kim Perrot Sportsmanship Award: Tully Bevilaqua (Indiana Fever) WNBA Coach of the Year presented by AOL.com: Dan Hughes (San Antonio Silver Stars) WNBA Defensive Player of the Year: Lauren Jackson (Seattle Storm) WNBA Rookie of the Year: Armintie Price (Chicago Sky) WNBA Most Improved: Janel McCarville (New York Liberty) WNBA Sixth Woman of the Year: Plenette Pierson (Detroit Shock)

PEAK PERFORMERS

Scoring: Lauren Jackson (Seattle Storm) Rebounding: Lauren Jackson (Seattle Storm) Assists: Becky Hammon (San Antonio Silver Stars)

ALL-DEFENSIVE FIRST TEAM (SELECTED BY POSITION)

Forward Alana Beard (Washington Mystics) Forward Tamika Catchings (Indiana Fever) Center Lauren Jackson (Seattle Storm) Guard Deanna Nolan (Detroit Shock) Guard Katie Douglas (Connecticut Sun)

ALL-DEFENSIVE SECOND TEAM (SELECTED BY POSITION)

Forward Rebekkah Brunson (Sacramento Monarchs) Center Margo Dydek (Connecticut Sun) Guard Loree Moore (New York Liberty) Guard Tully Bevilaqua (Indiana Fever) Guard Chelsea Newton (Sacramento Monarchs)

ALL-ROOKIE TEAM

Guard Armintie Price (Chicago Sky) Forward Sidney Spencer (Los Angeles Sparks) Guard Lindsey Harding (Minnesota Lynx) Forward Camille Little (San Antonio Silver Stars) Guard Marta Fernandez (Los Angeles Sparks)

2006

ALL-WNBA FIRST TEAM (SELECTED BY POSITION)

Forward Tamika Catchings (Indiana Fever) Forward Lauren Jackson (Seattle Storm) Center Lisa Leslie Los (Angeles Sparks) Guard Katie Douglas (Connecticut Sun) Guard Diana Taurasi (Phoenix Mercury)

ALL-WNBA SECOND TEAM (SELECTED BY POSITION)

Forward Cheryl Ford (Indiana Fever) Forward Sheryl Swoopes (Los Angeles Sparks) Center Taj McWilliams-Franklin (Connecticut Sun) Guard Alana Beard (Washington Mystics) Guard Seimone Augustus (Minnesota Lynx)

WNBA I AWARD WINNERS

WNBA MVP: Lisa Leslie (Los Angeles Sparks)
 Kim Perrot Sportsmanship Award: Dawn Staley (Houston Comets)
 WNBA Coach of the Year presented by AOL.com: Mike Thibault (Connecticut Sun)
 WNBA Defensive Player of the Year: Tamika Catchings (Indiana Fever)
 WNBA Rookie of the Year: Seimone Augustus (Minnesota Lynx)
 WNBA Most Improved: Erin Buescher (Sacramento Monarchs)

PEAK PERFORMERS

Scoring: Diana Taurasi (Phoenix Mercury) Rebounding: Cheryl Ford (Detroit Shock) Assists: Nikki Teasley (Washington Mystics)

ALL-DEFENSIVE FIRST TEAM (SELECTED BY POSITION)

Forward Sheryl Swoopes (Houston Comets) Forward Tamika Catchings (Indiana Fever) Center Lisa Leslie (Los Angeles Sparks) Guard Tully Bevilaqua (Indiana Fever) Guard Katie Douglas (Connecticut Sun)

ALL-DEFENSIVE SECOND TEAM (SELECTED BY POSITION)

Forward Cheryl Ford (Detroit Shock) Forward Yolanda Griffith (Sacramento Monarchs) Center Margo Dydek (Connecticut Sun) Guard Alana Beard (Washington Mystics) Guard Deanna Nolan (Detroit Shock)

ALL-ROOKIE TEAM

Sophia Young (San Antonio Silver Stars) Monique Currie (Charlotte Sting) Candice Dupree (Chicago Sky) Seimone Augustus (Minnesota Lynx) Cappie Pondexter (Phoenix Mercury)

2005

ALL-WNBA FIRST TEAM PRESENTED BY BUD LIGHT (SELECTED BY POSITION)

Forward Sheryl Swoopes (Houston Comets) Forward Lauren Jackson (Seattle Storm) Center Yolanda Griffith (Sacramento Monarchs) Guard Deanna Nolan (Detroit Shock) Guard Sue Bird (Seattle Storm)

ALL-WNBA SECOND TEAM PRESENTED BY BUD LIGHT (SELECTED BY POSITION)

Forward Tamika Catchings (Indiana Fever) Forward Taj McWilliams-Franklin (Connecticut Sun) Center Lisa Leslie (Los Angeles Sparks) Guard Becky Hammon (New York Liberty) Guard Diana Taurasi (Phoenix Mercury)

WNBA I AWARD WINNERS

WNBA MVP: Sheryl Swoopes (Houston Comets)
 KimPerrot Sportsmanship Award presented by Secret: Taj McWilliams-Franklin (Connecticut Sun)
 WNBA Coach of the Year: John Whisenant (Sacramento Monarchs)
 WNBA Defensive Player of the Year by Tampax: Tamika Catchings (Indiana Fever)
 WNBA Rookie of the Year: Temeka Johnson (Washington Mystics)
 WNBA Most Improved: Nicole Powell (Sacramento Monarchs)

BUD LIGHT PEAK PERFORMERS:

Scoring: Sheryl Swoopes (Houston Comets) Rebounding: Cheryl Ford (Detroit Shock)

Cascade Dish and Assist: Sue Bird (Seattle Storm)

ALL-DEFENSIVE FIRST TEAM (SELECTED BY POSITION)

Forward Sheryl Swoopes (Houston Comets) Forward Tamika Catchings (Indiana Fever) Center Yolanda Griffith (Sacramento Monarchs) Guard Tully Bevilaqua (Indiana Fever) Guard Katie Douglas (Connecticut Sun)

ALL-DEFENSIVE SECOND TEAM (SELECTED BY POSITION)

Forward Lauren Jackson (Seattle Storm) Forward Taj McWilliams-Franklin (Connecticut Sun) Center Lisa Leslie (Los Angeles Sparks) Guard Alana Beard (Washington Mystics) Guard Deanna Nolan (Detroit Shock)

ALL-ROOKIE TEAM

Temeka Johnson (Washington Mystics) Tan White (Indiana Fever) Katie Feenstra (San Antonio Silver Stars) Chelsea Newton (Sacramento Monarchs) Kara Braxton (Detroit Shock)

2004

ALL-WNBA FIRST TEAM PRESENTED BY BUD LIGHT (SELECTED BY POSITION)

Forward Lauren Jackson (Seattle Storm) Forward Tina Thompson (Houston Comets) Center Lisa Leslie (Los Angeles Sparks) Guard Diana Taurasi (Phoenix Mercury) Guard Sue Bird (Seattle Storm)

ALL-WNBA SECOND TEAM PRESENTED BY BUD LIGHT (SELECTED BY POSITION)

Forward Tamika Catchings (Indiana Fever) Forward Swin Cash (Detroit Shock) Center Yolanda Griffith (Sacramento Monarchs) Guard Nikki Teasley (Los Angeles Sparks) Guard Nykesha Sales (Connecticut Sun)

WNBA I AWARD WINNERS

WNBA MVP presented by General Motors: Lisa Leslie (Los Angeles Sparks)
 Kim Perrot Sportsmanship Award presented by Secret: Teresa Edwards (Minnesota Lynx)
 WNBA Coach of the Year: Suzie McConnell Serio (Minnesota Lynx)
 WNBA Defensive Player of the Year by Tampax: Lisa Leslie (Los Angeles Sparks)
 WNBA Rookie of the Year: Diana Taurasi (Phoenix Mercury)
 WNBA Most Improved Player: Kelly Miller/Wendy Palmer (Indiana Fever/Connecticut Sun)

BUD LIGHT PEAK PERFORMERS

Scoring: Lauren Jackson (Seattle Storm) Rebounding: Lisa Leslie (Los Angeles Sparks)

2003

ALL-WNBA FIRST TEAM PRESENTED BY BUD LIGHT (SELECTED BY POSITION)

Forward Lauren Jackson (Seattle Storm) Forward Tamika Catchings (Indiana Fever) Center Lisa Leslie (Los Angeles Sparks) Guard Katie Smith (Minnesota Lynx) Guard Sue Bird (Seattle Storm)

ALL-WNBA SECOND TEAM PRESENTED BY BUD LIGHT (SELECTED BY POSITION)

Forward Sheryl Swoopes (Houston Comets) Forward Swin Cash (Detroit Shock) Center Cheryl Ford (Detroit Shock) Guard Nikki Teasley (Los Angeles Sparks) Guard Deanna Nolan (Detroit Shock)

WNBA MVP presented by Chevy:

Kim Perrot Sportsmanship Award presented by Secret: Edna Campbell (Sacramento Monarchs) WNBA Coach of the Year: Bill Laimbeer (Detroit Shock) WNBA Defensive Player of the Year: Sheryl Swoopes (Houston Comets) WNBA Rookie of the Year: Cheryl Ford (Detroit Shock) WNBA Most Improved Player: Michelle Snow (Houston Comets)

BUD LIGHT PEAK PERFORMERS

Scoring: Lauren Jackson (Seattle Storm) Rebounding: Chamique Holdsclaw (Washington Mystics)

2002

ALL-WNBA FIRST TEAM PRESENTED BY BUD LIGHT (SELECTED BY POSITION)

Forward Tamika Catchings (Indiana Fever) Forward Sheryl Swoopes (Houston Comets) Center Lisa Leslie (Los Angeles Sparks) Guard Sue Bird (Seattle Storm) Guard Mwadi Mabika (Los Angeles Sparks)

ALL-WNBA SECOND TEAM PRESENTED BY BUD LIGHT (SELECTED BY POSITION)

Forward Tina Thompson (Houston Comets) Forward Chamique Holdsclaw (Washington Mystics) Center Tari Phillips (New York Liberty) Guard Katie Smith (Minnesota Lynx) Guard Shannon Johnson (Orlando Miracle)

WNBA I AWARD WINNERS

WNBA MVP presented by Buick Rendezvous: Sheryl Swoopes (Houston Comets) Kim Perrot Sportsmanship Award presented by AIG VALIC: Jennifer Gillom (Phoenix Mercury) WNBA Coach of the Year: Marianne Stanley (Washington Mystics) WNBA Defensive Player of the Year: Sheryl Swoopes (Houston Comets) WNBA Rookie of the Year: Tamika Catchings (Indiana Fever) WNBA Most Improved Player: Coco Miller (Washington Mystics)

BUD LIGHT PEAK PERFORMERS

Scoring: Chamique Holdsclaw (Washington Mystics) Rebounding: Chamique Holdsclaw (Washington Mystics)

2001

ALL-WNBA FIRST TEAM PRESENTED BY BUD LIGHT (SELECTED BY POSITION) Forward Katie Smith (Minnesota Lynx) Forward Natalie Williams (Utah Starzz) Center Lisa Leslie (Los Angeles Sparks) Guard Janeth Arcain (Houston Comets) Guard Merlakia Jones (Cleveland Rockers)

ALL-WNBA SECOND TEAM PRESENTED BY BUD LIGHT (SELECTED BY POSITION)

Forward Tina Thompson (Houston Comets) Forward Chamique Holdsclaw (Washington Mystics) Center Yolanda Griffith (Sacramento Monarchs) Guard Ticha Penicheiro (Sacramento Monarchs) Guard Tamecka Dixon (Los Angeles Sparks)

WNBA MVP presented by Buick Rendezvous: Lisa Leslie (Los Angeles Sparks) Kim Perrot Sportsmanship Award presented by American General Financial Group: Sue Wicks (New York Liberty) WNBA Coach of the Year: Dan Hughes (Cleveland Rockers) WNBA Defensive Player of the Year: Debbie Black (Miami Sol) WNBA Rookie of the Year: Jackie Stiles (Portland Fire) WNBA Most Improved Player: Janeth Arcain (Houston Comets)

BUD LIGHT SHOOTING CHAMPIONS

Field Goal Percentage: Latasha Byears (Los Angeles Sparks) Free Throw Percentage: Elena Baranova (Miami Sol)

2000

ALL-WNBA FIRST TEAM PRESENTED BY BUD LIGHT (SELECTED BY POSITION)

Forward Sheryl Swoopes (Houston Comets) Forward Natalie Williams (Utah Starzz) Center Lisa Leslie (Los Angeles Sparks) Guard Cynthia Cooper (Houston Comets) Guard Ticha Penicheiro (Sacramento Monarchs)

ALL-WNBA SECOND TEAM PRESENTED BY BUD LIGHT

Forward Katie Smith (Minnesota Lynx) Forward Tina Thompson (Houston Comets) Center Yolanda Grifith (Sacramento Monarchs) Guard Teresa Weatherspoon (New York Liberty) Guard Betty Lennox (Minnesota Lynx) Shannon Johnson (Orlando Miracle)

WNBA I AWARD WINNERS

WNBA Defensive Player of the Year: Sheryl Swoopes (Houston Comets)
 WNBA Coach of the Year: Michael Cooper, (Los Angeles Sparks)
 WNBA MVP presented by Buick: Sheryl Swoopes (Houston Comets)
 Kim Perrot Sportsmanship Award presented by American General: Suzie McConnell Serio (Cleveland Rockers)
 WNBA Most Improved Player: Tari Phillips (New York Liberty)
 WNBA Rookie of the Year: Betty Lennox (Minnesota Lynx)
 American Express Small Business Services WNBA Entrepreneurial Achievement Award: Monica Lamb (Houston Comets)

BUD LIGHT SHOOTING CHAMPIONS

Field Goal Percentage: Muriel Page (Washington Mystics) Free Throw Percentage: Jennifer Azzi (Utah Starzz)

1999

ALL-WNBA FIRST TEAM (SELECTED BY POSITION)

Forward Sheryl Swoopes (Houston Comets) Forward Natalie Williams (Utah Starzz) Center Yolanda Griffith (Sacramento Monarchs) Guard Cynthia Cooper (Houston Comets) Guard Ticha Penicheiro (Sacramento Monarchs)

ALL-WNBA SECOND TEAM

Forward Chamique Holdsclaw (Washington Mystics) Forward Tina Thompson (Houston Comets) Center Lisa Leslie (Los Angeles Sparks) Guard Teresa Weatherspoon (New York Liberty) Guard Shannon Johnson (Orlando Miracle)

WNBA Defensive Player of the Year: Yolanda Griffith (Sacramento Monarchs)
WNBA Coach of the Year: Van Chancellor (Houston Comets)
WNBA MVP: Yolanda Griffith (Sacramento Monarchs)
WNBA Sportsmanship Award: Dawn Staley (Charlotte Sting)
WNBA Newcomer of the Year: Yolanda Griffith (Sacramento Monarchs)
WNBA Rookie of the Year: Chamique Holdsclaw (Washington Mystics)
American Express Small Business Services: WNBA Entrepreneurial Award: Dawn Staley (Charlotte Sting)

BUD LIGHT SHOOTING CHAMPIONS Field Goal Percentage: Muriel Page (Washington Mystics) Free Throw Percentage: Eva Nemcova (Cleveland Rockers)

1998

ALL-WNBA FIRST TEAM (SELECTED BY POSITION)

Forward Tina Thompson (Houston Comets) Forward Sheryl Swoopes (Houston Comets) Center Jennifer Gillom (Phoenix Mercury) Guard Suzie McConnell Serio (Cleveland Rockers) Guard Cynthia Cooper (Houston Comets)

WNBA I AWARD WINNERS

ALL-WNBA SECOND TEAM

Forward Eva Nemcova (Cleveland Rockers) Forward Cindy Brown (Detroit Shock) Center Lisa Leslie (Los Angeles Sparks) Guard Teresa Weatherspoon (New York Liberty) Guard Andrea Stinson (Charlotte Sting)

WNBA Defensive Player of the Year: Teresa Weatherspoon (New York Liberty)
 WNBA Coach of the Year: Van Chancellor (Houston Comets)
 WNBA MVP: Cynthia Cooper (Houston Comets)
 WNBA Sportsmanship Award: Suzie McConnell Serio (Cleveland Rockers)
 WNBA Newcomer of the Year: Suzie McConnell Serio (Cleveland Rockers)
 WNBA Rookie of the Year: Tracy Reid (Charlotte Sting)
 BUD LIGHT SHOOTING CHAMPIONS
 Field Goal Percentage: Isabelle Fijalkowski (Cleveland Rockers)
 Free Throw Percentage: Sandy Brondello (Detroit Shock)

1997

ALL-WNBA FIRST TEAM (SELECTED BY POSITION)

Forward Eva Nemcova (Cleveland Rockers) Forward Tina Thompson (Houston Comets) Center Lisa Leslie (Los Angeles Sparks) Guard Cynthia Cooper (Houston Comets) Guard Ruthie Bolton-Holifield (Sacramento Monarchs)

ALL-WNBA SECOND TEAM

Forward Wendy Palmer (Utah Starzz) Forward Rebecca Lobo (New York Liberty) Center Jennifer Gillom (Phoenix Mercury) Guard Teresa Weatherspoon (New York Liberty) Guard Andrea Stinson (Charlotte Sting)

WNBA Defensive Player of the Year: Teresa Weatherspoon (New York Liberty) WNBA Coach of the Year: Van Chancellor (Houston Comets) WNBA MVP: Cynthia Cooper (Houston Comets) WNBA Sportsmanship Award: Haixia Zheng (Los Angeles Sparks)

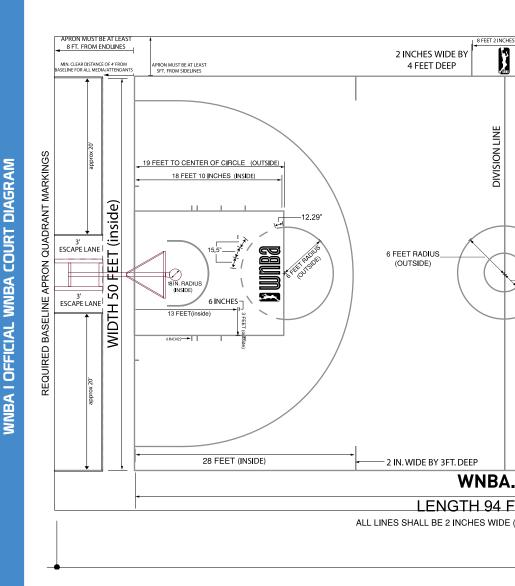
BUD LIGHT SHOOTING CHAMPIONS

Eastern Conference: Andrea Congreaves (Charlotte Sting) Western Conference: Haixia Zheng (Los Angeles Sparks)

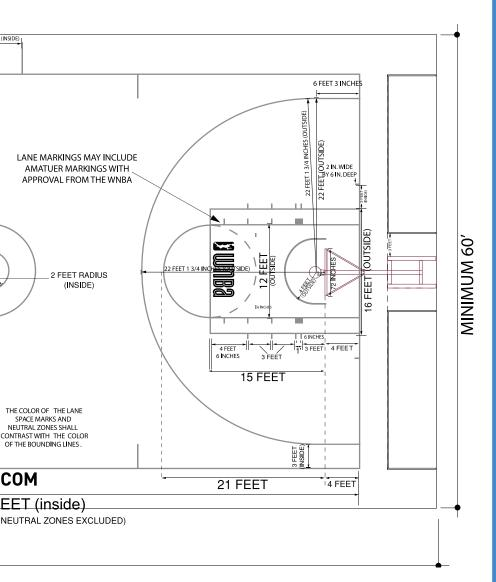


WNBA I OFFICIAL WNBA COURT DIAGRAM

OFFICIAL WNBA COURT DIAGRAM



WNBA I OFFICIAL WNBA COURT DIAGRAM




WNBA I 2014 WNBA OFFICIALS

2014 WNBA OFFICIALS

Last	First	Uniform #	Last	First	Uniform #
Bird	Tiffany	25	Hudson	Don	57
Blauch	Sue	4	Humphrey	Daryl	8
Bolnick	Scott	12	Inouye	Cameron	13
Bonner	Amy	31	Jarrett	Byron	21
Brewton	Eric	55	Mauer	Tom	45
Brooks	Denise	9	Nunez	Tommy	30
Cissoko-Stephens	s Fatou	15	Pantoja	Brenda	43
Cruse	Tiara	19	Price	Michael	39
Dawkins	Tony	24	Simpson	Lamont	38
Flores	Cheryl	41	Smith	Aaron	70
Ford	Tyler	22	Smith	Billy	35
Forsberg	Maj	34	Smith	Jeffrey	53
Graham	Janetta	44	Sparrock	Kevin	49
Greene	Tim	46	Spurlock	Pualani	47
Gulbeyan	Roy	42	Walker	Kurt	18
Holtkamp	Lauren	11	Wooten	Jeff	62







OPPONENTS

OPPONENTS I CHICAGO SKY & CONNECTICUT SUN



5500 W Howard St Skokie, IL 60077 Tel: 312-828-9550 Fax: 847-676-4303

Official Web Site: www.Chicagosky.net Conference: Eastern Arena: Allstate Arena (18,500) Television: WCIU, The U Too



Owner	Michael Alter
President/CEO	Adam Fox
General Manager/Head Coach	Pokey Chatman
Vice President of Operations	
Assistant Coach	Tree Rollins
Assistant Coach	Christie Sides
Head Athletic Trainer	TBD
Director of Basketball Operations	Ann Crosby
Coordinator of Media Communications	Lauren Niemiera



1 Mohegan Sun Blvd. Uncasville, CT 06382 Tel: 860-862-4000 Fax: 860-862-4010

Official Web Site: www.connecticutsun.com Conference: Eastern Arena: Mohegan Sun Arena (9,518) Radio: Webcast TV: TBD



Owner	The Mohegan Tribe
Chief Executive Officer/Governor	Mitchell Etess
Alternate Governor	Raymond Pineault
Vice President and General Manager	Christopher Sienko
Head Coach	
Assistant Coach	Jennifer Gillom
Assistant Coach	Steven Key
Head Athletic Trainer	Jeremy Norman
Strength and Conditioning Coach	Lisa White
Media Relations Manager	Bill Tavares
Publicist	

OPPONENTS I INDIANA FEVER & LOS ANGELES SPARKS



125 S. Pennsylvania Street Indianapolis, Ind. 46204

Tel: 317-917-2500 Fax: 317-917-2799

Official Web Site: www.FeverBasketball.com Conference: Eastern Arena: Bankers Life Fieldhouse (9,643 | 18,165 with balcony) Radio: 1070 The Fan TV: FOX Sports Indiana

Owner, Chairman and Chief Executive Officer, PS&E	
President, PS&E	Jim Morris
President, Pacers Basketball	
Chief Operating Officer, PS&E	Rick Fuson
General Manager/Basketball Operations	David Morway
Chief Operating Officer & General Manager, Fever Basketball	
Senior VP/Chief Financial Officer	
Senior VP/Marketing	Todd Taylor
Senior VP/Marketing Head Coach	Lin Dunn
Assistant Coaches	Stephanie White
Assistant Coaches	Mickie DeMoss
Athletic Trainer	Todd Champlin
Strength Coach	
Director of Media Relations	Kevin Messenger
Public Information Assistant	



865 S. Figueroa St. Suite 104 Los Angeles, CA 90017

Tel: 213-929-1300 Fax: 213 929-1325 Official Web Site: www.LASparks.com Conference: Western Arena: Staples Center (13,141) TV: KDOC and Time Warner Cable SoCal 101

Ownership	Investment group led by Earvin "Magic" Johnson and Mark R. Walter
Executive Vice President/General Manag	erPenny Toler
Head Coach	
Assistant Coach	
Assistant Coach	Gary Kloppenburg
Scout/Team Manager	
	Courtney Watson
	Stacey Mitch

Team

Colors

Team Colors





OPPONENTS I MINNESOTA LYNX & NEW YORK LIBERTY



Target Center 600 First Avenue North Minneapolis, MN 55403

Tel: 612-673-1600 Fax: 612-673-8407 Official Web Site: www.lynxbasketball.com Conference: Western Arena: Target Center (9,181) Radio: KLCI106.1 FM (BOB 106) TV: Fox Sports North



Owner	Glen Taylor
Chief Executive Officer	Rob Moor
President	Chris Wright
Executive Vice President	Roger Griffith
Head Coach	Cheryl Reeve
Assistant Coach	Jim Petersen
Assistant Coach	Shelley Patterson
Basketball Operations & Video Coordinator	Paige Jackson
Head Athletic Trainer	Chuck Barta
Associate Athletic Trainer/Head Strength and Conditioning Coach	Keith Uzpen
Public Relations Manager	Ashley Carlson



165 Mulberry Street Newark, NJ 07102

Tel: 212-564-9622 Fax: 212-465-6250 Official Web Site: www.nyliberty.com Conference: Eastern Arena: Prudential Center (18,500) TV: MSG Network



Owner & Executive Chairman, Madison Square Garden	James L. Dolan
President & CEO, Madison Square Garden	Tad Smith
President, MSG Sports	
Head Coach & General Manager	
Assistant Coach	
Assistant Coach	Katie Smith
Vice President, Communications, MSG Sports	Stacey Escudero
Manager, Communications	Hasim Phillips

OPPONENTS I PHOENIX MERCURY & SAN ANTONIO SILVER STARS



201 E. Jefferson Street Phoenix, AZ 85004

Tel: 602-514-8333 Fax: 602-379-7540 Official Web Site: www.PhoenixMercury.com Conference: Western Arena: US Airways Center (9.485) TV: Fox Sports Arizona

Managing Partner	Robert Sarver
Executive VP, Finance/Administration	Jim Pitman
Mercury President	
Vice President	
Head Coach	Sandy Brondello
Assistant Coach	Julie Hairgrove
Assistant Coach	Anthony Boone
Head Athletic Trainer	
Strength and Conditioning	Pro Advantage Training
Vice President, Operations (Marketing & Communications)	Vince Kozar



One AT&T Center Parkway San Antonio, TX 78219

Tel: (210) 444-5000 Fax: (210) 444-5699 Official Web Site: www.SASilverStars.com Conference: Western Arena: AT&T Center (9,839) TV: FOX Sports Southwest

Ownership	Spurs Sports & Entertainment
Chairman & CEO	Peter Holt
President of Business Operations	Rick Pych
Executive Vice President of Corporate Partnership & Broadcasting	Lawrence Payne
General Manager/Head Coach	Dan Hughes
Assistant Coach	James Wade
Assistant Coach	Vickie Johnson
Head Athletic Trainer	LaTonya Holley
Communication Manager	Preston Petri

OPPONENTS I PHOENIX MERCURY & SAN ANTONIO STARS

Team Colors





OPPONENTS I SEATTLE STORM & TULSA SHOCK



3421 Thorndyke Ave. W. Seattle, WA 98119

Tel: 206-217-9622 Fax: 206-281-5817 Official Web Site: www.StormBasketball.com Conference: Western Arena: Key Arena (9,686) Television: KONG 6/16 Radio: KPTK 1090 AM



Ownership	Force 10 Hoops LLC
Chairperson	
President & Chief Executive Officer	Karen Bryant
Head Coach & Director of Player Personnel	Brian Agler
Assistant Coach	Jenny Boucek
Assistant Coach	Shaquala Williams
Manager, Basketball Operations	Preston Fawcett
Head Athletic Trainer	
Sport Performance Coach	Susan Borchardt
Equipment Manager and Video Coordinator	Kacey Kirihara
Senior Coordinator, Public Relations	Kim Veale



Williams Center Tower One One West Third Street, Suite 1100 Tulsa, OK 74103

Tel: 918-949-9700 Fax: 918-949-9797 Official Web Site: www.tulsashock.net Conference: Western Arena: BOK Center (7,500)



OwnershipBill Cameron, David Box, Pat Chernicky, Chris Christian, Sam Combs I	II (Managing Partner),
Rita Combs, Don and Pat Hardin, Stuart and Linda Price, Sco	ott and Katie Schofield
President, Chief Revenue Officer	Steve Swetoha
Head Coach	Fred Williams
Assistant Coach	Ed Baldwin
Assistant Coach	Bridget Pettis
Athletic Trainer and Director of Basketball Operations	Allison Russell
Strength and Conditioning Coach	John Jackson
Manager of Public Relations	Aimee Cooper



OPPONENTS I WASHINGTON MYSTICS

Team Colors

601 F Street NW Washington D.C., 20004

Tel: 202-628-3200 Fax: 202-661-5111 Official Web Site: www.WashingtonMystics.com Conference: Eastern Television: TBD Arena: Verizon Center (10,100)

Owner	Monumental Sports & Entertainment
Chairman	Ted Leonsis
President & Managing Partner	Sheila C. Johnson
General Manager & Head Coach	Mike Thibault
Assistant Coach	
Assistant Coach	Eric Thibault
Director of Basketball Operations	Maria Giovannetti
Athletic Trainer	
Director of Corporate & Mystics Communications	Ketsia Colimon

OPPONENTS I WNBA TEAM MAP







PHILIPS ARENA

PHILIPS ARENA I GENERAL ARENA INFO



Philips Arena 1 Philips Dr. Atlanta, GA 30303

Widely considered one of the top venues in the world, Philips Arena serves as the home to more than 200 sports and entertainment events annually. The Atlanta Hawks of the

NBA play their home games at Philips Arena. The arena is owned and operated by Atlanta Spirit, LLC. and is sponsored by Philips Electronics, for which it was named.

Located in the heart of downtown Atlanta, Philips Arena adjoins the CNN Center and is easily accessible via MARTA public transportation. On the exterior, angled steel columns in the grand entrance spell out 'ATLANTA' in 65-foot high illuminated letters. Since its completion in 1999, Philips Arena has earned numerous accolades in the entertainment industry. The venue was named the No. 3 concert and events venue in the United States and No. 8 worldwide by Pollstar magazine, based on attendance figures. Recent sporting events held at Philips Arena include the 2008 NHL All-Star Game, the 2004 U.S. Figure Skating Championships and the 2003 NBA All-Star Game.

DIRECTIONS FROM NORTH OF ATLANTA

Take I-75/I-85 South. Exit at Williams Street - Exit 249C. Turn right on Baker Street. Turn left onto Centennial Olympic Park Drive.

FROM SOUTH OF ATLANTA

Take I-75/I-85 North. Exit at Andrew Young International Blvd. - Exit 248C (one way street). Turn left onto Centennial Olympic Park Drive.

FROM EAST OF ATLANTA

Take I-20 West. Exit at Windsor/Spring St - Exit 56B. Turn right onto Spring Street. Turn left onto Marietta Street. Turn left onto Centennial Olympic Park Drive.

FROM WEST OF ATLANTA

Take I-20 East. Exit at Windsor/Spring St - Exit 56B. Turn left onto Spring St. Turn left onto Marietta Street. Turn left onto Centennial Olympic Park Drive.

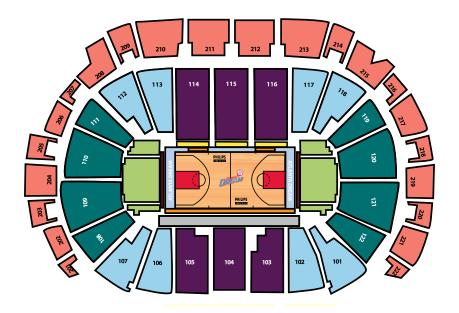
VIA MARTA

Philips Arena / CNN Center is located on the East / West line just one stop west of the Five Points Station. PARKING: There are many parking options in downtown Atlanta; however, the following parking lots provide the closest access to Philips Arena: Centennial Deck (corner of Marietta and Centennial Olympic Park Drive), CNN Deck (south of the Centennial Deck on Centennial Olympic Park Drive) and the Georgia Dome Decks (accessible from Mangum, via Northside Drive).

DISABLED SEATING

Philips Arena has numerous seating options for disabled and accessible seating needs guests. Contact the Philips Arena Box Office for more information concerning accessible seating availability and pricing.

PHILIPS ARENA I SEATING & TICKET INFO





ATLANTADREAM.NET

1-877-977-7729

2010, 2011, & 2013 EASTERN CONFERENCE CHAMPIONS

